





KENTUCKY WILDCATS (4-0, 2-0 SEC)

9/1	CENTRAL MICHIGAN [ESPNU]	W, 35-20
9/8	at #25 Florida* [SECN]	W, 27-16
9/15	MURRAY STATE [SECN-A]	W, 48-10
9/22	# 14 MISS. STATE* [ESPN2]	W, 28-7
9/29	SOUTH CAROLINA* [SECN]	7:30 p.m.
10/6	at Texas A&M*	TBA
10/20	VANDERBILT*	TBA
10/27	at Missouri*	TBA
11/3	GEORGIA*	TBA
11/10	at Tennessee*	TBA
11/17	MIDDLE TENNESSEE	TBA
11/24	at Louisville	TBA

All times ET; *SEC game; Home games in bold

SOUTH CAROLINA GAMECOCKS (2-1, 1-1 SEC)

9/1	COASTAL CAROLINA	W, 49-15
9/8	GEORGIA*	L, 17-41
9/15	MARSHALL	Cancelled
9/22	at Vanderbilt*	W, 37-14
9/29	at #17 Kentucky* [SECN]	7:30 p.m.
10/6	MISSOURI*	TBA
10/13	TEXAS A&M*	TBA
10/27	TENNESSEE*	TBA
11/3	at Ole Miss*	TBA
11/10	at Florida*	TBA
11/17	CHATTANOOGA	TBA
11/24	at Clemson	TBA

All times ET; *SEC game; Home games in bold

ABOUT THE GAME

TV • SEC NETWORK

Play-by-Play Tom Hart Jordan Rodgers Analyst Sideline Cole Cubelic

RADIO • UK SPORTS NETWORK

Play-by-Play Tom Leach Analyst Jeff Piecoro Sideline Dick Gabriel

SATELLITE RADIO

Channel 190 - XM Channel 108 - Sirius

INTERNET RADIO • www.UKathletics.com

Live Audio - free; Live Stats

TICKETS • UKathletics.com

HASHTAG • #USCvsUK

SATURDAY, SEPT. 29 • 7:30 PM ET • SEC NETWORK **LEXINGTON, KY. • KROGER FIELD (61,000)**

RANKED AND UNDEFEATED, WILDCATS HOST SOUTH CAROLINA

Nationally ranked for the first time in 11 years and riding a 2-0 start to Southeastern Conference play for the first time since 1977, No. 17 Kentucky looks to remain unbeaten when South Carolina arrives in Lexington on Saturday. Kickoff is 7:30 p.m. ET and the game will air on the SEC Network.

Junior running back Benny Snell Jr. has continued his assault on the record books this season, piling up 540 yards on 88 carries with seven scores. With four scores last week he became the program's all-time leader with 39 career TDs and has moved into fourth place on the school's career rushing list while ranking second with 15 career 100-yard games. Snell has reached 100 vards in three of the Cats' four games this season.

The Wildcats have won four in a row in the series, including a come-from-behind win last season in Columbia after falling behind on the first play of the game.

GAME CENTER - #USCvsUK

KENTUCKY WILDCATS SOUTH CAROLINA GAMECOCKS Record:

Ranking:

Coach:

Record:

Record: 4-0 (2-0 SEC) Ranking: AP - 17: Coaches - 17 Coach: Mark Stoops (Iowa, '89) Record: 30-36 (6th season) at UK:

vs. SCAR:

Series:

Last Game: W, 28-7, vs. Miss. State (9/22)

at SCAR: 17-12 (3rd season) 30-36 (6th season) vs. UK: 4-2 Last Game: W, 37-14, at Vanderbilt (9/22)

Last Meeting: UK won 23-13 in Columbia

South Carolina leads 17-11-1

(9/26/2017)

2-1 (1-1 SEC)

AP - RV; Coaches - RV

45-33 (7th season)

Will Muschamp (Georgia, '94)

QUICK NOTES

- UK is 4-0 for the first time since the 2008 season.
- UK is 2-0 in SEC play for the first time since 1977.
- UK is ranked in the national polls for the first time since Nov. 11, 2007.
- UK is 12-4 in its last 16 home games, the best stretch since 2006-08.
- UK is 13-5 in its last 18 regular season games, the best such stretch since Nov. 20, 1976 to Oct. 21, 1978 (13-4-1).
- UK is 16-5 in August/September over the last five seasons.
- With the win over No. 14 Mississippi State the Cats now have two straight games against ranked foes for the first time since winning five straight in 1976-77.
- The 28-7 win over Mississippi State was the largest margin of victory for UK against a top-15 team since defeating No. 14 Tulane, 34-7, in 1973.
- The win over Mississippi State was the largest margin of victory vs. a ranked team since 1993 (Ole Miss, 21-0), the fewest points allowed vs. a ranked opponent and fewest yards allowed to a ranked team since that same game.
- UK has not allowed a point in the third quarter this season, first time to do that in four straight games since Oct. 27 - Nov. 17, 1979.
- The Cats have won each game by double digits, the first time since 1983 they've won four straight by at least 10 points.
- UK has given up fewer points than the previous game each outing this season: 20, 13, 10, 7.
- With UK scoring 48 points vs. Murray State, the Wildcats have scored at least 38 points in one game for 22 consecutive seasons, since 1997. It is the second-longest such streak in the SEC. LSU has a longer streak, since 1993.
- Kentucky ended a 31-game drought against Florida with its 27-16 win in Gainesville on Sept. 8. UK's last win in Gainesville had been in 1979.
- Sophomore QB Terry Wilson is the first quarterback to begin his UK career 4-0 as the starting quarterback since Mike Hartline in the first four games of the 2008 season.
- The Cats have rushed for an average of 269.0 yards per game, first in the SEC and 11th in the nation in that category.
- Junior RB Benny Snell Jr. ranks third nationally in rushing yards per game (155.0) and total rushing yards (540).
- Snell ranks seventh among active FBS players in career rushing yards with 2,964. He currently ranks fourth all-time at UK and needs just 32 more to move up to No. 3 with Rafael Little





ALPHABETICAL ROSTER

- 94* Abule Abadi-Fitzgerald, DT, Fr-RS, Lakeland, Fla.
- 84 B.J. Alexander, WR, Fr-HS, Miami Gardens, Fla.
- 23* Tyrell Ajian, S, Fr-RS, Mansfield, Ohio
- 82 Josh Ali, WR, So-1L, Hollywood, Fla.
- 41 Josh Allen, OLB, Sr-3L, Montclair, N.J.
- 64 George Asafo-Adjei, OT, Sr-3L, West Chester, Ohio
- 8* Derrick Baity Jr., CB, Sr-3L, Tampa, Fla.
- 2 Dorian Baker, WR, Sr-3L, Cleveland Heights, Ohio
- 39 Elijah Barnett, OLB, Jr-Sq, Lexington, Ky.
- 80 Brenden Bates, TE, Fr-HS, Cincinnati, Ohio
- 37* Tyler Beisner, WR, Fr-HS, Goshen, Ky.
- 23* Brayden Berezowitz, WR, Jr-Sq, Lexington, Ky.
- 27* Bryan Berezowitz, WR, Jr-Sq, Lexington, Ky.
- 29* Zac Berezowitz, WR, Fr-HS Lexington, Ky.
- 53 Blake Best, LS, Jr-2L, Duluth, Ga.
- 95* Quinton Bohanna, NG, So-1L, Cordova, Tenn.
- 33 David Bouvier, WR, Sr-Sq, Lexington, Ky.
- 1 Lynn Bowden Jr., WR, So-1L, Youngstown, Ohio
- 35* Immanuel Bowie, DB, Fr-HS, Lexington, Ky.
- 32* Jamari Brown, DB, 6-1, Sunrise, Fla.
- 95* Miles Butler, K, Sr-1L, Paducah, Ky.
- 90 T.J. Carter, DE, Jr-2L, Mableton, Ga.
- 8* Danny Clark, QB, Fr-RS, Columbus, Ohio
- 87 C.J. Conrad, TE, Sr-3L, LaGrange, Ohio
- 29* Yusuf Corker, S, Fr-RS, McDonough, Ga.
- Tyler Couch, OL, Fr-HS, Paintsville, Ky.Will Crum, WR, Fr-HS, Louisville, Kv.
- 48 Will Crum, WR, Fr-HS, Louisville, Ky. 35* John Daido, WR, So-Sq, Vienna, Va.
- 89 Allen Dailey Jr., WR, Fr-HS, Pinson, Ala.
- 56 Kash Daniel, LB, Jr-2L, Paintsville, Ky.
- 20* Kengera Daniel, DE, Sr-3L, Raleigh, N.C.
- 44 Jamin Davis, LB, Fr-RS, Ludowici, Ga.
- 76 Sebastien Dolcine, OT, Fr-RS, Hollywood, Fla.
- 27* Cedrick Dort Jr., DB, So-1L, Palm Beach Gardens, Fla.
- 61 Austin Dotson, OT, Fr-RS, Belfry, Ky. (Belfry)
- 98 Tymere Dubose DT, Sr-3L, Youngstown, Ohio
- 93* Max Duffy, P, So-TR, Perth, Australia
- 31* Darren Edmond, WR, Fr-HS, Norman, Okla.
- 7 Mike Edwards, S, Sr-3L, Cincinnati, Ohio
- 81 Isaiah Epps, WR, So-1L, Jenks, Okla.79 Luke Fortner, OT. So-1L, Svlvania. O
- 79 Luke Fortner, OT, So-1L, Sylvania, Ohio 86* Brandon Frazier, DE. 6-2, New Orleans, La.
- oo Biailuuli Fiaziei, DE. 0-2, New Ollealis, La
- 37* Stanley Garner, CB, Fr-HS, Parkway, Fla.
- 94* Colin Goodfellow, P, So-Sq, Cleveland, Ohio 3* Jordan Griffin, S, Jr-2L, Riverdale, Ga.
- 69 Collin Hartmann, DE, Fr-HS, Somerset, Ky.
- 55 Committatinianii, DE, F1-115, Somerset, Ry.
- 55 Davoan Hawkins, DL, Fr-HS, Lauderhill, Fla.
- 19 Akeem Hayes, WR, Fr-HS, Hollywood, Fla.
- 36* Patrick Henschen, TE, So-Sq, Newport, Ky.
- 40 Jackson High, LB, So-Sq, Union, Ky.12* Gunnar Hoak, QB, So-Sq, Dublin, Ohio
- 68 Kenneth Horsey, OL, Fr-HS, Sanford, Fla.
- 92 Phil Hoskins, DL, Jr-1L, Toledo, Ohio
- 13 Zy'Aire Hughes, WR, So-1L, Paducah, Ky.
- 52 Drake Jackson, C, So-1L, Versailles, Ky.
- 6 Lonnie Johnson Jr., CB, Sr-1L, Gary, Ind.
- 28 Zach Johnson, RB, Jr-1L, Cincinnati, Ohio
- 34 Jordan Jones, LB, Sr-3L, Youngstown, Ohio
- 58 Alex King, OLB, Fr-RS, Mason, Ohio
- 5 Sihiem King, RB, Sr-3L, Colquitt, Ga.
- 70 Darian King, KB, 31-3E, Colquitt, Ga.

NUMERICAL ROSTER

			NOI	VIER	ICAL	RUSTER
1	Lynn Bowden Jr.	WR	6-1	195	So-1L	Youngstown, Ohio (Warren Harding)
2	Dorian Baker	WR	6-3	205	Sr-3L	Cleveland Heights, Ohio (Cleveland Heights)
3*	Terry Wilson	QB	6-3	205	So-JC	Oklahoma City, Okla. (Garden City CC/Oregon/Del City)
3*	Jordan Griffin	S	6-0	194	Jr-2L	Riverdale, Ga. (Jonesboro)
4	Joshua Paschal	DL	6-3	278	So-1L	Olney, Md. (Our Lady of Good Counsel)
5	Sihiem King	RB	5-9	172	Sr-3L	Colquitt, Ga. (Colquitt County)
6	Lonnie Johnson Jr.	CB	6-3	206	Sr-1L	Gary, Ind. (Garden City CC/Gary West Side)
7	Mike Edwards	S	6-0	201	Sr-3L	Cincinnati, Ohio (Winton Woods)
8*	Derrick Baity Jr.	CB	6-3	188	Sr-3L	Tampa, Fla. (H.B. Plant)
8*	Danny Clark	QB	6-2	232	Fr-RS	Columbus, Ohio (Archbishop Hoban)
9	Davonte Robinson	S	6-2	200	So-1L	Lexington, Ky. (Henry Clay)
10	Asim "A.J." Rose	RB	6-1	208	So-1L	Cleveland, Ohio (Garfield Heights)
11	Tavin Richardson	WR	6-3	207	Jr-2L	Greer, S.C. (Byrnes)
12*	Gunnar Hoak	QB	6-4	206	So-Sq	Dublin, Ohio (Dublin Coffman)
12*	Chance Poore	K	6-2	210	Fr-HS	Anderson, S.C. (Westside)
13	Zy'Aire Hughes	WR	6-1	182	So-1L	Paducah, Ky. (McCracken County)
14	Ahmad Wagner	WR	6-5	238	Jr-TR	Huber Heights, Ohio (Iowa/Wayne)
15*	Kolbe Langhi	QB	6-4	209	Fr-HS	Hopkinsville, Ky. (Christian County)
15*	Jordan Wright	OLB	6-5	236	Fr-RS	Fort Lauderdale, Fla. (Dillard)
17	Walker Wood	QB	6-0	190	Fr-RS	Lexington, Ky. (Lafayette)
18	Clevan Thomas Jr.	WR	5-11	207	So-1L	Miami, Fla. (Charles W. Flanagan)
19	Akeem Hayes	WR	5-8	153	Fr-HS	Hollywood, Fla. (Chaminade-Madonna)
20*	Kengera Daniel	DE	6-5	235	Sr-3L	Raleigh, N.C. (Millbrook)
20*	Kavosiey Smoke	RB	5-9	219	Fr-HS	Wetumpka, Ala. (Wetumpka)
21	Chris Westry	CB	6-4	197	Sr-3L	Orange Park, Fla. (Oakleaf)
22	Chris Oats	LB	6-3	228	Fr-HS	Cincinnati, Ohio (Winton Woods)
23*	Brayden Berezowitz	WR	5-9	180	Jr-Sq	Lexington, Ky. (Henry Clay)
23*	Tyrell Ajian	S	6-0	187	Fr-RS	Mansfield, Ohio (Madison Comprehensive)
24	Christopher Rodriguez Jr.		5-11	218	Fr-HS	McDonough, Ga. (Ola)
25*	Brett Slusher	WR	6-2	193	Jr-Sq	Fort Mitchell, Ky. (Beechwood)
25*	Darius West	S	6-0	210	Sr-3L	Lima, Ohio (Central Catholic)
26*	Benny Snell Jr.	RB	5-11	223	Jr-2L	Westerville, Ohio (Westerville Central)
26*	Michael Nesbitt	DB	6-0	196	Fr-RS	Fort Lauderdale, Fla. (Boyd Anderson)
27*	Cedrick Dort Jr.	DB	5-11	176	So-1L	Palm Beach Gardens, Fla. (Dwyer)
27*	Bryan Berezowitz	WR	5-9	180	Jr-Sq	Lexington, Ky. (Henry Clay)
28	Zach Johnson	RB	5-10	185	Jr-1L	Cincinnati, Ohio (Colerain)
29*	Zac Berezowitz	WR	5-11	180	Fr-HS	Lexington, Ky. (Henry Clay)
29*	Yusuf Corker	S	6-0	185	Fr-RS	McDonough, Ga. (Woodland)
30*	Domonique Williams	СВ	5-10	184	Jr-JC	Knoxville, Tenn. (Highland CC/Fulton)
30*	Donald Smith	RB	5-6	170	So-Sq	Harrodsburg, Ky. (Mercer County)
31*	Darren Edmond	WR	5-11	184	Fr-HS	Norman, Okla. (Paul Laurence Dunbar - KY)
31*	Jamar Watson	OLB	6-3	234	So-1L	Forestville, Md. (Bishop McNamara)
32* 32*	Jamari Brown	DB	6-1	187	Fr-HS	Sunrise, Fla. (Blanche Ely)
	Tyler Markray	RB		214		West Bloomfield, Mich. (Walled Lake Central)
33	David Bouvier	WR	5-9 6-2	168 218	Sr-Sq	Lexington, Ky. (Lexington Catholic)
34 35*	Jordan Jones	LB DB	6-2 5-9		Sr-3L	Youngstown, Ohio (Cardinal Mooney)
35* 35*	Immanuel Bowie John Daido	DB WR	5-9 6-5	167 213	Fr-HS So-Sq	Lexington, Ky. (Tatescreek) Vienna, Va. (Oakton)
36*	Patrick Henschen	TE	6-6	213	So-Sq	Newport, Ky. (Newport Central Catholic)
36*			6-2		50-5q Fr-HS	Pompano Beach, Fla. (Deerfield Beach)
37*	Ashtan Pierre Tyler Beisner	LB WR	5-9	200 142	Fr-HS	Goshen, Ky. (North Oldham)
37*	Stanley Garner	CB	5-9 6-1	171	Fr-HS	Parkway, Fla. (Dillard)
38	William Nalty	LB	6-0	228	So-Sq	Metairie, La. (Metairie Park Country Day)
38 39	Elijah Barnett	LB	6-3	238	Jr-Sq	Lexington, Ky. (Henry Clay)
39 40	Jackson High	LB	5-11	238	So-Sq	Union, Ky. (Ryle)
41	Josh Allen	OLB	6-5	260	Sr-3L	Montclair, N.J. (Montclair)
42	Tristan Yeomans	LS	6-2	208	Sr-2L	Waycross, Ga. (Ware County/New Mexico Military)
43	DeAndre Square	LB	6-1	208	Fr-HS	Detroit, Mich. (Cass Tech)
43 44	Jamin Davis	LB	6-4	208	Fr-RS	Ludowici, Ga. (Long County)
45	Jaylen Scott	DB	5-10	200		Clarksville, Tenn. (Kenwood/ASA College Miami)
46	Drew Schlegel		35-10	218	Jr-Sq	Parker, Colo. (Regis Jesuit)
47	Harold Lacy	LB	6-2	225	So-TR	Memphis, Tenn. (Middle Tennessee/Cordova)
47	Will Crum	WR	6-6	195	Fr-HS	Louisville, Ky. (St. Xavier)
49	Shawn Lawson	DE	6-3	220	Fr-HS	Jonesboro, Ga. (Jonesboro)
50	Marquan McCall	DL	6-3	368	Fr-HS	Detroit, Mich. (Oak Park)
	qualititicali			200		Decidit, When (Out Falk)





Versailles, Ky. (Woodford County)

47	Harold Lacy, LB, So-TR, Memphis, Tenn.
15*	Kolbe Langhi, QB, Fr-HS, Hopkinsville, Ky.
49	Shawn Lawson, DE, Fr-HS, Jonesboro, Ga.
78	Nick Lewis, OT, Fr-HS, Jacksonville, Fla.
59	Kordell Looney, DT, So-1L, Springfield, Ohio
93*	Jerquavion Mahone, DL, Fr-HS, Jordan City, Ga.
32*	Tyler Markray, RB, Fr-HS, West Bloomfield, Mich.
50	Marquan McCall DL, 6-3, Detroit, Mich.
86*	Grant McKinniss, P, Jr-1L, Findlay, Ohio
99	Adrian Middleton, DT, Sr-3L, Bowling Green, Ky.
38	William Nalty, LB, So-Sq, Metairie, La.
73	Matthew Napier, OT, Fr-HS, Nicholasville, Ky.
26*	Michael Nesbitt, DB, Fr-RS, Fort Lauderdale, Fla.
22	Chris Oats, LB, Fr-HS, Cincinnati, Ohio
85	Bryce Oliver, WR, Fr-HS, Fort Lauderdale, Fla.
4	Joshua Paschal, DL, So-1L, Olney, Md.
36*	Ashtan Pierre, LB, Fr-HS, Pompano Beach, Fla.
12*	Chance Poore, K, Fr-HS, Anderson, S.C.
72	E.J. Price, OL, So-TR, Lawrenceville, Ga.
11	Tavin Richardson, WR, Jr-2L Greer, S.C.
83	Justin Rigg, TE, Jr-2L, Springboro, Ohio
9	Davonte Robinson, S, So-1L, Lexington, Ky.
24	Christopher Rodriguez Jr., RB, Fr-HS,McDonough, Ga.
10	Asim "A.J." Rose, RB, So-1L, Cleveland, Ohio
96	Matt Ruffolo, K, So-Sq, Centerville, Ohio
46	Drew Schlegel, TE/FB, Jr-Sq, Parker, Colo.
45	Jaylen Scott, DB, So-TR, Clarksville, Tenn.
25*	Brett Slusher, WR, Jr-Sq, Fort Mitchell, Ky.
30*	Donald Smith, RB, So-Sq, Harrodsburg, Ky.
20*	Kavosiey Smoke, RB, Fr-HS, Wetumpka, Ala.
26*	Benny Snell Jr., RB, Jr-2L, Westerville, Ohio
43	DeAndre Square, LB, Fr-HS, Detroit, Mich.
65	"Bunchy" Stallings, OG, Sr-2L, McComb, Miss.
71	Logan Stenberg, OG, Jr-2L, Madison, Ala.
91	Calvin Taylor Jr., DE, Jr-1L, Augusta, Ga
18	Clevan Thomas Jr., WR, So-1L, Miami, Fla.
63	Sam Turner, OT, Fr-HS, Hazard, Ky.
88	Keaton Upshaw, TE, Fr-HS, Lima, Ohio
14	Ahmad Wagner, WR, Jr-TR, Huber Heights, Ohio
66	Naasir Watkins, OL, Fr-RS, Laurel, Md.
31*	Jamar Watson, OLB, So-1L, Forestville, Md.
25*	Darius West, S, Sr-3L, Lima, Ohio
21	Chris Westry, CB, Sr-3L, Orange Park, Fla.
97	Chris Whittaker, OLB, Fr-RS, Hollywood, Fla.
30*	Domonique Williams, CB, Jr-JC, Knoxville, Tenn.
3*	Terry Wilson, QB, So-JC, Oklahoma City, Okla.
60	Quintin Wilson, C, Fr-HS, Cincinnati, Ohio
	Mason Wolfe, OT, Jr-1L, Henderson, Ky.
77 17	Walker Wood, QB, Fr-RS, Lexington, Ky.
17 15*	Jordan Wright, OLB, Fr-RS, Fort Lauderdale, Fla.
	Tristan Yeomans, LS, Sr-2L, Waycross, Ga
42 67	Landon Young, OT, Jr-2L, Lexington, Ky.
67	Landon foung, O1, 11-2L, Lexington, Ky.

52	Drake Jackson	С	6-2	303	So-1L
53	Blake Best	LS	6-1	220	Jr-2L
55	Davoan Hawkins	DL	6-2	271	Fr-HS
56	Kash Daniel	LB	6-1	242	Jr-2L
58	Alex King	OLB	6-3	236	Fr-RS
59	Kordell Looney	DT	6-3	297	So-1L
60	Quintin Wilson	С	6-1	311	Fr-HS
61	Austin Dotson	OT	6-6	322	Fr-RS
62	Tyler Couch	OL	6-1	243	Fr-HS
63	Sam Turner	OL	6-10	310	Fr-HS
64	George Asafo-Adjei	OT	6-5	315	Sr-3L
65	"Bunchy" Stallings	OG	6-3	305	Sr-2L
66	Naasir Watkins	OL	6-5	318	Fr-RS
67	Landon Young	OT	6-7	305	Jr-2L
68	Kenneth Horsey	OL	6-3	332	Fr-HS
69	Collin Hartmann	DL	6-4	265	Fr-HS
70	Darian Kinnard	OL	6-5	357	Fr-HS
71	Logan Stenberg	OG	6-6	320	Jr-2L
72	E.J. Price	OL	6-6	305	So-TR
73	Matthew Napier	OL	6-6	329	Fr-HS
76	Sebastien Dolcine	OT	6-4	318	Fr-RS
77	Mason Wolfe	OT	6-6	315	Jr-1L
78	Nick Lewis	OT	6-9	350	Fr-HS
79	Luke Fortner	OT	6-6	293	So-1L
80	Brenden Bates	TE	6-4	240	Fr-HS
81	Isaiah Epps	WR	6-2	181	So-1L
82	Josh Ali	WR	6-0	181	So-1L
83	Justin Rigg	TE	6-6	257	Jr-2L
84	B.J. Alexander	WR	6-3	178	Fr-HS
85	Bryce Oliver	WR	6-1	209	Fr-HS
86*	Brandon Frazier	DE	6-2	243	Fr-RS
86*	Grant McKinniss	Р	6-1	200	Jr-1L
87	C.J. Conrad	TE	6-5	252	Sr-3L
88	Keaton Upshaw	TE	6-5	234	Fr-HS
89	Allen Dailey Jr.	WR	6-2	202	Fr-HS
90	T.J. Carter	DE	6-4	265	Jr-2L
91	Calvin Taylor Jr.	DE	6-9	300	Jr-1L
92	Phil Hoskins	DL	6-5	306	Jr-1L
93*	Max Duffy	Р	6-1	194	So-TR
93*	Jerquavion Mahone	DL	6-3	308	Fr-HS
94*	Colin Goodfellow	Р	6-2	218	So-Sq
94*	Abule Abadi-Fitzgerald	DT	6-6	281	Fr-RS
95*	Quinton Bohanna	NG	6-4	340	So-1L
95*	Miles Butler	K	5-9	165	Sr-1L
96	Matt Ruffolo	K	5-11	215	So-Sq
97	Chris Whittaker	OLB	6-3	227	Fr-RS
98	Tymere Dubose	DT	6-5	315	Sr-3L
99	Adrian Middleton	DT	6-3	298	Sr-3L

Duluth, Ga. (Peachtree Ridge) Lauderhill, Fla. (Chaminade-Madonna) Paintsville, Ky. (Paintsville) Mason, Ohio (William Mason) Springfield, Ohio (Springfield) Cincinnati, Ohio (Turpin) Belfry, Ky. (Belfry) Paintsville, Ky. (Paintsville) Hazard, Ky. (Perry County Central) West Chester, Ohio (Lakota West) McComb, Miss. (Spain Park) Laurel, Md. (Our Lady of Good Counsel) Lexington, Ky. (Lafayette) Sanford, Fla. (Sanford Seminole) Somerset, Ky. (Somerset) Knoxville, Tenn. (St. Ignatius - Ohio) Madison, Ala. (James Clemens) Lawrenceville, Ga. (USC/Archer) Nicholasville, Ky. (East Jessamine) Hollywood, Fla. (Miramar) Henderson, Ky. (Henderson County) Jacksonville, Fla. (The Bolles School) Sylvania, Ohio (Sylvania Northview) Cincinnati, Ohio (Archbishop Moeller) Jenks, Okla. (Jenks) Hollywood, Fla. (Chaminade-Madonna) Springboro, Ohio (Springboro) Miami Gardens, Fla. (Chaminade-Madonna) Fort Lauderdale, Fla. (Dillard) New Orleans, La. (Jackson State/John Ehret) Findlay, Ohio (Findlay) LaGrange, Ohio (Keystone) Lima, Ohio (Lima Senior) Pinson, Ala. (Pinson Valley) Mableton, Ga. (Whitefield Academy) Augusta, Ga. (Augusta Christian) Toledo, Ohio (Highland CC/Whitmer) Perth, Australia (Curtin Univ./Kent Street) Jordan City, Ga. (Manchester) Cleveland, Ohio (St. Ignatius) Lakeland, Fla. (Victory Christian Academy) Cordova, Tenn. (Cordova) Paducah, Ky. (Tilghman) Centerville, Ohio (Archbishop Alter) Hollywood, Fla. (Chaminade-Madonna) Youngstown, Ohio (Youngstown Christian) Bowling Green, Ky. (South Warren)

PRONOUNCIATION GUIDE

Abule (ah-BOO-lay) Abadi (ah-BODY) Fitzgerald George Asafo (ah-SAH-fo)-Adjei (ad-JAY)

Tyrell Ajian (a-jun)

Derrick Baity (same as "batey")

David Bouvier (Boo-VEE-ay)

Lynn Bowden (BO-den - long "o sound)

Bryan, Brayden and Zac Berezowitz: Berezowitz

(BREZ-o-wits)

Yusuf (YOU-suf) Corker John Daido (DAY-doe) Kengera (ken-JAIR-uh) Daniel Jamin (JAY-min) Davis

Tymere Dobose (du-BOSE)

Sebastien Dolcine (dole-SEEN) Davoan (day-VEE-on) Hawkins Patrick Henschen (HEN-chen)

Zy'Aire (ZY-air) Hughes

Sihiem (sah-HEEM) King

Jerquavion (jer-QUAY-vee-on) Mahone

Tavin (TAY-vin) Richardson Drew Schlegel (SHLAY-gul)

Kavosiey (kah-VAH-see-ay) Smoke

Clevan (clee-VAN - like the van you drive) Thomas

Naasir (nah-SEER) Watkins Tristan Yeomans (YO-mans)

UK Media Relations Susan Lax

WEEKLY MEDIA SCHEDULE - WEEK 5 - SOUTH CAROLINA GAME

859.608.5019 slax0@uky.edu

Monday - 24	Tuesday - 25	Wednesday - 26	Thursday - 27	Friday - 28	Saturday - 29	Sunday - 30
Mark Stoops Call-In Show: 6-7 p.m. ET UK Sports Network	Stoops news conference - Noon ET Interview request deadline 5:30 p.m., offensive players/ coaches	Interview request deadline 5:30 p.m., defensive players/ coaches	Coach Stoops media availability after practice, 5:20 p.m.	No availability	South Carolina at UK 7:30 p.m. ET Kroger Field SEC Network	No availability

QUICK FACTS

Location: Lexington, Ky. Founded: 1865 Enrollment: 30,000 Nickname: Wildcats

Colors: Blue (PMS 286) and White Conference: Southeastern (Eastern Division)

Stadium: Kroger Field (61,000) President: Dr. Eli Capilouto Athletics Director: Mitch Barnhart Faculty Representative: Joseph L. Fink III

COACHING STAFF

Assistant Coaches: Steve Clinkscale, defensive backs

Eddie Gran, assistant head coach offense/ running backs

Darin Hinshaw, co-offensive coordinator,

Dean Hood, special teams coordinator, defensive backs

Matt House, defensive coordinator/inside linebackers

Derrick LeBlanc, defensive line

Vince Marrow, tight ends, recruiting coord.

John Schlarman, offensive line Michael Smith, wide receivers Brad White, outside linebackers

Graduate Assistant Coaches:

Michael Colosimo, offense Evan McKissack, offense Courtney Love, defense Maxwell Smith, defense

Quality Control:

Josh Estes-Waugh, quality control Tommy Mangino, quality control Louie Matsakis, quality control Josh Pruitt, quality control Dillon Sanders, quality control

FOOTBALL ATHLETICS COMMUNICATIONS AND PUBLIC RELATIONS STAFF DIRECTORY

Assistant AD/Athletics Communications and PR/ Stoops Contact

Tony Neely - 859-576-9943 (cell) tneely@uky.edu

Associate Athletics Communications and PR **Director/Football Contact**

Susan Lax - 859-608-5019 (cell) slax0@uky.edu

Assistant Athletics Communications and PR **Director/Secondary Football Contact** Matt May - 859-806-7463 (cell) matt.may@uky.edu

Associate Athletics Communications and PR Director/Credentials and Press Box Coordinator Evan Crane - 859-257-8431 wesley.crane@uky.edu

Office Coordinator

Stephanie Guy - 859-257-3838 stephanie.guy@uky.edu

MEDIA INFORMATION

CREDENTIAL REQUESTS

Media credentials for the 2018 University of Kentucky football home schedule should be

requested online at www.sportssystems.com/kentucky.

Credentials should be requested by the sports editor/director of the media entity. All of the credential requests from a media outlet should go on one credential form. If you have any questions, please contact Evan Crane at 859-257-3838.

Credentials for away games should be requested through the home team media relations director.

UK WEBSITE -- UKATHLETICS.COM

Visit the official University of Kentucky Athletics web site at UKathletics.com. The official Southeastern Conference web site is secsports.com.

UK MEDIA CONFERENCE

Every Monday - excluding bye weeks - head coach Mark Stoops will host a news conference/ luncheon in the Kroger Field Media Room inside Gate 1. Lunch will be served at 11:15 a.m. in the recruiting room by Gate 14 with Coach Stoops talking at Noon in the media room.

UK NEWS CONFERENCE VIDEO

The Mark Stoops news conferences held on Mondays during the season will be available to the media for video download through XOS Video. E-mail Susan Lax for access information.

SEC HEAD COACHES' TELECONFERENCE

The SEC head coaches' teleconference is on Wednesdays from 11 a.m. to 1 p.m. ET. Coach Mark Stoops' time slot is 12:40 p.m. The call-in number is 877-381-5694. A passcode will be issued each week by the SEC office.

INTERVIEWS AT PRACTICE

Interviews will be conducted at the Joe Craft Football Training Center or by telephone at the conclusion of each practice on Tuesdays and Wednesdays.

COLLEGEPRESSBOX.COM

Collegepressbox.com is the official media website for Division I football. Access and download weekly game notes, quotes, statistics, media guides, headshots, logos and more for each conference and its member schools. Login information will be distributed to accredited media or you can apply for a password at collegepressbox.com/password.

FOLLOW KENTUCKY FOOTBALL ON SOCIAL MEDIA



@UKFootball @UKCoachStoops @CoachMHouse @CoachDeanHood @CoachMichaelSmi @CoachWhiteFB

@DLTough @CoachHinshaw @vincemarrow @CoachSchlarman @CoachGran @coachclink



Kentucky Football

Kentucky Wildcats



@UKFootball



UKStoopsTroops







EASTERN DIVISION Team SE KENTUCKY 2-0	C Pct 1.0 1.0	00 4-0	Pct.
KENTUCKY 2-0	1.0	00 4-0	
	1.0		1.000
		00 4-0	
Georgia 2-0			1.000
Florida 1-3	L .50	0 3-1	.750
South Carolina 1-3	L .50	0 2-1	.667
Missouri 0-2	L .00	0 3-1	.750
Vanderbilt 0-2	L .00	0 2-2	.500
Tennessee 0-2	L .00	0 2-2	.500
WESTERN DIVISIO	N		
Team SE	C Pct	. All	Pct.
Alabama 2-0	1.0	00 4-0	1.000
LSU 1-0	1.0	00 4-0	1.000
Auburn 1-3	L .50	0 3-1	.750
Ole Miss 0-2	L .00	0 3-1	.750
Miss. State 0-2	L .00	0 3-1	.750
Texas A&M 0-2	L .00	0 2-2	.500
Arkansas 0-3	L .00	0 1-3	.250

WEEK FIVE IN SEC

SEPTEMBER 29

SOUTH CAROLINA AT KENTUCKY 7:30 P.M.; SEC NETWORK

Louisiana at Alabama Noon; SEC Network

Arkansas vs. Texas A&M (Dallas) Noon; ESPN

Tennessee at Georgia 3:30 p.m.; CBS

Southern Miss at Auburn 4 p.m.; SEC Network

Tennessee State at Vanderbilt 4 p.m.; SEC Network

Florida at Mississippi State 6 p.m.; ESPN

Ole Miss at LSU 9 p.m.; ESPN

All times ET

(2,996/2004-07). To become UK's all-time leading rusher, Snell needs 872 yards to break Sonny Collins' (3,835/1972-75).

- Junior linebacker Kash Daniel ranks fourth in the SEC in tackles per game at 8.0.
- Through four games the defense ranks seventh nationally in scoring defense (13.3), seventh in pass efficiency and 11th in total defense (279.5).
- UK has their fewest points allowed through their first two SEC games of a season (23) since 1977 (20)
- This is coach Mark Stoops' sixth season in Lexington and the Wildcats have either matched or exceeded the previous season's win total in each of the past five seasons.
- UK is one of only two schools in the nation that has tied or improved its win total in each of the last five seasons. The other is New Mexico State.
- Last season, the Wildcats finished 7-6, overall 4-4 in the SEC. It marked the first time in 40 years that UK has won at least seven games and finished at least .500 in the SEC in back-to-back seasons
- It was UK's second consecutive 4-4 league mark, the first time the Wildcats have achieved that since 1998-99.
- UK finished third in the SEC Eastern Division in 2017 and second in 2016, marking UK's highest finishes since the league split into division in 1992.
- The Cats have appeared in back-to-back bowl games for the first time since 2009 and 2010.
- Five Wildcats have received preseason all-conference recognition, led by the sturdy legs of junior running back Benny Snell Jr. and the explosive playmaking of senior tight end C.J. Conrad on offense as well as the dynamic pass rushing of senior linebacker Josh Allen and Mr. Consistency senior saftey Mike Edwards on defense. Sophomore all-purpose player Lynn Bowden Jr., has also been recognized as a receiver and return specialist.
- Six Wildcats are on national award watch lists. <u>Josh Allen</u> Bednarik Award and Butkus Award; <u>Lynn Bowden Jr.</u> Paul Hornung Award; <u>C.J. Conrad</u> Allstate FCA Good Works Team, Mackey Award; Wuerffel Trophy; <u>Mike Edwards</u> Bednarik Award, Thorpe Award, Bronko Nagurski Trophy; <u>Benny Snell Jr.</u> Doak Walker Award, Maxwell Award, Walter Camp Player of the Year; <u>Max Duffy</u> Ray Guy Award
- UK had a new starting quarterback in the opener for the fourth consecutive season (2015 Patrick Towles, 2016 Drew Barker, 2017 Stephen Johnson, 2018 Terry Wilson) and eighth time in the past nine years (2010 Mike Hartline, 2011 Morgan Newton, 2012 Maxwell Smith, 2013 Jalen Whitlow.
- Kentucky entered the 2018 season without a quarterback who had thrown a pass in an FBS game.

HANGING WITH THE HOME-IES

- When Kentucky broke through under former coach Rich Brooks from 2006-09 it was done in large part because of a home-grown nucleus led by quarterback Andre' Woodson (Radcliff), wide receiver Keenan Burton (Louisville), tight end Jacob Tamme (Danville), defensive tackle Corey Peters (Louisville) and others.
- It's notable that the team once again has a strong group of young men from the Commonwealth.
- The offensive line that has paved the way for 269.0 rushing yards per game is coached by homegrown John Schlarman and piloted by center Drake Jackson (Versailles). The team's leader in touchdown receptions in Lexington's David Bouvier, the leading tackler is Kash Daniel (Paintsville) and the game-clinching defensive score vs. Florida came from Davonte Robinson (Lexington).

GAME PROMOTIONS / SOUTH CAROLINA

- This weekend is "Family Weekend" on UK's campus. Events will begin Friday, Sept. 28 and will end Sunday, Sept. 30. The full 2018 "Family Weekend" schedule of events can be found on the UK Guides Parent and Family Association mobile app.
- Saturday's honorary captain is former RB Rafael Little.
- This week our coaching staff will be wearing special arm patches in honor of the AFCA's Coach
 to Cure MD program. This is the 11th year coaches around the country join together to raise
 funding and awareness of Duchenne muscular dystrophy. Fans are encouraged to donate by
 texting "CURE" to 50555 or visiting www.CoachtoCureMD.org.
- After the Cat Walk, Lauren Mink, will headline the concert outside Gate 12 in the plaza between Kroger Field and the Joe Craft Football Training Facility.
- The concert will begin after the Cat Walk presented by Chevy, which is slated for 5:15 a.m. ET and will last until 30 minutes prior to the game's noon kickoff. During the concert, the members of the team will make their way from the JCTF through Gate 12 and into the stadium. Fans are welcome to cheer the Wildcats as they enter Kroger Field.



KENTUCKY IN THE POLLS

2018 OPPONENTS IN THE POLLS

WEEK 5 (SEPT. 24)

OPPONENT	AP	COACHES
Central Michigan	-	-
Florida	RV	RV
Murray State	-	-
Mississippi State	23	19
South Carolina	RV	RV
Texas A&M	RV	RV
Vanderbilt	-	-
Missouri	RV	RV
Georgia	2	3
Tennessee	-	-
Middle Tennessee	-	-
Louisville	-	-

HONORING THE CATS IN 2018

KENTUCKY

Reveal Suits National Team of the Week (9/10)

JOSH ALLEN

SEC Defensive Player of the Week (9/10), (9/24) First-Team Preseason All-SEC (Coaches) First-Team Preseason All-SEC (Street and Smith's) Second-Team Preseason All-SEC (Media, Phil Steele, Lindy's)
Third-Team Defense Preseason All-SEC (Athlon Sports)

DERRICK BAITY

Preseason Third-Team All-SEC (Lindy's)

LYNN BOWDEN JR.

Third-Team All-Purpose and Return Specialist Preseason All-SEC (Coaches)

Third-Team All-Purpose Preseason All-SEC (Athlon Sports)

C.J. CONRAD

Third-Team Preseason All-SEC (Coaches) Third-Team Preseason All-SEC (Media) Second-Team Preseason All-SEC (Athlon Sports, Phil Steele, Lindy's)

MIKE EDWARDS

First-Team Preseason All-SEC (Coaches, Athlon Sports, Street and Smith's, Lindy's Second-Team Preseason All-SEC (Media)

BENNY SNELL JR.

First-Team Preseason All-SEC (Coaches, Media, Athlon Sports, Phil Steele, Street and Smith's, Lindy's) College Football Performance Awards - HM (9/24)

BUNCHY STALLINGS

SEC Offensive Lineman of the Week (9/10), (9/24) Third-Team Preseason All-SEC (Athlon Sports)

TERRY WILSON

Manning Award Quarterback of the Week (9/13) Manning Award "Stars of the Week" (9/10)

COMPARISON STATS KENTUCKY SOUTH CAROLINA 4-0 Record 34.5Scoring/game......34.3

SCOUTING SOUTH CAROLINA

- South Carolina is 2-1 on the season and 1-1 in league play..
- The Gamecocks are coming off an impressive road win at Vanderbilt in less-than-ideal weather conditions. They outscored Vandy 17-0 in the second half to take control and score their first SEC win of the season.
- The Gamecocks ran up 534 yards of total offense and were extremely balanced (273 rush, 261 pass) in the win. The defense held the Commodores to under 100 yards rushing and 300 total
- South Carolina quarterback Jake Bentley has thrown for 780 yards and six touchdowns in three games. Receivers Deebo Samuel (20 catches) and Shi Smith (17.4 yards per catch) have given the Gamecocks big play threats
- The Carolina defense has 21 tackles for loss in just three games and has forced four turnovers.
- Due to Hurricane Florence, the Gamecocks' game on Sept. 15 was cancelled.

SERIES VS. SOUTH CAROLINA

- South Carolina leads the all-time series 17-11-1, including a 9-6 mark in games played in Lexington.
- UK has won the past four meetings beginning with a 45-38 win in Lexington in 2014.
- Four of the past five meetings have been decided by a touchdown or less with the other being last year's 10-point UK win.
- It has been a series defined by streaks: The Wildcats won five of the first eight when South Carolina joined the SEC, the Gamecocks won 10 straight and 13 of 14 from 2000-13, UK now has four straight wins.
- The Cats erased an early deficit last season in a game that could not have started any worse for them. South Carolina scored a touchdown on the first offensive play of the game and intercepted a pass on the ensuing UK possession before fans had completely settled into their seats.

KENTUCKY-SOUTH CAROLINA CONNECTIONS

- UK has two players from the state of South Carolina: Junior WR Tavin Richardson (Greer) and freshman kicker Chance Poore (Anderson).
- Carolina tight ends coach Pat Washington spent the 2012 season at UK as the wide receivers and passing game coordinator.

CATS RANKED IN NATIONAL POLLS; FIRST TIME SINCE 2007

- Kentucky entered the national polls for the first time since the 2007 season.
- The Wildcats are No. 17 in both the AP and the coaches poll.
- It's the highest the Wildcats have been ranked since No. 14 on Oct. 21, 2007.

A UK WIN WOULD...

- Move UK to 5-0 for the first time since 2007.
- Give the Cats their first 3-0 start in SEC play since the 1977 team went undefeated in league play.
- Give UK its fifth straight win over South Carolina.
- Make UK 14-5 over the last 19 regular-season games, the best 19-game regular-season stretch since Nov. 13, 1976 to Oct. 21, 1978 (14-4-1).







KENTUCKY	BY	TH	E	NU	ME	ERS
				201		Stoops
Record						
SEC						
East				1-	0	12-19
Non-Conference						
Road						
Neutral site				0-	0	0-3
Night						
TV Games						
CBS				0-	0	0-3
ESPN						
ESPN2						
ESPNews						
SEC Network Fox Sports South						
CBS Sports Network .						
LIV seeres on 1st nesse				2	^	11 12
UK scores on 1st posses Opp scores on 1st poss						
UK scores first				2-	0	17-14
Opponent scores first .						
UK leads after 1st quar Opponent leads after 1						
Teams are tied after 1s	tQ			1-	0	6-7
UK leads at halftime Opponent leads at half						
Teams are tied at halfti						
UK leads after 3rd quar	ter			4-	0	24-2
Opponent leads after 3 Teams are tied after 3r						
Game goes to overtime						
Scoring less than 20 pts Scoring 20+ points						
Scoring 30+ points						
Allowing less than 20 p						
Allowing 20+ points Allowing 30+ points						
Allowing 501 points				0	0	5 25
UK has more total yard						
Opp. has more total yd UK has more rushing ya						
Opp. has more rushing	yards			0-	0	6-30
UK has more passing ya Opp. has more passing	irds			1-	0	16-11
Rushing for < 100 yds .						
Rushing for over 100 ya	ırds			4-	0	24-23
Rushing for 200+ yards Passing for 200+ yards						
Passing for 300+ yards						
100				2	_	20.40
UK has 100-yard rusher Opp. has 100-yard rush						
oppinas 200 yara rasii					·	23
No turnovers						
One or two turnovers . 3 or more turnovers						
No takeaways				1-	0	7-8
3 or more takeaways						
UK has more penalties Opp. has more penalties						
Teams have equal pena						
UK has more TOP				3-	0	20-12
Opp. has more TOP						
111/ -1					^	
UK defense scores Opponent defense scor						
UK returns KO/Punt for	TD			0-	0	1-0
Opp. returns KO/Punt f	or TD			0-	0	0-4
Playing on natural grass	5			1-	0	10-23
Playing on artificial surf	ace			3-	0	20-13
In blue uniforms In white uniforms				1-	0	5-2
In white unis/blue pant						
In blue unis/white pant	s			2-	0	12-4
In black uniforms						
In blue uniforms/grey plus in grey uniforms						
In grey uniforms/blue p						

MILESTONES TO WATCH

- Junior RB Benny Snell Jr. has 2,964 career rushing yards and is fourth all-time on Kentucky's career rushing list. He needs 32 yards to tie Rafael Little (2,996 from 2004-07) for third.
- Snell has 15 career 100-yard rushing games, which is second on UK's career chart. He needs three more to tie Sonny Collins (1972-75).
- Snell now has 39 career touchdowns, surpassing Randall Cobb (37) to become UK's all-time leader in career touchdowns.
- Snell ranks fourth on UK's career scoring list with 236 points. He needs two more touchdowns to move in third.
- Senior WR **Dorian Baker** has 94 career receptions and needs just six more to become the 16th player to reach 100 for his UK career. He needs 35 to crack UK's career top 10 list.
- Baker has 1,084 career receiving yards, ranking 26th in school history. He needs 27 yards to tie Javess Blue (1,111 from 2013-14) for 25th.
- Senior TE C.J. Conrad counts nine touchdowns among his 60 career receptions, giving him a scoring grab once in every 6.7 catches.
- Senior S Mike Edwards has eight career interceptions. With two more he'd move into a tie for fourth with Larry Carter (1977-79), Buzz Burnam (1970-72) and Marcus McClinton (2004-08).
- Edwards has 255 career tackles and needs 45 to join the UK 300-tackle club. He would be the 19th member of that exclusive club.
- Senior LB Josh Allen has 17.5 career sacks, tying Jeremy Jarmon (2006-08) for fourth on UK's all-time list. He needs two more to pass Dennis Johnson (19 sacks) for third place. Allen needs nine sacks in 2018 to overtake Oliver Barnett (1986-89) for the most in school history.
- Senior CB <u>Derrick Baity Jr.</u> has 21 career pass breakups and needs four more to match Leonard Burress (2000-03), Eric Kelly (1997-2000) and Van Hiles (1993-96) for third on UK's career list.
- Make UK 10-6 in their last 16 SEC games, the best 16-game SEC stretch since going 10-6 from Oct. 15, 1977 to Nov. 17, 1979.
- Improve UK to 12-4 in its past 16 games at Kroger Field, the best stretch since 2006-08.
- Move the Cats within one victory of bowl eligibility by the end of September.
- Push UK's record to 17-5 in games in August/September over the past five seasons.

HELLO, I'M NEW HERE

Although Kentucky is one of the more experienced teams in the country this season a new wave of talent is on the way, with 28 players making their Wildcat debut in the 2018.

- Offense: TE Brendan Bates, WR Brayden Berezowitz, QB Danny Clark, WR Allen Dailey Jr., OL Sebastien Dolcine, OL Austin Dotson, WR Akeem Hayes, QB Gunnar Hoak, OL Darian Kinnard, OT E.J. Price, RB Christopher Rodriguez Jr., TE/FB Drew Schlegel, WR Brett Slusher, WR Ahmad Wagner OT Naasir Watkins and QB Terry Wilson.
- Defense: S Tyrell Ajian, DB Jamari Brown, S Yusuf Corker, LB Jamin Davis, CB Stanley Garner, DL Davoan Hawkins, DL Marquan McCall, CB Michael Nesbitt, LB Chris Oats, LB DeAndre Square, LB Jordan Wright
- · Special Teams: P Max Duffy

THE STREAK IS BROKEN ...

On Sept. 8, Kentucky ended a 31-game drought against the Florida Gators.

- Was UK's first win in Gainesville since 1979 and first time UK has defeated a ranked UF team in Gainesville.
- Was UK's first win over a ranked Florida team since 1976, when UF was ranked No. 15.
- Moved the Cats to 2-0 for the second straight season and fourth time in the past five years.
- Won SEC opener for the second year in a row, first time that has been accomplished since 2006-07.
- Won SEC road opener for the second year in a row, first time that has been accomplished since 1983-84.
- Was Kentucky's first win over a ranked opponent since winning at No. 11 Louisville in 2016.
- Was UK's first win over a ranked SEC opponent since No. 25 Missouri in 2015.
- Was UK's first road win over a ranked SEC opponent since 1998 at No. 21 LSU.
- Was UK's largest margin of victory in a road win vs. a ranked SEC opponent (11 points) since October 15th, 1977 at LSU (20 points)
- The 16 points scored by Florida was the second-lowest total for the Gators in the series since 1986. The Gators scored 14 in 2015 in a 14-9 win in Lexington.
- Kentucky was the first school to rush for at least 300 yards against Florida since 2002 (Miami (FL), September 7, 2002).
- Benny Snell was the fourth SEC player since 2000 to rush for 175+ yards at Florida (Travis Stephens, Marcus Lattimore, Trent Richardson).



TRACKING KENTUCKY'S OPPONENTS								
Opponent	UK vs. Opp	Opp. Record	Last Week	Next Game				
Central Michigan	Sept. 1	1-3	W, 17-5, vs. Maine	at Michigan State - Sept. 29				
at Florida	Sept. 8	3-1	W, 47-21, at Tennessee	at Mississippi State - Sept. 29				
Murray State	Sept. 15	0-3	DNP	vs. UT-Martin - Sept. 29				
Mississippi State	Sept. 22	3-1	L, 7-28, at Kentucky	vs. Florida - Sept. 29				
South Carolina	Sept. 29	2-1	W, 37-14, at Vanderbilt	at Kentucky - Sept. 29				
at Texas A&M	Oct. 6	2-2	L, 23-45, at Alabama	vs. Arkansas - Sept. 29				
Vanderbilt	Oct. 20	2-2	L, 14-37, vs. South Carolina	vs. Tennessee State - Sept. 29				
at Missouri	Oct. 27	3-1	L, 29-43, vs. Georgia	at South Carolina - Oct. 6				
Georgia	Nov. 3	4-0	W, 43-29, at Missouri	vs. Tennessee - Sept. 29				
at Tennessee	Nov. 10	2-2	L, 21-47, vs. Florida	at Georgia - Sept. 29				
Middle Tennessee	Nov. 17	1-2	DNP	vs. Florida Atlantic - Sept. 29				
at Louisville	Nov. 24	2-2	L, 3-27, at Virginia	vs. Florida State - Sept. 29				

- Terry Wilson is the only player since 2000 to have at least 150 passing yards and 100 rushing yards in a single game against Florida.
- Game balls were awarded to offensive line coach John Schlarman, who is battling serious illness, and sophomore defensive end Josh Paschal, who is currently out of action while receiving treatment for a malignant melanoma on his foot.
- · Kentucky earned Reveal Suits National Team of the Week as selected by the Football Writers Association of America.

OFFENSIVE PREVIEW

- "Balance" has been the hallmark of the Kentucky offense the last two seasons under Eddie Gran, UK assistant head coach for offense.
- The Wildcats have rushed for more than 2,000 yards and passed for more than 2,000 yards in each of the previous two campaigns, the first time in school history that UK has done so in back-to-back seasons.
- UK has a solid base for repeating that achievement for a third consecutive season in 2018. Five players return in the offensive line who have been full- or part-time starters during their careers. A deep set of running backs is led by Benny Snell, a two-time 1,000-yard rusher.
- There has been some re-tooling in the passing game following the departure of the starting quarterback and four senior receivers.

BIG PLAYS SPUR KENTUCKY OFFENSE

- Before the season, UK assistant head coach for offense Eddie Gran noted the need for more big plays, and to this point, the Wildcats have done just that.
- In the first four games of the 2017 season, UK had five touchdown plays of at least 20 yards in length. This year, the Cats have already struck for 11 TDs of at least 20 yards.
- When you move the benchmark to 25-yard touchdowns, the contrast increases significantly. In the first four games of 2017, UK had just one touchdown play of at least 25 yards in length. In 2018, the Cats have already struck for seven TDs of 25+ yards.
- The long plays are also spurring UK's overall offensive numbers:

	<u> 2017</u>	<u> 2018</u>
Scoring Offense, points per game >>	25.5	34.5
Total Offense, yards per game >>	349.8	427.2

Quarterbacks

- Quarterbacks coach Darin Hinshaw had a big challenge this season, as no quarterback on the roster had thrown a pass in a major-college game.
- Junior-college transfer Terry Wilson (sophomore eligibility) has started every game this season, completing 67.1 percent of his passes for 463 yards and two touchdowns. He's also dangerous as a runner with 241 yards and two TDs. Wilson, who redshirted as a freshman at Oregon, threw for 2,133 yards and 26 touchdowns last season in juco.
- Sophomore Gunnar Hoak saw his first UK action vs. Central Michigan, entering the game in the second quarter and directing a touchdown drive just before halftime, capped by his own 24-yard TD toss to David Bouvier. He also threw a touchdown pass in the win over Murray State.
- · Redshirt freshman Danny Clark displayed a strong arm in practice last season and scored a twoyard rushing touchdown on his first career rushing attempt in the Murray State game. Another redshirt freshman, Walker Wood, missed most of last year with an injury, but has displayed a penchant for making plays with his arm and his legs throughout his career.

100-YARD RUSHERS				
Player Benny Snell Jr.	2018	Career 15	'18 Opponent C. Michigan	
			Florida Mississippi St.	
A.J. Rose	1	1	C. Michigan	
Terry Wilson	1	1	Florida	

100-YARD RECEIVERS			
Player	2018	Career	'18 Opponent
C.J. Conrad		1	

INTERCEPTIONS			
Player Darius West Tyrell Ajian Jamin Davis Mike Edwards Derrick Baity Jr. Chris Westry Josh Allen Jordan Griffin	2018 1 1 1	Career 2 1 1 8 5 3 2 1	

TRACKING SACK LEADERS				
Player	2018	Career		
Josh Allen	3.0	17.5		
Boogie Watson	1.0	3.0		
Calvin Taylor Jr.	1.0	2.0		
Phil Hoskins	1.0	1.0		
Marquan McCall	1.0	1.0		
Jordan Jones	0.5	6.5		
Tymere Dubose	0.5	0.5		
Josh Paschal		4.5		
T.J. Carter		3.0		
Mike Edwards		1.5		
Chris Westry		1.5		
Kengera Daniel		1.0		
Lonnie Johnson		1.0		
Adrian Middleton		1.0		

DOUBLE-F	IGURE 1	ACKLERS
Player	2018	Career
Kash Daniel	2	2
Josh Allen	1	1
Mike Edwards		9
Jordan Jones		5
Darius West		2





2018 STAT LEADERS

L010 J	LOIO SINI LLADERS		
	PASSING		
UK	COMP-ATT-INT-YDS-TD		
Terry Wilson	49-73-4-463-2		
	DUCUING		
-	RUSHING		
UK	ATT-YDS-TD		
Benny Snell Jr.	87-540-7		
Terry Wilson	43-241-2		
A.J. Rose	26-193-3		
F	RECEIVING		
UK	REC-YDS-TD		
Lynn Bowden Jr.	20-200-1		
C.J. Conrad	10-58-0		
	TACKLES		
UK	TACKLES		
Kash Daniel	32.0-1.5 TFL		
Darius West	28.0-1 INT		

STAT SUPERLATIVES

25.0-6.5 TFL-3 Sack-1 FF

24.0-1.5 TFL-4 PBU

Most Games Played (min. 30): Josh Allen (42), Derrick Baity (42), Mike Edwards (42), Sihiem King (41), Chris Westry (42), C.J. Conrad (40), Dorian Baker (36), Jordan Jones (34), Adrian Middleton (34), Kash Daniel (30), Tavin Richardson (30)

Most Games Started (min. 20): Mike Edwards (35), C.J. Conrad (34), Derrick Baity (33), Chris Westry (33), Adrian Middleton (29), Dorian Baker (28), Jordan Jones (26), Josh Allen (25)

Consecutive Games Started (min. 12): Mike Edwards (35), Adrian Middleton (29), Josh Allen (18), Logan Stenberg (17), Benny Snell (17), Bunchy Stallings (15), Darius West (15), Derrick Baity Jr.

Consecutive Games with a Tackle (min. 12): Mike Edwards (39), Jordan Jones (28), Darius West (19), Derrick Baity (18)

Consecutive Games with a Reception (min. 5): C.J. Conrad (7), Lynn Bowden Jr. (5)

WHERE ARE THE COACHES?

SIDELINE

Josh Allen

Jordan Jones

Mark Stoops, Head Coach Eddie Gran, HC Offense/RBs Matt House, Defensive Coordinator, ILBs Vince Marrow, Tight Ends John Schlarman, Offensive Line Michael Smith, Wide Receivers Steve Clinkscale, Defensive Backs Derrick LeBlanc, Defensive Line Brad White, OLBs

PRESS BOX

Darin Hinshaw, Co-OC/Quarterbacks Dean Hood, DBs, Special Teams

2018 TEAM CAPTAINS

Six players were voted team captains by their peers on Friday, Aug. 31. They are Josh Allen, George Asafo-Adjei, C.J. Conrad, Kash Daniel, Mike Edwards and Benny Snell Jr. The four game captains for each game will be decided on a week-by-week basis. They are listed below.

	Josh Allen, George Asafo-Adjei, C.J. Conrad, Mike Edwards Josh Allen, Kash Daniel, Mike Edwards, Benny Snell
Murray State	George Asafo-Adjei, C.J. Conrad, Kash Daniel, Benny Snell
Miss. State	Josh Allen, George Asafo-Adjei, C.J. Conrad, Mike Edwards
	TBD
	TBD
	TBD
	TBD
Georgia	TBD
Tennessee	TBD
	TBD
Louisville	TBD

- The quarterbacks are replacing Stephen Johnson, a tenacious leader who posted a 14-10 record as the primary QB and led UK to two bowl games in the last two seasons.
- Terry Wilson is on pace to have 1,389 passing yards, 722 rushing yards, six passing touchdowns, and six rushing touchdowns this season. Only one quarterback in school history has had at least seven passing and rushing touchdowns in the same season (Derrick Ramsey, 1976). No quarterback in school history has had at least 1,000 passing yards and 500 rushing yards in the same season.

Most Rushing Yards By Quarterback, Single Season, School History

241	Terry Wilson (2018)
618	Derrick Ramsey (1977)
771	Derrick Ramsey (1976)
909	Mike Fanuzzi (1974)

Most Rushing Touchdowns By Quarterback, Single Season, School History

Derrick Ramsey (1977) 11 Mike Fanuzzi (1974) 10 Derrick Ramsey (1976) Terry Wilson (2018)

PART OF THE GRAN-D DESIGN

- Since taking over the Kentucky running game upon his arrival in 2016, Eddie Gran has fashioned the Cats into one of the more physical and prolific rushing attacks not only in the SEC, but in the country. The Cats averaged 234.2 rushing yards per game in 2016, Gran's first in Lexington and then 161.7 yards per game last season. Those numbers are significant in that only twice in the previous 20 seasons had a UK offense rushed for more than 162 yards per game (2015 and 2009) and not for more than 200 per game since 1993 (210.5).
- Gran has mentored the likes of Benny Snell Jr. and Stanley "Boom" Williams at Kentucky, Chris Thompson, Devonta Freeman and James Wilder Jr. (Florida State), Montario Hardesty (Tennessee), Carnell Williams, Ronnie Brown, Kenny Irons and Rudi Johnson (Auburn) and Deuce McAllister (Ole Miss). During his 23 seasons as a running backs coach he's spent 20 of those against top-shelf competition in the SEC and Atlantic Coast Conference, making the numbers even more impressive.
- Some of the more compelling stats from Gran's 23 seasons at Ole Miss (1995-98), Auburn (1999-2008), Tennessee (2009), Florida State (2010-12), Cincinnati (2013-15) and Kentucky:
- 17 seasons averaging at least 150.0 rushing yards per game
- 10 seasons averaging at least 172.0 rushing yards per game
- 10 individual 1,000-yard rushers
- Eight seasons with a running back who scored at least 10 rushing touchdowns
- Three seasons averaging at least 200.0 rushing yards per game
- Only once has his running attack averaged less than 100.0 yards per game
- Only twice has his running attack averaged less than 125.0 yards per game



Running Backs

- The UK backfield is headlined by Benny Snell Jr., but goes much deeper than UK's All-SEC ballcarrier.
- Snell is averaging 135 yards per game, which leads the SEC and is third in the nation.
- Snell (125 yards) and sophomore A.J. Rose (104) each surpassed the century mark and scored two
 touchdowns vs. Central Michigan. It was a career-high performance for Rose, who scored from
 55 yards away on his first carry of the season. Rose has run for 193 yards this season with three
 touchdowns and is averaging 7.4 yards per carry.
- Snell (175) and QB Terry Wilson (105) each surpassed the century mark at Florida, giving UK back -to-back games with 100-yard rushers for the first time since 1979.
- Snell is the first player in school history to rush for 1,000 yards in consecutive seasons. He is already fourth in school history with 2,964 career yards and owns the school record for rushing TDs and total touchdowns with 39.
- Senior Sihiem King is a more-than-capable backup, with 630 yards, four touchdowns and a 5.6-yard average during his career. He has the speed to go the distance from anywhere on the field.
- Coaches also are eager to get extended looks at a pair of freshman signees, Chris Rodriguez and Kavosiey Smoke. Rodriguez made his debut against Murray State and showed burst and vision in two carries for 43 yards, including a 27-yard long.

EDDIE GRAN RUSHING HISTORY			
SEASON	SCHOOL	TEAM RUSHING YDS/GM	1000-YARD RUSHER
2017	Kentucky	161.7	Benny Snell Jr. (1,333)
2016	Kentucky	234.2	Boom Williams (1,170); Benny Snell (1,1091)
2015	Cincinnati	177.8	
2014	Cincinnati	156.5	
2013	Cincinnati	168.5	
2012	Florida State	205.9	
2011	Florida State	149.5	
2010	Florida State	171.4	
2009	Tennessee	157.2	Montario Hardesty (1,345)
2008	Auburn	137.5	
2007	Auburn	156.9	
2006	Auburn	172.7	
2005	Auburn	194.1	Kenny Irons (1,293)
2004	Auburn	183.3	Carnell Williams (1,165)
2003	Auburn	184.6	Carnell Williams (1,307)
2002	Auburn	203.7	Ronnie Brown (1,008)
2001	Auburn	151.4	
2000	Auburn	163.3	Rudi Johnson (1,567)
1999	Auburn	68	
1998	Ole Miss	173.1	Deuce McAllister (1,161)
1997	Ole Miss	133.8	
1996	Ole Miss	102.2	
1995	Ole Miss	125.4	

Tight Ends

- Kentucky returns a mixture of talent at the tight end spot in 2018, highlighted by All-SEC tight end C.J. Conrad. He is second on the team this season with 10 receptions. He has now totaled 60 receptions for 755 yards and nine TDs in his three-year career.
- Conrad is joined by junior Justin Rigg (6-6, 257), who saw action in all 13 games last season in a backup role. Despite battling nagging injuries throughout his career, Rigg has shown he has the size and speed to compete at this position.

Wide Receivers

- The Kentucky wide receivers are somewhat younger this season after the departure of four key
 contributors, but a pair of veterans and several gifted youngsters give UK the ability to have a
 capable receiving corps.
- It was bad news at the time, of course, but senior Dorian Baker's season-ending injury in August, 2017, has enabled him to return for a fifth year. Baker has caught 94 passes for 1,084 yards and six touchdowns during his career.

CATS SCRATCHES

RS FRESH. • DT • ABULE ABADI-FITZGERALD

- Born in Yenagoa, Nigeria
- Moved to United States at age 12

SENIOR • OL • GEORGE ASAFO-ADJEI

- Nickname is "Big George"
- Speaks English and Ghanaian

SENIOR • LB • JOSH ALLEN

- Played first three years of high school in Alabama before moving back to his hometown in N.J. his senior season
- First-team all-state wide receiver for Abbeville (Ala.) High School as a junior
- Moved to LB his senior year of high school
 Was just a two-star prospect at Montclair
 High School with the only offers coming from
 Monmouth and Hawaii
- Increased his size and body weight from 220 when he arrived on campus to 260
- Has a fraternal twin brother, Isaiah
- Josh's sister, Myisha Hines-Allen, played collegiate basketball at Louisville and currently is a forward for the WNBA's Washington Mystics
- He and the "other" Josh Allen (Wyoming QB) have become friends through social media ... there is a third Josh Allen who plays at Miami Ohio

FRESHMAN • TE • BRENDEN BATES

- Parents, Doug and Kelly, and brother, Doug, all played/play Division I-A sports
- Grandfather is former UK Basketball player Gene Neff

SENIOR • TE • C.J. CONRAD

- Comes from a family of athletes
- Brother, Austin, is currently a redshirt freshman defensive end at Ohio
- There will be at least one parent at each of their games during the season
- Sister, Mackenzie, played collegiate softball at Akron and Coastal Carolina
- Both parents (Lois and Mike) played collegiate basketball at Tiffin University
- Grew up working on his grandfather's dairy farm, helping milk over 600 Holstein cows during the summers

JUNIOR • LB • KASH DANIEL

• Father, Scott, was a former professional bass fisherman

SOPHOMORE • P • MAX DUFFY

- Currently 25 years old, the oldest player on the team ... Turns 26 in April
- Second straight punter from Australia, following Matt Panton
- Has never played collegiate football

SENIOR • S • MIKE EDWARDS

- Wears a pink mouthpiece in memory of his aunt, Angie Evans, who passed away from breast cancer in 2013
- Wears No. 7 because he's a huge John Elway and Denver Broncos fan
- Nickname is the "Badger" because he is a fan of Tyrann Mathieu and has a blonde-dyed mohawk

continued on next page







CATS SCRATCHES CONTINUED

FRESHMAN • OL • KENNETH HORSEY

- Had open-heart surgery in April of 2018
- Competed in martial arts for 14 years

SOPHOMORE • C • DRAKE JACKSON

 Family owns and operates a popular barbeque business in Kentucky

FRESHMAN • RB • CHRIS RODRIGUEZ JR.

 Does not turn 18 until September and is the youngest player on the team

SOPHOMORE • RB • A.J. ROSE

- · Earned an Eagle Scout, the highest achievement or rank attainable in the Boy Scouting program of the Boy Scouts of America
- Only four percent of Boy Scouts are granted this rank after a lengthy review process

JUNIOR • RB • BENNY SNELL JR.

- Snell family has a legacy of running backs
- · His dad, Ben Snell Sr., starred as a running back at Ohio Northern and was drafted by the Baltimore Ravens then played in NFL Europe and the XFL
- · His great uncle, Matt Snell, was a running back for the New York Jets from 1964-72
- Matt Snell rushed for 121 yards and a touchdown in the Jets' stunning 16-7 upset of the Baltimore Colts in Super Bowl III

JUNIOR • OT • LANDON YOUNG

- · Runner-up in both shotput and discus at 2013 USATF National Junior Olympics Track and Field Championships
- Won the 2016 state wrestling title
- Is teaching himself how to play the banjo

ON THE WATCH LISTS

Josh Allen

- Bednarik Award
- **Butkus Award**
- Reese's Senior Bowl

Derrick BaityReese's Senior Bowl

Lynn Bowden Jr.

Paul Hornung Award

C.J. Conrad

- 2018 Allstate AFCA Good Works Team
- Mackey Award Wuerffel Trophy
- Reese's Senior Bowl

Max Duffy
• Ray Guy Award

Mike Edwards

- Bednarik Award
- Thorpe Award Bronko Nagurski Trophy
- Reese's Senior Bowl

Lonnie Johnson Jr.

Reese's Senior Bowl


Jordan Jones

Reese's Senior Bowl


Benny Snell Jr.

- Doak Walker Award
- Maxwell Award
- Walter Camp Player of the Year 2018 CFPA National Performer of the Year









- Junior Tavin Richardson played his best ball at the end of last season with 11 of his 27 catches coming in the last three games. Appropriately, he had his career-best showing in the Franklin American Mortgage Music City Bowl, with five catches for 88 yards.
- A set of sophomores, Josh Ali, Lynn Bowden Jr., Isaiah Epps, Zy'Aire Hughes and Clevan Thomas Jr., all have seen game action.
- Bowden posted career highs in both receptions (8) and yards (89) in the win over Murray State and is UK's leading receiver this season with 20 catches.
- Hughes scored a 49-yard touchdown on his first career offensive touch, ironically not being credited with a catch on the play after Benny Snell Jr. took the direct snap, passed to quarterback Terry Wilson, who latereled to Hughes.
- Freshman Allen Dailey Jr. (2 catches, 38 yards) scored his first career touchdown on an impressive 23-yard run and catch vs. Murray State.
- Freshman Akeem Hayes made his debut and recorded his first career catch vs. Murray State.

Offensive Line

- Offensive line coach John Schlarman enters his sixth season at Kentucky and once again his line is ready and able as they combine for 46 career starts among them, including 45 from 2017. The line boasts four returning starters who helped Benny Snell Jr., become the first player in school history with 1,000 rushing yards in back-to-back seasons.
- Sophomore Drake Jackson, out of Woodford County High School, took over the center position midway in the 2017 season and has been a fixture ever since.
- Stallings is a two-year starter in the offensive line, is currently stationed at right guard. He was named SEC Offensive Lineman of the Week after the win at Florida. Sophomore Mason Wolfe





- has seen reserve action at both center and right guard.
- Senior George Asafo-Adjei (6-5, 315) has seven consecutive starts at right tackle.
 Behind him is true freshman Darian Kinnard (6-5, 357).
- The Wildcats got a bad break during August practice when junior Landon Young, a returning starter at left tackle, sustained a knee injury and is out for the season. Redshirt freshman Naasir Watkins and sophomore E.J. Price are sharing the position. It is Price's first action at UK after sitting out a year via transfer from Southern California.
- Junior Logan Stenberg (6-6, 320) was a staple at left guard in all 13 games last season, while sophomore Luke Fortner (6-6, 293) provides depth in the rotation.

SPECIAL TEAMS PREVIEW

- Special teams coordinator Dean Hood brings a wealth of knowledge to the program as he is in his 31st year of college coaching.
- Senior kicker Miles Butler as made 2 of 3 field goals this season and all 18 extra points. He is succeeding four-year starter Austin MacGinnis (2014-17), UK's all-time scoring leader with 359 points.
- True freshman Chance Poore as shown a long-distance leg and could be called upon for long field goals. He was the No. 1 punter/ kicker in the 2018 class by ProKicker.com.
- For the second-consecutive season, UK
 has an Australian transplant handling the
 punting duties. Max Duffy as done very
 well, averaging 45.1 yards this season on
 nine punts with seven punts inside the 20yard line. He arrived in the United States
 as an early enrollee in January and used the
 off-season to learn American football rules,
 how to say "ya'll" and how to put on his pads
 correctly. Another Aussie, Matt Panton, was
 UK's punter in 2017. Duffy is currently on
 the watch list for the Ray Guy Award given
 annually to the nation's top punter.
- Hood's special teams blocked three kicks in 2017, two of which were crucial plays in Wildcat wins. UK special teams did not allow any blocked kicks nor allow a punt or kickoff return for a touchdown.
- Junior Grant McKinniss, the starting punter in 2016, is handling the kickoff duties this season.
- Senior Tristan Yeomans returns to handle the long snapping for punts, while junior Blake Best is the snapper for field goals and PATs.
- The kickoff return specialist, Lynn Bowden
 Jr., set UK records last season for most
 kickoff returns in a season (37), game (7 vs.
 Louisville) and most kickoff yards in a season
 (869). His 869 kickoff return yards ranked
 eighth most in SEC history. He is averaging
 18.0 yards per return this season.

• Senior David Bouvier has been handling punt returns and is averaging 8.6 per return.

DEFENSIVE PREVIEW

 The Kentucky defense will be one of the most experienced in the Southeastern Conference and the nation this season, with depth and size at each level of the unit. Seniors Josh Allen, Derrick Baity Jr., Mike Edwards, Jordan Jones, Adrian Middleton, Darius West and Chris Westry all have extensive resumes of quality play and give UK a chance to continue building on last season's successes.

Linebackers

- First-year outside linebackers coach Brad
 White inherited one of the nation's top pass
 rushers, Josh Allen, when he came on board
 in the spring.
- Rush end/linebacker Josh Allen has been a force on the outside, improving his numbers each season even as he sees more and more attention from opponents. The senior could have left for the NFL Draft but decided to come back for his final year, giving the Cats one of scariest pass rushers in the country.
- Allen has begun his senior year with a bang, totaling 25 tackles, 6.5 for loss, 3.0 sacks, and he caused a fumble that UK returned for a touchdown to clinch the win over Florida.
- Weakside linebacker Jordan Jones has 24 tackles, including 1.5 for loss, and had four pass breakups vs. Murray State. He missed four games last season due to injury but is looking to return to his 2016 form when he totaled 109 tackles and earned All-SEC honors.
- Sophomore Jamar "Boogie" Watson started the opener at strongside linebacker and had a career-high six tackles, along with a pass breakup.
- Junior middle linebacker Kash Daniel is the successor to the graduated Courtney Love after a two-year apprenticeship. Daniel leads the team and is fourth in the SEC in tackles with 32 stops.
- Senior Kengera Daniel has shown the versatility to play both defensive end and outside linebacker but is slated to be mostly used as a linebacker in 2018. He logged his first career sack vs. Eastern Michigan last season and has 11 career tackles.
- Redshirt freshmen who could make an impact include Chris Whittaker and Jordan Wright outside, and Jamin Davis and Alex King inside. Also, keep an eye on true freshman inside linebackers Chris Oats and DeAndre Square.
- Davis recorded his first career interception in the Murray State game.

Secondary

 Coach Steve Clinkscale is in his third season as the secondary coach and is joined by Dean Hood, who is sliding from linebackers to work

- with the defensive backs. The pair has nine experienced players to utilize, which gives UK one of the deepest units in the SEC at cornerback and safety.
- Senior safety Mike Edwards has earned a reputation as one of the league's top defensive backs, proving strong in run support while being an adept pass defender. He totaled 197 tackles the past two seasons (100 in 2016, 97 in 2017) with 9.5 tackles for loss and 8 career interceptions, including a team-high four last season. Edwards flirted with declaring for the NFL Draft a year early but returned and will be a stabilizing force on the back end of the defense.

Most Career INTs Among Active SEC Players

- 8 Mike Edwards, Kentucky
- 8 Mark McLaurin, Mississippi State
- 8 Greedy Williams, LSU

Most Career Passes Defended Among Active SEC Players

26 Mike Edwards, Kentucky26 Derrick Baity, Kentucky


- Senior Darius West is second on the team in tackles with 28 and he grabbed an interception at Florida. Last season, West ranked third on the team in total tackles with 86 and had a knack for producing turnovers and big plays in important moments.
- Sophomore Davonte Robinson is a backup safety. He has eight tackles this season and, on the final play of the game, returned a fumble 30 yards for a touchdown at Florida.
- Seniors Derrick Baity Jr. and Chris Westry are back together for a final season as two of the most experienced players in the SEC. The two have played in 82 combined games with 65 starts and snatched eight interceptions. Both players have more than 100 career tackles and at least 13 pass breakups. Baity was named SEC co-Defensive Player of the Week after having a hand in three turnovers in the second half of the Cats' 23-13 road win at South Carolina last season.
- Junior Jordan Griffin has been a luxury for the Cats the past two seasons, a player capable of starting who gave the defense three legitimate SEC cornerbacks against offenses increasingly deploying more receivers. Griffin picked off his first pass in a win over Vanderbilt and made 22 tackles in 13 games last season.
- Junior college transfer Lonnie Johnson
 Jr. showed big-time playmaking ability at
 cornerback in his first season at UK with 41
 total tackles, 3.0 tackles for loss, 1.0 sack and
 five pass breakups. He also blocked an extra
 point against Eastern Kentucky and started
 the final five games of the season. With a year
 of experience he is considered an important
 piece of the defensive puzzle in 2018.
- The Wildcats have a great deal of talented
















youth in the defensive backfield, including sophomore Cedrick Dort Jr. and redshirt freshmen Tyrell Ajian, who intercepted his first pass in the win over Mississippi State, and Yusuf Corker. Ajian and Corker made their career debuts vs. Central Michigan in the 2018 opener. Dort has has been hampered with injury.

 Freshmen Stanley Garner and Jamari Brown each made their debut vs. Murray State.

Defensive Line

- In his second season on the UK staff defensive line, coach Derrick LeBlanc likes what he sees this season. Despite not having a senior starter in 2017 the Cats held six opponents to less than 100 yards rushing, the first time a UK defense had done that since 1949.
- UK has played eight down linemen so far this season, the best depth the Wildcats have had on the front line in many years.
- Senior Adrian Middleton is in his third season

- as the starting defensive tackle. He has 70 tackles, including 9.5 for loss, during his career.
- Junior T.J. Carter really came on the second half of the 2017 season with three tackles for loss and three sacks over the final five games of the regular season. The defensive end started 12 games and recorded 18.0 tackles to go along with the tackles for loss and sacks. He also had two quarterback hurries and a pass breakup.
- UK was hit with heartbreaking news in fall camp when sophomore defensive end Josh Paschal was diagnosed with melanoma in his right foot. Paschal is undergoing treatment and his return is uncertain. Last season, he showed flashes of brilliance with 4.5 tackles for loss and 3.5 sacks and had bulked up to 278 pounds in the offseason. He had a critical blocked punt in the win over Eastern Michigan and was named SEC Special Teams Player of the Week.
- The towering presence on the UK defensive

- line is Calvin Taylor Jr., who stands 6-foot-9. The junior earned his first start against Northwestern in the Music City Bowl and finished the 2017 season with 22 tackles, 1.0 tackle for loss and 1.0 sack.
- Senior Tymere Dubose is part of the Youngstown-Lexington pipeline and should see significant time at tackle this season. In 23 career games he has 16 tackles and 2.5 tackles for loss and a sack.
- Sophomore nose guard Quinton Bohanna opened some eyes in 2017 as a true freshman, stepping in and playing very well without having any collegiate experience. The 340-pounder started the final five games of the season and was credited with 14 tackles on the year.
- Junior Phil Hoskins and sophomore Kordell Looney showed flashes in 2017 and will provide much-needed depth on the interior of the line. Hoskins recorded his first career sack in the win over Florida.

DEPTH CHARGE IN THE D-LINE

- A key factor of the Kentucky defense this season has been the improved depth in the down lineman positions – noseguard, tackle and end -- in UK's 3-4 defense.
- Eight Wildcats have seen significant action this season in the D-Line – noseguards Quinton Bohanna, Tymere Dubose and Marquan McCall; tackles Adrian Middleton, Kordell Looney and Phil Hoskins; and ends Calvin Taylor and T.J. Carter. A year ago, UK used fewer players and the starters played significantly more snaps.
- The ability to keep a fresher rotation in the game is paying off significantly. This year's D-Line has combined for 5.5 tackles for loss, including 3.5 quarterback sacks, to this point of the season. Through four games last year, the linemen had totaled 1.5 TFL and no sacks.

LIVING ON THE EDGE

- Kentucky pass rushing aficionado Josh Allen has taken up residence in opposing quarterbacks' minds for several years but now has a young protege who is looking to be the Cats' next great edge rusher.
- Allen has 17.5 sacks and 25.0 tackles for loss in 42 career games. He also has forced seven fumbles, picked off a pass and registered 12 quarterback hurries.

Most Career Sacks Among All Active FBS Players

- 29.5 Jaylon Ferguson, Louisiana Tech26 Oshane Ximines, Old Dominion
- 20.5 Clelin Ferrell, Clemson
- 19 Sutton Smith, Northern Illinois
- 18.5 Porter Gustin, USC
- 17.5 Josh Allen, Kentucky
- 17.5 Nick Bosa, Ohio State
- 17.5 Brian Burns, Florida State



• Josh Paschal, from Olney, Maryland, was promoted to full "Blitz Bro" status after a strong freshman campaign. Paschal finished with 17 tackles, 4.5 tackles for loss this season, including 3.5 sacks, and blocked a punt. He is currently out due to a melanoma in his foot.

BENNY IN THE RECORD BOOKS

Throughout his career, Benny Snell Jr. has continued to etch his name into the Kentucky record books. Here's a snapshot of his records in each of his three seasons:


FRESHMAN:

- In 2016, earned All-SEC Freshman honors after rushing a team-high 186 times for 1,091 yards and 13 touchdowns, averaging 5.9 yards per carry
- The 1,091 rushing yards is a school record for most rushing yards by a freshman, besting Moe Williams who had 928 rushing yards as a freshman in 1993
- Had 13 rushing touchdowns, breaking Randall Cobb (2008)'s record for most rushing TDs by a UK freshman (7) and most total touchdowns (9)
- Had the most rushing TDs in a single season (13) since Artose Pinner had 13 in 2002
- With 152 yards against Austin Peay, he eclipsed 100 yards on the ground for the fifth time, setting the school's freshman record for most 100-yard rushing games in a season
- First UK player with a rushing touchdown in three consecutive games since Derrick Locke in 2010 and first freshman with a rushing touchdown in three consecutive games since Randall Cobb in 2008
- First freshman in school history to have 100 rushing yards and a rushing touchdown in three consecutive games
- His career-high 192 yards rushing vs. Mizzou set a school record for most rushing yards by a freshman in a single game ... Previous high was Derick Logan's 186 yards against Mississippi State on Nov. 9, 1996
- The 192 rushing yards tied for the ninth most in a single game in school history and the most since Rafael Little rushed for 198 yards vs. Vanderbilt on Nov. 12, 2005
- His 38 carries vs. Mizzou were the most since Derick Logan had 41 attempts vs. Mississippi State in 1996
- His five rushing TDs in the first four games of 2016 were the most by a UK player in his first four games of his freshman season in school history
- Had one of the best rushing touchdownto-carry ratios by any Kentucky player since rushing TDs were tracked at UK beginning in 1949 (min. 100 career carries)
- Finished ninth in the SEC in total rushing yards per game (83.9)


SOPHOMORE:

• In 2017, earned All-SEC First Team honors



















after totaling 1,333 total rushing yards and 19 TDs

- Set the UK career record for rushing TDs (32)
- Became the first player in school history to rush for 1,000 yards in consecutive seasons
- Set the school record for most rushing yards by a sophomore
- Became just the third player in SEC history to have at least 1,000 rushing yards and at least 13 rushing touchdowns in both his freshman and sophomore seasons, joining Herschel Walker (Georgia, 1980-1981) and Knowshon Moreno (Georgia, 2007-2008)
- Set school record for most total touchdowns in a season in 2017 (19), most rushing touchdowns in a season (19) and most points in a season (116)
- Had seven 100-yard games (tied for second in school history)
- Finished third in the SEC in total rushing yards and rushing yards per game (102.5)

JUNIOR (Career charts on page 31):

- Currently leads the SEC in rushing and ranks third natioanlly in total rushing yards with 540.
- Ranks fifth on UK's career rushing list with 2,964 yards.
- Only the fifth player in SEC history to reach 2,400 career yards prior to his junior season.
- Just the ninth player in school history to reach 2,000 in his career
- School record for career rushing touchdowns is now 39.
- School record for total career touchdowns (39).
- Ranks fourth on UK's career scoring list with 236 points.
- Ranks fifth on UK's career rushing attempts list with 535.
- Has 15 100-yard games in his career which ranks second in school history ... Three already this season.
- Kentucky is 12-3 when Snell rushes for at least 100 yards.

Most Career Rushing TDs Among All Active FBS Players

54 Devin Singletary, Florida Atlantic 47 Myles Gaskin, Washington 39 Benny Snell, Kentucky

38 Nick Fitzgerald, Mississippi State

Most Career Rushing Yards Among Active FBS Juniors


3282 Devin Singletary, Florida Atlantic 2997 Justice Hill, Oklahoma State 2964 Benny Snell, Kentucky

Most Career Points Per Game Among All Active FBS Non-Kickers

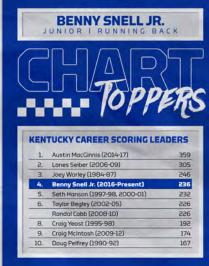
11 Devin Singletary, Florida Atlantic

9.4 Zach Abey, Navy
7.9 Benny Snell, Kentucky
















Most Career Rushing Touchdowns Prior To Senior Season, SEC History

39	Benny Snell, Kentucky (2016-present)
40	Leonard Fournette, LSU (2014-2016)
41	Darren McFadden, Arkansas (2005-2007)
42	Mark Ingram, Alabama (2008-2010)
42	Derrick Henry, Alabama (2013-2015)
43	Tim Tebow, Florida (2006-2008)
49	Herschel Walker, Georgia (1980-1982)

BENNY THE BULLDOZER

- Benny Snell Jr., has earned a reputation as one of the nation's fiercest runners, flashing the speed to take it the house but also an ability and willingness to run through defenders for the touch yardage that moves the chains. The proof is in the YAC (yards after contact):
- Snell accumulated 897 rushing yards after contact in his his first two seasons, which includes yardage lost on negative rush plays.
- The total ranked eighth nationally in 2017 according to *Pro Football Focus*.
- Snell leads all returning SEC running backs with 44 missed tackles forced on his rushing attempts, 14 more than Alabama's Damien Harris and Mississippi State's Aeris Williams.

QUICKEST TO 3,000

- Benny Snell Jr., has 2,964 career rushing yards through 28 career games with at least one rushing attempt. He's on pace to be the quickest player in school history to reach 3,000 career rushing yards. Moe Williams reached 3,000 career rushing yards in his 32nd game with a rushing attempt and Sonny Collins reached 3,000 career rushing yards in his 33rd game with a rushing attempt.
- If Benny has at least 36 rushing yards within his next three games with a rushing attempt he would be the fifth SEC player since 2000 to reach 3,000 career rushing yards within their first 30 career games with a rushing attempt.

Fewest Career Games With A Rushing Attempt To Reach 3,000 Career Rushing Yards, SEC Players (Since 2000)

- 1. 26 Leonard Fournette, LSU (2014-2016)
- 2. 27 Darren McFadden, Arkansas (2005-2007)
- 3. 29 Nick Chubb, Georgia (2014-2016)
- 4. 29 Todd Gurley, Georgia (2012-2014)

CONRAD AMONG TOP UK TIGHT ENDS

Senior tight end C.J. Conrad has proven to be one of the most dangerous players at his position in the country and continues to move up the UK career charts in his final season.

Career Receptions-to-TD Radio

_			
2.	Howard Schneller	nberger (1952-55)	4:1
Τ.	Adion boone (20)	01 02)	3.03.1

Steve Meilinger (1951-53)
 Al Bruno (1948-50)
 4.41:1
 4.73:1

5. Stevie Johnson (2006-07) 5.14:1

6. Lance Mickelson (1997-98) 5.33:1 C.J. Conrad (2015-present) 6.67:1

Most Career Receiving TD's by Tight End

1.	James Whalen (1997-99)	13
2.	Jacob Tamme (2004-07)	11
3.	C.J. Conrad (2015-present)	9
	Derek Smith (1999-2001)	9

Most Career Receiving Yards by Tight End

	tt tarter metering rands sy	
1.	Jacob Tamme (2004-07)	1,417
2.	James Whalen (1997-99)	1,324
3.	Derek Smith (1999-2001)	1,224
4.	Jim Campbell (1978-81)	793
5.	C.J. Conrad (2015-present)	755
6.	Mark Wheeler (1983-86)	735

COMEBACK CATS

The Cats' never-say-die attitude and dedication to mental toughness has shined in recent seasons, including the 2018 season opener vs. Central Michigan when they erased a 17-7 deficit on the way to a 35-20 victory. Since 2014, UK has more wins than any SEC program when trailing by at least 10 points at some point during the game.

8 - KENTUCKY

- 7 Tennessee
- 5 South Carolina, Vanderbilt

DOUBLE DIPPING

 Heading into the 2018 season there are only seven schools in FBS/Division I that maintain at least two straight seasons of playing in a bowl game and the basketball program earning a bid to the NCAA men's basketball tournament. Kentucky has done so in consecutive years after making the TaxSlayer Bowl and Franklin American Mortgage Music City Bowl:

West Virginia - 4

Miami (Fla.) - 3

Michigan - 3

KENTUCKY - 2

Florida State - 2

Kansas State - 2

Virginia Tech – 2

SNAP TO IT

- Kentucky entered the season without any quarterback on its roster having ever stepped on the playing field during a game, as none of the Cats' top four projected quarterbacks have taken an FBS snap. Furthermore, this as the first time since 2000 that the Cats open a season without a quarterback having thrown a single pass.
- The Cats are one of the few programs in the country in that position this season, with Minnesota and Nebraska also opening the year without any experience. For Kentucky, returnees Danny Clark, Gunnar Hoak and Walker Wood all watched the 2017 season,

while signee Terry Wilson came from junior college after a redshirt season at Oregon. Nebraska will have a transfer with FBS experience on its roster but he is sitting out as a transfer, while Minnesota has only freshmen and redshirt freshmen.

START ME UP

 Although Kentucky had to replace quarterback Stephen Johnson, linebacker Courtney Love and kicker Austin MacGinnis, amongst others, the Cats still rank among the leaders in most starters returning for the 2018 season. The Cats are tied for 11th in overall starters back, ninth in positional starters, second in defensive starters and 14th in offensive starters:

Overall (including specialists: PK, P, LS)

Baylor: 22 (9 offense, 9 defense, 4 specialists [2 snappers])

Michigan State: 22 (10 offense, 9 defense, 3 specialists)

Florida: 20 (10 offense, 9 defense, 1 specialist) Michigan: 20 (8 offense, 9 defense, 3 specialists) UAB: 20 (10 offense, 7 defense, 3 specialists) Utah State: 20 (9 offense, 9 defense, 2 specialists)

Arizona: 19 (7 offense, 9 defense, 3 specialists)
Ball State: 19 (9 offense, 7 defense, 3 specialists)
Kansas: 19 (8 offense, 9 defense, 2 specialists)
North Texas: 19 (9 offense, 8 defense, 2 specialists)

Boise State: 18 (6 offense, 10 defense, 2 specialists)

KENTUCKY: 18 (7 OFFENSE, 9 DEFENSE, 2 SPECIALISTS)

Mississippi State: 18 (9 offense, 8 defense, 1 specialist)

Position Starters (Offense and Defense):

Florida: 19 (10 offense, 9 defense)
Michigan State: 19 (10 offense, 9 defense)
Utah State: 18 (9 offense, 9 defense)
Kansas: 17 (8 offense, 9 defense)
Michigan: 17 (8 offense, 9 defense)
Mississippi State: 17 (9 offense, 8 defense)
North Texas: 17 (9 offense, 8 defense)
UAB: 17 (10 offense, 7 defense)
Arizona: 16 (7 offense, 9 defense)
Boise State: 16 (6 offense, 10 defense)
Ball State: 16 (9 offense, 7 defense)
KENTUCKY: 16 (7 OFFENSE, 9 DEFENSE)

Offense

Florida: 10 Michigan State: 10 UAB: 10 Ball State: 9 Baylor: 9 Northern Illinois: 9 Mississippi State: 9 Missouri: 9 North Texas: 9 Old Dominion: 9





3 60.1



Purdue: 9 Utah State: 9 Wisconsin: 9 Fresno State: 8 Kansas: 8 **KENTUCKY: 8** Maryland: 8 Michigan: 8 South Carolina: 8 Syracuse: 8 Wake Forest: 8

Defense Boise State: 10 Akron: 9

Arizona: 9 Baylor: 9

Boston College: 9 Florida: 9

Kansas: 9 **KENTUCKY: 9** Michigan: 9 Michigan State: 9 Utah State: 9

BRING THE WHOLE CREW

- The UK defense will have arguably its most experienced and deepest unit yet since coach Mark Stoops took over, returning 14 of its top 19 tackles from 2017, including five of the top six. Led by senior safeties Mike Edwards and Darius West, the returning Cats totaled 573 tackles, 40.5 tackles for loss and 19.5 sacks a year ago. Edwards (97.0/4.0/1.0) and West (86.0/4.0 TFL) give the defense consistent playmaking and a presence at the back end of the unit.
- In addition to those two, All-SEC linebacker Josh Allen opted against entering the National Football League Draft early and is back, bringing his 65 total tackles, 9.5 tackles for loss and 7.0 sacks with him. Add senior linebacker Jordan Jones (64 tackles, 7.5 TFL, 2.0 sacks) and you've got an intimidating linebacker corps.
- Returnees who started at least one game in 2017 (total tackles):

S Mike Edwards (97) S Darius West (86) LB Josh Allen (65) LB Jordan Jones (64) CB Derrick Baity Jr. (49)

CB/S Lonnie Johnson Jr. (41)

CB Chris Westry (34)

DL Adrian Middleton (25)

DL Calvin Taylor (22)

CB Jordan Griffin (22)

DB Davonte Robinson (19)

DL T.J. Carter (18)

LB Josh Paschal (17)

DL Quinton Bohanna (14)

EARNED NOT GIVEN

A trio of Wildcats earned the ultimate sign of respect from the coaching staff, being rewarded with full scholarships after

CATS IN THE PROS

A total of nine former Kentucky Wildcats are currently on National Football League rosters, with two additional players in the CFL. Here is the list, along with their years at UK:

<u>Arizona Cardinals</u> #98 Corey Peters, DT (2006-09)

<u>Baltimore Ravens</u> #90 Za'Darius Smith, OLB (2013-14)

Chicago Bears

#59 Danny Trevathan, LB (2008-11)

<u>Green Bay Packers</u> #18 Randall Cobb, WR (2008-10)

New Orleans Saints

#75 Larry Warford, G (2009-12)

<u>New York Jets</u> #54 Avery Williamson, LB (2010-13)

<u>Pittsburgh Steelers</u> #48 Bud Dupree, OLB (2011-14) #41 Farrington Huguenin, LB (2012-15)

<u>Tennessee Titans</u> #59 Wesley Woodyard, LB (2004-07)



CATS IN THE CFL

Cory "C.J." Johnson, DT (2014-15) Winnipeg Blue Bombers

Micah Johnson, LB (2006-09) Calgary Stampeders

- arriving in Lexington as walk-ons. Senior wide receiver David Bouvier, senior kicker Miles Butler and junior running back Zach Johnson all were placed on scholarship in a team meeting during training camp, sending teammates into a frenzy of happiness.
- Bouvier (Lexington, Ky.) is a local product who has shown an aptitude for special teams and caught a nine-yard pass in the 2016 TaxSlayerBowl. The 5-foot-9, 168-pounder is a three-time member of the SEC Academic Honor Roll and three-time Dean's List honoree. He caught a scoring pass in each of the Cats' first two games of 2018.
- Butler (Paducah, Ky.) has the most playing experience of the three, having handled punt duties during the Vanderbilt game last season, when he averaged 38.7 yards on three kicks, with all three punts being placed within the 20-yard line. In 2015, he made all four of his field goal attempts and 11 of 12 PATs. His career long field goal is 46 yards. The 5-foot-9, 165-pounder has been named to the Dean's List for seven semesters and earned SEC Academic Honor Roll for 2015-17.
- Johnson (Cincinnati, Ohio) is in his third season with the program after opting to walk on out of Colerain High School. The 5-foot-10, 185-pound back saw action in eight games last season on special teams and returned a pair of kickoffs for 35 yards.

HERE, THERE, EVERYWHERE


- While most college football programs recruit regionally, Kentucky has expanded its reach as far west as Colorado, east to New Jersey, north to Michigan and south to Florida. Furthermore, the Cats have a second punter/ kicker in as many years from Australia, tapping into the ranks of young men who have a history with Australian rules football.
- The Cats' geographic roster breaks down in 17 different states and Australia: Ohio (28), Kentucky (27), Florida (19), Georgia (11), Maryland (3), Oklahoma (3), Tennessee (3), Alabama (3), Louisiana (2), Michigan (2), Colorado (1), Indiana (1), Mississippi (1), New Jersey (1), North Carolina (1), Virginia (1), South Carolina (1) and Australia (1).

WHAT'S IN A NAME?

- UK's uniform preparers have a little extra work to do this season and a little less space with which to do it. The Cats have 10 players whose names have "Jr." in it, two that are hyphenated and three that could stump even the top finishers in the National Spelling Bee.
- The 10 players who are a "Jr." include: Derrick Baity Jr., Lynn Bowden Jr., Allen Dailey Jr., Christopher Rodriguez Jr., Cedrick Dort Jr., Lonnie Johnson Jr., E.J. Price (Edward Junior), Benny Snell Jr., Calvin Taylor Jr., and Clevan Thomas Jr.



• The Cats also have Abule Abadi-Fitzgerald, who has 16 characters in his last name, as well as George Asafo-Adjei and three Berezowitz brothers (Brayden, Bryan and Zac).



ROSE IS AN EAGLE

- Junior RB A.J. Rose earned an Eagle Scout, the highest achievement or rank attainable in the Boy Scouting program of the Boy Scouts of America
- Only four percent of Boy Scouts are granted this rank after a lengthy review process
- Other Notable Eagle Scouts
- >> Neil Armstrong Astronaunt
- >> Gerald R. Ford first Eagle Scout to serve as President
- >> Peter McLoughlin President of the Seattle Seahawks
- >> Steven Spielberg Filmmaker
- >> Sam Walton- Founder of Wal-Mart
- >> Reed Timmer Famous storm chaser

CATS TIE/IMPROVE WIN TOTAL

UK is one of only two schools in the nation (New Mexico State is the other) that has tied or improved its win total in each of the last five seasons:

- 2012: two wins
- 2013: two wins (first season under Coach Mark Stoops)
- 2014: five wins
- 2015: five wins
- 2016: seven wins
- 2017: seven wins

CATS ON NATIONAL AWARD WATCH LISTS

- Six UK football players have earned a spot on a national award watch lists.
- They are: Josh Allen (Bednarik Award Watch List and Butkus Award Watch List); Lynn Bowden Jr. (Paul Hornung Award Watch List); C.J. Conrad (2018 Allstate AFCA Good Works Team, Mackey Award Watch List, Wuerffel Trophy Watch List); Mike Edwards (Bednarik



COUCH NAMED TO COLLEGE FOOTBALL HOF BALLOT

Former Kentucky quarterback Tim Couch has been named to the 2019 ballot for induction into the College Football Hall of Fame, the National Football Foundation (NFF) & College Hall of Fame announced. Couch is one of 76 players and six coaches from the Football Bowl Subdivision and 100 players and 32 coaches from the divisional ranks.

- A storied name of the Kentucky program, Couch, was the team's quarterback from 1996-98. After giving up his senior season of eligibility, he was drafted as the No. 1 pick by Cleveland in the 1999 NFL Draft. In 1998, the junior quarterback was named a first-team All-American and consensus Southeastern Conference Player of the Year. Couch completed 400 of 553 passes for 4,275 yards and 36 touchdowns and led the nation in pass completions while ranked second in completion percentage, passing yardage and touchdown passes, and fourth in total offense. After guiding the Wildcats to the Outback Bowl, UK's first New Year's Day bowl appearance in 47 years, Couch finished fourth in Heisman Trophy balloting. He was also a finalist for the Davey O'Brien National Quarterback Award as a junior and sophomore. His breakout sophomore campaign featured 363 of 547 passes completed for 3,884 yards and 37 touchdowns while leading the nation in pass attempts, completions, yardage, and completion percentage. Also during his sophomore year, Couch earned second-team All-SEC honors and finished ninth in Heisman voting. He played in seven games as a true freshman, with two starts. Career wise, Couch completed 795 passes on 1,184 attempts for 8,435 yards and 74 touchdowns. The legend ended his career with seven NCAA records, 14 SEC records, and 26 school records
- The announcement of the 2019 Class will be made Monday, Jan. 7, 2019, in Santa Clara, Calif.
 The city is serving as the host for the CFP National Championship, which will be played later that day at Levi's Stadium.

Award Watch List, Thorpe Award Watch List, Bronko Nagurski Trophy Watch List; Benny Snell Jr. (Doak Walker Award Watch List, Maxwell Award Watch List, Walter Camp Player of the Year Watch List) and Max Duffy (Ray Guy Award).

UK ADEPT AT HOLDING THIRD-QUARTER LEADS

- Kentucky has won 41 of its past 43 games when staked to a lead at the end of the third quarter, dating back to a 2008 loss vs. South Carolina
- UK is 24-2 in the Mark Stoops era when holding a third-quarter lead. The only losses were in 2016 vs. Georgia and 2017 vs. Florida. The Cats avenged the 2017 Florida defeat in 2018 by ending a 31-game losing streak to the Gators.

ACADEMIC SUCCESS

- Kentucky currently has two players on its roster who have already earned their undergraduate degrees in David Bouvier and Adrian Middleton.
- Twelve Wildcats (George Asafo-Adjei, Dorian Baker, Blake Best, Miles Butler, C.J. Conrad, Tymere Dubose, Mike Edwards, Lonnie Johnson, Bunchy Stallings, Calvin Taylor, Darius West and Tristan Yeomans) are all expected to graduate in December with their undergraduate degrees
- Last season, Kentucky had 20 total graduates, including three who earned a master's degree (Dylan Greenberg, Jacob Hyde, Austin MacGinnis).
- Last season, UK had 27 players on the 2017 SEC Fall Academic Honor Roll.
- Several players have strong cume GPAs over their academic careers, including Miles Butler (4.0), Brayden Berezowitz (4.0), Bryan







Berezowitz (4.0), Luke Fortner (3.965), Brett Slusher (3.881), Donald Smith (3.690) and David Bouvier (3.564).



THREE WILDCATS DO SERVICE WORK IN **ETHIOPIA**

- In May of 2018, three Wildcats, offensive tackle George Asafo-Adjei, offensive guard Bunchy Stallings and long snapper Tristan Yeomans, were chosen by the athletic department to participate in a service/educational trip to the Ethiopia. During the week-long trip, they interacted with residents of impoverished communities, visited and helped paint a preschool, constructed wooden shoe-shining boxes, delivered blankets to widows.
- UK has taken football student-athletes to Ethiopia on a service trip since 2011. Due to the state department's travel ban to Ethiopia in 2017, the Cats visited the Dominican Republic.
 - 2011: Stuart Hines, Danny Trevathan
 - 2012: Mikie Benton, Matt Smith, Larry Warford
 - 2013: Kevin Mitchell, Jonathan George, Avery Williamson
 - 2014: Alvin "Bud" Dupree, Landon Foster, Bravlon Heard
 - 2015: Austin MacGinnis, Marcus McWilson, Alex Montgomery
 - 2016: Greg Hart, De'Niro Laster, Courtney Love
 - *2017: Jordan Bonner, C.J. Conrad, Denzil Ware (Dominican Republic)
 - 2018: George Asafo-Adjei, Bunchy Stallings, Tristan Yeomans

ELEVEN-YEAR OLD LUKE KLAUSING SIGNS WITH UK FOOTBALL

- Head coach Mark Stoops announced the signing of 11-year-old wide receiver Luke Klausing of St. Agnes Catholic School in Louisville. Kentucky to a national letter of intent on Aug. 1.
- Klausing was named the newest member the Kentucky football team during an inspirational Team IMPACT Signing Day celebration at Kroger Field. The event was sponsored by Vertex Pharmaceuticals.
- Klausing is one of 30,000 patients in the United States living courageously with cystic fibrosis (CF), a disease predominantly diagnosed in children by the age of 2. He was

- diagnosed at five days old. By sponsoring Signing Days of children with CF, Vertex Pharmaceuticals helps spread awareness for the disease—and the life-long, positive effects Team IMPACT has on these children.
- Team IMPACT is a national nonprofit that connects children facing serious and chronic illnesses with local college athletic teams, forming lifelong bonds and life-changing outcomes. Through the support of Vertex Pharmaceuticals, children who have CF, like Luke sign with local college athletic teams and become an official member of the team to support the child's physical, social and emotional needs. By being a part of the Kentucky Football program, Luke will attend Wildcats practices, games, team dinners, events and more.
- His bio is located in the Player Bio section of the game notes.

COACHING CHANGES

- Dean Hood switched responsibilities from outside linebackers to defensive backs. He remains the special teams coordinator.
- Michael Smith, a 25-year coaching veteran, was hired as wide receivers coach, replacing Lamar Thomas. Smith had spent much of his career at Kansas State before the past five years at Arkansas as the receivers coach.
- Brad White, who spent the past six seasons as an assistant coach with the NFL's Indianapolis Colts, is the new outside linebackers coach. White spent time on the Wake Forest, Murray State and Air Force staffs before moving to the NFL.

MID-YEAR ENROLLEES

• Kentucky welcomed six mid-year enrollees to the program in January of 2018. Two are junior college transfers, one is a sophomore and three are true freshmen:

Max Duffy, Punter

6-1, 194, So.-TR.

Perth, Australia (Curtin/Kent Street)

Stanley Garner, Cornerback

6-2, 180, Fr.-HS

Parkway, Fla. (Dillard)

Tyler Markray, Running Back

5-10, 214, Fr.-HS

West Bloomfield, Mich.

(Walled Lake Central)

DeAndre Square, Linebacker

6-1. 205. Fr.-HS

Detroit, Mich. (Cass Tech)

Domonique Williams, Cornerback

5-10, 184, Jr.-JC

Knoxville, Tenn. Highland CC/Fulton)

Terry Wilson, Quarterback

6-3, 205, So.-JC

Oklahoma City, Okla.

(Garden City CC/Oregon/Del City)

KENTUCKY'S YOUNGSTOWN BOYS

• As a neighbor of Pittsburgh, a.k.a. Steel City USA, Youngstown, Ohio has a reputation as a blue collar community defined by hard work and relationships forged over generations that are stronger than steel. Kentucky's football program is, in many ways, defined by that bond as it creates a southern alumni club from Youngstown, the hometown of head coach Mark Stoops and several other key members of the program. Below is a list of staffers and players from Youngstown, Ohio:

Mark Stoops - Head Coach (Cardinal Mooney)

Vince Marrow - Recruiting Coord./Tight Ends (Cardinal Mooney)

Steve Clinkscale - Defensive Backs (Chaney)

Frank Buffano - Director of Operations (Cardinal Mooney)

Lynn Bowden Jr. - Wide Receiver (Warren Harding)

Jordan Jones - Linebacker (Cardinal Mooney)

Tymere Dubose - Defensive Tackle (Youngstown Christian)


DID YOU KNOW?

- This is the 128th season of intercollegiate football for Kentucky.
- A picture of longevity, UK Equipment Manager **Tom Kalinowski** is in his 41st season in that role. A group of former players, staff members and current UK coaches pitched in during the summer of 2017 to surprise him with a new Ford Escape.
- The Kentucky cheerleaders have won an unprecedented 23 national cheerleading championships, including 19 of the last 23, at the annual Universal Cheerleaders Association championships.
- Kentucky is one of only 10 schools that have won an NCAA men's basketball championship while also having a claim on a national championship in football.
- UK is one of only seven universities in the U.S. that have programs in agriculture, engineering, law, medicine and pharmacy on a single campus.



KROGER FIELD

On game day, Kroger Field often becomes the third-largest city in Kentucky.



- Since its opening in 1973, Kentucky has played 294 games within the friendly confines of newly-named Kroger Field. UK has a 159-132-4 record (.546), 23-16 under Mark Stoops.
- UK announced its first sellout since 2015 when 62,945 fans attended the Florida game on Sept. 23, 2017.
- Since the 1999 expansion, UK has averaged 62,382 fans per game and ranked in the nation's top 30 teams in attendance in 14 of the last 16 season. Both the single game and season attendance record has been broken in recent years.
- The playing surface is named C.M. Newton Grounds at Kroger Field in honor of the former UK Director of Athletics.

KROGER FIELD

Commonwealth Stadium was renamed to Kroger Field in May of 2017. The agreement--which is between Kroger and JMI Sports, UK's multimedia rights partner-- begins at approximately \$1.85 million annually with a term of up to 12 years. With the partnership, Kroger becomes the Official Fuel Partner of the University of Kentucky and the Official Grocery Partner of Move-In at UK while also providing additional engagement opportunities with UK students. Per the agreement, Kroger is also the Official Nutrition and

Pharmacy Partner of UK Athletics. Kroger Field was transformed into a state-ofthe-art facility after a \$126-million reinvention which was completed prior to the 2015 season. The project was handled by HNTB. The outside of the stadium underwent a dramatic external facelift, receiving a modern look, but one that remained uniquely Kentucky. Inside, the capacity of Kroger Field was reduced over the course of the two-year project to approximately 61,000, but the value of all remaining seats were increased, from the top of the upper deck to front-row seats at midfield. Concourses were revamped and widened throughout the stadium with improved concessions, restrooms and security. Players and coaches reaped the benefits of the new Kroger Field as well, as home-team facilities were built, and a multi-purpose recruiting room hosts future Wildcats on their on-campus visits.

FACTS AND FIGURES

Seating Capacity: 61,000, including the Commonwealth Suites. New bench-back seating has been installed in the South upper level of Kroger Field.

<u>Playing Field:</u> UK switched from natural grass to synthetic turf for the 2015 season. Other SEC schools with a turf surface are: Arkansas, Mississippi State, Missouri and Vanderbilt.

Video Boards: Video boards by Daktronics measuring at 39 by 79 feet, each, bring a total of 6,162 square feet of video capability. The video boards put UK among the nation's leaders in video square footage. The interior seating bowl also has LED ribbon boards.

Sound System: Sportsound system delivers pounding bass energy, smooth mid- and highrange frequencies, and high-impact entertainment. Components of the sound system include a main speaker cluster behind the end zone, under-balcony speakers and concourse speakers.

GAME DAY EXPERIENCES

The "Cat Walk" on Talbott Todd Way: With the unveiling of the new \$45 million Kentucky Football Training Facility in August of 2016, the headquarters of the program moved next door to Kroger Field. That means the Cat Walk presented by Chevy will still begin outside Gate 1 two hours and 15 minutes prior to kickoff, but the team roceeds past Gate 1 and between Kroger Field and Nutter Field House which has been dedicated to former Wildcat Talbott Todd (1963-65). Todd, who passed away from ALS in August of 2017, was an avid supporter of the program. From Talbott Todd Way the team will walk to the locker room in the Joe Craft Kentucky Football Training Facility.

Pregame concerts: The Kentucky Football Pregame Concert Series has returned for the 2018 season. Concerts will begin on the stage outside Gate 12 immediately following the Cat Walk and last until 30 minutes prior to kickoff. The Cat Walk takes place two hours and 15 minutes prior to kickoff.

Coca Cola Fan Zone: Fans of all ages, but especially the younger Wildcats, will enjoy playing at the Fan Zone located in Nutter Field House. It will have inflatable games, free posters, face tattoos and more, available two hours before kickoff.

TOP ATTENDANCES FOR KROGER FIELD

- 63,407 Auburn, 2015 1.
- 63,380 EKU, 2015 2.
- 63,040 Florida, 2015 3.
- 62,965 Florida, 2017 4.
- 5. 62,933 UL Lafayette, 2015







WHEN WAS THE LAST TIME ...

KENTUCKY

SCORED 40 POINTS: 48 VS. MURRAY STATE, SEPT. 15, 2018

Scored 50 points: 62 vs. New Mexico State, Sept. 17, 2016

Scored 60 points: 62 vs. New Mexico State, Sept. 17, 2016

Scored 70 points: 77 vs. Texas El-Paso, Sept. 7, 2002

Scored 80 points: 83 vs. North Dakota, Nov. 18, 1950

Shut Out an Opponent: vs. Miami (42-0), Sept. 5, 2009

SHUT OUT AN OPPONENT IN THE 2ND HALF: VS. MISSISSIPPI STATE, SEPT. 22, 2018

SCORED ON FIRST SERIES: TD, VS. MURRAY STATE, SEPT. 15, 2018

Scored on first play from scrimmage of game: at Louisville, Nov. 26, 2016

SCORED A TD ON FIRST SERIES: VS. MURRAY STATE, SEPT. 15, 2018 HAD 25 FIRST DOWNS: 28 VS. MISSISSIPPI STATE, SEPT. 22, 2018

Had 30 First Downs: 30 vs. Mississippi State, Oct. 25, 2015

HAD 250 YARDS RUSHING: 303 AT FLORIDA, SEPT. 8, 2018

HAD 300 YARDS RUSHING: 303 AT FLORIDA, SEPT. 8, 2018

Had 400 yards rushing: 443 vs. Tennessee, Nov. 13, 2016 Had below 50 yards rushing: 48 vs. Florida, Sept. 28, 2013

Had 300 yards passing: 352 at Louisville, Nov. 26, 2016

Had 400 yards passing: 401 vs. Mississippi State, Oct. 25, 2014

Had below 50 yards passing: 49 vs. Vanderbilt, Oct. 8, 2016

Had 300 yards rushing and passing: (381/311) vs. New Mexico State, Sept. 17, 2016

HAD 500 YARDS TOTAL OFFENSE: 528 VS. MURRAY STATE, SEPT. 15, 2018

Had 600 yards total offense: 635 vs. Tennessee, Nov. 13, 2016 Had below 200 yards total offense: 161 at Alabama, Oct. 1, 2016

HELD OPP. BELOW 100 YARDS RUSHING: 56, VS. MISSISSIPPI STATE, SEPT. 22, 2018

Held opp. below 50 yards rushing: 13 vs Eastern Michigan, Sept. 30, 2017

Held opp. below 100 yards passing: 27 vs. Austin Peay, Nov. 19, 2016

Held opp. below 50 yards passing: 27 vs. Austin Peay, Nov. 19, 2016

Held opponent below 200 yards total offense: 139 vs. Vanderbilt, Sept. 27, 2014

Held opp. below 100 yards total offense: 91 vs. Vanderbilt, Nov. 16, 1996

Recorded a safety: at Mississippi State, Nov. 24, 2013

Recorded zero penalties: vs. Auburn, Oct. 17, 2009

Had a player with 30 rush attempts: 32 by Benny Snell at South Carolina, Sept. 16, 2017

HAD A PLAYER RUSH FOR 100 YARDS: BENNY SNELL (165) VS. MISS. STATE, SEPT. 22, 2018

HAD 2 PLAYERS RUSH FOR 100 YARDS: BENNY SNELL (175) AND TERRY WILSON (105) AT **FLORIDA, SEPT. 8, 2018**

Had 2 players rush for 175 yards or more: Benny Snell (192) and Boom Williams (182) vs. Missouri, Oct. 29, 2016

HAD 2 PLAYERS RUSH FOR 100 YARDS OR MORE IN CONSECUTIVE GAMES: BENNY SNELL AND A.J. ROSE VS. CENTRAL MICHIGAN (SEPT. 1, 2018); SNELL AND TERRY WILSON AT FLORIDA (SEPT. 8, 2018).

HAD A PLAYER RUSH FOR 100 YARDS IN CONSECUTIVE GAMES: BENNY SNELL (VS. CENTRAL MICHIGAN, 9/1/18, AND AT FLORIDA, 9/8/18)

Had a player rush for 100 yards in four consecutive games: Derrick Locke, 2010

Had a true freshman rush for 100 yards: 152 by Benny Snell vs. Austin Peay, Nov. 19, 2016

Had a player rush for 200 yards: 211, Benny Snell vs. Louisville, Nov. 25, 2017

Had 4 players with 50+ yards rushing in the same game: 5 vs. Tennessee, Nov. 12, 2016

HAD A PLAYER WITH 3 RUSHING TOUCHDOWNS: 3 BY BENNY SNELL VS. MISSISSIPPI STATE, **SEPT. 22, 2018**

HAD A PLAYER WITH 4 RUSHING TOUCHDOWNS: 4 BY BENNY SNELL VS. MISSISSIPPI STATE, **SEPT. 22, 2018**

Had a player with 50 pass attempts: 60 by Maxwell Smith, vs. WKU, Sept. 15, 2012

Had a player with 60 pass attempts: 60 by Maxwell Smith, vs. WKU, Sept. 15, 2012 Had a player with 30 pass completions: 37 by Maxwell Smith, vs. WKU, Sept. 15, 2012

Had a player with 300 passing yards: 338 by Stephen Johnson at Louisville, Nov. 26, 2016

Had 2 players pass for 100 yards: Maxwell Smith (109), Jalen Whitlow (105)

vs. Louisville, Sept. 14, 2013

Had a player with 3 or more touchdowns passes: 3 by Stephen Johnson vs. Florida, Sept. 23, 2017

Had a player with 2 passing touchdowns and 2 rushing touchdowns: Patrick Towles, vs. Mississippi State, Oct. 25, 2014

Had a player with 10 pass receptions: 10 by Ryan Timmons vs. Ohio, Sept. 6, 2014 Had a player with 100 yards receiving: 111 by Garrett Johnson, vs. Missouri, Oct. 7, 2017 Had a player with consecutive 100-yard receiving games: Jeff Badet, 2 (10/22-10/29/16) Had 2 players with 100 yards receiving: 116 by Matt Roark and 102 by La'Rod King, vs.

Ole Miss, Nov. 5, 2011 Had a player with 3 touchdown receptions: 3 by C.J. Conrad vs. New Mexico State,

Sept. 17, 2016 Had a player with 100 rushing and 100 receiving yards in the same game: Rafael Little (132 rushing, 114 receiving) vs. Vanderbilt, Nov. 11, 2006

AD A 100-YARD PASSER AND A 100-YARD RUSHER IN THE SAME GAME: TERRY WILSON (151 PASSING YARDS, 105 RUSHING) VS. FLORIDA, SEPT. 22, 2018

Had a 100-yard rusher and a 100-yard receiver in the same game: Benny Snell (117 rush), Garrett Johnson (111 receiving), vs. Missouri, Oct. 7, 2017

Had a player score a TD by rushing and receiving in the same game: Boom Williams vs. Missouri, Oct. 29, 2016

Had a player throw a TD pass and score a rushing and receiving TD in the same game: Randall Cobb vs. Auburn, Oct. 9, 2010

Had a player throw at least two TD passes and score a rushing TD in consecutive games: Patrick Towles in 2015

Had a player throw a TD pass, score a receiving TD and score on a punt return for a TD in the same game: Randall Cobb vs. WKU, Sept. 11, 2010

Had a player return a kickoff for a TD: Derrick Locke (100 yards) vs. Louisville, Sept. 19, 2009 Had a player return a punt for a TD: Charles Walker (65 yards) vs. New Mexico State, Sept. 17, 2016

Had a player return an interception for a TD: Marcus McWilson, 45 yards, vs. Mississippi State, Oct. 22, 2016

HAD A PLAYER RECOVER/RETURN A FUMBLE FOR A TD: DAVONTE ROBINSON, AT FLORIDA (30 YARDS), SEPT. 8, 2018

Had two defensive TDs in the same game: Mike Douglas (fumble) and Fred Tiller (interception) vs. Louisville, Nov. 29, 2014

Had a player block a punt: Josh Paschal vs. Eastern Michigan, Sept. 30, 2017

Had a player block a field goal: Lonnie Johnson Jr. vs. Missouri, Oct. 7, 2017

Had a player block a PAT: Lonnie Johnson Jr. vs. E. Kentucky, Sept. 9, 2017

Had a player return a blocked FG for a TD: David Jones (57 yards) vs. Vanderbilt, Nov. 15, 2008

Had a player return a blocked punt for a TD: Andrew Hopewell (6 yards), vs. Arkansas, Nov. 1, 2006

Had a player score a TD on a fake field goal: Joe Mansour (25 yards), vs. Florida, Sept. 28, 2013

Had a field goal of 50 yards or more: Austin MacGinnis (53 yards) vs. Missouri, Oct. 7, 2017

Played an overtime game: vs. EKU, Oct. 3, 2015 - (W, 34-27)

Won an overtime game: vs. EKU, Oct. 3, 2015 - (W, 34-27)

Won a game on the last play of regulation as time expired: vs. Mississippi State, Oct. 22, 2016 (51-yard FG)

OPPONENT

Scored 40 points: 44 by Louisville, Nov. 25, 2017

Scored 50 points: 52 by Tennessee, Oct. 31, 2015

SCORED 10 OR LESS POINTS: 7 BY MISSISSIPPI STATE, SEPT. 22, 2018 Shut Out Kentucky: 0-40 by Vanderbilt, Nov. 3, 2012

Shut Out Kentucky in 2nd half: by Mississippi State, Oct. 21, 2017

Rushed for 300 yards: 333 by Northwestern, Dec. 29, 2017

Passed for 300 yards: 308 by Vanderbilt, Nov. 11, 2017

Had 500 yards of total offense: 562 by Louisville, Nov. 25, 2017

Recorded a safety: Louisville, Aug. 31, 2008

Blocked a Kentucky punt: Southern Miss, Sept. 3, 2016

Blocked a Kentucky field goal: Florida, Sept. 25, 2010

Blocked a Kentucky PAT: at Vanderbilt, Nov. 16, 2013

Had a player with 30 rush attempts: 32, Justin Jackson (Northwestern), Dec. 29, 2017 Had a player with 100 yards rushing: 157, Justin Jackson (Northwestern), Dec. 29, 2017

Had a player with 200 yards rushing: 252 by Anthony Dixon (MSU), Oct. 31, 2009 Had two players with 100 yards rushing: 157, Justin Jackson, 112, Jeremy Larkin

(Northwestern), Dec. 29, 2017 Had a player with 40 pass attempts: 43 by Kyle Shurmur (Vanderbilt, Nov. 11, 2017) Had a player with 25 pass completions: 30 by Kyle Shurmur (Vanderbilt, Nov. 11, 2017)

Had a player with 300 yards passing: 308 by Kyle Shurmur (Vanderbilt, Nov. 11, 2017) Had two players with 100 yards passing: 183 by Aaron Murray and 189 by Hutson Mason (Georgia), Nov. 23, 2013

Had a player with 10 pass receptions: 10, Ryan Markush (EKU), Sept. 9, 2017 Had a player with 100 yards receiving: 129, Emanuel Hall (Missouri), Oct. 7, 2017

Had a player with 200 yards receiving: 216 by Demarcus Robinson (Florida), Sept. 13, 2014

Had two players with 100 yards receiving: 111, Korey Robertson and 103, Quez Watkins (Southern Miss), Sept. 2, 2017

Had a player return a kickoff for a TD: Evan Berry (UT), 100 yards, Oct. 31, 2015 Had a player return a punt for a TD: Cameron Sutton (UT), 84 yards, Oct. 31, 2015 Had a player return a blocked FG for a TD: Neiko Thorpe (69 yards) vs. Auburn, Oct. 17, 2009 Had a player return a blocked punt for a TD: Chris Rainey (23 yards) vs. Florida, Sept. 26, 2009

Had a player return an interception for a TD: Kyle Queiro (Northwestern), 26 yards, Dec. 29, 2017

HAD A PLAYER RETURN A FUMBLE FOR A TD: DEVONNI REED (CENTRAL MICHIGAN), 20 YARDS, SEPT. 1, 2018

KENTUCKY 35, CENTRAL MICHIGAN 20

SEPT. 1. 2018 • LEXINGTON, KY KROGER FIELD (49.138)



Looking ripe for an upset because it kept coughing up the football, Kentucky eventually tightened its grip on it as well as Central Michigan.

The Wildcats' depth on both sides of the ball also helped them avoid a potential disaster.

A.J. Rose and Benny Snell, Jr. each rushed for two touchdowns, Gunnar Hoak came off the bench to throw the go-ahead TD pass and Kentucky overcame four first-half turnovers to beat Central Michigan 35-20 in its season opener.

For a while the upset-minded Chippewas seemed poised to make the Wildcats their third Power Five victim in as many

seasons by building a 17-7, second-quarter lead and scoring all their points off two interceptions and two fumbles. Kentucky rallied with two TDs over the final four minutes of the half, including Hoak's 24-yard scoring pass to David Bouvier for a 21-20 edge with 14 seconds remaining.

Kentucky shut out CMU from there, limiting the Mid-American Conference team to 97 second-half yards while outgaining them 427-255 overall to improve to 7-0 in the series.

The Wildcats' offense in particular used strength in numbers to overcome those self-inflicted setbacks.

Snell had TD runs of 52 and 11 yards to finish with 125 yards rushing on 20 attempts. Rose, a sophomore, rushed for TDs of 55 and 4 yards on the way to 104 on eight carries and his first career 100-yard game as Kentucky dominated the ground game 299-118.

Hoak meanwhile demonstrated why it's good to have an able backup with a gutsy bailout after starter Terry Wilson left the game with a shoulder injury sustained while throwing his second interception. The sophomore led Kentucky 71 yards in 41 seconds and hit Bouvier down the middle for his first career TD that shifted momentum for good.

Stoops sidestepped a question about using both QBs next week at Florida but stressed the importance of having them ready after seeing it pay off when Kentucky needed it.

SCORING SUMMARY

Central Michigan 17 20 35 Kentucky 14

03:16 CMU - ARMSTRONG, M. 26 yd field goal, 7-41 2:57 3 - 0 1st

01:20 UK - Asim Rose 55 yd run (Miles Butler kick), 4-76 1:49 3 - 7

05:51 CMU - GWILLY, K. 4 yd run (ARMSTRONG, M. kick), 14-80 7:03 10 - 7 05:33 CMU - REED, Devonni 20 yd fumble rec (ARMSTRONG, M. kick) 17 - 7

04:00 UK - Benny Snell 52 yd run (Miles Butler kick), 6-76 1:24 17 - 14 01:01 CMU - ARMSTRONG, M. 22 yd field goal, 4-6 0:28 20 - 14

00:14 UK - David Bouvier 24 yd pass from Gunnar Hoak (Miles Butler kick), 6-71 0:41 20 - 21

3rd 04:01 UK - Benny Snell 11 yd run (Miles Butler kick), 3-40 1:16 20 - 28

14:53 UK - Asim Rose 4 yd run (Miles Butler kick), 6-58 2:10 20 - 35

TEAM STATISTICS	CMU	UK
First Downs	11	27
Rush Att./Net Rush	39/118	43/299
Passing C/A/I	17/27/0	15/27/2
Offensive Plays	66	70
Total Offense	255	427
Fumbles/Lost	1/0	5/2
Penalties/Yards	12/106	3/40
Punts/Average	9/46.7	4/50.0
Third-Down Conv.	6 of 18	7 of 13
Time of Possession	31:52	28:08

INDIVIDUAL STATISTICS

RUSHING (ATT.-YD.-TD)

CMU - Poljan 16-47, Ward 11-36, Gwilly 10-26-1

UK - Snell 20-125-2, Rose 8-104-2

PASSING (COMP-ATT-INT-YARDS-TD)

CMU - 17-27-0-137-0

UK - Wilson 11-18-2-78-0. Hoak 4-9-0-50-1

RECEIVING (REC-YARDS-TD)

CMU - Cole 4-51, Childress 2-23, Gwilly 2-16, Sabbagh 2-11, Raimann 2-11, Cossou 2-10 UK - Bowden 5-17, Bouvier 3-48, Conrad 3-9

TACKLES

CMU - Reed 14. Apsev 7 UK - Daniel 11, Allen 10

KENTUCKY 27, #25 FLORIDA 16

SEPT. 8. 2018 • GAINESVILLE, FLA. BEN HILL GRIFFIN STADIUM (80.651)



Benny Snell, Jr. rushed for 175 yards as Kentucky ended a 31-year losing streak against Florida, topping the Gators 27-16 in Gainesville.

Quarterback Terry Wilson completed 11 of 16 passes for 151 yards and a pair of touchdowns, while also rushing for 105 vards and a score.

The win was Kentucky's first over Florida since 1986, and the Cats' first win in Gainesville since 1979.

After the Kentucky defense forced Florida to punt on the opening possession of the game, the Wildcats got on the board. The Cats covered 91 yards in nine plays, capped by a

29-vard touchdown pass from Wilson to David Bouvier, Miles Butler nailed the point after and Kentucky led 7-0 with 5:07 left in the first quarter.

Florida answered with a scoring drive of its own, but the UK defense kept the Gators out of the end zone. Florida was on the UK three-yard line, but a sack by Phil Hoskins and a third-down stop forced the Gators to attempt a 29-yard field goal, which Evan McPherson converted, cutting the UK lead to 7-3.

After Kentucky was forced to punt, Florida went 63 yards in just four plays, scoring on an 18-yard pass from Feleipe Franks to Moral Stephens, giving the Gators a 10-7 lead.

Kentucky would get into Florida territory twice more in the first half, but both drives ended in turnovers. The Cats defense would hold on both occasions, and the Gators held a 10-7 halftime lead.

The Cats took the second-half kickoff and put together an impressive scoring drive. Leaning on Snell, Kentucky drove 90 yards in 10 plays, with Snell covering 36 of those yards. Wilson had a pair of big plays in the drive, with a 19-yard run on third down, and the drive capper, a 24-yard designed run for a touchdown. Butler's PAT was good and Kentucky led 14-10 with 9:49 left in the third quarter.

After a Florida punt, Kentucky struck again. This time, the Cats went 78 yards in just five plays, with Wilson connecting with Lynn Bowden, Jr. for a 54-yard touchdown. The PAT was good and Kentucky led 21-10 with 4:11 left in the third quarter.

Late in the fourth quarter, Franks hit Freddie Swain with a touchdown pass to cut Kentucky's lead to 21-16, after a two-point conversion failed.

The scoring ended when Davonte Robinson recovered a fumble and returned it 30 yards for a score on the game's final play.

SCORING SUMMARY							
Kentucky	7	0	14	6	-	27	
Florida	0	10	0	6	-	16	

05:07 UK - David Bouvier 29 yd pass from Terry Wilson (Miles Butler kick), 9-91 4:33 7 - 0 2nd

14:03 UF - McPherson,E. 29 yd field goal, 11-69 6:00 7 - 3 08:27 UF - Stephens, M. 18 yd pass from Franks, F. (McPherson, E. kick), 4-63 2:08 7 - 10

09:49 UK - Terry Wilson 24 yd run (Miles Butler kick), 10-90 5:06 14 - 10

04:11 UK - Lynn Bowden 54 yd pass from Terry Wilson (Miles Butler kick), 5-78 2:24 21 - 10 4th 03:34 UF - Swain, F. 4 vd pass from Franks, F. (Franks, F. pass failed), 15-99 5:22 21 - 16

00:00 UK - D. Robinson 30 yd fumble recovery 27 - 16

TEAM STATISTICS	UK	UF
First Downs	20	24
Rush Att./Net Rush	41/303	29/128
Passing C/A/I	11/16/1	17/38/1
Offensive Plays	57	67
Total Offense	454	360
Fumbles/Lost	1/1	2/1
Penalties/Yards	12/114	6/55
Punts/Average	4/39.2	3/36.3
Third-Down Conv.	9 of 13	7 of 13
Time of Possession	31:10	28:50

INDIVIDUAL STATISTICS

RUSHING (ATT.-YD.-TD)

UK - Snell 27-175, Wilson 10-105-1, Rose 4-23

UF - Franks 11-44, Perine 4-34, Scarlett 7-25, Davis 4-15, Toney 2-10

PASSING (COMP-ATT-INT-YARDS-TD)

UK - Wilson 11-16-1-151-2 UF - Franks 17-38-1-232-2

RECEIVING (REC-YARDS-TD)

UK - Bowden 4-79-1, Bouvier 2-43-1, Snell 2-8, Conrad 2-3, Richardson 1-18

UF - Swain 3-30-1, Toney 2-35, Scarlett 2-34, Jefferson 2-31, Davis 2-25, Cleveland 2-21

TACKLES

UK - Daniel 11, West 8, Edwards 6, Jones 6

UF - Jackson 9, Joseph 8, Stiner 8, Gardner 8







3

KENTUCKY 48, MURRAY STATE 10

SEPT. 15, 2018 • LEXINGTON, KY KROGER FIELD (48.217)



Kentucky football coach Mark Stoops wasn't worried about his team overlooking Murray State following a 27-16 win at Florida.

Despite a slow start, the Wildcats (3-0) outscored the Racers 31-7 in the second half and rolled to a 48-10 victory Saturday. Murray had trouble stopping Kentucky quarterback Terry Wilson, who threw for 163 yards and rushed for 80 more to keep the Wildcats perfect on the season.

Coming off an 11-point victory over the Gators that ended a 31-game losing streak in their Southeastern Conference opener, the Wildcats (3-0) showed no signs of a letdown and

overwhelmed the Racers from start to finish. Leading 17-3 at the break, Kentucky pulled way in the second half.

Traditionally the Wildcats have struggled against FCS opponents and needed overtime to fend off Ohio Valley Conference member Eastern Kentucky in a 34-27 win in 2015. The task was much easier this time for Kentucky.

Paced by Wilson, the Wildcats used a balanced offense to defeat the Racers, amassing 528 yards of offense, including 245 on the ground. Wilson targeted nine different receivers, mainly Lynn Bowden, Jr., who caught eight passes for 89 yards. Wilson and backup Gunnar Hoak threw for 240 yards and one touchdown.

Benny Snell, Jr. collected 75 yards on 15 carries and added a score. In limited action in the second half, Snell had just four carries as A.J. Rose and Sihiem King collected a bulk of the carries in the second half.

In a surprise trick play, Snell completed a shovel pass to Wilson, who then handed the ball off to Zy'Aire Hughes for a 49-yard score to end the third quarter. Snell's block downfield created a wide-open path to the end zone for Hughes in his first career touchdown.

Murray avoided the shutout on Gabrie Vicente's 29-yard field goal at the end of the first half. Racers quarterback Drew Anderson competed 15-of-32 passes for 118 yards. Backup signal caller Preston Rice scored Murray's lone touchdown with a 21-yard run with 30 seconds remaining.

Overall, Stoops was pleased with the win and likes the where his team stands following the first three weeks of the regular season.

SCC	RING SUMMARY						
Muri	ray State	0	3	0	7	-	10
Kent	ucky	7	10	17	14	-	48
1st	11:09 UK - Terry Wilson 42 yo	,				510-	7
2nd	11:29 UK - Miles Butler 40 yd	_	,				
	01:43 UK - Benny Snell 7 yd r			. ,,			7
	00:00 MUR - VICENTE, Gabrie	. , .		,		7	
3rd	07:19 UK - Miles Butler 38 yd	0	,				
	03:07 UK - Asim Rose 3 yd ru	•					
	00:05 UK - Zy'Aire Hughes 49				,		"
4th	10:16 UK - Allen Dailey 23 yd	pass fr	om Guni	nar Hoak	(Miles E	Butler	kick), 4-80 1:53 3 - 41
	03:38 UK - Danny Clark 2 yd r			- ,, -			
	00:30 MUR - RICE, Preston 21	. yd rur	(VICEN	ΓΕ, Gabri	e kick), 9	9-75 3	:08 10 - 48

TEAM STATISTICS	MUR	UK
First Downs	17	28
Rush Att./Net Rush	21/122	43/245
Passing C/A/I	20/41/1	24/31/0
Offensive Plays	62	74
Total Offense	302	528
Fumbles/Lost	1/0	2/0
Penalties/Yards	8/60	7/67
Punts/Average	5/39.8	1/54.0
Third-Down Conv.	9 of 16	6 of 12
Time of Possession	24:05	35:55

INDIVIDUAL STATISTICS

RUSHING (ATT.-YD.-TD)

UK – Wilson 13-80, Snell 15-75, Rodriguez 2-43, King 6-26, Rose 5-19, Clark 1-2 MUR - Castille 8-58, Penick 7-27, Rice 2-25, Nichols 3-7, Anderson 1-1, Feggins 0-4

PASSING (COMP-ATT-INT-YARDS-TD)

UK - Wilson 19-25-0-163-0, Hoak 4-5-0-77-1, Snell 1-1-0-43-1 MUR - Anderson 15-32-0-118-0, Bentley 4-6-1-25-0, Rice 1-3-0-37-0

RECEIVING (REC-YARDS-TD)

UK - Bowden 8-89, Baker 4-25, Conrad 3-24, Thomas 2-51, Dailey 2-38 MUR - Honeycutt 4-76, Hayes 4-35, Gray 3-14

TACKLES

UK - Edwards 5, Baity 4, West 4, Davis 4, Allen 4 MUR - Sanford 7, Koclanakis 7, Catis 7

4

KENTUCKY 28, MISSISSIPPI STATE 7

SEPT. 15, 2018 • LEXINGTON, KY KROGER FIELD (60.037)



Benny Snell, Jr. rushed for four touchdowns to break a Kentucky career record, including two in the fourth quarter, and the Wildcats held No. 14 Mississippi State to 56 yards rushing for a 28-7 upset Saturday night.

After Tyrell Ajian's 35-yard interception return to the Bulldogs 36, Snell broke left and down the left sideline for his third score with 8 minutes remaining to break Randall Cobb's previous mark of 37 total touchdowns.

The junior wasn't done and added a 23-yard TD run on the next possession for 21-point cushion the Wildcats (4-0, 2-0 Southeastern Conference) preserved for their second win over

a ranked school this month. Kentucky beat then-No. 25 Florida two weeks ago to break a 31-game losing streak to the Gators.

Snell also had TD runs of 1 and 2 yards to finish with 165 on 25 carries, his 15th career 100-yard game. His four rushing TDs also matched a school record he shares with Don Phelps. Kentucky rushed for 229 overall and outgained the Bulldogs 300-201 under a steady drizzle.

MSU (3-1, 0-1) was held nearly 256 rushing yards below its SEC-leading average of 311.7 coming in. The Bulldogs only managed Nick Fitzgerald's 1-yard TD run midway through the second quarter.

SCORING SUMMARY

Mississippi State	0	7	0	0	-	7
Kentucky	0	7	7	14	-	28

2nd 08:42 MS - Nick Fitzgerald 1 yd run (Jace Christmann kick), 15-80 8:17 7 - 0

00:50 UK - Benny Snell 2 yd run (Miles Butler kick), 6-47 1:25 7 - 7 rd 06:03 UK - Benny Snell 1 yd run (Miles Butler kick), 11-92 5:35 7 - 14

4th 08:00 UK - Benny Snell 36 yd run (Miles Butler kick), 1-36 0:09 7 - 21 03:45 UK - Benny Snell 23 yd run (Miles Butler kick), 5-40 2:54 7 - 28

TEAM STATISTICS	MSU	UK	
First Downs	11	18	
Rush Att./Net Rush	28/56	47/229	
Passing C/A/I	16-32-1	8-14-1	
Offensive Plays	60	61	
Total Offense	201	300	
Fumbles/Lost	0/0	0/0	
Penalties/Yards	16/139	5/42	
Punts/Average	8/37.6	5/39.6	
Third-Down Conv.	7 of 17	3 of 10	
Time of Possession	29:03	30:57	

INDIVIDUAL STATISTICS

RUSHING (ATT.-YD.-TD)

UK – Snell 25-165-4, Rose 9-47-0. Wilson 11-18-0 MSU - Williams 8-22-0, Fitzgerald 16-20-2, Hill 4-14-0

PASSING (COMP-ATT-INT-YARDS-TD)

UK - Wilson 8-14-1-71-0 MSU - Fitzgerald 16-32-1-145-0

RECEIVING (REC-YARDS-TD)

UK - Bowden 3-15, Conrad 2-22. Baker 1-23. Ali 1-6. Richardson 1-5

MSU - Mitchel 6-65, Hill 3-19, Guidry 2-36, Johnson 2-13, Williams 2-4, Williams 1-8

TACKLES

UK - West 9, Jones 8, Daniel 7, Edwards 6, Allen 6

MSU - Thompson 7, Abram 6, Dantzler 6, Simmons 6, Sweat 6, McLaurin 6

2018 GAME-BY-GAME STARTERS

OFFENSIVE STARTERS

	TE/WR	LT	LG	С	RG	RT	WR	WR/TE	WR	RB	QB
vs. Central Mich.	Conrad	Watkins	Stenberg	Jackson	Stallings	Asafo-Adjei	Baker	Bowden	Richardson	Snell	Wilson
at Florida	Conrad	Price	Stenberg	Jackson	Stallings	Asafo-Adjei	Baker	Bowden	Richardson	Snell	Wilson
vs. Murray State	Conrad	Price	Stenberg	Jackson	Stallings	Asafo-Adjeu	Baker	Bowden	Richardson	Snell	Wilson
vs. Miss. State	Conrad	Price	Stenberg	Jackson	Stallings	Asafo-Adjei	Baker	Bowden	Richardson	Snell	Wilson

vs. South Carolina

at Texas A&M

vs. Vanderbilt

at Missouri

vs. Georgia

at Tennessee

vs. Middle Tenn.

at Louisville

DEFENSIVE STARTERS

	DE	DE	NG/NICK	DT	SLB/NICK	WLB	MLB	СВ	SS	FS	СВ
vs. Central Mich.	Allen	Carter	Griffin	Middleton	Watson	J. Jones	Daniel	Baity	Edwards	West	L. Johnson
at Florida	Allen	Carter	Bohanna	Middleton	Griffin	J. Jones	Daniel	Baity	Edwards	West	L. Johnson
vs. Murray State	Allen	Carter	Dubose	Middleton	Griffin	J. Jones	Daniel	Baity	Edwards	West	L. Johnson
vs. Miss. State	Allen	Carter	Dubose	Middleton	Watson	J. Jones	Daniel	Baity	Edwards	West	L. Johnson

vs. South Carolina

at Texas A&M

vs. Vanderbilt

at Missouri

vs. Georgia

at Tennessee

vs. Middle Tenn.

at Louisville





2018 GAME-BY-GAME STATISTICS

Game	Score	First Downs	Time of Possession	Rushing (No-Yds-TD)	Passing (Cmp-Att-Int-Yds-TD)	Total Offense (Plays-Yds-TD)	3rd Down Conversions	Fumbles- Lost
KENTUCKY	35	27	28:08	43-299-4	15-27-2-128-1	70-427-5	7-of-13	5-2
vs. Central Michigan	20	11	31:52	39-118-1	17-27-0-137-0	66-255-1	6-of-18	1-0
KENTUCKY	27	20	31:10	41-303-1	11-16-1-151-2	57-454-3	9-of-13	1-1
at Florida	16	24	28:50	29-128-0	17-38-1-232-2	67-360-2	7of-13	2-1
KENTUCKY	48	28	35:55	43-245-4	24-31-0-283-2	74-528-6	6-of-12	2-0
vs. Murray State	10	17	24:05	21-122-1	20-41-1-180-0	62-302-1	9-of-16	1-0
KENTUCKY	28	18	30:57	47-229-4	8-14-1-71-0	61-300-4	3-of-10	0-0
vs. Mississippi State	7	11	29:03	28-56-1	16-32-1-145-0	60-201-1	7-of-17	0-0

KENTUCKY

vs. South Carolina

KENTUCKY

at Texas A&M

KENTUCKY

vs. Vanderbilt

KENTUCKY

at Missouri

KENTUCKY

vs. Georgia

KENTUCKY

at Tennessee

KENTUCKY vs. Middle Tennessee

KENTUCKY

at Louisville

GAME-BY GAME RUSHING

(No-Yds-TD)	Clark	Hoak	King	Rose	Rodriguez	Snell	Wilson
vs. Central Michigan	DNP	0-0-0	6-32-0	8-104-2	0-0-0	20-125-2	9-38-0
at Florida	DNP	DNP	0-0-0	4-23-0	0-0-0	27-175-0	10-105-1
vs. Murray State	1-2-1	0-0-0	6-26-0	5-19-1	2-43-0	15-75-1	13-80-1
vs. Mississippi State	DNP	0-0-0	0-0-0	9-47-0	0-0-0	25-165-4	11-18-0

vs. South Carolina

at Texas A&M

vs. Vanderbilt

at Missouri

vs. Georgia

at Tennessee

vs. Middle Tennessee

at Louisville

GAME-BY GAME RECEIVING

(Rec-Yds-TD)	Ali	Baker	Bouvier	Bowden	Conrad	Dailey	Epps	Hayes	Hughes	Richardson	Rigg	Thomas
vs. Central Michigan	1-14-0	1-21-0	3-48-1	5-17-0	3-9-0	0-0-0	0-0-0	0-0-0	0-0-0	0-0-0	0-0-0	1-12-0
at Florida	0-0-0	0-0-0	2-43-1	4-79-1	2-3-0	0-0-0	0-0-0	0-0-0	0-0-0	1-18-0	0-0-0	0-0-0
vs. Murray State	1-1-0	4-25-0	0-0-0	8-89-0	3-24-0	2-38-1	0-0-0	0-0-0	0-49-1	0-0-0	1-5-0	2-51-0
vs. Mississippi State	1-6-0	1-23-0	0-0-0	3-15-0	2-22-0	0-0-0	0-0-0	0-0-0	0-0-0	1-5-0	0-0-0	0-0-0

vs. South Carolina

at Texas A&M

vs. Vanderbilt

at Missouri

vs. Georgia

at Tennessee vs. Middle Tennessee

at Louisville

2018 STATISTICS

GAME-BY-GAME PASSING

(Cmp-Att-Int-Yds-TD)	Hoak	Wilson
vs. Central Michigan	4-9-0-50-1	11-18-2-78-0
at Florida	DNP	11-16-1-151-2
vs. Murray State	4-5-0-77-1	19-25-0-163-0
vs. Mississippi St.	0-0-0-0	8-14-1-71-0
vs. South Carolina		
at Texas A&M		
vs. Vanderbilt		
at Missouri		
vs. Georgia		
at Tennessee		
vs. Middle Tenn.		
at Louisville		

GAME-BY-GAME PUNTING

(No-Yds-Avg-LG-In20)	Duffy
vs. Central Michigan	4-200-50.0-54-2
at Florida	4-157-39.2-43-2
vs. Murray State	1-54-54.0-54-1
vs. Mississippi State	5-221-44.2-49-2
vs. South Carolina	
at Texas A&M	
vs. Vanderbilt	
at Missouri	
vs. Georgia	
at Tennessee	
vs. Middle Tennessee	
at Louisville	

GAME-BY-GAME FIELD GOALS

FG Made (Miss)	Butler
vs. Central Michigan	-
at Florida	-
vs. Murray State	40, 38
vs. Mississippi State	(36)
vs. South Carolina	
at Texas A&M	
vs. Vanderbilt	
at Missouri	
vs. Georgia	
at Tennessee	
vs. Middle Tennessee	
at Louisville	

GAME-BY GAME DEFENSIVE LINE (Tackles-Tackles-For-Loss-Sacks)

Game	Allen	Bohanna	Carter	Ke. Daniel	Dubose	Hoskins	Looney	McCall	Middleton	Taylor	
vs. Central Mich.	10-3.0-1	2-0-0	2-0-0	1-0-0	3-1-1	3-0-0	3-0-0	0-0-0	1-0-0	3-0-0	
at Florida	5-0.5-1.0	0-0-0	2-0-0	0-0-0	0-0-0	2-1.0-1.0	1-0-0	0-0-0	1-1.0-0	0-0-0	
vs. Murray State	4-0-0	0-0-0	0-0-0	3-0-0	2-0-0	2-0-0	0-0-0	3-1.5-1	0-0-0	1-0-0	
vs. Miss. State	6-2.0-1	0-0-0	1-0-0	0-0-0	2-0-0	0-0-0	1-0-0	0-0-0	1-0-0	2-1-1	

vs. South Carolina

at Texas A&M

vs. Vanderbilt

at Missouri

vs. Georgia

at Tennessee

vs. Middle Tenn.

at Louisville

GAME-BY GAME LINEBACKERS (Tackles-Tackles-For-Loss-Sacks-Pass Breakups)

Game	Ka. Daniel	Davis	Jones	Oats	Square	Watson	Wright
vs. Central Mich.	11-0-0-0	1-0-0-0	8-1.5-1-0	0-0-0-0	3-0-0-0	6-0-0-1	0-0-0-0
at Florida	11-0.5-0-0	0-0-0-0	6-0-0-0	0-0-0-0	2-0-0-0	1-0-0-0	0-0-0-0
vs. Murray State	3-1.0-0-0	4-0-0-1	2-0-0-4	1-0-0-0	2-0.5-1-0	0-0-0-0	3-0-0-1
vs. Miss. State	7-0-0-0	1-0-0-0	8-0-0-0	1-0-0-0	0-0-0-0	4-1-1-0	0-0-0-0
vs South Carolina							

vs. South Carolina

at Texas A&M

vs. Vanderbilt

at Missouri vs. Georgia

at Tennessee

vs. Middle Tenn.

at Louisville

GAME-BY GAME DEFENSIVE BACKS (Tackles-Pass Breakups-Int.)

Game	Ajian	Baity	Corker	Edwards	Griffin	L. Johnson	Z. Johnson	Nesbitt	Robinson	West	Westry	
vs. Central Mich.	0-0-0	2-0-0	2-0-0	2-0-0	0-0-0	1-0-0	2-0-0	0-0-0	3-0-0	7-0-0	1-0-0	
at Florida	0-0-0	3-2-0	0-0-0	6-1-0	4-0-0	3-1-0	1-0-0	0-0-0	1-0-0	8-0-1	1-0-0	
vs. Murray State	2-0-0	4-0-0	1-0-0	5-0-0	1-1-0	0-0-0 -	0-0-0	1-0-0	1-1-0	4-1-0	2-0-0	
vs. Miss. State	0-1-1	3-1-1	0-0-0	6-0-0	0-0-0	0-0-0	2-0-0	0-0-0	3-1-0	9-2-0	1-0-0	
vs. South Carolina												

at Texas A&M

vs. Vanderbilt

at Missouri

vs. Georgia

at Tennessee

vs. Middle Tenn.

at Louisville





2018 MISCELLANEOUS STATISTICS

TURNOVERS

		FO	RCED BY KENTU	СКҮ			FORCED BY	OPPONENT	
Opponent	Fum	Int	Tot	Margin	UK Pts Off	Fum	Int	Tot	Opp Pts Off
vs. Central Michigan	0	0	0	-4	0	2	2	4	20
at Florida	1	1	2	0	6	1	1	2	0
vs. Murray State	0	1	1	+1	7	0	0	0	0
vs. Mississippi State	0	1	1	-	7	0	1	1	0
vs. South Carolina									
at Texas A&M									
vs. Vanderbilt									
at Missouri									
vs. Georgia									
at Tennessee									
vs. Middle Tennessee									
at Louisville									
TOTALS	1	3	4	-3	20	3	4	7	20

KENTUCKY BIG PLAYS

			RUSHING				PAS	SING		SPEC	IAL TEAMS
Opponent	15+	20+	30+	40+	50+	20+	30+	40+	50+	Block	Return for TD
vs. Central Michigan	2	2	2	2	2	2	0	0	0	0	0
at Florida	5	4	1	1	0	2	1	1	1	0	1
vs. Murray State	5	3	1	1	0	6	2	2	0	0	0
vs. Mississippi State	4	3	1	0	0	2	0	0	0	0	0
vs. South Carolina											
at Texas A&M											
vs. Vanderbilt											
at Missouri											
vs. Georgia											
at Tennessee											
vs. Middle Tennessee											
at Louisville											
TOTALS	16	12	5	4	2	12	3	3	1	0	1

OPPONENT BIG PLAYS

			RUSHING				PAS	SING		SPEC	IAL TEAMS
Opponent	15+	20+	30+	40+	50+	20+	30+	40+	50+	Block	Return for TD
vs. Central Michigan	1	0	0	0	0	2	2	0	0	0	1
at Florida	2	1	0	0	0	1	1	0	0	0	0
vs. Murray State	3	2	1	0	0	3	2	0	0	0	0
vs. Mississippi State	0	0	0	0	0	2	0	0	0	0	0
vs. South Carolina											
at Texas A&M											
vs. Vanderbilt											
at Missouri											
vs. Georgia											
at Tennessee											
vs. Middle Tennessee											
at Louisville											
TOTALS	6	3	1	0	0	8	5	0	0	0	1

DRIVE CHART STATISTICS

Opponent	No.	Avg Plays	Avg Yds	Avg Time	For TD	Avg Plays	Avg Yds	Avg Time
vs. Central Michigan	15	4.6	28.4	1:52	5	5.0	64.2	1:28
at Florida	9	6.3	50.4	3:28	3	8.0	86.3	4:01
vs. Murray State	10	7.4	52.8	3322555	6	7.3	69.6	3:27
vs. Mississippi State	12	5.0	25.0	2:34	4	5.7	53.7	2:28
vs. South Carolina								
at Texas A&M								
vs. Vanderbilt								
at Missouri								
vs. Georgia								
at Tennessee								
vs. Middle Tennessee								
at Louisville								

2018 EXPLOSIVE PLAYS

RUNS 15+
Rodriguez, 16 yards
Rodriguez, 27 yards
(2 rush for 43 yards, 21.5 avg., 0 TD)
Rose, 55 yards*
(1 rush for 55 yards, 55.0 avg., 1 TD)
Snell, 52 yards*
Snell, 44 yards
Snell, 20 yards
Snell, 17 yards
Snell, 22 yards
Snell, 20 yards
Snell, 18 yards
Snell, 36 yards*
Snell, 23 yards*
(9 rush for 252 yards, 28 avg., 3 TD)
Wilson, 31 yards
Wilson, 19 yards
Wilson, 24 yards*
Wilson, 42 yards*
Wilson, 21 yards
(5 rush for 137 yards, 27.4 avg., 2 TD)

RECEIVING 20+

Baker, 21 yards

Baker, 23 yards
(2 rec. for 44 yards, 22.0 avg., 0 TD)

Bouvier, 24 yards*

Bouvier, 29 yards*
(2 rec. for 53 yards, 26.5 avg., 2 TD)

Bowden, 54 yards*

Total: 17 rush for 487 yards, 28.6 avg, 6 TD

Bowden, 25 yards Bowden, 24 yards Bowden, 20 yards (4 rec. for 123 yards, 30.7 avg., 1 TD) Conrad, 23 yards

(1 rec. for 23 yards, 23.0 avg., 0 TD)
Dailey, 23 yards*
(1 rec. for 23 yards, 23.0 avg., 1 TD)
Hughes, 49 yards*

(1 rec. for 49 yards, 49.0 avg., 1 TD)

Thomas, 40 yards

(1 rec. for 40 yards, 40.0 avg., 0 TD)

Total: 12 rec. for 355 yards, 29.5 avg., 5 TD)

KICK RETURNS 30+

n/a

(0 return for 0 yards, 0.0 avg.)

Total: 0 returns for 0 yards, 0.0 avg, 0 TD

PUNT RETURNS 20+

Bouvier, 21 yards

(1 return for 21 yards, 21.0 avg.)

Total: 1 return for 21 yards, 21.0 avg.

DEFENSIVE RETURNS 20+

D. Robinson, 20 yards*

(1 return for 20 yards, 20.0 avg.)

Total: (1 returns for 20 yards, 20.0 avg.)

Total: 31 plays for 883 yards, 28.4 avg.

* denotes a touchdown scoring play

OPPONENT BIG PLAYS

 Total:

 Run (15+)
 6 for 124 yds

 Receiving (20+)
 8 for 236 yds

 Kick Returns (30+)
 0 for 0 yds

 Punt Returns (20+)
 1 for 25 yds

 Defensive Returns (20+)
 2 for 56 yds

TOTAL: 17 for 441 yards (25.9 avg.)

UK LONG PLAYS (20+) BY THE NUMBERS

20+ Plays By Yards	No.	TD	
100+	0	0	
90-99	0	0	
80-89	0	0	
70-79	0	0	
60-69	0	0	
50-59	2	3	
40-49	4	2	
30-39	3	2	
20-29	17	5	
TOTAL	26	12	

20+ Plays By Type	No.	TD	
Rushing	13	6	
Passing	11	5	
Punt returns	1	0	
Kick returns (30+)	0	0	
Interceptions	0	0	
Fumble returns	1	1	
TOTAL	26	12	







2018 SCORING DRIVE ANALYSIS

GAME-BY-GAME SCORING DRIVES

Game	Plays/Yards	Time (Poss.)	Qtr./Clock	Res.	Scoring Play
CMU	4/76	1:49	1/1:20	TD	Rose 55 yd rush
CMU	6/76	1:24	2/4:00	TD	Snell 52 yd rush
CMU	6/71	0:41	2/0:14	TD	Bouvier 24 yd pass from Hoak
CMU	3/40	1:16	3/4:01	TD	Snell 11 yd rush
CMU	6/58	2:10	4/14:53	TD	Rose 4 yd rush
UF	9/91	4:33	1/5:07	TD	Bouvier 29 yd pass from T. Wilson
UF	10/90	2:08	2/8:27	TD	T. Wilson 24 yd rush
UF	5/78	2:24	3/4:11	TD	Bowden 54 yd pass from T. Wilson
UF	0/0	0:00	4/0:00	TD	D. Robinson 20 yd fumble recovery
MSU	8/91	3:51	1/11:09	TD	T. Wilson 42 yd rush
MSU	7/16	3:22	2/11:29	FG	Butler 40 yd FG
MSU	14/64	6:47	2/1:43	TD	Snell 7 yd rush
MSU	16/56	6:42	3/7:19	FG	Butler 38 yd FG
MSU	7/72	2:46	3/3:07	TD	Rose 3 yd rush
MSU	3/56	1:26	3/0:05	TD	Hughes 49 yd TD rush
MSU	4/80	1:53	4/10:16	TD	Dailey 23 yd TD pass from Hoak
MSU	8/55	3:59	4/3:38	TD	Clark 2 yd rush
UK	6/47	1:25	2/0:50	TD	Snell 2 yd rush
UK	11/92	5:35	3/6:03	TD	Snell 1 yd rush
UK	1/36	0:09	4/8:00	TD	Snell 36 yd rush
UK	5/40	2:54	4/3:45	TD	Snell 23 yd rush

GAME OPENING DRIVES

	KENTU	JCKY	OPPONENT	
Game	Res/Pts	Yds	Res/Pts	Yds
vs. Central Michigan	Punt/0	5	Punt/0	6
at Florida	TD/7	91	Punt/0	41
vs. Murray State	TD/7	91	Punt/0	28
vs. Mississippi State	Punt/0	17	Punt/0	-4
vs. South Carolina				
at Texas A&M				
vs. Vanderbilt				
at Missouri				
vs. Georgia				
at Tennessee				
vs. Middle Tennessee				
at Louisville				
Total/Avg	14/3.5	204/51	0/0	75/23.0

2ND HALF OPENING DRIVES

	KENT	UCKY	OPPO	NENT
Game	Res/Pts	Yds	Res/Pts	Yds
vs. Central Michigan	Punt/0	4	Punt/0	22
at Florida	TD/7	90	Punt/0	25
vs. Murray State	FG/3	56	Punt/0	-2
vs. Mississippi State	TD/7	92	Punt/0	8
vs. South Carolina				
at Texas A&M				
vs. Vanderbilt				
at Missouri				
vs. Georgia				
at Tennessee				
vs. Middle Tennessee				
at Louisville				
Total/Avg	17/4.2	242/60.5	0/0	\$3/13.0

GAME-BY-GAME TD DRIVES

V-I-						
Yds	TD	Drive	Poss. Time	TDs	Plays	TDs
0-9	6	0	00:00-00:59	2	1	1
10-19	1	0	01:00-01:59	6	2	-
20-29	4	0	02:00-02:59	4	3	2
30-39	0	0	03:00-03:59	2	4	2
40-49	2	3	04:00-04:59	1	5	2
50-59	3	3	05:00-05:59	2	6	3
60-69	0	1	06:00-06:59	1	7	1
70-79	0	5	07:00-07:59	-	8	2
80-89	0	1	08:00-08:59	-	9	1
90-99	0	3	09:00-09:59	-	10	1
Total	18	18	10:00-10:59	-	11	1
			11:00-11:59	-	12	-
			12:00-12:59	-	13	-
			13:00-13:59	-	14	1
			14:00-14:59	-	15	-
			15:00 - +	-	16	-

DRIVE ANALYSIS

Game	Total Drive	TD	FG	MFG	Р	то	4DN
vs. Central Michigan	15	5	0	0	4	4	0-1
at Florida	9	3	0	0	4	2	0-0
vs. Murray State	10	6	2	0	1	0	3-3
vs. Mississippi State	12	4	0	1	5	1	1-1
vs. South Carolina							
at Texas A&M							
vs. Vanderbilt							
at Missouri							
vs. Georgia							
at Tennessee							
vs. Middle Tennessee							
at Louisville							
Totals	36	18	2	0	194	ß	3-5



KENTUCKY RECORDS

CAR	REER RECEIVING Y	ARDAGE LEADERS				
#	Player	Years	Rec	Yards	Avg	TD
1.	Craig Yeast	1995-98	208	2,899	13.9	28
2.	Keenan Burton	2003-07	189	2,376	12.6	25
3.	Derek Abney	2000-03	197	2,339	11.9	18
4.	Garrett Johnson	2014-17	155	2,089	13.5	11
5.	Dicky Lyons Jr.	2004, 2006-08	141	1,752	12.4	18
6.	Quentin McCord	1996, 1998-2000	112	1,743	15.6	15
7.	La'Rod King	2009-12	134	1,706	12.7	17
8.	Randall Cobb	2008-10	144	1,661	11.5	13
9.	Anthony White	1996-99	194	1,520	7.8	8
10.	Felix Wilson	1977-79	90	1,508	16.8	10
11.	Tom Hutchinson	1960-62	94	1,483	15.7	9
12.	Kevin Coleman	1995-98	107	1,428	13.3	13
13.	Larry Seiple	1964-66	72	1,422	19.8	10
14.	Jacob Tamme	2004-07	133	1,417	10.6	11
15.	Jeff Badet	2013, 2015-16	82	1,385	16.9	7
16.	Rafael Little	2004-07	131	1,324	10.1	5
17.	James Whalen	1997-99	120	1,324	11.0	13
18.	Rick Kestner	1963-65	82	1,280	15.6	10
19.	Chris Matthews	2009-10	93	1,279	13.9	12
20.	Ryan Timmons	2013-16	112	1,254	11.2	5
21.	Derek Smith	1999-2001	89	1,224	13.8	9
22.	Phil Logan	1987-90	83	1,219	14.7	7
23.	Steve Meilinger	1951-53	75	1,210	16.1	17
24.	Steve Johnson	2006-07	72	1,200	16.6	14
25.	Javess Blue	2013-14	72	1,111	15.4	9
26.	Dorian Baker	2014-present	94	1,084	11.5	6
26.	Derek Homer	1997-2000	129	1,052	8.2	2
27.	Demarco Robinson	2011-14	86	1,028	12.0	3

CAREER RUSHING LEADERS

#	Player	Years	Att	Yards	Avg.	TD
1.	Sonny Collins	1972-75	777	3,835	4.9	26
2.	Moe Williams	1993-95	618	3,333	5.4	26
3.	Rafael Little	2004-07	580	2,996	5.2	16
4.	Benny Snell Jr.	2016-present	535	2,964	6.2	39
5.	Mark Higgs	1984-87	532	2,892	5.4	25
6.	George Adams	1981-84	638	2,648	4.2	25
7.	Derrick Locke	2007-10	518	2,618	5.1	22
8.	S. "Boom" Williams	2014-16	366	2,511	6.9	18
9.	Artose Pinner	1999-2002	438	2,105	4.8	17
10.	Marc Logan	1983-86	389	1,769	4.5	11
11.	Derrick Ramsey	1975-77	446	1,764	3.9	25
12.	Anthony White	1996-99	364	1,758	4.8	11
13.	Jojo Kemp	2013-16	338	1,709	5.1	19
14.	Rodger Bird	1963-65	397	1,699	4.2	21
15.	Derek Homer	1997-2000	353	1,689	4.8	11
16.	Ivy Joe Hunter	1985-88	361	1,687	4.7	19
17.	Bill Leskovar	1949-51	324	1,664	5.1	9
18.	Steve Campassi	1972-75	370	1,609	4.3	8
19.	Raymond Sanders	2010-13	340	1,542	4.5	11
20.	Al Baker	1986-90	378	1,534	4.1	15
21.	Mike Fanuzzi	1971-74	344	1,484	4.3	16
22.	Bobby Cravens	1956-58	323	1,448	4.5	6
23.	Tony Dixon	2004, 2006-08	345	1,388	4.0	16
24.	Alfred Rawls	1988-89	286	1,370	4.8	16
25.	Randy Brooks	1976-80	358	1,314	3.7	6
26.	Randall Cobb	2008-10	228	1,313	5.8	22
27.	Don Phelps	1946-49	295	1,297	4.4	15
28.	Chris Hill	1975-78	260	1,264	4.9	4
29.	Rod Stewart	1975-78	268	1,250	4.7	9
30.	Doug Kotar	1971-73	293	1,167	3.9	5
31.	Damon Hood	1991-94	281	1,144	4.1	9

CAREER RUSHING ATTEMPTS

#	Player	Years	Yards	Att
1.	Sonny Collins	1972-75	3,835	777
2.	George Adams	1981-84	2,648	638
3.	Moe Williams	1993-95	3,333	618
4.	Rafael Little	2004-07	2,996	580
5.	Benny Snell Jr.	2016-present	2,964	535
6.	Mark Higgs	1984-97	2,892	532
7.	Derrick Locke	2007-10	2,618	518

CAREER TOUCHDOWNS SCORED

#	Player	Years	TDs
1.	Benny Snell Jr.	2016-present	39
2.	Randall Cobb	2008-10	37
3.	Craig Yeast	1995-98	32
3.	Moe Williams	1993-95	27
	George Adams	1981-84	
	Rodger Bird	1963-65	
	Derrick Locke	2007-10	

CAREER RUSHING TOUCHDOWNS LEADERS

#	Player	Years	TDs	
1.	Benny Snell Jr.	2016-present	39	
2.	Sonny Collins	1972-1975	26	
	Moe Williams	1993-1995	26	
4.	Derrick Ramsey	1975-1977	25	
	George Adams	1981-1984	25	
	Mark Higgs	1984-1987	25	
7.	Derrick Locke	2007-2010	22	
	Randall Cobb	2008-2010	22	
9.	Rodger Bird	1963-1965	21	
10.	Ivy Joe Hunter	1985-1988	19	
	Jojo Kemp	2013-16	19	
12.	Dicky Lyons, Sr.	1966-1968	18	
	Boom Williams	2014-16	18	
14.	Artose Pinner	1999-2002	17	

CAREER SCORING LEADERS

#	Player	Years	TD/FG	PAT	Pts
1.	Austin MacGinnis	2014-17	0/72	143	359
2.	Lones Seiber	2006-09	0/49	158	305
3.	Joey Worley	1984-87	0/57	75	246
4.	Benny Snell Jr.	2016-present	39/0	1	236
5.	Seth Hanson	1997-98, 2000-01	0/35	127	232
6.	Taylor Begley	2002-05	0/36	118	226
	Randall Cobb	2008-10	37/0	2	226
8.	Craig Yeast	1995-98	32/0	0	192
9.	Craig McIntosh	2009-12	0/31	81	174
10.	Doug Pelfrey	1990-92	0/34	65	167

CAREER 100-YARD RUSHING GAMES

Player	Years	Games
Sonny Collins	1972-75	18
Benny Snell Jr.	2016-present	15
Rafael Little	2004-07	13
Moe Williams	1993-95	13
"Boom" Williams	2014-16	11
Artose Pinner	1999-2002	11
	Sonny Collins Benny Snell Jr. Rafael Little Moe Williams "Boom" Williams	Sonny Collins 1972-75 Benny Snell Jr. 2016-present Rafael Little 2004-07 Moe Williams 1993-95 "Boom" Williams 2014-16

CAREER QB SACKS

#	Player	Years	Sacks
1.	Oliver Barnett	1986-89	62
2.	Alvin "Bud" Dupree	2011-14	23.5
3.	Dennis Johnson	1998-2001	19
4.	Jeremy Jarmon	2006-08	17.5
	Josh Allen	2015-present	17.5

CAREER TACKLES FOR LOSS (SINCE 1977)

#	Player	Years	TFLs
1.	Bud Dupree	2011-14	37
	Vincent Burns	2002-04	
	Marlon McCree	1997-2002	
4.	Danny Trevathan	2008-11	32.5
5.	Jeremy Jarmon	2006-08	30
6.	Richard Jaffe	1976-79	29
7.	Corey Peters	2006-09	28
	Dennis Johnson	1998-99, 2001	
9.	Denzil Ware	2015-17	26.5
	Dewayne Robertson	2000-02	
10.	Wesley Woodyard	2004-07	26
	Josh Allen	2015-present	26





2018 **DEPTH CHART (9/24)**

OFFENSE

Left Tackle

66 Naasir Watkins, 6-5, 318, Fr-RS or 72 E.J. Price, 6-6, 305, So-TR

Left Guard

- 71 Logan Stenberg, 6-6, 320, Jr-2L
- 79 Luke Fortner, 6-6, 293, So-1L

Center

- 52 Drake Jackson, 6-2, 290, So-1L
- 77 Mason Wolfe, 6-6, 315, Jr-1L

Right Guard

- 65 Bunchy Stallings, 6-3, 305, Sr-2L
- 61 Austin Dotson, 6-6, 322, Fr-RS

Right Tackle

- George Asafo-Adjei, 6-5, 315, Sr-3L
- 70 Darian Kinnard, 6-5, 357, Fr-HS

Tight End

- 87 C.J. Conrad, 6-5, 252, Sr-3L
- 83 Justin Rigg, 6-6, 257, Jr-2L
- 80 Brenden Bates, 6-4, 240, Fr-HS

Wide Receiver (X)

- 11 Tavin Richardson, 6-3, 207, Jr-2L
- 82 Josh Ali, 6-0, 181, So-1L
- 13 Zy'Aire Hughes, 6-1, 182, So-1L

Wide Receiver (Y)

- 33 David Bouvier, 5-9, 168, Sr-Sq
- 18 Clevan Thomas Jr., 5-11, 207, So-1L

Wide Receiver (F)

- 1 Lynn Bowden Jr., 6-1, 195, So-1L
- 19 Akeem Hayes, 5-8, 153, Fr-HS

Wide Receiver (Z)

- 2 Dorian Baker, 6-3, 205, Sr-3L
- 89 Allen Dailey Jr., 6-3, 195, Fr-HS
- 81 Isaiah Epps, 6-2, 181, So-1L

Quarterback

- 3 Terry Wilson, 6-3, 205, So-JC
- 12 Gunnar Hoak, 6-4, 206, So-Sq
- Danny Clark, 6-2, 232, Fr-RS

Running Back

- 26 Benny Snell Jr., 5-11, 223, Jr-2L
- 10 A.J. Rose, 6-1, 208, So-1L
- 5 Sihiem King, 5-9, 172, Sr-3L

SPECIALISTS

Kicker

- 95 Miles Butler, 5-9, 165, Sr-1L
- 12 Chance Poore, 6-2, 210, Fr-HS

Punter

- 93 Max Duffy, 6-1, 194, So-TR
- 86 Grant McKinniss, 6-1, 200, Jr-1L

Long Snapper

- 42 Tristan Yeomans, PS, 6-2, 208, Sr-2L
- 53 Blake Best, FG, PAT, 6-1, 220, Jr-2L

Punt Return

- David Bouvier, 5-9, 168, Sr-Sq
- Mike Edwards, 6-0, 201, Sr-3L
- Lynn Bowden Jr., 6-1, 195, So-1L

Kickoff Return

- Lynn Bowden Jr., 6-1, 195, So-1L
- Sihiem King, 5-9, 172, Sr-3L

łolder

- Tristan Yeomans, PS, 6-2, 208, Sr-2L
- 86 Grant McKinniss, 6-1, 200, Jr-1L

DEFENSE

Strongside Linebacker

- 31 Jamar "Boogie" Watson, 6-3, 234, So-1L
- 15 Jordan Wright, 6-5, 236, Fr-RS

Defensive Tackle

- 99 Adrian Middleton, 6-3, 298, Sr-3L
- Phil Hoskins, 6-5, 306, Jr-1L

Nose Guard

- 95 Quinton Bohanna, 6-4, 340, So-1L
- 98 Tymere Dubose, 6-5, 315, Sr-3L
- 50 Marquan McCall, 6-3, 368, Fr-HS

Defensive End

- 90 T.J. Carter, 6-4, 265, Jr-2L
- 91 Calvin Taylor Jr., 6-9, 300, Jr-1L
- 59 Kordell Looney, 6-3, 297, So-1L

Defensive End/Outside Linebacker

- 41 Josh Allen, 6-5, 230, Sr-3L
- 20 Kengera Daniel, 6-5, 235, Sr-3L
- 58 Alex King, 6-3, 236, Fr-RS

Middle Linebacker

- 56 Kash Daniel, 6-1, 242, Jr-2L
 - Jamin Davis, 6-4, 224, Fr-RS

Weakside Linebacker

- 34 Jordan Jones, 6-2, 218, Sr-3L
- 43 DeAndre Square, 6-1, 208, Fr-HS
- or 22 Chris Oats, 6-3, 228, Fr-HS

Nickelback

- Mike Edwards, 6-0, 201, Sr-3L
- Davonte Robinson, 6-2, 200, So-1L
- 3 Jordan Griffin, 6-0, 194, Jr-2L

Cornerback

- 8 Derrick Baity, 6-3, 188, Sr-3L
- Michael Nesbitt, 6-0, 196, Fr-RS

Cornerback

6 Lonnie Johnson, 6-3, 206, Sr-1L or 21 Chris Westry, 6-4, 197, Sr-3L

Strong Safety

- Mike Edwards, 6-0, 201, Sr-3L
- 3 Jordan Griffin, 6-0, 194, Jr-2L
- 23 Tyrell Ajian, 6-0, 187, Fr-RS

Free Safety

- 25 Darius West, 6-0, 210, Sr-3L
- 9 Davonte Robinson, 6-2, 200, So-1L
- 29 Yusuf Corker, 6-0, 185, Fr-RS

The Automated ScoreBook Kentucky Game Results (as of Sep 23, 2018) All games

Date	Opponent		Score	Overall	Conference	Time	Attend
Sep 01, 2018	CENTRAL MICHIGAN	W	35-20	1-0	0-0	3:25	49138
* 9/8/18	at #25 Florida	W	27-16	2-0	1-0	3:41	80651
Sep 15, 2018	MURRAY STATE	W	48-10	3-0	1-0	3:11	48217
* Sep 22, 2018	#14 MISSISSIPPI ST.	W	28-7	4-0	2-0	3:09	60037

The Automated ScoreBook Kentucky Overall Team Statistics (as of Sep 23, 2018) All games

Team Statistics	UK	OPP
SCORING	138	53
Points Per Game	34.5	13.2
Points Off Turnovers	20	20
FIRST DOWNS	93	63
Rushing	55	24
Passing	29	31
Penalty	9	8
RUSHING YARDAGE	1076	414
Yards gained rushing	1138	492
Yards lost rushing	62	78
Rushing Attempts	174	117
Average Per Rush	6.2	3.5
Average Per Game	269.0	103.5
TDs Rushing	13	3
PASSING YARDAGE	633	694
Comp-Att-Int	58-88-4	70-138-3
Average Per Pass	7.2	5.0
Average Per Catch	10.9	9.9
Average Per Game	158.2	173.5
TDs Passing	5	2
TOTAL OFFENSE	1709	1108
Total Plays	262	255
Average Per Play	6.5	4.3
Average Per Game	427.2	277.0
KICK RETURNS: #-Yards	11-180	11-226
PUNT RETURNS: #-Yards	5-43	6-29
INT RETURNS: #-Yards	3-68	4-36
KICK RETURN AVERAGE	16.4	20.5
PUNT RETURN AVERAGE	8.6	4.8
INT RETURN AVERAGE	22.7	9.0
FUMBLES-LOST	8-3	4-1
PENALTIES-Yards	27-263	42-360
Average Per Game	65.8	90.0
PUNTS-Yards	14-632	25-1029
Average Per Punt	45.1	41.2
Net punt average	41.6	37.8
KICKOFFS-Yards	24-1525	13-769
Average Per Kick	63.5	59.2
Net kick average	40.6	41.5
TIME OF POSSESSION/Game	31:32	28:28
3RD-DOWN Conversions	25/48	29/64
3rd-Down Pct	52%	45%
4TH-DOWN Conversions	4/5	1/5
4th-Down Pct	80%	20%
SACKS BY-Yards	8-54	4-36
MISC YARDS	0	0
TOUCHDOWNS SCORED	19	6
FIELD GOALS-ATTEMPTS	2-3	4-5
ON-SIDE KICKS	0-0	0-0
RED-ZONE SCORES	(9-11) 82%	(8-10) 80%
RED-ZONE TOUCHDOWNS	(7-11) 64%	(4-10) 40%
PAT-ATTEMPTS	(18-18) 100%	(5-5) 100%
ATTENDANCE	157392	80651
Games/Avg Per Game Neutral Site Games	3/52464	1/80651 0/0

Score by Quarters	1st	2nd	3rd	4th	ОТ	Total
Kentucky	21	31	45	41	0	138
Opponents	3	37	0	13	0	53

The Automated ScoreBook Kentucky Overall Individual Statistics (as of Sep 23, 2018) All games

Rushing	gp-gs	att	gain	loss	net	avg	td	lg	avg/g	Punt Returns	no.	yds	avg	td	lg
Benny Snell Jr.	4-4	87	551	11	540	6.2	7	52	135.0	David Bouvier	5	43	8.6	0	21
Terry Wilson	4-4	43	285	44	241	5.6	2	42	60.2	Total	5	43	8.6	0	21
Asim Rose	4-0	26	199	6	193	7.4	3	55	48.2	Opponents	6	29	4.8	0	25
Sihiem King	2-0	12	58	0	58	4.8	0	11	29.0						
Chris Rodriguez Jr.	1-0	2	43	0	43	21.5	0	27	43.0	Interceptions	no.	yds	avg	td	lg
Danny Clark	1-0	1	2	0	2	2.0	1	2	2.0	Darius West	1	15	15.0	0	15
Team	2-0	3	0	1	-1	-0.3	0	0	-0. <u>5</u>	Jamin Davis	1	18	18.0	0	18
Total	4	174	1138	62	1076	6.2	13	55	269.0	Tyrell Ajian	1	35	35.0	0	35
Opponents	4	117	492	78	414	3.5	3	34	103.5	Total	3	68	22.7	0	35
										Opponents	4	36	9.0	0	36
Passing	gp-gs	effi	c com	p-att-ir	nt p	ct	yds	td	lg avg/g						
Terry Wilson	4-4	118.4	8 49	73-4	67	.1	463	2	54 115.8	Kick Returns	no.	yds	avg	td	lg
Gunnar Hoak	2-0	180.4	9 8	-14-0	57	.1	127	2	40 63.5	Lynn Bowden Jr.	10	180	18.0	0	23
Benny Snell Jr.	4-4	791.2	0 1	-1-0	100	.0	43	1	0 10.8	Brenden Bates	1	0	0.0	0	0
Total	4	135.9	9 58	8-88-4	65	.9	633	5	54 158.2	Total	11	180	16.4	0	23
Opponents	4	93.4	0 70	-138-3	50	.7	694	2	37 173.5	Opponents	11	226	20.5	0	30
Receiving	gp-gs	no.	yds	avg	td	lg	avg/			Fumble Returns	no.	yds	avg	td	<u>lg</u>
Lynn Bowden Jr.	4-4	20	200	10.0	1	54	50.			Davonte Robinson	1		20.0	1	20
C.J. Conrad	4-4	10	58	5.8	0	23	14.			Total	1		20.0	1	20
Dorian Baker	4-4	6	69	11.5	0	23	17.			Opponents	1	20	20.0	1	20
David Bouvier	4-0	5	91	18.2	2	29	22.								
Clevan Thomas Jr.	3-0	3	63	21.0	0	40	21.								
Josh Ali	4-0	3	21	7.0	0	14	5.								
Benny Snell Jr.	4-4	3	15	5.0	0	7	3.								
Allen Dailey Jr.	4-0	2	38	19.0	1	23	9.								
Tavin Richardson	4-4	2	23	11.5	0	18	5.								
Tavin Richardson Isaiah Epps	4-4 4-0		23 8	11.5 8.0	0 0	8	2.	0							
	4-4	2	23 8 5	11.5 8.0 5.0		8 5	2. 1.	0 2							
Isaiah Epps Justin Rigg Akeem Hayes	4-4 4-0	2 1 1 1	23 8 5 -1	11.5 8.0 5.0 -1.0	0 0	8	2. 1. -1.	0 2 0							
Isaiah Epps Justin Rigg Akeem Hayes Terry Wilson	4-4 4-0 4-0 1-0 4-4	2 1 1	23 8 5 -1 -6	11.5 8.0 5.0 -1.0 -6.0	0	8 5	2. 1. -1. -1.	0 2 0 5							
Isaiah Epps Justin Rigg Akeem Hayes	4-4 4-0 4-0 1-0	2 1 1 1 1 0	23 8 5 -1 -6 49	11.5 8.0 5.0 -1.0 -6.0 0.0	0 0 0 0 1	8 5 0 0	2. 1. -1. -1. 49.	0 2 0 5 <u>0</u>							
Isaiah Epps Justin Rigg Akeem Hayes Terry Wilson	4-4 4-0 4-0 1-0 4-4	2 1 1 1 1	23 8 5 -1 -6	11.5 8.0 5.0 -1.0 -6.0	0 0 0 0	8 5 0 0 0 54	2. 1. -1. -1.	0 2 0 5 0 2							

The Automated ScoreBook Kentucky Overall Individual Statistics (as of Sep 23, 2018) All games

				PAT	•				
Scoring	td	fg	kick	rush	rcv p	oass	dxp	saf	pts
Benny Snell Jr.	7	-	-	-	-	-	-	-	42
Miles Butler	-	2-3	18-18	-	-	-	-	-	24
Asim Rose	3	-	-	-	-	-	-	-	18
David Bouvier	2	-	-	-	-	-	-	-	12
Terry Wilson	2	-	-	-	-	-	-	-	12
Zy'Aire Hughes	1	-	-	-	-	-	-	-	6
Allen Dailey Jr.	1	-	-	-	-	-	-	-	6
Lynn Bowden Jr.	1	-	-	-	-	-	-	-	6
Danny Clark	1	-	-	-	-	-	-	-	6
Davonte Robinson	1	-	-	-	-	-	-	-	6
Total	19	2-3	18-18	-	-	-	-	-	138
Opponents	6	4-5	5-5	-	-	0-1	-	-	53

Total Offense	g	plays	rush	pass	total	avg/g
Terry Wilson	4	116	241	463	704	176.0
Benny Snell Jr.	4	88	540	43	583	145.8
Asim Rose	4	26	193	0	193	48.2
Gunnar Hoak	2	14	0	127	127	63.5
Sihiem King	2	12	58	0	58	29.0
Chris Rodriguez Jr.	1	2	43	0	43	43.0
Danny Clark	1	1	2	0	2	2.0
Team	2	3	-1	0	-1	-0.5
Total	4	262	1076	633	1709	427.2
Opponents	4	255	414	694	1108	277.0
• •						

Field Goals	fg	pct. 01-19	20-29	30-39	40-49	50-99	lg b	lk
Miles Butler	2-3	66.7 0-0	0-0	1-2	1-1	0-0	40	0

FG Sequence	Kentucky	Opponents	
Central Michigan	-	(26),(22)	
Florida	-	(29),36	
Murray State	(40),(38)	(29)	
#14 Mississippi St.	36	-	

Pulling	110.	yus	avy	ıy	เม	IL	120 3)U+	חוע
Max Duffy	14	632	45.1	54	1	2	7	4	0
Total	14	632	45.1	54	1	2	7	4	0
Opponents	25	1029	41.2	64	2	3	8	5	0
Kickoffs	no.	yds	avg	tb	ob	retn	ne	et y	ydln
Kickoffs Grant McKinniss			avg 63.5		ob 0	retn	ne	et y	ydln
	24	1525		13	0				ydln 24
Grant McKinniss	24 24	1525 1525	63.5	13 13	0	20.5	40.	6	24

Numbers in (parentheses) indicate field goal was made.

The Automated ScoreBook Kentucky Overall Individual Statistics (as of Sep 23, 2018) All games

All Purpose	g	rush	rcv	pr	kr	ir	total	avg/g
Benny Snell Jr.	4	540	15	0	0	0	555	138.8
Lynn Bowden Jr.	4	0	200	0	180	0	380	95.0
Terry Wilson	4	241	-6	0	0	0	235	58.8
Asim Rose	4	193	0	0	0	0	193	48.2
David Bouvier	4	0	91	43	0	0	134	33.5
Dorian Baker	4	0	69	0	0	0	69	17.2
Clevan Thomas	3	0	63	0	0	0	63	21.0
Sihiem King	2	58	0	0	0	0	58	29.0
C.J. Conrad	4	0	58	0	0	0	58	14.5
Zy'Aire Hughes	1	0	49	0	0	0	49	49.0
Chris Rodriguez	1	43	0	0	0	0	43	43.0
Allen Dailey Jr.	4	0	38	0	0	0	38	9.5
Tyrell Ajian	4	0	0	0	0	35	35	8.8
Tavin Richardso	4	0	23	0	0	0	23	5.8
Josh Ali	4	0	21	0	0	0	21	5.2
Jamin Davis	4	0	0	0	0	18	18	4.5
Darius West	4	0	0	0	0	15	15	3.8
Isaiah Epps	4	0	8	0	0	0	8	2.0
Justin Rigg	4	0	5	0	0	0	5	1.2
Danny Clark	1	2	0	0	0	0	2	2.0
Team	2	-1	0	0	0	0	-1	-0.5
Akeem Hayes	1	0	-1	0	0	0	-1	-1.0
Total	4	1076	633	43	180	68	2000	500.0
Opponents	4	414	694	29	226	36	1399	349.8

The Automated ScoreBook Kentucky Overall Defensive Statistics (as of Sep 23, 2018) All games

		_		Ta	ickles		Sacks	Pass d	lefense		Fumbles		blkd	
##	Defensive Leaders	gp-gs	ua	а	tot	tfl/yds	no-yds	int-yds	brup	qbh	rcv-yds	ff	kick	saf
56	Kash Daniel	4-4	14	18	32	1.5-3				5				
25	Darius West	4-4	16	12	28			1-15	3		•			
41	Josh Allen	4-4	11	14	25	6.5-27	3.0-18		2	4		1		
34	Jordan Jones	4-4	6	18	24	1.5-8	0.5-5		4	2	•			
7	Mike Edwards	4-4	13	6	19	1.5-6			1	1				
8	Derrick Baity	4-4	7	5	12				3					
31	Jamar Watson	3-2	7	4	11	1.0-7	1.0-7		1					
9	Davonte Robinson	4-0	5	3	8				2		1-20			
43	DeAndre Square	4-0	1	6	7	0.5-0			1	1				
98	Tymere Dubose	4-2	2	5	7	1.0-4	0.5-4			1				
92	Phil Hoskins	4-0	3	4	7	1.0-9	1.0-9							
91	Calvin Taylor Jr.	4-0	4	2	6	1.0-10	1.0-10							
44	Jamin Davis	4-0	4	2	6			1-18	1					
3G	Jordan Griffin	3-3	3	2	5				1					
28	Zach Johnson	4-0	4	1	5									
21	Chris Westry	4-0	5		5									
59	Kordell Looney	4-0	2	3	5				1	2				
90	T.J. Carter	4-4	2	3	5				1	1				
6	Lonnie Johnson Jr.	4-4	1	3	4				1					
20	Kengera Daniel	3-0	3	1	4									
15	Jordan Wright	2-0	2	1	3				1	1				
29	Yusuf Corker	4-0	1	2	3									
99	Adrian Middleton	4-4	2	1	3	1.0-3								
50	Marquan Mccall	2-0	2	1	3	1.5-2	1.0-1					1		
23	Tyrell Ajian	4-0	2		2			1-35	1					
46	Drew Schlegel	4-0	2		2									
9Q	Quinton Bohanna	3-1	1	1	2									
22	Chris Oats	4-0	1	1	2									
82	Josh Ali	4-0	1		1									
86	Grant McKinniss	4-0	1		1									
1	Lynn Bowden Jr.	4-4	1		1									
2N	Michael Nesbitt	3-0		1	1									
	Total	4	129	120	249	18-79	8-54	3-68	24	18	1-20	2		
	Opponents	4	148	134	282	21-73	4-36	4-36	7	3	3-20	5		

The Automated ScoreBook Kentucky Individual Season/Career Statistics (as of Sep 23, 2018) All games

		SEASO	ON									CA	REER							
Rushing	gp	att	gain le	oss	net av	g td	lg	avg/g			gp	att	gain	loss		net	avg	td	lg	avg/g
Benny Snell Jr.	<u>9P_</u>	87	551	11	540 6		52	135.0			30	535	3035	71		964	5.5	39	71	98.8
Terry Wilson	4	43	285	44	241 5.0		42	60.2			4	43	285	44		241	5.6	2	42	60.2
Asim Rose	4	26	199	6	193 7.4		55	48.2			11	41	242	12		230	5.6	3	55	20.9
Sihiem King	2	12	58	0	58 4.8		11	29.0			40	113	658	28		530	5.6	4	62	15.8
Chris Rodriguez Jr.	1	2	43	0	43 21.		27	43.0			1	2	43	0		43	21.5	0	27	43.0
Danny Clark	1	1	2	0	2 2.0		2	2.0			2	1	2	0		2	2.0	1	2	1.0
Team	2	3	0	1	-1 -0.3		0	-0.5			_	•		U		_	2.0	•	_	1.0
Total	4		1138		076 6.2		55	269.0												
Opponents	4	117	492	78	414 3.		34	103.5												
Орропена	7	117	772	70	TIT 3.	5 5	54	100.0												
Passing	gp	effic			pct	yds	td		vg/g		gp	effic		p-att-in		pct	yds	td	I <u>c</u>	
Terry Wilson	4	118.48		73-4	67.1	463	2		15.8		4	118.48		-73-4		67.1	463	2	54	
Gunnar Hoak	2	180.49		4-0	57.1	127	2		63.5		2	180.49		14-0		57.1	127	2	40	
Benny Snell Jr.	4	791.20		1-0	100.0	43	1		10.8		30	160.80) 3	-7-0		42.9	59	1	C	2.0
Total	4	135.99		88-4	65.9	633	5		58.2											
Opponents	4	93.40	70-1	38-3	50.7	694	2	37 1	73.5											
Receiving	gp	no.	yds	avg	td l						gp	no.	yds	av		td	lg	avg/g		
Lynn Bowden Jr.	4	20		10.0	1 5						17	37	410	11.		1	54	24.1		
C.J. Conrad	4	10	58	5.8	0 2						40	60	755	12.		9	72	18.9		
Dorian Baker	4	6		11.5	0 23						36	94	1084	11.		6	53	30.1		
David Bouvier	4	5		18.2	2 2						10	6	100	16.		2	29	10.0		
Clevan Thomas Jr.	3	3		21.0	0 40						11	4	67	16.		0	40	6.1		
Josh Ali	4	3	21	7.0	0 1		.2				13	6	46	7.		0	14	3.5		
Benny Snell Jr.	4	3	15	5.0			.8				30	15	126	8.		0	28	4.2		
Allen Dailey Jr.	4	2		19.0	1 2		.5				4	2	38	19.		1	23	9.5		
Tavin Richardson	4	2		11.5	0 18		.8				30	38	554	14.		1	41	18.5		
Isaiah Epps	4	1	8	8.0	0		.0				17	5	63	12.	6	0	28	3.7		
Justin Rigg	4	1	5	5.0	0 !		.2				19	4	45	11.		0	18	2.4		
Akeem Hayes	1	1	-1	-1.0		0 -1					1	1	-1	-1.		0	0	-1.0		
Terry Wilson	4	1	-6	-6.0	0 (0 -1					4	1	-6	-6.		0	0	-1.5		
Zy'Aire Hughes	1	0	49	0.0		0 49	.0				8	0	49	0.	0	1	0	6.1		
Total	4	58		10.9	5 5															
Opponents	4	70	694	9.9	2 3	7 173	.5													
Total Offense				pass		vg/g				g	pla		ush	pass		otal	avg/g			
Terry Wilson	4	116	241	463		76.0				4			241	463		704	176.0			
Benny Snell Jr.	4	88	540	43	583 14	45.8				30	5	42 2	964	59	30)23	100.8			
Asim Rose	4	26	193	0	193	18.2				11		41	230	0	2	230	20.9			
Gunnar Hoak	2	14	0	127		53.5				2		14	0	127		127	63.5			
Sihiem King	2	12	58	0		29.0				40	1	13	630	0	6	530	15.8			
Chris Rodriguez Jr.	1	2	43	0	43	43.0				1		2	43	0		43	43.0			
Danny Clark	1	1	2	0	2	2.0				2		1	2	0		2	1.0			
Team	2	3	-1	0		-0.5														
Total	4	262	1076	633	1709 42	27.2														
Opponents	4	255	414	694	1108 27	77.0														
		1		PA	T									PAT						
Scoring	td	fg	kick	rush		ss d	kp sa	f pts		td	fg		kick	rush	rcv	pass	dxp s	af p	ts	
Benny Snell Jr.	7	-	-	-			-	- 42		39	-		-	0-1	1	-	-	- 23		
Miles Butler	-	2-3	18-18	-		-	-	- 24		-	6-7	2	9-30	-	-	-	-	- 4	17	
Asim Rose	3	-	-	-	-	-	-	- 18		3	-		-	-	-	-	-		18	
Terry Wilson	2	-	-	-		-	-	- 12		2	-		-	-	-	-	-		12	
David Bouvier	2	-		-	-	-	-	- 12		2	-		-	-	-	-	-		12	
Danny Clark	1	-	-	-		-	-	- 6		1	-		-	-	-	-	-	-	6	
Allen Dailey Jr.	1	-				-	-	- 6		1	-		-	-	-	-	-		6	
Zy'Aire Hughes	1	-	-	-		-	-	- 6		1	-		-	-	-	-	-	-	6	
Lynn Bowden Jr.	1	-		-	-	-	-	- 6		1	-		-	-	_		-	-	6	
Davonte Robinson	1	-		_		-	-	- 6		1	_		-	-	-	-	-	-	6	
Total			18-18				_	- 138											5	
Opponents		4-5	5-5	_	- 0		-	- 53												
- pporionito	J	. 5	0 0		U	•		00												

The Automated ScoreBook Kentucky Individual Season/Career Statistics (as of Sep 23, 2018) All games

			SEAS	ON							CAREE	3				
Punt Returns		no.	yds	avg	td Ig				no.	yds	avg	td I	a			
David Bouvier		5	43	8.6	0 21				5	43	8.6	td I	<u>ម</u> 1			
Total		5	43	8.6	0 21	•			Ü		0.0					
Opponents		6	29	4.8	0 25											
-																
Kick Returns		no.	yds	avg	td Ig				no.	yds	avg	td I	<u>g</u>			
Lynn Bowden Jr.		10	180	18.0	0 23				47	1049	22.3	0 9	3			
Brenden Bates		1	0	0.0	0 0				1	0	0.0	0	0			
Total		11	180	16.4	0 23											
Opponents		11	226	20.5	0 30											
Interceptions		no.	yds	avg	td Ig				no.	yds	avg	td I	<u>g</u>			
Darius West		1	15	15.0	0 15				2	36	18.0	0 2				
Tyrell Ajian		1		35.0	0 35				1	35	35.0		5			
Jamin Davis		<u>1</u>	68	18.0	0 18				1	18	18.0	0 1	8			
Total		4	36	9.0	0 36											
Opponents		4	30	9.0	0 30											
Fumble Returns		no.	yds	avg	td Ig				no.	yds	avg	td I	<u>g</u>			
Davonte Robinson		1	20	20.0	1 20				1	20	20.0	1 2	0			
Total		1	20	20.0	1 20											
Opponents		1	20	20.0	1 20											
All Purpose	g	rush	rcv	pr	kr	ir	total	avg/g	g	rush	rcv	pr	kr	ir	total	avg/g
Benny Snell Jr.	4	540	15	0	0	0	555	138.8	30	2964	126	0	125	0	3215	107.2
Lynn Bowden Jr.	4	0	200	0	180	0	380	95.0	17	37	410	0	1049	0	1496	88.0
Terry Wilson	4	241	-6	0	0	0	235	58.8	4	241	-6	0	0	0	235	58.8
Asim Rose	4	193	0	0	0	0	193	48.2	11	230	1	0	9	0	240	21.8
David Bouvier	4	0	91	43	0	0	134	33.5	10	0	100	43	0	0	143	14.3
Dorian Baker	4	0	69	0	0	0	69	17.2	36	3	1084	0	0	0	1087	30.2
Clevan Thomas J	3	0	63	0	0	0	63	21.0	11	0	67	0	0	0	67	6.1
C.J. Conrad	4	0	58	0	0	0	58	14.5	40	0	755	0	0	0	755	18.9
Sihiem King	2	58	0	0	0	0	58	29.0	40	630	106	0	818	0	1554	38.8
Zy'Aire Hughes	1	0 43	49 0	0	0	0	49 43	49.0 43.0	8 1	0 43	49	0	0	0	49 43	6.1 43.0
Chris Rodriguez Allen Dailey Jr.	1	0	38	0	0	0	38	9.5	4	0	38	0	0	0	38	9.5
Tyrell Ajian	4	0	30 0	0	0	35	35	8.8	4	0	0	0	0	35	35	8.8
Tavin Richardson	4	0	23	0	0	0	23	5.8	30	0	554	0	0	0	554	18.5
Josh Ali	4	0	21	0	0	0	21	5.2	13	0	46	0	0	0	46	3.5
Jamin Davis	4	0	0	0	0	18	18	4.5	4	0	0	0	0	18	18	4.5
Darius West	4	0	0	0	0	15	15	3.8	27	0	0	0	0	36	36	1.3
Isaiah Epps	4	0	8	0	0	0	8	2.0	17	0	63	0	0	0	63	3.7
Justin Rigg	4	0	5	0	0	0	5	1.2	19	0	45	0	0	0	45	2.4
Danny Clark	1	2	0	0	0	0	2	2.0	2	2	0	0	0	0	2	1.0
Akeem Hayes	1	0	-1	0	0	0	-1	-1.0	1	0	-1	0	0	0	-1	-1.0
Team	2	-1	0	0	0	0	-1	-0.5								
Total	4	1076	633	43	180	68		500.0								
Opponents	4	414	694	29	226	36	1399	349.8								
										_						
Field Goals		at							<u>att</u> 7	good 6	long 46	blkd 0				
Miles Butler					0 0				/	Ö	40	U				
Total					0 0											
Opponents			U '	+ 2	.7 U											
Punting				no.	yds av	g la	blk		no.	yds	avg	lg blk				
Max Duffy					632 45				14			54 0				
Total					632 45	.1 54										
Opponents				25 1	1029 41	2 64	0									

The Automated ScoreBook Kentucky Individual Season/Career Statistics (as of Sep 23, 2018) All games

SEASON CAREER

Kickoffs	r	0.	yds	avg	tb	ob	no.	yds	avg	tb	ob
Grant McKinniss		24	1525	63.5	13	0	24	1525	63.5	13	0
Total		24	1525	63.5	13	0					
Opponents		13	769	59.2	2	0					

##	Defensive Leaders	gp	ua		total		sack	int p	bu	fr	ff k	olk	gp	ua	a	total	tfl	sack	int p	bu	fr	ff b	<u>əlk</u>
56	Kash Daniel	4	14	18	32	1.5							30	30	28	58	1.5						
25	Darius West	4	16	12	28	0.0		1	3				27	85	46	131	4.0		2	4		2	
41	Josh Allen	4	11	14	25	6.5	3.0		2		1		42	75	81	156	26.0	17.5	1	6		7	
34	Jordan Jones	4	6	18	24	1.5	0.5		4				34	119	88	207	24.5	6.5		9	1	2	
7	Mike Edwards	4	13	6	19	1.5			1				42	147	108	255	13.0	1.5	8	18		1	
8	Derrick Baity	4	7	5	12	0.0			3				42	92	30	122	3.5		5	21	1	1	
31	Jamar Watson	3	7	4	11	1.0	1.0		1				16	12	6	18	3.0	3.0		2		1	
9	Davonte Robinson	4	5	3	8	0.0			2	1			17	19	8	27	0.0			2	1		
43	DeAndre Square	4	1	6	7	0.5			1				4	1	6	7	0.5			1			
92	Phil Hoskins	4	3	4	7	1.0	1.0						11	4	5	9	1.0	1.0			1		
98	Tymere Dubose	4	2	5	7	1.0	0.5						25	10	8	18	2.5	0.5					Ξ.
44	Jamin Davis	4	4	2	6	0.0		1	1				4	4	2	6	0.0		1	1			
91	Calvin Taylor Jr.	4	4	2	6	1.0	1.0						18	13	16	29	2.0	2.0					_
90	T.J. Carter	4	2	3	5	0.0			1				28	18	16	34	3.5	3.0		3			
28	Zach Johnson	4	4	1	5	0.0							12	6	2	8	0.0						
3G	Jordan Griffin	3	3	2	5	0.0			1				24	21	12	33	0.0		1	4			
59	Kordell Looney	4	2	3	5	0.0			1				15	5	10	15	1.0			1			_
21	Chris Westry	4	5		5	0.0							42	83	35	118	2.5	1.0	3	13	1	1	
20	Kengera Daniel	3	3	1	4	0.0							26	11	3	14	1.0	1.0					_
6	Lonnie Johnson Jr.	4	1	3	4	0.0			1				17	36	9	45	3.0	1.0		6			2
50	Marguan Mccall	2	2	1	3	1.5	1.0				1		2	2	1	3	1.5	1.0				1	
99	Adrian Middleton	4	2	1	3	1.0							34	37	34	71	9.5	1.0		1			
15	Jordan Wright	2	2	1	3	0.0			1				2	2	1	3	0.0			1			
29	Yusuf Corker	4	1	2	3	0.0							4	1	2	3	0.0						
22	Chris Oats	4	1	1	2	0.0							4	1	1	2	0.0						
46	Drew Schlegel	4	2		2	0.0							4	2		2	0.0						
90	Quinton Bohanna	3	1	1	2	0.0							15	6	10	16	0.0			1			
23	Tyrell Ajian	4	2	·	2	0.0		1	1			Ċ	4	2		2	0.0		1	1			i.
2N		3		1	1	0.0						·	3		1	1	0.0						
	Josh Ali	4	1		1	0.0	•	•			•	·	13	1		1	0.0	•	•				ri.
1	Lynn Bowden Jr.	4	1		1	0.0			·			·	17	1		1	0.0		·				
86	Grant McKinniss	4	1	•	1	0.0		·	•	•	•	•	17	1	•	1	0.0	·	·	•	•	•	i
55	Total		129	120	249	18	8	3	24	1	2	<u> </u>	.,		•	•	0.0	•		•	•		
	Opponents	4	148	134	282	21	4	4	7	3	5	·											

INDIVIDUAL GAME HIGHS

Rushes	27	Benny Snell Jr. at Florida (9/8/18)
Yards Rushing	175	Benny Snell Jr. at Florida (9/8/18)
TD Rushes	4	Benny Snell Jr. vs #14 Mississippi St. (Sep 22, 2018)
Long Rush	55	Asim Rose vs Central Michigan (Sep 01, 2018)
Pass attempts	25	Terry Wilson vs Murray State (Sep 15, 2018)
Pass completions	19	Terry Wilson vs Murray State (Sep 15, 2018)
Yards Passing	163	Terry Wilson vs Murray State (Sep 15, 2018)
TD Passes	2	Terry Wilson at Florida (9/8/18)
Long Pass	54	Terry Wilson at Florida (9/8/18)
Receptions	8	Lynn Bowden Jr. vs Murray State (Sep 15, 2018)
Yards Receiving	89	Lynn Bowden Jr. vs Murray State (Sep 15, 2018)
TD Receptions	1	David Bouvier vs Central Michigan (Sep 01, 2018)
	1	Lynn Bowden Jr. at Florida (9/8/18)
	1	David Bouvier at Florida (9/8/18)
	1	Allen Dailey Jr. vs Murray State (Sep 15, 2018)
	1	Zy'Aire Hughes vs Murray State (Sep 15, 2018)
Long Reception	54	Lynn Bowden Jr. at Florida (9/8/18)
Field Goals	2	Miles Butler vs Murray State (Sep 15, 2018)
Long Field Goal	40	Miles Butler vs Murray State (Sep 15, 2018)
Punts	5	Max Duffy vs #14 Mississippi St. (Sep 22, 2018)
Punting Avg	54.0	Max Duffy vs Murray State (Sep 15, 2018)
Long Punt	54	Max Duffy vs Central Michigan (Sep 01, 2018)
	54	Max Duffy vs Murray State (Sep 15, 2018)
Punts inside 20	2	Max Duffy vs Central Michigan (Sep 01, 2018)
	2	Max Duffy at Florida (9/8/18)
	2	Max Duffy vs #14 Mississippi St. (Sep 22, 2018)
Long Punt Return	21	David Bouvier vs Central Michigan (Sep 01, 2018)
Long Kickoff Return	23	Lynn Bowden Jr. vs Central Michigan (Sep 01, 2018)
	23	Lynn Bowden Jr. vs #14 Mississippi St. (Sep 22, 2018)
Tackles	11	Kash Daniel vs Central Michigan (Sep 01, 2018)
	11	Kash Daniel at Florida (9/8/18)
Sacks	1.0	Josh Allen vs Central Michigan (Sep 01, 2018)
	1.0	Josh Allen at Florida (9/8/18)
	1.0	Phil Hoskins at Florida (9/8/18)
	1.0	Marquan Mccall vs Murray State (Sep 15, 2018)
	1.0	Jamar Watson vs #14 Mississippi St. (Sep 22, 2018)
	1.0	Josh Allen vs #14 Mississippi St. (Sep 22, 2018)
	1.0	Calvin Taylor Jr. vs #14 Mississippi St. (Sep 22, 2018)
Tackles For Loss	3.0	Josh Allen vs Central Michigan (Sep 01, 2018)
Interceptions	1	Darius West at Florida (9/8/18)
	1	Jamin Davis vs Murray State (Sep 15, 2018)
	1	Tyrell Ajian vs #14 Mississippi St. (Sep 22, 2018)

TEAM GAME HIGHS

Rushes	47	vs #14 Mississippi St. (Sep 22, 2018)
Yards Rushing	303	at Florida (9/8/18)
Yards Per Rush	7.4	at Florida (9/8/18)
TD Rushes	4	vs Central Michigan (Sep 01, 2018)
	4	vs Murray State (Sep 15, 2018)
	4	vs #14 Mississippi St. (Sep 22, 2018)
Pass attempts	31	vs Murray State (Sep 15, 2018)
Pass completions	24	vs Murray State (Sep 15, 2018)
Yards Passing	283	vs Murray State (Sep 15, 2018)
Yards Per Pass	9.4	at Florida (9/8/18)
TD Passes	2	at Florida (9/8/18)
	2	vs Murray State (Sep 15, 2018)
Total Plays	74	vs Murray State (Sep 15, 2018)
Total Offense	528	vs Murray State (Sep 15, 2018)
Yards Per Play	8.0	at Florida (9/8/18)
Points	48	vs Murray State (Sep 15, 2018)
Sacks By	3	vs #14 Mississippi St. (Sep 22, 2018)
First Downs	28	vs Murray State (Sep 15, 2018)
Penalties	12	at Florida (9/8/18)
Penalty Yards	114	at Florida (9/8/18)
Turnovers	4	vs Central Michigan (Sep 01, 2018)
Interceptions By	1	at Florida (9/8/18)
	1	vs Murray State (Sep 15, 2018)
	1	vs #14 Mississippi St. (Sep 22, 2018)
Punts	5	vs #14 Mississippi St. (Sep 22, 2018)
Punting Avg	54.0	vs Murray State (Sep 15, 2018)
Long Punt	54	vs Central Michigan (Sep 01, 2018)
	54	vs Murray State (Sep 15, 2018)
Punts inside 20	2	vs Central Michigan (Sep 01, 2018)
	2	at Florida (9/8/18)
	2	vs #14 Mississippi St. (Sep 22, 2018)
Long Punt Return	21	vs Central Michigan (Sep 01, 2018)

OPPONENT INDIVIDUAL GAME HIGHS

Rushes	16	POLJAN, Tony, vs Central Michigan (Sep 01, 2018)
	16	Nick Fitzgerald, vs #14 Mississippi St. (Sep 22, 2018)
Yards Rushing	58	CASTILLE, Rodne, vs Murray State (Sep 15, 2018)
TD Rushes	1	GWILLY, K., vs Central Michigan (Sep 01, 2018)
	1	RICE, Preston, vs Murray State (Sep 15, 2018)
	1	Nick Fitzgerald, vs #14 Mississippi St. (Sep 22, 2018)
Long Rush	34	CASTILLE, Rodne, vs Murray State (Sep 15, 2018)
Pass attempts	38	Franks,F., at Florida (9/8/18)
Pass completions	17	POLJAN, Tony, vs Central Michigan (Sep 01, 2018)
	17	Franks,F., at Florida (9/8/18)
Yards Passing	232	Franks,F., at Florida (9/8/18)
TD Passes	2	Franks,F., at Florida (9/8/18)
Long Pass	37	RICE, Preston, vs Murray State (Sep 15, 2018)
Receptions	6	Osirus Mitchell, vs #14 Mississippi St. (Sep 22, 2018)
Yards Receiving	76	HONEYCUTT, M., vs Murray State (Sep 15, 2018)
TD Receptions	1	Swain,F., at Florida (9/8/18)
	1	Stephens,M., at Florida (9/8/18)
Long Reception	37	HONEYCUTT, M., vs Murray State (Sep 15, 2018)
Field Goals	2	ARMSTRONG, M., vs Central Michigan (Sep 01, 2018)
Long Field Goal	29	McPherson,E., at Florida (9/8/18)
	29	VICENTE, Gabrie, vs Murray State (Sep 15, 2018)
Punts	9	SHELDON, Jack, vs Central Michigan (Sep 01, 2018)
Punting Avg	46.7	SHELDON, Jack, vs Central Michigan (Sep 01, 2018)
Long Punt	64	SHELDON, Jack, vs Central Michigan (Sep 01, 2018)
Punts inside 20	3	SHELDON, Jack, vs Central Michigan (Sep 01, 2018)
	3	Tucker Day, vs #14 Mississippi St. (Sep 22, 2018)
Long Punt Return	25	Swain,F., at Florida (9/8/18)
Long Kickoff Return	30	LEWIS, Kobe, vs Central Michigan (Sep 01, 2018)
Tackles	14	REED, Devonni, vs Central Michigan (Sep 01, 2018)
Sacks	1.5	Montez Sweat, vs #14 Mississippi St. (Sep 22, 2018)
Tackles For Loss	2.0	Jeffery Simmons, vs #14 Mississippi St. (Sep 22, 2018)
	2.0	Braxton Hoyett, vs #14 Mississippi St. (Sep 22, 2018)
Interceptions	1	KRESKI, Gage, vs Central Michigan (Sep 01, 2018)
	1	CRAWFORD, X., vs Central Michigan (Sep 01, 2018)
	1	Henderson,C., at Florida (9/8/18)
	1	Brian Cole, vs #14 Mississippi St. (Sep 22, 2018)

OPPONENT TEAM GAME HIGHS

Rushes	39	vs Central Michigan (Sep 01, 2018)
Yards Rushing	122	vs Murray State (Sep 15, 2018)
Yards Per Rush	5.8	vs Murray State (Sep 15, 2018)
TD Rushes	1	vs Central Michigan (Sep 01, 2018)
	1	vs Murray State (Sep 15, 2018)
	1	vs #14 Mississippi St. (Sep 22, 2018)
Pass attempts	41	vs Murray State (Sep 15, 2018)
Pass completions	20	vs Murray State (Sep 15, 2018)
Yards Passing	232	at Florida (9/8/18)
Yards Per Pass	6.1	at Florida (9/8/18)
TD Passes	2	at Florida (9/8/18)
Total Plays	67	at Florida (9/8/18)
Total Offense	350	at Florida (9/8/18)
Yards Per Play	5.2	at Florida (9/8/18)
Points	20	vs Central Michigan (Sep 01, 2018)
Sacks By	3	vs #14 Mississippi St. (Sep 22, 2018)
First Downs	24	at Florida (9/8/18)
Penalties	16	vs #14 Mississippi St. (Sep 22, 2018)
Penalty Yards	139	vs #14 Mississippi St. (Sep 22, 2018)
Turnovers	2	at Florida (9/8/18)
Interceptions By	2	vs Central Michigan (Sep 01, 2018)
Punts	9	vs Central Michigan (Sep 01, 2018)
Punting Avg	46.7	vs Central Michigan (Sep 01, 2018)
Long Punt	64	vs Central Michigan (Sep 01, 2018)
Punts inside 20	3	vs Central Michigan (Sep 01, 2018)
	3	vs #14 Mississippi St. (Sep 22, 2018)
Long Punt Return	25	at Florida (9/8/18)

The Automated ScoreBook Kentucky Team Game-by-Game (as of Sep 23, 2018) All games

TEAM STATISTICS

			Rushin	g		F	Receivir	ng		Pas	sing			Kid	k Reti	urns		Pu	nt Retu	urns		tot
Date	Opponent	no.	yds	td	lg	no.	yds	td	lg	cmp-att-int	yds	td	lg	no.	yds	td	Ig	no.	yds	td	lg	off
Sep 01	ENTRAL MICHIGAN 43 299 4 55 15 128 1 t Florida 41 303 1 44 11 151 2									15-27-2	128	1	24	5	102	0	23	4	41	0	21	427
9/8/18	at Florida	1	44	11	151	2	54	11-16-1	151	2	54	2	33	0	19	0	0	0	0	454		
Sep 15	MURRAY STATE	43	245	4	42	24	283	2	40	24-31-0	283	2	40	2	9	0	9	1	2	0	2	528
Sep 22	#14 MISSISSIPPI ST.	47	229	4	36	8	71	0	23	8-14-1	71	0	23	2	36	0	23	0	0	0	0	300
Kentucky		174	1076	13	55	58	633	5	54	58-88-4	633	5	54	11	180	0	23	5	43	0	21	1709
		117	414	3	34	70	694	2	37	70-138-3	694	2	37	11	226	0	30	6	29	0	25	1108

Games: 4 • Avg/rush: 6.2 • Avg/catch: 10.9 • Pass effic: 135.99 • KR avg: 16.4 • PR avg: 8.6 • All purpose avg/game: 500.0 • Total offense avg/gm: 427.2

		Ta	ckles		Sacks	Fun	nble	Pass I	Defens	е	blkd	PAT A	Attempt	S		off	
Date Opponent	ua	a	total	tfl-yds	no-yds	ff	fr-yds	int-yds	qbh	brup	kick	kick	rush	rcv	saf	t/o	pts
Sep 01 CENTRAL MICHIGAN	40	40	80	6.0-24	2.0-16	0	0-0	0-0	4	1	0	5-5	0	0	0	0	35
9/8/18 at Florida	29	30	59	4.0-19	2.0-14	1	1-20	1-15	4	6	0	3-3	0	0	0	6	27
Sep 15 MURRAY STATE	28	24	52	4.0-9	1.0-1	1	0-0	1-18	6	11	0	6-6	0	0	0	7	48
Sep 22 #14 MISSISSIPPI ST.	32	26	58	4.0-27	3.0-23	0	0-0	1-35	4	6	0	4-4	0	0	0	7	28
Kentucky	129	120	249	18.0-79	8.0-54	2	1-20	3-68	18	24	0	18-18	0	0	0	20	138
	148	134	282	21.0-73	4.0-36	5	3-20	4-36	3	7	0	5-5	0	0	0	20	53

				Pun	iting					Field	Goals	1		Ki	ckoffs		
Date Opponent	no.	yds	avg	long	blkd	tb	fc	50+	i20	md-att	long	blkd	no.	yds	avg	tb	ob
Sep 01 CENTRAL MICHIGAN	4	200	50.0	54	0	0	0	3	2	0-0	0	0	6	383	63.8	1	0
9/8/18 at Florida	4	157	39.2	43	0	0	1	0	2	0-0	0	0	4	260	65.0	2	0
Sep 15 MURRAY STATE	1	54	54.0	54	0	0	0	1	1	2-2	40	0	9	582	64.7	8	0
Sep 22 #14 MISSISSIPPI ST.	5	221	44.2	49	0	1	1	0	2	0-1	0	0	5	300	60.0	2	0
Kentucky	14	632	45.1	54	0	1	2	4	7	2-3	40	0	24	1525	63.5	13	0
	25	1029	41.2	64	0	2	3	5	8	4-5	29	0	13	769	59.2	2	0

The Automated ScoreBook Kentucky Opponent Game-by-Game (as of Sep 23, 2018) All games

OPPONENT STATISTICS

			Rushin	g		Receivii	ng	Pas	sing			Kid	k Ret	urns		Pu	nt Ret	urns		tot
Date	Opponent	no.	yds	td lo	no.	yds	td Ig	cmp-att-int	yds	td	lg	no.	yds	td	lg	no.	yds	td	Ig	off
Sep 01	CENTRAL MICHIGAN	39	118	1 17	1 17	137	0 34	17-27-0	137	0 3	34	5	97	0	30	2	1	0	1	255
9/8/18	at Florida	29	118	0 2	17	232	2 30	17-38-1	232	2 3	30	2	47	0	28	1	25	0	25	350
Sep 15	MURRAY STATE	21	122	1 34	20	180	0 37	20-41-1	180	0 3	37	1	22	0	22	1	0	0	0	302
Sep 22	#14 MISSISSIPPI ST.	28	56	1 12	16	145	0 24	16-32-1	145	0 2	24	3	60	0	22	2	3	0	3	201
Opponent	S	117	414	3 34	70	694	2 37	70-138-3	694	2 3	37	11	226	0	30	6	29	0	25	1108
		174	1076	13 55	58	633	5 54	58-88-4	633	5 5	54	11	180	0	23	5	43	0	21	1709

Games: 4 • Avg/rush: 3.5 • Avg/catch: 9.9 • Pass effic: 93.40 • KR avg: 20.5 • PR avg: 4.8 • All purpose avg/game: 349.8 • Total offense avg/gm: 277.0

			Ta	ckles		Sacks	Fun	nble	Pass I	Defens	e	blkd	PAT A	Attempt	S		off	
Date	Opponent	ua	a	total	tfl-yds	no-yds	ff	fr-yds	int-yds	qbh	brup	kick	kick	rush	rcv	saf	t/o	pts
Sep 01	CENTRAL MICHIGAN	47	18	65	2.0-5	0.0-0	2	2-20	2-36	3	4	0	2-2	0	0	0	20	20
9/8/18	at Florida	17	64	81	3.0-5	0.0-0	1	1-0	1-0	0	2	0	1-1	0	0	0	0	16
Sep 15	MURRAY STATE	50	22	72	6.0-22	1.0-6	2	0-0	0-0	0	1	0	1-1	0	0	0	0	10
Sep 22	#14 MISSISSIPPI ST.	34	30	64	10.0-41	3.0-30	0	0-0	1-0	0	0	0	1-1	0	0	0	0	7
Oppone	nts	148	134	282	21.0-73	4.0-36	5	3-20	4-36	3	7	0	5-5	0	0	0	20	53
		129	120	249	18.0-79	8.0-54	2	1-20	3-68	18	24	0	18-18	0	0	0	20	138

				Pun	iting					Field	Goals			Ki	ckoffs		
Date Opponent	no.	yds	avg	long	blkd	tb	fc	50+	i20	md-att	long b	lkd	no.	yds	avg	tb	ob
Sep 01 CENTRAL MICHIGAN	9	420	46.7	64	0	1	0	3	3	2-2	26	0	5	298	59.6	0	0
9/8/18 at Florida	3	109	36.3	49	0	1	1	0	1	1-2	29	0	4	262	65.5	2	0
Sep 15 MURRAY STATE	5	199	39.8	55	0	0	0	1	1	1-1	29	0	2	95	47.5	0	0
Sep 22 #14 MISSISSIPPI ST.	8	301	37.6	59	0	0	2	1	3	0-0	0	0	2	114	57.0	0	0
Opponents	25	1029	41.2	64	0	2	3	5	8	4-5	29	0	13	769	59.2	2	0
	14	632	45.1	54	0	1	2	4	7	2-3	40	0	24	1525	63.5	13	0

The Automated ScoreBook Kentucky Team Game-by-Game Comparison (as of Sep 23, 2018) All games

			First I	Downs		Rushing	Passing		Total Offense	Return	Turn-
Opponent	Score	Total	Rush	Pass	Pen	Number-Yards	Comp-Att-Int	Yards	Plays-Yards	Yards	Overs
CENTRAL MICHIGAN	35 - 20	27 / 11	15 / 7	8 / 3	4 / 1	43-299 / 39-118	15-27-2 / 17-27-0	128 / 137	70-427 / 66-255	143 / 154	4 / 0
Florida	27 - 16	20 / 24	15 / 5	5 / 14	0 / 5	41-303 / 29-118	11-16-1 / 17-38-1	151 / 232	57-454 / 67-350	68 / 72	2 / 2
MURRAY STATE	48 - 10	28 / 17	14 / 7	13 / 8	1 / 2	43-245 / 21-122	24-31-0 / 20-41-1	283 / 180	74-528 / 62-302	29 / 22	0 / 1
#14 MISSISSIPPI ST.	28 - 7	18 / 11	11 / 5	3 / 6	4 / 0	47-229 / 28-56	8-14-1 / 16-32-1	71 / 145	61-300 / 60-201	71 / 63	1 / 1
Totals	138 - 53	93 / 63	55 / 24	29 / 31	9 / 8	174-1076 / 117-414	58-88-4 / 70-138-3	633 / 694	262-1709 / 255-1108	311 / 311	7 / 4

	3rd Down	4th Down	Time of	ТОР	Avg	Avg	Avg	Punting	Penalties	
Opponent	Conversions	Conversions	Possession	Margin	Yds/Rush	Yds/Pass	Yds/Play	Number-Avg	Number-Yards	Sacks
CENTRAL MICHIGAN	7-13 / 6-18	0-1 / 0-1	28:08 / 31:52	-3:44	7.0 / 3.0	4.7 / 5.1	6.1 / 3.9	4-50.0 / 9-46.7	3-40 / 12-106	2 / 0
Florida	9-13 / 7-13	0-0 / 1-1	31:10 / 28:50	2:20	7.4 / 4.1	9.4 / 6.1	8.0 / 5.2	4-39.2 / 3-36.3	12-114 / 6-55	2 / 0
MURRAY STATE	6-12 / 9-16	3-3 / 0-2	35:55 / 24:05	11:50	5.7 / 5.8	9.1 / 4.4	7.1 / 4.9	1-54.0 / 5-39.8	7-67 / 8-60	1 / 1
#14 MISSISSIPPI ST.	3-10 / 7-17	1-1 / 0-1	30:57 / 29:03	1:54	4.9 / 2.0	5.1 / 4.5	4.9 / 3.3	5-44.2 / 8-37.6	5-42 / 16-139	3 / 3
Totals	25-48 / 29-64	4-5 / 1-5	126:10 / 113:50	12:20	6.2 / 3.5	7.2 / 5.0	6.5 / 4.3	14-45.1 / 25-41.2	27-263 / 42-360	8 / 4

Note: Game totals are displayed in the format TEAM/OPPONENT for each category

The Automated ScoreBook Kentucky By-Quarter Statistics (as of Sep 23, 2018) All games

3rd-Down Conversions

Date	Opponent		Score	Overa	all	1st (2tr	2nd C	Ωtr	3rd (2tr	4th C)tr	Overtin	ne
Sep 01, 2018	CENTRAL MICHIGAN	W	35-20	7-13	53.8	2-4	50.0	1-2	50.0	1-3	33.3	3-4	75.0		
9/8/18	at Florida	W	27-16	9-13	69.2	2-2	100.0	3-4	75.0	3-3	100.0	1-4	25.0		
Sep 15, 2018	MURRAY STATE	W	48-10	6-12	50.0	1-2	50.0	3-5	60.0	2-4	50.0	0-1	0.0		
Sep 22, 2018	#14 MISSISSIPPI ST.	W	28-7	3-10	30.0	1-4	25.0	1-3	33.3	1-1	100.0	0-2	0.0		
	Kentucky			25-48	52.1	6-12	50.0	8-14	57.1	7-11	63.6	4-11	36.4	0-0	0.0
	Opponents			29-64	45.3	8-16	50.0	7-15	46.7	6-17	35.3	8-16	50.0	0-0	0.0

4th-Down Conversions

Date	Opponent		Score	Over	all	1st Q	tr	2nd (Qtr	3rd	Qtr	4th (Ωtr	Overtir	ne
Sep 01, 2018	CENTRAL MICHIGAN	W	35-20	0-1	0.0	0-0	0.0	0-0	0.0	0-0	0.0	0-1	0.0		
9/8/18	at Florida	W	27-16	0-0	0.0	0-0	0.0	0-0	0.0	0-0	0.0	0-0	0.0		
Sep 15, 2018	MURRAY STATE	W	48-10	3-3	100.0	0-0	0.0	1-1	100.0	1-1	100.0	1-1	100.0		
Sep 22, 2018	#14 MISSISSIPPI ST.	W	28-7	1-1	100.0	0-0	0.0	0-0	0.0	0-0	0.0	1-1	100.0		
	Kentucky			4-5	80.0	0-0	0.0	1-1	100.0	1-1	100.0	2-3	66.7	0-0	0.0
	Opponents			1-5	20.0	0-0	0.0	0-1	0.0	0-0	0.0	1-4	25.0	0-0	0.0

Time of Possession

Date	Opponent		Score	Overall	1st Qtr	2nd Qtr	3rd Qtr	4th Qtr	Overtime
Sep 01, 2018	CENTRAL MICHIGAN	W	35-20	28:08	7:31	4:47	7:02	8:48	
9/8/18	at Florida	W	27-16	31:10	4:33	9:25	8:48	8:24	
Sep 15, 2018	MURRAY STATE	W	48-10	35:55	8:30	10:09	10:54	6:22	
Sep 22, 2018	#14 MISSISSIPPI ST.	W	28-7	30:57	9:48	5:32	6:15	9:22	
`	Kentucky		Total	126:10	30:22	29:53	32:59	32:56	0:00
			Avg.	31:32	7:35	7:28	8:14	8:14	0:00
	Opponents		Total	113:50	29:38	30:07	27:01	27:04	0:00
			Avg.	28:27	7:24	7:31	6:45	6:46	0:00

The Automated ScoreBook Kentucky Passing Game-by-Game (as of Sep 23, 2018) All games

#3 Terry Wilson	Comp	Att	Int	Pct	Yards	TD	Long	Sacked	Effic
Central Michigan	11	18	2	61.1	78	0	21	0-0	75.29
Florida	11	16	1	68.8	151	2	54	0-0	176.77
Murray State	19	25	0	76.0	163	0	25	1-6	130.77
#14 Mississippi St.	8	14	1	57.1	71	0	23	3-30	85.46
TOTALS	49	73	4	67.1	463	2	54	4-36	118.48
#12 Gunnar Hoak	Comp	Att	Int	Pct	Yards	TD	Long	Sacked	Effic
Central Michigan	4	9	0	44.4	50	1	24	0-0	127.78
Murray State	4	5	0	80.0	77	1	40	0-0	275.36
TOTALS	8	14	0	57.1	127	2	40	0-0	180.49
#26 Benny Snell	Comp	Att	Int	Pct	Yards	TD	Long	Sacked	Effic
Murray State	1	1	0	100.0	43	1	0	0-0	791.20
TOTALS	1	1	0	100.0	43	1	0	0-0	791.20

The Automated ScoreBook Kentucky Red-Zone Results (as of Sep 23, 2018) All games

Kentucky Inside Opponent Red-Zone

				Times	Times	Total		Rush	Pass	FGs		Failed	to sco	re inside	RZ	
Date	Opponent		Score	In RZ	Scored	Pts	TDs	TDs	TDs	Made	FGA	Down	Int	Fumb	Half	Game
Sep 01, 2018	CENTRAL MICHIGAN	W	35-20	2	2	14	2	2	0	0	0	0	0	0	0	0
9/8/18	at Florida	W	27-16	0	0	0	0	0	0	0	0	0	0	0	0	0
Sep 15, 2018	MURRAY STATE	W	48-10	5	5	27	3	3	0	2	0	0	0	0	0	0
Sep 22, 2018	#14 MISSISSIPPI ST.	W	28-7	4	2	14	2	2	0	0	1	0	0	0	1	0
`	Totals			11	9	55	7	7	0	2	1	0	0	0	1	0
	9 of 11 (81.8%)															

Opponents Inside Kentucky Red-Zone

				Times	Times	Total		Rush	Pass	FGs		Failed	to sco	re inside	RZ	
Date	Opponent		Score	In RZ	Scored	Pts	TDs	TDs	TDs	Made	FGA	Down	Int	Fumb	Half	Game
Sep 01, 2018	CENTRAL MICHIGAN	W	35-20	3	3	13	1	1	0	2	0	0	0	0	0	0
9/8/18	at Florida	W	27-16	4	3	16	2	0	2	1	1	0	0	0	0	0
Sep 15, 2018	MURRAY STATE	W	48-10	2	1	3	0	0	0	1	0	1	0	0	0	0
Sep 22, 2018	#14 MISSISSIPPI ST.	W	28-7	1	1	7	1	1	0	0	0	0	0	0	0	0
	Totals			10	8	39	4	2	2	4	1	1	0	0	0	0
	8 of 10 (80.0%)															

The Automated ScoreBook Kentucky Rushing/Receiving Game-by-Game (as of Sep 23, 2018) All games

RUSHING	No-Yds/TD	CMU	UF	MUR	MS
Benny Snell	87-540/7	20-125/2	27-175/0	15-75/1	25-165/4
Terry Wilson	43-241/2	9-38/0	10-105/1	13-80/1	11-18/0
Asim Rose	26-193/3	8-104/2	4-23/0	5-19/1	9-47/0
Sihiem King	12-58/0	6-32/0	DNP	6-26/0	DNP
Chris Rodriguez	2-43/0	DNP	DNP	2-43/0	DNP
Danny Clark	1-2/1	DNP	DNP	1-2/1	DNP
Team	31/0	DNP	DNP	1-0/0	21/0

RECEIVING	No-Yds/TD	CMU	UF	MUR	MS
Lynn Bowden Jr.	20-200/1	5-17/0	4-79/1	8-89/0	3-15/0
David Bouvier	5-91/2	3-48/1	2-43/1	-	-
Dorian Baker	6-69/0	1-21/0	-	4-25/0	1-23/0
Clevan Thomas	3-63/0	1-12/0	-	2-51/0	DNP
C.J. Conrad	10-58/0	3-9/0	2-3/0	3-24/0	2-22/0
Allen Dailey	2-38/1	-	-	2-38/1	-
T. Richardson	2-23/0	-	1-18/0	-	1-5/0
Josh Ali	3-21/0	1-14/0	-	1-1/0	1-6/0
Benny Snell	3-15/0	1-7/0	2-8/0	-	-
Isaiah Epps	1-8/0	-	-	1-8/0	-
Justin Rigg	1-5/0	-	-	1-5/0	-
Akeem Hayes	11/0	DNP	DNP	11/0	DNP
Terry Wilson	16/0	-	-	16/0	-

The Automated ScoreBook Kentucky All-Purpose Yards Game-by-Game (as of Sep 23, 2018) All games

ALL-PURPOSE YARDS	Total	CMU	UF	MUR	MS
Benny Snell	555	132	183	75	165
Lynn Bowden Jr.	380	119	112	98	51
Terry Wilson	235	38	105	74	18
Asim Rose	193	104	23	19	47
David Bouvier	134	89	43	2	-
Dorian Baker	69	21	-	25	23
Clevan Thomas	63	12	-	51	DNP
Sihiem King	58	32	DNP	26	DNP
C.J. Conrad	58	9	3	24	22
Zy'Aire Hughes	49	DNP	DNP	49	DNP
Chris Rodriguez	43	DNP	DNP	43	DNP
Allen Dailey	38	-	-	38	-
Tyrell Ajian	35	-	-	-	35
T. Richardson	23	-	18	-	5
Josh Ali	21	14	-	1	6
Jamin Davis	18	-	-	18	-
Darius West	15	-	15	-	-
Isaiah Epps	8	-	-	8	-
Justin Rigg	5	-	-	5	-
Danny Clark	2	DNP	DNP	2	DNP
Team	-1	-	-	-	-1
Akeem Hayes	-1	DNP	DNP	-1	DNP

The Automated ScoreBook Kentucky Return Stats Game-by-Game (as of Sep 23, 2018) All games

PUNT RETURNS	No-Yds	CMU	UF	MUR	MS
David Bouvier	5-43	4-41	-	1-2	-
KICK RETURNS	No-Yds	CMU	UF	MUR	MS
Lynn Bowden Jr.	10-180	5-102	2-33	1-9	2-36
Brenden Bates	1-0	DNP	DNP	1-0	DNP
INT. RETURNS	No-Yds	CMU	UF	MUR	MS
INT. RETURNS Tyrell Ajian	No-Yds 1-35	CMU -	UF -	MUR -	MS 1-35
Tyrell Ajian	1-35	-	-	-	1-35
Tyrell Ajian Darius West	1-35 1-15	-	-	-	1-35
Tyrell Ajian Darius West	1-35 1-15	-	-	-	1-35

The Automated ScoreBook Kentucky Total Tackles Game-by-Game (as of Sep 23, 2018) All games

Total Tackles	UA-A	Total	CMU	UF	MUR	MS
Kash Daniel	14-18	32	5-6	4-7	1-2	4-3
Darius West	16-12	28	4-3	5-3	3-1	4-5
Josh Allen	11-14	25	6-4	1-4	1-3	3-3
Jordan Jones	6-18	24	2-6	1-5	1-1	2-6
Mike Edwards	13-6	19	1-1	4-2	3-2	5-1
Derrick Baity	7-5	12	0-2	1-2	3-1	3-0
Jamar Watson	7-4	11	5-1	1-0	DNP	1-3
D. Robinson	5-3	8	2-1	1-0	0-1	2-1
Tymere Dubose	2-5	7	0-3	-	1-1	1-1
DeAndre Square	1-6	7	1-2	0-2	0-2	-
Phil Hoskins	3-4	7	1-2	2-0	0-2	-
Calvin Taylor	4-2	6	2-1	-	1-0	1-1
Jamin Davis	4-2	6	1-0	-	2-2	1-0
Zach Johnson	4-1	5	2-0	1-0	-	1-1
T.J. Carter	2-3	5	0-2	2-0	-	0-1
Chris Westry	5-0	5	1-0	1-0	2-0	1-0
Kordell Looney	2-3	5	0-3	1-0	-	1-0
Jordan Griffin	3-2	5	-	2-2	1-0	DNP
Kengera Daniel	3-1	4	1-0	-	2-1	DNP
Lonnie Johnson	1-3	4	1-0	0-3	-	-
Marquan Mccall	2-1	3	DNP	-	2-1	DNP
Yusuf Corker	1-2	3	1-1	-	0-1	-
Jordan Wright	2-1	3	DNP	DNP	2-1	-
A. Middleton	2-1	3	0-1	1-0	-	1-0
Quinton Bohanna	1-1	2	1-1	-	DNP	-
Drew Schlegel	2-0	2	1-0	-	1-0	-
Tyrell Ajian	2-0	2	-	-	2-0	-
Chris Oats	1-1	2	-	-	0-1	1-0
Josh Ali	1-0	1	-	1-0	-	-
Grant McKinniss	1-0	1	1-0	-	-	-
Michael Nesbitt	0-1	1	-	DNP	0-1	-
Lynn Bowden Jr.	1-0	1	1-0	-	-	-

The Automated ScoreBook Kentucky Tackle For Loss Game-by-Game (as of Sep 23, 2018) All games

TACKLES FOR LOSS	UA-A	Total	CMU	UF	MUR	MS
Josh Allen	6-1	6.5	3.0-11	1.5-6	-	2.0-10
Kash Daniel	1-1	1.5	-	0.5-1	1.0-2	-
Jordan Jones	1-1	1.5	1.5-8	-	-	-
Marquan Mccall	1-1	1.5	DNP	-	1.5-2	DNP
Mike Edwards	1-1	1.5	0.5-1	-	1.0-5	-
Phil Hoskins	1-0	1.0	-	1.0-9	-	-
Calvin Taylor	1-0	1.0	-	-	-	1.0-10
Tymere Dubose	0-2	1.0	1.0-4	-	-	-
A. Middleton	1-0	1.0	-	1.0-3	-	-
Jamar Watson	1-0	1.0	-	-	DNP	1.0-7
DeAndre Square	0-1	0.5	-	-	0.5-0	-

The Automated ScoreBook Kentucky Sacks Game-by-Game (as of Sep 23, 2018) All games

SACKS	UA-A	Total	CMU	UF	MUR	MS
Josh Allen	3-0	3.0	1.0-7	1.0-5	-	1.0-6
Calvin Taylor	1-0	1.0	-	-	-	1.0-10
Phil Hoskins	1-0	1.0	-	1.0-9	-	-
Jamar Watson	1-0	1.0	-	-	DNP	1.0-7
Marquan Mccall	1-0	1.0	DNP	-	1.0-1	DNP
Jordan Jones	0-1	0.5	0.5-5	-	-	-
Tymere Dubose	0-1	0.5	0.5-4	-	-	-

The Automated ScoreBook Kentucky Fumbles Game-by-Game (as of Sep 23, 2018) All games

FUMBLES	No-Lost	CMU	UF	MUR	MS
Terry Wilson	3-2	1-1	1-1	1-0	-
Lynn Bowden Jr.	2-1	2-1	-	-	-
Benny Snell	1-0	1-0	-	-	-
Dorian Baker	1-0	-	-	1-0	-
David Bouvier	1-0	1-0	-	-	-

FUMBLES FORCED	Number	CMU	UF	MUR	MS
Josh Allen	1	-	1	-	-
Marquan Mccall	1	DNP	-	1	DNP

FUMBLES RECOVERED	Number	CMU	UF	MUR	MS
D. Robinson	1	-	1	-	-

##	PLAYER	GP-GS	CMU	UF	MUR	MS
1	Lynn Bowden Jr.	4/4	START	START	START	START
23	Tyrell Ajian	4/-	XXX	XXX	XXX	XXX
82	Josh Ali	4/-	XXX	XXX	XXX	XXX
41	Josh Allen	4/4	START	START	START	START
64	G. Asafo-Adjei	4/4	START	START	START	START
8	Derrick Baity	4/4	START	START	START	START
2	Dorian Baker	4/4	START	START	START	START
80	Brenden Bates	1/-			XXX	
2B	Bra. Berezowitz	1/-			XXX	
53	Blake Best	4/-	XXX	XXX	XXX	XXX
9Q	Quinton Bohanna	3/1	XXX	START		XXX
33	David Bouvier	4/-	XXX	XXX	XXX	XXX
32	Jamari Brown	1/-			XXX	
95	Miles Butler	4/-	XXX	XXX	XXX	XXX
90	T.J. Carter	4/4	START	START	START	START
8C	Danny Clark	1/-			XXX	
87	C.J. Conrad	4/4	START	START	START	START
29	Yusuf Corker	4/-	XXX	XXX	XXX	XXX
89	Allen Dailey	4/-	XXX	XXX	XXX	XXX
56	Kash Daniel	4/4	START	START	START	START
20	Kengera Daniel	3/-	XXX	XXX	XXX	
44	Jamin Davis	4/-	XXX	XXX	XXX	XXX
76	S. Dolcine	1/-			XXX	
61	Austin Dotson	3/-	XXX		XXX	XXX
98	Tymere Dubose	4/2	XXX	XXX	START	START
93	Max Duffy	4/-	XXX	XXX	XXX	XXX
7	Mike Edwards	4/4	START	START	START	START
81	Isaiah Epps	4/-	XXX	XXX	XXX	XXX
79	Luke Fortner	3/-	XXX		XXX	XXX
37	Stanley Garner	1/-			XXX	
3G	Jordan Griffin	3/3	START	START	START	
55	Davoan Hawkins	1/-			XXX	
19	Akeem Hayes	1/-			XXX	
12	Gunnar Hoak	2/-	XXX		XXX	
92	Phil Hoskins	4/-	XXX	XXX	XXX	XXX
13	Zy'Aire Hughes	1/-			XXX	
52	Drake Jackson	4/4	START	START	START	START
6	Lonnie Johnson	4/4	START	START	START	START
28	Zach Johnson	4/-	XXX	XXX	XXX	XXX
34	Jordan Jones	4/4	START	START	START	START
58	Alex King	2/-			XXX	XXX
5	Sihiem King	2/-	XXX		XXX	
70	Darian Kinnard	2/-	XXX		XXX	
59	Kordell Looney	4/-	XXX	XXX	XXX	XXX
50	Marquan Mccall	2/-		XXX	XXX	
86	Grant McKinniss	4/-	XXX	XXX	XXX	XXX
99	A. Middleton	4/4	START	START	START	START

##	PLAYER	GP-GS	CMU	UF	MUR	MS
2N	Michael Nesbitt	3/-	XXX		XXX	XXX
22	Chris Oats	4/-	XXX	XXX	XXX	XXX
72	E.J. Price	4/3	XXX	START	START	START
11	T. Richardson	4/4	START	START	START	START
83	Justin Rigg	4/-	XXX	XXX	XXX	XXX
9	D. Robinson	4/-	XXX	XXX	XXX	XXX
24	Chris Rodriguez	1/-			XXX	
10	Asim Rose	4/-	XXX	XXX	XXX	XXX
46	Drew Schlegel	4/-	XXX	XXX	XXX	XXX
2A	Brett Slusher	3/-	XXX		XXX	XXX
26	Benny Snell	4/4	START	START	START	START
43	DeAndre Square	4/-	XXX	XXX	XXX	XXX
65	J. Stallings	4/4	START	START	START	START
71	Logan Stenberg	4/4	START	START	START	START
91	Calvin Taylor	4/-	XXX	XXX	XXX	XXX
18	Clevan Thomas	3/-	XXX	XXX	XXX	
14	Ahmad Wagner	3/-		XXX	XXX	XXX
66	Naasir Watkins	4/1	START	XXX	XXX	XXX
31	Jamar Watson	3/2	START	XXX		START
25	Darius West	4/4	START	START	START	START
21	Chris Westry	4/-	XXX	XXX	XXX	XXX
3W	Dom Williams	1/-				XXX
3	Terry Wilson	4/4	START	START	START	START
77	Mason Wolfe	3/-	XXX		XXX	XXX
15	Jordan Wright	2/-			XXX	XXX
42	Tristan Yeomans	4/-	XXX	XXX	XXX	XXX