





### KENTUCKY WILDCATS (1-0, 0-0 SEC)

9/1	CENTRAL MICHIGAN [ESPNU]	W. 35-20
9/8	at #25 Florida* [SECN]	7:30 p.m.
9/15	MURRAY STATE [SECN-A]	Noon
9/22	MISSISSIPPI STATE*	TBA
9/29	SOUTH CAROLINA*	TBA
10/6	at Texas A&M*	TBA
10/20	VANDERBILT*	TBA
10/27	at Missouri*	TBA
11/3	GEORGIA*	TBA
11/10	at Tennessee*	TBA
11/17	MIDDLE TENNESSEE	TBA
11/24	at Louisville	TBA

All times ET; \*SEC game; Home games in bold

### **#25 FLORIDA GATORS** (1-0, 0-0 SEC)

9/1 9/8	CHARLESTON SOUTHERN KENTUCKY* [SECN]	W, 53-6 7:30 p.m.
9/15	COLORADO STATE	4 p.m.
9/22	at Tennessee*	TBA
9/29	at Mississippi State*	TBA
10/6	LSU*	TBA
10/13	at Vanderbilt*	TBA
10/27	vs. Georgia* (Jacksonville)	TBA
11/3	MISSOURI*	TBA
11/10	SOUTH CAROLINA*	TBA
11/17	IDAHO	TBA
11/24	at Florida State	TBA

All times ET; \*SEC game; Home games in bold

### **ABOUT THE GAME**

### TV • SEC NETWORK

Play-by-Play Tom Hart Analyst Jordan Rodgers Cole Cubelic Sideline

### **RADIO • UK SPORTS NETWORK**

Play-by-Play Tom Leach Analyst Jeff Piecoro Sideline Dick Gabriel

### SATELLITE RADIO

Channel 190 - XM Channel 113 - Sirius

### INTERNET RADIO • www.UKathletics.com

Live Audio - free; Live Stats

TICKETS • UKathletics.com

**HASHTAG • #UKvsUF** 

### SATURDAY, SEPT. 8 • 7:30 ET • SEC NETWORK GAINESVILLE, FLA. • BEN HILL GRIFFIN STADIUM (88,548)

### CATS OPEN SEC PLAY WITH TRIP TO GAINESVILLE

With a season-opening win against Central Michigan that tested its resolve right out of the gate, Kentucky heads south looking to end a frustrating drought. The Wildcats will take on No. 25 Florida in The Swamp in primetime with an opportunity to defeat the Gators for the first time since 1986. Kickoff is set for 7:30 p.m. ET on the SEC Network.

The Cats return 19 total starters, the 11th most in the country, to a team that has won 14 games the past two seasons, including eight in league play. Led by All-America candidates Josh Allen (OLB), C.J. Conrad (TE) and Benny Snell Jr. (RB), and a defense that has 14 of its top 19 tacklers back, the Cats are primed for a breakthrough.

Snell continued his assault on the record books in the opener, piling up 125 yards on 20 carries with a pair of scores. A staggering 91 of those yards came after contact and he forced six missed tackles, including hurdling through a pair of defenders on his 52-yard scoring run.

### **GAME CENTER - #UKvsUF**

**KENTUCKY WILDCATS** FLORIDA GATORS

Record: 1-0 (0-0 SEC)

Ranking: AP - NR: Coaches - RV Coach: Mark Stoops (Iowa, '89) Record: 27-36 (6th season) at UK: 27-36 (6th season)

vs. UF: 0-5

W, 35-20, vs. Central Michigan Last Game:

(9/1)

Florida leads 51-17 Series:

Record: 1-0 (0-0 SEC)

Ranking: AP - 25: Coaches - 25 Coach: Dan Mullen (Ursinus, '94) Record: 70-46 (10th season)

at UF: 1-0 (1st season)

vs. UK: 8-1

Last Game: W, 53-6, vs. Charleston

Southern (9/1)

Last Meeting: UF won 28-27 in Lex. (9/23/17)

### **QUICK NOTES**

- Kentucky is looking to snap Florida's 31-game winning streak against the Cats. UK's last winover Florida was in 1986, a 10-3 victory in Lexington. UK's last win in Gainesville was in 1979.
- Three of the past four meetings have been decided by six points or less. UK fell by one point last season in Lexington, 28-7, in triple overtime in 2014, 36-30, and lost 14-9 in Lexington in 2015.
- In the season opener, UK amassed 299 rushing yards, the most in a season opener since 1993 vs. Kent State (309 that game).
- The one-two punch of Benny Snell Jr., and Asim Rose Jr., provided 229 of those rushing yards. It marked the first time UK had two players rush for 100 yards since Snell and Boom Williams did it
- This is coach Mark Stoops' sixth season in Lexington and the Wildcats have either matched or exceeded the previous season's win total in each of the past five seasons.
- UK is one of only two schools in the nation that has tied or improved its win total in each of the last five seasons. The other is New Mexico State.
- Last season, the Wildcats finished 7-6, overall 4-4 in the SEC. It marked the first time in 40 years that UK has won at least seven games and finished at least .500 in the SEC in back-to-back
- It was UK's second consecutive 4-4 league mark, the first time the Wildcats have achieved that since 1998-99.
- UK finished third in the SEC Eastern Division in 2017 and second in 2016, marking UK's highest finishes since the league split into division in 1992.
- The Cats have appeared in back-to-back bowl games for the first time since 2009 and 2010.
- Five Wildcats have received preseason all-conference recognition, led by the sturdy legs of junior running back Benny Snell Jr. and the explosive playmaking of senior tight end C.J. Conrad on offense as well as the dynamic pass rushing of senior linebacker Josh Allen and Mr. Consistency senior saftey Mike Edwards on defense. Sophomore all-purpose player Lynn Bowden Jr., has also been recognized as a receiver and return specialist.
- Five Wildcats are on national award watch lists. Josh Allen Bednarik Award and Butkus Award; Lynn Bowden Jr. - Paul Hornung Award; C.J. Conrad - Allstate FCA Good Works Team, Mackey Award; Wuerffel Trophy; Mike Edwards - Bednarik Award, Thorpe Award, Bronko Nagurski Trophy; Benny Snell Jr. - Doak Walker Award, Maxwell Award, Walter Camp Player of the Year.
- The Wildcats are scheduled to face a challenging schedule as they will play two opponents ranked in the AP Preseason Top 25, including No. 3 Georgia, and No. 18 Mississippi State and three more who are receiving votes (South Carolina, Florida and Texas A&M).





### ALPHABETICAL ROSTER

94*	Abule Ab	adi-l	itzge	rald	, DT,	Fr-RS	s, Lal	keland	d, Fla.
							_		

B.J. Alexander, WR, Fr-HS, Miami Gardens, Fla. 84

23\* Tyrell Ajian, S, Fr-RS, Mansfield, Ohio

82 Josh Ali, WR, So-1L, Hollywood, Fla.

41 Josh Allen, OLB, Sr-3L, Montclair, N.J.

64 George Asafo-Adjei, OT, Sr-3L, West Chester, Ohio

8\* Derrick Baity Jr., CB, Sr-3L, Tampa, Fla.

2 Dorian Baker, WR, Sr-3L, Cleveland Heights, Ohio

39 Elijah Barnett, OLB, Jr-Sq, Lexington, Ky.

80 Brenden Bates, TE, Fr-HS, Cincinnati, Ohio

37\* Tyler Beisner, WR, Fr-HS, Goshen, Ky.

23\* Brayden Berezowitz, WR, Jr-Sq, Lexington, Ky.

27\* Bryan Berezowitz, WR, Jr-Sq, Lexington, Ky.

29\* Zac Berezowitz, WR, Fr-HS Lexington, Kv.

53 Blake Best, LS, Jr-2L, Duluth, Ga.

95\* Quinton Bohanna, NG, So-1L, Cordova, Tenn.

33 David Bouvier, WR, Sr-Sq, Lexington, Ky.

1 Lynn Bowden Jr., WR, So-1L, Youngstown, Ohio

35\* Immanuel Bowie, DB, Fr-HS, Lexington, Ky.

32\* Jamari Brown, DB, 6-1, Sunrise, Fla.

95\*

Miles Butler, K, Sr-1L, Paducah, Ky. 90 T.J. Carter, DE, Jr-2L, Mableton, Ga.

۸\* Danny Clark, QB, Fr-RS, Columbus, Ohio

87 C.J. Conrad, TE, Sr-3L, LaGrange, Ohio

29\* Yusuf Corker, S, Fr-RS, McDonough, Ga.

62 Tyler Couch, OL, Fr-HS, Paintsville, Ky.

48 Will Crum, WR, Fr-HS, Louisville, Ky.

35\* John Daido, WR, So-Sq, Vienna, Va.

89 Allen Dailey Jr., WR, Fr-HS, Pinson, Ala.

56 Kash Daniel, LB, Jr-2L, Paintsville, Ky.

20\* Kengera Daniel, DE, Sr-3L, Raleigh, N.C. 44

Jamin Davis, LB, Fr-RS, Ludowici, Ga. 76 Sebastien Dolcine, OT, Fr-RS, Hollywood, Fla.

27\* Cedrick Dort Jr., DB, So-1L, Palm Beach Gardens, Fla.

61

Austin Dotson, OT, Fr-RS, Belfry, Ky. (Belfry) 98 Tymere Dubose DT, Sr-3L, Youngstown, Ohio

93\* Max Duffy, P, So-TR, Perth, Australia

31\* Darren Edmond, WR, Fr-HS, Norman, Okla.

7 Mike Edwards, S, Sr-3L, Cincinnati, Ohio

81 Isaiah Epps, WR, So-1L, Jenks, Okla.

79 Luke Fortner, OT, So-1L, Sylvania, Ohio

86\* Brandon Frazier, DE. 6-2, New Orleans, La.

37\* Stanley Garner, CB, Fr-HS, Parkway, Fla.

94\* Colin Goodfellow, P, So-Sq, Cleveland, Ohio

3\* Jordan Griffin, S, Jr-2L, Riverdale, Ga.

69 Collin Hartmann, DE, Fr-HS, Somerset, Ky.

55 Davoan Hawkins, DL, Fr-HS, Lauderhill, Fla.

19 Akeem Hayes, WR, Fr-HS, Hollywood, Fla.

36\* Patrick Henschen, TE, So-Sq, Newport, Ky.

40 Jackson High, LB, So-Sq, Union, Ky.

12\* Gunnar Hoak, QB, So-Sq, Dublin, Ohio

Kenneth Horsey, OL, Fr-HS, Sanford, Fla.

92 Phil Hoskins, DL, Jr-1L, Toledo, Ohio

Zy'Aire Hughes, WR, So-1L, Paducah, Ky.

52 Drake Jackson, C, So-1L, Versailles, Ky. 6 Lonnie Johnson Jr., CB, Sr-1L, Gary, Ind.

28 Zach Johnson, RB, Jr-1L, Cincinnati, Ohio

34 Jordan Jones, LB, Sr-3L, Youngstown, Ohio

58 Alex King, OLB, Fr-RS, Mason, Ohio

Sihiem King, RB, Sr-3L, Colquitt, Ga.

Darian Kinnard, OL, Fr-HS, Knoxville, Tenn.

### **NUMERICAL ROSTER**

			NUI	ЛER	ILAL	ROSTER
1	Lynn Bowden Jr.	WR	6-1	195	So-1L	Youngstown, Ohio (Warren Harding)
2	Dorian Baker	WR	6-3	205	Sr-3L	Cleveland Heights, Ohio (Cleveland Heights)
3*	Terry Wilson	QB	6-3	205		Oklahoma City, Okla. (Garden City CC/Oregon/Del City)
3*	Jordan Griffin	S	6-0	194	Jr-2L	Riverdale, Ga. (Jonesboro)
4	Joshua Paschal	DL	6-3	278	So-1L	Olney, Md. (Our Lady of Good Counsel)
5	Sihiem King	RB	5-9	172	Sr-3L	Colquitt, Ga. (Colquitt County)
6	Lonnie Johnson Jr.	СВ	6-3	206	Sr-1L	Gary, Ind. (Garden City CC/Gary West Side)
7	Mike Edwards	S	6-0	201	Sr-3L	Cincinnati, Ohio (Winton Woods)
8*	Derrick Baity Jr.	СВ	6-3	188	Sr-3L	Tampa, Fla. (H.B. Plant)
8*	Danny Clark	QB	6-2	232	Fr-RS	Columbus, Ohio (Archbishop Hoban)
9	Davonte Robinson	S	6-2	200	So-1L	Lexington, Ky. (Henry Clay)
10	Asim "A.J." Rose	RB	6-1	208	So-1L	Cleveland, Ohio (Garfield Heights)
11	Tavin Richardson	WR	6-3	207	Jr-2L	Greer, S.C. (Byrnes)
12*	Gunnar Hoak	QB	6-4	206	So-Sq	Dublin, Ohio (Dublin Coffman)
12*	Chance Poore	K	6-2	210	Fr-HS	Anderson, S.C. (Westside)
13	Zy'Aire Hughes	WR	6-1	182	So-1L	Paducah, Ky. (McCracken County)
14	Ahmad Wagner	WR	6-5	238	Jr-TR	Huber Heights, Ohio (Iowa/Wayne)
15*	Kolbe Langhi	QB	6-4	209	Fr-HS	Hopkinsville, Ky. (Christian County)
15*	Jordan Wright	OLB	6-5	236	Fr-RS	Fort Lauderdale, Fla. (Dillard)
17	Walker Wood	QB	6-0	190	Fr-RS	
18	Clevan Thomas Jr.	WR	5-11	207	So-1L	Lexington, Ky. (Lafayette) Miami, Fla. (Charles W. Flanagan)
19	Akeem Hayes		5-8	153	Fr-HS	Hollywood, Fla. (Chaminade-Madonna)
20*		WR				
20*	Kengera Daniel Kavosiey Smoke	DE	6-5	235	Sr-3L	Raleigh, N.C. (Millbrook) Wetumpka, Ala. (Wetumpka)
	•	RB	5-9	219	Fr-HS	
21	Chris Westry	СВ	6-4	197	Sr-3L	Orange Park, Fla. (Oakleaf)
22	Chris Oats	LB	6-3	228	Fr-HS	Cincinnati, Ohio (Winton Woods)
23*	Brayden Berezowitz	WR	5-9	180	Jr-Sq	Lexington, Ky. (Henry Clay)
23*	Tyrell Ajian	S	6-0	187	Fr-RS	Mansfield, Ohio (Madison Comprehensive)
24	Christopher Rodriguez Jr.		5-11	218	Fr-HS	McDonough, Ga. (Ola)
25*	Brett Slusher	WR	6-2	193	Jr-Sq	Fort Mitchell, Ky. (Beechwood)
25*	Darius West	S	6-0	210	Sr-3L	Lima, Ohio (Central Catholic)
26*	Benny Snell Jr.	RB	5-11	223	Jr-2L	Westerville, Ohio (Westerville Central)
26*	Michael Nesbitt	DB	6-0	196	Fr-RS	Fort Lauderdale, Fla. (Boyd Anderson)
27*	Cedrick Dort Jr.	DB	5-11	176	So-1L	Palm Beach Gardens, Fla. (Dwyer)
27*	Bryan Berezowitz	WR	5-9	180	Jr-Sq	Lexington, Ky. (Henry Clay)
28	Zach Johnson	RB	5-10	185	Jr-1L	Cincinnati, Ohio (Colerain)
29*	Zac Berezowitz	WR	5-11	180	Fr-HS	Lexington, Ky. (Henry Clay)
29*	Yusuf Corker	S	6-0	185	Fr-RS	McDonough, Ga. (Woodland)
30*	Domonique Williams	СВ	5-10	184	Jr-JC	Knoxville, Tenn. (Highland CC/Fulton)
30*	Donald Smith	RB	5-6	170	So-Sq	Harrodsburg, Ky. (Mercer County)
31*	Darren Edmond	WR	5-11	184	Fr-HS	Norman, Okla. (Paul Laurence Dunbar - KY)
31*	Jamar Watson	OLB	6-3	234	So-1L	Forestville, Md. (Bishop McNamara)
32*	Jamari Brown	DB	6-1	187	Fr-HS	Sunrise, Fla. (Blanche Ely)
	Tyler Markray	RB	5-10		Fr-HS	West Bloomfield, Mich. (Walled Lake Central)
33	David Bouvier	WR	5-9	168	Sr-Sq	Lexington, Ky. (Lexington Catholic)
34	Jordan Jones	LB	6-2	218	Sr-3L	Youngstown, Ohio (Cardinal Mooney)
35*	Immanuel Bowie	DB	5-9	167	Fr-HS	Lexington, Ky. (Tatescreek)
35*	John Daido	WR	6-5	213	So-Sq	Vienna, Va. (Oakton)
36*	Patrick Henschen	TE	6-6	228	So-Sq	Newport, Ky. (Newport Central Catholic)
36*	Ashtan Pierre	LB	6-2	200	Fr-HS	Pompano Beach, Fla. (Deerfield Beach)
37*	Tyler Beisner	WR	5-9	142	Fr-HS	Goshen, Ky. (North Oldham)
37*	Stanley Garner	CB	6-1	171	Fr-HS	Parkway, Fla. (Dillard)
38	William Nalty	LB	6-0	228	So-Sq	Metairie, La. (Metairie Park Country Day)
39	Elijah Barnett	LB	6-3	238	Jr-Sq	Lexington, Ky. (Henry Clay)
40	Jackson High	LB	5-11	238	So-Sq	Union, Ky. (Ryle)
41	Josh Allen	OLB	6-5	260	Sr-3L	Montclair, N.J. (Montclair)
42	Tristan Yeomans	LS	6-2	208	Sr-2L	Waycross, Ga. (Ware County/New Mexico Military)
43	DeAndre Square	LB	6-1	208	Fr-HS	Detroit, Mich. (Cass Tech)
44	Jamin Davis	LB	6-4	224	Fr-RS	Ludowici, Ga. (Long County)
45	Jaylen Scott	DB	5-10	200	So-TR	Clarksville, Tenn. (Kenwood/ASA College Miami)
46	Drew Schlegel	TE/FI	B 5-11	218	Jr-Sq	Parker, Colo. (Regis Jesuit)
47	Harold Lacy	LB	6-2	225	So-TR	Memphis, Tenn. (Middle Tennessee/Cordova)
48	Will Crum	WR	6-6	195	Fr-HS	Louisville, Ky. (St. Xavier)
49	Shawn Lawson	DE	6-3	220	Fr-HS	Jonesboro, Ga. (Jonesboro)
50	Marquan McCall	DL	6-3	368	Fr-HS	Detroit, Mich. (Oak Park)
						·



47	Harold Lacy, LB, So-TR, Memphis, Tenn.
15*	Kolbe Langhi, QB, Fr-HS, Hopkinsville, Ky.
49	Shawn Lawson, DE, Fr-HS, Jonesboro, Ga.
78	Nick Lewis, OT, Fr-HS, Jacksonville, Fla.
59	Kordell Looney, DT, So-1L, Springfield, Ohio
93*	Jerquavion Mahone, DL, Fr-HS, Jordan City, Ga.
32*	Tyler Markray, RB, Fr-HS, West Bloomfield, Mich.
50	Marquan McCall DL, 6-3, Detroit, Mich.
86*	Grant McKinniss, P, Jr-1L, Findlay, Ohio
99	Adrian Middleton, DT, Sr-3L, Bowling Green, Ky.
38	William Nalty, LB, So-Sq, Metairie, La.
73	Matthew Napier, OT, Fr-HS, Nicholasville, Ky.
26*	Michael Nesbitt, DB, Fr-RS, Fort Lauderdale, Fla.
22	Chris Oats, LB, Fr-HS, Cincinnati, Ohio
85	Bryce Oliver, WR, Fr-HS, Fort Lauderdale, Fla.
4	Joshua Paschal, DL, So-1L, Olney, Md.
36*	Ashtan Pierre, LB, Fr-HS, Pompano Beach, Fla.
12*	Chance Poore, K, Fr-HS, Anderson, S.C.
72	E.J. Price, OL, So-TR, Lawrenceville, Ga.
11	Tavin Richardson, WR, Jr-2L Greer, S.C.
83	Justin Rigg, TE, Jr-2L, Springboro, Ohio
9	Davonte Robinson, S, So-1L, Lexington, Ky.
24	Christopher Rodriguez Jr., RB, Fr-HS,McDonough, Ga.
10	Asim "A.J." Rose, RB, So-1L, Cleveland, Ohio
96	Matt Ruffolo, K, So-Sq, Centerville, Ohio
46	Drew Schlegel, TE/FB, Jr-Sq, Parker, Colo.
45	Jaylen Scott, DB, So-TR, Clarksville, Tenn.
25*	Brett Slusher, WR, Jr-Sq, Fort Mitchell, Ky.
30*	Donald Smith, RB, So-Sq, Harrodsburg, Ky.
20*	Kavosiey Smoke, RB, Fr-HS, Wetumpka, Ala.
26*	Benny Snell Jr., RB, Jr-2L, Westerville, Ohio
43	DeAndre Square, LB, Fr-HS, Detroit, Mich.
65	"Bunchy" Stallings, OG, Sr-2L, McComb, Miss.
71	Logan Stenberg, OG, Jr-2L, Madison, Ala.
91	Calvin Taylor Jr., DE, Jr-1L, Augusta, Ga
18	Clevan Thomas Jr., WR, So-1L, Miami, Fla.
63	Sam Turner, OT, Fr-HS, Hazard, Ky.
88	Keaton Upshaw, TE, Fr-HS, Lima, Ohio
14	Ahmad Wagner, WR, Jr-TR, Huber Heights, Ohio
66	Naasir Watkins, OL, Fr-RS, Laurel, Md.
31*	Jamar Watson, OLB, So-1L, Forestville, Md.
25*	Darius West, S, Sr-3L, Lima, Ohio
21	Chris Westry, CB, Sr-3L, Orange Park, Fla.
97	Chris Whittaker, OLB, Fr-RS, Hollywood, Fla.
30*	Domonique Williams, CB, Jr-JC, Knoxville, Tenn.
3*	Terry Wilson, QB, So-JC, Oklahoma City, Okla.
60	Quintin Wilson, C, Fr-HS, Cincinnati, Ohio
77	Mason Wolfe, OT, Jr-1L, Henderson, Ky.
17	Walker Wood, QB, Fr-RS, Lexington, Ky.
15*	Jordan Wright, OLB, Fr-RS, Fort Lauderdale, Fla.
42	Tristan Yeomans, LS, Sr-2L, Waycross, Ga

Landon Young, OT, Jr-2L, Lexington, Ky.

52	Drake Jackson	С	6-2	303	So-1L
53	Blake Best	LS	6-1	220	Jr-2L
55	Davoan Hawkins	DL	6-2	271	Fr-HS
56	Kash Daniel	LB	6-1	242	Jr-2L
58	Alex King	OLB	6-3	236	Fr-RS
59	Kordell Looney	DT	6-3	297	So-1L
60	Quintin Wilson	C	6-1	311	Fr-HS
61	Austin Dotson	OT	6-6	322	Fr-RS
62	Tyler Couch	OL	6-1	243	Fr-HS
63	Sam Turner	OL	6-10	310	Fr-HS
64	George Asafo-Adjei	OT	6-5	315	Sr-3L
65	"Bunchy" Stallings	OG	6-3	305	Sr-2L
66	Naasir Watkins	OL	6-5	318	Fr-RS
67	Landon Young	OT	6-7	305	Jr-2L
68	Kenneth Horsey	OL	6-3	332	Fr-HS
69	Collin Hartmann	DL	6-4	265	Fr-HS
70	Darian Kinnard	OL	6-5	357	Fr-HS
71	Logan Stenberg	OG	6-6	320	Jr-2L
72	E.J. Price	OL	6-6	305	So-TR
73	Matthew Napier	OL	6-6	329	Fr-HS
76	Sebastien Dolcine	OT	6-4	318	Fr-RS
77	Mason Wolfe	OT	6-6	315	Jr-1L
78	Nick Lewis	OT	6-9	350	Fr-HS
79	Luke Fortner	OT	6-6	293	So-1L
80	Brenden Bates	TE	6-4	240	Fr-HS
81	Isaiah Epps	WR	6-2	181	So-1L
82	Josh Ali	WR	6-0	181	So-1L
83	Justin Rigg	TE	6-6	257	Jr-2L
84	B.J. Alexander	WR	6-3	178	Fr-HS
85	Bryce Oliver	WR	6-1	209	Fr-HS
86*	Brandon Frazier	DE	6-2	243	Fr-RS
86*	Grant McKinniss	Р	6-1	200	Jr-1L
87	C.J. Conrad	TE	6-5	252	Sr-3L
88	Keaton Upshaw	TE	6-5	234	Fr-HS
89	Allen Dailey Jr.	WR	6-2	202	Fr-HS
90	T.J. Carter	DE	6-4	265	Jr-2L
91	Calvin Taylor Jr.	DE	6-9	300	Jr-1L
92	Phil Hoskins	DL	6-5	306	Jr-1L
93*	Max Duffy	Р	6-1	194	So-TR
93*	Jerquavion Mahone	DL	6-3	308	Fr-HS
94*	Colin Goodfellow	Р	6-2	218	So-Sq
94*	Abule Abadi-Fitzgerald	DT	6-6	281	Fr-RS
95*	Quinton Bohanna	NG	6-4	340	So-1L
95*	Miles Butler	K	5-9	165	Sr-1L
96	Matt Ruffolo	K	5-11	215	So-Sq
97	Chris Whittaker	OLB	6-3	227	Fr-RS
98	Tymere Dubose	DT	6-5	315	Sr-3L
99	Adrian Middleton	DT	6-3	298	Sr-3L

Versailles, Ky. (Woodford County)
Duluth, Ga. (Peachtree Ridge)
Lauderhill, Fla. (Chaminade-Madonna)
Paintsville, Ky. (Paintsville)
Mason, Ohio (William Mason)
Springfield, Ohio (Springfield)
Cincinnati, Ohio (Turpin)
Belfry, Ky. (Belfry)
Paintsville, Ky. (Paintsville)
Hazard, Ky. (Perry County Central)
West Chester, Ohio (Lakota West)
McComb, Miss. (Spain Park)
Laurel, Md. (Our Lady of Good Counsel)
Lexington, Ky. (Lafayette)
Sanford, Fla. (Sanford Seminole)
Somerset, Ky. (Somerset)
Knoxville, Tenn. (St. Ignatius - Ohio)
Madison, Ala. (James Clemens)
Lawrenceville, Ga. (USC/Archer)
Niele de seille 16 (Fact Leaseniee)
Nicholasville, Ky. (East Jessamine)
Hollywood, Fla. (Miramar)
Henderson, Ky. (Henderson County)
Jacksonville, Fla. (The Bolles School)
Sylvania, Ohio (Sylvania Northview)
Cincinnati, Ohio (Archbishop Moeller)
Jenks, Okla. (Jenks)
Hollywood, Fla. (Chaminade-Madonna)
Springboro, Ohio (Springboro)
Miami Gardens, Fla. (Chaminade-Madonna)
Fort Lauderdale, Fla. (Dillard)
New Orleans, La. (Jackson State/John Ehret)
Findlay, Ohio (Findlay)
LaGrange, Ohio (Keystone)
Lima, Ohio (Lima Senior)
Pinson, Ala. (Pinson Valley)
Mableton, Ga. (Whitefield Academy)
Augusta, Ga. (Augusta Christian)
Toledo, Ohio (Highland CC/Whitmer)
Perth, Australia (Curtin Univ./Kent Street)
Jordan City, Ga. (Manchester)
Cleveland, Ohio (St. Ignatius)
Lakeland, Fla. (Victory Christian Academy)
Cordova, Tenn. (Cordova)
Paducah, Ky. (Tilghman)
Centerville, Ohio (Archbishop Alter)
Hollywood, Fla. (Chaminade-Madonna)
Youngstown, Ohio (Youngstown Christian)
Bowling Green, Ky. (South Warren)

### **PRONOUNCIATION GUIDE**

Abule (ah-BOO-lay) Abadi (ah-BODY) Fitzgerald George Asafo (ah-SAH-fo)-Adjei (ad-JAY)

Tyrell Ajian (a-jun)

Derrick Baity (same as "batey")

David Bouvier (Boo-VEE-ay)

Lynn Bowden (BO-den – long "o sound)

Bryan, Brayden and Zac Berezowitz: Berezowitz

(BREZ-o-wits)

Yusuf (YOU-suf) Corker John Daido (DAY-doe) Kengera (ken-JAIR-uh) Daniel

Jamin (JAY-min) Davis

Tymere Dobose (du-BOSE)

Sebastien Dolcine (dole-SEEN)

Davoan (day-VEE-on) Hawkins

Patrick Henschen (HEN-chen)

Zy'Aire (ZY-air) Hughes

Sihiem (sah-HEEM) King

Jerquavion (jer-QUAY-vee-on) Mahone

Tavin (TAY-vin) Richardson

Drew Schlegel (SHLAY-gul)

Kavosiey (kah-VAH-see-ay) Smoke

Clevan (clee-VAN – like the van you drive) Thomas

Naasir (nah-SEER) Watkins Tristan Yeomans (YO-mans)



### **UK Media Relations** Susan Lax

### **WEEKLY MEDIA SCHEDULE - WEEK 2 - FLORIDA GAME**

859.608.5019 slax0@uky.edu

Monday - 3	Tuesday - 4	Wednesday - 5	Thursday - 6	Friday - 7	Saturday - 8	Sunday - 9
Weekly news conference/ luncheon. Lunch 11:15 a.m.; Stoops at Noon	Interview request deadline 5:30 p.m., offensive players/ coaches	Interview request deadline 5:30 p.m., defensive players/ coaches	Coach Stoops media availability after practice	No availability	UK at Florida 7:30 p.m. ET Ben Hill Griffin Stadium SEC Network	No availability

### QUICK FACTS

Location: Lexington, Ky. Founded: 1865 Enrollment: 30,000 Nickname: Wildcats

Colors: Blue (PMS 286) and White Conference: Southeastern (Eastern Division)

Stadium: Kroger Field (61,000) President: Dr. Eli Capilouto Athletics Director: Mitch Barnhart Faculty Representative: Joseph L. Fink III

### COACHING STAFF

Assistant Coaches: Steve Clinkscale, defensive backs

Eddie Gran, assistant head coach offense/ running backs

Darin Hinshaw, co-offensive coordinator,

Dean Hood, special teams coordinator, defensive

backs Matt House, defensive coordinator/inside

linebackers

Derrick LeBlanc, defensive line Vince Marrow, tight ends, recruiting coord.

John Schlarman, offensive line Michael Smith, wide receivers Brad White, outside linebackers

### **Graduate Assistant Coaches:**

Michael Colosimo, offense Evan McKissack, offense Courtney Love, defense Maxwell Smith, defense

### **Quality Control:**

Josh Estes-Waugh, quality control Tommy Mangino, quality control Louie Matsakis, quality control Josh Pruitt, quality control Dillon Sanders, quality control

### FOOTBALL ATHLETICS COMMUNICATIONS AND PUBLIC RELATIONS STAFF DIRECTORY

Assistant AD/Athletics Communications and PR/ Stoops Contact

Tony Neely - 859-576-9943 (cell) tneely@uky.edu

Associate Athletics Communications and PR **Director/Football Contact** 

Susan Lax - 859-608-5019 (cell) slax0@uky.edu

Assistant Athletics Communications and PR **Director/Secondary Football Contact** Matt May - 859-806-7463 (cell) matt.may@uky.edu

Associate Athletics Communications and PR Director/Credentials and Press Box Coordinator Evan Crane - 859-257-8431 wesley.crane@uky.edu

### Office Coordinator

Stephanie Guy - 859-257-3838 stephanie.guy@uky.edu

### **MEDIA INFORMATION**

### **CREDENTIAL REQUESTS**

Media credentials for the 2018 University of Kentucky football home schedule should be requested online at www.sportssystems.com/kentucky.

Credentials should be requested by the sports editor/director of the media entity. All of the

credential requests from a media outlet should go on one credential form. If you have any questions, please contact Evan Crane at 859-257-3838.

Credentials for away games should be requested through the home team media relations director.

### **UK WEBSITE -- UKATHLETICS.COM**

Visit the official University of Kentucky Athletics web site at UKathletics.com. The official Southeastern Conference web site is secsports.com.

### **UK MEDIA CONFERENCE**

Every Monday - excluding bye weeks - head coach Mark Stoops will host a news conference/ luncheon in the Kroger Field Media Room inside Gate 1. Lunch will be served at 11:15 a.m. in the recruiting room by Gate 14 with Coach Stoops talking at Noon in the media room.

### **UK NEWS CONFERENCE VIDEO**

The Mark Stoops news conferences held on Mondays during the season will be available to the media for video download through XOS Video. E-mail Susan Lax for access information.

### SEC HEAD COACHES' TELECONFERENCE

The SEC head coaches' teleconference is on Wednesdays from 11 a.m. to 1 p.m. ET. Coach Mark Stoops' time slot is 12:40 p.m. The call-in number is 877-381-5694. A passcode will be issued each week by the SEC office.

### INTERVIEWS AT PRACTICE

Interviews will be conducted at the Joe Craft Football Training Center or by telephone at the conclusion of each practice on Tuesdays and Wednesdays.

### COLLEGEPRESSBOX.COM

Collegepressbox.com is the official media website for Division I football. Access and download weekly game notes, quotes, statistics, media guides, headshots, logos and more for each conference and its member schools. Login information will be distributed to accredited media or you can apply for a password at collegepressbox.com/password.

### **FOLLOW KENTUCKY FOOTBALL ON SOCIAL MEDIA**



@UKFootball @UKCoachStoops @CoachMHouse @CoachDeanHood @CoachMichaelSmi @CoachWhiteFB

@DLTough @CoachHinshaw @vincemarrow @CoachSchlarman @CoachGran @coachclink



Kentucky Football

Kentucky Wildcats



@UKFootball



UKStoopsTroops







SEC STANDINGS						
EASTERN DIVIS	SION					
Team	SEC	Pct.	All	Pct.		
KENTUCKY	0-0		1-0	1.000		
Florida	0-0		1-0	1.000		
Georgia	0-0		1-0	1.000		
Missouri	0-0		1-0	1.000		
South Carolina	0-0		1-0	1.000		
Vanderbilt	0-0		1-0	1.000		
Tennessee	0-0		0-1	.000		
WESTERN DIVI	SION					
Team	SEC	Pct.	All	Pct.		
Alabama	0-0		1-0	1.000		
Arkansas	0-0		1-0	1.000		
Auburn	0-0		1-0	1.000		
LSU	0-0		1-0	1.000		
Miss. State	0-0		1-0	1.000		
Ole Miss	0-0		1-0	1.000		
Texas A&M	0-0		1-0	1.000		

### **WEEK ONE IN SEC**

### September 8

Mississippi State at Kansas State Noon; ESPN

Nevada at Vanderbilt Noon; SEC Network

Arkansas State at Alabama 3:30 p.m.; ESPN2

Georgia at South Carolina 3:30 p.m.; CBS

Southern Illinois at Ole Miss 4 p.m.; SEC Network

East Tennessee State at Tennessee 4 p.m.; SEC Network

Clemson at Texas A&M 7 p.m.; ESPN

SE Louisiana at LSU 7 p.m.

Wyoming at Missouri 7 p.m.

KENTUCKY AT FLORIDA 7:30; SEC NETWORK

Alabama State at Auburn 7:30 p.m.; SEC Network

Arkansas at Colorado State 7:30 p.m.; CBS Sports Network All times ET

- Three of UK's wins last season were against teams that finished with at least seven wins at Southern Mississippi (8-5), at South Carolina (9-4) and vs. Missouri (7-6).
- UK had a new starting quarterback in the opener for the fourth consecutive season (2015 Patrick Towles, 2016 Drew Barker, 2017 Stephen Johnson, 2018 Terry Wilson) and eighth time in the past nine years (2010 Mike Hartline, 2011 Morgan Newton, 2012 Maxwell Smith, 2013 Jalen Whitlow.
- Kentucky entered the 2018 season without a quarterback who had thrown a pass in an FBS game.
- The UK defense is a deep and experienced unit, returning 14 of its top 19 tacklers from last season. Those returnees totaled 573 tackles, 40.5 tackles for loss and 19.5 sacks. The unit held six opponents under 100 yards rushing last season, the most in a given year since 1949.

### **IN THE OPENER**

- The win over Central Michigan marked the eighth time under Stoops that UK has trailed by at least 10 points but rallied to win. That ties the school record and is the most in the SEC since 2014. Coach Rich Brooks also had eight such games.
- UK had two players rush for touchdowns of at least 50 yards against CMU, the first time since Randall Cobb and Derrick Locke did so vs. Vanderbilt in 2010.
- Benny Snell Jr. (125 yards) and A.J. Rose (104) both went over 100 rushing yards, the first time two UK backs have done that since Snell (192 yards) and Stanley "Boom" Williams (182) did so at Missouri on Oct. 29, 2016.
- UK allowed 255 yards, fewest in a season opener since WKU in 2011 (234 yards).
- 255 yards allowed is the fewest vs. an FBS opponent since Florida in 2015 (245 yards).
- UK allowed only 3.9 yards per play, fewest vs. an FBS opponent since 2014 vs. Louisiana-Monroe (3.3 yards per play in that game).
- 299 rushing yards is most in a season opener since 1993 vs. Kent State (309 that game).

### **SCOUTING FLORIDA**

- Florida went out and lured former Gator assistant coach Dan Mullen away from Mississippi State, where he resurrected the Bulldogs and turned them into an annual bowl team.
- The Gators smashed FCS opponent Charleston Southern, 53-6, in the season opener.
- The Gators used a balanced offensive attack with Feleipe Franks at the controls. Franks threw for 219 yards and five touchdowns while rushing for another 34 yards.
- The run game was by committee with four players receiving at least five carries. Dameon Pierce was the most effective, rushing for 73 yards on nine carries.
- Ten different players caught passes, led by Van Jefferson's four for 34 yards and two scores. Four players caught touchdown passes from Franks.
- The Gators allowed just 225 yards of total offense, including a shocking three yards through the air.
- The Gators defense piled up eight tackles for loss, three sacks and forced three turnovers.

### SERIES VS. FLORIDA

- Florida leads the all-time series 51-17, including 28-4 in Gainesville.
- UK's last win in Gainesville was in 31-3 triumph in 1979.
- Three of the last four meetings have been decided by six points or less, with one going to three overtimes.
- The Gators won last season's game 28-27, scoring the winning touchdown with just 43 seconds remaining.
- Florida has won 31 consecutive meetings dating to 1986.
- This will be the 10th consecutive season UK and Florida have been in the month of September.
- Each of UK's past three trips to Gainesville have been its first road game of the season (2014, 2016 and 2018).
- The teams have met annually since the 1967 season.
- The first-ever meeting was in 1917 with UK earning a 52-0 victory.
- Games decided by a touchdown or less: Florida leads 16-9.
- Biggest UK win: 52 (52-0) in 1917 in Lexington
- Biggest Florida win: 66 (73-7) in 1994 in Gainesville

### **KENTUCKY-FLORIDA CONNECTIONS**

 Kentucky has 19 players from the state of Florida: Michael Nesbitt, Bryce Oliver, Jordan Wright (Fort Lauderdale), Josh Ali, Sebastien Dolcine, Akeem Hayes, Chris Whittaker (Hollywood), Nick Lewis (Jacksonville), Abule Abadi-Fitzgerald (Lakeland), Davoan Hawkins (Lauderhill), Clevan Thomas Jr. (Miami), B.J. Alexander (Miami Gardens), Chris Westry (Orange Park), Cedrick Dort



### **KENTUCKY IN THE POLLS**

Week 3 Week 4 Week 5 Week 6 Week 7 Week 8 Week 9 Week 10 Week 11 Week 12 Week 13	
Week 12	

### **2018 OPPONENTS IN THE POLLS**

### WEEK 2 (SEPT. 4)

OPPONENT	AP	COACHES
Central Michigan	-	-
Florida	25	25
Murray State	-	-
Mississippi State	18	18
South Carolina	24	24
Texas A&M	RV	RV
Vanderbilt	-	-
Missouri	-	-
Georgia	3	3
Tennessee	-	-
Middle Tennessee	-	-
Louisville	-	-

### **HONORING THE CATS IN 2018**

### JOSH ALLEN

First-Team Preseason All-SEC (Coaches)
First-Team Preseason All-SEC (Street and Smith's)
Second-Team Preseason All-SEC (Media, Phil Steele,
Lindy's)

Third-Team Defense Preseason All-SEC (Athlon Sports)

### **DERRICK BAITY**

Preseason Third-Team All-SEC (Lindy's)

### LYNN BOWDEN JR.

Third-Team All-Purpose and Return Specialist Preseason All-SEC (Coaches)

Third-Team All-Purpose Preseason All-SEC (Athlon Sports)

### C.J. CONRAD

Third-Team Preseason All-SEC (Coaches) Third-Team Preseason All-SEC (Media) Second-Team Preseason All-SEC (Athlon Sports, Phil Steele, Lindy's)

### MIKE EDWARDS

First-Team Preseason All-SEC (Coaches, Athlon Sports, Street and Smith's, Lindy's Second-Team Preseason All-SEC (Media)

### BENNY SNELL JR.

First-Team Preseason All-SEC (Coaches, Media, Athlon Sports, Phil Steele, Street and Smith's, Lindy's)

### **BUNCHY STALLINGS**

Third-Team Preseason All-SEC (Athlon Sports)

	COMPARISON STATS	
KENTUCKY		FLORIDA
1-0	Record	1-0
0-0	Conference Record	0-0
35.0	Scoring/game	53.0
427.0	Total Offense/game	444.0
299.0	Rushing/game	203.0
	Passing/game	
	Kickoff Returns (avg.)	
10.2	Punt Returns (avg.)	8.5
	Punting (avg)	
	Time of Possession	
53.8	Third-Down Conv. (pct)	22.2
	Points Allowed/game	
	Total Defense/game	
	Rushing Defense/game	
	Passing Defense/game	

Jr. (Palm Beach), Staney Garner (Parkway), Ashtan Pierre (Pompano Beach), Kenneth Horsey (Sanford), Jamari Brown (Sunrise) and Derrick Baity Jr. (Tampa).

- Coach Mark Stoops spent six seasons as an assistant coach in the Sunshine State, including three
  years each with Miami (Fla.) and Florida State. During his time with the schools, they went a
  combined 64-13. Stoops also spent a year in 1996 on the South Florida coaching staff, helping
  build the Bulls in the start-up of the program before the 1997 kickoff.
- Co-offensive coordinator Darin Hinshaw is originally from Punta Gorda, Florida and was a standout quarterback at Central Florida from 1991-94. He set numerous school records for the Knights, finishing as the career leader in every major passing category, including yards (9,000) and TDs (82).
- Florida running backs coach Greg Knox coached at Ole Miss (1995-98) and Auburn (1999-2008) with Eddie Gran under head coach Tommy Tuberville. Gran was the special teams coordinator and running backs coach while Knox was the receivers coach and recruiting coordinator.
- Sophmore receiver Josh Ali and Florida's Khairi Clark attended Chamindale-Madonna at the same time.

### A UK WIN WOULD...

- End Florida's 31-game winning streak in the series, giving UK its first win over Florida since 1986 (UK 10, UF 3) and first win in Gainesville since 1979 (UK 31, UF 3).
- Mark the Cats' fifth win in Gainesville all-time.
- Give UK its first win over a top-25 ranked team in the AP poll since defeating No. 11 Louisville (UK 41, UL 38) on the road in 2016.
- Give UK its first win over a ranked Florida team for the first time since upsetting the 15th-ranked Gators 28-9 in 1976 in Lexington.
- Give UK its first win in school history over a ranked Florida team in Gainesville.
- Give Mark Stoops his third win over a ranked team (Louisville and Missouri), including second over a conference foe.
- Move UK to 2-0 for the second straight season and fourth time in past five years.
- Make it two consecutive seasons the Cats have won their SEC road opener. The Cats defeated South Carolina last season in Columbia.

### **CATS VS. THE RANKED**

- Kentucky has played 246 ranked teams in the Associated Press Poll in its history. The Cats are 41-200-5 in those games.
- UK's last win over a ranked team was in 2016 on the road at No. 11 Louisville, 41-38.
- The Cats are 3-32 against a ranked Florida team. The wins were:

1976 in Lexington - NR UK vs. No. 15 Florida, 28-9

1974 in Lexington - NR UK vs. No. 9 Florida, 41-24

1950 in Lexington - No. 5 UK vs. No. 17 Florida, 40-6

- The Cats are 2-4 against ranked teams the past two seasons.
- UK is 2-12 against ranked foes during Coach Mark Stoops' tenure with wins over No. 11 Louisville (2016) and No. 25 Missouri (2015).







### **KENTUCKY BY THE NUMBERS**

KENTUCKYBY	Ш	<u> </u>	MOI	IREK2
			2018	Stoops
Record				
SEC				
East				
Non-Conference			1-0 .	15-8
Home				
Road				
Neutral site				
Day				
TV Games				
CBS				
ESPN				
ESPNO				
ESPNews				
SEC Network				
Fox Sports South				
CBS Sports Network			0-0 .	1-0
UK scores on 1st possession			0-0	9-12
Opp scores on 1st possession.				
UK scores first				
Opponent scores first				
UK leads after 1st quarter				
Opponent leads after 1stQ Teams are tied after 1stQ				
UK leads at halftime				
Opponent leads at halftime				
Teams are tied at halftime				
UK leads after 3rd quarter				
Opponent leads after 3rdQ Teams are tied after 3rdQ				
Game goes to overtime				
Carrie go co co co como co con				
Scoring less than 20 pts				
Scoring 20+ points				
Scoring 30+ points				
Allowing 20+ points				
Allowing 30+ points				
• •				
UK has more total yards				
Opp. has more total yds				
UK has more rushing yards Opp. has more rushing yards.				
UK has more passing yards				
Opp. has more passing yards.			1-0 .	12-23
Rushing for < 100 yds				
Rushing for over 100 yards Rushing for 200+ yards				
Passing for 200+ yards				
Passing for 300+ yards				
,,,,,,,,,,,,,,,,,,,,,,,,,,,,,,,,,,,,,,,				
UK has 100-yard rusher				
Opp. has 100-yard rusher			0-0 .	9-25
No turnovers			0-0	6-7
One or two turnovers				
3 or more turnovers			1-0 .	4-5
No takeaways				
3 or more takeaways				
UK has more penalties Opp. has more penalties				
Teams have equal penalties				
UK has more TOP				
Opp. has more TOP			1-0 .	10-24
UK defense scores			0-0	5-/
Opponent defense scores				
UK returns KO/Punt for TD			0-0 .	1-0
Opp. returns KO/Punt for TD .			0-0 .	0-4
Playing on natural areas			0.0	0.22
Playing on natural grass Playing on artificial surface				
In blue uniforms				
In white uniforms				
In white unis/blue pants				
In blue unis/white pants				
In black uniforms In blue uniforms/grey pants				
In grey uniforms, grey pants				
In grey uniforms/blue pants				

### **MILESTONES TO WATCH**

- Junior RB Benny Snell Jr. has 2,549 career rushing yards and is seventh all-time on Kentucky's career rushing list. He needs 69 yards to tie Derrick Locke (2,618 from 2007-10) for sixth.
- Snell has 13 career 100-yard rushing games which is tied second on UK's career chart. He needs one more 100-yard game to move into second alone and five more to tie Sonny Collins (1972-75). He's currently tied with Rafael Little (2004-07) and Moe Williams (1993-95).
- Snell had 1,333 rushing yards last season, which ranks third at UK for a single-season.
- Snell had seven 100-yard rushing games last season, which ranks tied for second at UK. The school record is eight set by Artose Pinner in 2002.
- Senior WR **Dorian Baker** has 89 career receptions and needs just 11 more to become the 16th player to reach 100 for his UK career. He needs 40 to crack UK's career top 10 list.
- Baker has 1,036 career receiving yards, ranking 27th in school history. He needs 16 yards to tie Derek Homer (1,052 from 1997-2000) for 26th.
- Senior TE C.J. Conrad counts nine touchdowns among his 53 career receptions, giving him a scoring grab once in every 5.9 catches.
- Senior S Mike Edwards has eight career interceptions. With two more he'd move into a tie for fourth with Larry Carter (1977-79), Buzz Burnam (1970-72) and Marcus McClinton (2004-08).
- Edwards has 238 career tackles and needs 62 to join the UK 300-tackle club. He would be the 19th member of that exclusive club.
- Senior LB <u>Josh Allen</u> has 15.5 career sacks. He needs two to tie Jeremy Jarmon (2006-08) for fourth on UK's all-time list. Allen needs 11 sacks in 2018 to overtake Oliver Barnett (1986-89) for the most in school history.
- Senior CB **Derrick Baity Jr.** has 18 career pass breakups and needs seven more to match Leonard Burress (2000-03), Eric Kelly (1997-2000) and Van Hiles (1993-96) for third on UK's career list.

### **BIG GAMES VS. FLORIDA**

- 1950 One of Kentucky's big wins in its national championship season was a 40-6 home victory over No. 17 Florida. All-America quarterback Vito "Babe" Parilli threw two touchdown passes and led the Wildcats to 459 yards total offense.
- 1976 Kentucky played seven ranked teams in the 1976 season, winning four of those games. One of those victories was a 28-9 home win over No. 15 Florida as the Wildcats eventually won the Southeastern Conference championship. Coach Fran Curci termed Kentucky's effort, "The most complete game I have ever been associated with as a coach."
- 1986 Kentucky's last win over Florida came in 1986 as the Wildcats defeated the Gators, 10-3, on a cold, drizzly day in Lexington. Quarterback Bill Ransdell completed 20-of-23 passes for 161 yards as the Kentucky offense controlled the ball for 41 minutes. Mark Higgs rushed for 95 yards and scored the game's only touchdown on a one-yard run in the first quarter.

### IN OUR LAST MEETING AGAINST FLORIDA

- Kentucky fell to Florida 28-27 at Kroger Field in 2017.
- The Wildcats had a chance to win on the game's final play, but Austin MacGinnis came up just short on a 57-yard field goal attempt as time expired.
- After the teams traded punts to start the game, Kentucky got the scoring started on its second drive. The Wildcats marched 75 yards in eight plays, culminating with a 14-yard touchdown pass from Johnson to Blake Bone. MacGinnis nailed the point after to give Kentucky a 7-0 lead.
- The Wildcats took that lead into the second guarter, but that's when Florida scored its first points. The Gators went 58 yards in just four plays, with Kadarius Toney rushing 36 yards for a touchdown to tie the score at 7-7 with 14:16 left in the second guarter.
- UK regained the lead later in the second quarter, when Johnson connected with Garrett Johnson on a nine-yard fade in the corner of the end zone to make it 14-7 UK.
- UF answered later in the quarter when, on fourth down and three from the 45 yard line, quarterback Feleipe Franks found a wide-open Tyrie Cleveland to tie the score 14-14 with 3:16 left in the half.
- The Cats had a chance to take the lead into the locker room right before the half, but MacGinnis' 48-yard field goal glanced off the right upright with 16 seconds remaining, and the score remained 14-14 at the break.
- Florida received the second-half kickoff, but went three-and-out, as the Wildcat defense forced a punt. Kentucky took over on its own 38 and went 62 yards in just four plays. And when Johnson hit tight end C.J. Conrad with a 23-yard scoring pass, the Cats grabbed a 21-14 advantage.
- Kentucky extended its lead later in the quarter on a 42-yard MacGinnis field goal, giving the Wildcats a 24-14 lead with 5:51 left in the third quarter.



TRACKING KENTUCKY'S OPPONENTS					
Opponent	UK vs. Opp	Opp. Record	Last Game	Next Game	
Central Michigan	Sept. 1	0-1	L, 20-35, at Kentucky	vs. Kansas - Sept. 8	
at Florida	Sept. 8	1-0	W, 53-6, vs. Charleston Southern	vs. Kentucky - Sept. 8	
Murray State	Sept. 15	0-0	L, 10-49, vs. Southern Illinois	at Central Arkansas - Sept. 8	
Mississippi State	Sept. 22	1-0	W, 63-6, vs. Stephen F. Austin	at Kansas State - Sept. 8	
South Carolina	Sept. 29	1-0	W, 49-15, vs. Coastal Carolina	vs. Georgia - Sept. 8	
at Texas A&M	Oct. 6	1-0	W, 59-7, vs. Northwestern St.	vs. Clemson - Sept. 8	
Vanderbilt	Oct. 20	1-0	W, 35-7, vs. Middle Tennessee	vs. Nevada - Sept. 8	
at Missouri	Oct. 27	1-0	W, 51-14, vs. UT Martin	vs. Wyoming - Sept. 8	
Georgia	Nov. 3	1-0	W, 45-0, vs. Austin Peay	at South Carolina - Sept. 8	
at Tennessee	Nov. 10	0-1	L, 14-40, vs. West Virginia	vs. ETSU - Sept. 8	
Middle Tennessee	Nov. 17	0-1	L, 7-35, at Vanderbilt	vs. UT Martin - Sept. 8	
at Louisville	Nov. 24	0-1	L, 14-51, vs. Alabama	vs. Indiana State - Sept. 8	

- In the fourth, MacGinnis added to the lead with a season-long 50-yard strike, giving Kentucky a 27-14 lead with 11:33 left in the game. It was MacGinnis' 58th career field goal, breaking the Kentucky record of 57 previously held by Joe Worley.
- But Florida was not done. The Gators took the ensuing kickoff and marched 80 yards in seven plays, keyed by a Toney end around pass to Cleveland for 50 yards. Brandon Powell finished the drive with a six-yard rush out of the wildcat formation to cut Kentucky's lead to 27-21 with 7:58 left in the game.
- After a Kentucky punt, the Gators mounted what turned out to be the game-winning drive.
   Florida assembled a 13-play, 58-yard drive that ended with a Luke Del Rio five-yard scoring pass
   to Freddie Swain. Eddie Pineiro nailed the extra point to give Florida a 28-27 lead with just 43
   seconds remaining.
- UK was able to drive the ball into Florida territory on its final possession of the game. And with three seconds left, MacGinnis' attempt came up just short, ending the game.

### **HELLO, I'M NEW HERE**

Although Kentucky is one of the more experienced teams in the country this season a new wave of talent is on the way, with 16 players making their Wildcat debut in the 2018 opener vs. Central Michigan.

- Offense: WR Allen Dailey Jr., OL Austin Dotson, QB Gunnar Hoak, OL, Darian Kinnard, OL E.J. Price, TE/FB Drew Schlegel, WR Brett Slusher, OL Naasir Watkins and QB Terry Wilson.
- Defense: S Tyrell Ajian, S Yusuf Corker, LB Jamin Davis, DB Michael Nesbitt, LB Chris Oats and LB DeAndre Square
- Special Teams: P Max Duffy

### FIRSTS AND FOREMOST

The Central Michigan game was a day of firsts for the Wildcats, who saw some new faces make their presence known by logging career milestones they won't soon forget.

- QB Gunnar Hoak tossed his first career touchdown pass, a 24-yard strike to David Bouvier to give
  the Cats the lead for good with 41 seconds remaining in the first half.
- When WR David Bouvier hauled in Hoak's pass and sprinted across the goal line it marked his first career touchdown reception, just weeks after earning a scholarship after arriving at UK as a walk-on.
- RB A.J. Rose has always had outstanding talent and he finally got loose, scoring his first touchdown on a 55-yard scamper that doubled as the Wildcats' first points of the season. Rose finished the game with 104 rushing yards on eight carries, giving him his first 100-yard game.
- LB DeAndre Square, S Yusuf Corker and S Tyrell Ajian all recorded their first career tackles.

### **OFFENSIVE PREVIEW**

- "Balance" has been the hallmark of the Kentucky offense the last two seasons under Eddie Gran, UK assistant head coach for offense.
- The Wildcats have rushed for more than 2,000 yards and passed for more than 2,000 yards in each of the previous two campaigns, the first time in school history that UK has done so in back-to-back seasons.
- UK has a solid base for repeating that achievement for a third consecutive season in 2018. Five players return in the offensive line who have been full- or part-time starters during their careers. A deep set of running backs is led by Benny Snell, a two-time 1,000-yard rusher.
- There will be some re-tooling in the passing game following the departure of the starting quarterback and four senior receivers. All-SEC tight end C.J. Conrad and wide receivers Dorian Baker and Tavin Richardson will be prime targets for the new quarterback.

100-YARD RUSHERS						
2018	Career	'18 Opponent				
1	13	C. Michigan				
1	1	C. Michigan				
		2018 Career				

100-YARD RECEIVERS				
Player	2018	Career	'17 Opponent	
C.J. Conrad		1		

INTERCEPTIONS				
Player Mike Edwards	2018	Career		
Derrick Baity Jr.		5		
Chris Westry Josh Allen		3 2		
Darius West		1		
Jordan Griffin		1		

TRACKING	SACK	LEADERS	
Player	2018	Career	
Josh Allen	1.0	15.5	
Jordan Jones	0.5	6.5	
Tymere Dubose	0.5	0.5	
Josh Paschal		4.5	
T.J. Carter		3.0	
Boogie Watson		2.0	
Mike Edwards		1.5	
Chris Westry		1.5	
Kengera Daniel		1.0	
Lonnie Johnson		1.0	
Adrian Middleton		1.0	
Calvin Taylor Jr.		1.0	

DOUBLE-F	IGURE 1	<b>TACKLERS</b>	
Player	2018	Career	
Josh Allen	1	1	
Kash Daniel	1	1	
Mike Edwards		9	
Jordan Jones		5	
Darius West		2	





### **2018 STAT LEADERS**

	PASSING
UK	COMP-ATT-INT-YDS-TD
Terry Wilson	11-18-2-78-0
Gunnar Hoak	4-9-0-50-1
	RUSHING
UK	ATT-YDS-TD
Benny Snell Jr.	20-125-2
A.J. Rose	8-104-2
	RECEIVING
UK	REC-YDS-TD
Lynn Bowden Jr.	5-17-0
David Bouvier	3-48-1
C.J. Conrad	3-9-0
	TACKLES
UK	TACKLES
Kash Daniel	11
Josh Allen	10-3 TFL-1 Sack
Jordan Jones	8-1.5 TFL-1 Sack

### **STAT SUPERLATIVES**

Most Games Played (min. 30): Josh Allen (39), Derrick Baity (39), Mike Edwards (39), Sihiem King (39), Chris Westry (39), C.J. Conrad (37), Dorian Baker (33), Jordan Jones (31), Adrian Middleton (31)

Most Games Started (min. 20): Chris Westry (33), Mike Edwards (32), C.J. Conrad (31), Derrick Baity (30), Adrian Middleton (26), Dorian Baker (25), Jordan Jones (23), Josh Allen (22)

Consecutive Games Started (min. 12): Mike Edwards (32), Adrian Middleton (26), Josh Allen (15), Logan Stenberg (14), Benny Snell (14)

<u>Consecutive Games with a Tackle (min. 12):</u> Mike Edwards (35), Jordan Jones (24), Darius West (16), Derrick Baity (15)

<u>Consecutive Games with a Reception (min. 5):</u>
Dorian Baker (7)

### WHERE ARE THE COACHES?

### **SIDELINE**

Mark Stoops, Head Coach
Eddie Gran, HC Offense/RBs
Matt House, Defensive Coordinator, ILBs
Vince Marrow, Tight Ends
John Schlarman, Offensive Line
Michael Smith, Wide Receivers
Steve Clinkscale, Defensive Backs
Derrick LeBlanc, Defensive Line
Brad White, OLBs

### PRESS BOX

**Darin Hinshaw**, Co-OC/Quarterbacks **Dean Hood**, DBs, Special Teams

### **2018 TEAM CAPTAINS**

Six players were voted team captains by their peers on Friday, Aug. 31. They are Josh Allen, George Asafo-Adjei, C.J. Conrad, Kash Daniel, Mike Edwards and Benny Snell Jr. The four game captains for each game will be decided on a week-by-week basis. They are listed below.

	Josh Allen, George Asafo-Adjei, C.J. Conrad, Mike Edwards
	TBD
Miss. State	
South Carolina	TBD
Texas A&M	TBD
Vanderbilt	TBD
Missouri	TBD
Georgia	TBD
Tennessee	TBD
Middle Tennessee	TBD
Louisville	TBD

### Quarterbacks

2017 Starters Returning/Lost: 0/1 2017 Letterwinners Returning/Lost: 0/1

- Quarterbacks coach Darin Hinshaw has a big challenge this season, as no quarterback on the roster has thrown a pass in a major-college game. What they lack in experience, however, the coaches believe the QBs will more than compensate with ability.
- Junior-college transfer Terry Wilson (sophomore eligibility) started the season opener vs. Central
  Michigan. He completed 11 of 18 passes for 78 yards while adding 38 rushing yards. Wilson, who
  redshirted as a freshman at Oregon, threw for 2,133 yards and 26 touchdowns last season in
  juco and has shown excellent speed when running the ball.
- Sophomore Gunnar Hoak saw his first UK action, entering the game in the second quarter and directing a touchdown drive just before halftime, capped by his own 24-yard TD toss to David Bouvier.
- Redshirt freshman Danny Clark displayed a strong arm in practice last season. Another redshirt
  freshman, Walker Wood, missed most of last year with an injury, but has displayed a penchant
  for making plays with his arm and his legs throughout his career.
- The quarterbacks are vying to replace Stephen Johnson, a tenacious leader who posted a 14-10 record as the primary QB and led UK to two bowl games in the last two seasons.

### Running Backs

2017 Starters Returning/Lost: 1/0 2017 Letterwinners Returning/Lost: 4/0

- The UK backfield is headlined by Benny Snell Jr., but goes much deeper than UK's All-SEC ballcarrier.
- Snell (125 yards) and sophomore A.J. Rose (104) each surpassed the century mark and scored two touchdowns vs. Central Michigan. It was a career-high performance for Rose, who scored from 55 yards away on his first carry of the season.
- Snell rushed for 1,333 yards and a school-record 19 touchdowns a year ago. Combined with
  a 1,000+ frosh campaign the first player in school history to reach the millennium mark in
  consecutive seasons he is already seventh in school history with 2,549 career yards and
  owns the school record for rushing TDs with 34. Snell has a remarkable combination of bullish
  strength, determination, endurance and underrated speed packed into his powerful frame.
- Senior Sihiem King is a more-than-capable backup, with 604 yards, four touchdowns and a 5.6-yard average during his career. He has the speed to go the distance from anywhere on the field.
- Coaches also are eager to get a look at a pair of freshman signees, Chris Rodriguez and Kavosiey Smoke.

### Tight Ends

2017 Starters Returning/Lost: 1/0 2017 Letterwinners Returning/Lost: 2/1

Kentucky returns a mixture of talent at the tight end spot in 2018, highlighted by All-SEC tight
end C.J. Conrad. The 6-5, 252-pound senior returns in full force after suffering a season-ending
foot injury vs. Georgia on Nov. 18. The valuable run blocker and pass catcher was second on the



team in receiving yards with 16 catches and four TDs prior to his injury. He has now totaled 53 receptions for 706 yards and nine TDs in his three-year career.


• Conrad is joined by junior Justin Rigg (6-6, 257), who saw action in all 13 games last season in a backup role. Despite battling nagging injuries throughout his career, Rigg has shown he has the size and speed to compete at this position. Newcomers Brenden Bates (6-4, 240, Fr.-HS) and Keaton Upshaw (6-5, 234, Fr.-HS) add to the tight end talent pool in 2018.

### **Wide Receivers**

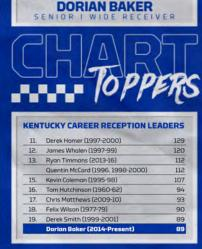
2017 Starters Returning/Lost: 1/2 2017 Letterwinners Returning/Lost: 7/5

- The Kentucky wide receivers will be somewhat younger this season after the departure of four key contributors, but a pair of veterans and several gifted youngsters give UK the ability to have a capable receiving corps.
- It was bad news at the time, of course, but senior Dorian Baker's season-ending injury in August, 2017, has enabled him to return for a fifth year. Baker has caught 89 passes for 1,036 yards and six touchdowns during his career. He will be counted on for leadership among the wideouts.
- Junior Tavin Richardson played his best ball at the end of last season with 11 of his 27 catches coming in the last three games. Appropriately, he had his career-best showing in the Franklin American Mortgage Music City Bowl, with five catches for 88 yards.
- A set of sophomores, Josh Ali, Lynn Bowden Jr., Isaiah Epps, Zy'Aire Hughes and Clevan Thomas
  Jr., all have seen game action. Bowden saw the most action last season, catching 17 balls for 210
  yards. Four freshman signees could work their way into playing time. The "X" factor is Ahmad
  Wagner, a 6-5 transfer who played three years of basketball at the University of Iowa before
  deciding to return to football, where he displayed eye-popping ability in high school.









### **CATS SCRATCHES**

### RS FRESH. • DT • ABULE ABADI-FITZGERALD

- Born in Yenagoa, Nigeria
- Moved to United States at age 12

### SENIOR • OL • GEORGE ASAFO-ADJEI

- Nickname is "Big George"
- Speaks English and Ghanaian

### SENIOR • LB • JOSH ALLEN

- Played first three years of high school in Alabama before moving back to his hometown in N.J. his senior season
- First-team all-state wide receiver for Abbeville (Ala.) High School as a junior
- Moved to LB his senior year of high school
   Was just a two-star prospect at Montclair
   High School with the only offers coming from
   Monmouth and Hawaii
- Increased his size and body weight from 220 when he arrived on campus to 260
- Has a fraternal twin brother, Isaiah
- Josh's sister, Myisha Hines-Allen, played collegiate basketball at Louisville and currently is a forward for the WNBA's Washington Mystics
- He and the "other" Josh Allen (Wyoming QB) have become friends through social media ... there is a third Josh Allen who plays at Miami Ohio

### FRESHMAN • TE • BRENDEN BATES

- Parents, Doug and Kelly, and brother, Doug, all played/play Division I-A sports
- Grandfather is former UK Basketball player Gene Neff

### SENIOR • TE • C.J. CONRAD

- Comes from a family of athletes
- Brother, Austin, is currently a redshirt freshman defensive end at Ohio
- There will be at least one parent at each of their games during the season
- Sister, Mackenzie, played collegiate softball at Akron and Coastal Carolina
- Both parents (Lois and Mike) played collegiate basketball at Tiffin University
- Grew up working on his grandfather's dairy farm, helping milk over 600 Holstein cows during the summers

### JUNIOR • LB • KASH DANIEL

• Father, Scott, was a former professional bass fisherman

### SOPHOMORE • P • MAX DUFFY

- Currently 25 years old, the oldest player on the team ... Turns 26 in April
- Second straight punter from Australia, following Matt Panton
- Has never played collegiate football

### SENIOR • S • MIKE EDWARDS

- Wears a pink mouthpiece in memory of his aunt, Angie Evans, who passed away from breast cancer in 2013
- Wears No. 7 because he's a huge John Elway and Denver Broncos fan
- Nickname is the "Badger" because he is a fan of Tyrann Mathieu and has a blonde-dyed mohawk

continued on next page





### CATS SCRATCHES CONTINUED

### FRESHMAN • OL • KENNETH HORSEY

- Had open-heart surgery in April of 2018
- Competed in martial arts for 14 years

### **SOPHOMORE • C • DRAKE JACKSON**

 Family owns and operates a popular barbeque business in Kentucky

### FRESHMAN • RB • CHRIS RODRIGUEZ JR.

 Does not turn 18 until September and is the youngest player on the team

### **SOPHOMORE • RB • A.J. ROSE**

- · Earned an Eagle Scout, the highest achievement or rank attainable in the Boy Scouting program of the Boy Scouts of America
- Only four percent of Boy Scouts are granted this rank after a lengthy review process

### JUNIOR • RB • BENNY SNELL JR.

- Snell family has a legacy of running backs
- · His dad, Ben Snell Sr., starred as a running back at Ohio Northern and was drafted by the Baltimore Ravens then played in NFL Europe and the XFL
- · His great uncle, Matt Snell, was a running back for the New York Jets from 1964-72
- Matt Snell rushed for 121 yards and a touchdown in the Jets' stunning 16-7 upset of the Baltimore Colts in Super Bowl III

### JUNIOR • OT • LANDON YOUNG

- · Runner-up in both shotput and discus at 2013 USATF National Junior Olympics Track and Field Championships
- Won the 2016 state wrestling title
- Is teaching himself how to play the banjo

### ON THE WATCH LISTS

- Bednarik Award
- **Butkus Award**
- Reece's Senior Bowl

### **Derrick Baity**

Reece's Senior Bowl

### Lynn Bowden Jr.

Paul Hornung Award

### C.J. Conrad

- 2018 Allstate AFCA Good Works Team
- Mackey Award Wuerffel Trophy
- Reece's Senior Bowl

### Mike Edwards

- Bednarik Award
- Thorpe Award
- Bronko Nagurski Trophy
- Reece's Senior Bowl

### Lonnie Johnson Jr.

Reece's Senior Bowl

### **Jordan Jones**

Reece's Senior Bowl

### Benny Snell Jr.

- Doak Walker Award
- Maxwell Award
- Walter Camp Player of the Year
- 2018 CFPA National Performer of the Year

### Offensive Line

2017 Starters Returning/Lost: 4/1 2017 Letterwinners Returning/Lost: 7/3

- Offensive line coach John Schlarman enters his sixth season at Kentucky and once again his line looks ready and able as the line combines for 46 career starts among them, including 45 from 2017. The line boasts four returning starters who helped Benny Snell Jr., become the first player in school history with 1,000 rushing yards in back-to-back seasons.
- After the loss of All-SEC center Jon Toth to graduation in 2016, Jervontius "Bunchy" Stallings (6-3, 305, Sr.-2L) was asked to take over the job for the first four games of the 2017 season. Stallings was moved back to right guard for the final eight games and that opened the door for sophomore Drake Jackson out of Woodford County High School to take over. The 6-2, 303-pounder had patiently waited his turn and he finally got the call to start at center the last seven games of the season, showing consistency and a competitive spirit. Looking to back him up in 2018 are junior Mason Wolfe and true freshman Quintin Wilson.
- Backing up Stallings at right guard are redshirt freshmen Sebastien Dolcine (6-4, 318) and Austin Dotson (6-6, 322).
- Senior George Asafo-Adjei (6-5, 315) has seven consecutive starts at right tackle. Behind him is true freshman Darian Kinnard (6-5, 357).
- The Wildcats got a bad break during August practice when junior Landon Young, a returning starter at left tackle, sustained a knee injury and is out for the season. Redshirt freshman Naasir Watkins started vs. Central Michigan, splitting time with E.J. Price. It was Price's first game at UK after sitting out a year via transfer from Southern California.
- Junior Logan Stenberg (6-6, 320) was a staple at left guard in all 13 games last season, while sophomore Luke Fortner (6-6, 293) provides depth in the rotation.

### **SPECIAL TEAMS PREVIEW**


- Special teams coordinator Dean Hood brings a wealth of knowledge to the program as he enters his 31st year of college coaching.
- Senior kicker Miles Butler made all five extra points in the opener. He is succeeding four-year starter Austin MacGinnis (2014-17), UK's all-time scoring leader with 359 points.
- True freshman Chance Poore as shown a long-distance leg and could be called upon for long field goals. He was the No. 1 punter/kicker in the 2018 class by ProKicker.com.
- For the second-consecutive season, UK has an Australian transplant handling the punting duties. Max Duffy did quite well in his first game, averaging 50 yards on four punts, with two inside the 20-yard line. He arrived in the United States as an early enrollee in January and used the offseason to learn American football rules, how to say "ya'll" and how to put on his pads correctly. Another Aussie, Matt Panton, was UK's punter in 2017.
- Hood's special teams blocked three kicks in 2017, two of which were crucial plays in Wildcat wins. UK special teams did not allow any blocked kicks nor allow a punt or kickoff return for a touchdown.
- Junior Grant McKinniss, the starting punter in 2016, handled kickoff duties in the opener.
- Senior Tristan Yeomans returns to handle the long snapping for punts, while junior Blake Best is the snapper for field goals and PATs.
- The kickoff return specialist, Lynn Bowden Jr., set UK records last season for most kickoff returns in a season (37), game (7 vs. Louisville) and most kickoff yards in a season (869). His 869 kickoff return yards ranked eighth most in SEC history.
- Senior David Bouvier was the punt returner in the opening game.

### **DEFENSIVE PREVIEW**

• The Kentucky defense will be one of the most experienced in the Southeastern Conference and the nation this season, with depth and size at each level of the unit. Seniors Josh Allen, Derrick Baity Jr., Mike Edwards, Jordan Jones, Adrian Middleton, Darius West and Chris Westry all have extensive resumes of quality play and give UK a chance to continue building on last season's successes







### Linebackers

2017 Starters Returning/Lost: 2/2 2017 Letterwinners Returning/Lost: 5/3

- New outside linebackers coach Brad White inherited one of the nation's top pass rushers, Josh Allen, when he came on board in the spring, as well the energizer bunny, Jordan Jones. Both seniors have earned their stripes in the SEC by combining to make 314 total tackles, 42.5 tackles for loss and 20.5 sacks but will need to help bring along the next generation of Wildcats this season.
- Rush end/linebacker Josh Allen has been a force on the outside, improving his numbers each season even as he sees more and more attention from opponents. The senior could have left for the NFL Draft but decided to come back for his final year, giving the Cats one of scariest pass rushers in the country. Allen began his senior year with a bang -- a career-high 10 tackles, three for loss, including a quarterback sack. He made eight tackles in the opener.
- Weakside linebacker Jordan Jones had eight tackles in the opener, incluing 1.5 for loss. He missed four games last season due to injury but is looking to return to his 2016 form when he totaled 109 tackles and earned All-SEC honors.
- Sophomore Jamar "Boogie" Watson started the opener at strongside linebacker and had a career-high six tackles, along with a pass breakup.
- Junior middle linebacker Kash Daniel is the uccessor to the graduated Courtney Love after a two-year apprenticeship. Daniel led the Wildcats in tackles against Central Michigan with a career-high 11 stops.
- Senior Kengera Daniel has shown the versatility to play both defensive end and outside linebacker but is slated to be mostly used as a linebacker in 2018. He logged his

first career sack vs. Eastern Michigan last season and has 11 career tackles in 24 games.

Redshirt freshmen who could make an impact include Chris Whittaker and Jordan Wright outside, and Jamin Davis and Alex King inside. Also, keep an eye on true freshman inside linebackers Chris Oats and DeAndre Square.

### Secondary

2017 Starters Returning/Lost: 4/0 2017 Letterwinners Returning/Lost: 9/2

- Coach Steve Clinkscale is in his third season as the secondary coach and will be joined by Dean Hood, who is sliding from linebackers to work with the defensive backs. The pair will have nine experienced players to utilize, which gives UK one of the deepest units in the SEC at cornerback and safety.
- · Senior safety Mike Edwards has earned a reputation as one of the league's top defensive backs, proving strong in run support while being an adept pass defender. He has totaled 197 tackles the past two seasons (100 in 2016, 97 in 2017) with 9.5 tackles for loss and 8 career interceptions, including a teamhigh four last season. Edwards flirted with declaring for the NFL Draft a year early but returned and will be a stabilizing force on the back end of the defense.
- Senior Darius West returned in full form last season after suffering a season-ending knee injury during fall camp of 2016. West ranked third on the team in total tackles with 86 and had a knack for producing turnovers and big plays in important moments. He twice had double-digit tackles, caused two fumbles and picked off a pass.
- Sophomore Davonte Robinson (19 tackles) gained experience in 2017 and will look to carve out a larger role at safety this season.
- Seniors Derrick Baity Jr. and Chris Westry are back together for a final season as two of the most experienced players in the SEC. The two

- have played in 78 combined games with 63 starts and snatched eight interceptions. Both players have more than 100 career tackles and at least 13 pass breakups. Baity was named SEC co-Defensive Player of the Week after having a hand in three turnovers in the second half of the Cats' 23-13 road win at South Carolina last season.
- Junior Jordan Griffin has been a luxury for the Cats the past two seasons, a player capable of starting who gave the defense three legitimate SEC cornerbacks against offenses increasingly deploying more receivers. Griffin picked off his first pass in a win over Vanderbilt and made 22 tackles in 13 games.
- Junior college transfer Lonnie Johnson Jr. showed big-time playmaking ability at cornerback in his first season at UK with 41 total tackles, 3.0 tackles for loss, 1.0 sack and five pass breakups. He also blocked an extra point against Eastern Kentucky and started the final five games of the season. With a year of experience he is considered an important piece of the defensive puzzle in 2018.
- The Wildcats have a great deal of talented youth in the defensive backfield, including sophomore Cedrick Dort Jr. and redshirt freshmen Tyrell Ajian and Yusuf Corker. Ajian and Corker made their career debuts vs. Central Michigan in the 2018 opener.

### **Defensive Line**

2017 Starters Returning/Lost: 3/0 2017 Letterwinners Returning/Lost: 7/3

- · In his second season on the UK staff defensive line, coach Derrick LeBlanc has to like what he sees entering the fall. Despite not having a senior starter in 2017 the Cats held six opponents to less than 100 yards rushing, the first time a UK defense had done that since 1949.
- · Senior Adrian Middleton is ntering his third season as the starting defensive tackle. He has 69 tackles, including 8.5 for loss, during
- Junior T.J. Carter really came on the second half of the 2017 season with three tackles for loss and three sacks over the final five games of the regular season. The defensive end started 12 games and recorded 18.0 tackles to go along with the tackles for loss and sacks. He also had two quarterback hurries and a pass breakup.
- UK was hit with heartbreaking news in fall camp when sophomore defensive end Josh Paschal was diagnosed with melanoma in his right foot. Paschal is undergoing treatment and his return is uncertain. Last season, he showed flashes of brilliance with 4.5 tackles for loss and 3.5 sacks and had bulked up to 278 pounds in the offseason. He had a critical blocked punt in the win over Eastern Michigan and was named SEC Special Teams Player of







the Week.


- The towering presence on the UK defensive line is Calvin Taylor Jr., who stands 6-foot-9. The junior earned his first start against Northwestern in the Music City Bowl and finished the 2017 season with 22 tackles, 1.0 tackle for loss and 1.0 sack.
- Senior Tymere Dubose is part of the Youngstown-Lexington pipeline and should see significant time at tackle this season. In 22 career games he has 14 tackles and 2.5 tackles for loss and a sack.
- Sophomore nose guard Quinton Bohanna opened some eyes in 2017 as a true freshman, stepping in and playing very well without having any collegiate experience. The 340-pounder started the final five games of the season and was credited with 14 tackles on the year.
- Junior Phil Hoskins and sophomore Kordell Looney showed flashes in 2017 and will provide much-needed depth on the interior of the line.

### **BENNY IN THE RECORD BOOKS**

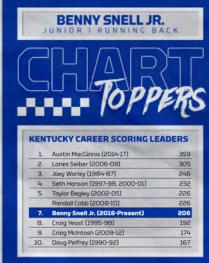
Throughout his career, Benny Snell Jr. has continued to etch his name into the Kentucky record books:

- Finished the 2017 regular season leading the SEC in rushing before ultimately finishing third in total rushing yards and rushing yards per game (102.5)
- Led the SEC in rushing touchdowns with 19
- Rushed for 1,333 yards, school record for most rushing yards by a sophomore
- First player in school history over 1,000 yards in consecutive seasons
- Already ranks seventh on the UK career rushing list (2,549 yards); only the fifth player in SEC history to reach 2,400 career yards prior to his junior season
- Set school record for career rushing touchdowns (32)
- Set school record for most total touchdowns in a season (19) and most rushing touchdowns in a season (19)
- Set school record for most points in a season (116)
- Already ranks seventh on the UK career scoring list (194 points)
- Has 2,549 rushing yards as a Wildcat, becoming just the ninth player in school history to reach 2,000 in his career
- Had 1,333 rushing yards last season and is the first player in school history to rush for 1,000 yards in consecutive seasons. He ran for 1,091 last year
- Has 34 rushing touchdowns as a Wildcat, breaking the career record of 26 by Sonny Collins and Moe Williams
- His 19 rushing touchdowns last season are a new school-record, surpassing Moe Williams' school record of 17 in 1995

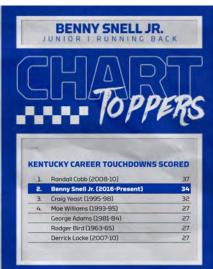






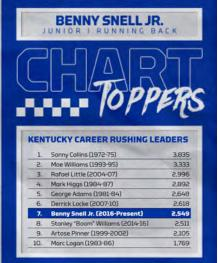












- Had seven 100-yard games last season (tied for second in school history) and 13 in his career (tied for second in school history)
- Rushed for over 100 yards in three consecutive games (Tennessee, Ole Miss, Vanderbilt) ... A feat he has accomplished in each of his first two seasons
- The past two seasons, Kentucky is 10-3 when Snell rushes for at least 100 yards
- He is just the third player in SEC history to have at least 1,000 rushing yards and at least 13 rushing touchdowns in both his freshman and sophomore seasons, joining Herschel Walker (Georgia, 1980-1981) and Knowshon Moreno (Georgia, 2007-2008)

### Most 100-yard games in a season

1.	8	Artose Pinner	2002
2.	7	Benny Snell Jr.	2017
	7	Moe Williams	1995
	6	Rafael Little	2007
	6	Mark Higgs	1987
	6	George Adams	1984
	6	Sonny Collins	1975
7.	5	Benny Snell Jr.	2016
	5	<b>Boom Williams</b>	2015

### Most Rushing TDs in a season

1.	19	Benny Snell Jr.	2017
2	17	Moe Williams	1995

### **BENNY AS A FRESHMAN:**

In 2016, Snell earned All-SEC Freshman honors last season after rushing a team-high 186 times for 1,091 yards and 13 touchdowns, averaging 5.9 yards per carry.

- The 1,091 rushing yards is a school record for most ever by a freshman in a season for UK. Moe Williams had 928 rushing yards as a freshman in 1993.
- With 13 rushing touchdowns last season, he broke Randall Cobb (2008)'s record for most

- rushing TDs by a UK freshman (7) and most total touchdowns (9).
- Snell had the most rushing TDs in a single season (13) since Artose Pinner had 13 in 2002.
- With 152 yards against Austin Peay, he eclipsed 100 yards on the ground for the fifth time in 2016, setting the school's freshman record for most 100-yard rushing games in a
- Snell is the first UK player with a rushing touchdown in three consecutive games since Derrick Locke in 2010 and first freshman with a rushing touchdown in three consecutive games since Randall Cobb in 2008.
- Snell was the first freshman in school history to have 100 rushing yards and a rushing touchdown in three consecutive games.
- His career-high 192 yards rushing vs. Mizzou set a school record for most rushing yards by a freshman in a single game. The previous high was Derick Logan's 186 yards against Mississippi State on Nov. 9, 1996.
- The 192 rushing yards tie for the ninth most in a single game in school history and the most since Rafael Little rushed for 198 vards vs. Vanderbilt on Nov. 12, 2005.
- His 38 carries vs. Mizzou were the most since Derick Logan had 41 attempts vs. Mississippi State in 1996.
- His five rushing TDs in the first four games of 2016 were the most by a UK player in his first four games of his freshman season in school history.
- Snell had one of the best rushing touchdownto-carry ratios by any Kentucky player since rushing TDs were tracked at UK beginning in 1949 (min. 100 career carries):

### **BENNY THE BULLDOZER**

• Benny Snell Jr., has earned a reputation as one of the nation's fiercest runners, flashing the speed to take it the house but also an

- ability and willingness to run through defenders for the touch yardage that moves the chains. The proof is in the YAC (yards after contact):
- Snell accumulated 897 rushing yards after contact in his his first two seasons, which includes yardage lost on negative rush plays.
- The total ranked eighth nationally in 2017 according to Pro Football Focus.
- Snell leads all returning SEC running backs with 44 missed tackles forced on his rushing attempts, 14 more than Alabama's Damien Harris and Mississippi State's Aeris Williams.

### **LIVING ON THE EDGE**

- Kentucky pass rushing aficionado Josh Allen has taken up residence in opposing quarterbacks' minds for several years but now has a young protege who is looking to be the Cats' next great edge rusher.
- Allen has 15.5 sacks and 22.5 tackles for loss in 39 career games. He also has forced six fumbles, picked off a pass and registered nine quarterback hurries.
- Josh Paschal, from Olney, Maryland, was promoted to full "Blitz Bro" status after a strong freshman campaign. Paschal finished with 17 tackles, 4.5 tackles for loss this season, including 3.5 sacks, and blocked a punt. He is currently out due to a melanoma in his foot.

### **DOUBLE DIPPING**

· Heading into the 2018 season there are only seven schools in FBS/Division I that maintain at least two straight seasons of playing in a bowl game and the basketball program earning a bid to the NCAA men's basketball tournament. Kentucky has done so in consecutive years after making the TaxSlayer Bowl and Franklin American Mortgage Music City Bowl:

West Virginia - 4 Miami (Fla.) - 3 Michigan - 3 **KENTUCKY - 2** Florida State - 2 Kansas State - 2 Virginia Tech - 2

### **SNAP TO IT**

- Kentucky entered the season without any quarterback on its roster having ever stepped on the playing field during a game, as none of the Cats' top four projected quarterbacks have taken an FBS snap. Furthermore, this as the first time since 2000 that the Cats open a season without a quarterback having thrown a single pass.
- The Cats are one of the few programs in the country in that position this season, with Minnesota and Nebraska also opening the year without any experience. For Kentucky, returnees Danny Clark, Gunnar Hoak and





Walker Wood all watched the 2017 season, while signee Terry Wilson came from junior college after a redshirt season at Oregon. Nebraska will have a transfer with FBS experience on its roster but he is sitting out as a transfer, while Minnesota has only freshmen and redshirt freshmen.

### **START ME UP**

 Although Kentucky must replace quarterback Stephen Johnson, linebacker Courtney Love and kicker Austin MacGinnis, amongst others, the Cats still rank among the leaders in most starters returning for the 2018 season. The Cats are tied for 11th in overall starters back, ninth in positional starters, second in defensive starters and 14th in offensive starters:

### Overall (including specialists: PK, P, LS)

Baylor: 22 (9 offense, 9 defense, 4 specialists [2 snappers])

Michigan State: 22 (10 offense, 9 defense, 3 specialists)

Florida: 20 (10 offense, 9 defense, 1 specialist) Michigan: 20 (8 offense, 9 defense, 3 specialists) UAB: 20 (10 offense, 7 defense, 3 specialists) Utah State: 20 (9 offense, 9 defense, 2 specialists)

Arizona: 19 (7 offense, 9 defense, 3 specialists)
Ball State: 19 (9 offense, 7 defense, 3 specialists)
Kansas: 19 (8 offense, 9 defense, 2 specialists)
North Texas: 19 (9 offense, 8 defense, 2 specialists)

Boise State: 18 (6 offense, 10 defense, 2 specialists)

# KENTUCKY: 18 (7 OFFENSE, 9 DEFENSE, 2 SPECIALISTS)

Mississippi State: 18 (9 offense, 8 defense, 1 specialist)

### Position Starters (Offense and Defense):

Florida: 19 (10 offense, 9 defense)
Michigan State: 19 (10 offense, 9 defense)
Utah State: 18 (9 offense, 9 defense)
Kansas: 17 (8 offense, 9 defense)
Michigan: 17 (8 offense, 9 defense)
Mississippi State: 17 (9 offense, 8 defense)
North Texas: 17 (9 offense, 8 defense)
UAB: 17 (10 offense, 7 defense)
Arizona: 16 (7 offense, 9 defense)
Boise State: 16 (6 offense, 10 defense)
Ball State: 16 (9 offense, 7 defense)
KENTUCKY: 16 (7 OFFENSE, 9 DEFENSE)

### Offense

Florida: 10 Michigan State: 10 UAB: 10 Ball State: 9 Baylor: 9

Northern Illinois: 9 Mississippi State: 9 Missouri: 9 North Texas: 9

### **CATS IN THE PROS**



### CATS IN THE NFL

A total of nine former Kentucky Wildcats are currently on National Football League rosters, with two additional players in the CFL. Here is the list, along with their years at UK:

### **Arizona Cardinals**

#98 Corey Peters, DT (2006-09)

### **Baltimore Ravens**

#90 Za'Darius Smith, OLB (2013-14)

### **Chicago Bears**

#59 Danny Trevathan, LB (2008-11)

### **Green Bay Packers**

#18 Randall Cobb, WR (2008-10)

### **New Orleans Saints**

#75 Larry Warford, G (2009-12)

### **New York Jets**

#54 Avery Williamson, LB (2010-13)

### **Pittsburgh Steelers**

#48 Bud Dupree, OLB (2011-14) #41 Farrington Huguenin, LB (2012-15)

### **Tennessee Titans**

#59 Wesley Woodyard, LB (2004-07)

# \*\*\*\* NFL

### CATS IN THE CFL

Cory "C.J." Johnson, DT (2014-15)

Winnipeg Blue Bombers

### Micah Johnson, LB (2006-09)

Calgary Stampeders

Old Dominion: 9 Purdue: 9 Utah State: 9 Wisconsin: 9 Fresno State: 8 Kansas: 8 KENTUCKY: 8 Maryland: 8 Michigan: 8 South Carolina: 8 Syracuse: 8 Wake Forest: 8 Defense
Boise State: 10
Akron: 9
Arizona: 9
Baylor: 9
Boston College: 9
Florida: 9
Kansas: 9
KENTUCKY: 9
Michigan: 9
Michigan: 9
Utah State: 9
Utah State: 9



### **BRING THE WHOLE CREW**

- The UK defense will have arguably its most experienced and deepest unit yet since coach Mark Stoops took over, returning 14 of its top 19 tackles from 2017, including five of the top six. Led by senior safeties Mike Edwards and Darius West, the returning Cats totaled 573 tackles, 40.5 tackles for loss and 19.5 sacks a year ago. Edwards (97.0/4.0/1.0) and West (86.0/4.0 TFL) give the defense consistent playmaking and a presence at the back end of the unit.
- In addition to those two, All-SEC linebacker Josh Allen opted against entering the National Football League Draft early and is back, bringing his 65 total tackles, 9.5 tackles for loss and 7.0 sacks with him. Add senior linebacker Jordan Jones (64 tackles, 7.5 TFL, 2.0 sacks) and you've got an intimidating linebacker corps.
- Returnees who started at least one game in 2017 (total tackles):

S Mike Edwards (97)

S Darius West (86)

LB Josh Allen (65)

LB Jordan Jones (64)

CB Derrick Baity Jr. (49) CB/S Lonnie Johnson Jr. (41)

CB Chris Westry (34)

DL Adrian Middleton (25)

DL Calvin Taylor (22)

CB Jordan Griffin (22)

DB Davonte Robinson (19)

DL T.J. Carter (18)

LB Josh Paschal (17)

DL Quinton Bohanna (14)

### **EARNED NOT GIVEN**

A trio of Wildcats earned the ultimate sign of respect from the coaching staff, being rewarded with full scholarships after arriving in Lexington as walk-ons. Senior wide receiver David Bouvier, senior kicker Miles Butler and junior running back Zach Johnson all were placed on scholarship in a team meeting during training camp, sending teammates into a frenzy of happiness.

- Bouvier (Lexington, Ky.) is a local product who has shown an aptitude for special teams and caught a nine-yard pass in the 2016 TaxSlayerBowl. The 5-foot-9, 168-pounder is a three-time member of the SEC Academic Honor Roll and three-time Dean's List honoree.
- Butler (Paducah, Ky.) has the most playing experience of the three, having handled punt duties during the Vanderbilt game last season, when he averaged 38.7 yards on three kicks, with all three punts being placed within the 20-yard line. In 2015, he made all four of his field goal attempts and 11 of 12 PATs. His career long field goal is 46 yards.

The 5-foot-9, 165-pounder has been named to the Dean's List for seven semesters and earned SEC Academic Honor Roll for 2015-17.

• Johnson (Cincinnati, Ohio) is in his third season with the program after opting to walk on out of Colerain High School. The 5-foot-10, 185-pound back saw action in eight games last season on special teams and returned a pair of kickoffs for 35 yards.

### HERE, THERE, EVERYWHERE

- While most college football programs recruit regionally, Kentucky has expanded its reach as far west as Colorado, east to New Jersey, north to Michigan and south to Florida. Furthermore, the Cats have a second punter/ kicker in as many years from Australia, tapping into the ranks of young men who have a history with Australian rules football.
- The Cats' geographic roster breaks down in 17 different states and Australia: Ohio (28), Kentucky (27), Florida (19), Georgia (11), Maryland (3), Oklahoma (3), Tennessee (3), Alabama (3), Louisiana (2), Michigan (2), Colorado (1), Indiana (1), Mississippi (1), New Jersey (1), North Carolina (1), Virginia (1), South Carolina (1) and Australia (1).

### WHAT'S IN A NAME?

- UK's uniform preparers have a little extra work to do this season and a little less space with which to do it. The Cats have 10 players whose names have "Jr." in it, two that are hyphenated and three that could stump even the top finishers in the National Spelling Bee.
- The 10 players who are a "Jr." include: Derrick Baity Jr., Lynn Bowden Jr., Allen Dailey Jr., Christopher Rodriguez Jr., Cedrick Dort Jr., Lonnie Johnson Jr., E.J. Price (Edward Junior), Benny Snell Jr., Calvin Taylor Jr., and Clevan Thomas Jr.
- The Cats also have Abule Abadi-Fitzgerald, who has 16 characters in his last name, as well as George Asafo-Adjei and three Berezowitz brothers (Brayden, Bryan and Zac).

### **CATS TIE/IMPROVE WIN TOTAL**

UK is one of only two schools in the nation (New Mexico State is the other) that has tied or improved its win total in each of the last five seasons:

- 2012: two wins
- 2013: two wins (first season under Coach Mark Stoops)
- 2014: five wins
- 2015: five wins
- 2016: seven wins
- 2017: seven wins

### CATS ON NATIONAL AWARD WATCH LISTS

Five UK football players have earned a spot on a national award watch lists. They are: Josh Allen (Bednarik Award Watch List and Butkus Award Watch List); Lynn Bowden Jr.

(Paul Hornung Award Watch List); C.J. Conrad (2018 Allstate AFCA Good Works Team, Mackey Award Watch List, Wuerffel Trophy Watch List); Mike Edwards (Bednarik Award Watch List, Thorpe Award Watch List, Bronko Nagurski Trophy Watch List; Benny Snell Jr. (Doak Walker Award Watch List, Maxwell Award Watch List, Walter Camp Player of the Year Watch List).


- Allen, the 2017 Butkus Award semifinalist, totaled 65 tackles (fourth on the team) in helping lead UK to its second-straight bowl appearance. He also had a team-high 9.5 tackles for loss, 7.0 sacks, a team-high four quarterback hurries, three pass breakups, two forced fumbles and one interception. Allen was named second-team All-SEC by the Associated Press last season and was a thirdteam All-SEC choice by Phil Steele.
- Snell Jr., led the SEC in rushing touchdowns (19) and ranking third in total rushing yardage (1,333) and rushing yards per game (102.5) last season. His 1,333 rushing yards set a school record for most rushing yards by a sophomore. He also became the first player in school history to record 1,000 yards in consecutive seasons.
- Snell, who already ranks eighth on the UK career rushing list (2,424 yards), is only the third player in SEC history to have at least 2,424 yards and at least 31 career rushing touchdowns before his junior season, joining Georgia's Herschel Walker and LSU's Leonard Fournette. He also holds the school records for total rushing touchdowns (32), most rushing touchdowns in a season (19) and most points in a season (116). In just 26 career games, Snell has climbed up to No. 7 on UK's career scoring list.
- Bowden Jr., is a versatile performer who has returned kickoffs, played wide receiver and served in the feature-back role in the Wildcat formation. As a freshman, he caught 17 passes for 210 yards, averaging 12.4 yards per reception. He also rushed 12 times for 37 yards while completing 3 of 4 passes for 92 yards in the Wildcat formation. As UK's primary kickoff returner, he set the school records for kickoff returns in a season (37) and in a game (7 vs. Louisville) as well as kickoff return yards in a season (869). His 23.5 kick return average ranked seventh in the SEC and his 85.8 all-purpose vards per game were the second highest among all SEC freshmen. Bowden, who was named to the Coaches' All-SEC Freshman Team, earned SEC Freshman of the Week following the Missouri game when he totaled 128 all-purpose yards in the win over the Tigers. He had a careerhigh 192 all-purpose yards in the win at Vanderbilt, including a 93-yard kickoff return that was UK's longest runback since 2009.
- Despite suffering a season-ending foot injury in the Georgia game on Nov. 18, Conrad ended the season ranking second on the team with











286 receiving yards on 16 catches to go along with a team-high four touchdowns. His 17.9 yards per catch average ranked second on the team. In the first two games of the 2017 season, he had a receiving TD, becoming the first UK tight end with a receiving touchdown in consecutive games since Jacob Tamme on Nov. 24 and Dec. 31, 2007. In his three-year career, Conrad has totaled 697 receiving yards with nine scores.

 Edwards led Kentucky and ranked 10th in the SEC in tackles per game with 7.5. He also had a team-high four interceptions to go along with a team-high seven pass breakups. Edwards is just the fourth player in school history to lead the team in both interceptions and tackles in the same season, joining Darryl Bishop in 1972, Quentus Cumby in 2002 and Danny Trevathan in 2011. After charting a seasonhigh 11 tackles vs. Ole Miss, Edwards now has nine games with double-digit tackles.

# UK ADEPT AT HOLDING THIRD-QUARTER

- Kentucky has won 38 of its past 40 games when staked to a lead at the end of the third quarter, dating back to a 2008 loss vs. South Carolina.
- UK is 21-2 in the Mark Stoops era when holding a third-quarter lead. The only losses were in 2016 vs. Georgia and 2017 vs. Florida.

### **ACADEMIC SUCCESS**

- Kentucky currently has two players on its roster who have already earned their undergraduate degrees in David Bouvier and Adrian Middleton.
- Twelve Wildcats (George Asafo-Adjei, Dorian Baker, Blake Best, Miles Butler, C.J. Conrad, Tymere Dubose, Mike Edwards, Lonnie Johnson, Bunchy Stallings, Calvin Taylor, Darius West and Tristan Yeomans) are all

- expected to graduate in December with their undergraduate degrees
- Last season, Kentucky had 20 total graduates, including three who earned a master's degree (Dylan Greenberg, Jacob Hyde, Austin MacGinnis).
- Last season, UK had 27 players on the 2017 SEC Fall Academic Honor Roll.
- Several players have strong cume GPAs over their academic careers, including Miles Butler (4.0), Brayden Berezowitz (4.0), Bryan Berezowitz (4.0), Luke Fortner (3.965), Brett Slusher (3.881), Donald Smith (3.690) and David Bouvier (3.564).



# THREE WILDCATS DO SERVICE WORK IN ETHIOPIA

- In May of 2018, three Wildcats, offensive tackle George Asafo-Adjei, offensive guard Bunchy Stallings and long snapper Tristan Yeomans, were chosen by the athletic department to participate in a service/educational trip to the Ethiopia. During the week-long trip, they interacted with residents of impoverished communities, visited and helped paint a preschool, constructed wooden shoe-shining boxes, delivered blankets to widows.
- UK has taken football student-athletes to Ethiopia on a service trip since 2011. Due to the state department's travel ban to Ethiopia in 2017, the Cats visited the Dominican Republic.

- 2011: Stuart Hines, Danny Trevathan
- 2012: Mikie Benton, Matt Smith, Larry Warford
- 2013: Kevin Mitchell, Jonathan George, Avery Williamson
- 2014: Alvin "Bud" Dupree, Landon Foster, Braylon Heard
- 2015: Austin MacGinnis, Marcus McWilson, Alex Montgomery
- 2016: Greg Hart, De'Niro Laster, Courtney Love
- \*2017: Jordan Bonner, C.J. Conrad, Denzil Ware (Dominican Republic)
- 2018: George Asafo-Adjei, Bunchy Stallings, Tristan Yeomans

# ELEVEN-YEAR OLD LUKE KLAUSING SIGNS WITH UK FOOTBALL

- Head coach Mark Stoops announced the signing of 11-year-old wide receiver Luke Klausing of St. Agnes Catholic School in Louisville, Kentucky to a national letter of intent on Aug. 1.
- Klausing was named the newest member the Kentucky football team during an inspirational Team IMPACT Signing Day celebration at Kroger Field. The event was sponsored by Vertex Pharmaceuticals.
- Klausing is one of 30,000 patients in the United States living courageously with cystic fibrosis (CF), a disease predominantly diagnosed in children by the age of 2. He was diagnosed at five days old. By sponsoring Signing Days of children with CF, Vertex Pharmaceuticals helps spread awareness for the disease—and the life-long, positive effects Team IMPACT has on these children.
- Team IMPACT is a national nonprofit that connects children facing serious and chronic illnesses with local college athletic teams, forming lifelong bonds and life-changing outcomes. Through the support of Vertex Pharmaceuticals, children who have CF, like Luke sign with local college athletic teams and become an official member of the team to support the child's physical, social and emotional needs. By being a part of the Kentucky Football program, Luke will attend Wildcats practices, games, team dinners, events and more.
- His bio is located in the Player Bio section of the game notes.

### **COACHING CHANGES**

- Dean Hood switched responsibilities from outside linebackers to defensive backs. He remains the special teams coordinator.
- Michael Smith, a 25-year coaching veteran, was hired as wide receivers coach, replacing Lamar Thomas. Smith had spent much of his career at Kansas State before the past five years at Arkansas as the receivers coach.
- Brad White, who spent the past six seasons as an assistant coach with the NFL's Indianapolis





Colts, is the new outside linebackers coach. White spent time on the Wake Forest, Murray State and Air Force staffs before moving to the NFL.

### **MID-YEAR ENROLLEES**

 Kentucky welcomed six mid-year enrollees to the program in January of 2018. Two are junior college transfers, one is a sophomore and three are true freshmen:

### Max Duffy, Punter

6-1, 194, So.-TR.

Perth, Australia (Curtin/Kent Street)

### Stanley Garner, Cornerback

6-2, 180, Fr.-HS

Parkway, Fla. (Dillard)

Tyler Markray, Running Back

5-10, 214, Fr.-HS

West Bloomfield, Mich.

(Walled Lake Central)

DeAndre Square, Linebacker

6-1, 205, Fr.-HS

Detroit, Mich. (Cass Tech)

Domonique Williams, Cornerback

5-10, 184, Jr.-JC

Knoxville, Tenn. Highland CC/Fulton)

### Terry Wilson, Quarterback

6-3, 205, So.-JC

Oklahoma City, Okla.

(Garden City CC/Oregon/Del City)

### **KENTUCKY'S YOUNGSTOWN BOYS**

 As a neighbor of Pittsburgh, a.k.a. Steel City USA, Youngstown, Ohio has a reputation as a blue collar community defined by hard work and relationships forged over generations that are stronger than steel. Kentucky's football program is, in many ways, defined by that bond as it creates a southern alumni club from Youngstown, the hometown of head coach Mark Stoops and several other key members of the program. Below is a list of staffers and players from Youngstown, Ohio:

Mark Stoops - Head Coach (Cardinal Mooney)

**Vince Marrow** - Recruiting Coord./Tight Ends (Cardinal Mooney)

Steve Clinkscale - Defensive Backs (Chaney)

**Frank Buffano -** Director of Operations (Cardinal Mooney)

**Lynn Bowden Jr.** - Wide Receiver (Warren Harding)

Jordan Jones - Linebacker (Cardinal Mooney)

**Tymere Dubose** - Defensive Tackle (Youngstown Christian)

### **DID YOU KNOW?**

- This is the 128th season of intercollegiate football for Kentucky.
- Kentucky is in its sixth season under head coach Mark Stoops, who has energized the UK fan base with record-setting recruiting

- classes, facility upgrades and an influx in talent.
- A picture of longevity, UK Equipment Manager Tom Kalinowski is in his 41st season in that role. A group of former players, staff members and current UK coaches pitched in during the summer of 2017 to surprise him with a new Ford Escape.
- The Kentucky cheerleaders have won an unprecedented 23 national cheerleading championships, including 19 of the last 23, at the annual Universal Cheerleaders Association championships.
- Kentucky is one of only 10 schools that have won an NCAA men's basketball championship while also having a claim on a national championship in football.
- UK is one of only seven universities in the U.S. that have programs in agriculture, engineering, law, medicine and pharmacy on a single campus.









### COUCH NAMED TO COLLEGE FOOTBALL HOF BALLOT

Former Kentucky quarterback Tim Couch has been named to the 2019 ballot for induction into the College Football Hall of Fame, the National Football Foundation (NFF) & College Hall of Fame announced. Couch is one of 76 players and six coaches from the Football Bowl Subdivision and 100 players and 32 coaches from the divisional ranks.

- A storied name of the Kentucky program, Couch, was the team's quarterback from 1996-98. After giving up his senior season of eligibility, he was drafted as the No. 1 pick by Cleveland in the 1999 NFL Draft. In 1998, the junior quarterback was named a first-team All-American and consensus Southeastern Conference Player of the Year. Couch completed 400 of 553 passes for 4,275 yards and 36 touchdowns and led the nation in pass completions while ranked second in completion percentage, passing yardage and touchdown passes, and fourth in total offense. After guiding the Wildcats to the Outback Bowl, UK's first New Year's Day bowl appearance in 47 years, Couch finished fourth in Heisman Trophy balloting. He was also a finalist for the Davey O'Brien National Quarterback Award as a junior and sophomore. His breakout sophomore campaign featured 363 of 547 passes completed for 3,884 yards and 37 touchdowns while leading the nation in pass attempts, completions, yardage, and completion percentage. Also during his sophomore year, Couch earned second-team All-SEC honors and finished ninth in Heisman voting. He played in seven games as a true freshman, with two starts. Career wise, Couch completed 795 passes on 1,184 attempts for 8,435 yards and 74 touchdowns. The legend ended his career with seven NCAA records, 14 SEC records, and 26 school records.
- The announcement of the 2019 Class will be made Monday, Jan. 7, 2019, in Santa Clara, Calif. The city is serving as the host for the CFP National Championship, which will be played later that day at Levi's Stadium.



### **TAMME ELECTED TO UK ATHLETICS HOF**

The University of Kentucky Athletics Hall of Fame Class of 2018 was announced, with Russ Cochran (men's golf), Anthony Davis (men's basketball), Victoria Dunlap (women's basketball), Dennis Emery (men's tennis coach), Eric Quigley (men's tennis) and Jacob Tamme (football) set to be inducted during Hall of Fame Weekend, Sept. 21-22, in conjunction with the football home game vs. Mississippi State.

### JACOB TAMME, Football (2004-07)

Consensus first-team All-SEC as a junior and senior ... Career totals featured 133 catches for 1,417 yards, most ever by a UK tight end, along with 11 TD receptions ... Helped UK to Music City Bowl wins in 2006 and '07 ... Outstanding senior season featured 56 catches for 619 yards and six TDs, earning fourth-team All-America honors ... Won a National Scholar-Athlete Award from the National Football Foundation ... First-team Academic All-America ... SEC Scholar-Athlete of the Year in football ... Named to the National Good Works Team for community service ... Received Bobby Bowden Award as FCA National Player of the Year ... Played nine NFL seasons with Indianapolis, Denver and Atlanta.



# **KROGER FIELD**

On game day, Kroger Field often becomes the third-largest city in Kentucky.



- Since its opening in 1973, Kentucky has played 293 games within the friendly confines of newly-named Kroger Field. UK has a 157-132-4 record (.543), 21-16 under Mark Stoops.
- UK announced its first sellout since 2015 when 62,945 fans attended the Florida game on Sept. 23, 2017.
- Since the 1999 expansion, UK has averaged 62,382 fans per game and ranked in the nation's top 30 teams in attendance in 14 of the last 16 season. Both the single game and season attendance record has been broken in recent years.
- The playing surface is named C.M. Newton Grounds at Kroger Field in honor of the former UK Director of Athletics.

### **KROGER FIELD**

Commonwealth Stadium was renamed to Kroger Field in May of 2017. The agreement-which is between Kroger and JMI Sports, UK's multimedia rights partner-- begins at approximately \$1.85 million annually with a term of up to 12 years. With the partnership, Kroger becomes the Official Fuel Partner of the University of Kentucky and the Official Grocery Partner of Move-In at UK while also providing additional engagement opportunities with UK students. Per the agreement, Kroger is also the Official Nutrition and

Pharmacy Partner of UK Athletics. Kroger Field was transformed into a state-ofthe-art facility after a \$126-million reinvention which was completed prior to the 2015 season. The project was handled by HNTB. The outside of the stadium underwent a dramatic external facelift, receiving a modern look, but one that remained uniquely Kentucky. Inside, the capacity of Kroger Field was reduced over the course of the two-year project to approximately 61,000, but the value of all remaining seats were increased, from the top of the upper deck to front-row seats at midfield. Concourses were revamped and widened throughout the stadium with improved concessions, restrooms and security. Players and coaches reaped the benefits of the new Kroger Field as well, as home-team facilities were built, and a multi-purpose recruiting room hosts future Wildcats on their on-campus visits.

### **FACTS AND FIGURES**

<u>Seating Capacity:</u> 61,000, including the Commonwealth Suites. New bench-back seating has been installed in the South upper level of Kroger Field.

<u>Playing Field:</u> UK switched from natural grass to synthetic turf for the 2015 season. Other SEC schools with a turf surface are: Arkansas, Mississippi State, Missouri and Vanderbilt.

<u>Video Boards:</u> Video boards by Daktronics measuring at 39 by 79 feet, each, bring a total of 6,162 square feet of video capability. The video boards put UK among the nation's leaders in video square footage. The interior seating bowl also has LED ribbon boards.

<u>Sound System:</u> Sportsound system delivers pounding bass energy, smooth mid- and high-range frequencies, and high-impact entertainment. Components of the sound system include a main speaker cluster behind the end zone, under-balcony speakers and concourse speakers.

### **GAME DAY EXPERIENCES**

The "Cat Walk" on Talbott Todd Way: With the unveiling of the new \$45 million Kentucky Football Training Facility in August of 2016, the headquarters of the program moved next door to Kroger Field. That means the Cat Walk presented by Chevy will still begin outside Gate 1 two hours and 15 minutes prior to kickoff, but the team roceeds past Gate 1 and between Kroger Field and Nutter Field House which has been dedicated to former Wildcat Talbott Todd (1963-65). Todd, who passed away from ALS in August of 2017, was an avid supporter of the program. From Talbott Todd Way the team will walk to the locker room in the Joe Craft Kentucky Football Training Facility.

Pregame concerts: The Kentucky Football Pregame Concert Series has returned for the 2018 season. Concerts will begin on the stage outside Gate 12 immediately following the Cat Walk and last until 30 minutes prior to kickoff. The Cat Walk takes place two hours and 15 minutes prior to kickoff.

<u>Coca Cola Fan Zone</u>: Fans of all ages, but especially the younger Wildcats, will enjoy playing at the Fan Zone located in Nutter Field House. It will have inflatable games, free posters, face tattoos and more, available two hours before kickoff.

# TOP ATTENDANCES FOR KROGER FIELD

- 1. 63,407 Auburn, 2015
- 2. 63,380 EKU, 2015
- 3. 63,040 Florida, 2015
- 4. 62,965 Florida, 2017
- 5. 62,933 UL Lafayette, 2015







### WHEN WAS THE LAST TIME ...

### **KENTUCKY**

Scored 40 points: 44 vs. Vanderbilt, Nov. 11, 2017

Scored 50 points: 62 vs. New Mexico State, Sept. 17, 2016

Scored 60 points: 62 vs. New Mexico State, Sept. 17, 2016

Scored 70 points: 77 vs. Texas El-Paso, Sept. 7, 2002

Scored 80 points: 83 vs. North Dakota, Nov. 18, 1950

Shut Out an Opponent: vs. Miami (42-0), Sept. 5, 2009

SHUT OUT AN OPPONENT IN THE 2ND HALF: VS. CENTRAL MICHIGAN, SEPT. 1, 2018

Scored on first series: TD, vs. Northwestern, Dec. 29, 2017

Scored on first play from scrimmage of game: at Louisville, Nov. 26, 2016

Scored a TD on first series: vs. Northwestern, Dec. 29, 2017

HAD 25 FIRST DOWNS: 27 VS. CENTRAL MICHIGAN, SEPT. 1, 2018

Had 30 First Downs: 30 vs. Mississippi State, Oct. 25, 2015 HAD 250 YARDS RUSHING: 299 VS. CENTRAL MICHIGAN, SEPT. 1, 2018

Had 300 yards rushing: 443 vs. Tennessee, Nov. 13, 2016

Had 400 yards rushing: 443 vs. Tennessee, Nov. 13, 2016

Had below 50 yards rushing: 48 vs. Florida, Sept. 28, 2013

Had 300 yards passing: 352 at Louisville, Nov. 26, 2016 Had 400 yards passing: 401 vs. Mississippi State, Oct. 25, 2014

Had below 50 yards passing: 49 vs. Vanderbilt, Oct. 8, 2016

Had 300 yards rushing and passing: (381/311) vs. New Mexico State, Sept. 17, 2016

Had 500 yards total offense: 581 at Louisville, Nov. 26, 2016

Had 600 yards total offense: 635 vs. Tennessee, Nov. 13, 2016

Had below 200 yards total offense: 161 at Alabama, Oct. 1, 2016

Held opp. below 100 yards rushing: 60 vs. Vanderbilt, Nov. 11, 2017

Held opp. below 50 yards rushing: 13 vs Eastern Michigan, Sept. 30, 2017

Held opp. below 100 yards passing: 27 vs. Austin Peay, Nov. 19, 2016

Held opp. below 50 yards passing: 27 vs. Austin Peay, Nov. 19, 2016

Held opponent below 200 yards total offense: 139 vs. Vanderbilt, Sept. 27, 2014

Held opp. below 100 yards total offense: 91 vs. Vanderbilt, Nov. 16, 1996

Recorded a safety: at Mississippi State, Nov. 24, 2013

Recorded zero penalties: vs. Auburn, Oct. 17, 2009

Had a player with 30 rush attempts: 32 by Benny Snell at South Carolina, Sept. 16, 2017

HAD A PLAYER RUSH FOR 100 YARDS: BENNY SNELL (125) AND A.J. ROSE (104) VS. VS. CENTRAL MICHIGAN, SEPT. 1, 2018

HAD 2 PLAYERS RUSH FOR 100 YARDS: BENNY SNELL (125) AND A.J. ROSE (104) VS. CENTRAL MICHIGAN, SEPT. 1, 2018

Had 2 players rush for 175 yards or more: Benny Snell (192) and Boom Williams (182) vs. Missouri, Oct. 29, 2016

Had a player rush for 100 yards in consecutive games: Benny Snell (twice in 2017)

Had a player rush for 100 yards in four consecutive games: Derrick Locke, 2010

Had a true freshman rush for 100 yards: 152 by Benny Snell vs. Austin Peay, Nov. 19, 2016 Had a player rush for 200 yards: 211, Benny Snell vs. Louisville, Nov. 25, 2017

Had 4 players with 50+ yards rushing in the same game: 5 vs. Tennessee, Nov. 12, 2016

Had a player with 3 rushing touchdowns: 3 by Benny Snell vs. Vanderbilt, Nov. 11, 2017 Had a player with 4 rushing touchdowns: 4 by Benny Snell vs. NM State, Sept. 17, 2016

Had a player with 50 pass attempts: 60 by Maxwell Smith, vs. WKU, Sept. 15, 2012

Had a player with 60 pass attempts: 60 by Maxwell Smith, vs. WKU, Sept. 15, 2012

Had a player with 30 pass completions: 37 by Maxwell Smith, vs. WKU, Sept. 15, 2012

Had a player with 300 passing yards: 338 by Stephen Johnson at Louisville, Nov. 26, 2016

Had 2 players pass for 100 yards: Maxwell Smith (109), Jalen Whitlow (105)

vs. Louisville, Sept. 14, 2013

Had a player with 3 or more touchdowns passes: 3 by Stephen Johnson vs. Florida, Sept. <u>23, 2</u>017

Had a player with 2 passing touchdowns and 2 rushing touchdowns: Patrick Towles, vs. Mississippi State, Oct. 25, 2014

Had a player with 10 pass receptions: 10 by Ryan Timmons vs. Ohio, Sept. 6, 2014 Had a player with 100 yards receiving: 111 by Garrett Johnson, vs. Missouri, Oct. 7, 2017 Had a player with consecutive 100-yard receiving games: Jeff Badet, 2 (10/22-10/29/16) Had 2 players with 100 yards receiving: 116 by Matt Roark and 102 by La'Rod King, vs. Ole Miss, Nov. 5, 2011

Had a player with 3 touchdown receptions: 3 by C.J. Conrad vs. New Mexico State,

Had a player with 100 rushing and 100 receiving yards in the same game: Rafael Little (132 rushing, 114 receiving) vs. Vanderbilt, Nov. 11, 2006

Had a 100-yard rusher and a 100-yard receiver in the same game: Benny Snell (117 rush), Garrett Johnson (111 receiving), vs. Missouri, Oct. 7, 2017

Had a player score a TD by rushing and receiving in the same game: Boom Williams vs. Missouri, Oct. 29, 2016

Had a player throw a TD pass and score a rushing and receiving TD in the same game: Randall Cobb vs. Auburn, Oct. 9, 2010

Had a player throw at least two TD passes and score a rushing TD in consecutive games:

Patrick Towles in 2015

Had a player throw a TD pass, score a receiving TD and score on a punt return for a TD in the same game: Randall Cobb vs. WKU, Sept. 11, 2010

Had a player return a kickoff for a TD: Derrick Locke (100 yards) vs. Louisville, Sept. 19, 2009 Had a player return a punt for a TD: Charles Walker (65 yards) vs. New Mexico State, Sept. 17, 2016

Had a player return an interception for a TD: Marcus McWilson, 45 yards, vs. Mississippi State, Oct. 22, 2016

Had a player recover/return a fumble for a TD: Denzil Ware, at Southern Miss (20 yards), Sept. 2, 2017

Had two defensive TDs in the same game: Mike Douglas (fumble) and Fred Tiller (interception) vs. Louisville, Nov. 29, 2014

Had a player block a punt: Josh Paschal vs. Eastern Michigan, Sept. 30, 2017

Had a player block a field goal: Lonnie Johnson Jr. vs. Missouri, Oct. 7, 2017

Had a player block a PAT: Lonnie Johnson Jr. vs. E. Kentucky, Sept. 9, 2017

Had a player return a blocked FG for a TD: David Jones (57 yards) vs. Vanderbilt, Nov. 15, 2008

Had a player return a blocked punt for a TD: Andrew Hopewell (6 yards), vs. Arkansas, Nov. 1, 2006

Had a player score a TD on a fake field goal: Joe Mansour (25 yards), vs. Florida, Sept. 28, 2013

Had a field goal of 50 yards or more: Austin MacGinnis (53 yards) vs. Missouri, Oct. 7, 2017

Played an overtime game: vs. EKU, Oct. 3, 2015 - (W, 34-27)

Won an overtime game: vs. EKU, Oct. 3, 2015 - (W, 34-27)

Won a game on the last play of regulation as time expired: vs. Mississippi State, Oct. 22, 2016 (51-yard FG)

### OPPONENT

Scored 40 points: 44 by Louisville, Nov. 25, 2017

Scored 50 points: 52 by Tennessee, Oct. 31, 2015

Scored 10 or less points: 10 by South Carolina, Sept 24, 2016

Shut Out Kentucky: 0-40 by Vanderbilt, Nov. 3, 2012

Shut Out Kentucky in 2nd half: by Mississippi State, Oct. 21, 2017

Rushed for 300 yards: 333 by Northwestern, Dec. 29, 2017

Passed for 300 yards: 308 by Vanderbilt, Nov. 11, 2017

Had 500 yards of total offense: 562 by Louisville, Nov. 25, 2017

Recorded a safety: Louisville, Aug. 31, 2008 Blocked a Kentucky punt: Southern Miss, Sept. 3, 2016

Blocked a Kentucky field goal: Florida, Sept. 25, 2010

Blocked a Kentucky PAT: at Vanderbilt, Nov. 16, 2013

Had a player with 30 rush attempts: 32, Justin Jackson (Northwestern), Dec. 29, 2017 Had a player with 100 yards rushing: 157, Justin Jackson (Northwestern), Dec. 29, 2017 Had a player with 200 yards rushing: 252 by Anthony Dixon (MSU), Oct. 31, 2009 Had two players with 100 yards rushing: 157, Justin Jackson, 112, Jeremy Larkin

(Northwestern), Dec. 29, 2017

Had a player with 40 pass attempts: 43 by Kyle Shurmur (Vanderbilt, Nov. 11, 2017) Had a player with 25 pass completions: 30 by Kyle Shurmur (Vanderbilt, Nov. 11, 2017) Had a player with 300 yards passing: 308 by Kyle Shurmur (Vanderbilt, Nov. 11, 2017) Had two players with 100 yards passing: 183 by Aaron Murray and 189 by Hutson Mason (Georgia), Nov. 23, 2013

Had a player with 10 pass receptions: 10, Ryan Markush (EKU), Sept. 9, 2017 Had a player with 100 yards receiving: 129, Emanuel Hall (Missouri), Oct. 7, 2017 Had a player with 200 yards receiving: 216 by Demarcus Robinson (Florida), Sept. 13, 2014

Had two players with 100 yards receiving: 111, Korey Robertson and 103, Quez Watkins (Southern Miss), Sept. 2, 2017

Had a player return a kickoff for a TD: Evan Berry (UT), 100 yards, Oct. 31, 2015 Had a player return a punt for a TD: Cameron Sutton (UT), 84 yards, Oct. 31, 2015 Had a player return a blocked FG for a TD: Neiko Thorpe (69 yards) vs. Auburn, Oct. 17, 2009 Had a player return a blocked punt for a TD: Chris Rainey (23 yards) vs. Florida, Sept. 26, 2009

Had a player return an interception for a TD: Kyle Queiro (Northwestern), 26 yards, Dec. 29, 2017

HAD A PLAYER RETURN A FUMBLE FOR A TD: DEVONNI REED (CENTRAL MICHIGAN), 20 YARDS, SEPT. 1, 2018

### 2018 **RECAPS**

### KENTUCKY 35, CENTRAL MICHIGAN 20

### SEPT. 1. 2018 • LEXINGTON, KY KROGER FIELD (49.138)



Looking ripe for an upset because it kept coughing up the football, Kentucky eventually tightened its grip on it as well as Central Michigan.

The Wildcats' depth on both sides of the ball also helped them avoid a potential disaster.

A.J. Rose and Benny Snell, Jr. each rushed for two touchdowns, Gunnar Hoak came off the bench to throw the go-ahead TD pass and Kentucky overcame four first-half turnovers to beat Central Michigan 35-20 in its season opener.

For a while the upset-minded Chippewas seemed poised to make the Wildcats their third Power Five victim in as many

seasons by building a 17-7, second-quarter lead and scoring all their points off two interceptions and two fumbles. Kentucky rallied with two TDs over the final four minutes of the half, including Hoak's 24-yard scoring pass to David Bouvier for a 21-20 edge with 14 seconds remaining.

Kentucky shut out CMU from there, limiting the Mid-American Conference team to 97 second-half yards while outgaining them 427-255 overall to improve to 7-0 in the series.

The Wildcats' offense in particular used strength in numbers to overcome those self-inflicted setbacks.

Snell had TD runs of 52 and 11 yards to finish with 125 yards rushing on 20 attempts. Rose, a sophomore, rushed for TDs of 55 and 4 yards on the way to 104 on eight carries and his first career 100-yard game as Kentucky dominated the ground game 299-118.

Hoak meanwhile demonstrated why it's good to have an able backup with a gutsy bailout after starter Terry Wilson left the game with a shoulder injury sustained while throwing his second interception. The sophomore led Kentucky 71 yards in 41 seconds and hit Bouvier down the middle for his first career TD that shifted momentum for good.

Stoops sidestepped a question about using both QBs next week at Florida but stressed the importance of having them ready after seeing it pay off when Kentucky needed it.

### SCORING SUMMARY

Central Michigan	3	17	U	U	-	20
Kentucky	7	14	7	7	-	35

03:16 CMU - ARMSTRONG, M. 26 yd field goal, 7-41 2:57 3 - 0 1st

01:20 UK - Asim Rose 55 yd run (Miles Butler kick), 4-76 1:49 3 - 7

05:51 CMU - GWILLY, K. 4 yd run (ARMSTRONG, M. kick), 14-80 7:03 10 - 7 05:33 CMU - REED, Devonni 20 yd fumble rec (ARMSTRONG, M. kick) 17 - 7

04:00 UK - Benny Snell 52 yd run (Miles Butler kick), 6-76 1:24 17 - 14 01:01 CMU - ARMSTRONG, M. 22 yd field goal, 4-6 0:28 20 - 14

00:14 UK - David Bouvier 24 yd pass from Gunnar Hoak (Miles Butler kick), 6-71 0:41 20 - 21

04:01 UK - Benny Snell 11 yd run (Miles Butler kick), 3-40 1:16 20 - 28

14:53 UK - Asim Rose 4 yd run (Miles Butler kick), 6-58 2:10 20 - 35

TEAM STATISTICS	CMU	UK
First Downs	11	27
Rush Att./Net Rush	39/118	43/299
Passing C/A/I	17/27/0	15/27/2
Offensive Plays	66	70
Total Offense	255	427
Fumbles/Lost	1/0	5/2
Penalties/Yards	12/106	3/40
Punts/Average	9/46.7	4/50.0
Third-Down Conv.	6 of 18	7 of 13
Time of Possession	31:52	28:08

### INDIVIDUAL STATISTICS

### RUSHING (ATT.-YD.-TD)

CMU - Poljan 16-47, Ward 11-36, Gwilly 10-26-1

UK - Snell 20-125-2, Rose 8-104-2

### PASSING (COMP-ATT-INT-YARDS-TD)

CMU - 17-27-0-137-0

UK - Wilson 11-18-2-78-0. Hoak 4-9-0-50-1

### RECEIVING (REC-YARDS-TD)

CMU - Cole 4-51, Childress 2-23, Gwilly 2-16, Sabbagh 2-11, Raimann 2-11, Cossou 2-10

UK - Bowden 5-17, Bouvier 3-48, Conrad 3-9

### **TACKLES**

CMU - Reed 14. Apsev 7 UK - Daniel 11, Allen 10







### **2018 GAME-BY-GAME STARTERS**

### **OFFENSIVE STARTERS**

	TE/WR	LT	LG	С	RG	RT	WR	WR/TE	WR	RB	QB
vs. Central Mich.	Conrad	Watkins	Stenberg	Jackson	Stallings	Asafo-Adjei	Baker	Bowden	Richardson	Snell	Wilson
at Florida											
vs. Murray State											
vs. Miss. State											
vs. South Carolina											
at Texas A&M											
vs. Vanderbilt											
at Missouri											
vs. Georgia											
at Tennessee											
vs. Middle Tenn.											
at Louisville											

### **DEFENSIVE STARTERS**

	DE	DE	NG/NICK	DT	SLB	WLB	MLB	СВ	SS	FS	СВ
vs. Central Mich.	Allen	Carter	Griffin	Middleton	Watson	J. Jones	Daniel	Baity	Edwards	West	L. Johnson
at Florida											
vs. Murray State											
vs. Miss. State											
vs. South Carolina											
at Texas A&M											
vs. Vanderbilt											
at Missouri											
vs. Georgia											
at Tennessee											
vs. Middle Tenn.											
at Louisville											

# 2018 **STATISTICS**

### **2018 GAME-BY-GAME STATISTICS**

Game	Score	First Downs	Time of Possession	Rushing (No-Yds-TD)	Passing (Cmp-Att-Int-Yds-TD)	Total Offense (Plays-Yds-TD)	3rd Down Conversions	Fumbles- Lost
KENTUCKY	35	27	28:08	43-299-4	15-27-2-128-1	70-427-5	7-of-13	5-2
vs. Central Michigan	20	11	31:52	39-118-1	17-27-0-137-0	66-255-1	6-of-18	1-0

**KENTUCKY** 

at Florida

KENTUCKY

vs. Murray State

KENTUCKY

vs. Mississippi State

**KENTUCKY** 

vs. South Carolina

**KENTUCKY** 

at Texas A&M

KENTUCKY

vs. Vanderbilt

**KENTUCKY** 

at Missouri

**KENTUCKY** 

vs. Georgia

KENTUCKY

at Tennessee

**KENTUCKY** 

vs. Middle Tennessee

KENTUCKY

at Louisville

### **GAME-BY GAME RUSHING**

(No-Yds-TD)	Hoak	King	Rose	Snell	Wilson	
vs. Central Michigan	0-0-0	6-32-0	8-104-2	20-125-2	9-38-0	
at Florida						
vs. Murray State						
vs. Mississippi State						
vs. South Carolina						
at Texas A&M						
vs. Vanderbilt						
at Missouri						
vs. Georgia						
at Tennessee						
vs. Middle Tennessee						
at Louisville						

### **GAME-BY GAME RECEIVING**

(Rec-Yds-TD)	Ali	Baker	Bouvier	Bowden	Conrad	Snell	Thomas
vs. Central Michigan	1-14-0	1-21-0	3-48-1	5-17-0	3-9-0	1-7-0	1-12-0
at Florida							
vs. Murray State							
vs. Mississippi State							
vs. South Carolina							
at Texas A&M							
vs. Vanderbilt							
at Missouri							
vs. Georgia							
at Tennessee							
vs. Middle Tennessee							
at Louisville							



## **2018 STATISTICS**



### **GAME-BY-GAME PASSING**

(Cmp-Att-Int-Yds-TD)	Hoak	Wilson
vs. Central Michigan	4-9-0-50-1	11-18-2-78-0
at Florida		
vs. Murray State		
vs. Mississippi State		
vs. South Carolina		
at Texas A&M		
vs. Vanderbilt		
at Missouri		
vs. Georgia		
at Tennessee		
vs. Middle Tennessee		
at Louisville		

### **GAME-BY-GAME PUNTING**

(No-Yds-Avg-LG-In20)	Duffy
vs. Central Michigan	4-200-50.0-54-2
at Florida	
vs. Murray State	
vs. Mississippi State	
vs. South Carolina	
at Texas A&M	
vs. Vanderbilt	
at Missouri	
vs. Georgia	
at Tennessee	
vs. Middle Tennessee	
at Louisville	

### **GAME-BY-GAME FIELD GOALS**

FG Made (Miss)	Butler
vs. Central Michigan	-
at Florida	
vs. Murray State	
vs. Mississippi State	
vs. South Carolina	
at Texas A&M	
vs. Vanderbilt	
at Missouri	
vs. Georgia	
at Tennessee	
vs. Middle Tennessee	
at Louisville	

### **GAME-BY GAME DEFENSIVE LINE** (Tackles-Tackles-For-Loss-Sacks)

Game	Allen	Bohanna	Carter	Ke. Daniel	Dubose	Hoskins	Looney	Middleton	Taylor	
vs. Central Mich.	10-3.0-1	2-0-0	2-0-0	1-0-0	3-1-1	3-0-0	3-0-0	1-0-0	3-0-0	
at Florida										
vs. Murray State										
vs. Miss. State										
vs. South Carolina										
at Texas A&M										
vs. Vanderbilt										
at Missouri										
vs. Georgia										
at Tennessee										
vs. Middle Tenn.										
at Louisville										

### **GAME-BY GAME LINEBACKERS** (Tackles-Tackles-For-Loss-Sacks-Pass Breakups)

Game	Ka. Daniel	Davis	Jones	Square	Watson	
vs. Central Mich.	11-0-0-0	1-0-0-0	8-1.5-1-0	3-0-0-0	6-0-0-1	
at Florida						
vs. Murray State						
vs. Miss. State						
vs. South Carolina						
at Texas A&M						
vs. Vanderbilt						
at Missouri						
vs. Georgia						
at Tennessee						
vs. Middle Tenn.						
at Louisville						

### GAME-BY GAME DEFENSIVE BACKS (Tackles-Pass Breakups-Int.)

Game	Baity	Corker	Edwards	L. Johnson	Z. Johnson	Robinson	West	Westry	
vs. Central Mich.	2-0-0	2-0-0	2-0-0	1-0-0	2-0-0	3-0-0	7-0-0	1-0-0	
at Florida									
vs. Murray State									
vs. Miss. State									
vs. South Carolina									
at Texas A&M									
vs. Vanderbilt									
at Missouri									
vs. Georgia									
at Tennessee									
vs. Middle Tenn.									
at Louisville									

### **2018 MISCELLANEOUS STATISTICS**

### **TURNOVERS**

		FORCED BY KENTUCKY					FORCED BY OPPONENT			
Opponent	Fum	Int	Tot	Margin	UK Pts Off	Fum	Int	Tot	Opp Pts Off	
vs. Central Michigan	0	0	0	-4	0	2	2	4	20	
at Florida										
vs. Murray State										
vs. Mississippi State										
vs. South Carolina										
at Texas A&M										
vs. Vanderbilt										
at Missouri										
vs. Georgia										
at Tennessee										
vs. Middle Tennessee										
at Louisville										
TOTALS	0	0	0	-4	0	2	2	4	20	

### **KENTUCKY BIG PLAYS**

			RUSHING				PAS	SING		SPEC	IAL TEAMS
Opponent	15+	20+	30+	40+	50+	20+	30+	40+	50+	Block	Return for TD
vs. Central Michigan	2	2	2	2	2	2	0	0	0	0	0
at Florida											
vs. Murray State											
vs. Mississippi State											
vs. South Carolina											
at Texas A&M											
vs. Vanderbilt											
at Missouri											
vs. Georgia											
at Tennessee											
vs. Middle Tennessee											
at Louisville											
TOTALS	2	2	2	2	2	2	0	0	0	0	0

### **OPPONENT BIG PLAYS**

			RUSHING				PAS	SING		SPEC	IAL TEAMS
Opponent	15+	20+	30+	40+	50+	20+	30+	40+	50+	Block	Return for TD
vs. Central Michigan	1	0	0	0	0	2	2	0	0	0	1
at Florida											
vs. Murray State											
vs. Mississippi State											
vs. South Carolina											
at Texas A&M											
vs. Vanderbilt											
at Missouri											
vs. Georgia											
at Tennessee											
vs. Middle Tennessee											
at Louisville											
TOTALS	1	0	0	0	0	2	2	0	0	0	1

### **DRIVE CHART STATISTICS**

Opponent	No.	Avg Plays	Avg Yds	Avg Time	For TD	Avg Plays	Avg Yds	Avg Time
	_		<u>_</u>					
vs. Central Michigan	15	4.6	28.4	1:52	5	5.0	64.2	1:28
at Florida								
vs. Murray State								
vs. Mississippi State								
vs. South Carolina								
at Texas A&M								
vs. Vanderbilt								
at Missouri								
vs. Georgia								
at Tennessee								
vs. Middle Tennessee								
at Louisville								





### **2018 EXPLOSIVE PLAYS**

**RUNS 15+** 

Rose, 55 yards\*

(1 rush for 55 yards, 55.0 avg., 1 TD)

Snell, 52 yards\*

(1 rush for 52 yards, 52.0 avg., 1 TD)

Total: 2 rush for 107 yards, 53.5 avg, 2 TD

**RECEIVING 20+** 

Bouvier, 24 yards\*

(1 rec. for 24 yards, 24.0 avg., 1 TD)

Baker, 21 yards

(1 rec. for 21 yards, 21.0 avg., 0 TD)

Total: 2 rec. for 45 yards, 22.5 avg., 1TD)

**KICK RETURNS 30+** 

n/a

(0 return for 0 yards, 0.0 avg.)

Total: 0 returns for 0 yards, 0.0 avg, 0 TD

**PUNT RETURNS 20+** 

Bouvier, 21 yards

(1 return for 21 yards, 21.0 avg.)

Total: 1 return for 21 yards, 21.0 avg.

**DEFENSIVE RETURNS 20+** 

n/a

(0 returns for 0 yards, 0.0 avg.)

Total: 5 plays for 173 yards, 34.6 avg.

\* denotes a touchdown scoring play

### OPPONENT BIG PLAYS

Total	:
Run (	1(

 Run (10+)
 1 for 17 yds

 Receiving (20+)
 2 for 68 yds

 Kick Returns (30+)
 0 for 0 yds

 Punt Returns (20+)
 0 for 0 yds

 Defensive Returns (20+)
 2 for 56 yds

TOTAL: 5 for 141 yards (28.2 avg.)

### UK LONG PLAYS (20+) BY THE NUMBERS

20+ Plays By Yards	No.	TD	
100+	0	0	
90-99	0	0	
80-89	0	0	
70-79	0	0	
60-69	0	0	
50-59	2	2	
40-49	0	0	
30-39	0	0	
20-29	3	3	
TOTAL	5	4	

20+ Plays By Type	No.	TD	
Rushing	2	2	
Passing	2	2	
Punt returns	1	0	
Kick returns (30+)	0	0	
Interceptions	0	0	
Fumble returns	0	0	
TOTAL	5	4	

### 2018 SCORING DRIVE ANALYSIS

### **GAME-BY-GAME SCORING DRIVES**

Game	Plays/Yards	Time (Poss.)	Qtr./Clock	Res.	Scoring Play
CMU	4/76	1:49	1/1:20	TD	Rose 55 yd rush
CMU	6/76	1:24	2/4:00	TD	Snell 52 yd rush
CMU	6/71	0:41	2/0:14	TD	Bouvier 24 yd pass from Hoak
CMU	3/40	1:16	3/4:01	TD	Snell 11 yd rush
CMII	6/50	2:10	A /1 A · E 2	TD	Paca And ruch

### **GAME OPENING DRIVES**

	KENTU	JCKY	ОРРО	NENT
Game	Res/Pts	Yds	Res/Pts	Yds
vs. Central Michigan	Punt/0	5	Punt/0	6
at Florida				
vs. Murray State				
vs. Mississippi State				
vs. South Carolina				
at Texas A&M				
vs. Vanderbilt				
at Missouri				
vs. Georgia				
at Tennessee				
vs. Middle Tennessee				
at Louisville				
Total/Avg	0/0	5/5.0	0/0	6/6.0

### **2ND HALF OPENING DRIVES**

	KENTL	JCKY	OPPONENT		
Game	Res/Pts	Yds	Res/Pts	Yds	
vs. Central Michigan	Punt/0	4	Punt/0	22	
at Florida					
vs. Murray State					
vs. Mississippi State					
vs. South Carolina					
at Texas A&M					
vs. Vanderbilt					
at Missouri					
vs. Georgia					
at Tennessee					
vs. Middle Tennessee					
at Louisville					
Total/Avg	0/0	4/4.0	0/0	22/22.0	

### **GAME-BY-GAME TD DRIVES**

Y	ds	TD	Drive	Poss. Time	TDs	Plays	TDs
0	-9	1	0	00:00-00:59	1	1	-
10	-19	1	0	01:00-01:59	3	2	-
20	-29	1	0	02:00-02:59	1	3	1
30	-39	0	0	03:00-03:59	-	4	1
40	-49	0	1	04:00-04:59	-	5	-
50	-59	2	1	05:00-05:59	-	6	3
60	-69	0	0	06:00-06:59	-	7	-
70	-79	0	3	07:00-07:59	-	8	-
80	-89	0	0	08:00-08:59	-	9	-
90	-99	0	0	09:00-09:59	-	10	-
To	tal	5	5	10:00-10:59	-	11	-
				11:00-11:59	-	12	-
				12:00-12:59	-	13	-
				13:00-13:59	-	14	-
				14:00-14:59	-	15	-
				15:00 - +	-	16	-

### **DRIVE ANALYSIS**

Game	Total Drive	TD	FG	MFG	Р	то	4DN
vs. Central Michigan	15	5	0	0	4	4	0-1
at Florida							
vs. Murray State							
vs. Mississippi State							
vs. South Carolina							
at Texas A&M							
vs. Vanderbilt							
at Missouri							
vs. Georgia							
at Tennessee							
vs. Middle Tennessee							
at Louisville							
Totals	15	5	0	0	4	4	0-1





### 2018 DEPTH CHART

### **OFFENSE**

### **Left Tackle**

66 Naasir Watkins, 6-5, 318, Fr-RS or 72 E.J. Price, 6-6, 305, So-TR

### **Left Guard**

71 Logan Stenberg, 6-6, 320, Jr-2L

9 Luke Fortner, 6-6, 293, So-1L

### Center

52 Drake Jackson, 6-2, 290, So-1L

7 Mason Wolfe, 6-6, 315, Jr-1L

### **Right Guard**

65 Bunchy Stallings, 6-3, 305, Sr-2L

61 Austin Dotson, 6-6, 322, Fr-RS

### **Right Tackle**

64 George Asafo-Adjei, 6-5, 315, Sr-3L

'0 Darian Kinnard, 6-5, 357, Fr-HS

### **Tight End**

87 C.J. Conrad, 6-5, 252, Sr-3L

83 Justin Rigg, 6-6, 257, Jr-2L

88 Keaton Upshaw, 6-5, 234, Fr-HS

or 80 Brenden Bates, 6-4, 240, Fr-HS

### Wide Receiver (X)

11 Tavin Richardson, 6-3, 207, Jr-2L

82 Josh Ali, 6-0, 181, So-1L

or 13 Zy'Aire Hughes, 6-1, 182, So-1L

### Wide Receiver (Y)

33 David Bouvier, 5-9, 168, Sr-Sq

18 Clevan Thomas Jr., 5-11, 207, So-1L

### Wide Receiver (F)

1 Lynn Bowden Jr., 6-1, 195, So-1L

19 Akeem Hayes, 5-8, 153, Fr-HS

### Wide Receiver (Z)

2 Dorian Baker, 6-3, 205, Sr-3L

81 Isaiah Epps, 6-2, 181, So-1L

or 89 Allen Dailey Jr., 6-3, 195, Fr-HS

### Quarterback

3 Terry Wilson, 6-3, 205, So-JC

12 Gunnar Hoak, 6-4, 206, So-Sq

8 Danny Clark, 6-2, 232, Fr-RS

### **Running Back**

26 Benny Snell Jr., 5-11, 223, Jr-2L

5 Sihiem King, 5-9, 172, Sr-3L

or 10 A.J. Rose, 6-1, 208, So-1L

### **SPECIALISTS**

### **Kicker**

95 Miles Butler, 5-9, 165, Sr-1L

12 Chance Poore, 6-2, 210, Fr-HS

### **Punter**

93 Max Duffy, 6-1, 194, So-TR

Grant McKinniss, 6-1, 200, Jr-1L

### **Long Snapper**

42 Tristan Yeomans, PS, 6-2, 208, Sr-2L

53 Blake Best, FG, PAT, 6-1, 220, Jr-2L

### **Punt Return**

3 David Bouvier, 5-9, 168, Sr-Sq

Mike Edwards, 6-0, 201, Sr-3L

Lynn Bowden Jr., 6-1, 195, So-1L

### **Kickoff Return**

Lynn Bowden Jr., 6-1, 195, So-1L

Sihiem King, 5-9, 172, Sr-3L

### Holder

Tristan Yeomans, PS, 6-2, 208, Sr-2L

Grant McKinniss, 6-1, 200, Jr-1L

### **DEFENSE**

### Strongside Linebacker

31 Jamar "Boogie" Watson, 6-3, 234, So-1L

15 Jordan Wright, 6-5, 236, Fr-RS

### **Defensive Tackle**

99 Adrian Middleton, 6-3, 298, Sr-3L

2 Phil Hoskins, 6-5, 306, Jr-1L

### **Nose Guard**

95 Quinton Bohanna, 6-4, 340, So-1L

98 Tymere Dubose, 6-5, 315, Sr-3L

Marguan McCall, 6-3, 368, Fr-HS

### **Defensive End**

90 T.J. Carter, 6-4, 265, Jr-2L

91 Calvin Taylor Jr., 6-9, 300, Jr-1L

59 Kordell Looney, 6-3, 297, So-1L

### **Defensive End/Outside Linebacker**

41 Josh Allen, 6-5, 230, Sr-3L

20 Kengera Daniel, 6-5, 235, Sr-3L

58 Alex King, 6-3, 236, Fr-RS

### Middle Linebacker

56 Kash Daniel, 6-1, 242, Jr-2L

Jamin Davis, 6-4, 224, Fr-RS

### **Weakside Linebacker**

34 Jordan Jones, 6-2, 218, Sr-3L

43 DeAndre Square, 6-1, 208, Fr-HS

or 22 Chris Oats, 6-3, 228, Fr-HS

### <u>Nickelback</u>

7 Mike Edwards, 6-0, 201, Sr-3L

Davonte Robinson, 6-2, 200, So-1L

3 Jordan Griffin, 6-0, 194, Jr-2L

### Cornerback

8 Derrick Baity, 6-3, 188, Sr-3L

Michael Nesbitt, 6-0, 196, Fr-RS

### Cornerback

6 Lonnie Johnson, 6-3, 206, Sr-1L

or 21 Chris Westry, 6-4, 197, Sr-3L

### Strong Safety

Mike Edwards, 6-0, 201, Sr-3L

3 Jordan Griffin, 6-0, 194, Jr-2L

23 Tyrell Ajian, 6-0, 187, Fr-RS

### Free Safety

25 Darius West, 6-0, 210, Sr-3L

Davonte Robinson, 6-2, 200, So-1L

29 Yusuf Corker, 6-0, 185, Fr-RS

### The Automated ScoreBook Kentucky Game Results (as of Sep 02, 2018) All games

Date	Opponent		Score	Overall	Conference	Time	Attend
Sep 01, 2018	CENTRAL MICHIGAN	W	35-20	1-0	0-0	3:25	49138

### The Automated ScoreBook Kentucky Overall Team Statistics (as of Sep 02, 2018) All games

Team Statistics	UK	OPP
SCORING	35	20
Points Per Game	35.0	20.0
Points Off Turnovers	0	20
FIRST DOWNS	27	11
Rushing	15	7
Passing	8	3
Penalty	4	1
RUSHING YARDAGE	299	118
Yards gained rushing	299	146
Yards lost rushing	0	28
Rushing Attempts	43	39
Average Per Rush	7.0	3.0
Average Per Game	299.0	118.0
TDs Rushing	4	1
PASSING YARDAGE	128	137
Comp-Att-Int	15-27-2	17-27-0
Average Per Pass	4.7	5.1
Average Per Catch	8.5	8.1
Average Per Game	128.0	137.0
TDs Passing	1	0
TOTAL OFFENSE	427	255
Total Plays	70	66
Average Per Play	6.1	3.9
Average Per Game	427.0	255.0
KICK RETURNS: #-Yards	5-102	5-97
PUNT RETURNS: #-Yards	4-41	2-1
INT RETURNS: #-Yards	0-0	2-36
KICK RETURN AVERAGE	20.4	19.4
PUNT RETURN AVERAGE	10.2	0.5
INT RETURN AVERAGE	0.0	18.0
FUMBLES-LOST	5-2	1-0
PENALTIES-Yards	3-40	12-106
Average Per Game	40.0	106.0
PUNTS-Yards	4-200	9-420
Average Per Punt	50.0	46.7
Net punt average	49.8	39.9
KICKOFFS-Yards	6-383	5-298
Average Per Kick	63.8	59.6
Net kick average	43.5	39.2
TIME OF POSSESSION/Game	28:08	31:52
3RD-DOWN Conversions	7/13	6/18
3rd-Down Pct	54%	33%
4TH-DOWN Conversions	0/1	0/1
4th-Down Pct	0%	0%
SACKS BY-Yards	2-16	1-0
MISC YARDS	0	0
TOUCHDOWNS SCORED	5	2
FIELD GOALS-ATTEMPTS	0-0	2-2
ON-SIDE KICKS	0-0	0-0
RED-ZONE SCORES	(2-2) 100%	(3-3) 100%
RED-ZONE TOUCHDOWNS	(2-2) 100%	(1-3) 33%
PAT-ATTEMPTS	(5-5) 100%	(2-2) 100%
ATTENDANCE	49138	0
Games/Avg Per Game	1/49138	0/0
Neutral Site Games	1, 13130	0/0

Score by Quarters	1st	2nd	3rd	4th	ОТ	Total
Kentucky	7	14	7	7	0	35
Opponents	3	17	0	0	0	20

### The Automated ScoreBook Kentucky Overall Individual Statistics (as of Sep 02, 2018) All games

Rushing	gp-gs	att	gain	loss	net	avg	td	lg	avg	/ <u>g</u>	Punt Returns	no.	yds avg	td	lg
Benny Snell Jr.	1-1	20	125	0	125	6.2	2	52	125	.0	David Bouvier	4	41 10.2	0	21
Asim Rose	1-0	8	104	0	104	13.0	2	55	104	.0	Total	4	41 10.2	0	21
Terry Wilson	1-1	9	38	0	38	4.2	0	13	38	.0	Opponents	2	1 0.5	0	1
Sihiem King	1-0	6	32	0	32	5.3	0	10	32	.0					
Total	1	43	299	0	299	7.0	4	55	299	.0	Interceptions	no.	yds avg	td	lg
Opponents	1	39	146	28	118	3.0	1	17	118	.0	Total	0	0.0	0	0
											Opponents	2	36 18.0	0	36
Passing	gp-gs	effic	com	p-att-ir	nt p	ct	yds	td	lg	avg/g					
Terry Wilson	1-1	75.29	9 11	-18-2	61	.1	78	0	21	78.0	Kick Returns	no.	yds avg	td	lg
Gunnar Hoak	1-0	127.78	3 4	-9-0	44	.4	50	1	24	50.0	Lynn Bowden Jr.	5	102 20.4	0	23
Total	1	92.79	9 15	-27-2	55	.6	128	1	24	128.0	Total	5	102 20.4	0	23
Opponents	1	105.59	9 17	'-27-0	63	.0	137	0	34	137.0	Opponents	5	97 19.4	0	30
Receiving	gp-gs	no.	yds	avg	td	lg	avg	<u>/g</u>			Fumble Returns	no.	yds avg	td	lg
Lynn Bowden Jr.	1-1	5	17	3.4	0	11	17	.0			Total	0	0.0	0	0
David Bouvier	1-0	3	48	16.0	1	24	48	.0			Opponents	1	20 20.0	1	20
C.J. Conrad	1-1	3	9	3.0	0	5	9	.0							
Dorian Baker	1-1	1	21	21.0	0	21	21	.0							
Josh Ali	1-0	1	14	14.0	0	14	14	.0							
Clevan Thomas Jr.	1-0	1	12	12.0	0	12	12	.0							
Benny Snell Jr.	1-1	1	7	7.0	0	7	7	.0							
Total	1	15	128	8.5	1	24									
Opponents	1	17	137	8.1	0	34	137	.0							

### The Automated ScoreBook Kentucky Overall Individual Statistics (as of Sep 02, 2018) All games

				PAT					
Scoring	td	fg	kick	rush	rcv	pass	dxp	saf	pts
Benny Snell Jr.	2	-	-	-	-	-	-	-	12
Asim Rose	2	-	-	-	-	-	-	-	12
David Bouvier	1	-	-	-	-	-	-	-	6
Miles Butler	-	-	5-5	-	-	-	-	-	5
Total	5	-	5-5	-	-	-	-	-	35
Opponents	2	2-2	2-2	-	-	-	-	-	20

Total Offices	_	mlassa	مامدس		tatal	
Total Offense	g	plays	rush	pass	total	avg/g
Benny Snell Jr.	1	20	125	0	125	125.0
Terry Wilson	1	27	38	78	116	116.0
Asim Rose	1	8	104	0	104	104.0
Gunnar Hoak	1	9	0	50	50	50.0
Sihiem King	1	6	32	0	32	32.0
Total	1	70	299	128	427	427.0
Opponents	1	66	118	137	255	255.0

fg	pct. 01-19	20-29	30-39	40-49	50-99	lg blk
Kentuck	y		Oppo	nents		
-	•	•	(26),(	22)	•	
	Kentuck	Kentucky	Kentucky	Kentucky Oppo	Kentucky Opponents	Kentucky Opponents

Punting	no.	yas	avg	ıg	ตา	TC	120	50+	DIK
Max Duffy	4	200	50.0	54	0	0	2	3	0
Total	4	200	50.0	54	0	0	2	3	0
Opponents	9	420	46.7	64	1	0	3	3	0

Numbers in (parentheses) indicate field goal was made.	Kickoffs	no.	yds	avg	tb	ob	retn	net	ydln
	Grant McKinniss	6	383	63.8	1	0			
	Total	6	383	63.8	1	0	19.4	13.5	21
	Opponents	5	298	59.6	0	0 :	20.4 3	39.2	25

### The Automated ScoreBook Kentucky Overall Individual Statistics (as of Sep 02, 2018) All games

All Purpose	g	rush	rcv	pr	kr	ir	total	avg/g
Benny Snell Jr.	1	125	7	0	0	0	132	132.0
Lynn Bowden Jr.	1	0	17	0	102	0	119	119.0
Asim Rose	1	104	0	0	0	0	104	104.0
David Bouvier	1	0	48	41	0	0	89	89.0
Terry Wilson	1	38	0	0	0	0	38	38.0
Sihiem King	1	32	0	0	0	0	32	32.0
Dorian Baker	1	0	21	0	0	0	21	21.0
Josh Ali	1	0	14	0	0	0	14	14.0
Clevan Thomas	1	0	12	0	0	0	12	12.0
C.J. Conrad	1	0	9	0	0	0	9	9.0
Total	1	299	128	41	102	0	570	570.0
Opponents	1	118	137	1	97	36	389	389.0

### The Automated ScoreBook Kentucky Overall Defensive Statistics (as of Sep 02, 2018) All games

				Та	ckles	i	Sacks	Pass d	efense		Fumbles		blkd	
##	Defensive Leaders	gp-gs	ua	а	tot	tfl/yds	no-yds	int-yds	brup	qbh	rcv-yds	ff	kick	saf
56	Kash Daniel	1-1	5	6	11					2				
41	Josh Allen	1-1	6	4	10	3.0-11	1.0-7			1				
34	Jordan Jones	1-1	2	6	8	1.5-8	0.5-5							
25	Darius West	1-1	4	3	7									
31	Jamar Watson	1-1	5	1	6				1					
98	Tymere Dubose	1-0		3	3	1.0-4	0.5-4							
9	Davonte Robinson	1-0	2	1	3									
43	DeAndre Square	1-0	1	2	3					1				
59	Kordell Looney	1-0		3	3									
91	Calvin Taylor Jr.	1-0	2	1	3									
92	Phil Hoskins	1-0	1	2	3									
7	Mike Edwards	1-1	1	1	2	0.5-1								
28	Zach Johnson	1-0	2		2									
9Q	Quinton Bohanna	1-0	1	1	2									
90	T.J. Carter	1-1		2	2									
29	Yusuf Corker	1-0	1	1	2									
8	Derrick Baity	1-1		2	2									
99	Adrian Middleton	1-1		1	1									
44	Jamin Davis	1-0	1		1									
20	Kengera Daniel	1-0	1		1									
6	Lonnie Johnson Jr.	1-1	1		1									
21	Chris Westry	1-0	1		1									
1	Lynn Bowden Jr.	1-1	1		1									
86	Grant McKinniss	1-0	1		1									
46	Drew Schlegel	1-0	1		1									
	Total	1	40	40	80	6-24	2-16		1	4				
	Opponents	1	47	18	65	2-5	1-0	2-36	4	3	2-20	2		

# The Automated ScoreBook Kentucky Individual Season/Career Statistics (as of Sep 02, 2018) All games

	SEASON	CAREER
Rushing	gp att gain loss net avg td lg avg/g	gp att gain loss net avg td lg avg/g
Benny Snell Jr.	1 20 125 0 125 6.2 2 52 125.0	gp att gain loss net avg td lg avg/g 27 468 2609 60 2549 5.4 34 71 94.4
Asim Rose	1 8 104 0 104 13.0 2 55 104.0	8 23 147 6 141 6.1 2 55 17.6
Terry Wilson	1 9 38 0 38 4.2 0 13 38.0	1 9 38 0 38 4.2 0 13 38.0
Sihiem King	1 6 32 0 32 5.3 0 10 32.0	39 107 632 28 604 5.6 4 62 15.5
Total	1 43 299 0 299 7.0 4 55 299.0	
Opponents	1 39 146 28 118 3.0 1 17 118.0	
Passing	gp effic comp-att-int pct yds td lg avg/g	gp effic comp-att-int pct yds td lg avg/
Terry Wilson	1 75.29 11-18-2 61.1 78 0 21 78.0	1 75.29 11-18-2 61.1 78 0 21 78.
Gunnar Hoak	1 127.78 4-9-0 44.4 50 1 24 50.0	1 127.78 4-9-0 44.4 50 1 24 50.
Total	1 92.79 15-27-2 55.6 128 1 24 128.0	
Opponents	1 105.59 17-27-0 63.0 137 0 34 137.0	
Decelular	an na uda aua Ad la aua/a	and the state of the state of
Receiving Lynn Bowden Jr.	gp no. yds avg td lg avg/g 1 5 17 3.4 0 11 17.0	gp no. yds avg td lg avg/g 14 22 227 10.3 0 35 16.2
David Bouvier	1 3 48 16.0 1 24 48.0	8 4 57 14.2 1 24 7.1
C.J. Conrad	1 3 9 3.0 0 5 9.0	37 53 706 13.3 9 72 19.1
Dorian Baker	1 1 21 21.0 0 21 21.0	33 89 1036 11.6 6 53 31.4
Josh Ali	1 1 14 14.0 0 14 14.0	10 4 39 9.8 0 14 3.9
Clevan Thomas Jr.	1 1 12 12.0 0 12 12.0	9 2 16 8.0 0 12 1.8
Benny Snell Jr.	1 1 7 7.0 0 7 7.0	27 13 118 9.1 0 28 4.4
Total	1 15 128 8.5 1 24 128.0	27 13 110 7.1 0 20 4.4
Opponents	1 17 137 8.1 0 34 137.0	
орронона	1 17 107 3.1 0 01 107.0	
Total Offense	g plays rush pass total avg/g	g plays rush pass total avg/g
Benny Snell Jr.	1 20 125 0 125 125.0	27 474 2549 16 2565 95.0
Terry Wilson	1 27 38 78 116 116.0	1 27 38 78 116 116.0
Asim Rose	1 8 104 0 104 104.0	8 23 141 0 141 17.6
Gunnar Hoak	1 9 0 50 50 50.0	1 9 0 50 50 50.0
Sihiem King	1 6 32 0 32 32.0	39 107 604 0 604 15.5
Total	1 70 299 128 427 427.0	
Opponents	1 66 118 137 255 255.0	
	PAT	PAT
Scoring		
Benny Snell Jr.	td fg kick rush rcv pass dxp saf pts 2 12	td fg kick rush rcv pass dxp saf pts 34 0-1 1 206
Asim Rose	2 12	2 12
David Bouvier	1 6	1 6
Miles Butler	5-5 5	- 4-4 16-17 28
Total	5 - 5-5 35	11 1017
Opponents	2 2-2   2-2 20	
Punt Returns	no. yds avg td lg	no. yds avg td lg
David Bouvier	4 41 10.2 0 21	4 41 10.2 0 21
Total	4 41 10.2 0 21	
Opponents	2 1 0.5 0 1	
Kiek Detrime	no udo oua tal la	no udo oue til la
Kick Returns	no. yds avg td lg 5 102 20.4 0 23	no. yds avg td lg 42 971 23.1 0 93
Lynn Bowden Jr.	5 102 20.4 0 23 5 102 20.4 0 23	42 971 23.1 0 93
Total		
Opponents	5 97 19.4 0 30	
Interceptions	no. yds avg td lg	no. yds avg td lg
Total	0 0 0.0 0 0	no. yus avy tu ty
Opponents	2 36 18.0 0 36	
Орропона	2 00 10.0 0 00	
Fumble Returns	no. yds avg td lg	no. yds avg td lg
Total	0 0 0.0 0 0	
Opponents	1 20 20.0 1 20	

# The Automated ScoreBook Kentucky Individual Season/Career Statistics (as of Sep 02, 2018) All games

SEASON CAREER All Purpose rush kr ir total avg/g rush rcv total avg/g pr Benny Snell Jr. 132.0 103.4 Lynn Bowden Jr. 119 119.0 88.2 Asim Rose 104.0 18.9 **David Bouvier** 89.0 12.2 Terry Wilson 38.0 38.0 Sihiem King 32.0 39.2 Dorian Baker 21.0 31.5 Josh Ali 3.9 14.0 Clevan Thomas J 12.0 1.8 C.J. Conrad 9.0 19.1 570 570.0 Total 389 389.0 Opponents Field Goals blkd att good long blkd att good long Total Opponents Punting yds avg lg blk no. yds avg lg blk 200 50.0 54 Max Duffy 50.0 Total 200 50.0 54 420 46.7 64 Opponents Kickoffs no. yds avg tb ob yds no. tb ob avg Grant McKinniss 6 383 63.8 1 0 63.8 Total 383 63.8 1 0 5 298 59.6 Opponents

##	Defensive Leaders	gp	ua	а	total	tfl	sack	int p	bu	fr	ff I	olk	gp	ua	a	total	tfl	sack	int	obu	fr	ff l	blk
56	Kash Daniel	1	5	6	11	0.0							27	21	16	37	0.0						_
41	Josh Allen	1	6	4	10	3.0	1.0						39	70	71	141	22.5	15.5	1	4		6	
34	Jordan Jones	1	2	6	8	1.5	0.5						31	115	76	191	24.5	6.5		5	1	2	
25	Darius West	1	4	3	7	0.0							24	73	37	110	4.0		1	1		2	
31	Jamar Watson	1	5	1	6	0.0			1				14	10	3	13	2.0	2.0		2		1	
91	Calvin Taylor Jr.	1	2	1	3	0.0							15	11	15	26	1.0	1.0					
98	Tymere Dubose	1		3	3	1.0	0.5						22	8	6	14	2.5	0.5					
59	Kordell Looney	1		3	3	0.0							12	3	10	13	1.0						
9	Davonte Robinson	1	2	1	3	0.0							14	16	6	22	0.0						
43	DeAndre Square	1	1	2	3	0.0							1	1	2	3	0.0						
92	Phil Hoskins	1	1	2	3	0.0							8	2	3	5	0.0				1		
8	Derrick Baity	1		2	2	0.0							39	85	27	112	3.5		5	18	1	1	
7	Mike Edwards	1	1	1	2	0.5							39	135	103	238	12.0	1.5	8	17		1	
29	Yusuf Corker	1	1	1	2	0.0							1	1	1	2	0.0						
28	Zach Johnson	1	2		2	0.0							9	4	1	5	0.0						
9Q		1	1	1	2	0.0							13	6	10	16	0.0			1			
90	T.J. Carter	1		2	2	0.0							25	16	15	31	3.5	3.0		2			
6	Lonnie Johnson Jr.	1	1		1	0.0							14	36	6	42	3.0	1.0		5			2
1	Lynn Bowden Jr.	1	1		1	0.0							14	1		1	0.0						
86	Grant McKinniss	1	1		1	0.0							14	1		1	0.0						
99	Adrian Middleton	1		1	1	0.0							31	35	34	69	8.5	1.0		1			
21	Chris Westry	1	1		1	0.0							39	79	35	114	2.5	1.0	3	13	1	1	
20	Kengera Daniel	1	1		1	0.0							24	9	2	11	1.0	1.0					
44	Jamin Davis	1	1		1	0.0							1	1		1	0.0						
<u>46</u>	Drew Schlegel	1	1_		1	0.0							1	1		1	0.0						
	Total	1	40	40	80	6	2		1														
	Opponents	1	47	18	65	2	1	2	4	2	2												

# INDIVIDUAL GAME HIGHS

Rushes	20	Benny Snell Jr. vs Central Michigan (Sep 01, 2018)
Yards Rushing	125	Benny Snell Jr. vs Central Michigan (Sep 01, 2018)
TD Rushes	2	Asim Rose vs Central Michigan (Sep 01, 2018)
	2	Benny Snell Jr. vs Central Michigan (Sep 01, 2018)
Long Rush	55	Asim Rose vs Central Michigan (Sep 01, 2018)
Pass attempts	18	Terry Wilson vs Central Michigan (Sep 01, 2018)
Pass completions	11	Terry Wilson vs Central Michigan (Sep 01, 2018)
Yards Passing	78	Terry Wilson vs Central Michigan (Sep 01, 2018)
TD Passes	1	Gunnar Hoak vs Central Michigan (Sep 01, 2018)
Long Pass	24	Gunnar Hoak vs Central Michigan (Sep 01, 2018)
Receptions	5	Lynn Bowden Jr. vs Central Michigan (Sep 01, 2018)
Yards Receiving	48	David Bouvier vs Central Michigan (Sep 01, 2018)
TD Receptions	1	David Bouvier vs Central Michigan (Sep 01, 2018)
Long Reception	24	David Bouvier vs Central Michigan (Sep 01, 2018)
Punts	4	Max Duffy vs Central Michigan (Sep 01, 2018)
Punting Avg	50.0	Max Duffy vs Central Michigan (Sep 01, 2018)
Long Punt	54	Max Duffy vs Central Michigan (Sep 01, 2018)
Punts inside 20	2	Max Duffy vs Central Michigan (Sep 01, 2018)
Long Punt Return	21	David Bouvier vs Central Michigan (Sep 01, 2018)
Long Kickoff Return	23	Lynn Bowden Jr. vs Central Michigan (Sep 01, 2018)
Tackles	11	Kash Daniel vs Central Michigan (Sep 01, 2018)
Sacks	1.0	Josh Allen vs Central Michigan (Sep 01, 2018)
Tackles For Loss	3.0	Josh Allen vs Central Michigan (Sep 01, 2018)

# **TEAM GAME HIGHS**

Rushes	43	vs Central Michigan (Sep 01, 2018)
Yards Rushing	299	vs Central Michigan (Sep 01, 2018)
Yards Per Rush	7.0	vs Central Michigan (Sep 01, 2018)
TD Rushes	4	vs Central Michigan (Sep 01, 2018)
Pass attempts	27	vs Central Michigan (Sep 01, 2018)
Pass completions	15	vs Central Michigan (Sep 01, 2018)
Yards Passing	128	vs Central Michigan (Sep 01, 2018)
Yards Per Pass	4.7	vs Central Michigan (Sep 01, 2018)
TD Passes	1	vs Central Michigan (Sep 01, 2018)
Total Plays	70	vs Central Michigan (Sep 01, 2018)
Total Offense	427	vs Central Michigan (Sep 01, 2018)
Yards Per Play	6.1	vs Central Michigan (Sep 01, 2018)
Points	35	vs Central Michigan (Sep 01, 2018)
Sacks By	2	vs Central Michigan (Sep 01, 2018)
First Downs	27	vs Central Michigan (Sep 01, 2018)
Penalties	3	vs Central Michigan (Sep 01, 2018)
Penalty Yards	40	vs Central Michigan (Sep 01, 2018)
Turnovers	4	vs Central Michigan (Sep 01, 2018)
Punts	4	vs Central Michigan (Sep 01, 2018)
Punting Avg	50.0	vs Central Michigan (Sep 01, 2018)
Long Punt	54	vs Central Michigan (Sep 01, 2018)
Punts inside 20	2	vs Central Michigan (Sep 01, 2018)
Long Punt Return	21	vs Central Michigan (Sep 01, 2018)

# **OPPONENT INDIVIDUAL GAME HIGHS**

Rushes	16	POLJAN, Tony, vs Central Michigan (Sep 01, 2018)
Yards Rushing	47	POLJAN, Tony, vs Central Michigan (Sep 01, 2018)
TD Rushes	1	GWILLY, K., vs Central Michigan (Sep 01, 2018)
Long Rush	17	WARD, Jonathan, vs Central Michigan (Sep 01, 2018)
Pass attempts	27	POLJAN, Tony, vs Central Michigan (Sep 01, 2018)
Pass completions	17	POLJAN, Tony, vs Central Michigan (Sep 01, 2018)
Yards Passing	137	POLJAN, Tony, vs Central Michigan (Sep 01, 2018)
Long Pass	34	POLJAN, Tony, vs Central Michigan (Sep 01, 2018)
Receptions	4	COLE, Cameron, vs Central Michigan (Sep 01, 2018)
Yards Receiving	51	COLE, Cameron, vs Central Michigan (Sep 01, 2018)
Long Reception	34	COLE, Cameron, vs Central Michigan (Sep 01, 2018)
Field Goals	2	ARMSTRONG, M., vs Central Michigan (Sep 01, 2018)
Long Field Goal	26	ARMSTRONG, M., vs Central Michigan (Sep 01, 2018)
Punts	9	SHELDON, Jack, vs Central Michigan (Sep 01, 2018)
Punting Avg	46.7	SHELDON, Jack, vs Central Michigan (Sep 01, 2018)
Long Punt	64	SHELDON, Jack, vs Central Michigan (Sep 01, 2018)
Punts inside 20	3	SHELDON, Jack, vs Central Michigan (Sep 01, 2018)
Long Punt Return	1	SABBAGH, Jamil, vs Central Michigan (Sep 01, 2018)
Long Kickoff Return	30	LEWIS, Kobe, vs Central Michigan (Sep 01, 2018)
Tackles	14	REED, Devonni, vs Central Michigan (Sep 01, 2018)
Sacks	1.0	OLIVER, Michael, vs Central Michigan (Sep 01, 2018)
Tackles For Loss	1.0	BRISSON-FAST, N, vs Central Michigan (Sep 01, 2018)
	1.0	KRESKI, Gage, vs Central Michigan (Sep 01, 2018)
Interceptions	1	KRESKI, Gage, vs Central Michigan (Sep 01, 2018)
	1	CRAWFORD, X., vs Central Michigan (Sep 01, 2018)

# **OPPONENT TEAM GAME HIGHS**

Rushes	39	vs Central Michigan (Sep 01, 2018)
Yards Rushing	118	vs Central Michigan (Sep 01, 2018)
Yards Per Rush	3.0	vs Central Michigan (Sep 01, 2018)
TD Rushes	1	vs Central Michigan (Sep 01, 2018)
Pass attempts	27	vs Central Michigan (Sep 01, 2018)
Pass completions	17	vs Central Michigan (Sep 01, 2018)
Yards Passing	137	vs Central Michigan (Sep 01, 2018)
Yards Per Pass	5.1	vs Central Michigan (Sep 01, 2018)
Total Plays	66	vs Central Michigan (Sep 01, 2018)
Total Offense	255	vs Central Michigan (Sep 01, 2018)
Yards Per Play	3.9	vs Central Michigan (Sep 01, 2018)
Points	20	vs Central Michigan (Sep 01, 2018)
Sacks By	1	vs Central Michigan (Sep 01, 2018)
First Downs	11	vs Central Michigan (Sep 01, 2018)
Penalties	12	vs Central Michigan (Sep 01, 2018)
Penalty Yards	106	vs Central Michigan (Sep 01, 2018)
Interceptions By	2	vs Central Michigan (Sep 01, 2018)
Punts	9	vs Central Michigan (Sep 01, 2018)
Punting Avg	46.7	vs Central Michigan (Sep 01, 2018)
Long Punt	64	vs Central Michigan (Sep 01, 2018)
Punts inside 20	3	vs Central Michigan (Sep 01, 2018)
Long Punt Return	1	vs Central Michigan (Sep 01, 2018)

#### The Automated ScoreBook Kentucky Team Game-by-Game (as of Sep 02, 2018) All games

#### TEAM STATISTICS

			Rushin	g		Red	ceivin	ıg		Pas	sing			Kid	k Retu	ırns		Pui	nt Retu	urns	- 1	tot
Date	Opponent	no.	yds	td I	g ı	no.	yds	td	lg	cmp-att-int	yds	td	lg	no.	yds	td	lg	no.	yds	td	Ig	off
Sep 01	CENTRAL MICHIGAN	43	299	4 5	5	15	128	1 2	24	15-27-2	128	1	24	5	102	0	23	4	41	0	21	427
		43	299	4 5	5	15	128	1 2	24	15-27-2	128	1	24	5	102	0	23	4	41	0	21	427
Opponent	S	39	118	1 1	7	17	137	0 3	34	17-27-0	137	0	34	5	97	0	30	2	1	0	1	255

Games: 1 • Avg/rush: 7.0 • Avg/catch: 8.5 • Pass effic: 92.79 • KR avg: 20.4 • PR avg: 10.2 • All purpose avg/game: 570.0 • Total offense avg/gm: 427.0

	1	Ta	ckles	1	Sacks	Fur	nble	Pass	Defens	e	blkd	PAT A	Attempt	S		off	
Date Opponent	ua	a	total	tfl-yds	no-yds	ff	fr-yds	int-yds	qbh	brup	kick	kick	rush	rcv	saf	t/o	pts
Sep 01 CENTRAL MICHIGAN	40	40	80	6.0-24	2.0-16	0	0-0	0-0	4	1	0	5-5	0	0	0	0	35
	40	40	80	6.0-24	2.0-16	0	0-0	0-0	4	1	0	5-5	0	0	0	0	35
Opponents	47	18	65	2.0-5	1.0-0	2	2-20	2-36	3	4	0	2-2	0	0	0	20	20

				Pur	iting					Field	Goals		Ki	ckoffs		
Date Opponent	no.	yds	avg	long	blkd	tb	fc	50+	i20	md-att	long blkd	no.	yds	avg	tb	ob
Sep 01 CENTRAL MICHIGAN	4	200	50.0	54	0	0	0	3	2	0-0	0 0	6	383	63.8	1	0
	4	200	50.0	54	0	0	0	3	2	0-0	0 0	6	383	63.8	1	0
Opponents	9	420	46.7	64	0	1	0	3	3	2-2	26 0	5	298	59.6	0	0

# The Automated ScoreBook Kentucky Opponent Game-by-Game (as of Sep 02, 2018) All games

#### OPPONENT STATISTICS

			Rushin	g		F	Receivir	ıg	Pas	sing		-	Kic	k Retu	ırns		Pui	nt Retu	urns		tot
Date	Opponent	no.	yds	td	lg	no.	yds	td lo	cmp-att-int	yds	td	lg	no.	yds	td	lg	no.	yds	td	Ig	off
Sep 01	CENTRAL MICHIGAN	39	118	1	17	17	137	0 34	17-27-0	137	0	34	5	97	0	30	2	1	0	1	255
		39	118	1	17	17	137	0 34	17-27-0	137	0	34	5	97	0	30	2	1	0	1	255
Kentucky		43	299	4	55	15	128	1 24	15-27-2	128	1	24	5	102	0	23	4	41	0	21	427

Games: 1 • Avg/rush: 3.0 • Avg/catch: 8.1 • Pass effic: 105.59 • KR avg: 19.4 • PR avg: 0.5 • All purpose avg/game: 389.0 • Total offense avg/gm: 255.0

		Ta	ckles		Sacks	Fun	nble	Pass I	Defens	e	blkd	PAT A	Attempt	s		off	
Date Opponent	ua	a	total	tfl-yds	no-yds	ff	fr-yds	int-yds	qbh	brup	kick	kick	rush	rcv	saf	t/o	pts
Sep 01 CENTRAL MICHIGAN	47	18	65	2.0-5	1.0-0	2	2-20	2-36	3	4	0	2-2	0	0	0	20	20
	47	18	65	2.0-5	1.0-0	2	2-20	2-36	3	4	0	2-2	0	0	0	20	20
Kentucky	40	40	80	6.0-24	2.0-16	0	0-0	0-0	4	1	0	5-5	0	0	0	0	35

				Pun	iting					Field	Goals		Ki	ckoffs		
Date Opponent	no.	yds	avg	long	blkd	tb	fc	50+	i20	md-att	long blkd	no.	yds	avg	tb	ob
Sep 01 CENTRAL MICHIGAN	9	420	46.7	64	0	1	0	3	3	2-2	26 0	5	298	59.6	0	0
	9	420	46.7	64	0	1	0	3	3	2-2	26 0	5	298	59.6	0	0
Kentucky	4	200	50.0	54	0	0	0	3	2	0-0	0 0	6	383	63.8	1	0

# The Automated ScoreBook Kentucky Team Game-by-Game Comparison (as of Sep 02, 2018) All games

			First D	Oowns		Rushing	Passing		Total Offense	Return	Turn-
Opponent	Score	Total	Rush	Pass	Pen	Number-Yards	Comp-Att-Int	Yards	Plays-Yards	Yards	Overs
CENTRAL MICHIGAN	35 - 20	27 / 11	15 / 7	8 / 3	4 / 1	43-299 / 39-118	15-27-2 / 17-27-0	128 / 137	70-427 / 66-255	143 / 154	4 / 0
Totals	35 - 20	27 / 11	15 / 7	8 / 3	4 / 1	43-299 / 39-118	15-27-2 / 17-27-0	128 / 137	70-427 / 66-255	143 / 154	4 / 0

	3rd Down	4th Down	Time of	ТОР	Avg	Avg	Avg	Punting	Penalties	
Opponent	Conversions	Conversions	Possession	Margin	Yds/Rush	Yds/Pass	Yds/Play	Number-Avg	Number-Yards	Sacks
CENTRAL MICHIGAN	7-13 / 6-18	0-1 / 0-1	28:08 / 31:52	-3:44	7.0 / 3.0	4.7 / 5.1	6.1 / 3.9	4-50.0 / 9-46.7	3-40 / 12-106	2 / 1
Totals	7-13 / 6-18	0-1 / 0-1	28:08 / 31:52	-3:44	7.0 / 3.0	4.7 / 5.1	6.1 / 3.9	4-50.0 / 9-46.7	3-40 / 12-106	2 / 1

Note: Game totals are displayed in the format TEAM/OPPONENT for each category

# The Automated ScoreBook Kentucky By-Quarter Statistics (as of Sep 02, 2018) All games

#### 3rd-Down Conversions

Date	Opponent		Score	Overa	all	1st Q	)tr	2nd C	Ωtr	3rd C	)tr	4th C	)tr	Overtin	ne
Sep 01, 2018	CENTRAL MICHIGAN	W	35-20	7-13	53.8	2-4	50.0	1-2	50.0	1-3	33.3	3-4	75.0		
	Kentucky			7-13	53.8	2-4	50.0	1-2	50.0	1-3	33.3	3-4	75.0	0-0	0.0
	Opponents			6-18	33.3	1-4	25.0	2-5	40.0	1-5	20.0	2-4	50.0	0-0	0.0

#### 4th-Down Conversions

Date	Opponent		Score	Overa	II	1st Q	tr	2nd C	Σtr	3rd Q	tr	4th Q	tr	Overtin	ne
Sep 01, 2018	CENTRAL MICHIGAN	W	35-20	0-1	0.0	0-0	0.0	0-0	0.0	0-0	0.0	0-1	0.0		
	Kentucky			0-1	0.0	0-0	0.0	0-0	0.0	0-0	0.0	0-1	0.0	0-0	0.0
	Opponents			0-1	0.0	0-0	0.0	0-0	0.0	0-0	0.0	0-1	0.0	0-0	0.0

#### Time of Possession

Date	Opponent		Score	Overall	1st Qtr	2nd Qtr	3rd Qtr	4th Qtr	Overtime
Sep 01, 2018	CENTRAL MICHIGAN	W	35-20	28:08	7:31	4:47	7:02	8:48	
	Kentucky		Total	28:08	7:31	4:47	7:02	8:48	0:00
	·		Avg.	28:08	7:31	4:47	7:02	8:48	0:00
	Opponents		Total	31:52	7:29	10:13	7:58	6:12	0:00
			Avg.	31:52	7:29	10:13	7:58	6:12	0:00

# The Automated ScoreBook Kentucky Passing Game-by-Game (as of Sep 02, 2018) All games

#3 Terry Wilson	Comp	Att	Int	Pct	Yards	TD	Long	Sacked	Effic
Central Michigan	11	18	2	61.1	78	0	21	1-0	75.29
TOTALS	11	18	2	61.1	78	0	21	1-0	75.29
#12 Gunnar Hoak	Comp	Att	Int	Pct	Yards	TD	Long	Sacked	Effic
Central Michigan	4	9	0	44.4	50	1	24	0-0	127.78
TOTALS	4	9	0	44.4	50	1	24	0-0	127.78

# The Automated ScoreBook Kentucky Red-Zone Results (as of Sep 02, 2018) All games

# Kentucky Inside Opponent Red-Zone

				Times	Times	Total		Rush	Pass	FGs		Failed	to sco	re inside	RZ	
Date	Opponent		Score	In RZ	Scored	Pts	TDs	TDs	TDs	Made	FGA	Down	Int	Fumb	Half	Game
Sep 01, 2018	CENTRAL MICHIGAN	W	35-20	2	2	14	2	2	0	0	0	0	0	0	0	0
	Totals			2	2	14	2	2	0	0	0	0	0	0	0	0
	2 of 2 (100.0%)		·							·						

# Opponents Inside Kentucky Red-Zone

				Times	Times	Total		Rush	Pass	FGs		Failed	to sco	re inside	RZ	
Date	Opponent		Score	In RZ	Scored	Pts	TDs	TDs	TDs	Made	FGA	Down	Int	Fumb	Half	Game
Sep 01, 2018	CENTRAL MICHIGAN	W	35-20	3	3	13	1	1	0	2	0	0	0	0	0	0
	Totals			3	3	13	1	1	0	2	0	0	0	0	0	0

3 of 3 (100.0%)

# The Automated ScoreBook Kentucky Rushing/Receiving Game-by-Game (as of Sep 02, 2018) All games

RUSHING	No-Yds/TD	CMU
Benny Snell RB	20-125/2	20-125/2
Asim Rose RB	8-104/2	8-104/2
Terry Wilson QB	9-38/0	9-38/0
Sihiem King RB	6-32/0	6-32/0

RECEIVING	No-Yds/TD	CMU
David Bouvier WR	3-48/1	3-48/1
Dorian Baker WR	1-21/0	1-21/0
Lynn Bowden Jr. WR	5-17/0	5-17/0
Josh Ali WR	1-14/0	1-14/0
Clevan Thomas WR	1-12/0	1-12/0
C.J. Conrad TE	3-9/0	3-9/0
Benny Snell RB	1-7/0	1-7/0

# The Automated ScoreBook Kentucky All-Purpose Yards Game-by-Game (as of Sep 02, 2018) All games

ALL-PURPOSE YARDS	Total	CMU
Benny Snell	132	132
Lynn Bowden Jr.	119	119
Asim Rose	104	104
David Bouvier	89	89
Terry Wilson	38	38
Sihiem King	32	32
Dorian Baker	21	21
Josh Ali	14	14
Clevan Thomas	12	12
C.J. Conrad	9	9

# The Automated ScoreBook Kentucky Return Stats Game-by-Game (as of Sep 02, 2018) All games

PUNT RETURNS	No-Yds	CMU
David Bouvier	4-41	4-41
WOW DETUDNO	N 1/ 1	01411
KICK RETURNS	No-Yds	CMU
Lynn Bowden Jr.	5-102	5-102
INT. RETURNS	No-Yds	CMU
FUMBLE RETURNS	No-Yds	CMU

# The Automated ScoreBook Kentucky Total Tackles Game-by-Game (as of Sep 02, 2018) All games

Total Tackles	UA-A	Total	CMU
Kash Daniel LB	5-6	11	5-6
Josh Allen LB	6-4	10	6-4
Jordan Jones LB	2-6	8	2-6
Darius West S	4-3	7	4-3
Jamar Watson LB	5-1	6	5-1
D. Robinson S	2-1	3	2-1
Kordell Looney DT	0-3	3	0-3
Phil Hoskins DL	1-2	3	1-2
DeAndre Square LB	1-2	3	1-2
Calvin Taylor DE	2-1	3	2-1
Tymere Dubose DT	0-3	3	0-3
Quinton Bohanna NG	1-1	2	1-1
Derrick Baity CB	0-2	2	0-2
Zach Johnson	2-0	2	2-0
Yusuf Corker S	1-1	2	1-1
T.J. Carter DE	0-2	2	0-2
Mike Edwards S	1-1	2	1-1
Chris Westry CB	1-0	1	1-0
Kengera Daniel DE	1-0	1	1-0
Jamin Davis LB	1-0	1	1-0
Drew Schlegel	1-0	1	1-0
Lonnie Johnson CB	1-0	1	1-0
Grant McKinniss	1-0	1	1-0
A. Middleton DT	0-1	1	0-1
Lynn Bowden Jr.	1-0	1	1-0

# The Automated ScoreBook Kentucky Sacks Game-by-Game (as of Sep 02, 2018) All games

SACKS	UA-A	Total	CMU
Josh Allen LB	1-0	1.0	1.0-7
Jordan Jones LB	0-1	0.5	0.5-5
Tymere Dubose DT	0-1	0.5	0.5-4

# The Automated ScoreBook Kentucky Fumbles Game-by-Game (as of Sep 02, 2018) All games

FUMBLES	No-Lost	CMU
Lynn Bowden Jr. WR	2-1	2-1
David Bouvier WR	1-0	1-0
Benny Snell RB	1-0	1-0
Terry Wilson QB	1-1	1-1

FUMBLES FORCED Number	ber CMU
-----------------------	---------

	FUMBLES RECOVERED	Number	CMU	
--	-------------------	--------	-----	--

##	PLAYER	GP-GS	CMU
1	Lynn Bowden Jr.	1/1	START
23	Tyrell Ajian	1/-	XXX
82	Josh Ali	1/-	XXX
41	Josh Allen	1/1	START
64	G. Asafo-Adjei	1/1	START
8	Derrick Baity	1/1	START
2	Dorian Baker	1/1	START
53	Blake Best	1/-	XXX
9Q	Quinton Bohanna	1/-	XXX
33	David Bouvier	1/-	XXX
95	Miles Butler	1/-	XXX
90	T.J. Carter	1/1	START
87	C.J. Conrad	1/1	START
29	Yusuf Corker	1/-	XXX
89	Allen Dailey	1/-	XXX
56	Kash Daniel	1/1	START
20	Kengera Daniel	1/-	XXX
44	Jamin Davis	1/-	XXX
61	Austin Dotson	1/-	XXX
98	Tymere Dubose	1/-	XXX
93	Max Duffy	1/-	XXX
7	Mike Edwards	1/1	START
81	Isaiah Epps	1/-	XXX
79	Luke Fortner	1/-	XXX
3G	Jordan Griffin	1/1	START
12	Gunnar Hoak	1/-	XXX
92	Phil Hoskins	1/-	XXX
52	Drake Jackson	1/1	START
6	Lonnie Johnson	1/1	START
28	Zach Johnson	1/-	XXX
34	Jordan Jones	1/1	START
5	Sihiem King	1/-	XXX
70	Darian Kinnard	1/-	XXX
59	Kordell Looney	1/-	XXX
86	Grant McKinniss	1/-	XXX
99	A. Middleton	1/1	START
2N	Michael Nesbitt	1/-	XXX
22	Chris Oats	1/-	XXX
72	E.J. Price	1/-	XXX
11	T. Richardson	1/1	START
83	Justin Rigg	1/-	XXX
9	D. Robinson	1/-	XXX
10	Asim Rose	1/-	XXX
46	Drew Schlegel	1/-	XXX
2A	Brett Slusher	1/-	XXX
26	Benny Snell	1/1	START
43	DeAndre Square	1/-	XXX

##	PLAYER	GP-GS	CMU
65	J. Stallings	1/1	START
71	Logan Stenberg	1/1	START
91	Calvin Taylor	1/-	XXX
18	Clevan Thomas	1/-	XXX
66	Naasir Watkins	1/1	START
31	Jamar Watson	1/1	START
25	Darius West	1/1	START
21	Chris Westry	1/-	XXX
3	Terry Wilson	1/1	START
77	Mason Wolfe	1/-	XXX
42	Tristan Yeomans	1/-	XXX