





KENTUCKY WILDCATS (5-1, 3-1 SEC)

9/1	CENTRAL MICHIGAN [ESPNU	J] W, 35-20
9/8	at #25 Florida* [SECN]	W, 27-16
9/15	MURRAY STATE [SECN-A]	W, 48-10
9/22	# 14 MISS. STATE* [ESPN2]	W, 28-7
9/29	SOUTH CAROLINA* [SECN]	W, 24-10
10/6	at Texas A&M* [ESPN]	L, 14-20 (OT)
10/20	VANDERBILT* [SECN]	7:30 p.m.
10/27	at Missouri* [SECN]	4 p.m. ET
11/3	GEORGIA*	TBA
11/10	at Tennessee*	TBA
11/17	MIDDLE TENNESSEE	TBA
11/24	at Louisville	TBA

All times ET; *SEC game; Home games in bold

VANDERBILT COMMODORES (3-4, 0-3 SEC)

9/1	MIDDLE TENNESSEE	W, 35-7
9/8	NEVADA	W, 41-10
9/15	at Notre Dame	L, 17-22
9/22	SOUTH CAROLINA*	L, 14-37
9/29	TENNESSEE STATE	W, 31-27
10/6	at Georgia*	L, 13-41
10/13	FLORIDA*	L, 27-37
10/20	at Kentucky* [SECN]	7:30 p.m.
10/27	at Arkansas*	TBA
11/10	at Missouri*	TBA
11/17	OLE MISS*	TBA
11/24	TENNESSEE*	TBA

All times ET; *SEC game; Home games in bold

ABOUT THE GAME

TV • SEC NETWORK

Play-by-Play Tom Hart Jordan Rodgers Analyst Sideline Cole Cubelic

RADIO • UK SPORTS NETWORK

Play-by-Play Tom Leach Analyst Jeff Piecoro Sideline Dick Gabriel

SATELLITE RADIO

Channel 190 - XM Channel 105 - Sirius

INTERNET RADIO • www.UKathletics.com

Live Audio - free; Live Stats

TICKETS • UKathletics.com

HASHTAG • #GETUP

SATURDAY, OCT. 20 • 7:30 PM ET • SEC NETWORK **LEXINGTON, KY • KROGER FIELD (61,000)**

WILDCATS RETURN TO ACTION SEEKING SIXTH VICTORY

Refreshed and ready to go, No. 14/17 Kentucky returns to action Saturday night when it hosts longtime rival Vanderbilt at Kroger Field. The Cats can become bowl eligible with a win and ensure at third consecutive season of finishing at least .500 in Southeastern Conference play by moving to 4-1 in the league. Kickoff is 7:30 p.m. ET and the game will air on the SEC Network.

Junior running back Benny Snell Jr. has continued his assault on the record books this season, piling up 699 yards with eight scores. He owns the school record with 40 career touchdowns and has moved into third place on the school's career rushing list while ranking second with 15 career 100-yard games.

The UK defense, led by senior pass rusher extraordinaire Josh Allen (6.0 sacks, 10.5 TFL), ranks among the nation's best units and has allowed just 13.3 points per game in league play, which includes an overtime game in its last outing at Texas A&M.

GAME CENTER - #GETUP

KENTUCKY WILDCATS VANDERBILT COMMODORES

Record: 5-1 (3-1 SEC) Record: 3-4 (0-3 SEC) Ranking: AP - 14: Coaches - 17 Ranking: AP - NR; Coaches - NR

Coach: Derek Mason (N. Arizona, '93) Coach: Mark Stoops (Iowa, '89) Record: 21-35 (5th season) Record: 31-37 (6th season)

at VU: same at UK: same vs. UK: 1-3 vs. VU: 3-2 Last Game: L, 27-37, vs. Florida (10/13)

Last Game: L, 14-20 (OT), at Texas A&M

(10/6)

Last Meeting: UK won, 44-21, in Nashville UK leads 44-42-4 Series:

(11/11/17)

QUICK NOTES

- This is the 103rd anniversary of UK's first Homecoming game. For more on Homecoming, see page five of this release.
- UK is 7-3 in its last 10 SEC home games, tying its best 10-game home stretch in the history of Kroger Field/Commonwealth Stadium, going 7-3 from Nov. 9, 1974 to Nov. 19, 1977.
- UK has its most SEC wins over three seasons (11) since 1977-79 (11).
- UK is 14-6 in its last 20 regular season games. That's the best 20-game regular-season stretch since Sept. 8, 1984 to Nov. 2, 1985 (14-6).
- The Cats are currently No. 4 nationally in scoring defense (13.8 points per game) and No. 11 in total defense (303.2) yads per game.
- UK also ranks eighth in team passing efficiency defense (99.50), 26th in rushing defense (117.7).
- UK has allowed 83 points this season, fewest in the first six games of a season since 2008.
- UK has allowed just 53 points in SEC play this season, fewest in first three SEC games since 1977.
- UK has allowed 16 points or fewer in its first three SEC games for the first time since 1977.
- UK has allowed 20 points or less in all six games this season, first time since 1975 that UK has held six straight opponents to 20 or less.
- The Cats have rushed for an average of 223.5 yards per game, third in the SEC and 23rd in the nation in that category.
- · Junior RB Benny Snell Jr. is third in the SEC and ranks ninth nationally in rushing yards per game (117.5). He is 11th in the nation in total rushing yards (699).
- Snell ranks seventh among active FBS players in career rushing yards with 3,123. He currently ranks third all-time at UK. To become UK's all-time leading rusher, Snell needs 713 yards to break Sonny Collins' (3,835/1972-75).
- Senior linebacker Josh Allen has been a pass rush terror so far this season. He is 10th in the nation with 10.5 tackles for loss. His six quarterback sacks also ranks 10th nationally. Allen was named to the midseason All-America teams by ESPN and Sporting News.
- Senior OG Bunchy Stallings was also named to the midseason All-America team by ESPN.
- With pickoffs in the last two games and a total of three for the season, senior safety Darius West is tied for the SEC lead in that category and is ninth nationally.
- Sophomore punter Max Duffy ranks second in the SEC and fifth nationally in punting at 46.8 yards per kick.
- Sophomore QB Terry Wilson is the first quarterback to begin his UK career 5-0 as the starting quarterback since Bill Ransdell in the first five games of the 1984 season.





ALPHABETICAL ROSTER

- 94* Abule Abadi-Fitzgerald, DT, Fr-RS, Lakeland, Fla.
- 84 B.J. Alexander, WR, Fr-HS, Miami Gardens, Fla.
- 23* Tyrell Ajian, S, Fr-RS, Mansfield, Ohio
- 82 Josh Ali, WR, So-1L, Hollywood, Fla.
- 41 Josh Allen, OLB, Sr-3L, Montclair, N.J.
- 64 George Asafo-Adjei, OT, Sr-3L, West Chester, Ohio
- 8* Derrick Baity Jr., CB, Sr-3L, Tampa, Fla.
- 2 Dorian Baker, WR, Sr-3L, Cleveland Heights, Ohio
- 39 Elijah Barnett, OLB, Jr-Sq, Lexington, Ky.
- 80 Brenden Bates, TE, Fr-HS, Cincinnati, Ohio
- 37* Tyler Beisner, WR, Fr-HS, Goshen, Ky.
- 23* Brayden Berezowitz, WR, Jr-Sq, Lexington, Ky.
- 27* Bryan Berezowitz, WR, Jr-Sq, Lexington, Ky.
- 29* Zac Berezowitz, WR, Fr-HS Lexington, Ky.
- 53 Blake Best, LS, Jr-2L, Duluth, Ga.
- 95* Quinton Bohanna, NG, So-1L, Cordova, Tenn.
- 33 David Bouvier, WR, Sr-Sq, Lexington, Ky.
- 1 Lynn Bowden Jr., WR, So-1L, Youngstown, Ohio
- 35* Immanuel Bowie, DB, Fr-HS, Lexington, Ky.
- 32* Jamari Brown, DB, 6-1, Sunrise, Fla.
- 95* Miles Butler, K, Sr-1L, Paducah, Ky.
- 90 T.J. Carter, DE, Jr-2L, Mableton, Ga.
- 8* Danny Clark, QB, Fr-RS, Columbus, Ohio
- 87 C.J. Conrad, TE, Sr-3L, LaGrange, Ohio
- 29* Yusuf Corker, S, Fr-RS, McDonough, Ga.
- Tyler Couch, OL, Fr-HS, Paintsville, Ky.Will Crum, WR, Fr-HS, Louisville, Kv.
- 48 Will Crum, WR, Fr-HS, Louisville, Ky. 35* John Daido, WR, So-Sq, Vienna, Va.
- 89 Allen Dailey Jr., WR, Fr-HS, Pinson, Ala.
- 56 Kash Daniel, LB, Jr-2L, Paintsville, Ky.
- 20* Kengera Daniel, DE, Sr-3L, Raleigh, N.C.
- 44 Jamin Davis, LB, Fr-RS, Ludowici, Ga.
- 76 Sebastien Dolcine, OT, Fr-RS, Hollywood, Fla.
- 27* Cedrick Dort Jr., DB, So-1L, Palm Beach Gardens, Fla.
- 61 Austin Dotson, OT, Fr-RS, Belfry, Ky. (Belfry)
- 98 Tymere Dubose DT, Sr-3L, Youngstown, Ohio
- 93* Max Duffy, P, So-TR, Perth, Australia
- 31* Darren Edmond, WR, Fr-HS, Norman, Okla.
- 7 Mike Edwards, S, Sr-3L, Cincinnati, Ohio
- 81 Isaiah Epps, WR, So-1L, Jenks, Okla.79 Luke Fortner, OT. So-1L, Svlvania. O
- 79 Luke Fortner, OT, So-1L, Sylvania, Ohio 86* Brandon Frazier, DE. 6-2, New Orleans, La.
- oo Biailuuli Fiaziei, DE. 0-2, New Ollealis, La
- 37* Stanley Garner, CB, Fr-HS, Parkway, Fla.
- 94* Colin Goodfellow, P, So-Sq, Cleveland, Ohio 3* Jordan Griffin, S, Jr-2L, Riverdale, Ga.
- 69 Collin Hartmann, DE, Fr-HS, Somerset, Ky.
- 55 Committatinianii, DE, F1-115, Somerset, Ry.
- 55 Davoan Hawkins, DL, Fr-HS, Lauderhill, Fla.
- 19 Akeem Hayes, WR, Fr-HS, Hollywood, Fla.
- 36* Patrick Henschen, TE, So-Sq, Newport, Ky.
- 40 Jackson High, LB, So-Sq, Union, Ky.12* Gunnar Hoak, QB, So-Sq, Dublin, Ohio
- 68 Kenneth Horsey, OL, Fr-HS, Sanford, Fla.
- 92 Phil Hoskins, DL, Jr-1L, Toledo, Ohio
- 13 Zy'Aire Hughes, WR, So-1L, Paducah, Ky.
- 52 Drake Jackson, C, So-1L, Versailles, Ky.
- 6 Lonnie Johnson Jr., CB, Sr-1L, Gary, Ind.
- 28 Zach Johnson, RB, Jr-1L, Cincinnati, Ohio
- 34 Jordan Jones, LB, Sr-3L, Youngstown, Ohio
- 58 Alex King, OLB, Fr-RS, Mason, Ohio
- 5 Sihiem King, RB, Sr-3L, Colquitt, Ga.
- 70 Darian King, KB, 31-3E, Colquitt, Ga.

NUMERICAL ROSTER

			NOI	VIER	ICAL	RUSTER
1	Lynn Bowden Jr.	WR	6-1	195	So-1L	Youngstown, Ohio (Warren Harding)
2	Dorian Baker	WR	6-3	205	Sr-3L	Cleveland Heights, Ohio (Cleveland Heights)
3*	Terry Wilson	QB	6-3	205	So-JC	Oklahoma City, Okla. (Garden City CC/Oregon/Del City)
3*	Jordan Griffin	S	6-0	194	Jr-2L	Riverdale, Ga. (Jonesboro)
4	Joshua Paschal	DL	6-3	278	So-1L	Olney, Md. (Our Lady of Good Counsel)
5	Sihiem King	RB	5-9	172	Sr-3L	Colquitt, Ga. (Colquitt County)
6	Lonnie Johnson Jr.	CB	6-3	206	Sr-1L	Gary, Ind. (Garden City CC/Gary West Side)
7	Mike Edwards	S	6-0	201	Sr-3L	Cincinnati, Ohio (Winton Woods)
8*	Derrick Baity Jr.	CB	6-3	188	Sr-3L	Tampa, Fla. (H.B. Plant)
8*	Danny Clark	QB	6-2	232	Fr-RS	Columbus, Ohio (Archbishop Hoban)
9	Davonte Robinson	S	6-2	200	So-1L	Lexington, Ky. (Henry Clay)
10	Asim "A.J." Rose	RB	6-1	208	So-1L	Cleveland, Ohio (Garfield Heights)
11	Tavin Richardson	WR	6-3	207	Jr-2L	Greer, S.C. (Byrnes)
12*	Gunnar Hoak	QB	6-4	206	So-Sq	Dublin, Ohio (Dublin Coffman)
12*	Chance Poore	K	6-2	210	Fr-HS	Anderson, S.C. (Westside)
13	Zy'Aire Hughes	WR	6-1	182	So-1L	Paducah, Ky. (McCracken County)
14	Ahmad Wagner	WR	6-5	238	Jr-TR	Huber Heights, Ohio (Iowa/Wayne)
15*	Kolbe Langhi	QB	6-4	209	Fr-HS	Hopkinsville, Ky. (Christian County)
15*	Jordan Wright	OLB	6-5	236	Fr-RS	Fort Lauderdale, Fla. (Dillard)
17	Walker Wood	QB	6-0	190	Fr-RS	Lexington, Ky. (Lafayette)
18	Clevan Thomas Jr.	WR	5-11	207	So-1L	Miami, Fla. (Charles W. Flanagan)
19	Akeem Hayes	WR	5-8	153	Fr-HS	Hollywood, Fla. (Chaminade-Madonna)
20*	Kengera Daniel	DE	6-5	235	Sr-3L	Raleigh, N.C. (Millbrook)
20*	Kavosiey Smoke	RB	5-9	219	Fr-HS	Wetumpka, Ala. (Wetumpka)
21	Chris Westry	CB	6-4	197	Sr-3L	Orange Park, Fla. (Oakleaf)
22	Chris Oats	LB	6-3	228	Fr-HS	Cincinnati, Ohio (Winton Woods)
23*	Brayden Berezowitz	WR	5-9	180	Jr-Sq	Lexington, Ky. (Henry Clay)
23*	Tyrell Ajian	S	6-0	187	Fr-RS	Mansfield, Ohio (Madison Comprehensive)
24	Christopher Rodriguez Jr.		5-11	218	Fr-HS	McDonough, Ga. (Ola)
25*	Brett Slusher	WR	6-2	193	Jr-Sq	Fort Mitchell, Ky. (Beechwood)
25*	Darius West	S	6-0	210	Sr-3L	Lima, Ohio (Central Catholic)
26*	Benny Snell Jr.	RB	5-11	223	Jr-2L	Westerville, Ohio (Westerville Central)
26*	Michael Nesbitt	DB	6-0	196	Fr-RS	Fort Lauderdale, Fla. (Boyd Anderson)
27*	Cedrick Dort Jr.	DB	5-11	176	So-1L	Palm Beach Gardens, Fla. (Dwyer)
27*	Bryan Berezowitz	WR	5-9	180	Jr-Sq	Lexington, Ky. (Henry Clay)
28	Zach Johnson	RB	5-10	185	Jr-1L	Cincinnati, Ohio (Colerain)
29*	Zac Berezowitz	WR	5-11	180	Fr-HS	Lexington, Ky. (Henry Clay)
29*	Yusuf Corker	S	6-0	185	Fr-RS	McDonough, Ga. (Woodland)
30*	Domonique Williams	СВ	5-10	184	Jr-JC	Knoxville, Tenn. (Highland CC/Fulton)
30*	Donald Smith	RB	5-6	170	So-Sq	Harrodsburg, Ky. (Mercer County)
31*	Darren Edmond	WR	5-11	184	Fr-HS	Norman, Okla. (Paul Laurence Dunbar - KY)
31*	Jamar Watson	OLB	6-3	234	So-1L	Forestville, Md. (Bishop McNamara)
32* 32*	Jamari Brown	DB	6-1	187	Fr-HS	Sunrise, Fla. (Blanche Ely)
	Tyler Markray	RB		214		West Bloomfield, Mich. (Walled Lake Central)
33	David Bouvier	WR	5-9 6-2	168 218	Sr-Sq	Lexington, Ky. (Lexington Catholic)
34 35*	Jordan Jones	LB DB	6-2 5-9		Sr-3L	Youngstown, Ohio (Cardinal Mooney)
35* 35*	Immanuel Bowie John Daido	DB WR	5-9 6-5	167 213	Fr-HS So-Sq	Lexington, Ky. (Tatescreek) Vienna, Va. (Oakton)
36*	Patrick Henschen	TE	6-6	213	So-Sq	Newport, Ky. (Newport Central Catholic)
36*			6-2		50-5q Fr-HS	Pompano Beach, Fla. (Deerfield Beach)
37*	Ashtan Pierre Tyler Beisner	LB WR	5-9	200 142	Fr-HS	Goshen, Ky. (North Oldham)
37*	Stanley Garner	CB	5-9 6-1	171	Fr-HS	Parkway, Fla. (Dillard)
38	William Nalty	LB	6-0	228	So-Sq	Metairie, La. (Metairie Park Country Day)
38 39	Elijah Barnett	LB	6-3	238	Jr-Sq	Lexington, Ky. (Henry Clay)
39 40	Jackson High	LB	5-11	238	So-Sq	Union, Ky. (Ryle)
41	Josh Allen	OLB	6-5	260	Sr-3L	Montclair, N.J. (Montclair)
42	Tristan Yeomans	LS	6-2	208	Sr-2L	Waycross, Ga. (Ware County/New Mexico Military)
43	DeAndre Square	LB	6-1	208	Fr-HS	Detroit, Mich. (Cass Tech)
43 44	Jamin Davis	LB	6-4	208	Fr-RS	Ludowici, Ga. (Long County)
45	Jaylen Scott	DB	5-10	200		Clarksville, Tenn. (Kenwood/ASA College Miami)
46	Drew Schlegel		35-10	218	Jr-Sq	Parker, Colo. (Regis Jesuit)
47	Harold Lacy	LB	6-2	225	So-TR	Memphis, Tenn. (Middle Tennessee/Cordova)
47	Will Crum	WR	6-6	195	Fr-HS	Louisville, Ky. (St. Xavier)
49	Shawn Lawson	DE	6-3	220	Fr-HS	Jonesboro, Ga. (Jonesboro)
50	Marquan McCall	DL	6-3	368	Fr-HS	Detroit, Mich. (Oak Park)
	qualititicali			200		Decidit, When (Out Falk)





Versailles, Ky. (Woodford County)

47	Harold Lacy, LB, So-TR, Memphis, Tenn.
15*	Kolbe Langhi, QB, Fr-HS, Hopkinsville, Ky.
49	Shawn Lawson, DE, Fr-HS, Jonesboro, Ga.
78	Nick Lewis, OT, Fr-HS, Jacksonville, Fla.
59	Kordell Looney, DT, So-1L, Springfield, Ohio
93*	Jerquavion Mahone, DL, Fr-HS, Jordan City, Ga.
32*	Tyler Markray, RB, Fr-HS, West Bloomfield, Mich.
50	Marquan McCall DL, 6-3, Detroit, Mich.
86*	Grant McKinniss, P, Jr-1L, Findlay, Ohio
99	Adrian Middleton, DT, Sr-3L, Bowling Green, Ky.
38	William Nalty, LB, So-Sq, Metairie, La.
73	Matthew Napier, OT, Fr-HS, Nicholasville, Ky.
26*	Michael Nesbitt, DB, Fr-RS, Fort Lauderdale, Fla.
22	Chris Oats, LB, Fr-HS, Cincinnati, Ohio
85	Bryce Oliver, WR, Fr-HS, Fort Lauderdale, Fla.
4	Joshua Paschal, DL, So-1L, Olney, Md.
36*	Ashtan Pierre, LB, Fr-HS, Pompano Beach, Fla.
12*	Chance Poore, K, Fr-HS, Anderson, S.C.
72	E.J. Price, OL, So-TR, Lawrenceville, Ga.
11	Tavin Richardson, WR, Jr-2L Greer, S.C.
83	Justin Rigg, TE, Jr-2L, Springboro, Ohio
9	Davonte Robinson, S, So-1L, Lexington, Ky.
24	Christopher Rodriguez Jr., RB, Fr-HS,McDonough, Ga.
10	Asim "A.J." Rose, RB, So-1L, Cleveland, Ohio
96	Matt Ruffolo, K, So-Sq, Centerville, Ohio
46	Drew Schlegel, TE/FB, Jr-Sq, Parker, Colo.
45	Jaylen Scott, DB, So-TR, Clarksville, Tenn.
25*	Brett Slusher, WR, Jr-Sq, Fort Mitchell, Ky.
30*	Donald Smith, RB, So-Sq, Harrodsburg, Ky.
20*	Kavosiey Smoke, RB, Fr-HS, Wetumpka, Ala.
26*	Benny Snell Jr., RB, Jr-2L, Westerville, Ohio
43	DeAndre Square, LB, Fr-HS, Detroit, Mich.
65	"Bunchy" Stallings, OG, Sr-2L, McComb, Miss.
71	Logan Stenberg, OG, Jr-2L, Madison, Ala.
91	Calvin Taylor Jr., DE, Jr-1L, Augusta, Ga
18	Clevan Thomas Jr., WR, So-1L, Miami, Fla.
63	Sam Turner, OT, Fr-HS, Hazard, Ky.
88	Keaton Upshaw, TE, Fr-HS, Lima, Ohio
14	Ahmad Wagner, WR, Jr-TR, Huber Heights, Ohio
66	Naasir Watkins, OL, Fr-RS, Laurel, Md.
31*	Jamar Watson, OLB, So-1L, Forestville, Md.
25*	Darius West, S, Sr-3L, Lima, Ohio
21	Chris Westry, CB, Sr-3L, Orange Park, Fla.
97	Chris Whittaker, OLB, Fr-RS, Hollywood, Fla.
30*	Domonique Williams, CB, Jr-JC, Knoxville, Tenn.
3*	Terry Wilson, QB, So-JC, Oklahoma City, Okla.
60	Quintin Wilson, C, Fr-HS, Cincinnati, Ohio
	Mason Wolfe, OT, Jr-1L, Henderson, Ky.
77 17	Walker Wood, QB, Fr-RS, Lexington, Ky.
17 15*	Jordan Wright, OLB, Fr-RS, Fort Lauderdale, Fla.
	Tristan Yeomans, LS, Sr-2L, Waycross, Ga
42 67	Landon Young, OT, Jr-2L, Lexington, Ky.
67	Landon foung, O1, 11-2L, Lexington, Ky.

52	Drake Jackson	С	6-2	303	So-1L
53	Blake Best	LS	6-1	220	Jr-2L
55	Davoan Hawkins	DL	6-2	271	Fr-HS
56	Kash Daniel	LB	6-1	242	Jr-2L
58	Alex King	OLB	6-3	236	Fr-RS
59	Kordell Looney	DT	6-3	297	So-1L
60	Quintin Wilson	С	6-1	311	Fr-HS
61	Austin Dotson	OT	6-6	322	Fr-RS
62	Tyler Couch	OL	6-1	243	Fr-HS
63	Sam Turner	OL	6-10	310	Fr-HS
64	George Asafo-Adjei	OT	6-5	315	Sr-3L
65	"Bunchy" Stallings	OG	6-3	305	Sr-2L
66	Naasir Watkins	OL	6-5	318	Fr-RS
67	Landon Young	OT	6-7	305	Jr-2L
68	Kenneth Horsey	OL	6-3	332	Fr-HS
69	Collin Hartmann	DL	6-4	265	Fr-HS
70	Darian Kinnard	OL	6-5	357	Fr-HS
71	Logan Stenberg	OG	6-6	320	Jr-2L
72	E.J. Price	OL	6-6	305	So-TR
73	Matthew Napier	OL	6-6	329	Fr-HS
76	Sebastien Dolcine	OT	6-4	318	Fr-RS
77	Mason Wolfe	OT	6-6	315	Jr-1L
78	Nick Lewis	OT	6-9	350	Fr-HS
79	Luke Fortner	OT	6-6	293	So-1L
80	Brenden Bates	TE	6-4	240	Fr-HS
81	Isaiah Epps	WR	6-2	181	So-1L
82	Josh Ali	WR	6-0	181	So-1L
83	Justin Rigg	TE	6-6	257	Jr-2L
84	B.J. Alexander	WR	6-3	178	Fr-HS
85	Bryce Oliver	WR	6-1	209	Fr-HS
86*	Brandon Frazier	DE	6-2	243	Fr-RS
86*	Grant McKinniss	Р	6-1	200	Jr-1L
87	C.J. Conrad	TE	6-5	252	Sr-3L
88	Keaton Upshaw	TE	6-5	234	Fr-HS
89	Allen Dailey Jr.	WR	6-2	202	Fr-HS
90	T.J. Carter	DE	6-4	265	Jr-2L
91	Calvin Taylor Jr.	DE	6-9	300	Jr-1L
92	Phil Hoskins	DL	6-5	306	Jr-1L
93*	Max Duffy	Р	6-1	194	So-TR
93*	Jerquavion Mahone	DL	6-3	308	Fr-HS
94*	Colin Goodfellow	Р	6-2	218	So-Sq
94*	Abule Abadi-Fitzgerald	DT	6-6	281	Fr-RS
95*	Quinton Bohanna	NG	6-4	340	So-1L
95*	Miles Butler	K	5-9	165	Sr-1L
96	Matt Ruffolo	K	5-11	215	So-Sq
97	Chris Whittaker	OLB	6-3	227	Fr-RS
98	Tymere Dubose	DT	6-5	315	Sr-3L
99	Adrian Middleton	DT	6-3	298	Sr-3L

Duluth, Ga. (Peachtree Ridge) Lauderhill, Fla. (Chaminade-Madonna) Paintsville, Ky. (Paintsville) Mason, Ohio (William Mason) Springfield, Ohio (Springfield) Cincinnati, Ohio (Turpin) Belfry, Ky. (Belfry) Paintsville, Ky. (Paintsville) Hazard, Ky. (Perry County Central) West Chester, Ohio (Lakota West) McComb, Miss. (Spain Park) Laurel, Md. (Our Lady of Good Counsel) Lexington, Ky. (Lafayette) Sanford, Fla. (Sanford Seminole) Somerset, Ky. (Somerset) Knoxville, Tenn. (St. Ignatius - Ohio) Madison, Ala. (James Clemens) Lawrenceville, Ga. (USC/Archer) Nicholasville, Ky. (East Jessamine) Hollywood, Fla. (Miramar) Henderson, Ky. (Henderson County) Jacksonville, Fla. (The Bolles School) Sylvania, Ohio (Sylvania Northview) Cincinnati, Ohio (Archbishop Moeller) Jenks, Okla. (Jenks) Hollywood, Fla. (Chaminade-Madonna) Springboro, Ohio (Springboro) Miami Gardens, Fla. (Chaminade-Madonna) Fort Lauderdale, Fla. (Dillard) New Orleans, La. (Jackson State/John Ehret) Findlay, Ohio (Findlay) LaGrange, Ohio (Keystone) Lima, Ohio (Lima Senior) Pinson, Ala. (Pinson Valley) Mableton, Ga. (Whitefield Academy) Augusta, Ga. (Augusta Christian) Toledo, Ohio (Highland CC/Whitmer) Perth, Australia (Curtin Univ./Kent Street) Jordan City, Ga. (Manchester) Cleveland, Ohio (St. Ignatius) Lakeland, Fla. (Victory Christian Academy) Cordova, Tenn. (Cordova) Paducah, Ky. (Tilghman) Centerville, Ohio (Archbishop Alter) Hollywood, Fla. (Chaminade-Madonna) Youngstown, Ohio (Youngstown Christian) Bowling Green, Ky. (South Warren)

PRONOUNCIATION GUIDE

Abule (ah-BOO-lay) Abadi (ah-BODY) Fitzgerald George Asafo (ah-SAH-fo)-Adjei (ad-JAY)

Tyrell Ajian (a-jun)

Derrick Baity (same as "batey")

David Bouvier (Boo-VEE-ay)

Lynn Bowden (BO-den - long "o sound)

Bryan, Brayden and Zac Berezowitz: Berezowitz

(BREZ-o-wits)

Yusuf (YOU-suf) Corker John Daido (DAY-doe) Kengera (ken-JAIR-uh) Daniel Jamin (JAY-min) Davis

Tymere Dobose (du-BOSE)

Sebastien Dolcine (dole-SEEN) Davoan (day-VEE-on) Hawkins Patrick Henschen (HEN-chen)

Zy'Aire (ZY-air) Hughes

Sihiem (sah-HEEM) King

Jerquavion (jer-QUAY-vee-on) Mahone

Tavin (TAY-vin) Richardson Drew Schlegel (SHLAY-gul)

Kavosiey (kah-VAH-see-ay) Smoke

Clevan (clee-VAN - like the van you drive) Thomas

Naasir (nah-SEER) Watkins Tristan Yeomans (YO-mans)



UK Media Relations Susan Lax

WEEKLY MEDIA SCHEDULE - WEEK 8 - VANDERBILT GAME

859.608.5019 slax0@uky.edu

Monday - 15	Tuesday - 16	Wednesday - 17	Thursday - 18	Friday - 19	Saturday - 20	Sunday - 21
Stoops news conference - Noon ET Mark Stoops Call-In Show: 6-7 p.m. ET UK Sports Network	Interview request deadline 5:30 p.m., offensive players/ coaches	Interview request deadline 5:30 p.m., defensive players/ coaches	Coach Stoops media availability after practice, 5:20 p.m.	No availability	Vanderbilt at UK 7:30 p.m. ET Kroger Field SEC Network	No availability

QUICK FACTS

Location: Lexington, Ky. Founded: 1865 Enrollment: 30,000 Nickname: Wildcats

Colors: Blue (PMS 286) and White Conference: Southeastern (Eastern Division)

Stadium: Kroger Field (61,000) President: Dr. Eli Capilouto Athletics Director: Mitch Barnhart Faculty Representative: Joseph L. Fink III

COACHING STAFF

Assistant Coaches: Steve Clinkscale, defensive backs

Eddie Gran, assistant head coach offense/ running backs

Darin Hinshaw, co-offensive coordinator,

Dean Hood, special teams coordinator, defensive backs

Matt House, defensive coordinator/inside linebackers

Derrick LeBlanc, defensive line

Vince Marrow, tight ends, recruiting coord. John Schlarman, offensive line

Michael Smith, wide receivers Brad White, outside linebackers

Graduate Assistant Coaches:

Michael Colosimo, offense Evan McKissack, offense Courtney Love, defense

Maxwell Smith, defense

Quality Control:

Josh Estes-Waugh, quality control Tommy Mangino, quality control Louie Matsakis, quality control Josh Pruitt, quality control Dillon Sanders, quality control

FOOTBALL ATHLETICS COMMUNICATIONS AND PUBLIC RELATIONS STAFF DIRECTORY

Assistant AD/Athletics Communications and PR/ Stoops Contact

Tony Neely - 859-576-9943 (cell) tneely@uky.edu

Associate Athletics Communications and PR **Director/Football Contact**

Susan Lax - 859-608-5019 (cell) slax0@uky.edu

Assistant Athletics Communications and PR **Director/Secondary Football Contact** Matt May - 859-806-7463 (cell) matt.may@uky.edu

Associate Athletics Communications and PR Director/Credentials and Press Box Coordinator Evan Crane - 859-257-8431 wesley.crane@uky.edu

Office Coordinator

Stephanie Guy - 859-257-3838 stephanie.guy@uky.edu

MEDIA INFORMATION

CREDENTIAL REQUESTS

Media credentials for the 2018 University of Kentucky football home schedule should be requested online at www.sportssystems.com/kentucky.

Credentials should be requested by the sports editor/director of the media entity. All of the

credential requests from a media outlet should go on one credential form. If you have any questions, please contact Evan Crane at 859-257-3838.

Credentials for away games should be requested through the home team media relations director.

UK WEBSITE -- UKATHLETICS.COM

Visit the official University of Kentucky Athletics web site at UKathletics.com. The official Southeastern Conference web site is secsports.com.

UK MEDIA CONFERENCE

Every Monday - excluding bye weeks - head coach Mark Stoops will host a news conference/ luncheon in the Kroger Field Media Room inside Gate 1. Lunch will be served at 11:15 a.m. in the recruiting room by Gate 14 with Coach Stoops talking at Noon in the media room.

UK NEWS CONFERENCE VIDEO

The Mark Stoops news conferences held on Mondays during the season will be available to the media for video download through XOS Video. E-mail Susan Lax for access information.

SEC HEAD COACHES' TELECONFERENCE

The SEC head coaches' teleconference is on Wednesdays from 11 a.m. to 1 p.m. ET. Coach Mark Stoops' time slot is 12:40 p.m. The call-in number is 877-381-5694. A passcode will be issued each week by the SEC office.

INTERVIEWS AT PRACTICE

Interviews will be conducted at the Joe Craft Football Training Center or by telephone at the conclusion of each practice on Tuesdays and Wednesdays.

COLLEGEPRESSBOX.COM

Collegepressbox.com is the official media website for Division I football. Access and download weekly game notes, quotes, statistics, media guides, headshots, logos and more for each conference and its member schools. Login information will be distributed to accredited media or you can apply for a password at collegepressbox.com/password.

FOLLOW KENTUCKY FOOTBALL ON SOCIAL MEDIA



@UKFootball @UKCoachStoops @CoachMHouse @CoachDeanHood @CoachMichaelSmi @CoachWhiteFB

@DLTough @CoachHinshaw @vincemarrow @CoachSchlarman @CoachGran @coachclink



Kentucky Football

Kentucky Wildcats



@UKFootball



UKStoopsTroops







SEC STANDINGS								
EASTERN DIVIS	EASTERN DIVISION							
Team	SEC	Pct.	All	Pct.				
Georgia	4-1	.800	6-1	.857				
Florida	4-1	.800	6-1	.857				
KENTUCKY	3-1	.750	5-1	.833				
South Carolina	2-3	.400	3-3	.500				
Tennessee	1-2	.333	3-3	.500				
Missouri	0-3	.000	3-3	.500				
Vanderbilt	0-3	.000	3-4	.429				
WESTERN DIVI	SION							
Team	SEC	Pct.	All	Pct.				
Alabama	4-0	1.000	7-0	1.000				
LSU	3-1	.750	6-1	.857				
Texas A&M	3-1	.750	5-2	.714				
Ole Miss	1-2	.333	5-2	.714				
Miss. State	1-2	.333	4-2	.667				
Auburn	1-3	.250	4-3	.571				
Arkansas	0-4	.000	1-6	.143				

WEEK EIGHT IN SEC

OCTOBER 20

VANDERBILT AT KENTUCKY
7:30 p.m.; SEC NETWORK

Auburn at Ole Miss Noon; ESPN

Tulsa at Arkansas Noon; SEC Network

Alabama at Tennessee 3:30 p.m.; CBS

Memphis at Missouri 4 p.m.; SEC Network

Mississippi State at LSU 7 p.m.; ESPN

All times ET

- The 28-7 win over Mississippi State was UK's largest margin of victory vs. a ranked team since 1993 (Ole Miss, 21-0), the fewest points allowed vs. a ranked opponent and fewest yards allowed to a ranked team since that same game.
- Kentucky ended a 31-game drought against Florida with its 27-16 win in Gainesville on Sept. 8. UK's last win in Gainesville had been in 1979.
- This is Coach Mark Stoops' sixth season in Lexington and the Wildcats have either matched or exceeded the previous season's win total in each of the past five seasons.
- UK is one of only two schools in the nation that has tied or improved its win total in each of the last five seasons. The other is New Mexico State.
- Last season, the Wildcats finished 7-6, overall 4-4 in the SEC. It marked the first time in 40 years that UK has won at least seven games and finished at least .500 in the SEC in back-to-back seasons. It was UK's second consecutive 4-4 league mark, the first time the Wildcats have achieved that since 1998-99.
- UK finished third in the SEC Eastern Division in 2017 and second in 2016, marking UK's highest finishes since the league split into division in 1992.
- The Cats have appeared in back-to-back bowl games for the first time since 2009 and 2010.
- Five Wildcats have received preseason all-conference recognition, led by the sturdy legs of junior running back Benny Snell Jr. and the explosive playmaking of senior tight end C.J. Conrad on offense as well as the dynamic pass rushing of senior linebacker Josh Allen and Mr. Consistency senior saftey Mike Edwards on defense. Sophomore all-purpose player Lynn Bowden Jr., has also been recognized as a receiver and return specialist.
- Six Wildcats are on national award watch lists. <u>Josh Allen</u> Bednarik Award and Butkus Award; <u>Lynn Bowden Jr.</u> Paul Hornung Award; <u>C.J. Conrad</u> Allstate FCA Good Works Team, Mackey Award; Wuerffel Trophy; <u>Mike Edwards</u> Bednarik Award, Thorpe Award, Bronko Nagurski Trophy; <u>Benny Snell Jr.</u> Doak Walker Award, Maxwell Award, Walter Camp Player of the Year; <u>Max Duffy</u> Ray Guy Award
- UK had a new starting quarterback in the opener for the fourth consecutive season (2015 Patrick Towles, 2016 Drew Barker, 2017 Stephen Johnson, 2018 Terry Wilson) and eighth time in the past nine years (2010 Mike Hartline, 2011 Morgan Newton, 2012 Maxwell Smith, 2013 Jalen Whitlow.

CATS RANKED IN NATIONAL POLLS; FIRST TIME SINCE 2007

- Kentucky entered the national polls on Sept. 23 after defeating Mississippi State. It is the first time the Cats have been ranked since the 2007 season.
- The Cats now are No. 14 in the Associated Press poll and No. 17 in the coaches' poll.
- UK has been ranked three consecutive weeks for the first time since the 2007 team appeared in the polls for six consecutive weeks from Sept. 16 to Oct. 21.

GAME PROMOTIONS / VANDERBILT

- This is the 103rd anniversary of UK's first Homecoming game. The first one occurred on Nov. 25, 1915, as Kentucky defeated Tennessee 6-0. Early records are incomplete, but UK has hosted a Homecoming game every year since 1946 and owns a 51-21 record in those contests.
- During this weekend, Homecoming, Ag Roundup, Family Weekend, the Golden Wildcat Reunion, several college reunions and Alumni Band Reunion will take place. A complete listing of details and information are available at http://www.ukalumni.net/homecoming.
- A Homecoming King and Queen will be crowned at halftime of the game.
- Saturday's honorary captain is former LB/RB Wilbur Hackett (1968-70) Hackett served as a
 pioneer of integration in SEC football, becoming the first African-American team captain in SEC
 history in 1969 ... Began his career playing with the freshman team, and later served as a threeyear varsity starter, earning sophomore All-SEC honors in 1968 ... Was also named UK's co-Most
 Valuable Player as a senior and later served as a graduate assistant coach for two seasons ...
 Inducted into the UK Athletics Hall of Fame in 2009.
- The Cat Walk presented by Chevy is slated for 5:15 p.m. ET and will last until 30 minutes prior to the game's 7:30 p.m. ET kickoff. During the concert, the members of the team will make their way from the JCTF through Gate 12 and into the stadium. Fans are welcome to cheer the Wildcats as they enter Kroger Field.

SCOUTING VANDERBILT

- Vanderbilt is 3-4 on the season and 0-3 in league play. The Commodores are coming off a 37-27 loss at home vs. Florida.
- Vanderbilt is averaging 389.7 yards per game and has an accomplished passing attack that
 features quarterback Kyle Shurmer, who has 11 touchdown passes. The 'Dores average 238.1
 yards per game through the air.



KENT	UCKY	IN THE PO	LLS
DATE	<u>AP</u>	<u>COACHES</u>	<u>BCS</u>
Preseason	RV	RV	
Week 2	-	RV	
Week 3	RV	RV	
Week 4	RV	RV	
Week 5	17	17	
Week 6	13	15	
Week 7	18	20	
Week 8	14	17	
Week 9			
Week 10			
Week 11			
Week 12			
Week 13			
Week 14			
Week 15			

2018 OPPONENTS IN THE POLLS

AP	COACHES
-	-
11	12
-	-
22	RV
-	RV
17	18
-	-
-	-
8	6
-	-
-	-
-	-
	11 - 22 - 17 -

	COMPARISON STATS	
KENTUCKY		VANDERBILT
5-1	Record	3-4
3-1	Conference Record	0-3
29.3	Scoring/game	25.4
369.0	Total Offense/game	389.7
223.5	Rushing/game	151.6
	Passing/game	
	Kickoff Returns (avg.)	
6.4	Punt Returns (avg.)	10.8
	Punting (avg)	
	Time of Possession	
41.7	Third-Down Conv. (pct)	34.1
	Fourth-Down Conv. (pct)	
	Points Allowed/game	
	Total Defense/game	
	Rushing Defense/game	
	Passing Defense/game	

- Vanderbilt receiver Kalija Lipscomb is one of the SEC's best, having caught 49 passes for 560
 yards and six scores already this season. He is second in the league in receptions and receiving
 TDs.
- Running back Ke'Shawn Vaughn has rushed for 495 yards and five touchdowns while averaging 6.9 yards per carry.
- Senior linebacker Jordan Griffin is second in the SEC in tackles with 68 stops.

SERIES VS. VANDERBILT

- Kentucky leads the all-time series 44-42-4, including 24-15-2 in Lexington.
- UK has won six of the past eight meetings that have taken place in Lexington.
- UK is riding back-to-back wins over the Commodores, including a 44-21 victory in Nashville last November.
- UK has held Vanderbilt to 22 points or less in each of the past five meetings.
- The first meeting between the schools came in 1896, a 6-0 Vanderbilt win in Nashville. Of SEC teams, only the Tennessee series dates back further (1893).
- Throughout the series' history it has typically featured close outcomes. Thirty-six meetings have been decided by a touchdown or less in the series.
- The Cats rushed for 232 yards last season and held Vanderbilt to just 60.
- With 258 yards on the ground in 2016, UK is averaging 245.0 rushing yards in the past two games vs. Vanderbilt.
- Benny Snell Jr. had 116 yards and three touchdowns rushing on 17 carries vs. Vanderbilt last season.

KENTUCKY-VANDERBILT CONNECTIONS

- Kentucky has three players from the state of Tennessee on its roster: DL Quinton Bohanna (Cordova) and OL Darian Kinnard and DB Domonique Williams (Knoxville).
- Vanderbilt has one player from Kentucky: OL Saige Young (Versailles).

A UK WIN WOULD...

- Kentucky would be 6-1, their best seven-game start to a season since 2007 (also 6-1)
- Kentucky would be 4-1 in SEC play, their best five-game SEC start to a season since 1977 (5-0)
- Mark Stoops would tie Rich Brooks for the third most wins at Kroger Field by a Kentucky head coach (25)
- Mark Stoops would tie Harry Gamage for sixth place on Kentucky's career wins list (32)
- Kentucky would have at least four SEC wins in three consecutive seasons for the first time in school history
- Kentucky would guarantee themselves a .500 record or better in SEC play for three consecutive seasons for the first time since 1953-1956 (four consecutive for that stretch)
- Kentucky would have their most SEC wins in a three-season span (12) since 1976-1978 (13)
- Kentucky would be 8-3 in their last 11 SEC home games, their best record in an 11 SEC home game span in Kroger Field history
- Kentucky would have 23 home wins over the last five seasons, their most home wins over a fiveseason span since 2006-2010 (23)







KENTUCKY BY THE NUMBERS

KENTUCKY	BY	TH	E	NUI	MBERS
				2018	
RecordSEC					
West					
East				2-0	13-19
Non-Conference					
Home					
Road					
Night					
Day					
TV Games					
ESPN					
ESPNU				1-0	3-5
ESPN2					
ESPNews SEC Network					
Fox Sports South					
CBS Sports Network				0-0	1-0
UK scores on 1st posse	ssion			2-0	11-12
Opp scores on 1st poss					
UK scores first					
Opponent scores first : UK leads after 1st quar					
Opponent leads after 1					
Teams are tied after 1s	tQ			2-0	7-7
UK leads at halftime					
Opponent leads at half Teams are tied at halft					
UK leads after 3rd qua					
Opponent leads after 3	BrdQ			0-0	3-32
Teams are tied after 3					
Game goes to overtime	2			0-1	1-2
Scoring less than 20 pt	s			0-1	2-21
Scoring 20+ points					
Scoring 30+ points Allowing less than 20 p					
Allowing 20+ points					
Allowing 30+ points					
UK has more total yard	ls			5-1	23-4
Opp. has more total yo	ls			0-0	8-33
UK has more rushing y					
Opp. has more rushing UK has more passing y					
Opp. has more passing					
Rushing for < 100 yds					
Rushing for over 100 y Rushing for 200+ yards					
Passing for 200+ yards					
Passing for 300+ yards					
UK has 100-yard rushe	r			3-0	20-10
Opp. has 100-yard rush					
No turnous				1 1	7.0
No turnovers One or two turnovers					
3 or more turnovers				1-0	4-5
No takeaways					
3 or more takeaways. UK has more penalties					
Opp. has more penaltic	es			3-0	16-21
Teams have equal pen	alties .			1-0	4-3
UK has more TOP				3-0	20-12
Opp. has more TOP					
111/2 1 6					6.5
UK defense scores Opponent defense sco					
UK returns KO/Punt fo					
Opp. returns KO/Punt					
Playing on natural gras	s			1-1	10-24
Playing on artificial sur					
In blue uniforms				1-0	5-2
In white uniforms In white unis/blue pan					
In blue unis/white pan					
In black uniforms				0-0	1-3
In blue uniforms/grey					
In grey uniforms In grey uniforms/blue					
3 ,o,			•		

MILESTONES TO WATCH

- Junior RB <u>Benny Snell Jr.</u> has 3,123 career rushing yards and is third all-time on Kentucky's
 career rushing list. He needs 210 yards to tie Moe Williams (3,333 from 1993-95) for second.
- Snell has 15 career 100-yard rushing games, which is second on UK's career chart. He needs three more to tie Sonny Collins (1972-75).
- Snell now has 40 career touchdowns, surpassing Randall Cobb (37) to become UK's all-time leader in career touchdowns.
- Snell ranks fourth on UK's career scoring list with 242 points. He needs one more touchdown to move past Joey Worley (246) for third place.
- Senior WR <u>Dorian Baker</u> has 97 career receptions and needs just three more to become the 16th player to reach 100 for his UK career. He needs 32 to crack UK's career top 10 list.
- Baker has 1,115 career receiving yards, ranking 25th in school history. He needs 85 yards to tie Steve Johnson (1,200 from 2006-07) for 24th.
- Senior TE <u>C.J. Conrad</u> counts nine touchdowns among his 66 career receptions, giving him a scoring grab once in every 7.3 catches.
- Senior S <u>Mike Edwards</u> has nine career interceptions. With one more he'd move into a tie for fourth with Larry Carter (1977-79), Buzz Burnam (1970-72) and Marcus McClinton (2004-08).
- Edwards has 269 career tackles and needs 31 to join the UK 300-tackle club. He would be the 19th member of that exclusive club.
- Senior LB <u>Josh Allen</u> has 20.5 career sacks, moving him into third place on UK's all-time list. He needs three sacks to tie Bud Dupree for second place in UK history.
- Senior CB <u>Derrick Baity Jr.</u> has 22 career pass breakups and needs four more to match Leonard Burress (2000-03), Eric Kelly (1997-2000) and Van Hiles (1993-96) for third on UK's career list.
- Kentucky would win their first five home games in a season for the first time since 2014 and the fifth time in Kroger Field history (1977, 1987, 2007, 2014)
- · Give UK three straight wins over Vanderbilt.
- Give UK three straight home wins over Vanderbilt.
- Make the Cats bowl eligible for the third consecutive season.
- Make it three consecutive wins at home over SEC opponents and 5-1 over the past six league games at Kroger Field.

IN OUR LAST GAME...

- Kentucky's defense did everything anyone could have expected of it. Then the Wildcats did more but Texas A&M prevailed in overtime on Oct. 6 in College Station, 20-14.
- In spite of being on the field for 75 plays and nearly 35 minutes, the defense kept the Cats in it at Texas A&M. Then, Derrick Baity forced a fumble and Darius West picked it up for a game-tying touchdown late in the fourth quarter.
- The first and only overtime period brought a sack on third-and-two and an ensuing missed field goal, while A&M ran four straight times for a touchdown.
- Record-setting running back Benny Snell Jr. was held to 60 yards on 13 carries, while quarterback
 Terry Wilson was sacked six times and completed 13-of-20 passes for 108 yards.
- Senior safety Darius West had a magnificent game, scoring a touchdown on a 40-yard fumble return, grabbing an interception, and leading the Wildcats with 10 tackles. He collected his third interception of the year early in the fourth quarter.
- Senior safety Mike Edwards had nine tackles, including three for loss.

OFFENSIVE PREVIEW

- "Balance" has been the hallmark of the Kentucky offense the last two seasons under Eddie Gran, UK assistant head coach for offense.
- The Wildcats have rushed for more than 2,000 yards and passed for more than 2,000 yards in each of the previous two campaigns, the first time in school history that UK has done so in back-to-back seasons.

BIG PLAYS SPUR KENTUCKY OFFENSE

- Before the season, UK assistant head coach for offense Eddie Gran noted the need for more big plays, and to this point, the Wildcats have done just that.
- In the first six games of the 2017 season, UK had eight offensive touchdown plays of at least 20 yards in length. This year, the Cats have already struck for 13 TDs of at least 20 yards.
- When you move the benchmark to 25-yard touchdowns, the contrast increases significantly. In the first six games of 2017, UK had just three touchdown plays of at least 25 yards in length. In 2018, the Cats have already struck for eight TDs of 25+ yards.



	TRACKING KENTUCKY'S OPPONENTS							
Opponent	UK vs. Opp	Opp. Record	Last Week	Next Game				
Central Michigan	Sept. 1	1-6	L, 23-24, at Ball State	at Western Michigan - Oct. 20				
at Florida	Sept. 8	6-1	W, 37-27, at Vanderbilt	vs. Georgia (Jacksonville) - Oct. 27				
Murray State	Sept. 15	3-3	W, 45-21, vs. Tennessee State	at Eastern Kentucky - Oct. 20				
Mississippi State	Sept. 22	4-2	W, 23-9, vs. Auburn	at LSU - Oct. 20				
South Carolina	Sept. 29	3-3	L, 23-26, vs. Texas A&M	vs. Tennessee - Oct. 27				
at Texas A&M	Oct. 6	5-2	W, 26-23, at South Carolina	at Mississippi State - Oct. 27				
Vanderbilt	Oct. 20	3-4	L, 27-37, vs. Florida	at Kentucky - Oct. 20				
at Missouri	Oct. 27	3-3	L, 10-39, at Alabama	vs. Memphis - Oct. 20				
Georgia	Nov. 3	6-1	L, 16-36, at LSU	vs. Florida (Jacksonville) - Oct. 27				
at Tennessee	Nov. 10	3-3	W, 30-24, at Auburn	vs. Alabama - Oct. 20				
Middle Tennessee	Nov. 17	3-3	L, 21-24, at Florida International	vs. Charlotte - Oct. 20				
at Louisville	Nov. 24	2-5	L, 20-38, at Boston College	vs. Wake Forest - Oct. 27				

• The long plays are also spurring UK's overall offensive numbers:

	<u>2017</u>	<u>2018</u>
Scoring Offense, points per game	25.5	29.3
Total Offense, yards per game	349.8	369.0

REACHING THE CENTURY MARK, TIMES TWO

- Kentucky is one of just six teams in FBS to have a pair of 100-yard rushers in two separate games this season.
- Against Florida, Benny Snell Jr. (175) and Terry Wilson (105) each topped the century mark, while Snell (125) and A.J. Rose (104) did so against Central Michigan.
- The other five schools to accomplish the feat include Mississippi State (three times), Louisiana (2), Maryland (2), Oregon (2) and Troy (2).

Quarterbacks

- Starting the season, quarterbacks coach Darin Hinshaw had a big challenge, as no quarterback on the roster had thrown a pass in a major-college game.
- Junior-college transfer Terry Wilson (sophomore eligibility) won the starting job and has started every game this season, completing 66.4 percent of his passes for 703 yards and three touchdowns. He's also dangerous as a runner with 304 yards and three TDs. Wilson, who redshirted as a freshman at Oregon, threw for 2,133 yards and 26 touchdowns last season in juro
- Wilson was the "Manning Quarterback of the Week" after accounting for 256 yards total offense and three touchdowns (one rushing, two passing) in the win at Florida.
- Sophomore Gunnar Hoak saw his first UK action vs. Central Michigan, entering the game in the second quarter and directing a touchdown drive just before halftime, capped by his 24-yard TD toss to David Bouvier. He also threw a touchdown pass in the win over Murray State.
- Redshirt freshman Danny Clark displayed a strong arm in practice last season and scored a twoyard rushing touchdown on his first career rushing attempt in the Murray State game.
- The quarterbacks were forced to replace Stephen Johnson, a tenacious leader who posted a 14-10 record as the primary QB and led UK to two bowl games in the last two seasons.
- Among Power 5 schools, Terry Wilson and Benny Snell Jr., have the fifth-most combined rushing yards for a quarterback/running back duo this season:

Most Combined Rushing Yards by a Quarterback/Running Back Duo in 2018

IVIUST CO	mbined Rushing raids by a Quarterback/Running back buo in 2016
1,147	Trace McSorley/Miles Sanders, Penn State
1,093	Skylar Thompson/Alex Barnes, Kansas State
1,080	TaQuon Marshall/Jordan Mason, Georgia Tech
1,053	Kellen Mond/Trayveon Williams, Texas A&M
1,003	Terry Wilson/Benny Snell Jr., Kentucky

Most Rushing Yards By Quarterback, Single Season, School History

304	Terry Wilson (2018)
618	Derrick Ramsey (1977)
771	Derrick Ramsey (1976)
909	Mike Fanuzzi (1974)

100-YARD RUSHERS			
Player	2018	Career	'18 Opponent
Benny Snell Jr.	3	15	C. Michigan Florida Mississippi St.
A.J. Rose	1	1	C. Michigan
Terry Wilson	1	1	Florida

100-YARD RECEIVERS				
Player 2018 Career '18 Opponent				
Player C.J. Conrad		1		

INTERCEPTIONS				
Player Darius West Mike Edwards Derrick Baity Jr. Tyrell Ajian Jamin Davis Chris Westry Josh Allen Jordan Griffin	2018 3 1 1 1 1	Career 4 9 6 1 1 2 1		

TRACKING SACK LEADERS				
Player	2018	Career		
Josh Allen	6.0	20.5		
Boogie Watson	3.0	5.0		
Phil Hoskins	2.0	2.0		
Jordan Jones	1.5	7.5		
Marquan McCall	1.0	1.0		
Chris Oats	1.0	1.0		
Calvin Taylor Jr.	1.0	2.0		
Tymere Dubose	0.5	0.5		
Josh Paschal		4.5		
T.J. Carter		3.0		
Mike Edwards		1.5		
Chris Westry		1.5		
Kengera Daniel		1.0		
Lonnie Johnson		1.0		
Adrian Middleton		1.0		

DOUBLE-FIGURE TACKLERS				
Player	2018	Career		
Kash Daniel	2	2		
Josh Allen	1	1		
Darius West	1	3		
Mike Edwards		9		
Jordan Jones		5		





2018 STAT LEADERS

PASSING			
UK	COMP-ATT-INT-YDS-TD		
Terry Wilson	75-113-5-703-3		
	RUSHING		
UK	ATT-YDS-TD		
Benny Snell Jr.	128-699-8		
Terry Wilson	66-304-3		
A.J. Rose	36-237-4		
	RECEIVING		
UK	REC-YDS-TD		
Lynn Bowden Jr.	27-273-2		
C.J. Conrad	16-114-0		
	TACKLES		

STAT SUPERLATIVES

TACKLES 47-3 INT, FR, TD

41-1.5 TFL, 5 QH

33.0-5.5 TFL, INT

37-10.5 TFL-6 Sack-2 FF

Most Games Played (min. 30): Josh Allen (44), Derrick Baity (44), Mike Edwards (44), Chris Westry (44), C.J. Conrad (42), Sihiem King (41), Dorian Baker (38), Jordan Jones (36), Adrian Middleton (36), Kash Daniel (32), Tavin Richardson (32), Logan Stenberg (31), T.J. Carter (30)

Most Games Started (min. 20): Mike Edwards (37), C.J. Conrad (35), Derrick Baity (35), Chris Westry (34), Adrian Middleton (31), Dorian Baker (30), Jordan Jones (28), Josh Allen (27)

Consecutive Games Started (min. 12): Mike Edwards (37), Adrian Middleton (31), Josh Allen (20), Logan Stenberg (19), Benny Snell (19), Bunchy Stallings (17), Darius West (17), Derrick Baity Jr. (14), Drake Jackson (13)

Consecutive Games with a Tackle (min. 12): Mike Edwards (40), Jordan Jones (29), Darius West (20), Derrick Baity (19)

Consecutive Games with a Reception (min. 5): C.J. Conrad (9), Lynn Bowden Jr. (7)

WHERE ARE THE COACHES?

<u>SIDELINE</u> Mark Stoops, Head Coach

UK

Darius West Kash Daniel

Josh Allen

Mike Edwards

Eddie Gran, HC Offense/RBs
Matt House, Defensive Coordinator, ILBs
Vince Marrow, Tight Ends
John Schlarman, Offensive Line
Michael Smith, Wide Receivers
Steve Clinkscale, Defensive Backs
Derrick LeBlanc, Defensive Line
Brad White, OLBs

PRESS BOX

Darin Hinshaw, Co-OC/Quarterbacks
Dean Hood, DBs, Special Teams

2018 TEAM CAPTAINS

Six players were voted team captains by their peers on Friday, Aug. 31. They are Josh Allen, George Asafo-Adjei, C.J. Conrad, Kash Daniel, Mike Edwards and Benny Snell Jr. The four game captains for each game will be decided on a week-by-week basis. They are listed below.

Central Michigan Josh Allen, George Ass Florida Josh Allen, Kash D Murray State George Asafo-Adjei, C.J. Miss. State Josh Allen, George Ass South Carolina Josh Allen, Kash D Texas A&M George Asa Vanderbilt. Missouri Georgia Tennessee.	Daniel, Mike Edwards, Benny Snell Jr. Conrad, Kash Daniel, Benny Snell Jr. afo-Adjei, C.J. Conrad, Mike Edwards Daniel, Mike Edwards, Benny Snell Jr. afo-Adjei, C.J. Conrad, Benny Snell Jr. TBD TBD TBD
Middle Tennessee	
204.07.112	

EDDIE GRAN RUSHING HISTORY					
SEASON	SCHOOL	TEAM RUSHING YDS/GM	1000-YARD RUSHER		
2017	Kentucky	161.7	Benny Snell Jr. (1,333)		
2016	Kentucky	234.2	Boom Williams (1,170); Benny Snell (1,1091)		
2015	Cincinnati	177.8			
2014	Cincinnati	156.5			
2013	Cincinnati	168.5			
2012	Florida State	205.9			
2011	Florida State	149.5			
2010	Florida State	171.4			
2009	Tennessee	157.2	Montario Hardesty (1,345)		
2008	Auburn	137.5			
2007	Auburn	156.9			
2006	Auburn	172.7			
2005	Auburn	194.1	Kenny Irons (1,293)		
2004	Auburn	183.3	Carnell Williams (1,165)		
2003	Auburn	184.6	Carnell Williams (1,307)		
2002	Auburn	203.7	Ronnie Brown (1,008)		
2001	Auburn	151.4			
2000	Auburn	163.3	Rudi Johnson (1,567)		
1999	Auburn	68			
1998	Ole Miss	173.1	Deuce McAllister (1,161)		
1997	Ole Miss	133.8			
1996	Ole Miss	102.2			
1995	Ole Miss	125.4			

Most Rushing Touchdowns By Quarterback, Single Season, School History

13 Derrick Ramsey (1977)
11 Mike Fanuzzi (1974)
10 Derrick Ramsey (1976)
3 Terry Wilson (2018)

PART OF THE GRAN-D DESIGN

- Since taking over the Kentucky running game upon his arrival in 2016, Eddie Gran has fashioned the Cats into one of the more physical and prolific rushing attacks not only in the SEC, but in the country. The Cats averaged 234.2 rushing yards per game in 2016, Gran's first in Lexington and then 161.7 yards per game last season. Those numbers are significant in that only twice in the previous 20 seasons had a UK offense rushed for more than 162 yards per game (2015 and 2009) and not for more than 200 per game since 1993 (210.5).
- Gran has mentored the likes of Benny Snell Jr. and Stanley "Boom" Williams at Kentucky, Chris Thompson, Devonta Freeman and James Wilder Jr. (Florida State), Montario Hardesty (Tennessee), Carnell Williams, Ronnie Brown, Kenny Irons and Rudi Johnson (Auburn) and



Deuce McAllister (Ole Miss). During his 23 seasons as a running backs coach he's spent 20 of those against top-shelf competition in the SEC and Atlantic Coast Conference, making the numbers even more impressive.

- Some of the more compelling stats from Gran's 23 seasons at Ole Miss (1995-98), Auburn (1999-2008), Tennessee (2009), Florida State (2010-12), Cincinnati (2013-15) and Kentucky:
- 17 seasons averaging at least 150.0 rushing yards per game
- 10 seasons averaging at least 172.0 rushing yards per game
- 10 individual 1,000-yard rushers
- Eight seasons with a running back who scored at least 10 rushing touchdowns
- Three seasons averaging at least 200.0 rushing yards per game
- Only once has his running attack averaged less than 100.0 yards per game
- Only twice has his running attack averaged less than 125.0 yards per game

Running Backs

- The UK backfield is headlined by Benny Snell Jr., but goes much deeper than UK's All-SEC ballcarrier.
- Snell is averaging 116.5 yards per game, which leads the SEC and is eighth in the nation.
- Snell (125 yards) and sophomore A.J. Rose (104) each surpassed the century mark and scored two
 touchdowns vs. Central Michigan. It was a career-high performance for Rose, who scored from
 55 yards away on his first carry of the season. Rose has run for 237 yards this season with three
 touchdowns and is averaging 6.6 yards per carry.
- Snell (175) and QB Terry Wilson (105) each surpassed the century mark at Florida, giving UK back
 -to-back games with 100-yard rushers for the first time since 1979.
- Snell is the first player in school history to rush for 1,000 yards in consecutive seasons. He is already third in school history with 3,063 career yards and owns the school record for rushing TDs and total touchdowns with 40.

Tight Ends

- Kentucky returns a mixture of talent at the tight end spot in 2018, highlighted by All-SEC tight
 end C.J. Conrad. He is second on the team this season with 16 receptions. He has now totaled 66
 receptions for 811 yards and nine TDs in his three-year career.
- Conrad is joined by junior Justin Rigg (6-6, 257), who has been an excellent blocker and also is a pass-catching threat.

Wide Receivers

- The Kentucky wide receivers are somewhat younger this season after the departure of four key contributors, but a pair of veterans and several gifted youngsters give UK the ability to have a capable receiving corps.
- It was bad news at the time, of course, but senior Dorian Baker's season-ending injury in August, 2017, has enabled him to return for a fifth year. Baker has caught 97 passes for 1,115 yards and six touchdowns during his career.
- Sophomore Lynn Bowden leads the team in catches, ranking eighth in the SEC in receptions per game. He has a pair of career-long 54-yard scoring strikes, on the road at Florida and Texas A&M.
- David Bouvier, a fifth-year senior who had caught only one pass entering this season, has
 emerged as a dependable receiver. He has six catches, two for touchdowns, and averages 18.7
 per catch.
- Sophomore receivers Josh Ali and Isaiah Epps have seen action in all six games and have caught five and two passes, respectively.
- Sophomore Zy'Aire Hughes scored a 49-yard touchdown on his first career offensive touch, ironically not being credited with a catch on the play after Benny Snell Jr. took the direct snap, passed to quarterback Terry Wilson, who latereled to Hughes.
- Freshman Allen Dailey Jr. (2 catches, 38 yards) scored his first career touchdown on an impressive 23-yard run and catch vs. Murray State.

Offensive Line

- Offensive line coach John Schlarman is in his sixth season at Kentucky and once again his line is ready and able. The line boasts four returning starters who has helped Benny Snell Jr., become the first player in school history with 1,000 rushing yards in back-to-back seasons.
- Sophomore Drake Jackson, out of Woodford County High School, took over the center position midway in the 2017 season and has been a fixture ever since.
- Senior Bunchy Stallings is a two-year starter in the offensive line, currently stationed at right guard. He was named SEC Offensive Lineman of the Week after the wins against Florida and Mississippi State.
- Senior George Asafo-Adjei (6-5, 315) has started every game at right tackle and was named SEC Offensive Lineman of the Week after the win over South Carolina.

CATS SCRATCHES

RS FRESH. • DT • ABULE ABADI-FITZGERALD

- Born in Yenagoa, Nigeria
- Moved to United States at age 12

SENIOR • OL • GEORGE ASAFO-ADJEI

- · Nickname is "Big George"
- Speaks English and Ghanaian

SENIOR • LB • JOSH ALLEN

- Played first three years of high school in Alabama before moving back to his hometown in N.J. his senior season
- First-team all-state wide receiver for Abbeville (Ala.) High School as a junior
- Moved to LB his senior year of high school
 Was just a two-star prospect at Montclair
 High School with the only offers coming from
 Monmouth and Hawaii
- Increased his size and body weight from 220 when he arrived on campus to 260
 - Has a fraternal twin brother, Isaiah
- Josh's sister, Myisha Hines-Allen, played collegiate basketball at Louisville and currently is a forward for the WNBA's Washington Mystics
- He and the "other" Josh Allen (Wyoming QB) have become friends through social media ... there is a third Josh Allen who plays at Miami Ohio

FRESHMAN • TE • BRENDEN BATES

- Parents, Doug and Kelly, and brother, Doug, all played/play Division I-A sports
- Grandfather is former UK Basketball player Gene Neff

SENIOR • TE • C.J. CONRAD

- Comes from a family of athletes
- Brother, Austin, is currently a redshirt freshman defensive end at Ohio
- There will be at least one parent at each of their games during the season
- Sister, Mackenzie, played collegiate softball at Akron and Coastal Carolina
- Both parents (Lois and Mike) played collegiate basketball at Tiffin University
- Grew up working on his grandfather's dairy farm, helping milk over 600 Holstein cows during the summers

JUNIOR • LB • KASH DANIEL

Father, Scott, was a former professional bass fisherman

SOPHOMORE • P • MAX DUFFY

- Currently 25 years old, the oldest player on the team ... Turns 26 in April
- Second straight punter from Australia, following Matt Panton
- Has never played collegiate football

SENIOR • S • MIKE EDWARDS

- Wears a pink mouthpiece in memory of his aunt, Angie Evans, who passed away from breast cancer in 2013
- Wears No. 7 because he's a huge John Elway and Denver Broncos fan
- Nickname is the "Badger" because he is a fan of Tyrann Mathieu and has a blonde-dyed mohawk

continued on next page







CATS SCRATCHES CONTINUED

FRESHMAN • OL • KENNETH HORSEY

- Had open-heart surgery in April of 2018
- Competed in martial arts for 14 years

SOPHOMORE • C • DRAKE JACKSON

 Family owns and operates a popular barbeque business in Kentucky

FRESHMAN • RB • CHRIS RODRIGUEZ JR.

 Turned 18 in September and is the youngest player on the team

SOPHOMORE • RB • A.J. ROSE

- Earned an Eagle Scout, the highest achievement or rank attainable in the Boy Scouting program of the Boy Scouts of America
- Only four percent of Boy Scouts are granted this rank after a lengthy review process

JUNIOR • RB • BENNY SNELL JR.

- Snell family has a legacy of running backs
- His dad, Ben Snell Sr., starred as a running back at Ohio Northern and was drafted by the Baltimore Ravens then played in NFL Europe and the XFL
- · His great uncle, Matt Snell, was a running back for the New York Jets from 1964-72
- Matt Snell rushed for 121 yards and a touchdown in the Jets' stunning 16-7 upset of the Baltimore Colts in Super Bowl III

JUNIOR • OT • LANDON YOUNG

- · Runner-up in both shotput and discus at 2013 USATF National Junior Olympics Track and Field Championships
- Won the 2016 state wrestling title
- Is teaching himself how to play the banjo

ON THE WATCH LISTS

Josh Allen

- Bednarik Award
- **Butkus Award**
- Reese's Senior Bowl

Derrick Baity

Reese's Senior Bowl

Lynn Bowden Jr.

Paul Hornung Award

Miles Butler

Campbell Award

C.J. Conrad

- 2018 Allstate AFCA Good Works Team
- Mackey Award Wuerffel Trophy
- Reese's Senior Bowl

Ray Guy Award

Mike Edwards

- Bednarik Award Thorpe Award
- Bronko Nagurski Trophy
- Reese's Senior Bowl

Lonnie Johnson Jr.

Reese's Senior Bowl


Jordan Jones

Reese's Senior Bowl


Benny Snell Jr.

- Doak Walker Award
- Maxwell Award
- Walter Camp Player of the Year 2018 CFPA National Performer of the Year









- The Wildcats got a bad break during August practice when junior Landon Young, a returning starter at left tackle, sustained a knee injury and is out for the season. Redshirt freshman Naasir Watkins and sophomore E.J. Price are sharing the position. It is Price's first action at UK after sitting out a year via transfer from Southern California. Watkins is currently out indefinitely after sustaining a sprained knee vs. South Carolina.
- Junior Logan Stenberg (6-6, 320) is in his second season as the starter at left guard.
- Sophomores Mason Wolfe and Luke Fortner have provided the reserve help at the center/guard positions.

SPECIAL TEAMS PREVIEW

- Special teams coordinator Dean Hood brings a wealth of knowledge to the program as he is in his 31st year of college coaching.
- Senior kicker Miles Butler as made 3 of 6 field goals this season and all 23 extra points. He is succeeding four-year starter Austin MacGinnis (2014-17), UK's all-time scoring leader with 359
- True freshman Chance Poore as shown a long-distance leg and could be called upon for long field goals. He was the No. 1 punter/kicker in the 2018 class by ProKicker.com.
- For the second-consecutive season, UK has an Australian transplant handling the punting duties. Max Duffy has done very well, ranking second in the SEC and fifth nationally with a 46.8-yard average. Half of his punts, 14 of 28, have been within the opponent 20-yard line, yet he also has only one touchback. He arrived in the United States as an early enrollee in January and used the off-season to learn American football rules, how to say "ya'll" and how to put on his pads correctly. Another Aussie, Matt Panton, was UK's punter in 2017. Duffy is currently on the watch



list for the Ray Guy Award given annually to the nation's top punter.

- Hood's special teams blocked three kicks in 2017, two of which were crucial plays in Wildcat wins. UK special teams did not allow any blocked kicks nor allow a punt or kickoff return for a touchdown.
- Junior Grant McKinniss, the starting punter in 2016, is handling the kickoff duties this season.
- Senior Tristan Yeomans returns to handle the long snapping for punts, while junior Blake Best is the snapper for field goals and PATs.
- The kickoff return specialist, Lynn Bowden
 Jr., set UK records last season for most
 kickoff returns in a season (37), game (7 vs.
 Louisville) and most kickoff yards in a season
 (869). His 869 kickoff return yards ranked
 eighth most in SEC history. He is averaging
 20.2 yards per return this season.
- Senior David Bouvier has been handling punt returns and is averaging 6.4 per return.

THREE-AND-OUT THREAT

- In the first six games of the season the Kentucky defense has forced 28 three-and-outs by opposing offenses.
- The Cats are among the national leaders in average three-and-outs forced per game at 4.67/game, which currently ranks 19th nationally. Appalachian State ads the way at 6.4/game.
- UK is forcing a three-and-out on 41.2 percent of its defensive series.

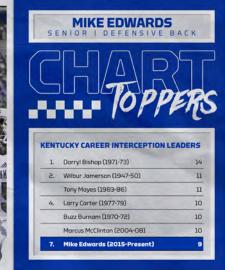
DEFENSIVE PREVIEW

 The Kentucky defense will be one of the most experienced in the Southeastern Conference and the nation this season, with depth and size at each level of the unit. Seniors Josh Allen, Derrick Baity Jr., Mike Edwards, Jordan Jones, Adrian Middleton, Darius West and Chris Westry all have extensive resumes of quality play and give UK a chance to continue building on last season's successes.

Linebackers

- First-year outside linebackers coach Brad
 White inherited one of the nation's top pass
 rushers, Josh Allen, when he came on board
 in the spring.
- Allen has been a force on the outside, improving his numbers each season even as he sees more and more attention from opponents. The senior could have left for the NFL Draft but decided to come back for his final year, giving the Cats one of scariest pass rushers in the country.
- Allen has begun his senior year with a bang, totaling 37 tackles, 10.5 for loss, 6.0 sacks, and he caused a fumble that UK returned for a touchdown to clinch the win over Florida.
- Weakside linebacker Jordan Jones has 31 tackles, including 3.5 for loss, and had four





pass breakups vs. Murray State. He missed four games last season due to injury but is looking to return to his 2016 form when he totaled 109 tackles and earned All-SEC honors.

- Sophomore Jamar "Boogie" Watson started the opener at strongside linebacker and had a career-high six tackles, along with a pass breakup. He has three sacks on the season.
- Junior middle linebacker Kash Daniel is the successor to the graduated Courtney Love after a two-year apprenticeship. Daniel ranks second on the team with 41 tackles.
- Seeing significant reserve action at the inside linebacker posts are redshirt freshman Jamin Davis (seven tackles, one interception) and true freshmen DeAndre Square (14 tackles) and Chris Oats (10 tackles).
- Oats made his first career start at Texas A&M, notching his first career sack in the process.

Secondary

- Coach Steve Clinkscale is in his third season as the secondary coach and is joined by Dean Hood, who is sliding from linebackers to work with the defensive backs. The pair has nine experienced players to utilize, which gives UK one of the deepest units in the SEC at cornerback and safety.
- UK opponents have completed only 52 percent of their passes this season and the Wildcats rank eighth in the nation in pass efficiency defense.
- Senior safety Mike Edwards has earned a reputation as one of the league's top defensive backs. He was first-team All-SEC as a junior and second-team All-SEC as a sophomore. He flirted with declaring for the NFL Draft a year early but returned or 2018.
- Edwards has nine career interceptions, one this season.

Most Career INTs Among Active SEC Players

- Mike Edwards, Kentucky
 - Mark McLaurin, Mississippi State
- 8 Greedy Williams, LSU

8

Most Career Passes Defended Among Active SEC Players


- 29 Deandre Baker, Georgia
 27 Mike Edwards, Kentucky
 28 Derrick Baity, Kentucky
- Senior Darius West is second for the SEC lead in total passes defended with seven, five pass breakups and three interceptions.
- West leads for the team lead in tackles with 47 and had a game-tying 40-yard fumble return for a touchdown in the closing minutes of regulation at Texas A&M. He also had an interception in that game.
- Sophomore Davonte Robinson is a backup safety. He has nine tackles this season and, on the final play of the game, returned a fumble 30 yards for a touchdown at Florida.
- Seniors Derrick Baity Jr. and Chris Westry are back together for a final season as two of the most experienced players in the SEC. The two have played in 86 combined games with 67 starts and snatched nine interceptions. Both players have more than 100 career tackles and at least 13 pass breakups. Baity was named SEC co-Defensive Player of the Week after having a hand in three turnovers in the second half of the Cats' 23-13 road win at South Carolina last season.
- Junior Jordan Griffin has been a luxury for the Cats the past two seasons, a player capable of starting who gave the defense three legitimate SEC cornerbacks against offenses increasingly deploying more receivers. Griffin picked off his first pass in a win over Vanderbilt and made 22 tackles in 13 games last season.
- Junior college transfer Lonnie Johnson Jr. showed big-time playmaking ability at











cornerback in his first season at UK with 41 total tackles, 3.0 tackles for loss, 1.0 sack and five pass breakups. He also blocked an extra point against Eastern Kentucky and started the final five games of the season. With a year of experience he is considered an important piece of the defensive puzzle in 2018.

 Freshman Tyrell Ajian has seen action as a sixth defensive back and had a crucial interception and pass breakup in the win over Mississippi State.

Defensive Line

- In his second season on the UK staff defensive line, coach Derrick LeBlanc likes what he sees this season. Despite not having a senior starter in 2017 the Cats held six opponents to less than 100 yards rushing, the first time a UK defense had done that since 1949.
- UK has played eight down linemen so far this season, the best depth the Wildcats have had on the front line in many years.
- Senior Adrian Middleton is in his third season as the starting defensive tackle. He has 72 tackles, including 10.0 for loss, during his career.
- Junior T.J. Carter really came on the second half of the 2017 season with three tackles for loss and three sacks over the final five games of the regular season. The defensive end started 12 games and recorded 18.0 tackles to go along with the tackles for loss and sacks. He also had two quarterback hurries and a pass breakup.
- UK was hit with heartbreaking news in fall camp when sophomore defensive end Josh Paschal was diagnosed with melanoma in his right foot. Paschal is undergoing treatment and his return is uncertain. Last season, he showed flashes of brilliance with 4.5 tackles for loss and 3.5 sacks and had bulked up to 278 pounds in the offseason. He had a critical

blocked punt in the win over Eastern Michigan and was named SEC Special Teams Player of the Week.

- The towering presence on the UK defensive line is Calvin Taylor Jr., who stands 6-foot-9. The junior earned his first start against Northwestern in the Music City Bowl and finished the 2017 season with 22 tackles, 1.0 tackle for loss and 1.0 sack.
- Senior Tymere Dubose is part of the Youngstown-Lexington pipeline and should see significant time at tackle this season. In 25 career games he has 17 tackles and 2.5 tackles for loss and a sack.
- Sophomore nose guard Quinton Bohanna opened some eyes in 2017 as a true freshman, stepping in and playing very well without having any collegiate experience. The 340-pounder started the final five games of the season and was credited with 14 tackles on the year.
- Junior Phil Hoskins and sophomore Kordell Looney showed flashes in 2017 and will provide much-needed depth on the interior of the line. Hoskins has sacks on the road at Florida and Texas A&M..

DEPTH CHARGE IN THE D-LINE

- A key factor of the Kentucky defense this season has been the improved depth in the down lineman positions – noseguard, tackle and end -- in UK's 3-4 defense.
- Eight Wildcats have seen significant action this season in the D-Line – noseguards Quinton Bohanna, Tymere Dubose and Marquan McCall; tackles Adrian Middleton and Phil Hoskins; and ends Calvin Taylor, Kordell Looney and T.J. Carter. A year ago, UK used fewer players and the starters played significantly more snaps.
- The ability to keep a fresher rotation in the game is paying off significantly. This year's D-Line has combined for 7.0 tackles for loss,



What can't Josh Allen do for Kentucky? Rushers the passer, covers, tackles, runs things down from the backside. Crazy good player!



Best defensive player in the #SEC plays for @UKFootball his number is #41 if you don't believe watch the game! 10/6/18, 9:03 PM

including 4.5 quarterback sacks, to this point of the season. For the entire season last year, the interior linemen had 11 TFL and five sacks.

LIVING ON THE EDGE

- Kentucky pass rushing aficionado Josh Allen has taken up residence in opposing quarterbacks' minds for several years but now has a young protege who is looking to be the Cats' next great edge rusher.
- Allen has 20.5 sacks and 29.0 tackles for loss in 44 career games. He also has forced eight fumbles, picked off a pass and registered 12 quarterback hurries.
- Through six games this season, Allen has totaled 37 tackles, 10.5 tackles for loss (46 yards), six sacks (35 yards), five QB hurries, two forced fumbles and three pass break-ups.
 He leads the SEC in sacks and TFL per game.

Most Career Sacks Among All Active FBS Players

33.5 Jaylon Ferguson, Louisiana Tech
29.5 Oshane Ximines, Old Dominion
22.0 Sutton Smith, Northern Illinois
21.5 Clelin Ferrell, Clemson
21.0 Brian Burns, Florida State
20.5 Josh Allen, Kentucky

ALLEN'S SACKS SET THE TONE

- Josh Allen's sacks so far this season have set the tone for the defense. Of the opponents' six offensive drives in which Josh Allen has registered a sack, the opponents have had a total of 40 plays run for 114 yards of total offense, just 2.85 yards per play. Those six drives resulted in zero points scored, three punts, and three turnovers. Here's a breakdown:
- vs. Central Michigan: 3 plays, -4 yards, punt
- at Florida: 3 plays, 24 yards, turnover (fumble) returned for a touchdown
- vs. Mississippi State: 3 plays, -4 yards, punt
- vs. South Carolina: 3 plays, 0 yards, punt
- vs. South Carolina: 20 plays, 71 yards, turnover (interception)
- vs. South Carolina: 8 plays, 27 yards, turnover on downs



BENNY IN THE RECORD BOOKS

Throughout his career, Benny Snell Jr. has continued to etch his name into the Kentucky record books. Here's a snapshot of his records in each of his three seasons:


FRESHMAN:

- In 2016, earned All-SEC Freshman honors after rushing a team-high 186 times for 1,091 yards and 13 touchdowns, averaging 5.9 yards per carry
- The 1,091 rushing yards is a school record for most rushing yards by a freshman, besting Moe Williams who had 928 rushing yards as a freshman in 1993
- Had 13 rushing touchdowns, breaking Randall Cobb (2008)'s record for most rushing TDs by a UK freshman (7) and most total touchdowns (9)
- Had the most rushing TDs in a single season (13) since Artose Pinner had 13 in 2002
- With 152 yards against Austin Peay, he eclipsed 100 yards on the ground for the fifth time, setting the school's freshman record for most 100-yard rushing games in a season
- First UK player with a rushing touchdown in three consecutive games since Derrick Locke in 2010 and first freshman with a rushing touchdown in three consecutive games since Randall Cobb in 2008
- First freshman in school history to have 100 rushing yards and a rushing touchdown in three consecutive games
- His career-high 192 yards rushing vs. Mizzou set a school record for most rushing yards by a freshman in a single game ... Previous high was Derick Logan's 186 yards against Mississippi State on Nov. 9, 1996
- The 192 rushing yards tied for the ninth most in a single game in school history and the most since Rafael Little rushed for 198 vards vs. Vanderbilt on Nov. 12, 2005
- His 38 carries vs. Mizzou were the most since Derick Logan had 41 attempts vs. Mississippi State in 1996
- His five rushing TDs in the first four games of 2016 were the most by a UK player in his first four games of his freshman season in school history
- Had one of the best rushing touchdownto-carry ratios by any Kentucky player since rushing TDs were tracked at UK beginning in 1949 (min. 100 career carries)
- Finished ninth in the SEC in total rushing yards per game (83.9)


SOPHOMORE:

- In 2017, earned All-SEC First Team honors after totaling 1,333 total rushing yards and 19 TDs
- Set the UK career record for rushing TDs (32)
- Became the first player in school history to rush for 1,000 yards in consecutive seasons
- Set the school record for most rushing yards

















- by a sophomore
- Became just the third player in SEC history to have at least 1,000 rushing yards and at least 13 rushing touchdowns in both his freshman and sophomore seasons, joining Herschel Walker (Georgia, 1980-1981) and Knowshon Moreno (Georgia, 2007-2008)
- Set school record for most total touchdowns in a season in 2017 (19), most rushing touchdowns in a season (19) and most points in a season (116)
- Had seven 100-yard games (tied for second in school history)
- Finished third in the SEC in total rushing yards and rushing yards per game (102.5)

JUNIOR (Career charts on page 37):

- Ranks third in the SEC and ranks 11th nationally in total rushing yards (699)
- Ranks second in the SEC and eighth nationally in rushing yards per game (116.5)
- Ranks third in the SEC and is 10th nationally in rushing TDs (8)
- Ranks fourth in the SEC and 16th nationally in total TDs (8)
- Ranks second in the SEC and ranks 29th nationally in all-purpose yards (124.3)
- Ranks third on UK's career rushing list with 3,123 yards
- Only the fifth player in SEC history to reach 2,400 career yards prior to his junior season
- School record for career rushing touchdowns and career total touchdowns with 40
- Ranks fourth on UK's career scoring list with 242 points
- Ranks fifth on UK's career rushing attempts list with 576
- Has 15 100-yard games in his career which ranks second in school history ... Three already this season
- Kentucky is 12-3 when Snell rushes for at least 100 yards

Most Career Rushing TDs Among All Active FBS Players

Devin Singletary, Florida Atlantic
Myles Gaskin, Washington
Benny Snell Jr., Kentucky

Most Career Rushing Yards Among Active FBS Juniors

3568 Devin Singletary, Florida Atlantic 3293 Justice Hill, Oklahoma State 3123 Benny Snell Jr., Kentucky


Most Career Points Per Game Among All Active FBS Non-Kickers

11.1 Devin Singletary, Florida Atlantic

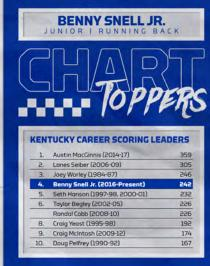
9.0 Zach Abey, Navy

7.6 Benny Snell Jr., Kentucky

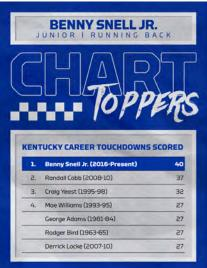














KENTUCKY IN OVERTIME GAMES

Date	Opponent	Home/Away	Number of Overtimes	Final Score
Oct. 4, 1997	Alabama	Home	1	W, 40-34
Sept. 2, 2000	Louisville	Away	1	L, 40-34
Nov. 1, 2003	Arkansas	Home	7 (NCAA record)	L, 71-63
Oct. 13, 2007	LSU	Home	3	W, 43-37
Nov. 24, 2007	Tennessee	Home	4	L, 52-50
Nov. 28, 2009	Tennessee	Home	1	L, 30-24
Sept. 15, 2012	Western Kentucky	Home	1	L, 32-31
Sept. 13, 2014	Florida	Away	3	L, 36-30
Oct. 3, 2015	Eastern Kentucky	Home	1	W, 34-27
Oct. 6, 2018	Texas A&M	Away	1	L, 20-14

Most Career Rushing Touchdowns Prior To Senior Season, SEC History

40	Benny Snell, Kentucky (2016-present)
40	Leonard Fournette, LSU (2014-2016)
41	Darren McFadden, Arkansas (2005-2007)
42	Mark Ingram, Alabama (2008-2010)
42	Derrick Henry, Alabama (2013-2015)
43	Tim Tebow, Florida (2006-2008)
49	Herschel Walker, Georgia (1980-1982)

#SNELLYEAH

- Benny Snell Jr., has earned a reputation as one of the nation's fiercest runners, flashing the speed to take it the house but also an ability and willingness to run through defenders for the touch yardage that moves the chains. The proof is in the YAC (yards after contact):
- Snell accumulated 897 rushing yards after contact in his his first two seasons, which includes yardage lost on negative rush plays.
- The total ranked eighth nationally in 2017 according to *Pro Football Focus*.
- Snell leads all returning SEC running backs with 44 missed tackles forced on his rushing attempts, 14 more than Alabama's Damien Harris and Mississippi State's Aeris Williams.

QUICKEST TO 3.000

- Benny Snell Jr., has 3,123 career rushing yards through 30 career games with at least one rushing attempt. He's the quickest player in school history to reach 3,000 career rushing yards. Moe Williams reached 3,000 career rushing yards in his 32nd game with a rushing attempt and Sonny Collins reached 3,000 career rushing yards in his 33rd game with a rushing attempt.
- He's the fifth SEC player since 2000 to reach 3,000 career rushing yards within their first 30 career games with a rushing attempt.

Fewest Career Games With A Rushing Attempt To Reach 3,000 Career Rushing Yards, SEC Players (Since 2000)

- 1. 26 Leonard Fournette, LSU (2014-2016)
- 2. 27 Darren McFadden, Arkansas (2005-2007)
- 3. 29 Benny Snell Jr., Kentucky (2016-18)

29 Nick Chubb, Georgia (2014-2016) 29 Todd Gurley, Georgia (2012-2014)

Fewest Career Games With A Rushing Attempt To Reach 40 Career Rushing Touchdowns, SEC History

- 1. 28 Herschel Walker, Georgia (1980-1982)
- 2. 29 Benny Snell, Kentucky (2016-present)

CONRAD AMONG TOP UK TIGHT ENDS

Senior tight end C.J. Conrad has proven to be one of the most dangerous players at his position in the country and continues to move up the UK career charts in his final season.

Career Receptions-to-TD Radio

	C.J. Conrad (2015-present)	7.	33:1
6.	Lance Mickelson (1997-98)	5.	33:1
5.	Stevie Johnson (2006-07)	5.	.14:1
4.	Al Bruno (1948-50)	4.	.73:1
3.	Steve Meilinger (1951-53)	4.	.41:1
2.	Howard Schnellenberger (1952-55)		4:1
1.	Aaron Boone (2001-02)	3.	69:1

Most Career Receiving TD's by Tight End

1.	James Whalen (1997-99)	13	
2.	Jacob Tamme (2004-07)		
3.	C.J. Conrad (2015-present)	9	
	Derek Smith (1999-2001)	9	

Most Career Receiving Yards by Tight End

1.	Jacob Tamme (2004-07)	1,417
2.	James Whalen (1997-99)	1,324
3.	Derek Smith (1999-2001)	1,224
4.	C.J. Conrad (2015-present)	811
5.	Jim Campbell (1978-81)	793

COMEBACK CATS

The Cats' never-say-die attitude and dedication to mental toughness has shined in recent seasons, including the 2018 season opener vs. Central Michigan when they erased a 17-7 deficit on the way to a 35-20 victory. Since 2014, UK has more wins than any SEC program when trailing by at least 10 points at some point during the game.

8 - KENTUCKY

- 7 Tennessee
- 6 South Carolina

DOUBLE DIPPING

 Heading into the 2018 season there are only seven schools in FBS/Division I that maintain at least two straight seasons of playing in a bowl game and the basketball program earning a bid to the NCAA men's basketball tournament. Kentucky has done so in consecutive years after making the TaxSlayer Bowl and Franklin American Mortgage Music City Bowl:

West Virginia - 4 Miami (Fla.) - 3

Michigan - 3

KENTUCKY - 2

Florida State - 2 Kansas State - 2

Virginia Tech – 2

SNAP TO IT

- Kentucky entered the season without any quarterback on its roster having ever stepped on the playing field during a game, as none of the Cats' top four projected quarterbacks have taken an FBS snap. Furthermore, this as the first time since 2000 that the Cats open a season without a quarterback having thrown a single pass.
- The Cats are one of the few programs in the country in that position this season, with Minnesota and Nebraska also opening the year without any experience. For Kentucky, returnees Danny Clark, Gunnar Hoak and Walker Wood all watched the 2017 season, while signee Terry Wilson came from junior college after a redshirt season at Oregon. Nebraska will have a transfer with FBS experience on its roster but he is sitting out as a transfer, while Minnesota has only freshmen and redshirt freshmen.

HELLO, I'M NEW HERE

Although Kentucky is one of the more experienced teams in the country this season a new wave of talent is on the way, with 28 players making their Wildcat debut in the 2018

- Offense: TE Brendan Bates, WR Brayden Berezowitz, QB Danny Clark, WR Allen Dailey Jr., OL Sebastien Dolcine, OL Austin Dotson, WR Akeem Hayes, QB Gunnar Hoak, OL Darian Kinnard, OT E.J. Price, RB Christopher Rodriguez Jr., TE/FB Drew Schlegel, WR Brett Slusher, WR Ahmad Wagner OT Naasir Watkins and QB Terry Wilson.
- Defense: S Tyrell Ajian, DB Jamari Brown, S Yusuf Corker, LB Jamin Davis, CB Stanley Garner, DL Davoan Hawkins, DL Marquan McCall, CB Michael Nesbitt, LB Chris Oats, LB DeAndre Square, LB Jordan Wright
- Special Teams: P Max Duffy







BUTLER NAMED SEMIFINALIST FOR CAMPBELL AWARD

- · Senior kicker Miles Butler has been named a semifinalist for the prestigious 2018 Campbell Award which recognizes the nation's best football scholar-athlete.
- · Butler earned a full scholarship from head coach Mark Stoops during fall camp for his work ethic on and off the field during his four-year career as a Wildcat.
- · Butler excels in the classroom and in leadership roles. He is on track to graduate in December with a perfect 4.0 grade point average and will earn two degrees in finance and accounting, along with a minor in economics. He is a three-time SEC Honor Roll member and has been named to the Dean's List seven semesters. This summer, Butler completed an internship with Financial Intern, Ullico in Washington, D.C.
- · Butler is a Beta Alpha Psi Business/Accounting fraternity member and the coordinator/ tutor for the LEAP Tutoring Lab where he was selected as the student coordinator in the summer of 2017. He oversees all tutors. coordinates schedules, attends meetings with faculty to help improve accounting curriculum across the college of business. He also serves as the team liaison with the athletic ticket office and serves as a recruitment liaison by hosting, meeting with, and giving tours to potential special team recruits and their families.
- He's also been active in community service projects, working with the Special Olympics, serving food to homeless people for Lighthouse Ministries, volunteering at the Indian Summer Camp for children's cancer survivors and participating in food packing and delivery for God's Pantry.

EARNED NOT GIVEN

A trio of Wildcats earned the ultimate sign of respect from the coaching staff, being rewarded with full scholarships after arriving in Lexington as walk-ons. Senior wide receiver David Bouvier, senior kicker Miles Butler and junior running back Zach Johnson all were placed on scholarship in a team meeting during training camp, sending teammates into a frenzy of happiness.

- Bouvier (Lexington, Ky.) is a local product who has shown an aptitude for special teams and caught a nine-yard pass in the 2016 TaxSlayerBowl. The 5-foot-9, 168-pounder is a three-time member of the SEC Academic Honor Roll and three-time Dean's List honoree. He caught a scoring pass in each of the Cats' first two games of 2018.
- Butler (Paducah, Ky.) has the most playing experience of the three, having handled punt duties during the Vanderbilt game last season, when he averaged 38.7 yards on

CATS IN THE PROS

A total of nine former Kentucky Wildcats are currently on National Football League rosters, with two additional players in the CFL. Here is the list, along with their years at UK:

<u>Arizona Cardinals</u> #98 Corey Peters, DT (2006-09)

<u>Baltimore Ravens</u> #90 Za'Darius Smith, OLB (2013-14)

Chicago Bears

#59 Danny Trevathan, LB (2008-11)

<u>Green Bay Packers</u> #18 Randall Cobb, WR (2008-10)

New Orleans Saints #75 Larry Warford, G (2009-12)

<u>New York Jets</u> #54 Avery Williamson, LB (2010-13)

<u>Pittsburgh Steelers</u> #48 Bud Dupree, OLB (2011-14) #41 Farrington Huguenin, LB (2012-15)

<u>Tennessee Titans</u> #59 Wesley Woodyard, LB (2004-07)



CATS IN THE CFL

Cory "C.J." Johnson, DT (2014-15) Winnipeg Blue Bombers

Micah Johnson, LB (2006-09)

Calgary Stampeders

three kicks, with all three punts being placed within the 20-yard line. In 2015, he made all four of his field goal attempts and 11 of 12 PATs. His career long field goal is 46 yards. The 5-foot-9, 165-pounder has been named to the Dean's List for seven semesters and earned SEC Academic Honor Roll for 2015-17.

• Johnson (Cincinnati, Ohio) is in his third season with the program after opting to walk on out of Colerain High School. The 5-foot-10, 185-pound back saw action in eight games last season on special teams and returned a pair of kickoffs for 35 yards.

HERE, THERE, EVERYWHERE

- While most college football programs recruit regionally, Kentucky has expanded its reach as far west as Colorado, east to New Jersey, north to Michigan and south to Florida. Furthermore, the Cats have a second punter/ kicker in as many years from Australia, tapping into the ranks of young men who have a history with Australian rules football.
- The Cats' geographic roster breaks down in 17 different states and Australia: Ohio (28), Kentucky (27), Florida (19), Georgia (11), Maryland (3), Oklahoma (3), Tennessee (3), Alabama (3), Louisiana (2), Michigan (2), Colorado (1), Indiana (1), Mississippi (1), New Jersey (1), North Carolina (1), Virginia (1), South Carolina (1) and Australia (1).

WHAT'S IN A NAME?

- UK's uniform preparers have a little extra work to do this season and a little less space with which to do it. The Cats have 10 players whose names have "Jr." in it, two that are hyphenated and three that could stump even the top finishers in the National Spelling Bee.
- The 10 players who are a "Jr." include: Derrick Baity Jr., Lynn Bowden Jr., Allen Dailey Jr., Christopher Rodriguez Jr., Cedrick Dort Jr., Lonnie Johnson Jr., E.J. Price (Edward Junior), Benny Snell Jr., Calvin Taylor Jr., and Clevan Thomas Jr.
- · The Cats also have Abule Abadi-Fitzgerald, who has 16 characters in his last name, as well as George Asafo-Adjei and three Berezowitz brothers (Brayden, Bryan and Zac).

HANGING WITH THE HOME-IES

- When Kentucky broke through under former coach Rich Brooks from 2006-09 it was done in large part because of a home-grown nucleus led by quarterback Andre' Woodson (Radcliff), wide receiver Keenan Burton (Louisville), tight end Jacob Tamme (Danville), defensive tackle Corey Peters (Louisville) and
- It's notable that the team once again has a strong group of young men from the Commonwealth.
- The offensive line that has paved the way for 223.5 rushing yards per game is coached





by home-grown John Schlarman and piloted by center Drake Jackson (Versailles). The team's leader in touchdown receptions in Lexington's David Bouvier, the secondleading tackler is Kash Daniel (Paintsville) and the game-clinching defensive score vs. Florida came from Davonte Robinson (Lexington).



ROSE IS AN EAGLE

- Junior RB A.J. Rose earned an Eagle Scout, the highest achievement or rank attainable in the Boy Scouting program of the Boy Scouts of America
- Only four percent of Boy Scouts are granted this rank after a lengthy review process
- Other Notable Eagle Scouts
- >> Neil Armstrong Astronaunt
- >> Gerald R. Ford first Eagle Scout to serve as President
- >> Peter McLoughlin President of the Seattle Seahawks
- >> Steven Spielberg Filmmaker
- >> Sam Walton- Founder of Wal-Mart
- >> Reed Timmer Famous storm chaser

THE STREAK IS BROKEN ...

On Sept. 8, Kentucky ended a 31-game drought against the Florida Gators.

- Was UK's first win in Gainesville since 1979 and first time UK has defeated a ranked UF team in Gainesville.
- Was UK's first win over a ranked Florida team since 1976, when UF was ranked No. 15.
- Moved the Cats to 2-0 for the second straight season and fourth time in the past five years.
- Won SEC opener for the second year in a row, first time that has been accomplished since 2006-07.
- Won SEC road opener for the second year in a row, first time that has been accomplished since 1983-84.



COUCH NAMED TO COLLEGE FOOTBALL HOF BALLOT

Former Kentucky quarterback Tim Couch has been named to the 2019 ballot for induction into the College Football Hall of Fame, the National Football Foundation (NFF) & College Hall of Fame announced. Couch is one of 76 players and six coaches from the Football Bowl Subdivision and 100 players and 32 coaches from the divisional ranks.

- A storied name of the Kentucky program, Couch, was the team's quarterback from 1996-98. After giving up his senior season of eligibility, he was drafted as the No. 1 pick by Cleveland in the 1999 NFL Draft. In 1998, the junior quarterback was named a first-team All-American and consensus Southeastern Conference Player of the Year. Couch completed 400 of 553 passes for 4,275 yards and 36 touchdowns and led the nation in pass completions while ranked second in completion percentage, passing yardage and touchdown passes, and fourth in total offense. After guiding the Wildcats to the Outback Bowl, UK's first New Year's Day bowl appearance in 47 years, Couch finished fourth in Heisman Trophy balloting. He was also a finalist for the Davey O'Brien National Quarterback Award as a junior and sophomore. His breakout sophomore campaign featured 363 of 547 passes completed for 3,884 yards and 37 touchdowns while leading the nation in pass attempts, completions, yardage, and completion percentage. Also during his sophomore year, Couch earned second-team All-SEC honors and finished ninth in Heisman voting. He played in seven games as a true freshman, with two starts. Career wise, Couch completed 795 passes on 1,184 attempts for 8,435 yards and 74 touchdowns. The legend ended his career with seven NCAA records, 14 SEC records, and 26 school records
- The announcement of the 2019 Class will be made Monday, Jan. 7, 2019, in Santa Clara, Calif. The city is serving as the host for the CFP National Championship, which will be played later that day at Levi's Stadium.
- Was Kentucky's first win over a ranked opponent since winning at No. 11 Louisville in 2016.
- Was UK's first win over a ranked SEC opponent since No. 25 Missouri in 2015.
- · Was UK's first road win over a ranked SEC opponent since 1998 at No. 21 LSU.
- · Was UK's largest margin of victory in a road win vs. a ranked SEC opponent (11 points) since October 15th, 1977 at LSU (20 points)
- The 16 points scored by Florida was the second-lowest total for the Gators in the series since 1986. The Gators scored 14 in 2015 in a 14-9 win in Lexington.
- Kentucky was the first school to rush for at least 300 yards against Florida since 2002 (Miami (FL), September 7, 2002).
- Benny Snell was the fourth SEC player since 2000 to rush for 175+ yards at Florida (Travis Stephens, Marcus Lattimore, Trent Richardson).

- Terry Wilson is the only player since 2000 to have at least 150 passing yards and 100 rushing yards in a single game against Florida.
- Game balls were awarded to offensive line coach John Schlarman, who is battling serious illness, and sophomore defensive end Josh Paschal, who is currently out of action while receiving treatment for a malignant melanoma on his foot.
- Kentucky earned Reveal Suits National Team of the Week as selected by the Football Writers Association of America.

CATS TIE/IMPROVE WIN TOTAL

UK is one of only two schools in the nation (New Mexico State is the other) that has tied or improved its win total in each of the last five seasons:

- 2012: two wins
- 2013: two wins (first season under Coach Mark Stoops)







 2014: five wins 2015: five wins • 2016: seven wins

2017: seven wins

CATS ON NATIONAL AWARD WATCH LISTS

- Six UK football players have earned a spot on a national award watch lists.
- They are: Josh Allen (Bednarik Award Watch) List and Butkus Award Watch List); Lynn Bowden Jr. (Paul Hornung Award Watch List); C.J. Conrad (2018 Allstate AFCA Good Works Team, Mackey Award Watch List, Wuerffel Trophy Watch List); Mike Edwards (Bednarik Award Watch List, Thorpe Award Watch List, Bronko Nagurski Trophy Watch List; Benny Snell Jr. (Doak Walker Award Watch List, Maxwell Award Watch List, Walter Camp Player of the Year Watch List) and Max Duffy (Ray Guy Award).

UK ADEPT AT HOLDING THIRD-QUARTER LEADS

- Kentucky has won 42 of its past 44 games when staked to a lead at the end of the third quarter, dating back to a 2008 loss vs. South Carolina.
- UK is 25-2 in the Mark Stoops era when holding a third-quarter lead. The only losses were in 2016 vs. Georgia and 2017 vs. Florida. The Cats avenged the 2017 Florida defeat in 2018 by ending a 31-game losing streak to the Gators.

ACADEMIC SUCCESS

- Kentucky currently has two players on its roster who have already earned their undergraduate degrees in David Bouvier and Adrian Middleton.
- Twelve Wildcats (George Asafo-Adjei, Dorian Baker, Blake Best, Miles Butler, C.J. Conrad, Tymere Dubose, Mike Edwards, Lonnie Johnson, Bunchy Stallings, Calvin Taylor, Darius West and Tristan Yeomans) are all expected to graduate in December with their undergraduate degrees
- Last season, Kentucky had 20 total graduates, including three who earned a master's degree (Dylan Greenberg, Jacob Hyde, Austin MacGinnis).
- Last season, UK had 27 players on the 2017 SEC Fall Academic Honor Roll.
- Several players have strong cume GPAs over their academic careers, including Miles Butler (4.0), Brayden Berezowitz (4.0), Bryan Berezowitz (4.0), Luke Fortner (3.965), Brett Slusher (3.881), Donald Smith (3.690) and David Bouvier (3.564).



THREE WILDCATS DO SERVICE WORK IN **ETHIOPIA**

- In May of 2018, three Wildcats, offensive tackle George Asafo-Adjei, offensive guard Bunchy Stallings and long snapper Tristan Yeomans, were chosen by the athletic department to participate in a service/educational trip to the Ethiopia. During the week-long trip, they interacted with residents of impoverished communities, visited and helped paint a preschool, constructed wooden shoe-shining boxes, delivered blankets to widows.
- UK has taken football student-athletes to Ethiopia on a service trip since 2011. Due to the state department's travel ban to Ethiopia in 2017, the Cats visited the Dominican Republic.

2011: Stuart Hines, Danny Trevathan

- 2012: Mikie Benton, Matt Smith, Larry Warford
- 2013: Kevin Mitchell, Jonathan George, Avery
- 2014: Alvin "Bud" Dupree, Landon Foster, Braylon Heard
- 2015: Austin MacGinnis, Marcus McWilson, Alex Montgomery
- 2016: Greg Hart, De'Niro Laster, Courtney Love
- *2017: Jordan Bonner, C.J. Conrad, Denzil Ware (Dominican Republic)

2018: George Asafo-Adjei, Bunchy Stallings, Tristan Yeomans

ELEVEN-YEAR OLD LUKE KLAUSING SIGNS WITH UK FOOTBALL

- Head coach Mark Stoops announced the signing of 11-year-old wide receiver Luke Klausing of St. Agnes Catholic School in Louisville, Kentucky to a national letter of intent on Aug. 1.
- Klausing was named the newest member the Kentucky football team during an inspirational Team IMPACT Signing Day celebration at Kroger Field. The event was sponsored by Vertex Pharmaceuticals.
- Klausing is one of 30,000 patients in the United States living courageously with cystic fibrosis (CF), a disease predominantly diagnosed in children by the age of 2. He was diagnosed at five days old. By sponsoring Signing Days of children with CF, Vertex Pharmaceuticals helps spread awareness

HONORING THE CATS IN 2018

KENTUCKY

Reveal Suits National Team of the Week (9/10)

- * Midseason All-America Team ESPN, Sporting News * SEC Defensive Player of the Week (9/10), (9/24), (10/1)
- * First-Team Preseason All-SEC (Coaches)
- * First-Team Preseason All-SEC (Street and Smith's) * Second-Team Preseason All-SEC (Media, Phil Steele, Lindy's)
- * Third-Team Defense Preseason All-SEC (Athlon Sports)

GEORGE ASAFO-ADJEI

SEC Offensive Lineman of the Week (10/1)

Preseason Third-Team All-SEC (Lindy's)

Campbell Award Semifinalist

LYNN BOWDEN JR.

- * Third-Team All-Purpose and Return Specialist Preseason All-SEC (Coaches)
- * Third-Team All-Purpose Preseason All-SEC (Athlon Sports)

C.J. CONRAD

- * Third-Team Preseason All-SEC (Coaches)
- * Third-Team Preseason All-SEC (Media)
- * Second-Team Preseason All-SEC (Athlon Sports, Phil Steele, Lindy's)

MIKE EDWARDS

- * First-Team Preseason All-SEC (Coaches, Athlon Sports, Street and Smith's, Lindy's
- * Second-Team Preseason All-SEC (Media)

BENNY SNELL JR.

- * First-Team Preseason All-SEC (Coaches, Media, Athlon Sports, Phil Steele, Street and Smith's, Lindy's)
- * College Football Performance Awards HM (9/24)

BUNCHY STALLINGS

- * Midseason All-America Team ESPN
- * SEC Offensive Lineman of the Week (9/10), (9/24)
- * Third-Team Preseason All-SEC (Athlon Sports)

TERRY WILSON

- Manning Award Quarterback of the Week (9/13)
- * Manning Award "Stars of the Week" (9/10)
- * Davey O'Brien Award's Great 8 List (9/10)

for the disease—and the life-long, positive effects Team IMPACT has on these children.

- Team IMPACT is a national nonprofit that connects children facing serious and chronic illnesses with local college athletic teams, forming lifelong bonds and life-changing outcomes. Through the support of Vertex Pharmaceuticals, children who have CF, like Luke sign with local college athletic teams and become an official member of the team to support the child's physical, social and emotional needs. By being a part of the Kentucky Football program, Luke will attend Wildcats practices, games, team dinners, events and more.
- His bio is located in the Player Bio section of the game notes.



KENTUCKY'S YOUNGSTOWN BOYS

 As a neighbor of Pittsburgh, a.k.a. Steel City USA, Youngstown, Ohio has a reputation as a blue collar community defined by hard work and relationships forged over generations that are stronger than steel. Kentucky's football program is, in many ways, defined by that bond as it creates a southern alumni club from Youngstown, the hometown of head coach Mark Stoops and several other key members of the program. Below is a list of staffers and players from Youngstown, Ohio:

Mark Stoops - Head Coach (Cardinal Mooney)

Vince Marrow - Recruiting Coord./Tight Ends (Cardinal Mooney)

Steve Clinkscale - Defensive Backs (Chaney)

Frank Buffano - Director of Operations (Cardinal Mooney)

Lynn Bowden Jr. - Wide Receiver (Warren Harding)

Jordan Jones - Linebacker (Cardinal Mooney)

Tymere Dubose - Defensive Tackle (Youngstown Christian)

DID YOU KNOW?

- This is the 128th season of intercollegiate football for Kentucky.
- A picture of longevity, UK Equipment Manager Tom Kalinowski is in his 41st season in that role. A group of former players, staff members and current UK coaches pitched in during the summer of 2017 to surprise him with a new Ford Escape.
- The Kentucky cheerleaders have won an unprecedented 23 national cheerleading championships, including 19 of the last 23, at the annual Universal Cheerleaders Association championships.
- Kentucky is one of only 10 schools that have won an NCAA men's basketball championship while also having a claim on a national championship in football.
- UK is one of only seven universities in the U.S. that have programs in agriculture, engineering, law, medicine and pharmacy on a single campus.

RICH BROOKS NAMED UK'S LEGEND

- Former UK head coach Rich Brooks was named to the 2018 AT&T SEC Football Legends class, an assemblage of former football standouts who will be honored at events surrounding the SEC Football Championship Game in Atlanta in December.
- Rich Brooks guided the Kentucky football fortunes for seven years from 2003-09 and is the only head coach in UK history to guide the Wildcats to postseason bowl games in four consecutive years and win three straight


- bowls. The streak began in 2006 with a stunning upset of Clemson in the Music City Bowl. The 2007 season was highlighted by a Top-10 ranking, a victory over No. 1 (and eventual national champion) LSU and was capped by a bowl victory over Florida State. Following the 2008 season, UK defeated East Carolina in the Liberty Bowl. In his final season in 2009, Brooks was named SEC Coach of the Year by CollegeFootballNews.com. With the Wildcats reflecting the toughness shown by their head coach, in his last four seasons he led UK to 12 fourth-quarter comeback wins. Prior to joining Kentucky, Brooks served as head coach for the St. Louis Rams of the NFL and the University of Oregon.
- The class will be honored at the 2018 SEC Football "Weekend of Champions" Nov. 30-Dec. 1 in Atlanta, Ga, highlighted by the annual SEC Legends Dinner presented by AT&T on Fri., Nov. 30 at the Hyatt Regency in Atlanta. The group will also be recognized prior to the SEC Football Championship Game, which will be held at the new Mercedes-Benz Stadium on Sat., Dec. 1.





KROGER FIELD

On game day, Kroger Field often becomes the third-largest city in Kentucky.



- Since its opening in 1973, Kentucky has played 295 games within the friendly confines of newly-named Kroger Field. UK has a 160-132-4 record (.547), 24-16 under Mark Stoops.
- UK had its first sellout of the season with 63,081 -- third-largest since the 2015 renovation -- for the South Carolina game.
- Since the 1999 expansion, UK has averaged 62,382 fans per game and ranked in the nation's top 30 teams in attendance in 14 of the last 16 season. Both the single game and season attendance record has been broken in recent years.
- The playing surface is named C.M. Newton Grounds at Kroger Field in honor of the former UK Director of Athletics.

KROGER FIELD

Commonwealth Stadium was renamed to Kroger Field in May of 2017. The agreement-which is between Kroger and JMI Sports, UK's multimedia rights partner-- begins at approximately \$1.85 million annually with a term of up to 12 years. With the partnership, Kroger becomes the Official Fuel Partner of the University of Kentucky and the Official Grocery Partner of Move-In at UK while also providing additional engagement opportunities with UK students. Per the agreement, Kroger is also the Official Nutrition and

Pharmacy Partner of UK Athletics. Kroger Field was transformed into a state-ofthe-art facility after a \$126-million reinvention which was completed prior to the 2015 season. The project was handled by HNTB. The outside of the stadium underwent a dramatic external facelift, receiving a modern look, but one that remained uniquely Kentucky. Inside, the capacity of Kroger Field was reduced over the course of the two-year project to approximately 61,000, but the value of all remaining seats were increased, from the top of the upper deck to front-row seats at midfield. Concourses were revamped and widened throughout the stadium with improved concessions, restrooms and security. Players and coaches reaped the benefits of the new Kroger Field as well, as home-team facilities were built, and a multi-purpose recruiting room hosts future Wildcats on their on-campus visits.

FACTS AND FIGURES

Seating Capacity: 61,000, including the Commonwealth Suites. New bench-back seating has been installed in the South upper level of Kroger Field.

<u>Playing Field:</u> UK switched from natural grass to synthetic turf for the 2015 season. Other SEC schools with a turf surface are: Arkansas, Mississippi State, Missouri and Vanderbilt.

<u>Video Boards:</u> Video boards by Daktronics measuring at 39 by 79 feet, each, bring a total of 6,162 square feet of video capability. The video boards put UK among the nation's leaders in video square footage. The interior seating bowl also has LED ribbon boards.

<u>Sound System:</u> Sportsound system delivers pounding bass energy, smooth mid- and high-range frequencies, and high-impact entertainment. Components of the sound system include a main speaker cluster behind the end zone, under-balcony speakers and concourse speakers.

GAME DAY EXPERIENCES

The "Cat Walk" on Talbott Todd Way: With the unveiling of the new \$45 million Kentucky Football Training Facility in August of 2016, the headquarters of the program moved next door to Kroger Field. That means the Cat Walk presented by Chevy will still begin outside Gate 1 two hours and 15 minutes prior to kickoff, but the team roceeds past Gate 1 and between Kroger Field and Nutter Field House which has been dedicated to former Wildcat Talbott Todd (1963-65). Todd, who passed away from ALS in August of 2017, was an avid supporter of the program. From Talbott Todd Way the team will walk to the locker room in the Joe Craft Kentucky Football Training Facility.

Pregame concerts: The Kentucky Football Pregame Concert Series has returned for the 2018 season. Concerts will begin on the stage outside Gate 12 immediately following the Cat Walk and last until 30 minutes prior to kickoff. The Cat Walk takes place two hours and 15 minutes prior to kickoff.

<u>Coca Cola Fan Zone</u>: Fans of all ages, but especially the younger Wildcats, will enjoy playing at the Fan Zone located in Nutter Field House. It will have inflatable games, free posters, face tattoos and more, available two hours before kickoff.

TOP ATTENDANCES FOR KROGER FIELD

- 1. 63,407 Auburn, 2015
- 2. 63,380 EKU, 2015
- 3. 63,081 South Carolina, 2018
- 4. 63,040 Florida, 2015
- 5. 62,965 Florida, 2017

WHEN WAS THE LAST TIME ...

KENTUCKY

SCORED 40 POINTS: 48 VS. MURRAY STATE, SEPT. 15, 2018

Scored 50 points: 62 vs. New Mexico State, Sept. 17, 2016

Scored 60 points: 62 vs. New Mexico State, Sept. 17, 2016

Scored 70 points: 77 vs. Texas El-Paso, Sept. 7, 2002

Scored 80 points: 83 vs. North Dakota, Nov. 18, 1950

Shut Out an Opponent: vs. Miami (42-0), Sept. 5, 2009

SHUT OUT AN OPPONENT IN THE 2ND HALF: VS. MISSISSIPPI STATE, SEPT. 22, 2018

SCORED ON FIRST SERIES: TD, VS. MURRAY STATE, SEPT. 15, 2018

Scored on first play from scrimmage of game: at Louisville, Nov. 26, 2016

SCORED A TD ON FIRST SERIES: VS. MURRAY STATE, SEPT. 15, 2018 HAD 25 FIRST DOWNS: 28 VS. MISSISSIPPI STATE, SEPT. 22, 2018

Had 30 First Downs: 30 vs. Mississippi State, Oct. 25, 2015

HAD 250 YARDS RUSHING: 303 AT FLORIDA, SEPT. 8, 2018

HAD 300 YARDS RUSHING: 303 AT FLORIDA, SEPT. 8, 2018

Had 400 yards rushing: 443 vs. Tennessee, Nov. 13, 2016

Had below 50 yards rushing: 48 vs. Florida, Sept. 28, 2013

Had 300 yards passing: 352 at Louisville, Nov. 26, 2016

Had 400 yards passing: 401 vs. Mississippi State, Oct. 25, 2014

Had below 50 yards passing: 49 vs. Vanderbilt, Oct. 8, 2016

Had 300 yards rushing and passing: (381/311) vs. New Mexico State, Sept. 17, 2016

HAD 500 YARDS TOTAL OFFENSE: 528 VS. MURRAY STATE, SEPT. 15, 2018

Had 600 yards total offense: 635 vs. Tennessee, Nov. 13, 2016

HAD BELOW 200 YARDS TOTAL OFFENSE: 178 AT TEXAS A&M, OCT. 6, 2018

HELD OPP. BELOW 100 YARDS RUSHING: 56, VS. MISSISSIPPI STATE, SEPT. 22, 2018

Held opp. below 50 yards rushing: 13 vs Eastern Michigan, Sept. 30, 2017

Held opp. below 100 yards passing: 27 vs. Austin Peay, Nov. 19, 2016

Held opp. below 50 yards passing: 27 vs. Austin Peay, Nov. 19, 2016

Held opponent below 200 yards total offense: 139 vs. Vanderbilt, Sept. 27, 2014

Held opp. below 100 yards total offense: 91 vs. Vanderbilt, Nov. 16, 1996

Recorded a safety: at Mississippi State, Nov. 24, 2013

Recorded zero penalties: vs. Auburn, Oct. 17, 2009

Had a player with 30 rush attempts: 32 by Benny Snell at South Carolina, Sept. 16, 2017

HAD A PLAYER RUSH FOR 100 YARDS: BENNY SNELL (165) VS. MISS. STATE, SEPT. 22, 2018
HAD 2 PLAYERS RUSH FOR 100 YARDS: BENNY SNELL (175) AND TERRY WILSON (105) AT

FLORIDA, SEPT. 8, 2018
Had 2 players rush for 175 yards or more: Benny Snell (192) and Boom Williams

(182) vs. Missouri, Oct. 29, 2016

HAD 2 PLAYERS RUSH FOR 100 YARDS OR MORE IN CONSECUTIVE GAMES: BENNY SNELL AND

A.J. ROSE VS. CENTRAL MICHIGAN (SEPT. 1, 2018); SNELL AND TERRY WILSON AT FLORIDA (SEPT. 8, 2018).

HAD A PLAYER RUSH FOR 100 YARDS IN CONSECUTIVE GAMES: BENNY SNELL (VS. CENTRAL MICHIGAN, 9/1/18, AND AT FLORIDA, 9/8/18)

Had a player rush for 100 yards in four consecutive games: Derrick Locke, 2010

Had a true freshman rush for 100 yards: 152 by Benny Snell vs. Austin Peay, Nov. 19, 2016

Had a player rush for 200 yards: 211, Benny Snell vs. Louisville, Nov. 25, 2017 Had 4 players with 50+ yards rushing in the same game: 5 vs. Tennessee, Nov. 12, 2016

HAD A PLAYER WITH 3 RUSHING TOUCHDOWNS: 3 BY BENNY SNELL VS. MISSISSIPPI STATE, SEPT. 22, 2018

HAD A PLAYER WITH 4 RUSHING TOUCHDOWNS: 4 BY BENNY SNELL VS. MISSISSIPPI STATE, SEPT. 22. 2018

Had a player with 50 pass attempts: 60 by Maxwell Smith, vs. WKU, Sept. 15, 2012

Had a player with 60 pass attempts: 60 by Maxwell Smith, vs. WKU, Sept. 15, 2012

Had a player with 30 pass completions: 37 by Maxwell Smith, vs. WKU, Sept. 15, 2012

Had a player with 300 passing yards: 338 by Stephen Johnson at Louisville, Nov. 26, 2016

Had 2 players pass for 100 yards: Maxwell Smith (109), Jalen Whitlow (105)

vs. Louisville, Sept. 14, 2013

Had a player with 3 or more touchdowns passes: 3 by Stephen Johnson vs. Florida, Sept. 23, 2017

Had a player with 2 passing touchdowns and 2 rushing touchdowns: Patrick Towles, vs. Mississippi State, Oct. 25, 2014

Had a player with 10 pass receptions: 10 by Ryan Timmons vs. Ohio, Sept. 6, 2014
Had a player with 100 yards receiving: 111 by Garrett Johnson, vs. Missouri, Oct. 7, 2017

Had a player with consecutive 100-yard receiving games: Jeff Badet, 2 (10/22-10/29/16)
Had 2 players with 100 yards receiving: 116 by Matt Roark and 102 by La'Rod King, vs.
Ole Miss, Nov. 5, 2011

Had a player with 3 touchdown receptions: 3 by C.J. Conrad vs. New Mexico State, Sept. 17, 2016

Had a player with 100 rushing and 100 receiving yards in the same game: Rafael Little (132 rushing, 114 receiving) vs. Vanderbilt, Nov. 11, 2006

HAD A 100-YARD PASSER AND A 100-YARD RUSHER IN THE SAME GAME: TERRY WILSON (151 PASSING YARDS, 105 RUSHING) VS. FLORIDA, SEPT. 22, 2018 Had a 100-yard rusher and a 100-yard receiver in the same game: Benny Snell (117 rush), Garrett Johnson (111 receiving), vs. Missouri, Oct. 7, 2017

Had a player score a TD by rushing and receiving in the same game: Boom Williams vs. Missouri, Oct. 29, 2016

Had a player throw a TD pass and score a rushing and receiving TD in the same game: Randall Cobb vs. Auburn, Oct. 9, 2010

Had a player throw at least two TD passes and score a rushing TD in consecutive games:

Patrick Towles in 2015

Had a player throw a TD pass, score a receiving TD and score on a punt return for a TD in the same game: Randall Cobb vs. WKU, Sept. 11, 2010

Had a player return a kickoff for a TD: Derrick Locke (100 yards) vs. Louisville, Sept. 19, 2009

Had a player return a punt for a TD: Charles Walker (65 yards) vs. New Mexico State,

Sept. 17, 2016

Had a player return an interception for a TD: Marcus McWilson, 45 yards, vs. Mississippi State, Oct. 22, 2016

HAD A PLAYER RECOVER/RETURN A FUMBLE FOR A TD: DARIUS WEST, AT TEXAS A&M (40 YARDS), SEPT. 8, 2018

Had two defensive TDs in the same game: Mike Douglas (fumble) and Fred Tiller (interception) vs. Louisville, Nov. 29, 2014

Had a player block a punt: Josh Paschal vs. Eastern Michigan, Sept. 30, 2017

Had a player block a field goal: Lonnie Johnson Jr. vs. Missouri, Oct. 7, 2017

Had a player block a PAT: Lonnie Johnson Jr. vs. E. Kentucky, Sept. 9, 2017

Had a player return a blocked FG for a TD: David Jones (57 yards) vs. Vanderbilt, Nov. 15, 2008

Had a player return a blocked punt for a TD: Andrew Hopewell (6 yards), vs. Arkansas, Nov. 1, 2006

Had a player score a TD on a fake field goal: Joe Mansour (25 yards), vs. Florida, Sept. 28, 2013

Had a field goal of 50 yards or more: Austin MacGinnis (53 yards) vs. Missouri, Oct. 7, 2017

PLAYED AN OVERTIME GAME: AT TEXAS A&M, OCT. 6, 2018 - (L, 14-20)

Won an overtime game: vs. EKU, Oct. 3, 2015 - (W, 34-27)

Won a game on the last play of regulation as time expired: vs. Mississippi State, Oct. 22, 2016 (51-yard FG)

OPPONENT

Scored 40 points: 44 by Louisville, Nov. 25, 2017

Scored 50 points: 52 by Tennessee, Oct. 31, 2015

SCORED 10 OR LESS POINTS: 10 BY SOUTH CAROLINA, SEPT. 29, 2018

Shut Out Kentucky: 0-40 by Vanderbilt, Nov. 3, 2012 SHUT OUT KENTUCKY IN 2ND HALF: BY SOUTH CAROLINA, SEPT. 29, 2018

Rushed for 300 yards: 333 by Northwestern, Dec. 29, 2017

Passed for 300 yards: 308 by Vanderbilt, Nov. 11, 2017

Had 500 yards of total offense: 562 by Louisville, Nov. 25, 2017

Recorded a safety: Louisville, Aug. 31, 2008

Blocked a Kentucky punt: Southern Miss, Sept. 3, 2016

Blocked a Kentucky field goal: Florida, Sept. 25, 2010

Blocked a Kentucky PAT: at Vanderbilt, Nov. 16, 2013 Had a player with 30 rush attempts: 32, Justin Jackson (Northwestern), Dec. 29, 2017

Had a player with 100 yards rushing: 138, Trayveon Williams (Texas A&M), Oct. 6, 2018 Had a player with 200 yards rushing: 252 by Anthony Dixon (MSU), Oct. 31, 2009

Had two players with 100 yards rushing: 157, Justin Jackson, 112, Jeremy Larkin

(Northwestern), Dec. 29, 2017 Had a player with 40 pass attempts: 43 by Kyle Shurmur (Vanderbilt, Nov. 11, 2017) Had a player with 25 pass completions: 30 by Kyle Shurmur (Vanderbilt, Nov. 11, 2017)

Had a player with 300 yards passing: 308 by Kyle Shurmur (Vanderbilt, Nov. 11, 2017)
Had two players with 100 yards passing: 183 by Aaron Murray and 189 by Hutson

Mason (Georgia), Nov. 23, 2013
Had a player with 10 pass receptions: 10, Ryan Markush (EKU), Sept. 9, 2017

Had a player with 100 yards receiving: 129, Emanuel Hall (Missouri), Oct. 7, 2017

Had a player with 200 yards receiving: 216 by Demarcus Robinson (Florida), Sept. 13, 2014

Had two players with 100 yards receiving: 111, Korey Robertson and 103, Quez Watkins (Southern Miss), Sept. 2, 2017

Had a player return a kickoff for a TD: Evan Berry (UT), 100 yards, Oct. 31, 2015
Had a player return a punt for a TD: Cameron Sutton (UT), 84 yards, Oct. 31, 2015
Had a player return a blocked FG for a TD: Neiko Thorpe (69 yards) vs. Auburn, Oct. 17, 2009
Had a player return a blocked punt for a TD: Chris Rainey (23 yards) vs. Florida,

Sept. 26, 2009

Had a player return an interception for a TD: Kyle Queiro (Northwestern), 26 yards, Dec. 29, 2017

HAD A PLAYER RETURN A FUMBLE FOR A TD: DEVONNI REED (CENTRAL MICHIGAN), 20
YARDS, SEPT. 1, 2018







HEAD COACH MARK STOOPS / SIXTH SEASON / IOWA, 1989



Mark Stoops likes to challenge his team to do things that have never been done at the University of Kentucky, or, haven't been done in a long time. His Wildcats are responding nicely to that challenge.

Since Stoops took over as coach of the Cats in 2013, UK is one of only two schools in the nation that has tied or improved its win total in each of the last five seasons.

That steady progression has culminated in multiple achievements:

- In 2016 and '17, UK posted consecutive seven-win seasons, along with 4-4 records in the Southeastern Conference. It's the first time UK has won seven games and finished at least .500 in the league in back-to-back seasons in 40 years.
- The Wildcats placed third in the SEC Eastern Division in 2017 and second in 2016, the team's best back-to-back finishes since the league split into divisions in 1992.
- UK's 2016-17 bowl appearances mark only the fifth time in school history that the school has earned bowl bids in at least two consecutive seasons.
- UK won three road games last season, the first time that has happened since 2009.
- The Wildcats are 8-4 in games decided by seven points or less over the past two seasons.

The methodical advancement made by Stoops' teams is a reflection of the coach's rock-steady work ethic, tireless recruiting, and ability to adapt.

Stoops' ability to adjust when necessary shone its brightest at the beginning of the 2016 season. After losing the first two games of the schedule, and seeing his starting quarterback out for the season with an injury, and seeing his defense struggle in the early stages, Stoops didn't retreat. The Wildcat coach chose determination over despair and went back to work.

Stoops re-tooled the offense with then-backup quarterback Stephen Johnson, going to a more physical, ground-based attack. With a history of success as a defensive coordinator, Stoops returned to his roots by becoming more involved with the planning and play-calling on that side of the ball.

The results? The Wildcats went 7-3 in the last 10 regular-season games, topped by a win at No. 11-ranked Louisville and their inaugural appearance in the TaxSlayer Bowl. Stoops was named SEC Coach of the Year runner-up by Athlon Sports.

Returning the Wildcats to the bowl scene again last season, Stoops' progress at Kentucky continues his history of coaching success.

Stoops came to Kentucky from Florida State, where he was defensive coordinator from 2010-12. He inherited a unit a unit ranked 108th in the nation in total defense and turned it into one of the nation's best. In the 2012 season, the Seminoles were second in the nation in total defense, allowing 254.1 yards per game, and sixth nationally in scoring defense at 14.7 points per game. Playing well against the run

STOOPS AND CO. MAKING A HIT IN RECRUITING

In just five seasons at the helm of the Kentucky football program, head coach Mark Stoops and his staff have been making noise on the recruiting trail. Kentucky's five classes under Stoops have ranked in the top 50 by all four major recruiting services. Below is a look at UK's recruiting success under Stoops and Co.

Outlet	2013	2014	2015	5016	2017	2018
Rivals	#29	#17	#35	#29	#26	#30
ESPN	#36	#20	#43	#34	#30	#36
247Sports	#41	#23	#38	#34	#29	#38
Scout.com	#38	#21	#45	#39	#35	#44

and the pass, FSU was third in the country in rushing defense and led the nation in pass defense. FSU led the ACC in seven defensive categories. Stoops also coached the defensive backs under head coach Jimbo Fisher.

Eight Seminoles on defense earned 2012 All-ACC honors, including four first-team selections, highlighted by one of the nation's top defensive end duos in Bjoern Werner and Cornellius Carradine, who combined for 24 sacks and 31 tackles for loss. Werner was a finalist for the 2012 Bronko Nagurski Award as the National Defensive Player of the Year and was among the national leaders in sacks with 13. Stoops also coached cornerback Ronald Darby to ACC Defensive Rookie of the Year.

The Seminoles' prowess was a continuation of the 2011 season, when Stoops' defenders led the nation in fewest yards allowed per carry (2.3), ranked fourth in the nation in total defense (275 yards per game), second in rushing defense (82.7 ypg), fourth in scoring defense (15.1 points per game), and eighth in tackles for loss (8.6 per game) and quarterback sacks (3.1 per game). FSU led the ACC in eight defensive categories.

Stoops overhauled the Florida State defense in 2010, his first season as defensive coordinator. The Seminoles gave up 19.6 points per game, third-best in the ACC and 20th nationally. FSU ranked 42nd nationally in total defense that season; in contrast, the team was 108th nationally in total defense and 94th in scoring defense in 2009, the year before Stoops' arrival. FSU improved its overall defense by more than 80 yards per game, primarily by limiting opponents to 75 fewer rushing yards per game. The Seminoles ranked third in the nation in quarterback sacks and were 21st in tackles for loss. In the secondary, Stoops coached Xavier Rhodes to ACC Defensive Rookie of the Year honors and National Defensive Freshman of the Year accolades.

During Stoops' three seasons, FSU went 10-4, 9-4 and 12-2, including wins over South Carolina in the 2010 Chick-fil-A Bowl, Notre Dame in the 2011 Champs Sports Bowl and Northern Illinois in the 2013 Orange Bowl.

Stoops was defensive coordinator and DBs coach at Arizona from 2004-09, working for his brother, Mike, who was head coach of the

Wildcats. During Mark's time there, Arizona's records improved steadily, going 3-8, 3-8, 6-6, 5-7, 8-5 and 8-5. The Wildcats advanced to the Las Vegas Bowl and Holiday Bowl during the last two years. Mark and Mike are also brothers of Bob Stoops, retired in 2017 after 18 years as the Sooners' head coach. Mike is currently the defensive coordinator at Oklahoma. The eldest Stoops brother, Ron Jr., is special teams coordinator at Youngstown State.

Stoops inherited an Arizona unit that was 109th in the nation in total defense and 107th in scoring defense in 2003, the year before he arrived. By the end of his term at Arizona, the Wildcats ranked in the nation's top 25 in total defense his final two seasons and ranked as high as 33rd in scoring defense.

Prior to Arizona, Stoops coached the defensive backs three years at Miami (Fla.). The 2001 national champion Hurricanes led the nation in pass efficiency defense, scoring defense and turnover margin. That team also established a school record with 27 interceptions and 45 total takeaways.

Stoops' 2002 secondary led the nation in pass defense and pass efficiency defense. Despite having to replace all four starters in the defensive backfield, the 2003 team led the nation in pass defense. In his three seasons, Miami went 35-3, including the 12-0 Rose Bowl title campaign, plus appearances in the Fiesta and Orange bowls. Ten Miami defensive backs who played at least one season under Stoops were eventually selected in the National Football League draft – seven in the first round.

Stoops got his first experience in leading a defense as co-defensive coordinator at Houston in the 2000 season. He coached the secondary at Wyoming from 1997-99 and the Cowboys notched three straight winning seasons. A highlight of his time there was a school-record 24 interceptions in the '97 season. His first fulltime coaching job was in 1996 at South Florida, helping USF in the start-up of its program before the Bulls had their first kickoff in '97.

Stoops has recruited and developed numerous outstanding defensive backs, many of whom went on to National Football League careers. Among the notables are Antoine Cason and Michael Johnson at Arizona, Miami's Philip Buchanon, Kelly Jennings, Brandon Meriweath-

Most Wins By A Head Coach, School History

- 1. 60 Paul "Bear" Bryant (1946-1953)
- Fran Curci (1973-1981) 2. 47
- 3. 41 Jerry Claiborne (1982-1989)
- Blanton Collier (1954-1961) 4. 41
- 5. 39 Rich Brooks (2003-2009)
- 6. 32 Harry Gamage (1927-1933)
- 7. 31 Mark Stoops (2013-Present) Bill Curry (1990-1996) 8. 26

Most Wins By A Head Coach At Kroger Field

- 1. 32 Jerry Claiborne (1982-1989)
- 2. 29 Fran Curci (1973-1981)
- 3. 25 Rich Brooks (2003-2009)
- 4. 24 Mark Stoops (2013-Present)
- 5. Bill Curry (1990-1996)

STOOPS VS. ALL OPPONENTS

Opponent	Record
Alabama	0-2
Alabama State	1-0
Auburn	0-1
Austin Peay	1-0
Central Michigan	1-0
Charlotte	1-0
Eastern Kentucky	2-0
Eastern Michigan	1-0
Florida	1-5
Georgia	0-5
Georgia Tech	0-1
Louisiana-Lafayette	1-0
Louisiana-Monroe	1-0
Louisville	1-4
LSU	0-1
Miami (Ohio)	1-0
Mississippi State	2-4
Missouri	3-2
Murray State	1-0
New Mexico State	1-0
Northwestern	0-1
Ohio	1-0
Ole Miss	0-1
South Carolina	5-1
Southern Miss	1-1
Tennessee	
Tennessee-Martin	1-0
Texas A&M	0-1
Vanderbilt	
Western Kentucky	
Totals:	31-37

er, Ed Reed, Antrel Rolle, Mike Rumph and Sean Taylor and Wyoming's Brian Lee.

Stoops was raised in Youngstown, Ohio. As did brothers Bob and Mike, Mark played in the secondary at the University of Iowa for Hall of Fame coach Hayden Fry. He participated in four bowl games as a player. Fry hired Stoops as a graduate assistant coach at Iowa in the 1990 and '91 seasons. The Hawkeyes won the 1990 Big Ten title and played in the Rose Bowl, duplicating feats Stoops also achieved as a player. Stoops went on to coach four years in high school before entering the collegiate ranks.

Mark and his wife, Chantel, have two sons, Will and Zack.









THE MARK STOOPS COACHING FILE					
Year	School	Position	W-L	Bowl	
1990	Iowa	Graduate Assistant	8-4	Rose	
1991	Iowa	Graduate Assistant	10-1-1	Holiday	
1992-95	Nordonia HS	Defensive Backs			
1996	South Florida	Defensive Backs	0-0		
1997	Wyoming	Defensive Backs	7-6		
1998	Wyoming	Defensive Backs	8-3		
1999	Wyoming	Defensive Backs	7-4		
2000	Houston	Co-Defensive Coord., Safeties	3-8		
2001	Miami (Fla.)	Defensive Backs	12-0	Rose	
2002	Miami (Fla.)	Defensive Backs	12-1	Fiesta	
2003	Miami (Fla.)	Defensive Backs	11-2	Orange	
2004	Arizona	Defensive Coordinator, DBs	3-8		
2005	Arizona	Defensive Coordinator, DBs	3-8		
2006	Arizona	Defensive Coordinator, DBs	6-6		
2007	Arizona	Defensive Coordinator, DBs	5-7		
2008	Arizona	Defensive Coordinator, DBs	8-5	Las Vegas	
2009	Arizona	Defensive Coordinator, DBs	8-5	Holiday	
2010	Florida State	Defensive Coordinator, DBs	10-4	Chick-fil-A	
2011	Florida State	Defensive Coordinator, DBs	9-4	Champs Sports	
2012	Florida State	Defensive Coordinator, DBs	12-2	Orange	
2013	Kentucky	Head Coach	2-10		
2014	Kentucky	Head Coach	5-7		
2015	Kentucky	Head Coach	5-7		
2016	Kentucky	Head Coach	7-6	TaxSlayer	
2017	Kentucky	Head Coach	7-6	Music City	

STOOPS' IMPROVEMENTS AS DEFENSIVE COORDINATOR

* indicates the season before Stoops arrived

ARIZONA - NATIONAL RANKING					INGS
	Total Defense	Scoring Defense	Rush Defense	Pass Defense	Pass Efficiency Def.
2003*	109	107	84	112	112
2004	61	55	30	101	83
2005	86	64	93	72	66
2006	49	35	42	69	62
2007	53	59	47	71	33
2008	24	33	39	23	14
2009	25	53	29	33	37

FL	ORIDA	STATE	- NATIO	DNAL RA	ANKINGS
	Total Defense	Scoring Defense	Rush Defense	Pass Defense	Pass Efficiency Def.
2009*	108	94	108	77	110
2010	42	20	29	71	37
2011	4	4	2	20	25
2012	2	7	4	6	4



ASSISTANT COACHES

STEVE CLINKSCALE

DEFENSIVE BACKS

Clinkscale has two safeties and three cornerbacks who started at least five games last season, along with several additional returning lettermen. Senior safety Mike Edwards was named first-team All-SEC by Phil Steele's College Football after intercepting four passes and leading the SEC's defensive backs in tackles for the second season in a row.

	2001-06	Ashland	Defensive Backs
	2007	Ashland	Linebackers
	2008	Western Carolina	Defensive Backs
	2009	Toledo	Cornerbacks
	2010-11	Toledo	Special Teams Coordinator, Cornerbacks
	2012	Illinois	Cornerbacks
	2013-14	Cincinnati	Defensive Backs
	2015	Cincinnati	Co-Defensive Coordinator, Defensive Backs
	2016-present	Kentucky	Defensive Backs



EDDIE GRAN

ASSISTANT HEAD COACH FOR OFFENSE/RUNNING BACKS

Under Gran's leadership, UK had more than 2,000 rushing yards and 2,000 passing yards in both 2016 and 2017, the first time in school history that UK has done that in back-to-back seasons. Gran guided Benny Snell to 1,333 rushing yards and 19 touchdowns last season, setting several school records en route to first-team AP All-SEC honors.

1987-88	California Lutheran	Wide Receivers
1989	Southeast Missouri	Running Backs
1989	East Carolina	Graduate Assistant
1990-91	Miami (Fla.)	Graduate Assistant
1992-93	Cincinnati	Wide Receivers
1994	Idaho State	Wide Receivers
1995-98	Ole Miss	Special Teams Coordinator, Running Backs
1999-2008	Auburn	Special Teams Coordinator, Running Backs
2009	Tennessee	Special Teams Coordinator, Running Backs
2010-12	Florida State	Associate Head Coach, Offensive Coordinator, Running Backs
2013-15	Cincinnati	Offensive Coordinator, Running Backs
2016-present	Kentucky	Assistant Head Coach for Offense, Running Backs



Matt House



Eddie Gran



DEAN HOOD

SPECIAL TEAMS COORDINATOR/ DEFENSIVE BACKS

Hood has a long history of coaching defensive backs and will work with Steve Clinkscale and that group this season. Hood's special teams blocked three kicks last season, two of which were crucial plays in Wildcat wins. UK special teams did not allow any blocked kicks nor allow a punt or kickoff return for a touchdown. Under Hood's tutelage, LB Josh Allen and DE/LB Denzil Ware earned All-SEC recognition.

1987-88	Fairmont (W.Va.)	Secondary Coach
1989	Colgate	Assistant Secondary Coach
1990-93	Glenville State (W.Va.)	Defensive Coordinator/Assistant Head Coach
1994-96	Eastern Kentucky	Secondary Coach
1997-98	Eastern Kentucky	Defensive Coordinator/ Secondary Coach
1999-2000	Ohio	Secondary Coach
2001-07	Wake Forest	Defensive Coordinator/Secondary Coach
2008-15	Eastern Kentucky	Head Coach
2016	Charlotte	Assistant Head Coach/Special Teams
		Coordinator/Tight Ends
2017	Kentucky	Special Teams Coord./Outside Linebackers
2018-present	Kentucky	Special Teams Coord./Defensive Backs



MATT HOUSE

DEFENSIVE COORDINATOR/ INSIDE LINEBACKERS

in his first season as defensive coordinator, House's unit kept six opponents under 100 rushing yards, the first time UK has done that since 1949. UK improved in points allowed and third-down efficiency last season. House must replace departed middle linebacker Courtney Love, but returns weakside linebacker Jordan Jones, who earned All-SEC honors in 2016.

2001-02	Michigan State	Graduate Assistant, Secondary
2003-04	North Carolina	Defensive Assistant
2005	Gardner-Webb	Defensive Line
2006-07	Buffalo	Defensive Backs, Recruiting Coordinator
2008	Carolina Panthers	Special Teams Assistant, Strength and Conditioning Assistant
2009-11	St. Louis Rams	Quality Control, Def. Assistant Linebackers
2005 11	Jt. Louis Rains	Quality Control, Del. Assistant Emebackers
2012	Pittsburgh	Secondary
		•
2012	Pittsburgh	Secondary
2012 2013-14	Pittsburgh Pittsburgh	Secondary Defensive Coordinator







DARIN HINSHAW CO-OFFENSIVE COORDINATOR/ QUARTERBACKS

Hinshaw has worked with Eddie Gran on an offense that has generated 2,000 rushing yards and 2,000 passing yards in back-to-back seasons, the first time in school history that has been accomplished. Hinshaw is working to develop a talented but inexperienced group of quarterbacks to replace two-year starter Stephen Johnson.

1999	Central Florida	Graduate Assistant
2000	Central Florida	Quarterbacks
2001-02	Middle Tennessee	Running Backs
2003-05	Middle Tennessee	Co-Offensive Coordinator
2006	Georgia Southern	Offensive Coordinator, Quarterbacks
2007-09	Memphis	Wide Receivers
2007 05		
2010-11	Tennessee	Quarterbacks
	•	Quarterbacks Wide Receivers
2010-11	Tennessee	



DERRICK **Leblanc**

DEFENSIVE LINE

LeBlanc's young defensive line played a key role in helping UK hold six opponents under 100 rushing yards, the first time UK has accomplished that feat since 1949. UK also improved points allowed and third-down efficiency last season. With no senior starters a year ago, the Wildcat line should continue to improve when looking ahead to 2018.

2000	LSU	Defensive Graduate Assistant/ Defensive Line
2001-04	Henderson State	Defensive Line
2005	Arkansas Tech	Defensive Line
2006-07	Missouri State	Defensive Line
2008-11	LSU	Assistant Strength & Conditioning Coord.
2012	Wyoming	Defensive Line
2013-14	Southern Miss	Defensive Line
2016	North Texas	Defensive Line
2017-present	Kentucky	Defensive Line



VINCE MARROW

TIGHT ENDS/ RECRUITING COORDINATOR

Marrow returns senior C.J. Conrad, who caught 16 passes and led the Wildcats with four touchdown receptions while receiving third-team All-SEC honors from Phil Steele's College Football. Marrow will work to develop depth at the position in 2018.

2005-06	Berlin (NFL Europe)	Tackles, Tight Ends
2006-07	Rhein (NFL Europe)	Tackles, Tight Ends
2008	Toledo	Tight Ends
2009	Holland HS	Head Coach
2010	Omaha (United Football League)	Tight Ends
2011-12	Nebraska	Graduate Assistant / Tight Ends
2013	Kentucky	Tight Ends
2014-present	Kentucky	Tight Ends, Recruiting Coordinator



JOHN SCHLARMAN

OFFENSIVE LINE

Schlarman's line paved the way for Benny Snell to rush for 1,333 yards and a school-record 19 touchdowns last season. Five players, center Drake Jackson, guards Bunchy Stallings and Logan Stenberg, and tackles George Asafo-Adjei and Landon Young, have been full or part-time starters during their careers.

1998-99	Bourbon County HS	Defensive Line
2000-01	Kentucky	Graduate Assistant / Offensive Line
2002	Kentucky	Graduate Assistant / Tight Ends, Offensive Line
2003-04	Campbell County HS	Head Coach
2005-06	Newport HS	Head Coach
2007-09	Troy	Offensive Line
2010-12	Troy	Offensive Line, Running Game Coordinator
2013-present	Kentucky	Offensive Line



MICHAEL SMITH WIDE RECEIVERS

A 25-year coaching veteran, Smith has inherited a relatively young group of receivers following the departure of three key wideouts from last season. Dorian Baker, a starter in 2015-16, returns after missing last season because of injury. He has 88 career receptions. Junior Tavin Richardson caught 27 passes a year ago.

1993	Kansas State	Student Assistant
1995-96	Kansas State	Graduate Assistant
1997-2005	Kansas State	Running Backs
2006	Rice	Running Backs
2007	Arizona	Running Backs
2008	Arizona	Inside Wide Receivers
2009-12	Kansas State	Wide Receivers
2013-17	Arkansas	Wide Receivers
2018-present	Kentucky	Wide Receivers



BRAD WHITE OUTSIDE LINEBACKERS

White joined the staff in February after spending six seasons with the NFL's Indianapolis Colts. Senior Josh Allen, an All-SEC pick a year ago, will lead this group into the 2018 season while White works to develop a set of young, talented outside backers.

2007-08	Wake Forest	Defensive Graduate Assistant
2009	Murray State	Safeties
2010-11	Air Force	Inside Linebackers
2012-13	Indianapolis (NFL)	Defensive Quality Control
2014	Indianapolis (NFL)	Assistant Linebackers
2015-17	Indianapolis (NFL)	Outside Linebackers
2018-present	Kentucky	Outside Linebackers



KENTUCKY 35, CENTRAL MICHIGAN 20

SEPT. 1. 2018 • LEXINGTON, KY KROGER FIELD (49.138)



Looking ripe for an upset because it kept coughing up the football, Kentucky eventually tightened its grip on it as well as Central Michigan.

The Wildcats' depth on both sides of the ball also helped them avoid a potential disaster.

A.J. Rose and Benny Snell, Jr. each rushed for two touchdowns, Gunnar Hoak came off the bench to throw the go-ahead TD pass and Kentucky overcame four first-half turnovers to beat Central Michigan 35-20 in its season opener.

For a while the upset-minded Chippewas seemed poised to make the Wildcats their third Power Five victim in as many

seasons by building a 17-7, second-quarter lead and scoring all their points off two interceptions and two fumbles. Kentucky rallied with two TDs over the final four minutes of the half, including Hoak's 24-yard scoring pass to David Bouvier for a 21-20 edge with 14 seconds remaining.

Kentucky shut out CMU from there, limiting the Mid-American Conference team to 97 second-half yards while outgaining them 427-255 overall to improve to 7-0 in the series.

The Wildcats' offense in particular used strength in numbers to overcome those self-inflicted setbacks.

Snell had TD runs of 52 and 11 yards to finish with 125 yards rushing on 20 attempts. Rose, a sophomore, rushed for TDs of 55 and 4 yards on the way to 104 on eight carries and his first career 100-yard game as Kentucky dominated the ground game 299-118.

Hoak meanwhile demonstrated why it's good to have an able backup with a gutsy bailout after starter Terry Wilson left the game with a shoulder injury sustained while throwing his second interception. The sophomore led Kentucky 71 yards in 41 seconds and hit Bouvier down the middle for his first career TD that shifted momentum for good.

Stoops sidestepped a question about using both QBs next week at Florida but stressed the importance of having them ready after seeing it pay off when Kentucky needed it.

SCORING SUMMARY

Central Michigan 17 20 35 Kentucky 14

03:16 CMU - ARMSTRONG, M. 26 yd field goal, 7-41 2:57 3 - 0 1st

01:20 UK - Asim Rose 55 yd run (Miles Butler kick), 4-76 1:49 3 - 7

05:51 CMU - GWILLY, K. 4 yd run (ARMSTRONG, M. kick), 14-80 7:03 10 - 7 05:33 CMU - REED, Devonni 20 yd fumble rec (ARMSTRONG, M. kick) 17 - 7 04:00 UK - Benny Snell 52 yd run (Miles Butler kick), 6-76 1:24 17 - 14

01:01 CMU - ARMSTRONG, M. 22 yd field goal, 4-6 0:28 20 - 14 00:14 UK - David Bouvier 24 yd pass from Gunnar Hoak (Miles Butler kick), 6-71 0:41 20 - 21

3rd 04:01 UK - Benny Snell 11 yd run (Miles Butler kick), 3-40 1:16 20 - 28

14:53 UK - Asim Rose 4 yd run (Miles Butler kick), 6-58 2:10 20 - 35

TEAM STATISTICS	CMU	UK
First Downs	11	27
Rush Att./Net Rush	39/118	43/299
Passing C/A/I	17/27/0	15/27/2
Offensive Plays	66	70
Total Offense	255	427
Fumbles/Lost	1/0	5/2
Penalties/Yards	12/106	3/40
Punts/Average	9/46.7	4/50.0
Third-Down Conv.	6 of 18	7 of 13
Time of Possession	31:52	28:08

INDIVIDUAL STATISTICS

RUSHING (ATT.-YD.-TD)

CMU - Poljan 16-47, Ward 11-36, Gwilly 10-26-1

UK - Snell 20-125-2, Rose 8-104-2

PASSING (COMP-ATT-INT-YARDS-TD)

CMU - 17-27-0-137-0

UK - Wilson 11-18-2-78-0. Hoak 4-9-0-50-1

RECEIVING (REC-YARDS-TD)

CMU - Cole 4-51, Childress 2-23, Gwilly 2-16, Sabbagh 2-11, Raimann 2-11, Cossou 2-10 UK - Bowden 5-17, Bouvier 3-48, Conrad 3-9

TACKLES

CMU - Reed 14. Apsev 7 UK - Daniel 11, Allen 10

KENTUCKY 27, #25 FLORIDA 16

SEPT. 8. 2018 • GAINESVILLE, FLA. BEN HILL GRIFFIN STADIUM (80.651)



Benny Snell, Jr. rushed for 175 yards as Kentucky ended a 31-year losing streak against Florida, topping the Gators 27-16 in Gainesville.

Quarterback Terry Wilson completed 11 of 16 passes for 151 yards and a pair of touchdowns, while also rushing for 105 vards and a score.

The win was Kentucky's first over Florida since 1986, and the Cats' first win in Gainesville since 1979.

After the Kentucky defense forced Florida to punt on the opening possession of the game, the Wildcats got on the board. The Cats covered 91 yards in nine plays, capped by a

29-vard touchdown pass from Wilson to David Bouvier, Miles Butler nailed the point after and Kentucky led 7-0 with 5:07 left in the first quarter.

Florida answered with a scoring drive of its own, but the UK defense kept the Gators out of the end zone. Florida was on the UK three-yard line, but a sack by Phil Hoskins and a third-down stop forced the Gators to attempt a 29-yard field goal, which Evan McPherson converted, cutting the UK lead to 7-3.

After Kentucky was forced to punt, Florida went 63 yards in just four plays, scoring on an 18-yard pass from Feleipe Franks to Moral Stephens, giving the Gators a 10-7 lead.

Kentucky would get into Florida territory twice more in the first half, but both drives ended in turnovers. The Cats defense would hold on both occasions, and the Gators held a 10-7 halftime lead.

The Cats took the second-half kickoff and put together an impressive scoring drive. Leaning on Snell, Kentucky drove 90 yards in 10 plays, with Snell covering 36 of those yards. Wilson had a pair of big plays in the drive, with a 19-yard run on third down, and the drive capper, a 24-yard designed run for a touchdown. Butler's PAT was good and Kentucky led 14-10 with 9:49 left in the third quarter.

After a Florida punt, Kentucky struck again. This time, the Cats went 78 yards in just five plays, with Wilson connecting with Lynn Bowden, Jr. for a 54-yard touchdown. The PAT was good and Kentucky led 21-10 with 4:11 left in the third quarter.

Late in the fourth quarter, Franks hit Freddie Swain with a touchdown pass to cut Kentucky's lead to 21-16, after a two-point conversion failed.

The scoring ended when Davonte Robinson recovered a fumble and returned it 30 vards for a score on the game's final play.

SCORING SUMMARY							
Kentucky	7	0	14	6	-	27	
Florida	0	10	0	6	-	16	

05:07 UK - David Bouvier 29 yd pass from Terry Wilson (Miles Butler kick), 9-91 4:33 7 - 0 2nd 14:03 UF - McPherson,E. 29 yd field goal, 11-69 6:00 7 - 3

08:27 UF - Stephens, M. 18 yd pass from Franks, F. (McPherson, E. kick), 4-63 2:08 7 - 10

09:49 UK - Terry Wilson 24 yd run (Miles Butler kick), 10-90 5:06 14 - 10 04:11 UK - Lynn Bowden 54 yd pass from Terry Wilson (Miles Butler kick), 5-78 2:24 21 - 10

4th 03:34 UF - Swain, F. 4 vd pass from Franks, F. (Franks, F. pass failed), 15-99 5:22 21 - 16

00:00 UK - D. Robinson 30 yd fumble recovery 27 - 16

TEAM STATISTICS	UK	UF
First Downs	20	24
Rush Att./Net Rush	41/303	29/128
Passing C/A/I	11/16/1	17/38/1
Offensive Plays	57	67
Total Offense	454	360
Fumbles/Lost	1/1	2/1
Penalties/Yards	12/114	6/55
Punts/Average	4/39.2	3/36.3
Third-Down Conv.	9 of 13	7 of 13
Time of Possession	31:10	28:50

INDIVIDUAL STATISTICS

RUSHING (ATT.-YD.-TD)

UK - Snell 27-175, Wilson 10-105-1, Rose 4-23

UF - Franks 11-44, Perine 4-34, Scarlett 7-25, Davis 4-15, Toney 2-10

PASSING (COMP-ATT-INT-YARDS-TD)

UK - Wilson 11-16-1-151-2 UF - Franks 17-38-1-232-2

RECEIVING (REC-YARDS-TD)

UK - Bowden 4-79-1, Bouvier 2-43-1, Snell 2-8, Conrad 2-3, Richardson 1-18

UF - Swain 3-30-1, Toney 2-35, Scarlett 2-34, Jefferson 2-31, Davis 2-25, Cleveland 2-21

TACKLES

UK - Daniel 11, West 8, Edwards 6, Jones 6

UF - Jackson 9, Joseph 8, Stiner 8, Gardner 8







3

KENTUCKY 48, MURRAY STATE 10

SEPT. 15, 2018 • LEXINGTON, KY KROGER FIELD (48.217)



Kentucky football coach Mark Stoops wasn't worried about his team overlooking Murray State following a 27-16 win at Florida.

Despite a slow start, the Wildcats (3-0) outscored the Racers 31-7 in the second half and rolled to a 48-10 victory Saturday. Murray had trouble stopping Kentucky quarterback Terry Wilson, who threw for 163 yards and rushed for 80 more to keep the Wildcats perfect on the season.

Coming off an 11-point victory over the Gators that ended a 31-game losing streak in their Southeastern Conference opener, the Wildcats (3-0) showed no signs of a letdown and

overwhelmed the Racers from start to finish. Leading 17-3 at the break, Kentucky pulled way in the second half.

Traditionally the Wildcats have struggled against FCS opponents and needed overtime to fend off Ohio Valley Conference member Eastern Kentucky in a 34-27 win in 2015. The task was much easier this time for Kentucky.

Paced by Wilson, the Wildcats used a balanced offense to defeat the Racers, amassing 528 yards of offense, including 245 on the ground. Wilson targeted nine different receivers, mainly Lynn Bowden, Jr., who caught eight passes for 89 yards. Wilson and backup Gunnar Hoak threw for 240 yards and one touchdown.

Benny Snell, Jr. collected 75 yards on 15 carries and added a score. In limited action in the second half, Snell had just four carries as A.J. Rose and Sihiem King collected a bulk of the carries in the second half.

In a surprise trick play, Snell completed a shovel pass to Wilson, who then handed the ball off to Zy'Aire Hughes for a 49-yard score to end the third quarter. Snell's block downfield created a wide-open path to the end zone for Hughes in his first career touchdown.

Murray avoided the shutout on Gabrie Vicente's 29-yard field goal at the end of the first half. Racers quarterback Drew Anderson competed 15-of-32 passes for 118 yards. Backup signal caller Preston Rice scored Murray's lone touchdown with a 21-yard run with 30 seconds remaining.

Overall, Stoops was pleased with the win and likes the where his team stands following the first three weeks of the regular season.

SC	ORING SUMMARY							
Mui	rray State	0	3	0	7	-	10	
Ken	tucky	7	10	17	14	-	48	
1st	11:09 UK - Terry Wilson 42 y	d run (I	Miles But	ler kick),	8-91 3:5	510-	7	
2nd	11:29 UK - Miles Butler 40 y	d field ខ្	oal, 7-16	3:22 0 -	10			
	01:43 UK - Benny Snell 7 yd	run (Mi	les Butle	r kick), 1	4-64 6:4	70-1	7	
	00:00 MUR - VICENTE, Gabri	e 29 yd	field goa	al, 8-64 1	:43 3 - 1	7		
3rd	07:19 UK - Miles Butler 38 y	d field g	oal, 16-5	6 6:42 3	- 20			
	03:07 UK - Asim Rose 3 yd ri	ın (Mile	s Butler	kick), 7-7	2 2:46 3	- 27		
	00:05 UK - Zy'Aire Hughes 4	9 yd pas	ss from B	enny Sne	ell (Miles	Butle	r kick), 3-56	1:26 3 - 34
4th	10:16 UK - Allen Dailey 23 ye	d pass f	rom Gun	nar Hoak	(Miles E	Butler	kick), 4-80 1:	53 3 - 41
	03:38 UK - Danny Clark 2 vd	run (Mi	iles Butle	r kick), 8	-55 3:59	3 - 48	3	

00:30 MUR - RICE, Preston 21 yd run (VICENTE, Gabrie kick), 9-75 3:08 10 - 48

TEAM STATISTICS	MUR	UK
First Downs	17	28
Rush Att./Net Rush	21/122	43/245
Passing C/A/I	20/41/1	24/31/0
Offensive Plays	62	74
Total Offense	302	528
Fumbles/Lost	1/0	2/0
Penalties/Yards	8/60	7/67
Punts/Average	5/39.8	1/54.0
Third-Down Conv.	9 of 16	6 of 12
Time of Possession	24:05	35:55

INDIVIDUAL STATISTICS

RUSHING (ATT.-YD.-TD)

UK – Wilson 13-80, Snell 15-75, Rodriguez 2-43, King 6-26, Rose 5-19, Clark 1-2 MUR - Castille 8-58, Penick 7-27, Rice 2-25, Nichols 3-7, Anderson 1-1, Feggins 0-4

PASSING (COMP-ATT-INT-YARDS-TD)

UK - Wilson 19-25-0-163-0, Hoak 4-5-0-77-1, Snell 1-1-0-43-1 MUR - Anderson 15-32-0-118-0, Bentley 4-6-1-25-0, Rice 1-3-0-37-0

RECEIVING (REC-YARDS-TD)

UK - Bowden 8-89, Baker 4-25, Conrad 3-24, Thomas 2-51, Dailey 2-38 MUR - Honeycutt 4-76, Hayes 4-35, Gray 3-14

TACKLES

UK - Edwards 5, Baity 4, West 4, Davis 4, Allen 4 MUR - Sanford 7, Koclanakis 7, Catis 7

4

KENTUCKY 28, MISSISSIPPI STATE 7

SEPT. 22, 2018 • LEXINGTON, KY KROGER FIELD (60.037)



Benny Snell, Jr. rushed for four touchdowns to break a Kentucky career record, including two in the fourth quarter, and the Wildcats held No. 14 Mississippi State to 56 yards rushing for a 28-7 upset Saturday night.

After Tyrell Ajian's 35-yard interception return to the Bulldogs 36, Snell broke left and down the left sideline for his third score with 8 minutes remaining to break Randall Cobb's previous mark of 37 total touchdowns.

The junior wasn't done and added a 23-yard TD run on the next possession for 21-point cushion the Wildcats (4-0, 2-0 Southeastern Conference) preserved for their second win over

a ranked school this month. Kentucky beat then-No. 25 Florida two weeks ago to break a 31-game losing streak to the Gators.

Snell also had TD runs of 1 and 2 yards to finish with 165 on 25 carries, his 15th career 100-yard game. His four rushing TDs also matched a school record he shares with Don Phelps. Kentucky rushed for 229 overall and outgained the Bulldogs 300-201 under a steady drizzle.

MSU (3-1, 0-1) was held nearly 256 rushing yards below its SEC-leading average of 311.7 coming in. The Bulldogs only managed Nick Fitzgerald's 1-yard TD run midway through the second quarter.

SCORING SUMMARY

Mississippi State	0	7	0	0	-	7
Kentucky	0	7	7	14	-	28

2nd 08:42 MS - Nick Fitzgerald 1 yd run (Jace Christmann kick), 15-80 8:17 7 - 0

03:45 UK - Benny Snell 23 yd run (Miles Butler kick), 5-40 2:54 7 - 28

00:50 UK - Benny Snell 2 yd run (Miles Butler kick), 6-47 1:25 7 - 7 rd 06:03 UK - Benny Snell 1 yd run (Miles Butler kick), 11-92 5:35 7 - 14 th 08:00 UK - Benny Snell 36 yd run (Miles Butler kick), 1-36 0:09 7 - 21

TEAM STATISTICS	MSU	UK
First Downs	11	18
Rush Att./Net Rush	28/56	47/229
Passing C/A/I	16-32-1	8-14-1
Offensive Plays	60	61
Total Offense	201	300
Fumbles/Lost	0/0	0/0
Penalties/Yards	16/139	5/42
Punts/Average	8/37.6	5/39.6
Third-Down Conv.	7 of 17	3 of 10
Time of Possession	29:03	30:57

INDIVIDUAL STATISTICS

RUSHING (ATT.-YD.-TD)

UK – Snell 25-165-4, Rose 9-47-0. Wilson 11-18-0 MSU - Williams 8-22-0, Fitzgerald 16-20-2, Hill 4-14-0

PASSING (COMP-ATT-INT-YARDS-TD)

UK - Wilson 8-14-1-71-0 MSU - Fitzgerald 16-32-1-145-0

RECEIVING (REC-YARDS-TD)

UK - Bowden 3-15, Conrad 2-22. Baker 1-23. Ali 1-6. Richardson 1-5

MSU - Mitchel 6-65, Hill 3-19, Guidry 2-36, Johnson 2-13, Williams 2-4, Williams 1-8

TACKLES

UK - West 9, Jones 8, Daniel 7, Edwards 6, Allen 6

MSU - Thompson 7, Abram 6, Dantzler 6, Simmons 6, Sweat 6, McLaurin 6

2018 RECAPS

5

KENTUCKY 24, SOUTH CAROLINA 10

SEPT. 29, 2018 • LEXINGTON, KY KROGER FIELD (63.081)



For one half, No. 17 Kentucky's offense showed the intensity that helped earn its first Top 25 in nearly 11 years. When things sputtered afterward against South Carolina, the Wildcats' defense rose to the challenge with clutch plays to ensure their new-found status ended on a high note.

Their strong start was certainly critical, too.

Benny Snell, Jr. ran for 99 yards and one of Kentucky's three consecutive first-half touchdowns and the Wildcats held on for a 24-10 victory over South Carolina on Saturday night.

Kentucky (5-0, 3-0 Southeastern Conference) quashed initial concerns about a letdown following their first ranking

since November 2007 by scoring on four straight drives to lead 24-3 at halftime. The Wildcats ended up needing that cushion to offset a scoreless second half and Jake Bentley's 58-yard, third quarter TD pass to Deebo Samuel that kept the Gamecocks (2-2, 1-2) within striking distance.

Mike Edwards' interception with 3:47 remaining snuffed one chance by the Gamecocks before they turned the ball over on downs in the final minute. Those defensive stands sealed Kentucky's fifth consecutive series win and continued its best SEC start since 1977.

The Wildcats registered four turnovers, including interceptions by Derrick Baity, Darius West and Edwards. They scored 10 points off a fumble and interception before West and Edwards picked off Bentley and preserved a second consecutive SEC win by double digits.

And it's still a work in progress.

Snell's rushing yardage on 28 carries also made him the third Wildcat to break 3,000 in a career. His 4-yard score with 4:53 remaining in the second quarter extended his TD record to 40. Quarterback Terry Wilson and A.J. Rose ran for TDs from 1 and 24 yards as Kentucky edged South Carolina 327-321 in yardage.

SCORING SUMMARY

South Carolina	3	0	7	0	-	10
Kentucky	3	21	0	0	-	24

1st 10:06 UK - Miles Butler 29 yd field goal, 4--4 2:00 0 - 3

05:07 SC - Parker White 29 yd field goal, 13-72 4:55 3 - 3

2nd 14:21 UK - Terry Wilson 1 yd run (Miles Butler kick), 11-75 5:46 3 - 10 09:15 UK - Asim Rose 24 yd run (Miles Butler kick), 7-80 3:16 3 - 17 04:53 UK - Benny Snell 4 yd run (Miles Butler kick), 6-61 3:23 3 - 24

3rd 07:37 SC - Deebo Samuel 58 yd pass from Jake Bentley (Parker White kick), 4-75 1:44 10 - 24

TEAM STATISTICS	USC	UK
First Downs	20	19
Rush Att./Net Rush	35/128	46/195
Passing C/A/I	17/34/3	13/20/1
Offensive Plays	69	66
Total Offense	321	327
Fumbles/Lost	3/1	0/0
Penalties/Yards	11/94	11/115
Punts/Average	3/56.3	4/47.5
Third-Down Conv.	5 of 15	3 of 11
Time of Possession	25:16	34:44

INDIVIDUAL STATISTICS

RUSHING (ATT.-YD.-TD)

UK – Snell 28-99-1, Wilson 9-59-1, Rose 7-38-1 USC - Dowdle 13-44, Bentley 8-37, Turner 5-33, Denson 7-32, Scarnecchia 2-(-18)

PASSING (COMP-ATT-INT-YARDS-TD)

UK - Wilson 13-20-1-132-0

USC - Bentley 12-28-3-148-1, Scarnecchia 4-6-0-45-0

RECEIVING (REC-YARDS-TD)

UK - Bowden 4-18, Conrad 3-31, Baker 2-29, Bouvier 1-21, Snell 1-14, Epps 1-11, Ali 1-8 USC - Smith 4-40, Edwards 3-25, Samuel 2-61, Dowdle 2-29, Vann 2-20, Turner 2-12, Pollard 2-6

TACKLES

UK - West 9, Allen 8, Edwards 5, Daniel 5, Jones 5 USC - Nixon 8, Brunson 8, Montac 7, Sterling 6

6

KENTUCKY 14, TEXAS A&M 20

OCT. 6, 2018 • COLLEGE STATION, TX KYLE FIELD (99,829)



Despite a valiant effort by its defense, No. 13 Kentucky suffered its first loss of the season on Saturday night, falling 20-14 to Texas A&M in overtime at Kyle Field.

The Wildcats' offense struggled all night against a stout Aggies' defense. Kentucky managed just 178 yards of total offense, with star running back Benny Snell, Jr. held to a season-low 60 yards rushing. Quarterback Terry Wilson passed for 108 yards and a touchdown in the game.

But it was the defense that allowed Kentucky to stay close. Darius West had a huge game with 10 tackles, an interception and a fumble recovery for a 40-yard touchdown that tied the game late in regulation. Mike Edwards had nine tackles, including three

tackles for loss.

The game was scoreless until late in the first quarter, when Kentucky got the scoring going. Wilson connected with Lynn Bowden, Jr. on a 54-yard touchdown toss/pass and Miles Butler's extra point gave the Cats a 7-0 lead with 1:10 left in the period. That would be the score after one quarter of play.

It stayed that way until just before halftime, when Texas A&M drove 70 yards in 13 plays, finishing with a three-yard touchdown pass from Kellen Mond to Quartney Davis, tying the game at 7-7 with 1:14 to go in the half. The game would be tied at that score at the break.

Neither team scored in the third quarter, but in the fourth period, momentum seemed to shift in Kentucky's favor. An interception by West gave Kentucky the ball near midfield, setting the Cats up for a potential go-ahead score. But Kentucky went three-and-out, and Rashad Hall returned the ensuing punt to the Kentucky 46, giving A&M the momentum back.

The Aggies took immediate advantage, with the help of a lucky bounce. On the second play after the punt return, Mond's pass, intended for Camron Buckley, glanced off of Buckley's hands and into the arms of Jace Sternberger, who took it 46 yards for a touchdown, giving A&M a 14-7 lead with 10:13 to play in the game.

Inside the final five minutes of regulation, A&M appeared to be ready to put the game away. On a third down and one, Derrick Baity, Jr. forced a Mond fumble, which was recovered by West, who returned it 40 yards for a touchdown. Butler's PAT tied the game at 14-14 with 4:17 to play in regulation.

The teams would be tied 14-14 at the end of regulation, forcing overtime. Kentucky's offensive possession stalled, and Butler's 43-yard field goal hit the crossbar, coming up just short. A&M would need just four plays to score, capped by a Trayveon Williams 10-yard touchdown run to win the game.

Kentucky has next weekend off before returning to SEC action on October 20 by hosting Vanderbilt at Kroger Field.

SCORING SUMMARY							
Kentucky	7	0	0	7	0	-	14
TAMU	0	7	0	7	6	-	20

1st 01:10 UK - Lynn Bowden 54 yd pass from Terry Wilson (Miles Butler kick), 5-68 2:22 7 - 0
 2nd 01:14 TAMU - Quartney Davis 3 yd pass from Kellen Mond (Seth Small kick), 13-70 4:43 7 - 7
 4th 10:13 TAMU - J. Sternberger 46 yd pass from Kellen Mond (Seth Small kick), 2-48 0:54 7 - 14
 04:17 UK - Darius West 40 yd fumble recovery (Miles Butler kick) 14 - 14

OT 15:00 TAMU - T. Williams 10 yd run, 4-25 0:00 14 - 20

TEAM STATISTICS	UK	TAMU
First Downs	8	21
Rush Att./Net Rush	30/70	45/164
Passing C/A/I	13/20/0	18/30/1
Offensive Plays	50	75
Total Offense	178	390
Fumbles/Lost	3/0	3/1
Penalties/Yards	8/52	6/25
Punts/Average	10/48.7	5/59.6
Third-Down Conv.	2 of 13	7 of 17
Time of Possession	34:58	34:58

INDIVIDUAL STATISTICS

RUSHING (ATT.-YD.-TD)

UK - Snell 13-60-0, Rose 3-6-0, Wilson 14-4-0 TAMU - Williams 24-138-1, Corbin 4-22-0, Mond 16-15-0

PASSING (COMP-ATT-INT-YARDS-TD)

UK - Wilson 13-20-0-108-1

TAMU - Mond 18=29-1-226-2

RECEIVING (REC-YARDS-TD)
UK - Snell 4-18, Bowden 3-55, Conrad 3-25, Ali 1-5, Rose 1-3, Baker 1-2

TAMU - Williams 6-72, Sternberger 5-95, Davis 3-24, Rogers 2-13, Corbin 1-15, Buckley 1-7

TACKLES

UK - West 10, Edwards 9, Square 6, Baity 5 TAMU - Wilson 12, Alaka 6, Keke 5, Durham 5







2018 GAME-BY-GAME STARTERS

OFFENSIVE STARTERS

	TE/WR	LT	LG	С	RG	RT	WR	WR/TE	WR	RB	QB
vs. Central Mich.	Conrad	Watkins	Stenberg	Jackson	Stallings	Asafo-Adjei	Baker	Bowden	Richardson	Snell	Wilson
at Florida	Conrad	Price	Stenberg	Jackson	Stallings	Asafo-Adjei	Baker	Bowden	Richardson	Snell	Wilson
vs. Murray State	Conrad	Price	Stenberg	Jackson	Stallings	Asafo-Adjeu	Baker	Bowden	Richardson	Snell	Wilson
vs. Miss. State	Conrad	Price	Stenberg	Jackson	Stallings	Asafo-Adjei	Baker	Bowden	Richardson	Snell	Wilson
vs. South Carolina	Conrad	Price	Stenberg	Jackson	Stallings	Asafo-Adjei	Baker	Bowden	Richardson	Snell	Wilson
at Texas A&M	Bouvier	Price	Stenberg	Jackson	Stallings	Asafo-Adjei	Baker	Bowden	Richardson	Snell	Wilson

vs. Vanderbilt

at Missouri

vs. Georgia

at Tennessee

vs. Middle Tenn.

at Louisville

DEFENSIVE STARTERS

	DE	DE	NG/NICK	DT	SLB/NICK	WLB	MLB	СВ	SS	FS	СВ
vs. Central Mich.	Allen	Carter	Griffin	Middleton	Watson	J. Jones	Ka. Daniel	Baity	Edwards	West	L. Johnson
at Florida	Allen	Carter	Bohanna	Middleton	Griffin	J. Jones	Ka. Daniel	Baity	Edwards	West	L. Johnson
vs. Murray State	Allen	Carter	Dubose	Middleton	Griffin	J. Jones	Ka. Daniel	Baity	Edwards	West	L. Johnson
vs. Miss. State	Allen	Carter	Dubose	Middleton	Watson	J. Jones	Ka. Daniel	Baity	Edwards	West	L. Johnson
vs. South Carolina	Allen	Taylor	Dubose	Middleton	Griffin	J. Jones	Ka. Daniel	Baity	Edwards	West	L. Johnson
at Texas A&M	Allen	Taylor	Dubose	Middleton	Watson	J. Jones	Oats	Baity	Edwards	West	L. Johnson

vs. Vanderbilt

at Missouri

vs. Georgia

at Tennessee

vs. Middle Tenn.

at Louisville

2018 GAME-BY-GAME STATISTICS

Game	Score	First Downs	Time of Possession	Rushing (No-Yds-TD)	Passing (Cmp-Att-Int-Yds-TD)	Total Offense (Plays-Yds-TD)	3rd Down Conversions	Fumbles- Lost
KENTUCKY	35	27	28:08	43-299-4	15-27-2-128-1	70-427-5	7-of-13	5-2
vs. Central Michigan	20	11	31:52	39-118-1	17-27-0-137-0	66-255-1	6-of-18	1-0
KENTUCKY	27	20	31:10	41-303-1	11-16-1-151-2	57-454-3	9-of-13	1-1
at Florida	16	24	28:50	29-128-0	17-38-1-232-2	67-360-2	7of-13	2-1
KENTUCKY	48	28	35:55	43-245-4	24-31-0-283-2	74-528-6	6-of-12	2-0
vs. Murray State	10	17	24:05	21-122-1	20-41-1-180-0	62-302-1	9-of-16	1-0
KENTUCKY	28	18	30:57	47-229-4	8-14-1-71-0	61-300-4	3-of-10	0-0
vs. Mississippi State	7	11	29:03	28-56-1	16-32-1-145-0	60-201-1	7-of-17	0-0
KENTUCKY	24	19	34:44	46-195-3	13-20-1-132-0	66-327-3	3-of-11	0-0
vs. South Carolina	10	20	25:16	35-128-0	17-34-3-193-1	69-321-1	5-of-15	3-1
KENTUCKY	14	8	25:02	30-70-0	13-20-0-108-1	50-178-1	2-of-13	3-0
at Texas A&M	20	21	34:58	45-164-1	18-30-1-226-2	75-390-3	7-of-17	3-1

KENTUCKY

vs. Vanderbilt

KENTUCKY

at Missouri

KENTUCKY

vs. Georgia

KENTUCKY at Tennessee

KENTUCKY

vs. Middle Tennessee

KENTUCKY

at Louisville

GAME-BY GAME RUSHING

(No-Yds-TD)	Clark	Hoak	King	Rose	Rodriguez	Snell	Wilson
vs. Central Michigan	0-0-0	0-0-0	6-32-0	8-104-2	0-0-0	20-125-2	9-38-0
at Florida	0-0-0	0-0-0	0-0-0	4-23-0	0-0-0	27-175-0	10-105-1
vs. Murray State	1-2-1	0-0-0	6-26-0	5-19-1	2-43-0	15-75-1	13-80-1
vs. Mississippi State	0-0-0	0-0-0	0-0-0	9-47-0	0-0-0	25-165-4	11-18-0
vs. South Carolina	0-0-0	0-0-0	0-0-0	7-38-1	0-0-0	28-99-1	9-59-1
at Texas A&M	0-0-0	0-0-0	0-0-0	3-6-0	0-0-0	13-60-0	14-4-0

vs. Vanderbilt

at Missouri

vs. Georgia

at Tennessee vs. Middle Tennessee

at Louisville

GAME-BY GAME RECEIVING

(Rec-Yds-TD)	Ali	Baker	Bouvier	Bowden	Conrad	Dailey	Epps	Hayes	Hughes	Richardson	Rigg	Snell	Thomas
vs. Central Michigan	1-14-0	1-21-0	3-48-1	5-17-0	3-9-0	0-0-0	0-0-0	0-0-0	0-0-0	0-0-0	0-0-0	1-7-0	1-12-0
at Florida	0-0-0	0-0-0	2-43-1	4-79-1	2-3-0	0-0-0	0-0-0	0-0-0	0-0-0	1-18-0	0-0-0	2-8-0	0-0-0
vs. Murray State	1-1-0	4-25-0	0-0-0	8-89-0	3-24-0	2-38-1	0-0-0	0-0-0	0-49-1	0-0-0	1-5-0	0-0-0	2-51-0
vs. Mississippi St.	1-6-0	1-23-0	0-0-0	3-15-0	2-22-0	0-0-0	0-0-0	0-0-0	0-0-0	1-5-0	0-0-0	0-0-0	0-0-0
vs. South Carolina	1-8-0	2-29-0	1-21-0	4-18-0	3-31-0	0-0-0	1-11-0	0-0-0	0-0-0	0-0-0	0-0-0	1-14-0	0-0-0
at Texas A&M	1-5-0	1-2-0	0-0-0	3-55-1	3-25-0	0-0-0	0-0-0	0-0-0	0-0-0	0-0-0	0-0-0	4-18-0	0-0-0
Manadanlaili													

vs. Vanderbilt

at Missouri

vs. Georgia

at Tennessee

vs. Middle Tenn.

at Louisville





2018 STATISTICS



GAME-BY-GAME PASSING

(Cmp-Att-Int-Yds-TD)	Hoak	Wilson
vs. Central Michigan	4-9-0-50-1	11-18-2-78-0
at Florida	0-0-0-0	11-16-1-151-2
vs. Murray State	4-5-0-77-1	19-25-0-163-0
vs. Mississippi St.	0-0-0-0	8-14-1-71-0
vs. South Carolina	0-0-0-0	13-20-1-132-0
at Texas A&M	0-0-0-0	13-20-0-108-1
vs. Vanderbilt		
at Missouri		
vs. Georgia		
at Tennessee		
vs. Middle Tenn.		
at Louisville		

GAME-BY-GAME PUNTING

(No-Yds-Avg-LG-In20)	Duffy
vs. Central Michigan	4-200-50.0-54-2
at Florida	4-157-39.2-43-2
vs. Murray State	1-54-54.0-54-1
vs. Mississippi State	5-221-44.2-49-2
vs. South Carolina	4-190-47.5-52-4
at Texas A&M	10-487-48.7-63-3
vs. Vanderbilt	
at Missouri	
vs. Georgia	
at Tennessee	
vs. Middle Tennessee	
at Louisville	

GAME-BY-GAME FIELD GOALS

FG Made (Miss)	Butler
vs. Central Michigan	-
at Florida	-
vs. Murray State	40, 38
vs. Mississippi State	(36)
vs. South Carolina	29, (43)
at Texas A&M	(43)
vs. Vanderbilt	
at Missouri	
vs. Georgia	
at Tennessee	
vs. Middle Tennessee	
at Louisville	

GAME-BY GAME DEFENSIVE LINE (Tackles-Tackles-For-Loss-Sacks)

Game	Allen	Bohanna	Carter	Ke. Daniel	Dubose	Hoskins	Looney	McCall	Middleton	Taylor	
vs. Central Mich.	10-3.0-1	2-0-0	2-0-0	1-0-0	3-1-1	3-0-0	3-0-0	0-0-0	1-0-0	3-0-0	
at Florida	5-0.5-1.0	0-0-0	2-0-0	0-0-0	0-0-0	2-1.0-1.0	1-0-0	0-0-0	1-1.0-0	0-0-0	
vs. Murray State	4-0-0	0-0-0	0-0-0	3-0-0	2-0-0	2-0-0	0-0-0	3-1.5-1	0-0-0	1-0-0	
vs. Miss. State	6-2.0-1	0-0-0	1-0-0	0-0-0	2-0-0	0-0-0	1-0-0	0-0-0	1-0-0	2-1-1	
vs. South Carolina	8-4.0-3.0	2-0-0	0-0-0	0-0-0	1-0-0	3-0-0	1-0-0	0-0-0	0-0-0	2-0-0	
at Texas A&M	4-0-0	2-0-0	1-0-0	0-0-0	0-0-0	4-1-1	2-0-0	0-0-0	1-0.5-0	1-0-0	

vs. Vanderbilt

at Missouri

vs. Georgia

at Tennessee

vs. Middle Tenn.

at Louisville

GAME-BY GAME LINEBACKERS (Tackles-Tackles-For-Loss-Sacks-Pass Breakups)

Game	Ka. Daniel	Davis	Jones	Oats	Square	Watson	Wright
vs. Central Mich.	11-0-0-0	1-0-0-0	8-1.5-1-0	0-0-0-0	3-0-0-0	6-0-0-1	0-0-0-0
at Florida	11-0.5-0-0	0-0-0-0	6-0-0-0	0-0-0-0	2-0-0-0	1-0-0-0	0-0-0-0
vs. Murray State	3-1.0-0-0	4-0-0-1	2-0-0-4	1-0-0-0	2-0.5-1-0	0-0-0-0	3-0-0-1
vs. Miss. State	7-0-0-0	1-0-0-0	8-0-0-0	1-0-0-0	0-0-0-0	4-1-1-0	0-0-0-0
vs. South Carolina	5-0-0-0	1-0-0-0	5-1.0-0-0	4-0-0-0	1-0-0-0	2-1.0-1.0-1	0-0-0-0
at Texas A&M	4-0-0-0	0-0-0-0	2-1-1-0	4-1.5-1.0-0	6-0-0-0	4-1.0-1.0-0	0-0-0-0

vs. Vanderbilt

at Missouri

vs. Georgia

at Tennessee vs. Middle Tenn.

at Louisville

GAME-BY GAME DEFENSIVE BACKS (Tackles-Pass Breakups-Int.)

Game	Ajian	Baity	Corker	Edwards	Griffin	L. Johnson	Z. Johnson	Nesbitt	Robinson	West	Westry
vs. Central Mich.	0-0-0	2-0-0	2-0-0	2-0-0	0-0-0	1-0-0	2-0-0	0-0-0	3-0-0	7-0-0	1-0-0
at Florida	0-0-0	3-2-0	0-0-0	6-1-0	4-0-0	3-1-0	1-0-0	0-0-0	1-0-0	8-0-1	1-0-0
vs. Murray State	2-0-0	4-0-0	1-0-0	5-0-0	1-1-0	0-0-0	0-0-0	1-0-0	1-1-0	4-1-0	2-0-0
vs. Miss. State	0-1-1	3-1-1	0-0-0	6-0-0	0-0-0	0-0-0	2-0-0	0-0-0	3-1-0	9-2-0	1-0-0
vs. South Carolina	0-0-0	3-0-1	1-0-0	5-0-1	1-1-0	3-0-0	1-0-0	0-0-0	0-0-0	9-2-1	1-0-0
at Texas A&M	1-1-0	5-2-0	1-0-0	9-0-0	3-0-0	3-0-0	0-0-0	0-0-0	1-0-0	10-0-1	2-0-0

vs. Vanderbilt

at Missouri

vs. Georgia

at Tennessee

vs. Middle Tenn.

at Louisville

2018 MISCELLANEOUS STATISTICS

TURNOVERS

		FO	RCED BY KENTU	СКҮ			FORCED BY	OPPONENT	
Opponent	Fum	Int	Tot	Margin	UK Pts Off	Fum	Int	Tot	Opp Pts Off
vs. Central Michigan	0	0	0	-4	0	2	2	4	20
at Florida	1	1	2	0	6	1	1	2	0
vs. Murray State	0	1	1	+1	7	0	0	0	0
vs. Mississippi State	0	1	1	-	7	0	1	1	0
vs. South Carolina	1	3	4	+3	10	0	1	1	0
at Texas A&M	1	1	2	+2	7	0	0	0	0
vs. Vanderbilt									
at Missouri									
vs. Georgia									
at Tennessee									
vs. Middle Tennessee									
at Louisville									
TOTALS	3	7	10	+2	37	3	5	8	20

KENTUCKY BIG PLAYS

			RUSHING				PAS	SING		SPEC	IAL TEAMS
Opponent	15+	20+	30+	40+	50+	20+	30+	40+	50+	Block	Return for TD
vs. Central Michigan	2	2	2	2	2	2	0	0	0	0	0
at Florida	5	4	1	1	0	2	1	1	1	0	1
vs. Murray State	5	3	1	1	0	6	2	2	0	0	0
vs. Mississippi State	4	3	1	0	0	2	0	0	0	0	0
vs. South Carolina	4	1	0	0	0	2	0	0	0	0	0
at Texas A&M	0	0	0	0	0	1	1	1	1	0	0
vs. Vanderbilt											
at Missouri											
vs. Georgia											
at Tennessee											
vs. Middle Tennessee											
at Louisville											
TOTALS	16	12	5	4	2	13	4	4	2	0	1

OPPONENT BIG PLAYS

			RUSHING				PAS	SING		SPECIAL TEAMS	
Opponent	15+	20+	30+	40+	50+	20+	30+	40+	50+	Block	Return for TD
vs. Central Michigan	1	0	0	0	0	2	2	0	0	0	1
at Florida	2	1	0	0	0	1	1	0	0	0	0
vs. Murray State	3	2	1	0	0	3	2	0	0	0	0
vs. Mississippi State	0	0	0	0	0	2	0	0	0	0	0
vs. South Carolina	3	1	0	0	0	2	1	1	1	0	0
at Texas A&M	5	1	0	0	0	2	2	1	0	0	0
vs. Vanderbilt											
at Missouri											
vs. Georgia											
at Tennessee											
vs. Middle Tennessee											
at Louisville											
TOTALS	11	4	1	0	0	10	7	1	0	0	1

DRIVE CHART STATISTICS

Opponent	No.	Avg Plays	Avg Yds	Avg Time	For TD	Avg Plays	Avg Yds	Avg Time
vs. Central Michigan	15	4.6	28.4	1:52	5	5.0	64.2	1:28
at Florida	9	6.3	50.4	3:28	3	8.0	86.3	4:01
vs. Murray State	10	7.4	52.8	3:25	6	7.3	69.6	3:27
vs. Mississippi State	12	5.0	25.0	2:34	4	5.7	53.7	2:28
vs. South Carolina	12	5.5	27.2	2:54	3	8.0	72.0	4:08
at Texas A&M	12	4.1	14.8	2:05	1	5.0	68.0	2:22
vs. Vanderbilt								
at Missouri								
vs. Georgia								
at Tennessee								
vs. Middle Tennessee								
at Louisville								



2018 STATISTICS



2018 EXPLOSIVE PLAYS

RUNS 15+	RUNS	15+
----------	------	-----

Rodriguez, 16 yards Rodriguez, 27 yards

(2 rush for 43 yards, 21.5 avg., 0 TD)

Rose, 55 yards*

Rose, 24 yards*

(2 rush for 79 yards, 39.5 avg., 2 TD)

Snell, 52 yards*

Snell, 44 yards

Snell, 20 yards

Snell, 17 yards

Snell, 22 yards

Snell, 20 yards

Snell, 18 yards

Snell, 36 yards*

Snell, 23 yards*

Snell, 16 yards

(10 rush for 268 yards, 26.8 avg., 3 TD)

Wilson, 31 yards

Wilson, 19 yards Wilson, 24 yards*

Wilson, 42 yards*

Wilson, 21 yards Wilson, 16 yards

Wilson, 15 yards

(7 rush for 168 yards, 24.0 avg., 2 TD)

Total: 21 rush for 558 yards, 26.6 avg, 7 TD

RECEIVING 20+

Baker, 21 yards

Baker, 23 yards Baker, 20 yards

(3 rec. for 64 yards, 21.3 avg., 0 TD)

Bouvier, 24 yards*

Bouvier, 29 yards*

Bouvier, 21 yards

(3 rec. for 74 yards, 24.6 avg., 2 TD)

Bowden, 54 yards*

Bowden, 25 yards

Bowden, 24 yards

Bowden, 20 yards

Bowden, 54 yards*

(4 rec. for 123 yards, 30.7 avg., 1 TD)

Conrad, 23 yards

(1 rec. for 23 yards, 23.0 avg., 0 TD)

Dailey, 23 yards*

(1 rec. for 23 yards, 23.0 avg., 1 TD)

Hughes, 49 yards*

(1 rec. for 49 yards, 49.0 avg., 1 TD)

Thomas, 40 yards

(1 rec. for 40 yards, 40.0 avg., 0 TD)

Total: 15 rec. for 450 yards, 30.0 avg., 6 TD)

KICK RETURNS 30+

Bowden, 42 yards

(1 return for 56 yards, 56.0 avg.)

Total: 1 return for 42 yards, 42.0 avg, 0 TD

PUNT RETURNS 20+

Bouvier, 21 yards

(1 return for 21 yards, 21.0 avg.)

Total: 1 return for 21 yards, 21.0 avg.

DEFENSIVE RETURNS 20+

D. Robinson, 20 yards*

(1 return for 20 yards, 20.0 avg.)

D. West, 40 yards*

(1 return for 40 yards, 40.0 avg.)

Total: (2 returns for 60 yards, 30.0 avg.)

Total: 40 plays for 1131 yards, 28.2 avg.

* denotes a touchdown scoring play

OPPONENT BIG PLAYS

Total:

Run (15+) 14 for 266 yds Receiving (20+) 12 for 392 yds Kick Returns (30+) 0 for 0 yds Punt Returns (20+) 2 for 68 yds Defensive Returns (20+) 2 for 56 yds

TOTAL: 30 for 782 yards (26.0 avg.)

UK LONG PLAYS (20+) BY THE NUMBERS

20+ Plays By Yards	No.	TD	
100+	0	0	
90-99	0	0	
80-89	0	0	
70-79	0	0	
60-69	0	0	
50-59	3	4	
40-49	6	3	
30-39	3	2	
20-29	20	6	
TOTAL	32	15	

20+ Plays By Type	No.	TD	
Rushing	14	7	
Passing	14	6	
Punt returns	1	0	
Kick returns (30+)	1	0	
Interceptions	0	0	
Fumble returns	2	2	
TOTAL	32	15	



2018 SCORING DRIVE ANALYSIS

GAME-BY-GAME SCORING DRIVES

Game	Plays/Yards	Time (Poss.)	Qtr./Clock	Res.	Scoring Play
CMU	4/76	1:49	1/1:20	TD	Rose 55 yd rush
CMU	6/76	1:24	2/4:00	TD	Snell 52 yd rush
CMU	6/71	0:41	2/0:14	TD	Bouvier 24 yd pass from Hoak
CMU	3/40	1:16	3/4:01	TD	Snell 11 yd rush
CMU	6/58	2:10	4/14:53	TD	Rose 4 yd rush
UF	9/91	4:33	1/5:07	TD	Bouvier 29 yd pass from T. Wilson
UF	10/90	2:08	2/8:27	TD	T. Wilson 24 yd rush
UF	5/78	2:24	3/4:11	TD	Bowden 54 yd pass from T. Wilson
UF	0/0	0:00	4/0:00	TD	D. Robinson 20 yd fumble recovery
MSU	8/91	3:51	1/11:09	TD	T. Wilson 42 yd rush
MSU	7/16	3:22	2/11:29	FG	Butler 40 yd FG
MSU	14/64	6:47	2/1:43	TD	Snell 7 yd rush
MSU	16/56	6:42	3/7:19	FG	Butler 38 yd FG
MSU	7/72	2:46	3/3:07	TD	Rose 3 yd rush
MSU	3/56	1:26	3/0:05	TD	Hughes 49 yd TD rush
MSU	4/80	1:53	4/10:16	TD	Dailey 23 yd TD pass from Hoak
MSU	8/55	3:59	4/3:38	TD	Clark 2 yd rush
MSST	6/47	1:25	2/0:50	TD	Snell 2 yd rush
MSST	11/92	5:35	3/6:03	TD	Snell 1 yd rush
MSST	1/36	0:09	4/8:00	TD	Snell 36 yd rush
MSST	5/40	2:54	4/3:45	TD	Snell 23 yd rush
SC	4/-4	2:00	1/10:06	FG	Butler 29 yd FG
SC	11/75	5:46	2/14:21	TD	Wilson 1 yd rush
SC	7/80	3:16	2/9:15	TD	Rose 24 yd rush
SC	6/61	3:23	2/4:53	TD	Snell 4 yd rush
TAMU	5/68	2:22	1/1:10	TD	Bowden 54 yd pass from T. Wilson
TAMU	0/0	0:00	4/4:17	TD	West 40 yd fumble recovery

GAME OPENING DRIVES

	KENT	JCKY	OPPONENT		
Game	Res/Pts	Yds	Res/Pts	Yds	
vs. Central Michigan	Punt/0	5	Punt/0	6	
at Florida	TD/7	91	Punt/0	41	
vs. Murray State	TD/7	91	Punt/0	28	
vs. Mississippi State	Punt/0	17	Punt/0	-4	
vs. South Carolina	Punt/0	5	Punt/0	1	
at Texas A&M	Punt/0	19	Punt/0	16	
vs. Vanderbilt					
at Missouri					
vs. Georgia					
at Tennessee					
vs. Middle Tennessee					
at Louisville					
Total/Avg	14/2.3	228/38.0	0/0	88/14.7	

2ND HALF OPENING DRIVES

	KENTUCKY		ОРРС	NENT
Game	Res/Pts	Yds	Res/Pts	Yds
vs. Central Michigan	Punt/0	4	Punt/0	22
at Florida	TD/7	90	Punt/0	25
vs. Murray State	FG/3	56	Punt/0	-2
vs. Mississippi State	TD/7	92	Punt/0	8
vs. South Carolina	MFG/0	50	TD/7	75
at Texas A&M	Punt/0	12	MFG/0	52
vs. Vanderbilt				
at Missouri				
vs. Georgia				
at Tennessee				
vs. Middle Tennessee				
at Louisville				
Total/Avg	17/2.8	304/50.6	7/1.2	180/30.0

GAME-BY-GAME TD DRIVES

, . .						
Yds	TD	Drive	Poss. Time	TDs	Plays	TDs
0-9	8	0	00:00-00:59	2	1	1
10-19	1	0	01:00-01:59	6	2	-
20-29	6	0	02:00-02:59	5	3	2
30-39	1	1	03:00-03:59	4	4	2
40-49	2	3	04:00-04:59	1	5	3
50-59	4	3	05:00-05:59	3	6	5
60-69	0	3	06:00-06:59	1	7	2
70-79	0	6	07:00-07:59	-	8	2
80-89	0	2	08:00-08:59	-	9	1
90-99	0	4	09:00-09:59	-	10	1
Total	22	22	10:00-10:59	-	11	2
			11:00-11:59	-	12	-
			12:00-12:59	-	13	-
			13:00-13:59	-	14	1
			14:00-14:59	-	15	-
			15:00 - +	-	16	-

DRIVE ANALYSIS

DITTE ATTALISTS							
Game	Total Drive	TD	FG	MFG	Р	то	4DN
vs. Central Michigan	15	5	0	0	4	4	0-1
at Florida	9	3	0	0	4	2	0-0
vs. Murray State	10	6	2	0	1	0	3-3
vs. Mississippi State	12	4	0	1	5	1	1-1
vs. South Carolina	12	3	1	1	4	1	1-1
at Texas A&M	12	1	0	1	10	0	0-0
vs. Vanderbilt							
at Missouri							
vs. Georgia							
at Tennessee							
vs. Middle Tennessee							
at Louisville							
Totals	58	21	3	2	18	8	5-6





KENTUCKY RECORDS

1. Craig Yeast 1995-98 208 2,899 13-9 2 2. Keenan Burton 2003-07 189 2,376 12.6 2 3. Derek Abney 2000-03 197 2,339 11.9 1 4. Garrett Johnson 2014-17 155 2,089 13.5 1 5. Dicky Lyons Jr. 2004, 2006-08 141 1,752 12.4 1 6. Quentin McCord 1996, 1998-2000 112 1,743 15.6 1 7. La'Roß King 2009-12 134 1,706 12.7 1 8. Randall Cobb 2008-10 144 1,661 11.5 1 8. Randall Cobb 2008-10 144 1,661 11.5 1 91. Felix Wilson 1977-79 90 1,508 16.8 1 11. Tom Hutchinson 1960-62 94 1,483 15.7 9 11. Tom Hutchinson 1960-62 94 1,483 15.7 9 11. Tom Hutchinson 1960-62 94 1,483 15.7 9 13. Larry Seiple 1964-66 72 1,422 19.8 1 13. Larry Seiple 1964-66 72 1,422 19.8 1 14. Jacob Tamme 2004-07 133 1,314 10.6 1 15. Jeff Badet 2013, 2015-16 82 1,385 16.9 7 16. Rafael Little 2004-07 131 1,324 10.1 5 19. Chris Matthews 2009-10 93 1,279 13.9 1 18. Rick Kestner 1963-65 82 1,280 15.6 1 19. Chris Matthews 2009-10 93 1,279 13.9 1 20. Ryan Timmons 2013-16 112 1,254 11.2 5 21. Derek Smith 1999-2001 93 1,279 13.9 1 22. Phil Logan 1987-90 83 1,279 13.9 1 23. Steve Meilinger 1951-53 75 1,210 16.1 1 24. Steve Johnson 2006-07 72 1,200 16.6 1 25. Dorian Baker 2014-present 97 1,115 11.5 4 26. Jeves Blue 2013-14 72 1,111 15.4 9 27. Demarco Robinson 2013-16 38 2,648 4.2 2 28. Derek Homer 1997-2000 129 1,052 8.2 2 29. Derek Combine 1972-75 777 3,835 4.9 2 20. Derak Homer 1999-2000 438 2,059 6.2 1 21. Demarco Robinson 2014-16 366 2,511 6.9 1 22. Mole Williams 1993-95 618 3,333 5.4 2 23. Steve Demarco Robinson 2013-16 38 1,709 5.1 1 24. Rafael Little 2004-07 580 2,996 5.2 1 25. Derek Homer 1999-2000 438 2,054 48 1 27. Demarco Robinson 1972-75 370 1,609 4.3 8 27. Demarco Robinson 2014-16 366 2,511 6.9 1 28. S. "Boom" Williams 1993-95 31 340 1,769 4.1 1 29. Marc Logan 1988-89 386 389 1,769 4.2 2 20. Mole Williams 1993-95 30 3,33 618 2 21. Altony White 1998-99 364 1,758 4.1 1 21. Derrick Locke 2007-10 518 2,648 4.2 2 22. Mole Williams 1993-95 3,135 1,669 4.2 2 23. Tony Dixon 2004-2006-08 345 1,388 4.0 1 24. Rafael Little 2004-07 580 2,996 5.2 1 25. Randy Brooks 1972-75 3,83						KEN	TU
1. Craig Yeast	CAR	EER RECEIVING Y	ARDAGE LEADERS				
2. Keenan Burton 2003-07 189 2,376 12.6 2 4. Garrett Johnson 2014-17 155 2,089 13.5 1 5. Dicky Lyons Jr. 2004, 2006-08 141 1,752 12.4 1 6. Quentin McCord 1996, 1998-2000 112 1,743 15.6 1 7. La'Rod King 2009-12 134 1,766 12.7 1 9. Anthony White 1996-99 194 1,520 7.8 8 10. Felix Wilson 1977-79 90 1,508 16.8 1 11. Tom Hutchinson 1977-79 90 1,508 16.8 1 12. Kevin Coleman 1995-98 107 1,428 13.3 1 12. Larry Seiple 1964-66 72 1,422 19.8 1 13. Larry Seiple 1964-66 72 1,422 19.8 1 14. Jacob Tamme 2004-07 133 1,417 10.6 1 15. Jeff Badet 2013, 2015-16 82 1,385 16.9 7 17. James Whalen 1997-99 120 1,324 11.0 1 18. Rick Kestner 1963-65 82 1,380 15.6 1 19. Chris Matthews 2009-10 93 1,279 13.9 1 20. Ryan Timmons 2013-16 112 1,254 11.2 5 11. Derek Smith 1999-2001 89 1,224 13.8 9 12. Derek Smith 1999-2001 89 1,224 13.8 9 12. Steve Johnson 2006-07 72 1,200 16.6 1 12. Derek Smith 1999-2001 89 1,224 13.8 9 1,225 Steve Johnson 2006-07 72 1,200 16.6 1 22. Phil Logan 1987-90 83 1,219 14.7 7 23. Steve Mellinger 1951-53 75 1,210 16.1 16 24. Steve Johnson 2006-07 72 1,200 16.6 1 25. Jores Blue 2013-14 72 1,111 15.4 9 26. Derek Homer 1997-2000 129 1,052 8.2 2 27. Demarco Robinson 2011-14 86 1,028 12.0 3 28. Steve Johnson 2006-07 72 1,200 16.5 1 29. Dorek Homer 1997-2000 129 1,052 8.2 1 29. Moe Williams 1993-95 618 3,333 54 2 29. Moe Williams 1993-95 618 3,333 54 2 21. Moe Williams 1993-95 618 3,333 54 2 22. Moe Williams 1993-95 618 3,333 54 2 23. Benny Snell Jr. 2016-present 576 3,123 5.4 4 24. Rafael Little 2004-07 580 2,996 5.2 1 25. Derek Homer 1997-2000 129 1,052 8.2 1 27. Derrick Ramsey 1975-77 74 466 1,764 3.9 9 28. S. "Boom" Williams 2014-16 366 2,511 6.9 1 29. Artose Pinner 1999-2000 353 1,689 4.8 1 20. Mark Higgs 1988-80 389 1,769 4.5 1 21. Steve Campassi 1972-75 370 1,609 4.3 8 21. Tony Dixon 2006-08 345 1,388 4.0 1 22. Rick Ramsey 1975-77 3 293 1,167 3.9 5 23. Benny Snell Jr. 2016-present 364 1,764 3.9 1 24. Care Branch Raws 1998-90 353 1,689 4.8 1 25. Derek Homer 1997-2000 353 1,689 4.8 1 26. Derek Homer 1997-2000 353 1,689 4	#	Player	Years	Rec	Yards	Avg	TD
3. Derek Abney 2000-03 197 2,339 11.9 1.5	1.	Craig Yeast	1995-98	208	2,899	13.9	28
3. Derek Abney 2000-03 197 2,339 11.9 1.55	2.	Keenan Burton	2003-07	189	2.376	12.6	25
4. Garrett Johnson 2014-17 155 2,089 13.5 1 5. Dicky Lyons Jr. 2004, 2006-08 141 1,752 12.4 1 6. Quentin McCord 1996, 1998-2000 112 1,743 15.6 1 7. La'Rod King 2009-12 134 1,706 12.7 1 8. Randall Cobb 2008-10 144 1,661 11.5 1 9. Anthony White 1996-99 194 1,520 7.8 8 10. Felix Wilson 1977-79 90 1,508 16.8 1 11. Tom Hutchinson 1960-62 94 1,483 15.7 9 111. Tom Hutchinson 1960-62 94 1,483 15.7 9 112. Kevin Coleman 1995-98 107 1,428 13.3 1 12. Larry Seiple 1964-66 72 1,422 19.8 1 13. Larry Seiple 1964-66 72 1,422 19.8 1 14. Jacob Tamme 2004-07 133 1,417 10.6 1 15. Jeff Badet 2013, 2015-16 82 1,385 16.9 7 16. Rafael Little 2004-07 131 1,324 10.1 5 16. Rafael Little 2004-07 131 1,324 10.1 5 17. James Whalen 1997-99 120 1,324 11.0 1 18. Rick Kestner 1963-65 82 1,280 15.6 1 19. Chris Matthews 2009-10 93 1,279 13.9 1 19. Chris Matthews 2009-10 93 1,279 13.9 1 19. Chris Matthews 2009-10 89 1,224 13.8 9 19. Chris Matthews 2009-10 89 1,224 13.8 9 12. Phil Logan 1987-90 83 1,219 14.7 7 12. Steve Meilinger 1951-53 75 1,210 16.1 1 12. Derek Smith 1999-2001 89 1,224 13.8 9 12. Derina Baker 2013-14 72 1,111 15.4 9 125. Dorian Baker 2014-present 97 1,115 15.5 6 18. Javess Blue 2013-14 72 1,111 15.4 9 126. Derek Homer 1997-2000 129 1,052 8.2 2 127. Demarco Robinson 2011-14 86 1,028 12.0 3 **CAREEER RUSHING LEADERS** # Player Years Att Yards Ayg. T 1. Sonny Collins 1972-75 777 3,835 4.9 2 1. Sonny Collins 1972-75 777 3,835 4.9 2 1. Mole Williams 1993-95 618 3,333 5.4 2 1. Mark Higgs 1984-87 532 2,892 5.4 2 1. Derrick Locke 2007-10 518 2,618 5.1 2 1. Derrick Ramsey 1975-77 446 1,764 3.9 2 1. Derrick Locke 2007-10 518 2,618 5.1 2 1. Derrick Ramsey 1975-77 446 1,764 3.9 2 1. Derrick Locke 2007-10 518 2,618 5.1 2 1. Olich Firm 1999-2000 438 1,759 4.5 1 1. Derrick Locke 2007-10 518 2,618 5.1 2 1. Olich Firm 1999-2000 438 1,759 4.5 1 1. Derrick Locke 2007-10 518 2,618 5.1 2 1. Derrick Locke 2007-10 518 2,618 5.1 2	3						18
5. Dicky Lyons Ir. 2004, 2006-08 141 1,752 12.4 17.6 17.5 1.		•			,		11
6. Quentin McCord 1996, 1998-2000 112 1,743 15.6 1 1,706 12.7 1 1 1,8704 King 2009-12 134 1,706 12.7 1 1 1,706 12.7 1 1 1,8704 King 2009-12 134 1,706 12.7 1 1 1,706 12.7 1 1 1,706 12.7 1 1 1,706 12.7 1 1 1,706 12.7 1 1 1,706 1 1,520 1 1,708 1 1,520 1 1,5					•		18
7. La/Rod King 2009-12			•		•		
8. Randall Cobb 2008-10			•		•		15
9. Anthony White 1996-99 194 1,520 7.8 8 10. Felix Wilson 1977-79 90 1,508 16.8 1 11. Tom Hutchinson 1977-79 90 1,508 16.8 1 12. Kevin Coleman 1995-98 107 1,428 13.3 1 12. Larry Seiple 1964-66 72 1,422 19.8 1 14. Jacob Tamme 2004-07 133 1,417 10.6 1 15. Jeff Badet 2013, 2015-16 82 1,385 16.9 7 15. Jeff Badet 2004-07 131 1,324 10.1 5 16. Rafael Little 2004-07 131 1,324 10.1 5 17. James Whalen 1997-99 120 1,324 11.0 1 18. Rick Kestner 1963-65 82 1,280 15.6 1 19. Chris Matthews 2009-10 93 1,279 13.9 1 20. Ryan Timmons 2013-16 112 1,254 11.2 5 21. Derek Smith 1999-2001 89 1,224 13.8 9 22. Phil Logan 1987-90 83 1,219 14.7 7 23. Steve Meilinger 1951-53 75 1,210 16.1 1 24. Steve Johnson 2006-07 72 1,200 16.6 1 25. Dorian Baker 2014-present 97 1,115 11.5 6 26. Derek Homer 1997-2000 129 1,052 8.2 2 27. Demarco Robinson 2011-14 86 1,028 12.0 3 CAREER RUSHING LEADERS # Player Years Att Yards Avg. T 2. Moe Williams 1993-95 618 3,333 5.4 2 2. Moe Williams 1993-95 618 3,333 5.4 2 2. Moe Williams 1993-95 618 3,333 5.4 2 2. Moe Williams 1993-95 618 3,23 5.4 9 2. Mor Williams 1993-95 618 3,23 5.4 9 2. Mor Logan 1983-86 389 1,769 4.5 1 10. Marc Logan 1983-86 389 1,769 4.5 1 11. Sonny Collins 2014-16 366 2,511 6.9 1 19. Artose Pinner 1999-2000 353 1,689 4.9 1 29. Artose Pinner 1999-200 353 1,699 4.2 1 10. Marc Logan 1983-86 389 1,769 4.5 1 11. Derrick Ramsey 1975-77 446 1,764 4.3 1 12. Anthony White 1996-99 364 1,758 4.8 1 13. Jojo Kemp 2013-16 338 1,709 5.1 1 14. Rodger Bird 1963-65 397 1,699 4.2 2 15. Dor Phelps 1946-49 354 1,384 4.0 1 16. Ivy Joe Hunter 1995-88 361 1,687 4.7 1 17. Bill Leskovar 1995-77 446 1,764 4.3 1 18. Steve Campassi 1972-75 370 1,669 4.8 1 19. Derrick Romsey 1975-77 3,835 777 3,835 4.9 1 20. Al Baker 1997-99 364 1,759 4.8 1 19. Dor Phelps 1946-49 356 1,370 4,69 4.8 1 11. Dorno Drono 1991-94 281 1,144 4.1 9 CAREER RUSHING ATTEMPTS 426 486 638 1,250 4,79 9 13. Doug Kotar 1971-73 293 1,167 3.9 5 14. Rafael Little 2004-07 2,996 580 580 580 580 580 580 580 580 580 580					•		17
10. Felix Wilson 1977-79 90 1,508 16.8 1 11. Tom Hutchinson 1960-62 94 1,483 15.7 9 111. Tom Hutchinson 1995-98 107 1,428 13.3 1 13. Larry Seiple 1964-66 72 1,422 19.8 1 14. Jacob Tamme 2004-07 133 1,417 10.6 1 15. Jeff Badet 2013, 2015-16 82 1,385 16.9 7 16. Rafael Little 2004-07 131 1,324 10.1 5 17. James Whalen 1997-99 120 1,324 11.0 1 18. Rick Kestner 1963-65 82 1,280 15.6 1 19. Chris Matthews 2009-10 93 1,279 13.9 1 20. Ryan Timmons 2013-16 112 1,254 11.2 5 21. Derek Smith 1999-2001 89 1,224 13.8 9 22. Phil Logan 1987-90 83 1,219 147. 7 23. Steve Meilinger 1951-53 75 1,210 16.1 1 24. Steve Johnson 2006-07 72 1,200 16.6 16 25. Dorian Baker 2014-present 97 1,115 11.5 4 26. Javess Blue 2013-14 72 1,111 15.4 9 27. Demarco Robinson 2011-14 86 1,028 12.0 3 **CAREEER RUSHING LEADERS** # Player Years Att Yards Avg. T 1. Sonny Collins 1972-75 777 3,835 4.9 2 2. Moe Williams 1993-95 618 3,333 5.4 2 2. Moe Williams 1993-95 618 3,333 5.4 2 3. Benny Snell Jr. 2016-present 576 3,123 6,64 2 4. Rafael Little 2004-07 580 2,996 5.2 1 5. Mark Higgs 1984-87 532 2,892 5.4 2 6. George Adams 1981-84 638 2,648 4.2 2 7. Derrick Cocke 2007-10 518 2,618 5.1 2 9. Artose Pinner 1999-2002 438 1,709 4.5 1 11. Derrick Ramsey 1975-77 446 1,764 3.9 2 11. Derrick Ramsey 1975-77 446 1,764 3.9 2 12. Antony Williams 2014-16 336 2,511 6.9 1 13. Jojo Kemp 2013-16 338 1,709 5.1 1 14. Rodger Bird 1963-65 397 1,699 4.5 1 15. Derek Homer 1997-2000 353 1,689 4.8 1 16. Ivy Joe Hunter 1985-88 361 1,687 4.7 1 17. Bill Leskovar 1945-51 324 1,484 4.3 1 18. Ry Logan 1983-86 389 1,769 4.5 1 19. Park Homer 1997-200 353 1,689 4.8 1 19. Park Homer 1997-200 353 1,689 4.8 1 19. Derrick Ramsey 1975-77 446 1,764 3.9 2 10. Marc Logan 1983-86 389 1,769 4.5 1 11. Derrick Ramsey 1975-77 446 1,764 3.9 2 12. Anthony White 1996-99 364 1,758 4.8 1 13. Jojo Kemp 2013-16 338 1,709 5.1 1 14. Rodger Bird 1963-65 397 1,699 4.5 1 15. Derek Homer 1997-2000 353 1,689 4.8 1 17. Bill Leskovar 1945-51 324 1,664 5.1 9 18. Raymond Sanders 1975-78 260 1,264 4.9 4 19. Artose Pinner 19							13
11. Tom Hutchinson 1960-62 94 1,483 15.7 9 12. Kevin Coleman 1995-98 107 1,428 13.3 1 13. Larry Seiple 1964-66 72 1,422 19.8 1 14. Jacob Tamme 2004-07 133 1,417 10.6 1 15. Jeff Badet 2013, 2015-16 82 1,385 16.9 7 16. Rafael Little 2004-07 131 1,324 11.0 1 17. James Whalen 1997-99 120 1,324 11.0 1 18. Rick Kestner 1963-65 82 1,280 15.6 1 19. Chris Matthews 2009-10 93 1,279 13.9 1 20. Ryan Timmons 2013-16 112 1,254 11.2 5 21. Derek Smith 1999-2001 89 1,224 13.8 9 22. Phil Logan 1987-90 83 1,219 14.7 7 23. Steve Meilinger 1951-53 75 1,210 16.1 1 24. Steve Johnson 2006-07 72 1,200 16.6 1 25. Dorian Baker 2014-present 97 1,115 11.5 6 26. Javess Blue 2013-14 72 1,111 15.4 9 26. Derek Homer 1997-2000 129 1,052 8.2 2 27. Demarco Robinson 2011-14 86 1,028 12.0 3 CAREER RUSHING LEADERS # Player Years Att Yards Avg. T 4. Rafael Little 2004-07 580 2,996 5.2 1 3. Benny Snell Jr. 2016-present 576 3,123 5.4 2 4. Rafael Little 2004-07 580 2,996 5.2 1 5. Mark Higgs 1984-87 532 2,892 5.4 2 6. George Adams 1981-84 638 2,618 5.1 2 8. "Bomner 1999-2000 351 6,69 4.2 2 9. Artose Pinner 1999-2000 353 1,689 4.8 1 10. Derrick Locke 2007-10 518 2,618 5.1 2 10. Marc Logan 1983-86 389 1,769 4.5 1 11. Derrick Ramsey 1975-77 446 1,764 3.9 2 12. Anthony White 1996-99 364 1,758 4.8 1 13. Jojo Kemp 2013-16 338 1,709 5.1 1 14. Rodger Bird 1993-2000 353 1,689 4.8 1 15. Derek Homer 1997-2000 353 1,689 4.8 1 15. Derek Homer 1997-2000 353 1,689 4.8 1 15. Derek Homer 1997-2000 353 1,689 4.8 1 16. In Derrick Ramsey 1975-77 446 1,764 3.9 2 17. Derrick Locke 2007-10 518 2,618 5.1 2 18. Steve Campassi 1972-75 370 1,609 4.2 2 19. Derrick Ramsey 1975-77 446 1,764 3.9 2 12. Anthony White 1996-99 364 1,758 4.8 1 15. Derek Homer 1997-2000 353 1,689 4.8 1 16. In Derrick Ramsey 1975-77 446 1,764 3.9 2 17. Derrick Ramsey 1975-77 446 1,764 3.9 2 18. Steve Campassi 1972-75 370 1,609 4.2 2 19. Derrick Ramsey 1975-77 446 1,764 3.9 2 19. Albaker 1998-99 364 1,758 4.8 1 19. Don Phelps 1946-49 295 1,297 4,4 1 19. Raymond Sanders 1975-78 266 1,264 4.9 4 19. Raymond Sa	9.	Anthony White	1996-99	194	1,520	7.8	8
12. Kevin Coleman 1995-98 107	10.	Felix Wilson	1977-79	90	1,508	16.8	10
13. Larry Seiple 1964-66 72 1,422 19.8 1 14. Jacob Tamme 2004-07 133 1,417 10.6 1 15. Jeff Badet 2013, 2015-16 82 1,385 16.9 7 16. Rafael Little 2004-07 131 1,324 10.1 5 16. Rafael Little 2004-07 131 1,324 10.1 5 17. James Whalen 1997-99 120 1,324 11.0 1 18. Rick Kestner 1963-65 82 1,280 15.6 1 19. Chris Matthews 2009-10 93 1,279 13.9 1 19. Chris Matthews 2009-10 93 1,279 13.9 1 20. Ryan Timmons 2013-16 112 1,254 11.2 5 21. Derek Smith 1999-2001 89 1,224 13.8 9 22. Phil Logan 1987-90 83 1,219 14.7 7 23. Steve Meilinger 1951-53 75 1,210 16.1 1 24. Steve Johnson 2006-07 72 1,200 16.6 1 25. Dorian Baker 2014-present 97 1,115 15.4 9 26. Javess Blue 2013-14 72 1,111 15.4 9 27. Demarco Robinson 2011-14 86 1,028 12.0 3 CAREER RUSHING LEADERS # Player Years Att Yards Avg. T 1. Sonny Collins 1972-75 777 3,835 4.9 2 2. Moe Williams 1993-95 618 3,333 5.4 2 3. Benny Snell Jr. 2016-present 576 3,123 5.4 4 4. Rafael Little 2004-07 580 2,996 5.2 1 5. Mark Higgs 1984-87 532 2,892 5.4 2 10. Marc Logan 1983-86 389 1,769 4.5 1 11. Derrick Ramsey 1975-77 446 1,764 3.9 2 12. Anthony White 1996-99 364 1,758 4.8 1 13. Jojo Kemp 2013-16 338 1,709 5.1 1 14. Rodger Bird 1963-65 397 1,699 4.5 1 15. Derek Ramses 1972-75 370 1,609 4.5 1 16. Ivy Joe Hunter 1985-88 361 1,687 4.7 1 17. Derrick Ramsey 1975-77 446 1,764 3.9 2 18. Steve Campassi 1972-75 370 1,609 4.3 8 19. Raymond Sanders 2010-13 340 1,542 4.5 1 19. Park Born 1997-2000 353 1,689 4.8 1 10. Marc Logan 1983-86 389 1,769 4.5 1 11. Derrick Ramsey 1975-77 446 1,764 3.9 2 12. Anthony White 1996-99 364 1,758 4.8 1 13. Jojo Kemp 2013-16 338 1,709 5.1 1 14. Rodger Bird 1963-65 397 1,699 4.5 2 15. Derek Homer 1997-2000 353 1,689 4.8 1 16. Ivy Joe Hunter 1985-88 361 1,687 4.7 1 17. Bill Leskovar 1997-77 370 370 1,609 4.3 8 18. Steve Campassi 1972-75 370 1,609 4.3 8 19. Raymond Sanders 2010-13 340 1,542 4.5 1 20. Al Baker 1986-90 378 1,534 4.1 1 21. Grick Ramsey 1975-78 266 1,250 4.9 4 22. Robby Crawen 1997-79 3,333 618 23. Tony Dixon 2004-07 2,996 580 1,250 4.7 9 24. Alfred Rawls 1988-89 2	11.	Tom Hutchinson	1960-62	94	1,483	15.7	9
13. Larry Seiple 1964-66 72 1,422 19.8 1 14. Jacob Tamme 2004-07 133 1,417 10.6 1 15. Jeff Badet 2013, 2015-16 82 1,385 16.9 7 16. Rafael Little 2004-07 131 1,324 10.1 5 16. Rafael Little 2004-07 131 1,324 10.1 5 17. James Whalen 1997-99 120 1,324 11.0 1 18. Rick Kestner 1963-65 82 1,280 15.6 1 19. Chris Matthews 2009-10 93 1,279 13.9 1 19. Chris Matthews 2009-10 93 1,279 13.9 1 20. Ryan Timmons 2013-16 112 1,254 11.2 5 21. Derek Smith 1999-2001 89 1,224 13.8 9 22. Phil Logan 1987-90 83 1,219 14.7 7 23. Steve Meilinger 1951-53 75 1,210 16.1 1 24. Steve Johnson 2006-07 72 1,200 16.6 1 25. Dorian Baker 2014-present 97 1,115 15.4 9 26. Javess Blue 2013-14 72 1,111 15.4 9 27. Demarco Robinson 2011-14 86 1,028 12.0 3 CAREER RUSHING LEADERS # Player Years Att Yards Avg. T 1. Sonny Collins 1972-75 777 3,835 4.9 2 2. Moe Williams 1993-95 618 3,333 5.4 2 3. Benny Snell Jr. 2016-present 576 3,123 5.4 4 4. Rafael Little 2004-07 580 2,996 5.2 1 5. Mark Higgs 1984-87 532 2,892 5.4 2 10. Marc Logan 1983-86 389 1,769 4.5 1 11. Derrick Ramsey 1975-77 446 1,764 3.9 2 12. Anthony White 1996-99 364 1,758 4.8 1 13. Jojo Kemp 2013-16 338 1,709 5.1 1 14. Rodger Bird 1963-65 397 1,699 4.5 1 15. Derek Ramses 1972-75 370 1,609 4.5 1 16. Ivy Joe Hunter 1985-88 361 1,687 4.7 1 17. Derrick Ramsey 1975-77 446 1,764 3.9 2 18. Steve Campassi 1972-75 370 1,609 4.3 8 19. Raymond Sanders 2010-13 340 1,542 4.5 1 19. Park Born 1997-2000 353 1,689 4.8 1 10. Marc Logan 1983-86 389 1,769 4.5 1 11. Derrick Ramsey 1975-77 446 1,764 3.9 2 12. Anthony White 1996-99 364 1,758 4.8 1 13. Jojo Kemp 2013-16 338 1,709 5.1 1 14. Rodger Bird 1963-65 397 1,699 4.5 2 15. Derek Homer 1997-2000 353 1,689 4.8 1 16. Ivy Joe Hunter 1985-88 361 1,687 4.7 1 17. Bill Leskovar 1997-77 370 370 1,609 4.3 8 18. Steve Campassi 1972-75 370 1,609 4.3 8 19. Raymond Sanders 2010-13 340 1,542 4.5 1 20. Al Baker 1986-90 378 1,534 4.1 1 21. Grick Ramsey 1975-78 266 1,250 4.9 4 22. Robby Crawen 1997-79 3,333 618 23. Tony Dixon 2004-07 2,996 580 1,250 4.7 9 24. Alfred Rawls 1988-89 2	12.	Kevin Coleman	1995-98	107	1.428	13.3	13
14. Jacob Tamme	13.			72	,	19.8	10
15. Jeff Badet 2013, 2015-16 82 ,385 16.9 7 16. Rafael Little 2004-07 131 1,324 11.0 1 17. James Whalen 1997-99 120 1,324 11.0 1 18. Rick Kestner 1963-65 82 1,280 15.6 1 19. Chris Matthews 2009-10 93 1,279 13.9 1 20. Ryan Timmons 2013-16 112 1,254 11.2 5 21. Derek Smith 1999-2001 89 1,224 13.8 9 22. Phil Logan 1987-90 83 1,219 14.7 7 23. Steve Meilinger 1951-53 75 1,210 16.1 1 24. Steve Johnson 2006-07 72 1,200 16.6 1 25. Dorian Baker 2014-present 97 1,115 11.5 4 26. Derek Homer 1997-2000 129 1,052 8.2 2 27. Demarco Robinson 2011-14 86 1,028 12.0 3 CAREER RUSHING LEADERS ## Years Att Yards Avg. T 1. Sonny Collins 1972-75 777 3,835 4.9 2 2. Moe Williams 1993-95 618 3,333 5.4 2 3. Benny Snell Jr. 2016-present 576 3,123 5.4 4 4. Rafael Little 2004-07 580 2,996 5.2 1 4. Rafael Little 2004-07 580 2,996 5.2 1 5. Mark Higgs 1984-87 532 2,892 5.4 2 6. George Adams 1981-84 638 2,648 4.2 2 7. Derrick Locke 2007-10 518 2,618 5.1 2 8. S. "Boom" Williams 2014-16 366 2,511 6.9 1 10. Marc Logan 1983-86 389 1,769 4.5 1 11. Derrick Ramsey 1975-77 446 1,764 3.9 2 12. Anthony White 1996-99 364 1,758 4.5 1 13. Jojo Kemp 2013-16 338 1,709 5.1 1 14. Rodger Bird 1963-65 397 1,699 4.2 2 15. Raymond Sanders 2010-13 340 1,542 4.5 1 19. Raymond Sanders 2010-13 340 1,542 4.5 1 19. Raymond Sanders 2010-13 340 1,542 4.5 1 20. Al Baker 1986-99 364 1,758 4.8 1 21. Derrick Ramsey 1975-77 446 1,764 3.9 2 22. Bobby Cravens 1956-58 323 1,448 4.5 6 23. Tony Dixon 2004, 2006-08 345 1,388 4.0 1 24. Baker 1986-90 378 1,534 4.1 1 25. Raymond Sanders 2010-13 340 1,542 4.5 1 26. Derek Homer 1997-2000 328 1,313 3.8 2.9 2 27. Derrick Ramsey 1975-77 446 1,764 3.9 2 28. Chris Hill 1975-78 260 1,264 4.9 4 29. Rod Stewart 1975-78 260 1,264 4.9 4 29. Rod Stewart 1975-78 266 1,264 638 3 30. Doug Kotar 1971-75 3,835 777 2 20. George Adams 1981-84 2,648 638 3 30. Do					•		11
16. Rafael Little 2004-07 131 1,324 10.1 5 17. James Whalen 1997-99 120 1,324 11.0 1 18. Rick Kestner 1963-65 82 1,280 15.6 1 19. Chris Matthews 2009-10 93 1,279 13.9 1 19. Chris Matthews 2009-10 93 1,279 13.9 1 10. Chris Matthews 2009-10 89 1,224 13.8 9 121. Derek Smith 1999-2001 89 1,224 13.8 9 122. Phil Logan 1987-90 83 1,219 14.7 7 123. Steve Meilinger 1951-53 75 1,210 16.1 1 124. Steve Johnson 2006-07 72 1,200 16.6 1 125. Dorian Baker 2014-present 97 1,115 11.5 6 126. Javess Blue 2013-14 72 1,111 15.4 9 127. Demarco Robinson 2011-14 86 1,028 12.0 3 128. CAREER RUSHING LEADERS # Player Years Att Yards Avg. T 129. Moe Williams 1993-95 618 3,333 5.4 2 130. Benny Sneill Ir. 2016-present 576 3,123 5.4 4 14. Rafael Little 2004-07 580 2,996 5.2 1 15. Mark Higgs 1984-87 532 2,892 5.4 2 16. George Adams 1981-84 638 2,648 4.2 2 17. Derrick Locke 2007-10 518 2,618 5.1 2 18. S. "Boom" Williams 2014-16 366 2,511 6.9 1 19. Marc Logan 1993-2002 438 2,105 4.8 1 11. Derrick Ramsey 1975-77 446 1,764 3.9 2 11. Derrick Ramsey 1975-77 446 1,764 3.9 2 11. Derrick Ramsey 1975-77 446 1,764 3.9 2 12. Anthony White 1996-99 364 1,758 4.8 1 13. Jojo Kemp 2013-16 338 1,709 5.1 1 14. Rodger Bird 1963-65 397 1,699 4.2 2 15. Derek Homer 1997-2000 353 1,689 4.8 1 16. Ivy Joe Hunter 1985-88 361 1,687 4.7 1 17. Bill Leskovar 1949-51 324 1,664 5.1 9 18. Steve Campassi 1972-75 370 1,609 4.3 8 19. Raymond Sanders 2010-13 340 1,542 4.5 1 19. Raymond Sanders 2010-13 340 1,542 4.5 1 19. Raymond Sanders 2010-13 340 1,542 4.5 1 20. Al Baker 1986-90 378 1,534 4.1 1 21. Mike Fanuzzi 1971-74 344 1,484 4.3 1 22. Bobby Cravens 1956-58 323 1,448 4.5 6 23. Tony Dixon 2004, 2006-08 345 1,388 4.0 1 24. Alfred Rawls 1988-89 386 1,370 4.8 1 25. Randy Brooks 1976-80 358 1,313 5.8 2 26. George Adams 1981-84 2,648 638 1,310 3.7 0 27. Dor Phelps 1946-49 295 1,297 4.4 1 28. Chris Hill 1975-78 266 1,259 4.9 4 29. Rod Stewart 1975-78 266 1,259 4.9 4 29. Rod Stewart 1975-78 266 1,259 5.8 2 20. Career Rushing Attempts ## Player Years Yards Att **CAREER RUSHING ATTEM					•		
17. James Whalen 1997-99 120 1,324 11.0 1 18. Rick Kestner 1963-65 82 1,280 15.6 1 19. Chris Matthews 2009-10 93 1,279 13.9 1 20. Ryan Timmons 2013-16 112 1,254 11.2 5 21. Derek Smith 1999-2001 89 1,224 13.8 9 22. Phil Logan 1987-90 83 1,219 14.7 7 23. Steve Meilinger 1951-53 75 1,210 16.1 1 24. Steve Johnson 2006-07 72 1,200 16.6 1 25. Dorian Baker 2014-present 97 1,115 11.5 6 26. Javess Blue 2013-14 72 1,111 15.4 9 26. Derek Homer 1997-2000 129 1,052 8.2 2 27. Demarco Robinson 2011-14 86 1,028 12.0 3 CAREER RUSHING LEADERS # Player Years Att Yards Avg. T 1. Sonny Collins 1972-75 777 3,835 4.9 2 2. Moe Williams 1993-95 618 3,333 5.4 2 3. Benny Snell Jr. 2016-present 576 3,123 5.4 4 4. Rafael Little 2004-07 580 2,996 5.2 1 5. Mark Higgs 1984-87 532 2,892 5.4 2 7. Derrick Locke 2007-10 518 2,618 5.1 2 8. Flooring Williams 2014-16 366 2,511 6.9 1 9. Artose Pinner 1999-2002 438 2,105 4.8 1 10. Marc Logan 1983-86 389 1,769 4.5 1 11. Derrick Ramsey 1975-77 446 1,764 3.9 2 12. Anthony White 1996-99 364 1,758 4.8 1 13. Jojo Kemp 2013-16 338 1,709 5.1 1 14. Rodger Bird 1963-65 397 1,609 4.2 2 15. Derek Homer 1997-2000 353 1,689 4.8 1 16. Ivy Joe Hunter 1985-88 361 1,687 4.7 1 17. Bill Leskovar 1949-51 324 1,664 5.1 9 19. Raymond Sanders 2010-13 340 1,542 4.5 1 19. Derrick Ramsey 1975-77 446 1,764 3.9 2 10. Marc Logan 1983-86 389 1,769 4.2 2 11. Anthony White 1996-99 364 1,758 4.8 1 12. Derrick Ramsey 1975-77 446 1,764 3.9 2 12. Anthony White 1996-99 364 1,758 4.8 1 13. Jojo Kemp 2013-16 338 1,709 5.1 1 14. Rodger Bird 1963-65 397 1,609 4.3 8 15. Dereck Homer 1997-2000 353 1,689 4.8 1 16. Ivy Joe Hunter 1985-88 361 1,687 4.7 1 17. Bill Leskovar 1949-51 324 1,664 5.1 9 19. Raymond Sanders 2010-13 340 1,524 4.5 1 20. Al Baker 1986-90 378 1,534 4.1 1 21. Derrick Ramsey 1975-78 260 1,264 4.9 4 22. Bobby Cravens 1956-58 323 1,448 4.5 6 23. Tony Dixon 2004,2006-08 345 1,338 4.0 1 24. Alfred Rawls 1983-89 286 1,370 4.8 1 25. Randy Brooks 1976-80 358 1,314 3.7 6 26. Randall Cobb 2008-10 228 1,313 5.8 2 27. Dorn Phelps 1946-49					•		
18. Rick Kestner 1963-65 82 1,280 15.6 1 19. Chris Matthews 2009-10 93 1,279 13.9 1 19. Chris Matthews 2009-10 93 1,279 13.9 1 19. Chris Matthews 2009-10 93 1,279 13.9 1 20. Ryan Timmons 2013-16 112 1,254 11.2 5 21. Derek Smith 1999-2001 89 1,224 13.8 9 22. Phil Logan 1987-90 83 1,219 14.7 7 23. Steve Meilinger 1951-53 75 1,210 16.6 1 25. Dorian Baker 2014-present 97 1,115 11.5 4 26. Javess Blue 2013-14 72 1,111 15.4 9 26. Derek Homer 1997-2000 129 1,052 8.2 2 27. Demarco Robinson 2011-14 86 1,028 12.0 3 **CAREER RUSHING LEADERS** # Player Years Att Yards Avg. T 1. Sonny Collins 1972-75 777 3,835 4.9 2 2. Moe Williams 1993-95 618 3,333 5.4 2 3. Benny Snell Jr. 2016-present 576 3,123 5.4 4 4. Rafael Little 2004-07 580 2,996 5.2 1 5. Mark Higgs 1984-87 532 2,892 5.4 2 6. George Adams 1981-84 638 2,648 4.2 2 7. Derrick Locke 2007-10 518 2,618 5.1 2 8. S. "Boom" Williams 2014-16 366 2,511 6.9 1 9. Artose Pinner 1999-2002 438 2,105 4.8 1 10. Marc Logan 1983-86 389 1,769 4.5 1 11. Derrick Ramsey 1975-77 446 1,754 3.9 2 12. Anthony White 1996-99 364 1,758 4.8 1 11. Derrick Ramsey 1975-77 446 1,754 3.9 2 12. Anthony White 1996-99 364 1,758 4.8 1 16. Ivy Joe Hunter 1985-88 361 1,687 4.7 1 17. Bill Leskovar 1949-51 332 1,689 4.8 1 16. Ivy Joe Hunter 1985-88 361 1,687 4.7 1 17. Bill Leskovar 1949-51 324 1,664 5.1 9 18. Steve Campassi 1972-75 370 1,609 4.3 8 19. Raymond Sanders 2010-13 340 1,542 4.5 1 20. Al Baker 1986-90 378 1,534 4.1 1 21. Mike Fanuzzi 1971-74 344 1,484 4.3 1 22. Bobby Cravens 1956-58 323 1,448 4.5 6 23. Rondy Brooks 1976-80 358 1,314 3.7 6 24. Alfred Rawls 1988-89 286 1,370 4.8 1 25. Randy Brooks 1976-80 358 1,333 618 4.9 1 26. George Adams 1991-94 281 1,144 4.1 9 26. CAREER RUSHING ATTEMPTS # Player Years Yards Att							
19. Chris Matthews 2009-10 93 1,279 13.9 1 20. Ryan Timmons 2013-16 112 1,254 11.2 5 21. Derek Smith 1999-2001 89 1,224 13.8 9 22. Phil Logan 1987-90 83 1,219 14.7 7 23. Steve Meilinger 1951-53 75 1,210 16.1 1 24. Steve Johnson 2006-07 72 1,200 16.6 1 25. Dorian Baker 2014-present 97 1,115 11.5 6 26. Javess Blue 2013-14 72 1,111 15.4 9 27. Demarco Robinson 2011-14 86 1,028 12.0 3 CAREER RUSHING LEADERS # Player Years Att Yards Avg. T 21. Sonny Collins 1972-75 777 3,835 4.9 2 22. Moe Williams 1993-95 618 3,333 5.4 2 23. Benny Snell Jr. 2016-present 576 3,123 5.4 4 24. Rafael Little 2004-07 580 2,996 5.2 1 25. Mark Higgs 1984-87 532 2,892 5.4 2 26. George Adams 1981-84 638 2,648 4.2 2 27. Derrick Locke 2007-10 518 2,618 5.1 2 28. S. "Boom" Williams 2014-16 366 2,511 6.9 1 29. Artose Pinner 1999-2002 438 2,105 4.8 1 21. Derrick Ramsey 1975-77 446 1,764 3.9 2 21. Anthony White 1996-99 364 1,758 4.8 1 21. Derrick Ramsey 1975-77 446 1,764 3.9 2 21. Anthony White 1996-99 364 1,758 4.8 1 21. Derrick Ramsey 1975-77 446 1,764 3.9 2 21. Anthony White 1996-99 364 1,758 4.8 1 21. Derrick Ramsey 1975-77 446 1,764 3.9 2 21. Anthony White 1996-99 364 1,758 4.8 1 21. Derrick Ramsey 1975-77 446 1,764 3.9 2 21. Anthony White 1996-99 364 1,758 4.8 1 21. Derrick Ramsey 1975-77 3,835 4.9 2 22. Moe Williams 1935-85 333 1,689 4.8 1 21. Derrick Ramsey 1975-77 446 1,764 4.9 4 22. Bobby Cravens 1956-58 323 1,448 4.5 6 23. Tony Dixon 2004, 2006-08 345 1,314 3.7 6 24. Alfred Rawls 1988-89 286 1,370 4.8 1 25. Raymond Sanders 2010-13 340 1,542 4.5 1 26. Raynond Sanders 2010-13 340 1,542 4.5 1 27. Don Phelps 1946-49 295 1,297 4.4 1 28. Chris Hill 1975-78 266 1,264 4.9 4 29. Rod Stewart 1975-78 266 1,264 4.9 4 29. Rod Stewart 1975-78 266 363 373 1,649 4.8 1 20. Doug Kotar 1971-73 293 1,167 3.9 5 21. Sonny Collins 1972-75 3,835 678 CAREER RUSHING ATTEMPTS # Player Years Yards Att **CAREER RUSHING ATTEMPTS # Player Years Yards Att **CAREER RUSHING ATTEMPTS # Player Years Yards Att **CAREER RUSHING ATTEMPTS # Player Years Yards Att **C					•		13
20. Ryan Timmons					•		10
21. Derek Smith 1999-2001 89 1,224 13.8 9 22. Phil Logan 1987-90 83 1,219 14.7 7 23. Steve Meilinger 1951-53 75 1,210 16.6 1 24. Steve Johnson 2006-07 72 1,200 16.6 1 25. Dorian Baker 2014-present 97 1,115 11.5 4 26. Javess Blue 2013-14 72 1,111 15.4 9 26. Derek Homer 1997-2000 129 1,052 8.2 2 27. Demarco Robinson 2011-14 86 1,028 12.0 3 CAREER RUSHING LEADERS # Player Years Att Yards Avg. T 1. Sonny Collins 1972-75 777 3,835 4.9 2 2. Moe Williams 1993-95 618 3,333 5.4 2 3. Benny Snell Jr. 2016-present 576 3,123 5.4 4 4. Rafael Little 2004-07 580 2,996 5.2 1 5. Mark Higgs 1984-87 532 2,892 5.4 2 6. George Adams 1981-84 638 2,648 4.2 2 7. Derrick Locke 2007-10 518 2,618 5.1 2 8. S. "Boom" Williams 2014-16 366 2,511 6.9 1 10. Marc Logan 1983-86 389 1,769 4.5 1 11. Derrick Ramsey 1975-77 446 1,764 3.9 2 12. Anthony White 1996-99 364 1,758 4.8 1 13. Jojo Kemp 2013-16 338 1,709 5.1 1 14. Rodger Bird 1963-65 397 1,699 4.5 1 15. Derek Homer 1997-2000 353 1,689 4.8 1 17. Bill Leskovar 1949-51 324 1,664 5.1 9 18. Steve Campassi 1972-75 370 1,609 4.3 1 19. Raymond Sanders 2010-13 340 1,554 4.5 1 20. Al Baker 1986-90 378 1,534 4.1 1 21. Mike Fanuzzi 1971-74 344 1,484 4.3 1 21. Mike Fanuzzi 1971-74 344 1,484 4.3 1 22. Bobby Cravens 1956-58 323 1,448 4.5 6 23. Tony Dixon 2004, 2006-08 345 1,388 4.0 1 24. Alfred Rawls 1988-89 286 1,370 4.8 1 25. Randy Brooks 1976-80 358 1,314 3.7 6 26. Randall Cobb 2008-10 228 1,313 5.8 2 27. Derrick Down 1971-73 293 1,167 3.9 5 28. CAREER RUSHING ATTEMPTS # Player Years Yards Att CAREER RUSHING ATTEMPTS # Player Years Yards Att	19.	Chris Matthews	2009-10	93	1,279		12
222. Phil Logan 1987-90 83 1,219 14.7 7 7 23. Steve Meilinger 1951-53 75 1,210 16.1 1 24. Steve Johnson 2006-07 72 1,200 16.6 1 25.	20.	Ryan Timmons	2013-16	112	1,254		5
23. Steve Meilinger 1951-53 75 1,210 16.1 1 24. Steve Johnson 2006-07 72 1,200 16.6 1 1 25. Dorian Baker 2014-present 97 1,115 11.5 6 26. Javess Blue 2013-14 72 1,111 15.4 9 26. Derek Homer 1997-2000 129 1,052 8.2 2 27. Demarco Robinson 2011-14 86 1,028 12.0 3 2 27. Demarco Robinson 2011-14 86 1,028 12.0 3 2 2 2 2 2 2 2 2 2 2 2 2 2 2 2 2 2 2	21.	Derek Smith	1999-2001	89	1,224	13.8	9
23. Steve Meilinger 1951-53 75 1,210 16.1 1 24. Steve Johnson 2006-07 72 1,200 16.6 1 1 25. Dorian Baker 2014-present 97 1,115 11.5 6 2 2 1 2 2 2 2 2 2 2 2 2 2 2 2 2 2 2 2	22.	Phil Logan	1987-90	83	1,219	14.7	7
24. Steve Johnson 2006-07 72 1,200 16.6 1 25. Dorian Baker 2014-present 97 1,115 11.5 6 26. Javess Blue 2013-14 72 1,111 15.4 9 26. Derek Homer 1997-2000 129 1,052 8.2 2 27. Demarco Robinson 2011-14 86 1,028 12.0 3 CAREER RUSHING LEADERS # Player Years Att Yards Avg. T 1. Sonny Collins 1972-75 777 3,835 4.9 2 2. Moe Williams 1993-95 618 3,333 5.4 2 3. Benny Snell Jr. 2016-present 576 3,123 5.4 4 4. Rafael Little 2004-07 580 2,996 5.2 1 5. Mark Higgs 1984-87 532 2,892 5.4 2 6. George Adams 1981-84 638 2,648 4.2 2 7. Derrick Locke 2007-10 518 2,618 5.1 2 8. S. "Boom" Williams 2014-16 366 2,511 6.9 1 9. Artose Pinner 1999-2002 438 2,105 4.8 1 10. Marc Logan 1983-86 389 1,769 4.5 1 11. Derrick Ramsey 1975-77 446 1,764 3.9 2 12. Anthony White 1996-99 364 1,758 4.8 1 13. Jojo Kemp 2013-16 338 1,709 5.1 1 14. Rodger Bird 1963-65 397 1,699 4.2 2 15. Derek Homer 1997-2000 353 1,689 4.8 1 16. Ivy Joe Hunter 1985-88 361 1,687 4.7 1 17. Bill Leskovar 1949-51 324 1,664 5.1 9 18. Steve Campassi 1972-75 370 1,609 4.3 8 19. Raymond Sanders 2010-13 340 1,542 4.5 1 20. Al Baker 1986-90 378 1,534 4.1 1 21. Mike Fanuzzi 1971-74 344 1,484 4.3 1 22. Bobby Cravens 1956-58 323 1,448 4.5 6 23. Tony Dixon 2004, 2006-08 345 1,388 4.0 1 24. Alfred Rawls 1988-89 286 1,370 4.8 1 25. Randy Brooks 1976-80 358 1,314 3.7 6 26. Randall Cobb 2008-10 228 1,313 5.8 2 27. Don Phelps 1946-49 295 1,297 4.4 1 28. Chris Hill 1975-78 268 1,250 4.7 9 29. Rod Stewart 1975-78 268 1,250 4.7 9 20. Doug Kotar 1971-73 293 1,167 3.9 5 20. CAREER RUSHING ATTEMPTS # Player Years 1. Sonny Collins 1972-75 3,835 777 2. George Adams 1981-84 2,648 638 3 3. Moe Williams 1993-95 3,333 618 4 2. George Adams 1981-84 2,648 638 3 3. Moe Williams 1993-95 3,333 618 4 2. George Adams 1981-84 2,668 638 3 3. Moe Williams 1993-95 3,333 618 4 2. George Adams 1981-84 2,668 638 3 3. Moe Williams 1993-95 3,333 618 5 2. Benny Snell Jr. 2016-present 3,123 576	23.			75		16.1	17
25. Dorian Baker 2014-present 26. Javess Blue 2013-14 72 1,111 15.4 9 26. Derek Homer 1997-2000 129 1,052 8.2 2 2 7. Demarco Robinson 2011-14 86 1,028 12.0 3 2 2 2 2 2 2 2 2 2 2 2 2 2 2 2 2 2 2	24.		2006-07	72	1.200	16.6	14
26. Javess Blue 2013-14 72 1,111 15.4 9 26. Derek Homer 1997-2000 129 1,052 8.2 2 27. Demarco Robinson 2011-14 86 1,028 12.0 3 CAREER RUSHING LEADERS # Player Years Att Yards Avg. T 1. Sonny Collins 1972-75 777 3,835 4.9 2 2. Moe Williams 1993-95 618 3,333 5.4 2 2. Moe Williams 1993-95 618 3,333 5.4 2 3. Benny Snell Jr. 2016-present 576 3,123 5.4 4 4. Rafael Little 2004-07 580 2,996 5.2 1 5. Mark Higgs 1984-87 532 2,892 5.4 2 6. George Adams 1981-84 638 2,648 4.2 2 7. Derrick Locke 2007-10 518 2,618 5.1 2 8. S. "Boom" Williams 2014-16 366 2,511 6.9 1 9. Artose Pinner 1999-2002 438 2,105 4.8 1 10. Marc Logan 1983-86 389 1,769 4.5 1 11. Derrick Ramsey 1975-77 446 1,764 3.9 2 12. Anthony White 1996-99 364 1,758 4.8 1 13. Jojo Kemp 2013-16 338 1,709 5.1 1 14. Rodger Bird 1963-65 397 1,699 4.2 2 15. Derek Homer 1997-2000 353 1,689 4.8 1 17. Bill Leskovar 1949-51 324 1,664 5.1 9 18. Steve Campassi 1972-75 370 1,669 4.3 1 20. Al Baker 1986-90 378 1,534 4.1 1 19. Raymond Sanders 2010-13 340 1,542 4.5 1 21. Mike Fanuzzi 1971-74 344 1,484 4.3 1 22. Bobby Cravens 1956-58 323 1,488 4.0 1 24. Alfred Rawls 1988-89 286 1,370 4.8 1 25. Randy Brooks 1976-80 358 1,314 3.7 6 26. Randall Cobb 2008-10 228 1,313 5.8 2 27. Don Phelps 1946-49 295 1,297 4.4 1 28. Chris Hill 1975-78 268 1,250 4.7 9 28. Chris Hill 1975-78 268 1,250 4.7 9 30. Doug Kotar 1971-73 293 1,167 3.9 5 31. Damon Hood 1991-94 281 1,144 4.1 9 CAREER RUSHING ATTEMPTS # Player Years Years 1. Sonny Collins 1972-75 3,835 777 2. George Adams 1981-84 2,648 638 3. Moe Williams 1993-95 3,333 618 3. Rafael Little 2004-07 2,996 580					-		
26. Derek Homer 1997-2000 129 1,052 8.2 2 27. Demarco Robinson 2011-14 86 1,028 12.0 3 CAREER RUSHING LEADERS # Player Years Att Yards Avg. T 1. Sonny Collins 1972-75 777 3,835 4.9 2 2. Moe Williams 1993-95 618 3,333 5.4 2 3. Benny Snell Jr. 2016-present 576 3,123 5.4 4 4. Rafael Little 2004-07 580 2,996 5.2 1 5. Mark Higgs 1984-87 532 2,892 5.4 2 6. George Adams 1981-84 638 2,648 4.2 2 7. Derrick Locke 2007-10 518 2,618 5.1 2 8. S. "Boom" Williams 2014-16 366 2,511 6.9 1 9. Artose Pinner 1999-2002 438 2,105 4.8 1 10. Marc Logan 1983-86 389 1,769 4.5 1 11. Derrick Ramsey 1975-77 446 1,764 3.9 2 12. Anthony White 1996-99 364 1,758 4.8 1 13. Jojo Kemp 2013-16 338 1,709 5.1 1 14. Rodger Bird 1963-65 397 1,699 4.2 2 15. Derek Homer 1997-2000 353 1,689 4.8 1 16. Ivy Joe Hunter 1985-88 361 1,687 4.7 1 17. Bill Leskovar 1949-51 324 1,664 5.1 9 18. Steve Campassi 1972-75 370 1,609 4.3 8 19. Raymond Sanders 2010-13 340 1,542 4.5 1 20. Al Baker 1986-90 378 1,534 4.1 1 21. Mike Fanuzzi 1971-74 344 1,484 4.3 1 22. Bobby Cravens 1956-58 323 1,488 4.0 1 23. Tony Dixon 2004, 2006-08 345 1,388 4.0 1 24. Alfred Rawls 1988-89 286 1,370 4.8 1 25. Randy Brooks 1976-80 358 1,314 3.7 6 26. Randall Cobb 2008-10 228 1,313 5.8 2 27. Don Phelps 1946-49 295 1,297 4.4 1 29. Rod Stewart 1975-78 260 1,264 4.9 4 29. Rod Stewart 1971-73 293 1,167 3.9 5 30. Doug Kotar 1971-73 293 1,167 3.9 5 31. Damon Hood 1991-94 281 1,144 4.1 9 **CAREER RUSHING ATTEMPTS** # Player Years Yards Att 1. Sonny Collins 1972-75 3,835 777 2. George Adams 1981-84 2,648 638 3. Moe Williams 1993-95 3,333 618 4. Rafael Little 2004-07 2,996 580 5. Benny Snell Jr. 2016-present 3,123 576					-		
## Player Years Att Yards Avg. T							
## Player Years							
# Player Years Att Yards Avg. T 1. Sonny Collins 1972-75 777 3,835 4.9 2 2. Moe Williams 1993-95 618 3,333 5.4 2 3. Benny Snell Jr. 2016-present 576 3,123 5.4 4 4. Rafael Little 2004-07 580 2,996 5.2 1 5. Mark Higgs 1984-87 532 2,892 5.4 2 6. George Adams 1981-84 638 2,648 4.2 2 7. Derrick Locke 2007-10 518 2,618 5.1 2 8. S. "Boom" Williams 2014-16 366 2,511 6.9 1 9. Artose Pinner 1999-2002 438 2,105 4.8 1 10. Marc Logan 1983-86 389 1,769 4.5 1 11. Derrick Ramsey 1975-77 446 1,764 3.9 2 12. Anthony White 1996-99 364 1,758 4.8 1 13. Jojo Kemp 2013-16 338 1,709 5.1 1 14. Rodger Bird 1963-65 397 1,699 4.2 2 15. Derek Homer 1997-2000 353 1,689 4.8 1 16. Ivy Joe Hunter 1985-88 361 1,687 4.7 1 17. Bill Leskovar 1949-51 324 1,664 5.1 9 18. Steve Campassi 1972-75 370 1,609 4.3 8 19. Raymond Sanders 2010-13 340 1,542 4.5 1 20. Al Baker 1986-90 378 1,534 4.1 1 21. Mike Fanuzzi 1971-74 344 1,484 4.3 1 22. Bobby Cravens 1956-58 323 1,448 4.5 6 23. Tony Dixon 2004, 2006-08 345 1,388 4.0 1 24. Alfred Rawls 1988-89 286 1,370 4.8 1 25. Randy Brooks 1976-80 358 1,314 3.7 6 26. Randall Cobb 2008-10 228 1,313 5.8 2 27. Don Phelps 1946-49 295 1,297 4.4 1 28. Chris Hill 1975-78 260 1,264 4.9 4 29. Rod Stewart 1975-78 260 1,264 4.9 4 20. CAREER RUSHING ATTEMPTS # Player Years Yards Att **Player Years Yards Att **Player Years Yards Att **CAREER RUSHING ATTEMPTS # Player Years Yards Att **CAREER RUSHING ATTEMPTS # Play				80	1,026	12.0	3
1. Sonny Collins 1972-75 777 3,835 4.9 2 2. Moe Williams 1993-95 618 3,333 5.4 2 3. Benny Snell Jr. 2016-present 576 3,123 5.4 4 4. Rafael Little 2004-07 580 2,996 5.2 1 5. Mark Higgs 1984-87 532 2,892 5.4 2 6. George Adams 1981-84 638 2,648 4.2 2 7. Derrick Locke 2007-10 518 2,618 5.1 2 8. S. "Boom" Williams 2014-16 366 2,511 6.9 1 9. Artose Pinner 1999-2002 438 2,105 4.8 1 10. Marc Logan 1983-86 389 1,769 4.5 1 11. Derrick Ramsey 1975-77 446 1,764 3.9 2 12. Anthony White 1996-99 364 1,758 4.8 1 13. Jojo Kemp 2013-16 338 1,709 5.1 1 14. Rodger Bird 1963-65 397 1,699 4.2 2 15. Derek Homer 1997-2000 353 1,689 4.8 1 16. Ivy Joe Hunter 1985-88 361 1,687 4.7 1 17. Bill Leskovar 1949-51 324 1,664 5.1 9 18. Steve Campassi 1972-75 370 1,609 4.3 8 19. Raymond Sanders 2010-13 340 1,542 4.5 1 20. Al Baker 1986-90 378 1,534 4.1 1 21. Mike Fanuzzi 1971-74 344 1,484 4.3 1 22. Bobby Cravens 1956-58 323 1,448 4.5 6 23. Tony Dixon 2004, 2006-08 345 1,388 4.0 1 24. Alfred Rawls 1988-89 286 1,370 4.8 1 25. Randy Brooks 1976-80 358 1,314 3.7 6 26. Randall Cobb 2008-10 228 1,313 5.8 2 27. Don Phelps 1946-49 295 1,297 4.4 1 29. Rod Stewart 1975-78 268 1,250 4.7 9 30. Doug Kotar 1971-73 293 1,167 3.9 5 31. Damon Hood 1991-94 281 1,144 4.1 9 **CAREER RUSHING ATTEMPTS** # Player Years Yards Att 1. Sonny Collins 1972-75 3,333 618 4. Rafael Little 2004-07 2,996 580 5. Benny Snell Jr. 2016-present 3,123 576				Att	Yards	Avg.	TD
2. Moe Williams 1993-95 618 3,333 5.4 2 3. Benny Snell Jr. 2016-present 576 3,123 5.4 4 4. Rafael Little 2004-07 580 2,996 5.2 1 5. Mark Higgs 1984-87 532 2,892 5.4 2 6. George Adams 1981-84 638 2,648 4.2 2 7. Derrick Locke 2007-10 518 2,618 5.1 2 8. S. "Boom" Williams 2014-16 366 2,511 6.9 1 9. Artose Pinner 1999-2002 438 2,105 4.8 1 10. Marc Logan 1983-86 389 1,769 4.5 1 11. Derrick Ramsey 1975-77 446 1,764 3.9 2 12. Anthony White 1996-99 364 1,758 4.8 1 13. Jojo Kemp 2013-16 338 1,709 5.1 1 14. Rodger Bird 1963-65 397 1,699 4.2 2 15. Derek Homer 1997-2000 353 1,689 4.8 1 16. Ivy Joe Hunter 1985-88 361 1,687 4.7 1 17. Bill Leskovar 1949-51 324 1,664 5.1 9 18. Steve Campassi 1972-75 370 1,609 4.3 8 19. Raymond Sanders 2010-13 340 1,542 4.5 1 20. Al Baker 1986-90 378 1,534 4.1 1 21. Mike Fanuzzi 1971-74 344 1,484 4.3 1 22. Bobby Cravens 1956-58 323 1,448 4.5 6 23. Tony Dixon 2004, 2006-08 345 1,388 4.0 1 24. Alfred Rawls 1988-89 286 1,370 4.8 1 25. Randy Brooks 1976-80 358 1,314 3.7 6 26. Randall Cobb 2008-10 228 1,313 5.8 2 27. Don Phelps 1946-49 295 1,297 4.4 1 29. Rod Stewart 1975-78 268 1,250 4.7 9 30. Doug Kotar 1971-73 293 1,167 3.9 5 31. Damon Hood 1991-94 281 1,144 4.1 9 CAREER RUSHING ATTEMPTS # Player Years Yards Att 1. Sonny Collins 1972-75 3,333 618 4. Rafael Little 2004-07 2,996 580 5. Benny Snell Jr. 2016-present 3,123 576							26
3. Benny Snell Jr. 2016-present 4. Rafael Little 2004-07 580 2,996 5.2 1 5.4 4. Rafael Little 2004-07 580 2,996 5.2 1 5.5 Mark Higgs 1984-87 532 2,892 5.4 2 6.6 George Adams 1981-84 638 2,648 4.2 2 6.7 Derrick Locke 2007-10 518 2,618 5.1 2 8. S. "Boom" Williams 2014-16 366 2,511 6.9 1 9. Artose Pinner 1999-2002 438 2,105 4.8 1 10. Marc Logan 1983-86 389 1,769 4.5 1 11. Derrick Ramsey 1975-77 446 1,764 3.9 2 1 1.2 Anthony White 1996-99 364 1,758 4.8 1 1 3. Jojo Kemp 2013-16 338 1,709 5.1 1 1 1.4 Rodger Bird 1963-65 397 1,699 4.2 2 1 1 1.4 Rodger Bird 1963-65 397 1,699 4.2 2 1 1 1.5 Derek Homer 1997-2000 353 1,689 4.8 1 1 1 1 1 1 1 1 1 1 1 1 1 1 1 1 1 1 1		•			•		26
4. Rafael Little 2004-07 580 2,996 5.2 1 5. Mark Higgs 1984-87 532 2,892 5.4 2 6. George Adams 1981-84 638 2,648 4.2 2 7. Derrick Locke 2007-10 518 2,618 5.1 2 8. S. "Boom" Williams 2014-16 366 2,511 6.9 1 9. Artose Pinner 1999-2002 438 2,105 4.8 1 10. Marc Logan 1983-86 389 1,769 4.5 1 11. Derrick Ramsey 1975-77 446 1,764 3.9 2 12. Anthony White 1996-99 364 1,758 4.8 1 13. Jojo Kemp 2013-16 338 1,709 5.1 1 14. Rodger Bird 1963-65 397 1,699 4.2 2 15. Derek Homer 1997-2000 353 1,689 4.8 1 16. Ivy Joe Hunter 1985-88 361 1,687 4.7 1 17. Bill Leskovar 1949-51 324 1,664 5.1 9 18. Steve Campassi 1972-75 370 1,609 4.3 8 19. Raymond Sanders 2010-13 340 1,542 4.5 1 20. Al Baker 1986-90 378 1,534 4.1 1 21. Mike Fanuzzi 1971-74 344 1,484 4.3 1 22. Bobby Cravens 1956-58 323 1,448 4.5 6 23. Tony Dixon 2004, 2006-08 345 1,388 4.0 1 24. Alfred Rawls 1988-89 286 1,370 4.8 1 25. Randy Brooks 1976-80 358 1,314 3.7 6 26. Randall Cobb 2008-10 228 1,313 5.8 2 27. Don Phelps 1946-49 295 1,297 4.4 1 29. Rod Stewart 1975-78 260 1,264 4.9 4 29. Rod Stewart 1975-78 268 1,250 4.7 9 30. Doug Kotar 1971-73 293 1,167 3.9 5 31. Damon Hood 1991-94 281 1,144 4.1 9 **CAREER RUSHING ATTEMPTS** # Player Years Yards Att 1. Sonny Collins 1972-75 3,333 618 4. Rafael Little 2004-07 2,996 580 5. Benny Snell Jr. 2016-present 3,123 576							40
5. Mark Higgs 1984-87 532 2,892 5.4 2 6. George Adams 1981-84 638 2,648 4.2 2 7. Derrick Locke 2007-10 518 2,618 5.1 2 8. S. "Boom" Williams 2014-16 366 2,511 6.9 1 9. Artose Pinner 1999-2002 438 2,105 4.8 1 10. Marc Logan 1983-86 389 1,769 4.5 1 11. Derrick Ramsey 1975-77 446 1,764 3.9 2 12. Anthony White 1996-99 364 1,758 4.8 1 13. Jojo Kemp 2013-16 338 1,709 5.1 1 14. Rodger Bird 1963-65 397 1,699 4.2 2 15. Derek Homer 1997-2000 353 1,689 4.8 1 16. Ivy Joe Hunter 1985-88 361 1,687 4.7 1 17. Bill Leskovar 1949-51 324 1,664 5.1 9 18. Steve Campassi 1972-75 370 1,609 4.3 8 19. Raymond Sanders 2010-13 340 1,542 4.5 1 20. Al Baker 1986-90 378 1,534 4.1 1 21. Mike Fanuzzi 1971-74 344 1,484 4.3 1 22. Bobby Cravens 1956-58 323 1,448 4.5 6 23. Tony Dixon 2004, 2006-08 345 1,388 4.0 1 24. Alfred Rawls 1988-89 286 1,370 4.8 1 25. Randy Brooks 1976-80 358 1,314 3.7 6 26. Randall Cobb 2008-10 228 1,313 5.8 2 27. Don Phelps 1946-49 295 1,297 4.4 1 29. Rod Stewart 1975-78 268 1,250 4.7 9 30. Doug Kotar 1971-73 293 1,167 3.9 5 31. Damon Hood 1991-94 281 1,144 4.1 9 **CAREER RUSHING ATTEMPTS** # Player Years Yards Att 1. Sonny Collins 1972-75 3,835 777 2. George Adams 1981-84 2,648 638 3.333 618 4.8 Rafael Little 2004-07 2,996 580 580 580 580 580 580 580 580 580 580		•	•		-		16
6. George Adams 1981-84 638 2,648 4.2 2 7. Derrick Locke 2007-10 518 2,618 5.1 2 8. S. "Boom" Williams 2014-16 366 2,511 6.9 1 9. Artose Pinner 1999-2002 438 2,105 4.8 1 10. Marc Logan 1983-86 389 1,769 4.5 1 11. Derrick Ramsey 1975-77 446 1,764 3.9 2 12. Anthony White 1996-99 364 1,758 4.8 1 13. Jojo Kemp 2013-16 338 1,709 5.1 1 14. Rodger Bird 1963-65 397 1,699 4.2 2 15. Derek Homer 1997-2000 353 1,689 4.8 1 16. Ivy Joe Hunter 1985-88 361 1,687 4.7 1 17. Bill Leskovar 1949-51 324 1,664 5.1 9 18. Steve Campassi 1972-75 370 1,609 4.3 8 19. Raymond Sanders 2010-13 340 1,542 4.5 1 20. Al Baker 1986-90 378 1,534 4.1 1 21. Mike Fanuzzi 1971-74 344 1,484 4.3 1 22. Bobby Cravens 1956-58 323 1,448 4.5 6 23. Tony Dixon 2004, 2006-08 345 1,388 4.0 1 24. Alfred Rawls 1988-89 286 1,370 4.8 1 25. Randy Brooks 1976-80 358 1,314 3.7 6 26. Randall Cobb 2008-10 228 1,313 5.8 2 27. Don Phelps 1946-49 295 1,297 4.4 1 28. Chris Hill 1975-78 260 1,264 4.9 4 29. Rod Stewart 1975-78 266 1,264 4.9 4 29. Rod Stewart 1975-78 268 1,250 4.7 9 30. Doug Kotar 1971-73 293 1,167 3.9 5 31. Damon Hood 1991-94 281 1,144 4.1 9 CAREER RUSHING ATTEMPTS # Player Years Yards Att 1. Sonny Collins 1972-75 3,835 777 2. George Adams 1981-84 2,648 638 3,333 618 4. Rafael Little 2004-07 2,996 580 5. Benny Snell Jr. 2016-present 3,123 576							25
7. Derrick Locke 2007-10 518 2,618 5.1 2 8. S. "Boom" Williams 2014-16 366 2,511 6.9 1 9. Artose Pinner 1999-2002 438 2,105 4.8 1 10. Marc Logan 1983-86 389 1,769 4.5 1 11. Derrick Ramsey 1975-77 446 1,764 3.9 2 12. Anthony White 1996-99 364 1,758 4.8 1 13. Jojo Kemp 2013-16 338 1,709 5.1 1 14. Rodger Bird 1963-65 397 1,699 4.2 2 15. Derek Homer 1997-2000 353 1,689 4.8 1 16. Ivy Joe Hunter 1985-88 361 1,687 4.7 1 17. Bill Leskovar 1949-51 324 1,664 5.1 9 18. Steve Campassi 1972-75 370 1,609 4.3 8 19. Raymond Sanders 2010-13 340 1,542 4.5 1 20. Al Baker 1986-90 378 1,534 4.1 1 21. Mike Fanuzzi 1971-74 344 1,484 4.3 1 22. Bobby Cravens 1956-58 323 1,448 4.5 6 23. Tony Dixon 2004, 2006-08 345 1,388 4.0 1 24. Alfred Rawls 1988-89 286 1,370 4.8 1 25. Randy Brooks 1976-80 358 1,314 3.7 6 26. Randall Cobb 2008-10 228 1,313 5.8 2 27. Don Phelps 1946-49 295 1,297 4.4 1 28. Chris Hill 1975-78 260 1,264 4.9 4 29. Rod Stewart 1975-78 268 1,250 4.7 9 30. Doug Kotar 1971-73 293 1,167 3.9 5 31. Damon Hood 1991-94 281 1,144 4.1 9 CAREER RUSHING ATTEMPTS # Player Years Yards Att 1. Sonny Collins 1972-75 3,835 777 2. George Adams 1981-84 2,648 638 3,313 618 4. Rafael Little 2004-07 2,996 580 5. Benny Snell Jr. 2016-present 3,123 576							25
8. S. "Boom" Williams 2014-16 366 2,511 6.9 1 9. Artose Pinner 1999-2002 438 2,105 4.8 1 10. Marc Logan 1983-86 389 1,769 4.5 1 11. Derrick Ramsey 1975-77 446 1,764 3.9 2 12. Anthony White 1996-99 364 1,758 4.8 1 13. Jojo Kemp 2013-16 338 1,709 5.1 1 14. Rodger Bird 1963-65 397 1,699 4.2 2 15. Derek Homer 1997-2000 353 1,689 4.8 1 16. Ivy Joe Hunter 1985-88 361 1,687 4.7 1 17. Bill Leskovar 1949-51 324 1,664 5.1 9 18. Steve Campassi 1972-75 370 1,609 4.3 8 19. Raymond Sanders 2010-13 340 1,542 4.5 1 20. Al Baker 1986-90 378 1,534 4.1 1 21. Mike Fanuzzi 1971-74 344 1,484 4.3 1 22. Bobby Cravens 1956-58 323 1,448 4.5 6 23. Tony Dixon 2004, 2006-08 345 1,388 4.0 1 24. Alfred Rawls 1988-89 286 1,370 4.8 1 25. Randy Brooks 1976-80 358 1,314 3.7 6 26. Randall Cobb 2008-10 228 1,313 5.8 2 27. Don Phelps 1946-49 295 1,297 4.4 1 28. Chris Hill 1975-78 260 1,264 4.9 4 29. Rod Stewart 1975-78 268 1,250 4.7 9 30. Doug Kotar 1971-73 293 1,167 3.9 5 31. Damon Hood 1991-94 281 1,144 4.1 9 CAREER RUSHING ATTEMPTS # Player Years Yards Att 1. Sonny Collins 1972-75 3,835 777 2. George Adams 1981-84 2,648 638 3,333 618 4. Rafael Little 2004-07 2,996 580 5. Benny Snell Jr. 2016-present 3,123 576							22
9. Artose Pinner 1999-2002 438 2,105 4.8 1 10. Marc Logan 1983-86 389 1,769 4.5 1 11. Derrick Ramsey 1975-77 446 1,764 3.9 2 12. Anthony White 1996-99 364 1,758 4.8 1 13. Jojo Kemp 2013-16 338 1,709 5.1 1 14. Rodger Bird 1963-65 397 1,699 4.2 2 15. Derek Homer 1997-2000 353 1,689 4.8 1 16. Ivy Joe Hunter 1985-88 361 1,687 4.7 1 17. Bill Leskovar 1949-51 324 1,664 5.1 9 18. Steve Campassi 1972-75 370 1,609 4.3 1 19. Raymond Sanders 2010-13 340 1,542 4.5 1 20. Al Baker 1986-90 378 1,534 4.1 1 21. Mike Fanuzzi 1971-74 344 1,484 4.3 1 22. Bobby Cravens 1956-58 323 1,448 4.5 6 23. Tony Dixon 2004, 2006-08 345 1,388 4.0 1 24. Alfred Rawls 1988-89 286 1,370 4.8 1 25. Randy Brooks 1976-80 358 1,314 3.7 6 26. Randall Cobb 2008-10 228 1,313 5.8 2 27. Don Phelps 1946-49 295 1,297 4.4 1 28. Chris Hill 1975-78 268 1,250 4.7 9 30. Doug Kotar 1971-73 293 1,167 3.9 5 31. Damon Hood 1991-94 281 1,144 4.1 9 CAREER RUSHING ATTEMPTS # Player Years Yards Att 1. Sonny Collins 1972-75 3,835 777 2. George Adams 1981-84 2,648 638 3,333 618 4.8 Rafael Little 2004-07 2,996 580 5. Benny Snell Jr. 2016-present 3,123 576							
10. Marc Logan 1983-86 389 1,769 4.5 1 11. Derrick Ramsey 1975-77 446 1,764 3.9 2 12. Anthony White 1996-99 364 1,758 4.8 1 13. Jojo Kemp 2013-16 338 1,709 5.1 1 14. Rodger Bird 1963-65 397 1,699 4.2 2 15. Derek Homer 1997-2000 353 1,689 4.8 1 16. Ivy Joe Hunter 1985-88 361 1,687 4.7 1 17. Bill Leskovar 1949-51 324 1,664 5.1 9 18. Steve Campassi 1972-75 370 1,609 4.3 8 19. Raymond Sanders 2010-13 340 1,542 4.5 1 20. Al Baker 1986-90 378 1,534 4.1 1 21. Mike Fanuzzi 1971-74 344 1,484 4.3 1 22. Bobby Cravens 1956-58 323 1,448 4.5 6 23. Tony Dixon 2004, 2006-08 345 1,388 4.0 1 24. Alfred Rawls 1988-89 286 1,370 4.8 1 25. Randy Brooks 1976-80 358 1,314 3.7 6 26. Randall Cobb 2008-10 228 1,313 5.8 2 27. Don Phelps 1946-49 295 1,297 4.4 1 28. Chris Hill 1975-78 260 1,264 4.9 4 29. Rod Stewart 1975-78 268 1,250 4.7 9 30. Doug Kotar 1971-73 293 1,167 3.9 5 31. Damon Hood 1991-94 281 1,144 4.1 9 CAREER RUSHING ATTEMPTS # Player Years Yards Att 1. Sonny Collins 1972-75 3,835 777 2. George Adams 1981-84 2,648 638 3. Moe Williams 1993-95 3,333 618 4. Rafael Little 2004-07 2,996 580 5. Benny Snell Jr. 2016-present 3,123 576							18
11. Derrick Ramsey 1975-77							17
12. Anthony White 1996-99 364 1,758 4.8 1 13. Jojo Kemp 2013-16 338 1,709 5.1 1 14. Rodger Bird 1963-65 397 1,699 4.2 2 15. Derek Homer 1997-2000 353 1,689 4.8 1 16. Ivy Joe Hunter 1985-88 361 1,687 4.7 1 17. Bill Leskovar 1949-51 324 1,664 5.1 9 18. Steve Campassi 1972-75 370 1,609 4.3 8 19. Raymond Sanders 2010-13 340 1,542 4.5 1 20. Al Baker 1986-90 378 1,534 4.1 1 21. Mike Fanuzzi 1971-74 344 1,484 4.3 1 22. Bobby Cravens 1956-58 323 1,448 4.5 6 23. Tony Dixon 2004, 2006-08 345 1,388 4.0 1 24. Alfred Rawls 1988-89 286 1,370 4.8 1 25. Randy Brooks 1976-80 358 1,314 3.7 6 26. Randall Cobb 2008-10 228 1,313 5.8 2 27. Don Phelps 1946-49 295 1,297 4.4 1 28. Chris Hill 1975-78 260 1,264 4.9 4 29. Rod Stewart 1975-78 268 1,250 4.7 9 30. Doug Kotar 1971-73 293 1,167 3.9 5 31. Damon Hood 1991-94 281 1,144 4.1 9 CAREER RUSHING ATTEMPTS # Player Years Yards Att 1. Sonny Collins 1972-75 3,835 777 2. George Adams 1981-84 2,648 638 3. Moe Williams 1993-95 3,333 618 4. Rafael Little 2004-07 2,996 580 5. Benny Snell Jr. 2016-present 3,123 576		•			•		11
13. Jojo Kemp 2013-16 338 1,709 5.1 1 14. Rodger Bird 1963-65 397 1,699 4.2 2 15. Derek Homer 1997-2000 353 1,689 4.8 1 16. Ivy Joe Hunter 1985-88 361 1,687 4.7 1 17. Bill Leskovar 1949-51 324 1,664 5.1 9 18. Steve Campassi 1972-75 370 1,609 4.3 8 19. Raymond Sanders 2010-13 340 1,542 4.5 1 20. Al Baker 1986-90 378 1,534 4.1 1 21. Mike Fanuzzi 1971-74 344 1,484 4.3 1 22. Bobby Cravens 1956-58 323 1,448 4.5 6 23. Tony Dixon 2004, 2006-08 345 1,388 4.0 1 24. Alfred Rawls 1988-89 286 1,370 4.8 1 25. Randy Brooks 1976-80 358 1,314 3.7 6 26. Randall Cobb 2008-10 228 1,313 5.8 2 27. Don Phelps 1946-49 295 1,297 4.4 1 28. Chris Hill 1975-78 260 1,264 4.9 4 29. Rod Stewart 1975-78 266 1,264 4.9 4 29. Rod Stewart 1975-78 268 1,250 4.7 9 30. Doug Kotar 1971-73 293 1,167 3.9 5 31. Damon Hood 1991-94 281 1,144 4.1 9 CAREER RUSHING ATTEMPTS # Player Years Yards Att 1. Sonny Collins 1972-75 3,835 777 2. George Adams 1981-84 2,648 638 3,333 618 4. Rafael Little 2004-07 2,996 580 5. Benny Snell Jr. 2016-present 3,123 576	11.		1975-77	446	1,764	3.9	25
14. Rodger Bird 1963-65 397 1,699 4.2 2 15. Derek Homer 1997-2000 353 1,689 4.8 1 16. Ivy Joe Hunter 1985-88 361 1,687 4.7 1 17. Bill Leskovar 1949-51 324 1,664 5.1 9 18. Steve Campassi 1972-75 370 1,609 4.3 8 19. Raymond Sanders 2010-13 340 1,542 4.5 1 20. Al Baker 1986-90 378 1,534 4.1 1 21. Mike Fanuzzi 1971-74 344 1,484 4.3 1 22. Bobby Cravens 1956-58 323 1,448 4.5 6 23. Tony Dixon 2004, 2006-08 345 1,388 4.0 1 24. Alfred Rawls 1988-89 286 1,370 4.8 1 25. Randy Brooks 1976-80 358 1,314 3.7 6 26. Randall Cobb 2008-10 228 1,313 5.8 2 27. Don Phelps 1946-49 295 1,297 4.4 1 28. Chris Hill 1975-78 266 1,264 4.9 4 29. Rod Stewart 1975-78 268 1,250 4.7 9 30. Doug Kotar 1971-73 293 1,167 3.9 5 31. Damon Hood 1991-94 281 1,144 4.1 9 CAREER RUSHING ATTEMPTS # Player Years Yards Att 1. Sonny Collins 1972-75 3,835 777 2. George Adams 1981-84 2,648 638 3.333 618 4. Rafael Little 2004-07 2,996 580 580 58enny Snell Jr. 2016-present 3,123 576	12.	Anthony White	1996-99	364	1,758	4.8	11
15. Derek Homer 1997-2000 353 1,689 4.8 1 16. Ivy Joe Hunter 1985-88 361 1,687 4.7 1 17. Bill Leskovar 1949-51 324 1,664 5.1 9 18. Steve Campassi 1972-75 370 1,609 4.3 19. Raymond Sanders 2010-13 340 1,542 4.5 1 20. Al Baker 1986-90 378 1,534 4.1 1 21. Mike Fanuzzi 1971-74 344 1,484 4.3 1 22. Bobby Cravens 1956-58 323 1,448 4.5 6 23. Tony Dixon 2004, 2006-08 345 1,388 4.0 1 24. Alfred Rawls 1988-89 286 1,370 4.8 1 25. Randy Brooks 1976-80 358 1,314 3.7 6 26. Randall Cobb 2008-10 228 1,313 5.8 2 27. Don Phelps 1946-49 295 1,297 4.4 1 28. Chris Hill 1975-78 266 1,264 4.9 4 29. Rod Stewart 1975-78 268 1,250 4.7 9 30. Doug Kotar 1971-73 293 1,167 3.9 5 31. Damon Hood 1991-94 281 1,144 4.1 9 CAREER RUSHING ATTEMPTS # Player Years Yards Att 1. Sonny Collins 1972-75 3,835 777 2. George Adams 1981-84 2,648 638 3,333 618 4. Rafael Little 2004-07 2,996 580 580 58e 1995 Sin 2016 19 19 19 19 19 19 19 19 19 19 19 19 19	13.	Jojo Kemp	2013-16	338	1,709	5.1	19
15. Derek Homer 1997-2000 353 1,689 4.8 1 16. Ivy Joe Hunter 1985-88 361 1,687 4.7 1 17. Bill Leskovar 1949-51 324 1,664 5.1 9 18. Steve Campassi 1972-75 370 1,609 4.3 19. Raymond Sanders 2010-13 340 1,542 4.5 1 20. Al Baker 1986-90 378 1,534 4.1 1 21. Mike Fanuzzi 1971-74 344 1,484 4.3 1 22. Bobby Cravens 1956-58 323 1,448 4.5 6 23. Tony Dixon 2004, 2006-08 345 1,388 4.0 1 24. Alfred Rawls 1988-89 286 1,370 4.8 1 25. Randy Brooks 1976-80 358 1,314 3.7 6 26. Randall Cobb 2008-10 228 1,313 5.8 2 27. Don Phelps 1946-49 295 1,297 4.4 1 28. Chris Hill 1975-78 266 1,264 4.9 4 29. Rod Stewart 1975-78 268 1,250 4.7 9 30. Doug Kotar 1971-73 293 1,167 3.9 5 31. Damon Hood 1991-94 281 1,144 4.1 9 CAREER RUSHING ATTEMPTS # Player Years Yards Att 1. Sonny Collins 1972-75 3,835 777 2. George Adams 1981-84 2,648 638 3,333 618 4. Rafael Little 2004-07 2,996 580 580 58e 1995 Sin 2016 19 19 19 19 19 19 19 19 19 19 19 19 19	14.	Rodger Bird	1963-65	397	1,699	4.2	21
16. Ivy Joe Hunter 1985-88 361 1,687 4.7 1 17. Bill Leskovar 1949-51 324 1,664 5.1 9 18. Steve Campassi 1972-75 370 1,609 4.3 8 19. Raymond Sanders 2010-13 340 1,542 4.5 1 20. Al Baker 1986-90 378 1,534 4.1 1 21. Mike Fanuzzi 1971-74 344 1,484 4.3 1 22. Bobby Cravens 1956-58 323 1,448 4.5 6 23. Tony Dixon 2004, 2006-08 345 1,388 4.0 1 24. Alfred Rawls 1988-89 286 1,370 4.8 1 25. Randy Brooks 1976-80 358 1,314 3.7 6 26. Randall Cobb 2008-10 228 1,313 5.8 2 27. Don Phelps 1946-49 295 1,297 4.4 1 28. Chris Hill 1975-78 260 1,264 4.9 4 29. Rod Stewart 1975-78 268 1,250 4.7 9 30. Doug Kotar 1971-73 293 1,167 3.9 5 31. Damon Hood 1991-94 281 1,144 4.1 9 **CAREER RUSHING ATTEMPTS** # Player Years Yards Att 1. Sonny Collins 1972-75 3,835 777 2. George Adams 1981-84 2,648 638 3. Moe Williams 1993-95 3,333 618 4. Rafael Little 2004-07 2,996 580 5. Benny Snell Jr. 2016-present 3,123 576	15.					4.8	11
17. Bill Leskovar 1949-51 324 1,664 5.1 9 18. Steve Campassi 1972-75 370 1,609 4.3 8 19. Raymond Sanders 2010-13 340 1,542 4.5 1 20. Al Baker 1986-90 378 1,534 4.1 1 21. Mike Fanuzzi 1971-74 344 1,484 4.3 6 22. Bobby Cravens 1956-58 323 1,448 4.5 6 23. Tony Dixon 2004, 2006-08 345 1,388 4.0 1 24. Alfred Rawls 1988-89 286 1,370 4.8 1 25. Randy Brooks 1976-80 358 1,314 3.7 6 26. Randall Cobb 2008-10 228 1,313 5.8 2 27. Don Phelps 1946-49 295 1,297 4.4 1 28. Chris Hill 1975-78 260 1,264 4.9 4 29. Rod Stewart 1975-78 268 1,250 4.7 9 CAREER RUSHING ATTEMPTS # Player Years Yards Att 1. Sonny Collins 1972-75 3,835 777 2. George Adams <t< td=""><td></td><td></td><td></td><td></td><td>,</td><td></td><td>19</td></t<>					,		19
18. Steve Campassi 1972-75 370 1,609 4.3 8 19. Raymond Sanders 2010-13 340 1,542 4.5 1 20. Al Baker 1986-90 378 1,534 4.1 1 21. Mike Fanuzzi 1971-74 344 1,484 4.3 1 22. Bobby Cravens 1956-58 323 1,448 4.5 6 23. Tony Dixon 2004, 2006-08 345 1,388 4.0 1 24. Alfred Rawls 1988-89 286 1,370 4.8 1 25. Randy Brooks 1976-80 358 1,314 3.7 6 26. Randall Cobb 2008-10 228 1,313 5.8 2 27. Don Phelps 1946-49 295 1,297 4.4 1 28. Chris Hill 1975-78 260 1,264 4.9 4 29. Rod Stewart 1975-78 268 1,250 4.7 9 30. Doug Kotar 1971-73 293 1,167 3.9 5 31. Damon Hood 1991-94 281		,					
19. Raymond Sanders 2010-13 340 1,542 4.5 1 20. Al Baker 1986-90 378 1,534 4.1 1 21. Mike Fanuzzi 1971-74 344 1,484 4.3 1 22. Bobby Cravens 1956-58 323 1,448 4.5 6 23. Tony Dixon 2004, 2006-08 345 1,388 4.0 1 24. Alfred Rawls 1988-89 286 1,370 4.8 1 25. Randy Brooks 1976-80 358 1,314 3.7 6 26. Randall Cobb 2008-10 228 1,313 5.8 2 27. Don Phelps 1946-49 295 1,297 4.4 1 28. Chris Hill 1975-78 260 1,264 4.9 4 29. Rod Stewart 1975-78 268 1,250 4.7 9 30. Doug Kotar 1971-73 293 1,167 3.9 5 31. Damon Hood 1991-94 281 1,144 4.1 9 CAREER RUSHING ATTEMPTS # Player Years Yards Att 1. Sonny Collins 1972-75 3,835 777 2. George Adams 1981-84 2,648 638 3. Moe Williams 1993-95 3,333 618 4. Rafael Little 2004-07 2,996 580 5. Benny Snell Jr. 2016-present 3,123 576							
20. Al Baker 1986-90 378 1,534 4.1 1 21. Mike Fanuzzi 1971-74 344 1,484 4.3 1 22. Bobby Cravens 1956-58 323 1,448 4.5 6 23. Tony Dixon 2004, 2006-08 345 1,388 4.0 1 24. Alfred Rawls 1988-89 286 1,370 4.8 1 25. Randy Brooks 1976-80 358 1,314 3.7 6 26. Randall Cobb 2008-10 228 1,313 5.8 2 27. Don Phelps 1946-49 295 1,297 4.4 1 28. Chris Hill 1975-78 260 1,264 4.9 4 29. Rod Stewart 1975-78 268 1,250 4.7 9 30. Doug Kotar 1971-73 293 1,167 3.9 5 31. Damon Hood 1991-94 281 1,144 4.1 9 CAREER RUSHING ATTEMPTS # Player Years Yards Att 1. Sonny Collins 1972-75 3,835 777 2. George Adams 1981-84 2,648 638 3. Moe Williams 1993-95 3,333 618 4. Rafael Little 2004-07 2,996 580 561 576					•		
21. Mike Fanuzzi 1971-74 344 1,484 4.3 1 22. Bobby Cravens 1956-58 323 1,448 4.5 6 23. Tony Dixon 2004, 2006-08 345 1,388 4.0 1 24. Alfred Rawls 1988-89 286 1,370 4.8 1 25. Randy Brooks 1976-80 358 1,314 3.7 6 26. Randall Cobb 2008-10 228 1,313 5.8 2 27. Don Phelps 1946-49 295 1,297 4.4 1 28. Chris Hill 1975-78 260 1,264 4.9 4 29. Rod Stewart 1975-78 268 1,250 4.7 9 30. Doug Kotar 1971-73 293 1,167 3.9 5 31. Damon Hood 1991-94 281 1,144 4.1 9 CAREER RUSHING ATTEMPTS # Player Years Yards Att 1. Sonny Collins 1972-75 3,835 777 2. George Adams 1981-84 2,648 638 <td></td> <td></td> <td></td> <td></td> <td></td> <td></td> <td>11</td>							11
22. Bobby Cravens 1956-58 323 1,448 4.5 6 23. Tony Dixon 2004, 2006-08 345 1,388 4.0 1 24. Alfred Rawls 1988-89 286 1,370 4.8 1 25. Randy Brooks 1976-80 358 1,314 3.7 6 26. Randall Cobb 2008-10 228 1,313 5.8 2 27. Don Phelps 1946-49 295 1,297 4.4 1 28. Chris Hill 1975-78 260 1,264 4.9 4 29. Rod Stewart 1975-78 268 1,250 4.7 9 30. Doug Kotar 1971-73 293 1,167 3.9 5 31. Damon Hood 1991-94 281 1,144 4.1 9 CAREER RUSHING ATTEMPTS # Player Years Yards Att 1. Sonny Collins 1972-75 3,835 777 2. George Adams 1981-84 2,648 638 3. Moe Williams 1993-95 3,333 618 4. Rafael Little 2004-07 2,996 580 5. Benny Snell Jr. 2016-present 3,123 576							15
23. Tony Dixon 2004, 2006-08 345 1,388 4.0 1 24. Alfred Rawls 1988-89 286 1,370 4.8 1 25. Randy Brooks 1976-80 358 1,314 3.7 6 26. Randall Cobb 2008-10 228 1,313 5.8 2 27. Don Phelps 1946-49 295 1,297 4.4 1 28. Chris Hill 1975-78 260 1,264 4.9 4 29. Rod Stewart 1975-78 268 1,250 4.7 9 30. Doug Kotar 1971-73 293 1,167 3.9 5 31. Damon Hood 1991-94 281 1,144 4.1 9 CAREER RUSHING ATTEMPTS # Player Years Yards Att					•		16
24. Alfred Rawls 1988-89 286 1,370 4.8 1 25. Randy Brooks 1976-80 358 1,314 3.7 6 26. Randall Cobb 2008-10 228 1,313 5.8 2 27. Don Phelps 1946-49 295 1,297 4.4 1 28. Chris Hill 1975-78 260 1,264 4.9 4 29. Rod Stewart 1975-78 268 1,250 4.7 9 30. Doug Kotar 1971-73 293 1,167 3.9 5 31. Damon Hood 1991-94 281 1,144 4.1 9 CAREER RUSHING ATTEMPTS # Player Years Yards Att 1. Sonny Collins 1972-75 3,835 777 2. George Adams 1981-84 2,648 638 3. Moe Williams 1993-95 3,333 618 4. Rafael Little 2004-07 2,996 580 5. Benny Snell Jr. 2016-present 3,123 576		•			1,448		6
25. Randy Brooks 1976-80 358 1,314 3.7 6 26. Randall Cobb 2008-10 228 1,313 5.8 2 27. Don Phelps 1946-49 295 1,297 4.4 1 28. Chris Hill 1975-78 260 1,264 4.9 4 29. Rod Stewart 1975-78 268 1,250 4.7 9 30. Doug Kotar 1971-73 293 1,167 3.9 5 31. Damon Hood 1991-94 281 1,144 4.1 9 CAREER RUSHING ATTEMPTS # Player Years Yards Att 1. Sonny Collins 1972-75 3,835 777 2. George Adams 1981-84 2,648 638 3. Moe Williams 1993-95 3,333 618 4. Rafael Little 2004-07 2,996 580 5. Benny Snell Jr. 2016-present 3,123 576	23.	Tony Dixon	2004, 2006-08	345	1,388	4.0	16
25. Randy Brooks 1976-80 358 1,314 3.7 6 26. Randall Cobb 2008-10 228 1,313 5.8 2 27. Don Phelps 1946-49 295 1,297 4.4 1 28. Chris Hill 1975-78 260 1,264 4.9 4 29. Rod Stewart 1975-78 268 1,250 4.7 9 30. Doug Kotar 1971-73 293 1,167 3.9 5 31. Damon Hood 1991-94 281 1,144 4.1 9 CAREER RUSHING ATTEMPTS # Player Years Yards Att 1. Sonny Collins 1972-75 3,835 777 2. George Adams 1981-84 2,648 638 3. Moe Williams 1993-95 3,333 618 4. Rafael Little 2004-07 2,996 580 5. Benny Snell Jr. 2016-present 3,123 576		Alfred Rawls	•				16
26. Randall Cobb 2008-10 228 1,313 5.8 2 27. Don Phelps 1946-49 295 1,297 4.4 1 28. Chris Hill 1975-78 260 1,264 4.9 4 29. Rod Stewart 1975-78 268 1,250 4.7 9 30. Doug Kotar 1971-73 293 1,167 3.9 5 31. Damon Hood 1991-94 281 1,144 4.1 9 CAREER RUSHING ATTEMPTS # Player Years Yards Att 1. Sonny Collins 1972-75 3,835 777 2. George Adams 1981-84 2,648 638 3. Moe Williams 1993-95 3,333 618 4. Rafael Little 2004-07 2,996 580 5. Benny Snell Jr. 2016-present 3,123 576							6
27. Don Phelps 1946-49 295 1,297 4.4 1 28. Chris Hill 1975-78 260 1,264 4.9 4 29. Rod Stewart 1975-78 268 1,250 4.7 9 30. Doug Kotar 1971-73 293 1,167 3.9 5 31. Damon Hood 1991-94 281 1,144 4.1 9 CAREER RUSHING ATTEMPTS # Player Years Yards Att 1. Sonny Collins 1972-75 3,835 777 2. George Adams 1981-84 2,648 638 3. Moe Williams 1993-95 3,333 618 4. Rafael Little 2004-07 2,996 580 5. Benny Snell Jr. 2016-present 3,123 576							22
28. Chris Hill 1975-78 260 1,264 4.9 4 29. Rod Stewart 1975-78 268 1,250 4.7 9 30. Doug Kotar 1971-73 293 1,167 3.9 5 31. Damon Hood 1991-94 281 1,144 4.1 9 CAREER RUSHING ATTEMPTS # Player Years Yards Att 1. Sonny Collins 1972-75 3,835 777 2. George Adams 1981-84 2,648 638 3. Moe Williams 1993-95 3,333 618 4. Rafael Little 2004-07 2,996 580 5. Benny Snell Jr. 2016-present 3,123 576							15
29. Rod Stewart 1975-78 268 1,250 4.7 9 30. Doug Kotar 1971-73 293 1,167 3.9 5 31. Damon Hood 1991-94 281 1,144 4.1 9 CAREER RUSHING ATTEMPTS # Player Years Yards Att 1. Sonny Collins 1972-75 3,835 777 2. George Adams 1981-84 2,648 638 3. Moe Williams 1993-95 3,333 618 4. Rafael Little 2004-07 2,996 580 5. Benny Snell Jr. 2016-present 3,123 576							
30. Doug Kotar 1971-73 293 1,167 3.9 5 31. Damon Hood 1991-94 281 1,144 4.1 9 CAREER RUSHING ATTEMPTS # Player Years Yards Att 1. Sonny Collins 1972-75 3,835 777 2. George Adams 1981-84 2,648 638 3. Moe Williams 1993-95 3,333 618 4. Rafael Little 2004-07 2,996 580 5. Benny Snell Jr. 2016-present 3,123 576					•		
31. Damon Hood 1991-94 281 1,144 4.1 9 CAREER RUSHING ATTEMPTS # Player Years Yards Att 1. Sonny Collins 1972-75 3,835 777 2. George Adams 1981-84 2,648 638 3. Moe Williams 1993-95 3,333 618 4. Rafael Little 2004-07 2,996 580 5. Benny Snell Jr. 2016-present 3,123 576							
# Player Years Yards Att 1. Sonny Collins 1972-75 3,835 777 2. George Adams 1981-84 2,648 638 3. Moe Williams 1993-95 3,333 618 4. Rafael Little 2004-07 2,996 580 5. Benny Snell Jr. 2016-present 3,123 576		•					5 9
# Player Years Yards Att 1. Sonny Collins 1972-75 3,835 777 2. George Adams 1981-84 2,648 638 3. Moe Williams 1993-95 3,333 618 4. Rafael Little 2004-07 2,996 580 5. Benny Snell Jr. 2016-present 3,123 576					,	•••	-
1. Sonny Collins 1972-75 3,835 777 2. George Adams 1981-84 2,648 638 3. Moe Williams 1993-95 3,333 618 4. Rafael Little 2004-07 2,996 580 5. Benny Snell Jr. 2016-present 3,123 576	#			Yards	Att		
2. George Adams 1981-84 2,648 638 3. Moe Williams 1993-95 3,333 618 4. Rafael Little 2004-07 2,996 580 5. Benny Snell Jr. 2016-present 3,123 576							
3. Moe Williams 1993-95 3,333 618 4. Rafael Little 2004-07 2,996 580 5. Benny Snell Jr. 2016-present 3,123 576							
4. Rafael Little 2004-07 2,996 580 5. Benny Snell Jr. 2016-present 3,123 576		•					
5. Benny Snell Jr. 2016-present 3,123 576							
·							
o. iviaik niggs 1984-97 2,892 532		•	•				
7. Derrick Locke 2007-10 2,618 518							

RE	CORDS			
CVE	EER TOUCHDOWNS	SCORED		
#	Player	Years	TDs	
1.	Benny Snell Jr.	2016-present	40	
2.	Randall Cobb	2008-10	37	
3.	Craig Yeast	1995-98	32	
3.	Moe Williams	1993-95	27	
٥.	George Adams	1981-84		
	Rodger Bird	1963-65		
	Derrick Locke	2007-10		
		CHDOWNS LEADERS		
#	Player	Years	TDs	
1. 2.	Benny Snell Jr. Sonny Collins	2016-present 1972-1975	40 26	
۷.	Moe Williams	1993-1995	26	
4.	Derrick Ramsey	1975-1977	25	
	George Adams	1981-1984	25	
	Mark Higgs	1984-1987	25	
7.	Derrick Locke	2007-2010	22	
	Randall Cobb	2008-2010	22	
9.	Rodger Bird	1963-1965	21	
10.	Ivy Joe Hunter Jojo Kemp	1985-1988 2013-16	19 19	
12.	Dicky Lyons, Sr.	1966-1968	18	
12.	Boom Williams	2014-16	18	
14.	Artose Pinner	1999-2002	17	
CAR	EER SCORING LEAD			
#	Player	Years	TD/FG PAT	Pts
1. 2.	Austin MacGinnis	2014-17	0/72 143	359
2. 3.	Lones Seiber Joey Worley	2006-09 1984-87	0/49 158 0/57 75	305 246
3. 4.	Benny Snell Jr.	2016-present	40/0 1	240 242
5.	Seth Hanson	1997-98, 2000-01	0/35 127	232
6.	Taylor Begley	2002-05	0/36 118	226
	Randall Cobb	2008-10	37/0 2	226
8.	Craig Yeast	1995-98	32/0 0	192
9.	Craig McIntosh	2009-12	0/31 81	174
10.	Doug Pelfrey	1990-92	0/34 65	167
CAR	EER 100-YARD RU	SHING GAMES		
#	Player	Years	Games	
1.	Sonny Collins	1972-75	18	
2.	Benny Snell Jr.	2016-present	15	
3.	Rafael Little	2004-07	13	
_	Moe Williams	1993-95	13	
5.	"Boom" Williams Artose Pinner	2014-16 1999-2002	11 11	
	חונטשב דווווופו	1333-2002	11	
CAR	REER QB SACKS			
#	Player	Years	Sacks	
1.	Oliver Barnett	1986-89	62	
2.	Alvin "Bud" Dupree	2011-14	23.5	
3.	Josh Allen	2015-present	20.5	
4.	Dennis Johnson	1998-2001	19	
5.	Jeremy Jarmon	2006-08	17.5	
		<i>.</i>		
		LOSS (SINCE 1977)	TE: -	
#	Player	Years	TFLs	
1.	Bud Dupree Vincent Burns	2011-14	37	
		2002-04		
Λ	Marlon McCree	1997-2002 2008-11	32.5	
4. 5.	Danny Trevathan			
э.	Jeremy Jarmon Josh Allen	2006-08	30 30	
7.	Richard Jaffe	2015-present 1976-79	29	
7. 8.	Corey Peters	2006-09	29	
٥.	Dennis Johnson	1998-99, 2001	40	
10.	Dennis Johnson Denzil Ware	2015-17	26.5	
10.	Delizii ware		20.3	

Dewayne Robertson 2000-02



2018 **STATISTICS**

SEC RECORDS

SEC CAREER RUSHING TOUCHDOWNS LEADERS

#	TDs	Player	Years
1.	57	Tim Tebow, Florida	2006-09
2.	49	Herschel Walker, Georgia	1980-82
3.	46	Kevin Faulk, LSU	1995-98
4.	45	Carnell Williams, Auburn	2001-04
5.	44	Dalton Hilliard, LSU	1982-85
		Nick Chubb, Georgia	2014-17
7.	43	Bo Jackson, Auburn	1982-85
8.	42	Anthony Dixon, Mississippi State	2006-09
		Mark Ingram, Alabama	2008-10
		Derrick Henry, Alabam	2013-15
11.	41	Shaun Alexander, Alabama	1996-99
		Darren McFadden, Arkansas	2005-07
		Dak Prescott, Mississippi State	2012-15
14.	40	Benny Snell Jr.	2016-present
	40	Charles Alexander, LSU	1975-78
		Leonard Fournette, LSU	2014-16
17.	38	Marcus Lattimore, South Carolina	2010-12
18.	37	Deuce McAllister, Ole Miss	1997-00
19.	36	Lars Tate, Georgia	1984-87
		Emmitt Smith, Florida	1987-89
		Todd Gurley, Georgia	2012-14
		Alex Collins, Arkansas	2013-15







2018 **DEPTH CHART (10/15)**

OFFENSE

Left Tackle

72 E.J. Price, 6-6, 305, So-TR

70 Darian Kinnard, 6-5, 357, Fr-HS

or 66 Naasir Watkins, 6-5, 318, Fr-RS

Left Guard

71 Logan Stenberg, 6-6, 320, Jr-2L

79 Luke Fortner, 6-6, 293, So-1L

Center

52 Drake Jackson, 6-2, 290, So-1L

77 Mason Wolfe, 6-6, 315, Jr-1L

Right Guard

65 Bunchy Stallings, 6-3, 305, Sr-2L

61 Austin Dotson, 6-6, 322, Fr-RS

Right Tackle

64 George Asafo-Adjei, 6-5, 315, Sr-3L

70 Darian Kinnard, 6-5, 357, Fr-HS

Tight End

37 C.J. Conrad, 6-5, 252, Sr-3L

83 Justin Rigg, 6-6, 257, Jr-2L

80 Brenden Bates, 6-4, 240, Fr-HS

Wide Receiver (X)

11 Tavin Richardson, 6-3, 207, Jr-2L

82 Josh Ali, 6-0, 181, So-1L

13 Zy'Aire Hughes, 6-1, 182, So-1L

Wide Receiver (Y)

33 David Bouvier, 5-9, 168, Sr-Sq

11 Tavin Richardson, 6-3, 207, Jr-2L

Wide Receiver (F)

1 Lynn Bowden Jr., 6-1, 195, So-1L

33 David Bouvier, 5-9, 168, Sr-Sq

Wide Receiver (Z)

2 Dorian Baker, 6-3, 205, Sr-3L

89 Allen Dailey Jr., 6-3, 195, Fr-HS

81 Isaiah Epps, 6-2, 181, So-1L

Quarterback

3 Terry Wilson, 6-3, 205, So-JC

12 Gunnar Hoak, 6-4, 206, So-Sq

8 Danny Clark, 6-2, 232, Fr-RS

Running Back

26 Benny Snell Jr., 5-11, 223, Jr-2L

10 A.J. Rose, 6-1, 208, So-1L

5 Sihiem King, 5-9, 172, Sr-3L

SPECIALISTS

Kicker

95 Miles Butler, 5-9, 165, Sr-1L

12 Chance Poore, 6-2, 210, Fr-HS

Punter

93 Max Duffy, 6-1, 194, So-TR

86 Grant McKinniss, 6-1, 200, Jr-1L

Long Snapper

42 Tristan Yeomans, PS, 6-2, 208, Sr-2L

53 Blake Best, FG, PAT, 6-1, 220, Jr-2L

Punt Return

33 David Bouvier, 5-9, 168, Sr-Sq

Mike Edwards, 6-0, 201, Sr-3L

1 Lynn Bowden Jr., 6-1, 195, So-1L

Kickoff Return

1 Lynn Bowden Jr., 6-1, 195, So-1L

Sihiem King, 5-9, 172, Sr-3L

Holder

42 Tristan Yeomans, PS, 6-2, 208, Sr-2L

Grant McKinniss, 6-1, 200, Jr-1L

DEFENSE

Strongside Linebacker

Jamar "Boogie" Watson, 6-3, 234, So-1L

15 Jordan Wright, 6-5, 236, Fr-RS

Defensive Tackle

99 Adrian Middleton, 6-3, 298, Sr-3L

92 Phil Hoskins, 6-5, 306, Jr-1L

Nose Guard

95 Quinton Bohanna, 6-4, 340, So-1L

98 Tymere Dubose, 6-5, 315, Sr-3L

50 Marquan McCall, 6-3, 368, Fr-HS

Defensive End

90 T.J. Carter, 6-4, 265, Jr-2L

91 Calvin Taylor Jr., 6-9, 300, Jr-1L

59 Kordell Looney, 6-3, 297, So-1L

Defensive End/Outside Linebacker

41 Josh Allen, 6-5, 230, Sr-3L

20 Kengera Daniel, 6-5, 235, Sr-3L

58 Alex King, 6-3, 236, Fr-RS

Middle Linebacker

56 Kash Daniel, 6-1, 242, Jr-2L

22 Chris Oats, 6-3, 228, Fr-HS

Weakside Linebacker

34 Jordan Jones, 6-2, 218, Sr-3L

43 DeAndre Square, 6-1, 208, Fr-HS

or 22 Chris Oats, 6-3, 228, Fr-HS

Nickelback

Mike Edwards, 6-0, 201, Sr-3L

9 Davonte Robinson, 6-2, 200, So-1L

3 Jordan Griffin, 6-0, 194, Jr-2L

Cornerback

8 Derrick Baity, 6-3, 188, Sr-3L

26 Michael Nesbitt, 6-0, 196, Fr-RS

Cornerback

6 Lonnie Johnson, 6-3, 206, Sr-1L

or 21 Chris Westry, 6-4, 197, Sr-3L

Strong Safety

7 Mike Edwards, 6-0, 201, Sr-3L

3 Jordan Griffin, 6-0, 194, Jr-2L

23 Tyrell Ajian, 6-0, 187, Fr-RS

Free Safety

25 Darius West, 6-0, 210, Sr-3L

9 Davonte Robinson, 6-2, 200, So-1L

29 Yusuf Corker, 6-0, 185, Fr-RS

Date	Opponent		Score	Overall	Conference	Time	Attend
Sep 01, 2018	CENTRAL MICHIGAN	W	35-20	1-0	0-0	3:25	49138
* Sep 08, 2018	at #25 Florida	W	27-16	2-0	1-0	3:41	80651
Sep 15, 2018	MURRAY STATE	W	48-10	3-0	1-0	3:11	48217
* Sep 22, 2018	#14 MISSISSIPPI ST.	W	28-7	4-0	2-0	3:09	60037
* Sep 29, 2018	SOUTH CAROLINA	W	24-10	5-0	3-0	3:27	63081
* Oct 06, 2018	at TAMU	Lo	14-20	5-1	3-1	3:28	99829

The Automated ScoreBook Kentucky Overall Team Statistics (as of Oct 07, 2018) All games

Team Statistics	UK	OPP
SCORING	176	83
Points Per Game	29.3	13.8
Points Off Turnovers	37	20
FIRST DOWNS	120	104
Rushing	71	45
Passing	39	48
Penalty	10	11
RUSHING YARDAGE	1341	706
Yards gained rushing	1448	870
Yards lost rushing	107	164
Rushing Attempts	250	197
Average Per Rush	5.4	3.6
Average Per Game	223.5	117.7
TDs Rushing	16	4
PASSING YARDAGE	873	1113
Comp-Att-Int	84-128-5	105-202-7
Average Per Pass	6.8	5.5
Average Per Catch	10.4	10.6
Average Per Game	145.5	185.5
TDs Passing	6	5
TOTAL OFFENSE	2214	1819
Total Plays	378	399
Average Per Play	5.9	4.6
Average Per Game	369.0	303.2
KICK RETURNS: #-Yards	12-222	14-265
PUNT RETURNS: #-Yards	8-51	12-113
INT RETURNS: #-Yards	7-114	5-36
KICK RETURN AVERAGE	18.5	18.9
PUNT RETURN AVERAGE	6.4	9.4
INT RETURN AVERAGE	16.3	7.2
FUMBLES-LOST	11-3	10-3
PENALTIES-Yards	46-430	59-479
Average Per Game	71.7	79.8
PUNTS-Yards	28-1309	33-1482
Average Per Punt	46.8	44.9
Net punt average	42.0	40.3
KICKOFFS-Yards	32-1961	19-1158
Average Per Kick	61.3	60.9
Net kick average	40.5	41.4
TIME OF POSSESSION/Game	30:59	29:01
3RD-DOWN Conversions	30/72	41/96
3rd-Down Pct	42%	43%
4TH-DOWN Conversions	5/6	4/10
4th-Down Pct	83%	40%
SACKS BY-Yards	16-105	10-61
MISC YARDS	0	0
TOUCHDOWNS SCORED	24	10
FIELD GOALS-ATTEMPTS	3-6	5-8
ON-SIDE KICKS	0-0	0-0
RED-ZONE SCORES	(12-16) 75%	(11-15) 73%
RED-ZONE TOUCHDOWNS	(9-16) 56%	(6-15) 40%
PAT-ATTEMPTS	(23-23) 100%	(8-8) 100%
ATTENDANCE	220473	180480
Games/Avg Per Game	4/55118	2/90240
Neutral Site Games	,	0/0

Score by Quarters	1st	2nd	3rd	4th	ОТ	Total
Kentucky	31	52	45	48	0	176
Opponents	6	44	7	20	6	83

The Automated ScoreBook Kentucky Overall Individual Statistics (as of Oct 07, 2018) All games

Rushing	gp-gs	att	gain	loss	net	avg	td	lg			Punt Returns	no.	yds	avg	td	lg
Benny Snell Jr.	6-6	128	720	21	699	5.5	8	52			David Bouvier	8	51	6.4	0	21
Terry Wilson	6-6	66	374	70	304	4.6	3	42			Total	8	51	6.4	0	21
Asim Rose	6-0	36	251	14	237	6.6	4	55			Opponents	12	113	9.4	0	43
Sihiem King	2-0	12	58	0	58	4.8	0	11	29.0							
Chris Rodriguez Jr.	1-0	2	43	0	43	21.5	0	27	43.0		Interceptions	no.	yds		td	lg
Danny Clark	1-0	1	2	0	2	2.0	1	2			Darius West	3	51	17.0	0	19
Team	3-0	5	0	2	-2	-0.4	0	0			Derrick Baity	1	-3		0	0
Total	6	250	1448	107	1341	5.4	16	55	223.5		Jamin Davis	1	18	18.0	0	18
Opponents	6	197	870	164	706	3.6	4	34	117.7		Tyrell Ajian	1	35	35.0	0	35
											Mike Edwards	1	13	13.0	0	13
Passing	gp-gs	eff	ic com	np-att-ii	nt p	ct	yds	td	lg a	vg/g	Total	7	114	16.3	0	35
Terry Wilson	6-6	118.5	54 75	-113-5	66	.4	703	3	54 1	17.2	Opponents	5	36	7.2	0	36
Gunnar Hoak	2-0	180.4	19 8	-14-0	57	.1	127	2	40	63.5						
Benny Snell Jr.	6-6	791.2	20	1-1-0	100	.0	43	1	0	7.2	Kick Returns	no.	yds	avg	td	lg
Total	6	130.5	57 84	-128-5	65	.6	873	6	54 14	45.5	Lynn Bowden Jr.	11	222	20.2	0	42
Opponents	6	99.5	50 10	5-202-	7 52	.0 1	113	5	58 18	85.5	Brenden Bates	1	0	0.0	0	0
											Total	12	222	18.5	0	42
Receiving	gp-gs	no.	yds	avg		lg	avg	/g			Opponents	14	265	18.9	0	30
Lynn Bowden Jr.	6-6	27	273	10.1	2	54	45	.5								
C.J. Conrad	6-5	16	114	7.1	0	23	19				Fumble Returns	no.	yds	avg	td	lg
Dorian Baker	6-6	9	100	11.1	0	23	16				Darius West	1	40	40.0	1	40
Benny Snell Jr.	6-6	8	47	5.9	0	14	7	.8			Davonte Robinson	1	20	20.0	1	20
David Bouvier	6-1	6	112	18.7	2	29	18	.7			Total	2	60	30.0	2	40
Josh Ali	6-0	5	34	6.8	0	14	5	.7			Opponents	1	20	20.0	1	20
Clevan Thomas Jr.	3-0	3	63	21.0	0	40	21	.0								
Allen Dailey Jr.	6-0	2	38	19.0	1	23		.3								
Tavin Richardson	6-6	2	23	11.5	0	18		.8								
Isaiah Epps	6-0	2	19	9.5	0	11	3	.2								
Justin Rigg	6-0	1	5	5.0	0	5	0	.8								
Asim Rose	6-0	1	3	3.0	0	3	0	.5								
ASIIII NOSC	0 0					_	- 1	Λ								
Akeem Hayes	1-0	1	-1	-1.0	0	0	-1	.0								
		1 1	-1 -6	-1.0 -6.0		0	-1 -1									
Akeem Hayes	1-0	-	-6 49		0		-1 49	.0 .0								
Akeem Hayes Terry Wilson	1-0 6-6	1	-6	-6.0	0 1	0	-1	.0 .0								

The Automated ScoreBook Kentucky Overall Individual Statistics (as of Oct 07, 2018) All games

				PAT				
Scoring	td	fg	kick	rush	rcv pass	dxp	saf	pts
Benny Snell Jr.	8	-	-	-		-	-	48
Miles Butler	-	3-6	23-23	-		-	-	32
Asim Rose	4	-	-	-		-	-	24
Terry Wilson	3	-	-	-		-	-	18
David Bouvier	2	-	-	-		-	-	12
Lynn Bowden Jr.	2	-	-	-		-	-	12
Zy'Aire Hughes	1	-	-	-		-	-	6
Allen Dailey Jr.	1	-	-	-		-	-	6
Danny Clark	1	-	-	-		-	-	6
Davonte Robinson	1	-	-	-		-	-	6
Darius West	1	-	-	-		-	-	6
Total	24	3-6	23-23	-		-	-	176
Opponents	10	5-8	8-8	-	- 0-1	-	-	83

Total Offense	g	plays	rush	pass	total	avg/g
Terry Wilson	6	179	304	703	1007	167.8
Benny Snell Jr.	6	129	699	43	742	123.7
Asim Rose	6	36	237	0	237	39.5
Gunnar Hoak	2	14	0	127	127	63.5
Sihiem King	2	12	58	0	58	29.0
Chris Rodriguez Jr.	1	2	43	0	43	43.0
Danny Clark	1	1	2	0	2	2.0
Team	3	5	-2	0	-2	-0.7
Total	6	378	1341	873	2214	369.0
Opponents	6	399	706	1113	1819	303.2

_

Punting	no.	yds	avg	lg	tb	fc	i20	50+	blk
Max Duffy	28	1309	46.8	63	1	7	14	10	0
Total	28	1309	46.8	63	1	7	14	10	0
Opponents	33	1482	44.9	82	5	4	10	10	0
Kickoffs	no.	yds	avg	tb	ob	retr	n n	et	ydln
Grant McKinniss	32	1961	61.3	16	0				
Total	32	1961	61.3	16	0	18.9	9 40	.5	24
Opponents	19	1158	60.9	6	0	18.5	5 41	.4	23

Numbers in (parentheses) indicate field goal was made.

Field Goals

The Automated ScoreBook Kentucky Overall Individual Statistics (as of Oct 07, 2018) All games

All Purpose	g	rush	rcv	pr	kr	ir	total	avg/g
Benny Snell Jr.	6	699	47	0	0	0	746	124.3
Lynn Bowden Jr.	6	0	273	0	222	0	495	82.5
Terry Wilson	6	304	-6	0	0	0	298	49.7
Asim Rose	6	237	3	0	0	0	240	40.0
David Bouvier	6	0	112	51	0	0	163	27.2
C.J. Conrad	6	0	114	0	0	0	114	19.0
Dorian Baker	6	0	100	0	0	0	100	16.7
Clevan Thomas	3	0	63	0	0	0	63	21.0
Sihiem King	2	58	0	0	0	0	58	29.0
Darius West	6	0	0	0	0	51	51	8.5
Zy'Aire Hughes	1	0	49	0	0	0	49	49.0
Chris Rodriguez	1	43	0	0	0	0	43	43.0
Allen Dailey Jr.	6	0	38	0	0	0	38	6.3
Tyrell Ajian	6	0	0	0	0	35	35	5.8
Josh Ali	6	0	34	0	0	0	34	5.7
Tavin Richardso	6	0	23	0	0	0	23	3.8
Isaiah Epps	6	0	19	0	0	0	19	3.2
Jamin Davis	6	0	0	0	0	18	18	3.0
Mike Edwards	6	0	0	0	0	13	13	2.2
Justin Rigg	6	0	5	0	0	0	5	0.8
Danny Clark	1	2	0	0	0	0	2	2.0
Akeem Hayes	1	0	-1	0	0	0	-1	-1.0
Team	3	-2	0	0	0	0	-2	-0.7
Derrick Baity	6	0	0	0	0	-3	-3	-0.5
Total	6	1341	873	51	222	114	2601	433.5
Opponents	6	706	1113	113	265	36	2233	372.2

The Automated ScoreBook Kentucky Overall Defensive Statistics (as of Oct 07, 2018) All games

				Ta	ackles		Sacks	Pass d	lefense		Fumbles		blkd	
##	Defensive Leaders	gp-gs	ua	а	tot	tfl/yds	no-yds	int-yds	brup	qbh	rcv-yds	ff	kick	saf
25	Darius West	6-6	25	22	47			3-51	5		1-40			
56	Kash Daniel	6-5	21	20	41	1.5-3				5				
41	Josh Allen	6-6	21	16	37	10.5-46	6.0-35		3	5		2		
7	Mike Edwards	6-6	24	9	33	5.5-13		1-13	1	1				
34	Jordan Jones	6-6	10	21	31	3.5-25	1.5-18		4	2	1-0	1		
8	Derrick Baity	6-6	12	8	20	1.0-2		13	4			1		
31	Jamar Watson	5-3	11	6	17	3.0-19	3.0-19		2	1		1		
43	DeAndre Square	6-0	4	10	14	0.5-0			1	3				
92	Phil Hoskins	6-0	5	9	14	2.0-16	2.0-16							
22	Chris Oats	6-1	5	5	10	1.5-3	1.0-2							
6	Lonnie Johnson Jr.	6-6	7	3	10				1					
91	Calvin Taylor Jr.	6-2	6	3	9	1.0-10	1.0-10		1					
9	Davonte Robinson	6-0	5	4	9				2		1-20			
3G	Jordan Griffin	5-4	5	4	9				2					
59	Kordell Looney	6-0	5	3	8				1	2				
21	Chris Westry	6-0	8		8									
98	Tymere Dubose	6-4	3	5	8	1.0-4	0.5-4			1				
44	Jamin Davis	6-0	5	2	7			1-18	1					
90	T.J. Carter	6-4	2	4	6				1	1				
9Q	Quinton Bohanna	5-1	2	4	6									
28	Zach Johnson	6-0	5	1	6									
29	Yusuf Corker	6-0	2	3	5									
20	Kengera Daniel	3-0	3	1	4									
99	Adrian Middleton	6-6	2	2	4	1.5-3								
23	Tyrell Ajian	6-0	3	1	4			1-35	2					
50	Marquan Mccall	2-0	2	1	3	1.5-2	1.0-1					1		
15	Jordan Wright	4-0	2	1	3				1	1				
46	Drew Schlegel	4-0	2		2									
1	Lynn Bowden Jr.	6-6	2		2									
87	C.J. Conrad	6-5	1		1									
86	Grant McKinniss	6-0	1		1									
89	Allen Dailey Jr.	6-0	1		1									
93	Max Duffy	6-0	1		1									
42	Tristan Yeomans	6-0		1	1									
2N	Michael Nesbitt	5-0		1	1									
82	Josh Ali	6-0	1		1						<u> </u>			
	Total	6	214	170	384	34-146	16-105	7-114	32	22	3-60	6		
	Opponents	6	215	186	401	37-122	10-61	5-36	11	7	3-20	7		

		SEAS	SON										CAF	REER						
Rushing	gp	att	gain	loss	net	avg	td	lg	avg	/g		gp	att	gain	loss	net	avg	td	lg	avg/g
Benny Snell Jr.	6	128	720	21	699	5.5	8	52	116	.5		32	576	3204	81	3123	5.4	40	71	97.6
Terry Wilson	6	66	374	70	304	4.6	3	42	50			6	66	374	70	304	4.6	3	42	50.7
Asim Rose	6	36	251	14	237	6.6	4	55	39			13	51	294	20	274	5.4	4	55	21.1
Sihiem King	2	12	58	0	58	4.8	0	11	29			40	113	658	28	630	5.6	4	62	15.8
Chris Rodriguez Jr.	1	2	43	0		21.5	0	27	43	.0		1	2	43	0	43	21.5	0	27	43.0
Danny Clark	1	1	2	0	2	2.0	1	2		.0		2	1	2	0	2	2.0	1	2	1.0
Team	3	5	0	2	-2	-0.4	0	0	-0											
Total	6	250	1448	107	1341	5.4	16	55	223	.5										
Opponents	6	197	870	164	706	3.6	4	34	117	.7										
Passing	gp			p-att-in			yds	td	lg	avg/g		gp	effic		o-att-int	pct			lg	
Terry Wilson	6	118.5		-113-5	66		703	3	54	117.2		6	118.54		113-5	66.4	703	3	54	
Gunnar Hoak		180.4		-14-0	57		127	2	40	63.5		2	180.49		14-0	57.1	127	2	40	
Benny Snell Jr.	6	791.2		I-1-0	100		43	1	0	7.2		32	160.80	3.	-7-0	42.9	59	1	(1.8
Total	6	130.5		-128-5	65		873	6	54	145.5										
Opponents	6	99.5	50 105	5-202-7	52	.0 1 ⁻	113	5	58	185.5										
Receiving	gp	no.	yds	avg	td	lg	avg					gp	no.	yds	avg	td	lg	avg/g		
Lynn Bowden Jr.	6	27	273	10.1	2	54	45					19	44	483	11.0	2	54	25.4		
C.J. Conrad	6	16	114	7.1	0	23	19					42	66	811	12.3	9	72	19.3		
Dorian Baker	6	9	100	11.1	0	23	16					38	97	1115	11.5	6	53	29.3		
Benny Snell Jr.	6	8	47	5.9	0	14	7.					32	20	158	7.9	0	28	4.9		
David Bouvier	6	6	112	18.7	2	29	18					12	7	121	17.3	2	29	10.1		
Josh Ali	6	5	34	6.8	0	14	5.					15	8	59	7.4	0	14	3.9		
Clevan Thomas Jr.	3	3	63	21.0	0	40	21					11	4	67	16.8	0	40	6.1		
Allen Dailey Jr.	6	2	38	19.0	1	23	6					6	2	38	19.0	1	23	6.3		
Tavin Richardson	6	2	23	11.5	0	18		.8				32	38	554	14.6	1	41	17.3		
Isaiah Epps	6	2	19	9.5	0	11		.2				19	6	74	12.3	0	28	3.9		
Justin Rigg	6	1	5	5.0	0	5		.8				21	4	45	11.2	0	18	2.1		
Asim Rose	6	1	3	3.0	0	3	0.					13	2	4	2.0	0	3	0.3		
Akeem Hayes	1	1	-1	-1.0	0	0	-1.					1	1	-1	-1.0	0	0	-1.0		
Terry Wilson	6	1	-6	-6.0	0	0	-1.					6	1	-6	-6.0	0	0	-1.0		
Zy'Aire Hughes	1	0	49	0.0	1	0	49					8	0	49	0.0	1	0	6.1		
Total	6	84	873	10.4	6	54	145													
Opponents	6	105	1113	10.6	5	58	185	.5												
Total Offense		plays	rush	pass	total						g	pla			pass	total	avg/g			
Terry Wilson	6	179	304	703	1007						6			304	703	1007	167.8			
Benny Snell Jr.	6	129	699	43	742						32			23	59	3182	99.4			
Asim Rose	6	36	237	0	237						13			274	0	274	21.1			
Gunnar Hoak	2	14	0	127	127						2		14	0	127	127	63.5			
Sihiem King	2	12	58	0	58						40	1		30	0	630	15.8			
Chris Rodriguez Jr.	1	2	43	0	43						1			43	0	43	43.0			
Danny Clark	1	1	2	0	2		2.0				2		1	2	0	2	1.0			
Team	3	5	-2	0.70	-2															
Total	6	378	1341	873	2214															
Opponents	6	399	706	1113	1819	303	.2													

SEASON CAREER

				PAT			l						PAT	-				
Scoring	td	fg	kick	rush	rcv	pass	dxp	saf	pts	td	fg	kick	rush	rcv	pass	dxp	saf	pts
Benny Snell Jr.	8		-	-	-	-	-	-	48	40	-	-	0-1	1	-	-	-	242
Miles Butler	-	3-6	23-23	-	-	-	-	-	32	-	7-10	34-35	-	-	-	-	-	55
Asim Rose	4	-	-	-	-	-	-	-	24	4	-	-	-	-	-	-	-	24
Terry Wilson	3	-	-	-	-	-	-	-	18	3	-	-	-	-	-	-	-	18
David Bouvier	2	-	-	-	-	-	-	-	12	2	-	-	-	-	-	-	-	12
Lynn Bowden Jr.	2	-	-	-	-	-	-	-	12	2	-	-	-	-	-	-	-	12
Davonte Robinson	1	-	-	-	-	-	-	-	6	1	-	-	-	-	-	-	-	6
Zy'Aire Hughes	1	-	-	-	-	-	-	-	6	1	-	-	-	-	-	-	-	6
Danny Clark	1	-	-	-	-	-	-	-	6	1	-	-	-	-	-	-	-	6
Darius West	1	-	-	-	-	-	-	-	6	1	-	-	-	-	-	-	-	6
Allen Dailey Jr.	1_	-	-	-	-	-	-	-	6	1	-	-	-	-	-	-	-	6
Total	24	3-6	23-23	-	-	-	-	-	176									
Opponents	10	5-8	8-8	-	-	0-1	-	-	83									
Punt Returns	no	vde	ova	td la						no	vdc	ov.a	+4	la				
David Bouvier	no .	yds 51	avg 6.4	td lg 0 21						no .	<u>yds</u> 51	avg 6.4	td 0	<u>lg</u> 21				
Total	8		6.4	0 21						U	JI	0.4	U	21				
Opponents	12			0 43														
Орропсиіз	12	113	7.4	0 43														
Kick Returns	no.	yds	avg	td Ig						no.	yds	avg	td	Ig 93				
Lynn Bowden Jr.	11	222	20.2	0 42						48	1091	22.7	0	93				
Brenden Bates	1	0		0 0	1					1	0	0.0	0	0				
Total	12			0 42														
Opponents	14	265	18.9	0 30)													
Interceptions	no.	yds		td Ig	<u> </u>					no.	yds	avg	td	<u>lg</u>				
Darius West	3			0 19						4	72	18.0		21				
Jamin Davis	1		18.0	0 18						1	18	18.0		18				
Mike Edwards	1		13.0	0 13						9	80	8.9		46				
Tyrell Ajian	1		35.0	0 35						1	35	35.0		35				
Derrick Baity	1	-3		0 0	<u> </u>					6	55	9.2	0	45				
Total	7	114		0 35														
Opponents	5	36	7.2	0 36)													
Fumble Returns	no.	yds	avg	td Ig						no.	yds	avg	td	lg				
Davonte Robinson	1	20		1 20						1	20	20.0		20				
Darius West	1		40.0	1 40						1	40	40.0		40				
Total	2		30.0	2 40														
Opponents	1		20.0	1 20														

			SEAS	ON							CAREER					
All Purpose	g	rush	rcv	pr	kr	ir	total	avg/g	ç	rush	rcv	pr	kr	ir	total	avg/g
Benny Snell Jr.	6	699	47	0	0	0	746	124.3	32	3123	158	0	125	0	3406	106.4
Lynn Bowden Jr.	6	0	273	0	222	0	495	82.5	19	37	483	0	1091	0	1611	84.8
Terry Wilson	6	304	-6	0	0	0	298	49.7	ϵ	304	-6	0	0	0	298	49.7
Asim Rose	6	237	3	0	0	0	240	40.0	13	274	4	0	9	0	287	22.1
David Bouvier	6	0	112	51	0	0	163	27.2	12	. 0	121	51	0	0	172	14.3
C.J. Conrad	6	0	114	0	0	0	114	19.0	42	. 0	811	0	0	0	811	19.3
Dorian Baker	6	0	100	0	0	0	100	16.7	38	3	1115	0	0	0	1118	29.4
Clevan Thomas J	3	0	63	0	0	0	63	21.0	1 1		67	0	0	0	67	6.1
Sihiem King	2	58	0	0	0	0	58	29.0	40		106	0	818	0	1554	38.8
Darius West	6	0	0	0	0	51	51	8.5	29	0	0	0	0	72	72	2.5
Zy'Aire Hughes	1	0	49	0	0	0	49	49.0	3		49	0	0	0	49	6.1
Chris Rodriguez	1	43	0	0	0	0	43	43.0	1	43	0	0	0	0	43	43.0
Allen Dailey Jr.	6	0	38	0	0	0	38	6.3	ϵ	0	38	0	0	0	38	6.3
Tyrell Ajian	6	0	0	0	0	35	35	5.8	ϵ		0	0	0	35	35	5.8
Josh Ali	6	0	34	0	0	0	34	5.7	15		59	0	0	0	59	3.9
Tavin Richardson	6	0	23	0	0	0	23	3.8	32		554	0	0	0	554	17.3
Isaiah Epps	6	0	19	0	0	0	19	3.2	19	0	74	0	0	0	74	3.9
Jamin Davis	6	0	0	0	0	18	18	3.0	ϵ	0	0	0	0	18	18	3.0
Mike Edwards	6	0	0	0	0	13	13	2.2	44	. 0	0	0	0	80	80	1.8
Justin Rigg	6	0	5	0	0	0	5	8.0	21	0	45	0	0	0	45	2.1
Danny Clark	1	2	0	0	0	0	2	2.0	2		0	0	0	0	2	1.0
Akeem Hayes	1	0	-1	0	0	0	-1	-1.0	1	0	-1	0	0	0	-1	-1.0
Team	3	-2	0	0	0	0	-2	-0.7								
Derrick Baity	6	0	0	0	0	-3	-3	-0.5	44	. 0	0	0	0	55	55	1.2
Total	6	1341	873	51	222	114	2601	433.5								
Opponents	6	706	1113	113	265	36	2233	372.2								
Field Goals			itt goo						at		long	blkd				
Miles Butler				3 4		0			10	7	46	0				
Total				3 4		0										
Opponents			8	5 2	9	0										
Punting				no.	yds a	ivg lo	ı blk		no	yds	avg lo	g blk				
Max Duffy						6.8 63			28		46.8 63	3 0				
Total				28 1	309 46	6.8 63	3 0									
Opponents				33 1	482 4	4.9 82	2 0									
Kickoffs		no.	yds a	avg tb	ob				no	yds	avg tl	o ob				
Grant McKinniss				1.3 16					32	1961	61.3 16	<u> </u>				
Total				1.3 16												
Opponents		19 1	1158 6	0.9 6	0											

SEASON CAREER

##	Defensive Leaders	gp	ua		total	tfl	sack	int p	bu	fr	ff	blk	gp	ua	a	total	tfl	sack	int p	obu	fr	ff b	olk
25	Darius West	6	25	22	47	0.0		3	5	1			29	94	56	150	4.0		4	6	1	2	-
56	Kash Daniel	6	21	20	41	1.5							32	37	30	67	1.5						
41	Josh Allen	6	21	16	37	10.5	6.0		3		2		44	85	83	168	30.0	20.5	1	7		8	_
7	Mike Edwards	6	24	9	33	5.5		1	1				44	158	111	269	17.0	1.5	9	18		1	
34	Jordan Jones	6	10	21	31	3.5	1.5		4	1	1		36	123	91	214	26.5	7.5		9	2	3	
8	Derrick Baity	6	12	8	20	1.0		1	4		1		44	97	33	130	4.5		6	22	1	2	
31	Jamar Watson	5	11	6	17	3.0	3.0		2		1		18	16	8	24	5.0	5.0		3		2	
43	DeAndre Square	6	4	10	14	0.5			1				6	4	10	14	0.5			1			
92	Phil Hoskins	6	5	9	14	2.0	2.0						13	6	10	16	2.0	2.0			1		_
22	Chris Oats	6	5	5	10	1.5	1.0						6	5	5	10	1.5	1.0					
6	Lonnie Johnson Jr.	6	7	3	10	0.0			1				19	42	9	51	3.0	1.0		6			2
91	Calvin Taylor Jr.	6	6	3	9	1.0	1.0		1				20	15	17	32	2.0	2.0		1			
3G		5	5	4	9	0.0			2				26	23	14	37	0.0		1	5			_
9	Davonte Robinson	6	5	4	9	0.0			2	1			19	19	9	28	0.0			2	1		
21	Chris Westry	6	8		8	0.0							44	86	35	121	2.5	1.0	3	13	1	1	_
98	Tymere Dubose	6	3	5	8	1.0	0.5						27	11	8	19	2.5	0.5					
59	Kordell Looney	6	5	3	8	0.0			1				17	8	10	18	1.0			1			_
44	Jamin Davis	6	5	2	7	0.0		1	1				6	5	2	7	0.0		1	1			
90	T.J. Carter	6	2	4	6	0.0			1				30	18	17	35	3.5	3.0		3			
9Q	Quinton Bohanna	5	2	4	6	0.0							17	7	13	20	0.0			1			
28	Zach Johnson	6	5	1	6	0.0							14	7	2	9	0.0						
29	Yusuf Corker	6	2	3	5	0.0							6	2	3	5	0.0						
20	Kengera Daniel	3	3	1	4	0.0							26	11	3	14	1.0	1.0					
99	Adrian Middleton	6	2	2	4	1.5							36	37	35	72	10.0	1.0		1			
23	Tyrell Ajian	6	3	1	4	0.0		1	2				6	3	1	4	0.0		1	2			
50	Marquan Mccall	2	2	1	3	1.5	1.0				1		2	2	1	3	1.5	1.0				1	
15	Jordan Wright	4	2	1	3	0.0			1				4	2	1	3	0.0			1			
46	Drew Schlegel	4	2		2	0.0							4	2		2	0.0						
1	Lynn Bowden Jr.	6	2		2	0.0							19	2		2	0.0						
42	Tristan Yeomans	6		1	1	0.0							31	2	3	5	0.0				2		
2N		5		1	1	0.0							5		1	1	0.0						
82	Josh Ali	6	1		1	0.0							15	1		1	0.0						
89	Allen Dailey Jr.	6	1		1	0.0							6	1		1	0.0						
87	C.J. Conrad	6	1		1	0.0							42	2		2	0.0						
93	Max Duffy	6	1		1	0.0							6	1		1	0.0						
86		6	1		1	0.0							19	1		1	0.0						Ė
	Total	6	214	170	384	34	16	7	32	3	6												
	Opponents	6	215	186	401	37	10		11	3	7												

INDIVIDUAL GAME HIGHS

Rushes	28	Benny Snell Jr. vs South Carolina (Sep 29, 2018)
Yards Rushing	175	Benny Snell Jr. at Florida (Sep 08, 2018)
TD Rushes	4	Benny Snell Jr. vs #14 Mississippi St. (Sep 22, 2018)
Long Rush	55	Asim Rose vs Central Michigan (Sep 01, 2018)
Pass attempts	25	Terry Wilson vs Murray State (Sep 15, 2018)
Pass completions	19	Terry Wilson vs Murray State (Sep 15, 2018)
Yards Passing	163	Terry Wilson vs Murray State (Sep 15, 2018)
TD Passes	2	Terry Wilson at Florida (Sep 08, 2018)
Long Pass	54	Terry Wilson at Florida (Sep 08, 2018)
Ü	54	Terry Wilson at TAMU (Oct 06, 2018)
Receptions	8	Lynn Bowden Jr. vs Murray State (Sep 15, 2018)
Yards Receiving	89	Lynn Bowden Jr. vs Murray State (Sep 15, 2018)
TD Receptions	1	David Bouvier vs Central Michigan (Sep 01, 2018)
·	1	Lynn Bowden Jr. at Florida (Sep 08, 2018)
	1	David Bouvier at Florida (Sep 08, 2018)
	1	Allen Dailey Jr. vs Murray State (Sep 15, 2018)
	1	Zy'Aire Hughes vs Murray State (Sep 15, 2018)
	1	Lynn Bowden Jr. at TAMU (Oct 06, 2018)
Long Reception	54	Lynn Bowden Jr. at Florida (Sep 08, 2018)
J ,	54	Lynn Bowden Jr. at TAMU (Oct 06, 2018)
Field Goals	2	Miles Butler vs Murray State (Sep 15, 2018)
Long Field Goal	40	Miles Butler vs Murray State (Sep 15, 2018)
Punts	10	Max Duffy at TAMU (Oct 06, 2018)
Punting Avg	54.0	Max Duffy vs Murray State (Sep 15, 2018)
Long Punt	63	Max Duffy at TAMU (Oct 06, 2018)
Punts inside 20	4	Max Duffy vs South Carolina (Sep 29, 2018)
Long Punt Return	21	David Bouvier vs Central Michigan (Sep 01, 2018)
Long Kickoff Return	42	Lynn Bowden Jr. vs South Carolina (Sep 29, 2018)
Tackles	11	Kash Daniel vs Central Michigan (Sep 01, 2018)
	11	Kash Daniel at Florida (Sep 08, 2018)
Sacks	3.0	Josh Allen vs South Carolina (Sep 29, 2018)
Tackles For Loss	4.0	Josh Allen vs South Carolina (Sep 29, 2018)
Interceptions	1	Darius West at Florida (Sep 08, 2018)
	1	Jamin Davis vs Murray State (Sep 15, 2018)
	1	Tyrell Ajian vs #14 Mississippi St. (Sep 22, 2018)
	1	Mike Edwards vs South Carolina (Sep 29, 2018)
	1	Derrick Baity vs South Carolina (Sep 29, 2018)
	1	Darius West vs South Carolina (Sep 29, 2018)
	1	Darius West at TAMU (Oct 06, 2018)

TEAM GAME HIGHS

Rushes	47	vs #14 Mississippi St. (Sep 22, 2018)
Yards Rushing	303	at Florida (Sep 08, 2018)
Yards Per Rush	7.4	at Florida (Sep 08, 2018)
TD Rushes	4	vs Central Michigan (Sep 01, 2018)
	4	vs Murray State (Sep 15, 2018)
	4	vs #14 Mississippi St. (Sep 22, 2018)
Pass attempts	31	vs Murray State (Sep 15, 2018)
Pass completions	24	vs Murray State (Sep 15, 2018)
Yards Passing	283	vs Murray State (Sep 15, 2018)
Yards Per Pass	9.4	at Florida (Sep 08, 2018)
TD Passes	2	at Florida (Sep 08, 2018)
	2	vs Murray State (Sep 15, 2018)
Total Plays	74	vs Murray State (Sep 15, 2018)
Total Offense	528	vs Murray State (Sep 15, 2018)
Yards Per Play	8.0	at Florida (Sep 08, 2018)
Points	48	vs Murray State (Sep 15, 2018)
Sacks By	4	vs South Carolina (Sep 29, 2018)
	4	at TAMU (Oct 06, 2018)
First Downs	28	vs Murray State (Sep 15, 2018)
Penalties	12	at Florida (Sep 08, 2018)
Penalty Yards	115	vs South Carolina (Sep 29, 2018)
Turnovers	4	vs Central Michigan (Sep 01, 2018)
Interceptions By	3	vs South Carolina (Sep 29, 2018)
Punts	10	at TAMU (Oct 06, 2018)
Punting Avg	54.0	vs Murray State (Sep 15, 2018)
Long Punt	63	at TAMU (Oct 06, 2018)
Punts inside 20	4	vs South Carolina (Sep 29, 2018)
Long Punt Return	21	vs Central Michigan (Sep 01, 2018)

OPPONENT INDIVIDUAL GAME HIGHS

Yards Rushing 138 T. Williams, at TAMU (Oct 06, 2018) TD Rushes 1 GWLLY, K., vs. Central Michigan (Sep 01, 2018) 1 RICE, Preston, vs. Murray State (Sep 15, 2018) 1 Nick Fitzgerald, vs. #14 Mississippi St. (Sep 22, 2018) 1 T. Williams, at TAMU (Oct 06, 2018) Long Rush 34 CASTILLE, Rodne, vs. Murray State (Sep 15, 2018) Pass attempts 38 Franks, F., at Florida (Sep 08, 2018) Pass completions 18 Kellen Mond, at TAMU (Oct 06, 2018) Yards Passing 232 Franks, F., at Florida (Sep 08, 2018) Yards Passing 232 Franks, F., at Florida (Sep 08, 2018) Long Pass 2 Kellen Mond, at TAMU (Oct 06, 2018) Long Pass 58 Jake Bentley, vs South Carolina (Sep 29, 2018) Receptions 6 Osirus Mitchell, vs. #14 Mississippi St. (Sep 22, 2018) Yards Receiving 95 J. Sternberger, at TAMU (Oct 06, 2018) Yards Receiving 95 J. Sternberger, at TAMU (Oct 06, 2018) 1 Swain, F., at Florida (Sep 08, 2018) 1 Swain, F., at Florida (Sep 08, 2018) 1 <th>Rushes</th> <th>24</th> <th>T. Williams, at TAMU (Oct 06, 2018)</th>	Rushes	24	T. Williams, at TAMU (Oct 06, 2018)
TD Rushes 1 GWILLY, K., vs. Central Michigan (Sep 01, 2018) 1 RICE, Preston, vs. Murray State (Sep 15, 2018) 1 Nick Fitzgerald, vs. #14 Mississippi St. (Sep 22, 2018) 1 T. Williams, at TAMU (Oct 06, 2018) Long Rush 34 CASTILLE, Rodne, vs. Murray State (Sep 15, 2018) Pass attempts 38 Franks, F., at Florida (Sep 08, 2018) Pass completions 18 Kellen Mond, at TAMU (Oct 06, 2018) Pass completions 22 Franks, F., at Florida (Sep 08, 2018) TD Passes 2 Franks, F., at Florida (Sep 08, 2018) TD Passes 3 S8 Jake Bentley, vs. South Carolina (Sep 29, 2018) Long Pass 58 Jake Bentley, vs. South Carolina (Sep 29, 2018) Receptions 6 Osirus Mitchell, vs. #14 Mississippi St. (Sep 22, 2018) T. Williams, at TAMU (Oct 06, 2018) Yards Receiving 95 J. Sternberger, at TAMU (Oct 06, 2018) TD Receptions 1 Swain, F., at Florida (Sep 08, 2018) TD Receptions 1 Swain, F., at Florida (Sep 08, 2018) To Receptions 1 Swain, F., at Florida (Sep 08, 2018) To Receptions 1 Swain, F., at Florida (Sep 08, 2018) To Receptions 1 Swain, F., at Florida (Sep 08, 2018) To Receptions 1 Swain, F., at Florida (Sep 08, 2018) To Reception 5 Speebo Samuel, vs. South Carolina (Sep 29, 2018) To Reception 5 Peobo Samuel, vs. South Carolina (Sep 29, 2018) To Reception 5 Peobo Samuel, vs. South Carolina (Sep 29, 2018) The Color of Speed Samuel, vs. South Carolina (Sep 29, 2018) The Color of Speed Samuel, vs. South Carolina (Sep 29, 2018) The Speed Samuel, vs. South Carolina (Sep 29, 2018) The Speed Samuel, vs. South Carolina (Sep 29, 2018) The Speed S	Yards Rushing	138	
1 RICE, Preston, vs. Murray State (Sep 15, 2018)		1	GWILLY, K., vs Central Michigan (Sep 01, 2018)
1		1	
Long Rush 34 CASTILLE, Rodne, vs Murray State (Sep 15, 2018) Pass attempts 38 Franks, F., at Florida (Sep 08, 2018) Pass completions 18 Kellen Mond, at TAMU (Oct 06, 2018) Yards Passing 232 Franks, F., at Florida (Sep 08, 2018) TD Passes 2 Fellen Mond, at TAMU (Oct 06, 2018) Long Pass 58 Jake Bentley, vs South Carolina (Sep 29, 2018) Receptions 6 Osirus Mitchell, vs #14 Mississippi St. (Sep 22, 2018) Yards Receiving 95 J. Sternberger, at TAMU (Oct 06, 2018) TD Receptions 1 Swain, F., at Florida (Sep 08, 2018) TD Receptions 1 Stephens,M., at Florida (Sep 08, 2018) 1 Debo Samuel, vs South Carolina (Sep 29, 2018) 1 Debo Samuel, vs South Carolina (Sep 29, 2018) 1 J. Sternberger, at TAMU (Oct 06, 2018) Long Reception 58 Deebo Samuel, vs South Carolina (Sep 29, 2018) Long Fleid Goal 2 ARMSTRONG, M., vs Central Michigan (Sep 01, 2018) Long Fleid Goal 2 McPherson, E., at Florida (Sep 08, 2018) Punts 9 SHELDON, Jac		1	Nick Fitzgerald, vs #14 Mississippi St. (Sep 22, 2018)
Pass attempts 38 Franks, F., at Florida (Sep 08, 2018) Pass completions 18 Kellen Mond, at TAMU (Oct 06, 2018) Yards Passing 232 Franks, F., at Florida (Sep 08, 2018) TD Passes 2 Franks, F., at Florida (Sep 08, 2018) Long Pass 58 Jake Bentley, vs South Carolina (Sep 29, 2018) Receptions 6 Osirus Mitchell, vs #14 Mississippi St. (Sep 22, 2018) Yards Receiving 95 J. Sternberger, at TAMU (Oct 06, 2018) TD Receptions 1 Swain, F., at Florida (Sep 08, 2018) 1 Stephens, M., at Florida (Sep 08, 2018) 1 Stephens, M., at Florida (Sep 08, 2018) 1 Deebo Samuel, vs South Carolina (Sep 29, 2018) 1 Quartney Davis, at TAMU (Oct 06, 2018) 1 J. Sternberger, at TAMU (Oct 06, 2018) 2 Deebo Samuel, vs South Carolina (Sep 29, 2018) 2 McPherson, E., at Florida (Sep 08, 2018) 2 J. Sternberger, at TAMU (Oct 06, 2018) 2 Deebo Samuel, vs South Carolina (Sep 29, 2018) 2 McPherson, E., at Florida (Sep 08, 2018) 2 Parker White, vs S		1	T. Williams, at TAMU (Oct 06, 2018)
Pass completions 18 Kellen Mond, at TAMU (Oct 06, 2018) Yards Passing 232 Franks,F., at Florida (Sep 08, 2018) TD Passes 2 Franks,F., at Florida (Sep 08, 2018) Long Pass 58 Jake Bentley, vs South Carolina (Sep 29, 2018) Receptions 6 Osirus Mitchell, vs #14 Mississippi St. (Sep 22, 2018) 6 T. Williams, at TAMU (Oct 06, 2018) Yards Receiving 95 J. Sternberger, at TAMU (Oct 06, 2018) TD Receptions 1 Swain,F., at Florida (Sep 08, 2018) 1 Stephens,M., at Florida (Sep 08, 2018) 1 Quartney Davis, at TAMU (Oct 06, 2018) 1 Quartney Davis, at TAMU (Oct 06, 2018) 1 J. Sternberger, at TAMU (Oct 06, 2018) 1 J. Sternberger, at TAMU (Oct 06, 2018) Long Reception 58 Deebo Samuel, vs South Carolina (Sep 29, 2018) Long Reception 58 Deebo Samuel, vs South Carolina (Sep 29, 2018) Long Field Goal 2 ARMSTRONG, M., vs Central Michigan (Sep 01, 2018) Long Field Goal 2 ARMSTRONG, M., vs Central Michigan (Sep 01, 2018) Punts 9 <td>Long Rush</td> <td>34</td> <td>CASTILLE, Rodne, vs Murray State (Sep 15, 2018)</td>	Long Rush	34	CASTILLE, Rodne, vs Murray State (Sep 15, 2018)
Yards Passing 232 Franks, F., at Florida (Sep 08, 2018) TD Passes 2 Franks, F., at Florida (Sep 08, 2018) Long Pass 58 Jake Bentley, vs South Carolina (Sep 29, 2018) Receptions 6 Osirus Mitchell, vs #14 Mississippi St. (Sep 22, 2018) 6 T. Williams, at TAMU (Oct 06, 2018) Yards Receiving 95 J. Sternberger, at TAMU (Oct 06, 2018) 7D Receptions 1 Swaln, F., at Florida (Sep 08, 2018) 1 Stephens, M., at Florida (Sep 08, 2018) 1 Deebo Samuel, vs South Carolina (Sep 29, 2018) 1 Quartney Davis, at TAMU (Oct 06, 2018) 1 J. Sternberger, at TAMU (Oct 06, 2018) 2 Verberson, E., at Florida (Sep 08, 2018) 2 Verberson, E., at Florida (Sep 08, 2018) 2 Long Reception 58 Deebo Samuel, vs South Carolina (Sep 29, 2018) 2 Long Reception 58 Deebo Samuel, vs South Carolina (Sep 29, 2018) 1 J. Sternberger, at TAMU (Oct 06, 2018) 2.0 McPherson, E., at Florida (Sep 08, 2018) 1 Purberger, at TAMU (Oct 06, 2018)	Pass attempts	38	Franks,F., at Florida (Sep 08, 2018)
TD Passes 2 Franks, F., at Florida (Sep 08, 2018) Long Pass 58 Jake Bentley, vs South Carolina (Sep 29, 2018) Receptions 6 Osirus Mitchell, vs #14 Mississippi St. (Sep 22, 2018) Arads Receiving 95 J. Sternberger, at TAMU (Oct 06, 2018) TD Receptions 1 Swain, F., at Florida (Sep 08, 2018) 1 Stephens, M., at Florida (Sep 08, 2018) 1 Deebo Samuel, vs South Carolina (Sep 29, 2018) 1 Quartney Davis, at TAMU (Oct 06, 2018) 1 J. Sternberger, at TAMU (Oct 06, 2018) 2 ARMSTRONG, M., vs Central Michigan (Sep 01, 2018) 2 McPherson, E., at Florida (Sep 08, 2018) 2 McPherson, E., at Florida (Sep 08, 2018) 2 Purbus 2 Parker White, vs South Carolina (Sep 29, 2018) 2 Purbus 3 SHELDON, Jack, vs Central Michigan (Sep 01, 2018)	Pass completions	18	Kellen Mond, at TAMU (Oct 06, 2018)
Long Pass 58	Yards Passing	232	Franks, F., at Florida (Sep 08, 2018)
Long Pass 58 Jake Bentley, vs South Carolina (Sep 29, 2018) Receptions 6 Osirus Mitchell, vs #14 Mississippi St. (Sep 22, 2018) 7ards Receiving 95 J. Sternberger, at TAMU (Oct 06, 2018) 7D Receptions 1 Swain, F., at Florida (Sep 08, 2018) 1 Deebo Samuel, vs South Carolina (Sep 29, 2018) 1 Quartney Davis, at TAMU (Oct 06, 2018) 1 Quartney Davis, at TAMU (Oct 06, 2018) 1 J. Sternberger, at TAMU (Oct 06, 2018) 1 J. Sternberger, at TAMU (Oct 06, 2018) 2 Deebo Samuel, vs South Carolina (Sep 29, 2018) Field Goals 2 2 ARMSTRONG, M., vs Central Michigan (Sep 01, 2018) 2 McPherson, E., at Florida (Sep 08, 2018) 2 VICENTE, Gabrie, vs Murray State (Sep 15, 2018) 2 Purster White, vs South Carolina (Sep 29, 2018) Punts 9 9 PHELDON, Jack, vs Central Michigan (Sep 01, 2018) 10 Punts inside 20 3 SHELDON, Jack, vs Central Michigan (Sep 01, 2018) 2 Punt Return 43 3 T	TD Passes	2	Franks, F., at Florida (Sep 08, 2018)
Receptions 6 Osirus Mitchell, vs #14 Mississippi St. (Sep 22, 2018) 7 Ards Receiving 95 J. Sternberger, at TAMU (Oct 06, 2018) TD Receptions 1 Swain,F., at Florida (Sep 08, 2018) 1 Deebo Samuel, vs South Carolina (Sep 29, 2018) 1 Quartney Davis, at TAMU (Oct 06, 2018) 1 J. Sternberger, at TAMU (Oct 06, 2018) Long Reception 58 Deebo Samuel, vs South Carolina (Sep 29, 2018) Field Goals 2 ARMSTRONG, M., vs Central Michigan (Sep 01, 2018) Long Field Goal 29 McPherson, E., at Florida (Sep 08, 2018) Punts 29 VICENTE, Gabrie, vs Murray State (Sep 15, 2018) 29 Parker White, vs South Carolina (Sep 29, 2018) Punts 9 SHELDON, Jack, vs Central Michigan (Sep 01, 2018) Punts part 82 Braden Mann, at TAMU (Oct 06, 2018) Long Punt 82 Braden Mann, at TAMU (Oct 06, 2018) Long Punt Return 43 Roshaud Paul, at TAMU (Oct 06, 2018) Long Kickoff Return 30 LEWIS, Kobe, vs Central Michigan (Sep 01, 2018) Tackles 14 REED, Devonni, vs Central Michigan		2	Kellen Mond, at TAMU (Oct 06, 2018)
Yards Receiving 95 J. Sternberger, at TAMU (Oct 06, 2018) TD Receptions 1 Swain, F., at Florida (Sep 08, 2018) 1 Stephens, M., at Florida (Sep 08, 2018) 1 Deebo Samuel, vs South Carolina (Sep 29, 2018) 1 Quartney Davis, at TAMU (Oct 06, 2018) 1 J. Sternberger, at TAMU (Oct 06, 2018) Long Reception 58 Deebo Samuel, vs South Carolina (Sep 29, 2018) Field Goals 2 ARMSTRONG, M., vs Central Michigan (Sep 01, 2018) Long Field Goal 29 McPherson, E., at Florida (Sep 08, 2018) 29 VICENTE, Gabrie, vs Murray State (Sep 15, 2018) 29 Parker White, vs South Carolina (Sep 29, 2018) Punts 9 SHELDON, Jack, vs Central Michigan (Sep 01, 2018) Punts and Sep	Long Pass	58	Jake Bentley, vs South Carolina (Sep 29, 2018)
Yards Receiving 95 J. Sternberger, at TAMU (Oct 06, 2018) TD Receptions 1 Swain,F., at Florida (Sep 08, 2018) 1 Deebo Samuel, vs South Carolina (Sep 29, 2018) 1 Deebo Samuel, vs South Carolina (Sep 29, 2018) 1 Quartney Davis, at TAMU (Oct 06, 2018) Long Reception 58 Deebo Samuel, vs South Carolina (Sep 29, 2018) Field Goals 2 ARMSTRONG, M., vs Central Michigan (Sep 01, 2018) Long Field Goal 29 McPherson,E., at Florida (Sep 08, 2018) 29 VICENTE, Gabrie, vs Murray State (Sep 15, 2018) 29 Parker White, vs South Carolina (Sep 29, 2018) Punts 9 SHELDON, Jack, vs Central Michigan (Sep 01, 2018) Punts and Sylvant 9 SHELDON, Jack, vs Central Michigan (Sep 01, 2018) Long Punt 82 Braden Mann, at TAMU (Oct 06, 2018) Long Punt Return 82 Braden Mann, at TAMU (Oct 06, 2018) Long Kickoff Return 30 LEWIS, Kobe, vs Central Michigan (Sep 01, 2018) Long Kickoff Return 30 LEWIS, Kobe, vs Central Michigan (Sep 01, 2018) Sacks 2.0 Kingsley Keke, at TAMU (Oct 06,	Receptions	6	Osirus Mitchell, vs #14 Mississippi St. (Sep 22, 2018)
TD Receptions 1 Swain, F., at Florida (Sep 08, 2018) 1 Stephens, M., at Florida (Sep 08, 2018) 1 Deebo Samuel, vs South Carolina (Sep 29, 2018) 1 Quartney Davis, at TAMU (Oct 06, 2018) 1 J. Sternberger, at TAMU (Oct 06, 2018) Long Reception 58 Deebo Samuel, vs South Carolina (Sep 29, 2018) Field Goals 2 ARMSTRONG, M., vs Central Michigan (Sep 01, 2018) Long Field Goal 29 McPherson, E., at Florida (Sep 08, 2018) 29 VICENTE, Gabrie, vs Murray State (Sep 15, 2018) 29 Parker White, vs South Carolina (Sep 29, 2018) Punts 9 SHELDON, Jack, vs Central Michigan (Sep 01, 2018) Punting Avg 59.6 Braden Mann, at TAMU (Oct 06, 2018) Long Punt 82 Braden Mann, at TAMU (Oct 06, 2018) Long Punt 82 Braden Mann, at TAMU (Oct 06, 2018) Long Punt Return 43 Roshauud Paul, at TAMU (Oct 06, 2018) Long Punt Return 43 Roshauud Paul, at TAMU (Oct 06, 2018) Long Kickoff Return 30 LEWIS, Kobe, vs Central Michigan (Sep 01, 2018) Sacks 2.0 Kingsley Keke, at TAMU (Oct 06, 2018) Tackles For Loss 2.0 Jeffery Simmons, vs #14 Mississippi St. (Sep 22, 2018) Tackles For Loss 2.0 Jeffery Simmons, vs #14 Mississippi St. (Sep 22, 2018) Tackles For Loss 2.0 Jeffery Simmons, vs #14 Mississippi St. (Sep 22, 2018) Tackles For Loss 2.0 Jeffery Simmons, vs #14 Mississippi St. (Sep 22, 2018) Tackles For Loss 2.0 Jeffery Simmons, vs #14 Mississippi St. (Sep 22, 2018) Tackles For Loss 2.0 Jeffery Simmons, vs #14 Mississippi St. (Sep 22, 2018) Tackles For Loss 2.0 Jeffery Simmons, vs #14 Mississippi St. (Sep 22, 2018) Tackles For Loss 2.0 Jeffery Simmons, vs #14 Mississippi St. (Sep 22, 2018) Tackles For Loss 2.0 Jeffery Simmons, vs #14 Mississippi St. (Sep 22, 2018) Tackles For Loss 2.0 Jeffery Simmons, vs #14 Mississippi St. (Sep 29, 2018) Tackles For Loss 2.0 Jeffery Simmons, vs #14 Mississippi St. (Sep 29, 2018) Tackles For Loss 2.0 Jeffery Simmons, vs #14 Mississippi St. (Sep 29, 2018) Tackles For Loss 2.0 Jeffery Simmons, vs #14 Mississippi St. (Sep 29, 2018) Tackles For Loss 2.0 Jeffery Simmons, vs #14 Mississippi St. (Sep 29, 2018)		6	T. Williams, at TAMU (Oct 06, 2018)
1 Stephens,M., at Florida (Sep 08, 2018) 1 Deebo Samuel, vs South Carolina (Sep 29, 2018) 1 Quartney Davis, at TAMU (Oct 06, 2018) 1 J. Sternberger, at TAMU (Oct 06, 2018) Long Reception 58 Deebo Samuel, vs South Carolina (Sep 29, 2018) Field Goals 2 ARMSTRONG, M., vs Central Michigan (Sep 01, 2018) Long Field Goal 29 McPherson,E., at Florida (Sep 08, 2018) 29 VICENTE, Gabrie, vs Murray State (Sep 15, 2018) 29 Parker White, vs South Carolina (Sep 29, 2018) Punts 9 SHELDON, Jack, vs Central Michigan (Sep 01, 2018) Puntig Avg 59.6 Braden Mann, at TAMU (Oct 06, 2018) Long Punt 82 Braden Mann, at TAMU (Oct 06, 2018) Punts inside 20 3 SHELDON, Jack, vs Central Michigan (Sep 01, 2018) Long Punt Return 43 Roshauud Paul, at TAMU (Oct 06, 2018) Long Pint Return 43 Roshauud Paul, at TAMU (Oct 06, 2018) Long Kickoff Return 30 LEWIS, Kobe, vs Central Michigan (Sep 01, 2018) Sacks 2.0 Kingsley Keke, at TAMU (Oct 06, 2018) Tackles 14 REED, Devonni, vs Central Michigan (Sep 01, 2018) Tackles For Loss 2.0 Jeffery Simmons, vs #14 Mississippi St. (Sep 22, 2018) 1 Cong Michigan (Sep 01, 2018) 2.0 Braxton Hoyett, vs #14 Mississippi St. (Sep 22, 2018) 2.0 Kingsley Keke, at TAMU (Oct 06, 2018) 1 Detections 1 KRESKI, Gage, vs Central Michigan (Sep 01, 2018) 1 CRAWFORD, X., vs Central Michigan (Sep 01, 2018) 1 CRAWFORD, X., vs Central Michigan (Sep 01, 2018) 1 Henderson, C., at Tamu (Oct 06, 2018) 1 Henderson, C., at Tamu (Oct 06, 2018) 1 Brian Cole, vs #14 Mississippi St. (Sep 22, 2018)	Yards Receiving	95	J. Sternberger, at TAMU (Oct 06, 2018)
1 Deebo Samuel, vs South Carolina (Sep 29, 2018) 1 Quartney Davis, at TAMU (Oct 06, 2018) 1 J. Sternberger, at TAMU (Oct 06, 2018) 2 Deebo Samuel, vs South Carolina (Sep 29, 2018) 4 J. Sternberger, at TAMU (Oct 06, 2018) 5 Deebo Samuel, vs South Carolina (Sep 29, 2018) 6 Jeild Goals 2 ARMSTRONG, M., vs Central Michigan (Sep 01, 2018) 6 Long Field Goal 2 McPherson, E., at Florida (Sep 08, 2018) 7 VICENTE, Gabrie, vs Murray State (Sep 15, 2018) 7 Parker White, vs South Carolina (Sep 29, 2018) 8 Punts 9 SHELDON, Jack, vs Central Michigan (Sep 01, 2018) 9 Parker White, vs South Carolina (Sep 29, 2018) 9 Parker White, vs South Carolina (Sep 29, 2018) 9 Puntsing Avg 59.6 Braden Mann, at TAMU (Oct 06, 2018) 1 Long Punt 82 Braden Mann, at TAMU (Oct 06, 2018) 1 Long Punt 84 Braden Mann, at TAMU (Oct 06, 2018) 1 Tucker Day, vs #14 Mississippl St. (Sep 22, 2018) 1 Long Kickoff Return 3 LEWIS, Kobe, vs Central Michigan (Sep 01, 2018) 1 REED, Devonni, vs Central Michigan (Sep 01, 2018) 1 AREED, Devonni, vs Central Michigan (Sep 01, 2018) 1 Arakles 14 REED, Devonni, vs Central Michigan (Sep 01, 2018) 1 Arakles For Loss 2.0 Jeffery Simmons, vs #14 Mississippi St. (Sep 22, 2018) 2 Long Kingsley Keke, at TAMU (Oct 06, 2018) 2 Long Kingsley Keke, at TAMU (Oct 06, 2018) 2 Long Kingsley Keke, at TAMU (Oct 06, 2018) 3 Long Kingsley Keke, at TAMU (Oct 06, 2018) 4 Long Kingsley Keke, at TAMU (Oct 06, 2018) 5 Long Carolina (Sep 29, 2018) 5 Long Carolina (Se	TD Receptions	1	Swain,F., at Florida (Sep 08, 2018)
1 Quartney Davis, at TAMU (Oct 06, 2018) 1 J. Sternberger, at TAMU (Oct 06, 2018) Long Reception 58 Deebo Samuel, vs South Carolina (Sep 29, 2018) Field Goals 2 ARMSTRONG, M., vs Central Michigan (Sep 01, 2018) Long Field Goal 29 McPherson,E., at Florida (Sep 08, 2018) 29 VICENTE, Gabrie, vs Murray State (Sep 15, 2018) 29 Parker White, vs South Carolina (Sep 29, 2018) Punts 9 SHELDON, Jack, vs Central Michigan (Sep 01, 2018) Punt gave 59.6 Braden Mann, at TAMU (Oct 06, 2018) Long Punt 82 Braden Mann, at TAMU (Oct 06, 2018) Punts inside 20 3 SHELDON, Jack, vs Central Michigan (Sep 01, 2018) Long Punt Return 43 Roshauud Paul, at TAMU (Oct 06, 2018) Long Kickoff Return 30 LEWIS, Kobe, vs Central Michigan (Sep 01, 2018) Tackles 14 REED, Devonni, vs Central Michigan (Sep 01, 2018) Sacks 2.0 Kingsley Keke, at TAMU (Oct 06, 2018) Tackles For Loss 2.0 Braxton Hoyett, vs #14 Mississippi St. (Sep 22, 2018) 2.0 T.J. Brunson, vs South Carolina (Sep 09, 2018) 2.0 Kingsley Keke, at TAMU		1	Stephens, M., at Florida (Sep 08, 2018)
1		1	Deebo Samuel, vs South Carolina (Sep 29, 2018)
Long Reception 58 Deebo Samuel, vs South Carolina (Sep 29, 2018) Field Goals 2 ARMSTRONG, M., vs Central Michigan (Sep 01, 2018) Long Field Goal 29 McPherson,E., at Florida (Sep 08, 2018) 29 VICENTE, Gabrie, vs Murray State (Sep 15, 2018) 29 Parker White, vs South Carolina (Sep 29, 2018) Punts 9 SHELDON, Jack, vs Central Michigan (Sep 01, 2018) Punting Avg 59.6 Braden Mann, at TAMU (Oct 06, 2018) Long Punt 82 Braden Mann, at TAMU (Oct 06, 2018) Punts inside 20 3 SHELDON, Jack, vs Central Michigan (Sep 01, 2018) Long Punt Return 43 Roshauud Paul, at TAMU (Oct 06, 2018) Long Kickoff Return 30 LEWIS, Kobe, vs Central Michigan (Sep 01, 2018) Tackles 14 REED, Devonni, vs Central Michigan (Sep 01, 2018) Sacks 2.0 Kingsley Keke, at TAMU (Oct 06, 2018) Tackles For Loss 2.0 Braxton Hoyett, vs #14 Mississippi St. (Sep 22, 2018) 2.0 T.J. Brunson, vs South Carolina (Sep 29, 2018) 2.0 Kingsley Keke, at TAMU (Oct 06, 2018) 2.0 Otaro Alaka, at TAMU (Oct 0		1	Quartney Davis, at TAMU (Oct 06, 2018)
Field Goals 2 ARMSTRONG, M., vs Central Michigan (Sep 01, 2018) Long Field Goal 29 McPherson,E., at Florida (Sep 08, 2018) 29 VICENTE, Gabrie, vs Murray State (Sep 15, 2018) 29 Parker White, vs South Carolina (Sep 29, 2018) Punts 9 SHELDON, Jack, vs Central Michigan (Sep 01, 2018) Punting Avg 59.6 Braden Mann, at TAMU (Oct 06, 2018) Long Punt 82 Braden Mann, at TAMU (Oct 06, 2018) Punts inside 20 3 SHELDON, Jack, vs Central Michigan (Sep 01, 2018) Long Punt Return 43 Roshauud Paul, at TAMU (Oct 06, 2018) Long Kickoff Return 30 LEWIS, Kobe, vs Central Michigan (Sep 01, 2018) Tackles 14 REED, Devonni, vs Central Michigan (Sep 01, 2018) Sacks 2.0 Kingsley Keke, at TAMU (Oct 06, 2018) Tackles For Loss 2.0 Jeffery Simmons, vs #14 Mississippi St. (Sep 22, 2018) 2.0 Braxton Hoyett, vs #14 Mississippi St. (Sep 22, 2018) 2.0 Kingsley Keke, at TAMU (Oct 06, 2018) 2.0 Kingsley Keke, at TAMU (Oct 06, 2018) 2.0 Kingsley Keke, at TAMU (Oct 06, 2018) <t< td=""><td></td><td>1</td><td>J. Sternberger, at TAMU (Oct 06, 2018)</td></t<>		1	J. Sternberger, at TAMU (Oct 06, 2018)
Long Field Goal 29 McPherson,E., at Florida (Sep 08, 2018) 29 VICENTE, Gabrie, vs Murray State (Sep 15, 2018) 29 Parker White, vs South Carolina (Sep 29, 2018) Punts 9 SHELDON, Jack, vs Central Michigan (Sep 01, 2018) Punting Avg 59.6 Braden Mann, at TAMU (Oct 06, 2018) Long Punt 82 Braden Mann, at TAMU (Oct 06, 2018) Punts inside 20 3 SHELDON, Jack, vs Central Michigan (Sep 01, 2018) Long Punt Return 43 Roshauud Paul, at TAMU (Oct 06, 2018) Long Funt Return 30 LEWIS, Kobe, vs Central Michigan (Sep 01, 2018) Long Kickoff Return 30 LEWIS, Kobe, vs Central Michigan (Sep 01, 2018) Tackles 14 REED, Devonni, vs Central Michigan (Sep 01, 2018) Sacks 2.0 Kingsley Keke, at TAMU (Oct 06, 2018) Tackles For Loss 2.0 Jeffery Simmons, vs #14 Mississippi St. (Sep 22, 2018) Tackles For Loss 2.0 Braxton Hoyett, vs #14 Mississippi St. (Sep 22, 2018) Tackles For Loss 2.0 Kingsley Keke, at TAMU (Oct 06, 2018) Loss 2.0 Kingsley Keke, at TAMU (Oct 06, 2018) Loss 2.0 Kingsley Keke, at TAMU (Oct 06,	Long Reception	58	Deebo Samuel, vs South Carolina (Sep 29, 2018)
29	Field Goals	2	ARMSTRONG, M., vs Central Michigan (Sep 01, 2018)
Punts 9 SHELDON, Jack, vs Central Michigan (Sep 29, 2018) Punting Avg 59.6 Braden Mann, at TAMU (Oct 06, 2018) Long Punt 82 Braden Mann, at TAMU (Oct 06, 2018) Punts inside 20 3 SHELDON, Jack, vs Central Michigan (Sep 01, 2018) Long Punt 82 Braden Mann, at TAMU (Oct 06, 2018) Punts inside 20 3 SHELDON, Jack, vs Central Michigan (Sep 01, 2018) Long Punt Return 43 Roshauud Paul, at TAMU (Oct 06, 2018) Long Kickoff Return 30 LEWIS, Kobe, vs Central Michigan (Sep 01, 2018) Tackles 14 REED, Devonni, vs Central Michigan (Sep 01, 2018) Sacks 2.0 Kingsley Keke, at TAMU (Oct 06, 2018) Tackles For Loss 2.0 Jeffery Simmons, vs #14 Mississippi St. (Sep 22, 2018) 2.0 Braxton Hoyett, vs #14 Mississippi St. (Sep 22, 2018) 2.0 T.J. Brunson, vs South Carolina (Sep 29, 2018) 2.0 Kingsley Keke, at TAMU (Oct 06, 2018) 2.0 Otaro Alaka, at TAMU (Oct 06, 2018) 1. Madubuike, at TAMU (Oct 06, 2018) Interceptions 1 KRESKI, Gage, vs Central Michigan (Sep 01, 2018) 1 CRAWFORD, X., vs Central Michigan (Sep 01, 2018) 1 Henderson, C., at Florida (Sep 08, 2018) 1 Brian Cole, vs #14 Mississippi St. (Sep 22, 2018)	Long Field Goal	29	McPherson, E., at Florida (Sep 08, 2018)
Punts 9 SHELDON, Jack, vs Central Michigan (Sep 01, 2018) Punting Avg 59.6 Braden Mann, at TAMU (Oct 06, 2018) Long Punt 82 Braden Mann, at TAMU (Oct 06, 2018) Punts inside 20 3 SHELDON, Jack, vs Central Michigan (Sep 01, 2018) Long Punt Return 43 Roshauud Paul, at TAMU (Oct 06, 2018) Long Kickoff Return 30 LEWIS, Kobe, vs Central Michigan (Sep 01, 2018) Tackles 14 REED, Devonni, vs Central Michigan (Sep 01, 2018) Sacks 2.0 Kingsley Keke, at TAMU (Oct 06, 2018) Tackles For Loss 2.0 Jeffery Simmons, vs #14 Mississippi St. (Sep 22, 2018) 2.0 Braxton Hoyett, vs #14 Mississippi St. (Sep 22, 2018) 2.0 Kingsley Keke, at TAMU (Oct 06, 2018) 2.0 Kingsley Keke, at TAMU (Oct 06, 2018) 2.0 Otaro Alaka, at TAMU (Oct 06, 2018) 2.0 J. Madubuike, at TAMU (Oct 06, 2018) Interceptions 1 KRESKI, Gage, vs Central Michigan (Sep 01, 2018) 1 CRAWFORD, X., vs Central Michigan (Sep 01, 2018) 1 Henderson, C., at Florida (Sep 08, 2018) 1 Brian Col		29	VICENTE, Gabrie, vs Murray State (Sep 15, 2018)
Punting Avg 59.6 Braden Mann, at TAMU (Oct 06, 2018) Long Punt 82 Braden Mann, at TAMU (Oct 06, 2018) Punts inside 20 3 SHELDON, Jack, vs Central Michigan (Sep 01, 2018) Long Punt Return 43 Roshauud Paul, at TAMU (Oct 06, 2018) Long Kickoff Return 30 LEWIS, Kobe, vs Central Michigan (Sep 01, 2018) Tackles 14 REED, Devonni, vs Central Michigan (Sep 01, 2018) Sacks 2.0 Kingsley Keke, at TAMU (Oct 06, 2018) Tackles For Loss 2.0 Jeffery Simmons, vs #14 Mississippi St. (Sep 22, 2018) 2.0 Braxton Hoyett, vs #14 Mississippi St. (Sep 22, 2018) 2.0 Kingsley Keke, at TAMU (Oct 06, 2018) 2.0 Kingsley Keke, at TAMU (Oct 06, 2018) 2.0 Kingsley Keke, at TAMU (Oct 06, 2018) 2.0 Otaro Alaka, at TAMU (Oct 06, 2018) 2.0 J. Madubuike, at TAMU (Oct 06, 2018) Interceptions 1 KRESKI, Gage, vs Central Michigan (Sep 01, 2018) 1 CRAWFORD, X., vs Central Michigan (Sep 01, 2018) 1 Henderson, C., at Florida (Sep 08, 2018) 1 Brian Cole, vs #14 Mississippi St. (Sep 22, 2018)		29	Parker White, vs South Carolina (Sep 29, 2018)
Long Punt 82 Braden Mann, at TAMU (Oct 06, 2018) Punts inside 20 3 SHELDON, Jack, vs Central Michigan (Sep 01, 2018) Long Punt Return 43 Roshauud Paul, at TAMU (Oct 06, 2018) Long Kickoff Return 30 LEWIS, Kobe, vs Central Michigan (Sep 01, 2018) Tackles 14 REED, Devonni, vs Central Michigan (Sep 01, 2018) Sacks 2.0 Kingsley Keke, at TAMU (Oct 06, 2018) Tackles For Loss 2.0 Jeffery Simmons, vs #14 Mississippi St. (Sep 22, 2018) 2.0 Braxton Hoyett, vs #14 Mississippi St. (Sep 22, 2018) 2.0 T.J. Brunson, vs South Carolina (Sep 29, 2018) 2.0 Kingsley Keke, at TAMU (Oct 06, 2018) 2.0 Otaro Alaka, at TAMU (Oct 06, 2018) 2.0 J. Madubuike, at TAMU (Oct 06, 2018) Interceptions 1 KRESKI, Gage, vs Central Michigan (Sep 01, 2018) 1 CRAWFORD, X., vs Central Michigan (Sep 01, 2018) 1 Henderson, C., at Florida (Sep 08, 2018) 1 Brian Cole, vs #14 Mississippi St. (Sep 22, 2018)	Punts	9	SHELDON, Jack, vs Central Michigan (Sep 01, 2018)
Punts inside 20 3 SHELDON, Jack, vs Central Michigan (Sep 01, 2018) Long Punt Return 43 Roshauud Paul, at TAMU (Oct 06, 2018) Long Kickoff Return 30 LEWIS, Kobe, vs Central Michigan (Sep 01, 2018) Tackles 14 REED, Devonni, vs Central Michigan (Sep 01, 2018) Sacks 2.0 Kingsley Keke, at TAMU (Oct 06, 2018) Tackles For Loss 2.0 Jeffery Simmons, vs #14 Mississippi St. (Sep 22, 2018) 2.0 Braxton Hoyett, vs #14 Mississippi St. (Sep 22, 2018) 2.0 T.J. Brunson, vs South Carolina (Sep 29, 2018) 2.0 Kingsley Keke, at TAMU (Oct 06, 2018) 2.0 Otaro Alaka, at TAMU (Oct 06, 2018) 2.0 J. Madubuike, at TAMU (Oct 06, 2018) Interceptions 1 KRESKI, Gage, vs Central Michigan (Sep 01, 2018) 1 CRAWFORD, X., vs Central Michigan (Sep 01, 2018) 1 Henderson, C., at Florida (Sep 08, 2018) 1 Brian Cole, vs #14 Mississippi St. (Sep 22, 2018)	Punting Avg	59.6	Braden Mann, at TAMU (Oct 06, 2018)
Tucker Day, vs #14 Mississippi St. (Sep 22, 2018) Long Punt Return 43 Roshauud Paul, at TAMU (Oct 06, 2018) Long Kickoff Return 30 LEWIS, Kobe, vs Central Michigan (Sep 01, 2018) Tackles 14 REED, Devonni, vs Central Michigan (Sep 01, 2018) Sacks 2.0 Kingsley Keke, at TAMU (Oct 06, 2018) Tackles For Loss 2.0 Jeffery Simmons, vs #14 Mississippi St. (Sep 22, 2018) 2.0 Braxton Hoyett, vs #14 Mississippi St. (Sep 22, 2018) 2.0 T.J. Brunson, vs South Carolina (Sep 29, 2018) 2.0 Kingsley Keke, at TAMU (Oct 06, 2018) 2.0 Otaro Alaka, at TAMU (Oct 06, 2018) 2.0 J. Madubuike, at TAMU (Oct 06, 2018) 1 KRESKI, Gage, vs Central Michigan (Sep 01, 2018) 1 CRAWFORD, X., vs Central Michigan (Sep 01, 2018) 1 Henderson, C., at Florida (Sep 08, 2018) 1 Brian Cole, vs #14 Mississippi St. (Sep 22, 2018)	Long Punt	82	Braden Mann, at TAMU (Oct 06, 2018)
Long Punt Return 43 Roshauud Paul, at TAMU (Oct 06, 2018) Long Kickoff Return 30 LEWIS, Kobe, vs Central Michigan (Sep 01, 2018) Tackles 14 REED, Devonni, vs Central Michigan (Sep 01, 2018) Sacks 2.0 Kingsley Keke, at TAMU (Oct 06, 2018) Tackles For Loss 2.0 Jeffery Simmons, vs #14 Mississippi St. (Sep 22, 2018) 2.0 Braxton Hoyett, vs #14 Mississippi St. (Sep 22, 2018) 2.0 T.J. Brunson, vs South Carolina (Sep 29, 2018) 2.0 Kingsley Keke, at TAMU (Oct 06, 2018) 2.0 Otaro Alaka, at TAMU (Oct 06, 2018) 2.0 J. Madubuike, at TAMU (Oct 06, 2018) 1 KRESKI, Gage, vs Central Michigan (Sep 01, 2018) 1 CRAWFORD, X., vs Central Michigan (Sep 01, 2018) 1 Henderson, C., at Florida (Sep 08, 2018) 1 Brian Cole, vs #14 Mississippi St. (Sep 22, 2018)	Punts inside 20	3	SHELDON, Jack, vs Central Michigan (Sep 01, 2018)
Long Kickoff Return 30 LEWIS, Kobe, vs Central Michigan (Sep 01, 2018) Tackles 14 REED, Devonni, vs Central Michigan (Sep 01, 2018) Sacks 2.0 Kingsley Keke, at TAMU (Oct 06, 2018) Tackles For Loss 2.0 Jeffery Simmons, vs #14 Mississippi St. (Sep 22, 2018) 2.0 Braxton Hoyett, vs #14 Mississippi St. (Sep 22, 2018) 2.0 T.J. Brunson, vs South Carolina (Sep 29, 2018) 2.0 Kingsley Keke, at TAMU (Oct 06, 2018) 2.0 Otaro Alaka, at TAMU (Oct 06, 2018) 2.0 J. Madubuike, at TAMU (Oct 06, 2018) 1 KRESKI, Gage, vs Central Michigan (Sep 01, 2018) 1 CRAWFORD, X., vs Central Michigan (Sep 01, 2018) 1 Henderson, C., at Florida (Sep 08, 2018) 1 Brian Cole, vs #14 Mississippi St. (Sep 22, 2018)		3	Tucker Day, vs #14 Mississippi St. (Sep 22, 2018)
Tackles 14 REED, Devonni, vs Central Michigan (Sep 01, 2018) Sacks 2.0 Kingsley Keke, at TAMU (Oct 06, 2018) Tackles For Loss 2.0 Jeffery Simmons, vs #14 Mississippi St. (Sep 22, 2018) 2.0 Braxton Hoyett, vs #14 Mississippi St. (Sep 22, 2018) 2.0 T.J. Brunson, vs South Carolina (Sep 29, 2018) 2.0 Kingsley Keke, at TAMU (Oct 06, 2018) 2.0 Otaro Alaka, at TAMU (Oct 06, 2018) 2.0 J. Madubuike, at TAMU (Oct 06, 2018) 1 KRESKI, Gage, vs Central Michigan (Sep 01, 2018) 1 CRAWFORD, X., vs Central Michigan (Sep 01, 2018) 1 Henderson, C., at Florida (Sep 08, 2018) 1 Brian Cole, vs #14 Mississippi St. (Sep 22, 2018)	Long Punt Return	43	Roshauud Paul, at TAMU (Oct 06, 2018)
Sacks 2.0 Kingsley Keke, at TAMU (Oct 06, 2018) Tackles For Loss 2.0 Jeffery Simmons, vs #14 Mississippi St. (Sep 22, 2018) 2.0 Braxton Hoyett, vs #14 Mississippi St. (Sep 22, 2018) 2.0 T.J. Brunson, vs South Carolina (Sep 29, 2018) 2.0 Kingsley Keke, at TAMU (Oct 06, 2018) 2.0 Otaro Alaka, at TAMU (Oct 06, 2018) 2.0 J. Madubuike, at TAMU (Oct 06, 2018) Interceptions 1 KRESKI, Gage, vs Central Michigan (Sep 01, 2018) 1 CRAWFORD, X., vs Central Michigan (Sep 01, 2018) 1 Henderson, C., at Florida (Sep 08, 2018) 1 Brian Cole, vs #14 Mississippi St. (Sep 22, 2018)	Long Kickoff Return	30	LEWIS, Kobe, vs Central Michigan (Sep 01, 2018)
Tackles For Loss 2.0 Jeffery Simmons, vs #14 Mississippi St. (Sep 22, 2018) 2.0 Braxton Hoyett, vs #14 Mississippi St. (Sep 22, 2018) 2.0 T.J. Brunson, vs South Carolina (Sep 29, 2018) 2.0 Kingsley Keke, at TAMU (Oct 06, 2018) 2.0 Otaro Alaka, at TAMU (Oct 06, 2018) 2.0 J. Madubuike, at TAMU (Oct 06, 2018) Interceptions 1 KRESKI, Gage, vs Central Michigan (Sep 01, 2018) 1 CRAWFORD, X., vs Central Michigan (Sep 01, 2018) 1 Henderson,C., at Florida (Sep 08, 2018) 1 Brian Cole, vs #14 Mississippi St. (Sep 22, 2018)	Tackles	14	REED, Devonni, vs Central Michigan (Sep 01, 2018)
2.0 Braxton Hoyett, vs #14 Mississippi St. (Sep 22, 2018) 2.0 T.J. Brunson, vs South Carolina (Sep 29, 2018) 2.0 Kingsley Keke, at TAMU (Oct 06, 2018) 2.0 Otaro Alaka, at TAMU (Oct 06, 2018) 2.0 J. Madubuike, at TAMU (Oct 06, 2018) Interceptions 1 KRESKI, Gage, vs Central Michigan (Sep 01, 2018) 1 CRAWFORD, X., vs Central Michigan (Sep 01, 2018) 1 Henderson, C., at Florida (Sep 08, 2018) 1 Brian Cole, vs #14 Mississippi St. (Sep 22, 2018)	Sacks	2.0	Kingsley Keke, at TAMU (Oct 06, 2018)
2.0 T.J. Brunson, vs South Carolina (Sep 29, 2018) 2.0 Kingsley Keke, at TAMU (Oct 06, 2018) 2.0 Otaro Alaka, at TAMU (Oct 06, 2018) 2.0 J. Madubuike, at TAMU (Oct 06, 2018) Interceptions 1 KRESKI, Gage, vs Central Michigan (Sep 01, 2018) 1 CRAWFORD, X., vs Central Michigan (Sep 01, 2018) 1 Henderson, C., at Florida (Sep 08, 2018) 1 Brian Cole, vs #14 Mississippi St. (Sep 22, 2018)	Tackles For Loss	2.0	Jeffery Simmons, vs #14 Mississippi St. (Sep 22, 2018)
2.0 Kingsley Keke, at TAMU (Oct 06, 2018) 2.0 Otaro Alaka, at TAMU (Oct 06, 2018) 2.0 J. Madubuike, at TAMU (Oct 06, 2018) Interceptions 1 KRESKI, Gage, vs Central Michigan (Sep 01, 2018) 1 CRAWFORD, X., vs Central Michigan (Sep 01, 2018) 1 Henderson, C., at Florida (Sep 08, 2018) 1 Brian Cole, vs #14 Mississippi St. (Sep 22, 2018)			, , , , , , , , , , , , , , , , , , , ,
2.0 Otaro Alaka, at TAMU (Oct 06, 2018) 2.0 J. Madubuike, at TAMU (Oct 06, 2018) Interceptions 1 KRESKI, Gage, vs Central Michigan (Sep 01, 2018) 1 CRAWFORD, X., vs Central Michigan (Sep 01, 2018) 1 Henderson, C., at Florida (Sep 08, 2018) 1 Brian Cole, vs #14 Mississippi St. (Sep 22, 2018)			T.J. Brunson, vs South Carolina (Sep 29, 2018)
2.0 J. Madubuike, at TAMU (Oct 06, 2018) Interceptions 1 KRESKI, Gage, vs Central Michigan (Sep 01, 2018) 1 CRAWFORD, X., vs Central Michigan (Sep 01, 2018) 1 Henderson, C., at Florida (Sep 08, 2018) 1 Brian Cole, vs #14 Mississippi St. (Sep 22, 2018)			
Interceptions 1 KRESKI, Gage, vs Central Michigan (Sep 01, 2018) 1 CRAWFORD, X., vs Central Michigan (Sep 01, 2018) 1 Henderson,C., at Florida (Sep 08, 2018) 1 Brian Cole, vs #14 Mississippi St. (Sep 22, 2018)			
1 CRAWFORD, X., vs Central Michigan (Sep 01, 2018) 1 Henderson, C., at Florida (Sep 08, 2018) 1 Brian Cole, vs #14 Mississippi St. (Sep 22, 2018)			
 Henderson, C., at Florida (Sep 08, 2018) Brian Cole, vs #14 Mississippi St. (Sep 22, 2018) 	Interceptions		
1 Brian Cole, vs #14 Mississippi St. (Sep 22, 2018)			
1 Rashad Fenton, vs South Carolina (Sen 29, 2018)			
1 Mashad Ferrori, vs South Carolina (Sep 25, 2010)		1	Rashad Fenton, vs South Carolina (Sep 29, 2018)

OPPONENT TEAM GAME HIGHS

Rushes	45	at TAMU (Oct 06, 2018)
Yards Rushing	164	at TAMU (Oct 06, 2018)
Yards Per Rush	5.8	vs Murray State (Sep 15, 2018)
TD Rushes	1	vs Central Michigan (Sep 01, 2018)
	1	vs Murray State (Sep 15, 2018)
	1	vs #14 Mississippi St. (Sep 22, 2018)
	1	at TAMU (Oct 06, 2018)
Pass attempts	41	vs Murray State (Sep 15, 2018)
Pass completions	20	vs Murray State (Sep 15, 2018)
Yards Passing	232	at Florida (Sep 08, 2018)
Yards Per Pass	7.5	at TAMU (Oct 06, 2018)
TD Passes	2	at Florida (Sep 08, 2018)
	2	at TAMU (Oct 06, 2018)
Total Plays	75	at TAMU (Oct 06, 2018)
Total Offense	390	at TAMU (Oct 06, 2018)
Yards Per Play	5.2	at Florida (Sep 08, 2018)
Points	20	vs Central Michigan (Sep 01, 2018)
	20	at TAMU (Oct 06, 2018)
Sacks By	6	at TAMU (Oct 06, 2018)
First Downs	24	at Florida (Sep 08, 2018)
Penalties	16	vs #14 Mississippi St. (Sep 22, 2018)
Penalty Yards	139	vs #14 Mississippi St. (Sep 22, 2018)
Turnovers	4	vs South Carolina (Sep 29, 2018)
Interceptions By	2	vs Central Michigan (Sep 01, 2018)
Punts	9	vs Central Michigan (Sep 01, 2018)
Punting Avg	59.6	at TAMU (Oct 06, 2018)
Long Punt	82	at TAMU (Oct 06, 2018)
Punts inside 20	3	vs Central Michigan (Sep 01, 2018)
	3	vs #14 Mississippi St. (Sep 22, 2018)
Long Punt Return	43	at TAMU (Oct 06, 2018)

The Automated ScoreBook Kentucky Team Game-by-Game (as of Oct 07, 2018) All games

TEAM STATISTICS

			Rushin	g		ı	Receivir	ng		Pas	sing			Kid	k Retu	urns		Pu	nt Ret	urns		tot
Date	Opponent	no.	yds	td	lg	no.	yds	td	lg	cmp-att-int	yds	td	lg	no.	yds	td	lg	no.	yds	td	Ig	off
Sep 01	CENTRAL MICHIGAN	43	299	4	55	15	128	1	24	15-27-2	128	1	24	5	102	0	23	4	41	0	21	427
Sep 08	at Florida	41	303	1	44	11	151	2	54	11-16-1	151	2	54	2	33	0	19	0	0	0	0	454
Sep 15	MURRAY STATE	43	245	4	42	24	283	2	40	24-31-0	283	2	40	2	9	0	9	1	2	0	2	528
Sep 22	#14 MISSISSIPPI ST.	47	229	4	36	8	71	0	23	8-14-1	71	0	23	2	36	0	23	0	0	0	0	300
Sep 29	SOUTH CAROLINA	46	195	3	24	13	132	0	21	13-20-1	132	0	21	1	42	0	42	1	7	0	7	327
Oct 06 at TAMU		30	70	0	11	13	108	1	54	13-20-0	108	1	54	0	0	0	0	2	1	0	5	178
Kentucky 250 1341 16 55					84	873	6	54	84-128-5	873	6	54	12	222	0	42	8	51	0	21	2214	
,					105	1113	5	58	105-202-7	1113	5	58	14	265	0	30	12	113	0	43	1819	

Games: 6 • Avg/rush: 5.4 • Avg/catch: 10.4 • Pass effic: 130.57 • KR avg: 18.5 • PR avg: 6.4 • All purpose avg/game: 433.5 • Total offense avg/gm: 369.0

		Ta	ckles		Sacks	Fur	nble	Pass I	Defens	е	blkd	PAT A	Attempt	s		off	
Date Opponent	ua	a	total	tfl-yds	no-yds	ff	fr-yds	int-yds	qbh	brup	kick	kick	rush	rcv	saf	t/o	pts
Sep 01 CENTRAL MICHIGAN	40	40	80	6.0-24	2.0-16	0	0-0	0-0	4	1	0	5-5	0	0	0	0	35
Sep 08 at Florida	29	30	59	4.0-19	2.0-14	1	1-20	1-15	4	6	0	3-3	0	0	0	6	27
Sep 15 MURRAY STATE	28	24	52	4.0-9	1.0-1	1	0-0	1-18	6	11	0	6-6	0	0	0	7	48
Sep 22 #14 MISSISSIPPI ST.	32	26	58	4.0-27	3.0-23	0	0-0	1-35	4	6	0	4-4	0	0	0	7	28
Sep 29 SOUTH CAROLINA	39	22	61	7.0-32	4.0-24	3	1-0	3-27	2	5	0	3-3	0	0	0	10	24
Oct 06 at TAMU	46	28	74	9.0-35	4.0-27	1	1-40	1-19	2	3	0	2-2	0	0	0	7	14
Kentucky	214	170	384	34.0-146	16.0-105	6	3-60	7-114	22	32	0	23-23	0	0	0	37	176
-	215	186	401	37.0-122	10.0-61	7	3-20	5-36	7	11	0	8-8	0	0	0	20	83

					Pun	ting					Field	Goals		Ki	ckoffs		
Date	Opponent	no.	yds	avg	long	blkd	tb	fc	50+	i20	md-att	long blkd	no.	yds	avg	tb	ob
Sep 01	CENTRAL MICHIGAN	4	200	50.0	54	0	0	0	3	2	0-0	0 (6	383	63.8	1	0
Sep 08	at Florida	4	157	39.2	43	0	0	1	0	2	0-0	0 (4	260	65.0	2	0
Sep 15	MURRAY STATE	1	54	54.0	54	0	0	0	1	1	2-2	40 (9	582	64.7	8	0
Sep 22	#14 MISSISSIPPI ST.	5	221	44.2	49	0	1	1	0	2	0-1	0 (5	300	60.0	2	0
Sep 29	SOUTH CAROLINA	4	190	47.5	52	0	0	1	2	4	1-2	29 (5	257	51.4	1	0
Oct 06	at TAMU	10	487	48.7	63	0	0	4	4	3	0-1	0 (3	179	59.7	2	0
Kentuck	ХУ	28	1309	46.8	63	0	1	7	10	14	3-6	40 (32	1961	61.3	16	0
		33	1482	44.9	82	0	5	4	10	10	5-8	29 (19	1158	60.9	6	0

The Automated ScoreBook Kentucky Opponent Game-by-Game (as of Oct 07, 2018) All games

OPPONENT STATISTICS

			Rushin	g		I	Receivir	ıg		Pas	ssing			Kid	k Retu	ırns		Pu	nt Reti	ırns		tot
Date	Opponent	no.	yds	td	lg	no.	yds	td	lg	cmp-att-int	yds	td	lg	no.	yds	td	Ig	no.	yds	td	lg	off
Sep 01	CENTRAL MICHIGAN	39	118	1	17	17	137	0	34	17-27-0	137	0	34	5	97	0	30	2	1	0	1	255
Sep 08	at Florida	29	118	0	21	17	232	2	30	17-38-1	232	2	30	2	47	0	28	1	25	0	25	350
Sep 15	MURRAY STATE	21	122	1	34	20	180	0	37	20-41-1	180	0	37	1	22	0	22	1	0	0	0	302
Sep 22	#14 MISSISSIPPI ST.	28	56	1	12	16	145	0	24	16-32-1	145	0	24	3	60	0	22	2	3	0	3	201
Sep 29	SOUTH CAROLINA	35	128	0	20	17	193	1	58	17-34-3	193	1	58	2	27	0	16	2	19	0	21	321
Oct 06	at TAMU	45	164	1	21	18	226	2	46	18-30-1	226	2	46	1	12	0	12	4	65	0	43	390
Opponent	S	197	706	4	34	105	1113	5	58	105-202-7	1113	5	58	14	265	0	30	12	113	0	43	1819
		250	1341	16	55	84	873	6	54	84-128-5	873	6	54	12	222	0	42	8	51	0	21	2214

Games: 6 • Avg/rush: 3.6 • Avg/catch: 10.6 • Pass effic: 99.50 • KR avg: 18.9 • PR avg: 9.4 • All purpose avg/game: 372.2 • Total offense avg/gm: 303.2

			Tac	ckles	- 1	Sacks	Fun	nble	Pass I	Defens	e	blkd	PAT A	Attempt	s		off	
Date Opp	ponent	ua	a	total	tfl-yds	no-yds	ff	fr-yds	int-yds	qbh	brup	kick	kick	rush	rcv	saf	t/o	pts
Sep 01 CEI	NTRAL MICHIGAN	47	18	65	2.0-5	0.0-0	2	2-20	2-36	3	4	0	2-2	0	0	0	20	20
Sep 08 at F	Florida	17	64	81	3.0-5	0.0-0	1	1-0	1-0	0	2	0	1-1	0	0	0	0	16
Sep 15 MU	JRRAY STATE	50	22	72	6.0-22	1.0-6	2	0-0	0-0	0	1	0	1-1	0	0	0	0	10
Sep 22 #14	4 MISSISSIPPI ST.	34	30	64	10.0-41	3.0-30	0	0-0	1-0	0	0	0	1-1	0	0	0	0	7
Sep 29 SO	UTH CAROLINA	41	28	69	8.0-17	0.0-0	0	0-0	1-0	1	2	0	1-1	0	0	0	0	10
Oct 06 at T	TAMU	26	24	50	8.0-32	6.0-25	2	0-0	0-0	3	2	0	2-2	0	0	0	0	20
Opponents		215	186	401	37.0-122	10.0-61	7	3-20	5-36	7	11	0	8-8	0	0	0	20	83
		214	170	384	34.0-146	16.0-105	6	3-60	7-114	22	32	0	23-23	0	0	0	37	176

					Pun	iting					Field	Goals			Ki	ckoffs		
Date	Opponent	no.	yds	avg	long	blkd	tb	fc	50+	i20	md-att	long b	lkd	no.	yds	avg	tb	ob
Sep 01	CENTRAL MICHIGAN	9	420	46.7	64	0	1	0	3	3	2-2	26	0	5	298	59.6	0	0
Sep 08	at Florida	3	109	36.3	49	0	1	1	0	1	1-2	29	0	4	262	65.5	2	0
Sep 15	MURRAY STATE	5	199	39.8	55	0	0	0	1	1	1-1	29	0	2	95	47.5	0	0
Sep 22	#14 MISSISSIPPI ST.	8	301	37.6	59	0	0	2	1	3	0-0	0	0	2	114	57.0	0	0
Sep 29	SOUTH CAROLINA	3	155	51.7	66	0	1	1	1	0	1-2	29	0	3	194	64.7	1	0
Oct 06	at TAMU	5	298	59.6	82	0	2	0	4	2	0-1	0	0	3	195	65.0	3	0
Opponer	nts	33	1482	44.9	82	0	5	4	10	10	5-8	29	0	19	1158	60.9	6	0
		28	1309	46.8	63	0	1	7	10	14	3-6	40	0	32	1961	61.3	16	0

The Automated ScoreBook Kentucky Team Game-by-Game Comparison (as of Oct 07, 2018) All games

			First I	Downs		Rushing	Passing		Total Offense	Return	Turn-
Opponent	Score	Total	Rush	Pass	Pen	Number-Yards	Comp-Att-Int	Yards	Plays-Yards	Yards	Overs
CENTRAL MICHIGAN	35 - 20	27 / 11	15 / 7	8 / 3	4 / 1	43-299 / 39-118	15-27-2 / 17-27-0	128 / 137	70-427 / 66-255	143 / 154	4 / 0
Florida	27 - 16	20 / 24	15 / 5	5 / 14	0 / 5	41-303 / 29-118	11-16-1 / 17-38-1	151 / 232	57-454 / 67-350	68 / 72	2 / 2
MURRAY STATE	48 - 10	28 / 17	14 / 7	13 / 8	1 / 2	43-245 / 21-122	24-31-0 / 20-41-1	283 / 180	74-528 / 62-302	29 / 22	0 / 1
#14 MISSISSIPPI ST.	28 - 7	18 / 11	11 / 5	3 / 6	4 / 0	47-229 / 28-56	8-14-1 / 16-32-1	71 / 145	61-300 / 60-201	71 / 63	1 / 1
SOUTH CAROLINA	24 - 10	19 / 20	11 / 11	7 / 8	1 / 1	46-195 / 35-128	13-20-1 / 17-34-3	132 / 193	66-327 / 69-321	76 / 46	1 / 4
TAMU	14 - 20	8 / 21	5 / 10	3 / 9	0 / 2	30-70 / 45-164	13-20-0 / 18-30-1	108 / 226	50-178 / 75-390	60 / 77	0 / 2
Totals	176 - 83	120 / 104	71 / 45	39 / 48	10 / 11	250-1341 / 197-706	84-128-5 / 105-202-7	873 / 1113	378-2214 / 399-1819	447 / 434	8 / 10

	3rd Down	4th Down	Time of	ТОР	Avg	Avg	Avg	Punting	Penalties	
Opponent	Conversions	Conversions	Possession	Margin	Yds/Rush	Yds/Pass	Yds/Play	Number-Avg	Number-Yards	Sacks
CENTRAL MICHIGAN	7-13 / 6-18	0-1 / 0-1	28:08 / 31:52	-3:44	7.0 / 3.0	4.7 / 5.1	6.1 / 3.9	4-50.0 / 9-46.7	3-40 / 12-106	2 / 0
Florida	9-13 / 7-13	0-0 / 1-1	31:10 / 28:50	2:20	7.4 / 4.1	9.4 / 6.1	8.0 / 5.2	4-39.2 / 3-36.3	12-114 / 6-55	2 / 0
MURRAY STATE	6-12 / 9-16	3-3 / 0-2	35:55 / 24:05	11:50	5.7 / 5.8	9.1 / 4.4	7.1 / 4.9	1-54.0 / 5-39.8	7-67 / 8-60	1 / 1
#14 MISSISSIPPI ST.	3-10 / 7-17	1-1 / 0-1	30:57 / 29:03	1:54	4.9 / 2.0	5.1 / 4.5	4.9 / 3.3	5-44.2 / 8-37.6	5-42 / 16-139	3 / 3
SOUTH CAROLINA	3-11 / 5-15	1-1 / 2-3	34:44 / 25:16	9:28	4.2 / 3.7	6.6 / 5.7	5.0 / 4.7	4-47.5 / 3-51.7	11-115 / 11-94	4 / 0
TAMU	2-13 / 7-17	0-0 / 1-2	25:02 / 34:58	-9:56	2.3 / 3.6	5.4 / 7.5	3.6 / 5.2	10-48.7 / 5-59.6	8-52 / 6-25	4 / 6
Totals	30-72 / 41-96	5-6 / 4-10	185:56 / 174:04	11:52	5.4 / 3.6	6.8 / 5.5	5.9 / 4.6	28-46.8 / 33-44.9	46-430 / 59-479	16 / 10

Note: Game totals are displayed in the format TEAM/OPPONENT for each category

The Automated ScoreBook Kentucky By-Quarter Statistics (as of Oct 07, 2018) All games

3rd-Down Conversions

Date	Opponent		Score	Overa	all	1st C)tr	2nd (2tr	3rd (2tr	4th C)tr	Overtin	ne
Sep 01, 2018	CENTRAL MICHIGAN	W	35-20	7-13	53.8	2-4	50.0	1-2	50.0	1-3	33.3	3-4	75.0		
Sep 08, 2018	at Florida	W	27-16	9-13	69.2	2-2	100.0	3-4	75.0	3-3	100.0	1-4	25.0		
Sep 15, 2018	MURRAY STATE	W	48-10	6-12	50.0	1-2	50.0	3-5	60.0	2-4	50.0	0-1	0.0		
Sep 22, 2018	#14 MISSISSIPPI ST.	W	28-7	3-10	30.0	1-4	25.0	1-3	33.3	1-1	100.0	0-2	0.0		
Sep 29, 2018	SOUTH CAROLINA	W	24-10	3-11	27.3	1-3	33.3	2-2	100.0	0-4	0.0	0-2	0.0		
Oct 06, 2018	at TAMU	L	14-20	2-13	15.4	2-4	50.0	0-3	0.0	0-2	0.0	0-3	0.0	0-1	0.0
	Kentucky			30-72	41.7	9-19	47.4	10-19	52.6	7-17	41.2	4-16	25.0	0-1	0.0
	Opponents			41-96	42.7	10-22	45.5	11-25	44.0	8-23	34.8	12-26	46.2	0-0	0.0

4th-Down Conversions

Date	Opponent		Score	Over	all	1st Qt	tr	2nd (2tr	3rd	Qtr	4th (2tr	Overtir	ne
Sep 01, 2018	CENTRAL MICHIGAN	W	35-20	0-1	0.0	0-0	0.0	0-0	0.0	0-0	0.0	0-1	0.0		
Sep 08, 2018	at Florida	W	27-16	0-0	0.0	0-0	0.0	0-0	0.0	0-0	0.0	0-0	0.0		
Sep 15, 2018	MURRAY STATE	W	48-10	3-3	100.0	0-0	0.0	1-1	100.0	1-1	100.0	1-1	100.0		
Sep 22, 2018	#14 MISSISSIPPI ST.	W	28-7	1-1	100.0	0-0	0.0	0-0	0.0	0-0	0.0	1-1	100.0		
Sep 29, 2018	SOUTH CAROLINA	W	24-10	1-1	100.0	0-0	0.0	0-0	0.0	1-1	100.0	0-0	0.0		
Oct 06, 2018	at TAMU	L	14-20	0-0	0.0	0-0	0.0	0-0	0.0	0-0	0.0	0-0	0.0	0-0	0.0
	Kentucky			5-6	83.3	0-0	0.0	1-1	100.0	2-2	100.0	2-3	66.7	0-0	0.0
	Opponents			4-10	40.0	0-0	0.0	1-3	33.3	0-0	0.0	3-7	42.9	0-0	0.0

Time of Possession

Date	Opponent		Score	Overall	1st Qtr	2nd Qtr	3rd Qtr	4th Qtr	Overtime
Sep 01, 2018	CENTRAL MICHIGAN	W	35-20	28:08	7:31	4:47	7:02	8:48	
Sep 08, 2018	at Florida	W	27-16	31:10	4:33	9:25	8:48	8:24	
Sep 15, 2018	MURRAY STATE	W	48-10	35:55	8:30	10:09	10:54	6:22	
Sep 22, 2018	#14 MISSISSIPPI ST.	W	28-7	30:57	9:48	5:32	6:15	9:22	
Sep 29, 2018	SOUTH CAROLINA	W	24-10	34:44	8:51	10:11	9:42	6:00	
Oct 06, 2018	at TAMU	L	14-20	25:02	9:10	4:33	5:21	5:58	0:00
	Kentucky		Total	185:56	48:23	44:37	48:02	44:54	0:00
			Avg.	30:59	8:03	7:26	8:00	7:29	0:00
	Opponents		Total	174:04	41:37	45:23	41:58	45:06	0:00
			Avg.	29:00	6:56	7:33	6:59	7:31	0:00

The Automated ScoreBook Kentucky Passing Game-by-Game (as of Oct 07, 2018) All games

#3 Terry Wilson	Comp	Att	Int	Pct	Yards	TD	Long	Sacked	Effic
Central Michigan	11	18	2	61.1	78	0	21	0-0	75.29
Florida	11	16	1	68.8	151	2	54	0-0	176.77
Murray State	19	25	0	76.0	163	0	25	1-6	130.77
#14 Mississippi St.	8	14	1	57.1	71	0	23	3-30	85.46
South Carolina	13	20	1	65.0	132	0	21	0-0	110.44
TAMU	13	20	0	65.0	108	1	54	6-25	126.86
TOTALS	75	113	5	66.4	703	3	54	10-61	118.54
#12 Gunnar Hoak	Comp	Att	Int	Pct	Yards	TD	Long	Sacked	Effic
Central Michigan	4	9	0	44.4	50	1	24	0-0	127.78
Murray State	4	5	0	80.0	77	1	40	0-0	275.36
TOTALS	8	14	0	57.1	127	2	40	0-0	180.49
#26 Benny Snell	Comp	Att	Int	Pct	Yards	TD	Long	Sacked	Effic
Murray State	1	1	0	100.0	43	1	0	0-0	791.20
TOTALS	1	1	0	100.0	43	1	0	0-0	791.20

The Automated ScoreBook Kentucky Red-Zone Results (as of Oct 07, 2018) All games

Kentucky Inside Opponent Red-Zone

				Times	Times	Total		Rush	Pass	FGs		Failed	to sco	re inside	RZ	
Date	Opponent		Score	In RZ	Scored	Pts	TDs	TDs	TDs	Made	FGA	Down	Int	Fumb	Half	Game
Sep 01, 2018	CENTRAL MICHIGAN	W	35-20	2	2	14	2	2	0	0	0	0	0	0	0	0
Sep 08, 2018	at Florida	W	27-16	0	0	0	0	0	0	0	0	0	0	0	0	0
Sep 15, 2018	MURRAY STATE	W	48-10	5	5	27	3	3	0	2	0	0	0	0	0	0
Sep 22, 2018	#14 MISSISSIPPI ST.	W	28-7	4	2	14	2	2	0	0	1	0	0	0	1	0
Sep 29, 2018	SOUTH CAROLINA	W	24-10	4	3	17	2	2	0	1	0	0	1	0	0	0
Oct 06, 2018	at TAMU	L	14-20	1	0	0	0	0	0	0	1	0	0	0	0	0
•	Totals			16	12	72	9	9	0	3	2	0	1	0	1	0
	12 of 16 (75.0%)															

Opponents Inside Kentucky Red-Zone

			1	Times	Times	Total		Rush	Pass	FGs		Failed	to sco	re inside	RZ	
Date	Opponent		Score	In RZ	Scored	Pts	TDs	TDs	TDs	Made	FGA	Down	Int	Fumb	Half	Game
Sep 01, 2018	CENTRAL MICHIGAN	W	35-20	3	3	13	1	1	0	2	0	0	0	0	0	0
Sep 08, 2018	at Florida	W	27-16	4	3	16	2	0	2	1	1	0	0	0	0	0
Sep 15, 2018	MURRAY STATE	W	48-10	2	1	3	0	0	0	1	0	1	0	0	0	0
Sep 22, 2018	#14 MISSISSIPPI ST.	W	28-7	1	1	7	1	1	0	0	0	0	0	0	0	0
Sep 29, 2018	SOUTH CAROLINA	W	24-10	2	1	3	0	0	0	1	0	0	1	0	0	0
Oct 06, 2018	at TAMU	L	14-20	3	2	13	2	1	1	0	1	0	0	0	0	0
	Totals			15	11	55	6	3	3	5	2	1	1	0	0	0
	11 of 15 (73.3%)															

The Automated ScoreBook Kentucky Rushing/Receiving Game-by-Game (as of Oct 07, 2018) All games

RUSHING	No-Yds/TD	CMU	UF	MUR	MS	SC	TAMU
Benny Snell	128-699/8	20-125/2	27-175/0	15-75/1	25-165/4	28-99/1	13-60/0
Terry Wilson	66-304/3	9-38/0	10-105/1	13-80/1	11-18/0	9-59/1	14-4/0
Asim Rose	36-237/4	8-104/2	4-23/0	5-19/1	9-47/0	7-38/1	3-6/0
Sihiem King	12-58/0	6-32/0	DNP	6-26/0	DNP	DNP	DNP
Chris Rodriguez	2-43/0	DNP	DNP	2-43/0	DNP	DNP	DNP
Danny Clark	1-2/1	DNP	DNP	1-2/1	DNP	DNP	DNP
Team	52/0	DNP	DNP	1-0/0	21/0	21/0	DNP
RECEIVING	No-Yds/TD	CMU	UF	MUR	MS	SC	TAMU
Lynn Bowden Jr.	27-273/2	5-17/0	4-79/1	8-89/0	3-15/0	4-18/0	3-55/1
C.J. Conrad	16-114/0	3-9/0	2-3/0	3-24/0	2-22/0	3-31/0	3-25/0
David Bouvier	6-112/2	3-48/1	2-43/1	-	-	1-21/0	-
Dorian Baker	9-100/0	1-21/0	-	4-25/0	1-23/0	2-29/0	1-2/0
Clevan Thomas	3-63/0	1-12/0	-	2-51/0	DNP	DNP	DNP
Benny Snell	8-47/0	1-7/0	2-8/0	-	-	1-14/0	4-18/0
Allen Dailey	2-38/1	-	-	2-38/1	-	-	-
Josh Ali	5-34/0	1-14/0	-	1-1/0	1-6/0	1-8/0	1-5/0
T. Richardson	2-23/0	-	1-18/0	-	1-5/0	-	-
Isaiah Epps	2-19/0	-	-	1-8/0	-	1-11/0	-
Justin Rigg	1-5/0	-	-	1-5/0	-	-	-
Asim Rose	1-3/0	-	-	-	-	-	1-3/0
Akeem Hayes	11/0	DNP	DNP	11/0	DNP	DNP	DNP
Terry Wilson	16/0	-	-	16/0	-	-	-

The Automated ScoreBook Kentucky All-Purpose Yards Game-by-Game (as of Oct 07, 2018) All games

ALL-PURPOSE YARDS	Total	CMU	UF	MUR	MS	SC	TAMU
Benny Snell	746	132	183	75	165	113	78
Lynn Bowden Jr.	495	119	112	98	51	60	55
Terry Wilson	298	38	105	74	18	59	4
Asim Rose	240	104	23	19	47	38	9
David Bouvier	163	89	43	2	-	28	1
C.J. Conrad	114	9	3	24	22	31	25
Dorian Baker	100	21	-	25	23	29	2
Clevan Thomas	63	12	-	51	DNP	DNP	DNP
Sihiem King	58	32	DNP	26	DNP	DNP	DNP
Darius West	51	-	15	-	-	17	19
Zy'Aire Hughes	49	DNP	DNP	49	DNP	DNP	DNP
Chris Rodriguez	43	DNP	DNP	43	DNP	DNP	DNP
Allen Dailey	38	-	-	38	-	-	-
Tyrell Ajian	35	-	-	-	35	-	-
Josh Ali	34	14	-	1	6	8	5
T. Richardson	23	-	18	-	5	-	-
Isaiah Epps	19	-	-	8	-	11	-
Jamin Davis	18	-	-	18	-	-	-
Mike Edwards	13	-	-	-	-	13	-
Justin Rigg	5	-	-	5	-	-	-
Danny Clark	2	DNP	DNP	2	DNP	DNP	DNP
Akeem Hayes	-1	DNP	DNP	-1	DNP	DNP	DNP
Team	-2	-	-	-	-1	-1	-
Derrick Baity	-3	-	-	-	-	-3	-

The Automated ScoreBook Kentucky Return Stats Game-by-Game (as of Oct 07, 2018) All games

PUNT RETURNS	No-Yds	CMU	UF	MUR	MS	SC	TAMU
David Bouvier	8-51	4-41	-	1-2	-	1-7	2-1
KICK RETURNS	No-Yds	CMU	UF	MUR	MS	SC	TAMU
Lynn Bowden Jr.	11-222	5-102	2-33	1-9	2-36	1-42	-
Brenden Bates	1-0	DNP	DNP	1-0	DNP	DNP	DNP
INT. RETURNS	No-Yds	CMU	UF	MUR	MS	SC	TAMU
Darius West	3-51	-	1-15	-	-	1-17	1-19
Tyrell Ajian	1-35	-	-	-	1-35	-	-
Mike Edwards	1-13	-	-	-	-	1-13	-
Derrick Baity	13	-	-	-	-	13	-
Jamin Davis	1-18	-	-	1-18	-	-	-
FUMBLE RETURNS	No-Yds	CMU	UF	MUR	MS	SC	TAMU
Darius West	1-40	-	-	-	-	-	1-40
D. Robinson	1-20	-	1-20	-	-	-	-

The Automated ScoreBook Kentucky Total Tackles Game-by-Game (as of Oct 07, 2018) All games

Total Tackles	UA-A	Total	CMU	UF	MUR	MS	SC	TAMU
Darius West	25-22	47	4-3	5-3	3-1	4-5	5-4	4-6
Kash Daniel	21-20	41	5-6	4-7	1-2	4-3	3-2	4-0
Josh Allen	21-16	37	6-4	1-4	1-3	3-3	6-2	4-0
Mike Edwards	24-9	33	1-1	4-2	3-2	5-1	4-1	7-2
Jordan Jones	10-21	31	2-6	1-5	1-1	2-6	2-3	2-0
Derrick Baity	12-8	20	0-2	1-2	3-1	3-0	1-2	4-1
Jamar Watson	11-6	17	5-1	1-0	DNP	1-3	1-1	3-1
DeAndre Square	4-10	14	1-2	0-2	0-2	-	1-0	2-4
Phil Hoskins	5-9	14	1-2	2-0	0-2	-	0-3	2-2
Chris Oats	5-5	10	-	-	0-1	1-0	2-2	2-2
Lonnie Johnson	7-3	10	1-0	0-3	-	-	3-0	3-0
Calvin Taylor	6-3	9	2-1	-	1-0	1-1	2-0	0-1
Jordan Griffin	5-4	9	-	2-2	1-0	DNP	0-1	2-1
D. Robinson	5-4	9	2-1	1-0	0-1	2-1	-	0-1
Chris Westry	8-0	8	1-0	1-0	2-0	1-0	1-0	2-0
Tymere Dubose	3-5	8	0-3	-	1-1	1-1	1-0	-
Kordell Looney	5-3	8	0-3	1-0	-	1-0	1-0	2-0
Jamin Davis	5-2	7	1-0	-	2-2	1-0	1-0	-
Quinton Bohanna	2-4	6	1-1	-	DNP	-	1-1	0-2
Zach Johnson	5-1	6	2-0	1-0	-	1-1	1-0	-
T.J. Carter	2-4	6	0-2	2-0	-	0-1	-	0-1
Yusuf Corker	2-3	5	1-1	-	0-1	-	1-0	0-1
Kengera Daniel	3-1	4	1-0	-	2-1	DNP	DNP	DNP
Tyrell Ajian	3-1	4	-	-	2-0	-	1-0	0-1
A. Middleton	2-2	4	0-1	1-0	-	1-0	-	0-1
Marquan Mccall	2-1	3	DNP	-	2-1	DNP	DNP	DNP
Jordan Wright	2-1	3	DNP	DNP	2-1	-	-	-
Drew Schlegel	2-0	2	1-0	-	1-0	-	DNP	DNP
Lynn Bowden Jr.	2-0	2	1-0	-	-	-	1-0	-
Josh Ali	1-0	1	-	1-0	-	-	-	-
Tristan Yeomans	0-1	1	-	-	-	-	-	0-1
Grant McKinniss	1-0	1	1-0	-	-	-	-	-
C.J. Conrad	1-0	1	-	-	-	-	-	1-0
Allen Dailey	1-0	1	-	-	-	-	-	1-0
Max Duffy	1-0	1	-	-	-	-	-	1-0
Michael Nesbitt	0-1	1	-	DNP	0-1	-	-	-

The Automated ScoreBook Kentucky Tackle For Loss Game-by-Game (as of Oct 07, 2018) All games

TACKLES FOR LOSS	UA-A	Total	CMU	UF	MUR	MS	SC	TAMU
Josh Allen	10-1	10.5	3.0-11	1.5-6	-	2.0-10	4.0-19	-
Mike Edwards	5-1	5.5	0.5-1	-	1.0-5	-	1.0-2	3.0-5
Jordan Jones	3-1	3.5	1.5-8	-	-	-	1.0-4	1.0-13
Jamar Watson	3-0	3.0	-	-	DNP	1.0-7	1.0-7	1.0-5
Phil Hoskins	2-0	2.0	-	1.0-9	-	-	-	1.0-7
A. Middleton	1-1	1.5	-	1.0-3	-	-	-	0.5-0
Kash Daniel	1-1	1.5	-	0.5-1	1.0-2	-	-	-
Marquan Mccall	1-1	1.5	DNP	-	1.5-2	DNP	DNP	DNP
Chris Oats	1-1	1.5	-	-	-	-	-	1.5-3
Calvin Taylor	1-0	1.0	-	-	-	1.0-10	-	-
Tymere Dubose	0-2	1.0	1.0-4	-	-	-	-	-
Derrick Baity	1-0	1.0	-	-	-	-	-	1.0-2
DeAndre Square	0-1	0.5	-	-	0.5-0	-	-	-

The Automated ScoreBook Kentucky Sacks Game-by-Game (as of Oct 07, 2018) All games

SACKS	UA-A	Total	CMU	UF	MUR	MS	SC	TAMU
Josh Allen	6-0	6.0	1.0-7	1.0-5	-	1.0-6	3.0-17	-
Jamar Watson	3-0	3.0	-	-	DNP	1.0-7	1.0-7	1.0-5
Phil Hoskins	2-0	2.0	-	1.0-9	-	-	-	1.0-7
Jordan Jones	1-1	1.5	0.5-5	-	-	-	-	1.0-13
Calvin Taylor	1-0	1.0	-	-	-	1.0-10	-	-
Chris Oats	1-0	1.0	-	-	-	-	-	1.0-2
Marquan Mccall	1-0	1.0	DNP	-	1.0-1	DNP	DNP	DNP
Tymere Dubose	0-1	0.5	0.5-4	-	-	-	-	-

The Automated ScoreBook Kentucky Fumbles Game-by-Game (as of Oct 07, 2018) All games

FUMBLES	No-Lost	CMU	UF	MUR	MS	SC	TAMU
Terry Wilson	4-2	1-1	1-1	1-0	-	-	1-0
Benny Snell	2-0	1-0	-	-	-	-	1-0
Lynn Bowden Jr.	2-1	2-1	-	-	-	-	-
Dorian Baker	1-0	-	-	1-0	-	-	-
David Bouvier	1-0	1-0	-	-	-	-	-
Asim Rose	1-0	-	-	-	-	-	1-0

FUMBLES FORCED	Number	CMU	UF	MUR	MS	SC	TAMU
Josh Allen	2	-	1	-	-	1	-
Marquan Mccall	1	DNP	-	1	DNP	DNP	DNP
Derrick Baity	1	-	-	-	-	-	1
Jamar Watson	1	-	-	DNP	-	1	-
Jordan Jones	1	-	-	-	-	1	-

FUMBLES RECOVERED	Number	CMU	UF	MUR	MS	SC	TAMU
Darius West	1	-	-	-	-	-	1
Jordan Jones	1	-	-	-	-	1	-
D Robinson	1	_	1	-	_	-	_

##	PLAYER	GP-GS	CMU	UF	MUR	MS	SC	TAMU
1	Lynn Bowden Jr.	6/6	START	START	START	START	START	START
23	Tyrell Ajian	6/-	XXX	XXX	XXX	XXX	XXX	XXX
82	Josh Ali	6/-	XXX	XXX	XXX	XXX	XXX	XXX
41	Josh Allen	6/6	START	START	START	START	START	START
64	G. Asafo-Adjei	6/6	START	START	START	START	START	START
8	Derrick Baity	6/6	START	START	START	START	START	START
2	Dorian Baker	6/6	START	START	START	START	START	START
80	Brenden Bates	1/-			XXX			
2B	Bra. Berezowitz	1/-			XXX			
53	Blake Best	6/-	XXX	XXX	XXX	XXX	XXX	XXX
9Q	Quinton Bohanna	5/1	XXX	START		XXX	XXX	XXX
33	David Bouvier	6/1	XXX	XXX	XXX	XXX	XXX	START
32	Jamari Brown	1/-			XXX			
95	Miles Butler	6/-	XXX	XXX	XXX	XXX	XXX	XXX
90	T.J. Carter	6/4	START	START	START	START	XXX	XXX
8C	Danny Clark	1/-			XXX			
87	C.J. Conrad	6/5	START	START	START	START	START	XXX
29	Yusuf Corker	6/-	XXX	XXX	XXX	XXX	XXX	XXX
89	Allen Dailey	6/-	XXX	XXX	XXX	XXX	XXX	XXX
56	Kash Daniel	6/5	START	START	START	START	START	XXX
20	Kengera Daniel	3/-	XXX	XXX	XXX			
44	Jamin Davis	6/-	XXX	XXX	XXX	XXX	XXX	XXX
76	S. Dolcine	1/-			XXX			
61	Austin Dotson	5/-	XXX		XXX	XXX	XXX	XXX
98	Tymere Dubose	6/4	XXX	XXX	START	START	START	START
93	Max Duffy	6/-	XXX	XXX	XXX	XXX	XXX	XXX
7	Mike Edwards	6/6	START	START	START	START	START	START
81	Isaiah Epps	6/-	XXX	XXX	XXX	XXX	XXX	XXX
79	Luke Fortner	5/-	XXX		XXX	XXX	XXX	XXX
37	Stanley Garner	1/-			XXX			
3G	Jordan Griffin	5/4	 START	 START	START	•••	 START	XXX
55		1/-			XXX		SIAKI	^^^
19	Davoan Hawkins	1/-			XXX		•••	•••
12	Akeem Hayes	2/-	 VVV		XXX			
	Gunnar Hoak		XXX	 VVV				 VVV
92	Phil Hoskins	6/-	XXX	XXX	XXX	XXX	XXX	XXX
13	Zy'Aire Hughes	1/-	 CTADT	 CTADT	XXX			 CTADT
52	Drake Jackson	6/6	START	START	START	START	START	START
6	Lonnie Johnson	6/6	START	START	START	START	START	START
28	Zach Johnson	6/-	XXX	XXX	XXX	XXX	XXX	XXX
34	Jordan Jones	6/6	START	START	START	START	START	START
58	Alex King	3/-			XXX	XXX		XXX
5	Sihiem King	2/-	XXX		XXX			
70	Darian Kinnard	2/-	XXX		XXX			
59	Kordell Looney	6/-	XXX	XXX	XXX	XXX	XXX	XXX
50	Marquan Mccall	2/-		XXX	XXX			
86	Grant McKinniss	6/-	XXX	XXX	XXX	XXX	XXX	XXX
99	A. Middleton	6/6	START	START	START	START	START	START

##	PLAYER	GP-GS	CMU	UF	MUR	MS	SC	TAMU
2N	Michael Nesbitt	5/-	XXX		XXX	XXX	XXX	XXX
22	Chris Oats	6/1	XXX	XXX	XXX	XXX	XXX	START
72	E.J. Price	6/5	XXX	START	START	START	START	START
11	T. Richardson	6/6	START	START	START	START	START	START
83	Justin Rigg	6/-	XXX	XXX	XXX	XXX	XXX	XXX
9	D. Robinson	6/-	XXX	XXX	XXX	XXX	XXX	XXX
24	Chris Rodriguez	1/-			XXX			
10	Asim Rose	6/-	XXX	XXX	XXX	XXX	XXX	XXX
46	Drew Schlegel	4/-	XXX	XXX	XXX	XXX		
2A	Brett Slusher	4/-	XXX		XXX	XXX	XXX	
26	Benny Snell	6/6	START	START	START	START	START	START
43	DeAndre Square	6/-	XXX	XXX	XXX	XXX	XXX	XXX
65	J. Stallings	6/6	START	START	START	START	START	START
71	Logan Stenberg	6/6	START	START	START	START	START	START
91	Calvin Taylor	6/2	XXX	XXX	XXX	XXX	START	START
18	Clevan Thomas	3/-	XXX	XXX	XXX			
14	Ahmad Wagner	4/-		XXX	XXX	XXX	XXX	
66	Naasir Watkins	5/1	START	XXX	XXX	XXX	XXX	
31	Jamar Watson	5/3	START	XXX		START	XXX	START
25	Darius West	6/6	START	START	START	START	START	START
21	Chris Westry	6/-	XXX	XXX	XXX	XXX	XXX	XXX
3W	Dom Williams	1/-				XXX		
3	Terry Wilson	6/6	START	START	START	START	START	START
77	Mason Wolfe	5/-	XXX		XXX	XXX	XXX	XXX
15	Jordan Wright	4/-			XXX	XXX	XXX	XXX
42	Tristan Yeomans	6/-	XXX	XXX	XXX	XXX	XXX	XXX