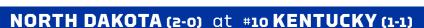


KENTUCKY

2018-19 MEN'S BASKETBALL





Wednesday, Nov. 14 • 9 p.m. • Rupp Arena (23,000) • Lexington, Ky. #UNDvsUK #DreamBIG • @KentuckyMBB 🕥 🚹 📵 💽

THE BASICS



John Calipari	Brian Jones
Overall Record: 721-205*	Overall Record: 180-199
Record at UK: 276-65	Record at SIU: 180-199
Overall Seasons: 27th	Overall Seasons: 13th
At UK: 10th	At North Dakota: 13th

BY THE NUMBERS

2 264	Α
C,C0 4	le

All-time wins, NCAA eader

32.0

Percent of scoring the Wildcats return

19

Richards' rebound total Friday, the same as SIU

UK's current stretch of consecutive home games

TALE OF THE TAPE

UK	STAT	UND
77.5	Points PG	83.5
88.5	Opp. Points PG	54.0
42.5	Rebounds PG	45.0
14.0	Assists PG	15.5
5.5	Blocks PG	4.5
3.0	Steals PG	5.0
.442	FG Pct.	.480
.258	3-Pt FG Pct.	.404
.723	FT Pct.	.789
.489	Opp. FG Pct.	.326
.405	Opp. 3-Pt FG Pct.	.238

A WIN WOULD ...

- Get Kentucky over .500
- · Be UK's 45th straight victory over an Associated Press unranked nonconference opponent at home
- · Be UK's fifth straight win at home, dating back to last season
- Mark the program's first over North
- Move John Calipari within 20 wins of Joe B. Hall's Kentucky win total
- Be just fine with us

PREVIOUS GAME STARTERS



KELDON JOHNSON 6-6 • 211 • GUARD • FRESHMAN SOUTH HILL, VA. I OAK HILL ACADEMY

Julius Erving watch list for best small forward | Wooden, Naismith watch lists for player of the year | Leading UK in scoring with 19.0 points per game | Led Wildcats with 23 points against No. 4/3 Duke, plus two assists and a block



IMMANUEL QUICKLEY

6-3 • 185 • GUARD • FRESHMAN HAVRE DE GRACE, MD. | JOHN CARROLL SCHOOL

Scored 15 points with two 3-pointers vs. Souther Illinois | Two-time high school state champion | Won 3-point contest at McDonald's All American Game | Led the team with 24 assists and just three turnovers in the six exhibition games





TYLER HERRO

6-5 • 195 • GUARD • FRESHMAN MILWAUKEE | WHITNALL

Jerry West watch list for best shooting guard | Led the team during exhibition play with 15.0 points per game | A 2,000-point scorer in high school | Scored 14 points and had team highs in rebounds (nine) and assists (five) vs. No. 4/3 Duke





REID TRAVIS

6-8 • 238 • FORWARD • GRADUATE STUDENT MINNEAPOLIS I DELASALLE

Preseason All-SEC First Team | Two-time All-Pac-12 First Team | Totaled more than 1,400 points, 700 boards at Stanford | Wooden, Naismith, NABC watch lists for player of the year! Posted 22 points, seven rebounds vs. No. 4/3 Duke



PJ WASHINGTON

6-8 • 228 • FORWARD • SOPHOMORE DALLAS | FINDLAY PREP

Leading returning scorer and rebounder | Preseason All-SEC Second Team | Wooden, Naismith, NABC watch lists for player of the year | Averaged 15.0 points, 7.2 rebounds in six exhibition games | Had eight points vs. No. 4/3 Duke

LEADERS

POINTS PER GAME				
UK	Keldon Johnson	19.0		
UND	Hazekamp/Seales	14.0		
	REBOUNDS PER GA	ME		
UK	Nick Richards	10.5		
UND	Avants/Rebraca	8.0		
	ASSISTS PER GAM	E		
UK	Ashton Hagnas	3.5		
UND	Davids Atelbauers	3.0		
STEALS PER GAME				
UK	Johnson/Quickley	1.0		
UND	Four tied	1.0		
	3-POINTERS			
UK	Green/Quickley	2		
UND	Aanen Moody	7		
	FIELD GOAL PERCENT	AGE		
UK	Reid Travis	.700		
UND	Brooks/Iganugo	1.000		
	FREE THROW PERCEN	TAGE		
UK	Herro/Quickley	1.000		
UND	Three tied	1.000		

NEED TO KNOW

Kentucky was picked to win the SEC regular-season title by the league's media members

UK improved to 102-14 all-time in home openers with a win over Southern Illinois on Friday. UK has never lost a home opener under John Calipari

Nick Richards hauled in a career-high 19 rebounds vs. SIU. It tied Michael Kidd-Gilchrist (vs. Louisville, 12/31/11) for the most ever in the Calipari era

Kentucky improved to 234-5 (.989) under Calipari when leading by 10 points at any point during the game

Keldon Johnson is leading the Wildcats in scoring through two games with an average of 19.0 a game. He's led the team in points in each of the first two

their first two games and are shooting 72.3 percent from the free-throw line

with a 12-point win over SIU

UK is averaging 32.5 trips to the line in

NOVEMBER AINDIANA UNIV. OF PA SEC W. 86-64 vs. Duke1 **ESPN** L, 118-84 6 SOUTHERN ILLINOIS W. 71-59 SEC NORTH DAKOTA² SEC 9 p.m. VMI² SEC 18 -/-6 p.m. 21 -/-WINTHROP² SEC 1 p.m. TENNESSEE STATE 23 SEC 7 p.m. 28 MONMOUTH 8:30 p.m. DECEMBER -/- UNC GREENSBORO ESPN2 1 p.m. 1 vs. Seton Hall³ Fox Noon UTAH ESPN2 15 5 p.m. 22 vs. North Carolina⁴ CBS 5:15 p.m. 29 FSPN2 at Louisville 2 p.m. JANUARY Noon/ at Alabama* **ESPN** -/--/-1 p.m. ESPN/2/ -/- TEXAS A&M* 8 7 p.m. SEC 12 **VANDERBILT*** SEC -/--/-8:30 p.m. ESPN/2/ 15 -/--/at Georgia* 7 p.m. U/SEC 19 at Auburn* ESPN/2 4/6 p.m. 22 MISSISSIPPI STATE³ ESPN/2 26 KANSAS SEC 6 p.m. ESPN/2 29 -/at Vanderbilt³ 9 p.m. **FEBRUARY** 2 at Florida* ESPN/2 4/6 p.m. SOUTH CAROLINA* SEC 7 p.m. at Mississippi State CBS 1 p.m. LSU3 ESPN/2 12 7 p.m. TENNESSEE* ESPN/2 16 -/-8 p.m. 19 at Missouri* ESPN/2 9 p.m. 23 AUBURN* CBS 1:30 p.m. ESPN/2/ 26 ARKANSAS* -/--/-9 p.m. SEC MARCH -/- at Tennessee* CBS 2 p.m. ESPN/2 5 -/- at Ole Miss* 9 p.m. U/SEC FLORIDA* CBS 2 p.m. 13-ESPN/ -/--/- SEC Tournament⁶ TBA

SCHEDULE

2/2 -/- ^TRANSYLVANIA

SEC

W. 94-66

OCTOBER

All times Eastern | *SEC conference game | HOME GAMES IN CAPS | ^Exhibition ¹State Farm Champions Classic (Indianapolis | Bankers Life Fieldhouse) ²Ohio Valley Hardwood Showcase (Rupp Arena | Lexington, Ky.) 3Citi Hoops Classic (Madison Square Garden | New York) ⁴CBS Sports Classic (United Center | Chicago) SEC/Big 12 Challenge (Rupp Arena | Lexington, Ky.) ⁶SEC Tournament (Bridgestone Arena | Nashville, Tenn.)

BROADCAST INFO

SEC NETWORK

Tom Hart, play-by-play

17



UK SPORTS NETWORK



SEC

Jon Sundvold, analyst SATELLITE RADIO

Sirius 84 | XM 84 | Internet 84





TV CHART



GREEN Sophomore | Guard 6-0 | 170

Philadelphia Neumann-Goretti ¥ @Q Green1 @q_boogi



HAGANS Freshman | Guard 6-3 | 192

Cartersville, Ga. Newton @H23Ash @ @ashton.hagans



KELDON Јониѕои Freshman | Guard

6-6 | 211 South Hill, Va. Oak Hill Academy @keldonjohnson



RICHARDS

Sophomore | Forward 6-11 | 244 Kingston, Jamaica The Patrick School @iamnickrichards @nickrichards

@iamnickrichards



IMMANUEL QUICKLEY

Freshman | Guard 6-3 | 185 Havre de Grace, Md. The John Carroll School @ @immanuelquickley



DAVID Senior | Guard

6-2 | 188 Pittsburgh Mt. Lebanon @JonnyDavid @idavid010 @JonnyDavidUK10

@bradcalipari



Junior | Guard 6-0 | 179 Franklin Lakes, N.J. MacDuffie School @bradcalipari @brad.calipari



BAKER JR. R-Freshman | Guard

6-4 | 192 Menifee, Calif. Eleanor Roosevelt @jemarlbakerjr @jemarlbakerjr



TYLER HERRO

Freshman | Guard 6-5 | 195 Milwaukee Whitnall y @raf tyler @nolimitherro



PAYNE Freshman | G/F

6-4 | 240 Lexington, Ky. Lexington Catholic @youngpayne2321

@alexander.payne23



REID TRAVIS

Graduate | Forward 6-8 | 240 Minneapolis Stanford University @2ReidTravis2

@ @reid_travis_22



MONTGOMERY

Freshman | Forward 6-10 | 225 Fort Pierce, Fla. Wheeler

@E_Montgomery @_mont23



WASHINGTON Sophomore | Forward

6-8 | 228 Dallas Findlay Prep @PJWashington @pj_washington



Head Coach 10th Season @UKCoachCalipari

@ @UKCoachCalipari @UKCoachCalipari



Assoc. Head Coach Fifth season as associate HC



Assistant Coach Fourth season as assistant @CoachTonyBarbee



Assistant Coach Fifth season at UK

Third season as assistant @UKCoachJustus @UKCoachJustus



Special Asstistant Second season as special asst.

ster

Pronunciation Guide JEMARL Baker (Jamal) Brad/John CALIPARI (cal-uh-PEAR-ee) QUADE Green (KWAH-DAY) Ashton HAGANS (HAY-Gens)

					KOST
ALP	HABETICAL				
No.	NAME	Pos.	HT.	WT.	CL.
13	Jemarl Baker Jr.	G	6-4	192	R-Fr.
12	Brad Calipari	G	6-0	179	Jr.
10	Jonny David	G	6-2	188	Sr.
0	Quade Green	G	6-0	170	So.
2	Ashton Hagans	G	6-3	192	Fr.
14	Tyler Herro	G	6-5	195	Fr.
3	Keldon Johnson	G	6-6	211	Fr.
23	EJ Montgomery	F	6-10	225	Fr.
21	Zan Payne	G/F	6-4	240	Fr.
5	Immanuel Quickley	G	6-3	185	Fr.
4	Nick Richards	F	6-11	244	So.
22	Reid Travis	F	6-8	240	Gr.
23	PJ Washington	F	6-8	228	So.

Head Coach: John Calipari (Clarion, 1982) Associate Head Coach: Kenny Payne (Louisville, 2003) Assistant Coaches: Tony Barbee (UMass, 1993) Joel Justus (UNC Wilmington, 2004)

Special Asst. to the Head Coach: John Robic (Denison, 1986) Assoc. AD/Basketball Operations: Chris Woolard (UCLA, 1997)

Hometowi	ı (Previous School)
Menifee, Ca	alif. (Eleanor Roosevelt)
Franklin Lak	es, N.J. (MacDuffie School)
Pittsburgh (Mt. Lebanon)
Philadelphi	a (Neumann-Goretti)
Cartersville	Ga. (Newton)
Milwaukee	(Whitnall)
South Hill, \	/a. (Oak Hill Academy)
Fort Pierce,	Fla. (Wheeler)
Lexington, I	(y. (Lexington Catholic)
Havre de G	race, Md. (The John Carroll School)
Kingston, Ja	maica (The Patrick School)
Minneapoli	s (Stanford University)
Dallas (Find	lay Prep)

Director of Basketball Admin.: Will Barton (Kentucky, 2013) Strength Coach: Robert Harris (Kentucky State, 2009) Athletic Trainer: Chris Simmons (Memphis, 2002) Equipment Manager: Mark Evans (Kentucky, 2013) Recruiting Analyst: Brady Kennedy (Kentucky, 2016)

POLLS, STATS, MEDIA INFO

Weekly Media Schedule

13_{Tue.}

Media opportunity: 2 p.m.

Practice: 2:30 p.m.

14_{wed.}

vs. North Dakota 9 p.m. | SEC Network 15 Thu.

No media availability

Practice: 4 p.m.

16 Fri

Media opportunity: 2 p.m.

Practice: 2:30 p.m.

No media availability

Practice: 10 a.m. & 5 p.m.

18_{sun}

6 p.m. | SEC Network

No media availability

Off day

Communications & PR Staff



Eric Lindsey Director

Cell - 859.619.0944

Email - eric.lindsey@uky.edu



Deb Moore

Associate Director Cell - 859.559.5781

Email - deb.moore@uky.edu



Jake Most

Assistant Director Cell - 516.996.3229 Email - jake.most@uky.edu

Media Information

CREDENTIAL REQUESTS

Requests for single-game credentials should be made as far in advance as possible and no later than five days prior to game day online at sportssystems.com/Kentucky.

The University of Kentucky's decision to issue credentials to a media outlet for the purposes of covering a UK basketball home or away event is determined by a variety of factors. They include the following:

- Amount of coverage given to Kentucky throughout the season Intention/ability to cover all 22 sports at Kentucky Distribution/size of publication: free, subscription, sale on newstands, website traffic, etc.
 Radio or TV station program format and size of audience.

- Radio or TV station program format and Size of audience Length of existence of the publication, amount of original copy generated, number of full-time employees of the publication and the journalistic experience of the reporter(s) Attendance at Kentucky media sessions, including Olympic sport opportunities Space availability Professionalism, which includes but is not limited to conduct at games, press conferences, practices, on social media, etc.

The University of Kentucky has the right to revoke credentials under its own discretion.

INTERVIEW POLICIES-GENERAL
All interviews with University of Kentucky basketball players or staff members must be arranged through the Communications and public relations office. Media should never contact a player or coach directly.

The Wildcat Coal Lodge, dormitories, team locker rooms and other team quarters are private team areas. Media members are not permitted in these areas unless accompanied by appropriate university personnel.

PRACTICE/PRESS CONFERENCES

Other than announced exceptions, UK basketball practices are closed to the media. UK will accept requests to attend practice. All requests must be made by 10 a.m. the day before the practice. In cases in which practices are open to the media, no cell phones are allowed in the practice facility.

Player interviews are conducted prior to practices the day before a game and will be available to all UK media in the Joe Craft Center lower-level lobby. UK will accept requests for player interviews, but they must be submitted 24 hours prior to the scheduled availability.

Coach John Calipari or an assistant coach will meet with members of the media immediately following player interviews in the lower level lobby of the Joe Craft Center.

Gameday shoot-arounds are closed to the media

TELEPHONE PLAYER INTERVIEWS
Telephone interviews are available to the media on a call-back basis. Individual player and coach telephone numbers will not be given to members of the media.

Players are instructed not to conduct interviews when contacted directly by telephone. The communications and public relations office will arrange for telephone interviews at a time most convenient for the student-athlete.

Other special requests are handled on a case-by-case basis.

POSTGAME INTERVIEWS
Following each game, there is a cooling-off period, during which time the players shower and dress. Approximately 10 minutes after the game ends, Coach Calipari conducts his postgame press conference while a player is taken to the UK Sports Network.

Following Coach Calipari's press conference and the cooling-off period, selected UK players are brought to the media interview room.

The Polls

Associated Press Top 25 Nov. 12

- 1. Duke (48)
- 2. Kansas (14)
- 3. Gonzaga
- 4. Virginia (2)
- 5. Tennessee (1)
- 6. Nevada
- 7. North Carolina
- 8. Villanova
- 9. Auburn
- 10. Kentucky
- 11. Michigan State
- 12. Kansas State
- 13. Oregon
- 14. Florida State
- 15. Syracuse
- 16. Virginia Tech
- 17. Mississippi State
- 18. Michigan
- 19. Clemson
- 20 LICLA
- 21. TCU
- 22. LSU 23. Purdue
- 24. Marquette
- 25. Buffalo

Receiving Votes: West Virginia, Indiana, Nebraska, Wisconsin, Washington, Maryland, Notre Dame, Miami (Fla.), Ohio State, Alabama, Iowa State, Florida, Louisville, Texas Texas Tech, Arizona State, Butler, Vanderbilt, Loyola-Chicago, Arizona, St. John's, Xavier, Marshall, Pennsylvania, Davidson, Furman, Southern Illinois

USA Today Coaches Poll Preseason

- 1. Kansas (14)
- 2. Kentucky (12)
- 3. Duke (4)
- 4. Gonzaga (1)
- 5. Virginia (1)
- 6. Tennessee
- 7. North Carolina
- 8. Villanova
- 9. Nevada
- 10. Michigan State
- 11. Kansas State
- 12. Auburn
- 13. West Virginia
- 14. Syracuse
- 15. Florida State
- 16. Oregon
- 17. Virginia Tech
- 18. Michigan
- 19. Mississippi State
- 20 LICLA
- 21. TCU
- 22. Purdue
- 23. Clemson
- 24. Washington 25. Nebraska

Receiving Votes: LSU, Loyola (Chicago), Florida, Indiana, Marquette, Cincinnati, NC State, Alabama, Maryland, Louisville, Providence, Buffalo, USC, Arizona, Butler, UCF, Notre Dame, Texas, Wisconsin, Missouri Baylor, Miami (Fla.), St. John's, Vanderbilt

UK in the Rankings

Team Rankings (through games on Nov. 11)

Category	Stat	SEC [NCAA
Scoring	77.5	10th [176th]
Scoring Defense	88.5	14th [326th]
Scoring Margin	-11.0	14th [285th]
Free Throw %	.723	4th [110th]
Field Goal %	.442	8th [272nd]
Field Goal % Def.	.489	13th [302nd]
3-Point FG %	.258	12th [302nd]
3-Point FG % Def.	.405	13th [297th]
Rebounding Off.	42.5	6th
Rebounding Def.	28.5	4th
Rebounding Margin	+14.0	3rd [25th]
Blocks Per Game	5.5	5th [73rd]
Assists Per Game	14.0	T8th [177th]
Steals Per Game	3.0	14th [327th]
Turnover Margin	-8.5	14th [321st]
Assist/TO Ratio	0.8	11th [253rd]
Off. Rebs. Per Game	14.5	5th [63rd]
Def. Rebs. Per Game	28.0	7th [131st]
Def. Rebound %	.737	6th
Off. Rebound %	.439	2nd
3-Point FG Per Game	4.0	14th [329th]

Individual Rankings

Category/Player	Stat	SEC [NCAA]
Scoring/Johnson	19.0	7th [155th]
Rebounding/Richards	10.5	T4th [52nd]
FT pct./Quickley	1.000	T1st [T1st]
FT pct./Herro	1.000	T1st [t1st]
Blocks Per Game/Richards	2.0	T7th [93rd]
Assist TO Ratio/Green	2.0	T10th
Off. Rebs. Per Game/Richards	4.5	4th [36th]
Off. Rebs. Per Game/Montgomery	3.5	T9th [113th]
Minutes Per Game/Johnson	31.0	31.0

SEC Standings (through games on Nov. 11)

Team	SEC Record	Overall Record	Games Back
Alabama	0-0 (.000)	2-0 (1.000)	0.0
Auburn	0-0 (.000)	2-0 (1.000)	0.0
LSU	0-0 (.000)	2-0 (1.000)	0.0
Mississippi State	0-0 (.000)	2-0 (.000)	0.0
Tennessee	0-0 (.000)	2-0 (1.000)	0.0
Georgia	0-0 (.000)	1-0 (.000)	0.0
Ole Miss	0-0 (.000)	1-0 (.000)	0.0
Vanderbilt	0-0 (.000)	1-0 (1.000)	0.0
Florida	0-0 (.000)	1-1 (.500)	0.0
Kentucky	0-0 (.000)	1-1 (.500)	0.0
Missouri	0-0 (.000)	1-1 (.500)	0.0
South Carolina	0-0 (.000)	1-1 (.500)	0.0
Texas A&M	0-0 (.000)	1-1 (.500)	0.0
Arkansas	0-0 (.000)	0-1 (.000)	0.0

Upcoming in the SEC

Nov. 13-18

	_	
Contest	Time	TV Network
Tuesday, Nov. 13 Norfolk State at South Carolina Memphis at LSU Georgia at Temple Georgia Tech at Tennessee	7 p.m. 7 p.m. 7 p.m. 9 p.m.	SEC Network+ SEC Network+ ESPN3 ESPN2
Wednesday, Nov. 14 La Salle at Florida MS College at Auburn North Dakota at Kentucky	7 p.m. 8 p.m. 9 p.m.	SEC Network+ SEC Network+ SEC Network
Thursday, Nov. 15 Alabama vs. Northeastern Texas A&M at Gonzaga	2 p.m. 11:30 p.m.	ESPNU ESPN2
Friday, Nov. 16 Kennesaw State vs. Missouri Sam Houston State at Georgia Alcorn State at Vanderbilt Ole Miss at Butler Louisiana Tech at LSU Long Beach St. at Mississippi State	4 p.m. 7 p.m. 8 p.m. 8 p.m. 8 p.m. 9 p.m.	SEC Network+ SEC Network+ FOX Sports 2 SEC Network+ SEC Network
Saturday, Nov. 17 South Carolina vs. Providence	2:30 p.m.	ESPN3
Sunday, Nov. 18 Indiana at Arkansas VMI at Kentucky Minnesota vs. Texas A&M	3;30 p.m. 6 p.m. 10:30 p.m.	ESPN SEC Network ESPN2

All times Eastern



Honoring the Cats

Tyler Herro

Jerry West Award Preseason Watch List

Keldon Johnson

- John R. Wooden Award Preseason Top 50
 String National Land Control Model
- Citizen Naismith Trophy Early Season Watch List
- Julius Erving Award Preseason Watch List

Nick Richards

 Kareem Abdul-Jabbar Award Preseason Watch List

Reid Travis

- John R. Wooden Award Preseason Top 50
- NABC Division I Player of the Year Watch List
 Citizen Naismith Trophy Early Season Watch List
- Preseason AP All-American Honorable Mention
- Preseason All-SEC First Team
- Karl Malone Award Preseason Watch List

PJ Washington

- John R. Wooden Award Preseason Top 50
- NABC Division I Player of the Year Watch List
- Citizen Naismith Trophy Early Season Watch
- Preseason All-SEC Second Team
- NBC Sports Preseason All-America Fourth Team
- Karl Malone Award Preseason Watch List

Tracking the Cats

Charges Drawn

Quade Green - 1

First Sub

Nick Richards - 2 Quade Green - 1

Shot-Clock Violations

Forced by Kentucky - 0 Forced by Opponent - 0

Traditional 3-Point Plays

Keldon Johnson - 2 Quade Green - 1 Immanuel Quickley - 1 Reid Travis - 1

Clutch Free Throws

Free-throw totals during a single-digit game with 5:00 to play or OT:

Player	FTs (Pct.)
Quade Green	2-2 (1.000)
Keldon Johnson	1-2 (.500)
Reid Travis	1-2 (.500)
EJ Montgomery	0-1 (.000)

Kentucky 4-7 (.571)

Freshmen, Richards' Rebounds Lead UK Past Veteran Salukis

Freshman guards Keldon Johnson and Immanuel Quickley each scored 15 points, Nick Richards grabbed a career-high 19 rebounds, and the Wildcats rallied in the second half to beat Southern Illinois 71-59 on Friday night, avoiding UK's first 0-2 start since the 2008-09 season.

The Wildcats had to work hard in the second half to overcome sloppy play -- UK committed 14 first-half turnovers, tied for the most in any half under John Calipari -- and the veteran Salukis, who led 44-37 before Quickley and Quade Green (14 points) made consecutive 3-pointers to spark a 10-2 run for a 47-46 lead with 12:19 left.

SIU didn't quit, but the Wildcats slowly extended their lead to 61-52 on consecutive three-point plays by Johnson and Green. Kentucky went on to win.

Richards' rebounding provided the biggest lift for Kentucky, which dominated SIU 48-19 on the glass. The sophomore forward had as many boards as the Salukis combined, surpassing his previous best of 15 last season against Fort Wayne. His total matched the highest by a Kentucky player since Michael Kidd-Gilchrist grabbed 19 against Louisville in December 2011.

The Wildcats also shot 47 percent after halftime and limited SIU to 1 of 7 shooting from long range.

Aaron Cook had 18 points and Kavion Pippen 16 for the Salukis (0-1), who opened against their first ranked team since No. 13 Illinois in 2010. They shot 41 percent in their first meeting with the Wildcats

- The win marked the 44th consecutive home win over an unranked Associated Press Top 25 nonconference opponent
- The win extended UK's home opener winning streak to 10 games. UK has never lost a home opener under Calipari
- Kentucky improved to 45-12 under Calipari following a loss. The Wildcats have only lost back-to-back games 12 times during the Calipari era
- UK improved to 234-5 (.989) under Calipari when leading by at least 10 points at any point in the game
- The Wildcats are now 153-7 (.956) under Calipari's direction when limiting the opponent to 63 points or fewer
- Kentucky committed 19 turnovers in the game, 13 coming in the first half. It's the most turnovers committed since tallying 22 miscues last season against East Tennessee State on Nov. 17, 2017
- UK outrebounded SIU by 29 (48-19). It was the third-largest rebound margin in the Calipari era and the biggest margin since UK outrebounded NJIT by 31 on Nov. 14, 2015
- The Wildcats dished out 11 assists on 24 made field goals for a 45.8-percent rate
- Kentucky shot 70.4 percent from the line and is shooting 72.3 percent from the charity stripe over its first two games
- Richards' career-high rebounds matched the most in the Calipari era. Michael Kidd-Gilchrist had 19 against Louisville on Dec. 31, 2011
- Nine of his rebounds came on the offensive end, tying the Calipari-era record for the most in a game which had been done three times previously, most recently by Willie Cauley-Stein against Arkansas on Feb. 27, 2014
- Four players scored in double figures with Johnson being the lone Cat to reach double digits in both games this season

Lucky Number 19?

In an odd twist to Friday's win over Southern Illinois, the number 19 ironically reigned supreme. The number surfaced in a variety of stats, which could also sum up the game.

First, Nick Richards hauled in a career-high 19 rebounds. It tied Michael Kidd-Gilchrist's output against Louisville in 2011 as the most under John Calipari. Richards matched Southern Illinois' team total in rebounds as the Wildcats dominated the boards by a plus-29 margin.

Kentucky made 19 free throws (70.4 percent) on the night and out shot the Salukis at the charity stripe by 15 attempts. Kentucky is averaging 32.5 trips to the line per game over the first two games.

The Wildcats committed 19 turnovers with 14 coming in the first half. It's the most turnovers for UK since committing 22 last season against

East Tennessee State on Nov. 17, 2017. Those 19 turnovers resulted in 19 points off turnovers for the Salukis, as SIU led that category 19-11.

The Salukis led for 19:31 of game clock with the Wildcats not earning their first lead until 5:21 to play in the first half. Kentucky utilized a 7-0

run to take a 22-19 lead.

Finally, a 10-2 run in the second half lifted UK to a 47-46 lead it would not relinquish. There was 12:19 remaining on the clock.

Kentucky Remains Perfect in Home Openers under John Calipari

With a 71-59 win over a veteran Southern Illinois team on Friday, the Wildcats have won 10 straight games -- all 10 of Calipari's home openers -- in their first game of the season at Rupp Arena.

UK improved to 102-14 all-time in home openers, including a 39-3 mark in Rupp Arena. The last time UK lost a home opener was a 111-103 loss to VMI -- who UK plays this weekend -- on Nov. 14, 2008.

Richards Dominates Boards in Historic Fashion

Sophomore forward Nick Richards provided a historic boost for the Wildcats in their home opener against Southern Illinois. The 7-footer from Kingston, Jamaica, gobbled up a career-high 19 rebounds to help lift Kentucky to a plus-29 margin on the boards. It proved to be a difference maker against a veteran and pesky Saluki squad that led by as many seven midway through the second half.

Richards had nine boards on the offensive end and 10 on the defensive end to couple with a career-high-tying three blocks. The 19 total boards matched SIU's team total and it tied the most in the John Calipari era. Michael Kidd-Gilchrist had 19 in a win over Louisville on Dec. 31, 2011.

The nine offensive snags also matched a Calipari-era record, which had previously been achieved three times by three different Wildcats, most recently by Willie Cauley-Stein against Arkansas on Feb. 27, 2014. Finally, the plus-29 rebounding margin was the third-most under Calipari and the most since bettering NJIT by 31 on Nov. 14, 2015.

Bounce Back

The Wildcats don't lose very often during the John Calipari era, but when they do, they almost always bounce back. UK improved to 45-12 under Calipari following a loss with a win over Southern Illinois on Nov. 9.

The Wildcats have only lost back-to-back games 12 times during the Calipari era with three of those losses having come during a four-game losing streak from Feb. 3-14, 2018. That was the first four-game losing streak under Calipari.

Previously, the last time UK lost four games in a row was in February 2009, when the Wildcats dropped four straight games to end the regular season. It's the first time Calipari had lost four straight since the end of the 2004-05 season at Memphis.

Kentucky Picked to Win 49th SEC Title

With a mix of seasoned veterans and another crop of talented newcomers, Kentucky will once again be the hunted. Of course that's the same mantra every season, but a select panel of media confirmed the standard for 2018-19 when it voted the Wildcats to win their sixth regular-season title under 10th-year head coach John Calipari.

Should Kentucky achieve the feat, it would mark the program's 49th overall regular-season title.



	20	018-19 Le	ad-Defic	it Com	par	ISON		
Opponent	Biggest Lead	Biggest Deficit	Biggest Run	Changes	Ties	Led	Trailed	Result
vs. Duke	None	37 (2nd)	7-0	0	0	0:00	39:14	L, 118-84
S. ILLINOIS	12 (2nd)	8 (1st)	9-0	5	3	17:40	19:31	W, 71-59
N. DAKOTA								
VMI								
WINTHROP								
TENNESSEE ST.								
MONMOUTH								
UNCG								
vs. Seton Hall								
UTAH								
vs. N. Carolina								
at Louisville								
at Alabama								
TEXAS A&M								
VANDERBILT								
at Georgia								
at Auburn								
MISSISSIPPI ST.								
KANSAS								
at Vanderbilt								
at Florida								
SOUTH CAROLII	NA							
at Mississippi St	t.							
LSU								
TENNESSEE								
at Missouri								
AUBURN								
ARKANSAS								
at Tennessee								
at Ole Miss								
FLORIDA								
BIGGEST/MOST	12	37	9-0	5	3	17:40	39:14	
TOTALS						17:40	58:45	

2018-19 Lead-Deficit Comparison

It's the 14th time since the 1998-99 season the Wildcats are the overall preseason favorite. Calipari has directed his teams to regular-season SEC crowns in 2010, 2012, 2015, 2016 and 2017. Kentucky has claimed the SEC Tournament title in each of the last four seasons and six in all, winning in 2010, 2011, 2015, 2016, 2017 and 2018.

Each school selected media members that cover their team and additional media from across the nation were selected by the conference office to comprise the voting panel. Points were compiled on a 14-13-12-11-10-9-8-7-6-5-4-3-2-1 basis. Each media member also voted for two All-SEC teams.

Travis, Washington Tabbed Preseason All-SEC

In a league as talented as it's ever been, Reid Travis and PJ Washington were tabbed preseason All-Southeastern Conference picks by both the league's coaches and the league's media.

Travis and Washington were both picked to the first team by the league's coaches. Travis was tabbed a first-team selection by the media while Washington was picked for the second team. Both players, along with Keldon Johnson, received at least one vote for the preseason pick for SEC Player of the Year by the media.

Kentucky has featured at least one player on the coaches' final All-SEC First Team since the 2006-07 season.

UK Starts Season No. 2 in Polls

With what appears to be a dangerous blend of talent, unusual (for Kentucky) experience and the momentum of a powerful preseason showing in the Bahamas, UK began the 2018-19 season ranked No. 2 in both the Associated Press Top 25 and the USA Today Coaches Poll. It is the sixth time under John Calipari the Wildcats began the year ranked among the top three in both polls.

Kansas was the only team voted ahead of the Wildcats in both polls. UK picked up 19 of the possible 65-first place votes in the AP Top 25 and 12 of the 32 votes in the Coaches Poll. Kentucky just missed out on the No. 1 ranking in the Coaches Poll with 761 points. Kansas received 771.

It's the ninth time in 10 seasons the Wildcats began the season ranked among the nation's top five to begin the season.

The AP Top 25 and the Coaches Poll aren't the only preseason rankings that are showing confidence in the Wildcats. The Blue Ribbon College Basketball Yearbook and Andy Katz of NCAA.com tabbed UK No. 1 in their preseason rankings.

Seven Kentucky opponents -- three of which UK will play twice -- began the 2018-19 season ranked in the AP Top 25, including four top-10 opponents in Kansas (1), Duke (4), Tennessee (6) and North Carolina (8). Four more teams were just outside the top 25 and received votes.

In the Coaches Poll, six opponents are ranked, four are in the top 10 and six others received votes.

Showcasing the league's strength, fellow SEC members Tennessee (6), Auburn (11), Mississippi State (18) and LSU (23) were ranked among the AP Top 25. Additionally, Florida, Alabama and Missouri earned votes.

Keep a Watchful Eye on These Cats

Stocked full of some of the nation's top talent, a handful of Wildcats are on a number of national preseason watch lists:

- Tyler Herro Jerry West Award (Naismith Memorial Basketball Hall of Fame's best shooting guard)
- Keldon Johnson John R. Wooden Award (Los Angeles Athletic Club National Player of the Year), Citizen Naismith Trophy (Atlanta Tipoff Club NPOY), Julius Erving Award (HOF's best small forward)
- Nick Richards Kareem Abdul-Jabbar Award (HOF's best center)
- PJ Washington National Association of Basketball Coaches Division I Player of the Year, John R. Wooden Award, Citizen Naismith Trophy, Karl Malone Award (HOF's best power forward)
- Reid Travis NABC Division I Player of the Year, John R. Wooden Award,
 Citizen Naismith Trophy, Karl Malone Award (HOF's best power forward)

Streaks End Against Duke in Champions Classic

Keldon Johnson scored 23 points and Reid Travis had 22, but No. 2/2 Kentucky lost to No. 4/3 Duke 118-84 in the State Farm Champions Classic at Bankers Life Fieldhouse to open the 2018-19 season. Tyler Herro added 14 points and a team-high nine rebounds for the Wildcats.

The loss marked an end to a number of streaks for the Wildcats. Some numbers that weren't so pretty do shed some light on the overall success of the program under John Calipari, in season openers.

• It was UK's first loss in a season opener since the 2008-09 season and



CATS IN THE NBA

At the beginning of the 2018-19 season, 31 former Wildcats were on an opening-day roster, more than any other school in the country. The following listing is as of opening day.

Name	Team
Bam Adebayo	Miami Heat
Eric Bledsoe	Milwaukee Bucks
Devin Booker	Phoenix Suns
Isaiah Briscoe	Orlando Magic
Willie Cauley-Stein	Sacramento Kings
DeMarcus Cousins	Golden State Warriors
Anthony Davis Hamido Diallo	New Orleans Pelicans
	Oklahoma City Thunder
De'Aaron Fox	Sacramento Kings
Wenyen Gabriel	Sacramento Kings
Shai Gilgeous-Alexander Andrew Harrison	Los Angeles Clippers
	Memphis Grizzlies
Enes Kanter	New York Knicks
Michael Kidd-Gilchrist	Charlotte Hornets
Brandon Knight	Phoenix Suns
Kevin Knox	New York Knicks
Skal Labissiere	Sacramento Kings
Trey Lyles	Denver Nuggets
Jodie Meeks	Milwaukee Bucks
Darius Miller	New Orleans Pelicans
Malik Monk	Charlotte Hornets
Jamal Murray	Denver Nuggets
Nerlens Noel	Oklahoma City Thunder
Patrick Patterson	Oklahoma City Thunder
Alex Poythress	Atlanta Hawks
Julius Randle	New Orleans Pelicans
Rajon Rondo	Los Angeles Lakers
Karl-Anthony Towns	Minnesota Timberwolves
Tyler Ulis	Chicago Bulls
Jarred Vanderbilt	Denver Nuggets
John Wall	Washington Wizards

Several former Wildcats are among the NBA league leaders in the major statistical categories. Stats are through Nov. 11. Former UK players are in *BOLD*.

Points Per Game

Points Per Game

1. Stephen Curry (Warriors) - 29.5

11. Devin Booker (Suns) - 24.9

12. Anthony Davis (Pelicans) - 24.6

T18. John Wall (Wizards) - 21.8

Rebounds Per Game
1. Andre Drummond (Pistons) - 16.6 T7. Enes Kanter (Knicks) - 12.1

T7. Anthony Davis (Pelicans) - 12.1 13. Karl-Anthony Towns (Timberwolves) - 10.8

Assists Per Game

1. Kyle Lowry (Raptors) - 11.0 4. John Wall (Wizards) - 8.1 710. De'Aaron Fox (Kings) - 7.1 13. Rajon Rondo (Lakers) - 6.8 16. Devin Booker (Suns) - 6.4 T20. Eric Bledsoe (Bucks) - 5.9

1. JaVale McGee (Lakers) - 3.40 2. Anthony Davis (Pelicans) - 3.14 7. Karl-Anthony Towns (Timberwolves) - 2.09 19. Michael Kidd-Gilchrist (Hornets) - 1.36

Steals Per Game

1. Paul George (Thunder) - 2.75 4. John Wall (Wizards) - 2.33 16. Anthony Davis (Pelicans) - 1.56

Field-Goal Percentage

1. Rudy Gobert (Jazz) - .721 12. Willie Cauley-Stein (Kings) - .579 15. Julius Randle (Pelicans) - .556

Free-Throw Percentage 1. Malcolm Brogdon (Bucks) - 1.000

T12. Karl-Anthony Towns (Timberwolves) - .917

16. Jamal Murraý (Nuggets) - .905

3-Point Field Goals Made Per Game

1. Stephen Curry (Warriors) - 5.2 T15. Devin Booker (Suns) - 2.7

Double-Doubles

Joel Embiid (76ers) - 13

T4. Enes Kanter (Knicks) - 10 T14. Anthony Davis (Pelicans) - 7 T17. Karl-Anthony Towns (Timberwolves) - 6

snapped Calipari's 14-game season-opening streak, dating back to his time at Memphis

- It's the first time in the Calipari era the Wildcats' winning percentage is below .500
- Kentucky's 34-point loss was its worst defeat since losing by 41, 93-52, at Vanderbilt on Feb. 12, 2008
- It was the largest margin of defeat in Calipari's coaching career and just the fourth time one of his teams have lost by 30 or more points
- UK allowed its most points since losing 121-110 vs. North Carolina on Dec. 28, 1989. The Wildcats gave up 59 points in both halves, tied for the most points a Calipari-coached UK team has given up in any half

Rewarding Success in 2017-18

By the John Calipari era "gold standard" expectations, 2017-18 was an up-and-down season.

With a historically young team -- the most inexperienced ever, according to Ken Pomeroy -- UK certainly hit a few potholes during the season, most notably the first four-game losing streak of the Calipari era.

But when things mattered most and it was time to land the plane, as Calipari likes to say, the Wildcats straightened the aircraft out and achieved some lofty goals -- the biggest of which was another Southeastern Conference Tournament title.

UK won its fourth straight conference tournament championship with a dominating run in St. Louis. Kentucky won its sixth SEC Tournament title in Calipari's nine seasons and headed into the 2017-18 NCAA Tournament by winning seven of its final eight games.

The Wildcats made their nation-leading 57th all-time appearance and fifth straight in the NCAA Tournament in 2018 (58 on-court appearances as the 1988 appearance was vacated) and its 26th Sweet 16 appearance since 1975 (the first year that all teams in the tournament were required to win at least one game to advance to the Sweet 16). That's the second-most appearances in the country.

Kentucky was selected as the No. 5 seed in the South Region and downed No. 12 seed Davidson 78-73 in the opening-round game before rolling No. 13 seed Buffalo 95-75 in the second round. The Wildcats fell to Kansas State, the No. 9 seed in the region, in the Sweet 16 despite 18 points and a career-high 15 rebounds from freshman forward PJ Washington.

UK has advanced to the Sweet 16 in seven of John Calipari's nine seasons and won six of seven under Coach Cal. Calipari is 11-3 all-time in Sweet 16 games. Kentucky's loss to Kansas State was its first in its last nine appearances in the Sweet 16.

UK Leads Nation with 31 Players on NBA Rosters

Every year the numbers gets bigger and wilder, but the bottom line remains the same: No school can match the Kentucky men's basketball team's ability to develop players and put them in the NBA.

A whopping 31 players on NBA opening-day rosters (including two-way, inactive and suspension lists) played and finished their college basketball careers at the University of Kentucky, the nation's most prolific NBA player-producing program in the country. UK's 31 players were once again the most of any college basketball program, beating the next-closest school (Duke with 25) by six players.

Of the 31 players in the NBA to start the 2018-19 season, 6.3 percent played and finished their college basketball careers at UK. There are actually fewer teams without a Wildcat (11) than there are NBA teams featuring Wildcats (19).


Kentucky's NBA dominance was best represented in Sacramento, Denver, New Orleans and Oklahoma City, where a combined 13 Wildcats now play at the highest level of the game. Former UK stars Willie Cauley-Stein, De'Aaron Fox, Wenyen Gabriel and Skal Labissiere call Sacramento their home: Trey Lyles, Jamal Murray and Jarred Vanderbilt play for Denyer: Anthony Dayis, Darius Miller and Julius Randle are in New Orleans; and Hamidou Diallo, Nerlens Noel and Patrick Patterson suit up for OKC.

Three other franchises - the Milwaukee Bucks (Eric Bledsoe, Jodie Meeks) the Charlotte Hornets (Michael Kidd-Gilchrist, Malik Monk) and the New York Knicks (Enes Kanter, Kevin Knox) - opened the season with at least two Wildcats apiece.

Of the 31 Wildcats on an opening-day NBA roster, head coach John Calipari has coached 29 of them. With Tyreke Evans (Indianapolis Pacers) and Derrick Rose (Minnesota Timberwolves), who played for Calipari at Memphis, Calipari has coached 31 players on 2018-19 opening-day rosters.

Using figures compiled by basketball-reference.com and spotrac.com, Calipari-coached players only (which includes Rose and Evans but not Meeks or Rondo) have amassed nearly \$1.9 billion in career NBA contracts (\$1.87 billion). In the nine seasons

Measurables



Top Wing Span

- 1. Nick Richards 7'5"
- 2. PJ Washington 7'3"
- 3. Reid Travis 7'0.25"
- 4. EJ Montgomery 6'11.5"
- 5. Keldon Johnson 6'8.75"

Top Vertical

- 1. Immanuel Quickley 37.0"
- T2. Johnson/Richards/
- Washington 36.50"
- 5. Ashton Hagans 36.0"
- 6. Reid Travis 35.5"

Top Hand Width

- 1. Nick Richards 10.5"
- 2. PJ Washington 10.25"
- 3. EJ Montgomery 10.0"
- 4. Ashton Hagans 9.75"
- 5. Jemarl Baker Jr. -9.25"



Calipari has been the head coach at Kentucky, his players have totaled more than \$1.5 billion in NBA contracts.

In just the 2018-19 season alone, UK players are slated to make almost \$190 million. Calipari-coached players only (which includes Rose and Evans but not Meeks or Rondo) will make nearly \$195 million.

Among the noteworthy performances of the season so far:

- Fox not only posted his first career triple-double on Nov. 1, he became the youngest player in league history to record 30 or more points, 15 or more assists, and 10 or rebounds in a game. He joined LeBron James as the only players in NBA history to record 30-point triple-doubles before their 21st birthday
- Devin Booker hit the game-winning shot at the buzzer vs. the Memphis Grizzlies on Nov. 4
- Kanter became the first Knick since 1970-71 to record 20 points and 20 rebounds off the bench with his 23-point, 24-rebound effort vs. the Bulls on Nov. 5
- Murray just missed out on becoming the eighth former Calipari player to score 50 or more points in a game with a career-high 48 points vs. the Celtics on Nov. 5

Four Players Drafted in 2018; Five Make NBA Rosters

Kentucky's aforementioned presence in the NBA was bolstered by yet another strong NBA Draft. Four players -- Hamidou Diallo (45th), Shai Gilgeous-Alexander (11th), Kevin Knox (ninth) and Jarred Vanderbilt (41st) were all selected in the 2018 NBA Draft.

Wenyen Gabriel went undrafted but proved himself worthy of a chance with a team with a great summer of workouts and NBA Summer League showing. Ultimately the Sacramento Kings signed him to a two-way deal.

In nine seasons with John Calipari at the helm, Kentucky has churned out three No. 1 selections, 26 first-rounders, 19 lottery picks and 35 total players in the NBA Draft. The 35 draft picks are nearly twice as many as the next school (Duke). With another surge of first-round picks, Kentucky has more first-round selections (36) than any other school in the NBA lottery era (since 1985)

Not the Same Old (Young) Story

It seems like with every John Calipari team, youth is the story -- and there is certainly plenty of it on this year's team as well -- but this season's bunch does have some familiar faces on it.

The Wildcats return three key pieces from last season's Southeastern Conference Tournament championship team in PJ Washington, Quade Green and Nick Richards. Washington was UK's third-leading scorer (10.8 points per game) last season and leading rebounder (5.7 rpg). Green's scoring average was just below double figures (9.3) while dishing out 2.7 assists per game and making 41 3-pointers. Richards started every game and proved to be a reliable scorer, rebounder and shot blocker.

The trio accounted for 2,224 minutes, 905 points, 434 rebounds, 157 assists and 64 blocks

a season ago. They combined for 80 starts in 2017-18. That's a lot by the Calipari era standard.

As a matter of fact, throw in the returning reserves Brad Calipari and Jonny David and UK returns its highest percentage of minutes (33.1 percent), points (32.0 percent) and rebounds (30.6) since the 2014-15 team that went 38-1 and advanced to the Final Four.

Every team but one in the Calipari era has made the NCAA Tournament, but Calipari's best teams have always combined young talent with a few returning pieces.

The 2009-10 squad with John Wall and DeMarcus Cousins had veteran Patrick Patterson. The 2010-11 Final Four team had DeAndre Liggins and Josh Harrellson. The 2011-12 national championship team boasted three key returners in Terrence Jones, Doron Lamb and Darius Miller. The 2013-14 national runner-up squad featured Alex Poythress and Willie Cauley-Stein. And then the 2014-15 team that nearly ran the table had both Poythress and Cauley-Stein back again in addition to Andrew and Aaron Harrison and Dakari Johnson.

As for the young talent ...

But, Expect Growing Pains

"Experienced" by John Calipari era standards team this may be, but the 2018-19 squad will still be young in comparison to the rest of the nation. Six true freshmen dot the roster, plus redshirt freshman Jemarl Baker Jr., who missed all of last season with a knee injury.

The six-man freshman class includes guards Ashton Hagans, Tyler Herro and Immanuel Quickley, forwards Keldon Johnson and EJ Montgomery, and guard/forward Zan Payne (Payne is expected to redshirt this season as he recovers from a knee injury suffered late in his high school senior season).

Officially the class is ranked No. 2 in the country -- making Calipari 10 for 10 when it comes to top-three ranked recruiting classes -- but even the No. 2 ranking might not do this class justice.

Talent aside -- and this one has plenty of it -- this collection of prospects could be one of Calipari's best because of its versatility. Calipari checked just about every box in putting this class together.

There are shooters. There are playmakers. There is athleticism and toughness. Yes, there is a nice mix of guards and forwards, but this class is once again made up of "position-less" players, giving the Wildcats a number of options to attack teams.

And it doesn't even officially include newcomer Reid Travis, a two-time All-Pac-12 graduate transfer from Stanford (more on him below).

Of the six incoming freshmen, five are consensus five- or four-star prospects, three played in the McDonald's All American Game, two in the Jordan Brand Classic and two in the Nike Hoop Summit

With all those new faces, growing pains are expected. Although it won't be a historically young team like last year's, it will still be *one* of the youngest.

According to one NCAA survey, UK is one of just 16 schools with one or fewer scholarship players that are seniors or graduate transfers. That same survey revealed that Kentucky is

		U	K's	Re	cor	d vs	s. AF	² Ra	ınke	ed O	pp	one	nts	an	d as	s an	AP	Rai	nke	d 0	ppo	ner	nt U	nde	r C	al		
	T															nt Ra												
Kentucky (RK)	1	2	3	4	5	6	7	8	9	10	11	12	13	14	15	16	17	18	19	20	21	22	23	24	25	RV	NR	TOTAL
L	-	0-1	0-1	1-0	2-0	2-0	-	2-0	1-0	-	0-1	-	-	-	-	2-0	1-0	1-0	-	1-0	3-0	1-0	-	-	-	6-2	46-2	69-7
2	-	-	-	0-1	1-0	0-1	-	-	-	-	-	1-0	1-0	-	1-0	-	1-0	-	0-1	-	-	-	-	-	-	4-0	23-0	32-3
1	-	-	-	1-0	-	-	-	-	0-1	-	-	1-0	-	-	-	-	-	-	-	0-1	-	-	-	-	-	1-0	17-0	20-2
ļ	-	0-1	-	-	-	-	-	-	-	-	-	-	-	1-0	-	-	-	-	-	-	-	-	-	-	1-0	1-0	6-2	9-3
;	-	-	-	-	-	0-1	-	-	-	1-0	-	-	-	-	-	-	-	-	-	-	-	-	-	1-0	-	-	8-0	10-1
i	-	-	-	-	-	-	1-0	1-0	-	0-1	-	-	-	-	-	-	-	-	1-0	-	-	-	-	-	-	1-0	6-0	10-1
,	-	-	-	0-1	-	-	-	-	-	-	-	-	-	-	-	-	-	-	-	-	-	-	-	-	-	-	2-1	2-2
}	-	-	-	-	-	-	-	-	-	-	-	-	1-0	-	-	-	-	-	-	-	-	-	-	0-1	-	2-3	11-0	14-4
)	-	-	-	-	-	-	-	-	-	-	-	-	-	-	-	-	-	-	-	-	-	-	-	-	-	-	3-1	3-1
.0	-	-	-	-	-	-	-	-	-	-	-	-	-	0-1	-	-	-	-	-	-	-	-	-	-	-	0-3	4-1	4-5
1	1-0	-	-	-	-	-	1-0	-	0-1	-	-	-	1-0	-	-	-	-	0-1	-	-	-	2-0	-	-	-	-	6-1	11-3
.2	-	-	-	-	-	-	-	-	-	-	-	-	-	-	-	1-0	-	-	-	-	-	-	-	-	-	1-0	1-1	3-1
.3	-	-	-	-	-	-	-	-	-	-	-	-	-	-	-	-	-	-	-	-	-	-	-	-	-	-	6-1	6-1
.4	-	-	0-1	-	-	-	-	-	-	-	-	-	-	-	-	-	-	-	-	-	-	-	-	-	-	1-1	7-1	8-3
.5	-	-	-	-	-	-	-	-	-	-	-	1-0	-	-	-	-	-	-	-	-	-	-	-	-	-	1-0	3-0	5-0
.6	-	-	-	-	-	-	-	-	-	-	-	-	-	-	-	-	1-0	-	-	-	-	-	-	-	-	1-0	4-1	6-1
.7	-	-	-	-	-	-	-	-	-	-	-	-	-	-	-	-	-	-	-	-	-	-	1-1	-	-	-	3-2	4-3
L8	-	-	-	-	-	-	-	-	-	-	-	-	-	-	-	-	-	-	-	-	-	-	0-1	-	-	3-2	4-2	7-4
.9	-	-	-	1-0	-	-	-	-	-	-	-	-	-	-	-	-	-	-	-	-	-	-	-	-	-	-	1-0	2-0
20	-	-	-	0-1	-	-	-	-	-	-	-	-	-	-	-	-	-	-	-	-	1-0	-	-	-	-	-	3-1	4-2
21	-	-	-	-	-	-	-	-	-	-	-	-	-	-	-	-	-	-	-	-	-	-	-	-	-	1-0	2-1	3-1
22	-	-	-	-	-	-	-	-	-	-	-	-	1-0	-	-	-	-	-	-	-	-	-	-	-	-	1-0	5-1	7-1
.3	-	-	-	-	-	-	-	-	-	-	-	-	-	-	-	-	-	-	-	-	-	-	-	-	-	0-1	3-0	3-1
24	-	-	-	-	-	-	-	-	-	-	-	-	-	-	0-1	-	-	-	-	-	-	-	-	-	-	-	0-1	0-2
.5	0-1	-	-	-	-	-	0-1	-	-	-	-	-	-	-	-	-	-	-	-	-	-	-	-	-	-	-	1-1	1-3
V	0-1	1-0	-	-	1-0	-	2-0	-	-	0-1	-	1-0	1-0	-	-	-	-	0-1	-	-	-	-	-	-	-			6-3
IR	-	-	-	0-1	-	-	-	-	-	-	1-0	-	-	-	-	1-0	-	-	-	-	-	-	-	-	-			2-1
																											Total	251-59
TOTAL	1-2	1-2	0-2	3-4	4-1	2-1	4-1	3-0	1-2	1-2	1-1	4-0	5-0	1-1	1-1	4-0	3-0	1-2	1-1	1-1	4-0	3-0	1-2	1-1	1-0		Total	52-27

Points Per Possession

Points Per	Posses	ssion
Game	Off. PPP	Def. PPP
vs. Duke	1.02	1.44
SOUTHERN ILLINOIS	1.04	0.87
NORTH DAKOTA		
VMI		
WINTHROP		
TENNESSEE STATE		
MONMOUTH		
UNC GREENSBOR		
vs. Seton Hall		
UTAH		
vs. North Carolina		
at Louisville		
at Alabama		
TEXAS A&M		
VANDERBILT		
at Georgia		
at Auburn		
MISSISSIPPI STATE		
KANSAS		
at Vanderbilt		
at Florida		
SOUTH CAROLINA		
at Mississippi State		
LSU		
TENNESSEE		
at Missouri		
AUBURN		
ARKANSAS		
at Tennessee		
at Ole Miss		
FLORIDA		

Overall

UK offensive high - 1.04 vs. SOUTHERN ILLINOIS
UK offensive low - 1.02 vs. DUKE
Kentucky SEC offensive high Kentucky SEC offensive low Kentucky postseason high -

Opponent offensive high - 1.44 vs. Duke
Opponent offensive low - 0.87 vs. SOUTHERN
ILLINOIS

Opponent SEC offensive high -

Kentucky postseason low -

Opponent SEC offensive low -

Opponent postseason high -

Opponent postseason low -

tied nationally for the second-most players who are sophomores or younger on scholarship.

So while these collective Cats are more experienced based on recent UK history, there is still plenty of growing to do.

The Grown Man: Reid Travis

The one very obvious and hard-to-miss counter to Kentucky's youth comes with a serious punch: Reid Travis.

A grown man, as John Calipari likes to call him, Travis will not only give Kentucky experience, he brings some decorated credentials with him from Stanford, where he received his undergraduate degree.

The two-time All-Pac-12 First Team selection was one of the Pac-12's best players over the last two seasons, averaging 17.4 points and 8.9 rebounds in 2016-17 and 19.5 points and 8.7 rebounds last season. He is one of three individuals in Stanford history with at least 1,400 points and 700 rebounds in less than 100 career games.

Travis was a three-year captain for Stanford and graduated 16th on Stanford's career scoring list with 1,427 points and 758 rebounds. He was a National Association of Basketball Coaches First Team All-District selection as well as a U.S. Basketball Writers Association All-District pick in 2017-18.

Dependably dangerous is what the Wildcats will get with Travis. He scored in double figures in all but one game a season ago and recorded double-digit rebounds in 16 games. All 16 of those double-figure rebounding efforts resulted in double-doubles, including the final seven games of the season. He scored 20 or more points in 18 games, including a career-high 33 late in the season.

Travis was dominant in Kentucky's final three exhibition games (including the Bahamas) with three straight double-doubles. He recorded 22 points and seven rebounds in the regular-season opener vs. No. 4/3 Duke.

The addition of Travis is UK's first incoming transfer since Mychal Mulder in 2015-16

Big Blue Bahamas Provided Cats Headstart

Kentucky's four-game performance in the Bahamas for its foreign exhibition tour did nothing to temper expectations and hype for this team's dangerous mix of young talent and experience. In fact, it may have heightened the ceiling of expectations.

Playing against professional teams from Argentina, the Bahamas, Canada and Serbia – teams John Calipari predicted would knock off UK at least once or twice – the Wildcats rolled in all four with an average margin of 29.0 points per game.

UK shot 49.8 percent from the floor, outrebounded its opponents by an average of 12.5 boards per game, dished out 17.0 assists per contest and committed just 11.3 turnovers, largely with a new team.

Five Wildcats averaged double figures, led by freshman Tyler Herro with 17.3 per game. PJ Washington averaged 14.5 points and 7.5 rebounds, and Reid Travis averaged a double-double with 10.8 points and 10.3 rebounds per game. And those were just the head-liners

Keldon Johnson averaged 13.3 points per game; Nick Richards looked dominant at times, Quade Green was on fire after a slow start; Immanuel Quickley posted 18 assists with just two turnovers; and Ashton Hagans was a defensive difference maker.

The NCAA allows teams to take a foreign exhibition tour every four seasons. The last Calipari team to utilize the window was the 2014-15 team that experienced similar success in the Bahamas. That group went 5-1, propelling it to 38 straight wins in the regular season, a Southeastern Conference championship and a Final Four berth.

Kentucky's Schedule as Good as it Gets

Kentucky's schedule is always among the toughest in the country but this season's might be the best of the John Caliapri era.

UK faced the likes of Duke (Nov. 6) in Indianapolis in the State Farm Champions Classic, and will face North Carolina (Dec. 22) in Chicago in the CBS Sports Classic and Kansas (Jan. 26) in Rupp Arena as a part of the SEC/Big 12 Challenge. Plus there's the annual rivalry game at Louisville (Dec. 29) in the Derby City, Seton Hall (Dec. 8) in

Madison Square Garden in the Citi Hoops Classic and Utah (Dec. 15) in Rupp Arena.

And that's just the nonconference slate.

The Southeastern Conference featured eight teams in the NCAA Tournament a season ago. UK will play three of those teams twice.

The Wildcats will face 16 teams that played in the postseason in 2018, including 12 in the NCAA Tournament. UK's competition combined to go 526-356 (.596) last season.

Thirteen teams finished the 2017-18 season with an RPI in the top 50 and seven ended the season in one of the major two polls.

Kentucky's nonconference schedule will see the Wildcats play in premier venues such as the United Center in Chicago (vs. UNC), Bankers Life Fieldhouse in Indianapolis (vs. Duke) and Madison Square Garden in New York (vs. Seton Hall), plus a difficult road game at Louisville.

Five of UK's nonconference opponents played in the NCAA Tournament last season. According to a survey among NCAA schools, that's tied for the third most in the country.

Seven Kentucky opponents entered the 2018-19 season ranked in the Associated Press Top 25, including four top-10 opponents in Kansas (1), Duke (4), Tennessee (6) and North Carolina (8). Four more teams sit just outside the top 25 and received votes.

Cats Deliver the Knockout Punch

UK is 234-5 (.979) in the John Calipari era when leading by at least 10 points at any time in the contest.

When Kentucky failed to put away South Carolina in 2017-18 after leading by as many as 14 points in the second half, it was the first time the Wildcats let a double-digit lead wind up in a loss since losing two such games in the 2015-16 campaign.

UK also blew two double-digit leads during the 2012-13 season. Four of the five losses have been to conference opponents.

Perhaps most impressive of all is that 70.1 percent of games Calipari has coached in at Kentucky have produced 10-point leads at some point during the game for UK. The Wildcats have led by 10 points or more in a whopping 84.8 percent of Calipari's 276 career wins at Kentucky.

Big-Game Cal, Cats

John Calipari's teams aren't just good against the best teams in the country, they're great. Not only does Kentucky have a 52-27 record (.658) vs. Associated Press Top 25 teams, UK is 5-4 when both teams are ranked in the AP top five under Calipari.

All-time, Calipari is 11-8 when both teams are ranked in the AP top five. When both teams are ranked in the AP Top 25, Calipari's all-time record is 75-50, including a 44-23 mark at Kentucky. When both are ranked in the top 10 he has a 24-16 record, including 13-9 at UK.

Taking Care of Business

Kentucky's 52-27 record vs. opponents ranked in the Associated Press Top 25 in John Calipari's tenure is impressive, but the Wildcats' ability to beat all-comers can't be overlooked. Under Calipari, UK is 224-38 vs. unranked competition, an .855 winning percentage.

Always Efficient

According to Ken Pomeroy's calculations on kenpom.com, UK's teams under John Calipari have consistently ranked among the most efficient teams in the country per possession.

Year	Offense (Rank)	Defense (Rank)	Overall
2019	114.4 (7)	92.5 (23)	9th
2018	115.8 (24)	95.4 (22)	17th
2017	119.1 (12)	91.4 (7)	4th
2016	120.4 (5)	98.0 (53)	6th
2015	119.3 (5)	86.5 (2)	1st
2014	117.6 (10)	96.9 (41)	11th
2013	108.8 (42)	99.1 (129)	42nd
2012	122.9 (2)	88.2 (9)	1st
2011	118.1 (7)	90.4 (15)	6th
2010	116.1 (15)	86.2 (6)	3rd

through games on Nov. 11



S-E-C! S-E-C! S-E-C!

Kentucky has the unquestionable reputation as the league's gold standard. Since the SEC's inception in 1932-33, the Wildcats have been the most dominant team in the league, recording a 982-278 mark (.779) in regular-season conference play. Only two other teams have won more than 700 regular-season SEC games (Alabama and Tennessee), and no other team has a better winning percentage.

- Kentucky has averaged 11.6 wins and only 3.3 losses per season in 85 seasons in the SEC
- UK has won 48 SEC titles and 31 SEC Tournament championships
- The Wildcats have won 16 of the last 26 SEC Tournament titles
- Kentucky has won at least a share of five of the last nine SEC regular-season championships under head coach John Calipari
- UK has played in the championship game of the SEC Tournament in eight of Calipari's nine seasons, winning the tournament six times, including each of the last four
- The SEC won the Big 12/SEC Challenge for the first time with a 6-4 margin in 2018
- Eight teams made the 2018 NCAA Tournament field, the second most of any league in the country and a new conference record. The league went 8-8
- Five teams are ranked in the Associated Press Top 25 as of Nov. 12, with three more receiving votes

Jemarl Baker Day-to-Day

Redshirt freshman guard Jemarl Baker is listed as day-to-day with swelling in his left knee. Baker, a sharpshooting guard out of Menifee, California, missed all of last season after undergoing knee surgery. He returned to full action over the summer but has been withheld from game action, including the Bahamas, because of a few instances of swelling.

He averaged 17 1 points, 4.1 assists and 3.5 rebounds as a senior at Eleanor Roosevel High School.

Brad Calipari Plans to Redshirt for 2018-19

Junior Brad Calipari plans to redshirt for the 2018-19 season. If he doesn't play this season, he will have two seasons of eligibility remaining. He will continue to practice and travel with the team.

The two-time Southeastern Conference Academic Honor Roll member is on track to graduate in three years with a degree in communication. After that he plans to pursue graduate school.

Calipari has played in 27 career games in his first two seasons as a Wildcat and has recorded 11 points and five rebounds. He played in five of UK's six exhibition games in the preseason, totaling three points, three rebounds and two assists in 40 minutes. He played eight minutes vs. Transylvania but did not appear in the final tune-up against Indiana University of Pennsylvania.

Hold Them to 55 Points and 40 Percent from the Field

Defense has always been a recipe for success for the Wildcats under John Calipari. The special ingredient: 55 points. UK is a perfect 64-0 under Calipari when holding the opponent to 55 points or fewer. The Wildcats are 153-7 under Calipari when limiting the opponent to 63 points or less. Kentucky's 61-59 loss to Tennessee in 2017-18 snapped a 60-game winning streak when holding the opponent to 63 or less.

Kentucky has also fared well when it keeps its opponents to less than a 40-percent field-goal clip from the floor. UK is 164-15 against opponents under Calipari when its field-goal percentage is 40 percent or lower.

Historic 3-Point Streak Over

Kentucky's historic streak of consecutive made 3-pointers came to an end in 2017-18. UK entered the 2018 NCAA Tournament having made a least one 3-pointer in a nation-leading 1,047 straight games. With an 0-for-6 performance from behind the arc in a 78-73 opening-round win over Davidson, the historic streak came to an end.

The Wildcats had hit at least one 3-pointer for nearly 30 consecutive years dating back to Nov. 28, 1988, vs. California. Previously, UK's last game without a 3 came against Seton Hall on Nov. 26, 1988. UK was 807-240 during the streak.

Since the inception of the 3-pointer beginning in the 1986-87 season, UK's win over Davidson marked the first time in program history the team won a game without making at least one 3-pointer.

Kentucky passed UNLV for the nation's longest active streak of consecutive games with a made 3-pointer in its final game of 2015-16. UNLV's streak is still active.

Davis Inducted into UK Athletics Hall of Fame

Anthony Davis was inducted into the UK Athletics Hall of Fame as a member of the 2017 class in September.

Davis led UK to the 2012 national championship with one of the most dominating seasons by a freshman in college basketball history. A winner of virtually every major national award, Davis was tabbed, among others: National Player of the Year, NCAA Final Four Most Outstanding Player, NCAA Consensus First Team All-American, National Freshman of the Year, Southeastern Conference Player of the Year, SEC Defensive Player of the Year and SEC Freshman of the Year.

The 2011-12 Wildcat guided UK to a 38-2 record and an SEC regular-season championship while shattering the single-season school record for blocks in a season with 186, which ranks as the fourth in NCAA history.

Davis was selected No. 1 overall in the 2012 NBA Draft and is now in his seventh season in the league. He's a five-time NBA All-Star, a three-time All-NBA First Team member, the 2017 NBA All-Star MVP and a 2012 Olympic gold medalist.

Best in the Bluegrass

Kentucky has been dominant against teams in the state under John Calipari. UK is 16-2 against in-state foes with Calipari at the helm.

The mark also includes a 9-2 mark vs. Louisville. Two of the victories over the Cardinals came in postseason play. UK had its four-game winning streak snapped in 2016-17 but has won all five meetings played in Rupp Arena, including a 29-point blowout in 2017-18, the third-biggest margin of victory in the history of the series. Louisville's two wins have come by a combined six points.

Here's a list of the meetings between the state's two premier programs since Calipari took over at UK:

- Jan. 2, 2010 UK won 71-62 at Rupp Arena
- Dec. 31, 2010 UK won 78-63 at KFC YUM! Center
- Dec. 31, 2011 UK won 69-62 at Rupp Arena
- March 31, 2012 UK won 69-61 at the Superdome (NCAA Final Four in New Orleans)
- Dec. 29, 2012 Louisville won 80-77 at KFC YUM! Center
- Dec. 28, 2013 UK won 73-66 at Rupp Arena
- March 28, 2014 UK won 74-69 at Lucas Oil Stadium (NCAA Sweet 16 in Indianapolis)
- Dec. 27, 2014 UK won 58-50 at KFC YUM! Center
- Dec. 26, 2015 UK won 75-73 at Rupp Arena
- Dec. 21, 2016 Louisville won 73-70 at KFC YUM! Center
- Dec. 29, 2017 UK won 90-61 at Rupp Arena

Success Rate

The Wildcats received an NCAA award in the spring of 2018 for placing in the top 10 percent of all men's basketball teams in the country in the NCAA's annual Academic Progress Rate. UK scored a perfect 1,000.

It's the fourth straight year the men's basketball team received the award and the fifth time since 2009.

The APR provides a real-time look at a team's academic success by the progress of each student-athlete on scholarship. The APR measures academic eligibility, retention and graduation.

2018-19 Lineup Comparison

A breakdown of Kentucky's most used lineups, including a breakdown of each lineup's +/- statistics:

Most Frequent Lineups	Total Minutes	Points For	Points Against	+/-	+/- per 40 min.
Herro, Richards, Green, Quickley, Montgomery	6:57	11	17	-6	-34.53
Hagans, Johnson, Herro, Travis, Washington	6:05	12	21	-9	-59.18
Johnson, Washington, Richards, Green, Quickley	5:22	9	5	+4	+29.81
Johnson, Herro, Travis, Richards, Quickley	5:19	8	15	-7	-52.66
Hagans, Johnson, Washington, Richards, Green	4:46	7	5	+2	+16.78
Johnson, Herro, Travis, Washington, Quickley	4:38	8	13	-5	-43.17
Herro, Travis, Green, Quickley Montgomery	4:14	8	6	+2	+18.90
Hagans, Johnson, Herro, Travis, Montgomery	3:43	12	11	+1	+10.76
Johnson, Richards, Green, Quickley, Montgomery	3:05	10	7	+3	+38.92
Johnnson, Travis, Washington, Green, Quickley	2:59	3	0	+3	+42.35



The scores are a four-year composite, covering the 2013-14 through 2016-17 school years.

Every Division I sports team across the nation calculates its APR each academic year, similar to a report card. Scholarship student-athletes each semester earn one point for remaining eligible and one point for staying in school or graduating.

UK has received a perfect 1,000 mark in each of the last five single-year APR rates. The NCAA cut score to compete in the 2017-18 postseason is a 930 four-year APR. Teams scoring below 930 can face consequences intended to direct additional focus on academics. Those penalties can include practice restrictions and playing-season reductions.

Kentucky to Remain in Champions Classic through 2022

The State Farm Champions Classic, perhaps the signature annual event of the college basketball regular season, will continue through 2022 with Kentucky a part of it.

The Champions Classic, a neutral-site doubleheader featuring UK, Duke, Kansas and Michigan State, has added three more years to the current series, which was played in Indianapolis this season and New York next year. The additional three years will bring the event back to Chicago in 2020, New York in 2021 and Indianapolis in 2022.

UK, which played Duke this season at Bankers Life Fieldhouse in Indianapolis to tip off the season, will get Michigan State in 2019, Kansas in 2020, Duke in 2021 and Michigan State in 2022

The event has been one of the most-watched collegiate events since its inception in 2011 with millions of fans tuning in every year. The series, which pits four programs that have a combined 18 national championships, 56 Final Four appearances and four Naismith Memorial Basketball Hall of Fame coaches, has been tightly bunched. Duke leads the pack with a 5-3 record, UK and Kansas are tied at 4-4, and Michigan State trails with a 3-5 mark.

Kentucky is also still a part of the CBS Sports Classic, which is currently under contract through 2019. UK will play North Carolina on Dec. 22 in Chicago as a part of that series and Ohio State on Dec. 21, 2019, in Las Vegas.



KENTUCKY BY THE NUMBERS

Date	Opponent Result	Points	Rebounds	Blocks	Steals	Assists
N.6	#4/3 Duke ¹ L, 118-84	Johnson - 23	Herro - 9	Herro - 2^	Johnson - 1	Herro - 5
N.9	SOUTHERN ILLINOIS W, 71-59	Two tied - 15	Richards - 19 [^]	Richards - 3 [^]	Quickley - 2	Two tied - 3
N.14	NORTH DAKOTA ²				' '	
N.18	VMI ²					
N.21	WINTHROP ²					
N.23	TENNESSEE STATE ²					
N.28	MONMOUTH					
D.1	UNC GREENSBORO					
D.8	Seton Hall ³					
D.15	UTAH					
D.22	North Carolina ⁴					
D.29	at Louisville					
J. 5	at Alabama*					
J. 8	TEXAS A&M*					
J. 12	VANDERBILT*					
J. 15	at Georgia*					
J. 19	at Auburn*					
J. 22	MISSISSIPPI STATE*					
J. 26	KANSAS⁵					
J. 29	at Vanderbilt*					
F. 2	at Florida*					
F. 5	SOUTH CAROLINA*					
F. 9	at Mississippi State*					
F. 12	LSU*					
F. 16	TENNESSEE*					
F. 19	at Missouri*					
F. 23	AUBURN*					
F. 26	ARKANSAS*					
M. 2	at Tennessee*					
M. 5	at Ole Miss*					
M. 9	FLORIDA*					
All gam	es in BOLD CAPS ; *SEC game; ^exhibition	Times Led	Times Led	Times Led	Times Led	Times Led
	mpions Classic (Bankers Life Fieldhouse Indianapolis)	1111103 200	1111103 200	165 264	1111103 200	
	Valley Hardwood Showcase (Rupp Arena)	Johnson - 2	Herro - 1	Herro - 1	Johnson - 1	Green - 1
	Sports Classic (Madison Square Garden New York)	Quickley - 1	Richards - 1	Richards - 1	Quickley - 1	Hagans - 1
	Sports Classic (United Center Chicago)					Herro - 1
5 - SEC/	BIG 12 Challenge (Rupp Arena)					
		1		I		1

	Comparing the Calipari Era											
A look at t	he statistic	s throughout	the John Calip	ari era foll	owing two g	games						
Year	FG%	Opp. FG%	3-Pt. FG%	FT%	RPG	Assists	TOs.	Blocks	Steals	Points	PPG	Record
2018-19	.442	.489	.258	.723	42.5	28	34	11	6	155	77.5	1-1
2017-18	.426	.430	.333	.739	37.0	32	24	12	14	146	73.0	2-0
2016-17	.504	.430	.265	.681	33.5	31	23	15	16	180	90.0	2-0
2015-16	.504	.372	.289	.708	44.0	30	34	17	12	165	82.5	2-0
2014-15	.450	.330	.265	.690	48.0	30	27	17	18	156	78.0	2-0
2013-14	.504	.355	.303	.651	50.0	24	19	11	11	182	91.0	2-0
2012-13	.458	.386	.435	.653	34.0	25	25	15	9	140	70.0	1-1
2011-12	.571	.328	.440	.636	42.5	38	28	26	13	183	91.5	2-0
2010-11	.513	.342	.477	.557	44.0	29	21	16	10	167	83.5	2-0
2009-10	.495	.425	.333	.635	40.0	23	39	15	11	147	73.5	2-0



MISCELLANEOUS STATS

	Team Leaders													
	GAME LEADERS GAMES WITH													
No.	NAME	PTS.	REBS.	BLKS.	Assts.	STLS.	10+ PTS	20+ PTS	10+REBS	3+Assts	3+BLKS	3+STLS	3+3s	DOUBLE-DOUBLE
0	Quade Green	- (3)	- (1)	-	1 (8)	- (4)	1 (18)	- (1)	-	2 (19)	-	-	- (4)	-
2	Ashton Hagans	- ' '	-	-	1(1)	-	- ' '	-	-	2 (2)	-	-	- ' '	-
3	Keldon Johnson	2 (2)	-	-	- ' '	1(1)	2 (2)	1 (1)	-	-	-	-	-	-
4	Nick Richards	- (1)	1 (9)	1 (13)	-	-	- (7)	- (1)	1 (2)	-	1 (5)	-	-	- (1)
5	Immanuel Quickley	1(1)	- '	- ` ´	-	1(1)	1 (1)	- ` ′	- ` ′	-	- ` ′	-	-	- ` `
10	Jonny David	-	-	-	-	-	- ' '	-	-	-	-	-	-	-
12	Brad Calipari	-	-	- (1)	-	-	-	-	-	-	-	-	-	-
13	Jemarl Baker	-	-	- ` ´	-	-	-	-	-	-	-	-	-	-
14	Tyler Herro	-	1(1)	1(1)	1(1)	-	1 (1)	-	-	1 (1)	-	-	-	-
21	Zan Payne	-	-	-	-	-	- ' '	-	-	-	-	-	-	-
22	Reid Travis*	- (36)	- (49)	- (11)	- (3)	- (15)	1 (70)	1(29)	- (31)	- (5)	- (2)	- (5)	- (1)	- (26) -
23	EJ Montgomery	- ` ′	-	- ` ′	- ' '	- ` ′	1(1)	- ` ′	- ` ′	- ` ´	- ' '	- ' '	- ` ′	- ' '
25	PJ Washington	- (6)	- (7)	- (11)	- (3)	- (10)	- (23)	- (2)	- (3)	- (8)	- (2)	- (3)	-	- (3)

Career total in (parentheses); *Includes Stanford career

Starting Lineups								
Guard	Guard	G/F	Forward	Forward	Games	W-L		
Hagans	Herro	Johnson	Washington	Travis	1	0-1		
Quickley	Herro	Johnson	Washington	Travis	1	1-0		

_			
Starter	Games Started	Wins	Losses
Hagans	1	0	1
Herro	2	1	1
Johnson	2	1	1
Quickley	1	1	0
Travis	2	1	1
Washington	2	1	1

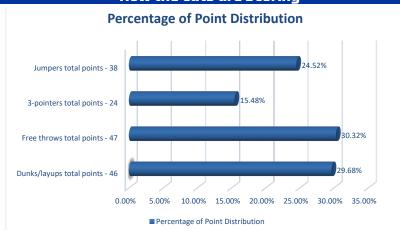
Washington 2		1	1	
Streaks		Win	·Loss M	argins
Overall	Won 1	Margin	GamesWon	Games Lost
Unranked AP teams anywhere	Won 1			
Ranked AP teams anywhere	Lost 1	1		
Home	Won 4	-		
Home AP ranked teams	Lost 1	2		
Home AP unranked teams	Won 6	3		
Home SEC	Won 3	- 3		
Home nonconference	Won 8	4		
Home AP ranked SEC	Lost 1	- -		
Home AP unranked SEC	Won 5	5		
Home AP ranked nonconference	Lost 1	- -		
Home AP unranked nonconference	Won 44	6		
Road	Lost 1	_		
Road AP ranked teams	Lost 1	7		
Road AP unranked teams	Lost 1			
Road SEC	Lost 1	8		
Road nonconference	Won 1	_		
Road AP ranked SEC	Lost 3	9		
Road AP unranked SEC	Lost 1	_		
Road AP ranked nonconference	Won 1	10		
Road AP unranked nonconference	Lost 4	_		
Neutral	Lost 2	11		
Neutral AP ranked teams	Lost 1	- 12	1	
Neutral AP unranked teams	Lost 1	_ 12	1	
		13		
Active Consecutive Made Starts		_		
PJ Washington	88	14		
Tyler Herro	2	_		
Keldon Johnson	2	15		
Immanuel Quickley	1			
Reid Travis	1	16		
		17		
Active Consecutive Made Free		_ 1/		
Immanuel Quickley	6	18		
Tyler Herro	5	_ 10		
Jonny David	2	19		
Quade Green	2	_ 13		
Keldon Johnson	2	_ 20		
Nick Richards	2	_		
Reid Travis	1	_ 21		
Immanuel Quickley	1	_		
PJ Washington	1	22		
Active Consecutive Games with		23		
Quade Green	1	- 24		
Immanuel Quickley	1	24		
		25+		1
		25+		1

Dunk Tracker							
Player	Dunks in 2018-19	Dunks in Career					
Keldon Johnson	2	2					
PJ Washington	1	41					
Nick Richards	1	29					
EJ Montgomery	1	1					

KENTUCKY RECORD ALL SEC Leading at halftime: 1-0 0-0 Tied at the half: 0-0 0-0 Trailing at halftime: 0-1 0-0 Shoot > 50%: 0-0 0-0 Shoot kigher % than opp.: 1-1 0-0 Shoot higher % than opp.: 0-1 0-0 Opp. shoot bower % than 50%: 1-0 0-0 Opp. shoot 50% or higher: 0-1 0-0 Score less than 60 points: 0-0 0-0 Score stan 60 points: 0-0 0-0 Score 80-89 points: 0-1 0-0 Score 90-99 points: 0-0 0-0 Score 100+ points: 0-0 0-0 Opp. score less than 60 pts.: 1-0 0-0 Opp. score 60-69 pts.: 0-0 0-0 Opp. score 80-89 points: 0-0 0-0 Opp.		Kent	ucky's
Tied at the half: O-0 Trailing at halftime: O-1 O-0 Shoot > 50%: O-0 O-0 Shoot > 50%: 1-1 O-0 Shoot higher % than opp.: 1-0 O-1 O-0 Shoot lower % than opp.: O-1 O-0 Opp. shoot worse than 50%: 1-0 Opp. shoot sow or higher: O-1 O-0 Opp. shoot 50% or higher: O-1 O-0 Score less than 60 points: O-0 Score 60-69 points: O-0 Score 80-89 points: O-0 Opp. score 90-99 points: O-0 Opp. score 60-69 pts.: O-0 Opp. score 60-69 pts.: O-0 Opp. score 60-69 pts.: O-0 Opp. score 80-89 points: O-0 Opp. score 100+ points: O-0 Opp. score 60-69 pts.: O-0 Opp. score 60-69 pts.: O-0 Opp. score 100+ points: O-0 Opp. score 100+ points: O-0 Opp. score 100+ points: O-0 Opp. score 50-89 points: O-0 Opp. score 100+ points: O-0 Opp. score 100+ points: O-0 Opp. score 90-99 points: O-0 Opp. score 100+ points	KENTUCKY RECORD	ALL	SEC
Trailing at halftime: 0-1 0-0 Shoot > 50%: 0-0 0-0 Shoot < 50%: 1-1 0-0 Shoot < 50%: 1-1 0-0 Shoot > 50%: 1-1 0-0 Shoot higher % than opp.: 1-0 0-0 Shoot lower % than opp.: 0-1 0-0 Opp. shoot worse than 50%: 1-0 0-0 Opp. shoot 50% or higher: 0-1 0-0 Score less than 60 points: 0-0 0-0 Score 60-69 points: 0-0 0-0 Score 80-89 points: 0-1 0-0 Score 90-99 points: 0-1 0-0 Score 100+ points: 0-0 0-0 Opp. score 60-69 pts.: 0-0 0-0 Opp. score 60-69 pts.: 0-0 0-0 Opp. score 60-69 pts.: 0-0 0-0 Opp. score 80-89 points: 0-0 0-0 Opp. score 80-89 points: 0-0 0-0 Opp. score 80-89 points: 0-0 0-0 Opp. score 90-99 points: 0-0 0-0 Opp. score 90-99 points: 0-0 0-0 Opp. score 90-99 points: 0-0 0-0 Opp. score 100+ points: 0-1 0-0 Opp. score 100+ points: 0-1 0-0 Opp. score 100+ points: 0-1 0-0 Outrebounded opponent: 1-0 0-0 Outrebounded by opponent: 0-1 0-0 Equal number of rebounds: 0-0 0-0 Same turnovers than opp.: 0-0 0-0 More turnovers than opp.: 1-1 0-0 Make 7 or fewer 3-pointers: 1-1 0-0 Make 8 or more 3-pointers: 1-1 0-0 Games decided by 5 or fewer: 0-0	Leading at halftime:	1-0	0-0
Shoot > 50%: 0-0 0-0 Shoot < 50%:	Tied at the half:	0-0	0-0
Shoot < 50%:	Trailing at halftime:	0-1	0-0
Shoot higher % than opp.: 1-0 0-0 Shoot lower % than opp.: 0-1 0-0 Opp. shoot worse than 50%: 1-0 0-0 Opp. shoot 50% or higher: 0-1 0-0 Score less than 60 points: 0-0 0-0 Score 60-69 points: 0-0 0-0 Score 80-89 points: 0-1 0-0 Score 90-99 points: 0-0 0-0 Score 100+ points: 0-0 0-0 Opp. score 60-69 pts.: 0-0 0-0 Opp. score 60-69 pts.: 0-0 0-0 Opp. score 60-69 pts.: 0-0 0-0 Opp. score 80-89 points: 0-0 0-0 Opp. score 80-89 points: 0-0 0-0 Opp. score 100+ points: 0-1 0-0	Shoot > 50%:	0-0	0-0
Shoot lower % than opp.: 0-1 0-0 Opp. shoot worse than 50%: 1-0 0-0 Opp. shoot 50% or higher: 0-1 0-0 Score less than 60 points: 0-0 0-0 Score 60-69 points: 0-0 0-0 Score 80-89 points: 0-1 0-0 Score 90-99 points: 0-0 0-0 Score 100+ points: 0-0 0-0 Opp. score less than 60 pts.: 1-0 0-0 Opp. score 60-69 pts.: 0-0 0-0 Opp. score 70-79 pts.: 0-0 0-0 Opp. score 80-89 points: 0-0 0-0 Opp. score 90-99 points: 0-0 0-0 Opp. score 100+ points: 0-1 0-0 Outrebounded by opponent: 1-0 0-0 Outrebounded by opponent: 0-1 0-0	Shoot < 50%:	1-1	0-0
Opp. shoot worse than 50%: 1-0 0-0 Opp. shoot 50% or higher: 0-1 0-0 Score less than 60 points: 0-0 0-0 Score 60-69 points: 0-0 0-0 Score 70-79 points: 1-0 0-0 Score 80-89 points: 0-1 0-0 Score 90-99 points: 0-0 0-0 Score 100+ points: 0-0 0-0 Opp. score 60-69 pts.: 0-0 0-0 Opp. score 60-69 pts.: 0-0 0-0 Opp. score 70-79 pts.: 0-0 0-0 Opp. score 80-89 points: 0-0 0-0 Opp. score 90-99 points: 0-0 0-0 Opp. score 100+ points: 0-1 0-0 Opp. score 100+ points: 0-1 0-0 Opp. score 90-99 points: 0-0 0-0 Opp. score 100+ points: 0-1 0-0 Opp. score 100+ points: 0-1 0-0 Outrebounded by opponent: 1-0 0-0 Outrebounded by opponent: 0-0 0-0	Shoot higher % than opp.:	1-0	0-0
Opp. shoot 50% or higher: 0-1 0-0 Score less than 60 points: 0-0 0-0 Score 60-69 points: 0-0 0-0 Score 80-89 points: 1-0 0-0 Score 80-89 points: 0-1 0-0 Score 90-99 points: 0-0 0-0 Opp. score 100+ points: 0-0 0-0 Opp. score 60-69 pts.: 0-0 0-0 Opp. score 60-69 pts.: 0-0 0-0 Opp. score 80-89 points: 0-0 0-0 Opp. score 90-99 points: 0-0 0-0 Opp. score 90-99 points: 0-1 0-0 <t< td=""><td>Shoot lower % than opp.:</td><td>0-1</td><td>0-0</td></t<>	Shoot lower % than opp.:	0-1	0-0
Score less than 60 points: 0-0 0-0 Score 60-69 points: 0-0 0-0 Score 70-79 points: 1-0 0-0 Score 80-89 points: 0-1 0-0 Score 90-99 points: 0-0 0-0 Score 100+ points: 0-0 0-0 Opp. score 60-69 pts: 0-0 0-0 Opp. score 60-69 pts: 0-0 0-0 Opp. score 70-79 pts.: 0-0 0-0 Opp. score 80-89 points: 0-0 0-0 Opp. score 90-99 points: 0-0 0-0 Opp. score 100+ points: 0-1 0-0 Outrebounded opponent: 1-0 0-0 Outrebounded by opponent: 0-1 0-0 Equal number of rebounds: 0-0 0-0 Eaver turnovers than opp.: 0-0 0-0 Same turnovers than opp.: 0-0 0-0 Make 8 or more 3-pointers: 0-0 0-0 Make 7 or fewer 3-pointers: 1-1 0-0 Games decided by 5 or fewer: 0-0 0-0 <td>Opp. shoot worse than 50%:</td> <td>1-0</td> <td>0-0</td>	Opp. shoot worse than 50%:	1-0	0-0
Score 60-69 points: 0-0 0-0 Score 70-79 points: 1-0 0-0 Score 80-89 points: 0-1 0-0 Score 90-99 points: 0-0 0-0 Score 100+ points: 0-0 0-0 Opp. score less than 60 pts.: 1-0 0-0 Opp. score 60-69 pts.: 0-0 0-0 Opp. score 70-79 pts.: 0-0 0-0 Opp. score 80-89 points: 0-0 0-0 Opp. score 90-99 points: 0-0 0-0 Opp. score 100+ points: 0-1 0-0 Outrebounded opponent: 1-0 0-0 Outrebounded by opponent: 0-1 0-0 Game turnovers than opp.: 0-0 0-0 Same turnovers as opp.: 0-0 0-0 Make 8 or more 3-pointers: 0-0 0-0 Make 7 or fewer 3-pointers: 1-1 0-0 Games decided by 5 or fewer: 0-0 0-0	Opp. shoot 50% or higher:		
Score 70-79 points: 1-0 0-0 Score 80-89 points: 0-1 0-0 Score 90-99 points: 0-0 0-0 Score 100+ points: 0-0 0-0 Opp. score less than 60 pts.: 1-0 0-0 Opp. score 60-69 pts.: 0-0 0-0 Opp. score 80-89 points: 0-0 0-0 Opp. score 80-89 points: 0-0 0-0 Opp. score 90-99 points: 0-0 0-0 Opp. score 90-99 points: 0-1 0-0 Outrebounded opponent: 1-0 0-0 Outrebounded by opponent: 0-1 0-0 Gutrebounded by opponent: 0-1 0-0 Eewer turnovers than opp.: 0-0 0-0 Same turnovers as opp.: 0-0 0-0 Make 8 or more 3-pointers: 0-0 0-0 Make 7 or fewer 3-pointers: 1-1 0-0 Games decided by 5 or fewer: 0-0 0-0	Score less than 60 points:	0-0	0-0
Score 80-89 points: 0-1 0-0 Score 90-99 points: 0-0 0-0 Score 100+ points: 0-0 0-0 Opp. score less than 60 pts.: 1-0 0-0 Opp. score 60-69 pts.: 0-0 0-0 Opp. score 70-79 pts.: 0-0 0-0 Opp. score 80-89 points: 0-0 0-0 Opp. score 90-99 points: 0-1 0-0 Opp. score 100+ points: 0-1 0-0 Outrebounded opponent: 1-0 0-0 Outrebounded by opponent: 0-1 0-0 Equal number of rebounds: 0-0 0-0 Eaver turnovers than opp.: 0-0 0-0 Same turnovers than opp.: 0-0 0-0 Make 8 or more 3-pointers: 0-0 0-0 Make 7 or fewer 3-pointers: 1-1 0-0 Games decided by 5 or fewer: 0-0 0-0	Score 60-69 points:		
Score 90-99 points: 0-0 0-0 Score 100+ points: 0-0 0-0 Opp. score less than 60 pts.: 1-0 0-0 Opp. score 60-69 pts.: 0-0 0-0 Opp. score 70-79 pts.: 0-0 0-0 Opp. score 80-89 points: 0-0 0-0 Opp. score 90-99 points: 0-1 0-0 Opp. score 100+ points: 0-1 0-0 Outrebounded opponent: 1-0 0-0 Outrebounded by opponent: 0-1 0-0 Equal number of rebounds: 0-0 0-0 Fewer turnovers than opp.: 0-0 0-0 Same turnovers than opp.: 0-0 0-0 Make 8 or more 3-pointers: 0-0 0-0 Make 7 or fewer 3-pointers: 1-1 0-0 Games decided by 5 or fewer: 0-0 0-0	Score 70-79 points:		0-0
Score 100+ points: 0-0 0-0 Opp. score less than 60 pts.: 1-0 0-0 Opp. score 60-69 pts.: 0-0 0-0 Opp. score 70-79 pts.: 0-0 0-0 Opp. score 80-89 points: 0-0 0-0 Opp. score 90-99 points: 0-0 0-0 Opp. score 100+ points: 0-1 0-0 Outrebounded opponent: 1-0 0-0 Outrebounded by opponent: 0-1 0-0 Equal number of rebounds: 0-0 0-0 Fewer turnovers than opp.: 0-0 0-0 Same turnovers as opp.: 0-0 0-0 More turnovers than opp.: 1-1 0-0 Make 8 or more 3-pointers: 0-0 0-0 Make 7 or fewer 3-pointers: 1-1 0-0 Games decided by 5 or fewer: 0-0 0-0	Score 80-89 points:		0-0
Opp. score less than 60 pts.: 1-0 0-0 Opp. score 60-69 pts.: 0-0 0-0 0-0 Opp. score 70-79 pts.: 0-0 0-0 0-0 Opp. score 80-89 points: 0-0 0-0 0-0 Opp. score 90-99 points: 0-1 0-0 0-0 Opp. score 100+ points: 0-1 0-0 0-0 Outrebounded opponent: 1-0 0-0 0-0 Outrebounded by opponent: 0-1 0-0 0-0 Equal number of rebounds: 0-0 0-0 0-0 Fewer turnovers than opp.: 0-0 0-0 0-0 More turnovers as opp.: 0-0 0-0 0-0 Make 8 or more 3-pointers: 0-0 0-0 0-0 Make 7 or fewer 3-pointers: 1-1 0-0 0-0 Games decided by 5 or fewer: 0-0 0-0 0-0	Score 90-99 points:		
Opp. score 60-69 pts.: 0-0 0-0 Opp. score 70-79 pts.: 0-0 0-0 Opp. score 80-89 points: 0-0 0-0 Opp. score 90-99 points: 0-1 0-0 Opp. score 100+ points: 0-1 0-0 Outrebounded opponent: 1-0 0-0 Equal number of rebounds: 0-0 0-0 Fewer turnovers than opp.: 0-0 0-0 Same turnovers as opp.: 0-0 0-0 More turnovers than opp.: 1-1 0-0 Make 8 or more 3-pointers: 0-0 0-0 Make 7 or fewer 3-pointers: 1-1 0-0 Games decided by 5 or fewer: 0-0 0-0			
Opp. score 70-79 pts.: 0-0 0-0 Opp. score 80-89 points: 0-0 0-0 Opp. score 90-99 points: 0-0 0-0 Opp. score 100+ points: 0-1 0-0 Outrebounded opponent: 1-0 0-0 Outrebounded by opponent: 0-1 0-0 Equal number of rebounds: 0-0 0-0 Fewer turnovers than opp.: 0-0 0-0 Same turnovers than opp.: 0-0 0-0 Make 8 or more 3-pointers: 0-0 0-0 Make 7 or fewer 3-pointers: 1-1 0-0 Games decided by 5 or fewer: 0-0 0-0	Opp. score less than 60 pts.:		
Opp. score 80-89 points: 0-0 0-0 Opp. score 90-99 points: 0-0 0-0 Opp. score 100+ points: 0-1 0-0 Outrebounded opponent: 1-0 0-0 Outrebounded by opponent: 0-1 0-0 Equal number of rebounds: 0-0 0-0 Fewer turnovers than opp.: 0-0 0-0 Same turnovers as opp.: 0-0 0-0 More turnovers than opp.: 1-1 0-0 Make 8 or more 3-pointers: 0-0 0-0 Make 7 or fewer 3-pointers: 1-1 0-0 Games decided by 5 or fewer: 0-0 0-0			
Opp. score 90-99 points: 0-0 0-0 Opp. score 100+ points: 0-1 0-0 Outrebounded opponent: 1-0 0-0 Outrebounded by opponent: 0-1 0-0 Equal number of rebounds: 0-0 0-0 Fewer turnovers than opp.: 0-0 0-0 Same turnovers as opp.: 0-0 0-0 More turnovers than opp.: 1-1 0-0 Make 8 or more 3-pointers: 0-0 0-0 Make 7 or fewer 3-pointers: 1-1 0-0 Games decided by 5 or fewer: 0-0 0-0		0-0	0-0
Opp. score 100+ points: 0-1 0-0 Outrebounded opponent: 1-0 0-0 Outrebounded by opponent: 0-1 0-0 Equal number of rebounds: 0-0 0-0 Fewer turnovers than opp.: 0-0 0-0 Same turnovers as opp.: 0-0 0-0 More turnovers than opp.: 1-1 0-0 Make 8 or more 3-pointers: 0-0 0-0 Make 7 or fewer 3-pointers: 1-1 0-0 Games decided by 5 or fewer: 0-0 0-0		0-0	
Outrebounded opponent: 1-0 0-0 Outrebounded by opponent: 0-1 0-0 Equal number of rebounds: 0-0 0-0 Fewer turnovers than opp.: 0-0 0-0 Same turnovers sa opp.: 0-0 0-0 More turnovers than opp.: 1-1 0-0 Make 8 or more 3-pointers: 0-0 0-0 Make 7 or fewer 3-pointers: 1-1 0-0 Games decided by 5 or fewer: 0-0 0-0	Opp. score 90-99 points:	0-0	0-0
Outrebounded by opponent: 0-1 0-0 Equal number of rebounds: 0-0 0-0 Fewer turnovers than opp.: 0-0 0-0 Same turnovers as opp.: 0-0 0-0 More turnovers than opp.: 1-1 0-0 Make 8 or more 3-pointers: 0-0 0-0 Make 7 or fewer 3-pointers: 1-1 0-0 Games decided by 5 or fewer: 0-0 0-0	Opp. score 100+ points:	0-1	0-0
Equal number of rebounds: 0-0 0-0 Fewer turnovers than opp.: 0-0 0-0 Same turnovers as opp.: 0-0 0-0 More turnovers than opp.: 1-1 0-0 Make 8 or more 3-pointers: 0-0 0-0 Make 7 or fewer 3-pointers: 1-1 0-0 Games decided by 5 or fewer: 0-0 0-0	Outrebounded opponent:	1-0	0-0
Fewer turnovers than opp.: 0-0 0-0 Same turnovers as opp.: 0-0 0-0 More turnovers than opp.: 1-1 0-0 Make 8 or more 3-pointers: 0-0 0-0 Make 7 or fewer 3-pointers: 1-1 0-0 Games decided by 5 or fewer: 0-0 0-0		0-1	0-0
Same turnovers as opp.: 0-0 0-0 More turnovers than opp.: 1-1 0-0 Make 8 or more 3-pointers: 0-0 0-0 Make 7 or fewer 3-pointers: 1-1 0-0 Games decided by 5 or fewer: 0-0 0-0	Equal number of rebounds:		
More turnovers than opp.: 1-1 0-0 Make 8 or more 3-pointers: 0-0 0-0 Make 7 or fewer 3-pointers: 1-1 0-0 Games decided by 5 or fewer: 0-0 0-0	Fewer turnovers than opp.:		
Make 8 or more 3-pointers: 0-0 0-0 Make 7 or fewer 3-pointers: 1-1 0-0 Games decided by 5 or fewer: 0-0 0-0	Same turnovers as opp.:		
Make 7 or fewer 3-pointers: 1-1 0-0 Games decided by 5 or fewer: 0-0 0-0	More turnovers than opp.:	1-1	0-0
Games decided by 5 or fewer: 0-0 0-0			
			0-0
Overtime games: 0-0 0-0	Games decided by 5 or fewer:	0-0	0-0
	Overtime games:	0-0	0-0

(ecord When		
	KENTUCKY RECORD	ALL	SEC
	On CBS:	0-0	0-0
	On ESPN/ESPN2/ESPNU:	0-1	0-0
	On Fox Sports1:	0-0	0-0
	On SEC Network/(+):	1-0	0-0
	On FSN:	0-0	0-0
	vs. SEC at Home:	0-0	0-0
	vs. SEC on Road:	0-0	0-0
	Games vs. AP ranked opp.:	0-1	0-0
	Games following a loss:	1-0	0-0
	Games following a win:	0-0	0-0
	More points in the paint:	1-0	0-0
	Fewer/Same points in the paint:	0-1	0-0
	More bench points than opp.:	1-0	0-0
	Fewer or same bench pts.:	0-1	0-0
	More 2nd-chance points:	1-0	0-0
	Fewer or same 2nd chance pts.:	1-1	0-0
	More or same points off TOs:	0-0	0-0
	Fewer points off TOs:	0-1	0-0
	On Monday:	0-0	0-0
	On Tuesday:	0-1	0-0
	On Wednesday	0-0	0-0
	On Thursday:	0-0	0-0
	On Friday:	1-0	0-0
	On Saturday:	0-0	0-0
	On Sunday:	0-0	0-0
	In November	1-1	0-0
	In December	0-0	0-0
	In January	0-0	0-0
	In February	0-0	0-0
	In March	0-0	0-0
	In April	0-0	0-0

How the Cats are Scoring



Fast Fa	icts
Shooting Percentage	.442
Avg. Assists Per Game	14.0
Points Off Turnovers	9.5
Second-Chance Points	12.5
Points in the Paint	34.0
Fast Break Points	13.0
Bench Points	23.5
Points Per Possession	1.034
Avg. Time of Possession	16.0

How UK S	cored Its	First l	Point	5
Player Johnson	Dunk/Layup	Jumper 2	ЗРТ	FT



THE LAST TIME ...

INDIVIDUALS

SCORING

- Scored 25 points: Shai Gilgeous-Alexander (27) vs. Buffalo, 3/17/18
- Scored 30 points: Shai Gilgeous-Alexander (30) vs. Vanderbilt, 1/30/18
- Scored 35 Points: De'Aaron Fox (39) vs. UCLA, 3/24/17
- Scored 40 points: Malik Monk (47) vs. North Carolina, 12/17/16
- Scored 45 points: Malik Monk (47) vs. North Carolina, 12/17/16
- Scored 50 points: Jodie Meeks (54) at Tennessee, 1/13/09 Two players had 20 points: Keldon Johnson (23), Reid Travis (22), vs. Duke, 11/6/18
- Three players had 20 points: DeMarcus Cousins (27)/John Wall (21)/Patrick Patterson (20) vs. Sam Houston State, 11/19/09
- Two players had 30 points: Patrick Patterson (33) and Jodie Meeks (32) vs. Tennessee State, 12/22/08
- Scored 20 points in two straight games: Kevin Knox (3) 2/20/18 2/28/18
- Scored 20 points in three straight games: Kevin Knox (3) 2/20/18 2/28/18
- Scored 20 points in four straight games: Malik Monk (4) 11/23/16 12/3/16
- Scored 20 points in five straight games: Jamal Murray (12) 2/2/16 3/12/16
- Scored 20 points in six straight games: Jamal Murray (12) 2/2/16 3/12/16
- Scored 20 points in seven straight games: Jamal Murray (12) 2/2/16 3/12/16
- Scored 20 points in eight straight games: Jamal Murray (12)
- 2/2/16 3/12/16
 Scored 20 points in nine straight games: Jamal Murray (12)
- 2/2/16 3/12/16 Scored 20 points in 10 straight games: Jamal Murray (12)
- 2/2/16 3/12/16 Scored 20 points in 11 straight games: Jamal Murray (12)
- 2/2/16 3/12/16 Scored 20 points in 12 straight games: Jamal Murray (12)
- 2/2/16 3/12/16 Scored 20 points in 15 straight games: Dan Issel (18) 12/1/69
- 2/7/70

 Scored 25 points in three straight games: Tayshaun Prince (3)
- 3/11/01-3/17/01
 Scored 30 points in two straight games: Jodie Meeks vs.
- Appalachian State (46) 12/20/08; vs. Tennessee State (32) 12/22/08
- Scored 30 points in three straight games: Dan Issel (6) 2/14/70 3/2/70
- Scored in double figures in 10 straight games: Shai Gilgeous-Alexander (10) 2/20/18-3/22/18
- Scored in double figures in 15 straight games: Malik Monk (30) 11/11/16-2/28/17
- Scored in double figures in 20 straight games: Malik Monk (30) 11/11/16-2/28/17
- Scored in double figures in 25 straight games: Malik Monk (30) 11/11/16-2/28/17
- Scored in double figures in 30 straight games: Malik Monk (30) 11/11/16-2/28/17
- Scored in double figures in 33 straight games: Jamal Murray (34) 11/17/15 3/19/16
- Scored in double figures in 34 straight games: Jamal Murray (34) 11/17/15 3/19/16
- Scored in double figures in 35 straight games: Kenny Walker (36) 11/14/85 3/22/86
- Five players scored in double figures: Kevin Knox (22), Quade Green (18), Shai Gilgeous-Alexander (17), Wenyen Gabriel (15), PJ Washington (10) vs. Ole Miss, 2/28/18
- Six players scored in double figures: Kevin Knox (21), Shai Gilgeous-Alexander (14), Quade Green (12), PJ Washington (12), Hamidou Diallo (11), Jarred Vanderbilt (11) vs. Missouri, 2/24/18
- Seven players scored in double figures: Randolph Morris (17), Kelenna Azubuike (15), Patrick Sparks (14), Chuck Hayes (12), Rajon Rondo (11), Ravi Moss (10) and Ramel Bradley (10) vs. Mississippi State 2/19/05,
- Four players with 15 or more points: Kevin Knox (22), Quade Green (18), Shai Gilgeous-Alexander (17), Wenyen Gabriel (15) vs. Ole Miss, 2/28/18

DOUBLE-DOUBLES

Double-double: PJ Washington (18 points, 15 rebounds) vs. Kansas State, 3/22/18

- **Triple-double:** Isaiah Briscoe (19 points, 11 rebounds, 10 assists) at Ole Miss, 12/29/16
- **20-10 (rebs) game:** Nick Richards (25 points, 15 rebounds) vs. Fort Wayne, 11/22/17
- 20-10 (assts) game: De'Aaron Fox (24 points, 10 assists) vs. North Carolina, 12/17/16
- 20-15 game: Nick Richards (25 points, 15 rebounds) vs. Fort Wayne, 11/22/17
- **30-10 game:** Tayshaun Prince (33 points, 11 rebounds) vs. Tennessee State, 12/22/98
- Back-to-back 20-10 games: Julius Randle (3) 11/8/13 11/10/13
- Three straight 20-10 games: Julius Randle (3) 11/8/13 11/12/13
- Double-double in points and rebs.: PJ Washington (18 points, 15 rebounds) vs. Kansas State, 3/22/18
- **Double-double in points and assists:** Isaiah Briscoe (19 points, 10 assists) at Ole Miss, 12/29/16
- Double-double in points and blocks: Never
- Double-double in points and steals: Never
- Double-double in two consecutive games: Bam Adebayo (15 p, 18 r) vs. NKU, (3/17/17), (13 p, 10 r) vs. Wichita State, 3/19/17)
- **Double-double in three consecutive games:** Julius Randle (19 p, 15 r) vs. Kansas State, 3/21/14; (13 p, 10 r), vs. Wichita State, 3/23/14; (15 p, 12 r), vs. Louisville, 3/28/14; (16 p, 11 r), vs. Michigan, 3/30/14
- Double-double in four consecutive games: Julius Randle (19 p, 15 r) vs. Kansas State, 3/21/14; (13 p, 10 r), vs. Wichita State, 3/23/14; (15 p, 12 r), vs. Louisville, 3/28/14; (16 p, 11 r), vs. Michigan, 3/30/14
- Double-double in five consecutive games: Julius Randle (14 p, 10 r) at Arkansas, (2/27/14); (10 p, 15 r) at South Carolina (3/1/14); (12 p, 11 r) vs. Alabama, (3/4/14); (16 p, 10 r) at Florida, (3/8/14); (17 p, 16 r) vs. LSU, (3/14/14); (12 p, 11 r) vs. Georgia, (3/15/14)
- Double-double in six consecutive games: Julius Randle (14 p, 10 r) at Arkansas, (2/27/14); (10 p, 15 r) at South Carolina (3/1/14); (12 p, 11 r) vs. Alabama, (3/4/14); (16 p, 10 r) at Florida, (3/8/14); (17 p, 16 r) vs. LSU, (3/14/14); (12 p, 11 r) vs. Georgia, (3/15/14)
- Double-double in seven consecutive games: Julius Randle (7) 11/18/13-11/27/13
- **Double-double in 10 consecutive games:** Jim Andrews, 1972-73 season
- Two players record double-doubles: De'Aaron Fox (16 points, 11 assists), Wenyen Gabriel (10 points, 10 rebounds) vs. Cleveland State, 11/23/16
- Three players record double-doubles: DeMarcus Cousins (19 pts, 14 rebs)/Patrick Patterson (19 pts, 10 rebs)/John Wall (18 pts, 10 rebs) at Mississippi State, 2/16/10
- Four players record double-doubles: Jack Givens (30 pts, 13 rebs)/Kyle Macy (16 pts, 10 assts)/Mike Phillips (22 pts, 18 rebs)/Rick Robey (23 pts, 13 rebs) vs. Southern Methodist, 11/26/77
- Five players record double-doubles: Never

FIELD GOALS

- Made 12 FG in a game: Shai Gilgeous-Alexander (12) vs. Vanderbilt, 1/30/18
- Made 15 FG in a game: Malik Monk (18) vs. North Carolina, 12/17/16
- Made 16 FG in a game: Malik Monk (18) vs. North Carolina, 12/17/16
- Made 17 FG in a game: Malik Monk (18) vs. North Carolina, 12/17/16
- Made 18 FG in a game: Malik Monk (18) vs. North Carolina, 12/17/16
- Made 19 FG in a game: Dan Issel (19) vs. Alabama, 2/23/70 Made 20 FG in a game: Dan Issel (23) vs. Ole Miss, 2/7/70
- Made 21 FG in a game: Dan Issel (23) vs. Ole Miss, 2/7/70 Made 22 FG in a game: Dan Issel (23) vs. Ole Miss, 2/7/70
- Made 23 FG in a game: Dan Issel (23) vs. Ole Miss, 2/7/70 Attempted 17 FG in a game: Kevin Knox (18) at Arkansas, 2/20/18
- Attempted 18 FG in a game: Kevin Knox (18) at Arkansas, 2/20/18
- Attempted 19 FG in a game: Shai Gilgeous-Alexander (19) vs. Vanderbilt, 1/30/18
- Attempted 20 FG in a game: De'Aaron Fox (20) vs. UCLA, 3/24/17
- Attempted 25 FG in a game: Malik Monk (28) vs. North Carolina. 12/17/16

3-POINTERS

- Made 5 3-pointers in a game: Wenyen Gabriel (7) vs. Alabama, 3/10/18
- Made 6 3-pointers in a game: Wenyen Gabriel (7) vs. Alabama, 3/10/18
- Made 7 3-pointers in a game: Wenyen Gabriel (7) vs. Alabama, 3/10/18
- Made 8 3-pointers in a game: Malik Monk (8) vs. North Carolina, 12/17/16

 Made 9 3-pointers in a game: Jodie Meeks (10) at Tennessee,
- 1/13/09

 Made 10 3-pointers in a game: Jodie Meeks (10) at Tennessee, 1/13/09
- Made 11 3-pointers in a game: Never
- Attempted 10 3-pointers in a game: Malik Monk (11) vs. Georgia, 1/31/17
- Attempted 15 3-pointers in a game: Jodie Meeks (15) at Tennessee, 1/13/09
- Attempted 16 3-pointers in a game: Derrick Miller (16) vs. LSU 2/15/90
- Attempted 17 3-pointers in a game: Derrick Miller (19) vs. Kansas 12/6/89
- Attempted 18 3-pointers in a game: Derrick Miller (19) vs. Kansas 12/6/89 Attempted 19 3-pointers in a game: Derrick Miller (19) vs.
- Kansas 12/6/89

 Made a 3-pointer in 10 straight games: Kevin Knox (10),
- 2/10/18-3/11/18

 Made a 3-pointer in 15 straight games: Jamal Murray (36), 11/13/15 3/19/16, Derek Willis (17), 1/12/16 3/17/16
- Made a 3-pointer in 20 straight games: Jamal Murray (36), 11/13/15 3/19/16
- Made a 3-pointer in 30 straight games: Jamal Murray (36), 11/13/15 - 3/19/16
- Made two 3-pointers in 10 straight games: Kevin Knox (11), 2/10/16 3/11/18
- Made three 3-pointers in 10 straight games: Gerald Fitch (20) 1/14/03 3/23/03
- Made three 3-pointers in 15 straight games: Gerald Fitch (20) 1/14/03 3/23/03
- Made three 3-pointers in 20 straight games: Gerald Fitch (20) 1/14/03 3/23/03
- Made three 3-pointers in 25 straight games: Keith Bogans (29) 3/14/02 2/26/03

FREE THROWS

- Made 8 FT in a game: Reid Travis (9), vs. Duke, 11/6/18

 Made 9 FT in a game: Reid Travis (9), vs. Duke, 11/6/18

 Made 10 FT in a game: Shai Gilgeous-Alexander (11) vs. Ki
- Made 10 FT in a game: Shai Gilgeous-Alexander (11) vs. Kansas State, 3/22/18

 Made 11 FT in a game: Shai Gilgeous-Alexander (11) vs. Kan-
- sas State, 3/22/18

 Made 12 FT in a game: Shai Gilgeous-Alexander (12) vs. Geor-
- gia, 12/31/17 **Made 13 FT in a game:** De'Aaron Fox (13) vs. UCLA, 3/24/17
- Made 14 FT in a game: Tyler Ulis (14) at Arkansas, 1/21/16 Made 15 FT in a game: Rodrick Rhodes (16) vs. Ole Miss 1/18/95
- Made 16 FT in a game: Rodrick Rhodes (16) vs. Ole Miss 1/18/95
- Made 17 FT in a game: Dwight Anderson (18) vs. Mississippi State 2/12/79
- Made 18 FT in a game: Dwight Anderson (18) vs. Mississippi State 2/12/79
- Attempted 10 FT in a game: Keldon Johnson (10), Reid Travis (13) vs. Duke, 11/6/18
- Attempted 15 FT in a game: PJ Washington (20) vs. Kansas State, 3/22/18
- Attempted 20 FT in a game: PJ Washington (20) vs. Kansas State, 3/22/18

REBOUNDS

- 15 Rebs: Nick Richards (19) vs. Southern Illinois, 11/9/18
- **16 Rebs:** Nick Richards (19) vs. Southern Illinois, 11/9/18
- 17 Rebs: Nick Richards (19) vs. Southern Illinois, 11/9/18
- 18 Rebs: Nick Richards (19) vs. Southern Illinois, 11/9/18
- 19 Rebs: Nick Richards (19) vs. Southern Illinois, 11/9/18
- 20 Rebs: Jared Prickett (20) vs. Arkansas 2/9/94 25 Rebs: Mike Phillips (28) vs. Tennessee 1/10/76
- **30 Rebs:** Cotton Nash (30) vs. Ole Miss 2/8/64
- **34 Rebs**: Bob Burrow (34) vs. Temple 12/10/55 **10+ Rebs in three consecutive games**: Julius Randle (4) 3/21/14 - 3/30/14
- 10+ Rebs in four consecutive games: Julius Randle (4) 3/21/14 3/30/14



THE LAST TIME ...

10+ Rebs in five consecutive games: Julius Randle (10) 2/12/14 - 3/15/14

10+ Rebs in six consecutive games: Julius Randle (10) 2/12/14 - 3/15/14

10+ Rebs in seven consecutive games: Julius Randle (10) 2/12/14 - 3/15/14

10+ rebs in eight consecutive games: Julius Randle (10) 2/12/14 - 3/15/14

10+ rebs in nine consecutive games: Julius Randle (10) 2/12/14 - 3/15/14

10+ rebs in 10 consecutive games: Julius Randle (10) 2/12/14 - 3/15/14

Two players had 10 rebounds: Hamidou Diallo (10) and Wenyen Gabriel (10) vs. Georgia, 12/31/17
Three players had 10 rebounds: Michael Kidd-Gilchrist (19),

Three players had 10 rebounds: Michael Kidd-Gilchrist (19)
Terrence Jones (11), Anthony Davis (10) vs. Louisville,
12/31/11

ASSISTS

6 assists: Shai Gilgeous-Alexander (6), vs. Buffalo, 3/17/18 7 assists: Shai Gilgeous-Alexander (7), vs. Davidson, 3/15/18 8 assists: Shai Gilgeous-Alexander (8), Quade Green (8) vs.

Alabama, 3/10/18 9 assists: Shai Gilgeous-Alexander (9) vs. Georgia, 3/9/18

10 assists: Shai Gilgeous-Alexander (10) vs. Ole Miss, 2/28/18

11 assists: Isaiah Briscoe (11) at Ole Miss, 12/29/16

12 assists: De'Aaron Fox (12) vs. Stephen F. Austin, 11/11/16

13 assists: Tyler Ulis (14) vs. LSU, 3/5/16 **14 assists:** Tyler Ulis (14) vs. LSU, 3/5/16

15 assists: John Wall (16) vs. Hartford, 12/29/09

16 assists: John Wall (16) vs. Hartford, 12/29/09

5+ assists in four consecutive games: De'Aaron Fox (6) 11/15/16 - 12/3/16

8+ assists in two consecutive games: Shai Gilgeous-Alexander (2) 3/9/18 - 3/10/18

BLOCKS

4 blocks: PJ Washington (4) vs. Monmouth, 12/9/17
5 blocks: Skal Labissiere (6) vs. Stony Brook, 3/17/16
6 blocks: Skal Labissiere (6) vs. Stony Brook, 3/17/16
7 blocks: Karl-Anthony Towns (7) vs. Vanderbilt, 1/20/15
8 blocks: Willie Cauley-Stein (9) vs. Boise State, 12/10/13
9 blocks: Willie Cauley-Stein (9) vs. Boise State, 12/10/13
10 blocks: Nerlens Noel (12) at Ole Miss, 1/29/13

11 blocks: Nerlens Noel (12) at Ole Miss, 1/29/13 **12 blocks:** Nerlens Noel (12) at Ole Miss, 1/29/13

STEALS

4 steals: Shai Gilgeous-Alexander (5) vs. Davidson, 3/15/18 5 steals: Shai Gilgeous-Alexander (5) vs. Davidson, 3/15/18 6 steals: Tyler Ulis (6) vs. Ole Miss, 1/2/16

7 steals: Rajon Rondo (8) vs. Mississippi State, 2/19/05

8 steals: Rajon Rondo (8) vs. Mississippi State, 2/19/05

MINUTES

Played every minute: PJ Washington (40) vs. Kansas State, 3/22/18

Played 40+ minutes: Kevin Knox (40) vs. Vanderbilt, 1/30/18Played more than 50 minutes: Patrick Patterson (50) vs. Vanderbilt, 1/12/08

FOULS

Fouled out: PJ Washington vs. Duke, 11/6/18

Two players fouled out: Jarred Vanderbilt, Wenyen Gabriel, at Texas A&M, 2/10/18

Three players fouled out: Hamidou Diallo, Wenyen Gabriel, Nick Richards at South Carolina, 1/16/18

Four players fouled out: Skal Labissiere, Marcus Lee, Alex Poythress, Derek Willis at Kansas, 1/30/16

Technical foul: John Calipari, vs. Kansas State, 3/22/18

TEAM

WINS/LOSSES

Won 10 straight games: 14, 2/7/17 - 3/24/17 Won 20 straight games: 38, 11/14/14 - 3/28/15 Won 30 straight games: 38, 11/14/14 - 3/28/15 Lost consecutive games: 4, 2/3/18 - 2/14/18 Lost three straight games: 4, 2/3/18 - 2/14/18 Lost four straight games: 4, 2/3/18 - 2/14/18 Lost five straight games: 5, 12/23/89 - 1/6/90 Lost 10 straight games: Never

STARTS

Started four freshmen: Hamidou Diallo, Shai Gilgeous-Alexander, Kevin Knox, Nick Richards, PJ Washington vs. Kansas State. 3/22/18

Started five freshmen: Hamidou Diallo, Shai Gilgeous-Alexander, Kevin Knox, Nick Richards, PJ Washington vs. Kansas State, 3/22/18

SCORING

Scored 90 or more points: 95 vs. Buffalo, 3/17/18 (W, 95-75) Scored 90 or more points (SEC game): 96 vs. Ole Miss, 2/28/18 (W. 96-78)

Scored 100 or more points: 107 vs. UIC, 11/26/17 (W, 107-73) Scored 100 or more points (SEC game): 100 vs. Texas A&M, 1/3/17 (W, 100-58)

Scored 110 or more points: 115 vs. Arizona State, 11/28/16 (W. 115-69)

Scored 110 or more points (SEC game): 110 vs. Auburn, 2/21/15 (W, 110-75)

Scored 120 or more points: 120 vs. Vanderbilt, 2/7/96 (W, 120-81)

Scored 120 or more points (SEC game): 120 vs. Vanderbilt, 2/7/96 (W, 120-81)

Scored 130 or more points: 143 vs. Georgia, 2/27/56 (W, 143-66)

Scored 140 or more points: 143 vs. Georgia, 2/27/56 (W, 143-66)

Scored 150 or more points: Never

Scored less than 50 points: 48 vs. Vanderbilt, 3/15/13 (L, 64-48)

Scored 100 points in two consecutive games: vs. Cleveland State (11/23/16), vs. UT Martin (11/25/16), vs. Arizona State (11/28/16)

Scored 100 Points in three consecutive games: vs. Cleveland State (11/23/16), vs. UT Martin (11/25/16), vs. Arizona State (11/28/16)

Scored 100 points in consecutive SEC games: 2/27/56-3/3/56

OPPONENT SCORING

Allowed 90 or more points: 118 vs. Duke, 11/6/18 (L, 118-84) Allowed 90 or more points (SEC game): 90 by Georgia, 3/4/09 (L, 90-85)

Allowed 100 or more points: 118 vs. Duke, 11/6/18 (L, 118-84)

Allowed 100 or more points (SEC game): 101 by Arkansas, 2/10/93 (L, 101-94)

Allowed less than 50 points: 49 vs. Georgia, 3/9/18 (W, 62-49) Allowed less than 50 points (SEC game): 48 vs. Georgia, 2/9/16 (W, 82-48)

SHOOTING PERCENTAGES

Shot 70% from the field: .722 vs. Mississippi St., 2/15/86 Shot 65% from the field: .667 vs. UIC, 11/26/17 Shot 30% or less from the field: .281 at Texas A&M (1/10/15) Allowed 50% shooting: .544 vs. Duke, 11/6/18 Allowed 60% shooting: .640 by Florida, 3/4/07

Allowed 30% or less shooting: .283 by Georgia, 3/9/18 (62-49) Allowed 20% or less shooting: .197 by Montana State,

11/23/14 (12-61)

Held opponent to zero 3-pointers: at Auburn, 1/19/13 (0-15)

FREE THROWS

Shot 90% or better from FT line: 90.0 (9-10) vs. Wisconsin (4/4/15)

Shot 100% from FT Line: 11-11 vs. Florida, 2/7/12 Shot 50% or less from FT line: .471 (8-17) at Texas A&M, 2/10/18

Attempted 40 FT: vs. Arkansas (40), 1/7/17 Attempted five or less FT: vs. South Carolina (4) 1/21/06 Made 30 FT: 30 vs. Auburn, 3/14/15 (30-35)

3-POINTERS

Hit 0 3-pointers: 0 vs. Davidson, 3/15/18 (0-6) Hit 10 3-pointers: 12 vs. Alabama, 3/10/18 (12-18) Hit 11 3-pointers: 12 vs. Alabama, 3/10/18 (12-18)

Hit 12 3-pointers: 12 vs. Alabama, 3/10/18 (12-18) Hit 13 3-pointers: 13 vs. Texas A&M, 1/3/17 (13-25)

Hit 14 3-pointers: 15 vs. Georgia, 3/1/12 (15-27) Hit 15 3-pointers: 15 vs. Georgia, 3/1/12 (15-27)

Hit 16 3-pointers: 16 vs. UNC-Asheville, 12/23/96 (16-33) Hit 17 3-pointers: 20 vs. LSU, 3/4/95 (20-35)

Hit 18 3-pointers: 20 vs. LSU, 3/4/95 (20-35) Hit 19 3-pointers: 20 vs. LSU, 3/4/95 (20-35) Hit 20 3-pointers: 20 vs. LSU, 3/4/95 (20-35)

Hit 21 3-pointers: 21 vs. North Carolina, 12/27/89 (21-48)

Hit 22 3-pointers: Never

SCORING MARGINS

Won game by 50 points or more: 58 vs. Montana State (W, 86-28) 11/23/14

Won game by 60 points or more: 62 vs. Vanderbilt (W, 106-44) 3/5/03

Won game by 70 points or more: 74 vs. Tennessee-Martin (W, 124-50) 11/26/94

Lost game by 30 points or more: 34 vs. Duke (L, 118-84) 11/6/18

Lost game by 40 points or more: 41 at Vanderbilt (L, 93-52) 2/12/08
Lost game by 50 points or more: 55 at Kansas (L, 150-95)

12/9/89 **Lost game by 60 points or more:** 70 vs. Central (L, 87-17)

1/28/1910 Lost game by 70 points or more: 70 vs. Central (L, 87-17)

1/28/1910 Game decided by one point: vs. Texas A&M, 1/9/18 (W, 74-

73)
Game decided by two points: vs. Tennessee, 2/3/18 (L, 61-59)
Game decided by three points: vs. Kansas State, 3/22/18 (L,

61-58)

Two consecutive games decided by one point: vs. North Caro-

lina (W, 73-72) 12/3/11 and at Indiana (L, 73-72) 12/10/11 Three consecutive games decided by one point: Never

Two consecutive games decided by two points: at Ole Miss (L, 71-69) 2/1/11 and Florida (L, 70-68) 2/5/11

Came back from 10-point deficit for win: W, 87-72 at Arkansas (2/20/18); Trailed by 11 at 11-0 (17:71 in 1st)

Came back from 11-point deficit for win: W, 87-72 at Arkansas (2/20/18); Trailed by 11 at 11-0 (17:71 in 1st)

Came back from 12-point deficit for win: W, 83-81 (OT) vs. Vanderbilt (1/30/18); Trailed by 14 at 45-31 (15:23 in 2nd) Came back from 13-point deficit for win: W, 83-81 (OT) vs.

Vanderbilt (1/30/18); Trailed by 14 at 45-31 (15:23 in 2nd)

Came back from 14-point deficit for win: W, 83-81 (OT) vs.

Vanderbilt (1/30/18); Trailed by 14 at 45-31 (15:23 in 2nd)

Came back from 15-point deficit for win: W, 83-76 at West Virginia (1/27/18); Trailed by 17 at 40-23 (18:57 in 2nd) Came back from 16-point deficit for win: W, 83-76 at West

Virginia (1/27/18); Trailed by 17 at 40-23 (18:57 in 2nd)

Came back from 17-point deficit for win: W, 83-76 at West

Virginia (1/27/18); Trailed by 17 at 40-23 (18:57 in 2nd)

Came back from 18-point deficit for win: W, 73-67 vs. Vanderbilt (2/28/17); Trailed by 19 at 25-6 (8:03 in 1st)

Came back from 19-point deficit for win: W, 73-67 vs. Vanderbilt (2/28/17); Trailed by 19 at 25-6 (8:03 in 1st) Came back from 20-point deficit for win: W, 82-79 at Vander-

bilt (2/22/97); Trailed by 22 at 40-18 (3:51 in 1st)

Came back from 30-point deficit for win: W, 99-95 at LSU (2/15/94); Trailed by 31 at 68-37 (15:34 in 2nd)

Came back from 31-point deficit for win: W, 99-95 at LSU (2/15/94); Trailed by 31 at 68-37 (15:34 in 2nd)

REBOUNDS

Pulled down 50 rebounds: 53 (15-38) vs. Troy, 11/20/17 Pulled down 55 rebounds: 59 (20-39) vs. Arizona State, 11/28/16

Pulled down 60 rebounds: 62 (19-43) vs. Morehead State, 12/16/96

OVERTIME GAMES

Played an overtime game: vs. Vanderbilt, 1/30/18 (W, 83-81 OT)

Won an overtime game: vs. Vanderbilt, 1/30/18 (W, 83-81 OT)

Played an SEC overtime game: vs. Vanderbilt, 1/30/18 (W, 83-81 OT)

Won an SEC overtime game: vs. Vanderbilt, 1/30/18 (W, 83-81 OT)

Lost an overtime game: at Texas A&M, 2/20/16 (L, 79-77 OT)
Lost an SEC overtime game: at Texas A&M, 2/20/16 (L, 79-77 OT)

OT)

Played an overtime game in SEC Tournament: vs. Texas A&M, 3/13/16 (W, 82-77 OT)

Won an overtime game in SEC Tournament: vs. Texas A&M, 3/13/16 (W, 82-77 OT)

Played two overtimes: at Texas A&M, 1/10/15 (W, 70-64 2ot) Played three overtimes: vs. Temple 12/7/57 (W, 85-83) Played four overtimes: Never played four overtime game

Played consecutive games that went to overtime: 1/6/15 vs. Ole Miss (W, 89-86) and 1/10/15 at Texas A&M (70-64)



RUPP ARENA

Year-by-Year Records Season W-L Percetange 2018-19 1-0 1.000 2017-18 16-2 .889 2016-17 15-2 .882 2015-16 17-0 1.000 1.000 2014-15 19-0 2013-14 .889 16-2 .889 2012-13 16-2 2011-12 18-0 1.000 15-0 1.000 2010-11 2009-10 18-0 1.000 2008-09 12-6 .667 2007-08 14-4 .778 2006-07 14-2 .875 2005-06 10-5 .667 2004-05 14-1 .933 2003-04 11-2 846 2002-03 12-1 .923 2001-02 12-3 .800 2000-01 11-1 .917 1999-2000 1.000 14-0 1998-99 12-1 .923 1997-98 9-3 .750 1996-97 12-1 .923 1995-96 13-0 1.000 1994-95 12-1 .923 1993-94 13-1 .929 1992-93 16-0 1.000 1991-92 15-2 .882 1990-91 13-0 1.000 1989-90 13-2 .867 1988-89 8-6 .571 1987-88 14-2 .875 1986-87 13-2 .867 1985-86 18-0 1.000 1984-85 11-3 .786 1983-84 16-0 1.000 1982-83 14-1 .933 1981-82 .938 15-1 1980-81 15-0 1.000 1979-80 12-3 .800 1978-79 11-4 .733 1977-78 16-0 1.000 1976-77 12-2 857 Total 578-68 .895

Top 10 All-Time Attendances

No.	Att.	Орр.	Date	Result
1.	24,479	Louisville	1/20/10	W, 71-62
2.	24,468	N. Carolina	12/5/09	W, 68-66
3.	24,465	Florida	2/10/07	L, 64-61
4.	24,459	Florida	2/4/03	W, 70-55
5.	24,432	Louisville	12/17/05	W, 73-61
6.	24,431	Florida	2/25/17	W, 76-66
7.	24,428	Florida	3/7/15	W, 67-50
8.	24,425	Florida	2/15/14	L, 69-59
9.	24,418	Kansas	1/28/17	L, 79-73
10.	24,416	Arkansas	2/28/15	W, 84-67

Top 10 Attendances of 18-19

υU	Ь то г	<i>icc</i> elluul	ICES O	TO-TS
No.	Att.	Орр.	Date	Result
1.	20,277	S. Illinois	11/9/18	W, 71-59
2.	-			
3.	-			
4.	-			
5.	-			
6.	-			
7.	-			
8.	-			
9.	-			
10.	-			

Cats Rock at Rupp

The Wildcats are 578-68 (.895) in Rupp Arena. Among the most notable marks of dominance as the nation's toughest venue to play include:

- A school record 54-game winning streak to begin the John Calipari
- The Wildcats are 309-42 (.880) in regular-season SEC games in the building
- Kentucky set a new program home record of 19 wins in 2014-15
- The Wildcats have gone undefeated at home in five of John Calipari's nine complete seasons
- Overall, UK has posted a perfect mark in 13 of Rupp Arena's 42 seasons

Cal Owns Longest Win Streaks in Rupp

With UK's 2011-12 season-opening victory over Marist, UK head coach John Calipari recorded his 34th consecutive win in Rupp Arena as UK's head coach. It broke former UK head coach Rick Pitino's longest streak of 33 games in the venue.

The winning streak reached as long as 54 games. Calipari didn't suffer his first loss in Rupp Arena until losing to Baylor in his fourth season. The 54-game run, however, was his longest career winning streak. He also had the second-longest streak in the arena as the Cats won 42 straight from March 4, 2014 to Nov. 25, 2016.

Pack the House

Kentucky has led the nation in average home attendance in 20 of the last 23 seasons. That number includes a Rupp Arena record of 24,110 in John Calipari's first season (2009-10) as head coach.

- Kentucky averaged 21,875 fans during the 2017-18 season
- UK has averaged 23,000 or more fans in seven of Calipari's nine complete seasons
- The Wildcats led the nation in average attendance in 2017-18

The Top-Ranked Team at Home

Kentucky has lost just three times at home as the Associated Press topranked team in the history of the program and just twice in Rupp Arena. Prior to the loss to UCLA by three on Dec. 3, 2016, the other two losses came by just one point.

The Wildcats are 53-2 all-time as the AP No. 1 team in Rupp Arena since its opening in 1976. The first loss was to Auburn, 53-52, on Jan. 9, 1988

Coach Cal in Rupp Arena

It's been downright difficult to beat the Wildcats in Rupp Arena during the John Calipari era. UK is 151-8 (.950) in Rupp Arena under Calipari.

- UK is 17-4 (.810) vs. ranked opponents in Rupp in the Calipari era
- The Wildcats are 134-4 (.971) vs. unranked teams in Rupp under Cal
- UK is 78-3 (.963) at home vs. nonconference foes under Calipari
- Calipari notched his 100th career win in Rupp Arena as UK's coach with the Wildcats' 110-75 rout of Auburn on Feb. 21, 2014. It took Calipari just 104 games to reach the century mark at home, the fastest of any UK coach

Cal Passes Hall for Rupp Record

With a 101-70 victory over Cleveland State on Nov. 23, 2016, John Calipari passed former UK head coach Joe B. Hall for wins in Rupp Arena

Calipari currently has 151 victories inside the historic venue. Hall won

Rupp Arena Quick Facts

Year Opened:	1976
First Game:	Nov. 27, 1976
All-Time Record:	578-68 (89.5)
Record Under Calipari:	151-8 (95.0)
Capacity:	23,000
Record Crowd:	24,479 (1/20/10)
Longest Winning Streak:	54 (11/9/10-12/1/12)
Current Winning Streak:	4

2018-19 Opponent Breakdown

Southern Illinois (Nov. 9)

All-time games in Rupp Arena: One UK record in Rupp vs. SIU: 1-0 Last time in Rupp Arena: UK, 71-59 (11/9/18)

North Dakota (Nov. 14)

All-time games in Rupp Arena: First meeting UK record in Rupp vs. NDU: 0-0 Last time in Rupp Arena: N/A

VMI (Nov. 18)

All-time games in Rupp Arena: Two UK record in Rupp vs. VMI: 1-1 Last time in Rupp Arena: VMI, 111-103 (11/14/08)

Winthrop (Nov. 21)

All-time games in Rupp Arena: Two UK record in Rupp vs. WU: 2-0 Last time in Rupp Arena: UK, 89-52 (12/22/10)

Tennessee State (Nov. 23)

All-time games in Rupp Arena: Three UK record in Rupp vs. TSU: 3-0 Last time in Rupp Arena: UK, 102-58 (12/22/08)

Monmouth (Nov. 28)

All-time games in Rupp Arena: First meeting UK record in Rupp vs. MU: 0-0 Last time in Rupp Arena: N/A

UNC Greensboro (Nov. 23)

All-time games in Rupp Arena: First meeting UK record in Rupp vs. UNCG: 0-0 Last time in Rupp Arena: N/A

Utah (Dec. 15)

All-time games in Rupp Arena: Two UK record in Rupp vs. Utah: 1-1 Last time in Rupp Arena: UK, 56-48 (11/19/99)

Texas A&M (Jan. 8)

All-time games in Rupp Arena: Five UK record in Rupp vs. TAMU: 3-2 Last time in Rupp Arena: UK, 74-73 (1/9/18)

Vanderbilt (Jan. 12)

All-time games in Rupp Arena: 40 UK record in Rupp vs. VU: 38-2 Last time in Rupp Arena: UK, 83-81°t (1/30/18)

Mississippi State (Jan. 22)

All-time games in Rupp Arena: 29 UK record in Rupp vs. MSU: 27-2 Last time in Rupp Arena: UK, 78-65 (1/23/18)

Kansas (Jan. 26)

All-time games in Rupp Arena: Six UK record in Rupp vs. KU: 4-2 Last time in Rupp Arena: KU, 79-73 (1/28/17)

South Carolina (Feb. 5) All-time games in Rupp Arena: 26 UK record in Rupp vs. USC: 24-2 Last time in Rupp Arena: UK, 85-69 (1/21/17)

LSU (Feb. 12)

All-time games in Rupp Arena: 31 UK record in Rupp vs. LSU: 26-5 Last time in Rupp Arena: UK, 92-85 (2/7/17)

Tennessee (Feb. 16)

All-time games in Rupp Arena: 42 UK record in Rupp vs. UT: 37-5 Last time in Rupp Arena: UT, 61-59 (2/6/18)

Auburn (Feb. 23)

All-time games in Rupp Arena: 29 UK record in Rupp vs. AU: 27-2 Last time in Rupp Arena: UK, 92-72 (1/14/17)

Arkansas (Feb. 26)

All-time games in Rupp Arena: 15 UK record in Rupp vs. UA: 12-3 Last time in Rupp Arena: UK, 97-71 (1/7/17)

Florida (Jan. 20) All-time games in Rupp Arena: 42 UK record in Rupp vs. UF: 34-8 Last time in Rupp Arena: UF, 66-64 (1/20/18)



COACH CALIPARI

UK vs. AP Ranked Foes Under Cal

In John Calipari Era (2009-Present)

E2-27

52	-27	
vs. No. 4 Duke (Indianapolis)	Nov. 6, 2018	L, 118-84
vs. No. 13 Tennessee (SECT)	March 11, 2018	W, 77-72
at No. 10 Auburn	Feb. 14, 2018	L, 76-66
vs. No. 15 Tennessee at No. 7 West Virginia	Feb. 6, 2018 Jan. 27, 2018	L, 61-59
at No. 23 Tennessee	Jan. 6, 2018	W, 83-76 L, 76-65
vs. No. 4 Kansas (Chicago)	Nov. 14, 2017	L, 65-61
vs. No. 6 North Carolina (NCAA)	March 26, 2017	L, 75-73
vs. No. 8 UCLA (NCAA)	March 24, 2017	W, 86-75
vs. No. 19 Wichita St. (NCAA)	March 19, 2017	W, 65-62
vs. No. 13 Florida	Feb. 25, 2017	W, 76-66
at No. 24 Florida vs. No. 2 Kansas	Feb. 4, 2017 Jan. 28, 2017	L, 88-66 L, 79-73
vs. No. 24 South Carolina	Jan. 21, 2017	W, 85-69
at No. 10 Louisville	Dec. 21, 2016	L, 73-70
vs. No. 7 North Carolina (Las Vegas)	Dec. 17, 2016	W, 103-100
vs. No. 11 UCLA	Dec. 3, 2016	L, 97-92
vs. No. 13 Michigan St. (New York)	Nov. 15, 2016	W, 69-48
vs. No. 14 Indiana (NCAA) vs. No. 17 Texas A&M (SECT)	March 19, 2016	L, 73-67
at No. 4 Kansas	March 13, 2016 Jan. 30, 2016	W, 82-77 L, 90-84
vs. No. 16 Louisville	Dec. 27, 2015	W, 75-73
vs. No. 5 Duke (Chicago)	Nov. 17, 2015	W, 74-63
vs. No. 3 Wisconsin (NCAA)	April 4, 2015	L, 71-64
vs. No. 8 Notre Dame (NCAA)	March 28, 2015	W, 68-66
vs. No. 20 West Virginia (NCAA)	March 26, 2015	W, 78-39
vs. No. 21 Arkansas (SECT) vs. No. 18 Arkansas	March 15, 2015	W, 78-63 W, 84-67
at No. 4 Louisville	Feb. 28, 2015 Dec. 27, 2014	W, 58-50
vs. No. 21 North Carolina	Dec. 13, 2014	W, 84-70
vs. No. 6 Texas	Dec. 5, 2014	W, 63-51
vs. No. 5 Kansas (Indianapolis)	Nov. 18, 2014	W, 72-40
vs. No. 18 UConn (NCAA)	April 7, 2014 April 5, 2014	L, 60-54
vs. No. 12 Wisconsin (NCAA)	April 5, 2014	W, 74-73
vs. No. 7 Michigan (NCAA) vs. No. 5 Louisville (NCAA)	March 30, 3014 March 28, 2014	W, 75-72 W, 74-69
vs. No. 2 Wichita St. (NCAA)	March 23, 2014	W, 78-76
vs. No. 1 Florida (SECT)	March 16, 2014	L, 61-60
at No. 1 Florida	March 8, 2014	L, 84-65
vs. No. 3 Florida	Feb. 15, 2014	L, 69-59
vs. No. 4 Louisville	Dec. 28, 2013	W, 73-66
at No. 18 North Carolina	Dec. 14, 2013	L, 82-77
vs. No. 20 Baylor (Dallas) vs. No. 2 Michigan St. (Chicago)	Dec. 6, 2013 Nov. 12, 2013	L, 67-62 L, 78-74
vs. No. 11 Florida	March 9, 2013	W, 61-57
at No. 7 Florida	Feb. 12, 2013	L, 69-52
at No. 16 Ole Miss	Feb. 12, 2013 Jan. 29, 2013	W, 87-74
at No. 4 Louisville	Dec. 29, 2012	L, 80-77
vs. No. 9 Duke (Atlanta)	Nov. 13, 2012	L, 75-68
vs. No. 6 Kansas (NCAA) vs. No. 17 Louisville (NCAA)	April 2, 2012 March 31, 2012	W, 67-59 W, 69-61
vs. No. 9 Baylor (NCAA)	March 25, 2012	W, 82-70
vs. No. 16 Indiana (NCAA)	March 23, 2012	W, 87-71
vs. No. 22 Florida (SECT)	March 10, 2012	W, 74-71
at No. 16 Florida	March 4, 2012	W, 74-59
vs. No. 8 Florida	Feb. 7, 2012	W, 78-58
vs. No. 4 Louisville vs. No. 5 North Carolina	Dec. 31, 2011 Dec. 3, 2011	W, 69-62 W, 73-72
vs. No. 12 Kansas (New York)	Nov. 15, 2011	W, 75-65
vs. No. 9 UConn (NCAA)	April 2, 2011	L, 56-55
vs. No. 7 North Carolina (NCAA)	April 2, 2011 March 27, 2011	w, 76-69
vs. No. 1 Ohio State (NCAA)	March 25, 2011	W, 62-60
vs. No. 22 West Virginia (NCAA)	March 19, 2011	W, 71-63 W, 70-54
vs. No. 12 Florida (SECT)	March 13, 2011	W, 70-54
vs. No. 21 Vanderbilt vs. No. 13 Florida	March 1, 2011 Feb. 26, 2011	W, 68-66 W, 76-68
at No. 21 Vanderbilt	Feb. 12, 2011	L, 81-77
at No. 22 Louisville	Dec. 31, 2010	W, 78-63
vs. No. 23 Notre Dame (Louisville)	Dec. 8, 2010	W, 78-63 W, 72-58
vs. No. 13 Washington (Maui)	Nov. 23, 2010	W, 74-67
vs. No. 6 West Virginia (NCAA)	March 27, 2010	L, 73-66
vs. No. 15 Tennessee (SECT) at No. 19 Tennessee	March 13, 2010 Feb. 27, 2010	W, 74-45 L, 74-65
at No. 17 Vanderbilt	Feb. 20, 2010	W, 58-56
vs. No. 12 Tennessee	Feb. 13, 2010	W, 73-62
vs. No. 25 Ole Miss	Feb. 2, 2010	W, 85-75
vs. No. 21 Vanderbilt	Jan. 30, 2010	W, 85-72
vs. No. 14 UConn (New York) vs. No. 10 North Carolina	Dec. 9, 2009 Dec. 5, 2009	W, 64-61 W, 68-66
v3. 1v0. 10 Ivoi tii Cal Ullila	DCC. 3, 2003	vv, 00-00

Calipari's Record at UK vs:

vs. No. 1	1-2
vs. Top 3	2-6
vs. Top 5	9-10
vs. Top 10	20-17
vs. Top 15	32-20
vs. Top 20	42-24
vs. Top 25	52-27
Home	17-4
Away	6-11
Neutral	29-12
SEC Tourney	5-1
NCAA Tourney	15-6

Entering year No. 10 at Kentucky, John Calipari's time in Lexington has been every bit as successful -- and more -- as fans could have hoped when he agreed to become the head coach at UK back in the spring of 2009.

By just about every measure, he's been the most successful coach in college basketball during his time at Kentucky as he gets ready to put the first decade behind him.

.. Among schools who have been to at least two Elite Eights and a Final Four since 2009-10, Calipari ranks ...

- Second in wins (278)
- First in NCAA Tournament wins (28)
- Fourth in NCAA titles (one)
- First in Final Four appearances (four)
- First in Elite Eight appearances (six)
 First in Sweet 16 appearances (seven)
- Third in regular-season conference titles (five)
- Second in league tournament titles (six)

700 Victories and Counting

With Kentucky's win over UIC on Nov. 26, 2017, John Calipari reached the 700 on-court win plateau. He is one of just 41 coaches, regardless of NCAA level of classification, to reach that barrier. Only 29 coaches have done it with at least 10 seasons at the Division I level. Calipari became the fourth-fastest coach to 700 on-court wins ever. Only Adolph Rupp (836 games), Jerry Tarkanian (876 games) and Roy Williams (879 games) did it faster.

Moving Up the Kentucky Career Wins List

With a 78-65 victory vs. Mississippi State on Jan. 23, John Calipari notched his 264th career win at Kentucky, moving him past Tubby Smith, who finished his UK career with a 263-83 mark. Calipari trails only the legendary Adolph Rupp (876 wins) and Joe B. Hall (297) for

most wins at Kentucky. Calipari currently has 276 wins at Kentucky.

Although he's still climbing the charts, he's doing it faster than anyone else in school history. With a thrilling 75-73 victory over rival Louisville on Dec. 26, 2015, John Calipari captured his 200th career win at Kentucky faster than any coach in UK history -- and nearly faster than anyone has ever done it at any school.

Calipari reached the 200-win plateau in his 240th career game at Kentucky. Rick Pitino, previously the fastest to 200 wins at UK prior to Calipari, didn't capture his 200th Wildcat win until his 249th game. Rupp reached 200 during his 250th game.

Not only did Calipari reach the 200-win mark in record pace at Kentucky, he also nearly set the all-time Division I mark. With the win over U of L, he became the second-fastest Division I men's basketball coach to reach 200 victories at a single school, behind only

LIU-Brooklyn's Clair Bee, who achieved the feat in 231 games.

Calipari is only the fifth UK coach to reach the 200-win plateau. He's currently the only coach in NCAA history with at least 189 victories at three different schools.

Calipari reached his 250th career win at Kentucky with a 73-63 come-from-behind victory vs. Utah Valley for the 2017-18 season opener. Calipari reached 250 wins at UK faster than any other Wildcat coach. It took Rupp 312 games to reach 250 wins, whereas it took Calipari just 303.

First-Ballot Hall of Famer

Kentucky men's basketball coach John Calipari joined basketball's fraternity of legends in September 2015 after being elected to the Naismith Memorial Basketball Hall of Fame on the first ballot.

Calipari joined an elite group of basketball players and coaches in the Naismith Hall of Fame, considered to be one of the ultimate honors in the sport. The Class of 2015 included Calipari, Dick Bevetta, Wildcat Louie Dampier, Lindsay Gaze, Tom Heinsohn, John Isaacs, Spencer Haywood, Lisa Leslie, Dikembe Mutombo, George Raveling and JoJo White.

Calipari in Elite Company with Conference Championships

Kentucky men's basketball coach John Calipari added another first to his Hall of Fame career in 2017.

When Kentucky clinched at least a share of the 2017 Southeastern Conference championship by beating Vanderbilt on Feb. 28, 2017, he made history as a head coach. Calipari became the first NCAA Division I coach to lead three different programs (UMass, Memphis, Kentucky) to five on-court regular-season league titles five different times. He won the Atlantic 10 at the helm of UMass in 1992, 93, 94, 95 and 96. Memphis claimed the Conference USA crown in 2004, 06, 07, 08 and 09. Kentucky has captured the SEC five times in 2010, 12, 15, 16 and 17.

Perhaps more impressive is that Calipari has 30 combined regular-season and tournament championships after the 2018 SEC Tournament title. That trails only Mark Few of Gonzaga (32 titles) among all active coaches. All-time, Calipari trails only the great Adolph Rupp (41) and Few.

Calipari Unrivaled in Conference

John Calipari has won 15 league regular-season championships (including the 2010, 2012, 2015, 2016 and 2017 SEC championships) seven more than the next-closest coach in the SEC (Bruce Pearl has eight conference titles). With a 2018 SEC Tournament championship -- Calipari's fourth straight and sixth at UK -- he owns 15 conference tournament titles, 11 more than his closest competitors (Ben Howland and Kermit Davis).

He's tallied a 329-101 (.765) all-time record within conference play as a head coach and owns a 121-35 (.776) record since joining the SEC. Although he's been publicly outspoken against conference tournaments -- only because he doesn't favor playing three or more games on consecutive days to win the tournament -- his teams have gotten up for them. Calipari's teams at UMass, Memphis and Kentucky have been to 19 conference championship games in his 26-year career, winning a remarkable 15 of them.

There's No Place Like Home

Since the 2000-01 season, John Calipari-coached teams have posted a 304-27 (.918) record at home. At UK, Coach Cal is 151-8 (.950) in Rupp Arena.

In five of Calipari's nine complete seasons at Kentucky, the Wildcats have posted an undefeated record at home, including a school-record 19-0 mark during the 2014-15 season.

Calipari owns both of UK's longest winning streaks in the arena. He began his career at UK with a 54-game winning streak at Rupp Arena. It was the longest winning streak since the arena opened in 1976. With a win over Georgia on Feb. 9, 2016, he secured the second-longest streak in the storied building at 34 games (which ended at 42).

AHEAD OF THE BARON OF THE BLUEGRASS

- Legendary coach Adolph Rupp won 876 career games while he was the coach of UK. He also led Kentucky to five NCAA titles during his 41-year tenure.
- John Calipari is even with the legend as far as victories to begin his career at UK. Calipari (.809) is slightly behind Rupp (.822) in total UK career winning percentage.

Coach	Games	Record	Next Game (342nd Game)
John Calipari	341	276-65	Nov. 14, 2018 vs. North Dakota
Adolph Rupp	341	276-65	def. Auburn 69-24 (Feb. 28, 1946)
Tubby Smith	341	261-80	lost to Florida 85-72 (March 4, 2007)
Joe B. Hall	341	259-82	def. LSU 96-80 (Jan. 7, 1984)
Rick Pitino	270	220-50	End of UK coaching career at 270th game



COACH CALIPARI

UK vs. AP Ranked Foes Under Cal

Record as AP Top-Ranked Coach Since 2009-10

Schools	Records
Kentucky	69-7
Kansas	40-7
Duke	39-6
Villanova	28-6
Syracuse	15-4
Indiana	14-3
Ohio State	13-2
Arizona	12-1
Florida	11-1
Gonzaga	10-2
	Kentucky Kansas Duke Villanova Syracuse Indiana Ohio State Arizona Florida

Record as AP Top-Ranked Coach Active

Coach	Schools	Records
1. Mike Krzyzewski	Duke	205-30
2. John Calipari	UK, Memphis, UMass	110-12
3. Roy Williams	UNC, Kansas	95-18
4. Bill Self	Kansas	42-8
5. Bruce Weber	Illinois	30-2
6. Jay Wright	Villanova	28-6
7. Jim Boeheim	Syracuse	24-5
8. Thad Matta	Ohio State	22-3
9. Bob Huggins	Cincinnati	20-4
10. Tom Crean	Indiana	14-3

through games on Nov. 9, 2018

Rick Pitino 27 (1995-97 Life Away From Home Isn't So Bad Either

As good as John Calipari's team's have been at home, they're pretty good in hostile environments on the road. Dating back to the 2005-06 season, Calipari has recorded a 92-43 (.681) record on the road. At neutral-site venues, Kentucky is 72-17 (.809(all-time under Calipari.

Calipari at No. 1

Coach

2.

3.

John Calipari

John Calipari

Rick Pitino

Joe B. Hall

John Calipari is one of just two coaches (Frank McGuire) to lead three programs to a No. 1 ranking. Calipari has led six of his 10 UK teams to the ranking and seven of his last 12 teams to the No. 1 ranking (he's done it nine times overall).

When Coach Cal's teams have been at the top, they've been difficult to knock off:

Streak (Yrs)

54 (2010-13)

42 (2014-17)

33 (1992-94)

- Calipari is 110-12 (.902) as the top-ranked Associated Press Top 25 coach in the country
- He's 69-7 (.908) when his team is at the top of the AP Top 25 as UK's head coach
- Calipari tallied a 32-4 mark at UMass when the Minutemen were No. 1 and he was 9-1 at Memphis when he had the Tigers at the pinnacle of the rankings Calipari (110) trails only Duke's Mike Krzyzewski (205) in active coaches with victories at No. 1
- Calipari has coached 122 career games as a No. 1 team, the fourth most in NCAA history, trailing Krzyzewski (235), John Wooden (228) and Adolph Rupp (131)
- Among coaches who have owned a No. 1 ranking in at least 119 games, Calipari's winning percentage of .902 trails only Wooden (.952) and is ahead of active coach Krzyzewski (.872)

30 is the new 20: Calipari Secures Another 20-Win Season

With an 87-66 win over Missouri on Feb. 24, 2018 John Calipari achieved another feat in his decorated coaching career. With his 20th victory in 2018, he secured his 24th consecutive on-court 20-win season. He leads all active coaches with that streak, ahead of Mike Krzyzewski (22) and Bill Self (20) who both also claimed a 20-win season in 2017-18.

With a first-round win over Northern Kentucky in the 2017 NCAA Tournament, Calipari and the Cats clinched a 30-win season for the fourth time in eight seasons as head coach. Calipari has 10 seasons with 30 or more on-court wins. Only Krzyzewski (14) and Roy Williams (12) have more 30-win seasons as an active head coach. Calipari is the first coach in NCAA Division I history to record five straight oncourt 30-win seasons, notching 30 wins in consecutive seasons from 2005-06 to 2009-10.

The Success Rate

All-Del AP (Johr AP Ant AP Mic AP Juliu NAE Will Karl

Malik Monk (2017)

Anthony Davis Tyler Ulis

SEC Defensive Player of the Year Anthony Davis Nerlens Noel

Willie Cauley-Stein

DeMarcus Cousins John Wall Terrence Jones **Anthony Davis**

SEC Sixth Man of the Year

CoSIDA Academic All-America Alex Poythress (2nd) 2016

Malik Monk

of the Year

Nerlens Noel Julius Randle Karl-Anthony Towns Malik Monk Kevin Knox

Darius Miller Kyle Wiltjer

SEC Player of the Year John Wall

SN (2), USBWA (2), NABC (2), AP (2)

SEC Freshman(Coaches)/Newcomer(AP)

2016 (Coaches)

2010 (Coaches) 2010 (AP) 2011 (Coaches/AP) 2012 (Coaches/AP)

2012 (Coaches/AP) 2013 (Coaches/AP) 2014 (Coaches/AP) 2015 (Coaches/AP) 2017 (Coaches/AP) 2018 (Coaches)

2012 (Coaches) 2013 (Coaches)

2015 (Coaches)

John Calipari has graduated 100 percent of the players (18 of 18) who have been eligible to receive their diploma by the end of their senior years and exhausted their athletic eligibility. Of that group, Patrick Patterson, Jarrod Polson and Alex Poythress completed their degrees in three years.

In the NCAA's Academic Progress Rate, which measures eligibility, retention and graduation, UK has posted a single-year Academic

All-Time Calipari Draft Picks

Player (School)	Round	Year (Overall)
Bam Adebayo (UK)	First	2017 (14)
Eric Bledsoe (UK)	First	2010 (18)
Devin Booker (UK)	First	2015 (13)
Antonio Burks (MEM)	Second	2004 (36)
Marcus Camby (UMASS)	First	1996 (2)
Rodney Carney (MEM)	First	2006 (16)
DeMarcus Cousins (UK)	First	2010 (5)
Willie Cauley-Stein (UK)	First	2015 (6)
Anthony Davis (UK)	First	2012 (1)
Hamidou Diallo (UK)	Second	2018 (45)
Joey Dorsey (MEM)	Second	2008 (33)
C. Douglas-Roberts (MEM)	Second	2008 (40)
Robert Dozier (MEM)	Second	2009 (60)
Tyreke Evans (MEM)	First	2009 (4)
De'Aaron Fox (UK)	First	2017 (5)
S. Gilgeous-Alexander (UK)	First	2018 (11)
Archie Goodwin (UK)	First	2013 (29)
Josh Harrellson (UK)	Second	2011 (45)
Andrew Harrison (UK)	Second	2015 (44)
Dakari Johnson (UK)	Second	2015 (48)
Terrence Jones (UK)	First	2012 (18)
Enes Kanter (UK)	First	2011 (3)
Michael Kidd-Gilchrist	First	2012 (2)
Brandon Knight (UK)	First	2011 (8)
Kevin Knox (UK)	First	2018 (9)
Skal Labissiere (UK)	First	2016 (28)
Doron Lamb (UK)	Second	2012 (42)
DeAndre Liggins (UK)	Second	2011 (53)
Trey Lyles (UK)	First	2015 (12)
Darius Miller (UK)	Second	2012 (46)
Malik Monk (UK)	First	2017 (11)
Jamal Murray (ÚK)	First	2016 (7)
Nerlens Noel (UK)	First	2013 (6)
Daniel Orton (UK)	First	2010 (29)
Patrick Patterson (UK)	First	2010 (14)
Julius Randle (UK)	First	2014 (7)
Lou Roe (UMass)	Second	1995 (30)
Derrick Rose (MEM)	First	2008 (1)
Marquis Teague (UK)	First	2012 (29)
Karl-Anthony Towns (UK)	First	2015 (1)
Tyler Ulis (UK)	Second	2016 (34)
Jarred Vanderbilt (UK)	Second	2018 (41)
Dajuan Wagner (MEM)	First	2002 (6)
John Wall (UK)	First	2010 (1)
Shawne Williams (MEM)	First	2006 (17)
James Young (UK)	First	2014 (17)

UK Co	ollegiate Awa	rds Under C	alipari
-America Honors	All-SEC		NCAA Fin
Marcus Cousins (2010)	D. Cousins (2010)	1st (Coaches/AP)	Anthony I
(1), NABC (2), USBWA (2), SN (2)	P. Patterson (2010)	1st (Coaches)/2nd (AP)	Michael K
	John Wall (2010)	1st (Coaches/AP)	Doron Lar
n Wall (2010)	T. Jones (2011)	1st (Coaches/AP)	Julius Ran
(1), NABC (2), USBWA (2), SN (2)	B. Knight (2011)	1st (Coaches)/2nd (AP)	James You
	Anthony Davis (2012)	1st (Coaches/AP)	
thony Davis (2012)	M. Kidd-Gilchrist (2012)		NCAA Reg
(1), NABC (2), USBWA (2), SN (2)	T. Jones (2012)	2nd (Coaches/AP)	DeMarcus
	Doron Lamb (2012)	2nd (Coaches)	John Wall
chael Kidd-Gilchrist (2012)	Nerlens Noel (2013)	1st (Coaches/AP)	Josh Harr
(3), USBWA (2), NABC (3), SN (2)	Julius Randle (2014)	1st (Coaches/AP)	B. Knight
	James Young (2014)	2nd (Coaches)	DeAndre
us Randle (2014)	Devin Booker (2015)	2nd (Coaches)	M. Kidd-Gi
BC (3)	W. Cauley-Stein (2015)	1st (Coaches/AP)	Anthony I
	Aa. Harrison (2015)	2nd (Coaches/AP)	Doron Lar
lie Cauley-Stein (2015)	K. Towns (2015)	1st (Coaches/AP)	Aaron Ha
BC (1), USBWA (1), SN (1)	Tyler Ulis (2016)	1st (Coaches/AP)	Marcus Le
	Jamal Murray (2016)	1st (Coaches/AP)	Julius Ran
l-Anthony Towns (2015) SN (3)	Malik Monk (2017)	1st (Coaches/AP)	Willie Cau
	De'Aaron Fox (2017)	1st (Coaches/AP)	Andrew H
er Ulis (2016)	Bam Adebayo (2017)	2nd (Coaches/AP)	K. Towns
(1). SN (1). USBWA (2). NABC (2)	Kevin Knox (2018)	1st (Coaches)	De'Aaron

BC (2), AP (2)	All-SEC Defensive Team	
	Patrick Patterson	2010
r	DeAndre Liggins	2011
2010 (Coaches/AP)	Anthony Davis	2012
2012 (Coaches/AP)	Michael Kidd-Gilchrist	2012
2016 (Coaches/AP)	Nerlens Noel	2013
2017 (AP)	Willie Cauley-Stein	2013
` '	Willie Cauley-Stein	2015
	Tyler Ulis	2016
2012 (Coaches)	Coaches' All-SEC Freshr	nan Tear
2013 (Coaches)	Eric Bledsoe	2010
2015 (Coaches)	DeMarcus Cousins	2010

S. G.-Alexander (2018) 2nd (Coaches)

Tyler Ulis	2016
Coaches' All-SEC Freshn	nan Tear
Eric Bledsoe	2010
DeMarcus Cousins	2010
John Wall	2010
Brandon Knight	2011
Terrence Jones	2011
Doron Lamb	2011
Anthony Davis	2012
Michael Kidd-Gilchrist	2012
Willie Cauley-Stein	2013
Archie Goodwin	2013
Nerlens Noel	2013
Alex Poythress	2013
Julius Randle	2014
James Young	2014
Devin Booker	2015
Trey Lyles	2015
Karl-Anthony Towns	2015
Tyler Ulis	2015
Jamal Murray	2016
Malik Monk De'Aaron Fox	2017 2017
	2017
Bam Adebayo	2017

Shai Gilgeous-Alexander

NCAA Final Four Team	
Anthony Davis (MVP)	2012
Michael Kidd-Gilchrist	2012
Doron Lamb	2012
Julius Randle	2014
James Young	2014

NCAA Regional Tourn	nament
DeMarcus Cousins	2010
John Wall	2010
Josh Harrellson	2011
B. Knight (MVP)	2011
DeAndre Liggins	2011
M. Kidd-Gilchrist (MVP)	2012
Anthony Davis	2012
Doron Lamb	2012
Aaron Harrison	2014
Marcus Lee	2014
Julius Randle (MVP)	2014
Willie Cauley-Stein	2015
Andrew Harrison	2015
K. Towns (MVP)	2015
De'Aaron Fox	2017
Isaac Humphries	2017

SEC All-Tournament 1	eam
John Wall	2010
Eric Bledsoe	2010
DeMarcus Cousins	2010
Darius Miller	2011
Brandon Knight	2011
Josh Harrellson	2011
Anthony Davis	2012
Terrence Jones	2012
Aaron Harrison	2014
Julius Randle	2014
Willie Cauley-Stein	2015
Aaron Harrison	2015
Andrew Harrison	2015
Jamal Murray	2016
Tyler Ulis	2016
Bam Adebayo	2017
De'Aaron Fox	2017
Dominique Hawkins	2017
Wenyen Gabriel	2018
S. Gilgeous-Alexander	
Kevin Knox	2018

SEC Tournament MVP	
John Wall	201
Darius Miller	201
Willie Cauley-Stein	201
Tyler Ulis	201
De'Aaron Fox	201
S. Gilgeous-Alexander	201



COACH CALIPAR

Progress Rate of 977 or higher in every season under Calipari, including a perfect 1,000 in the last five single-year reports. Kentucky's four-year composite score in the most recent report, which was released in May of 2018, was a 1,000, earning the team an NCAA academic award for the fourth year in a row for finishing in the top 10 percent of Division I men's basketball programs.

Under Calipari, the Wildcats routinely post a 3.0 grade-point average or better.

Dream Maker

As someone who prides himself on helping young men reach their dreams, Coach Cal has helped 46 players earn selection in the NBA Draft during his college coaching career, including 35 over his first nine seasons at Kentucky, which is more than any other coach.

• Four No. 1 overall selections (Derrick Rose, John Wall, Anthony Davis and Karl-Anthony Towns) during the nine drafts from

- 2008 to 2016. No other coach has more than two No. 1 picks
- In 2010, five of his UK players were selected in the first round for the first time in NBA history
- His six players in the 2012 and 2015 NBA drafts are the most in the two-round era
- Churned out 35 NBA Draft picks, 26 first-rounders, three No. 1 overall selections, seven top-five picks and 19 lottery picks at Kentucky
- Of the 54 players who have finished their college careers at Kentucky under Calipari, 35 have been selected in the NBA Draft (64.8 percent)
- Of the 21 players at UK who have declared for the NBA Draft after their freshman seasons, all 23 of 25 have been first-round picks. He is 27 for 29 in that regard when including his players from Memphis
- Dating back to the 2008 draft, 40 players under Coach Cal have been taken in the NBA Draft, including 28 first-rounders
- Only coach to produce the top two picks in the same draft (2012 Anthony Davis and Michael Kidd-Gilchrist)
- Produced a top-10 pick in 11 straight drafts since 2008, the only school to do so during that time period

Developing Talent

John Calipari hasn't just signed the best talent in the country while he's been at Kentucky; he's been the best at developing that talent and getting it ready for the next level.

Of the 30 top-25 Rivals.com players Kentucky has signed and have completed their college eligibility at UK, 26 were drafted and 21 were selected in the first round.

But that's only half the story. Calipari's players don't just make it to the pros; they're better prepared than anyone else. The proof

Over the course of his career, Calipari's nearly 50 NBA pros have nearly \$1.5 billion in NBA contracts alone, which doesn't include endorsement deals and overseas contracts. Of his UK players in the NBA, they've earned nearly \$1.9 billion in guaranteed contracts.

Double-Digit Win Streaks

Kentucky's 38-game winning streak in 2014-15 was historic, but it wasn't completely out of the norm for John Calipari. With Kentucky's 14-game winning streak at the end of the 2016-17 season, Calipari has 18 streaks in his career where his teams have won 10 or more consecutive games during the season.

They've won 15 or more straight games nine times, 20 or more six times, 25 or more five times, and 30 or more one time. UK's 14-game winning streak before its season-ending loss last season was its longest since the 38-game winning streak in 2014-15.

1. 38 Kentucky, 2014-15	10. 14 Kentucky, 2016-17
2. 27 Memphis, 2008-09	14 UMass, 1991-92
3. 26 Memphis, 2007-08	12. 12 Memphis, 2007-08
26 UMass, 1995-96	12 Memphis, 2002-03
5. 25 Memphis, 2006-07	12 UMass, 1992-93
6. 24 Kentucky, 2011-12	15. 11 Memphis, 2003-04
7. 19 Kentucky, 2009-10	16. 10 Memphis, 2001-02
8. 16 UMass, 1994-95	10 UMass, 1993-94
9. 15 Memphis, 2005-06	10 Kentucky, 2010-11

Calipari Knows Defense

Defense has always been a staple of John Calipari-coached teams. Dating back to complete NCAA records beginning in 2001-02, Calipari's teams have been among national leaders in several critical defensive categories.

Year	FG % Def.	Rebound Margin	Scoring Margin	Blocks
2001-02 (UM)	13th (39.5)	11th (+6.6)	15th (+11.2)	54th (4.4)
2002-03 (UM)	28th (40.6)	44th (+4.1)	32nd (+8.0)	26th (5.1)
2003-04 (UM)	34th (40.5)	58th (+3.4)	48th (+7.1)	20th (5.0)
2004-05 (UM)	4th (38.4)	75th (+2.9)	62nd (+5.9)	13th (5.4)
2005-06 (UM)	2nd (38.0)	9th (+6.7)	5th (+14.6)	8th (6.4)
2006-07 (UM)	12th (39.0)	28th (+5.3)	5th (+5.8)	12th (5.9)
2007-08 (UM)	12th (39.1)	16th (+6.2)	2nd (+18.0)	8th (6.1)
2008-09 (UM)	1st (37.1)	19th (+6.1)	2nd (+16.3)	7th (6.0)
2009-10 (UK)	3rd (37.8)	4th (+8.1)	6th (+14.3)	4th (7.2)
2010-11 (UK)	15th (39.4)	60th (+3.6)	13th (+11.4)	3rd (6.3)
2011-12 (UK)	1st (37.4)	12th (+6.8)	1st (+16.8)	1st (8.6)
2012-13 (UK)	30th (39.2)	48th (+4.3)	48th (+8.2)	3rd (6.6)
2013-14 (UK)	59th (41.1)	2nd (+9.4)	43rd (+8.2)	13th (5.9)
2014-15 (UK)	1st (35.4)	15th (+6.8)	1st (+20.1)	2nd (6.9)
2015-16 (UK)	24th (39.7)	39th (+5.2)	17th (+11.4)	6th (5.8)
2016-17 (UK)	98th (42.4)	39th (+4.7)	9th (+13.4)	15th (5.3)
2017-18 (UK)	14th (40.4)	40th (+5.1)	68th (+6.5)	31st (4.8)

rankings through April 2

Former Players' NBA Awards

NBA Player of the Ye	ar	DeMarcus Cousins (2nd	2016	All-NBA Defensive Tea	am	Anthony Davis	2015
Derrick Rose	2011	Anthony Davis (1st)	2015	Anthony Davis (1st)	2018	John Wall	2015
		DeMarcus Cousins (2nd	2015	Anthony Davis (2nd)	2017	Anthony Davis	2014
NBA Rookie of the Ye	ear	Derrick Rose (1st)	2012	Anthony Davis (2nd)	2015	John Wall	2014
Karl-Anthony Towns	2016	Derrick Rose (1st)	2011	John Wall (2nd)	2015	Derrick Rose	2012
Tyreke Evans	2010			Marcus Camby (1st)	2008	Derrick Rose	2011
Derrick Rose	2009	All-NBA Rookie Team		Marcus Camby (1st)	2007	Derrick Rose	2010
		Jamal Murray (2nd)	2017	Marcus Camby (2nd)	2006		
NBA Defensive Playe	r of	K. Towns (1st)	2016	Marcus Camby (2nd)	2005	All-Star Game MVI	•
the Year		Devin Booker (1st)	2016			Anthony Davis	2017
Marcus Camby	2007	W.Cauley-Stein (2nd)	2016	NBA All-Star Team			
		Nerlens Noel (1st)	2015	DeMarcus Cousins	2018	Rising Stars Challer	nge MVP
NBA Cares Communi	ty Assist	Anthony Davis (1st)	2013	Anthony Davis	2018	Jamal Murray	2017
Award	•	M. Kidd-Gilchrist (2nd)	2013	Karl-Anthony Towns	2018	John Wall	2011
DeMarcus Cousins	2017	Brandon Knight (1st)	2012	John Wall	2018	Tyreke Evans	2010
John Wall	2016	D. Cousins (1st)	2011	DeMarcus Cousins	2017		
		John Wall (1st)	2011	Anthony Davis	2017	Slam Dunk Contest	Winner
All-NBA Team		Eric Bledsoe (2nd)	2011	John Wall	2017	John Wall	2014
Anthony Davis (1st)	2018	Tyreke Evans (1st)	2010	DeMarcus Cousins	2016		
K. Towns (3rd)	2018	Derrick Rose (1st)	2010	Anthony Davis	2016	Three-Point Conte	st Winner
Anthony Davis (1st)	2017	Marcus Camby (1st)	1997	John Wall	2016	Devin Booker	2018
John Wall (3rd)	2017			DeMarcus Cousins	2015		

Recruiting Trail

The Wildcats have signed more top-25 players under John Calipari's leadership than any other school. Nearly a quarter of all Rivals' top-10 prospects nationally over the past 10 classes have signed with Coach Cal and the Cats.

10 classes have signed with Co	oach Cal	and th	e Cats.		
PLAYER (YEAR)	ESPN	RIVALS	247	MCD	JB
Ashton Hagans ('18)	20	13	12		
Tyler Herro ('18)	30	36	38	.,	Υ
Keldon Johnson (*18)	7 14	15 11	18	Y Y	Υ
EJ Montgomery ('18) Zan Payne ('18)	NR	NR	6 NR	ī	
Immanuel Quickley ('18)	25	22	19	Υ	
Jemarl Baker ('17)	66	82	90	•	
Hamidou Diallo ('17)	11~	10~	11		
Shai Gilgeous-Alexander ('17)	35	34	20		
Quade Green ('17)	24	22	33	Υ	Υ
Kevin Knox ('17)	10	10	18	Υ	Υ
Nick Richards ('17)	17	17	15	Y	Y
Jarred Vanderbilt ('17) PJ Washington ('17)	19 12	14 15	12 9	Y Y	Y Y
Bam Adebayo ('16)	5	7	12	Ϋ́	Ϋ́
Brad Calipari ('16)	NR	NR	NR		
De'Aaron Fox ('16)	6	6	6	Υ	Υ
Wenyen Gabriel ('16)	14	13	14		Y
Sacha Killeya-Jones ('16)	24	24	25	Υ	
Malik Monk ('16)	9	9	10	Υ	Υ
Tai Wynyard ('16)	NR	NR	NR		
Isaiah Briscoe ('15)	13	10	16	Υ	Υ
Jonny David ('15)	NR@	NR@	NR@		
Isaac Humphries ('15)	49 2	NR^ 1	62		Υ
Skal Labissiere ('15) Charles Matthews ('15)	42	48	2 74		Ϋ́Υ
Jamal Murray ('15)	NA^	9	10		1
Dillon Pulliam ('15)	NA#	NA#	NA#		
Devin Booker ('14)	18	29	22	Υ	Υ
Trey Lyles ('14)	6	13	17	Υ	Υ
Karl-Anthony Towns ('14)	9	5	2	Υ	Υ
Tyler Ulis ('14)	25	21	20	Υ	Υ
EJ Floreal ('13)	NR@	NR@	NR@	.,	.,
Aaron Harrison (*13)	9	7	5	Y	Y
Andrew Harrison ('13)	5 NR	5 NR	3 151	Υ	Υ
Dominique Hawkins ('13) Dakari Johnson ('13)	7	9	8	Υ	Υ
Marcus Lee ('13)	, 25	19	14	Ý	Ϋ́
Julius Randle ('13)	3	2	2	Υ	Y
Derek Willis ('13)	NR	115	58		
James Young ('13)	8	11	10	Υ	Υ
Archie Goodwin ('12)	15	14	18	Υ	Υ
Willie Cauley-Stein ('12)	40	40	47		
Tod Lanter ('12)	NA#@ NA#	NA#@	NA#@ NA#		
Julius Mays ('12) Nerlens Noel ('12)	1	2	1		Υ
Alex Poythress ('12)	13	8	7	Υ	Ϋ́
Twany Beckham ('11)	NA#	NA#	NA#	•	•
Anthony Davis ('11)	1	2	1	Υ	Υ
Ryan Harrow ('11)	NA#	NA#	NA#		
Michael Kidd-Gilchrist ('11)	4	3	2	Υ	Υ
Sam Malone ('11)	NR@	NR@			
Brian Long ('11)	NR@	NR@	_		.,
Marquis Teague ('11)	8	5	6	Y	Y
Kyle Wiltjer ('11) Terrence Jones ('10)	19 9	22 13	21 8*	Y Y	Y Y
Enes Kanter ('10)	25	3	3*	1	'
Brandon Knight ('10)	4	6	6*	Υ	Υ
Doron Lamb ('10)	29	21	28*	Ÿ	Ϋ́
Jarrod Polson ('10)	NR@	NR@	NR*@		
Stacey Poole, Jr. ('10)	51	33	67*		
Eloy Vargas ('10)	NA#	NA#	NA*#		
Eric Bledsoe ('09)	NR	23	37*		.,
DeMarcus Cousins ('09)	4	2	3*	Υ	Υ
Darnell Dodson ('09)	NA# 92	NA#	NA*#		
Jon Hood ('09)	92 13	40 22	46* 17*		Υ
Daniel Orton ('09) John Wall ('09)	5	1	2*		Ϋ́
(00)	3	-	-		•
Top-10 Players	21	22 2	22		
Top-25 Players			1		
Top-50 Players	46	49 4	17		

* Scout.com ranking | ~ final ranking in the 2017 class before early enrollment | ^ reclassified after final rankings were released | # transfer | @ joined team as walk-on

33



McDonald's All-Americans

Jordan Brand Classic All-Americans

COACH CALIPARI

A "players-first" coach with a penchant for helping people reach their dreams, John Calipari, a Naismith Memorial Basketball Hall of Famer, has guided six teams to the Final Four, led one to a national championship and helped 46 players get selected in the NBA Draft during his 26-year college coaching career.

Calipari guided Kentucky to its eighth national championship and his first national title in 2012. In becoming only the second coach in NCAA history to lead three different schools to the Final Four, he has racked up more than 700 on-court victories, 19 NCAA Tournament appearances, six Final Fours and numerous national coach of the year honors.

In 2015, Coach Cal led college basketball's first ever 38-0 team, and became one of just three coaches to make four Final Fours in a five-year span. At the end of the season, Calipari became the 96th coach to join the Naismith Memorial Basketball Hall of Fame.

While building a program out of obscurity at Massachusetts, laying the foundation at Memphis and restoring luster at the sport's greatest program at Kentucky, he has totaled the second-most wins in NCAA history in the first 20 years of a college coaching career.

Quite honestly, though, Calipari's on-court success overshadows a much more significant picture.

In his goal to lead a players-first program, he has helped 46 players realize their dreams and guided them to NBA Draft selections, including a record five first-round draft picks in 2010. Two years later, six Wildcats heard their names called at the 2012 draft, the most in the two-round draft era. UK, with Calipari's help, would tie those six picks again in 2015, including a record-tying four lottery selections. His four No. 1 overall picks are twice as many as any other coach, and he's had 35 players drafted during his first nine years at Kentucky, including 26 first-round picks.

Calipari's players have entered the league NBA-ready. His players have garnered 18 All-Star selections, with Anthony Davis winning the game's MVP honor in 2017. Rose was named MVP in 2011, five players have been tabbed All-NBA, three have been named NBA Rookie of the Year, and 11 players from Calipari's first nine teams at Kentucky have made the NBA All-Rookie teams.

Much like he did at UMass, where his players graduated at nearly 80 percent, Calipari has stressed academics. Fifteen of his last 18 seniors at Memphis earned their bachelor's degrees, and all 17 players at UK who were eligible to graduate by the end of their senior years walked away with a diploma in hand, including three players who earned their degree in just three years. Another Wildcat, Dillon Pulliam, is set to graduate in May of 2018. Calipari's teams routinely have posted a combined team grade-point averages of 3.0 or better.

His foundation, The Calipari Foundation, has raised millions of dollars to help the lives of those in need in the Commonwealth and across the country. In 2010, he used a telethon to raise more than \$1 million for victims of the devastating earthquake in Haiti. He organized another one in 2012 for victims of Superstorm Sandy and another one in 2017 for victims of Hurricane Harvey.

In 2013, Calipari developed the idea of hosting an annual alumni weekend around his basketball fantasy experience with the intent to raise money for charity. After generating \$350,000 for selected organizations and charities during the inaugural game, the weekend (the game and the fantasy experience) has generated more than \$1 million for charity every year since, including in 2014 without the funds from an alumni game and 2016 with a celebrity softball game in place of the traditional basketball game.

In 2017, Coach Cal was named the head coach of the 2017 USA Basketball Men's U19 World Cup Team, which finished third at the 2017 FIBA U19 World Cup in Cairo.

Author of five books, including the New York Times Best Seller "Players First: Coaching from the Inside Out," Calipari is a master of communication and maximizing talent. He lives by the motto that "it's never a matter of how far you have fallen, but instead it's about how high you bounce back."

CHART SHOWS STATS FROM 2009-10 SEASON THROUGH 2017-18 ONLY SCHOOLS WITH AT LEAST TWO OR MORE ELITE EIGHTS AND AT LEAST ONE FINAL FOUR WERE CONSIDERED								
								LEAGUE TOURNAMENT TITLES
ARIZONA	247	13	0	0	3	5	5	3
DUKE	267	23	(2)	2	4	6	1	3
FLORIDA 🥌	226	17	0	1	5	5	3	1
GONZAGA	271	17	0	1	2	4	8	7
KANSAS 🥞	278	23	0	2	5	5	9	5
KENTUCKY	275	28	1 (4	6	7	5	6
LOUISVILLE	238	16	1	2	3	4	2	3
MICHIGAN	217	17	0	2	3	4	2	2
MICHIGAN ST. 🌋	238	17	0	2	3	5	3	3
N. CAROLINA	248	22	1	2	4	5	4	1
SYRACUSE 5	232	18	0	2	3	5	0	0
UCONN 🧼	197	13	(2)	2	2	2	0	2
VILLANOVA W	244	16	(2)	2	2	2	4	3
WISCONSIN (228	18	0	2	2	6	1	1

BIOGRAPHICAL INFORMATION

Date of Birth: Feb. 10, 1959 | Wife: Ellen

Children: Erin, Megan, Brad

Education

Clarion State (1982)

Head Coaching Experience

University of Massachusetts (1989-96) New Jersey Nets (NBA) (1997-99) University of Memphis (2001-09) University of Kentucky (2010-present)

COACHING AWARDS

- 2018 Naismith Hall of Fame 'Service Above Self' Honoree
- 2018 NABC Metropolitan Award
- 2015 Naismith Memorial Basketball Hall of Fame Inductee
- 2015 AP National Coach of the Year
- 2015 Naismith National Coach of the Year
- 2015 NABC National Coach of the Year
- 2015 The Sporting News National Coach of the Year
- 2015 Adolph Rupp National Coach of the Year
- 2015 SEC Coach of the Year (AP/Coaches)
- 2015 USBWA District IV Coach of the Year
- 2012 Nell & John Wooden Coach of the Year Leadership Award
- 2012 Naismith National Coach of the Year Finalist
- 2012 SEC Coach of the Year (AP/Coaches)
- 2010 Adolph Rupp National Coach of the Year
- 2010 Naismith National Coach of the Year Finalist
- 2010 SEC Coach of the Year (AP)
- 2010 Sporting News SEC Coach of the Year
- 2010 Yahoo! Sports SEC Coach of the Year
- 2010 USBWA District IV Coach of the Year
- 2009 NABC National Co-Coach of the Year
- 2009 Sports Illustrated National Coach of the Year
- 2009 Phelan National Coach of the Year
- 2009 Iba National Coach of the Year Finalist
- 2009 C-USA Coach of the Year
- 2008 Naismith National Coach of the Year
- 2008 C-USA Coach of the Year
- 2008 Iba National Coach of the Year Finalist
- 2008 Phelan National Coach of the Year Finalist
- 2007 Phelan National Coach of the Year Finalist
- 2007 USBWA District IV Coach of the Year
- 2007 Basketball Times South Region Coach of the Year
- 2006 C-USA Coach of the Year
- 2004 NABC District 7 Coach of the Year
- 1996 Naismith National Coach of the Year
- 1996 NABC National Coach of the Year
- 1996 The Sporting News National Coach of the Year
- 1996 Atlantic 10 Coach of the Year
- 1995 Naismith National Coach of the Year Finalist
- 1994 Naismith National Coach of the Year Finalist
- 1994 Atlantic 10 Coach of the Year
- 1993 USBWA District I Coach of the Year
- 1993 Atlantic 10 Coach of the Year
- 1992 Eastern Basketball Coach of the Year



COACH CALIPARI

NCAA DIVISION I **ACTIVE WINNINGEST** COACHES

(On-Court By Percentage - Min. 10 yrs. at Division I level)

NO.	COACH/TEAM	YRS.	PCT.
1.	Mark Few/Gonzaga	18	.819
2.	Roy Williams/UNC	30	.788
3.	John Calipari/Kentucky	26	.779
4.	Mike Krzyzewski/Duke	43	.765
5.	Bill Self/Kansas	25	.765
	, ,		

*numbers going into the 2018-19 season

SINCE 2005-06 ...

Since the 2005-06 season, John Calipari's on-court record ranks him as the winningest coach. Totals through Nov. 9, 2018.

	СОАСН	RECORD
1.	John Calipari	413-79
2.	Bill Self	401-79
3.	Mike Krzyzewski	380-92
4.	Mark Few	377-81
5.	Roy Williams	374-111

MISCELLANEOUS ON-COURT RECORDS

Overall On-Court Record:	721-205 (.779)
March/April Record:	157-44 (.781)
NCAA Record:	53-18 (.746)
Record in Conference Games:	329-101 (.765)
Record in Conference Tournament:	56-12 (.824)

- · Calipari owns the most single-season wins with 38, tying his own record (Memphis in '08 and UK in '12) in 2015 with 38 wins. He owns the most single-season wins at UMass, Memphis and UK
- · Calipari is one of two coaches (Roy Williams) in NCAA Division I history to have 400 or more wins in the first 16 years as a head coach. Calipari had 416 wins in his first 16 years
- Calipari is the winningest coach in NCAA Division I history for a five-year span with 173 victories (2008-12)
- Calipari is the first coach in NCAA Division I history to record five straight on-court 30-win seasons. Memphis hit the 30-win plateau from 2006-09
- Calipari is one of only two coaches (Rick Pitino) to lead three different schools to a Final Four
- Calipari is one of only three coaches (John Wooden, Mike Kzryzewski) to go to four Final Fours in five seasons
- Calipari started with a 54-0 record in Rupp Arena as head coach of the Wildcats
- Calipari has 31 players that have been chosen in the NBA Draft (24 first-round picks) over the last eight seasons
- Calipari has more wins (327) in a 10-year period (2006-15) than any other coach in college basketball history
- Calipari is the second-fastest Division I men's basketball coach to reach 200 victories at a single school, behind only LIU-Brooklyn's Claire Bee
- Calipari's 30 combined regular season and tournament league titles trail only Mark Few (32) of Gonzaga for the most among active coaches
- Calipari became the fourth-fastest coach to 700 on-court wins, behind only Adolph Rupp, Jerry Tarkanian and Roy Williams
- Calipari has the third-most wins in school history, behind only Adolph Rupp and Joe B. Hall

CAL IN CONFERENCE

	CONFERENCE	Tournament	Conference
SEC COACHES	CHAMPIONSHIPS	Championships	Coach of the Year
Avery Johnson, Alabama	0	0	0
Mike Anderson, Arkansas	1	1	1
Bruce Pearl, Auburn	8	2	7
Michael White, Florida	3	0	3
Tom Crean, Georgia	3	0	3
John Calipari, Kentucky	15	15	9
Will Wade, LSU	0	0	1
Cuonzo Martin, Missouri	1	0	1
Kermit Davis, Ole Miss	7	4	3
Ben Howland, Mississippi State	7	4	3
Frank Martin, South Carolina	0	0	1
Rick Barnes, Tennessee	4	1	6
Billy Kennedy, Texas A&M	5	2	4
Bryce Drew, Vanderbilt	4	2	3
TOTALS	58	31	45

CALIPARI VS. ALL OPPONENTS

Alabama 15-3	b
Albany 1-0)
Arizona 2-1	L
Arizona State 2-1	L
Arkansas 11-6	ò
Arkansas-Little Rock 3-0)
Arkansas-Pine Bluff 1-0)
Arkansas State 4-0)
Auburn 9-2	,
Austin Peay 6-1	L
Baylor 1-2	,
Belmont 2-0)
Boise State 1-0)
Boston 7-1	Ĺ
Boston College 2-0)
Bradley 1-0	
Bucknell 1-0	
Buffalo 2-0	
BYU 1-0	
Cal State Northridge 1-0	
Canisius 1-0	
Central Conn. St 2-0	
Charlotte 2-3	
Chattanooga 2-0	
Christian Brothers 2-0	
Cincinnati 6-7	
Cleveland State 4-0	
Coastal Carolina 1-0	
Colorado 1-1	
Colorado State 0-1	
Columbia 1-0	
Connecticut 2-5	
Coppin State 1-0	
Dartmouth 1-0	
Davidson 1-0	
Dayton 1-0	
DePaul 4-2	_
Detroit 1-0	
Drexel 2-0	
Duke 1-3	
Duquesne 12-4	
East Carolina 7-0	
East Tennessee State 4-0	
Eastern Kentucky 3-0	
Eastern Michigan 2-0	
Fairfield 1-0	
Florida 15-8	
Florida State 1-1	
Florida Tech 0-1	
Fordham 5-0	
Fort Wayne 1-0)

Furman 1-0	Monmouth 1-0
George Mason 1-0	Montana State 1-0
George Washington 8-9	Morehead State 2-0
Georgetown 2-1	Murray State 1-0
Georgia 16-2	Nevada 1-0
Georgia Tech 1-1	New Hampshire 5-0
Gonzaga 4-0	New Mexico 1-0
Grand Canyon 1-0	New Orleans 1-0
Hampton 1-0	NJIT 1-0
Hartford 2-0	North Carolina 6-3
Harvard 2-0	North Carolina State 1-0
Hofstra 1-0	North Texas 1-0
Holy Cross 4-1	Northeastern 3-1
Houston16-3	Northern Kentucky 2-0
Howard1-0	Northwestern State 1-0
Illinois 1-1	Notre Dame 2-1
Illinois State 1-0	Oakland 1-0
Indiana 3-2	Ohio State 1-2
lowa 0-1	Oklahoma 5-1
Iowa State 2-0	Oklahoma State 0-2
Jackson State 2-0	Old Dominion 2-0
Kansas 3-6	Ole Miss 14-4
Kansas State 2-1	Oral Roberts 1-0
Keene State 1-0	Oregon State 1-0
Kentucky2-4	Pennsylvania3-0
La Salle	Penn State 4-4
Lafayette (Pa.) 1-0	Pepperdine 1-0
Lamar 4-0	Pittsburgh 2-1
LIU-Brooklyn1-0	Portland 3-0
Lipscomb 1-0	Princeton 2-0
Long Beach State 1-0	Providence3-1
Louisiana Tech 1-1	Purdue2-1
Louisville 15-7	Radford1-0
	Rhode Island 16-2
Loyola 1-0	
Lowell 2-1	Rice 4-0
LSU 11-2	Richmond 1-0
Manhattan2-0	Rider 1-0
Marist 2-0	Robert Morris 1-1
Marquette 3-1	Rutgers 11-4
Marshall 6-0	Saint Louis 4-3
Maryland 5-3	Sam Houston State 1-0
Massachusetts 1-0	Samford 3-0
Memphis 1-0	Santa Clara 1-0
Miami (Fla.) 0-1	Savannah State 1-0
Miami (Ohio) 2-0	Seton Hall 1-0
Michigan 1-0	Siena 4-0
Michigan State 2-1	SMU 7-0
Middle Tennessee 3-0	South Carolina 13-3
Milwaukee 1-0	South Connecticut 1-0
Mississippi State 12-0	Southeastern Louisiana 3-0
Mississippi Valley St 1-0	Southern Cal 2-0
Missouri 8-3	Southern Illinois 1-0

nmouth 1-0	Southern Miss 15-4
ntana State 1-0	Southwest Texas St 1-0
rehead State 2-0	St. Bonaventure 17-1
rray State 1-0	St. John's 1-0
/ada 1-0	St. Joseph's 15-5
w Hampshire5-0	St. Mary's 1-0
v Mexico 1-0	St. Peter's 1-0
w Orleans 1-0	Stanford 3-2
Γ 1-0	Stephen F. Austin 1-0
th Carolina 6-3	Stony Brook 1-0
th Carolina State 1-0	Syracuse 3-2
th Texas 1-0	TCU 7-1
theastern 3-1	Temple 13-11
thern Kentucky 2-0	Tennessee 15-9
thwestern State 1-0	Tennessee Tech 1-0
re Dame 2-1	Texas 2-2
dand 1-0	Texas A&M 8-3
o State 1-2	Towson State 1-0
ahoma 5-1	Troy 1-0
ahoma State 0-2	Tulane
Dominion 2-0	Tulsa 11-1
Miss 14-4	UAB14-3
l Roberts 1-0	UCF5-0
gon State 1-0	UCLA4-4
insylvania 3-0	UNC Asheville 2-0
ın State 4-4	UNC Greensboro 1-0
perdine 1-0	UNC Wilmington 1-0
sburgh2-1	UIC
tland 3-0	USF 10-1
nceton 2-0	Utah 1-1
vidence 3-1	Utah Valley 1-0
due 2-1	UTEP 5-0
lford 1-0	UT Arlington 3-0
ode Island 16-2	UT Martin 5-0
2 4-0	Valparaiso1-0
nmond 1-0	Vanderbilt15-4
er 1-0	Vermont
ert Morris 1-1	Villanova2-0
gers 11-4 nt Louis 4-3	Virginia 0-1 Virginia Tech 3-0
n Houston State 1-0	Wake Forest 2-1
nford 3-0	Washington 1-0
ta Clara 1-0	West Virginia 13-7
annah State 1-0	Western Kentucky 2-0
on Hall 1-0	Wichita State 2-0
na 4-0	Winthrop 2-0
U 7-0	Wisconsin 1-1
th Carolina 13-3	Wofford 1-0
th Connecticut 1-0	Wright State 1-0
theastern Louisiana 3-0	Xavier 2-2
thern Cal 2-0	Yale 1-0

INDIVIDUAL GAME RECORDS CAL ERA

	INDIVIL	JUA			
MOST POINTS					
Pts.	Player vs. Opponent	Date			
47	Malik Monk vs. North Carolina	12/17/16			
39	De'Aaron Fox vs. UCLA	3/24/17			
37	Malik Monk vs. GEORGIA	1/31/17			
35	Jamal Murray vs. FLORIDA	2/6/16			
35	Terrence Jones vs. AUBURN	1/11/11			
34	Kevin Knox at West Virginia	1/27/17			
34	Malik Monk at Ole Miss	12/29/16			
33	Malik Monk vs. FLORIDA	2/25/17			
33	Jamal Murray at Vanderbilt	2/27/16			
33	Jamal Murray vs. Ohio State	12/19/15			
32	Doron Lamb vs. WINTHROP	12/22/10			
30	Shai Gilgeous-Alexander vs. VANDERBILT	1/30/18			
30	Tyler Ulis vs. Texas A&M	3/13/16			
30	Brandon Knight vs. West Virginia	3/19/11			
29	Shai Gilgeous-Alexander vs. Tennessee	3/11/18			
29	Julius Randle vs. BELMONT	12/21/13			
29	Terrence Jones vs. Oklahoma	11/22/10			
29	Eric Bledsoe vs. East Tennessee State	3/18/10			
SEC: 37, Malik Monk vs. GEORGIA, 1/31/17 Postseason: 39, De'Aaron Fox vs. UCLA, 3/24/17 SEC Tourney: 30, Tyler Ulis vs. Texas A&M, 3/13/16					
	ourney: 39, De'Aaron Fox vs. UCLA, 3/24/17				
	rena: 37, Malik Monk vs. GEORGIA, 1/31/17				
On the Road: 34, Kevin Knox at West Virginia, 1/27/17					
Neutral: 47, Malik Monk vs. North Carolina, 12/17/16					
SEC Road: 34, Malik Monk at Ole Miss, 12/29/16					
Ranked Opp.: 47, Malik Monk vs. North Carolina, 12/17/16					
Freshman: 47, Malik Monk vs. North Carolina, 12/17/16					
	nore: 30, Tyler Ulis vs. Texas A&M, 3/13/16	.,, 20			
Jupinomore, 30, Tyler Olis Vs. Texas Activi, 3/13/10					

MOST POINTS IN AN SEC GAME

Junior: 25, Derek Willis vs. TENNESSEE, 2/18/16 Senior: 25, Alex Poythress at Alabama, 1/19/16

Opener: 25, Terrence Jones vs. ETSU, 11/12/10 SEC Opener: 34, Malik Monk at Ole Mis, 12/29/16

**In some cases, the most recent occurrence is listed

Pts.	Player vs. Opponent	Date
37	Malik Monk vs. GEORGIA	1/31/17
35	Jamal Murray vs. FLORIDA	2/6/16
35	Terrence Jones vs. AUBURN	1/11/11
34	Malik Monk at Ole Miss	12/29/16
33	Malik Monk vs. FLORIDA	2/25/17
33	Jamal Murray at Vanderbilt	2/27/16
30	Shai Gilgeous-Alexander vs. VANDERBILT	1/30/18
28	Jamal Murray vs. TENNESSEE	2/18/16
28	Anthony Davis vs. VANDERBILT	2/25/12
27	Malik Monk vs. VANDERBILT	2/28/17
27	Malik Monk vs. SOUTH CAROLINA	1/21/17
27	De'Aaron Fox vs. ARKANSAS	1/7/17
27	Tyler Ulis at South Carolina	2/13/16
27	Terrence Jones at LSU	1/28/12
27	Anthony Davis vs. ARKANSAS	1/17/12
27	DeMarcus Cousins at South Carolina	1/26/10
26	Malik Monk vs. TEXAS A&M	1/3/17
26	Jamal Murray at South Carolina	2/13/16
26	Aaron Harrison vs. OLE MISS	1/6/15
26	Andrew Harrison vs. TENNESSEE	1/18/14
26	James Young vs. MISSISSIPPI STATE	1/8/14
26	Kyle Wiltjer at Ole Miss	1/29/13
26	Brandon Knight at Arkansas	2/23/11

MOST POINTS IN A HALF Pts. Player vs. Opponent

30	Malik Monk ² vs. FLORIDA	2/25/17
27	Malik Monk ¹ vs. North Carolina	12/17/16
27	Jamal Murray ² vs. Ohio State	12/19/15
24	De'Aaron Fox ² vs. UCLA	3/24/17
24	Malik Monk ¹ at Ole Miss	12/29/16
23	Malik Monk ² vs. GEORGIA	1/31/17
23	Julius Randle ² vs. Michigan State	11/12/13
22	Terrence Jones ² vs. AUBURN	1/11/11
22	Eric Bledsoe ² vs. MOREHEAD STATE	11/13/09
	1 / First Half; 2 / Second Half	

MOST POINTS OFF THE BENCH

Pts.	Player vs. Opponent	Date
35	Terrence Jones vs. AUBURN	1/11/11
32	Doron Lamb vs. WINTHROP	12/22/10
27	Malik Monk vs. VANDERBILT	2/28/17
26	Kyle Wiltjer at Ole Miss	1/29/13
24	Shai Gilgeous-Alexander vs. LOUISVILLE	12/29/17
24	Kyle Wiltjer vs. LOYOLA	12/22/11
24	Doron Lamb at North Carolina	12/4/10
23	Wenyen Gabriel vs. Alabama	3/10/18
23	Kyle Wiltjer vs. LIPSCOMB	12/15/12
22	Shai Gilgeous-Alexander vs. VANDERBILT	1/30/18
21	Shai Gilgeous-Alexander vs. GEORGIA	12/31/17

MOST 3/POINTERS MADE 3's Player vs. Opponent

8	Malik Monk vs. North Carolina	12/17/16		
8	Jamal Murray vs. FLORIDA	2/6/16		
8	Eric Bledsoe vs. ETSU	3/18/10		
MOST FREE THROWS				

WIOST FREE THROWS				
FTs	Player vs. Opponent	Date		
14	Tyler Ulis at Arkansas	1/21/16		
13	De'Aaron Fox vs. UCLA	3/24/17		
13	Julius Randle at Ole Miss	2/18/14		

13	Julius Randle vs. BELMONT	12/21/13
12	Shai Gilgeous-Alexander vs. GEORGIA	12/31/17
12	Tyler Ulis at Tennessee	2/2/16
12	Dakari Johnson vs. UT ARLINGTON	11/25/14
12	Archie Goodwin at Ole Miss	1/29/13
12	Archie Goodwin vs. MOREHEAD STATE	11/21/12
12	Anthony Davis vs. LOUISVILLE	12/31/11

MOST REBOUNDS

MOST REBOUNDS			
Rebs	Player vs. Opponent	Date	
19	Nick Richards vs. SOUTHERN ILLINOIS	11/9/18	
19	Michael Kidd-Gilchrist vs. LOUISVILLE	12/31/11	
18	Bam Adebayo vs. Northern Kentucky	3/17/17	
18	Anthony Davis vs. CHATTANOOGA	12/17/11	
18	DeMarcus Cousins vs. LOUISVILLE	1/2/10	
18	Patrick Patterson vs. RIDER	11/21/09	
18	DeMarcus Cousins vs. SAM HOUSTON STATE	11/19/09	
17	Terrence Jones vs. Notre Dame	12/8/10	
17	Terrence Jones at Washington	11/23/10	
16	Wenyen Gabriel vs. AUBURN	1/14/17	
16	Julius Randle vs. LSU	3/14/14	
16	Julius Randle vs. UNC ASHEVILLE	11/8/13	
16	Nerlens Noel vs. BAYLOR	12/1/12	
16	Anthony Davis vs. Kansas	4/2/12	
16	Anthony Davis vs. LITTLE ROCK	1/3/12	

SEC: 16, Wenyen Gabriel, vs. AUBURN, 1/14/17
Postseason: 18, Bam Adebayo, vs. NKU, 3/17/17
SEC Tourney: 16, Julius Randle vs. LSU, 3/14/14
NCAA Tourney: 18, Bam Adebayo, vs. NKU, 3/17/17
Rupp Arena: 19, Nick Richards vs. SOUTHERN ILLINOIS, 11/9/18
On the Road: 17, Terrence Jones at Wash., 11/23/10
SEC Road: 15, Bam Adebayo at Missouri, 2/21/17
Ranked Opp.: 19, Michael Kidd-Gilchrist vs. LOUISVILLE, 12/31/11
Freshman: 19, Michael Kidd-Gilchrist vs. LOUISVILLE, 12/31/11
Sophomore: 19, Nick Richards vs. SOUTHERN ILLINOIS, 11/9/18
Junior: 18, Patrick Patterson vs. RIDER, 11/21/09
Senior: 14, Josh Harrellson at Arkansas, 2/23/11
Opener: 16, Julius Randle vs. UNC ASHEVILLE, 11/8/13
SEC Opener: 12, Willie Cauley-Stein vs. OLE MISS, 1/6/15
**In some cases, the most recent occurrence is listed

MOST OFFENSIVE REBOUNDS

Rebs	Player vs. Opponent	Date
9	Nick Richards vs. SOUTHERN ILLINOIS	11/9/18
9	Willie Cauley-Stein vs. ARKANSAS	2/27/14
9	DeMarcus Cousins vs. OLE MISS	2/2/10
9	Patrick Patterson vs. RIDER	11/21/09
8	Bam Adebayo vs. UT MARTIN	11/25/16
8	Dakari Johnson vs. GRAND CANYON	11/14/14
8	DeMarcus Cousins vs. VANDERBILT	1/30/10
8	Patrick Patterson at Indiana	12/12/09
8	DeMarcus Cousins vs. SAM HOUSTON STATE	11/19/09

MOST DEFENSIVE REBOUNDS

Keps	Player vs. Opponent	Date
15	Terrence Jones vs. Notre Dame	12/8/10
14	DeMarcus Cousins vs. LOUISVILLE	1/2/10
13	Anthony Davis vs. LSU	3/9/12
13	Michael Kidd-Gilchrist vs. LOUISVILLE	12/31/11
13	Anthony Davis vs. CHATTANOOGA	12/17/11
13	Terrence Jones vs. Washington	11/23/10
12	Jarred Vanderbilt vs. MISSOURI	2/24/18
12	Bam Adebayo vs. Northern Kentucky	3/17/17
12	Karl/Anthony Towns vs. GEORGIA	2/3/15
12	Julius Randle vs. Kansas State	3/21/14
12	Anthony Davis vs. Kansas	4/2/12
12	Anthony Davis vs. Louisville	3/31/12
12	Anthony Davis vs. LITTLE ROCK	1/3/12

MOST ASSISTS

Date

Assts.	Player vs. Opponent	Date
16	John Wall vs. HARTFORD	12/29/09
14	Tyler Ulis vs. LSU	3/5/16
14	John Wall vs. UNC Asheville	11/30/09
12	De'Aaron Fox vs. STEPHEN F. AUSTIN	11/11/16
12	Tyler Ulis at South Carolina	2/13/16
11	Isaiah Briscoe at Ole Miss	12/29/16
11	De'Aaron Fox vs. CLEVELAND STATE	11/23/16
11	Tyler Ulis at Florida	3/1/16
11	Tyler Ulis at Texas A&M	2/20/16
11	Tyler Ulis vs. FLORIDA	2/6/16
11	John Wall vs. East Tennessee State	3/18/10
11	John Wall vs. RIDER	11/21/09

SEC: 14, Tyler Ulis vs. LSU, 3/5/16
Postseason: 11, John Wall vs. ETSU, 3/18/10
SEC Tourney: 9, Shai Gilgeous-Alexander vs. Georgia, 3/9/18
NCAA Tourney: 11, J. Wall vs. ETSU, 3/18/10
Rupp Arena: 16, John Wall vs. HARTFORD, 12/29/09
On the Road: 12, Tyler Ulis, at South Carolina, 2/13/16
SEC Road: 12, Tyler Ulis, at South Carolina, 2/13/16
Ranked Opp.: 12, Tyler Ulis, at South Carolina, 2/13/16
Freshman: 16, John Wall vs. HARTFORD, 12/29/09
Sophomore: 14, Tyler Ulis vs. LSU, 3/5/16
Junior: 9, DeAndre Liggins vs. WINTHROP, 12/22/10
Senior: 10, Julius Mays vs. LAFAYETTE, 11/16/12
Opener: 12, De'Aaron Fox vs. SFA, 11/11/16
SEC Opener: 11, Isaiah Briscoe at Ole Miss, 12/29/16

10ST	POINTS/	'REBO	UN	DS/	AS:	SIS	TS
/D /A		DI		A			

12/17/16
12/8/10
3/24/17
11/22/10
E 11/19/09
12/31/11
2/27/16
1/11/11
2/25/17
1/31/17
2/6/16
1/27/18
11/22/17
1/31/17
12/29/16
1/8/14
11/12/13
1/17/12

MOST MINUTES WITHOUT A TURNOVER

MIOST MINIOTES WITHOUT A TORRIOTER			
Mins.	Player vs. Opponent	Date	
44	Darius Miller at Arkansas	2/23/11	
41	Aaron Harrison vs. LSU	2/22/14	
40	Tyler Ulis vs. Duke	11/17/15	
40	Aaron Harrison vs. OLE MISS	1/6/15	
40	Alex Poythress vs. MISSOURI	2/23/13	
39	Nerlens Noel vs. TEXAS A&M	1/12/13	
39	Ryan Harrow at Louisville	12/29/12	
39	Anthony Davis vs. ALABAMA	1/21/12	
39	Michael Kidd-Gilchrist vs. LOUISVILLE	12/31/11	
38	Aaron Harrison at LSU	1/28/14	
38	Patrick Patterson vs. Mississippi State	3/14/10	

MOST BLOCKED SHOTS

Blks.	Player vs. Opponent	Date
12	Nerlens Noel at Ole Miss	1/29/13
9	Willie Cauley-Stein vs. BOISE STATE	12/10/13
9	Willie Cauley-Stein vs. Providence	12/1/13
8	Nerlens Noel at Alabama	1/22/13
8	Anthony Davis at South Carolina	2/4/12
8	Anthony Davis vs. ST. JOHN'S	12/1/11
7	Karl/Anthony Towns vs. VANDERBILT	1/20/15
7	Willie Cauley-Stein vs. EAST MICHIGAN	11/27/13
7	Willie Cauley-Stein vs. MISSOURI	2/23/13
7	Nerlens Noel at Auburn	1/19/13
7	Nerlens Noel vs. TEXAS A&M	1/12/13
7	Nerlens Noel vs. LIPSCOMB	12/15/12
7	Nerlens Noel vs. PORTLAND	12/8/12
7	Anthony Davis vs. Western Kentucky	3/15/12
7	Anthony Davis at Vanderbilt	2/11/12
7	Anthony Davis vs. TENNESSEE	1/31/12
7	Anthony Davis vs. ARKANSAS	1/17/12
7	Anthony Davis vs. SOUTH CAROLINA	1/7/12
7	Anthony Davis vs. Kansas	11/15/11

SEC: 12, Nerlens Noel at Ole Miss, 1/29/13
Postseason: 7, A. Davis vs. Western Kentucky, 3/15/12
SEC Tourney: 6, Anthony Davis vs. LSU, 3/11/12
NCAA Tourney: 7, A. Davis vs. Western Kentucky, 3/15/12
Rupp Arena: 9, Willie Cauley-Stein vs. BOISE STATE, 12/10/13
Ont he Road: 12, Nerlens Noel at Ole Miss, 1/29/13
SEC Road: 12, Nerlens Noel at Ole Miss, 1/29/13
Ranked Opp.: 12, Nerlens Noel at Ole Miss, 1/29/13
Freshman: 12, Nerlens Noel at Ole Miss, 1/29/13
Sophomore: 9, Willie Cauley-Stein vs. BOISE STATE, 12/10/13
Junior: 4, Willie Cauley-Stein vs. ARKANSA, 2/28/15
Senior: 6, Josh Harrellson vs. PENN, 1/3/11
Opener: 5, Anthony Davis vs. MARIST, 11/11/11
SEC Opener: 7, A. Davis vs. SOUTH CAROLINA, 1/7/12
**In some cases, the most recent occurrence is listed

MOST STEALS

WOSTSTEALS			
Player vs. Opponent	Date		
Tyler Ulis vs. OLE MISS	1/2/16		
Willie Cauley-Stein vs. GEORGIA	1/25/14		
Nerlens Noel vs. BAYLOR	12/1/12		
John Wall vs. UConn	12/9/09		
John Wall vs. UNC Asheville	11/30/09		
Shai Gilgeous-Alexander vs. Davidson	3/15/18		
Malik Monk vs. UCLA	12/3/16		
Aaron Harrison vs. ARKANSAS	2/28/15		
Willie Cauley-Stein vs. Texas	12/5/14		
DeAndre Liggins vs. TENNESSEE	2/8/11		
Darius Miller at Portland	11/19/10		
	Player vs. Opponent Tyler Ulis vs. OLE MISS Willie Cauley-Stein vs. GEORGIA Nerlens Noel vs. BAYLOR John Wall vs. UConn John Wall vs. UNC Asheville Shai Gilgeous-Alexander vs. Davidson Malik Monk vs. UCLA Aaron Harrison vs. ARKANSAS Willie Cauley-Stein vs. Texas DeAndre Liggins vs. TENNESSEE		

SEC: 6, Tyler Ulis vs. OLE MISS, 1/2/16
Postseason: 5, Shai Gilgeous-Alexander vs. Davidson, 3/15/18
SEC Tourney: 5, John Wall vs. Mississippi State, 3/14/10
NCAA Tourney: 5, Shai Gilgeous-Alexander vs. Davidson, 3/15/18
Rupp Arena: 6, Tyler Ulis vs. OLE MISS, 1/2/16
On the Road: 5, Darius Miller at Portland, 11/19/10
SEC Road: 3, Fox/Monk at Ole Miss, 12/29/16
Ranked Opp.: 5, Malik Monk vs. UCLA, 12/3/16
Freshman: 6, Nerlens Noel vs. BAYLOR, 12/1/12
Sophomore: 6, Tyler Ulis vs. OLE MISS, 1/2/16
Junior: 5, Willie Cauley-Stein vs. TEXAS, 12/5/14
Senior: 4, Dominique Hawkins vs. Arkansas, 3/12/17
Opener: 4, Knox/Gilgeous-Alexander vs.UTAH VALLEY, 11/10/17
SEC Opener: 6, Tyler Ulis vs. OLE MISS, 1/2/16

**In some cases, the most recent occurrence is listed



TEAM GAME RECORDS CAL ERA

MOST FIELD GOALS

FGs.	Орр.	Date
46	MARIST	11/11/11
44	vs. Arizona State	11/28/16
44	AUBURN	2/21/15
42	UIC	11/26/17
42	LIU BROOKLYN	11/23/12
41	UT MARTIN	11/25/16
41	HARTFORD	12/29/09
40	vs. North Carolina	12/17/16
40	LAFAYETTE	11/16/12
38	CLEVELAND STATE	11/23/16
38	LSU	3/5/16
38	vs. Wake Forest	3/20/10

FEWEST FIELD GOALS

FGs.	Орр.	Date	
14	at South Carolina	3/1/14	
16	vs. Kansas State	3/22/18	
16	ALABAMA	3/4/14	
17	GEORGIA	12/31/17	
17	LOUISVILLE	12/31/11	
17	at Auburn	2/12/14	
18	vs. LSU	3/9/12	
18	vs. Vanderbilt	3/15/13	
18	vs. Florida	3/16/14	
18	vs. UConn	4/7/14	
18	at Texas A&M	1/10/15	
18	at South Carolina	1/24/15	

MOST FIELD-GOAL ATTEMPTS

FGs.	Орр.	Date
84	vs. Arizona State	11/28/16
80	UCLA	12/3/16
77	ARKANSAS	1/23/10
76	ARKANSAS	2/27/14
75	MARIST	11/11/11
74	at Ole Miss	12/29/16
74	vs. North Carolina	12/17/16
74	UT MARTIN	11/25/16

FEWEST FIELD-GOAL ATTEMPTS

FGs.	Орр.	Date	
39	at South Carolina	1/24/15	
40	at Robert Morris	3/19/13	
41	ALABAMA	1/31/15	
41	TENNESSEE	1/31/12	
42	vs. Kansas State	3/22/18	
42	vs. Alabama	3/10/18	
42	FLORIDA	2/15/14	
42	vs. Providence	12/1/13	
42	vs. LSU	3/9/12	
42	vs. Cleveland State	11/24/09	

MOST FREE THROWS

FTs.	Орр.	Date
35	vs. Indiana	3/23/12
33	at South Carolina	3/1/14
32	LOUISVILLE	12/31/11
31	MOREHEAD STATE	11/21/12
31	INDIANA	12/11/10
30	vs. Auburn	3/14/15
30	UNC ASHEVILLE	11/8/13
30	vs. Baylor	3/25/12
29	ILLINOIS STATE	11/30/15
29	at North Carolina	12/14/13

FEWEST FREE THROWS

FTs.	Орр.	Date
3	ETSU	11/17/17
4	vs. UConn	4/2/11
4	VANDERBILT	1/23/16
5	vs. Georgia	3/9/18
6	vs. Michigan	3/30/14
6	at Florida	2/12/13
6	at Alabama	1/22/13

V3. I IIIICCTOII	3/1//11

MOST FREE-THROW ATTEMPTS			
FTs.	Орр.	Date	
48	UNC ASHEVILLE	11/8/13	
46	ILLINOIS STATE	11/30/15	
44	vs. Baylor	3/25/12	
44	INDIANA	12/11/10	
43	at North Carolina	12/14/13	
43	LOUISVILLE	12/31/11	
42	at South Carolina	3/1/14	
41	vs. LSU	3/14/14	
41	MOREHEAD STATE	11/21/12	

FEWEST FREE-THROW ATTEMPTS

FTs.	Орр.	Date
6	VANDERBILT	1/23/16
10	vs. Georgia	3/9/18
10	vs. Wisconsin	4/4/15
11	at LSU	2/10/15
11	vs. Michigan	3/30/14
11	MISSISSIPPI STATE	2/27/13
11	at Florida	2/12/13
11	at Alabama	1/22/13
11	at Florida	3/4/12
11	GEORGIA	3/1/12
11	FLORIDA	2/7/12
11	vs. Princeton	3/17/11

MOST 3-POINTERS

INIOST 3-POINTERS			
3s.	Орр.	Date	
15	GEORGIA	3/1/12	
15	vs.ETSU	3/18/10	
14	HARTFORD	12/29/09	
13	TEXAS A&M	1/3/17	
13	vs. Alabama	3/11/16	
13	ETSU	11/12/10	
12	FLORIDA	2/6/16	
12	vs. UCLA	12/20/14	
12	CHATTANOOGA	12/17/11	
12	vs. North Carolina	3/27/11	
12	WINTHROP	12/22/10	
12	VANDERBILT	1/30/10	

FEWEST 3-POINTERS

3s.	Орр.	Date	
0	vs. Davidson	3/15/18	
1	at South Carolina	1/16/18	
1	at Vanderbilt	1/10/17	
1	Texas	12/5/14	
1	LSU	2/22/14	
1	vs. LSU	3/9/12	
1	Tennessee	1/31/12	
1	vs. Alabama	3/12/10	

MOST 3-POINT ATTEMPTS

WOOT O I ONLY ATTEMENTS			
3s.	Орр.	Date	
33	CHATTANOOGA	12/17/11	
33	vs. ETSU	3/18/10	
33	ARKANSAS	1/23/10	
32	vs. West Virginia	3/27/10	
28	vs. Arizona State	11/28/16	
28	at Texas A&M	1/10/15	
28	ALABAMA	3/4/14	
28	vs. Vanderbilt	3/11/12	
28	HARTFORD	12/29/09	
27	GEORGIA	3/1/12	
27	vs. UConn	4/2/11	

FEWEST 3-POINT ATTEMPTS

SS.	Орр.	Date
5	vs. Wisconsin	4/4/15
5	vs. Wisconsin	4/5/14
5	at Tennessee	1/14/12
6	vs. Davidson	3/15/18

6	FLORIDA	3/7/15
6	Vanderbilt	1/20/15
7	at Missouri	1/29/15
7	PROVIDENCE	11/30/14
7	vs. Louisville	3/31/12
7	at Indiana	12/10/11

MOST REBOUNDS

Rebs.	Орр.	Date
59	vs. Arizona State	11/28/16
59	ARKANSAS	1/23/10
57	LOUISVILLE	12/31/11
56	ROBERT MORRIS	11/17/13
54	NJIT	11/14/15

FEWEST REBOUNDS

. E IV E O : NE D O O : N D O		
Rebs.	Орр.	Date
21	ALABAMA	1/31/15
21	at Tennessee	2/16/13
22	vs. Wisconsin	4/4/15
24	GEORGIA	2/3/15
24	NORTH CAROLINA	12/13/14
24	TENNESSEE	1/18/14
25	vs. Baylor	12/6/13
25	at Robert Morris	3/19/13

MOST OFFENSIVE REBOUNDS

MIOST OFFENSIVE REBOUNDS		KEBUUND3
Rebs.	Орр.	Date
26	ARKANSAS	2/27/14
24	GRAND CANYON	11/14/14
24	vs. West Virginia	3/27/10
22	NJIT	11/14/15
22	at Auburn	2/2/14
22	ARKANSAS	1/23/10
21	at West Virginia	1/27/18
21	VALPARAISO	12/7/16
21	COLUMBIA	12/10/14
21	at South Carolina	3/1/14
21	BAYLOR	12/1/12
21	at Indiana	12/12/09

FEWEST OFFENSIVE REBOUNDS

Rebs.	Орр.	Date
1	vs. Alabama	3/10/18
3	at South Carolina	1/24/14
5	GEORGIA	2/3/15
5	ALABAMA	1/31/15
5	MISSISSIPPI STATE	2/15/11
5	GEORGIA	1/29/11

MOST DEFENSIVE REBOUNDS

Rebs.	Орр.	Date
39	vs. Arizona State	11/28/16
39	ROBERT MORRIS	11/17/13
39	EASTERN MICHIGAI	N 1/2/13
38	TROY	11/20/17
38	vs. Hampton	3/19/15
38	EASTERN KENTUCKY	12/7/14
38	vs. Cleveland State	11/24/09
37	at Texas A&M	1/10/15
37	LOUISVILLE	12/31/11
37	ARKANSAS	1/23/10

FEWEST DEFENSIVE REBOUNDS

Rebs.	Орр.	Date
9	at Tennessee	2/16/13
13	NORTH CAROLINA	12/13/14
15	vs. Baylor	12/6/13
15	at Alabama	1/18/11
16	vs. Wisconsin	4/4/15
16	ALABAMA	1/31/15
16	TEXAS A&M	1/12/13
16	at Auburn	1/11/12
16	vs. UConn	11/24/10

MOST ASSISTS

Assts.	Орр.	Date
33	vs. Arizona State	11/28/16
30	HARTFORD	12/29/09
28	LIU BROOKLYN	11/23/12
28	vs. UNC Asheville	11/30/09
25	CLEVELAND STATE	11/23/16
25	AUBURN	2/21/15
25	vs. UCLA	12/20/14
24	at Ole Miss	12/29/16
24	UT MARTIN	11/25/16
24	BOSTON	11/21/14
24	MARIST	11/11/11
24	vs. ETSU	3/18/10

FEWEST ASSISTS

Assts.	Орр.	Date
5	LSU	2/22/14
6	vs. Kansas State	3/22/18
6	at Florida	3/3/18
6	VANDERBILT	3/1/11

MOST TURNOVERS

TOs.	Орр.	Date	
24	MOREHEAD STATE	11/13/09	
23	SAM HOUSTON ST.	11/19/09	
22	ETSU	11/17/17	
21	LOUISVILLE	12/31/11	
21	vs. Old Dominion	11/20/11	
21	NORTH CAROLINA	12/5/09	
20	EASTERN MICH.	11/27/13	
20	ALBANY	11/13/15	
20	vs. Cleveland State	11/24/09	

FEWEST TURNOVERS

TOs.	Орр.	Date
3	at Georgia	3/3/15
3	at South Carolina	2/4/12
4	ALABAMA	2/23/16
4	COLUMBIA	12/10/14
4	vs. Wisconsin	4/5/14
4	PORTLAND	11/26/11
5	vs. Georgia	3/9/18
5	vs. Georgia	3/12/16
5	at Vanderbilt	2/27/16
5	ALABAMA	1/31/15

MOST BLOCKS

Blks.	Орр.	Date
18	ST. JOHN'S	12/1/11
15	vs. Stony Brook	3/17/16
14	at Georgia	3/3/10
13	vs. UCLA	12/20/14
13	at Ole Miss	1/29/13
13	ARKANSAS	1/17/12
13	vs. Kansas	11/15/11
12	MADICT	11/11/11

FEWEST BLOCKS

Blks.	Орр.	Date
1	vs. Georgia	3/9/19
1	at Vanderbilt	1/10/17
1	vs. Alabama	3/11/16
1	at LSU	1/5/16
1	WRIGHT STATE	11/20/15
1	ALABAMA	1/31/15
1	at Missouri	1/29/15
1	vs. Wisconsin	4/5/14
1	at Florida	3/8/14

MOST STEALS

Орр.	Date	
LAFAYETTE	11/16/12	
OLE MISS	1/2/16	
vs. UConn	12/9/09	
STEPHEN F. AUSTIN	11/11/16	
	LAFAYETTE OLE MISS vs. UConn	LAFAYETTE 11/16/12 OLE MISS 1/2/16 vs. UConn 12/9/09



TEAM GAME RECORDS CAL ERA

12	BOSTON	11/24/15
12	NORTH CAROLINA	12/13/14
12	PROVIDENCE	11/30/14
12	LIPSCOMB	12/15/12
12	PORTLAND	11/26/11
12	vs. Cornell	3/25/10
12	GEORGIA	1/9/10
12	vs. UNC Asheville	11/30/09

FEWEST STEALS

Stls.	Opp.	Date
0	vs. Baylor	12/6/13
1	vs. Duke	11/7/18
1	at West Virginia	1/27/18
1	vs. Michigan State	11/12/13
1	at Robert Morris	3/19/13
1	vs. West Virginia	3/19/11
1	FLORIDA	2/26/11

MOST PERSONAL FOULS

FIs.	Орр.	Date	
33	at Kansas	1/30/16	
32	at South Carolina	1/16/18	
31	at Arkansas	1/14/14	
31	at North Carolina	12/14/13	
29	at Missouri	2/3/18	
29	at South Carolina	3/1/14	
28	VANDERBILT	1/30/10	

FEWEST PERSONAL FOULS

Fls.	Орр.	Date	
7	HARTFORD	12/29/09	
8	MONTANA STATE	11/23/14	
8	LAFAYETTE	11/16/12	
8	vs. Florida	3/10/12	
8	vs. Princeton	3/17/11	
8	WINTHROP	12/22/10	
8	DREXEL	12/21/09	
8	vs. UNC Asheville	11/30/09	

HIGHEST FIELD-GOAL PCT.

Pct.	Орр.	Date
.677	LIU BROOKLYN	11/23/12
.667	UIC	11/26/17
.647	AUBURN	2/21/15
.645	LAFAYETTE	11/16/12
.643	vs. Alabama	3/10/18
.643	vs. Providence	12/1/13
.614	SOUTH CAROLINA	2/5/13
.613	MARIST	11/11/11
.603	vs. Wake Forest	3/20/10
.603	HARTFORD	12/29/09

LOWEST FIELD-GOAL PCT.

Pct.	Opp.	Date
.269	at South Carolina	3/1/14
.281	at Texas A&M	1/10/15
.296	BAYLOR	12/1/12
.298	LOUISVILLE	12/31/11
.309	at Auburn	2/12/14
.313	at Missouri	2/3/18
.315	GEORGIA	12/31/17
.327	ALABAMA	3/4/14
.339	vs. UConn	4/2/11
.342	ARKANSAS	2/27/14

HIGHEST FREE-THROW PCT.

Pct.	Орр.	Date	
1.000	FLORIDA	2/7/12	
1.000	AUSTIN PEAY	12/19/09	
.958	TENNESSEE	1/18/14	
.955	at Florida	2/7/15	
.946	vs. Indiana	3/23/12	
.923	at Mississippi State	2/25/15	
.900	vs. Wisconsin	4/4/15	
.900	at Ole Miss	2/18/14	

.895	DREXEL	12/21/09
.889	at Alabama	1/17/15
.889	TENNESSEE	1/31/12
min 1	0 attemnts	

LOWEST FREE-THROW PCT.

Pct.	Орр.	Date
.200	ETSU	11/17/17
.333	vs. UConn	4/2/11
.391	ETSU	11/12/10
.412	vs. Wake Forest	3/20/10
.435	at Vanderbilt	2/27/16
.471	at Texas A&M	2/10/18
.471	PROVIDENCE	11/30/14
.478	at Louisville	12/29/12
min 10	O attempts	

HIGHEST 3-POINT PCT.

Pct.	Орр.	Date
.700	at Florida	3/1/16
.692	DREXEL	12/21/09
.667	vs. Alabama	3/10/18
.667	AUSTIN PEAY	12/19/09
.636	vs. Michigan	3/30/14
.625	MISSOURI	2/24/18
.625	BOSTON	11/30/10
.600	FLORIDA	2/6/16
.600	FLORIDA	2/7/12
.591	vs. Alabama	3/11/16
min 1	0 attempts	

LOWEST 3-POINT PCT.

LOW LOT 5 TOTAL TOTAL			
Pct.	Орр.	Date	
.000	vs. Davidson	3/15/18	
.077	vs. Alabama	3/12/10	
.083	TEXAS	12/5/14	
.091	at South Carolina	1/16/18	
.091	at Tennessee	2/27/10	
.100	at Missouri	2/3/18	
.100	TENNESSEE	1/31/12	
.111	at Vanderbilt	1/10/17	
.118	COLUMBIA	12/10/14	
.125	vs. LSU	3/9/12	
.125	vs. West Virginia	3/27/10	
.125	vs. Cornell	3/25/10	
min 10	O attempts		

HIGHEST REBOUND MARGIN

Mg.	Орр.	Date
+31	NJIT	11/14/15
+30	GRAND CANYON	11/14/14
+29	SOUTHERN ILLINOIS	11/9/18
+28	NKU	11/10/13
+27	vs. Little Rock	1/3/12
+26	vs. Arizona State	11/28/16
+26	LOUISVILLE	12/31/11
+25	EASTERN KENTUCK	Y 12/9/15
+25	EASTERN MICHIGAI	N 1/2/13
+25	at Indiana	12/12/09

LOWEST REBOUND MARGIN

ivig.	орр.	Date
-25	at Florida	2/4/1 7
-18	at Tennessee	2/16/13
-16	vs. Baylor	12/6/13
-16	vs. Maryland	11/9/12
-15	TENNESSEE	1/18/14
-14	at LSU	1/5/16
-12	vs. Wisconsin	4/4/15
-12	GEORGIA	2/3/15
-12	at South Carolina	1/24/14
-12	vs. Alabama	3/12/10
-11	at Kansas	1/30/16
-11	TEXAS	12/5/14

VICTORY MARGINS

Margin (Score)	Opponent	Date
+58 (86-28)	MONTANA STATE	11/13/14
+52 (101-49)	LAFAYETTE	11/16/12
+50 (108-58)	MARIST	11/11/11
+49 (86-37)	MISSOUI	1/13/15
+48 (92-44)	UT ARLINGTON	11/25/14
+48 (88-40)	RADFORD	11/23/11
+46 (115-69)	vs. Arizona State	11/28/16
+44 (88-44)	DREXEL	12/21/09
+42 (100-58)	TEXAS A&M	1/3/17
+43 (104-61)	HARTFORD	12/29/09
+40 (85-45)	GRAND CANYON	11/14/14
+39 (78-39)	vs. West Virginia	3/26/15
+39 (83-44)	vs. UCLA	12/20/14

VICTORY MARGIN IN RUPP ARENA

Margin (Score)	Opponent	Date
+58 (86-28)	MONTANA STATE	11/13/14
+52 (101-49)	LAFAYETTE	11/16/12
+50 (108-58)	MARIST	11/11/11
+49 (86-37)	MISSOURI	1/13/15
+48 (92-44)	UT ARLINGTON	11/25/14
+48 (88-40)	RADFORD	11/23/11
+44 (88-44)	DREXEL	12/21/09
+43 (104-61)	HARTFORD	12/29/09
+42 (100-58)	TEXAS A&M	1/3/17
+40 (85-45)	GRAND CANYON	11/14/14
+38 (87-49)	ROBERT MORRIS	11/17/13
+38 (88-50)	LIPSCOMB	12/15/12
+38 (82-44)	LSU	1/15/11

VICTORY MARGIN IN SEC PLAY

Margin (Score)	Opponent	Date
+49 (86-37)	MISSOURI	1/13/15
+42 (100-58)	TEXAS A&M	1/3/17
+38 (82-44)	LSU	1/15/11
+35 (110-75)	AUBURN	2/21/15
+34 (82-48)	GEORGIA	2/9/16
+34 (88-54)	MISSOURI	1/27/16
+34 (77-43)	SOUTH CAROLINA	2/14/15
+34 (86-52)	at South Carolina	2/4/12
+31 (90-59)	SOUTH CAROLINA	2/19/11
+31 (101-70)	ARKANSAS	1/23/10
+30 (43-36)	MISSISSIPPI STATE	2/27/13
+30 (79-49)	GEORGIA	3/1/12

VICTORY MARGIN ON THE ROAD

Margin (Score)	Opponent	Date
+34 (86-52)	at South Carolina	2/4/12
+31 (79-48)	at Portland	11/19/10
+27 (89-62)	at South Carolina	2/13/16
+26 (81-55)	at LSU	2/6/10
+24 (74-50)	at LSU	1/28/12
+23 (99-76)	at Ole Miss	12/29/16
+22 (70-48)	at Alabama	1/17/15
+22 (75-53)	at Auburn	1/19/13
+18 (74-56)	at Mississippi State	2/25/15
+18 (66-48)	at Tennessee	2/17/15
+17 (90-73)	at Indiana	12/12/09

VICTORY MARGIN AT A NEUTRAL SITE

Margin (Score)	Opponent	Date
+46 (115-69)	vs. Arizona State	11/28/16
+39 (78-39)	vs. West Virginia	3/26/15
+39 (83-44)	vs. UCLA	12/20/14
+38 (85-47)	vs. Penn State	11/19/11
+32 (72-40)	vs. Kansas	11/18/14
+30 (90-60)	vs. Wake Forest	3/20/10
+29 (100-71)	vs. ETSU	3/18/10
+29 (74-45)	vs. Tennessee	3/13/10
+28 (85-57)	vs. Stony Brook	3/17/16
+26 (85-59)	vs. Alabama	3/11/16

VICTORY MARGIN ON THE ROAD IN THE SEC

Margin (Score)	Opponent	Date
+34 (86-52)	at South Carolina	2/4/12
+27 (89-62)	at South Carolina	2/13/16
+26 (81-55)	at LSU	2/6/10
+24 (74-50)	at LSU	1/28/12
+23)99-76)	at Ole Miss	12/29/16
+22 (70-48)	at Alabama	1/17/15
+22 (75-53)	at Auburn	1/19/13
+18 (74-56)	at Mississippi State	2/25/15
+18 (66-48)	at Tennessee	2/17/15
+16 (77-61)	at Alabama	1/9/16
+16 (69-53)	at Missouri	1/29/15

VICTORY MARGIN IN THE SEC TOURNAMENT

Margin (Score)	Opponent	Date
+29 (74-45)	vs. Tennessee	3/13/10
+26 (85-59)	vs. Alabama	3/11/16
+24 (91-67)	vs. Auburn	3/14/15
+23 (86-63)	vs. Alabama	3/10/18
+18 (85-67)	vs. LSU	3/14/14
+17 (82-65)	vs. Arkansas	3/12/17
+16 (70-54)	vs. Florida	3/13/11
+15 (78-63)	vs. Arkansas	3/15/15
+15 (64-49)	vs. Florida	3/13/15
+14 (72-58)	vs. Alabama	3/12/11

VICTORY MARGIN IN THE NCAA TOURNAMENT

TOOMINAMENT			
	Margin (Score)	Opponent	Date
	+39 (78-39)	vs. West Virginia	3/26/15
	+30 (90-60)	vs. Wake Forest	3/20/10
	+29 (100-71)	vs. ETSU	3/18/10
	+28 (85-57)	vs. Stony Brook	3/17/16
	+23 (79-56)	vs. Hampton	3/19/15
	+20 (95-75)	vs. Buffalo	3/17/18
	+17 (62-45)	vs. Cornell	3/25/10
	+16 (87-71)	vs. Iowa State	3/17/12
	+15 (81-66)	vs. Western Kentucky	3/15/12
	+13 (64-51)	vs. Cincinnati	3/21/15
	+12 (82-70)	vs. Baylor	3/25/12
	+12 (102-90)	vs. Indiana	3/23/12







Sophomore | Guard | 6-0 | 170 lbs | Philadelphia | Neumann-Goretti

@Q_Green1

@ @q_boogi

2018-19 SEASON/CAREER HIGHS

Points

14, vs. SOUTHERN ILLINOIS (11/9/18)

Season Career 21, vs. ETSU (11/17/17)

Rebounds

1, vs. Duke (11/6/18) Season

Career 6, 2x last, at Arkansas (2/20/18)

Field Goals

Season 4, vs. SOUTHERN ILLINOIS (11/9/18)

9, vs. ETSU (11/17/17) Career

Field Goals Attempted

Season 8, vs. SOUTHERN ILLINOIS (11/9/18)

14, at Tennessee (1/6/18) Career 3-Point Field Goals

2, vs. SOUTHERN ILLINOIS (11/9/18) Season 3, 4x, last at Florida (3/3/18) Career

3-Point Field Goals Attempted

5, vs. SOUTHERN ILLINOIS (11/9/18) Season Career 7, 2x last, at Arkansas (2/20/18)

Free Throws

4, vs. SOUTHERN ILLINOIS (11/9/18) Season

6, vs. GEORGIA (12/31/17) Career

Free Throws Attempted Season

5, vs. SOUTHERN ILLINOIS (11/9/18) 8, vs. GEORGIA (12/31/17) Career

Assists

Season 3, 2x, last vs. S. ILLINOIS (11/9/18)

8, vs. Alabama (3/10/18) Career Steals

1, vs. SOUTHERN ILLINOIS (11/9/18) Season 2, 2x, last vs. OLE MISS (2/28/18)

Career **Blocked Shots**

Season Career

Minutes Played

26, vs. SOUTHERN ILLINOIS (11/9/18) Season

Career 34, at Arkansas (2/20/18)

MISCELLANEOUS	2018-19	CAREER
Dunks	0	0
Double-Figure		
Scoring Games	1	18
Double-Figure		
Rebounding Games	0	0
Games With		
Double-Double	0	0
Games Led UK		
in Scoring	0	3
Games Led UK		
in Rebounding	0	1
Games Led UK		
in Assists	1	8
Games Led UK		
in Steals	0	4
Games Led UK		
in Blocks	0	0
Games With		
3+ Assists	2	19
Games With		
3+ Blocks	0	0
Games With		
3+ Steals	0	0
Games With		
3+ 3-Pointers	0	4

Pronunciation: KWAH-DAY

• Sparked the key run in the win over Southern Illinois with a 3-pointer and a runner to help UK take control of the game

• Finished with 14 points, 10 of which came in the second half. Also tallied three assists

• Over the six exhibition games, he averaged 9.0 points, 2.0 assists and 1.7 rebounds a game while shooting 50 percent from the field

• Totaled 10 or more points in each of the final three games in the Bahamas

• Started 13 of the 34 games in which he appeared as a freshman

• Averaged 9.3 points, 2.7 assists and 1.8 rebounds per game

• Led the team in scoring three times, steals four times and assists on seven occasions

• Topped double-figure scoring 17 times, including in six of his final 11 games played

• Had three or more assists in 17 games

• Was third on the team with a 37.6 field-goal clip from beyond the arc

• Made 41 3-pointers as a freshman, including hitting at least three in four games

• Ranked second on the team with an .808 free-throw percentage

• Five-star point guard prospect by Rivals, ESPN and Scout

• 2016 and 2017 Pennsylvania Class 3A Player of the Year

• On the USA Basketball 2016 FIBA Americas U18 Championship team that won a gold medal in Chile

• McDonald's High School All-American, Jordan Brand Classic & HoopHall Classic (MVP) participant

Birthday: May 12

Mother: Tamika Johnson Major: Undeclared/explorato-

ry studies in agriculture

His hidden talent is ...

He draws action figures

Did you know ...

He points to Chris Paul as his greatest basketball influence

He also goes by ...

Q, Q-Boogie, Boogie, Day-Day



Game-By-Game Statistics

				Tota		3-Point	ters	Free th	rows		Rebou	nds								
Opponent	Date	gs	min	fg-fga	pct	3fg-fga	pct	ft-fta	pct	off	def	tot	avg	pf	а	t/o	blk	stl	pts	avg
vs Duke	11/6/18		16	0-4	.000	0-2	.000	1-2	.500	0	1	1	1.0	1	3	1	0	0	1	1.0
SOUTHERN ILLINOIS	11/9/18		26	4-8	.500	2-5	.400	4-5	.800	0	0	0	0.5	0	3	2	0	1	14	7.5
Totals		0	42	4-12	333	2-7	286	5-7	.714	0	1	1	0.5	1	6	.3	0	1	15	7.5

Games played: 2 Minutes/game: 21.0 Points/game: 7.5 FG Pct: 33.3 3FG Pct: 28.6 FT Pct: 71.4

Rebounds/game: 0.5 Assists/game: 3.0 Turnovers/game: 1.5 Assist/turnover ratio: 2.0 Steals/game: 0.5

							Caree	Stati	stics							
Year	GP-GS	Min-Avg	FG-FGA	Pct	3FG-FGA	Pct	FT-FTA	Pct	Off-Def-Tot-Avg	PF-FO	Ast	TO	Blk	Stl	Pts	Avg
2017-18	35-13	869-25.6	116-257	.451	41-109	.376	42-52	.808	13-47-60-1.8	55-0	91	55	0	11	315	9.3
2018-19	2-0	42-21.0	4-12	.333	2-7	.286	5-7	.714	0-1-1-0.5	1-0	6	3	0	1	5	7.5
TOTAL	36-13	911-25.3	120-269	.446	43-116	.371	47-59	.797	13-48-61-1.7	56-0	97	58	0	12	330	9.2





Freshman | Guard | 6-3 | 192 lbs | Cartersville, Ga. | Newton

@H23Ash

@ @ashton.hagans

2018-19 SEASON/CAREER HIGHS

Points	
Season	2, vs. Duke (11/6/18)
Career	2, vs. Duke (11/6/18)
Rebounds	
Season	1, vs. Duke (11/6/18)
C	4 . D . /44 /5 /40)

Career 1, vs. Duke (11/6/18)

Field Goals

Season 1, vs. Duke (11/6/18) 1, vs. Duke (11/6/18) Career

Field Goals Attempted

Season 3, vs. Duke (11/6/18) 3, vs. Duke (11/6/18) Career

3-Point Field Goals Season Career

3-Point Field Goals Attempted

1. vs. Duke (11/6/18) Season Career 1, vs. Duke (11/6/18)

Free Throws Season Career

Free Throws Attempted

Season Career Assists

4, vs. Duke (11/6/18) Season Career 4, vs. Duke (11/6/18)

Steals Season Career Blocked Shots

Season Career

Minutes Played 20, vs. Duke (11/6/18) Season

Career 20, vs. Duke (11/6/18)

MISCELLANEOUS	2018-19	CAREER
Dunks	0	0
Double-Figure		
Scoring Games	0	0
Double-Figure		
Rebounding Games	0	0
Games With		
Double-Double	0	0
Games Led UK		
in Scoring	0	0
Games Led UK		
in Rebounding	0	0
Games Led UK		
in Assists	1	1
Games Led UK		
in Steals	0	0
Games Led UK		
in Blocks	0	0
Games With		
3+ Assists	2	2
Games With		
3+ Blocks	0	0
Games With		
3+ Steals	0	0
Games With		
3+ 3-Pointers	0	0

• Pronunciation: HAY-gens

- Made first collegiate start vs. Duke and dished out four assists
- Averaged 5.5 points, 2.8 assists and 1.7 steals in six exhibition games
- Scored 10 points, dished out three assists and had a steal against Transylvania
 - Went a perfect 4 for 4 from the free-throw line
- Defensive stalwart in four wins on the foreign exhibition tour in the Bahamas
 - Averaged 5.0 points, 4.3 boards, 2.5 assists and 2.0 steals per game
- Had two or more steals in three of the four
- Forewent his final year of high school eligibility and enrolled at UK a year early
- Swept the major awards in the state of Georgia, winning both the Gatorade Georgia Player of the Year and the Mr. Georgia Basketball honor as a junior
- Averaged 20.2 points, 10.7 assists, 7.6 assists and 3.6 steals while leading Newton to the 7A state semifinals
- Rated as the No. 12 overall player in the final Rivals rankings and No. 13 by 247 Sports. ESPN ranked him No. 20 overall
- Consensus top three point guard in class of 2018

Birthday: July 8

Parents: Monica Wheeler and

Marvin Hagans

Major: Undeclared/exploratory studies in agriculture

Off the court he likes to ...

Chill with teammates, play NBA2K, watch highlights, go out to eat and sleep

Did you know ...

He won a football little league state championship as a kid and is a cousin to former NFL player Ronnie Brown



Game-By-Game Statistics

				Tota		3-Point	ers	Free th	rows		Rebou	nds								
Opponent	Date	gs	min	fg-fga	pct	3fg-fga	pct	ft-fta	pct	off	def	tot	avg	pf	а	t/o	blk	stl	pts	avg
vs Duke	11/6/18	*	20	1-3	.333	0-1	.000	0-0	.000	0	1	1	1.0	4	4	3	0	0	2	2.0
SOUTHERN ILLINOIS	11/9/18		13	0-0	.000	0-0	.000	0-0	.000	0	0	0	0.5	3	3	2	0	0	0	1.0
Totals		1	33	1-3	.333	0-1	.000	0-0	.000	0	1	1	0.5	7	7	5	0	0	2	1.0

Games played: 2 Minutes/game: 16.5 Points/game: 1.0 FG Pct: 33.3 3FG Pct: 0.0

Rebounds/game: 0.5 Assists/game: 3.5 Turnovers/game: 2.5 Assist/turnover ratio: 1.4

							Career	Stati	stics							
Year	GP-GS	Min-Avg	FG-FGA	Pct	3FG-FGA	Pct	FT-FTA	Pct	Off-Def-Tot-Avg	PF-FO	Ast	TO	Blk	Stl	Pts	Avg
2018-19	2-1	33-16.5	1-3	.333	0-1	.000	0-0	.000	0-1-1-0.5	7-0	7	5	0	0	2	1.0
TOTAL	2.1	22 16 5	1.2	222	0.1	000	0.0	000	01105	7.0	7		0	0	2	1.0





Freshman | Guard | 6-6 | 211 lbs | South Hill, Va. | Oak Hill Academy

@keldonjohnson

2018-19 SEASON/CAREER HIGHS

Points Season

Season 23, vs. Duke (11/6/18) Career 23, vs. Duke (11/6/18)

Rebounds

Season 4, 2x, last vs. S. ILLINOIS (11/9/18) Career 4, 2x, last vs. S. ILLINOIS (11/9/18)

Field Goals

Season 8, vs. Duke (11/6/18) Career 8, vs. Duke (11/6/18)

Field Goals Attempted

Season 16, vs. Duke (11/6/18) Career 16, vs. Duke (11/6/18)

3-Point Field Goals

Season 1, vs. Duke (11/6/18)
Career 1, vs. Duke (11/6/18)

3-Point Field Goals Attempted

Season 3, 2x, last vs. S. ILLINOIS (11/9/18) Career 3, 2x, last vs. S. ILLINOIS (11/9/18)

Free Throws

Season 6, vs. Duke (11/6/18) Career 6, vs. Duke (11/6/18)

Free Throws Attempted

Season 10, vs. Duke (11/6/18) Career 10, vs. Duke (11/6/18)

Assists

Season 2, 2x, last vs. S. ILLINOIS (11/9/18) Career 2, 2x, last vs. S. ILLINOIS (11/9/18)

Steals

Season 1, 2x, last vs. S. ILLINOIS (11/9/18) Career 1, 2x, last vs. S. ILLINOIS (11/9/18)

Blocked Shots

Season 1, vs. Duke (11/6/18) Career 1, vs. Duke (11/6/18)

Minutes Played

Season 32, vs. SOUTHERN ILLINOIS (11/9/18) Career 32, vs. SOUTHERN ILLINOIS (11/9/18)

MISCELLANEOUS	2018-19	CAREER
Dunks	2	2
Double-Figure		
Scoring Games	2	2
Double-Figure		
Rebounding Games	0	0
Games With		
Double-Double	0	0
Games Led UK		
in Scoring	2	2
Games Led UK		
in Rebounding	0	0
Games Led UK		
in Assists	0	0
Games Led UK		
in Steals	1	1
Games Led UK		
in Blocks	0	0
Games With		
3+ Assists	0	0
Games With		
3+ Blocks	0	0
Games With		
3+ Steals	0	0
Games With		
3+ 3-Pointers	0	0

- Averaging 19.0 points through two games, best on the team
- His 23 points vs. Duke were tied for the fifth most in a debut in program history
- Followed the 23-point performance with 15 points on 6-of-10 shooting vs. Southern Illinois
- On the preseason watch lists for the Naismith Trophy and John R. Wooden Award
- Named to the Naismith Memorial Basketball Hall of Fame's Julius Erving Award watch list (best small forward)
- Averaged 12.8 points and 4.2 rebounds per game in six exhibition games while shooting at a 53.8-percent clip
- Logged 13 points, five rebounds, an assist and a steal in a win over Transylvania and had 11 points and a team-high five assists against IUP
- Posted 13.3 points and 4.8 rebounds a game in the Bahamas
- Topped 11 or more points in all four wins
- Shot 52.5 percent from the field and 44.4 percent from 3-point range
- Had a 16-point effort on 87.5 percent shooting against Mega Bemax
- Averaged 22.1 points, 6.8 boards and 4.4 assists per game for Oak Hill Academy
- Virginia Gatorade High School Player of the Year
- Led his Boo Williams (Va.) AAU team to the semifinals of the Peach Jam

Birthday: Oct. 11

Parents: Rochelle and Chris **Major:** Undeclared/exploratory studies in agriculture

Off the court he likes to ...

Play Fortnite, hang out with friends, spend time with family, fish and go to amusement parks

Did you know ...

He was a member of the National Honor Society in high school and he wishes he had the talent to dance well



Game-By-Game Statistics

				Tota	ıl	3-Point	ers	Free th	rows		Rebou	nds								
Opponent	Date	gs	min	fg-fga	pct	3fg-fga	pct	ft-fta	pct	off	def	tot	avg	pf	а	t/o	blk	stl	pts	avg
vs Duke	11/6/18	*	30	8-16	.500	1-3	.333	6-10	.600	1	3	4	4.0	3	2	0	1	1	23	23.0
SOUTHERN ILLINOIS	11/9/18	*	32	5-10	.500	0-3	.000	5-7	.714	0	4	4	4.0	1	2	3	0	1	15	19.0
Totals		2	62	13-26	.500	1-6	.167	11-17	.647	1	7	8	4.0	4	4	- 3	1	2	38	19.0

Games played: 2 Minutes/game: 31.0 Points/game: 19.0 FG Pct: 50.0 3FG Pct: 16.7 FT Pct: 64.7 Rebounds/game: 4.0 Assists/game: 2.0 Turnovers/game: 1.5 Assist/turnover ratio: 1.3 Steals/game: 1.0 Blocks/game: 0.5

							Career	Stati	stics							
Year	GP-GS	Min-Avg	FG-FGA	Pct	3FG-FGA	Pct	FT-FTA	Pct	Off-Def-Tot-Avg	PF-FO	Ast	то	Blk	Stl	Pts	Avg
2018-19	2-2	62-31.0	13-26	.500	1-6	.167	11-17	.647	1-7-8-4.0	4-0	4	3	1	2	38	19.0
TOTAL	2-2	62-31.0	13-26	.500	1-6	.167	11-17	.647	1-7-8-4.0	4-0	4	3	1	2	38	19.0





Sophomore | Forward | 6-11 | 240 lbs | Kingston, Jamaica | Patrick School

@iamnickrichards

@ @nickrichards_

f @iamnickrichards

2018-19 SEASON/CAREER HIGHS

P	0	i	n	t	S	
_						

Season 8, vs. SOUTHERN ILLINOIS (11/9/18)
Career 25, vs. FORT WAYNE (11/22/17)

Rebounds

Season 19, vs. SOUTHERN ILLINOIS (11/9/18) Career 19, vs. SOUTHERN ILLINOIS (11/9/18)

Field Goals

Season 3, vs. SOUTHERN ILLINOIS (11/9/18)
Career 9, vs. FORT WAYNE (11/22/17)

Field Goals Attempted

Season 8, vs. SOUTHERN ILLINOIS (11/9/18)
Career 10, vs. FORT WAYNE (11/22/17)

3-Point Field Goals

Season --Career --

3-Point Field Goals Attempted

Season -Career -

Free Throws

Season 2, vs. SOUTHERN ILLINOIS (11/9/18)
Career 7, vs. FORT WAYNE (11/22/17)

Free Throws Attempted

Season 3, vs. SOUTHERN ILLINOIS (11/9/18)
Career 7, 2x, last vs. VANDERBILT (1/30/18)

Assists

Season 1, vs. SOUTHERN ILLINOIS (11/9/18) Career 2, vs. UCLA (12/23/17)

Steals

Season

Career 1, 3x, last vs. OLE MISS (2/28/18)

Blocked Shots

Season 3, vs. SOUTHERN ILLINOIS (11/9/18) Career 3, 5x, last vs. S. ILLINOIS (11/9/18)

Minutes Played

Season 27,vs. SOUTHERN ILLINOIS (11/9/18) Career 27, vs. SOUTHERN ILLINOIS (11/9/18)

MISCELLANEOUS	2018-19	CAREER
Dunks	1	29
Double-Figure		
Scoring Games	0	7
Double-Figure		
Rebounding Games	1	2
Games With		
Double-Double	0	1
Games Led UK		
in Scoring	0	1
Games Led UK		
in Rebounding	1	9
Games Led UK		
in Assists	0	0
Games Led UK		
in Steals	0	0
Games Led UK		
in Blocks	1	13
Games With		
3+ Assists	0	0
Games With		
3+ Blocks	1	5
Games With		
3+ Steals	0	0
Games With		
3+ 3-Pointers	0	0

Played one of the best games of his career vs. Southern Illinois with eight points, a career-high 19 rebounds and a career-high-tying three blocks

- The 19 rebounds were the most by a UK player since Michael Kidd-Gilchrist hauled in 19 boards vs. Louisville on Dec. 31, 2011. The 19 rebounds also matched Southern Illinois' team total
- Named to the Naismith Memorial Basketball Hall of Fame's Kareem Abdul Jabbar Award preseason watch list (best center)
- Averaged 11.5 points, 5.2 rebounds with a team-high-tying 10 blocks in the six exhibition games
- Averaged 12.0 points, 4.8 rebounds and 1.5 blocks per game in the Bahmaas exhibition games
- Shot 80.0 percent from the floor and 84.2 percent from the foul line
- Scored in double figures seven times during his freshman season and started all 37 games
- Averaged 5.1 points, 4.4 rebounds and 0.9 blocks per game a season ago
- Finished second on the team in blocks with 33 and fourth in total rebounds with 163
- Recorded a double-double (25 points, 15 rebounds) vs.
 Fort Wayne
- Became the third UK player in the Calipari era with 25 points and 15 rebounds in a game (Terrence Jones vs. Notre Dame, 12/8/10); DeMarcus Cousins vs. Sam Houston State, 11/19/09)
- 2017 Mr. New Jersey Basketball

Birthday: Nov. 29 Mother: Marion Tenn Major: Undeclared/exploratory studies in agriculture

Off the court he likes to ...

Play FIFA (video game), shop for sneakers, shop for clothes, watch movies, and hang out with friends and family

Did you know ...

He's the second UK player to hail from the Patrick School, joining Michael Kidd-Gilchrist. He's also a soccer enthusiast



Game-	Bv-Gam	o Sta	tictice

				Total		3-Point	ers	Free th	rows		Rebou	nds								
Opponent	Date	gs	min	fg-fga	pct	3fg-fga	pct	ft-fta	pct	off	def	tot	avg	pf	а	t/o	blk	stl	pts	avg
vs Duke	11/6/18		13	0-1	.000	0-0	.000	0-0	.000	0	2	2	2.0	3	0	3	1	0	0	0.0
SOUTHERN ILLINOIS	11/9/18		27	3-8	.375	0-0	.000	2-3	.667	9	10	19	10.5	2	1	3	3	0	8	4.0
Totals		Λ	40	2.0	222	0.0	000	2.2	667	0	12	21	10 5		- 1	- 6	- 1	$\overline{}$	-	40

Games played: 2 Minutes/game: 20.0 Points/game: 4.0 FG Pct: 33.3 FT Pct: 66.7 Rebounds/game: 10.5 Assists/game: 0.5 Turnovers/game: 3.0 Assist/turnover ratio: 0.2 Blocks/game: 2.0

							Caree	r Stat i	stics							
Year	GP-GS	Min-Avg	FG-FGA	Pct	3FG-FGA	Pct	FT-FTA	Pct	Off-Def-Tot-Avg	PF-FO	Ast	то	Blk	Stl	Pts	Avg
2017-18	37-37	543-14.7	69-112	.616	0-0	.000	51-71	.718	55-108-163-4.4	76-1	9	26	33	3	189	5.1
2018-19	2-0	40-20.0	3-9	.333	0-0	.000	2-3	.667	9-12-21-10.5	5-0	1	6	4	0	8	4.0
ΤΟΤΔΙ	39-37	583-14 9	72-121	595	0-0	nnn	53-74	716	64-120-184-4 7	81-1	10	32	37	3	197	5.1



IMMANUEL **QUICKLEY**

Freshman | Guard | 6-3 | 185 lbs | Havre de Grace, Md. | John Carroll School

QIQ_GodSon

@immanuelquickley_

2018-19 SEASON/CAREER HIGHS

Points

Season 15, vs. SOUTHERN ILLINOIS (11/9/18) Career 15, vs. SOUTHERN ILLINOIS (11/9/18)

Rebounds

Season 4, vs. SOUTHERN ILLINOIS (11/9/18) Career 4, vs. SOUTHERN ILLINOIS (11/9/18)

Field Goals

Season 6, vs. SOUTHERN ILLINOIS (11/9/18) Career 6, vs. SOUTHERN ILLINOIS (11/9/18)

Field Goals Attempted

Season 10, vs. SOUTHERN ILLINOIS (11/9/18) Career 10, vs. SOUTHERN ILLINOIS (11/9/18)

3-Point Field Goals

Season 2, vs. SOUTHERN ILLINOIS (11/9/18) Career 2, vs. SOUTHERN ILLINOIS (11/9/18)

3-Point Field Goals Attempted

Season 4, vs. SOUTHERN ILLINOIS (11/9/18)
Career 4, vs. SOUTHERN ILLINOIS (11/9/18)

Free Throws

Season 6, vs. Duke (11/6/18) Career 6, vs. Duke (11/6/18)

Free Throws Attempted

Season 6, vs. Duke (11/6/18) Career 6, vs. Duke (11/6/18)

Assists

Season 1, vs. Duke (11/6/18) Career 1, vs. Duke (11/6/18)

Steals

Season 2, vs. SOUTHERN ILLINOIS (11/9/18) Career 2, vs. SOUTHERN ILLINOIS (11/9/18)

Blocked Shots

Season -Career -

Minutes Played

Season 31, vs. SOUTHERN ILLINOIS (11/9/18) Career 31, vs. SOUTHERN ILLINOIS (11/9/18)

MISCELLANEOUS	2018-19	CAREER
Dunks	0	0
Double-Figure		
Scoring Games	1	1
Double-Figure		
Rebounding Games	0	0
Games With		
Double-Double	0	0
Games Led UK		
in Scoring	1	1
Games Led UK		
in Rebounding	0	0
Games Led UK		
in Assists	0	0
Games Led UK		
in Steals	1	1
Games Led UK		
in Blocks	0	0
Games With		
3+ Assists	0	0
Games With		
3+ Blocks	0	0
Games With		
3+ Steals	0	0
Games With		
3+ 3-Pointers	0	0

• Scored a team-high-tying 15 points in the win vs. Southern Illinois

• Made 6 of 10 from the floor, including 2 of 4 from behind the arc

• Went a perfect 6 for 6 from the line against Duke

• Dished out a team-high 24 assists with just three turnovers over the six exhibition games

• Made the start at point guard in the exhibition win over Transylvania. Scored three points and added six boards and a team-high four assists

• Averaged 7.3 points, 4.5 rebounds and 4.5 assists per game in the four Bahamas exhibition games

• Had four or more assists in all four wins in the Bahamas

• Scored 12 points with five assists and a steal against Mega Bemax

• Two-time state champion at the John Carroll School

• Three-time Maryland All-State selection

 Averaged 20.0 points, 6.0 rebounds and 6.0 assists per game as a senior

• Also a member of the USA U17 and U19 teams, winning gold with U17 team at the FIBA Championships

• McDonald's Game All American

• Won the 3-point contest at the event

 Ranked a top-three player at his position by ESPN, 247 and Rivals Birthday: June 17

Parents: Nitrease and Mar-

cellous

Major: Undeclared/exploratory studies in agriculture

Off the court he likes to ...

Play the drums, watch movies, go to church, dance and play video games

Did you know ...

An honor-roll student in high school, he also excels musically and can play the saxaphone, the piano and the drums



Game-By-Game Statistics

				Total	- 1	3-Point	ers	Free th	nrows		Rebou	nds	- 1							
Opponent	Date	gs	min	fg-fga	pct	3fg-fga	pct	ft-fta	pct	off	def	tot	avg	pf	а	t/o	blk	stl	pts	avg
vs Duke	11/6/18		19	0-3	.000	0-2	.000	6-6	1.000	0	1	1	1.0	2	1	1	0	0	6	6.0
SOUTHERN ILLINOIS	11/9/18	*	31	6-10	.600	2-4	.500	1-1	1.000	0	4	4	2.5	2	0	2	0	2	15	10.5
Totals		1	50	6-13	462	2-6	333	7_7	1 000	Λ	5	- 5	2.5	1	1	- 3	n	-2	21	10.5

Games played: 2 Minutes/game: 25.0 Points/game: 10.5 FG Pct: 46.2 3FG Pct: 33.3 FT Pct: 100.0 Rebounds/game: 2.5 Assists/game: 0.5 Turnovers/game: 1.5 Assist/turnover ratio: 0.3 Steals/game: 1.0

	Career Statistics															
Year	GP-GS	Min-Avg	FG-FGA	Pct	3FG-FGA	Pct	FT-FTA	Pct	Off-Def-Tot-Avg	PF-FO	Ast	то	Blk	Stl	Pts	Avg
2018-19	2-1	50-25.0	6-13	.462	2-6	.333	7-7	1.000	0-5-5-2.5	4-0	1	3	0	2	21	10.5
TOTAL	2_1	50-25 N	6-13	162	2-6	333	7_7	1 000	0-5-5-2 5	1- 0	1	3	Λ	2	21	10.5





Senior | Guard | 6-2 | 188 lbs | Pittsburgh | Mt. Lebanon

2018-19 SEASON/CAREER HIGHS

Points Season

Career 5, vs. TEXAS A&M (1/3/17)

Rebounds

Season Career

Field Goals Season

1, vs. TEXAS A&M (1/3/17) Career

Field Goals Attempted

Season

1, 4X, last vs. TEXAS A&M (1/3/17) Career

3-Point Field Goals Season

1, vs. TEXAS A&M (1/3/17) Career

3-Point Field Goals Attempted

Season

Career 1, 3x, last vs. TEXAS A&M (1/3/17)

Free Throws Season

Career

2, 2x, last vs. TEXAS A&M (1/3/17)

Free Throws Attempted

Season

2, 3x, last vs. TEXAS A&M (1/3/17) Career

Assists

Season Career

Steals

Season Career

Blocked Shots

Season Career

Minutes Played Season

Career 3, vs. CLEVELAND ST. (11/23/16)

MISCELLANEOUS	2018-19	CAREER
Dunks	0	0
Double-Figure		
Scoring Games	0	0
Double-Figure		
Rebounding Games	0	0
Games With		
Double-Double	0	0
Games Led UK		
in Scoring	0	0
Games Led UK		
in Rebounding	0	0
Games Led UK		
in Assists	0	0
Games Led UK		
in Steals	0	0
Games Led UK		
in Blocks	0	0
Games With		
3+ Assists	0	0
Games With		
3+ Blocks	0	0
Games With		
3+ Steals	0	0
Games With		
3+ 3-Pointers	0	0

@JonnyDavid



f @JonnyDavidUK10

- Played one minute in UK's exhibition win over Transylvania
- Saw action in UK's final two Bahamas exhibition games
 - Scored the game's final bucket in the win over Team Toronto
- Hauled in a rebound vs. Mega Bemax
- Seen action in 24 career games and scored seven career points
- SEC Academic Honor Roll member the past three seasons
- On pace to graduate in May with a degree in kinesiology
- 1,000-point scorer in high school
- His father was a letterwinner at the University of Pittsburgh while head coach John Calipari was an assistant coach

Birthday: Nov. 7

Parents: Joseph and Sandi

Major: Kinesiology

Off the court he likes to ...

Hang out with family and friends, play video games, watch Netflix/movies, go on adventures, and travel

Did you know ...

He averaged 18.5 points as a senior and knocked down the winning shot on senior night to win a sectional title



Game-By-Game Statistics

	Career Statistics															
Year	GP-GS	Min-Avg	FG-FGA	Pct	3FG-FGA	Pct	FT-FTA	Pct	Off-Def-Tot-Avg	PF-FO	Ast	TO	Blk	Stl	Pts	Avg
2015-16	11-0	11-1.0	0-2	.00	0-2	.000	2-2	1.000	0-0-0-0.0	1-0	0	1	0	0	2	0.2
2016-17	7-0	11-1.6	1-2	.500	1-1	1.000	2-4	.500	0-0-0-0.0	0-0	0	3	0	0	5	0.7
2017-18	6-0	4-0.7	0-0	.000	0-0	.000	0-0	.000	0-0-0-0.0	1-0	0	2	0	0	0	0.0
2018-19	0-0	0-0.0	0-0	.000	0-0	.000	0-0	.000	0-0-0-0.0	0-0	0	0	0	0	0	0.0
TOTAL	24-0	26-1.1	1-4	.250	1-3	.333	4-6	.667	0-0-0-0.0	2-0	0	6	0	0	7	0.3





Junior | Guard | 6-0 | 179 lbs | Franklin Lakes, N.J. | MacDuffie School

@bradcalipari

@ @brad.calipari

f @bradcalipari

2018-19 SEASON/CAREER HIGHS

Points Season

Career 3, 3x, last vs. MISSOURI (2/24/18)

Rebounds Season

Career 1, 5x, last at Texas A&M (2/10/18)

Field Goals Season

Career 1, 3x, last vs. MISSOURI (2/24/18)

Field Goals Attempted

Season

Career 3, 2x, last vs. Arizona State (11/28/16)

3-Point Field Goals

Season

Career 1, 3x, last vs. MISSOURI (2/24/18)

3-Point Field Goals Attempted

Season -

Career 3, vs. CLEVELAND STATE (11/23/16)

Free Throws Season

Career 2, vs. CANISIUS (11/13/16)

Free Throws Attempted

Season

Career 3, vs. CANISIUS (11/13/16)

Assists

Season

Career 1, 2x, last vs. LOUISVILLE (12/29/17)

Steals

Season -Career -

Blocked Shots

Season Career 1, vs. CLEVELAND STATE (11/23/16)

Minutes Played

Season

Career 8, vs. CLEVELAND STATE (11/23/16)

MISCELLANEOUS		CAREER
Dunks	0	0
Double-Figure		
Scoring Games	0	0
Double-Figure		
Rebounding Games	0	0
Games With		
Double-Double	0	0
Games Led UK		
in Scoring	0	0
Games Led UK		
in Rebounding	0	0
Games Led UK		
in Assists	0	0
Games Led UK		
in Steals	0	0
Games Led UK		
in Blocks	0	1
Games With		
3+ Assists	0	0
Games With		
3+ Blocks	0	0
Games With		
3+ Steals	0	0
Games With		
3+ 3-Pointers	0	0

• Pronunciation: cal-uh-PEAR-ee

• Plans to redshirt in 2018-19 and will have two years of eligibility remaining

• On track to graduate this season. Plans to pursue graduate school

• Totaled eight minutes in UK's exhibition against Transylvania

Played in all four games in the Bahamas. He drained a 3-pointer against the Bahamas National Team and had a rebound in three of the four wins

• Also dished out an assist against Team Toronto

 Has been a part of two international basketball trips with Global Sports Academy

- Averaged 14.3 points, 6.5 assists and 3.3 rebounds in four games in Croatia in 2017
- Averaged 13.2 points and 7.0 assists in four games in Europe in 2018
- Two-time SEC Academic Honor Roll member
- Played in 15 games as a freshman, scoring eight points. Saw action in 12 games and recorded three points and two boards as a sophomore
- Averaged 15.3 points, 3.6 assists and 2.6 rebounds per game as a senior in high school
- Finished his high school career as a 1,000-point scorer

Birthday: Nov. 11 Parents: John and Ellen Major: Communication

Off the court he likes to ...

Play Fortnite, sleep, watch Spongebob Squarepants, cook and listen to music

Did you know ...

He earned academic honors in high schoola for art, specializing in drawing. His definition of a true hero is anyone who is a servant leader



Game-By-Game Statistics

	Career Statistics															
Year	GP-GS	Min-Avg	FG-FGA	Pct	3FG-FGA	Pct	FT-FTA	Pct	Off-Def-Tot-Avg	PF-FO	Ast	TO	Blk	Stl	Pts	Avg
2016-17	15-0	45-3.0	2-13	.154	2-12	.167	2-5	.400	1-2-3-0.2	3-0	1	2	1	0	8	0.5
2017-18	12-0	28-2.3	1-7	.143	1-7	.143	0-0	.000	0-2-2-0.2	0-0	1	2	0	0	3	0.3
2018-19	0-0	0-0.0	0-0	.000	0-0	.000	0-0	.000	0-0-0-0.0	0-0	0	0	0	0	0	0.0
ΤΟΤΑΙ	27-0	73-2 7	3-20	150	3-19	158	2-5	400	1-4-5-0 2	3-0	2	4	1	0	11	0.4



JEMARL **BAKER JR.**

Redshirt Freshman | Guard | 6-4 | 192 lbs | Menifee, Calif. | Eleanor Roosevelt

💆 @jemarlbakerjr 🛮 🎯 @jemarlbakerjr_

2018-19	9 SE/	ASON	/CAR	REER	HIGHS
Points					
Season	-				
Career	-				
Rebounds					
Season	-				
Career	-				
Field Goals	5				
Season	-				
Career	-				
Field Goals	Atten	npted			
Season	-				
Career	-				
3-Point Fie	ld Goa	ıls			
Season	-				
Career	-				
3-Point Fie	ld Goa	ls Atten	pted		
Season	-				
Career	-				
Eroo Throu					

Season	•
Career	
Eroo Throw	_

- Season Career
- Free Throws Attempted

Career	
Assists	
Season	

- Career Steals
- Season Career **Blocked Shots**
- Season Career
- Minutes Played Season Career
- MISCELLANEOUS 2018-19 CAREER Dunks Double-Figure Scoring Games Ω Ω Double-Figure 0 Rebounding Games 0 Games With Double-Double Games Led LIK 0 in Scoring Games Led UK in Rebounding 0 Games Led UK in Assists Ω Ω Games Led UK 0 0 in Steals Games Led UK in Blocks 0 Games With 3+ Assists 0 Games With 3+ Blocks 0 Games With 3+ Steals 0 0 Games With 3+ 3-Pointers Ω

- Pronunciation: like Jamal
- Did not participate in any of the four Bahamas exhibition game as he was heldout due to knee soreness
- Returned to practice after the Bahamas and scored 12 points in the Blue-White
- Has been held out both of UK's first two games for precautionary reasons (knee swelling)
- Dean's List in fall of 2017 and an SEC First-Year Academic Honor Roll member
- Redshirted in 2017-18 after undergoing knee surgery in October
- Considered one of the premier shooters in the country with range that extends beyond the college 3-point arc
- A consensus four-star prospect ranked among the top 100
- Averaged 17.1 points, 4.1 assists and 3.5 rebounds per game as a senior
- Led Roosevelt to its first-ever state title

Birthday: June 12 Parents: Jemarl Sr. and Portia Major: Undeclared/exploratory studies in agriculture

Off the court he likes to ... Shop, play video games, eat, watch movies and listen to music

Did you know ...

His dad played basketball at Cal State Northridge and his sister Anyia played hoops at Grand Canyon University



Game-By-Game Statistics

	Career Statistics															
Year	GP-GS	Min-Avg	FG-FGA	Pct	3FG-FGA	Pct	FT-FTA	Pct	Off-Def-Tot-Avg	PF-FO	Ast	TO	Blk	Stl	Pts	Avg
2018-19	0-0	0-0.0	0-0	.000	0-0	.000	0-0	.000	0-0-0-0.0	0-0	0	0	0	0	0	0.0
ΤΟΤΑΙ	0-0	0-0.0	0-0	000	0-0	000	0-0	000	0-0-0-0 0	0-0	n	0	0	0	0	0.0





Freshman | Guard | 6-5 | 195 lbs | Milwaukee | Whitnall



@raf_tyler @ anolimitherro

2018-19 SEASON/CAREER HIGHS

Points 14, vs. Duke (11/6/18) Season Career 14, vs. Duke (11/6/18) Rebounds

9, vs. Duke (11/6/18) Season Career 9, vs. Duke (11/6/18)

Field Goals

Season 4, vs. Duke (11/6/18) 4, vs. Duke (11/6/18) Career

Field Goals Attempted

11, vs. Duke (11/6/18) Season 11, vs. Duke (11/6/18) Career

3-Point Field Goals

1, vs. Duke (11/6/18) Season 1, vs. Duke (11/6/18) Career 3-Point Field Goals Attempted

6. vs. Duke (11/6/18) Season Career 6, vs. Duke (11/6/18)

Free Throws

5, vs. Duke (11/6/18) Season Career 5, vs. Duke (11/6/18)

Free Throws Attempted

Season 5, vs. Duke (11/6/18) 5, vs. Duke (11/6/18) Career

Assists

Season 5, vs. Duke (11/6/18) 5, vs. Duke (11/6/18) Career

Steals

1, vs. SOUTHERN ILLINOIS (11/9/18) Season Career 1, vs. SOUTHERN ILLINOIS (11/9/18)

Blocked Shots

2, vs. Duke (11/6/18) Season Career 2, vs. Duke (11/6/18)

Minutes Played

Season 33, vs. Duke (11/6/18) Career 33, vs. Duke (11/6/18)

MISCELLANEOUS	2018-19	CAREER
Dunks	0	0
Double-Figure		
Scoring Games	1	1
Double-Figure		
Rebounding Games	0	0
Games With		
Double-Double	0	0
Games Led UK		
in Scoring	0	0
Games Led UK		
in Rebounding	1	1
Games Led UK		
in Assists	1	1
Games Led UK		
in Steals	0	0
Games Led UK		
in Blocks	1	1
Games With		
3+ Assists	1	1
Games With		
3+ Blocks	0	0
Games With		
3+ Steals	0	0
Games With		
3+ 3-Pointers	0	0

• Pronunciation: Hero

• Scored 14 points and nearly had a double-double with a team-high nine rebounds vs. Duke. He also led the squad with five assists and a pair of blocks

- Named to the Naismith Memorial Basketball Hall of Fame's Jerry West Award preseason watch list (best shooting guard)
- Finished the exhibition slate leading the Cats in scoring with 15.0 points per game over the six outings. He also drained a team-high 13 3-pointers
- Drained five 3-pointers and had 17 points against IUP
- Led the Wildcats in scoring during Bahamas trip. Averaged 17.3 points per game while also adding 2.3 rebounds and 1.8 assists
- Scored 15 or more in all four games, including a game-high 22 vs. San Lorenzo
- Shot 57.5 percent from the floor, 44.4 percent from long range and a perfect 100 percent from the charity stripe
- Jordan Brand Classic and Nike Hoop Summit participant
- Averaged 32.9 points, 7.4 rebounds, 3.6 assists and 3.3 steals per game as a First Team All-State selection his senior season.
- Shot better than 50 percent from the floor and 43.5 percent from behind the arc his senior season
- 2,000-point scorer in high school, he scored 40 or more eight times as a senior

Birthday: Jan. 20 Parents: Jen and Chris Major: Undeclared/exploratory studies in agriculture

Off the court he likes to ...

Play video games, eat, hang out with friends, spend time with family and ride roller coasters

Did you know ...

His nickname is "Boy Wonder" and he chose No. 14 because he's been wearing it since his freshman year in high school



Game-By-Game Statistics

				Tota		3-Point	ters	Free th	Free throws		Free throws		Rebou	nds								
Opponent	Date	gs	min	fg-fga	pct	3fg-fga	pct	ft-fta	pct	off	def	tot	avg	pf	а	t/o	blk	stl	pts	avg		
vs Duke	11/6/18	*	33	4-11	.364	1-6	.167	5-5	1.000	0	9	9	9.0	1	5	1	2	0	14	14.0		
SOUTHERN ILLINOIS	11/9/18	*	20	0-6	.000	0-2	.000	0-0	.000	1	2	3	6.0	1	0	1	0	1	0	7.0		
Totals		2	53	4-17	235	1-8	125	5-5	1 000	1	11	12	6.0	2	-5	-2	2	1	14	7.0		

Games played: 2 Minutes/game: 26.5 Points/game: 7.0 FG Pct: 23.5 3FG Pct: 12.5 FT Pct: 100.0

Rebounds/game: 6.0 Assists/game: 2.5 Turnovers/game: 1.0 Assist/turnover ratio: 2.5 Steals/game: 0.5 Blocks/game: 1.0

	Career Statistics															
Year	GP-GS	Min-Avg	FG-FGA	Pct	3FG-FGA	Pct	FT-FTA	Pct	Off-Def-Tot-Avg	PF-FO	Ast	то	Blk	Stl	Pts	Avg
2018-19	2-2	53-26.5	4-17	.235	1-8	.125	5-5	1.000	1-11-12-6.0	2-0	5	2	2	1	14	7.0
ΤΟΤΔΙ	2-2	53-26 5	4-17	235	1-8	125	5-5	1 000	1-11-12-6 0	2-0	5	2	2	1	14	7.0





Freshman | Guard/Forward | 6-4 | 240 lbs | Lexington, Ky. | Lexington Catholic

2018-19	SEASON/CAREER HIGHS
Points	
Season	-
Career	-
Rebounds	
Season	-
Career	-
Field Goals	
Season	-
Career	-
Field Goals	Attempted
Season	-
Career	-
3-Point Field	d Goals
Season	-

- 3-Point Field Goals Attempted
- Season Career **Free Throws** Season Career
- Free Throws Attempted
- Season Career Assists

Career

- Season Career
- Steals Season Career
- **Blocked Shots** Season Career
- **Minutes Played** Season Career
- MISCELLANEOUS 2018-19 CAREER Dunks Double-Figure Scoring Games 0 Double-Figure 0 **Rebounding Games** 0 Games With Double-Double 0 0 Games Led UK in Scoring 0 0 Games Led UK in Rebounding 0 Games Led UK in Assists 0 0 Games Led UK in Steals 0 Games Led UK in Blocks 0 Ω Games With 3+ Assists 0 0 Games With 3+ Blocks 0 Games With 3+ Steals 0 Games With 3+ 3-Pointers 0

@young_payne2321 @ @alexander.payne23



- Will spend his first season as a Wildcat rehabbing his knee after suffering an injury during his senior season in high school
- A highly-productive player out of Lexington Catholic. Scored 1,282 career points, which ranks 14th all-time in program history
- Also collected 934 career rebounds, which ranks fourth all-time in school history
- Three-year starter
- Averaged 19.3 points and 8.7 rebounds a game as a senior

Birthday: March 23 Parents: Kenny and Michelle Major: Undeclared/exploratory studies in agriculture

Off the court he likes to ... Watch movies, shop, fish, hang out with friends and watch football

Did you know ... He chose No. 21 because that's the number his father, associate head coach Kenny Payne, wore in college at

Game-By-Game Statistics

Louisville

	Career Statistics															
Year	GP-GS	Min-Avg	FG-FGA	Pct	3FG-FGA	Pct	FT-FTA	Pct	Off-Def-Tot-Avg	PF-FO	Ast	то	Blk	Stl	Pts	Avg
2018-19	0-0	0-0.0	0-0	.000	0-0	.000	0-0	.000	0-0-0-0.0	0-0	0	0	0	0	0	0.0
TOTAL	0-0	0-0.0	0-0	.000	0-0	.000	0-0	.000	0-0-0-0.0	0-0	0	0	0	0	0	0.0





Graduate Student | Forward | 6-8 | 238 lbs | Minneapolis | Stanford

@2ReidTravis2

© @reid travis 22

2018-19 SEASON/CAREER HIGHS

Points

Season 22, vs. Duke (11/6/18) 33, vs. WASHINGTON (2/22/18) Career

Rebounds

Season 7. vs. Duke (11/6/18) Career 17, vs. Harvard (11/12/16)

Field Goals

Season 6, vs. Duke (11/6/18)

11, 4x, last vs. WASHINGTON (2/22/18) Career

Field Goals Attempted

Season 8, vs. Duke (11/6/18)

19, 2x, last at Long Beach St (12/3/17) Career

3-Point Field Goals

1, vs. Duke (11/6/18) Season Career 3, vs. ARIZONA STATE (1/17/18)

3-Point Field Goals Attempted 1. vs. Duke (11/6/18)

Career

Season

6, vs. ARIZONA STATE (1/17/18) **Free Throws**

Season

9, vs. Duke (11/6/18) 19, at Kansas (12/3/16) Career

Free Throws Attempted

13, vs. Duke (11/6/18) Season

22, at Kansas (12/3/16) Career

Assists

1, 2x, last vs. S. ILLINOIS (11/9/18) Season

4, 2x, last vs. CAL POLY (11/10/17) Career

Steals Season

Career 4, vs. DEPAUL (12/15/15)

Blocked Shots

1, 2x, last vs. S. ILLINOIS (11/9/18) Season Career 3, 2x, last vs. DARTMOUTH (12/12/15)

Minutes Played

Career

Season 30, vs. Duke (11/6/18) 44, vs. GREEN BAY (11/13/15)

MISCELLANEOUS 2018-19 CAREER*

Dunks	0	-
Double-Figure		
Scoring Games	1	70
Double-Figure		
Rebounding Games	0	31
Games With		
Double-Double	0	26
Games Led UK		
in Scoring	0	36
Games Led UK		
in Rebounding	0	49
Games Led UK		
in Assists	0	3
Games Led UK		
in Steals	0	15
Games Led UK		
in Blocks	0	11
Games With		
3+ Assists	0	5
Games With		
3+ Blocks	0	2
Games With		
3+ Steals	0	5
Games With		
3+ 3-Pointers	0	1
*includes Stanford statistics		

• Preseason All-SEC First Team selection by the league's media

• Posted 22 points, seven boards and a block in UK debut against No. 4/3 Duke

• On the Naismith Trophy, Wooden Award and NABC National Player of the Year watch lists

- Named to the Naismith Memorial Basketball Hall of Fame's Karl Malone Award preseason watch list (best power forward)
- Finished the exhibition slate with three straight double-doubles, including a 22-point, 14-rebound effort against IUP. Both totals were game highs
 - Posted a double-double with 12 points and 10 boards against Transylvania. He also added two assists and a steal in 24 minutes
- Graduate transfer who concluded his career at Stanford as a three-time captain and two-time All-Pac-12 First Team member
- NABC All-District First Team, USBWA All-District Team selection as a senior
- One of three Stanford players in program history to have at least 1,400 points and 700 rebounds in fewer than 100 games played
- Ranked third in the Pac-12 in both scoring (19.5 ppg) and rebounding (8.7 rpg)
- Scored in double figures in all but one of his 35 games played as a senior
- Only player in the Pac-12 and one of only five Power 5 conference players to finish the season ranked in the top five of his league in both scoring and rebounding in his junior season
- · Out of high school he was a consensus top-50 player
- Played in the McDonald's All American Game

Birthday: Nov. 25 Parents: Nathaniel and Jacaueline

Graduate Program: Sport Leadership

Off the court he likes to ...

Facetime with family, go to the movies, fish, watch "The Office" or "Seinfeld," and bowl

Did you know ...

He wrote poetry and participated in poetry contests while he was in middle school



Game-By-Game Statistics

				Total		3-Poin	ters	Free thr	ows		Rebou	nds								
Opponent	Date	gs	min	fg-fga	pct	3fg-fga	pct	ft-fta	pct	off	def	tot	avg	pf	а	t/o	blk	stl	pts	avg
vs Duke	11/6/18	*	30	6-8	.750	1-1	1.000	9-13	.692	4	3	7	7.0	2	1	3	1	0	22	22.0
SOUTHERN ILLINOIS	11/9/18	*	14	1-2	.500	0-0	.000	4-6	.667	2	3	5	6.0	2	1	0	1	0	6	14.0
Totals		2	44	7-10	700	1-1	1 000	13-19	684	6	6	12	6.0	4	2	3	2	0	28	14 0

Games played: 2 Minutes/game: 22.0 Points/game: 14.0 FG Pct: 70.0 3FG Pct: 100.0 FT Pct: 68.4

Rebounds/game: 6.0 Assists/game: 1.0 Turnovers/game: 1.5 Assist/turnover ratio: 0.7 Blocks/game: 1.0

	Career Statistics														
Year	GP-GS	Min-Avg	FG-FGA	Pct	3FG-FGA	Pct	FT-FTA	Pct	Off-Def-Tot-Avg	PF-FO	Ast	то	Blk	Stl	Pts Avg
2014-15	28-12	646-23.1	67-137	.489	0-0	.000	39-85	.459	62-94-156-5.6	60-0	12	27	7	24	173 6.2
2015-16	8-8	262-32.8	39-70	.557	0-0	.000	24-50	.480	26-31-57-7.1	19-1	6	17	5	6	102 12.8
2016-17	27-27	813-30.1	176-304	.579	0-1	.000	118-181	.652	93-146-239-8.9	64-1	14	56	5	14	470 17.4
2017-18	35-35	1190-34.0	250-474	.527	18-61	.295	164-243	.675	104-202-306-8.7	91-3	47	72	4	26	682 19.5
2018-19	2-2	43-22.0	7-10	.700	1-1	1.000	13-19	.684	6-6-12-6.0	4-0	2	3	2	0	28 14.0
TOTAL	100-84	2955-29.6	539-995	.542	19-62	.306	358-578	.619	291-479-770-7.7	238-5	81	175	23	70	1441 14.4





Freshman | Forward | 6-10 | 225 lbs | Fort Pierce, Fla. | Wheeler

@E Montgomery



2018-19 SEASON/CAREER HIGHS

Points Season

10, vs. SOUTHERN ILLINOIS (11/9/18) 10, vs. SOUTHERN ILLINOIS (11/9/18) Career

Rebounds

7, vs. SOUTHERN ILLINOIS (11/9/18) Season Career 7, vs. SOUTHERN ILLINOIS (11/9/18)

Field Goals

4, 2x, last vs. S. ILLINOIS (11/9/18) Season Career 4, 2x, last vs. S. ILLINOIS (11/9/18)

Field Goals Attempted

Season 8, vs. SOUTHERN ILLINOIS (11/9/18) 8, vs. SOUTHERN ILLINOIS (11/9/18) Career

3-Point Field Goals

Season Career

3-Point Field Goals Attempted

Season Career

Free Throws

2, vs. SOUTHERN ILLINOIS (11/9/18) Season Career 2, vs. SOUTHERN ILLINOIS (11/9/18)

Free Throws Attempted

3, vs. SOUTHERN ILLINOIS (11/9/18) Season Career 3, vs. SOUTHERN ILLINOIS (11/9/18)

Assists

Season 1, vs. Duke (11/6/18) Career 1, vs. Duke (11/6/18)

Steals Season

Career **Blocked Shots**

2. vs. SOUTHERN ILLINOIS (11/9/18) Season Career 2, vs. SOUTHERN ILLINOIS (11/9/18)

Minutes Played

22, vs. Duke (11/6/18) Season

22, vs. Duke (11/6/18) Career

MISCELLANEOUS	2018-19	CAREER
Dunks	1	1
Double-Figure		
Scoring Games	1	1
Double-Figure		
Rebounding Games	0	0
Games With		
Double-Double	0	0
Games Led UK		
in Scoring	0	0
Games Led UK		
in Rebounding	0	0
Games Led UK		
in Assists	0	0
Games Led UK		
in Steals	0	0
Games Led UK		
in Blocks	0	0
Games With		
3+ Assists	0	0
Games With		
3+ Blocks	0	0
Games With		
3+ Steals	0	0
Games With		
3+ 3-Pointers	0	0

• Strong showing vs. Southern Illinois with 10 points, seven boards and two swats

- Had eight points and six boards in debut vs. No. 4/3 Duke
- Led Kentucky with 14 points on 7-of-10 shooting against Transylvania
- Also had nine rebounds and a blocked shot in 23 minutes of action
- Tallied eight points and had six rebounds in 19 minutes against the Bahamas National Team during UK's exhibition tour this summer
- Missed the final three games with back spasms
- Shot 64.7 percent in three exhibition contests
- Averaged 25.6 points, 13.6 rebounds and 4.3 assists per game as a senior at Wheeler
- Scored 12 points and hauled in five rebounds in the McDonald's All American Game
- Considered a five-star recruit and ranked as high as No. 6 overall by 247 Sports
- Rivals ranked him No. 11 overall, while ESPN listed him at No. 14
- Highest-ranked recruit in the 2018 class
- Scored 12 points and hauled in five rebounds in the McDonald's All American Game

Birthday: Sept. 12 Parents: Efrem and Glenda Major: Undeclared/exploratory studies in agriculture

Off the court he likes to ...

Watch movies, hang out with friends, play video games, spend time with family and go to the beach

Did you know ...

Both of his parents and two older sisters played basketball in college and his favorite movies are "Love and Basketball" and "The Purge"



Game-By-Game Statistics

				Tota	I	3-Point	ers	Free throws		Rebounds										
Opponent	Date	gs	min	fg-fga	pct	3fg-fga	pct	ft-fta	pct	off	def	tot	avg	pf	а	t/o	blk	stl	pts	avg
vs Duke	11/6/18		22	4-6	.667	0-0	.000	0-0	.000	3	3	6	6.0	4	1	3	0	0	8	8.0
SOUTHERN ILLINOIS	11/9/18		17	4-8	.500	0-0	.000	2-3	.667	4	3	7	6.5	1	0	1	2	0	10	9.0
Totals		0	39	8-14	.571	0-0	.000	2-3	.667	7	6	13	6.5	5	1	4	2	0	18	9.0

Games played: 2 Minutes/game: 19.5 Points/game: 9.0 FG Pct: 57.1 FT Pct: 66.7

Rebounds/game: 6.5 Assists/game: 0.5 Turnovers/game: 2.0 Assist/turnover ratio: 0.3 Blocks/game: 1.0

Career Statistics																
Year	GP-GS	Min-Avg	FG-FGA	Pct	3FG-FGA	Pct	FT-FTA	Pct	Off-Def-Tot-Avg	PF-FO	Ast	то	Blk	Stl	Pts	Avg
2018-19	2-0	39-19.5	8-14	.571	0-0	.000	2-3	.667	7-6-13-6.5	5-0	1	4	2	0	18	9.0
TOTAL	2-0	39-19.5	8-14	.571	0-0	.000	2-3	.667	7-6-13-6.5	5-0	1	4	2	0	18	9.0





Sophomore | Forward | 6-8 | 228 lbs | Dallas | Findlay Prep

@PJWashington

@pj_washington

2018-19 SEASON/CAREER HIGHS

Points

Season 8, vs. Duke (11/6/18)

Career 22, vs. MISSISSIPPI STATE (1/23/18)

Rebounds

Season 6, vs. SOUTHERN ILLINOIS (11/9/18)
Career 15, vs. Kansas State (3/22/18)

Field Goals

Season 3, vs. Duke (11/6/18)

Career 8, 2x, last vs. Georgia (3/9/18)

Field Goals Attempted

Season 7, vs. Duke (11/6/18) Career 14, vs. VERMONT (11/12/17)

3-Point Field Goals

Season 1, vs. Duke (11/6/18) Career 1, 6x, last vs. Duke (11/6/18)

3-Point Field Goals Attempted Season 2, vs. Duke (11/6/18)

Season 2, vs. Duke (11/6/18) Career 2, 6x, last vs. Duke (11/6/18)

Free Throws

Season 1, 2x, last vs. S. ILLINOIS (11/9/18) Career 10, vs. MISSISSIPPI STATE (1/23/18)

Free Throws Attempted

Season 2, 2x, last vs. S. ILLINOIS (11/9/18)

Career 20, vs. Kansas State (3/22/18)

Assists

Season 1, vs. SOUTHERN ILLINOIS (11/9/18)
Career 5, vs. VIRGINIA TECH (12/16/17)

Steals

Season

Career 3, 3x, last vs. Kansas State (3/22/18)

Blocked Shots

Season

Career 4, 2x, last vs. Monmouth (12/9/17)

Minutes Played

Season 20, vs. SOUTHERN ILLINOIS (11/9/18) Career 40, vs. Kansas State (3/22/18)

MISCELLANEOUS	2018-19	CAREER
Dunks	1	41
Double-Figure		
Scoring Games	0	23
Double-Figure		
Rebounding Games	0	3
Games With		
Double-Double	0	3
Games Led UK		
in Scoring	0	6
Games Led UK		
in Rebounding	0	7
Games Led UK		
in Assists	0	3
Games Led UK		
in Steals	0	10
Games Led UK		
in Blocks	0	11
Games With		
3+ Assists	0	8
Games With		
3+ Blocks	0	2
Games With		
3+ Steals	0	3
Games With		
3+ 3-Pointers	0	0

• Preseason All-SEC First Team selection by the league's media

• On the Naismith Trophy, Wooden Award and NABC National Player of the Year watch lists

 Named to the Naismith Memorial Basketball Hall of Fame's Karl Malone Award preseason watch list (best power forward)

- Led the team with an average of 15.0 points per game over the six-game exhibition slate. He also logged 7.2 rebounds a game with 10 assists, 10 blocks and seven steals
- Notched 20 points, six rebounds and three swats in final tuneup against IUP
- Started all four games and averaged 14.5 points, 7.5 boards, 2.0 assists, 1.8 steals and 1.3 blocks per game in the Bahamas exhibitions
- Shot 51.4 percent from the floor and 42.9 percent from behind the arc
- Scored in double figures in all four games, including a 20-point, 12-rebound effort vs. Mega Bemax
- Declared for the NBA Draft and went through the Draft process before returning for his sophomore season
- Started 30 of 37 games last season
 - Scored in double figures in 11 of the last 12 games, averaging 12.9 points during that time span
 - Led the team in total rebounds with 211 boards
 - Also led the Wildcats with three double-doubles, including 18 points and a career-high 15 boards in the season finale
 - Finished third on the team in scoring average (10.8) and blocks (31)
 - Scored a career-high 22 points in the win vs. Mississippi State

Birthday: August 23 Parents: Sherry and Paul Sr. Major: Undeclared/exploratory studies in agriculture

Off the courthe likes to ...

Play Fortnite, spend time with friends, talk to loved ones, shop and watch TV

Did you know ...

He befriended UK football star Josh Allen during a service trip to Marshall County this summer



Game-By-Game Statistics

				Total		3-Pointers		Free th	rows	Rebounds										
Opponent	Date	gs	min	fg-fga	pct	3fg-fga	pct	ft-fta	pct	off	def	tot	avg	pf	а	t/o	blk	stl	pts	avg
vs Duke	11/6/18	*	17	3-7	.429	1-2	.500	1-2	.500	1	1	2	2.0	5	0	0	0	0	8	8.0
SOUTHERN ILLINOIS	11/9/18	*	20	1-2	.500	0-0	.000	1-2	.500	2	4	6	4.0	3	1	5	0	0	3	5.5
Totals		2	37	10	111	1 2	500	2.4	500	3	- 5	Q	4.0	Ω	1	- 5	Λ	Λ	11	5.5

Games played: 2 Minutes/game: 18.5 Points/game: 5.5 FG Pct: 44.4 3FG Pct: 50.0 FT Pct: 50.0 Rebounds/game: 4.0 Assists/game: 0.5 Turnovers/game: 2.5 Assist/turnover ratio: 0.2

Career Statistics																
Year	GP-GS	Min-Avg	FG-FGA	Pct	3FG-FGA	Pct	FT-FTA	Pct	Off-Def-Tot-Avg	PF-FO	Ast	TO	Blk	Stl	Pts	Avg
2017-18	37-30	1012-27.4	135-260	.519	5-21	.238	126-208	.696	67-144-211-5.7	100-4	57	71	31	28	401	10.8
2018-19	2-2	37-18.5	4-9	.444	1-2	.500	2-4	.500	3-4-8-4.0	8-1	1	5	0	0	11	5.5
TOTAL	39-32	1049-26.9	139-269	.517	6-23	.261	128-212	.604	70-149-219-5.6	108-5	58	76	31	28	412	10.6



Official Basketball Box Score -- Game Totals -- Final Statistics Duke vs Kentucky 11/6/18 9:30 p.m. at Bankers Life Fieldhouse (Indianapolis)



Duke 118 • 1-0

			Total	Total 3-Ptr Re		Reb	Rebounds								
##	Player		FG-FGA	FG-FGA	FT-FTA	Off	Def	Tot	PF	TP	Α	TO	Blk	StI	Min
01	Zion Williamson	f	11-13	1-1	5-7	3	4	7	3	28	2	1	1	1	23
02	Cam Reddish	f	6-14	3-8	7-7	0	2	2	4	22	3	0	0	4	24
05	R.J. Barrett	f	13-26	3-7	4-8	0	4	4	2	33	6	2	0	0	32
20	Marques Bolden	С	3-4	0-0	1-3	3	1	4	4	7	1	0	1	0	25
03	Tre Jones	g	2-7	1-1	1-2	0	4	4	1	6	7	0	0	1	31
12	Javin DeLaurier		0-0	0-0	0-0	0	3	3	4	0	0	1	1	2	11
14	Jordan Goldwire		0-0	0-0	0-0	0	0	0	0	0	0	0	0	0	6
15	Alex O'Connell		3-6	3-4	0-0	1	2	3	1	9	0	0	0	0	11
30	Antonio Vrankovic		1-1	0-0	2-2	0	0	0	3	4	0	0	0	0	5
41	Jack White		4-8	1-5	0-0	6	5	11	4	9	3	0	0	2	30
50	Justin Robinson		0-0	0-0	0-0	0	0	0	0	0	0	0	0	0	2
	Team					0	0	0							
	Totals		43-79	12-26	20-29	13	25	38	26	118	22	4	3	10	200

FG % 1st Half: 22-40 55.0% 2nd half: 21-39 53.8% Game: 43-79 54.4% Deadball 3FG % 1st Half: 6-12 50.0% 2nd half: 6-14 42.9% Game: 12-26 46.2% Rebounds FT % 1st Half: 9-13 69.2% 2nd half: 11-16 68.8% Game: 20-29 69.0%

Kentucky 84 • 0-1

	9														
			Total	3-Ptr		Rek	ooun	ds							
##	Player		FG-FGA	FG-FGA	FT-FTA	Off	Def	Tot	PF	TP	Α	TO	Blk	Stl	Min
22	Travis, Reid	f	6-8	1-1	9-13	4	3	7	2	22	1	3	1	0	30
25	Washington, PJ	f	3-7	1-2	1-2	1	1	2	5	8	0	0	0	0	17
02	Ashton Hagans	g	1-3	0-1	0-0	0	1	1	4	2	4	3	0	0	20
03	Keldon Johnson	g	8-16	1-3	6-10	1	3	4	3	23	2	0	1	1	30
14	Herro, Tyler	g	4-11	1-6	5-5	0	9	9	1	14	5	1	2	0	33
00	Quade Green		0-4	0-2	1-2	0	1	1	1	1	3	1	0	0	16
04	Nick Richards		0-1	0-0	0-0	0	2	2	3	0	0	3	1	0	13
05	Immanuel Quickley		0-3	0-2	6-6	0	1	1	2	6	1	1	0	0	19
23	Montgomery, EJ		4-6	0-0	0-0	3	3	6	4	8	1	3	0	0	22
	Team					2	2	4							
	Totals		26-59	4-17	28-38	11	26	37	25	84	17	15	5	1	200

Officials: Ron Groover, Doug Shows, Jeff Clark Technical fouls: Duke-None. Kentucky-None.

Attendance: 18907

Score by periods	1st	2nd	Total		In	Off	2nd	Fast	
Duke	59	59	118	Points	Paint	T/O	Chance		Bench
Kentucky	42	42	84	DU UK	60 38	26 8	20 8	26 12	15

Last FG - DU 2nd-00:10, UK 2nd-02:30. Largest lead - DU by 37 2nd-11:45, UK None. DU led for 39:25. UK led for 00:00. Game was tied for 00:35. Score tied - 0 times. Lead changed - 0 times.

Official Basketball Box Score -- Game Totals -- Final Statistics Southern Illinois vs Kentucky 11/9/18 7:00 pm at Rupp Arena - Lexington, KY

Southern Illinois 59 • 0-1

		Total	3-Ptr		Rek	our	ıds							
##	Player	FG-FGA	FG-FGA	FT-FTA	Off	Def	Tot	PF	TP	Α	TO	Blk	Stl	Min
33	Pippen, Kavion c	7-15	0-0	2-3	3	4	7	4	16	3	1	0	2	32
03	Bartley, Marcus	2-4	1-3	0-0	0	1	1	4	5	4	2	0	0	36
10	Cook, Aaron g	7-12	2-3	2-4	0	Ο	0	2	18	2	4	0	2	37
13	Lloyd, Sean g	2-6	0-2	2-3	0	1	1	3	6	1	3	0	1	25
22	Fletcher, Armon g	2-4	2-3	2-2	1	2	3	5	8	0	1	1	1	15
04	McGill, Eric	2-6	0-2	0-0	1	0	1	3	4	2	0	0	1	26
05	Beane, Darius	0-3	0-2	0-0	0	1	1	0	0	0	1	0	0	7
24	Stradnieks, Rudy	0-2	0-1	0-0	1	0	1	1	0	0	1	0	0	5
25	Gooch, Brendon	0-0	0-0	0-0	0	0	0	0	0	0	0	0	0	0+
40	Bol, Thik	1-4	0-0	0-0	0	3	3	2	2	1	0	1	0	17
	Team				1	0	1							
	Totals	23-56	5-16	8-12	7	12	19	24	59	13	13	2	7	200

FG % 1st Half: 12-29 41.4% 2nd half: 11-27 40.7% Game: 23-56 41.1% 3FG % 1st Half: 4-9 44.4% 2nd half: 1-7 14.3% Game: 5-16 31.3% FT % 1st Half: 0-1 0.0% 2nd half: 8-11 72.7% Game: 8-12 66.7%

Deadball Rebounds 0,1

Kentucky 71 • 1-1

			Total	3-Ptr	Rebounds										
##	Player		FG-FGA	FG-FGA	FT-FTA	Off	Def	Tot	PF	TP	Α	TO	Blk	Stl	Min
22	Travis, Reid	:	1-2	0-0	4-6	2	3	5	2	6	1	0	1	0	14
25	Washington, PJ	-	1-2	0-0	1-2	2	4	6	3	3	1	5	0	0	20
03	Johnson, Keldon	9	5-10	0-3	5-7	0	4	4	1	15	2	3	0	1	32
05	Quickley, Immanuel	,	6-10	2-4	1-1	0	4	4	2	15	0	2	0	2	31
14	Herro, Tyler	9	0-6	0-2	0-0	1	2	3	1	0	0	1	0	1	20
00	Green, Quade		4-8	2-5	4-5	0	0	0	0	14	3	2	0	1	26
02	Hagans, Ashton		0-0	0-0	0-0	0	0	0	3	0	3	2	0	0	13
04	Richards, Nick		3-8	0-0	2-3	9	10	19	2	8	1	3	3	0	27
23	Montgomery, EJ		4-8	0-0	2-3	4	3	7	1	10	0	1	2	0	17
	Team					0	0	0							
	Totals		24-54	4-14	19-27	18	30	48	15	71	11	19	6	5	200

FG % 1st Half: 10-24 41.7% 2nd half: 14-30 46.7% Game: 24-54 44.4% 3FG % 1st Half: 1-5 20.0% 2nd half: 3-9 33.3% Game: 4-14 28.6% FT % 1st Half: 10-14 71.4% 2nd half: 9-13 69.2% Game: 19-27 70.4%

Deadball Rebounds 7

Officials: Don Daily, Tony Greene, KB Burdett, Jr. Technical fouls: Southern Illinois-None. Kentucky-None.

Attendance: 20277

Score by periods	1st	2nd	Total
Southern Illinois	28	31	59
Kentucky	31	40	71



2018-19 Kentucky Men's Basketball Kentucky Combined Team Statistics (as of Nov 12, 2018) All games



RECORD:	OVERALL	HOME	AWAY	NEUTRAL
ALL GAMES	1-1	1-0	0-0	0-1
CONFERENCE	0-0	0-0	0-0	0-0
NON-CONFERENCE	1-1	1-0	0-0	0-1

				Tota	al	3-Poi	nt	F-Thr	WC		Rebou	nds									
##	Player	gp-gs	min a	vg fg-fga	fg%	3fg-fga	3fg%	ft-fta	ft%	off	def	tot	avg	pf	dq	а	to	blk	stl	pts	avg
03	Keldon Johnson	2-2	62 31	1.0 13-26	.500	1-6	.167	11-17	.647	1	7	8	4.0	4	0	4	3	1	2	38	19.0
22	Travis, Reid	2-2	44 22	2.0 7-10	.700	1-1	1.000	13-19	.684	6	6	12	6.0	4	0	2	3	2	0	28	14.0
05	Immanuel Quickley	2-1	50 25	5.0 6-13	.462	2-6	.333	7-7	1.000	0	5	5	2.5	4	0	1	3	0	2	21	10.5
23	Montgomery, EJ	2-0	39 19	9.5 8-14	.571	0-0	.000	2-3	.667	7	6	13	6.5	5	0	1	4	2	0	18	9.0
00	Quade Green	2-0	42 21	1.0 4-12	.333	2-7	.286	5-7	.714	0	1	1	0.5	1	0	6	3	0	1	15	7.5
14	Herro, Tyler	2-2	53 26	5.5 4-17	.235	1-8	.125	5-5	1.000	1	11	12	6.0	2	0	5	2	2	1	14	7.0
25	Washington, PJ	2-2	37 18	3.5 4-9	.444	1-2	.500	2-4	.500	3	5	8	4.0	8	1	1	5	0	0	11	5.5
04	Nick Richards	2-0	40 20).0 3-9	.333	0-0	.000	2-3	.667	9	12	21	10.5	5	0	1	6	4	0	8	4.0
02	Ashton Hagans	2-1	33 16	5.5 1-3	.333	0-1	.000	0-0	.000	0	1	1	0.5	7	0	7	5	0	0	2	1.0
	Team									2	2	4									
	Total	2	400	50-113	.442	8-31	.258	47-65	.723	29	56	85	42.5	40	1	28	34	11	6	155	77.5
	Opponents	2	400	66-135	.489	17-42	.405	28-41	.683	20	37	57	28.5	50	-	35	17	5	17	177	88.5

TEAM STATISTICS	UK	OPP
SCORING	155	177
Points per game	77.5	88.5
Scoring margin	-11.0	-
FIELD GOALS-ATT	50-113	66-135
Field goal pct	.442	.489
3 POINT FG-ATT	8-31	17-42
3-point FG pct	.258	.405
3-pt FG made per game	4.0	8.5
FREE THROWS-ATT	47-65	28-41
Free throw pct	.723	.683
F-Throws made per game	23.5	14.0
REBOUNDS	85	57
Rebounds per game	42.5	28.5
Rebounding margin	+14.0	-
ASSISTS	28	35
Assists per game	14.0	17.5
TURNOVERS	34	17
Turnovers per game	17.0	8.5
Turnover margin	-8.5	-
Assist/turnover ratio	0.8	2.1
STEALS	6	17
Steals per game	3.0	8.5
BLOCKS	11	5
Blocks per game	5.5	2.5
ATTENDANČE	20277	18907
Home games-Avg/Game	1-20277	0-0
Neutral site-Avg/Game	-	1-18907
·		

Score by Periods	1st	2nd	Totals
Kentucky	73	82	155
Opponents	87	90	177

_	Date	Opponent		Score	Att.
1	11/6/18	vs Duke	L	84-118	18907
	11/9/18	SOUTHERN ILLINOIS	W	71-59	20277

 $^{^{\}star}$ = Conference game 1 = State Farm Champions Classic | Bankers Life Fieldhouse (Indianapolis)



2018-19 Kentucky Men's Basketball Kentucky Category Leaders (as of Nov 12, 2018) All games



Points	G	Pts	Pts/G	Scoring Average	G	Pts	Avg/G
Keldon Johnson	2	38	19.0	Keldon Johnson	2	38	19.0
Travis, Reid	2	28	14.0	Travis, Reid	2	28	14.0
Immanuel Quickley	2	21	10.5	Immanuel Quickley	2	21	10.5
Montgomery, EJ	2	18	9.0	Montgomery, EJ	2	18	9.0
Quade Green	2	15	7.5	Quade Green	2	15	7.5
Herro, Tyler	2	14	7.0	Herro, Tyler	2	14	7.0
Washington, PJ	2	11	5.5	Washington, PJ	2	11	5.5
Nick Richards	2	8	4.0	Nick Richards	2	8	4.0
Ashton Hagans	2	2	1.0	Ashton Hagans	2	2	1.0
FC Dereamters	FC	A ++	Det	Field Coal Attornata	0	A ++	A++/C
FG Percentage	FG 7	Att	<u>Pct</u>	Field Goal Attempts	G	Att	Att/G
Travis, Reid	7	10	.700	Keldon Johnson	2	26	13.0
Montgomery, EJ	8	14	.571	Herro, Tyler	2	17	8.5
Keldon Johnson	13	26	.500	Montgomery, EJ	2	14	7.0
Immanuel Quickley	6	13	.462	Immanuel Quickley	2	13	6.5
Washington, PJ	4	9	.444	Quade Green	2	12	6.0
Nick Richards	3	9	.333				
Quade Green	4	12	.333	Field Goals Made	G	Made	Made/G
Ashton Hagans	1	3	.333	Keldon Johnson	2	13	6.5
Herro, Tyler	4	17	.235	Montgomery, EJ	2	8	4.0
				Travis, Reid	2	7	3.5
				Immanuel Quickley	2	6	3.0
				Quade Green	2	4	2.0
				Herro, Tyler	2	4	2.0
				Washington, PJ	2	4	2.0
3-Point Percentage	3FG	Att	Pct	3-Point FG Attempts	G	Att	Att/G
Travis, Reid	1	1	1.000	Herro, Tyler	2	8	4.0
Washington, PJ	1	2	.500	Quade Green	2	7	3.5
Immanuel Quickley	2	6	.333	Immanuel Quickley	2	6	3.0
Quade Green	2	7	.286	Keldon Johnson	2	6	3.0
Keldon Johnson	1	6	.167	Washington, PJ	2	2	1.0
Herro, Tyler	1	8	.125				
Ashton Hagans	0	1	.000	3-Point FG Made	G	Made	Made/G
•				Immanuel Quickley	2	2	1.0
				Quade Green	2	2	1.0
				Washington, PJ	2	1	0.5
				Herro, Tyler	2	1	0.5
				Travis, Reid	2	1	0.5
				Keldon Johnson	2	1	0.5
Free Throw Percent	FG	Att	Pct	From Throw Attempts	G	Λ++	A++/C
Immanuel Quickley		A((1.000	Free Throw Attempts Travis, Reid	2	Att 19	Att/G 9.5
•				Keldon Johnson		19 17	
Herro, Tyler	5	5	1.000		2		8.5
Quade Green	5	7	.714	Quade Green	2	7	3.5
Travis, Reid	13	19	.684	Immanuel Quickley	2	7	3.5
Montgomery, EJ	2	3	.667	Herro, Tyler	2	5	2.5
Nick Richards	2	3	.667	Face Theory A. J.	0	NA- 1	M- 1 /0
Keldon Johnson	11	17	.647	Free Throws Made	G	Made	Made/G
Washington, PJ	2	4	.500	Travis, Reid	2	13	6.5
				Keldon Johnson	2	11	5.5
				Immanuel Quickley	2	7	3.5
				Herro, Tyler	2	5	2.5
				Quade Green	2	5	2.5



2018-19 Kentucky Men's Basketball Kentucky Category Leaders (as of Nov 12, 2018) All games



Rebounds	G	Reb	Reb/G	Assists	G	No.	Ast/G
Nick Richards	2	21	10.5	Ashton Hagans	2	7	3.5
Montgomery, EJ	2	13	6.5	Quade Green	2	6	3.0
Herro, Tyler	2	12	6.0	Herro, Tyler	2	5	2.5
Travis, Reid	2	12	6.0	Keldon Johnson	2	4	2.0
Washington, PJ	2	8	4.0	Travis, Reid	2	2	1.0
Keldon Johnson	2	8	4.0				
				Steals	G	No.	StI/G
Rebound Average	G	Reb	Avg/G	Immanuel Quickley	2	2	1.0
Nick Richards	2	21	10.5	Keldon Johnson	2	2	1.0
Montgomery, EJ	2	13	6.5	Quade Green	2	1	0.5
Travis, Reid	2	12	6.0	Herro, Tyler	2	1	0.5
Herro, Tyler	2	12	6.0	•			
Washington, PJ	2	8	4.0				
Keldon Johnson	2	8	4.0				
Offensive Rebounds	G	No.	Avg/G	Blocked Shots	G	No.	Blk/G
Nick Richards	2	9	4.5	Nick Richards	2	4	2.0
Montgomery, EJ	2	7	3.5	Montgomery, EJ	2	2	1.0
Travis, Reid	2	6	3.0	Herro, Tyler	2	2	1.0
Washington, PJ	2	3	1.5	Travis, Reid	2	2	1.0
Herro, Tyler	2	1	0.5	Keldon Johnson	2	1	0.5
Keldon Johnson	2	1	0.5				
				Minutes	G	No.	Min/G
Defensive Rebounds	G	No.	Avg/G	Keldon Johnson	2	62	31.0
Nick Richards	2	12	6.0	Herro, Tyler	2	53	26.5
Herro, Tyler	2	11	5.5	Immanuel Quickley	2	50	25.0
Keldon Johnson	2	7	3.5	Travis, Reid	2	44	22.0
Montgomery, EJ	2	6	3.0	Quade Green	2	42	21.0
Travis, Reid	2	6	3.0				
Fouls	G	No.	Per/G	Turnovers	G	No.	TO/G
Washington, PJ	2	8	4.0	Nick Richards	2	6	3.0
Ashton Hagans	2	7	3.5	Washington, PJ	2	5	2.5
Nick Richards	2	5	2.5	Ashton Hagans	2	5	2.5
Montgomery, EJ	2	5	2.5	Montgomery, EJ	2	4	2.0
Travis, Reid	2	4	2.0	Quade Green	2	3	1.5
Immanuel Quickley	2	4	2.0	Immanuel Quickley	2	3	1.5
•		-		3			
Keldon Johnson	2	4	2.0	Travis, Reid	2	3	1.5
Keldon Johnson	2	4	2.0	Travis, Reid Keldon Johnson	2 2	3 3	1.5 1.5
Keldon Johnson Foulouts	2 G	4 No.	2.0	Travis, Reid Keldon Johnson	2	3	1.5



2018-19 Kentucky Men's Basketball Kentucky Overall/Conference Statistics (as of Nov 12, 2018) All games



				Ov	erall Stat	tistics				Conference Statistics										
SUMMARY	gp-gs	min/a	fg%	3fg%	ft%	r/g	a/q	stl b	k pts/d	ď	gp-gs n	nin/a	fg%	3fg%	ft%	r/q	a/q	stl	blk	pts/g
Keldon Johnson	2-2	31.0	.500	.167	.647	4.0	2.0		1 19.0		31- 3-									1
Travis, Reid	2-2	22.0	.700	1.000	.684	6.0	1.0	0	2 14.0	0										
Immanuel Quickley	2-1	25.0	.462	.333	1.000	2.5	0.5	2	0 10.5											
Montgomery, EJ	2-0	19.5	.571	.000	.667	6.5	0.5	0	2 9.0	0										
Quade Green	2-0	21.0	.333	.286	.714	0.5	3.0	1	0 7.5											
Herro, Tyler	2-2	26.5	.235	.125	1.000	6.0	2.5	1	2 7.0	0										
Washington, PJ	2-2	18.5	.444	.500	.500	4.0	0.5	0	0 5.5	5										
Nick Richards	2-0	20.0	.333	.000	.667	10.5	0.5	0	4 4.0	0										
Ashton Hagans	2-1	16.5	.333	.000	.000	0.5	3.5	0	0 1.0	0										
Totals	2		.442	.258	.723	42.5	14.0	6 1	1 77.5	5	0		.000	.000	.000	0.0	0.0	0	0	0.0
Opponent	2		.489	.405	.683	28.5	17.5	17	5 88.5	5	0		.000	.000	.000	0.0	0.0	0	0	0.0
				Ov	erall Stat	istics				7				Confe	rence S	Statistics				
SCORING	fg-fga	a f	g% 3	Bfg-fga	3fg%	ft-fta	ft%	pts	pts/g	g	fg-fga	fg	% 3	8fg-fga	3fg%	ft-fta	n ft	%	pts	pts/g
Keldon Johnson	13-26		500	1-6	.167	11-17	.647	38											•	
Travis, Reid	7-10	.7	00	1-1	1.000	13-19	.684	28	14.0	0										
Immanuel Quickley	6-13	.4	62	2-6	.333	7-7	1.000	21	10.5	5										
Montgomery, EJ	8-14	.5	571	0-0	.000	2-3	.667	18	9.0	0										
Quade Green	4-12	.3	333	2-7	.286	5-7	.714	15	7.5	5										
Herro, Tyler	4-17	.2	235	1-8	.125	5-5	1.000	14	7.0	0										
Washington, PJ	4-9	.4	144	1-2	.500	2-4	.500	11	5.5	5										
Nick Richards	3-9	.3	33	0-0	.000	2-3	.667	8	4.0	0										
Ashton Hagans	1-3	.3	33	0-1	.000	0-0	.000	2		00										
Totals	50-11	3 .4	142	8-31	.258	47-65	.723	155	77.	5	0-0	.0	00	0-0	.000	0-0	.00	0	0	0.0
Opponent	66-13	5 .4	189	17-42	.405	28-41	.683	177	88.5	5	0-0	.00	00	0-0	.000	0-0	.00	0	0	0.0
				Ov	erall Stat	tistics				1				Confe	rence S	Statistics				
TOTALS	o-reb	d-reb	tota	l pf	f fo	a	to	a/to	hi pts	S	o-reb	d-reb	total	pf	fo	a	to		a/to	hi pts
Keldon Johnson	1	7	8	3 4	0	4	3	1.3	23	3										
Travis, Reid	6	6	12	2 4	0	2	3	0.7	22	2										
Immanuel Quickley	0	5	5	5 4	0	1	3	0.3	15	5										
Montgomery, EJ	7	6	13	3 5	0	1	4	0.3	10	0										
Quade Green	0	1	1	1	0	6	3	2.0	14	4										
Herro, Tyler	1	11	12	2 2	2 0	5	2	2.5		4										
Washington, PJ	3		8			1	5	0.2		8										
Nick Richards	9	12	21	5	0	1	6	0.2	8	8										
Ashton Hagans	0		1			7	5	1.4		2										
Totals	29		85			28	34	0.8			0	0	0			0	0		0.0	0
Opponent	20	37	57	50	-	35	17	2.1	118	8	0	0	0	0	-	0	0		0.0	0



2018-19 Kentucky Men's Basketball Kentucky Team Game-by-Game (as of Nov 12, 2018) All games



TEAM STATISTICS

				Tota	I	3-Point	ters	Free th	rows		Rebou	nds								
Opponent	Date	Score		fg-fga	pct	3fg-fga	pct	ft-fta	pct	off	def	tot	avg	pf	а	t/o	blk	stl	pts	avg
vs Duke	11/6/18	84-118	L	26-59	.441	4-17	.235	28-38	.737	11	26	37	37.0	25	17	15	5	1	84	84.0
SOUTHERN ILLINOIS	11/9/18	71-59	W	24-54	.444	4-14	.286	19-27	.704	18	30	48	42.5	15	11	19	6	5	71	77.5
Kentucky		155		50-113	.442	8-31	.258	47-65	.723	29	56	85	42.5	40	28	34	11	6	155	77.5
Opponents		177		66-135	.489	17-42	.405	28-41	.683	20	37	57	28.5	50	35	17	5	17	177	88.5

Games played: 2 Points/game: 77.5 FG Pct: 44.2 3FG Pct: 25.8 FT Pct: 72.3 Rebounds/game: 42.5 Assists/game: 14.0 Turnovers/game: 17.0 Assist/turnover ratio: 0.8 Steals/game: 3.0

Blocks/game: 5.5



2018-19 Kentucky Men's Basketball Kentucky Opponent Game-by-Game (as of Nov 12, 2018) All games



OPPONENT STATISTICS

				Total		3-Point	ters	Free th	rows		Rebou	nds								
Opponent	Date	Score		fg-fga	pct	3fg-fga	pct	ft-fta	pct	off	def	tot	avg	pf	а	t/o	blk	stl	pts	avg
vs Duke	11/6/18	84-118	L	43-79	.544	12-26	.462	20-29	.690	13	25	38	38.0	26	22	4	3	10	118	118.0
SOUTHERN ILLINOIS	11/9/18	71-59	W	23-56	.411	5-16	.313	8-12	.667	7	12	19	28.5	24	13	13	2	7	59	88.5
Opponents		177		66-135	.489	17-42	.405	28-41	.683	20	37	57	28.5	50	35	17	5	17	177	88.5
Kentucky		155		50-113	.442	8-31	.258	47-65	.723	29	56	85	42.5	40	28	34	11	6	155	77.5

Games played: 2 Points/game: 88.5 FG Pct: 48.9 3FG Pct: 40.5 FT Pct: 68.3 Rebounds/game: 28.5 Assists/game: 17.5 Turnovers/game: 8.5 Assist/turnover ratio: 2.1 Steals/game: 8.5 Blocks/game: 2.5



2018-19 Kentucky Men's Basketball Kentucky Team High/Low Analysis (as of Nov 12, 2018) All games



Kentucky - TEAM GAME HIGHS

POINTS	84		vs Duke (11/6/18)
	71		SOUTHERN ILLINOIS (11/9/18)
FIELD GOALS MADE	26		vs Duke (11/6/18)
	24		SOUTHERN ILLINOIS (11/9/18)
FIELD GOAL ATTEMPTS	59		vs Duke (11/6/18)
	54		SOUTHERN ILLINOIS (11/9/18)
FIELD GOAL PERCENTAGE	.444	(24-54)	SOUTHERN ILLINOIS (11/9/18)
	.441	(26-59)	vs Duke (11/6/18)
3 PT FIELD GOALS MADE	4		SOUTHERN ILLINOIS (11/9/18)
	4		vs Duke (11/6/18)
3 PT FG ATTEMPTS	17		vs Duke (11/6/18)
	14		SOUTHERN ILLINOIS (11/9/18)
3 PT FG PERCENTAGE	.286	(4-14)	SOUTHERN ILLINOIS (11/9/18)
	.235	(4-17)	vs Duke (11/6/18)
FREE THROWS MADE	28		vs Duke (11/6/18)
	19		SOUTHERN ILLINOIS (11/9/18)
FREE THROW ATTEMPTS	38		vs Duke (11/6/18)
	27		SOUTHERN ILLINOIS (11/9/18)
FREE THROW PERCENTAGE	.737	(28-38)	vs Duke (11/6/18)
	.704	(19-27)	SOUTHERN ILLINOIS (11/9/18)
REBOUNDS	48		SOUTHERN ILLINOIS (11/9/18)
	37		vs Duke (11/6/18)
ASSISTS	17		vs Duke (11/6/18)
	11		SOUTHERN ILLINOIS (11/9/18)
STEALS	5		SOUTHERN ILLINOIS (11/9/18)
	1		vs Duke (11/6/18)
BLOCKED SHOTS	6		SOUTHERN ILLINOIS (11/9/18)
	5		vs Duke (11/6/18)
TURNOVERS	19		SOUTHERN ILLINOIS (11/9/18)
	15		vs Duke (11/6/18)
FOULS	25		vs Duke (11/6/18)
	15		SOUTHERN ILLINOIS (11/9/18)



2018-19 Kentucky Men's Basketball Kentucky High/Low Analysis (as of Nov 12, 2018) All games



Opponent - GAME HIGHS

POINTS	118		vs Duke (11/6/18)
	59		SOUTHERN ILLINOIS (11/9/18)
FIELD GOALS MADE	43		vs Duke (11/6/18)
	23		SOUTHERN ILLINOIS (11/9/18)
FIELD GOAL ATTEMPTS	79		vs Duke (11/6/18)
	56		SOUTHERN ILLINOIS (11/9/18)
FIELD GOAL PERCENTAGE	.544	(43-79)	vs Duke (11/6/18)
	.411	(23-56)	SOUTHERN ILLINOIS (11/9/18)
3 PT FIELD GOALS MADE	12		vs Duke (11/6/18)
	5		SOUTHERN ILLINOIS (11/9/18)
3 PT FG ATTEMPTS	26		vs Duke (11/6/18)
	16		SOUTHERN ILLINOIS (11/9/18)
3 PT FG PERCENTAGE	.462	(12-26)	vs Duke (11/6/18)
	.313	(5-16)	SOUTHERN ILLINOIS (11/9/18)
FREE THROWS MADE	20		vs Duke (11/6/18)
	8		SOUTHERN ILLINOIS (11/9/18)
FREE THROW ATTEMPTS	29		vs Duke (11/6/18)
	12		SOUTHERN ILLINOIS (11/9/18)
FREE THROW PERCENTAGE	.690	(20-29)	vs Duke (11/6/18)
	.667	(8-12)	SOUTHERN ILLINOIS (11/9/18)
REBOUNDS	38		vs Duke (11/6/18)
	19		SOUTHERN ILLINOIS (11/9/18)
ASSISTS	22		vs Duke (11/6/18)
	13		SOUTHERN ILLINOIS (11/9/18)
STEALS	10		vs Duke (11/6/18)
	7		SOUTHERN ILLINOIS (11/9/18)
BLOCKED SHOTS	3		vs Duke (11/6/18)
	2		SOUTHERN ILLINOIS (11/9/18)
TURNOVERS	13		SOUTHERN ILLINOIS (11/9/18)
	4		vs Duke (11/6/18)
FOULS	26		vs Duke (11/6/18)
	24		SOUTHERN ILLINOIS (11/9/18)



2018-19 Kentucky Men's Basketball Kentucky High/Low Analysis (as of Nov 12, 2018) All games



Kentucky - GAME LOWS

POINTS	71		SOUTHERN ILLINOIS (11/9/18)
	84		vs Duke (11/6/18)
FIELD GOALS MADE	24		SOUTHERN ILLINOIS (11/9/18)
	26		vs Duke (11/6/18)
FIELD GOAL ATTEMPTS	54		SOUTHERN ILLINOIS (11/9/18)
	59		vs Duke (11/6/18)
FIELD GOAL PERCENTAGE	.441	(26-59)	vs Duke (11/6/18)
	.444	(24-54)	SOUTHERN ILLINOIS (11/9/18)
3 PT FIELD GOALS MADE	4		vs Duke (11/6/18)
	4		SOUTHERN ILLINOIS (11/9/18)
3 PT FG ATTEMPTS	14		SOUTHERN ILLINOIS (11/9/18)
	17		vs Duke (11/6/18)
3 PT FG PERCENTAGE	.235	(4-17)	vs Duke (11/6/18)
	.286	(4-14)	SOUTHERN ILLINOIS (11/9/18)
FREE THROWS MADE	19		SOUTHERN ILLINOIS (11/9/18)
	28		vs Duke (11/6/18)
FREE THROW ATTEMPTS	27		SOUTHERN ILLINOIS (11/9/18)
	38		vs Duke (11/6/18)
FREE THROW PERCENTAGE	.704	(19-27)	SOUTHERN ILLINOIS (11/9/18)
	.737	(28-38)	vs Duke (11/6/18)
REBOUNDS	37		vs Duke (11/6/18)
	48		SOUTHERN ILLINOIS (11/9/18)
ASSISTS	11		SOUTHERN ILLINOIS (11/9/18)
	17		vs Duke (11/6/18)
STEALS	1		vs Duke (11/6/18)
	5		SOUTHERN ILLINOIS (11/9/18)
BLOCKED SHOTS	5		vs Duke (11/6/18)
	6		SOUTHERN ILLINOIS (11/9/18)
TURNOVERS	15		vs Duke (11/6/18)
	19		SOUTHERN ILLINOIS (11/9/18)
FOULS	15		SOUTHERN ILLINOIS (11/9/18)
	25		vs Duke (11/6/18)



2018-19 Kentucky Men's Basketball Kentucky High/Low Analysis (as of Nov 12, 2018) All games



Opponent - GAME LOWS

POINTS	59		SOUTHERN ILLINOIS (11/9/18)
	118		vs Duke (11/6/18)
FIELD GOALS MADE	23		SOUTHERN ILLINOIS (11/9/18)
	43		vs Duke (11/6/18)
FIELD GOAL ATTEMPTS	56		SOUTHERN ILLINOIS (11/9/18)
	79		vs Duke (11/6/18)
FIELD GOAL PERCENTAGE	.411	(23-56)	SOUTHERN ILLINOIS (11/9/18)
	.544	(43-79)	vs Duke (11/6/18)
3 PT FIELD GOALS MADE	5		SOUTHERN ILLINOIS (11/9/18)
	12		vs Duke (11/6/18)
3 PT FG ATTEMPTS	16		SOUTHERN ILLINOIS (11/9/18)
	26		vs Duke (11/6/18)
3 PT FG PERCENTAGE	.313	(5-16)	SOUTHERN ILLINOIS (11/9/18)
	.462	(12-26)	vs Duke (11/6/18)
FREE THROWS MADE	8		SOUTHERN ILLINOIS (11/9/18)
	20		vs Duke (11/6/18)
FREE THROW ATTEMPTS	12		SOUTHERN ILLINOIS (11/9/18)
	29		vs Duke (11/6/18)
FREE THROW PERCENTAGE	.667	(8-12)	SOUTHERN ILLINOIS (11/9/18)
	.690	(20-29)	vs Duke (11/6/18)
REBOUNDS	19		SOUTHERN ILLINOIS (11/9/18)
	38		vs Duke (11/6/18)
ASSISTS	13		SOUTHERN ILLINOIS (11/9/18)
	22		vs Duke (11/6/18)
STEALS	7		SOUTHERN ILLINOIS (11/9/18)
	10		vs Duke (11/6/18)
BLOCKED SHOTS	2		SOUTHERN ILLINOIS (11/9/18)
	3		vs Duke (11/6/18)
TURNOVERS	4		vs Duke (11/6/18)
	13		SOUTHERN ILLINOIS (11/9/18)
FOULS	24		SOUTHERN ILLINOIS (11/9/18)
	26		vs Duke (11/6/18)



2018-19 Kentucky Men's Basketball Kentucky Player High/Low Analysis (as of Nov 12, 2018) All games



Kentucky - INDIVIDUAL GAME HIGHS

1	Points	23		Keldon Johnson vs Duke (11/6/18)
15		22		
15		15		
Field Goals Made		15		
Field Goals Made		14		
Field Goal Att.		14		
Field Coal Alt.	Field Goals Made	8		Keldon Johnson vs Duke (11/6/18)
Field Coal Alt.		6		
Herro Tyler vs Duke (11/6/18) Fo Pet (min 5 made) 750 (6-8) Travis, Reid vs Duke (11/6/18) (6-8) Travis, Reid vs Duke (11/6/18) (71/718) (6-8) (6-8) Travis, Reid vs Duke (11/6/18) (71/7		6		Travis, Reid vs Duke (11/6/18)
FG Pct (min 5 made)	Field Goal Att.	16		Keldon Johnson vs Duke (11/6/18)
3-Point FG Made		11		Herro, Tyler vs Duke (11/6/18)
3-Point FG Made 2 Green, Quade vs Southern Illinois (11/9718)	FG Pct (min 5 made)	.750	(6-8)	Travis, Reid vs Duke (11/6/18)
2		.600	(6-10)	Quickley, Immanuel vs Southern Illinois (11/9/18)
3-Point FG Att. 5 Green, Quade vs Southern Illinois (11/9/18) 3-PI FG Pct (min 2 made) 500 (2-4) Ouickley, Immanuel vs Southern Illinois (11/9/18) 400 (2-5) Green, Quade vs Southern Illinois (11/9/18) 400 (2-5) Green, Quade vs Southern Illinois (11/9/18) 400 (2-5) Green, Quade vs Southern Illinois (11/9/18) 400 (2-6) Green, Quade vs Southern Illinois (11/9/18) 400 (2-6) Immanuel Quickley vs Duke (11/6/18) 400 (3-6) Immanuel Quickley vs Duke (11/6/18) 41 (4-4) Immanuel Quickley vs Duke (11/6/18) 42 (4-4) Immanuel Quickley vs Duke (11/6/18) 43 (4-4) Ashton Hagans vs Duke (11/6/18) 44 (4-4) Ashton Hagans vs Duke (11/6/18) 45 (4-4) Ashton Hagans vs Duke (11/6/18) 46 (4-4) Ashton Hagans vs Duke (11/6/18) 47 (4-4) Ashton Hagans vs Duke (11/6/18) 48 (4-4) Ashton Hagans vs Duke (11/6/18) 49 (4-4) Ashton Hagans vs Duke (11/6/18) 40 (4-4) Ashton Hagans vs Duke (11/6/18) 41 (4-4) Ashton Hagans vs Duke (11/6/18) 42 (4-4) Ashton Hagans vs Duke (11/6/18) 43 (4-4) Ashton Hagans vs Duke (11/6/18) 44 (4-4) Ashton Hagans vs Duke (11/6/18) 45 (4-4) Ashton Hagans vs Duke (11/6/18) 46 (4-4) Ashton Hagans vs Duke (11/6/18) 47 (4-4) Ashton Hagans vs Duke (11/6/18) 48 (4-4) Ashton Hagans vs Duke (11/6/18) 49 (4-4) Ashton Hagans vs Duke (11/6/18) 40 (4-4) Ashton Hagans vs Duke (11/6/18) 41 (4-4) Ashton Hagans vs Duke (11/6/18) 42 (4-4) Ashton Hagans vs Duke (11/6/18) 43 (4-4) Ashton Hagans vs Duke (11/6/18) 44 (4-4) Ashton Hagans vs Duke (11/6/18) 45 (4-4) Ashton Hagans vs Duke (11/6/18) 46 (4-4) Ashton Hagans vs Duke (11/6/18) 47 (4-4) Ashton Hagans vs Duke (11/6/18) 48 (4-4) Ashton Hagans vs Duke (11/6/18) 49 (4-4) Ashton Hagans vs Duke (11/6/18) 40 (4-4) Ashton Hagans vs Duke (11/6/18) 41 (4-4) Ashton Hagans vs Duke	3-Point FG Made	2		Green, Quade vs Southern Illinois (11/9/18)
Sereen, Quade vs Southern Illinois (11/9/18)		2		Quickley, Immanuel vs Southern Illinois (11/9/18)
3-Pt FG Pct (min 2 made)	3-Point FG Att.	6		Herro, Tyler vs Duke (11/6/18)
Free Throws Made		5		Green, Quade vs Southern Illinois (11/9/18)
Free Throws Made	3-Pt FG Pct (min 2 made)	.500	(2-4)	
Free Throws Made 9 Travis, Reid vs Duke (11/6/18) 6 Keldon Johnson vs Duke (11/6/18) Free Throw Att. 13 Travis, Reid vs Duke (11/6/18) FTP Ct (min 3 made) 1.000 (6-6) Immanuel Culckley vs Duke (11/6/18) FTP Ct (min 3 made) 1.000 (6-5) Herro, Tyler vs Duke (11/6/18) Rebounds 19 Richards, Nick vs Southern Illinois (11/9/18) Assists 5 Herro, Tyler vs Duke (11/6/18) Assists 5 Herro, Tyler vs Duke (11/6/18) Steals 2 Quickley, Immanuel vs Southern Illinois (11/9/18) Steals 2 Quickley, Immanuel vs Southern Illinois (11/9/18) 1 Herro, Tyler vs Southern Illinois (11/9/18) 2 Quickley, Immanuel vs Southern Illinois (11/9/18) 3 Richards, Nick vs Southern Illinois (11/9/18) 4 Ashton Hagans vs Duke (11/6/18) Blocked Shots 3 Richards, Nick vs Southern Illinois (11/9/18) 4 Montgomery, EJ vs Southern Illinois (11/9/18) 5 Washington, PJ vs Southern Illinois (11/9/18) 6 Washington, PJ vs Duke (11/6/18)		.400	(2-5)	
Free Throw Alt.	Free Throws Made	9		
Free Throw Att.		6		
TP Ct (min 3 made)		6		
TP Ct (min 3 made)	Free Throw Att.	13		Travis, Reid vs Duke (11/6/18)
1.000 (5-5) Herro, Tyler vs Duke (11/6/18)		10		
1.000 (5-5) Herro, Tyler vs Duke (11/6/18)	FT Pct (min 3 made)	1.000	(6-6)	·
Rebounds 19 Richards, Nick vs Southern Illinois (11/9/18) Assists 5 Herro, Tyler vs Duke (11/6/18) Ashton Hagans vs Duke (11/6/18) Steals 2 Quickley, Immanuel vs Southern Illinois (11/9/18) Learn Steals 2 Quickley, Immanuel vs Southern Illinois (11/9/18) Learn Steal Steals 2 Quickley, Immanuel vs Southern Illinois (11/9/18) Learn Steal Steals 1 Johnson, Keldon vs Southern Illinois (11/9/18) Learn Steal Steals 1 Green, Quade vs Southern Illinois (11/9/18) Learn Steal Steals 3 Richards, Nick vs Southern Illinois (11/9/18) Blocked Shots 3 Richards, Nick vs Southern Illinois (11/9/18) Learn Steal Steals 3 Richards, Nick vs Southern Illinois (11/9/18) Learn Steal Steals 3 Richards, Nick vs Southern Illinois (11/9/18) Learn Steal Steals 3 Richards, Nick vs Southern Illinois (11/9/18) Learn Steal Steals 3 Richards, Nick vs Southern Illinois (11/9/18) Learn Steals Steals 3 Richards, Nick vs Southern Illinois (11/9/18) Learn Steals	,	1.000		-
Assists 5	Rebounds	19	,	·
Assists 5 Herro, Tyler vs Duke (11/6/18) Steals 2 Ouickley, Immanuel vs Southern Illinois (11/9/18) 1 Johnson, Keldon vs Southern Illinois (11/9/18) 1 Herro, Tyler vs Southern Illinois (11/9/18) 1 Green, Quade vs Southern Illinois (11/9/18) 1 Keldon Johnson vs Duke (11/6/18) Blocked Shots 3 Richards, Nick vs Southern Illinois (11/9/18) 2 Montgomery, EJ vs Southern Illinois (11/9/18) 3 Herro, Tyler vs Duke (11/6/18) 4 Herro, Tyler vs Duke (11/6/18) 3 Johnson, Keldon vs Southern Illinois (11/9/18) 4 Montgomery, EJ vs Duke (11/6/18) 5 Washington, PJ vs Duke (11/6/18) 6 Ashton Hagans vs Duke (11/6/18) 7 Ashton Hagans vs Duke (11/6/18) 8 Washington, PJ vs Duke (11/6/18) 9 Washington, PJ vs Duke (11/6/18) 10 Ashton Hagans vs Duke (11/6/18) 10		9		
Steals	Assists	5		·
Steals 2 Quickley, Immanuel vs Southern Illinois (11/9/18) 1 Johnson, Keldon vs Southern Illinois (11/9/18) 1 Herro, Tyler vs Southern Illinois (11/9/18) 1 Green, Quade vs Southern Illinois (11/9/18) 1 Keldon Johnson vs Duke (11/6/18) Blocked Shots 3 Richards, Nick vs Southern Illinois (11/9/18) 2 Montgomery, EJ vs Southern Illinois (11/9/18) 2 Herro, Tyler vs Duke (11/6/18) 3 Johnson, Keldon vs Southern Illinois (11/9/18) 3 Johnson, Keldon vs Southern Illinois (11/9/18) 3 Richards, Nick vs Southern Illinois (11/9/18) 4 Montgomery, EJ vs Duke (11/6/18) 5 Washington, PJ vs Duke (11/6/18) 6 3 Ashton Hagans vs Duke (11/6/18) 6 4 Ashton Hagans vs Duke (11/6/18) 7 4 Montgomery, EJ vs Duke (11/6/18) 8 4 Ashton Hagans vs Duke (11/6/18)		4		-
1	Steals	2		· · · · · · · · · · · · · · · · · · ·
Herro, Tyler vs Southern Illinois (11/9/18) Green, Quade vs Southern Illinois (11/9/18) Keldon Johnson vs Duke (11/6/18) Richards, Nick vs Southern Illinois (11/9/18) Montgomery, EJ vs Southern Illinois (11/9/18) Herro, Tyler vs Duke (11/6/18) Washington, PJ vs Southern Illinois (11/9/18) Montgomery, EJ vs Southern Illinois (11/9/18) Richards, Nick vs Southern Illinois (11/9/18) Richards, Nick vs Southern Illinois (11/9/18) Montgomery, EJ vs Duke (11/6/18) Montgomery, EJ vs Duke (11/6/18) Ashton Hagans vs Duke (11/6/18) Mick Richards vs Duke (11/6/18) Montgomery, EJ vs Duke (11/6/18) Ashton Hagans vs Duke (11/6/18) Montgomery, EJ vs Duke (11/6/18) Montgomery, EJ vs Duke (11/6/18) Montgomery, EJ vs Duke (11/6/18) Minutes Montgomery, EJ vs Duke (11/6/18)		1		-
1 Keldon Johnson vs Duke (11/6/18) Blocked Shots 3 Richards, Nick vs Southern Illinois (11/9/18) 2 Montgomery, EJ vs Southern Illinois (11/9/18) 2 Herro, Tyler vs Duke (11/6/18) 3 Herro, Tyler vs Duke (11/6/18) 4 Montgomery, EJ vs Southern Illinois (11/9/18) 3 Johnson, Keldon vs Southern Illinois (11/9/18) 3 Richards, Nick vs Southern Illinois (11/9/18) 3 Montgomery, EJ vs Duke (11/6/18) 3 Montgomery, EJ vs Duke (11/6/18) 3 Ashton Hagans vs Duke (11/6/18) 5 Washington, PJ vs Duke (11/6/18) 6 Ashton Hagans vs Duke (11/6/18) 7 Montgomery, EJ vs Duke (11/6/18) 8 Montgomery, EJ vs Duke (11/6/18) 9 Montgomery, EJ vs Duke (11/6/18) 10 Montgomery, EJ vs Duke (11/6/18) 11 Montgomery, EJ vs Duke (11/6/18) 12 Johnson, Keldon vs Southern Illinois (11/9/18) 13 Quickley, Immanuel vs Southern Illinois (11/9/18) 14 Ouickley, Immanuel vs Southern Illinois (11/9/18) 15 Cuickley, Immanuel vs Southern Illinois (11/9/18) 16 Cuickley, Immanuel vs Southern Illinois (11/9/18) 17 Cuickley, Immanuel vs Southern Illinois (11/9/18) 18 Cuickley, Immanuel vs Southern Illinois (11/9/18)		1		
1 Keldon Johnson vs Duke (11/6/18) Blocked Shots 3 Richards, Nick vs Southern Illinois (11/9/18) 2 Montgomery, EJ vs Southern Illinois (11/9/18) 2 Herro, Tyler vs Duke (11/6/18) 3 Herro, Tyler vs Duke (11/6/18) 4 Montgomery, EJ vs Southern Illinois (11/9/18) 3 Johnson, Keldon vs Southern Illinois (11/9/18) 3 Richards, Nick vs Southern Illinois (11/9/18) 3 Montgomery, EJ vs Duke (11/6/18) 3 Montgomery, EJ vs Duke (11/6/18) 3 Ashton Hagans vs Duke (11/6/18) 5 Washington, PJ vs Duke (11/6/18) 6 Ashton Hagans vs Duke (11/6/18) 7 Montgomery, EJ vs Duke (11/6/18) 8 Montgomery, EJ vs Duke (11/6/18) 9 Montgomery, EJ vs Duke (11/6/18) 10 Montgomery, EJ vs Duke (11/6/18) 11 Montgomery, EJ vs Duke (11/6/18) 12 Johnson, Keldon vs Southern Illinois (11/9/18) 13 Quickley, Immanuel vs Southern Illinois (11/9/18) 14 Ouickley, Immanuel vs Southern Illinois (11/9/18) 15 Cuickley, Immanuel vs Southern Illinois (11/9/18) 16 Cuickley, Immanuel vs Southern Illinois (11/9/18) 17 Cuickley, Immanuel vs Southern Illinois (11/9/18) 18 Cuickley, Immanuel vs Southern Illinois (11/9/18)		1		Green, Quade vs Southern Illinois (11/9/18)
Blocked Shots 3 Richards, Nick vs Southern Illinois (11/9/18) 2 Montgomery, EJ vs Southern Illinois (11/9/18) 2 Herro, Tyler vs Duke (11/6/18) Turnovers 5 Washington, PJ vs Southern Illinois (11/9/18) 3 Johnson, Keldon vs Southern Illinois (11/9/18) 3 Richards, Nick vs Southern Illinois (11/9/18) 4 Montgomery, EJ vs Duke (11/6/18) 5 Washington, PJ vs Duke (11/6/18) 6 Ashton Hagans vs Duke (11/6/18) 7 Washington, PJ vs Duke (11/6/18) 8 Ashton Hagans vs Duke (11/6/18) 9 Ashton Hagans vs Duke (11/6/18) 10 Montgomery, EJ vs Duke (11/6/18) 11 Montgomery, EJ vs Duke (11/6/18) 12 Johnson, Keldon vs Southern Illinois (11/9/18) 13 Quickley, Immanuel vs Southern Illinois (11/9/18) 14 Quickley, Immanuel vs Southern Illinois (11/9/18) 15 Quickley, Immanuel vs Southern Illinois (11/9/18)		1		
2	Blocked Shots	3		
Turnovers 2 Herro, Tyler vs Duke (11/6/18) Turnovers 5 Washington, PJ vs Southern Illinois (11/9/18) 3 Johnson, Keldon vs Southern Illinois (11/9/18) 3 Richards, Nick vs Southern Illinois (11/9/18) 3 Montgomery, EJ vs Duke (11/6/18) 3 Ashton Hagans vs Duke (11/6/18) 4 Mashington, PJ vs Duke (11/6/18) 5 Washington, PJ vs Duke (11/6/18) 4 Ashton Hagans vs Duke (11/6/18) Minutes 33 Herro, Tyler vs Duke (11/6/18) Minutes 32 Johnson, Keldon vs Southern Illinois (11/9/18) 4 Quickley, Immanuel vs Southern Illinois (11/9/18) 30 Travis, Reid vs Duke (11/6/18)		2		
Turnovers 5 Washington, PJ vs Southern Illinois (11/9/18) 3 Johnson, Keldon vs Southern Illinois (11/9/18) 3 Richards, Nick vs Southern Illinois (11/9/18) 3 Montgomery, EJ vs Duke (11/6/18) 3 Travis, Reid vs Duke (11/6/18) 4 Ashton Hagans vs Duke (11/6/18) 5 Washington, PJ vs Duke (11/6/18) 6 4 Ashton Hagans vs Duke (11/6/18) 7 4 Montgomery, EJ vs Duke (11/6/18) 8 3 Herro, Tyler vs Duke (11/6/18) 9 Johnson, Keldon vs Southern Illinois (11/9/18) 10 Quickley, Immanuel vs Southern Illinois (11/9/18) 11 Quickley, Immanuel vs Southern Illinois (11/9/18) 12 Travis, Reid vs Duke (11/6/18)		2		
3 Johnson, Keldon vs Southern Illinois (11/9/18) 3 Richards, Nick vs Southern Illinois (11/9/18) 3 Montgomery, EJ vs Duke (11/6/18) 3 Travis, Reid vs Duke (11/6/18) 3 Ashton Hagans vs Duke (11/6/18) 5 Washington, PJ vs Duke (11/6/18) Fouls 5 Washington, PJ vs Duke (11/6/18) 4 Ashton Hagans vs Duke (11/6/18) Montgomery, EJ vs Duke (11/6/18) Minutes 33 Herro, Tyler vs Duke (11/6/18) Minutes 33 Johnson, Keldon vs Southern Illinois (11/9/18) 31 Quickley, Immanuel vs Southern Illinois (11/9/18) Travis, Reid vs Duke (11/6/18)	Turnovers			,
3 Richards, Nick vs Southern Illinois (11/9/18) 3 Montgomery, EJ vs Duke (11/6/18) 3 Travis, Reid vs Duke (11/6/18) 3 Ashton Hagans vs Duke (11/6/18) 5 Washington, PJ vs Duke (11/6/18) 6 Montgomery, EJ vs Duke (11/6/18) 6 Montgomery, EJ vs Duke (11/6/18) 7 Minutes 33 Herro, Tyler vs Duke (11/6/18) 8 Montgomery, EJ vs Duke (11/6/18) 9 Minutes 32 Johnson, Keldon vs Southern Illinois (11/9/18) 9 Minutes 31 Quickley, Immanuel vs Southern Illinois (11/9/18) 10 Travis, Reid vs Duke (11/6/18)				-
3 Montgomery, EJ vs Duke (11/6/18) 3 Travis, Reid vs Duke (11/6/18) 3 Ashton Hagans vs Duke (11/6/18) Fouls 5 4 Mshington, PJ vs Duke (11/6/18) 4 Ashton Hagans vs Duke (11/6/18) 4 Montgomery, EJ vs Duke (11/6/18) Minutes 33 Herro, Tyler vs Duke (11/6/18) Minutes 32 Johnson, Keldon vs Southern Illinois (11/9/18) 31 Quickley, Immanuel vs Southern Illinois (11/9/18) 30 Travis, Reid vs Duke (11/6/18)		3		
3 Travis, Reid vs Duke (11/6/18) 3 Ashton Hagans vs Duke (11/6/18) 5 Nick Richards vs Duke (11/6/18) 4 Ashton Hagans vs Duke (11/6/18) 4 Montgomery, EJ vs Duke (11/6/18) Minutes 33 Herro, Tyler vs Duke (11/6/18) Minutes 32 Johnson, Keldon vs Southern Illinois (11/9/18) 31 Quickley, Immanuel vs Southern Illinois (11/9/18) 30 Travis, Reid vs Duke (11/6/18)		3		
3 Ashton Hagans vs Duke (11/6/18) 5 Washington, PJ vs Duke (11/6/18) 4 Ashton Hagans vs Duke (11/6/18) 4 Montgomery, EJ vs Duke (11/6/18) Minutes 33 Herro, Tyler vs Duke (11/6/18) 32 Johnson, Keldon vs Southern Illinois (11/9/18) 33 Quickley, Immanuel vs Southern Illinois (11/9/18) 34 Travis, Reid vs Duke (11/6/18)		3		
Section Sect		3		
4 Ashton Hagans vs Duke (11/6/18) 4 Montgomery, EJ vs Duke (11/6/18) Minutes 33 Herro, Tyler vs Duke (11/6/18) 32 Johnson, Keldon vs Southern Illinois (11/9/18) 31 Quickley, Immanuel vs Southern Illinois (11/9/18) 30 Travis, Reid vs Duke (11/6/18)		3		
4 Ashton Hagans vs Duke (11/6/18) 4 Montgomery, EJ vs Duke (11/6/18) Minutes 33 Herro, Tyler vs Duke (11/6/18) 32 Johnson, Keldon vs Southern Illinois (11/9/18) 31 Quickley, Immanuel vs Southern Illinois (11/9/18) 30 Travis, Reid vs Duke (11/6/18)	Fouls			·
Minutes 4 Montgomery, EJ vs Duke (11/6/18) Minutes 33 Herro, Tyler vs Duke (11/6/18) 32 Johnson, Keldon vs Southern Illinois (11/9/18) 31 Quickley, Immanuel vs Southern Illinois (11/9/18) 30 Travis, Reid vs Duke (11/6/18)				· · · · · · · · · · · · · · · · · · ·
Minutes 33 Herro, Tyler vs Duke (11/6/18) 32 Johnson, Keldon vs Southern Illinois (11/9/18) 31 Quickley, Immanuel vs Southern Illinois (11/9/18) 30 Travis, Reid vs Duke (11/6/18)				-
Johnson, Keldon vs Southern Illinois (11/9/18) Quickley, Immanuel vs Southern Illinois (11/9/18) Travis, Reid vs Duke (11/6/18)	Minutes	33		
Quickley, Immanuel vs Southern Illinois (11/9/18) Travis, Reid vs Duke (11/6/18)				-
30 Travis, Reid vs Duke (11/6/18)				
				-
		30		



2018-19 Kentucky Men's Basketball Kentucky Opponent High/Low Analysis (as of Nov 12, 2018) All games



OPPONENT INDIVIDUAL GAME HIGHS

Points	33		R.J. Barrett vs Duke (11/6/18)
	28		Zion Williamson vs Duke (11/6/18)
	22		Cam Reddish vs Duke (11/6/18)
	18		Cook, Aaron vs Southern Illinois (11/9/18)
	16		Pippen, Kavion vs Southern Illinois (11/9/18)
Field Goals Made	13		R.J. Barrett vs Duke (11/6/18)
	11		Zion Williamson vs Duke (11/6/18)
Field Goal Att.	26		R.J. Barrett vs Duke (11/6/18)
	15		Pippen, Kavion vs Southern Illinois (11/9/18)
FG Pct (min 5 made)	.846	(11-13)	Zion Williamson vs Duke (11/6/18)
	.583	(7-12)	Cook, Aaron vs Southern Illinois (11/9/18)
3-Point FG Made	3		Alex O'Connell vs Duke (11/6/18)
	3		R.J. Barrett vs Duke (11/6/18)
	3		Cam Reddish vs Duke (11/6/18)
3-Point FG Att.	8		Cam Reddish vs Duke (11/6/18)
	7		R.J. Barrett vs Duke (11/6/18)
3-Pt FG Pct (min 2 made)	.750	(3-4)	Alex O'Connell vs Duke (11/6/18)
	.667	(2-3)	Fletcher, Armon vs Southern Illinois (11/9/18)
	.667	(2-3)	Cook, Aaron vs Southern Illinois (11/9/18)
Free Throws Made	7		Cam Reddish vs Duke (11/6/18)
	5		Zion Williamson vs Duke (11/6/18)
Free Throw Att.	8		R.J. Barrett vs Duke (11/6/18)
	7		Zion Williamson vs Duke (11/6/18)
	7		Cam Reddish vs Duke (11/6/18)
FT Pct (min 3 made)	1.000	(7-7)	Cam Reddish vs Duke (11/6/18)
	.714	(5-7)	Zion Williamson vs Duke (11/6/18)
Rebounds	11		Jack White vs Duke (11/6/18)
	7		Pippen, Kavion vs Southern Illinois (11/9/18)
A!	7		Zion Williamson vs Duke (11/6/18)
Assists	7		Tre Jones vs Duke (11/6/18)
Ctable	6		R.J. Barrett vs Duke (11/6/18)
Steals	4		Cam Reddish vs Duke (11/6/18) Cook, Aaron vs Southern Illinois (11/9/18)
	2 2		•
			Pippen, Kavion vs Southern Illinois (11/9/18) Javin DeLaurier vs Duke (11/6/18)
	2 2		Jack White vs Duke (11/6/18)
Blocked Shots	1		Fletcher, Armon vs Southern Illinois (11/9/18)
Diocked Stiots	1		Bol, Thik vs Southern Illinois (11/9/18)
	1		Zion Williamson vs Duke (11/6/18)
	1		Marques Bolden vs Duke (11/6/18)
	1		Javin DeLaurier vs Duke (11/6/18)
Turnovers	4		Cook, Aaron vs Southern Illinois (11/9/18)
Tamovoro	3		Lloyd, Sean vs Southern Illinois (11/9/18)
Fouls	5		Fletcher, Armon vs Southern Illinois (11/9/18)
	4		Pippen, Kavion vs Southern Illinois (11/9/18)
	4		Bartley, Marcus vs Southern Illinois (11/9/18)
	4		Marques Bolden vs Duke (11/6/18)
	4		Jack White vs Duke (11/6/18)
	4		Cam Reddish vs Duke (11/6/18)
	4		Javin DeLaurier vs Duke (11/6/18)
			,



2018-19 Kentucky Men's Basketball Kentucky Team Game-by-Game Comparison (as of Nov 12, 2018) All games



Opponent	1st 2nd	Score	Mar	Total FG	FG Pct	3-Pointers	3FG Pct	Free Throws	FT Pct	Rebounds	Assist	T/Over	Block	Steal	Fouls
Duke	42/59 42/59	84-118	(34)	26-59/43-79	.441/.544	4-17/12-26	.235/.462	28-38/20-29	.737/.690	37/38 (1)	17/22	15/4	5/3	1/10	25/26
SOUTHERN ILLINOIS	31/28 40/31	71-59	+12	24-54/23-56	.444/.411	4-14/5-16	.286/.313	19-27/8-12	.704/.667	48/19 +29	11/13	19/13	6/2	5/7	15/24

Note: Game totals are displayed in the format TEAM/OPPONENT for each category