

# /INTHRO

Twitter: @WUEagles/@Winthrop\_MBB

Hashtags: #W1NTHROP #ROCKtheHILL #WinthropMBB

Website: www.winthropeagles.com

2018-19 Record: 2-2, 0-0 Big South

**2017-18 Final Record:** 19-12, 12-6 Big South **Head Coach:** Pat Kelsey (7th season) Winthrop/Career Record: 123-73/same

Big South Record: 68-36



2018-19 Record: 3-1, 0-0 SEC

2017-18 Final Record: 26-11, 10-8 SEC Head Coach: John Calipari (10th season) Kentucky/Career Record: 278-65/723-205

**SEC Record:** 121-35



# 2018-19 Schedule/Results 2-2. 0-0 Big South

		2-2, 0-0 big 500til	
NO	VE	MBER (0-0)	
6		at Vanderbilt (SECN+)	L, 92-79
10	٨	at SIUE (ESPN+)	W, 94-82
13		Pfeiffer	W, 134-99
17		East Tennessee State (HC)	L, 76-74
21		at 10/2 Kentucky (SECN)	1 p.m.
24		Warren Wilson	2 p.m.
28		at Tennessee Tech	7 p.m.
DE	CE	MBER (0-0)	
4		at Davidson (ESPN+)	7 p.m.
15		Hiwassee	2 p.m.
20		Maryland-Eastern Shore	11 a.m.
22		at Southern Illinois (ESPN+)	4 p.m.
29		Prairie View A&M	12 p.m.
<u>JA</u> l	NU	ARY (0-0)	
1		at 14/15 Florida State	2 p.m.
5	*	at UNC Asheville	2 p.m.
10	*	at Campbell	7 p.m.
12	*	High Point (ESPN3)	2 p.m.
16	*	Longwood	7 p.m.
19	*	at USC Upstate	4:30 p.m.
21	*	UNC Asheville	2 p.m.
24	*	Gardner-Webb	7 p.m.
26	*	at Presbyterian College	4 p.m.
FEI	BRI	UARY(0-0)	
2	*	Radford	2 p.m.
7	*	at Charleston Southern	7:30 p.m.
9	*	Hampton	2 p.m.
13	*	Presbyterian College	7 p.m.
16	*	at Gardner-Webb	5 p.m.
21	*	at Radford	7 p.m.
23	*	<b>Charleston Southern (ESPN3)</b>	2 p.m.
28	*	at Hampton (ESPNU/ESPNEWS)	7 p.m.

**TBA** 

**TBA** 

**TBA** 

**TBA** 

MARCH (0-0)

5

# Big South First Round

# Big South Semifinals

# Big South Quarterfinals

# Big South Championship

### **HOW THEY MATCHUP**

WINTHROP		KENTUCKY
95.2	Scoring	85.8
.515	FG%	.479
.383	3FG%	.328
10.3	3FGM PG	4.8
.758	FT%	.769
42.5	Rebounding	43.2
15.0	Assists	14.5
5.3	Steals	6.0
4.3	Blocks	5.5
17.3	Turnovers PG	14.5
87.2	Scoring Defense	79.2
.437	FG% Defense	.465
.319	3FG% Defense	.434
+5.5	Rebound Margin	+19.8
-4.0	Turnover Margin	-2.0
L1	W/L Streak	W3

### **GAME INFORMATION**

Game 5: Winthrop at #10/2 Kentucky Wednesday, Nov. 21, 2018, 1 p.m. (EST) Lexington, KY (Rupp Arena / 20,500) Radio: Winthrop Sports Network

Station: 94.3 FM/104.1 The Bridge

ESPN 730 | WGNC AM1450/101.1 FM

Play-by-Play: Dave Friedman Analyst: Mike Pacheco **Television:** SEC Network

Play-by-Play: Kevin Fitzgerald

Analyst: Mark Wise

### THE MATCHUP

- Winthrop faces Kentucky for the 3rd time and is 0-2 all-time
- This is the first trip to Rupp Arena since Dec. 22, 2010 as the Eagles fell 89-52 to the 13th-ranked
- The first ever meeting came on Nov. 21, 2003 in Lexington as the 9th-ranked Wildcats won 65-44
- Winthrop is 3-28 all-time against SEC opponents with the last win coming Dec. 22, 2012 at Auburn (74-67)
- This is the second SEC opponent the Eagles have faced this season as they opened up at Vanderbilt (Lost, 92-79)

### PROBABLE STARTERS



13 BR	OMAN	3 AN	IUMBA
Sr. ▶	Guard	Fr. ▶	Guard
MIN.	31.0	MIN.	25.0
PPG	9.8	PPG	10.3
RPG	2.8	RPG	4.0
APG	3.5	APG	1.3
FG%	42.9	FG%	53.6
3FG%	39.1	3FG%	14.3



14	PICKETT
Sr.	Guard
MIN.	24.0
PPG	14.8
RPG	4.5
APG	2.5
FG%	61.5
3FG%	50.0



**25 FERGUSON** Jr. > Forward MIN. 29.0 **PPG** 13.5 RPG 8.0 **APG** 1.5 FG% 46.2 3FG% 37.5 FT% 75.0



<sup>\*</sup> Big South Conference Game # Big South Tournament (Asheville, NC) All Home Games ESPN+ unless otherwise noted All Big South matchups ESPN+ unless otherwise noted All Games (EST)

# 2018-19 Winthrop Basketball Roster

NUM	NUMERICAL ROSTER								
NO.	NAME	YR.	POS.	HT.	WT.	HOMETOWN/PREVIOUS SCHOOL			
0	Nych Smith	Sr.	G	5-10	180	Memphis, TN/Florida Southwestern St.			
1	Keondre Schumacher	R-Fr.	G	6-0	175	Norman, IL/University H.S.			
2	Tom Pupavac	So.	С	6-10	220	Greelong, Australia/Belmont H.S.			
3	Micheal Anumba	Fr.	G	6-4	205	Montecchio Emilia, Italy/Loreto Sixth Form College			
5	Keyshawn Hunter	So.	G	6-3	185	Charleston, SC/Hohenfels H.S.			
11	Charles Falden	So.	G	6-3	170	Richmond, VA/Massanutten Military Academy			
13	Bjorn Broman	Sr.	G	6-0	177	Duluth, MN/Lakeview Christian Academy			
14	Adam Pickett	Sr.	G	6-1	195	Staunton, VA/Stuart Hall			
15	Jermaine Ukaegbu	Sr.	F	6-6	200	Silver Springs, MD/Indian Hills C.C.			
20	Avery Davis	So.	G	6-1	175	Melrose, MA/Melrose H.S.			
21	Kyle Zunic	So.	F	6-2	177	Wollongong, Australia/Lake Ginninderra			
22	Austin Awad	Sr.	F	6-6	200	Melbourne, FL/Eastern Florida State College			
23	Dreek Morgan	So.	G	6-2	190	Duncan, SC/James F. Byrnes H.S.			
25	Josh Ferguson	Jr.	F	6-8	200	Miami, FL/Naval Academy Prep School)			
30	Raivis Scerbinskis	R-So.	F	6-8	215	Riga, Latvia/ Riga Secondary School No. 64			
52	Chandler Vaudrin	Jr.	G	6-7	200	Uniontown, OH/Walsh University			

### COACHING STAFF

Head Coach—Pat Kelsey (Xavier, '98)

Associate Head Coach—Jayson Gee (Charleston (WV), '88)

Assistant Coach—Brian Kloman (Tennessee, '02)
Assistant Coach—Mike Howland (DePauw, '02)

**Director of Basketball Operations**—Mitchell Hill (Tennessee Tech, '14) **Video Coordinator:** Zack Freesman (University of North Florida, '16)

Graduate Assistant: Andre Smith (Winthrop, '15)

### **PRONUNCIATION GUIDE**

0 Nych Smith 1 Keondre Schumacher 2 Tom Pupavac 3 Micheal Anumba 13 Bjorn Broman 15 Jermaine Ukaegbu

21 Kyle Zunic 22 Austin Awad 30 Raivis Scerbinskis NICK
KEY-ON-DRE SHOE-MOCKER
PAPA-VECK
UH-NOOM-BUH
BEE-YORN BRO-MEN
YOU-KAY-BOO
ZOO-NICK
A-WAD
RAVES SHUR-BEEN-SKISS

### **RADIO / TV PLAYER PHOTO CHART**



Nych Smith G, 5-10, Sr. Memphis, TN



Keondre Schumacher G, 6-0, R-Fr. Norman, IL



Tom Pupavac C, 6-10, So. Geelong, Australia



Micheal Anumba G, 6-5, Fr. Reggio Amelia, Italy



Charles Falden G, 6-3, So. Richmond, VA



Bjorn Broman G, 6-0, Sr. Duluth, MN



Adam Pickett G, 6-1, Sr. Staunton, VA



Jermaine Ukaegbu F, 6-6, Sr. Silver Springs, MD



Kyle Zunic G, 6-2, So. Wollongong, Australia



Austin Awad F, 6-6, Sr. Melbourne, FL



Josh Ferguson F, 6-8, Jr. Miami, FL



Raivis Scerbinskis F, 6-8, R-So. Riga, Latvia



Chandler Vaudrin G, 6-7, Jr. Uniontown, OH



Pat Kelsey HEAD COACH



Jayson Gee ASSOCIATE HEAD COACH



Brian Kloman ASSISTANT COACH



Mike Howland ASSISTANT COACH



# EAGLE EYE VIEW OF THE TEAM

### WINTHROP VS. KENTUCKY/SEC

- Winthrop and Kentucky meet for the third time both meetings have been won by Kentucky
- The two teams last met on Dec. 22, 2010 in Rupp Arena as the Eagles fell 89-52 (KY ranked 13th)
- The first meeting came Nov. 21, 2003 (15 year ago today) as the Eagles faced the 9th-ranked Wildcats in the season opener and fell 65-44
- The Eagles have dropped both meetings by an average of 39.5 ppg
- Winthrop has a 3-27 record all-time against Southeastern Conference opponents
- The last win against an SEC opponent came on Dec. 22, 2012 at Auburn as the Eagles gave coach Pat Kelsey his first "notable" victory
- Winthrop has dropped six straight to opponents from the SEC

### WINTHROP ON THE ROAD

- Eagles opened the season on the road at Vanderbilt and lost 92-79 but earned a 94-82 victory in its last nonconference road game at SIUE on Nov. 10
- In the last five non-conference road games the Eagles are averaging 79.6 ppg while allowing 82.0 ppg
- In 2017-18 the team finished under .500 in road games for the first time since 2014-15 season (7-8)
- Averaged 78.9 points while shooting 47 percent from the floor, 38 percent behind the arc an daveraged 9.3 three-point field goals per game
- Last season in six non-conference road games the Eagles averaged 79.8 points, shot 45 percent from floor, 36 percent from three (9.5 threes per game) while allowing 84.3 points (48 percent from floor, 40 percent from three)
- In those six games Winthrop shot just 63 percent at the foul line (80-for-127) while opponents shot 72 percent (108-for-151)

### **TEAM NEWS**

- Eagles are 2-2 for the 16th time in program history and the 4th time under Pat Kelsey
- When starting the season 2-2 the Eagles have gone to 3-2 nine times and 2-3 six times
- Looking to avoide a 2-3 start for a second straight season
- Nov. 21 marks the two-year anniversary of the Eagles 84-80 overtime win at Illinois behind 38 points off the bench from Keon Johnson (had been hurt and missed previous game at FSU)
- All-time the Eagles are 14-16 in their 5th game of the season, 2-16 in the last 18 seasons (7-11 on the road and 0-2 when facing ranked opponents)
- Have an all-time record of 2-26 against Nationally Ranked opponents (0-9 vs. Top 10)
- First game against a nationally-ranked opponent since Dec. 6, 2014 when the Eagles lost 82-62 at #21 Maryland
- In games played on Nov. 21, the Eagles are 6-4 all-time, 1-3 on the road and 0-2 against nationally-ranked opponents
- Eagles shot 50 percent from the floor in the loss to ETSU after winning 10 straight when shooting 50 percent or better (previous loss was 12-5-17 at Georgia shot 50%)
- The loss to ETSU was just the 5th time since the start of the 2016-17 season the Eagles lost a game when leading with five minutes to play (42-5 since then)
- Leading the Big South in scoring (95.2), field goal percentage (.515), and defensive rebounds (33.0)
- Outrebounded first three opponents for a total of 142-106, but dominated on the glass by ETSU 42-28 (17 offensive rebounds after allowing just 32 total offensive boards in 1st three games)
- It was the first game with 15 threes since last November vs. Mars Hill when the team hit 15 or more threes in three consecutive games (Streak started at Colorado state, ended with Mars Hill)
- Defeated SIUE by 12 points, which was the sixth straight road win the Eagles won by 10 or mor more points
- As a team the Eagles combined for 609 threes in 2016-17 and 2017-18 as it broke the single-season record in 2016-17 with 313 and had the second most all-time last year with 296
- While the total number of threes in 2016-17 were the most in a single-season, the 2017-18 team set the school single-season mark for three-pointers per game (9.55)
- First time Eagles have lost season openers in back-to-back seasons under Pat Kelsey (5-2 in 7 seasons)
- Under Pat Kelsey the Eagles are 23-14 in the month of November
- Have had a winning record during non-conference action three straight years

# EAGLE EYE VIEW OF THE TEAM

- Eagles have held double-figure leads in 30 of the last 45 games and 35-of-51
- The Eagles are 18-2 in their last 20 games leading at the half (52-4 since the start of the 2015-16 season/64-11 since the 2014-15 season)
- In the last 81 victories, the Eagles have won by double-figures in 56 of them (69%)
- Over the last 7 seasons Winthrop is 80-32 when attempting 20 or more free throws, 21-3 when attempting 30 or more and 4-0 when attempting 40 or more
- During that same time span, Winthrop is 39-41 when it has less than 20 free throw attempts
- In the last 7 seasons Winthrop is 31-5 when making 10 or more threes and attempting 20 or more free throws in same game
- Last 10 seasons, the Eagles are 28-67 when trailing at the half during regular season games and 20-56 against Big South opponents (regular/postseason combined)

### TEAM STREAKS

- 55-9 in last 64 games at home and 34-of-40 against Big South opponents
- Have won 21 of the last 33 road games
- Loss to ETSU ended a non-conference home winning streak at five games
- Have hit at least one three-point basket in 200 consecutive games overall, 196 straight during Kelsey era
- Extended streak of shooting 40 percent or better in a road game to 11 straight against SIUE
- Have gone 24 straight games making five or more three-point baskets
- Have attempted 17 or more threes in 80 straight games
- Had a streak of consecutive games with a blocked shot come to an end at Vanderbilt at 143 games
- Have shot 70% or better from the free throw line as a team in five straight sea-
- Five straight seasons with 250 or more three-point field goals made

### **KELSEY TENURE**

- Coached in 100th game in the win at USC Upstate and 125th game in win at Campbell on Feb. 27, 2016 and 150th on Feb. 1, 2017 in win at Radford
- Will coach his 200th game on Dec. 4 at Davidson
- Ranks 8th all-time in Big South history for career wins with 123 (Trails 7th by **26 wins)**

CURRENT BIG SOUTH MEMBERS							
(ranked by overall wins) School	Since (2 Overall	2012-13) Big South	<i>2017-18</i> Overall	2017-18 Big South			
Winthrop	123-73	68-36	19-12	12-6			
UNC Asheville	112-82	70-34	21-13	13-5			
Gardner-Webb	110-81	62-42	14-18	9-9			
Radford	111-90	58-46	23-13	12-6			
Hampton	107-90	0-0	19-16	-			
High Point	106-82	68-36	14-16	9-9			
USC Upstate	93-111	0-0	7-25	-			
Charleston Southern	88-99	53-51	15-16	9-9			
Campbell	84-114	38-74	18-16	10-8			
Presbyterian College	53-138	22-81	11-21	4-14			
Longwood	52-145	23-80	7-26	3-15			

(Game Through 11/17/18)

### Comporium Player of the Game

at Vanderbilt > Nych Smith

at SIUE > Adam Pickett

Pfeiffer > Micheal Anumba

East Tennessee State > Nych Smith

at Kentucky >

Warren Wilson >

at Tennessee Tech >

at Davidson >

Hiwassee College >

Maryland-Eastern Shore >

at Southern Illinois >

Prairie View A&M >

at Florida State >

at UNC Asheville >

at Campbell >

High Point >

Longwood >

at USC Upstate >

UNC Asheville >

Gardner-Webb >

at Presbyterian College >

Radford >

at Charleston Southern >

Presbyterian College >

at Gardner-Webb >

at Radford >

Charleston Southern >

at Hampton >

### AN EAGLES WIN WOULD...

- Be the first over a ranked opponent since Dec. 29, 2007 (Won 76-70 vs. #19 Miami)
- Put the Eagles at 3-2 for the first time since 2016-17 and the 15th time in program history
- Avoid a second straight loss
- Be the first win over an SEC school since Dec. 22, 2012 (at Auburn)
- Be the first win against a Power 5 team since Nov. 21, 2016 (84-80 OT win at Illinois)
- Give the program 681 wins all-time and 223 road wins
- Be the 4th win over a Power 5 team during Pat Kelsey Era
- Move Pat Kelsey within 37 wins of second all-time in program history
- Give the Big South Conference its 17th victory over an SEC opponent
- End a six-game losing streak vs.
- Be the program's first win in the state of Kentucky since Dec. 21, 2002 (Won 84-73 at Eastern Kentucky)

# EAGLE EYE VIEW OF THE TEAM

- There are 14 coaches all-time in league history with 100 wins or more and Kelsey's .628 winning perentage is second best only to former Winthrop coach Gregg Marshall (194-83, .700)
- Eagles have had at least a .500 or better record in non-conference action in Kelsey's first six seasons
- In 196 games Kelsey's team has averaged 75.24 points per game while allowing 70.06 ppg
- In 196 games under Kelsey the Eagles have held a double-figure lead in 110 games (56%)
- In six seasons with the Eagles, team has non-conference wins over notable opponents such at Illinois, at Auburn, at Manhattan, Ohio, Furman, East Tennessee State, at St. Louis and Clemson
- All-time under Kelsey the team is 49-7 when shooting 50 percent or better in a game
- Team has a road record of 40-52 overall, 13-27 in non-conference, and 27-25 in conference play
- Team is 99-28 when scoring 70 or more points and 65-11 when scoring 80 or more points
- The Eagles are 10-6 under Kelsey in one-point games and 19-15 in games decided by three points or less
- Eagles are 7-0 under Kelsey at the Big South Tournament in games decided by five points or less
- When leading at the half during the Kelsey Era, Winthrop is 92-16 (85%)
- When leading at the half by double-figures, Winthrop is 42-3 since 2012-13 (Last loss at UNCA on Jan. 6, 2016 leading 55-37)
- When trailing at the half, Winthrop is 23-54 under Kelsey and 1-20 when trailing by 10 or more points
- Winthrop is 8-3 under Kelsey when tied at the half
- Eagles are 26-11 when leading at the half on the road
- Hold a mark of 17-9 in games they lead by 5 or less at the half and 19-17 in games they trail by 5 points or less at the half
- Eagles are 53-13 when connecting on 10 or more threes in a game (47-8 over the last 53 times doing so)
- When the Eagles hit 10 or more threes in a game, they are 40-15 in the next contest under Kelsey
- Eagles are 12-18 when allowing an opponent to hit 10 or more threes
- In games the Eagles and their opponents each hit 10 or more threes Winthrop is 10-2 under Kelsey
- The Eagles are 31-37 when allowing opponent to score 40 or more in the second half
- The Eagles are 85-35 when shooting 35 percent or higher from three and 35-36 when shooting 34 percent or lower
- Eagles are 96-43 in games they have five or more steals (9-8 in Kelsey's 1st season), 60-21 in games they have 7 or more steals (3-5 in Kelsey's 1st season) and 17-4 in games with 10 or more steals
- Eagles are 13-1 in games they score 50 or more points in the first half and 20-2 when scoring 50 or more in the second half
- When scoring between 80-89 points the Eagles are 44-19 the next game (33-9 the last since 2015-16)
- When playing a home game after a loss on the road, the Eagles are 27-7 under Kelsey
- Of the 123 wins under Kelsey, 63% of them have been by 10 or more points

### LOOKING AHEAD

- Eagles will return home for a non-D1 contest following Thanksgiving as it hosts Warren Wilson Nov. 24 at 2 p.m.
- Winthrop will then play back-to-back games on the road at Tennessee Tech (Nov. 28) and Davidson (Dec. 4)
- Tennessee Tech is 0-4 while Davidson is 3-1 after suffering first loss of the season to No. 23 Purdue on Nov. 16
- The Eagles opponent on Dec. 22 is Southern Illinois, who is currently 9th in the CollegeInsider.com Mid-Major Top 25 Poll
- Winthrop's Jan. 1 opponent Florida State is currently ranked 14th in the AP Top 25 Poll and 15th in the USA Today Coaches Poll (with wins over Florida and Tulane)

2018-19 RUNS BY WINTHROP (7-0 or better)												
Opponent	7-0	8-0	9-0	10-0	11-0	12-0	13-0	14-0	15-0	16-0	17-0	18-0
at Vanderbilt	1											
at SIUE	1											
Pfeiffer	1	1		1		1						
ETSU		1	1		1							
Totals	3	2	1	1	1	1	-	-	-	-	-	-

# **DEEPER LOOK AT KELSEY ERA**

Three-Po	oint Shoot	ing				Per Game	Per Game	Total 3's Made
Season	Games	<b>FGM</b>	<b>FGA</b>	3pt %	Per Game	<b>Big South Ranking</b>	National Ranking	<b>Program Ranking</b>
2012-13	31	180	571	.315	5.81	6th	209th	18th
2013-14	33	272	686	.397	8.24	4th	24th	5th
2014-15	32	251	700	.359	7.84	5th	42nd	6th
2015-16	32	285	786	.371	8.91	2nd	32nd	3rd
2016-17	33	313	839	.373	9.48	1st	24th	1st
2017-18	31	296	792	.374	9.55	1st	32nd	2nd
2018-19	4	41	107	.383	10.30	-	-	-
Totals	196	1,638	4,481	.366	8.36	-	-	_

2012-13	2013-14	2014-15	2015-16	2016-17	2017-18	2018-19	<u>Total</u>
3-3	8-3	11-8	19-10	20-7	10-8	1-2	72-41

# Winthrop Record With a 30-point scorer---

2012-13	2013-14	2014-15	2015-16	2016-17	2017-18	Total
0-0	0-0	0-1	5-2	4-2	1-1	10-6

### **KELSEY FACTS**

- First ever Big South coach to reach 100 wins in first five seasons
- Led program to four consecutive Big South Championship games (only 2nd coach in league histsory to acheive that)
- No other Big South member has more wins than Pat Kelsey during his six seasons
- 2017-18 team hit 10 or more threes in a program record 19 games
- Only Winthrop head coach to produce two Big South Conference Players of the Year
- No other Winthrop coach has averaged more conference wins per season in first six years on the bench
- Kelsey led teams hold five of the top six singleseason marks for three-point field goals made
- 2017-18 team set school single-game record for threes with 19 against Central Penn
- Winthrop has had just four teams average 75 points or more in a season at the D1 level and three of those are under Kelsey (2017-18, 2016-17, 2015-16)
- Has had nine all-conference selections, two Big South Players of the Year, six All-Big South Tournament Team selections
- 2017-18 team became the first with five players to average double-figures in league games only
- In 2016-17 the Eagles tied for the national lead with 12 road wins
- Produced the 1st and 3rd all-time leading scorers in program history
- 2017-18 team set a program record for most games scoring 70 or more points (25 games)

### **KELSEY TRENDS**

Double-Figure leads at the half:	42-2
Double-Figure deficit at the half:	1-20
Winthrop scores 80+:	65-11
Winthrop scores 70+:	99-28
Winthrop scores 60+:	117-52
Winthrop scores less than 60:	6-20
Winthrop shoots 50% or better:	49-7
Winthrop shoots 40% or better:	105-44
Shoot 70% or better at FT Line:	85-34
Shoot 80% or better at FT Line:	36-8
Winthrop outshoots opponent:	104-17
Opponent outshoots Winthrop:	19-56
Winthrop outrebounds opponent:	85-14
Opponent outrebounds Winthrop:	34-57
Rebounds are even:	4-2
Winthrop more free throw attempts:	85-26
Winthrop fewer free throw attempts:	37-46
Free throw attempts are even:	2-3
Winthrop makes 7+ 3's:	96-46
Winthrop makes 10+ 3's:	52-13
Lead by 10+ during game:	99-22
Lead by 20+ during game:	48-1
Trail by 20+ during game:	0-21

### STATS AT THE HALF

Consecutive games with halftime lead:	8 (2014-15)
Consucutive games without halftime lead:	5 (2013-14/15-16)
Commit 10 or more turnovers:	9-12
Commit 5 or fewer turnovers:	50-24
Force 10 or more turnovers:	28-11
Shoot 50 percent from floor:	43-12
Makr 5 or more threes:	44-15
Make 7 or more threes:	17-5
Make 10 or more threes:	4-0
Make more free throws:	79-31
Make fewer free throws:	38-39

# TOP STREAKS/NUMBERS UNDER KELSEY

# Consecutive Games...

- Wins: 8 (Feb. 11, 2017 to Mar. 5, 2017)
- Losses: 4 (Jan. 2, 2013 to Jan. 12, 2013-vs. NCCU, vs. HPU, at Char. Sou, at VMI and 12-18-13 to 1-1-14)
- **Home Wins:** 12 (2014-15 to 2015-16)
- **Road Wins:** 8 (2016-17)
- **Home Losses:** 2 (two times, once in league play)
- Road Losses: 9 (Jan. 9, 2013 to Nov. 16, 2013-CSU, VMI, Campbell, Radford, UNCA, PC, Gardner-Webb, Coastal Carolina & VCU)
- **Non-Conference wins:** 7 (2014-15/2015-16)
- Non-Conference losses: 4 (12-18-13 at NC Central, vs. Wofford, at Hampton, at Dayton)
- Non-Conference home wins: 9 (2014-2016) Non-Conference road wins: 2 (last in 2016-17)
- **Big South wins:** 7 (Jan. 4-26, 2017)
- Big South losses: 3 (2012-13 & 2015-16 & 2017-18)
- Big South home wins: 7 (Jan. 24, 2015 to Dec. 28, 2015)
- Big South road wins: 7 (last game of 2015-16, to 1st six league games of 2016-17)
- Scoring less than 60 points: 4 (Nov. 13, 2012 to Nov. 28, 2012-at Indiana St., VCU, Lenoir-Rhyne, at Wofford)
- **Scoring less than 70 points:** 13 (Dec. 22, 2012 to Feb. 13, 2013)
- **Scoring 70+ points:** 15 (2015-16)
- **Scoring 80+ points:** 8 (2017-18)
- With a three-pointer: 196 (CURRENT) (Overall Winthrop streak is 200)
- With 5 or more three-pointers: 32 (last 31 games of 2016-17 season)
- With 10 or more free throws made in a game: 17 (twice--most recent end of 2015-16, start of 2016-17--ended vs. UNH)
- With 10 or more free throws attempted: 105 (ended 2/8/18 vs. PC)
- Largest margin of victory vs. Non-Conference: +55 (vs. Mars Hill, 11-21-17)
- Largest margin of victory Non-Conference road game: +19 (at Furman, 11-29-17)
- Largest margin of victory vs. Big South: +37 (at Presbyterian College, 2-25-17)
- Largest margin of victory vs. Division I opponent: +37 (at Presbyterian College, 2-25-17)
- Largest margin of defeat vs. Non-Conference: -36 (vs. Virginia Commonwealth, Nov. 17, 2012)
- Largest margin of defeat vs. Big South: -20 (at Charleston Southern, Feb. 15, 2014)

# By The Numbers...

- Victories by 5 of fewer points: 25
- Victories by single-digits: 45
- Victories by double-digits: 79 (18 vs. Non-D1)
- Losses by 5 or fewer points: 19
- Losses by single-digits: 31
- Losses by double-digits: 35

# KELSEY LIST OF FIRSTS AS A HEAD COACH... Game: vs. St. Andrews, Nov. 10, 2012 (Won 80-48) Big South Game: vs. High Point, Jan. 5, 2013 (Lost, 74-61)

Win: vs. St. Andrews, Nov. 10, 2012 (Won 80-48)

Home Win: vs. St. Andrews, Nov. 10, 2012 (Won 80-48)

Road Win: at Ohio, Dec. 15, 2012 (Won 50-49)

Double-Figure Win: vs. St. Andrews, Nov. 10, 2012 (Won 80-48)

Big South Win: vs. Presbyterian College, Jan. 16, 2013 (Won 62-51)

Loss: at Indiana State, Nov. 13, 2012 (Lost, 66-55)

Home Loss: vs. VCU, Nov. 17, 2012 (Lost, 90-54)

Road Loss: at Indiana State, Nov. 13, 2012 (Lost, 66-55)

Double-Figure Loss: at Indiana State, Nov. 13, 2012 (Lost, 66-55) Big South Loss: vs. High Point, Jan. 5, 2013 (Lost, 74-61)

Win Streak: 2 games (vs. Brevard, at Ohio)

Big South Win Streak: 2 (2013)

Overtime Win: vs. Radford on Mar. 5, 2013 at Big South Tournament (Won 60-58 in OT) Game vs. opponent from Big 10: Dec. 18, 2012 at #7 Ohio State (Lost, 65-55)

Game vs. opponent from ACC: Dec. 3, 2013 at Virginia Tech (Lost, 81-63) Game vs. opponent from SEC: Dec. 22, 2012 at Auburn (Won, 74-67)

Game vs. opponent from Big 12: n/a Game vs. opponent from Pac 12: n/a

Win vs. Big 10: Nov. 21, 2016 at Illinois (84-80-OT) Win vs. ACC: Nov. 17, 2014 at Clemson (77-74)

Win vs. SEC: Dec. 22, 2012 at Auburn (74-67)

Win vs. Big 12: n/a Win vs. Pac 12: n/a



# **KELSEY ALL-TIME RECORD vs. OPPONENTS**

Toom		Overell	Callagum	Dood	Novitual	DCC Tarrenov	DE	DA
· ·	ames_	Overall 0-1	Coliseum 0-0	<b>Road</b> 0-1	Neutral 0-0	BSC Tourney	PF 60	<u>PA</u> 72
Alabama Alabama State	1 2	0-1 2-0	0-0 1-0	1-0	0-0	n/a n/a	60 180	72 164
Appalachian State	1	2-0 1-0	1-0	0-0	0-0	n/a n/a	80	72
Apparachian State	3	1-0	0-0	1-2	0-0	n/a	221	266
Barber-Scotia	1	1-0	1-0	0-0	0-0	n/a	92	62
Brevard	1	1-0	1-0	0-0	0-0	n/a	77	54
Butler	1	0-1	0-0	0-0	0-1	n/a	64	76
Campbell	11	7-4	5-1	2-3	1-0	0-0	814	761
Central Penn	1	1-0	1-0	0-0	0-0	n/a	106	65
Charleston Southern	13	9-4	6-1	3-2	0-1	1-1	987	904
Clemson	1	1-0	0-0	1-0	0-0	0-0	77	74
Coastal Carolina	9	5-4	3-0	2-4	0-2	0-2	611	550
Colorado State	1	0-1	0-0	0-1	0-0	0-0	76	80
Dayton	2	0-2	0-0	0-2	0-0	n/a	114	164
East Tennessee State	3	1-2	0-2	1-0	0-0	n/a	214	211
Ferrum College	2	2-0	2-0	0-0	0-0	n/a	147	110
Florida State	1	0-1	0-0	0-1	0-0	n/a	86	100
Furman	2	2-0	1-0	1-0	0-0	n/a	151	131
Gardner-Webb	14	10-4	5-1	3-3	2-0	3-0	1,012	943
Georgia	2	0-2	0-0	0-2	0-0	n/a	146	161
Georgia Southern	2 1	2-0 1-0	1-0 1-0	1-0 0-0	0-0 0-0	n/a n/a	174 106	165 63
Greensboro College Hampton	4	3-1	2-0	1-1	0-0	n/a n/a	333	318
High Point	11	5-6	2-3	2-3	1-0	1/a 1-0	836	802
Illinois	1	1-0	0-0	1-0	0-0	n/a	84	80
Indiana State	1	0-1	0-0	0-1	0-0	n/a	55	66
Jacksonville State	2	1-1	1-0	0-1	0-0	n/a	156	148
James Madison	2	1-1	1-0	0-1	0-0	n/a	130	128
Lenoir-Rhyne	1	1-0	1-0	0-0	0-0	n/a	59	35
Liberty	11	8-3	4-1	3-2	1-0	1-0	788	711
Longwood	11	10-1	4-1	5-0	1-0	1-0	879	728
Manhattan College	1	1-0	0-0	1-0	0-0	n/a	94	81
Mars Hill	2	2-0	2-0	0-0	0-0	n/a	210	100
Maryland	1	0-1	0-0	0-1	0-0	n/a	62	82
New Hampshire	1	0-1	0-1	0-0	0-0	n/a	60	65
North Carolina Central		0-2	0-1	0-1	0-0	n/a	123	136
North Carolina State Ohio	1 1	0-1 1-0	0-0	0-1 1-0	0-0	n/a	79 50	87
Ohio State	1	0-1	0-0 0-0	0-1	0-0 0-0	n/a n/a	50 55	49 65
Pfeiffer	2	2-0	2-0	0-1	0-0	n/a	216	158
Presbyterian College	12	11-1	6-0	4-1	1-0	0-0	862	699
Radford	13	6-7	2-3	2-3	2-1	2-1	931	927
Reinhardt University	2	2-0	2-0	0-0	0-0	n/a	207	148
Rio Grande (OH)	1	1-0	1-0	0-0	0-0	n/a	116	84
Roanoke Collegé	1	1-0	1-0	0-0	0-0	n/a	93	74
Savannah State	2	1-1	1-0	0-1	0-0	n/a	126	106
St. Andrews	1	1-0	1-0	0-0	0-0	n/a	80	48
St. Louis	1	1-0	0-0	1-0	0-0	n/a	66	55
South Carolina State	1	1-0	1-0	0-0	0-0	n/a	86	61
Southeastern Louisian		1-1	1-0	0-1	0-0	n/a	137	133
Southern Illinois	1	0-1	0-1	0-0	0-0	n/a	66	81
SIUE	1	1-0	0-0	1-0	0-0	n/a	94	82
Truett-McConnell UNC Asheville	1 14	1-0 8-6	1-0 6-0	0-0 1-5	0-0 1-1	n/a 1_1	106 1.056	78 1,018
USC Upstate	2	0-0 2-0	1-0	1-0	1-1 0-0	1-1 n/a	1,056 161	1,016
Vanderbilt	1	0-1	0-0	0-1	0-0	n/a n/a	79	92
VCU	3	0-1	0-0	0-1	0-0	n/a	180	251
Virginia Intermont	1	1-0	1-0	0-0	0-0	n/a	96	62
Virginia Tech	1	0-1	0-0	0-1	0-0	n/a	63	81
VMI	2	1-1	1-0	0-1	0-0	0-0	102	129
Wofford	2	0-2	0-1	0-1	0-0	n/a	112	132
TOTALS	196	123-73	74-18	40-51	11-6	11-5	14,748	13,731



# WINTHROP BASKETBALL

# TRADITION RICH PROGRAM

### ~NCAA D1 Memeber since 1985~

- 11 Big South Conference Championships (most in conference history)
- 10 NCAA Tournament Appearances (most in conference history and all in last 20 years)
- Most 20-win seasons in Big South history (11)
- Five seasons with 23 or more wins and a Big South record 29 wins in 2006-07
- Most wins all-time by Big South member (539) and most league wins all-time (276)
- Only Big South member to earn an 11, 13 and 14 seed in NCAA Tournament
- First Big South member to win an NCAA Tournament game (defeated 6th seeded Notre Dame 74-64 in 2007)
- Big South record 41 conference tournament wins
- Big South record 13 conference championship game appearances
- 20 winning seasons out of 33 NCAA D1 seasons
- Notable Non-Conference Wins (ACC-Clemson (2), Georgia Tech, Miami, Wake Forest/Big East- Providence, Marquette, Notre Dame/Big 10-Illinois/Big 12-Missouri/SEC-Georgia, Mississippi State, Auburn/Mid-Majors-ODU, Missouri State/Independent-Miami)
- Three AP All-America selections (Greg Lewis, Keon Johnson, Xavier Cooks)
- 41 All-League selections, 36 All-Tournament Team selections



# 2018-19 EAGLE TRENDS

	20
THE EAGLES RECORD Overall: 2-2	
At home: 0-0 On the road: 1-1	
At a neutral site: 0-0 In the Big South: 0-0	
Big South Home: 0-0 Big South Away: 0-0	
Overtime: 0-0 Night games: 2-1	
Day games: 0-1	
Morning Games: 0-0 Win the Opening Tip: 1-0 Less the Opening Tip: 1-2	
Lose the Opening Tip: 1-2 Nationally ranked opponents: 0-0	
Opponents receiving votes: 0-0 Televised games	
ESPN+: 2-1 SECN+: 0-1	
SECN: 0-0 ESPNU: 0-0	
ESPN3: 0-0 Play a team with a record over .500:	1-0
A team with a record below .500: 1-1 A team with a record of .500: 0-1	
Lead at halftime: 2-0 Trail at halftime: 0-2	
Tied at halftime: 0-0 Lead 10+ at halftime: 1-0	
Trail 10+ at halftime: 0-0 Score first: 0-0	
1st possession is a turnover: 1-0 1st possession is a made FG: 0-1	
1st possession is a missed FGA: 1-1 1st possession is a made FT: 0-0	
1st possession is a missed FT: 0-0 Make First Field Goal Attempt: 0-1	
Miss First Field Goal Attempt: 2-1	
SCHEDULED TIME OF TIP/DAY OF (record by time zone, not just EST)	WEEK
Tip at 11 a.m.: 0-0 Tip at 1 p.m.: 0-0	
Tip at 2 p.m.: 0-0 Tip at 2:30 p.m.: 0-1	
Tip at 3 p.m.: 0-0 Tip at 4 p.m.: 0-0	
Tip at 5 p.m.: 0-0 Tip at 6 p.m.: 0-0	
Tip at 7 p.m.: 2-0 Tip at 8 p.m.: 0-0	
Tip at 9:30 p.m.: 0-1 Monday: 0-0	
Tuesday: 1-1	
Wednesday: 0-0 Thursday: 0-0	
Friday: 0-0 Saturday: 1-1 Sunday: 0-0	
Sunday: 0-0	
SCORING Scores between 10-19: 0-0	
20-29 points: 0-0 30-39 points: 0-0	
40-49 points: 0-0 50-59 points: 0-0	
60-69 points: 0-0 70-79 points: 0-2	
80-89 points: 0-0 90-99 points: 1-0	
100-plus points: 1-0 Shoot 10-19 percent from the field: 0-	-0
20-29%: 0-0 30-34%: 0-0	
35-39%: 0-0 40-44%: 0-1	
45-49%: 0-0 50-59%: 1-1	
60-plus: 1-0 Higher FG% than opponent: 2-1	
Lower FG % than opponent: 0-1 FG% is the same: 0-0	
Hit 7 or more threes: 2-1 Hit less than 7 threes: 0-1	
Attempt less than 20 threes: 0-1 Attempt 20 or more threes: 2-1	
Turn ball over less than 10 times: 0-0 10-15 times: 0-1	
16-20 times: 2-1 21-plus: 0-0	
Make more free throws: 1-2 Make fewer free throws: 0-0	
Make same free throws: 1-0 Attempt more free throws: 1-2	

Attempt more free throws: 1-2

9 EAGLE T
Attempt fewer free throws: 1-0 Attempt same free throws: 0-0 Have more rebounds: 2-1 Have fewer rebounds: 0-1 Have same rebounds: 0-0 Have more turnovers: 2-2 Have fewer turnovers: 0-0 Have same turnovers: 0-0 Have same turnovers: 1-0 Have fewer steals: 1-2 Have same steals: 0-0
LATE IN THE GAME(regulation only) Lead with five minutes left: 2-1 Trail with five minutes left: 0-1 Tied with five minutes left: 0-0 Lead with one minute left: 0-0 Lead with one minute left: 0-2 Trail with one minute left: 0-2 Trail with one minute left: 0-1 Bench scores more points: 1-1 Bench scores fewer points: 1-1 Bench scores same points: 0-0 1 Score Double-Figures: 0-0 2 Score Double-Figures: 0-1 4 Score Double-Figures: 0-1 5 Score Double-Figures: 1-0 6 Score Double-Figures: 1-0 7 Score Double-Figures: 1-0
GAMES DECIDED BY  1 point: 0-0 2 points: 0-1 5 points or less: 0-0 6-9 points: 0-0 Double-figures: 2-1
First Basket (POINT) is a Jumper: 0-0 Lay-up/Tip-in: 1-2 Dunk: 0-0 Free Throw: 0-0 Three-Pointer: 1-0
POINTS OFF TURNOVERS Score more off turnovers: 0-0 Outscored off turnovers: 2-1 Tied in points off turnovers: 0-1
POINTS IN PAINT Score more points in paint: 1-1 Outscored in paint: 1-0 Tied in points in paint: 0-1
2ND CHANCE POINTS Score more 2nd chance points: 1-1 Outscored in 2nd chance points: 1-1 Tied in 2nd chance points: 0-0
SCHOOLS FROM North Carolina: 1-0 South Carolina: 0-0 Tennessee: 0-2 Kentucky: 0-0 Georgia: 0-0 Virginia: 0-0 Maryland: 0-0 Illinois: 1-0 Elorida: 0-0

Florida: 0-0

Category
Scoring Offense
Defensive Rebounds
3-Point FG Made
Field Goal Percentage
Free Throws Made
Total Rebounds

3-Point FG Per Game

Total Assists

Total Rebounds Per Game Free Throw Percentage Free Throw Attempts

NATIONAL STATISTICAL RANKING (TOP 75)

Rank 10th (95.3) 12th (33.0)

25th (72) 27th (51.5) 30th (72) 43rd (170)

49th (10.3) 53rd (42.5) 55th (75.8) 57th (95)

74th (60)

(2018-19 / games through Nov. 17)

Year	Overall	Home	Away	Non-Conf.	BSC
18-19	2-2	1-1	1-1	2-2	0-0
17-18	19-12	11-3	7-8	6-5	12-6
16-17	26-7	14-3	12-3	8-4	15-3
15-16	23-9	14-1	7-7	10-4	13-5
14-15	19-13	11-3	6-10	7-7	12-6
13-14	20-13	12-3	5-10	10-7	10-6
12-13	14-17	11-4	2-12	8-7	6-10
11-12	12-20	7-5	4-11	4-10	8-10
10-11	13-17	9-4	4-10	4-8	9-9
09-10	19-14	12-2	6-11	7-8	12-6
08-09	11-19	7-6	4-12	2-10	9-9
07-08	22-12	12-3	6-7	12-8	10-4
06-07	29-5	15-0	12-3	15-5	14-0
05-06	23-8	15-1	7-6	10-5	13-3
04-05	27-6	16-0	9-4	12-5	15-1
03-04	16-12	10-4	5-7	6-5	10-6
02-03	20-10	11-3	9-4	8-6	11-3
01-02	19-12	9-4	7-5	6-7	10-4
00-01	18-13	11-1	5-7	5-9	11-3
99-00	21-9	13-1	6-7	8-5	11-3
98-99	21-8	12-1	7-6	10-6	9-1
97-98	7-20	4-9	4-10	3-11	4-8
96-97	12-15	9-4	3-10	7-6	5-9
95-96	7-19	4-8	3-10	1-11	6-8
94-95	7-20	5-7	2-12	3-8	4-12
93-94	4-23	3-9	1-13	1-8	3-15
92-93	14-16	7-5	4-10	9-5	5-11
91-92	6-22	4-11	2-10	3-11	2-12
90-91	8-20	6-7	2-12	3-10	5-9
89-90	19-10	14-4	5-7	13-4	6-6
88-89	16-13	14-5	2-8	10-5	5-7
87-88	17-13	12-3	5-10	9-6	5-7
86-87	8-20	5-5	3-14	7-12	1-7
85-86	20-9	14-2	5-6	14-6	5-3
Totals	539-447	365-147	172-283	243-236	276-212
(Member	r of NCAA D	l Level On	ly)		
1					
	THE	ACL	EQ! E	ECOL	20
	145	AGL	E2. k	RECOF	לט
	N WIN	TUD	70 (	AL ISE	TIM

THE EAGLES' RECORD							
IN WINT	<b>HROF</b>	COL	ISEUM				
Season	Won	Lost 8 5 4 2 5 3 5 4 7 11 5 9 7 8 4 9 1 1 1 4 3 3 0 1 0 3 6 2 4 5 4 3 3 1 3 3 1	Pct.				
1982-83 1983-84 1984-85 1986-87 1987-88 1988-89 1989-90 1990-91 1991-92 1992-93 1993-94 1994-95 1995-96 1996-97 1997-98 1998-99 1999-00 2000-01	7	8	.467				
1983-84	12	5	.706				
1984-85	11	4	.733				
1985-86	14	2	.875				
1986-87	5	5	.500				
1987-88	12	3	.800				
1988-89	14	5	.737				
1989-90	14	4	.//8				
1990-91	6		.462				
1991-92	4	11	.267				
1992-93	/	5	.583				
1993-94	3	9	.250				
1994-95	5	/	.417				
1995-96	4	Ŏ 4	.333				
1990-97	9 4	4	.092				
1997-90	4 12	9	.300				
1990-99	12		.923				
2000 01	10 11		.929				
2000-01	0	1	.817				
2000-07 2001-02 2002-03 2003-04 2004-05 2005-06 2006-07	11	ر 1	786				
2002-03	11	3	786				
2003-04	16	ñ	1,000				
2005-06	15	1	938				
2006-07	15	'n	1.000				
2007-08	12	š	800				
2008-09	7	6	.538				
2009-10	12	2	.857				
2010-11	9	$\bar{4}$	.692				
2011-12	7	5	.583				
2012-13	11	4	.733				
2013-14	12	3	.800				
2014-15	11	3	.786				
2015-16	7 12 11 14 15 12 14 14 16 16 17 17 17 17 17 17 17 17 17 17 17 17 17		.933				
2016-17	14	3	.824				
2007-08 2008-09 2009-10 2010-11 2011-12 2012-13 2013-14 2014-15 2015-16 2016-17 2017-18 2018-19	11	3	Pct467 .706 .733 .875 .500 .800 .737 .778 .462 .267 .583 .250 .417 .333 .692 .308 .923 .929 .917 .692 .786 .786 1.000 .938 1.000 .938 1.000 .538 .857 .692 .583 .733 .800 .786 .933 .800 .786 .933 .800 .786 .933 .800 .786				
2018-19		1	.500				
31 Years	365	147	.713				

# 2018-19 Extras

		20	10-1
Broman, Smith, Z	CORD ACCORDI Zunic, Anumba, Fer Pickett, Anumba, Fe	guson	NG LINEUP 0-1 2-1
WINTHROP RE	CORD WHEN LE	EADING SCORE	CR IS
Anumba	1-0		
Pickett	1-0		
Smith	0-2		
	ECORD WHEN LE	EADING REBOU	J <b>NDER IS</b>
Anumba	1-0		
Zunic	1-0		
Ferguson	1-2		
WINTHROPRE	CORD WHEN LE	TADER IN ASSI	21 272
Anumba	1-0	ADER III ASSI	31515
Smith	1-0		
Broman	1-1		
Ferguson	0-1		
Pickett	0-1		
WINTHROP RE	CORD WHEN OI	PPONENT	
Shoots less than 3	80%:	0-0	
30-34%:		0-0	
35-39%:		1-0	

0-1

1-0

0-1 0-0

2-2

0-0

1-2

1-0

0-0

1-2

1-1

1-1

<u>PIP</u>	<b>POT</b>	<u>2nd</u>	$\mathbf{FB}$	<b>BENCH</b>
42/40	15/15	6/4	4/11	28/10
36/44	13/28	9/18	14/17	14/33
56/16	11/18	13/7	21/8	61/34
36/36	26/31	0/12	4/4	14/28
170/136	65/92	28/41	43/40	117/105
(42.5/34.0)	(16.2/23.0)	(7.0/10.2)	(10.8/10.0)	(29.2/26.2)
	42/40 36/44 56/16 36/36 170/136	42/40     15/15       36/44     13/28       56/16     11/18       36/36     26/31       170/136     65/92	42/40     15/15     6/4       36/44     13/28     9/18       56/16     11/18     13/7       36/36     26/31     0/12       170/136     65/92     28/41	42/40     15/15     6/4     4/11       36/44     13/28     9/18     14/17       56/16     11/18     13/7     21/8       36/36     26/31     0/12     4/4

### WINTHROP RECORD WHEN OPPONENT HAS...

A 20-point scorer: 1-1 0-0 A 30-point scorer: More than one 20-point scorer: 0-00-0 No players in double-figures: 1 Player in double-figures: 0-0 2 Players in double-figures: 0-0 3 Players in double-figures: 1-1 4 Players in double-figures: 0-05 or more players in double-figures: 1-1 6 or more players in double-figures: 0-0

Scores the first point(s) of 2nd half: 1-0

40-44%:

45-49%:

50-59%:

60-plus:

Makes 25 or more FG:

Makes fewer than 25 FG:

Makes 6 or less 3PT FG:

Makes more than 15 FTs:

**Commits 13 or fewer TOs:** 

**Commits 14 or more TOs:** 

Makes 15 or fewer FTs:

Makes 7 or more 3PT FG:

Margin of Victory/Defeat Breakdown of Eagles' margin of victory													
_1	2	3	4	5	6	7	8	9	10	11-15	16-20	21-25	26+
-	-	-	-	-	-	-	-	-	-	1	_	-	1
Breakdown of Eagles' margin of defeat													
_1_	2	3	4	5	6	7	8	9	10	11-15	16-20	21-25	26-30+
-	1	-	-	-	-	-	-	-	-	1	-	-	-

How Eagles Fare Among All South Carolina D1 Schools (2018-19 - Through 11/17/18)						
Team	W	L	Pct.			
Furman	5	0	1.000			
Clemson	3	0	1.000			
College of Charleston	3	0	1.000			
Wofford	2	1	.667			
Coastal Carolina	3	2	.600			
Presbyterian College	3	2	.600			
Charleston Southern	2	2	.500			
The Citadel	2	2	.500			
South Carolina	2	2	.500			
Winthrop	2	2	.500			
USC Upstate	1	2	.333			
South Carolina St.	1	3	.250			

South Carolina St.	1	3	.250					
RECORDS E	BELOW FROM 200	04-05 TO	PRESEN'	Г ДАҮ				
Winthrop Recor	d At Winthrop Colise	ım When	It Scores					
Since 2004-05 All-Time (D1 level)								
100+:	13-1		21-1	,				
90-99:	16-0		33-1					
80-89:	33-5		70-1					
70-79:	49-6		106-2					
60-69:	37-9		70-44					
50-59:	17-12		22-35					
40-49:	1-6		1-10					
When Winthrop	Allows ( ) Points At W	Vinthrop C	oliseum					
100+:	1-1	•	1-1					
90-99:	2-4		6-15					
80-89:	7-6		15-27					
70-79:	23-10		51-41					
60-69:	46-13		96-35					
50-59:	44-6		87-9					
40-49:	37-2		47-4					
30-39:	2-0		5-0					

# LAST TIME WINTHROP...

Scored 70-79 points 74 vs. ETSU, 11-17-18 (L, 76-74) Scored 80-89 points 82 at High Point, 2-10-18 (W, 82-70) Scored 90-99 points 94, at SIUE, 11-10-18 (W, 94-82) Scored 100+ points 134 vs. Pfeiffer, 11-13-18 (W, 134-99) Both Team Score 100 Points Or More vs. UNC Asheville, 2-26-14 (W, 107-100 in OT) Held opponent to 40-49 points vs. Presbyterian College, 2-7-18 (W, 63-49) Held opponent to 30-39 points vs. Lenoir-Rhyne (35), 11-20-12 (W, 59-35) Held opponent to 20-29 points at College of Charleston (29), 2-26-83 (L, 29-23) Allowed 70-79 points 76 vs. ETSU, 11-17-18 (L, 76-74) Allowed 80-89 points 82 at SIUE, 11-10-18 (W, 94-82) **Allowed 90-99 points** 99 vs. Pfeiffer, 11-13-18 (W, 134-99) Allowed 100 points or more 119 at Auburn, 11-24-17 (L, 119-85) Scored 50 in a half at Longwood, 1-24-18 (54-2nd half) Allowed 50 in a half vs. Pfeiffer, 11-13-18 (57-2nd half) Allowed 60 in a half at Auburn, 11-24-17 (61-2nd half) Scored 60 in a half vs. Pfeiffer, 11-13-18 (61-2nd half) Allowed 60 in a half at Connecticut, 1-2-94 (62-2nd half) Scored 70 in a half vs. Pfeiffer, 11-13-18 (73-1st half) Won in overtime vs. #4 Gardner-Webb, 3-3-17 (W, 80-77 in OT) Lost in overtime at UNC Asheville, 2-9-17 (L, 104-101 in 2OT) Won At The Buzzer at Radford, 2-13-16 (W, 86-84-Johnson GW Jumper) Played In Double-Overtime at UNC Asheville, 2-9-17 (L, 104-101) Played Overtime In Non-Conference Game vs. Furman, 11-30-16 (W, 58-57/OT) Played Overtime In Non-Conference Home Game vs. Furman, 11-30-16 (W, 58-57/OT) Played Overtime In Non-Conference Road Game at Illinois, 11-21-16 (W, 84-80/OT) Played In Back-To-Back Overtime Games: 2014-15 (Dec. 31, won 82-72 over Longwood, Jan. 3 lost 90-87 in double OT to High Point) **Shot 50-59 percent from field** vs. ETSU, 11-17-18 (.500-Lost 76-74) Shot 60 percent or better from field vs. Pfeiffer, 11-13-18 (.597-Won 134-99) An opponent shot 50-59 percent from field at Vanderbilt, 11-6-18 (.540-Lost 92-79) An opponent shot 60 percent ot better from field at Auburn, 11-24-17 (.618-Lost 119-85) Shot 50-59 percent from the field in a half vs. (2) Radford, 3-2-18 (.565-1st half) Shot 60-69 percent from the field in a half vs. ETSU, 11-17-18 (.607-2nd half) Shot 70 percent or better from the field in a half vs. Liberty, 1-16-16 (70%-2nd half)

Pulled down 50 rebounds or more vs. Pfeiffer, 11-13-18 (61)

Allowed 50 or more rebounds vs. New Hampshire, 11-27-16 (51)
Had 40 or more defensive rebounds vs. Pfeiffer, 11-13-18 (52) Had 20 Offensive rebounds vs. Truett-McConnell, 11-20-16 (20)
Allowed opponent 20 Offensive rebounds vs. Pfeiffer, 11-13-18 (+28, Won 134-99)

Outrebounded Opponent by 20
at Hight Point, 2-10-18 (+20, Won 82-70)

Outrebounded by 20
at Colorado State, 11-14-17 (-22, Lost 80-76) Won by 20-29 points vs. UNC Asheville, 1-18-18 (W, 85-58/+27) Won by 30-39 points vs. Pfeiffer, 11-13-18 (W, 134-9/+35) Won by 40-49 points vs. Central Penn, 11-18-17 (W, 106-65/+41)

Won by 50+ points vs. Mars Hill, 11-21-17 (W, 104-49/+55)

Lost by 20-29 points at #21 Maryland, 12-6-14 (L, 82-62/-20) Lost by 30-39 points at Auburn, 11-24-17 (L, 119-85) Lost by 40-49 points vs. Duke, 3-14-02 (L, 84-37/-47) **Lost by 50+ points** at Syracuse, 11-22-96 (L, 106-51/-55) Hit 10 or more threes vs. Pfeiffer, 11-13-18 (15) Hit 15 or more threes vs. Pfeiffer, 11-13-18 (15) Allowed 10 or more threes vs. ETSU, 11-17-18 (10) Allowed 15 or more threes vs. Pfeiffer, 11-13-18 (20) Did not hit a three-pointer in a game vs. Presbyterian College, 2-14-12 (0-8) Held opponent without a three-pointer at Liberty, 1-22-15 (0-10)
Shot 60 percent from three (10 made min.) vs. Charleston Southern, 1-27-16 (17-28/.607%)
Shot 100 percent from FT Line (10 made min.) vs. Coastal Carolina, 2-18-16 (20-20) Shot 50 percent or less from FT Line (15 FTA min.) at Liberty, 2-1-18 (8-for-16/50%) Attempted 30-39 Free Throws at Gardner-Webb, 2-15-18 (25-34) Attempted 40 or more free throws at Manhattan College, 11-15-16 (36-42) Dished Out 20 Assists vs. Pfeiffer, 11-13-18 (22) Had 15 Or More Steals vs. Greensboro College, 12-6-16 (20-One shy of school record) No Steals in a game No games since 1999-2000 (no records before) Had 10 or More Blocks at High Point, 2-10-18 (10) Commit 5 or fewer turnovers in a game at Coastal Carolina, 3-8-15 (5) Commit 20 or more turnovers in a game vs. ETSU, 11-17-18 (20) Commit 30 or more turnovers in a game
No games since 1994-95 (no team game-by-game available prior)
Had 3 players in double-figures at Vanderbilt, 11-6-18 (Smith 21, Ferguson 14, Pickett 13) Had 4 players in double-figures vs. ETSU, 11-17-18 (Smith 26, Ferguson 14, Broman 11, Zunic 10) Had 5 or more players in double-figures at SIUE, 11-10-18 (Pickett 24, Smith 17, Ferguson 13, Anumba 13, Broman 13) Had 6 or more players in double-figures vs. Greensboro College, 12-6-16 (Johnson 20, Cooks 13, Prescott 13, Ferguson 13, Pickett 11, Davenport 11) Had 7 or more players in double-figures vs. Pfeiffer, 11-13-18 (Anumba 19, Pickett 18, Zunic 14, Ferguson 13, Smith 13, Schumacher 13, Broman 10) WINTHROP PLAYER... Score 20-29 Points 11-17-18 vs. ETSU (Nych Smith, 26) Score 30-39 Points 2-15-18 at Gardner-Webb (Xavier Cooks, 36) **Score 40 Or More Points** 2-9-17 at UNC Asheville (Keon Johnson, 40)

Had two players score 20 or more points same game at Manhattan College, 11-15-16 (Davenport 22, Johnson 20) Hit 10 Field Goals Or More Xavier Cooks at Gardner-Webb, 2-15-18 (14-for-23) Made 10 or more free throws Bjorn Broman at High Point, 2-10-18 (11-for-12) Made 5 or more threes Adam Pickett, at SIUE, 11-10-18 (5) Had 20 or more rebounds Xavier Cooks at Longwood (20) Had 20 points, 20 rebounds same game Xavier Cooks at Longwood (21 points, 20 rebounds) Dish Out 10 Or More Assists Reggie Middleton (12, vs. VMI, 1-7-12) Record 5 Or More Steals Adam Pickett (6, vs. Greensboro College, 12-6-16) **Have 5 Or More Blocks** Josh Ferguson vs. ETSU, 11-17-18 (5) Registered A Double-Double (Guard) Kyle Zunic (14 points, 13 rebounds vs. Pfeiffer, 11-13-18) Registered A Double-Double (Forward/Center) Josh Ferguson (13 points, 13 rebounds vs. Longwood, 2-18-18) **Registered A Triple-Double** 

Xavier Cooks (11 points, 15 rebounds, 11 assists vs. Reinhardt, 12-2-17)

# **2018-19 MISC. STATS**

Most First Half Points
Winthrop 73 vs. Pfeiffer
Opponents 47 at Vanderbilt

Fewest First Half Points
Winthrop 30 vs. ETSU
Opponents 35 vs. ETSU

Largest Half Time Lead
Winthrop 31 vs. Pfeiffer
Opponents 7 at Vanderbilt

Largest Deficit in Win Winthrop 6 at SIUE

<u>Largest Lead In Loss</u> Winthrop 9 at Vanderbilt

Most Points 1st OT
Winthrop n/a
Opponents n/a

Most Second Half Points
Winthrop 61 vs. Pfeiffer
Opponents 57 vs. Pfeiffer

Fewest Second Half Points
Winthrop 39 at Vanderbilt
Opponents 40 at SIUE

Largest Margin of VictoryWinthrop35 vs. PfeifferOpponents13 at Vanderbilt

<u>Largest Deficit In Loss</u> Winthrop 16 at Vanderbilt

<u>Largest Lead In Win</u> Winthrop 42 vs. Pfeiffer

Most Points 2nd OT Winthrop n/a Opponents n/a

Орропенко тиа		
First Player To Score Ferguson Zunic	2 2	
First Off The Bench Ukeagbu Awad Zunic	4 1 1	
Points Leader Smith Pickett Anumba Broman Ferguson Zunic Ukaegbu	Sea. 2 1 1 0 0 0 0	Car. 2 6 1 2 2 1 1
Rebound Leader Ferguson Pickett Zunic Awad Ukaegbu	<b>Sea.</b> 2 1 1 0 0	<b>Car.</b> 22 2 1 1
Assist Leader Broman Pickett Smith Ferguson Anumba Zunic	<b>Sea.</b> 2 1 1 1 0	<b>Car.</b> 36 9 5 3 1 3
Steals Leader B. Broman Pickett Falden Ferguson Smith Zunic Awad Ukaegbu	Sea. 2 2 1 0 0 0 0 0	Car. 32 21 3 9 5 3 1 1
Blocks Leader Ferguson Pickett Pupavac Awad B. Broman Ukaegbu Anumba	Sea. 2 2 2 1 1 1	Car. 14 8 3 2 2 6 1
Dunks Ukaegbu Pickett Ferguson Blake Awad	<b>Sea.</b> 2 2 1 0 0	Car. 15 4 56 3

0

Sea.

4

**Car.** 22

10

Awad Pupavec

Ferguson

B. Broman

**Double-Figures** 

Pickett Zunic Anumba Schumacher Awad Falden Ukaegbu	3 2 2 1 0 0	20 10 2 1 5 2
20-29 Points Pickett Smith B. Broman Ferguson	<b>Sea.</b> 1 2 0 0	Car. 3 2 1 1
30+ Points none	Sea.	Car.
40+ Points none	Sea.	Car.
10+ Assists none	Sea.	Car.
10+ Rebounds Zunic Ferguson Pickett	<b>Sea.</b> 1 0 0	<b>Car.</b> 1 7
Zunic Ferguson	1	1
Zunic Ferguson Pickett 20+ Rebounds	1 0 0	1 7 1
Zunic Ferguson Pickett  20+ Rebounds none  5+ Steals	1 0 0 Sea.	1 7 1 Car.
Zunic Ferguson Pickett  20+ Rebounds none  5+ Steals Pickett  Double-Doubles Zunic Ferguson	1 0 0 Sea. Sea. 0	1 7 1 Car. Car. 1 Car. 1

# **✓** Historical Check List

Largest Victory Margin Over Div. I Team 44, vs. VMI (85-41-home, 2007-08)

**Largest Victory Margin All-Time** 97 vs. Johnson & Wales (12-7-96)

Largest Losing Margin To Div. I Team 57 vs. Seton Hall (12-29-90)

**Largest Losing Margin All-Time** 71 vs. Morris (11-29-85)

Longest Winning Streak (All Games) 18 (2004-05)

Longest Winning Streak (Big South Games) 16 (2006-07)

**Longest Losing Streak (All Games)** 13 (1996-97)

Longest Losing Streak (Big South Games) 19 (2003-04 to 2004-05)

Most Wins In A Season All-Time 31 (1980-81)

Most Wins In A Season As Div. I School 29 (2006-07)

Most Losses In A Season All-Time 23 (1993-94)

Fewest Wins In A Season As Div. I School 4 (1993-94)

Most Home Wins All-Time 16 (2004-05)

Most Home Wins As Div. I School 16 (2004-05)

**Most Away Wins All-Time** 12 (1978-79, 2006-07)

Most Away Wins As Div. I School 12 (2006-07)

Most Home Wins In Winthrop Coliseum 16 (2004-05)

Most Big South Conference Wins (Season) 16 (2006-07)

**Most Big South Conference Losses (Season)** 15 (1993-94)

Most Points Scored In A Half All-Time 64 vs. Johnson & Wales (12-7-96)

Most Points Scored In A Half (Div. I) 64 vs. Johnson & Wales (12-7-96)

Fewest Points Scored In A Half (All Games) 6 at College of Charleston (1983)

Fewest Points Scored In A Half (Div. I) 11 vs. Washington St. (3-20-08)

### WINTHROP'S ALL-TIME 30/40-POINT GAMES **40-POINT GAMES** Jan. 10, 1994 at Charleston Southern Jan. 15, 1996 vs. Coastal Carolina Melvin Branham (Jr.) David McMahan 45 42 40 40 40 Feb. 9, 2017 at UNC Asheville Nov. 10, 2006 vs. North Greenville Nov. 29, 1985 vs. Morris College Michael Jenkins Fred McKinnon **30-POINT GAMES** Feb. 4, 2017 vs. Campbell Nov. 18, 1982 vs. Coker College (Clover, SC) Nov. 21, 2016 at Illinois Keon Johnson Mike Gaither Keon Johnson Nov. 27, 2015 at North Carolina State (Raleigh, NC) Dec. 21, 1999 vs. UNC Greensboro Dec. 31, 2016 vs. Radford Jimmy Gavin Greg Lewis Keon Johnson Dec. 31, 2016 vs. Radford Feb. 12, 1998 at Charleston Southern Feb. 15, 2018 at Gardner-Webb Jan. 27, 2016 vs. Charleston Southern Feb. 2, 1985 at Livingstone College Nov. 25, 1980 at Voorhees Jan. 16, 1986 vs. Central Wesleyan College Feb. 4, 1982 vs. Erskine Dec. 10, 1980 at Belmont Abbey Dec. 30, 1995 at Georgia State Nov. 22, 1980 at Morris College Nov. 19, 1980 vs. Allen University Dec. 27, 2011 at Georgia Robbie Waldrop Xavier Cooks Keon Johnson Fred McKinnon Charles Brunson Fred McKinnon Charles Brunson Charles Brunson David McMahan Charles Brunson Charles Brunson Nov. 19, 1980 vs. Allen University Dec. 27, 2011 at Georgia Mar. 6, 2008 vs. UNC Asheville (Big South Tourney Championship game) Feb. 18, 2002 vs. Coastal Carolina Feb. 10, 1990 at Campbell Dec. 28, 1989 at US International Jan. 11, 1981 at Webber College Feb. 13, 2016 at Radford Dec. 31, 2015 vs. Campbell Nov. 24, 2015 at USC Upstate Feb. 24, 2007 at Coastal Carolina Feb. 20, 2006 at Liberty Jan. 27, 1994 at Towson State Andre Jones Michael Jenkins Greg Lewis George Henson Shaun Wise Charles Brunson Keon Johnson Keon Johnson Keon Johnson Torrell Martin Torrell Martin Feb. 24, 2007 at Coastal Carolina Feb. 20, 2006 at Liberty Jan. 27, 1994 at Towson State Feb. 20, 1993 vs. Radford Dec. 13, 1992 vs. The Citadel Jan. 16, 1982 at USC-Aiken Jan. 15, 1981 at USC-Spartanburg Dec. 5, 2017 at Georgia Mar. 3, 2017 vs. #4 Gardner-Webb Mar. 2, 2017 vs. #8 Charleston Southern Jan. 28, 2017 vs. High Point Mar. 6, 2016 vs. UNC Asheville (Buies Creek, NC-Big South Tourney Championship game) Feb. 27, 2016 at Campbell Dec. 4, 2006 at #12 Wisconsin Feb. 12, 1987 at Howard University Nov. 22, 1985 vs. Wingate Feb. 8, 1982 vs. Presbyterian College Dec. 9, 1978 at Erskine Dec. 19, 2015 at Georgia Southern Jan. 3, 2015 vs. High Point Feb. 12, 1999 vs. Charleston Southern Jan. 15, 1979 at Francis Marion Jan. 21, 1995 at UNC Asheville Nov. 23, 1991 vs. Averett College Dec. 15, 1988 vs. East Carolina Feb. 10, 1985 vs. Armstrong State Nov. 18, 1978 vs. Catawba Melvin Branham (Jr.) Mark Hailey (Sr.) Eddie Gay (Sr.) Charles Brunson Charles Brunson Xavier Cooks Keon Johnson Keon Johnson Keon Johnson Jimmy Gavin Jimmy Gavin Torrell Martin Ted Houpt Fred McKinnon Charles Brunson **Donnie Creamer** Keon Johnson Keon Moore Tyson Waterman Ronnie Creamer LaShawn Coulter Mark Hailey (Jr.) Greg Washington Fred McKinnon Ronnie Creamer

### FRESHMAN SINGLE-GAME HIGHS

Robbie Waldrop Keon Johnson Keon Johnson Andre Jones Tyson Waterman Tyrone Walker LaShawn Coulter Andre Jones Keon Johnson Tyson Waterman Mark Hailey Tim Raxter Micheal Anumba	37 27 24 24 22 23 22 21 20 20 20 20	Feb. 12, 1998 Feb. 26, 2014 Dec. 29, 2013 Feb. 4, 2009 Dec. 2, 1995 Mar. 3, 2001 Nov. 26, 1990 Jan. 24, 2009 Nov. 23, 2013 Feb. 29, 1996 Jan. 3, 1990 Feb. 17, 1979 Nov. 13, 2018	at Charleston Southern vs. UNC Asheville at Hampton vs. VMI vs. Clemson vs. Radford, (Big South Championship game) vs. College of Charleston at Coastal Carolina vs. Virginia Intermont vs. UNC Asheville (Big South Tournament) vs. Augusta vs. Newberry vs. Pfeiffer
REBOUNDS Steve Napper Tim Raxter Xavier Cooks Steve Napper Melvin Branham Mike Griffin Phillip Williams Tyrone Walker Tyrone Walker Mark Hailey Mike Griffin Alan Ours	22 14 12 12 12 12 11 11 11 11	Jan. 29, 1994 Feb. 19, 1979 Mar. 8, 2015 Feb. 24, 1994 Feb. 8, 1992 Jan. 25, 1982 Jan. 21, 2004 Mar. 13, 2001 Feb. 3, 2001 Feb. 12, 1990 Jan. 18, 1982 Jan. 11, 1979	at UMBC vs. Presbyterian College at Coastal Carolina (Big South Tournament) vs. Towson State vs. Liberty vs. Warren Wilson vs. Charleston Southern vs. Northwestern State vs Elon vs. Radford vs. Central Wesleyan College vs. Central Wesleyan College
ASSISTS Mike Fayed LaShawn Coulter Chris Gaynor Robbie Dreher Reggie Middleton Chris Gaynor Chris Gaynor Chris Gaynor	11 10 9 8 8 8 8	Feb. 13, 1992 Dec. 15, 1990 Dec. 2, 2004 Feb. 16, 2010 Jan. 24, 2009 Mar. 17, 2005 Jan. 22, 2005 Jan. 15, 2005	vs. VMI at South Carolina State vs. Barton vs. Gardner-Webb at Coastal Carolina vs. #10 Gonzaga (NCAA Tournament) vs. Coastal Carolina vs. Radford

# **TOP 5 GAME HIGHS/LOWS UNDER PAT KELSEY**

TEAM HIGHS	Scoring Margin (D1 opponents only)	12 vs. Rio Grande (OH), 12-28-15
Points Scored (All Games)	+37 at Presbyterian College, 2-25-17	<i>''</i>
134 vs. Pfeiffer, 11-13-18	+27 vs. UNC Asheville, 1-18-18	Blocked Shots
116 vs. Rio Grande (OH), 12-28-15 107 vs. Reinhardt, 12-2-17	vs. Presbyterian College, 2-28-15 +26 vs. Campbell, 2-8-14	11 vs. Liberty, 2-4-15 10 at High Point, 2-10-18
vs. UNC Asheville, 2-26-14	+25 vs. Charleston Southern, 1-27-16	at Charleston Southern, 12-29-16
106 vs. Central Penn, 11-18-17	+24 at Longwood, 2-21-15	9 vs. UNC Asheville, 1-18-18
vs. Greensboro College, 12-6-16		vs. #4 Gardner-Web, 3-3-17
vs. Truett-McConnell, 11-17-15	Field Goals Made 46 vs. Pfeiffer, 11-13-18	vs. Radford, 12-31-16
Points 1st Half (All Games)	45 vs. Rio Grande (OH), 12-28-15	vs. High Point, 1-14-16 vs. Reinhardt, 12-21-14
73 vs. Pfeiffer, 11-13-18	44 vs. Reinhardt, 12-2-17	vs. Savannah St., 12-1-14
60 vs. Hampton, 11-14-15	42 vs. Greensboro College, 12-6-16	
59 vs. Central Penn, 11-18-17	39 vs. Virginia Intermont, 11-23-13	Turnovers
55 at UNC Asheville, 1-6-16 54 vs. Reinhardt, 12-2-17	Field Goals Attempted	25 at High Point, 2-10-18 vs. High Point, 12-30-17
54 VS. Reiffilaldt, 12-2-17	80 vs. Reindhardt, 12-2-17	at #14 VCU, 11-16-13
Points 2nd Half (All Games)	vs. Greensboro College, 12-6-16	22 at UNC Asheville, 1-6-16
64 vs. Rio Grande (OH), 12-28-15	77 vs. Pfeiffer, 11-13-18	21 vs. Savannah St., 12-1-14
61 vs. Pfeiffer, 11-13-18 59 vs. Truett-McConnell, 11-17-15	72 vs. Rio Grande (OH), 12-28-15 71 vs. Mars Hill. 11-21-17	at Hampton, 12-29-13
59 vs. Truett-McConnell, 11-17-15 57 at Alabama State, 12-16-17	71 vs. Mars Hill, 11-21-17 vs. UNC Asheville, 3-6-16	vs. VCU, 11-17-13
vs. Charleston Southern, 1-27-16	vo. 011071011011110, 0 0 10	Fouls
	Field Goal Percentage	34 at Manhattan College, 11-15-16
Points Scored (Big South Only)	.667 vs. Reinhardt, 12-21-14	31 at Clemson, 11-17-14
107 vs. UNC Asheville (OT), 2-26-14 101 at UNC Asheville, 2-9-17	.625 vs. Rio Grande (OH), 12-28-15 .604 at Radford, 2-13-16	at Hampton, 12-29-13 30 at VCU, 11-16-13
97 vs. Charleston Southern, 1-27-16	.597 vs. Pfeiffer, 11-13-18	29 at Gardner-Webb, 2-19-13
90 vs. Gardner-Webb, 1-15-18	.596 vs. UNC Asheville, 2-18-15	
88 vs. Longwood, 2-11-16		TEAM LOWS
vs. Campbell, 2-8-14	Free Throws Made  36 at Manhattan College, 11-15-16	Points Scored 47 at Dayton, 1-1-14
Points 1st Half (Big South Only)	34 at Hampton, 12-29-13	vs. Charleston Southern, 3-7-13
55 at UNC Asheville, 1-6-16	29 vs. Radford, 1-30-16	50 at Campbell, 2-26-15
53 vs. UNC Asheville, 2-26-14	28 at High Point, 2-10-18	at Ohio 12-15-12
51 at Campbell, 2-27-16 48 vs. Radford, 1-30-16	vs. Presbyterian College, 12-5-15 vs. Truett-McConnell, 11-17-15	vs. Hampton 12-30-12
48 vs. Radford, 1-30-16 at Longwood, 1-24-16	vs. Truett-McConnell, 11-17-15	51 vs. Gardner-Webb, 1-14-15
vs. UNC Asheville, 3-8-14	Free Throws Attempted	Points 1st Half
	42 at Manhattan College, 11-15-16	17 vs. Wofford, 12-21-13
Points 2nd Half (Big South Only)	41 vs. Presbyterian College, 12-5-15	vs. Lenoir-Rhyne, 11-20-12
57 vs. Charleston Southern, 1-27-16 56 vs. Campbell, 12-31-15	40 vs. Radford, 1-30-16 vs. Appalachian State, 12-16-13	19 at VCU, 12-19-17 at Wofford, 11-28-12
54 at Longwood, 1-24-18	39 vs. Truett-McConnell, 11-17-15	20 at Ohio, 12-15-12
52 vs. Gardner-Webb, 1-15-18	· · · · · · · · · · · · · · · · · · ·	
51 at Liberty, 2-2-16	Free Throw Percentage (10 made)	Points 2nd Half
at Longwood, 2-21-15	1.000 vs. Coastal Carolina, 2-18-16 (20-20)	18 vs. (2) Radford, 3-2-18
Points Allowed (All Games)	vs. Liberty, 3-5-14 (21-21) .952 at Georgia Southern, 12-19-15 (20-21)	19 at Dayton, 1-1-14 22 at Gardner-Webb, 2-19-13
101 at Hampton (2OT), 12-29-13	.900 vs. Pfeiffer, 11-13-18 (27-30)	at VMI, 1-12-13
100 vs. UNC Asheville (OT), 2-26-14	.895 at Hampton, 12-29-13 (34-38)	23 vs. Radford, 3-5-13
99 vs. Pfeiffer, 11-13-18		
	Three resist Field Cools Made	Field Cools Made
95 vs. Hampton, 11-14-15	Three-point Field Goals Made	Field Goals Made
	19 vs. Central Penn, 11-18-17	15 vs. Gardner-Webb, 1-14-15
95 vs. Hampton, 11-14-15		
95 vs. Hampton, 11-14-15 92 at VCU, 11-16-13 Points Allowed 1st Half (All Games) 53 at Radford, 1-3-18	19 vs. Central Penn, 11-18-17 17 at High Point, 1-4-17 vs. Charleston Southern, 1-27-16 16 at Presbyterian College, 2-25-17	15 vs. Gardner-Webb, 1-14-15 16 at Ohio, 12-15-12 vs. Charleston Southern, 3-7-13 17 at Dayton, 1-1-14
95 vs. Hampton, 11-14-15 92 at VCU, 11-16-13 Points Allowed 1st Half (All Games) 53 at Radford, 1-3-18 at Florida State, 11-18-16	19 vs. Central Penn, 11-18-17 17 at High Point, 1-4-17 vs. Charleston Southern, 1-27-16	15 vs. Gardner-Webb, 1-14-15 16 at Ohio, 12-15-12 vs. Charleston Southern, 3-7-13 17 at Dayton, 1-1-14 18 vs. SE Louisiana, 2-23-13
95 vs. Hampton, 11-14-15 92 at VCU, 11-16-13  Points Allowed 1st Half (All Games) 53 at Radford, 1-3-18 at Florida State, 11-18-16 vs. UNC Asheville, 2-26-14	19 vs. Central Penn, 11-18-17 17 at High Point, 1-4-17 vs. Charleston Southern, 1-27-16 16 at Presbyterian College, 2-25-17 vs. Longwood, 2-11-16	15 vs. Gardner-Webb, 1-14-15 16 at Ohio, 12-15-12 vs. Charleston Southern, 3-7-13 17 at Dayton, 1-1-14 18 vs. SE Louisiana, 2-23-13 at Gardner-Webb, 2-19-13
95 vs. Hampton, 11-14-15 92 at VCU, 11-16-13  Points Allowed 1st Half (All Games) 53 at Radford, 1-3-18 at Florida State, 11-18-16 vs. UNC Asheville, 2-26-14 50 at Campbell, 1-6-18	19 vs. Central Penn, 11-18-17 17 at High Point, 1-4-17 vs. Charleston Southern, 1-27-16 16 at Presbyterian College, 2-25-17 vs. Longwood, 2-11-16  Three-point Field Goal Attempts	15 vs. Gardner-Webb, 1-14-15 16 at Ohio, 12-15-12 vs. Charleston Southern, 3-7-13 17 at Dayton, 1-1-14 18 vs. SE Louisiana, 2-23-13 at Gardner-Webb, 2-19-13 vs. Coastal Carolina, 1-30-13
95 vs. Hampton, 11-14-15 92 at VCU, 11-16-13  Points Allowed 1st Half (All Games) 53 at Radford, 1-3-18 at Florida State, 11-18-16 vs. UNC Asheville, 2-26-14 50 at Campbell, 1-6-18 vs. Alabama State, 12-22-15	19 vs. Central Penn, 11-18-17 17 at High Point, 1-4-17 vs. Charleston Southern, 1-27-16 16 at Presbyterian College, 2-25-17 vs. Longwood, 2-11-16  Three-point Field Goal Attempts 37 vs. Reinhardt, 12-2-17 36 at Colorado State, 11-14-17	15 vs. Gardner-Webb, 1-14-15 16 at Ohio, 12-15-12 vs. Charleston Southern, 3-7-13 17 at Dayton, 1-1-14 18 vs. SE Louisiana, 2-23-13 at Gardner-Webb, 2-19-13 vs. Coastal Carolina, 1-30-13 vs. VCU, 11-17-12
95 vs. Hampton, 11-14-15 92 at VCU, 11-16-13  Points Allowed 1st Half (All Games) 53 at Radford, 1-3-18 at Florida State, 11-18-16 vs. UNC Asheville, 2-26-14 50 at Campbell, 1-6-18 vs. Alabama State, 12-22-15  Points Allowed 2nd Half (All Games)	19 vs. Central Penn, 11-18-17 17 at High Point, 1-4-17 vs. Charleston Southern, 1-27-16 16 at Presbyterian College, 2-25-17 vs. Longwood, 2-11-16  Three-point Field Goal Attempts 37 vs. Reinhardt, 12-2-17 36 at Colorado State, 11-14-17 vs. Longwood, 1-7-17	15 vs. Gardner-Webb, 1-14-15 16 at Ohio, 12-15-12 vs. Charleston Southern, 3-7-13 17 at Dayton, 1-1-14 18 vs. SE Louisiana, 2-23-13 at Gardner-Webb, 2-19-13 vs. Coastal Carolina, 1-30-13 vs. VCU, 11-17-12  Field Goals Attempted
95 vs. Hampton, 11-14-15 92 at VCU, 11-16-13  Points Allowed 1st Half (All Games) 53 at Radford, 1-3-18 at Florida State, 11-18-16 vs. UNC Asheville, 2-26-14 50 at Campbell, 1-6-18 vs. Alabama State, 12-22-15  Points Allowed 2nd Half (All Games) 57 vs. Pfeiffer, 11-13-18	19 vs. Central Penn, 11-18-17 17 at High Point, 1-4-17 vs. Charleston Southern, 1-27-16 16 at Presbyterian College, 2-25-17 vs. Longwood, 2-11-16  Three-point Field Goal Attempts 37 vs. Reinhardt, 12-2-17 36 at Colorado State, 11-14-17 vs. Longwood, 1-7-17 35 vs. Longwood, 2-11-16	15 vs. Gardner-Webb, 1-14-15 16 at Ohio, 12-15-12 vs. Charleston Southern, 3-7-13 17 at Dayton, 1-1-14 18 vs. SE Louisiana, 2-23-13 at Gardner-Webb, 2-19-13 vs. Coastal Carolina, 1-30-13 vs. VCU, 11-17-12  Field Goals Attempted 39 at Presbyterian College, 2-16-13
95 vs. Hampton, 11-14-15 92 at VCU, 11-16-13  Points Allowed 1st Half (All Games) 53 at Radford, 1-3-18 at Florida State, 11-18-16 vs. UNC Asheville, 2-26-14 50 at Campbell, 1-6-18 vs. Alabama State, 12-22-15  Points Allowed 2nd Half (All Games) 57 vs. Pfeiffer, 11-13-18 54 vs. Campbell, 12-31-15	19 vs. Central Penn, 11-18-17 17 at High Point, 1-4-17 vs. Charleston Southern, 1-27-16 16 at Presbyterian College, 2-25-17 vs. Longwood, 2-11-16  Three-point Field Goal Attempts 37 vs. Reinhardt, 12-2-17 36 at Colorado State, 11-14-17 vs. Longwood, 1-7-17 35 vs. Longwood, 2-11-16 34 vs. Pfeiffer, 11-13-18	15 vs. Gardner-Webb, 1-14-15 16 at Ohio, 12-15-12 vs. Charleston Southern, 3-7-13 17 at Dayton, 1-1-14 18 vs. SE Louisiana, 2-23-13 at Gardner-Webb, 2-19-13 vs. Coastal Carolina, 1-30-13 vs. VCU, 11-17-12  Field Goals Attempted 39 at Presbyterian College, 2-16-13 at Gardner-Webb, 2-19-13
95 vs. Hampton, 11-14-15 92 at VCU, 11-16-13  Points Allowed 1st Half (All Games) 53 at Radford, 1-3-18 at Florida State, 11-18-16 vs. UNC Asheville, 2-26-14 50 at Campbell, 1-6-18 vs. Alabama State, 12-22-15  Points Allowed 2nd Half (All Games) 57 vs. Pfeiffer, 11-13-18 54 vs. Campbell, 12-31-15 at UNC Asheville, 1-14-15 at Maryland, 12-6-14	19 vs. Central Penn, 11-18-17 17 at High Point, 1-4-17 vs. Charleston Southern, 1-27-16 16 at Presbyterian College, 2-25-17 vs. Longwood, 2-11-16  Three-point Field Goal Attempts 37 vs. Reinhardt, 12-2-17 36 at Colorado State, 11-14-17 vs. Longwood, 1-7-17 35 vs. Longwood, 2-11-16 34 vs. Pfeiffer, 11-13-18 at High Point, 1-4-17	15 vs. Gardner-Webb, 1-14-15 16 at Ohio, 12-15-12 vs. Charleston Southern, 3-7-13 17 at Dayton, 1-1-14 18 vs. SE Louisiana, 2-23-13 at Gardner-Webb, 2-19-13 vs. Coastal Carolina, 1-30-13 vs. VCU, 11-17-12  Field Goals Attempted 39 at Presbyterian College, 2-16-13 42 at Gardner-Webb, 2-19-13 vs. SE Louisiana, 2-23-13 (four times most recent vs. Charleston
95 vs. Hampton, 11-14-15 92 at VCU, 11-16-13  Points Allowed 1st Half (All Games) 53 at Radford, 1-3-18 at Florida State, 11-18-16 vs. UNC Asheville, 2-26-14 50 at Campbell, 1-6-18 vs. Alabama State, 12-22-15  Points Allowed 2nd Half (All Games) 57 vs. Pfeiffer, 11-13-18 54 vs. Campbell, 12-31-15 at UNC Asheville, 1-14-15 at Maryland, 12-6-14 vs. UNC Asheville, 3-6-16	19 vs. Central Penn, 11-18-17 17 at High Point, 1-4-17 vs. Charleston Southern, 1-27-16 16 at Presbyterian College, 2-25-17 vs. Longwood, 2-11-16  Three-point Field Goal Attempts 37 vs. Reinhardt, 12-2-17 36 at Colorado State, 11-14-17 vs. Longwood, 1-7-17 35 vs. Longwood, 2-11-16 34 vs. Pfeiffer, 11-13-18 at High Point, 1-4-17  Three-point Field Goal Percentage (7 made)	15 vs. Gardner-Webb, 1-14-15 16 at Ohio, 12-15-12 vs. Charleston Southern, 3-7-13 17 at Dayton, 1-1-14 18 vs. SE Louisiana, 2-23-13 at Gardner-Webb, 2-19-13 vs. Coastal Carolina, 1-30-13 vs. VCU, 11-17-12  Field Goals Attempted 39 at Presbyterian College, 2-16-13 42 at Gardner-Webb, 2-19-13 vs. SE Louisiana, 2-23-13
95 vs. Hampton, 11-14-15 92 at VCU, 11-16-13  Points Allowed 1st Half (All Games) 53 at Radford, 1-3-18 at Florida State, 11-18-16 vs. UNC Asheville, 2-26-14 50 at Campbell, 1-6-18 vs. Alabama State, 12-22-15  Points Allowed 2nd Half (All Games) 57 vs. Pfeiffer, 11-13-18 54 vs. Campbell, 12-31-15 at UNC Asheville, 1-14-15 at Maryland, 12-6-14	19 vs. Central Penn, 11-18-17 17 at High Point, 1-4-17 vs. Charleston Southern, 1-27-16 16 at Presbyterian College, 2-25-17 vs. Longwood, 2-11-16  Three-point Field Goal Attempts 37 vs. Reinhardt, 12-2-17 36 at Colorado State, 11-14-17 vs. Longwood, 1-7-17 35 vs. Longwood, 1-7-17 35 vs. Longwood, 2-11-16 34 vs. Pfeiffer, 11-13-18 at High Point, 1-4-17  Three-point Field Goal Percentage (7 made) .607 vs. Charleston Southern, 1-27-16 (17-28)	15 vs. Gardner-Webb, 1-14-15 16 at Ohio, 12-15-12 vs. Charleston Southern, 3-7-13 17 at Dayton, 1-1-14 18 vs. SE Louisiana, 2-23-13 at Gardner-Webb, 2-19-13 vs. Coastal Carolina, 1-30-13 vs. VCU, 11-17-12  Field Goals Attempted 39 at Presbyterian College, 2-16-13 42 at Gardner-Webb, 2-19-13 vs. SE Louisiana, 2-23-13 45 (four times most recent vs. Charleston So. 2-13-13)
95 vs. Hampton, 11-14-15 92 at VCU, 11-16-13  Points Allowed 1st Half (All Games) 53 at Radford, 1-3-18 at Florida State, 11-18-16 vs. UNC Asheville, 2-26-14 50 at Campbell, 1-6-18 vs. Alabama State, 12-22-15  Points Allowed 2nd Half (All Games) 57 vs. Pfeiffer, 11-13-18 vs. Campbell, 12-31-15 at UNC Asheville, 1-14-15 at Maryland, 12-6-14 53 vs. UNC Asheville, 3-6-16 50 at Dayton, 12-3-16	19 vs. Central Penn, 11-18-17 17 at High Point, 1-4-17 vs. Charleston Southern, 1-27-16 16 at Presbyterian College, 2-25-17 vs. Longwood, 2-11-16  Three-point Field Goal Attempts 37 vs. Reinhardt, 12-2-17 36 at Colorado State, 11-14-17 vs. Longwood, 1-7-17 35 vs. Longwood, 2-11-16 34 vs. Pfeiffer, 11-13-18 at High Point, 1-4-17  Three-point Field Goal Percentage (7 made) .607 vs. Charleston Southern, 1-27-16 (17-28) .594 vs. Central Penn, 11-18-17 (19-32)	15 vs. Gardner-Webb, 1-14-15 16 at Ohio, 12-15-12 vs. Charleston Southern, 3-7-13 17 at Dayton, 1-1-14 18 vs. SE Louisiana, 2-23-13 at Gardner-Webb, 2-19-13 vs. Coastal Carolina, 1-30-13 vs. VCU, 11-17-12  Field Goals Attempted 39 at Presbyterian College, 2-16-13 42 at Gardner-Webb, 2-19-13 vs. SE Louisiana, 2-23-13 (four times most recent vs. Charleston So. 2-13-13)  Field Goal Percentage
95 vs. Hampton, 11-14-15 92 at VCU, 11-16-13  Points Allowed 1st Half (All Games) 53 at Radford, 1-3-18 at Florida State, 11-18-16 vs. UNC Asheville, 2-26-14 50 at Campbell, 1-6-18 vs. Alabama State, 12-22-15  Points Allowed 2nd Half (All Games) 57 vs. Pfeiffer, 11-13-18 54 vs. Campbell, 12-31-15 at UNC Asheville, 1-14-15 at Maryland, 12-6-14 53 vs. UNC Asheville, 3-6-16 50 at Dayton, 12-3-16  Points Allowed (Big South Only) 100 at Florida State, 11-18-16	19 vs. Central Penn, 11-18-17 17 at High Point, 1-4-17 vs. Charleston Southern, 1-27-16 16 at Presbyterian College, 2-25-17 vs. Longwood, 2-11-16  Three-point Field Goal Attempts 37 vs. Reinhardt, 12-2-17 36 at Colorado State, 11-14-17 vs. Longwood, 1-7-17 35 vs. Longwood, 1-7-17 35 vs. Longwood, 2-11-16 34 vs. Pfeiffer, 11-13-18 at High Point, 1-4-17  Three-point Field Goal Percentage (7 made) .607 vs. Charleston Southern, 1-27-16 (17-28)	15 vs. Gardner-Webb, 1-14-15 16 at Ohio, 12-15-12 vs. Charleston Southern, 3-7-13 17 at Dayton, 1-1-14 18 vs. SE Louisiana, 2-23-13 at Gardner-Webb, 2-19-13 vs. Coastal Carolina, 1-30-13 vs. VCU, 11-17-12  Field Goals Attempted 39 at Presbyterian College, 2-16-13 42 at Gardner-Webb, 2-19-13 vs. SE Louisiana, 2-23-13 45 (four times most recent vs. Charleston So. 2-13-13)  Field Goal Percentage 278 vs. Gardner-Webb, 1-14-15 317 vs. VMI, 1-25-14
95 vs. Hampton, 11-14-15 92 at VCU, 11-16-13  Points Allowed 1st Half (All Games) 53 at Radford, 1-3-18 at Florida State, 11-18-16 vs. UNC Asheville, 2-26-14 50 at Campbell, 1-6-18 vs. Alabama State, 12-22-15  Points Allowed 2nd Half (All Games) 57 vs. Pfeiffer, 11-13-18 54 vs. Campbell, 12-31-15 at UNC Asheville, 1-14-15 at Maryland, 12-6-14 53 vs. UNC Asheville, 3-6-16 50 at Dayton, 12-3-16  Points Allowed (Big South Only) 100 at Florida State, 11-18-16 100 vs. UNC Asheville (OT), 2-26-14	19 vs. Central Penn, 11-18-17 17 at High Point, 1-4-17 vs. Charleston Southern, 1-27-16 16 at Presbyterian College, 2-25-17 vs. Longwood, 2-11-16  Three-point Field Goal Attempts 37 vs. Reinhardt, 12-2-17 36 at Colorado State, 11-14-17 vs. Longwood, 1-7-17 35 vs. Longwood, 1-7-17 35 vs. Longwood, 2-11-16 34 vs. Pfeiffer, 11-13-18 at High Point, 1-4-17  Three-point Field Goal Percentage (7 made) .607 vs. Charleston Southern, 1-27-16 (17-28) .594 vs. Central Penn, 11-18-17 (19-32) .556 vs. Reinhardt, 12-21-14 (10-18)	15 vs. Gardner-Webb, 1-14-15 16 at Ohio, 12-15-12 vs. Charleston Southern, 3-7-13 17 at Dayton, 1-1-14 18 vs. SE Louisiana, 2-23-13 at Gardner-Webb, 2-19-13 vs. Coastal Carolina, 1-30-13 vs. VCU, 11-17-12  Field Goals Attempted 39 at Presbyterian College, 2-16-13 42 at Gardner-Webb, 2-19-13 vs. SE Louisiana, 2-23-43 45 (four times most recent vs. Charleston So. 2-13-13)  Field Goal Percentage .278 vs. Gardner-Webb, 1-14-15 .317 vs. VMI, 1-25-14 .320 s. Charleston Southern, 3-7-13
95 vs. Hampton, 11-14-15 92 at VCU, 11-16-13  Points Allowed 1st Half (All Games) 53 at Radford, 1-3-18 at Florida State, 11-18-16 vs. UNC Asheville, 2-26-14 50 at Campbell, 1-6-18 vs. Alabama State, 12-22-15  Points Allowed 2nd Half (All Games) 57 vs. Pfeiffer, 11-13-18 54 vs. Campbell, 12-31-15 at UNC Asheville, 1-14-15 at Maryland, 12-6-14 53 vs. UNC Asheville, 3-6-16 50 at Dayton, 12-3-16  Points Allowed (Big South Only) 100 at Florida State, 11-18-16 100 vs. UNC Asheville (OT), 2-26-14 90 vs. Campbell, 12-31-15	19 vs. Central Penn, 11-18-17 17 at High Point, 1-4-17 vs. Charleston Southern, 1-27-16 16 at Presbyterian College, 2-25-17 vs. Longwood, 2-11-16  Three-point Field Goal Attempts 37 vs. Reinhardt, 12-2-17 36 at Colorado State, 11-14-17 vs. Longwood, 1-7-17 35 vs. Longwood, 2-11-16 34 vs. Pfeiffer, 11-13-18 at High Point, 1-4-17  Three-point Field Goal Percentage (7 made) .607 vs. Charleston Southern, 1-27-16 (17-28) vs. Central Penn, 11-18-17 (19-32) .556 vs. Reinhardt, 12-21-14 (10-18) vs. UNC Asheville, 2-26-14 (15-27) .550 vs. Presbyterian College, 3-1-14 (11-20)	15 vs. Gardner-Webb, 1-14-15 16 at Ohio, 12-15-12 vs. Charleston Southern, 3-7-13 17 at Dayton, 1-1-14 18 vs. SE Louisiana, 2-23-13 at Gardner-Webb, 2-19-13 vs. Coastal Carolina, 1-30-13 vs. VCU, 11-17-12  Field Goals Attempted 39 at Presbyterian College, 2-16-13 42 at Gardner-Webb, 2-19-13 vs. SE Louisiana, 2-23-13 43 vs. SE Louisiana, 2-23-13 45 (four times most recent vs. Charleston So. 2-13-13)  Field Goal Percentage 278 vs. Gardner-Webb, 1-14-15 317 vs. VMI, 1-25-14 320 vs. Charleston Southern, 3-7-13 (16-50)
95 vs. Hampton, 11-14-15 92 at VCU, 11-16-13  Points Allowed 1st Half (All Games) 53 at Radford, 1-3-18 at Florida State, 11-18-16 vs. UNC Asheville, 2-26-14 50 at Campbell, 1-6-18 vs. Alabama State, 12-22-15  Points Allowed 2nd Half (All Games) 57 vs. Pfeiffer, 11-13-18 54 vs. Campbell, 12-31-15 at UNC Asheville, 1-14-15 at Maryland, 12-6-14 53 vs. UNC Asheville, 3-6-16 50 at Dayton, 12-3-16  Points Allowed (Big South Only) 100 at Florida State, 11-18-16 100 vs. UNC Asheville (OT), 2-26-14 90 vs. Campbell, 12-31-15 vs. High Point (2OT), 1-3-15	19 vs. Central Penn, 11-18-17 17 at High Point, 1-4-17 vs. Charleston Southern, 1-27-16 18 at Presbyterian College, 2-25-17 vs. Longwood, 2-11-16  Three-point Field Goal Attempts 37 vs. Reinhardt, 12-2-17 36 at Colorado State, 11-14-17 vs. Longwood, 1-7-17 35 vs. Longwood, 2-11-16 34 vs. Pfeiffer, 11-13-18 at High Point, 1-4-17  Three-point Field Goal Percentage (7 made) .607 vs. Charleston Southern, 1-27-16 (17-28) .594 vs. Central Penn, 11-18-17 (19-32) vs. Eeinhardt, 12-21-14 (10-18) vs. UNC Asheville, 2-26-14 (15-27) .550 vs. Presbyterian College, 3-1-14 (11-20)  Rebounds	15 vs. Gardner-Webb, 1-14-15 16 at Ohio, 12-15-12 vs. Charleston Southern, 3-7-13 17 at Dayton, 1-1-14 18 vs. SE Louisiana, 2-23-13 at Gardner-Webb, 2-19-13 vs. Coastal Carolina, 1-30-13 vs. VCU, 11-17-12  Field Goals Attempted 39 at Presbyterian College, 2-16-13 42 at Gardner-Webb, 2-19-13 vs. SE Louisiana, 2-23-13 45 (four times most recent vs. Charleston So. 2-13-13)  Field Goal Percentage 278 vs. Gardner-Webb, 1-14-15 317 vs. VMI, 1-25-14 320 vs. Charleston Southern, 3-7-13 (16-50) 322 at Indiana State, 11-13-12 (19-59)
95 vs. Hampton, 11-14-15 92 at VCU, 11-16-13  Points Allowed 1st Half (All Games) 53 at Radford, 1-3-18 at Florida State, 11-18-16 vs. UNC Asheville, 2-26-14 50 at Campbell, 1-6-18 vs. Alabama State, 12-22-15  Points Allowed 2nd Half (All Games) 57 vs. Pfeiffer, 11-13-18 54 vs. Campbell, 12-31-15 at UNC Asheville, 1-14-15 at Maryland, 12-6-14 53 vs. UNC Asheville, 3-6-16 50 at Dayton, 12-3-16  Points Allowed (Big South Only) 100 at Florida State, 11-18-16 100 vs. UNC Asheville (OT), 2-26-14 90 vs. Campbell, 12-31-15	19 vs. Central Penn, 11-18-17 17 at High Point, 1-4-17 vs. Charleston Southern, 1-27-16 16 at Presbyterian College, 2-25-17 vs. Longwood, 2-11-16  Three-point Field Goal Attempts 37 vs. Reinhardt, 12-2-17 36 at Colorado State, 11-14-17 vs. Longwood, 1-7-17 35 vs. Longwood, 2-11-16 34 vs. Pfeiffer, 11-13-18 at High Point, 1-4-17  Three-point Field Goal Percentage (7 made) .607 vs. Charleston Southern, 1-27-16 (17-28) vs. Central Penn, 11-18-17 (19-32) .556 vs. Reinhardt, 12-21-14 (10-18) vs. UNC Asheville, 2-26-14 (15-27) .550 vs. Presbyterian College, 3-1-14 (11-20)	15 vs. Gardner-Webb, 1-14-15 16 at Ohio, 12-15-12 vs. Charleston Southern, 3-7-13 17 at Dayton, 1-1-14 18 vs. SE Louisiana, 2-23-13 at Gardner-Webb, 2-19-13 vs. Coastal Carolina, 1-30-13 vs. VCU, 11-17-12  Field Goals Attempted 39 at Presbyterian College, 2-16-13 42 at Gardner-Webb, 2-19-13 43 vs. SE Louisiana, 2-23-13 45 (four times most recent vs. Charleston So. 2-13-13)  Field Goal Percentage 278 vs. Gardner-Webb, 1-14-15 317 vs. VMI, 1-25-14 320 vs. Charleston Southern, 3-7-13 (16-50) 322 at Indiana State, 11-13-12 (19-59) at Gardner-Webb, 1-20-16 (22-67)
95 vs. Hampton, 11-14-15 92 at VCU, 11-16-13  Points Allowed 1st Half (All Games) 53 at Radford, 1-3-18 at Florida State, 11-18-16 vs. UNC Asheville, 2-26-14 50 at Campbell, 1-6-18 vs. Alabama State, 12-22-15  Points Allowed 2nd Half (All Games) 57 vs. Pfeiffer, 11-13-18 54 vs. Campbell, 12-31-15 at UNC Asheville, 1-14-15 at Maryland, 12-6-14 53 vs. UNC Asheville, 3-6-16 50 at Dayton, 12-3-16  Points Allowed (Big South Only) 100 at Florida State, 11-18-16 100 vs. UNC Asheville (OT), 2-26-14 vs. High Point (2OT), 1-3-15 88 at Campbell, 12-31-15 vs. High Point (2OT), 1-3-15 at Liberty, 2-2-16	19 vs. Central Penn, 11-18-17 17 at High Point, 1-4-17 vs. Charleston Southern, 1-27-16 16 at Presbyterian College, 2-25-17 vs. Longwood, 2-11-16  Three-point Field Goal Attempts 37 vs. Reinhardt, 12-2-17 36 at Colorado State, 11-14-17 vs. Longwood, 1-7-17 35 vs. Longwood, 2-11-16 34 vs. Pfeiffer, 11-13-18 at High Point, 1-4-17  Three-point Field Goal Percentage (7 made) .607 vs. Charleston Southern, 1-27-16 (17-28) .594 vs. Central Penn, 11-18-17 (19-32) vs. Central Penn, 11-18-17 (19-32) vs. Reinhardt, 12-21-14 (10-18) vs. UNC Asheville, 2-26-14 (15-27) vs. Presbyterian College, 3-1-14 (11-20)  Rebounds 61 vs. Pfeiffer, 11-13-18 56 vs. Mars Hill, 11-21-17 52 vs. Hampton, 12-30-12	15 vs. Gardner-Webb, 1-14-15 16 at Ohio, 12-15-12 vs. Charleston Southern, 3-7-13 17 at Dayton, 1-1-14 18 vs. SE Louisiana, 2-23-13 at Gardner-Webb, 2-19-13 vs. Coastal Carolina, 1-30-13 vs. VCU, 11-17-12  Field Goals Attempted 39 at Presbyterian College, 2-16-13 42 at Gardner-Webb, 2-19-13 vs. SE Louisiana, 2-23-13 45 (four times most recent vs. Charleston So. 2-13-13)  Field Goal Percentage 278 vs. Gardner-Webb, 1-14-15 317 vs. VMI, 1-25-14 320 vs. Charleston Southern, 3-7-13 (16-50) 322 at Indiana State, 11-13-12 (19-59) 328 at Gardner-Webb, 1-20-16 (22-67)
95 vs. Hampton, 11-14-15 92 at VCU, 11-16-13  Points Allowed 1st Half (All Games) 53 at Radford, 1-3-18 at Florida State, 11-18-16 vs. UNC Asheville, 2-26-14 50 at Campbell, 1-6-18 vs. Alabama State, 12-22-15  Points Allowed 2nd Half (All Games) 57 vs. Pfeiffer, 11-13-18 54 vs. Campbell, 12-31-15 at UNC Asheville, 1-14-15 at Maryland, 12-6-14 53 vs. UNC Asheville, 3-6-16 50 at Dayton, 12-3-16  Points Allowed (Big South Only) 100 at Florida State, 11-18-16 100 vs. UNC Asheville (OT), 2-26-14 90 vs. Campbell, 12-31-15 vs. High Point (2OT), 1-3-15 at Campbell, 1-6-18 at Liberty, 2-2-16  Points Allowed 1st Half (Big South Only)	19 vs. Central Penn, 11-18-17 17 at High Point, 1-4-17 vs. Charleston Southern, 1-27-16 18 at Presbyterian College, 2-25-17 vs. Longwood, 2-11-16  Three-point Field Goal Attempts 37 vs. Reinhardt, 12-2-17 36 at Colorado State, 11-14-17 vs. Longwood, 1-7-17 35 vs. Longwood, 2-11-16 34 vs. Pfeiffer, 11-13-18 at High Point, 1-4-17  Three-point Field Goal Percentage (7 made) .607 vs. Charleston Southern, 1-27-16 (17-28) .594 vs. Central Penn, 11-18-17 (19-32) .556 vs. Reinhardt, 12-21-14 (10-18) vs. UNC Asheville, 2-26-14 (15-27) .550 vs. Presbyterian College, 3-1-14 (11-20)  Rebounds 61 vs. Pfeiffer, 11-13-18 56 vs. Mars Hill, 11-21-17 52 vs. Hampton, 12-30-12 49 vs. UNC Asheville, 3-6-16	15 vs. Gardner-Webb, 1-14-15 16 at Ohio, 12-15-12 vs. Charleston Southern, 3-7-13 17 at Dayton, 1-1-14 18 vs. SE Louisiana, 2-23-13 at Gardner-Webb, 2-19-13 vs. Coastal Carolina, 1-30-13 vs. VCU, 11-17-12  Field Goals Attempted 39 at Presbyterian College, 2-16-13 42 at Gardner-Webb, 2-19-13 vs. SE Louisiana, 2-23-13 45 (four times most recent vs. Charleston So. 2-13-13)  Field Goal Percentage 278 vs. Gardner-Webb, 1-14-15 317 vs. VMI, 1-25-14 320 vs. Charleston Southern, 3-7-13 (16-50) 322 at Indiana State, 11-13-12 (19-59) 328 at Gardner-Webb, 1-20-16 (22-67)  Free Throws Made 3 vs. New Hampshire, 11-27-16 (3-11)
95 vs. Hampton, 11-14-15 92 at VCU, 11-16-13  Points Allowed 1st Half (All Games) 53 at Radford, 1-3-18 at Florida State, 11-18-16 vs. UNC Asheville, 2-26-14 50 at Campbell, 1-6-18 vs. Alabama State, 12-22-15  Points Allowed 2nd Half (All Games) 57 vs. Pfeiffer, 11-13-18 54 vs. Campbell, 12-31-15 at UNC Asheville, 1-14-15 at Maryland, 12-6-14 53 vs. UNC Asheville, 3-6-16 50 at Dayton, 12-3-16  Points Allowed (Big South Only) 100 at Florida State, 11-18-16 100 vs. UNC Asheville (OT), 2-26-14 90 vs. Campbell, 12-31-15 vs. High Point (2OT), 1-3-15 at Campbell, 1-6-18 at Liberty, 2-2-16  Points Allowed 1st Half (Big South Only) 53 at Radford, 1-3-18	19 vs. Central Penn, 11-18-17 17 at High Point, 1-4-17 vs. Charleston Southern, 1-27-16 16 at Presbyterian College, 2-25-17 vs. Longwood, 2-11-16  Three-point Field Goal Attempts 37 vs. Reinhardt, 12-2-17 36 at Colorado State, 11-14-17 vs. Longwood, 1-7-17 35 vs. Longwood, 2-11-16 34 vs. Pfeiffer, 11-13-18 at High Point, 1-4-17  Three-point Field Goal Percentage (7 made) .607 vs. Charleston Southern, 1-27-16 (17-28) .594 vs. Central Penn, 11-18-17 (19-32) vs. Central Penn, 11-18-17 (19-32) vs. Reinhardt, 12-21-14 (10-18) vs. UNC Asheville, 2-26-14 (15-27) vs. Presbyterian College, 3-1-14 (11-20)  Rebounds 61 vs. Pfeiffer, 11-13-18 56 vs. Mars Hill, 11-21-17 52 vs. Hampton, 12-30-12	15 vs. Gardner-Webb, 1-14-15 16 at Ohio, 12-15-12 vs. Charleston Southern, 3-7-13 17 at Dayton, 1-1-14 18 vs. SE Louisiana, 2-23-13 at Gardner-Webb, 2-19-13 vs. Coastal Carolina, 1-30-13 vs. VCU, 11-17-12  Field Goals Attempted 39 at Presbyterian College, 2-16-13 42 at Gardner-Webb, 2-19-13 vs. SE Louisiana, 2-23-13 (four times most recent vs. Charleston So. 2-13-13)  Field Goal Percentage 278 vs. Gardner-Webb, 1-14-15 317 vs. VMI, 1-25-14 320 vs. Charleston Southern, 3-7-13 (16-50) 322 at Indiana State, 11-13-12 (19-59) 328 at Gardner-Webb, 1-20-16 (22-67)  Free Throws Made 3 vs. New Hampshire, 11-27-16 (3-11) at VMI, 1-12-13 (3-5)
95 vs. Hampton, 11-14-15 92 at VCU, 11-16-13  Points Allowed 1st Half (All Games) 53 at Radford, 1-3-18 at Florida State, 11-18-16 vs. UNC Asheville, 2-26-14 50 at Campbell, 1-6-18 vs. Alabama State, 12-22-15  Points Allowed 2nd Half (All Games) 57 vs. Pfeiffer, 11-13-18 54 vs. Campbell, 12-31-15 at UNC Asheville, 1-14-15 at Maryland, 12-6-14 53 vs. UNC Asheville, 3-6-16 50 at Dayton, 12-3-16  Points Allowed (Big South Only) 100 at Florida State, 11-18-16 100 vs. UNC Asheville (OT), 2-26-14 90 vs. Campbell, 12-31-15 vs. High Point (2OT), 1-3-15 88 at Campbell, 1-6-18 at Liberty, 2-2-16  Points Allowed 1st Half (Big South Only) 53 at Radford, 1-3-18 vs. UNC Asheville, 2-26-14	19 vs. Central Penn, 11-18-17 17 at High Point, 1-4-17 vs. Charleston Southern, 1-27-16 16 at Presbyterian College, 2-25-17 vs. Longwood, 2-11-16  Three-point Field Goal Attempts 37 vs. Reinhardt, 12-2-17 36 at Colorado State, 11-14-17 vs. Longwood, 1-7-17 35 vs. Longwood, 2-11-16 34 vs. Pfeiffer, 11-13-18 at High Point, 1-4-17  Three-point Field Goal Percentage (7 made) .607 vs. Charleston Southern, 1-27-16 (17-28) .594 vs. Central Penn, 11-18-17 (19-32) .556 vs. Reinhardt, 12-21-14 (10-18) vs. UNC Asheville, 2-26-14 (15-27) vs. Presbyterian College, 3-1-14 (11-20)  Rebounds 61 vs. Pfeiffer, 11-13-18 56 vs. Mars Hill, 11-21-17 52 vs. Hampton, 12-30-12 49 vs. UNC Asheville, 3-6-16 49 vs. Mars Hill, 12-9-14	15 vs. Gardner-Webb, 1-14-15 16 at Ohio, 12-15-12 vs. Charleston Southern, 3-7-13 17 at Dayton, 1-1-14 18 vs. SE Louisiana, 2-23-13 at Gardner-Webb, 2-19-13 vs. Coastal Carolina, 1-30-13 vs. VCU, 11-17-12  Field Goals Attempted 39 at Presbyterian College, 2-16-13 42 at Gardner-Webb, 2-19-13 vs. SE Louisiana, 2-23-13 45 (four times most recent vs. Charleston So. 2-13-13)  Field Goal Percentage 2.78 vs. Gardner-Webb, 1-14-15 3.17 vs. VMI, 1-25-14 3.20 vs. Charleston Southern, 3-7-13 (16-50) 3.22 at Indiana State, 11-13-12 (19-59) 3.28 at Gardner-Webb, 1-20-16 (22-67)  Free Throws Made 3 vs. New Hampshire, 11-27-16 (3-11) at VMI, 1-12-13 (3-5) 4 at Radford, 1-26-13 (4-8)
95 vs. Hampton, 11-14-15 92 at VCU, 11-16-13  Points Allowed 1st Half (All Games) 53 at Radford, 1-3-18 at Florida State, 11-18-16 vs. UNC Asheville, 2-26-14 50 at Campbell, 1-6-18 vs. Alabama State, 12-22-15  Points Allowed 2nd Half (All Games) 57 vs. Pfeiffer, 11-13-18 54 vs. Campbell, 12-31-15 at UNC Asheville, 1-14-15 at Maryland, 12-6-14 53 vs. UNC Asheville, 3-6-16 50 at Dayton, 12-3-16  Points Allowed (Big South Only) 100 at Florida State, 11-18-16 100 vs. UNC Asheville (OT), 2-26-14 90 vs. Campbell, 12-31-15 vs. High Point (2OT), 1-3-15 at Campbell, 1-6-18 at Liberty, 2-2-16  Points Allowed 1st Half (Big South Only) 53 at Radford, 1-3-18	19 vs. Central Penn, 11-18-17 17 at High Point, 1-4-17 vs. Charleston Southern, 1-27-16 18 at Presbyterian College, 2-25-17 vs. Longwood, 2-11-16  Three-point Field Goal Attempts 37 vs. Reinhardt, 12-2-17 36 at Colorado State, 11-14-17 vs. Longwood, 1-7-17 35 vs. Longwood, 2-11-16 34 vs. Pfeiffer, 11-13-18 at High Point, 1-4-17  Three-point Field Goal Percentage (7 made) .607 vs. Charleston Southern, 1-27-16 (17-28) .594 vs. Central Penn, 11-18-17 (19-32) .556 vs. Reinhardt, 12-21-14 (10-18) vs. UNC Asheville, 2-26-14 (15-27) .550 vs. Presbyterian College, 3-1-14 (11-20)  Rebounds 61 vs. Pfeiffer, 11-13-18 56 vs. Mars Hill, 11-21-17 52 vs. Hampton, 12-30-12 49 vs. UNC Asheville, 3-6-16	15 vs. Gardner-Webb, 1-14-15 16 at Ohio, 12-15-12 vs. Charleston Southern, 3-7-13 17 at Dayton, 1-1-14 18 vs. SE Louisiana, 2-23-13 at Gardner-Webb, 2-19-13 vs. Coastal Carolina, 1-30-13 vs. VCU, 11-17-12  Field Goals Attempted 39 at Presbyterian College, 2-16-13 42 at Gardner-Webb, 2-19-13 vs. SE Louisiana, 2-23-13 45 (four times most recent vs. Charleston So. 2-13-13)  Field Goal Percentage 278 vs. Gardner-Webb, 1-14-15 317 vs. VMI, 1-25-14 320 vs. Charleston Southern, 3-7-13 (16-50) 322 at Indiana State, 11-13-12 (19-59) 328 at Gardner-Webb, 1-20-16 (22-67)  Free Throws Made 3 vs. New Hampshire, 11-27-16 (3-11) at VMI, 1-12-13 (3-5) 4 at Radford, 1-26-13 (4-8)
95 vs. Hampton, 11-14-15 92 at VCU, 11-16-13  Points Allowed 1st Half (All Games) 53 at Radford, 1-3-18 at Florida State, 11-18-16 vs. UNC Asheville, 2-26-14 50 at Campbell, 1-6-18 vs. Alabama State, 12-22-15  Points Allowed 2nd Half (All Games) 57 vs. Pfeiffer, 11-13-18 54 vs. Campbell, 12-31-15 at UNC Asheville, 1-14-15 at Maryland, 12-6-14 53 vs. UNC Asheville, 3-6-16 50 at Dayton, 12-3-16  Points Allowed (Big South Only) 100 at Florida State, 11-18-16 100 vs. UNC Asheville (OT), 2-26-14 90 vs. Campbell, 12-31-15 vs. High Point (2OT), 1-3-15 at Campbell, 1-6-18 at Liberty, 2-2-16  Points Allowed 1st Half (Big South Only) 53 at Radford, 1-3-18 vs. UNC Asheville, 2-26-14 50 at Campbell, 1-6-18 47 at High Point, 2-25-16 vs. UNC Asheville, 2-26-14	19 vs. Central Penn, 11-18-17 17 at High Point, 1-4-17 vs. Charleston Southern, 1-27-16 16 at Presbyterian College, 2-25-17 vs. Longwood, 2-11-16  Three-point Field Goal Attempts 37 vs. Reinhardt, 12-2-17 36 at Colorado State, 11-14-17 vs. Longwood, 1-7-17 35 vs. Longwood, 2-11-16 34 vs. Pfeiffer, 11-13-18 at High Point, 1-4-17  Three-point Field Goal Percentage (7 made) .607 vs. Charleston Southern, 1-27-16 (17-28) .594 vs. Central Penn, 11-18-17 (19-32) .556 vs. Reinhardt, 12-21-14 (10-18) vs. UNC Asheville, 2-26-14 (15-27) vs. Presbyterian College, 3-1-14 (11-20)  Rebounds 61 vs. Pfeiffer, 11-13-18 56 vs. Mars Hill, 11-21-17 52 vs. Hampton, 12-30-12 49 vs. UNC Asheville, 3-6-16 49 vs. Mars Hill, 12-9-14  Offensive Rebounds 21 at Auburn, 12-17-14 20 vs. Truett-McConnell, 11-17-15	15 vs. Gardner-Webb, 1-14-15 16 at Ohio, 12-15-12 vs. Charleston Southern, 3-7-13 17 at Dayton, 1-1-14 18 vs. SE Louisiana, 2-23-13 at Gardner-Webb, 2-19-13 vs. Coastal Carolina, 1-30-13 vs. VCU, 11-17-12  Field Goals Attempted 39 at Presbyterian College, 2-16-13 42 at Gardner-Webb, 2-19-13 43 vs. SE Louisiana, 2-23-13 45 (four times most recent vs. Charleston So. 2-13-13)  Field Goal Percentage 278 vs. Gardner-Webb, 1-14-15 317 vs. VMI, 1-25-14 320 vs. Charleston Southern, 3-7-13 (16-50) 322 at Indiana State, 11-13-12 (19-59) 328 at Gardner-Webb, 1-20-16 (22-67)  Free Throws Made 3 vs. New Hampshire, 11-27-16 (3-11) at VMI, 1-12-13 (3-5) 4 at Radford, 1-26-13 (4-8) 5 vs. (2) Radford, 3-2-18 (5-8)
95 vs. Hampton, 11-14-15 92 at VCU, 11-16-13  Points Allowed 1st Half (All Games) 53 at Radford, 1-3-18 at Florida State, 11-18-16 vs. UNC Asheville, 2-26-14 50 at Campbell, 1-6-18 vs. Alabama State, 12-22-15  Points Allowed 2nd Half (All Games) 57 vs. Pfeiffer, 11-13-18 54 vs. Campbell, 12-31-15 at UNC Asheville, 1-14-15 at Maryland, 12-6-14 53 vs. UNC Asheville, 3-6-16 50 at Dayton, 12-3-16  Points Allowed (Big South Only) 100 at Florida State, 11-18-16 100 vs. UNC Asheville (OT), 2-26-14 90 vs. Campbell, 12-31-15 vs. High Point (2OT), 1-3-15 at Campbell, 1-6-18 at Liberty, 2-2-16  Points Allowed 1st Half (Big South Only) 53 at Radford, 1-3-18 vs. UNC Asheville, 2-26-14 50 at Campbell, 1-6-18 47 at High Point, 2-25-16	19 vs. Central Penn, 11-18-17 17 at High Point, 1-4-17 vs. Charleston Southern, 1-27-16 18 at Presbyterian College, 2-25-17 vs. Longwood, 2-11-16  Three-point Field Goal Attempts 37 vs. Reinhardt, 12-2-17 36 at Colorado State, 11-14-17 vs. Longwood, 1-7-17 35 vs. Longwood, 1-7-17 35 vs. Longwood, 2-11-16 34 vs. Pfeiffer, 11-13-18 at High Point, 1-4-17  Three-point Field Goal Percentage (7 made) .607 vs. Charleston Southern, 1-27-16 (17-28) .594 vs. Central Penn, 11-18-17 (19-32) .556 vs. Reinhardt, 12-21-14 (10-18) vs. UNC Asheville, 2-26-14 (15-27) .550 vs. Presbyterian College, 3-1-14 (11-20)  Rebounds 61 vs. Pfeiffer, 11-13-18 56 vs. Mars Hill, 11-21-17 52 vs. Hampton, 12-30-12 49 vs. UNC Asheville, 3-6-16 49 vs. Mars Hill, 12-9-14  Offensive Rebounds 21 at Auburn, 12-17-14 20 vs. Truett-McConnell, 11-17-15 at Hampton, 12-29-13	15 vs. Gardner-Webb, 1-14-15 16 at Ohio, 12-15-12 vs. Charleston Southern, 3-7-13 17 at Dayton, 1-1-14 18 vs. SE Louisiana, 2-23-13 at Gardner-Webb, 2-19-13 vs. Coastal Carolina, 1-30-13 vs. VCU, 11-17-12  Field Goals Attempted 39 at Presbyterian College, 2-16-13 42 at Gardner-Webb, 2-19-13 43 vs. SE Louisiana, 2-23-13 45 (four times most recent vs. Charleston So. 2-13-13)  Field Goal Percentage 278 vs. Gardner-Webb, 1-14-15 317 vs. VMI, 1-25-14 320 vs. Charleston Southern, 3-7-13 (16-50) 322 at Indiana State, 11-13-12 (19-59) 328 at Gardner-Webb, 1-20-16 (22-67)  Free Throws Made 3 vs. New Hampshire, 11-27-16 (3-11) at VMI, 1-12-13 (3-5) 4 at Radford, 1-26-13 (4-8) 5 vs. (2) Radford, 3-2-18 (5-8) vs. (4) Butter, 3-16-17 (5-10) at Gardner-Webb, 1-10-15 (5-8)
95 vs. Hampton, 11-14-15 92 at VCU, 11-16-13  Points Allowed 1st Half (All Games) 53 at Radford, 1-3-18 at Florida State, 11-18-16 vs. UNC Asheville, 2-26-14 50 at Campbell, 1-6-18 vs. Alabama State, 12-22-15  Points Allowed 2nd Half (All Games) 57 vs. Pfeiffer, 11-13-18 54 vs. Campbell, 12-31-15 at UNC Asheville, 1-14-15 at Maryland, 12-6-14 53 vs. UNC Asheville, 3-6-16 50 at Dayton, 12-3-16  Points Allowed (Big South Only) 100 at Florida State, 11-18-16 100 vs. UNC Asheville (OT), 2-26-14 90 vs. Campbell, 12-31-15 vs. High Point (2OT), 1-3-15 at Campbell, 1-6-18 at Liberty, 2-2-16  Points Allowed 1st Half (Big South Only) 53 at Radford, 1-3-18 vs. UNC Asheville, 2-26-14 at Campbell, 1-6-18 47 at High Point, 2-25-16 vs. UNC Asheville, 2-26-14 at UNC Asheville, 2-26-14	19 vs. Central Penn, 11-18-17 17 at High Point, 1-4-17 vs. Charleston Southern, 1-27-16 16 at Presbyterian College, 2-25-17 vs. Longwood, 2-11-16  Three-point Field Goal Attempts 37 vs. Reinhardt, 12-2-17 36 at Colorado State, 11-14-17 vs. Longwood, 1-7-17 35 vs. Longwood, 2-11-16 34 vs. Pfeiffer, 11-13-18 at High Point, 1-4-17  Three-point Field Goal Percentage (7 made) .607 vs. Charleston Southern, 1-27-16 (17-28) .594 vs. Central Penn, 11-18-17 (19-32) .556 vs. Reinhardt, 12-21-14 (10-18) vs. UNC Asheville, 2-26-14 (15-27) vs. Presbyterian College, 3-1-14 (11-20)  Rebounds 61 vs. Pfeiffer, 11-13-18 56 vs. Mars Hill, 11-21-17 52 vs. Hampton, 12-30-12 49 vs. UNC Asheville, 3-6-16 49 vs. Mars Hill, 12-9-14  Offensive Rebounds 21 at Auburn, 12-17-14 20 vs. Truett-McConnell, 11-17-15	15 vs. Gardner-Webb, 1-14-15 16 at Ohio, 12-15-12 vs. Charleston Southern, 3-7-13 17 at Dayton, 1-1-14 18 vs. SE Louisiana, 2-23-13 at Gardner-Webb, 2-19-13 vs. Coastal Carolina, 1-30-13 vs. VCU, 11-17-12  Field Goals Attempted 39 at Presbyterian College, 2-16-13 42 at Gardner-Webb, 2-19-13 vs. SE Louisiana, 2-23-13 45 (four times most recent vs. Charleston So. 2-13-13)  Field Goal Percentage 278 vs. Gardner-Webb, 1-14-15 317 vs. VMI, 1-25-14 320 vs. Charleston Southern, 3-7-13 (16-50) 322 at Indiana State, 11-13-12 (19-59) 328 at Gardner-Webb, 1-20-16 (22-67)  Free Throws Made 3 vs. New Hampshire, 11-27-16 (3-11) at VMI, 1-12-13 (3-5) 4 at Radford, 1-26-13 (4-8) 5 vs. (2) Radford, 3-2-18 (5-8) vs. (4) Butler, 3-16-17 (5-10) at Gardner-Webb, 1-10-15 (5-8)
95 vs. Hampton, 11-14-15 92 at VCU, 11-16-13  Points Allowed 1st Half (All Games) 53 at Radford, 1-3-18 at Florida State, 11-18-16 vs. UNC Asheville, 2-26-14 50 at Campbell, 1-6-18 vs. Alabama State, 12-22-15  Points Allowed 2nd Half (All Games) 57 vs. Pfeiffer, 11-13-18 54 vs. Campbell, 12-31-15 at UNC Asheville, 1-14-15 at Maryland, 12-6-14 53 vs. UNC Asheville, 3-6-16 50 at Dayton, 12-3-16  Points Allowed (Big South Only) 100 at Florida State, 11-18-16 100 vs. UNC Asheville (OT), 2-26-14 90 vs. Campbell, 12-31-15 vs. High Point (2OT), 1-3-15 88 at Campbell, 1-6-18 at Liberty, 2-2-16  Points Allowed 1st Half (Big South Only) 53 at Radford, 1-3-18 vs. UNC Asheville, 2-26-14 50 at Campbell, 1-6-18 47 at High Point, 2-25-16 vs. UNC Asheville, 2-26-14 at UNC Asheville, 2-26-14 at UNC Asheville, 1-22-14	19 vs. Central Penn, 11-18-17 17 at High Point, 1-4-17 vs. Charleston Southern, 1-27-16 18 at Presbyterian College, 2-25-17 vs. Longwood, 2-11-16  Three-point Field Goal Attempts 37 vs. Reinhardt, 12-2-17 36 at Colorado State, 11-14-17 vs. Longwood, 1-7-17 35 vs. Longwood, 2-11-16 34 vs. Pfeiffer, 11-13-18 at High Point, 1-4-17  Three-point Field Goal Percentage (7 made) .607 vs. Charleston Southern, 1-27-16 (17-28) .594 vs. Central Penn, 11-18-17 (19-32) .556 vs. Reinhardt, 12-21-14 (10-18) vs. UNC Asheville, 2-26-14 (15-27) .550 vs. Presbyterian College, 3-1-14 (11-20)  Rebounds 61 vs. Pfeiffer, 11-13-18 56 vs. Mars Hill, 11-21-17 52 vs. Hampton, 12-30-12 49 vs. UNC Asheville, 3-6-16 49 vs. Mars Hill, 12-9-14  Offensive Rebounds 21 at Auburn, 12-17-14 20 vs. Truett-McConnell, 11-17-15 18 at Hampton, 12-29-13 at Indiana State, 11-13-12 vs. Charleston Southern, 2-23-17	15 vs. Gardner-Webb, 1-14-15 16 at Ohio, 12-15-12 vs. Charleston Southern, 3-7-13 17 at Dayton, 1-1-14 18 vs. SE Louisiana, 2-23-13 at Gardner-Webb, 2-19-13 vs. Coastal Carolina, 1-30-13 vs. VCU, 11-17-12  Field Goals Attempted 39 at Presbyterian College, 2-16-13 42 at Gardner-Webb, 2-19-13 vs. SE Louisiana, 2-23-13 45 (four times most recent vs. Charleston So. 2-13-13)  Field Goal Percentage 278 vs. Gardner-Webb, 1-14-15 317 vs. VMI, 1-25-14 320 vs. Charleston Southern, 3-7-13 (16-50) 322 at Indiana State, 11-13-12 (19-59) 328 at Gardner-Webb, 1-20-16 (22-67)  Free Throws Made 3 vs. New Hampshire, 11-27-16 (3-11) at VMI, 1-12-13 (3-5) 4 at Radford, 1-26-13 (4-8) vs. (2) Radford, 3-2-18 (5-8) vs. (4) Butter, 3-16-17 (5-10) at Gardner-Webb, 1-10-15 (5-8)  Free Throws Attempted 5 at VMI, 1-12-13 (3-5) vs. (2) Radford, 3-2-18 (5-8)
95 vs. Hampton, 11-14-15 92 at VCU, 11-16-13  Points Allowed 1st Half (All Games) 53 at Radford, 1-3-18 at Florida State, 11-18-16 vs. UNC Asheville, 2-26-14 50 at Campbell, 1-6-18 vs. Alabama State, 12-22-15  Points Allowed 2nd Half (All Games) 57 vs. Pfeiffer, 11-13-18 54 vs. Campbell, 12-31-15 at UNC Asheville, 1-14-15 at Maryland, 12-6-14 53 vs. UNC Asheville, 3-6-16 50 at Dayton, 12-3-16  Points Allowed (Big South Only) 100 at Florida State, 11-18-16 100 vs. UNC Asheville (OT), 2-26-14 90 vs. Campbell, 12-31-15 vs. High Point (2OT), 1-3-15 at Campbell, 1-6-18 at Campbell, 1-6-18 at Liberty, 2-2-16  Points Allowed 1st Half (Big South Only) 53 at Radford, 1-3-18 vs. UNC Asheville, 2-26-14 at High Point, 2-25-16 vs. UNC Asheville, 1-22-14  Points Allowed 2nd Half (Big South Only) 54 vs. Campbell, 12-31-15 at UNC Asheville, 1-22-14	19 vs. Central Penn, 11-18-17 at High Point, 1-4-17 vs. Charleston Southern, 1-27-16 at Presbyterian College, 2-25-17 vs. Longwood, 2-11-16  Three-point Field Goal Attempts 37 vs. Reinhardt, 12-2-17 36 at Colorado State, 11-14-17 vs. Longwood, 1-7-17 35 vs. Longwood, 2-11-16 34 vs. Pfeiffer, 11-13-18 at High Point, 1-4-17  Three-point Field Goal Percentage (7 made) .607 vs. Charleston Southern, 1-27-16 (17-28) .594 vs. Central Penn, 11-18-17 (19-32) .556 vs. Reinhardt, 12-21-14 (10-18) vs. UNC Asheville, 2-26-14 (15-27) vs. Presbyterian College, 3-1-14 (11-20)  Rebounds 61 vs. Pfeiffer, 11-13-18 56 vs. Mars Hill, 11-21-17 52 vs. Hampton, 12-30-12 49 vs. UNC Asheville, 3-6-16 49 vs. Mars Hill, 12-9-14  Offensive Rebounds 21 at Auburn, 12-17-14 20 vs. Truett-McConnell, 11-17-15 18 at Hampton, 12-29-13 at Indiana State, 11-13-12 vs. Charleston Southern, 2-23-17  Assists	15 vs. Gardner-Webb, 1-14-15 16 at Ohio, 12-15-12 vs. Charleston Southern, 3-7-13 17 at Dayton, 1-1-14 18 vs. SE Louisiana, 2-23-13 at Gardner-Webb, 2-19-13 vs. Coastal Carolina, 1-30-13 vs. VCU, 11-17-12  Field Goals Attempted 39 at Presbyterian College, 2-16-13 42 at Gardner-Webb, 2-19-13 vs. SE Louisiana, 2-23-13 45 (four times most recent vs. Charleston So. 2-13-13)  Field Goal Percentage 278 vs. Gardner-Webb, 1-14-15 317 vs. VMI, 1-25-14 320 vs. Charleston Southern, 3-7-13 (16-50) 322 at Indiana State, 11-13-12 (19-59) 328 at Gardner-Webb, 1-20-16 (22-67)  Free Throws Made 3 vs. New Hampshire, 11-27-16 (3-11) at VMI, 1-12-13 (3-5) 4 at Radford, 1-26-13 (4-8) 5 vs. (2) Radford, 3-2-18 (5-8) vs. (4) Butler, 3-16-17 (6-10) at Gardner-Webb, 1-10-15 (5-8)
95 vs. Hampton, 11-14-15 92 at VCU, 11-16-13  Points Allowed 1st Half (All Games) 53 at Radford, 1-3-18 at Florida State, 11-18-16 vs. UNC Asheville, 2-26-14 50 at Campbell, 1-6-18 vs. Alabama State, 12-22-15  Points Allowed 2nd Half (All Games) 57 vs. Pfeiffer, 11-13-18 54 vs. Campbell, 12-31-15 at UNC Asheville, 1-14-15 at Maryland, 12-6-14 53 vs. UNC Asheville, 3-6-16 50 at Dayton, 12-3-16  Points Allowed (Big South Only) 100 at Florida State, 11-18-16 100 vs. UNC Asheville (OT), 2-26-14 90 vs. Campbell, 12-31-15 vs. High Point (2OT), 1-3-15 88 at Campbell, 1-6-18 at Liberty, 2-2-16  Points Allowed 1st Half (Big South Only) 53 at Radford, 1-3-18 vs. UNC Asheville, 2-26-14 at Campbell, 1-6-18 47 at High Point, 2-25-16 vs. UNC Asheville, 2-26-14 at UNC Asheville, 1-22-14  Points Allowed 2nd Half (Big South Only) 54 vs. Campbell, 12-31-15 at UNC Asheville, 1-14-15 49 at Gardner-Webb, 1-26-17	19 vs. Central Penn, 11-18-17 17 at High Point, 1-4-17 vs. Charleston Southern, 1-27-16 18 at Presbyterian College, 2-25-17 vs. Longwood, 2-11-16  Three-point Field Goal Attempts 37 vs. Reinhardt, 12-2-17 36 at Colorado State, 11-14-17 vs. Longwood, 1-7-17 35 vs. Longwood, 2-11-16 34 vs. Pfeiffer, 11-13-18 at High Point, 1-4-17  Three-point Field Goal Percentage (7 made) .607 vs. Charleston Southern, 1-27-16 (17-28) .594 vs. Central Penn, 11-18-17 (19-32) .556 vs. Reinhardt, 12-21-14 (10-18) vs. UNC Asheville, 2-26-14 (15-27) vs. Presbyterian College, 3-1-14 (11-20)  Rebounds 61 vs. Pfeiffer, 11-13-18 56 vs. Mars Hill, 11-21-17 52 vs. Hampton, 12-30-12 49 vs. UNC Asheville, 3-6-16 49 vs. Mars Hill, 12-9-14  Offensive Rebounds 21 at Auburn, 12-17-14 20 vs. Truett-McConnell, 11-17-15 18 at Hampton, 12-29-13 at Indiana State, 11-13-12 vs. Charleston Southern, 2-23-17  Assists 24 vs. Mars Hill, 11-21-17	15 vs. Gardner-Webb, 1-14-15 16 at Ohio, 12-15-12 vs. Charleston Southern, 3-7-13 17 at Dayton, 1-1-14 18 vs. SE Louisiana, 2-23-13 at Gardner-Webb, 2-19-13 vs. Coastal Carolina, 1-30-13 vs. VCU, 11-17-12  Field Goals Attempted 39 at Presbyterian College, 2-16-13 42 at Gardner-Webb, 2-19-13 43 vs. SE Louisiana, 2-23-13 45 (four times most recent vs. Charleston So. 2-13-13)  Field Goal Percentage 278 vs. Gardner-Webb, 1-14-15 317 vs. VMI, 1-25-14 320 vs. Charleston Southern, 3-7-13 (16-50) 322 at Indiana State, 11-13-12 (19-59) 328 at Gardner-Webb, 1-20-16 (22-67)  Free Throws Made 3 vs. New Hampshire, 11-27-16 (3-11) at VMI, 1-12-13 (3-5) 4 at Radford, 1-26-13 (4-8) 5 vs. (2) Radford, 3-2-18 (5-8) vs. (4) Butler, 3-16-17 (5-10) at Gardner-Webb, 1-10-15 (5-8)  Free Throws Attempted 5 at VMI, 1-12-13 (3-5) 8 vs. (2) Radford, 3-2-18 (5-8) at Gardner-Webb, 1-10-15 (5-8)
95 vs. Hampton, 11-14-15 92 at VCU, 11-16-13  Points Allowed 1st Half (All Games) 53 at Radford, 1-3-18 at Florida State, 11-18-16 vs. UNC Asheville, 2-26-14 50 at Campbell, 1-6-18 vs. Alabama State, 12-22-15  Points Allowed 2nd Half (All Games) 57 vs. Pfeiffer, 11-13-18 54 vs. Campbell, 12-31-15 at UNC Asheville, 1-14-15 at Maryland, 12-6-14 53 vs. UNC Asheville, 3-6-16 50 at Dayton, 12-3-16  Points Allowed (Big South Only) 100 at Florida State, 11-18-16 100 vs. UNC Asheville (OT), 2-26-14 90 vs. Campbell, 12-31-15 vs. High Point (2OT), 1-3-15 88 at Campbell, 1-6-18 at Liberty, 2-2-16  Points Allowed 1st Half (Big South Only) 53 at Radford, 1-3-18 vs. UNC Asheville, 2-26-14 50 at Campbell, 1-6-18 47 at High Point, 2-25-16 vs. UNC Asheville, 2-26-14 at UNC Asheville, 1-22-14  Points Allowed 2nd Half (Big South Only) 54 vs. Campbell, 12-31-15 at UNC Asheville, 1-14-15 49 at Gardner-Webb, 1-26-17 48 at High Point, 2-10-18	19 vs. Central Penn, 11-18-17 17 at High Point, 1-4-17 vs. Charleston Southern, 1-27-16 18 at Presbyterian College, 2-25-17 vs. Longwood, 2-11-16  Three-point Field Goal Attempts 37 vs. Reinhardt, 12-2-17 36 at Colorado State, 11-14-17 vs. Longwood, 1-7-17 35 vs. Longwood, 2-11-16 34 vs. Pfeiffer, 11-13-18 at High Point, 1-4-17  Three-point Field Goal Percentage (7 made) .607 vs. Charleston Southern, 1-27-16 (17-28) .594 vs. Central Penn, 11-18-17 (19-32) .556 vs. Reinhardt, 12-21-14 (10-18) vs. UNC Asheville, 2-26-14 (15-27) vs. Presbyterian College, 3-1-14 (11-20)  Rebounds 61 vs. Pfeiffer, 11-13-18 56 vs. Mars Hill, 11-21-17 52 vs. Hampton, 12-30-12 49 vs. UNC Asheville, 3-6-16 49 vs. Mars Hill, 12-9-14  Offensive Rebounds 21 at Auburn, 12-17-14 20 vs. Truett-McConnell, 11-17-15 18 at Hampton, 12-29-13 at Indiana State, 11-13-12 vs. Charleston Southern, 2-23-17  Assists 24 vs. Mars Hill, 11-21-17	15 vs. Gardner-Webb, 1-14-15 16 at Ohio, 12-15-12 vs. Charleston Southern, 3-7-13 17 at Dayton, 1-1-14 18 vs. SE Louisiana, 2-23-13 at Gardner-Webb, 2-19-13 vs. Coastal Carolina, 1-30-13 vs. VCU, 11-17-12  Field Goals Attempted 39 at Presbyterian College, 2-16-13 42 at Gardner-Webb, 2-19-13 vs. SE Louisiana, 2-23-13 45 (four times most recent vs. Charleston So. 2-13-13)  Field Goal Percentage 278 vs. Gardner-Webb, 1-14-15 317 vs. VMI, 1-25-14 320 vs. Charleston Southern, 3-7-13 (16-50) 322 at Indiana State, 11-13-12 (19-59) 328 at Gardner-Webb, 1-20-16 (22-67)  Free Throws Made 3 vs. New Hampshire, 11-27-16 (3-11) at VMI, 1-12-13 (3-5) 4 at Radford, 1-26-13 (4-8) 5 vs. (2) Radford, 3-2-18 (5-8) vs. (4) Butler, 3-16-17 (6-10) at Gardner-Webb, 1-10-15 (5-8)
95 vs. Hampton, 11-14-15 92 at VCU, 11-16-13  Points Allowed 1st Half (All Games) 53 at Radford, 1-3-18 at Florida State, 11-18-16 vs. UNC Asheville, 2-26-14 50 at Campbell, 1-6-18 vs. Alabama State, 12-22-15  Points Allowed 2nd Half (All Games) 57 vs. Pfeiffer, 11-13-18 54 vs. Campbell, 12-31-15 at UNC Asheville, 1-14-15 at Maryland, 12-6-14 vs. UNC Asheville, 3-6-16 50 at Dayton, 12-3-16  Points Allowed (Big South Only) 100 at Florida State, 11-18-16 100 vs. UNC Asheville (OT), 2-26-14 vs. High Point (2OT), 1-3-15 vs. High Point (2OT), 1-3-15 at Campbell, 1-6-18 at Liberty, 2-2-16  Points Allowed 1st Half (Big South Only) 53 at Radford, 1-3-18 vs. UNC Asheville, 2-26-14 at Campbell, 1-6-18 47 at High Point, 2-25-16 vs. UNC Asheville, 2-26-14 at UNC Asheville, 1-22-14  Points Allowed 2nd Half (Big South Only) 54 vs. Campbell, 12-31-15 at UNC Asheville, 1-22-14	19 vs. Central Penn, 11-18-17 17 at High Point, 1-4-17 vs. Charleston Southern, 1-27-16 18 at Presbyterian College, 2-25-17 vs. Longwood, 2-11-16  Three-point Field Goal Attempts 37 vs. Reinhardt, 12-2-17 36 at Colorado State, 11-14-17 vs. Longwood, 1-7-17 35 vs. Longwood, 2-11-16 34 vs. Pfeiffer, 11-13-18 at High Point, 1-4-17  Three-point Field Goal Percentage (7 made) .607 vs. Charleston Southern, 1-27-16 (17-28) .594 vs. Central Penn, 11-18-17 (19-32) .556 vs. Reinhardt, 12-21-14 (10-18) vs. UNC Asheville, 2-26-14 (15-27) vs. Presbyterian College, 3-1-14 (11-20)  Rebounds 61 vs. Pfeiffer, 11-13-18 56 vs. Mars Hill, 11-21-17 52 vs. Hampton, 12-30-12 49 vs. UNC Asheville, 3-6-16 49 vs. Mars Hill, 12-9-14  Offensive Rebounds 21 at Auburn, 12-17-14 20 vs. Truett-McConnell, 11-17-15 18 at Hampton, 12-29-13 at Indiana State, 11-13-12 vs. Charleston Southern, 2-23-17  Assists 24 vs. Mars Hill, 11-21-17 vs. Reinhardt, 12-2-17 vs. Reinhardt, 12-2-17 vs. Reinhardt, 12-2-17 vs. Reinhardt, 12-15-18	15 vs. Gardner-Webb, 1-14-15 16 at Ohio, 12-15-12 vs. Charleston Southern, 3-7-13 17 at Dayton, 1-1-14 18 vs. SE Louisiana, 2-23-13 at Gardner-Webb, 2-19-13 vs. Coastal Carolina, 1-30-13 vs. VCU, 11-17-12  Field Goals Attempted 39 at Presbyterian College, 2-16-13 42 at Gardner-Webb, 2-19-13 vs. SE Louisiana, 2-23-13 45 (four times most recent vs. Charleston So. 2-13-13)  Field Goal Percentage 278 vs. Gardner-Webb, 1-14-15 317 vs. VMI, 1-25-14 320 vs. Charleston Southern, 3-7-13 (16-50) 322 at Indiana State, 11-13-12 (19-59) 328 at Gardner-Webb, 1-20-16 (22-67)  Free Throws Made 3 vs. New Hampshire, 11-27-16 (3-11) at VMI, 1-12-13 (3-5) 4 at Radford, 1-26-13 (4-8) 5 vs. (2) Radford, 3-2-18 (5-8) vs. (4) Butler, 3-16-17 (5-10) at Gardner-Webb, 1-10-15 (5-8) at Gardner-Webb, 1-10-15 (5-8) at Gardner-Webb, 1-10-15 (5-8) at Radford, 1-26-13 (4-8) 9 at Presbyterian College, 1-8-15 (8-9)
95 vs. Hampton, 11-14-15 92 at VCU, 11-16-13  Points Allowed 1st Half (All Games) 53 at Radford, 1-3-18 at Florida State, 11-18-16 vs. UNC Asheville, 2-26-14 50 at Campbell, 1-6-18 vs. Alabama State, 12-22-15  Points Allowed 2nd Half (All Games) 57 vs. Pfeiffer, 11-13-18 54 vs. Campbell, 12-31-15 at UNC Asheville, 1-14-15 at Maryland, 12-6-14 53 vs. UNC Asheville, 3-6-16 50 at Dayton, 12-3-16  Points Allowed (Big South Only) 100 at Florida State, 11-18-16 100 vs. UNC Asheville (OT), 2-26-14 90 vs. Campbell, 12-31-15 vs. High Point (2OT), 1-3-15 88 at Campbell, 1-6-18 at Liberty, 2-2-16  Points Allowed 1st Half (Big South Only) 53 at Radford, 1-3-18 vs. UNC Asheville, 2-26-14 50 at Campbell, 1-6-18 47 at High Point, 2-25-16 vs. UNC Asheville, 2-26-14 at UNC Asheville, 1-22-14  Points Allowed 2nd Half (Big South Only) 54 vs. Campbell, 12-31-15 at UNC Asheville, 1-22-14  Points Allowed 2nd Half (Big South Only) 54 vs. Campbell, 12-31-15 at UNC Asheville, 1-14-15 49 at Gardner-Webb, 1-26-17 48 at High Point, 2-10-18 at UNC Asheville, 1-6-16  Scoring Margin (all opponents)	19 vs. Central Penn, 11-18-17 17 at High Point, 1-4-17 vs. Charleston Southern, 1-27-16 18 at Presbyterian College, 2-25-17 vs. Longwood, 2-11-16  Three-point Field Goal Attempts 37 vs. Reinhardt, 12-2-17 36 at Colorado State, 11-14-17 vs. Longwood, 1-7-17 35 vs. Longwood, 2-11-16 34 vs. Pfeiffer, 11-13-18 at High Point, 1-4-17  Three-point Field Goal Percentage (7 made) .607 vs. Charleston Southern, 1-27-16 (17-28) .594 vs. Central Penn, 11-18-17 (19-32) .556 vs. Reinhardt, 12-21-14 (10-18) vs. UNC Asheville, 2-26-14 (15-27) .550 vs. Presbyterian College, 3-1-14 (11-20)  Rebounds 61 vs. Pfeiffer, 11-13-18 56 vs. Mars Hill, 11-21-17 57 vs. Hampton, 12-30-12 49 vs. UNC Asheville, 3-6-16 49 vs. Mars Hill, 12-9-14  Offensive Rebounds 21 at Auburn, 12-17-14 20 vs. Truett-McConnell, 11-17-15 18 at Hampton, 12-29-13 at Indiana State, 11-13-12 17 vs. Charleston Southern, 2-23-17  Assists 24 vs. Mars Hill, 11-21-17 vs. Reinhardt, 12-2-17 vs. Pfeiffer, 11-13-18 vs. Gardner-Webb, 1-15-18 vs. Barber-Scotia 2-6-14	15 vs. Gardner-Webb, 1-14-15 16 at Ohio, 12-15-12 vs. Charleston Southern, 3-7-13 17 at Dayton, 1-1-14 18 vs. SE Louisiana, 2-23-13 at Gardner-Webb, 2-19-13 vs. Coastal Carolina, 1-30-13 vs. VCU, 11-17-12  Field Goals Attempted 39 at Presbyterian College, 2-16-13 42 at Gardner-Webb, 2-19-13 vs. SE Louisiana, 2-23-13 45 (four times most recent vs. Charleston So. 2-13-13)  Field Goal Percentage 278 vs. Gardner-Webb, 1-14-15 317 vs. VMI, 1-25-14 320 vs. Charleston Southern, 3-7-13 (16-50) 322 at Indiana State, 11-13-12 (19-59) 328 at Gardner-Webb, 1-20-16 (22-67)  Free Throws Made 3 vs. New Hampshire, 11-27-16 (3-11) at VMI, 1-12-13 (3-5) 4 at Radford, 1-26-13 (4-8) vs. (2) Radford, 3-2-18 (5-8) vs. (4) Butter, 3-16-17 (5-10) at Gardner-Webb, 1-10-15 (5-8)  Free Throws Attempted 5 at VMI, 1-12-13 (3-5) vs. (2) Radford, 3-2-18 (5-8) at Gardner-Webb, 1-10-15 (5-8) at Gardner-Webb, 1-10-15 (5-8) at Radford, 1-26-13 (4-8) 9 at Presbyterian College, 1-8-15 (8-9)  Free Throw Percentage 273 vs. New Hampshire, 11-27-16 (3-11)
95 vs. Hampton, 11-14-15 92 at VCU, 11-16-13  Points Allowed 1st Half (All Games) 53 at Radford, 1-3-18 at Florida State, 11-18-16 vs. UNC Asheville, 2-26-14 50 at Campbell, 1-6-18 vs. Alabama State, 12-22-15  Points Allowed 2nd Half (All Games) 57 vs. Pfeiffer, 11-13-18 54 vs. Campbell, 12-31-15 at UNC Asheville, 1-14-15 at Maryland, 12-6-14 53 vs. UNC Asheville, 3-6-16 50 at Dayton, 12-3-16  Points Allowed (Big South Only) 100 at Florida State, 11-18-16 100 vs. UNC Asheville (OT), 2-26-14 90 vs. Campbell, 12-31-15 vs. High Point (2OT), 1-3-15 at Campbell, 1-6-18 at Campbell, 1-6-18 at Liberty, 2-2-16  Points Allowed 1st Half (Big South Only) 53 at Radford, 1-3-18 vs. UNC Asheville, 2-26-14 at UNC Asheville, 2-26-14 at High Point, 2-25-16 vs. UNC Asheville, 1-22-14  Points Allowed 2nd Half (Big South Only) 54 vs. Campbell, 12-31-15 at UNC Asheville, 1-22-14  Points Allowed 2nd Half (Big South Only) 54 vs. Campbell, 12-31-15 at UNC Asheville, 1-12-17 48 at High Point, 2-10-18 at UNC Asheville, 1-21-17	19 vs. Central Penn, 11-18-17 17 at High Point, 1-4-17 vs. Charleston Southern, 1-27-16 18 at Presbyterian College, 2-25-17 vs. Longwood, 2-11-16  Three-point Field Goal Attempts 37 vs. Reinhardt, 12-2-17 36 at Colorado State, 11-14-17 vs. Longwood, 1-7-17 35 vs. Longwood, 2-11-16 34 vs. Pfeiffer, 11-13-18 at High Point, 1-4-17  Three-point Field Goal Percentage (7 made) .607 vs. Charleston Southern, 1-27-16 (17-28) .594 vs. Central Penn, 11-18-17 (19-32) .556 vs. Reinhardt, 12-21-14 (10-18) vs. UNC Asheville, 2-26-14 (15-27) vs. Presbyterian College, 3-1-14 (11-20)  Rebounds 61 vs. Pfeiffer, 11-13-18 56 vs. Mars Hill, 11-21-17 52 vs. Hampton, 12-30-12 49 vs. UNC Asheville, 3-6-16 49 vs. Mars Hill, 12-9-14  Offensive Rebounds 21 at Auburn, 12-17-14 20 vs. Truett-McConnell, 11-17-15 18 at Hampton, 12-29-13 at Indiana State, 11-13-12 vs. Charleston Southern, 2-23-17  Assists 24 vs. Mars Hill, 11-21-17 vs. Reinhardt, 12-2-17 vs. Reinhardt, 12-2-17 vs. Reinhardt, 12-2-17 vs. Reinhardt, 12-15-18	15 vs. Gardner-Webb, 1-14-15 16 at Ohio, 12-15-12 vs. Charleston Southern, 3-7-13 17 at Dayton, 1-1-14 18 vs. SE Louisiana, 2-23-13 at Gardner-Webb, 2-19-13 vs. Coastal Carolina, 1-30-13 vs. VCU, 11-17-12  Field Goals Attempted 39 at Presbyterian College, 2-16-13 42 at Gardner-Webb, 2-19-13 43 vs. SE Louisiana, 2-23-13 45 (four times most recent vs. Charleston So. 2-13-13)  Field Goal Percentage 278 vs. Gardner-Webb, 1-14-15 317 vs. VMI, 1-25-14 320 vs. Charleston Southern, 3-7-13 (16-50) 322 at Indiana State, 11-13-12 (19-59) 328 at Gardner-Webb, 1-20-16 (22-67)  Free Throws Made 3 vs. New Hampshire, 11-27-16 (3-11) at VMI, 1-12-13 (3-5) 4 at Radford, 1-26-13 (4-8) 5 vs. (2) Radford, 3-2-18 (5-8) vs. (4) Butter, 3-16-17 (5-10) at Gardner-Webb, 1-10-15 (5-8)  Free Throws Attempted 5 at VMI, 1-12-13 (3-5) 8 vs. (2) Radford, 3-2-18 (5-8) at Gardner-Webb, 1-10-15 (5-8) at Radford, 1-26-13 (4-8) 9 at Presbyterian College, 1-8-15 (8-9)  Free Throw Percentage 273 vs. New Hampshire, 11-27-16 (3-11) at Coastal Carolina, 1-2-16 (8-20)
95 vs. Hampton, 11-14-15 92 at VCU, 11-16-13  Points Allowed 1st Half (All Games) 53 at Radford, 1-3-18 at Florida State, 11-18-16 vs. UNC Asheville, 2-26-14 50 at Campbell, 1-6-18 vs. Alabama State, 12-22-15  Points Allowed 2nd Half (All Games) 57 vs. Pfeiffer, 11-13-18 54 vs. Campbell, 12-31-15 at UNC Asheville, 1-14-15 at Maryland, 12-6-14 vs. UNC Asheville, 3-6-16 50 at Dayton, 12-3-16  Points Allowed (Big South Only) 100 at Florida State, 11-18-16 100 vs. UNC Asheville (OT), 2-26-14 vs. Linc Asheville (OT), 2-26-14 vs. Linc Asheville, 1-6-18 at Campbell, 12-31-15 vs. High Point (2OT), 1-3-15 88 at Campbell, 12-31-15 vs. UNC Asheville, 2-26-14 at Liberty, 2-2-16  Points Allowed 1st Half (Big South Only) 53 at Radford, 1-3-18 vs. UNC Asheville, 2-26-14 at High Point, 2-25-16 vs. UNC Asheville, 1-22-14  Points Allowed 2nd Half (Big South Only) 54 vs. Campbell, 12-31-15 at UNC Asheville, 1-14-15 49 at Gardner-Webb, 1-26-17 48 at High Point, 2-10-18 at UNC Asheville, 1-6-16  Scoring Margin (all opponents) +55 vs. Mars Hill, 11-21-17 vs. Mars Hill, 11-29-14	19 vs. Central Penn, 11-18-17 17 at High Point, 1-4-17 vs. Charleston Southern, 1-27-16 18 at Presbyterian College, 2-25-17 vs. Longwood, 2-11-16  Three-point Field Goal Attempts 37 vs. Reinhardt, 12-2-17 36 at Colorado State, 11-14-17 vs. Longwood, 1-7-17 35 vs. Longwood, 2-11-16 34 vs. Pfeiffer, 11-13-18 at High Point, 1-4-17  Three-point Field Goal Percentage (7 made) .607 vs. Charleston Southern, 1-27-16 (17-28) .594 vs. Central Penn, 11-18-17 (19-32) .556 vs. Reinhardt, 12-21-14 (10-18) vs. UNC Asheville, 2-26-14 (15-27) .550 vs. Presbyterian College, 3-1-14 (11-20)  Rebounds 61 vs. Pfeiffer, 11-13-18 56 vs. Mars Hill, 11-21-17 57 vs. Hampton, 12-30-12 49 vs. UNC Asheville, 3-6-16 49 vs. Mars Hill, 12-9-14  Offensive Rebounds 21 at Auburn, 12-17-14 20 vs. Truett-McConnell, 11-17-15 18 at Hampton, 12-29-13 at Indiana State, 11-13-12 17 vs. Charleston Southern, 2-23-17  Assists 24 vs. Mars Hill, 11-21-17 vs. Reinhardt, 12-2-17 vs. Pfeiffer, 11-13-18 vs. Gardner-Webb, 1-15-18 vs. Barber-Scotia 2-6-14	15 vs. Gardner-Webb, 1-14-15 16 at Ohio, 12-15-12 vs. Charleston Southern, 3-7-13 17 at Dayton, 1-1-14 18 vs. SE Louisiana, 2-23-13 at Gardner-Webb, 2-19-13 vs. Coastal Carolina, 1-30-13 vs. VCU, 11-17-12  Field Goals Attempted 39 at Presbyterian College, 2-16-13 42 at Gardner-Webb, 2-19-13 vs. SE Louisiana, 2-23-13 45 (four times most recent vs. Charleston So. 2-13-13)  Field Goal Percentage 278 vs. Gardner-Webb, 1-14-15 317 vs. VMI, 1-25-14 320 vs. Charleston Southern, 3-7-13 (16-50) 322 at Indiana State, 11-13-12 (19-59) 328 at Gardner-Webb, 1-20-16 (22-67)  Free Throws Made 3 vs. New Hampshire, 11-27-16 (3-11) at VMI, 1-12-13 (3-5) 4 at Radford, 1-26-13 (4-8) vs. (2) Radford, 3-2-18 (5-8) vs. (4) Butter, 3-16-17 (5-10) at Gardner-Webb, 1-10-15 (5-8)  Free Throws Attempted 5 at VMI, 1-12-13 (3-5) vs. (2) Radford, 3-2-18 (5-8) at Gardner-Webb, 1-10-15 (5-8) at Gardner-Webb, 1-10-15 (5-8) at Radford, 1-26-13 (4-8) 9 at Presbyterian College, 1-8-15 (8-9)  Free Throw Percentage 273 vs. New Hampshire, 11-27-16 (3-11)
95 vs. Hampton, 11-14-15 92 at VCU, 11-16-13  Points Allowed 1st Half (All Games) 53 at Radford, 1-3-18 at Florida State, 11-18-16 vs. UNC Asheville, 2-26-14 50 at Campbell, 1-6-18 vs. Alabama State, 12-22-15  Points Allowed 2nd Half (All Games) 57 vs. Pfeiffer, 11-13-18 54 vs. Campbell, 12-31-15 at UNC Asheville, 1-14-15 at Maryland, 12-6-14 53 vs. UNC Asheville, 3-6-16 50 at Dayton, 12-3-16  Points Allowed (Big South Only) 100 at Florida State, 11-18-16 100 vs. UNC Asheville (OT), 2-26-14 90 vs. Campbell, 12-31-15 vs. High Point (2OT), 1-3-15 at Campbell, 1-6-18 at Campbell, 1-6-18 at Liberty, 2-2-16  Points Allowed 1st Half (Big South Only) 53 at Radford, 1-3-18 vs. UNC Asheville, 2-26-14 at Campbell, 1-6-18 47 at High Point, 2-25-16 vs. UNC Asheville, 1-22-14  Points Allowed 2nd Half (Big South Only) 54 vs. Campbell, 12-31-15 at UNC Asheville, 1-22-14  Points Allowed 2nd Half (Big South Only) 54 vs. Campbell, 12-31-15 at UNC Asheville, 1-12-17 48 at High Point, 2-10-18 at UNC Asheville, 1-16-16  Scoring Margin (all opponents) +55 vs. Mars Hill, 11-21-17 +45 vs. Mars Hill, 11-9-14 +43 vs. Ceentral Penn, 11-18-17	19 vs. Central Penn, 11-18-17 17 at High Point, 1-4-17 vs. Charleston Southern, 1-27-16 18 at Presbyterian College, 2-25-17 vs. Longwood, 2-11-16  Three-point Field Goal Attempts 37 vs. Reinhardt, 12-2-17 36 at Colorado State, 11-14-17 vs. Longwood, 1-7-17 35 vs. Longwood, 1-7-17 35 vs. Longwood, 2-11-16 34 vs. Pfeiffer, 11-13-18 at High Point, 1-4-17  Three-point Field Goal Percentage (7 made) .607 vs. Charleston Southern, 1-27-16 (17-28) .594 vs. Central Penn, 11-18-17 (19-32) .556 vs. Reinhardt, 12-21-14 (10-18) vs. UNC Asheville, 2-26-14 (15-27) .550 vs. Presbyterian College, 3-1-14 (11-20)  Rebounds 61 vs. Pfeiffer, 11-13-18 56 vs. Mars Hill, 11-21-17 52 vs. Hampton, 12-30-12 49 vs. UNC Asheville, 3-6-16 49 vs. Mars Hill, 12-9-14  Offensive Rebounds 21 at Auburn, 12-17-14 20 vs. Truett-McConnell, 11-17-15 at Hampton, 12-29-13 at Indiana State, 11-13-12 vs. Charleston Southern, 2-23-17  Assists 24 vs. Mars Hill, 11-21-17 23 vs. Reinhardt, 12-2-17 24 vs. Pfeiffer, 11-13-18 vs. Gardner-Webb, 1-15-18 vs. Barber-Scotia 2-6-14 vs. Virginia Intermont, 11-23-13  Steals 20 vs. Greensboro College, 12-6-16	15 vs. Gardner-Webb, 1-14-15 16 at Ohio, 12-15-12 vs. Charleston Southern, 3-7-13 17 at Dayton, 1-1-14 18 vs. SE Louisiana, 2-23-13 at Gardner-Webb, 2-19-13 vs. Coastal Carolina, 1-30-13 vs. VCU, 11-17-12  Field Goals Attempted 39 at Presbyterian College, 2-16-13 42 at Gardner-Webb, 2-19-13 43 vs. SE Louisiana, 2-23-13 45 (four times most recent vs. Charleston So. 2-13-13)  Field Goal Percentage 278 vs. Gardner-Webb, 1-14-15 317 vs. VMI, 1-25-14 320 vs. Charleston Southern, 3-7-13 (16-50) 322 at Indiana State, 11-13-12 (19-59) 328 at Gardner-Webb, 1-20-16 (22-67)  Free Throws Made 3 vs. New Hampshire, 11-27-16 (3-11) at VMI, 1-12-13 (3-5) 4 at Radford, 1-26-13 (4-8) 5 vs. (2) Radford, 3-2-18 (5-8) vs. (4) Butler, 3-16-17 (5-10) at Gardner-Webb, 1-10-15 (5-8)  Free Throws Attempted 5 at VMI, 1-12-13 (3-5) 8 vs. (2) Radford, 3-2-18 (5-8) at Gardner-Webb, 1-10-15 (5-8) at Radford, 1-26-13 (4-8) 9 at Presbyterian College, 1-8-15 (8-9)  Free Throw Percentage 273 vs. New Hampshire, 11-27-16 (3-11) 400 at Coastal Carolina, 1-2-16 (8-20) 421 at UNC Asheville, 1-22-14 (8-19) 435 at Auburn, 12-17-14 (10-for-23)
95 vs. Hampton, 11-14-15 92 at VCU, 11-16-13  Points Allowed 1st Half (All Games) 53 at Radford, 1-3-18 at Florida State, 11-18-16 vs. UNC Asheville, 2-26-14 50 at Campbell, 1-6-18 vs. Alabama State, 12-22-15  Points Allowed 2nd Half (All Games) 57 vs. Pfeiffer, 11-13-18 54 vs. Campbell, 12-31-15 at UNC Asheville, 1-14-15 at Maryland, 12-6-14 vs. UNC Asheville, 3-6-16 50 at Dayton, 12-3-16  Points Allowed (Big South Only) 100 at Florida State, 11-18-16 100 vs. UNC Asheville (OT), 2-26-14 vs. High Point (2OT), 1-3-15 vs. High Point (2OT), 1-3-15 at Campbell, 1-6-18 at Liberty, 2-2-16  Points Allowed 1st Half (Big South Only) 53 at Radford, 1-3-18 vs. UNC Asheville, 2-26-14 at UNC Asheville, 2-26-14 vs. UNC Asheville, 2-26-14 at UNC Asheville, 1-22-14  Points Allowed 2nd Half (Big South Only) 54 vs. Campbell, 12-31-15 at UNC Asheville, 1-22-14  Points Allowed 2nd Half (Big South Only) 54 vs. Campbell, 12-31-15 at UNC Asheville, 1-14-15 49 at Gardner-Webb, 1-26-17 48 at High Point, 2-10-18 at UNC Asheville, 1-6-16  Scoring Margin (all opponents) +55 vs. Mars Hill, 11-21-17 +45 vs. Mars Hill, 11-29-14 +43 vs. Greensboro College, 12-6-16	19 vs. Central Penn, 11-18-17 17 at High Point, 1-4-17 vs. Charleston Southern, 1-27-16 18 at Presbyterian College, 2-25-17 vs. Longwood, 2-11-16  Three-point Field Goal Attempts 37 vs. Reinhardt, 12-2-17 36 at Colorado State, 11-14-17 vs. Longwood, 1-7-17 35 vs. Longwood, 2-11-16 34 vs. Pfeiffer, 11-13-18 at High Point, 1-4-17  Three-point Field Goal Percentage (7 made) .607 vs. Charleston Southern, 1-27-16 (17-28) .594 vs. Central Penn, 11-18-17 (19-32) .556 vs. Reinhardt, 12-21-14 (10-18) vs. UNC Asheville, 2-26-14 (15-27) vs. Presbyterian College, 3-1-14 (11-20)  Rebounds 61 vs. Pfeiffer, 11-13-18 56 vs. Mars Hill, 11-21-17 52 vs. Hampton, 12-30-12 49 vs. UNC Asheville, 3-6-16 49 vs. Mars Hill, 12-9-14  Offensive Rebounds 21 at Auburn, 12-17-14 20 vs. Truett-McConnell, 11-17-15 18 at Hampton, 12-29-13 at Indiana State, 11-13-12 vs. Charleston Southern, 2-23-17  Assists 24 vs. Mars Hill, 11-21-17 25 vs. Pfeiffer, 11-13-18 vs. Gardner-Webb, 1-15-18 vs. Barber-Scotia 2-6-14 vs. Virginia Intermont, 11-23-13  Steals 20 vs. Greensboro College, 12-6-16 vs. Radford, 2-3-18	15 vs. Gardner-Webb, 1-14-15 16 at Ohio, 12-15-12 vs. Charleston Southern, 3-7-13 17 at Dayton, 1-1-14 18 vs. SE Louisiana, 2-23-13 at Gardner-Webb, 2-19-13 vs. Coastal Carolina, 1-30-13 vs. VCU, 11-17-12  Field Goals Attempted 39 at Presbyterian College, 2-16-13 42 at Gardner-Webb, 2-19-13 vs. SE Louisiana, 2-23-13 45 (four times most recent vs. Charleston So. 2-13-13)  Field Goal Percentage 278 vs. Gardner-Webb, 1-14-15 317 vs. VMI, 1-25-14 320 vs. Charleston Southern, 3-7-13 (16-50) 322 at Indiana State, 11-13-12 (19-59) 328 at Gardner-Webb, 1-20-16 (22-67)  Free Throws Made 3 vs. New Hampshire, 11-27-16 (3-11) at VMI, 1-12-13 (3-5) 4 at Radford, 1-26-13 (4-8) 5 vs. (2) Radford, 3-2-18 (5-8) vs. (4) Butler, 3-16-17 (5-10) at Gardner-Webb, 1-10-15 (5-8)  Free Throws Attempted 5 at VMI, 1-12-13 (3-5) 8 vs. (2) Radford, 3-2-18 (5-8) at Gardner-Webb, 1-10-15 (5-8) at Radford, 1-26-13 (4-8) 9 at Presbyterian College, 1-8-15 (8-9)  Free Throw Percentage 273 vs. New Hampshire, 11-27-16 (3-11) 400 at Coastal Carolina, 1-2-16 (8-20) 421 at UNC Asheville, 1-22-14 (8-19) 435 at Auburn, 12-17-14 (10-for-23)  Three-point Field Goals Made
95 vs. Hampton, 11-14-15 92 at VCU, 11-16-13  Points Allowed 1st Half (All Games) 53 at Radford, 1-3-18 at Florida State, 11-18-16 vs. UNC Asheville, 2-26-14 50 at Campbell, 1-6-18 vs. Alabama State, 12-22-15  Points Allowed 2nd Half (All Games) 57 vs. Pfeiffer, 11-13-18 54 vs. Campbell, 12-31-15 at UNC Asheville, 1-14-15 at Maryland, 12-6-14 53 vs. UNC Asheville, 3-6-16 50 at Dayton, 12-3-16  Points Allowed (Big South Only) 100 at Florida State, 11-18-16 100 vs. UNC Asheville (OT), 2-26-14 90 vs. Campbell, 12-31-15 vs. High Point (2OT), 1-3-15 at Campbell, 1-6-18 at Campbell, 1-6-18 at Liberty, 2-2-16  Points Allowed 1st Half (Big South Only) 53 at Radford, 1-3-18 vs. UNC Asheville, 2-26-14 at Campbell, 1-6-18 47 at High Point, 2-25-16 vs. UNC Asheville, 1-22-14  Points Allowed 2nd Half (Big South Only) 54 vs. Campbell, 12-31-15 at UNC Asheville, 1-22-14  Points Allowed 2nd Half (Big South Only) 54 vs. Campbell, 12-31-15 at UNC Asheville, 1-12-17 48 at High Point, 2-10-18 at UNC Asheville, 1-16-16  Scoring Margin (all opponents) +55 vs. Mars Hill, 11-21-17 +45 vs. Mars Hill, 11-9-14 +43 vs. Ceentral Penn, 11-18-17	19 vs. Central Penn, 11-18-17 17 at High Point, 1-4-17 vs. Charleston Southern, 1-27-16 18 at Presbyterian College, 2-25-17 vs. Longwood, 2-11-16  Three-point Field Goal Attempts 37 vs. Reinhardt, 12-2-17 36 at Colorado State, 11-14-17 vs. Longwood, 1-7-17 35 vs. Longwood, 2-11-16 34 vs. Pfeiffer, 11-13-18 at High Point, 1-4-17  Three-point Field Goal Percentage (7 made) .607 vs. Charleston Southern, 1-27-16 (17-28) .594 vs. Central Penn, 11-18-17 (19-32) .556 vs. Reinhardt, 12-21-14 (10-18) vs. UNC Asheville, 2-26-14 (15-27) .550 vs. Presbyterian College, 3-1-14 (11-20)  Rebounds 61 vs. Pfeiffer, 11-13-18 56 vs. Mars Hill, 11-21-17 57 vs. Hampton, 12-30-12 49 vs. UNC Asheville, 3-6-16 49 vs. Mars Hill, 12-9-14  Offensive Rebounds 21 at Auburn, 12-17-14 20 vs. Truett-McConnell, 11-17-15 18 at Hampton, 12-29-13 at Indiana State, 11-13-12 17 vs. Charleston Southern, 2-23-17  Assists 24 vs. Mars Hill, 11-21-17 25 vs. Reinhardt, 12-2-17 26 vs. Pfeiffer, 11-13-18 vs. Gardner-Webb, 1-15-18 vs. Barber-Scotia 2-6-14 vs. Virginia Intermont, 11-23-13  Steals 20 vs. Greensboro College, 12-6-16 vs. Radford, 2-3-18 vs. Charleston Southern, 2-2-15	15 vs. Gardner-Webb, 1-14-15 16 at Ohio, 12-15-12 vs. Charleston Southern, 3-7-13 17 at Dayton, 1-1-14 18 vs. SE Louisiana, 2-23-13 at Gardner-Webb, 2-19-13 vs. Coastal Carolina, 1-30-13 vs. VCU, 11-17-12  Field Goals Attempted 39 at Presbyterian College, 2-16-13 42 at Gardner-Webb, 2-19-13 vs. SE Louisiana, 2-23-13 45 (four times most recent vs. Charleston So. 2-13-13)  Field Goal Percentage 2.78 vs. Gardner-Webb, 1-14-15 3.17 vs. VMI, 1-25-14 3.20 vs. Charleston Southern, 3-7-13 (16-50) 3.22 at Indiana State, 11-13-12 (19-59) 3.28 at Gardner-Webb, 1-20-16 (22-67)  Free Throws Made 3 vs. New Hampshire, 11-27-16 (3-11) at VMI, 1-12-13 (3-5) 4 at Radford, 1-26-13 (4-8) 5 vs. (2) Radford, 3-2-18 (5-8) vs. (4) Butler, 3-16-17 (5-10) at Gardner-Webb, 1-10-15 (5-8)  Free Throws Attempted 5 at VMI, 1-12-13 (3-5) vs. (2) Radford, 3-2-18 (5-8) at Gardner-Webb, 1-10-15 (5-8)  Free Throw Percentage 2.73 vs. New Hampshire, 11-27-16 (3-11) 4.00 at Coastal Carolina, 1-2-16 (8-20) 4.21 at UNC Asheville, 1-22-14 (8-19) 4.35 at Auburn, 12-17-14 (10-for-23)  Three-point Field Goals Made 2 vs. Ferrum College, 11-12-16 (2-for-21)
95 vs. Hampton, 11-14-15 92 at VCU, 11-16-13  Points Allowed 1st Half (All Games) 53 at Radford, 1-3-18 at Florida State, 11-18-16 vs. UNC Asheville, 2-26-14 50 at Campbell, 1-6-18 vs. Alabama State, 12-22-15  Points Allowed 2nd Half (All Games) 57 vs. Pfeiffer, 11-13-18 54 vs. Campbell, 12-31-15 at UNC Asheville, 1-14-15 at Maryland, 12-6-14 53 vs. UNC Asheville, 3-6-16 50 at Dayton, 12-3-16  Points Allowed (Big South Only) 100 at Florida State, 11-18-16 100 vs. UNC Asheville (OT), 2-26-14 90 vs. Campbell, 12-31-15 vs. High Point (2OT), 1-3-15 at Campbell, 1-6-18 at Campbell, 1-6-18 at Liberty, 2-2-16  Points Allowed 1st Half (Big South Only) 53 at Radford, 1-3-18 vs. UNC Asheville, 2-26-14 at Campbell, 1-6-18 47 at High Point, 2-25-16 vs. UNC Asheville, 1-22-14  Points Allowed 2nd Half (Big South Only) 54 vs. Campbell, 12-31-15 at UNC Asheville, 1-22-14  Points Allowed 2nd Half (Big South Only) 54 vs. Campbell, 12-31-15 at UNC Asheville, 1-12-17 48 at High Point, 2-10-18 at UNC Asheville, 1-16-16  Scoring Margin (all opponents) +55 vs. Mars Hill, 11-21-17 +45 vs. Mars Hill, 11-9-14 +43 vs. Ceentral Penn, 11-18-17	19 vs. Central Penn, 11-18-17 17 at High Point, 1-4-17 vs. Charleston Southern, 1-27-16 18 at Presbyterian College, 2-25-17 vs. Longwood, 2-11-16  Three-point Field Goal Attempts 37 vs. Reinhardt, 12-2-17 36 at Colorado State, 11-14-17 vs. Longwood, 1-7-17 35 vs. Longwood, 2-11-16 34 vs. Pfeiffer, 11-13-18 at High Point, 1-4-17  Three-point Field Goal Percentage (7 made) .607 vs. Charleston Southern, 1-27-16 (17-28) .594 vs. Central Penn, 11-18-17 (19-32) .556 vs. Reinhardt, 12-21-14 (10-18) vs. UNC Asheville, 2-26-14 (15-27) vs. Presbyterian College, 3-1-14 (11-20)  Rebounds 61 vs. Pfeiffer, 11-13-18 56 vs. Mars Hill, 11-21-17 52 vs. Hampton, 12-30-12 49 vs. UNC Asheville, 3-6-16 49 vs. Mars Hill, 12-9-14  Offensive Rebounds 21 at Auburn, 12-17-14 20 vs. Truett-McConnell, 11-17-15 18 at Hampton, 12-29-13 at Indiana State, 11-13-12 vs. Charleston Southern, 2-23-17  Assists 24 vs. Mars Hill, 11-21-17 25 vs. Pfeiffer, 11-13-18 vs. Gardner-Webb, 1-15-18 vs. Barber-Scotia 2-6-14 vs. Virginia Intermont, 11-23-13  Steals 20 vs. Greensboro College, 12-6-16 vs. Radford, 2-3-18	15 vs. Gardner-Webb, 1-14-15 16 at Ohio, 12-15-12 vs. Charleston Southern, 3-7-13 17 at Dayton, 1-1-14 18 vs. SE Louisiana, 2-23-13 at Gardner-Webb, 2-19-13 vs. Coastal Carolina, 1-30-13 vs. VCU, 11-17-12  Field Goals Attempted 39 at Presbyterian College, 2-16-13 42 at Gardner-Webb, 2-19-13 vs. SE Louisiana, 2-23-13 45 (four times most recent vs. Charleston So. 2-13-13)  Field Goal Percentage 278 vs. Gardner-Webb, 1-14-15 317 vs. VMI, 1-25-14 320 vs. Charleston Southern, 3-7-13 (16-50) 322 at Indiana State, 11-13-12 (19-59) 328 at Gardner-Webb, 1-20-16 (22-67)  Free Throws Made 3 vs. New Hampshire, 11-27-16 (3-11) at VMI, 1-12-13 (3-5) 4 at Radford, 1-26-13 (4-8) 5 vs. (2) Radford, 3-2-18 (5-8) vs. (4) Butler, 3-16-17 (5-10) at Gardner-Webb, 1-10-15 (5-8)  Free Throws Attempted 5 at VMI, 1-12-13 (3-5) 8 vs. (2) Radford, 3-2-18 (5-8) at Gardner-Webb, 1-10-15 (5-8) at Radford, 1-26-13 (4-8) 9 at Presbyterian College, 1-8-15 (8-9)  Free Throw Percentage 273 vs. New Hampshire, 11-27-16 (3-11) 400 at Coastal Carolina, 1-2-16 (8-20) 421 at UNC Asheville, 1-22-14 (8-19) 435 at Auburn, 12-17-14 (10-for-23)  Three-point Field Goals Made

# TOP 5 GAME HIGHS/LOWS UNDER PAT KELSEY

vs. Radford, 3-5-13 (2-14) 3 (five times) **Three-point Field Goal Attempts** at Presbyterian College, 2-16-13 at Liberty, 1-22-15 vs. North Carolina Central, 1-2-13 vs. UNC Asheville, 3-8-14 vs. Liberty, 2-4-15 10 Rebounds at Presbyterian College, 2-16-13 vs. Radford, 1-29-14 at Virginia Tech, 12-3-13 vs. UNC Asheville, 2-18-15 at Dayton, 1-1-14 at Gardner-Webb, 2-19-13 22 23 **Assists** Liberty, 2-4-15 Savannah St., 12-1-14 Radford, 3-5-13 Longwood, 12-31-14 Pfeiffer, 11-15-14 (6 times) 5 6 (6 times) Steals at Radford, 2-1-17 at Florida State, 11-18-16 at Charleston Southern, 12-2-15 vs. Hampton, 12-30-12 at Charleston Southern, 1-9-13 2 (8 times) **Blocked Shots** (7 times, most recent vs. VMI, 1-25-14) 0 (16 times) **Turnovers** at Coastal Carolina, 3-8-15 vs. Presbyterian College, 1-11-17 at Clemson, 11-17-14 6 at Coastal Carolina 3-9-14 at Radford,, 1-3-18 at St. Louis, 12-22-16 vs. Virginia Intermont, 11-23-13 INDIVIDUAL GAME-HIGHS **Points Scored** Keon Johnson (at UNC Asheville, 2-9-17) Keon Johnson (vs. Campbell, 2-4-17) Keon Johnson (at Illinois, 11-21-16) Jimmy Gavin (at North Carolina St., 11-27-15) Keon Johnson (vs. Radford, 12-31-16) 40 38 37 **Field Goals Made** Made
Keon Johnson (at Illinois, 11-21-16)
Xavier Cooks (at Gardner-Webb, 2-15-18)
Keon Johnson (at UNC Asheville, 2-9-17)
Keon Johnson (vs. Campbell, 2-4-17)
Keon Johnson (vs. Radford, 12-31-16)
Xavier Cooks (vs. New Hampshire, 11-27-16)
Jimmy Gavin (vs. UNC Asheville, 3-6-16) 14 12 Field Goals Attempted Keon Johnson (at UNC Asheville, 2-9-17) Keon Johnson (vs. Radford, 12-31-16) Jimmy Gavin (vs. UNC Asheville, 3-6-16) Xavier Cooks (at Georgia, 12-5-17) Xavier Cooks (at Gardner-Webb, 2-15-18) 29 26 Free Throws Made Joshua Davenport at Manhattan College, 11-15-16 Keon Johnson vs. #4 Gardner-Webb, 3-3-17 Keon Johnson at USC Upstate, 11-24-15 14 14 Keon Johnson at Jacksonville St., 12-3-14 Joab Jerome vs. SE Louisiana, 2-23-13

Free Throws Attempted
18 Joshua Davenport at Manhattan College, 11-15-16
17 Joab Jerome vs. SE Louisiana, 2-23-13
16 Keon Johnson at USC Upstate, 11-24-15

Keon Johnson vs. #4 Gardner-Webb, 3-3-17 Keon Johnson at Liberty, 2-2-16 Free Throw Percentage (7 made min.)

1.000 Keon Johnson, at Dayton, 12-3-16 (8-8)
Keon Johnson vs. Coastal Carolina, 2-18-16 (10-10)
Keon Johnson at Radford, 2-13-16 (10-10)
Keon Moore, vs. #9 Longwood, 3-7-15 (8-8)
Joab Jerome vs. Liberty, 3-5-14 (9-9)
Joab Jerome, vs. Coastal Carolina, 2-19-14 (7-7)

Three-point Field Goals Made

10 Keon Johnson vs. Charleston Southern, 1-27-16

7 Bjorn Broman at Radford, 1-3-18

Keon Johnson at High Point, 1-4-17

Jimmy Gavin at Campbell, 2-27-16

Jimmy Gavin vs. Longwood, 2-11-16

Jimmy Gavin at North Carolina St., 11-27-15

Keon Moore at High Point, 2-11-15

Keon Moore vs. Pfeiffer, 11-15-14

**Three-point Field Goal Attempts** 

Keon Johnson vs. Charleston Southern, 2-23-17 Jimmy Gavin vs. Longwood, 2-11-16 Jimmy Gavin vs. UNC Asheville, 3-6-16 Keon Johnson vs. Charleston Southern, 1-27-16 Keon Johnson vs. Campbell, 12-31-15

Three-point Field Goal Percentage
1.000 Jimmy Gavin vs. Hampton, 11-14-15 (5-5)
Josh Davenport, at N.C. Central, 12-18-13 (3-3)
Christian Farmer vs. SE Louisiana, 2-23-13 (3-3)
Keon Johnson at High Point, 1-4-17 (7-8)
Keon Johnson vs. UNC Asheville, 2-26-14 (5-6)

Rebounds

Xavier Cooks at Longwood, 2-15-17 Xavier Cooks at Gardner-Webb, 2-15-18 Josh Ferguson vs. South Carolina State, 11-26-17 Xavier Cooks vs. (4) Gardner-Webb, 3-3-17 Xavier Cooks vs. (7) Campbell, 3-5-17 Xavier Cooks at St. Louis, 12-22-16 20 15 14

### **Assists**

Xavier Cooks vs. Reinhardt, 12-2-17 Ravier Cooks vs. Reinnardt, 12-2-17
Brandon Vega vs. Barber-Scotia 2-6-14
Bjorn Broman vs. Pfeiffer, 11-13-18
Xavier Cooks vs. Gardner-Webb, 1-15-18
Andre Smith vs. ETSU, 11-24-14
Andre Smith vs. Pfeiffer, 11-15-14 8 Brandon Vega vs. Virginia Intermont, 11-23-13

### Steals

Adam Pickett, vs. Greensboro College, 12-6-16 Andre Smith, vs. Pfeiffer, 11-15-14 Keon Moore, vs. Gardner-Webb, 1-15-14 5 Anders Broman at Campbell, 1-6-18
Adam Pickette vs. Gardner-Webb, 2-11-17
Josh Davenport, 11-20-14
Gideon Gamble, vs. Charleston Southern, 3-7-13
Andre Smith, vs. Coastal Carolina, 1-30-13

### **Blocked Shots**

Navier Cooks at Gardner-Webb, 2-15-18
Xavier Cooks vs. #4 Gardner-Webb, 3-3-17
Duby Okeke vs. High Point, 1-14-16
Josh Ferguson vs. ETSU, 11-17-18
Xavier Cooks vs. Radford, 2-3-18
Xavier Cooks vs. Radford, 2-3-18
Xavier Cooks vs. High Point, 1-28-17
Duby Okeke at Charleston Southern, 12-29-16
Duby Okeke vs. #6 Gardner-Webb, 3-5-16
Duby Okeke vs. Charleston Southern, 1-27-16
Duby Okeke at Charleston Southern, 1-22-15
Duby Okeke at Charleston Southern, 12-2-15
Duby Okeke at USC Unstate 11-24-15 Duby Okeke at USC Upstate, 11-24-15 Xavier Cooks vs. Liberty, 2-4-15 Duby Okeke at Presbyterian College, 1-8-15 (15 times)-most recently by Cooks vs. Asheville 1-18-18

### **Turnovers**

Xavier Cooks vs. Furman, 11-30-16
Joab Jerome vs. Coastal Carolina, 2-19-14
Xavier Cooks vs. Radford, 2-3-18
Xavier Cooks vs. Southern Illinois, 11-10-17
Xavier Cooks at UNC Asheville, 2-9-17
Joab Jerome vs. UNCA, 3-2-13
Xavier Cooks at Gardner-Webb, 2-15-18
Xavier Cooks at High Point, 2-10-18
Nych Smith at Alabama State, 11-16-17
Xavier Cooks, at FSU, 11-18-16
Xavier Cooks, at Illinois, 11-21-16
Keon Moore at UNC Asheville, 1-14-15
Andre Smith vs. VCU, 11-17-12

# Winthrop Year-By-Year Team Offensive Stats

YEAR	FG%	FT%	3PFG%	REBOUNDS	ASSISTS	TURNOVERS	BLOCKS	STEALS	SCORING	GAMES
78-79	.480	.642	n/a	1613/46.0	818	484	158	351	78.6	35
79-80	.483	.710	n/a	1426/47.5	646	410	148	279	79.1	30
80-81	.516	.693	n/a	1598/40.9	653	554	157	390	73.4	39
81-82	.500	.692	n/a	1299/39.3	524	508	124	237	68.8	33
82-83	.489	.716	n/a	1185/33.8	543	615	89	344	65.0	35
83-84	.476	.741	n/a	1089/34.0	510	430	99	177	67.4	32
84-85	.494	.676	n/a	901/33.4	322	470	61	181	64.8	27
85-86	.530	.668	n/a	1157/39.9	380	475	97	227	79.8	29
86-87	.497	.682	.409	998/35.6	338	485	28	151	66.6	28
87-88	.493	.677	.431	1011/33.7	374	471	56	196	65.5	30
88-89	.497	.747	.348	984/33.9	388	401	51	183	69.3	29
89-90	.487	.736	.396	990/34.1	419	496	63	231	72.1	29
90-91	.466	.627	.367	904/32.3	370	536	63	192	62.5	28
91-92	.466	.677	.328	784/28.0	354	514	74	191	60.6	28
92-93	.466	.682	.375	1074/35.8	489	488	80	225	83.6	30
93-94	.400	.693	.359	995/36.9	404	445	66	189	72.1	27
94-95	.417	.678	.354	914/33.9	425	429	63	216	71.8	27
95-96	.423	.647	.330	936/36.0	362	457	68	180	68.5	26
96-97	.429	.630	.327	1040/38.5	376	456	109	218	71.3	27
97-98	.390	.618	.348	952/35.3	357	414	80	218	63.4	27
98-99	.432	.655	.374	1034/35.7	414	440	79	215	68.8	29
99-00	.426	.664	.386	1171/39.0	406	474	104	215	73.1	30
00-01	.408	.687	.351	1103/35.6	351	441	78	223	65.7	31
01-02	.418	.655	.308	1178/38.0	359	459	129	236	67.5	31
02-03	.430	.646	.344	1114/37.1	381	436	155	231	70.1	30
03-04	.433	.696	.322	953/34.0	363	401	124	246	66.3	28
04-05	.445	.677	.364	1153/34.9	477	464	125	269	68.0	33
05-06	.448	.692	.362	1127/36.4	490	439	102	298	73.4	31
06-07	.477	.624	.360	1279/37.6	567	445	126	268	74.9	34
07-08	.438	.591	.370	1195/35.1	435	439	125	285	64.9	34
08-09	.406	.672	.284	1031/34.4	332	403	118	197	61.1	30
09-10	.380	.644	.248	1276/38.7	346	402	135	283	61.9	33
10-11	.415	.643	.307	1121/37.4	352	394	98	223	65.8	30
11-12	.421	.656	.310	1080/33.8	349	393	104	217	63.6	32
12-13	.416	.688	.315	1008/32.5	294	403	67	150	60.0	31
13-14	.445	.713	.397	1072/32.5	378	412	89	211	74.0	33
14-15	.449	.724	.359	1127/35.2	388	387	140	224	73.6	32
15-16	.476	.749	.371	1,160/36.2	378	403	174	174	82.2	32
16-17	.455	.717	.373	1,224/37.1	423	430	169	216	79.2	33
17-18	.476	.722	.374	1,126/36.3	455	429	144	211	79.5	31
18-19	.515	.758	.383	170/42.5	60	69	17	21	95.3	4

# Winthrop Year-By-Year Team Defensive Stats

YEAR	FG%	FT%	3PFG%	REBOUNDS	ASSISTS	TURNOVERS	BLOCKS	STEALS	SCORING	GAMES
78-79	.423	.692	.000	1397/39.9	n/a	n/a	n/a	n/a	74.4	35
79-80	.449	.711	.000	1174/39.1	398	n/a	60	n/a	75.6	30
80-81	.439	.689	.000	1258/32.3	443	n/a	n/a	n/a	64.7	39
81-82	.462	.704	.000	997/30.2	381	399	54	171	64.8	33
82-83	.501	.696	.000	1102/31.4	374	452	86	299	67.2	35
83-84	.429	.609	.000	1080/33.8	510	430	99	177	67.4	32
84-85	.470	.712	.000	943/34.9	331	382	50	215	67.0	27
85-86	.463	.632	.000	1075/37.1	341	450	58	257	70.1	29
86-87	.464	.641	.419	928/33.1	n/a	n/a	n/a	n/a	68.9	28
87-88	.432	.680	.371	882/29.4	n/a	n/a	n/a	n/a	61.9	30
88-89	.459	.649	.379	838/28.8	304	381	51	183	65.1	29
89-90	.465	.639	.379	943/32.5	329	452	89	183	71.8	29
90-91	.488	.653	.379	934/33.4	428	421	86	254	73.2	28
91-92	.471	.659	.374	794/28.4	397	403	90	288	69.5	28
92-93	.473	.651	.424	1038/34.6	555	570	67	227	83.9	30
93-94	.493	.671	.376	1245/46.1	532	383	136	222	86.9	27
94-95	.478	.674	.349	1140/42/2	481	437	107	225	81.9	27
95-96	.472	.653	.386	963/37.0	448	355	87	216	76.2	26
96-97	.415	.652	.318	1079/40.0	402	422	96	212	71.9	27
97-98	.442	.663	.353	1071/39.7	424	464	90	205	70.8	27
98-99	.425	.683	.344	979/33.8	345	458	81	228	64.7	29
99-00	.394	.694	.305	1064/35.5	343	482	108	195	64.7	30
00-01	.423	.677	.320	1011/32.6	349	469	128	197	61.8	31
01-02	.410	.686	.313	1081/34.9	349	452	105	212	65.1	31
02-03	.405	.665	.345	1066/35.5	361	470	92	193	64.7	30
03-04	.443	.638	.392	886/31.6	353	453	77	197	63.6	28
04-05	.399	.659	.333	1050/31.8	361	505	71	210	59.4	33
05-06	.395	.753	.301	959/30.9	364	534	88	196	61.2	31
06-07	.411	.655	.326	1053/31.0	389	505	86	208	61.4	34
07-08	.396	.682	.314	1094/32.2	411	517	88	216	58.5	34
08-09	.421	.707	.339	1074/35.8	391	403	75	204	66.4	30
09-10	.397	.672	.297	1228/37.2	392	507	122	207	61.4	33
10-11	.416	.680	.330	1105/36.8	362	428	123	189	66.9	30
11-12	.445	.710	.377	1051/32.8	411	447	109	173	66.0	32
12-13	.403	.740	.310	1017/32.8	352	361	96	201	61.2	31
13-14	.461	.701	.362	1127/34.2	400	469	140	209	71.4	33
14-15	.408	.695	.324	1143/35.7	337	434	111	194	67.5	32
15-16	.424	.711	.338	1,202/37.6	366	377	102	196	75.9	32
16-17	.408	.722	.313	1,207/36.6	331	462	108	199	70.4	33
17-18	.418	.746	.333	1069/34.5	347	425	88	229	71.6	31
18-19	.437	.647	.319	148/37.0	62	53	13	29	87.2	4

# **Indv./Team Most Points Single-Game**

### Top 10 Individual Scoring Performances Home/Away

	_		
н	n	m	Δ
-11	LU	ш	v

David McMahan	42 (vs. Coastal Carolina, 1-15-96)
Michael Jenkins	40 (vs. North Greenville, 11-10-06)
Fred McKinnon	40 (vs. Morris College, 11-29-85)
Keon Johnson	40 (at UNC Asheville, 2-9-17)
Keon Johnson	39 (vs. Campbell, 2-4-17)
Greg Lewis	38 (vs. UNC Greensboro, 12-21-99)
Keon Johnson	37 (vs. Radford, 12-31-16)
Keon Johnson	36 (vs. Charleston Southern, 1-27-16)
Fred McKinnon	35 (vs. Central Wesleyan College, 1-16-86)
Charles Brunson	35 (vs. Erskine College, 2-4-82)

### **Away**

Melvin Branham Jr.	45 (at Charleston Southern, 1-10-94)
Keon Johnson	40 (at UNC Asheville, 2-9-17)
Keon Johnson	38 (at Illinois, 11-21-16)
Jimmy Gavin	38 (at N.C. State, 11-27-15)
Robbie Waldrop	37 (at Charleston Southern, 2-12-98)
Xavier Cooks	36 (at Gardner-Webb, 2-15-18)
Fred McKinnon	36 (at Livingstone College, 2-2-85)
Charles Brunson	36 (at Voorhees, 11-25-80)
Charles Brunson	35 (at Belmont Abbey, 12-10-80)
Charles Brunson	34 (at Mooris College, 11-22-80)
Andre Jones	33 (at Georgia, 12-27-11)
Michael Jenkins	33 (at UNC Asheville, 3-6-08)
George Henson	33 (at Campbell, 2-10-90)
Shaun Wise	33 (at U.S. International, 12-28-89)
Charles Brunson	33 (at Webber College, 1-11-81)

### **Top 5 Individual Scoring Performances vs. Big South Opponents**

## All Games

Melvin Branham Jr.	45 (at Charlerston Southern, 1-10-94
David McMahan	42 (vs. Coastal Carolina, 1-15-96)
Keon Johnson	40 (at UNC Asheville, 2-9-17)
Keon Johnson	39 (vs. Campbell, 2-4-17
Keon Johnson	37 (vs. Radford, 12-31-16)

## **Home**

David McMahan	42 (vs. Coastal Carolina, 1-15-96)
Keon Johnson	39 (vs. Campbell, 2-4-17)
Keon Johnson	37 (vs. Radford, 12-31-16)
Keon Johnson	36 (vs. Charleston Southern, 1-27-16)
Keon Johnson	32 (vs. Campbell, 12-31-15)

### **Away**

Melvin Branham Jr.	45 (at Charleston Southern, 1-10-94)
Keon Johnson	40 (at UNC Asheville, 2-9-17)
Xavier Cooks	36 (at Gardner-Webb, 2-15-18)
George Henson	33 (at Campbell, 2-10-90)
Keon Johnson	32 (at Radford, 2-13-16)
Torrell Martin	32 (at Coastal Carolina, 2-24-07)
Torrell Martin	32 (at Liberty, 2-20-06)
Melvin Branham Jr.	32 (at Towson St., 1-27-94)

### Most Point In Home/Away Game (Top 10)

<b>Home</b>		
134	Pfeiffer, 11-13-18	W, 134-99
132	Morris, 11-29-85	W, 132-73
130	Johnson & Wales, 12-12-96	W, 130-33
116	Rio Grande (OH), 12-28-15	W, 116-84
109	Catawba, 11-18-78	W, 109-92
108	VMI, 1-6-07	W, 108-76
108	U.S. International, 1-12-91	W, 108-81
107	Reinhardt, 12-2-17	W, 107-76
107	UNC Asheville, 2-26-14	W, 107-100 OT
107	Central Penn, 11-26-11	W, 107-68
<u>Away</u>		
109	at VMI, 1-31-07	Won, 109-76
102	at Pembroke St., 1-10-86	Won, 102-99
101	at UNC Asheville, 2-9-17	Lost, 104-101
101	at Charleston Sou., 1-10-94	Won, 101-96
101	at Central Connecticut, 12-4-92	Won, 101-93
101	at Benedict College, 2-20-86	Won, 101-76
97	at USC Aiken, 1-14-82	Won, 97-90
97	at Wofford, 1-31-80	Won, 97-78
95	at Hampton, 12-29-13	Lost, 101-95, 2OT
95	at Cen. Wesleyan Col., 1-16-86)	) Won, 95-83
94	at SIUE, 11-10-18	Won, 94-82
94	at Coastal Carolina, 1-7-94	Lost, 103-94
94	at Lenoir-Ryhne, 12-17-82	Won, 94-76

### Most Points Home/Away vs. Big South Opponents (Top 10)

<b>Home</b>		
108	vs. VMI, 1-6-07	Won, 108-76
107	vs. UNCA, 2-26-14	Won, 107-100 (OT)
106	vs. VMI, 2-4-09	Lost, 110-106 (OT)
100	vs. Coastal Carolina, 2-18-02	Won, 100-74
98	vs. Armstrong St., 2-17-86	Won, 98-81
98	vs. VMI, 2-8-06	Won, 98-65
97	vs. Towson St., 2-23-95	Won, 97-93
96	vs. VMI, 1-7-10	Won, 96-63
95	vs. Campbell, 2-22-93	Lost, 96-95
94	vs. Campbell, 1-18-90	Won, 94-83
94	vs. High Point, 2-23-06	Won, 94-78
Away	AD 61 1 21 07	W 100.06
109	at VMI, 1-31-07	Won, 109-96
101	at UNC Asheville, 2-9-17	Lost, 104-101
101	at Charleston Sou., 1-10-94	Won, 101-96
95	at Longwood, 1-24-18	Won, 95-78
94	at Coastal Carolina, 1-7-94	Lost, 103-94
93	at Presbyterian Col., 2-25-17	Won, 93-56
93	at UMBC, 1-25-93	Lost, 99-93
90	at Gardner-Webb, 2-15-18	Won, 90-71

Lost, 92-90

Won, 90-89

Won, 90-75

Won, 88-69

Won, 88-81

Lost, 107-88

at Towson St., 2-23-95

at Radford, 1-14-05

at Radford, 2-6-93

at UNC Asheville, 2-5-90

at UNC Asheville, 2-3-07

at Charleston Sou., 2-12-98

90

88

88

88

# **WINTHROP SINGLE-SEASON TOP 10**

SINGLE-	SEASON TOP 10	127	Ben Bennett (1980-81)		
Points S	cored			Rebound	s
875	Charlie Brunson (1980-81)	Free Three	ow Percentage (min. 80 made)	453	Charlie Brunson (1980-81)
715	Keon Johnson (2016-17)	.868	Keon Johnson (2016-17)	313	Greg Lewis (2001-02)
679	Charlie Brunson (1981-82)	.867	Mike Gaither (1981-82)	308	Ronnie Creamer (1978-79)
613	Fred McKinnon (1985-86)	.859	Keon Moore (2014-15)	300	Xavier Cooks (2016-17)
599	Keon Johnson (2015-16)	.853	Keon Johnson (2013-14)	294	Charlie Brunson (1981-82)
597	Jimmy Gavin (2015-16)	.852	Anders Broman (2017-18)	290	Allen Washington (1985-86)
597	Ronnie Creamer (1978-79)	.844	James Shuler (2005-06)	289	Mark Hailey (1992-93)
593	Keon Moore (2014-15)	.833	Keon Johnson (2015-16)	285	Mike Gaither (1982-83)
576	Mike Gaither (1981-82)	.832	Tyson Waterman (1998-99)	280	Donnie Creamer (1979-80)
543	Xavier Cooks (2016-17)	.830	Keon Johnson (2014-15)	266	Donnie Creamer (1978-79)
		.828	Jimmy Gavin (2015-16)		
Scoring A	Average (min. 20 games)			Rebound	Per Game
22.4	Charlie Brunson (1980-81)	3-point F	ield Goals Made	11.6	Charlie Brunson (1980-81)
22.3	Keon Johnson (2016-17)	102	Keon Johnson (2016-17)	10.1	Greg Lewis (2001-02)
21.1	Fred McKinnon (1985-86)	101	Keon Moore (2014-15)	10.0	Allen Washington (1985-86)
20.5	Charlie Brunson (1981-82)	100	Michael Jenkins (2006-07)	9.7	Donnie Creamer (1979-80)
18.7	Keon Johnson (2015-16)	94	Jimmy Gavin (2015-16)	9.6	Mark Hailey (1992-93)
18.7	Jimmy Gavin (2015-16)	89	LaShawn Coulter (1992-93)	9.1	Xavier Cooks (2016-17)
18.5	Keon Moore (2014-15)	87	LaShawn Coulter (1993-94)	8.9	Charlie Brunson (1981-82)
18.3	Fred McKinnon (1984-85)	78	Keon Johnson (2015-16)	8.8	Xavier Cooks (2017-18)
17.6	Ted Houpt (1986-87)	78	Torrell Martin (2005-06)	8.8	Ronnie Creamer (1979-80)
17.4	Mike Gaither (1981-82)	76	Robbie Waldrop (1999-2000)	8.8	Ronnie Creamer (1978-79)
		76	David McMahan (1994-95)		
Field Go	als Made			Blocked	Shots
354	Charlie Brunson (1980-81)		ield Goals Attempted	72	Duby Okeke (2015-16)
276	Ronnie Creamer (1978-79)	255	Keon Johnson (2016-17)	66	Josh Grant (2002-03)
274	Fred McKinnon (1985-86)	241	Michael Jenkins (2006-07)	64	Xavier Cooks (2017-18)
266	Charlie Brunson (1981-82)	241	LaShawn Coulter (1993-94	56	Xavier Cooks (2016-17)
239	Mike Gaither (1981-82)	234	Keon Moore (2014-15)	54	Xavier Cooks (2015-16)
221	Keon Johnson (2016-17)	229	Jimmy Gavin (2015-16)	52	Billy Houston (2004-05)
208	Fred McKinnon (1984-85)	226	LaShawn Coulter (1992-93)	47	Xavier Cooks (2014-15)
201	Xavier Cooks (2016-17)	216	Keon Johnson (2016-17)	47	Duby Okeke (2016-17)
199	Donnie Creamer (1978-79)	201	Michael Jenkins (2007-08)	46	Duby Okeke (2014-15)
196	Jimmy Gavin (2015-16)	199	Keon Johnson (2015-16)	46	Allen Washington (1985-86)
194	Xavier Cooks (2017-18)	198	David McMahan (1994-95)		
194	Eddie Gay (1992-93)	197	Robbie Waldrop (1999-2000)		Shots Per Game (25 min.)
For The	A444	0	ield Ocel Benediction (min 05 meds)	2.48	Duby Okeke (2015-16)
	ows Attempted		ield Goal Percentage (min. 35 made)	2.28	Josh Grant (2002-03)
235	Charlie Brunson (1980-81)	.442	Joab Jerome (2013-14)	2.13	Xavier Cooks (2017-18)
199	Keon Johnson (2015-16)	.441	Keon Johnson (2013-14)	1.70	Xavier Cooks (2016-17)
197	Keon Johnson (2016-17)	.441	Chris Gaynor (2005-06)	1.69	Xavier Cooks (2015-16)
194	Charlie Brunson (1981-82)	.437	John Weiss (1987-88)	1.59	Allen Washington (1985-86)
192	Marcus Stewart (2000-01)	.434	Chris Gaynor (2007-08)	1.58	Billy Houston (2004-05)
191	Eddie Gay (1992-93) James Shuler (2005-06)	.433	Torrell Martin (2004-05)	1.48	Josh Grant (2001-02)
186	,	.432	Keon Moore (2014-15)	1.48	Todd Lassiter (1996-97)
178 172	James Shuler (2004-05) Melvin Branham (1993-94)	. <b>424</b> .422	<b>Bjorn Broman (2017-18)</b> Anders Broman (2016-17)	1.47 1.47	Xavier Cooks (2014-15) Chris Malcom (2008-09)
				1.47	Chils Malcolli (2006-09)
171 171	Mark Hailey (1991-92)	.418 .415	Andre Smith (2013-14) Michael Jenkins (2006-07)		
17.1	Tim Raxter (1981-82)	.415	WIIGHAEL JEHKIHS (2000-07)		
Free Thr	ows Made				
171	Keon Johnson (2016-17)	20-W]	'N SEASONS <del></del>		
17.1	13311 3311 3311 (2010-11)	SEASON	(NCAA D1) SEASON ENDED WITH		Final Record

Charlie Brunson (1980-81)

Keon Johnson (2015-16)

James Shuler (2005-06)

James Shuler (2004-05)

Charlie Brunson (1981-82)

George Henson (1989-90)

Marcus Stewart (2000-01)

Eddie Gay (1992-93) Melvin Branham (1993-94)

167

165

157 147

139

135

133

129

127

20-WIN SEAS	SONS —	
SEASON (NCAA D1)	SEASON ENDED WITH	FINAL RECORD
292006-07	(NCAA Tourney - W, 74-64, (6) Notre Dame)	29-5
	(NCAA 2nd Rnd - L, 75-61, (3) Oregon)	
272004-05	(NCAA Tourney - L, 74-64, (3) Gonzaga)	27-6
262016-17	(NCAA Tourney - L, 76-64, (3) Butler)	26-7
232015-16	(Big South Tournament Final - L, 77-68)	23-9
232005-06	(NCAA Tourney - L, 63-61, (2) Tennessee)	23-8
222007-08	(NCAA Tourney - L, 71-40, (4) Washington State)	22-12
211999-00	(NCAA Tourney - L, 74-50, (3) Oklahoma)	21-9
211998-99	(NCAA Tourney - L, 80-41, (1) Auburn	21-8
202013-14	(Big South Tournament Final - L, 76-61)	20-13
202002-03	(Big South Tournament Semi-Finals - L, 81-80 OT, UN	CA) 20-10
201985-86	(Big South Tournament Semi-Finals - L, 87-79)	20-9

# WINTHROP CAREER TOP 10

CAREER	TOP 10				
Points So		169	Biorn Broman (2015 procent)	356	Xavier Cooks (2014-2018)
2076	Keon Johnson (2013-17)	165	Bjorn Broman (2015-present)		,
1850	Charles Brunson–(1979-82)	100	Keon Moore (2013-2015)	309 302	Tyson Waterman (1996, 98-00) Ben Bennett (1978-81)
1778	Xavier Cooks-(2014-2018)	2 Point E	ield Goals Attempted	302	Tim Raxter–(1978-82)
1660	LaShawn Coulter–(1990, 92-95)	<b>3-Point P</b> 740	Keon Johnson (2013-17)	277	Pierre Wooten-(1999, 2001-03)
1566	Greg Washington–(1985-89)	685	Tyson Waterman (1995-2000)	277	Joab Jerome (2010-14)
1461	Tyson Waterman- (1996, 98-00)	678	LaShawn Coulter (1990-95)	210	30ab 3eronie (2010-14)
1427	Fred McKinnon–(1983-86)	617	Michael Jenkins (2004-08)	Eroo Thro	ow Percentage
1387	Torrell Martin(2004-2007)	582	Andre Smith (2011-2015)	.865	Gerald McAfee 128-148 (1978-82)
1384	Mark Hailey–(1989-93)	580	Torrell Martin (2003-07)	.852	Ted Houpt 144-169 (1985-87)
1302	Mike Gaither–(1981-84)		\		. , ,
	,	525	Robbie Waldrop (1997-2000)	.848	Keon Johnson 333-396 (2013-17)
Scoring A	Average	500 Chris Gaynor (2004-08) <b>458 Bjorn Broman (2015-present)</b> 435 David McMahan (1993-96)		.845	Brian Pope 174-206 (1982-85) Mike Gaither 257-307 (1981-84)
20.1	Charles Brunson (1979-82)			.837	
16.6	Fred McKinnon (1983-86)			.819	Clay Dade 100-122 (1986-90)
16.4	Keon Moore (2013-15)	417	Andre Jones (2008-12)	.800 .791	George Henson 228-285(1988-91)
16.2	Keon Johnson (2013-17)	2 Doint E	iald Coal Devantage (75 made min )	.791	James Shuler 420-531 (2003-06)
14.8	LaShawn Coulter (1990-95)	.425	ield Goal Percentage (75 made min.)	.785	Mike Fayed 121-153 (1991-95)
14.1	Greg Washington (1985-89)	.425	J. Weiss (1986-88)	.700	Andre Smith 161-205 (2011-15)
14.0	Xavier Cooks (2014-2018)	.417	John Temple (1991-95) Keon Moore (2013-2015)	Rebound	
13.2	Tyson Waterman (1995-00)	.410	,	983	Xavier Cooks (2014-2018)
13.0	Bennie Bennett (1978-81)	.399	Jimmy Gavin (2015-16) Keon Johnson (2013-17)	903	Charles Brunson (1979-82)
13.0	Mike Gaither (1981-84)	.398	,		Chad Steele (1993-97)
	,		Chris Gaynor (2004-08)	692	,
Field Goa	als Made	.396	Anders Broman (2016-2108)	690	Tyrone Walker (2000-04)
733	Charles Brunson (1979-82)	.388 .378	Torrell Martin (2003-07)	676	George Valentine (2007-12)
659	Xavier Cooks (2014-2018)	.373	Mike Fayed (1991-95) LaShawn Coulter (1990-95)	675 652	Mark Hailey (1989-93)
632	Keon Johnson (2013-17)	.373	Lasilawii Coullei (1990-95)		Tim Raxter (1978-82)
628	LaShawn Coulter (1990, 92-95)	Even Thur	Nuc Attempted	637 573	Eddie Gay (1989-93)
610	Fred McKinnon (1983-86)	610	ows Attempted	573 566	Craig Bradshaw (2003-07)
522	Mike Gaither (1981-84)	543	Keon Johnson–(2013-17)	300	Greg Washington (1985-89)
498	Mark Hailey (1989-93)	531	Mark Hailey (1989-93)	Placked	Shata
497	Ben Bennett (1978-81)	529	James Shuler (2003-06) Charles Brunson (1979-82)	Blocked : 221	
495	Torrell Martin (2004-07)	529	Xavier Cooks (2014-2018)	165	Xavier Cooks (2014-2018)  Duby Okeke (2014-17)
480	Greg Washington (1985-89)	502	Tim Raxter(1978-82)	139	Billy Houston (2003-06)
	,	415	,	125	` ,
3-Point F	ield Goals Made	405	Tyson Waterman (1996, 98-00) Chad Steele (1993-97)	104	Josh Grant (2001-2004)
295	Keon Johnson (2013-17)	403	Ben Bennett (1978-81)		Tyrone Walker (2000-2004)
254	LaShawn Coulter (1990-95)	399	Pierre Wooten (1999, 2001-03)	103 97	Allen Washington (1983-86) George Valentine (2007-12)
242	Tyson Waterman (1995-2000)	399	Flette Wootell (1999, 2001-03)	97 97	
225	Torrell Martin (2003-07)	Free Thro	Nuc Mada		Rick Riese (1978-81)
223	Michael Jenkins (2004-08)		Keon Johnson (2013-17)	96	Todd Lassiter (1993, 94-97)
214	Andre Smith (2011-2015)	517	,	92	Craig Bradshaw (2004-07)
199	Chris Gaynor (2004-08)	420	James Shuler (2003-06)		
195	Robbie Waldrop (1997-2000)	384	Charles Brunson (1979-82)		
	· · · · · · · · · · · · · · · · · ·	375	Mark Hailey (1989-93)		
WINTH	ROP CURRENT STREAKS		EAGLES CURRENT	STREAKS	VS. BIG SOUTH OPPONENTS

WITH THE TOTAL CONTROL OF THE TAXABLE		DITOLEC COMMENTS	THE TAKE TO PERSON OF THE OTT OF THE TAKE
All Games	L1	Campbell	W1
At Winthrop Coliseum	L1	Charleston Southern	L1
On The Road	W1	Gardner-Webb	W9
At Neutral Sites	L1	High Point	W2
Non-Conference Home Games	L1	Liberty	L2
Non-Conference Road Games	W1	Longwood	W10
Big South Games Overall	L2	Presbyterian College	W10
Big South Home Games	L2	,	
Big South Road Games	L1	Radford	L1
		UNC Asheville	L1

# LAST MEETING (12-22-10 / RUPP ARENA)

Official Basketball Box Score -- Game Totals -- Final Statistics Winthrop University vs Kentucky 12-22-10 1:00 pm at Rupp Arena - Lexington, Ky.

# Winthrop University 52 • 5-7

		Total	3-Ptr	Rebounds										
##	Player	FG-FGA	FG-FGA	FT-FTA	Off	Def	Tot	PF	TP	Α	TO	Blk	Stl	Min
42	CORBIN, Charles f	5-14	0-0	0-0	2	5	7	2	10	2	2	0	0	30
05	MORGAN, Matt c	8-14	0-0	2-2	2	5	7	2	18	0	0	0	0	37
04	MIDDLETON, Reggie g	6-16	1-5	0-3	4	3	7	2	13	2	2	0	2	28
21	JONES, Andre g	0-4	0-1	0-0	0	1	1	4	0	3	2	2	0	22
23	DREHER, Robbie g	2-9	2-4	1-2	1	4	5	2	7	2	0	0	2	27
02	GAMBLE, Gideon	0-3	0-2	0-0	1	0	1	2	0	1	1	0	0	17
03	BURTON, Justin	0-2	0-1	0-0	0	0	0	0	0	0	0	0	0	5
11	KING, Reggie	1-1	0-0	1-2	0	1	1	1	3	0	1	0	0	6
15	JEROME, Joab	0-4	0-0	1-2	0	1	1	0	1	0	0	0	0	15
25	FRANCIS, Julius	0-1	0-0	0-0	1	1	2	1	0	0	0	0	0	10
30	SCOTT, Derrick	0-1	0-0	0-0	0	0	0	0	0	0	0	1	0	3
	Team				1	3	4							
	Totals	22-69	3-13	5-11	12	24	36	16	52	10	8	3	4	200

FG % 1st Half:	15-40	37.5%	2nd half:	7-29	24.1%	Game:	22-69	31.9%	Deadball
3FG % 1st Half:	2-8	25.0%	2nd half:	1-5	20.0%	Game:	3-13	23.1%	Rebounds
FT % 1st Half:	0-1	0.0%	2nd half:	5-10	50.0%	Game:	5-11	45.5%	4

# Kentucky 89 • 9-2

		Total	3-Ptr		Re	boun	ds							
##	Player	FG-FGA	FG-FGA	FT-FTA	Off	Def	Tot	PF	TP	Α	TO	Blk	StI	Min
03	Jones, Terrence f	5-16	1-3	0-1	2	4	6	1	11	1	2	0	0	25
55	Harrellson, Josh f	1-3	0-0	0-0	1	9	10	1	2	0	0	2	0	30
01	Miller, Darius g	1-4	0-2	2-2	1	8	9	1	4	2	1	0	0	25
12	Knight, Brandon g	8-15	2-5	3-3	0	5	5	0	21	2	4	0	0	33
34	Liggins, DeAndre g	2-3	2-3	3-3	1	2	3	1	9	9	2	0	1	30
02	Poole, Stacey	0-0	0-0	0-0	0	2	2	0	0	0	0	0	0	3
04	Hood, Jon	0-2	0-1	0-0	1	0	1	1	0	1	0	0	0	9
05	Polson, Jarrod	1-1	0-0	0-0	0	0	0	0	2	0	1	0	0	3
20	Lamb, Doron	11-12	7-8	3-3	0	1	1	2	32	2	0	0	1	29
30	Vargas, Eloy	4-7	0-0	0-1	2	1	3	1	8	0	1	3	1	13
	Team				0	3	3							
·	Totals	33-63	12-22	11-13	8	35	43	8	89	17	11	5	3	200

Deadball	52.4%	33-63	Game:	44.1%	15-34	2nd half:	62.1%	18-29	FG % 1st Half:
Rebounds	54.5%	12-22	Game:	25.0%	2-8	2nd half:	71.4%	10-14	3FG % 1st Half:
0,2	84.6%	11-13	Game:	75.0%	6-8	2nd half:	100.0%	5-5	FT % 1st Half:

Officials: Anthony Jordan, Patrick Evans, Brian Shey Technical fouls: Winthrop University-None. Kentucky-None.

Attendance: 22698

Score by periods	1st	2nd	Total
Winthrop University	32	20	52
Kentucky	51	38	89

	In	Off	2nd	Fast	
Points	Paint	T/O	Chance	Break	Bench
WU	20	4	8	6	4
UK	39	11	5	13	42

# 2018-19 Combined Stats

**OVERALL** 

2-2

# THE STAT CREW SYSTEM Winthrop Combined Team Statistics (as of Nov 17, 2018) All games

HOME

1-1

**AWAY** 

1-1

NEUTRAL

0-0

CONFERENCE							0-0 0-0			0-0											
NON-C	ONFE	RENC	E		2-2			1-1			1-1			0	-0						
				Total		3-Poir	nt	F-Thre	OW	F	Rebou	nds									
Player	gp-gs	min	avg	fg-fga	fg%	3fg-fga	3fg%	ft-fta	ft%	off	def	tot	avg	pf	dq	а	to	blk	stl	pts	avg
SMITH, Nych	4-4	112	28.0	24-47	.511	5-13	.385	24-32	.750	3	9	12	3.0	10	0	10	12	0	3	77	19.3
PICKETT, Adam	4-3	96	24.0	24-39	.615	7-14	.500	4-6	.667	3	15	18	4.5	14	1	10	15	2	7	59	14.8
FERGUSON, Josh	4-4	116	29.0	18-39	.462	6-16	.375	12-13	.923	8	24	32	8.0	13	0	6	6	6	1	54	13.5
SCHUMACHER, Keon	1-0	14	14.0	4-6	.667	3-4	.750	2-2	1.000	0	1	1	1.0	0	0	1	1	0	0	13	13.0
ANUMBA, Micheal	4-4	100	25.0	15-28	.536	1-7	.143	10-13	.769	4	12	16	4.0	11	0	5	7	2	1	41	10.3
BROMAN, Bjorn	4-4	124	31.0	12-28	.429	9-23	.391	6-7	.857	1	10	11	2.8	9	0	14	3	1	4	39	9.8
DAVIS, Avery	1-0	5	5.0	3-5	.600	0-1	.000	2-2	1.000	0	1	1	1.0	2	0	1	0	0	0	8	8.0
ZUNIC, Kyle	4-1	69	17.3	12-24	.500	4-10	.400	3-6	.500	1	20	21	5.3	5	0	6	8	0	1	31	7.8
SCERBINSKIS, Raivis	1-0	10	10.0	2-6	.333	2-6	.333	1-2	.500	1	4	5	5.0	5	1	0	1	0	0	7	7.0
FALDEN, Charles	3-0	56	18.7	6-15	.400	2-4	.500	5-6	.833	5	5	10	3.3	3	0	2	2	0	3	19	6.3
AWAD, Austin	2-0	27	13.5	4-10	.400	1-7	.143	0-0	.000	1	9	10	5.0	1	0	0	4	1	0	9	4.5
UKAEGBU, Jermaine	4-0	56	14.0	7-9	.778	0-0	.000	3-6	.500	6	8	14	3.5	13	0	3	7	3	1	17	4.3
HUNTER, Keyshawn	1-0	3	3.0	1-1	1.000	1-1	1.000	0-0	.000	0	0	0	0.0	0	0	1	0	0	0	3	3.0
PUPAVAC, Tom	2-0	10	5.0	2-3	.667	0-1	.000	0-0	.000	1	1	2	1.0	1	0	1	2	2	0	4	2.0
MORGAN, Dreek	1-0	2	2.0	0-0	.000	0-0	.000	0-0	.000	0	1	1	1.0	0	0	0	0	0	0	0	0.0
Team										4	12	16		1			1				
	Player  SMITH, Nych PICKETT, Adam FERGUSON, Josh SCHUMACHER, Keon ANUMBA, Micheal BROMAN, Bjorn DAVIS, Avery ZUNIC, Kyle SCERBINSKIS, Raivis FALDEN, Charles AWAD, Austin UKAEGBU, Jermaine HUNTER, Keyshawn PUPAVAC, Tom MORGAN, Dreek	Player gp-gs SMITH, Nych 4-4 PICKETT, Adam 4-3 FERGUSON, Josh 4-4 SCHUMACHER, Keon 1-0 ANUMBA, Micheal 4-4 BROMAN, Bjorn 4-4 DAVIS, Avery 1-0 ZUNIC, Kyle 4-1 SCERBINSKIS, Raivis 1-0 FALDEN, Charles 3-0 AWAD, Austin 2-0 UKAEGBU, Jermaine 4-0 HUNTER, Keyshawn 1-0 PUPAVAC, Tom 2-0 MORGAN, Dreek 1-0	Player         qp-qs         min           SMITH, Nych         4-4         112           PICKETT, Adam         4-3         96           FERGUSON, Josh         4-4         116           SCHUMACHER, Keon         1-0         14           ANUMBA, Micheal         4-4         100           BROMAN, Bjorn         4-4         124           DAVIS, Avery         1-0         5           ZUNIC, Kyle         4-1         69           SCERBINSKIS, Raivis         1-0         10           FALDEN, Charles         3-0         56           AWAD, Austin         2-0         27           UKAEGBU, Jermaine         4-0         56           HUNTER, Keyshawn         1-0         3           PUPAVAC, Tom         2-0         10           MORGAN, Dreek         1-0         2	Player         qp-qs         min         avg           SMITH, Nych         4-4         112         28.0           PICKETT, Adam         4-3         96         24.0           FERGUSON, Josh         4-4         116         29.0           SCHUMACHER, Keon         1-0         14         14.0           ANUMBA, Micheal         4-4         100         25.0           BROMAN, Bjorn         4-4         124         31.0           DAVIS, Avery         1-0         5         5.0           ZUNIC, Kyle         4-1         69         17.3           SCERBINSKIS, Raivis         1-0         10         10.0           FALDEN, Charles         3-0         56         18.7           AWAD, Austin         2-0         27         13.5           UKAEGBU, Jermaine         4-0         56         14.0           HUNTER, Keyshawn         1-0         3         3.0           PUPAVAC, Tom         2-0         10         5.0           MORGAN, Dreek         1-0         2         2.0	NON-CONFERENCE  Total Player qp-qs min avq fq-fqa  SMITH, Nych 4-4 112 28.0 24-47  PICKETT, Adam 4-3 96 24.0 24-39  FERGUSON, Josh 4-4 116 29.0 18-39  SCHUMACHER, Keon 1-0 14 14.0 4-6  ANUMBA, Micheal 4-4 100 25.0 15-28  BROMAN, Bjorn 4-4 124 31.0 12-28  DAVIS, Avery 1-0 5 5.0 3-5  ZUNIC, Kyle 4-1 69 17.3 12-24  SCERBINSKIS, Raivis 1-0 10 10.0 2-6  FALDEN, Charles 3-0 56 18.7 6-15  AWAD, Austin 2-0 27 13.5 4-10  UKAEGBU, Jermaine 4-0 56 14.0 7-9  HUNTER, Keyshawn 1-0 3 3.0 1-1  PUPAVAC, Tom 2-0 10 5.0 2-3  MORGAN, Dreek 1-0 2 2.0 0-0	NON-CONFERENCE   Total   Total     Player	NON-CONFERENCE   Z-2	NON-CONFERENCE   Fotal   S-Point	NON-CONFERENCE   2-2   1-1	NON-CONFERENCE   2-2   1-1	NON-CONFERENCE	NON-CONFERENCE   1-1	NON-CONFERENCE   10   1-1	Player	NON-COFFE    Family   Section   Se	NON-Companies   Non-Companie	Player   Arabic	Player   A-11   A-11	Player   Qp-qs   Min   Avg   Fg-fgs   Qr-qs   Qr-qs	NON-CNFERNES   2-2   3-3   1-1   1-	NON-Cyfer   Non-Cyfer   Name

134-260 .515 41-107 .383 72-95

TEAM STATISTICS	WINTHROP	OPP
SCORING	381	349
Points per game	95.2	87.2
Scoring margin	+8.0	-
FIELD GOALS-ATT	134-260	125-286
Field goal pct	.515	.437
3 POINT FG-ATT	41-107	44-138
3-point FG pct	.383	.319
3-pt FG made per game	10.3	11.0
FREE THROWS-ATT	72-95	55-85
Free throw pct	.758	.647
F-Throws made per game	18.0	13.8
REBOUNDS	170	148
Rebounds per game	42.5	37.0
Rebounding margin	+5.5	-
ASSISTS	60	62
Assists per game	15.0	15.5
TURNOVERS	69	53
Turnovers per game	17.3	13.3
Turnover margin	-4.0	-
Assist/turnover ratio	0.9	1.2
STEALS	21	29
Steals per game	5.3	7.3
BLOCKS	17	13
Blocks per game	4.3	3.3
ATTENDANCE	1179	9745
Home games-Avg/Game	2-590	2-4872
Neutral site-Avg/Game	-	0-0

800

800

Total.....

Opponents.....

RECORD:

**ALL GAMES** 

Score by Periods	1st	2nd	Totals
Winthrop	186	195	381
Opponents	166	183	349

Date	Opponent		Score	Att.
11/06/18	at Vanderbilt	L	79-92	8387
11/10/18	at SIUE	W	94-82	1358
11-13-18	PFEIFFER	W	134-99	1179
11-17-18	ETSU	L	74-76	0

69 17 21 381

.758 38 132 170 42.5 88 2 60

125-286 .437 44-138 .319 55-85 .647 49 99 148 37.0 83 - 62 53 13 29 349 87.2

<sup>\* -</sup> Conference game



### **EXTRA DRIBBLE -**

- Coming off career-high 26 points and second 20-point game of the
- Ranks 5th in Big South at 19.3 ppg, 6th in field goal percentage (.511) Has double-figures in each of the first four games
- Is 13-of-18 from the floor the last two games
- Made just his second career start at Vanderbilt and posted a careerhigh in points (21) and rebounds (5)
- Hauled in career-high five rebounds in each of the first two games (only had more than three twice in 14 games last season)
- Leads the team in free throw attempts as he went to the foul line 10 times in each of the first two games and is now 24-of-32 on the year (only two other players has more than 10 attempts)
- Did not play after the High Point game after declared academically ineligible in 2017-18
- Came off the bench last season in 13-of-14 games last season and
- averaged 7.1 ppg Last year had six games in double-figures (all off the bench) and had multiple steals in 6-of-14
- Transfer from Florida Southwestern State where he was the leading scorer last season at 15.3 ppg
- Helped Florida SW State to a 26-7 mark last year Began collegiate career at Fordham, where he played in 19 games as a freshmen (3.1 ppg, 0.7 rpg, 0.9 apg)

201	8-19 GAM	E-E	3 <b>Y</b> -	G	٩M	Ε					
DATE	OPPONENT	MIN	FG	3FG	FT	REB	AST	T/O	BLK	STL	PTS
11/6	at Vanderbilt	33	7-17	2-5	5-10	5	2	2	0	0	21
11/10	at SIE	33	4-12	0-3	9-10	5	4	4	0	2	17
11/13	Pfeiffer	15	4-6	2-3	3-4	0	3	2	0	0	13
11/17	ETSU	31	9-12	1-2	7-8	2	1	4	0	1	26
11/21	at Kentucky										
11/24	Warren Wilson										
11/28	at Tennessee Tech										
12/4	at Davidson										
12/16	Hiwassee										
12/20	UMES										
12/22	at Southern Illinois										
12/29	Prairie View A&M										
1/1	at Florida State										
1/5	at UNC Asheville*										
1/10	at Campbell*										
1/12	High Point*										
1/16	Longwood*										
1/19	at USC Upstate*										
1/21	UNC Asheville*										
1/24	Gardner-Webb*										
1/26	at Presbyterian Colleg	ge*									
2/2	Radford*										
2/7	at Charleston Souther	n*									
2/9	Hampton*										
2/13	Presbyterian College	k									
2/16	at Gardner-Webb*										
2/21	at Radford*										
2/23	Charleston Southern*	:									
2/28	at Hampton*										

			Total		3-Point		F-Throws		Reb	ounds								Sco	ring
SEASON	gp-gs	min/avg.	fg-fga	pct.	fg-fga	pct.	ft-fta pct.	off	def	tol	avg.	pf	fo	ast	to	blk	stl	pts	avg.
2015-16	19-0	200/10.5	21-49	.429	8-26	.308	9-12 .750	0	13	13	0.7	12	0	18	8	2	8	59	3.1
2017-18	14-1	264/18.9	32-84	.381	6-19	.316	29-42 .690	0	23	23	1.9	19	0	30	21	1	16	99	7.1
2018-19	4-4	112/28.0	24-47	.511	5-13	.352	24-32 .750	3	9	12	3.0	10	0	10	12	0	3	77	19.3
Totals	37-5	609/16.5	<i>77-</i> 180	.428	19-58	.328	62-86 .721	3	45	48	1.3	41	0	58	41	3	27	235	6.4

CARE	ER	HIGHS
Points	26	vs. ETSU (11/17/18)
Minutes	33	two times (both this season)
FGM	9	vs. ETSU (11/17/18)
FGA	17	at Vanderbilt (11/6/18)
3PTFGM	2	six tmes
<b>3PTFGAs</b>	5	at Vanderbilt (11/6/18)
FTM	9	at SIUE (11/10/18)
FTA	10	two times (both this season)
Rebounds	5	two times (both this season)
Assists	6	Mars Hill (11/21/17)
Blocks	1	three times
Steals	4	at Alabama State (12/16/17)
<b>Turnovers</b>	6	at Alabama State (12/16/17)

BIG S	OU.	TH HIGHS (regular season only)
Points	9	High Point (12/30/17)
Minutes	25	<b>High Point (12/30/17)</b>
FGM	3	High Point (12/30/17)
FGA	6	<b>High Point (12/30/17)</b>
3PTFGM	n/a	
3PTFGAs	1	at Campbell (1/6/18)
FTM	3	<b>High Point (12/30/17)</b>
FTA	3	<b>High Point (12/30/17)</b>
Rebounds	4	High Point (12/30/17)
Assists	2	High Point (12/30/17)
Blocks	1	High Point (12/30/17)
Steals	2	High Point (12/30/17)
<b>Turnovers</b>	3	<b>High Point (12/30/17)</b>



• n/s

### **EXTRA DRIBBLE** -

- Redshirted in 2017-18
- After sitting out all of last year and the first two games of the season, came in and was 4-for-6 from the floor en route to career-high 13 points in 14 minutes
- Scored the last eight points of the half vs. Pfeiffer as all eight points came in the final 1:12
- Two-time all-conference selection
- Averaged 17.5 points and 4.0 assists as a senior
- Named to the Illinois 3A All-State Team in 2017
- Scored over 1,000 points in high school career
- Played football one year, basketball all four years of high school

201	8-19 GAM	E-F	3 <b>Y</b> -	·G/	ΔM	ΙE					
DATE	OPPONENT	MIN					AST	T/O	BLK	STI.	PTS
11/6	at Vanderbilt	1,111				DNP	1101	1,0	DLIL	012	110
11/10	at SIE					DNP					
11/13	Pfeiffer	14	4-6	3-4	22	1	1	1	0	0	13
11/17	ETSU					DNP					
11/21	at Kentucky					2111					
11/24	Warren Wilson										
11/28	at Tennessee Tech										
12/4	at Davidson										
12/16	Hiwassee										
12/20	UMES										
12/22	at Southern Illinois										
12/29	Prairie View A&M										
1/1	at Florida State										
1/5	at UNC Asheville*										
1/10	at Campbell*										
1/12	High Point*										
1/16	Longwood*										
1/19	at USC Upstate*										
1/21	UNC Asheville*										
1/24	Gardner-Webb*										
1/26	at Presbyterian Colleg	ge*									
2/2	Radford*										
2/7	at Charleston Souther	n*									
2/9	Hampton*										
2/13	Presbyterian College'	k									
2/16	at Gardner-Webb*										
2/21	at Radford*										
2/23	Charleston Southern*										
2/28	at Hampton*										

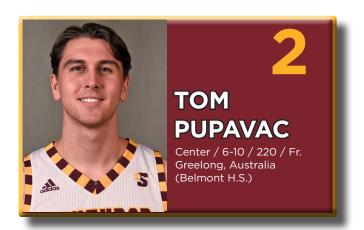
### **CAREER STATS**

			Total		3-Point	3-Point		F-Throws		Rebo	unds								Scoring		
Season	gp-gs	min/avg	fg-fga	pct	fg-fga	pct	ft-fta	pct	off	def	tot	avg	pf	fo	ast	to	blk	stl	pts avg		
2018-19	1-0	14/14.0	4-6	.667	3-4	.750	2-2	1.000	0	1	1	1.0	0	0	1	1	0	0	13 13.0		
TOTAL	1-0	14/14.0	4-6	.667	3-4	.750	2-2	1.000	0	1	1	1.0	0	0	1	1	0	0	13 13.0		

CARE	ER	HIGHS
Points	13	vs. Pfeiffer (11/13/18)
Minutes	14	vs. Pfeiffer (11/13/18)
FGM	4	vs. Pfeiffer (11/13/18)
FGA	6	vs. Pfeiffer (11/13/18)
3PTFGM	3	vs. Pfeiffer (11/13/18)
3PTFGAs	4	vs. Pfeiffer (11/13/18)
FTM	2	vs. Pfeiffer (11/13/18)
FTA	2	vs. Pfeiffer (11/13/18)
Rebounds	1	vs. Pfeiffer (11/13/18)
Assists	1	vs. Pfeiffer (11/13/18)
Blocks	n/a	
Steals	n/a	
<b>Turnovers</b>	1	vs. Pfeiffer (11/13/18)

# Points Minutes FGM FGA 3PTFGM 3PTFGAs FTM FTA Rebounds Assists Blocks Steals Turnovers

**BIG SOUTH HIGHS** (regular season only)



• n/s

### **EXTRA DRIBBLE -**

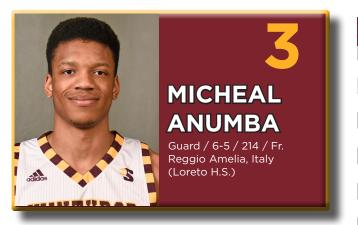
- Came off the bench for three minutes at SIUE as Eagles were in foul trouble (had a rebound and a block)
- · Tied career-high four points vs. Pfeiffer
- Last year played in 17 games off the bench with appearances in 10 conference games
- Scored career-high four points vs. Reinhardt on Dec. 2, 2017
- 1-of-18 prospects in Australia to be selected to tryout for the U19 Australia squad for the 2017 EMU High Performance Camp
- 1-of-32 prospects invited to Basketball Australia Prospect Camp in 2016
- Played for U18 Geelong Supercats where he helped the team win the VJBL VC Reserve Championship Solid four minutes off the bench in the first half at PC (2 points, 2 rebounds)

	0.10.0.11		~~								
201	8-19 GAMI	== E	3Y-	·G/	AΜ	ΙE					
DATE	OPPONENT	MIN	FG	3FG	FT	REB	AST	T/O	BLK	STL	PTS
11/6	at Vanderbilt					DNP					
11/10	at SIE	3	0-0	0-0	0-0	1	0	1	1	0	0
11/13	Pfeiffer	7	2-3	0-1	0-0	1	1	1	1	0	4
11/17	ETSU					DNP					
11/21	at Kentucky										
11/24	Warren Wilson										
11/28	at Tennessee Tech										
12/4	at Davidson										
12/16	Hiwassee										
12/20	UMES										
12/22	at Southern Illinois										
12/29	Prairie View A&M										
1/1	at Florida State										
1/5	at UNC Asheville*										
1/10	at Campbell*										
1/12	High Point*										
1/16	Longwood*										
1/19	at USC Upstate*										
1/21	UNC Asheville*										
1/24	Gardner-Webb*										
1/26	at Presbyterian Colleg	e*									
2/2	Radford*										
2/7	at Charleston Southern	n*									
2/9	Hampton*										
2/13	Presbyterian College*										
2/16	at Gardner-Webb*										
2/21	at Radford*										
2/23	Charleston Southern*										
2/28	at Hampton*										

			Total		3-Point		F-Throw	'S		Rebo	unds								Scoring		
Season	gp-gs	min/avg	fg-fga	pct	fg-fga	pct	ft-fta	pct	off	def	tot	avg	pf	fo	ast	to	blk	stl	pts	avg	
2017-18	17-0	58/3.4	5-10	.500	0-0	.000	2-3	.667	7	7	14	0.8	6	0	1	4	2	0	12	0.7	
2018-19	2-0	10/5.0	2-3	.667	0-1	.000	0-0	.000	1	1	2	1.0	1	0	1	2	2	0	4	2.0	
TOTAL	19-0	68/3.6	7-13	.538	0-1	.000	2-3	.667	8	8	16	0.8	7	0	2	6	4	ol	16	8.0	

CARE	ER	HIGHS
Points	4	two times
Minutes	13	Mars Hill (11/21/17)
FGM	2	two times
FGA	3	two times
3PTFGM	n/a	
3PTFGAs	1	vs. Pfeiffer (11/13/18)
FTM	2	Mars Hill (11/21/17)
FTA	2	Mars Hill (11/21/17)
Rebounds	8	Central Penn (11/18/17)
Assists	1	two times
Blocks	2	Central Penn (11/18/17)
Steals	n/a	
<b>Turnovers</b>	2	two times

BIG S	OU	TH HIGHS (regular season only)
Points	2	two times
Minutes	4	at Presbyterian College (1/21/18)
FGM	1	two times
FGA	1	three times
3PTFGM	n/a	
3PTFGAs	n/a	
FTM	n/a	
FTA	n/a	
Rebounds	2	at Presbyterian College (1/21/18)
Assists	n/a	
Blocks	n/a	
Steals	n/a	
<b>Turnovers</b>	n/a	



n/a

### - EXTRA DRIBBLE -

- Coming off five points on 2-of-7 shooting against ETSU
- Now a combined 4-for-13 from the floor and 1-for-5 behind the arc in the two losses
- Scored career-high 19 points in 17 minutes vs. Pfeiffer as he also posted a career-high at the free throw line going 9-of-10
- Started in collegiate debut at Vanderbilt finishing with four points and two rebounds in 20 minutes
- 11 of his last 12 field goals have come inside the paint and 13-of-15 on the year
- Scored 13 points at SIUE as he was 6-of-9 from the floor and also dished out career-best four assists
- Provided spark in 2nd half at SIUE by scoring six straight points
- Named Defensive Player of the Year in 2017 for Loreto
- Averaged 16.5 points, 6.6 rebounds, 2.3 assists as a senior
- Described by Deng Camp as a physical, head strong combo guard who uses body and touch to score in variety of ways
- Made the league All-Star Five in 2018

201	8-19 GAMI			G	ΛM	-					
201			) I ·	· G /	AIM						
DATE	OPPONENT	MIN	FG	3FG	FT	REB	AST	T/O	BLK	STL	PTS
11/6	at Vanderbilt	20	2-6	0-2	0-0	2	1	1	0	0	4
11/10	at SIE	35	6-9	0-2	1-3	7	4	1	0	0	13
11/13	Pfeiffer	17	5-6	0-0	9-10	6	0	1	1	1	19
11/17	ETSU	28	2-7	1-3	0-0	1	0	4	1	0	5
11/21	at Kentucky										
11/24	Warren Wilson										
11/28	at Tennessee Tech										
12/4	at Davidson										
12/16	Hiwassee										
12/20	UMES										
12/22	at Southern Illinois										
12/29	Prairie View A&M										
1/1	at Florida State										
1/5	at UNC Asheville*										
1/10	at Campbell*										
1/12	High Point*										
1/16	Longwood*										
1/19	at USC Upstate*										
1/21	UNC Asheville*										
1/24	Gardner-Webb*										
1/26	at Presbyterian Colleg	ge*									
2/2	Radford*										
2/7	at Charleston Southern	n*									
2/9	Hampton*										
2/13	Presbyterian College*										
2/16	at Gardner-Webb*										
2/21	at Radford*										
2/23	Charleston Southern*										
2/28	at Hampton*										

### **CAREER STATS**

			Total		3-Point		F-Throw	/S		Rebo	unds								Scoring
Season	gp-gs	min/avg	fg-fga	pct	fg-fga	pct	ft-fta	pct	off	def	tot	avg	pf	fo	ast	to	blk	stl	pts avg
2018-19 TOTAL	4-4 4-4	100/25.0 100/25.0	15-28 15-28	.536 .536	1-7 1-7	.143 .143		.769 .769	4 4	12 12	16 16	4.0 4.0		0	5 5	7 7	2 2	1 1	41 10.3 41 10.3

CARE	ER	HIGHS
Points	19	vs. Pfeiffer (11/13/18)
Minutes	35	at SIUE (11/10/18)
FGM	6	at SIUE (11/10/18)
FGA	9	at SIUE (11/10/18)
3PTFGM	1	vs. ETSU (11/17/18)
<b>3PTFGAs</b>	3	vs. ETSU (11/17/18)
FTM	9	vs. Pfeiffer (11/13/18)
FTA	10	vs. Pfeiffer (11/13/18)
Rebounds	7	at SIUE (11/10/18)
Assists	4	at SIUE (11/10/18)
Blocks	1	two times
Steals	1	vs. Pfeiffer (11/13/18)
<b>Turnovers</b>	4	vs. ETSU (11/17/18)

# Points Minutes FGM FGA 3PTFGM 3PTFGAs FTM FTA Rebounds Assists Blocks Steals Turnovers



n/a

### EXTRA DRIBBLE -

- Played three minutes against Pfeiffer and knocked down only field goal attempt from three
- Made the team as a walk-on (Made Official 11/12/18)

201	8-19 GAM	E-E	3Y-	-G/	٩M	ΙE					
DATE	OPPONENT	MIN	FG	3FG	FT	REB	AST	T/O	BLK	STL	PTS
11/6	at Vanderbilt					N/A					
11/10	at SIE					N/A					
11/13	Pfeiffe	3	1-1	1-1	0-0	0	1	0	0	0	3
11/17	ETSU					DNP					
11/21	at Kentucky										
11/24	Warren Wilson										
11/28	at Tennessee Tech										
12/4	at Davidson										
12/16	Hiwassee										
12/20	UMES										
12/22	at Southern Illinois										
12/29	Prairie View A&M										
1/1	at Florida State										
1/5	at UNC Asheville*										
1/10	at Campbell*										
1/12	High Point*										
1/16	Longwood*										
1/19	at USC Upstate*										
1/21	UNC Asheville*										
1/24	Gardner-Webb*										
1/26	at Presbyterian Colleg	ge*									
2/2	Radford*										
2/7	at Charleston Souther	n*									
2/9	Hampton*										
2/13	Presbyterian College*	k									
2/16	at Gardner-Webb*										
2/21	at Radford*										
2/23	Charleston Southern*										
2/28	at Hampton*										

### **CAREER STATS**

			Total		3-Point		F-Throw	S		Rebo	unds								Scori	 ng
Season	gp-gs	min/avg	fg-fga	pct	fg-fga	pct	ft-fta	pct	off	def	tot	avg	pf	fo	ast	to	blk	stl	pts	avg
2018-19	1-0	3/3.0	1-1	1.000	1-1	1.000	0-0	.000	0	0	0	0.0	0	0	1	0	0	0	3	3.0
TOTAL	1-0	3/3.0	1-1	1.000	1-1	1.000	0-0	.000	0	0	0	0.0	0	0	1	0	0	0	3	3.0

CARE	ER	HIGHS
Points	3	vs. Pfeiffer (11/13/18)
Minutes	3	vs. Pfeiffer (11/13/18)
FGM	1	vs. Pfeiffer (11/13/18)
<b>FGA</b>	1	vs. Pfeiffer (11/13/18)
3PTFGM	1	vs. Pfeiffer (11/13/18)
3PTFGAs	1	vs. Pfeiffer (11/13/18)
FTM	n/a	
FTA	n/a	
Rebounds	0	
Assists	1	vs. Pfeiffer (11/13/18)
Blocks	n/a	
Steals	n/a	
<b>Turnovers</b>	n/a	

# Points Minutes FGM FGA 3PTFGM 3PTFGAS FTM FTA Rebounds Assists Blocks Steals Turnovers



n/a

### **EXTRA DRIBBLE**

- Returned to action against ETSU after he did not dress for the game vs. Pfeiffer as he played 13 minutes (2 points, 1 rebound, 1 assist)
- Didn't attempt a three-point field goal vs. ETSU, which was just third time in 29 career games he's hasn't when playing at least 12 minutes
- Off the bench against SIUE with with nine points, six rebounds, three steals
- Came off the bench for eight points in opener against Vanderbilt
- 2016 Virginia High School League 5A Player of the Year at L.C. Bird H.S.
- Led Massanutten Military in scoring at 23.6 points per game
- In addition to his impressive scoring average he posted 4.7 rebounds and 2.4 assists while shooting 47 percent from the floor and 46 percent from three

201	8-19 GAM	E-E	3Y-	-G/	41	1E					
DATE	OPPONENT	MIN	FG	3FG	FT	REB	AST	T/O	BLK	STL	PTS
11/6	at Vanderbilt	21	3-6	1-2	1-1	3	1	1	0	0	8
11/10	at SIE	22	3-9	1-2	2-3	6	0	1	0	3	9
11/13	Pfeiffer					DND					
11/17	ETSU	13	0-0	0-0	2-2	1	1	0	0	0	2
11/21	at Kentucky										
11/24	Warren Wilson										
11/28	at Tennessee Tech										
12/4	at Davidson										
12/16	Hiwassee										
12/20	UMES										
12/22	at Southern Illinois										
12/29	Prairie View A&M										
1/1	at Florida State										
1/5	at UNC Asheville*										
1/10	at Campbell*										
1/12	High Point*										
1/16	Longwood*										
1/19	at USC Upstate*										
1/21	UNC Asheville*										
1/24	Gardner-Webb*										
1/26	at Presbyterian Colleg	ge*									
2/2	Radford*										
2/7	at Charleston Souther	n*									
2/9	Hampton*										
2/13	Presbyterian College*										
2/16	at Gardner-Webb*										
2/21	at Radford*										
2/23	Charleston Southern*										
2/28	at Hampton*										

### **CAREER STATS**

			Total		3-Point		F-Throw	'S		Rebo	ounds								Scorin	ng
Season	gp-gs	min/avg	fg-fga	pct	fg-fga	pct	ft-fta	pct	off	def	tot	avg	pf	fo	ast	to	blk	stl	pts	avg
2017-18	26-1	294/11.3	36-79	.456	17-31	.548	6-9	.667	14	27	41	1.6	28	0	14	25	0	12	95	3.7
2018-19	3-0	56/18.7	6-15	.400	2-4	.500	5-6	.833	5	5	10	3.3	3	0	2	2	0	3	19	6.3
TOTAL	29-1	350/12.1	42-94	.447	19-35	.543	11-15	.733	19	32	51	1.8	31	0	16	27	0	15	114	3.9

CARE	ER	HIGHS
Points	13	Central Penn (11/18/17)
Minutes	22	at SIUE (11/10/18)
FGM	5	Central Penn (11/18/17)
FGA	9	two times
3PTFGM	3	Central Penn (11/18/17)
3PTFGAs	4	<b>Central Penn (11/18/17)</b>
FTM	2	two times
FTA	3	at SIUE (11/10/18)
Rebounds	6	at SIUE (11/10/18)
Assists	3	Mars Hill (11-21-17)
Blocks	n/a	
Steals	3	at SIUE (11/10/18)
<b>Turnovers</b>	2	five times

DIG S	JU	In might (regular season only)
Points	10	Gardner-Webb (1/15/18)
Minutes	16	at Charleston Southern (1/12/18)
FGM	4	<b>Gardner-Webb</b> (1/15/18)
FGA	4	three times
3PTFGM	2	three times
3PTFGAs	3	Presbyterian College (2/7/18)
FTM	2	at Presbyterian College (1/21/18)
FTA	2	two times
Rebounds	4	at Gardner-Webb (2/15/18)
Assists	2	at Charleston Southern (1/12/18)
Blocks	n/a	
Steals	2	Campbell (1/27/18)
Turnovers	2	four times

BIG SOLITH HIGHS



- 2017-18 All-Big South Honorable Mention
- First every Winthrop and Big South Conference Parade All-American
- Finished high school career second all-time in points in the state of Minnesota behind his brother Anders

### EXTRA DRIBBLE -

- Has posted double-figures in three straight games (10-for-21 from the floor, 8-for-19 from three)
- Dished out career-high eight assists (7 in the first half) vs. Pfeiffer and finished with eight assists/one turnover
- Leads team and ranks 7th in Big South with 3.5 apg while also leading the Big South in assist/turnover ratio (4.7)
- Posted first double-figure game of the season with 13 points at SIUE on 4-of-9 shooting (4-of-8 behind the arc)
- Moved into 8th on the all-time three-point list at Winthrop with 169 in career
- Last year he set career-highs in points, points per game, rebounds, rebounds per game, assists, assists per game, steals and steals per game in 2017-18
- Also shot a career-hest from the field and from behind the arc last season
- Led team and Big South in assist/turnover ratio/2.79 (19th nationally) in 2071-
- Ranked 7th in the Big South in assists per game (3.1) and 26th in scoring (10.2)
- Scored career-high 29 points in loss at Radford as he was 10-for-13 from the floor and 7-for-9 from three
- Eagles are 52-19 in games that Broman hits at least one three-pointer, 31-15 when he hits multiple and 18-5 when he connects on three or more triples

201	8-19 GAM	E-E	3 <b>Y</b> -	-G	٩M	ΙE					
DATE	OPPONENT	MIN	FG	3FG	FT	REB	AST	T/O	BLK	STL	PTS
11/6	at Vanderbilt	30	2-5	1-4	0-0	6	0	1	0	2	5
11/10	at SIE	32	4-9	4-8	1-2	1	1	0	0	0	13
11/13	Pfeiffer	27	3-8	2-6	2-2	3	8	1	1	2	10
11/17	ETSU 35 3-6 2-5 3-3 1 5 1 0 0 11										
11/21	at Kentucky										
11/24	Warren Wilson										
11/28	at Tennessee Tech										
12/4	at Davidson										
12/16	Hiwassee										
12/20	UMES										
12/22	at Southern Illinois										
12/29	Prairie View A&M										
1/1	at Florida State										
1/5	at UNC Asheville*										
1/10	at Campbell*										
1/12	High Point*										
1/16	Longwood*										
1/19	at USC Upstate*										
1/21	UNC Asheville*										
1/24	Gardner-Webb*										
1/26	at Presbyterian Colle	ge*									
2/2	Radford*										
2/7	at Charleston Souther	at Charleston Southern*									
2/9	Hampton*										
2/13	Presbyterian College*										
2/16	at Gardner-Webb*										
2/21	at Radford*										
2/23	Charleston Southern*	•									
2/28	at Hampton*										

### **CAREER STATS**

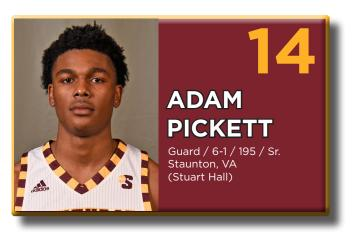
			Total		3-Point		F-Throw	'S		Rebo	ounds								Scori	ng
Season	gp-gs	min/avg	fg-fga	pct	fg-fga	pct	ft-fta	pct	off	def	tot	avg	pf	fo	ast	to	blk	stl	pts	avg
2015-16	32-26	903/28.2	54-171	.316	43-135	.319	41-49	.837	12	50	62	1.9	65	1	62	29	0	24	192	6.0
2016-17	33-30	913/27.7	56-156	.359	45-129	.349	20-27	.741	8	47	55	1.7	59	0	72	35	6	26	177	5.4
2017-18	31-29	938/30.3	94-215	.437	72-175	.411	56-69	.812	8	60	68	2.2	57	2	95	34	2	38	316	10.2
2018-19	4-4	124/31.0	12-28	.429	9-23	.391	6-7	.857	1	10	11	2.8	9	0	14	3	1	4	39	9.8
TOTAL	100-89	2878/28.8	216-570	.379	169-462	.366	123-152	.809	29	167	196	2.0	190	3	243	101	9	92	724	7.2

CARE	ER	HIGHS
Points	29	at Radford (1/3/18)
Minutes	45	at UNC Asheville (2/9/17)
FGM	10	at Radford (1/3/18)
FGA	13	at Radford (1/3/18)
3PTFGM	7	at Radford (1/3/18)
3PTFGAs	10	at Alabama State (12/16/17)
FTM	11	at High Point (2/10/18)
FTA	12	at High Point (2/10/18)
Rebounds	7	two times (both vs. HPU)
Assists	8	vs. Pfeiffer (11/13/18)
Blocks	2	at UNC Asheville (2/9/17)
Steals	4	Radford (2/3/18)
<b>Turnovers</b>	5	at Illinois (11/21/16)

Points	29	at Radford (1/3/18)
Minutes	45	at UNC Asheville (2/9/17)
FGM	10	at Radford (1/3/18)
FGA	13	at Radford (1/3/18)
3PTFGM	7	at Radford (1/3/18)
3PTFGAs	9	at Radford (1/3/18)
FTM	11	at High Point (2/10/18)
FTA	12	at High Point (2/10/18)
Rebounds	7	two times (both vs. HPU)
Assists	6	UNC Asheville (1/18/18)
Blocks	2	at UNC Asheville (2/9/17)
Steals	4	Radford (2/3/18)

Turnovers 4 at High Point (2/10/18)

BIG SOUTH HIGHS (regular season only)



2018 Big South All-Tournament Team

### **EXTRA DRIBBLE**

- Ran into foul trouble vs. ETSU (two of them coming on 50-50 hustle plays) and played just 16 minutes before fouling out (4th time in last 12 games played)
- Coming off third straight double-figure game to start the season with 18 points vs. Pfeiffer Has now scored in double-figures in nine of the last 10 games played
- Leads the Big South in field goal percentage (.615)
- Scored career-high 24 points at SIUE behind a career-best five threes
- Did not start the opener as he came off the bench for 13 points at Vander-
- Last year got first start of the 2017-18 season on Dec. 30 in the league opener against High Point
- In the 11 games prior he had not played more than 14 minutes and only double-digit minutes in four games
- Recorded first career double-double at Gardner-Webb with 13 points, and a career-high 10 rebounds on Feb. 15
- In the final 20 games of the 2017-18 season he scored in double-figures 14 times, including a career-high 21 points vs. Liberty and Charleston Southern
- Set career-highs last year in every category
- Over the course of his career the team is 32-9 in games he records at least

201	8-19 GAM	E-E	3 <b>Y</b> -	·G/	٩M	ΙĒ					
DATE	OPPONENT	MIN	FG	3FG	FT	REB	AST	T/O	BLK	STL	PTS
11/6	at Vanderbilt	28	6-13	0-4	1-2	6	3	5	0	1	13
11/10	at SIE	26	9-12	5-7	1-2	3	3	5	1	3	24
11/13	Pfeiffer	26	7-10	2-3	2-2	7	2	4	1	1	18
11/17	ETSU 16 2-4 0-0 0-0 2 2 1 0 2 4										
11/21	at Kentucky										
11/24	Warren Wilson										
11/28	at Tennessee Tech										
12/4	at Davidson										
12/16	Hiwassee										
12/20	UMES										
12/22	at Southern Illinois										
12/29	Prairie View A&M										
1/1	at Florida State										
1/5	at UNC Asheville*										
1/10	at Campbell*										
1/12	High Point*										
1/16	Longwood*										
1/19	at USC Upstate*										
1/21	UNC Asheville*										
1/24	Gardner-Webb*										
1/26	at Presbyterian Colleg	ge*									
2/2	Radford*										
2/7	at Charleston Souther	n*									
2/9	Hampton*										
2/13	Presbyterian College*										
2/16	at Gardner-Webb*										
2/21	at Radford*										
2/23	Charleston Southern*										
2/28	at Hampton*										

			Total		3-Point		F-Throw	rs .		Rebo	ounds								Scori	ng
Season	gp-gs	min/avg	fg-fga	pct	fg-fga	pct	ft-fta	pct	off	def	tot	avg	pf	fo	ast	to	blk	stl	pts	avg
2015-16	30-0	209/7.0	33-57	.579	2-10	.200	20-24	.833	11	26	37	1.2	32	0	9	17	6	13	88	2.9
2016-17	31-1	256/8.3	32-67	.478	5-20	.250	27-36	.750	8	36	44	1.4	45	0	18	26	6	23	96	3.1
2017-18	31-18	651/21.0	105-192	.547	23-60	.383	56-78	.718	16	76	92	3.0	75	3	57	67	12	27	289	9.3
2018-19	4-3	96/24.0	24-39	.615	7-14	.500	4-6	.667	3	15	18	4.5	14	1	10	15	2	7	59	14.8
TOTAL	96-22	1212/12.6	194-355	.546	37-104	.356	107-144	.743	38	153	191	2.0	166	4	94	125	26	70	532	5.5

CARE	ER	HIGHS
Points	24	at SIUE (11/10/18)
Minutes	34	Charleston Southern (2/24/18)
FGM	9	at SIUE (11/10/18)
FGA	12	at SIUE (11/10/18)
3PTFGM	5	at SIUE (11/10/18)
3PTFGAs	7	at SIUE (11/10/18)
FTM	8	Liberty (1/9/18)
FTA	10	Charleston Southern (2/24/18)
Rebounds	10	at Gardner-Webb (2/15/18)
Assists	7	at High Point (2/10/18)
Blocks	3	Liberty (1/9/18)
Steals	6	Greensboro College (12/6/16)
<b>Turnovers</b>	5	five times

BIG S	JU	IH HIGHS (regular season only)
Points	21	Liberty (1/9/18)
Minutes	34	Charleston Southern (2/24/18)
FGM	7	two times
FGA	11	two times
3PTFGM	3	two times
<b>3PTFGAs</b>	5	Gardner-Webb (1/15/18)
FTM	8	Liberty (1/9/18)
FTA	10	Charleston Southern (2/24/18)
Rebounds	10	at Gardner-Webb (2/15/18)
Assists	7	at High Point (2/10/18)
Blocks	3	Liberty (1/9/18)
Steals	4	Gardner-Webb (2/11/17)
Turnovers	5	four times



### EXTRA DRIBBLE

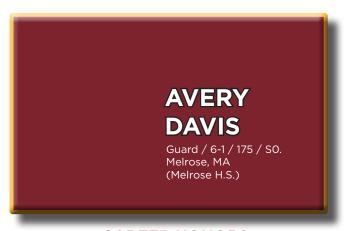
- Solid game in 14 minutes off the bench vs. Pfeiffer with six points, five rebounds, a block and a steal
- Spent SIUE game in foul trouble but contributed with two points,
- two rebounds and two assists in nine minutes Solid game off the bench at Vanderbilt with 7 points, 3 rebounds in
- Provided defensive presence to the post in first season (2017-18)
- Last year had four games of eight or more rebounds and 11 games of four or more
- Transfer from Indian Hills C.C. where he appeared in 31 games in 2016-17
- Averaged 3.3 points, 4.5 rebounds while shooting 62 percent from
- Started career at Sacred Heart and averaged 1.6 points and 1.6 rebounds in 20 games (three starts)
  Transfer from Indian Hills C.C. where he appeared in 31 games last season
- Averaged 3.3 points, 4.5 rebounds while shooting 62 percent from the floor
- Started career at Sacred Heart and averaged 1.6 points and 1.6 rebounds in 20 games (three starts)
- Played Montrose Christian where he averaged 12.7 points, 7.4 rebounds in helping lead the team to the semifinals of the state tournament (MD)

		_									
201	8-19 GAM	E-E	3 <b>Y</b> -	·G/	<b>AM</b>	IE					
DATE	OPPONENT	MIN	FG	3FG	FT	REB	AST	T/O	BLK	STL	PTS
11/6	at Vanderbilt	14	3-3	0-0	1-2	3	0	1	0	0	7
11/10	at SIE	9	1-2	0-0	0-2	2	2	1	0	0	2
11/13	Pfeiffer	14	2-2	0-0	2-2	5	0	0	1	1	6
11/17	ETSU 19 1-2 0-0 0-0 4 1 5 2 0 2										
11/21	at Kentucky										
11/24	Warren Wilson										
11/28	at Tennessee Tech										
12/4	at Davidson										
12/16	Hiwassee										
12/20	UMES										
12/22	at Southern Illinois										
12/29	Prairie View A&M										
1/1	at Florida State										
1/5	at UNC Asheville*										
1/10	at Campbell*										
1/12	High Point*										
1/16	Longwood*										
1/19	at USC Upstate*										
1/21	UNC Asheville*										
1/24	Gardner-Webb*										
1/26	at Presbyterian Colleg	ge*									
2/2	Radford*										
2/7	at Charleston Southern*										
2/9	Hampton*										
2/13	Presbyterian College*	k									
2/16	at Gardner-Webb*										
2/21	at Radford*										
2/23	Charleston Southern*										
2/28	at Hampton*										

			Total		3-Point		F-Thro	ows		Rebo	unds								Sco	ring
SEASON	gp-gs	min/avg.	fg-fga	pct.	fg-fga	pct.	ft-fta	pct.	off	def	tol	avg.	pf	fo	ast	to	blk	stl	pts	avg.
2015-16	20-3	140-7.0	14-26	.538	O-1	.000	4-11	.364	13	19	32	1,6	23	1	5	6	6	5	32	1.6
2017-18	29-7	353/12.2	27-42	.643	0-0	.000	19-41	.463	35	64	99	3.4	68	1	13	22	19	5	73	2.5
2018-19	4-0	56/14.0	7-9	.778	0-0	.000	3-6	.500	6	8	14	3.5	13	0	3	7	3	1	17	4.3
Total	53-10	549/10.4	48-77	.623	0-1	.000	26-58	.448	54	91	145	2.7	104	2	21	35	28	11	122	2.3

CARE	ER	HIGHS
Points	12	at Auburn (11/24/17)
Minutes	21	two times
FGM	4	two times
<b>FGA</b>	6	at Alabama State (12/16/17)
3PTFGM	n/a	
3PTFGAs	1	at St. Francis Brooklyn (1/16/16)
FTM	4	at Auburn (11/24/17)
FTA	7	UNC Asheville (1/18/18)
Rebounds	9	two times
Assists	2	four times
Blocks	3	two times
Steals	2	<b>Quinnipiac</b> (11/13/15)
<b>Turnovers</b>	3	at UMASS Lowell (11/18/15)

BIG S	OU'	TH HIGHS (regular season only)
Points	7	UNC Asheville (1/18/18)
Minutes	17	UNC Asheville (1/18/18)
FGM	2	three times
FGA	3	UNC Asheville (1/18/18)
3PTFGM	n/a	
3PTFGAs	n/a	
FTM	3	UNC Asheville (1/18/18)
FTA	7	UNC Asheville (1/18/18)
Rebounds	8	UNC Asheville (1/18/18)
Assists	1	two times
Blocks	3	two times
Steals	1	two times
Turnovers	2	two times



n/a

### EXTRA DRIBBLE -

- Played five minutes against Pfeiffer and scored eight points on 3-of-5 shooting
- Made the team as a walk-on (Made Official 11/12/18)

201	8-19 GAMI	E-E	3Y-	-G/	٩M	E					
DATE	OPPONENT	MIN	FG	3FG	FT	REB	AST	T/O	BLK	STL	PTS
11/6	at Vanderbilt					N/A					
11/10	at SIE					N/A					
11/13	Pfeiffe	5	3-5	0-1	2-2	1	1	0	0	0	8
11/17	ETSU					DNP					
11/21	at Kentucky										
11/24	Warren Wilson										
11/28	at Tennessee Tech										
12/4	at Davidson										
12/16	Hiwassee										
12/20	UMES										
12/22	at Southern Illinois										
12/29	Prairie View A&M										
1/1	at Florida State										
1/5	at UNC Asheville*										
1/10	at Campbell*										
1/12	High Point*										
1/16	Longwood*										
1/19	at USC Upstate*										
1/21	UNC Asheville*										
1/24	Gardner-Webb*										
1/26	at Presbyterian Colleg	ge*									
2/2	Radford*										
2/7	at Charleston Souther	n*									
2/9	Hampton*										
2/13	Presbyterian College*	•									
2/16	at Gardner-Webb*										
2/21	at Radford*										
2/23	Charleston Southern*										
2/28	at Hampton*										

### **CAREER STATS**

			Total		3-Point		F-Throw	/S	Rebounds								Scoring			
Season	gp-gs	min/avg	fg-fga	pct	fg-fga	pct	ft-fta	pct	off	def	tot	avg	pf	fo	ast	to	blk	stl	pts	avg
2018-19	1-0	5/5.0	3-5	.600	0-1	.000	2-2	1.000	0	1	1	1.0	2	0	1	0	0	0	8	8.0
TOTAL	1-0	5/5.0	3-5	.600	0-1	.000	2-2	1.000	0	1	1	1.0	2	0	1	0	0	0	8	8.0

ΞR	HIGHS
8	vs. Pfeiffer (11/13/18)
5	vs. Pfeiffer (11/13/18)
3	vs. Pfeiffer (11/13/18)
5	vs. Pfeiffer (11/13/18)
n/a	
1	vs. Pfeiffer (11/13/18)
2	vs. Pfeiffer (11/13/18)
2	vs. Pfeiffer (11/13/18)
1	vs. Pfeiffer (11/13/18)
1	vs. Pfeiffer (11/13/18)
n/a	
n/a	
n/a	
	8 5 3 5 n/a 1 2 2 1 1 n/a n/a

# Points Minutes FGM FGA 3PTFGM 3PTFGAS FTM FTA Rebounds Assists Blocks Steals Turnovers



Big South Freshman of the Week (11-20-17)

### EXTRA DRIBBLE

- Led the scoring off the bench vs. ETSU with 10 points on 4-of-6
- Is now 10-for-17 from the floor, 4-for-7 behind the arc in the last
- Has scored in double-figures back-to-back games for just the third time in career (30 career games) Posted first career double-double with 14 points, 13 rebounds
- against Pfeiffer in 22 minutes (Previous high in rebounds was four)
- Started the opener and had 7 points, 4 rebounds in 18 minutes Was under the weather at SIUE and tried to give it a go but managed just six minutes
- Battled two separate injuries during freshman season
- As a freshman was averaging 9.5 ppg through first 10 games (nine starts) before injuring ankle during VCU game that forced him to miss conference opener vs. High Point
- In 2017-18 he finished sixth on the team in scoring (6.8 ppg) and fourth in three-point field goals made (32)
- Averaged 10.5 ppg while shooting 8-for-15 from floor and 5-for-9
- from three in two Big South Conference Tournament games Key member of the U17 Australian National Team that finished 7th at the 2016 FIBA World Championships
- Participant at the 2016 Australia Prospect Camp

201	8-19 GAM	E-E	3 <b>Y</b> -	-G/	4M	IE					
DATE	OPPONENT	MIN	FG	3FG	FT	REB	AST	T/O	BLK	STL	PTS
11/6	at Vanderbilt	18	2-6	0-2	3-4	4	0	1	0	1	7
11/10	at SIE	6	0-1	0-1	0-0	1	0	1	0	0	0
11/13	Pfeiffer	22	6-11	2-3	0-0	13	5	3	0	0	14
11/17	ETSU	23	4-6	2-4	0-2	3	1	3	0	0	10
11/21	at Kentucky										
11/24	Warren Wilson										
11/28	at Tennessee Tech										
12/4	at Davidson										
12/16	Hiwassee										
12/20	UMES										
12/22	at Southern Illinois										
12/29	Prairie View A&M										
1/1	at Florida State										
1/5	at UNC Asheville*										
1/10	at Campbell*										
1/12	High Point*										
1/16	Longwood*										
1/19	at USC Upstate*										
1/21	UNC Asheville*										
1/24	Gardner-Webb*										
1/26	at Presbyterian Colleg	ge*									
2/2	Radford*										
2/7	at Charleston Souther	n*									
2/9	Hampton*										
2/13	Presbyterian College*	k									
2/16	at Gardner-Webb*										
2/21	at Radford*										
2/23	Charleston Southern*										
2/28	at Hampton*										

### **CAREER STATS**

			Total		3-Point		F-Throw	'S	Rebounds									Scoring		
Season	gp-gs	min/avg	fg-fga	pct	fg-fga	pct	ft-fta	pct	off	def	tot	avg	pf	fo	ast	to	blk	stl	pts	avg
2017-18	26-9	489/18.8	62-145	.428	32-86	.372	22-29	.759	3	31	34	1.3	32	0	33	38	3	15	178	6.8
2018-19	4-1	69/17.3	12-24	.500	4-10	.400	3-6	.500	1	20	21	5.3	5	0	6	8	0	1	31	7.8
TOTAL	30-10	558/18.6	74-169	.438	36-96	.375	25-35	.714	4	51	55	1.8	37	0	39	46	3	16	209	7.0

**Turnovers** 

CARE	ER	HIGHS
Points	17	Central Penn (11/18/17)
Minutes	32	at Colorado State (11/14/17)
FGM	6	two times
<b>FGA</b>	11	two times
3PTFGM	4	Central Penn (11/18/17)
3PTFGAs	7	two times
FTM	3	Central Penn (11/18/17)
FTA	4	Central Penn (11/18/17)
Rebounds	13	vs. Pfeiffer (11/13/18)
Assists	5	vs. Pfeiffer (11/13/18)
Blocks	1	at Auburn (11/24/17)
Steals	3	at Longwood (1/24/18)
<b>Turnovers</b>	3	five times

### **BIG SOUTH HIGHS** (regular season only) **Points** at Longwood (1/24/18) **Minutes** at Liberty (1/9/18) 25 **FGM** two times **FGA** Charleston Southern (2/24/18) **3PTFGM** at Longwood (1/24/18) **3PTFGAs** 6 UNC Asheville (1/18/18) **FTM** UNC Asheville (1/18/18) **FTA** UNC Asheville (1/18/18) Rebounds UNC Asheville (1/18/18) **Assists** 3 at Charleston Southern (1/12/18) **Blocks** n/a **Steals** 3 at Longwood (1/24/18)

UNC Asheville (1/18/18)



n/a

### **EXTRA DRIBBLE -**

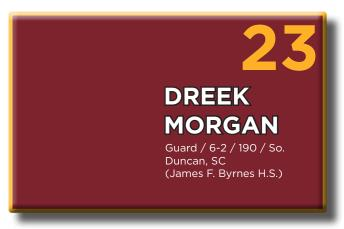
- Had six points, seven rebounds in 16 minutes against Pfeiffer
- After not playing in the opener, gave solid 11 minutes at SIUE with three point, three rebounds
- Is 16-for-73 (22 percent) from three since opening the 2017-18 season 21-for-40 behind the arc
- Posted a career-high 16 points behind a career-best five triples in the win over South Carolina State (11/26/17)
- Came off the bench for 11 points at Auburn as he was 3-for-6 from three
- After not playing in the season opener he came off the bench and hit some key shots en route to a career-high 12 points on 4-for-6 shooting behind the arc at Colorado State
- Transfer from Eastern Florida State College where he averaged 7.4 points, 5.2 rebounds last season
- Helped lead his Melbourne H.S. team to the Final Four of the state playoffs
- Posted 20 or more points in three straight games toward the end of the season with a career-best 25 in the win over Indian River State

201	8-19 GAMI	E-E	3Y-	·G/	٩M	Ε					
DATE	OPPONENT	MIN	FG	3FG	FT	REB	AST	T/O	BLK	STL	PTS
11/6	at Vanderbilt					DNP					
11/10	at SIE	11	1-3	1-3	0-0	3	0	1	0	0	3
11/13	Pfeiffer	16	3-7	0-4	0-0	7	0	3	1	0	6
11/17	ETSU					DNP					
11/21	at Kentucky										
11/24	Warren Wilson										
11/28	at Tennessee Tech										
12/4	at Davidson										
12/16	Hiwassee										
12/20	UMES										
12/22	at Southern Illinois										
12/29	Prairie View A&M										
1/1	at Florida State										
1/5	at UNC Asheville*										
1/10	at Campbell*										
1/12	High Point*										
1/16	Longwood*										
1/19	at USC Upstate*										
1/21	UNC Asheville*										
1/24	Gardner-Webb*										
1/26	at Presbyterian Colleg	e*									
2/2	Radford*										
2/7	at Charleston Souther	n*									
2/9	Hampton*										
2/13	Presbyterian College*										
2/16	at Gardner-Webb*										
2/21	at Radford*										
2/23	Charleston Southern*										
2/28	at Hampton*										

			Total		3-Point		F-Throw	S		Rebo	unds								Scorin	ng
Season	gp-gs	min/avg	fg-fga	pct	fg-fga	pct	ft-fta	pct	off	def	tot	avg	pf	fo	ast	to	blk	stl	pts	avg
2017-18	30-1	312/10.4	43-119	.361	36-106	.340	8-10	.800	16	45	61	2.0	34	0	5	12	2	5	130	4.3
2018-19	2-0	27/13.5	4-10	.400	1-7	.143	0-0	.000	1	9	10	5.0	1	0	0	4	1	0	9	4.5
TOTAL	32-1	339/10.6	47-129	.364	37-113	.327	8-10	.800	17	54	71	2.2	35	^	5	16	3	5	139	4.0

CARE	ER	HIGHS
Points	16	South Carolina State (11/26/17)
Minutes	19	South Carolina State (11/26/17)
FGM	5	South Carolina State (11/26/17)
<b>FGA</b>	9	South Carolina State (11/26/17)
3PTFGM	5	South Carolina State (11/26/17)
3PTFGAs	9	South Carolina State (11/26/17)
FTM	2	two times
FTA	2	four times
Rebounds	7	vs. Pfeiffer (11/13/18)
Assists	1	three times
Blocks	1	two times
Steals	1	four times
<b>Turnovers</b>	3	vs. Pfeiffer (11/13/18)

BIG S	OU'	TH HIGHS (regular season only)
Points	9	at Charleston Southern (1/12/18)
Minutes	16	at Presbyterian College (1/21/18)
FGM	3	two times
FGA	7	two times
3PTFGM	3	at Charleston Southern (1/12/18)
3PTFGAs	6	at Presbyterian College (1/21/18)
FTM	2	at High Point (2/10/18)
FTA	2	at High Point (2/10/18)
Rebounds	5	at Charleston Southern (1/12/18)
Assists	1	three times
Blocks	1	Charleston Southern (2/24/18)
Steals	1	at Liberty (2/1/18)
Turnovers	3	High Point (12/30/17)



n/a

# **EXTRA DRIBBLE**

- Got first action against Pfeiffer with two minutes
- Made the team as a walk-on (Made Official 11/12/18)

201	8-19 GAM	E-E	3Y-	-G/	٩M	ΙE					
DATE	OPPONENT	MIN	FG	3FG	FT	REB	AST	T/O	BLK	STL	PTS
11/6	at Vanderbilt					N/A					
11/10	at SIE					N/A					
11/13	Pfeiffe	2	0-0	0-0	0-0	1	0	0	0	0	0
11/17	ETSU					DNP					
11/21	at Kentucky										
11/24	Warren Wilson										
11/28	at Tennessee Tech										
12/4	at Davidson										
12/16	Hiwassee										
12/20	UMES										
12/22	at Southern Illinois										
12/29	Prairie View A&M										
1/1	at Florida State										
1/5	at UNC Asheville*										
1/10	at Campbell*										
1/12	High Point*										
1/16	Longwood*										
1/19	at USC Upstate*										
1/21	UNC Asheville*										
1/24	Gardner-Webb*										
1/26	at Presbyterian Colleg	ge*									
2/2	Radford*										
2/7	at Charleston Souther	n*									
2/9	Hampton*										
2/13	Presbyterian College	k									
2/16	at Gardner-Webb*										
2/21	at Radford*										
2/23	Charleston Southern*	•									
2/28	at Hampton*										

			Total		3-Point		F-Throw	S	Rebounds									Scoring		
Season	gp-gs	min/avg	fg-fga	pct	fg-fga	pct	ft-fta	pct	off	def	tot	avg	pf	fo	ast	to	blk	stl	pts	avg
2018-19	1-0	2/2.0	0-0	.000	0-0	.000	0-0	.000	0	1	1	1.0	0	0	0	0	0	0	0	0.0
TOTAL	1-0	2/2 0	0-0	იიი	0-0	იიი	0-0	000	0	1	1	1.0	0	0	0	0	0	ol	0	0.0

CARE	ER	HIGHS
Points	3	vs. Pfeiffer (11/13/18)
Minutes	3	vs. Pfeiffer (11/13/18)
FGM	1	vs. Pfeiffer (11/13/18)
FGA	1	vs. Pfeiffer (11/13/18)
3PTFGM	1	vs. Pfeiffer (11/13/18)
3PTFGAs	1	vs. Pfeiffer (11/13/18)
FTM	n/a	
FTA	n/a	
Rebounds	0	
Assists	1	vs. Pfeiffer (11/13/18)
Blocks	n/a	
Steals	n/a	
<b>Turnovers</b>	n/a	

BIG SOUTH HIGHS (regular season only)	
Points	
Minutes	
FGM	
FGA	
3PTFGM	
3PTFGAs	
FTM	
FTA	
Rebounds	
Assists	
Blocks	
Steals	
Turnovers	



2018 Big South All-Conference Preseason Second Team

### **EXTRA DRIBBLE -**

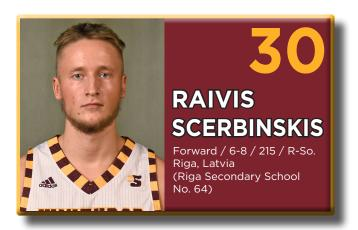
- In two losses this season he is a combined 9-for-27 from the floor, 2-for-10 from three (14 points in each game)
- Solid game in 22 minutes vs. Pfeiffer with 13 points, eight rebounds
- Ranks second in Big South at 8.0 rebounds per game, 3rd in bpg (1.5)
- Has scored in double-figures 11 of the last 13 games he's played
- Had two early fouls at SIUE and played just three minutes in the first half but finished with 13 points, seven rebounds and two assists
- Knocked down a career-high three triples at SIUE (all in 2nd half)
  - Just missed a double-double in the opener at Vandy (14 points, 9 rebounds)
- Had a breakout season (2017-18) setting career-highs in nearly every category
- Last season he posted five double-doubles and finished fourth in the Big South in rebounding (7.4)
- Last year he had a blocked shot in 25-of-31 games last season and finished 7th in the league (1.1)
- Eagles won all five games in which he recorded a double-double last season
- Recorded career-highs in points (21) and rebounds (15) in win over South Carolina State for his first career double-double
- Posted a double-double with 17 points, 13 rebounds in win at Furman (5th career start)
- Had 16 double-figures games and seven games with 10 or more rebounds

201	8-19 GAM	E-E	3 <b>Y</b> -	·G,	41	ΙE					
DATE	OPPONENT	MIN	FG	3FG	FT	REB	AST	T/O	BLK	STL	PTS
11/6	at Vanderbilt	36	4-12	1-5	5-5	9	3	1	0	0	14
11/10	at SIE	23	5-6	3-4	0-0	7	2	3	0	0	13
11/13	Pfeiffer	22	4-6	1-2	4-4	8	0	1	1	1	13
11/17	ETSU	35	5-15	1-5	3-4	8	1	1	5	0	14
11/21	at Kentucky										
11/24	Warren Wilson										
11/28	at Tennessee Tech										
12/4	at Davidson										
12/16	Hiwassee										
12/20	UMES										
12/22	at Southern Illinois										
12/29	Prairie View A&M										
1/1	at Florida State										
1/5	at UNC Asheville*										
1/10	at Campbell*										
1/12	High Point*										
1/16	Longwood*										
1/19	at USC Upstate*										
1/21	UNC Asheville*										
1/24	Gardner-Webb*										
1/26	at Presbyterian Colleg	ge*									
2/2	Radford*										
2/7	at Charleston Souther	n*									
2/9	Hampton*										
2/13	Presbyterian College*										
2/16	at Gardner-Webb*										
2/21	at Radford*										
2/23	Charleston Southern*										
2/28	at Hampton*										

			Total		3-Point		F-Throw	'S		Rebo	ounds								Scoring
Season	gp-gs	min/avg	fg-fga	pct	fg-fga	pct	ft-fta	pct	off	def	tot	avg	pf	fo	ast	to	blk	stl	pts avg
2016-17	32-1	276/8.6	26-59	.441	5-20	.250	21-27	.778	23	46	69	2.2	29	0	7	19	17	10	78 2.4
2017-18	31-26	812/26.2	123-202	.609	4-18	.222	65-86	.756	68	161	229	7.4	67	2	28	56	34	21	315 10.2
2018-19	4-4	116/29.0	18-39	.462	6-16	.375	12-13	.923	8	24	32	8.0	13	0	6	6	6	1	54 13.5
TOTAL	67-31	1204/18.0	167-300	.557	15-54	.278	98-126	.778	99	231	330	4.9	109	2	41	81	57	32	447 6.7

CARE	ER	HIGHS
Points	21	South Carolina State (11/26/17)
Minutes	34	at Liberty (2/1/18)
FGM	10	South Carolina State (11/26/17)
FGA	15	two times
3PTFGM	3	at SIUE (11/10/18)
3PTFGAs	5	two times
FTM	9	at Gardner-Webb (2/15/18)
FTA	11	at Gardner-Webb (2/15/18)
Rebounds	15	South Carolina State (11/26/17)
Assists	3	four times
Blocks	5	vs. ETSU (11/17/18)
Steals	3	two times
Turnovers	5	at Furman (11/29/17)

BIG S	OU	TH HIGHS (regular season only)
Points	19	at Gardner-Webb (2/15/18)
Minutes	34	at Liberty (2/1/18)
FGM	7	at Presbyterian College (1/21/18)
FGA	9	Campbell (1/27/18)
3PTFGM	1	five times
3PTFGAs	4	Longwood (1/7/17)
FTM	9	at Gardner-Webb (2/15/18)
FTA	11	at Gardner-Webb (2/15/18)
Rebounds	13	Longwood (2/18/18)
Assists	3	at Gardner-Webb (2/15/18)
Blocks	3	two times
Steals	3	at UNC Asheville (2/18/18)
Turnovers	4	Charleston Southern (2/24/18)



n/a

### **EXTRA DRIBBLE** -

- Posted a career-high seven points and career-best five rebounds vs.
   Pfeiffer
- Made nine appearances in 2017-18 with a career-high 10 minutes at Gardner-Webb on Feb. 15
- Gives team good size and another three-point threat
- Redshirted in 2016-17
- Played for Jugla of the LBL4
- Averaged 9.2 points, 4.4 rebounds, 3.5 assists and 2.1 steals per game in 2015-16
- Shot 48 percent from the floor and 87 percent from the foul line

201	8-19 GAM	E-E	3 <b>Y</b> -	-G/	٩M	Ε					
DATE	OPPONENT	MIN	FG	3FG	FT	REB	AST	T/O	BLK	STL	PTS
11/6	at Vanderbilt DNP										
11/10	at SIE DNP										
11/13	Pfeiffer	10	2-6	2-6	1-2	5	0	1	0	0	7
11/17	ETSU					DNP					
11/21	at Kentucky										
11/24	Warren Wilson										
11/28	at Tennessee Tech										
12/4	at Davidson										
12/16	Hiwassee										
12/20	UMES										
12/22	at Southern Illinois										
12/29	Prairie View A&M										
1/1	at Florida State										
1/5	at UNC Asheville*										
1/10	at Campbell*										
1/12	High Point*										
1/16	Longwood*										
1/19	at USC Upstate*										
1/21	UNC Asheville*										
1/24	Gardner-Webb*										
1/26	at Presbyterian Colleg	ge*									
2/2	Radford*										
2/7	at Charleston Souther	n*									
2/9	Hampton*										
2/13	Presbyterian College*										
2/16	at Gardner-Webb*										
2/21	at Radford*										
2/23	Charleston Southern*										
2/28	at Hampton*										

			Total		3-Point		F-Throw	S		Rebo	unds								Scori	ng
Season	gp-gs	min/avg	fg-fga	pct	fg-fga	pct	ft-fta	pct	off	def	tot	avg	pf	fo	ast	to	blk	stl	pts	avg
2017-18	9-0	22/2.4	1-11	.091	1-10	.100	0-0	.000	2	1	3	0.3	3	0	0	1	0	1	3	0.3
2018-19	1-0	10/10.0	2-6	.333	2-6	.333	1-2	.500	1	4	5	5.0	5	1	0	1	0	0	7	7.0
TOTAL	10-0	32/3.2	3-17	.176	3-16	.188	1-2	.500	3	5	8	8.0	8	1	0	2	0	1	10	1.0

CARE	ER	HIGHS
Points	7	vs. Pfeiffer (11/13/18)
Minutes	10	two times
FGM	2	vs. Pfeiffer (11/13/18)
FGA	6	vs. Pfeiffer (11/13/18)
3PTFGM	2	vs. Pfeiffer (11/13/18)
3PTFGAs	6	vs. Pfeiffer (11/13/18)
FTM	1	vs. Pfeiffer (11/13/18)
FTA	2	vs. Pfeiffer (11/13/18)
Rebounds	5	vs. Pfeiffer (11/13/18)
Assists	1	Gardner-Webb (1/15/18)
Blocks	n/a	
Steals	1	at Gardner-Webb (2/15/18)
<b>Turnovers</b>	1	two times

JU	IH HIGHS (regular season only)
3	at Longwood (1/24/18)
10	at Gardner-Webb (2/15/18)
1	at Longwood (1/24/18)
3	two times
1	at Longwood (1/24/18)
3	two times
n/a	
n/a	
n/a	
1	<b>Gardner-Webb</b> (1/15/18)
n/a	
1	at Gardner-Webb (2/15/18)
1	at High Point (2/10/18)
	3 10 1 3 1 3 n/a n/a n/a 1 n/a