





KENTUCKY WILDCATS (8-3, 5-3 SEC)

9/1	CENTRAL MICHIGAN [ESPNU] W, 35-20
9/8	at #25 Florida* [SECN]	W, 27-16
9/15	MURRAY STATE [SECN-A]	W, 48-10
9/22	#14 MISS. STATE* [ESPN2]	W, 28-7
9/29	SOUTH CAROLINA* [SECN]	W, 24-10
10/6	at Texas A&M* [ESPN] L	., 14-20 (OT)
10/20	VANDERBILT* [SECN]	W, 14-7
10/27	at Missouri* [SECN]	W, 15-14
11/3	#6 GEORGIA* [CBS]	L, 17-34
11/10	at Tennessee* [SECN]	L, 7-24
11/17	MIDDLE TENNESSEE [SECN-A	.] W, 34-23
11/24	at Louisville [ESPN2]	7 p.m.

All times ET; *SEC game; Home games in bold

LOUISVILLE CARDINALS (2-9, 0-8 ACC)

- /-		
9/1	vs. Alabama^	L, 14-51
9/8	INDIANA STATE	W, 31-7
9/15	WESTERN KENTUCKY	W, 20-17
9/22	at Virginia*	L, 3-27
9/29	FLORIDA STATE*	L, 24-28
10/5	GEORGIA TECH*	L, 31-66
10/13	at Boston College*	L, 20-38
10/27	WAKE FOREST*	L, 35-56
11/3	at Clemson*	L, 16-77
11/9	at Syracuse*	L, 23-54
11/17	NC STATE*	L, 10-52
11/24	KENTUCKY [ESPN2]	7 p.m.

All times ET; ^Orlando; *ACC game; Home games in bold

ABOUT THE GAME

TV • ESPN2

Play-by-Play Kevin Brown **Analyst** Andre Ware

RADIO • UK SPORTS NETWORK

Play-by-Play Tom Leach Jeff Piecoro Analyst Sideline Dick Gabriel

SATELLITE RADIO

Channel 194 - XM Channel 113- Sirius

INTERNET RADIO • www.UKathletics.com

Live Audio - free; Live Stats

TICKETS • GoCards.com

HASHTAG • #GETUP

SATURDAY, NOV. 24 • 7 P.M. ET • ESPN2 **LOUISVILLE, KY. • CARDINAL STADIUM (60,800)**

KENTUCKY SEEKS BEST REGULAR SEASON MARK IN 41 YEARS

The 25th edition of the Governor's Cup game will have a little more on the line for Kentucky this week as the Wildcats seek their ninth win, which would be the most in a regular season since 1977, a span of 41 years. The game is set for a 7 p.m. kickoff and will air on ESPN2.

Kentucky shocked Louisville in its last trip to Cardinal Stadium, hitting a field goal in the final seconds for a 41-38 win over the No. 11 Cardinals. The Cats will be the hunted this time as it caps a regular season filled with accomplishments not seen in the program in decades. Coach Mark Stoops will be looking for his second win over the Cardinals.

The UK defense is led by senior pass rusher extraordinaire Josh Allen, who has set a UK single-season record with 13.0 sacks to go along with 17.5 TFL this season. Allen is the most visible player on a unit stacked with seniors, including linebacker Jordan Jones, safeties Mike Edwards and Darius West, cornerbacks Derrick Baity Jr., Chris Westry and Lonnie Johnson Jr., lineman Adrian Middleton and more. Running back Benny Snell Jr, a 1000-yard rusher, wide receiver Lynn Bowden, tight end C.J. Conrad and quarterback Terry Wilson have been key playmakers for the Wildcat offense.

GAME CENTER - #GETUP

KENTUCKY WILDCATS LOUISVILLE CARDINALS

0-0

2-9 (0-8 ACC) Record: Record: 8-3 (5-3 SEC) Ranking: AP - NR; Coaches - NR AP - 17; Coaches - 18 Ranking: Coach: Lorenzo Ward (Alabama, '91) Coach: Mark Stoops (Iowa, '89) Record: 0-1 (Interim head coach) 34-39 (6th season) Record: at UL: same

at UK: same vs. UK: vs. UI: 1-4

Last Game: L, 10-52, vs. NC State (11/17) Last Game: W, 34-23, vs. Middle Tennessee

(11/17)Last Meeting: UL won, 44-17, in Lexington Series: Tied at 15-15 (11/25/17)

QUICK NOTES

- UK is 8-3, UK's best 11-game start of a season since 1984 (8-3).
- The Cats have a chance to get nine regular season wins for the first time since 1977.
- UK is bowl-eligible for the third straight season.
- At 5-3, UK posted a winning record in the SEC for the first time since 1977.
- UK tied for second in the SEC Eastern Division. Along with the 2016 season, it is the highest finish for the Wildcats since the league split into division in 1992.
- UK has at least four SEC wins in three straight seasons for the first time in school history.
- UK went .500 or better in the SEC for three straight seasons, first time that has been accomplished since 1953-56.
- UK has 13 SEC wins over the last three seasons, tying the school record for most conference victories over a three-year period.
- The current senior class (2015-18) has 27 total wins, the fourth-most since freshmen became eligible to play in 1972-73.
- The Cats ranks 12th nationally in scoring defense, allowing just 16.8 points per game. They also rank 24th nationally and fourth in the SEC in total defense yards per game (328.2), 38th nationally in team passing efficiency defense (120.3 rating points), and 27th in pass yards allowed (190.6).
- UK has allowed 185 points this season, fewest in the first 11 games of a season since 1979 (143).
- UK has allowed more than 24 points in a game just one time this season.
- UK ranks 29th nationally and fourth in the SEC in red zone defense (0.781).
- Five of UK's wins this season have come against teams with winning records -- Florida, Mississippi State, South Carolina, Missouri and Middle Tennessee.
- Senior LB Josh Allen is a finalist for the Chuck Bednarik Award (most outstanding defensive player), the Dick Butkus Award (top linebacker) and the Bronko Nagurski Trophy (best defensive player). He is also a semifinalist for the Lott IMPACT Trophy (national defensive player of the year).
- Allen has been a pass rush terror so far this season. He is 11th in the nation and leads the SEC with 17.5 tackles for loss. His 13 quarterback sacks ranks third nationally. Eleven of Allen's 13 sacks on the season have come in the second half, including eight in the fourth quarter and three in the third. He has forced five fumbles, second in the nation.
- In 2018, Allen has set the school record for career sacks (27.5) and single-season sacks (13).

Notes continued on page five





ALPHABETICAL ROSTER

- Abule Abadi-Fitzgerald, DT, Fr-RS, Lakeland, Fla.
- 23* Tyrell Ajian, S, Fr-RS, Mansfield, Ohio
- 84 B.J. Alexander, WR, Fr-HS, Miami Gardens, Fla.
- 82 Josh Ali, WR, So-1L, Hollywood, Fla.
- 41 Josh Allen, OLB, Sr-3L, Montclair, N.J.
- 64 George Asafo-Adjei, OT, Sr-3L, West Chester, Ohio
- 8* Derrick Baity Jr., CB, Sr-3L, Tampa, Fla.
- 2 Dorian Baker, WR, Sr-3L, Cleveland Heights, Ohio
- 39 Elijah Barnett, OLB, Jr-Sq, Lexington, Ky.
- 80 Brenden Bates, TE, Fr-HS, Cincinnati, Ohio
- 37* Tyler Beisner, WR, Fr-HS, Goshen, Ky.
- 23* Bravden Berezowitz, WR. Jr-Sq. Lexington, Kv.
- Bryan Berezowitz, WR, Jr-Sq, Lexington, Ky. 27*
- 29* Zac Berezowitz, WR, Fr-HS Lexington, Ky.
- 53 Blake Best, LS, Jr-2L, Duluth, Ga.
- 95* Quinton Bohanna, NG, So-1L, Cordova, Tenn.
- 33 David Bouvier, WR, Sr-Sq, Lexington, Ky.
- 1 Lynn Bowden Jr., WR, So-1L, Youngstown, Ohio
- 35* Immanuel Bowie, DB, Fr-HS, Lexington, Ky.
- 32* Jamari Brown, DB, 6-1, Sunrise, Fla.
- 95* Miles Butler, K, Sr-1L, Paducah, Ky.
- 90 T.J. Carter, DE, Jr-2L, Mableton, Ga.
- ۸* Danny Clark, QB, Fr-RS, Columbus, Ohio
- 87 C.J. Conrad, TE, Sr-3L, LaGrange, Ohio
- 29* Yusuf Corker, S, Fr-RS, McDonough, Ga.
- 62 Tyler Couch, OL, Fr-HS, Paintsville, Ky. 48
- Will Crum, WR, Fr-HS, Louisville, Ky. 35*
- John Daido, WR, So-Sq, Vienna, Va. 89 Allen Dailey Jr., WR, Fr-HS, Pinson, Ala.
- 56 Kash Daniel, LB, Jr-2L, Paintsville, Ky.
- 20*
- Kengera Daniel, DE, Sr-3L, Raleigh, N.C. 44 Jamin Davis, LB, Fr-RS, Ludowici, Ga.
- 76 Sebastien Dolcine, OT, Fr-RS, Hollywood, Fla.
- 27* Cedrick Dort Jr., DB, So-1L, Palm Beach Gardens, Fla.
- 61 Austin Dotson, OT, Fr-RS, Belfry, Ky. (Belfry)
- 98 Tymere Dubose DT, Sr-3L, Youngstown, Ohio
- 93* Max Duffy, P, So-TR, Perth, Australia
- 31* Darren Edmond, WR, Fr-HS, Norman, Okla.
- 7 Mike Edwards, S, Sr-3L, Cincinnati, Ohio
- 81 Isaiah Epps, WR, So-1L, Jenks, Okla. 79
- Luke Fortner, OT, So-1L, Sylvania, Ohio
- 86* Brandon Frazier, DE. 6-2, New Orleans, La.
- 37* Stanley Garner, CB, Fr-HS, Parkway, Fla.
- 94* Colin Goodfellow, P, So-Sq, Cleveland, Ohio
- 3* Jordan Griffin, S, Jr-2L, Riverdale, Ga.
- 69 Collin Hartmann, DE, Fr-HS, Somerset, Ky.
- 55 Davoan Hawkins, DL, Fr-HS, Lauderhill, Fla.
- 19
- Akeem Hayes, WR, Fr-HS, Hollywood, Fla. 36* Patrick Henschen, TE, So-Sq, Newport, Ky.
- Jackson High, LB, So-Sq, Union, Ky.
- 12* Gunnar Hoak, QB, So-Sq, Dublin, Ohio
- Kenneth Horsey, OL, Fr-HS, Sanford, Fla.
- 92 Phil Hoskins, DL, Jr-1L, Toledo, Ohio
- 13 Zy'Aire Hughes, WR, So-1L, Paducah, Ky.
- Drake Jackson, C, So-1L, Versailles, Ky.
- 6 Lonnie Johnson Jr., CB, Sr-1L, Gary, Ind.
- 28 Zach Johnson, RB, Jr-1L, Cincinnati, Ohio 34 Jordan Jones, LB, Sr-3L, Youngstown, Ohio
- 58 Alex King, OLB, Fr-RS, Mason, Ohio
- Sihiem King, RB, Sr-3L, Colquitt, Ga.
- Darian Kinnard, OL, Fr-HS, Knoxville, Tenn.

NUMERICAL ROSTER

			NOI	VIER	ICAL	RUSTER
1	Lynn Bowden Jr.	WR	6-1	195	So-1L	Youngstown, Ohio (Warren Harding)
2	Dorian Baker	WR	6-3	205	Sr-3L	Cleveland Heights, Ohio (Cleveland Heights)
3*	Terry Wilson	QB	6-3	205	So-JC	Oklahoma City, Okla. (Garden City CC/Oregon/Del City)
3*	Jordan Griffin	S	6-0	194	Jr-2L	Riverdale, Ga. (Jonesboro)
4	Joshua Paschal	DL	6-3	278	So-1L	Olney, Md. (Our Lady of Good Counsel)
5	Sihiem King	RB	5-9	172	Sr-3L	Colquitt, Ga. (Colquitt County)
6	Lonnie Johnson Jr.	CB	6-3	206	Sr-1L	Gary, Ind. (Garden City CC/Gary West Side)
7	Mike Edwards	S	6-0	201	Sr-3L	Cincinnati, Ohio (Winton Woods)
8*	Derrick Baity Jr.	CB	6-3	188	Sr-3L	Tampa, Fla. (H.B. Plant)
8*	Danny Clark	QB	6-2	232	Fr-RS	Columbus, Ohio (Archbishop Hoban)
9	Davonte Robinson	S	6-2	200	So-1L	Lexington, Ky. (Henry Clay)
10	Asim "A.J." Rose	RB	6-1	208	So-1L	Cleveland, Ohio (Garfield Heights)
11	Tavin Richardson	WR	6-3	207	Jr-2L	Greer, S.C. (Byrnes)
12*	Gunnar Hoak	QB	6-4	206	So-Sq	Dublin, Ohio (Dublin Coffman)
12*	Chance Poore	K	6-2	210	Fr-HS	Anderson, S.C. (Westside)
13	Zy'Aire Hughes	WR	6-1	182	So-1L	Paducah, Ky. (McCracken County)
14	Ahmad Wagner	WR	6-5	238	Jr-TR	Huber Heights, Ohio (Iowa/Wayne)
15*	Kolbe Langhi	QB	6-4	209	Fr-HS	Hopkinsville, Ky. (Christian County)
15*	Jordan Wright	OLB	6-5	236	Fr-RS	Fort Lauderdale, Fla. (Dillard)
17	Walker Wood	QB	6-0	190	Fr-RS	Lexington, Ky. (Lafayette)
18	Clevan Thomas Jr.	WR	5-11	207	So-1L	Miami, Fla. (Charles W. Flanagan)
19	Akeem Hayes	WR	5-8	153	Fr-HS	Hollywood, Fla. (Chaminade-Madonna)
20*	Kengera Daniel	DE	6-5	235	Sr-3L	Raleigh, N.C. (Millbrook)
20*	Kavosiey Smoke	RB	5-9	219	Fr-HS	Wetumpka, Ala. (Wetumpka)
21	Chris Westry	CB	6-4	197	Sr-3L	Orange Park, Fla. (Oakleaf)
22	Chris Oats	LB	6-3	228	Fr-HS	Cincinnati, Ohio (Winton Woods)
23*	Brayden Berezowitz	WR	5-9	180	Jr-Sq	Lexington, Ky. (Henry Clay)
23*	Tyrell Ajian	S	6-0	187	Fr-RS	Mansfield, Ohio (Madison Comprehensive)
24	Christopher Rodriguez Jr.	RB	5-11	218	Fr-HS	McDonough, Ga. (Ola)
25*	Brett Slusher	WR	6-2	193	Jr-Sq	Fort Mitchell, Ky. (Beechwood)
25*	Darius West	S	6-0	210	Sr-3L	Lima, Ohio (Central Catholic)
26*	Benny Snell Jr.	RB	5-11	223	Jr-2L	Westerville, Ohio (Westerville Central)
26*	Michael Nesbitt	DB	6-0	196	Fr-RS	Fort Lauderdale, Fla. (Boyd Anderson)
27*	Cedrick Dort Jr.	DB	5-11	176	So-1L	Palm Beach Gardens, Fla. (Dwyer)
27*	Bryan Berezowitz	WR	5-9	180	Jr-Sq	Lexington, Ky. (Henry Clay)
28	Zach Johnson	RB	5-10	185	Jr-1L	Cincinnati, Ohio (Colerain)
29*	Zac Berezowitz	WR	5-11	180	Fr-HS	Lexington, Ky. (Henry Clay)
29*	Yusuf Corker	S	6-0	185	Fr-RS	McDonough, Ga. (Woodland)
30*	Domonique Williams	СВ	5-10	184	Jr-JC	Knoxville, Tenn. (Highland CC/Fulton)
30*	Donald Smith	RB	5-6	170	So-Sq	Harrodsburg, Ky. (Mercer County)
31*	Darren Edmond	WR	5-11	184	Fr-HS	Norman, Okla. (Paul Laurence Dunbar - KY)
31*	Jamar Watson	OLB	6-3	234	So-1L	Forestville, Md. (Bishop McNamara)
32* 32*	Jamari Brown	DB	6-1	187	Fr-HS	Sunrise, Fla. (Blanche Ely)
	Tyler Markray	RB		214		West Bloomfield, Mich. (Walled Lake Central) Lexington, Ky. (Lexington Catholic)
33	David Bouvier	WR	5-9	168	Sr-Sq	
34 35*	Jordan Jones	LB DB	6-2 5-9	218	Sr-3L	Youngstown, Ohio (Cardinal Mooney)
35* 35*	Immanuel Bowie John Daido	DB WR	5-9 6-5	167 213	Fr-HS So-Sq	Lexington, Ky. (Tatescreek) Vienna, Va. (Oakton)
36*	Patrick Henschen	TE	6-6	213	So-Sq	Newport, Ky. (Newport Central Catholic)
36*	Ashtan Pierre	LB	6-2	200	Fr-HS	Pompano Beach, Fla. (Deerfield Beach)
37*	Tyler Beisner	WR	5-9	142	Fr-HS	Goshen, Ky. (North Oldham)
37*	Stanley Garner	CB	5-9 6-1	171	Fr-HS	Parkway, Fla. (Dillard)
38	William Nalty	LB	6-0	228	So-Sq	Metairie, La. (Metairie Park Country Day)
39	Elijah Barnett	LB	6-3	238	Jr-Sq	Lexington, Ky. (Henry Clay)
40	Jackson High	LB	5-11	238	So-Sq	Union, Ky. (Ryle)
41	Josh Allen	OLB	6-5	260	Sr-3L	Montclair, N.J. (Montclair)
42	Tristan Yeomans	LS	6-2	208	Sr-2L	Waycross, Ga. (Ware County/New Mexico Military)
43	DeAndre Square	LB	6-1	208	Fr-HS	Detroit, Mich. (Cass Tech)
43 44	Jamin Davis	LB	6-4	208	Fr-RS	Ludowici, Ga. (Long County)
45	Jaylen Scott	DB	5-10	200		Clarksville, Tenn. (Kenwood/ASA College Miami)
46	Drew Schlegel		35-10	218	Jr-Sq	Parker, Colo. (Regis Jesuit)
47	Harold Lacy	LB	6-2	225	So-TR	Memphis, Tenn. (Middle Tennessee/Cordova)
47	Will Crum	WR	6-6	195	Fr-HS	Louisville, Ky. (St. Xavier)
49	Shawn Lawson	DE	6-3	220	Fr-HS	Jonesboro, Ga. (Jonesboro)
50	Marquan McCall	DL	6-3	368	Fr-HS	Detroit, Mich. (Oak Park)
55	quair moodii		5 5	550		Deticit, when tour tark)





47	Harold Lacy, LB, So-TR, Memphis, Tenn.
15*	Kolbe Langhi, QB, Fr-HS, Hopkinsville, Ky.
49	Shawn Lawson, DE, Fr-HS, Jonesboro, Ga.
78	Nick Lewis, OT, Fr-HS, Jacksonville, Fla.
59	Kordell Looney, DT, So-1L, Springfield, Ohio
93*	Jerquavion Mahone, DL, Fr-HS, Jordan City, Ga.
32*	Tyler Markray, RB, Fr-HS, West Bloomfield, Mich.
50	Marquan McCall DL, 6-3, Detroit, Mich.
86*	Grant McKinniss, P, Jr-1L, Findlay, Ohio
99	Adrian Middleton, DT, Sr-3L, Bowling Green, Ky.
38	William Nalty, LB, So-Sq, Metairie, La.
73	Matthew Napier, OT, Fr-HS, Nicholasville, Ky.
26*	Michael Nesbitt, DB, Fr-RS, Fort Lauderdale, Fla.
22	Chris Oats, LB, Fr-HS, Cincinnati, Ohio
85	Bryce Oliver, WR, Fr-HS, Fort Lauderdale, Fla.
4	Joshua Paschal, DL, So-1L, Olney, Md.
36*	Ashtan Pierre, LB, Fr-HS, Pompano Beach, Fla.
12*	Chance Poore, K, Fr-HS, Anderson, S.C.
72	E.J. Price, OL, So-TR, Lawrenceville, Ga.
11	Tavin Richardson, WR, Jr-2L Greer, S.C.
83	Justin Rigg, TE, Jr-2L, Springboro, Ohio
9	Davonte Robinson, S, So-1L, Lexington, Ky.
24	Christopher Rodriguez Jr., RB, Fr-HS,McDonough, Ga.
10	Asim "A.J." Rose, RB, So-1L, Cleveland, Ohio
96	Matt Ruffolo, K, So-Sq, Centerville, Ohio
46	Drew Schlegel, TE/FB, Jr-Sq, Parker, Colo.
45	Jaylen Scott, DB, So-TR, Clarksville, Tenn.
25*	Brett Slusher, WR, Jr-Sq, Fort Mitchell, Ky.
30*	Donald Smith, RB, So-Sq, Harrodsburg, Ky.
20*	Kavosiey Smoke, RB, Fr-HS, Wetumpka, Ala.
26*	Benny Snell Jr., RB, Jr-2L, Westerville, Ohio
43	DeAndre Square, LB, Fr-HS, Detroit, Mich.
65	"Bunchy" Stallings, OG, Sr-2L, McComb, Miss.
71	Logan Stenberg, OG, Jr-2L, Madison, Ala.
91	Calvin Taylor Jr., DE, Jr-1L, Augusta, Ga
18	Clevan Thomas Jr., WR, So-1L, Miami, Fla.
63	Sam Turner, OT, Fr-HS, Hazard, Ky.
88	Keaton Upshaw, TE, Fr-HS, Lima, Ohio
14	Ahmad Wagner, WR, Jr-TR, Huber Heights, Ohio
66	Naasir Watkins, OL, Fr-RS, Laurel, Md.
31*	Jamar Watson, OLB, So-1L, Forestville, Md.
25*	Darius West, S, Sr-3L, Lima, Ohio
21	Chris Westry, CB, Sr-3L, Orange Park, Fla.
97	Chris Whittaker, OLB, Fr-RS, Hollywood, Fla.
30*	Domonique Williams, CB, Jr-JC, Knoxville, Tenn.
3*	Terry Wilson, QB, So-JC, Oklahoma City, Okla.
60	Quintin Wilson, C, Fr-HS, Cincinnati, Ohio
77	Mason Wolfe, OT, Jr-1L, Henderson, Ky.
17	Walker Wood, QB, Fr-RS, Lexington, Ky.
15*	Jordan Wright, OLB, Fr-RS, Fort Lauderdale, Fla.
42	Tristan Yeomans, LS, Sr-2L, Waycross, Ga

Landon Young, OT, Jr-2L, Lexington, Ky.

52	Drake Jackson	С	6-2	303	So-1L
53	Blake Best	LS	6-1	220	Jr-2L
55	Davoan Hawkins	DL	6-2	271	Fr-HS
56	Kash Daniel	LB	6-1	242	Jr-2L
58	Alex King	OLB	6-3	236	Fr-RS
59	Kordell Looney	DT	6-3	297	So-1L
60	Quintin Wilson	C	6-1	311	Fr-HS
61	Austin Dotson	OT	6-6	322	Fr-RS
62	Tyler Couch	OL	6-1	243	Fr-HS
63	Sam Turner	OL	6-10	310	Fr-HS
64	George Asafo-Adjei	OT	6-5	315	Sr-3L
65	"Bunchy" Stallings	OG	6-3	305	Sr-2L
66	Naasir Watkins	OL	6-5	318	Fr-RS
67	Landon Young	OT	6-7	305	Jr-2L
68	Kenneth Horsey	OL	6-3	332	Fr-HS
69	Collin Hartmann	DL	6-4	265	Fr-HS
70	Darian Kinnard	OL	6-5	357	Fr-HS
71	Logan Stenberg	OG	6-6	320	Jr-2L
72	E.J. Price	OL	6-6	305	So-TR
73	Matthew Napier	OL	6-6	329	Fr-HS
76	Sebastien Dolcine	OT	6-4	318	Fr-RS
77	Mason Wolfe	OT	6-6	315	Jr-1L
78	Nick Lewis	OT	6-9	350	Fr-HS
79	Luke Fortner	OT	6-6	293	So-1L
80	Brenden Bates	TE	6-4	240	Fr-HS
81	Isaiah Epps	WR	6-2	181	So-1L
82	Josh Ali	WR	6-0	181	So-1L
83	Justin Rigg	TE	6-6	257	Jr-2L
84	B.J. Alexander	WR	6-3	178	Fr-HS
85	Bryce Oliver	WR	6-1	209	Fr-HS
86*	Brandon Frazier	DE	6-2	243	Fr-RS
86*	Grant McKinniss	Р	6-1	200	Jr-1L
87	C.J. Conrad	TE	6-5	252	Sr-3L
88	Keaton Upshaw	TE	6-5	234	Fr-HS
89	Allen Dailey Jr.	WR	6-2	202	Fr-HS
90	T.J. Carter	DE	6-4	265	Jr-2L
91	Calvin Taylor Jr.	DE	6-9	300	Jr-1L
92	Phil Hoskins	DL	6-5	306	Jr-1L
93*	Max Duffy	Р	6-1	194	So-TR
93*	Jerquavion Mahone	DL	6-3	308	Fr-HS
94*	Colin Goodfellow	Р	6-2	218	So-Sq
94*	Abule Abadi-Fitzgerald	DT	6-6	281	Fr-RS
95*	Quinton Bohanna	NG	6-4	340	So-1L
95*	Miles Butler	K	5-9	165	Sr-1L
96	Matt Ruffolo	K	5-11	215	So-Sq
97	Chris Whittaker	OLB	6-3	227	Fr-RS
98	Tymere Dubose	DT	6-5	315	Sr-3L
99	Adrian Middleton	DT	6-3	298	Sr-3L

Versailles, Ky. (Woodford County)
Duluth, Ga. (Peachtree Ridge)
Lauderhill, Fla. (Chaminade-Madonna)
Paintsville, Ky. (Paintsville)
Mason, Ohio (William Mason)
Springfield, Ohio (Springfield)
Cincinnati, Ohio (Turpin)
Belfry, Ky. (Belfry)
Paintsville, Ky. (Paintsville)
Hazard, Ky. (Perry County Central)
West Chester, Ohio (Lakota West)
McComb, Miss. (Spain Park)
Laurel, Md. (Our Lady of Good Counsel)
Lexington, Ky. (Lafayette)
Sanford, Fla. (Sanford Seminole)
Somerset, Ky. (Somerset)
Knoxville, Tenn. (St. Ignatius - Ohio)
Madison, Ala. (James Clemens)
Lawrenceville, Ga. (USC/Archer)
Niele de seille 16 (Fact Leaseniee)
Nicholasville, Ky. (East Jessamine)
Hollywood, Fla. (Miramar)
Henderson, Ky. (Henderson County)
Jacksonville, Fla. (The Bolles School)
Sylvania, Ohio (Sylvania Northview)
Cincinnati, Ohio (Archbishop Moeller)
Jenks, Okla. (Jenks)
Hollywood, Fla. (Chaminade-Madonna)
Springboro, Ohio (Springboro)
Miami Gardens, Fla. (Chaminade-Madonna)
Fort Lauderdale, Fla. (Dillard)
New Orleans, La. (Jackson State/John Ehret)
Findlay, Ohio (Findlay)
LaGrange, Ohio (Keystone)
Lima, Ohio (Lima Senior)
Pinson, Ala. (Pinson Valley)
Mableton, Ga. (Whitefield Academy)
Augusta, Ga. (Augusta Christian)
Toledo, Ohio (Highland CC/Whitmer)
Perth, Australia (Curtin Univ./Kent Street)
Jordan City, Ga. (Manchester)
Cleveland, Ohio (St. Ignatius)
Lakeland, Fla. (Victory Christian Academy)
Cordova, Tenn. (Cordova)
Paducah, Ky. (Tilghman)
Centerville, Ohio (Archbishop Alter)
Hollywood, Fla. (Chaminade-Madonna)
Youngstown, Ohio (Youngstown Christian)
Bowling Green, Ky. (South Warren)

PRONOUNCIATION GUIDE

Abule (ah-BOO-lay) Abadi (ah-BODY) Fitzgerald George Asafo (ah-SAH-fo)-Adjei (ad-JAY)

Tyrell Ajian (a-jun)

Derrick Baity (same as "batey")

David Bouvier (Boo-VEE-ay)

Lynn Bowden (BO-den – long "o sound)

Bryan, Brayden and Zac Berezowitz: Berezowitz

(BREZ-o-wits)

Yusuf (YOU-suf) Corker John Daido (DAY-doe) Kengera (ken-JAIR-uh) Daniel

Jamin (JAY-min) Davis

Tymere Dobose (du-BOSE)

Sebastien Dolcine (dole-SEEN)

Davoan (day-VEE-on) Hawkins

Patrick Henschen (HEN-chen)

Zy'Aire (ZY-air) Hughes

Sihiem (sah-HEEM) King

Jerquavion (jer-QUAY-vee-on) Mahone

Tavin (TAY-vin) Richardson

Drew Schlegel (SHLAY-gul)

Kavosiey (kah-VAH-see-ay) Smoke

Clevan (clee-VAN – like the van you drive) Thomas

Naasir (nah-SEER) Watkins Tristan Yeomans (YO-mans)



UK Media Relations Susan Lax

WEEKLY MEDIA SCHEDULE - WEEK 13 - LOUISVILLE GAME

859.608.5019 slax0@uky.edu

Monday - 19	Tuesday - 20	Wednesday - 21	Thursday - 22	Friday - 23	Saturday - 24	Sunday - 25
Stoops news conference - Noon ET Mark Stoops Call-In Show: 6-7 p.m. ET UK Sports Network	Interview request deadline 5:15 p.m., OC Eddie Gran, DC Matt House, select players	No availability		No availability	UK at Louisville 7 p.m. Cardinal Stadium ESPN2	No availability

QUICK FACTS

Location: Lexington, Ky. Founded: 1865 Enrollment: 30,000 Nickname: Wildcats

Colors: Blue (PMS 286) and White Conference: Southeastern (Eastern Division)

Stadium: Kroger Field (61,000) President: Dr. Eli Capilouto Athletics Director: Mitch Barnhart Faculty Representative: Joseph L. Fink III

COACHING STAFF

Assistant Coaches:

Steve Clinkscale, defensive backs

Eddie Gran, assistant head coach offense/

running backs

Darin Hinshaw, co-offensive coordinator,

Dean Hood, special teams coordinator, defensive backs

Matt House, defensive coordinator/inside

linebackers Derrick LeBlanc, defensive line

Vince Marrow, tight ends, recruiting coord.

John Schlarman, offensive line Michael Smith, wide receivers Brad White, outside linebackers

Graduate Assistant Coaches:

Michael Colosimo, offense

Evan McKissack, offense

Courtney Love, defense

Maxwell Smith, defense

Quality Control:

Josh Estes-Waugh, quality control Tommy Mangino, quality control Louie Matsakis, quality control Josh Pruitt, quality control Dillon Sanders, quality control

FOOTBALL ATHLETICS COMMUNICATIONS AND PUBLIC RELATIONS STAFF DIRECTORY

Assistant AD/Athletics Communications and PR/ Stoops Contact

Tony Neely - 859-576-9943 (cell) tneely@uky.edu

Associate Athletics Communications and PR **Director/Football Contact**

Susan Lax - 859-608-5019 (cell) slax0@uky.edu

Assistant Athletics Communications and PR **Director/Secondary Football Contact** Matt May - 859-806-7463 (cell) matt.may@uky.edu

Associate Athletics Communications and PR Director/Credentials and Press Box Coordinator Evan Crane - 859-257-8431 wesley.crane@uky.edu

Office Coordinator

Stephanie Guy - 859-257-3838 stephanie.guy@uky.edu

MEDIA INFORMATION

CREDENTIAL REQUESTS

Credentials for away games should be requested through the home team media relations

UK WEBSITE -- UKATHLETICS.COM

Visit the official University of Kentucky Athletics web site at UKathletics.com. The official Southeastern Conference web site is secsports.com.

UK MEDIA CONFERENCE

Every Monday - excluding bye weeks - head coach Mark Stoops will host a news conference/ luncheon in the Kroger Field Media Room inside Gate 1. Lunch will be served at 11:15 a.m. in the recruiting room by Gate 14 with Coach Stoops talking at Noon in the media room.

UK NEWS CONFERENCE VIDEO

The Mark Stoops news conferences held on Mondays during the season will be available to the media for video download through XOS Video. E-mail Susan Lax for access information.

SEC HEAD COACHES' TELECONFERENCE

The SEC head coaches' teleconference is on Wednesdays from 11 a.m. to 1 p.m. ET. Coach Mark Stoops' time slot is 12:40 p.m. The call-in number is 877-381-5694. A passcode will be issued each week by the SEC office.

INTERVIEWS AT PRACTICE

Interviews will be conducted at the Joe Craft Football Training Center or by telephone at the conclusion of each practice on Tuesdays and Wednesdays.

COLLEGEPRESSBOX.COM

Collegepressbox.com is the official media website for Division I football. Access and download weekly game notes, quotes, statistics, media guides, headshots, logos and more for each conference and its member schools. Login information will be distributed to accredited media or you can apply for a password at collegepressbox.com/password.

FOLLOW KENTUCKY FOOTBALL ON SOCIAL MEDIA



@UKFootball @UKCoachStoops @CoachMHouse @CoachDeanHood @CoachMichaelSmi @CoachWhiteFB

@DLTough @CoachHinshaw @vincemarrow @CoachSchlarman @CoachGran @coachclink



Kentucky Football

Kentucky Wildcats



@UKFootball



UKStoopsTroops







SEC STANDINGS					
EASTERN DIVISION					
Team	SEC	Pct.	All	Pct.	
Georgia	7-1	.875	10-1	.909	
KENTUCKY	5-3	.625	8-3	.727	
Florida	5-3	.625	8-3	.727	
South Carolina	4-4	.500	6-4	.600	
Missouri	3-4	.429	7-4	.636	
Tennessee	2-5	.286	5-6	.455	
Vanderbilt	2-5	.286	5-6	.455	
WESTERN DIVI	SION				
Team	SEC	Pct.	All	Pct.	
Alabama	7-0	1.000	11-0	1.000	
LSU	5-2	.714	9-2	.818	
Texas A&M	4-3	.571	7-4	.636	
Auburn	3-4	.429	7-4	.636	
Miss. State	3-4	.429	7-4	.636	
Ole Miss	1-6	.143	5-6	.455	
Arkansas	0-7	.000	2-9	.182	

WEEK 13 IN SEC

NOVEMBER 22-24

KENTUCKY AT LOUISVILLE 7 P.M.; ESPN2

Mississippi State at Ole Miss (11/22) 7:30 p.m.; ESPN

Arkansas at Missouri (11/23) 2:30 p.m.; CBS

Georgia Tech at Georgia Noon; SEC Network

Florida at Florida State Noon; ABC

Auburn at Alabama 3:30 p.m.; CBS

Tennessee at Vanderbilt 4 p.m.; SEC Network

South Carolina at Clemson 7 p.m.; ESPN

LSU at Texas A&M 7:30 p.m.; SEC Network

All times ET

- Senior safety Mike Edwards picked off his 10th career pass in the Middle Tennessee game. He ranks eighth nationally in career interceptions. His two career pick-sixes rank third among all active players.
- Junior RB Benny Snell Jr. ranks eighth among active FBS players in career rushing yards with 3,629. He currently ranks second all-time at UK. To become UK's all-time leading rusher, Snell needs 207 yards to break Sonny Collins' mark of 3,835 (1972-75).
- Snell now has 1,205 yards this season, becoming the first player in school history with three 1,000-yard seasons.
- He is also the second player in SEC history to have 1,000 rushing yards and 12 rushing TDs in each of his first three seasons, joining Georgia's Herschel Walker (1980-82).
- Snell Jr. is second in the SEC and ranks 14th nationally in rushing yards per game (109.5). He is eighth in the nation in total rushing yards (1,205).
- Snell is a semifinalist for the Doak Walker Award given to the nation's top running back and to for the Maxwell Award for top collegiate player.
- Senior tight end C.J. Conrad is a finalist for the 2018 Pop Warner College Football Award.
- Mark Stoops has 34 wins at Kentucky for sixth place in school history. He is currently on the watch list for the 2018 Paul "Bear" Bryant Coach of the Year Award.
- The Wildcats have either matched or exceeded the previous season's win total in all six seasons of the Mark Stoops era. UK is the only school in the nation that has tied or improved its win total every year since 2013.
- Defensive coordinator/inside linebackers coach Matt House is a nominee for the Broyles Award for the national assistant coach of the year.
- Offensive line coach John Schlarman is a candidate for the Orange Bowl-FWAA Courage Award. Schlarman was diagnosed with cancer this summer and has not missed a practice or game while going through chemotherapy.
- The Wildcats got a great emotional boost when sophomore linebacker Josh Paschal returned to action in the Middle Tennessee game. Diagnosed with malignant melanoma on his right foot in July, Paschal recovered from three surgeries and continues to receive monthly immunotherapy treatments.
- Four Wildcats are midseason All-Americans by various media outlets: LB Josh Allen, RB Benny Snell Jr., OG Bunchy Stallings and S Darius West.
- Since 2016, UK has a 10-5 record in close games -- i.e., games decided by one possession (eight points or less). That's been a key factor in spurring the Wildcats to three-straight seasons of bowl
- The Cats have appeared in back-to-back bowl games for the first time since 2009 and 2010.

SENIOR SALUTE

• Sixteen players will be playing their final regular season game on Saturday:

ı			, 6	· · · · · · · · · · · · · · · ·
	41	Josh Allen	OLB, 6-5, 260	Montclair, N.J.
	64	George Asafo-Adjei	OT, 6-5, 315	West Chester, Ohio
	8	Derrick Baity Jr.	CB, 6-3, 188	Tampa, Fla.
	2	Dorian Baker	WR, 6-3, 205	Cleveland Heights, Ohio
	33	David Bouvier	WR, 5-9, 168	Lexington, Ky.
	95	Miles Butler	K, 5-9, 165	Paducah, Ky.
	87	C.J. Conrad	TE, 6-5, 252	LaGrange, Ohio
	98	Tymere Dubose	DT, 6-5, 315	Youngstown, Ohio
	7	Mike Edwards	S, 6-0, 201	Cincinnati, Ohio
	6	Lonnie Johnson Jr.	CB, 6-3, 206	Gary, Ind.
	34	Jordan Jones	LB, 6-2, 218	Youngstown, Ohio
	99	Adrian Middleton	DT, 6-3, 298	Bowling Green, Ky.
	65	"Bunchy" Stallings	OG, 6-3, 305	McComb, Miss.
	25	Darius West	S, 6-0, 210	Lima, Ohio
	21	Chris Westry	CB, 6-4, 197	Orange Park, Fla.
	42	Tristan Yeomans	LS, 6-2, 208	Waycross, Ga.

SCOUTING LOUISVILLE

- Louisville is 2-9 on the season overall and completed ACC play at 0-8.
- · Lorenzo Ward is serving as the Cardinals' interim head coach for the final two games of the
- Offensively, the Cardinals have used a committee approach with seven players have at least 22 rushing attempts and one touchdown on the ground.
- Quarterback Jawon Pass has thrown for 1,960 yards and eight touchdowns. Malik Cunningham also has seen time at quarterback and is a dangerous runner as well.



KENTU	JCKY IN	THE POL	LS
DATE	<u>AP</u>	COACHES	<u>BCS</u>
Preseason	RV	RV	
Week 2	-	RV	
Week 3	RV	RV	
Week 4	RV	RV	
Week 5	17	17	
Week 6	13	15	
Week 7	18	20	
Week 8	14	17	
Week 9	12	14	
Week 10	11	12	9
Week 11	12	12	11
Week 12	20	21	18
Week 13	17	18	
Week 14			
Week 15			

2018 OPPONENTS IN THE POLLS

WEEK 13 (NOV. 19)		
OPPONENT	AP	COACHES
Central Michigan	-	-
Florida	13	13
Murray State	-	-
Mississippi State	22	20
South Carolina	-	RV
Texas A&M	RV	RV
Vanderbilt	-	-
Missouri	RV	RV
Georgia	5	5
Tennessee	-	-
Middle Tennessee	-	-
Louisville	-	-

COMPARISON STATS				
KENTUCKY		LOUISVILLE		
8-3	Record	2-9		
5-3	Conference Record	0-8		
23.9	Scoring/game	20.6		
344.8	Total Offense/game	356.9		
188.7	Rushing/game	133.8		
	Passing/game			
	Kickoff Returns (avg.)			
10.8	Punt Returns (avg.)	15.2		
	Punting (avg)			
	Time of Possession			
41.0	Third-Down Conv. (pct)	36.8		
50.0	Fourth-Down Conv. (pct)	40.0		
	Points Allowed/game			
	Total Defense/game			
	Rushing Defense/game			
	Passing Defense/game			

- · Six different Cardinals have caught 20 or more passes, with three having broken the 400-yard barrier for receiving yards.
- The big playmakers on defense have been defensive ends Tabarius Peterson (6.0 TFL, 2.0 sacks) and Amonte Caban (5.0 TFL, 2.0 sacks). Safety Dee Smith leads the unit in tackles with 65 stops.
- Kicker Blanton Creque has made 88 percent of his field goal attempts this season.

SERIES VS. LOUISVILLE

- The state rivals play for the Governor's Cup trophy.
- The all-time series is tied at 15. Kentucky leads 7-5 in games played in Louisville.
- In Kentucky's last trip to Louisville (2016) the Cats' stormed into Papa John's Cardinal Stadium and secured a thrilling 41-38 last-second victory over the No. 11 Cardinals, ending a five-game losing streak to Louisville in the process.
- At the time, the win was the Cats' first road win over a ranked team since 2002, which also came against Louisville.
- UK kicker Austin MacGinnis nailed the game-winning 47-yard field goal with 12 seconds left.
- Last season, Louisville left Lexington with a 44-17 victory.
- UK running back Benny Snell Jr. rushed for a career-high 211 yards on 29 carries in that game, including two touchdowns.
- In two games vs. the Cardinals he has 262 yards and three touchdowns on 40 carries.
- The modern version of the Governor's Cup rivalry began in 1994 after a 70-year hiatus and has been played each of the past 24 seasons.

THE GOVERNOR'S CUP

- The Governor's Cup was created in 1994 as the trophy for the winner of the Kentucky-Louisville game. Donated by The Kroger Company at a cost of \$23,000, the Governor's Cup stands 33 inches tall and weighs 110 pounds. The trophy's base and upright columns are hand-milled black marble. The glass components are optic-grade crystal. All metal parts are 23-karat, gold-plated brass. The cup itself is made of pewter with a 23-karat gold-plated finish.
- The cup was designed by Kendall Costner and sculpted by James Corcoran of Bruce Fox, Inc. The Kroger Company also is involved in supporting academic pursuits at the schools. Kroger is donating \$10,000 to each school for each year the game is played. Including this year, Kroger's donations now total \$500,000 -- \$250,000 to each school.

KENTUCKY-LOUISVILLE CONNECTIONS

- Kentucky has just one player from the city of Louisville on its current roster: WR Will Crum.
- · Louisville has three players from the city of Lexington on its roster: QB Clay Bolin, S Jack Fagot and WR Jordan Thomas.
- Louisville co-offensive coordinator/offensive line coach Mike Summers is a Lexington native and played at nearby Georgetown (Ky.) College.
- Summers had two coaching stints at UK: 2010-12 (Run Game Coordinator/Offensive Line); 1980-81 (Graduate Assistant - Offensive Line).







CENTUCKY BY THE NUMBERS

KENTUCKY	BY	TH	E	Νl	JM	BERS
				20	18	Stoops
Record						
SEC						
East						
Non-Conference				3	3-0	17-8
Home						
Neutral site						
Night						
Day						
CBS						
ESPN						
ESPNU ESPN2						
ESPNews						
SEC Network						
Fox Sports South CBS Sports Network						
CBS Sports Network					, 0	1 0
UK scores on 1st posse						
Opp scores on 1st pos UK scores first						
Opponent scores first						
UK leads after 1st qua	rter			5	i-1	20-6
Opponent leads after Teams are tied after 1						
UK leads at halftime .						
Opponent leads at hal						
Teams are tied at half UK leads after 3rd qua						
Opponent leads after						
Teams are tied after 3	rdQ			1	1	5-3
Game goes to overtim	e			0)-1	1-2
Scoring less than 20 pt	ts			2	-3	4-23
Scoring 20+ points				6	i-0	25-16
Scoring 30+ points						
Allowing less than 20 Allowing 20+ points						
Allowing 30+ points						
LIV has mare total var	de			-	, 1	25.4
UK has more total yar Opp. has more total yar						
UK has more rushing y	/ards			8	3-0	28-6
Opp. has more rushing UK has more passing y						
Opp. has more passing of	varus g vards			6	:-1 5-2	17-12
Rushing for < 100 yds				1	3	4-15
Rushing for over 100 y Rushing for 200+ yard	rards			7	'-0	27-23
Passing for 200+ yard	S S			2	:-0 !-0	15-11
Passing for 300+ yards						
UK has 100-yard rushe					. 0	22.10
Opp. has 100-yard rus						
No turnovers One or two turnovers						
3 or more turnovers .						
No takeaways				2	·-0	8-8
3 or more takeaways. UK has more penalties						
Opp. has more penaltic	es			5	2 5-1	11-14
Teams have equal per	alties .			2	O-	5-3
UK has more TOP						22.12
Opp. has more TOP						
UK defense scores						
Opponent defense sco UK returns KO/Punt fo						
Opp. returns KO/Punt						
Playing on natural gra- Playing on artificial su						
In blue uniforms						
In white uniforms				1	1	2-6
In white unis/blue par In blue unis/white par						
In black uniforms						
In blue uniforms/grey	pants.			0)-0	1-3
In grey uniforms In grey uniforms/blue						
iii grey uiiiioiiiis/biue	pants.			0	,-1	3-4

MILESTONES TO WATCH

- Junior RB Benny Snell Jr. has 3,629 career rushing yards and is second all-time on Kentucky's career rushing list. He needs 206 yards to tie Sonny Collins (3,835 from 1972-75) for first.
- Snell has 17 career 100-yard rushing games, which is second on UK's career chart. He needs one more to tie Sonny Collins (1972-75).
- Snell ranks third on UK's career scoring list with 266 points. He needs 40 points to move past Lones Seiber (305) for second place.
- Senior WR <u>Dorian Baker</u> has 99 career receptions and needs just one more to become the 16th player to reach 100 for his UK career. He needs 27 to crack UK's career top 10 list.
- Baker has 1,127 career receiving yards, ranking 25th in school history. He needs 73 yards to tie Steve Johnson (1,200 from 2006-07) for 24th.
- Senior TE C.J. Conrad counts 12 touchdowns among his 77 career receptions, giving him a scoring grab once in every 6.4 catches. He needs 65 yards to be the 28th player to reach 1,000.
- Senior S Mike Edwards has 10 career interceptions. He's now tied for fourth with Larry Carter (1977-79), Buzz Burnam (1970-72) and Marcus McClinton (2004-08). One more pickoff would tie him for second in school history. He also ranks eighth among active players in career INT.
- Edwards has 311 career tackles. He is the 19th member of that exclusive club.
- Senior LB Josh Allen has 27.5 career sacks, UK's all-time career record. He passed Oliver Barnett with a pair of sacks vs. Middle Tennessee.
- Allen has 13 sacks this season, surpassing the UK single-season record of 12 set by Dennis Johnson in 2001.
- Senior CB Derrick Baity Jr. has 24 career pass breakups and needs two more to match Leonard Burress (2000-03), Eric Kelly (1997-2000) and Van Hiles (1993-96) for third on UK's career list.

A KENTUCKY WIN WOULD...

- Improve Kentucky to 9-3, the best regular season mark since 1977 (10-1).
- Be just the second time the Cats have won nine regular-season games in the past 68 years, also 1977 (10-1).
- Give the current senior class (2015-18) the most wins (28) in their career since the class from (2007-10) won 28. The class from 2006-2009 won 30 total games.

CATS RANKED IN NATIONAL POLLS, CFB PLAYOFF POLL

- Kentucky entered the national polls on Sept. 23 after defeating Mississippi State. It is the first time the Cats have been ranked since the 2007 season.
- The Cats now are No. 17 in the Associated Press poll and No. 18 in the coaches' poll.
- UK has been ranked nine consecutive weeks for the first time since the 1977 team appeared in the polls for 10 consecutive weeks from Oct. 3 through the final AP poll of the season on Jan. 3,
- The Cats were ranked ninth in the first College Football Playoff poll released on Oct. 30 and should remain in the top 20 this week.

ALLEN A FINALIST, SEMIFINALIST FOR FIVE NATIONAL AWARDS

- Senior linebacker Josh Allen has been named a finalist for the Butkus Award (nation's best linebacker), the Chuck Bednarik Award (defensive player of the year) and the Bronko Nagurski Trophy (defensive player of the year). He's also a semifinalist for the Walter Camp Player of the Year and the Lott IMPACT Trophy (defensive player of the year).
- Allen has been a terror on defense the entire season as he leads the SEC and ranks third nationally in sacks (13.0) and leads the SEC and ranks 11th nationally in tackles for loss (17.5). He also ranks second nationally in forced fumbles (five).
- Broke Kentucky single-season and career records for sacks
- First-Team Mid-Season All-America by The Associated Press, ESPN.com, Pro Football Focus and The Athletic
- Four times SEC Defensive Player of the Week this season, including two wins he clinched with a sack, fumble, and UK recovery on the final possession
- Leads UK with 80 total tackles and has five QB hurries, four pass breakups and two fumble recoveries this season
- · Helped lead UK to its best regular-season record in 34 years and first winning SEC record in 41 years

PASCHAL OVERCOMES CANCER, RETURNS TO THE FIELD

- In an extremely emotional moment for everyone associated with Kentucky football, sophomore linebacker Josh Paschal returned to action against Middle Tennessee.
- In July, Paschal was diagnosed with malignant melanoma on the bottom of his right foot. He

TRACKING KENTUCKY'S OPPONENTS					
Opponent	UK vs. Opp	Opp. Record	Last Week	Next Game	
Central Michigan	Sept. 1	1-10	DNP	vs. Toledo - Nov. 23	
at Florida	Sept. 8	8-3	W, 63-10, vs. Idaho	at Florida State - Nov. 24	
Murray State	Sept. 15	5-6	L, 23-48, vs. Austin Peay	End Regular Season	
Mississippi State	Sept. 22	7-4	W, 52-6, vs. Arkansas	at Ole Miss - Nov. 22	
South Carolina	Sept. 29	6-4	W, 49-9, vs. Chattanooga	at Clemson - Nov. 24	
at Texas A&M	Oct. 6	7-4	W, 41-20, vs. UAB	vs. LSU - Nov. 24	
Vanderbilt	Oct. 20	5-6	W, 36-29 (OT), vs. Ole Miss	vs. Tennessee - Nov. 24	
at Missouri	Oct. 27	7-4	W, 50-17, at Tennessee	vs. Arkansas - Nov. 23	
Georgia	Nov. 3	10-1	W, 66-27, vs. UMass	vs. Georgia Tech - Nov. 24	
at Tennessee	Nov. 10	5-6	L, 17-50, vs. Missouri	at Vanderbilt - Nov. 24	
Middle Tennessee	Nov. 17	7-4	L, 23-34, at Kentucky	vs. UAB - Nov. 24	
at Louisville	Nov. 24	2-9	L, 10-52, vs. NC State	vs. Kentucky - Nov. 24	

underwent three surgeries, followed by ongoing monthly immunotherapy treatments.

- Paschal recovered sufficiently to play against Middle Tennessee. He started the game and saw occasional action throughout.
- In the second quarter, he made a tackle on a third down play that forced a punt. When his name was called as the tackler, the Kroger Field crowd gave him a roar of approval and rousing ovation.

STOOPS NAMED SEMIFINALIST FOR GEORGE MUNGER COACH OF THE YEAR AND ON WATCH LIST FOR PAUL "BEAR" BRYANT COACH OF THE YEAR

- Mark Stoops has led Kentucky to a 8-3 record this season and the team's first national rankings (currently No. 17 AP, No. 18 Coaches) since the 2007 season.
- Kentucky finished tied for second in the SEC Eastern Division. Along with the second-place finish in 2016 under Stoops, it is UK's two highest finishes since the league split into divisions in 1992.
- The Paul "Bear" Bryan Coach of the Year winner will be announced live on Jan. 9, 2019 during the awards dinner and ceremony at the Post Oak Hotel in Houston.
- Semifinalist voting for the Maxwell Football Club Collegiate Coach of the Year award will begin on Monday Nov. 26th and close on Monday, Dec. 10th. The finalist round will include the top three coaches as selected in the semifinalist round. Finalist voting will open Dec. 11th and run until Dec. 27th. The winner will be announced Dec. 28th.
- The formal presentation of the George Munger Collegiate Coach of the Year Award will take place at the Maxwell Football Club's National Awards Gala on Friday, March 8, 2019 at the Tropicana Resort in Atlantic City, New Jersey.

IN OUR LAST GAME...

- On Senior Day, Kentucky got off to a fast start on its way to a 34-23 victory over a seven-win Middle Tennessee squad.
- The win gave UK eight regular-season wins for the first time since 1984.
- Senior safety Mike Edwards returned an interception 66 yards for a touchdown on the Blue Raiders' first possession of the game and followed that up by forcing a fumble moments later.
- Senior linebacker Josh Allen registered a pair of fourth quarter sacks to secure the win and set both the UK career and single-season sack records.
- Sophomore rush end Josh Paschal made his first appearance of the season, starting opposite Allen after a battle with cancer that sidelined him since late summer.
- Junior Benny Snell Jr. rushed for 116 yards and two scores, his fifth 100-yard rushing game of the season.
- Senior tight end C.J. Conrad caught four passes for 51 yards and a touchdown.

CATS CAN COME FROM BEHIND, WIN AT THE WIRE

- Based in the Horse Capital of the World, everyone here knows a great horse is one that can come from behind or win at the wire. The Kentucky football team has had those characteristics under Coach Mark Stoops.
- Since the beginning of the 2016 season, UK has shown it can win at the wire with a 10-5 record (66.7 percent) in games decided by one possession -- i.e., eight points -- or less. UK was 4-1 in such games in 2016, 4-3 last year and 2-1 this season.
- The Wildcats also have been able to come from behind. Since Mark Stoops took over as head coach in 2013, UK has come from behind and won nine times when trailing by 10 or more points at some point of the game, including wins this season over Central Michigan (behind by 10) and

100-YARD RUSHERS						
Player	2018	Career	'18 Opponent			
Benny Snell Jr.	5	17	C. Michigan			
			Florida			
			Mississippi St.			
			Vanderbilt			
			MTSU			
A.J. Rose	1	1	C. Michigan			
Torry Wilson	1	1	Florida			

100-YARD RECEIVERS			
er '18 Opponent			
Missouri			

INTERCEPTIONS				
Player	2018	Career		
Darius West	3	4		
Mike Edwards	2	10		
Derrick Baity Jr.	1	6		
Tyrell Ajian	1	1		
Jamin Davis	1	1		
Chris Westry 3				
Josh Allen		2		
Jordan Griffin		1		

TRACKING	SACK	LEADERS
Player	2018	Career
Josh Allen	13.0	27.5
Boogie Watson	5.0	7.0
Phil Hoskins	3.0	3.0
Adrian Middleton	2.0	3.0
Jordan Jones	2.0	8.0
Calvin Taylor Jr.	2.0	3.0
Chris Oats	1.5	1.5
Quinton Bohana	1.5	1.5
Marquan McCall	1.0	1.0
Chris Westry	1.0	2.5
Derrick Baity Jr.	0.5	0.5
Tymere Dubose	0.5	0.5
Davonte Robinson	0.5	0.5
T.J. Carter		3.0
Mike Edwards		1.5
Lonnie Johnson Jr.		1.0

DOUBLE-FIGURE TACKLERS					
Player	2018	Career			
Josh Allen	3	3			
Kash Daniel	3	3			
Mike Edwards	2	11			
Jordan Jones	1	6			
Darius West	1	3			





2018 STAT LEADERS

_	PASSING
UK	COMP-ATT-INT-YDS-TD
Terry Wilson	154-230-7-1507-8
	RUSHING
UK	ATT-YDS-TD
Benny Snell Jr.	245-1205-12
Terry Wilson	115-439-3
A.J. Rose	57-321-4
	RECEIVING
UK	REC-YDS-TD
Lynn Bowden Jr.	56-575-3
C.J. Conrad	27-238-3

TACKLES

80-17.5 TFL-13.0 Sacks-5 FF- 2 FR

75-9 TFL, 6 PBU, 2 INT, FF, FR

TACKLES

68-3.5 TFL

74-3 INT, FR, TD

UK

Josh Allen

Mike Edwards

Darius West

Kash Daniel

STAT SUPERLATIVES

Most Games Played (min. 30): Josh Allen (49), Derrick Baity Jr. (49), Mike Edwards (49), Chris Westry (49), George Asafo-Adjei (47), C.J. Conrad (47), Dorian Baker (42), Jordan Jones (41), Adrian Middleton (41), Blake Best (40), Sihiem King (40), Kash Daniel (37), Tavin Richardson (37), Benny Snell Jr. (37), Logan Stenberg (36), Tristan Yeomans (36), T.J. Carter (35), Darius West (34), Tymere Dubose (31), Jordan Griffin

Most Games Started (min. 20): Mike Edwards (42), C.J. Conrad (40), Derrick Baity Jr. (40), Adrian Middleton (36), Chris Westry (34), Dorian Baker (33), Josh Allen (32), Jordan Jones (32), Benny Snell Jr. (25), Logan Stenberg (24), Tavin Richardson (23), Bunchy Stallings (23), Darius West (23)

Consecutive Games Started (min. 12): Mike Edwards (42), Adrian Middleton (36), Josh Allen (25),, Benny Snell Jr. (24), Logan Stenberg (24), Bunchy Stallings (22), Drake Jackson (18), Jordan Jones (18), George Asafo-Adjei (17), Lonnie Johnson Jr. (16)

Consecutive Games with a Tackle (min. 12): Mike Edwards (45), Jordan Jones (34), Darius West (25), Derrick Baity Jr. (24), Josh Allen (14)

Consecutive Games with a Reception (min. 5): Lynn Bowden Jr. (12)

WHERE ARE THE COACHES?

SIDELINE

Mark Stoops, Head Coach Eddie Gran, HC Offense/RBs Matt House, Defensive Coordinator, ILBs Vince Marrow, Tight Ends John Schlarman, Offensive Line Michael Smith. Wide Receivers Steve Clinkscale, Defensive Backs Derrick LeBlanc, Defensive Line

Darin Hinshaw, Co-OC/Quarterbacks Dean Hood, DBs, Special Teams Brad White, OLBs

2018 TEAM CAPTAINS

Six players were voted team captains by their peers on Friday, Aug. 31. They are Josh Allen, George Asafo-Adjei, C.J. Conrad, Kash Daniel, Mike Edwards and Benny Snell Jr. The four game captains for each game will be decided on a week-by-week basis. They are listed below.

Florida	Josh Allen, George Asafo-Adjei, C.J. Conrad, Mike Edwards Josh Allen, Kash Daniel, Mike Edwards, Benny Snell Jr. George Asafo-Adjei, C.J. Conrad, Kash Daniel, Benny Snell Jr. Josh Allen, George Asafo-Adjei, C.J. Conrad, Mike Edwards Josh Allen, Kash Daniel, Mike Edwards, Benny Snell Jr. George Asafo-Adjei, C.J. Conrad, Benny Snell Jr. George Asafo-Adjei, C.J. Conrad, Kash Daniel, Benny Snell Jr. Josh Allen, Kash Daniel, Mike Edwards, Josh Allen
Georgia	

Missouri (behind by 11). That's the most 10-point comebacks for any coach in school history, surpassing eight such games by Rich Brooks from 2003-09.

FOUR WILDCATS EARN MIDSEASON ALL-AMERICA HONORS

- Senior linebacker Josh Allen, junior running back Benny Snell Jr., senior offensive guard Bunchy Stallings and senior safety Darius West earned midseason All-America honors from various media outlets.
- · Allen earned first-team honors from the Associated Press, ESPN.com, Pro Football Focus and The Athletic.
- Snell earned second-team honors from the AP and The Athletic.
- Stallings earned second-team honors by ESPN and The Athletic.
- West was a second-team midseason All-America choice by The Athletic.

OFFENSE NOTES

- "Balance" has been the hallmark of the Kentucky offense the last two seasons under Eddie Gran, UK assistant head coach for offense.
- The Wildcats have rushed for more than 2,000 yards and passed for more than 2,000 yards in each of the previous two campaigns, the first time in school history that UK has done so in back-to-back seasons.

BIG PLAYS SPUR KENTUCKY OFFENSE

- Before the season, UK assistant head coach for offense Eddie Gran noted the need for more big plays, and to this point, the Wildcats have done just that.
- In the first 11 games of the 2017 season, UK had 11 offensive touchdown plays of at least 20 yards in length. This year, the Cats have struck for 14 TDs of at least 20 yards.
- When you move the benchmark to 25-yard touchdowns, the contrast increases significantly. In the first 11 games of 2017, UK had just four touchdown plays of at least 25 yards in length. In 2018, the Cats have nine TDs of 25+ yards.

REACHING THE CENTURY MARK, TIMES TWO

- UK is one of just 14 teams in FBS to have a pair of 100-yard rushers in two separate games this season.
- Against Florida, Benny Snell Jr. (175) and Terry Wilson (105) each topped the century mark, while Snell (125) and A.J. Rose (104) did so against Central Michigan.
- The other 13 schools to accomplish the feat include Mississippi State, Louisiana, Pittsburgh, Connecticut and Wyoming (three times), Appalachian State (2), Arizona (2), Boston College (2), Clemson (2), Illinois (2), Maryland (2), Oregon (2), Troy (2).

Quarterbacks

- Starting the season, quarterbacks coach Darin Hinshaw had a big challenge, as no quarterback on the roster had thrown a pass in a major-college game.
- Junior-college transfer Terry Wilson (sophomore eligibility) won the starting job and has started every game this season, completing 67.0 percent of his passes for 1,507 yards and eight touchdowns. He's also dangerous as a runner with 439 yards and three TDs. Wilson, who redshirted as a freshman at Oregon, threw for 2,133 yards and 26 touchdowns last season in juco.
- Wilson was the "Manning Quarterback of the Week" after accounting for 256 yards total offense and three touchdowns (one rushing, two passing) in the win at Florida.





		EDDIE GRAN RUS	HING HISTORY
SEASON	SCHOOL	TEAM RUSHING YDS/GM	1000-YARD RUSHER
2017	Kentucky	161.7	Benny Snell Jr. (1,333)
2016	Kentucky	234.2	Boom Williams (1,170); Benny Snell (1,1091)
2015	Cincinnati	177.8	
2014	Cincinnati	156.5	
2013	Cincinnati	168.5	
2012	Florida State	205.9	
2011	Florida State	149.5	
2010	Florida State	171.4	
2009	Tennessee	157.2	Montario Hardesty (1,345)
2008	Auburn	137.5	
2007	Auburn	156.9	
2006	Auburn	172.7	
2005	Auburn	194.1	Kenny Irons (1,293)
2004	Auburn	183.3	Carnell Williams (1,165)
2003	Auburn	184.6	Carnell Williams (1,307)
2002	Auburn	203.7	Ronnie Brown (1,008)
2001	Auburn	151.4	
2000	Auburn	163.3	Rudi Johnson (1,567)
1999	Auburn	68	
1998	Ole Miss	173.1	Deuce McAllister (1,161)
1997	Ole Miss	133.8	
1996	Ole Miss	102.2	
1995	Ole Miss	125.4	

- Sophomore Gunnar Hoak has seen action in four games. He saw his first UK action vs. Central
 Michigan, entering the game in the second quarter and directing a touchdown drive just before
 halftime, capped by his 24-yard TD toss to David Bouvier. He also threw a touchdown pass in the
 win over Murray State.
- Redshirt freshman Danny Clark displayed a strong arm in practice last season and scored a twoyard rushing touchdown on his first career rushing attempt in the Murray State game. He also brief action in the Missouri game.
- The quarterbacks were forced to replace Stephen Johnson, a tenacious leader who posted a 14-10 record as the primary QB and led UK to two bowl games in the last two seasons.

Most Rushing Yards By Quarterback, Single Season, School History

439	Terry Wilson (2018)
618	Derrick Ramsey (1977)
771	Derrick Ramsey (1976)
909	Mike Fanuzzi (1974)

PART OF THE GRAN-D DESIGN

- Since taking over the Kentucky running game upon his arrival in 2016, Eddie Gran has fashioned the Cats into one of the more physical and prolific rushing attacks not only in the SEC, but in the country. The Cats averaged 234.2 rushing yards per game in 2016, Gran's first in Lexington and then 161.7 yards per game last season. Those numbers are significant in that only twice in the previous 20 seasons had a UK offense rushed for more than 162 yards per game (2015 and 2009) and not for more than 200 per game since 1993 (210.5).
- Gran has mentored the likes of Benny Snell Jr. and Stanley "Boom" Williams at Kentucky,
 Chris Thompson, Devonta Freeman and James Wilder Jr. (Florida State), Montario Hardesty
 (Tennessee), Carnell Williams, Ronnie Brown, Kenny Irons and Rudi Johnson (Auburn) and
 Deuce McAllister (Ole Miss). During his 23 seasons as a running backs coach he's spent 20
 of those against top-shelf competition in the SEC and Atlantic Coast Conference, making the
 numbers even more impressive.
- Some of the more compelling stats from Gran's 23 seasons at Ole Miss (1995-98), Auburn (1999-2008), Tennessee (2009), Florida State (2010-12), Cincinnati (2013-15) and Kentucky:
- 17 seasons averaging at least 150.0 rushing yards per game
- 10 seasons averaging at least 172.0 rushing yards per game
- 11 individual 1,000-yard rushers, including Benny Snell Jr. this season
- Nine seasons with a running back who scored at least 10 rushing touchdowns

CATS SCRATCHES

SENIOR • OL • GEORGE ASAFO-ADJEI

- Nickname is "Big George"
- · Speaks English and Ghanaian

SENIOR • LB • JOSH ALLEN

- Played first three years of high school in Alabama before moving back to his hometown in N.J. his senior season
- First-team all-state wide receiver for Abbeville (Ala.) High School as a junior
- Moved to LB his senior year of high school
 Was just a two-star prospect at Montclair
 High School with the only offers coming from
 Monmouth and Hawaii
- Increased his size and body weight from 220 when he arrived on campus to 260
- Has a fraternal twin brother, Isaiah
- Josh's sister, Myisha Hines-Allen, played collegiate basketball at Louisville and currently is a forward for the WNBA's Washington Mystics
 He and the "other" Josh Allen (Wyoming QB) have become friends through social media ... there is a third Josh Allen who plays at Miami Ohio
- Has an 81.5-inch wing span (6'7 feet)

SENIOR • TE • C.J. CONRAD

- Comes from a family of athletes
- Brother, Austin, is currently a redshirt freshman defensive end at Ohio
- There will be at least one parent at each of their games during the season
- Sister, Mackenzie, played collegiate softball at Akron and Coastal Carolina
- Both parents (Lois and Mike) played collegiate basketball at Tiffin University
- Grew up working on his grandfather's dairy farm, helping milk over 600 Holstein cows during the summers

JUNIOR • LB • KASH DANIEL

- Father, Scott, was a former professional bass fisherman
- Is currently playing with two screws in his left hand

SOPHOMORE • P • MAX DUFFY

- Currently 25 years old, the oldest player on the team ... Turns 26 in April
- Second straight punter from Australia, following Matt Panton
- Had never played collegiate football before arriving at Kentucky

SENIOR • S • MIKE EDWARDS

- Wears a pink mouthpiece in memory of his aunt, Angie Evans, who passed away from breast cancer in 2013
- Wears No. 7 because he's a huge John Elway and Denver Broncos fan
- Nickname is the "Badger" because he is a fan of Tyrann Mathieu and has a blonde-dyed mohawk

SOPHOMORE • C • DRAKE JACKSON

• Family owns and operates a popular barbeque business in Kentucky

FRESHMAN • RB • CHRIS RODRIGUEZ JR.

 Turned 18 in September and is the youngest player on the team







CATS SCRATCHES CONTINUED

SOPHOMORE • RB • A.J. ROSE

- Earned an Eagle Scout, the highest achievement or rank attainable in the Boy Scouting program of the Boy Scouts of America
- Only four percent of Boy Scouts are granted this rank after a lengthy review process

JUNIOR • RB • BENNY SNELL JR.

- Snell family has a legacy of running backs
- His dad, Ben Snell Sr., starred as a running back at Ohio Northern and was drafted by the Baltimore Ravens then played in NFL Europe and the XFL
- His great uncle, Matt Snell, was a running back for the New York Jets from 1964-72
- Matt Snell rushed for 121 yards and a touchdown in the Jets' stunning 16-7 upset of the Baltimore Colts in Super Bowl III

SOPHOMORE • QB • TERRY WILSON

- · Nickname is "Terry Touchdown"
- · Has not cut his hair since the 8th grade

ON THE WATCH LISTS

Josh Allen

- Butkus Award Finalist
- Bronko Nagurski Trophy Finalist
- Bednarik Award Finalist
- Walter Camp Player of the Year Semifinalist
- Lott IMPACT Trophy Semifinalist
- Reese's Senior Bowl

Derrick Baity

Reese's Senior Bowl

C.J. Conrad

- Pop Warner College Football Award Finalist
- Reese's Senior Bowl

Mike Edwards

Reese's Senior Bowl

Lonnie Johnson Jr.

Reese's Senior Bowl

Jordan Jones

Reese's Senior Bowl

Benny Snell Jr.

2018 CFPA National Performer of the Year


Head Coach Mark Stoops

- Bear Bryant Coach of the Year Award
- George Munger Coach of the Year Semifinalist

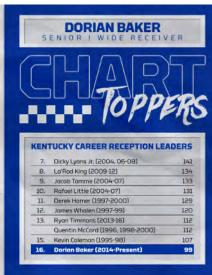
Offensive Line Coach John Schlarman

Orange Bowl-FWAA Courage Award









- Three seasons averaging at least 200.0 rushing yards per game
- Only once has his running attack averaged less than 100.0 yards per game
- Only twice has his running attack averaged less than 125.0 yards per game

Running Backs

- The UK backfield is headlined by Benny Snell Jr.
- Snell is averaging 109.5 yards per game, which is second in the SEC and 14th in the nation.
- Snell (125 yards) and sophomore A.J. Rose (104) each surpassed the century mark and scored two
 touchdowns vs. Central Michigan. It was a career-high performance for Rose, who scored from
 55 yards away on his first carry of the season. Rose has run for 264 yards this season with four
 touchdowns and is averaging 5.5 yards per carry.
- Snell (175) and QB Terry Wilson (105) each surpassed the century mark at Florida, giving UK back
 -to-back games with 100-yard rushers for the first time since 1979.
- Snell is the first player in school history to rush for 1,000 yards in three seasons. He is already
 second in school history with 3,629 career yards and owns the school record for rushing TDs and
 total touchdowns with 44.

Tight Ends

- The tight end position is highlighted by All-SEC tight end C.J. Conrad. He is second on the team this season with 27 receptions. He has now totaled 77 receptions for 935 yards and 12 TDs in his UK career.
- Conrad is joined by junior Justin Rigg (6-6, 257), who is an excellent blocker and is also a passcatching threat.



CONRAD AMONG TOP UK TIGHT ENDS

- Senior tight end C.J. Conrad has proven to be one of the most dangerous players at his position in the country and continues to move up the UK career charts in his final
- Conrad needs 65 yards to become the 28th Wildcat to chart 1,000 career receiving yards.

Career Receptions-to-TD Radio

1.	Aaron Boone (2001-02)	3.69:1
2.	Howard Schnellenberger (1952-55)	4:1
3.	Steve Meilinger (1951-53)	4.41:1
4.	Al Bruno (1948-50)	4.73:1
5.	Stevie Johnson (2006-07)	5.14:1
6.	Lance Mickelson (1997-98)	5.33:1
	C.J. Conrad (2015-present)	6.42:1

Most Career Receiving TD's by Tight End

1.	James Whalen (1997-99)	13
2.	C.J. Conrad (2015-present)	12
3.	Jacob Tamme (2004-07)	11
4.	Derek Smith (1999-2001)	9

Most Career Receiving Yards by Tight End

1.	Jacob Tamme (2004-07)	1,417
2.	James Whalen (1997-99)	1,324
3.	Derek Smith (1999-2001)	1,224
4.	C.J. Conrad (2015-present)	935
4. 5.	C.J. Conrad (2015-present) Jim Campbell (1978-81)	935 793

CONRAD NAMED FINALIST FOR 2018 POP WARNER COLLEGE FOOTBALL AWARD

- Conrad was named a finalist for the 2018 Pop Warner Little Scholars, the nation's oldest youth football organization, celebrating its 90th season.
- The Pop Warner National College Football Award recognizes a college graduating senior who has made a difference on the field, in the classroom and in his community, and serves as a role model to Pop Warner's young student-athletes.
- Prior to the 2018 season, Conrad created a program called "Tuesdays with C.J." where he visits the Kentucky Children's Hospital each Tuesday to hang out with the patients and brighten their day.
- Conrad was chosen to participate in a oneweek service trip to the Dominican Republic in 2017 where he interacted with residents of impoverished communities, visited an orphanage, constructed park benches in a sugar cane village, distributed food to the hungry, visited a nursing home and spent time with special needs children at a local daycare.
- Conrad has also been a guest speaker at several local schools and organizations and in his hometown of LaGrange, Ohio, talking about leadership. Conrad's mission is to educate and help provide opportunities to

- young children from small towns like himself, the chance to succeed on and off the field by using the game of football.
- In the classroom, Conrad, a member of the 2017 SEC Academic Honor Roll and Dean's List, is on track to graduate in December with a degree in communications.

Wide Receivers

- The Kentucky wide receivers are somewhat younger this season after the departure of four key contributors, but a pair of veterans and several gifted youngsters give UK the ability to have a capable receiving corps.
- It was bad news at the time, of course, but senior Dorian Baker's season-ending injury in August, 2017, has enabled him to return for a fifth year. Baker has caught 99 passes for 1,127 yards and six touchdowns during his career.
- Sophomore Lynn Bowden leads the team with 56 catches, ranking fifth in the SEC in receptions per game. He has been on a roll lately, with 26 receptions in the past four games. He has a pair of career-long 54-yard scoring strikes, on the road at Florida and Texas A&M.
- Bowden's 56 receptions are the most for a Wildcat since Randall Cobb snagged 84 in 2010.
- Bowden's 13 catches vs. Missouri tie for the second-most catches in a single game in school history.

Most Receptions By A Sophomore, School

66 - Derek Abney (2001)

59 - Anthony White (1997)

56 - Lynn Bowden Jr. (2018)

55 - Dorian Baker (2015)

Most Receiving Yards By A Sophomore, School **History**

822 - Dicky Lyons, Jr. (2006)

741 - Derek Abney (2001)

716 - Derek Smith (2000)

694 - Garrett Johnson (2015)

608 - Dorian Baker (2015)

575 - Lynn Bowden Jr. (2018)

BOWDEN CATCHING THE MOST

- Sophomore WR Lynn Bowden currently has 56 receptions, while the team has completed a total of 168 passes. That means Bowden has accounted for 30.0 percent of the team's receptions.
- · Among seasons with at least 100 completed passes, Bowden would have the third-highest percentage of team receptions in school history.

Highest Percentage Of Total Team Receptions, Single Season (Min. 100 Comp.)

1. 41.7 Felix Wilson, 1978 (43 receptions of 103 completions)

- 2. 36.2 Rick Kestner, 1964 (42 receptions of 116 completions)
- 3. 30.0 Lynn Bowden, 2018 (56 receptions of 168 completions)
- David Bouvier, a fifth-year senior who had caught only one pass entering this season, has emerged as a clutch receiver. Averaging 13.5 per catch, he had key TD receptions in the wins over Central Michigan and Florida, then had two vital catches on the gamewinning drive at Missouri.
- Sophomore receivers Josh Ali and Isaiah Epps have caught eight and seven passes, respectively.
- Sophomore Zy'Aire Hughes scored a 49-yard touchdown on his first career offensive touch, ironically not being credited with a catch on the play after Benny Snell Jr. took the direct snap, passed to quarterback Terry Wilson, who latereled to Hughes.

Offensive Line

SCHALRMAN NOMINATED FOR ORANGE BOWL-FWAA COURAGE AWARD

- John Schlarman is a nominee for the 2018 Capital One Orange Bowl-FWAA Courage Award. Schlarman was diagnosed with an undisclosed cancer this summer and has coached through chemotherapy treatments. He has not missed a practice or game this season.
- Schlarman was a four-year starter with the Wildcats from 1994-97.
- Schlarman is in his sixth season at Kentucky. His O-line boasts four returning starters who have helped Benny Snell Jr., become the first player in school history with 1,000 rushing yards in three consecutive seasons.
- · Sophomore Drake Jackson, out of Woodford County High School, took over the center position midway in the 2017 season and has been a fixture ever since.
- Senior Bunchy Stallings is a two-year starter in the offensive line, currently stationed at right guard. He was named SEC Offensive Lineman of the Week after the wins against Florida and Mississippi State and is an All-America candidate.
- Senior George Asafo-Adjei (6-5, 315) has started every game at right tackle and was named SEC Offensive Lineman of the Week after the wins over South Carolina and Vanderbilt.
- The Wildcats got a bad break during August practice when junior Landon Young, a returning starter at left tackle, sustained a knee injury and is out for the season. E.J. Price has taken over as the starter. It is Price's first action at UK after sitting out a year via transfer from Southern California.
- Junior Logan Stenberg (6-6, 320) is in his second season as the starter at left guard.







 Sophomores Mason Wolfe and Luke Fortner have provided the reserve help at the center/ guard positions.


UK OFFENSIVE LINE RECOGNIZED BY JOE MOORE AWARD

- The offensive line was on the midseason honor roll for the Joe Moore Award.
- The Wildcats' running game is averaging 188.7 yards per game. Junior running back Benny Snell Jr. continues to rewrite the record book and now sits second on UK's all-time rushing list with 3,629 yards. This season, he has rushed for 1,205 yards and 12 touchdowns in 11 games for a 109.5 yardsper-game average (14th nationally).

SPECIAL TEAMS NOTES

- Special teams coordinator Dean Hood brings a wealth of knowledge to the program as he is in his 31st year of college coaching.
- Special teams played a huge role in the win at Missouri. Darius West blocked a field in the first quarter. In the fourth quarter, then Lynn Bowden's 67-yard punt return for a touchdown sparked UK's comeback win. It was Bowden's first collegiate punt return.
- Senior kicker Miles Butler has made 5 of 9 field goals this season and all 29 extra points.
- True freshman Chance Poore took over as the starting kicker beginning with the Missouri game. He has made 2-of-4 field goal attempts and all three extra-point tries. He was the No. 1 punter/kicker in the 2018 class by ProKicker.com.
- For the second-consecutive season, UK has an Australian transplant handling the punting duties. Max Duffy has done very well, ranking third in the SEC and 10th nationally with a 44.8-yard average. Nearly half of his punts, 25 of 51, have been within the opponent 20-yard line, yet he also has only two touchbacks. He arrived in the United States as an early enrollee in January and used the off-season to learn American football rules, how to say "ya'll" and how to put on his pads correctly. Another Aussie, Matt Panton, was UK's punter in 2017. Duffy is currently on the watch list for the Ray Guy Award given annually to the nation's top punter.
- Hood's special teams blocked three kicks in 2017, two of which were crucial plays in Wildcat wins. UK special teams did not allow any blocked kicks nor allow a punt or kickoff return for a touchdown.
- Junior Grant McKinniss, the starting punter in 2016, handles the kickoff duties and has 20 touchbacks on the season.
- Senior Tristan Yeomans returns to handle the long snapping for punts, while junior Blake Best is the snapper for field goals and PATs.
- The kickoff return specialist, Lynn Bowden Jr., set UK records last season for most





kickoff returns in a season (37), game (7 vs. Louisville) and most kickoff yards in a season (869). His 869 kickoff return yards ranked eighth most in SEC history. He is averaging 21.8 yards per return this season.

- Bowden returned a 67-yard punt for a TD vs. Missouri, his first punt return of his career.
- Senior David Bouvier has also been handling punt returns and is averaging 5.8 per return.

DUFFY IS SPECIAL

- First-year punter Max Duffy has been sensational this season, setting two school records and remaining on pace to set a third.
- The Australian punter is averaging 44.8 yards per punt, which ranks 10th nationally and third in the SEC. If he continues on this pace he has a chance to set the UK single-season record for best average yards per punt. He has already met the minimum number requirement of 30 punts:

45.58 - Glenn Pakulak (2002) 45.23 - Tim Masthay (2008) *44.78 - Max Duffy (2018) 44.61 - Paul Calhoun (1984) 44.50 - Glenn Pakulak (2001) (*through 11 games)

 Duffy's incredible effort at Texas A&M on Oct. 6 set two school records after he punted 10 times for 487 yards, an average of 48.7 yards per kick:

Best Average Per Punt in Game (min. 8)

48.70 - Max Duffy (vs. Texas A&M, Oct. 6, 2018)

48.38 - Landon Foster (vs. Arkansas, Oct. 13, 2012)

47.25 - Matt Panton (vs. E. Michigan, Sept. 30, 2017)

Best Average Per Punt in Game (min. 10) 48.70 - Max Duffy (vs. Texas A&M, Oct. 6, 2018) 42.90 - Dave Hardt (vs. Georgia, Oct. 25, 1969) 42.40 - Ryan Tydlacka (vs. LSU, Oct. 1, 2011)

DEFENSE NOTES

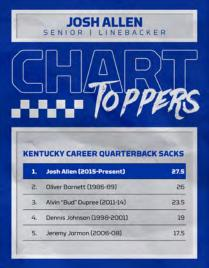
HOUSE NOMINATED FOR 2018 BROYLES AWARD

- Defensive coordinator Matt House has been chosen as one of the 53 nominees for the 2018 Broyles Award, which honors college football's top assistant coaches.
- The 53 nominees in this year's class were selected from approximately 1,500 assistant coaches representing 130 Division I-programs across the country. The Broyles Award selection process includes the Football Writers Association of America (FWAA), a college football hall-of-fame selection committee and current college head coaches.
- House, who is in his third season at UK and second as defensive coordinator, directs a UK defense that ranks 12th nationally in scoring defense, allowing just 16.8 points per game. The defense also ranks 24th nationally and fourth in the SEC in total defense yards per game (327.3), 27th in passing yards allowed (190.6) and 38th nationally in team passing efficiency defense (112.4).
- UK has allowed 185 points this season, fewest in the first 11 games of a season since 1979 (143 points in 11 games).


Linebackers

- First-year outside linebackers coach Brad White inherited one of the nation's top pass rushers, Josh Allen, when he came on board in the spring.
- Allen is a finalist for the Bronko Nagurski Trophy, the Bednarik Award and the Butkus Award (National Linebacker of the Year) and is a semifinalist for the Walter Camp Player of the Year Award and for the Lott IMPACT Trophy as National Defensive Player of the Year.









- Allen has been a force on the outside, improving his numbers each season even as he sees more and more attention from opponents. The senior could have left for the NFL Draft but decided to come back for his final year, giving the Cats one of scariest pass rushers in the country.
- Allen is having a sensational senior season, totaling 80 tackles, 17.5 for loss, 13.0 sacks, and he caused a fumble that UK returned for a touchdown to clinch the win over Florida. He also caused a fumble on Vanderbilt's final possession to preserve the win over the Commodores.
- Weakside linebacker Jordan Jones has 64 tackles, including 4.0 for loss, and had four pass breakups vs. Murray State. He missed four games last season due to injury but is looking to return to his 2016 form when he totaled 109 tackles and earned All-SEC honors.

- Sophomore Jamar "Boogie" Watson started the opener at strongside linebacker and had a career-high six tackles, along with a pass breakup. He has five sacks on the season.
- Junior middle linebacker Kash Daniel is the successor to the graduated Courtney Love after a two-year apprenticeship. Daniel has 68 tackles, including a career-high 11 in wins over Central Michigan, Florida and Vanderbilt.
- Seeing reserve action at the inside linebacker posts are redshirt freshman Jamin Davis (eight tackles, one interception) and true freshmen DeAndre Square (26 tackles, 2.5 TFL, 1 FF) and Chris Oats (19 tackles, 2.0 TFL, FF, FR).
- Oats made his first career start at Texas A&M, notching his first career sack in the process.
- Oats forced and recovered a fumble on the same play at Tennessee.

Secondary

Coach Steve Clinkscale is in his third season

- as the secondary coach and is joined by Dean Hood, who is sliding from linebackers to work with the defensive backs. The pair has nine experienced players to utilize, which gives UK one of the deepest units in the SEC at cornerback and safety.
- UK opponents have completed only 58.8 percent of their passes this season and the Wildcats rank 38th in the nation in pass efficiency defense.
- · Senior safety Mike Edwards has earned a reputation as one of the league's top defensive backs. He was first-team All-SEC as a junior and second-team All-SEC as a sophomore. He flirted with declaring for the NFL Draft a year early but returned or 2018.
- Edwards has 10 career interceptions, fourth in school history, and two picks this season. Edwards has 311 career tackles. He is the 19th player overall and just the second defensive back in school history to accomplish that feat.

Most Career INTs Among Active SEC Players

- 10 Mike Edwards, Kentucky
- 8 Mark McLaurin, Mississippi State
- 8 Greedy Williams, LSU

Most Career Passes Defended Among Active **SEC Players**

- 33 Mike Edwards, Kentucky 30 Derrick Baity, Kentucky 30 Deandre Baker, Georgia
- · Senior Darius West has six pass breakups and three interceptions.
- West is third on the team in tackles with 74 and had a game-tying 40-yard fumble return for a touchdown in the closing minutes of regulation at Texas A&M. He also had an interception in that game.
- Sophomore Davonte Robinson is a backup safety. He has 35 tackles this season and, on the final play of the game, returned a fumble 30 yards for a touchdown at Florida. He had a career-high tackles in back-to-back games with seven vs. Vanderbilt and nine vs. Georgia.
- Seniors Derrick Baity Jr. and Chris Westry are back together for a final season as two of the most experienced players in the SEC. The two have played in 96 combined games with 73 starts and snatched nine interceptions. Both players have more than 100 career tackles and at least 13 pass breakups. Baity was named SEC co-Defensive Player of the Week after having a hand in three turnovers in the second half of the Cats' 23-13 road win at South Carolina last season.
- Junior Jordan Griffin has been a luxury for the Cats the past two seasons, a player capable of starting who gave the defense four legitimate SEC cornerbacks against offenses increasingly deploying more receivers. Griffin has two pass breakups this season.
- Junior college transfer Lonnie Johnson









What can't Josh Allen do for Kentucky? Rushers the passer, covers, tackles, runs things down from the backside. Crazy good player! 10/6/18.9.03 PM



Best defensive player in the #SEC plays for @UKFootball his number is #41 if you don't believe watch the game! 10/6/18, 9:03 PM

Jr. showed big-time playmaking ability at cornerback in his first season at UK with 41 total tackles, 3.0 tackles for loss, 1.0 sack and five pass breakups. He also blocked an extra point against Eastern Kentucky and started the final five games of the season. With a year of experience he is considered an important piece of the defensive puzzle in 2018.

 Freshman Tyrell Ajian has seen action as a sixth DB and had a crucial interception and pass breakup in the win over Mississippi State.

Defensive Line

- In his second season on the UK staff defensive line, coach Derrick LeBlanc likes what he sees this season. Despite not having a senior starter in 2017 the Cats held six opponents to less than 100 yards rushing, the first time a UK defense had done that since 1949.
- UK has played eight down linemen so far this season, the best depth the Wildcats have had on the front line in many years.
- Senior Adrian Middleton is in his third season as the starting defensive tackle. He has 76 tackles, including 12.0 for loss, during his career.
- Junior T.J. Carter really came on the second half of the 2017 season with three tackles for loss and three sacks over the final five games of the regular season. The defensive end started 12 games and recorded 18.0 tackles to go along with the tackles for loss and sacks. He also had two quarterback hurries and a pass breakup.
- The towering presence on the UK defensive line is Calvin Taylor Jr., who stands 6-foot-9. The junior earned his first start against Northwestern in the Music City Bowl. This season, he has 21 tackles and four for loss, including a sack.
- Senior Tymere Dubose is part of the Youngstown-Lexington pipeline. He is having the best season of his career as a senior, totaling 10 tackles, including 1.5 for loss.
- Sophomore nose guard Quinton Bohanna opened some eyes in 2017 as a true

freshman, stepping in and playing very well without having any collegiate experience. The 340-pounder started the final five games of the season and was credited with 14 tackles on the year.

- He forced and recovered a game-changing, fourth quarter fumble in this season's win over Vanderbilt. He added a sack in the win over Middle Tennessee.
- Junior Phil Hoskins and sophomore Kordell Looney provide much-needed depth on the interior of the line. Hoskins has sacks on the road at Florida and Texas A&M and he leads the UK D-Linemen with 20 total tackles.

DEPTH CHARGE IN THE D-LINE

- A key factor of the Kentucky defense this season has been the improved depth in the down lineman positions – noseguard, tackle and end -- in UK's 3-4 defense.
- Eight Wildcats have seen significant action this season in the D-Line – noseguards Quinton Bohanna, Tymere Dubose and Marquan McCall; tackles Adrian Middleton and Phil Hoskins; and ends Calvin Taylor, Kordell Looney and T.J. Carter. A year ago, UK used fewer players and the starters played significantly more snaps.
- The ability to keep a fresher rotation in the game is paying off significantly. This year's D-Line has combined for 20 tackles for loss, including 8.5 quarterback sacks, to this point of the season. For the entire season last year, the interior linemen had 11 TFL and five sacks.

LIVING ON THE EDGE

- Kentucky pass rushing aficionado Josh Allen has taken up residence in opposing quarterbacks' minds for several years but now has a young protege who is looking to be the Cats' next great edge rusher.
- Allen has 27.5 sacks and 37.0 tackles for loss in 48 career games. He also has forced 11 fumbles, picked off a pass and registered 12 quarterback hurries. His 11 forced fumbles ties the UK career record shared with Danny Trevathan (2008-11).
- This season, Allen has totaled 80 tackles, 17.5 tackles for loss, 13.0 sacks, five QB hurries, five forced fumbles, four pass break-ups and two fumbles recovered. He leads the SEC and is 11th nationally in TFL per game.
- He leads the SEC with 13.0 sacks, which is good for third nationally.
- His five forced fumbles is second in the nation.
 His two fumble recoveries is tied for the most in the SEC and 17th-most nationally.
- Allen is just the only FBS player since 2000 to have at least 56 tackles, 14.5 tackles for loss, 10 sacks, four passes defended and five forced fumbles.

BETTER LATE THAN NEVER

- Josh Allen's sacks this season have set the tone for the defense.
- Eleven of Allen's 13 sacks have come in the second half, including eight in the fourth quarter and three in the third.
- Of the opponents' 13 offensive drives in which Josh Allen has registered a sack, the opponents have had a total of 77 plays run for 201 yards of total offense, just 2.6 yards per play. Those 13 drives resulted in zero points scored, seven punts, and four turnovers. Here's a breakdown:
- > vs. Central Michigan: 3 plays, -4 yards, punt > at Florida: 3 plays, 24 yards, turnover (fumble) returned for a touchdown
- > vs. Mississippi State: 3 plays, -4 yards, punt
- > vs. South Carolina: 3 plays, 0 yards, punt
- > vs. South Carolina: 20 plays, 71 yards, turnover (interception)
- > vs. South Carolina: 8 plays, 27 yards, turnover on downs
- > vs. Vanderbilt: 7 plays, 17 yards, punt
- > vs. Vanderbilt: 6 plays, 30 yards, turnover (fumble)
- > at Missouri: 3 plays, -6 yards, punt
- > at Missouri: 3 plays, -2 yards, punt
- > at Tennessee: 3 plays, -8 yards, punt
- > at MTSU: 4 plays, 2 yards, turnover on downs > at MTSU: 11 plays, 54 yards, turnover on downs

BENNY IN THE RECORD BOOKS

Throughout his career, Benny Snell Jr. has continued to etch his name into the Kentucky

record books. Here's a snapshot of his records in each of his three seasons:

FRESHMAN:

- In 2016, earned All-SEC Freshman honors after rushing a team-high 186 times for 1,091 yards and 13 touchdowns, averaging 5.9 yards per carry
- The 1,091 rushing yards is a school record for most rushing yards by a freshman, besting Moe Williams who had 928 rushing yards as a freshman in 1993
- Had 13 rushing touchdowns, breaking Randall Cobb (2008)'s record for most rushing TDs by a UK freshman (7) and most total touchdowns (9)
- Had the most rushing TDs in a single season (13) since Artose Pinner had 13 in 2002
- With 152 yards against Austin Peay, he eclipsed 100 yards on the ground for the fifth time, setting the school's freshman record for most 100-yard rushing games in a season
- First UK player with a rushing touchdown in three consecutive games since Derrick Locke in 2010 and first freshman with a rushing touchdown in three consecutive games since Randall Cobb in 2008
- First freshman in school history to have 100 rushing yards and a rushing touchdown in three consecutive games



- His career-high 192 yards rushing vs. Mizzou set a school record for most rushing yards by a freshman in a single game ... Previous high was Derick Logan's 186 yards against Mississippi State on Nov. 9, 1996
- The 192 rushing yards tied for the ninth most in a single game in school history and the most since Rafael Little rushed for 198 yards vs. Vanderbilt on Nov. 12, 2005
- His 38 carries vs. Mizzou were the most since Derick Logan had 41 attempts vs. Mississippi State in 1996
- His five rushing TDs in the first four games of 2016 were the most by a UK player in his first four games of his freshman season in school history
- Had one of the best rushing touchdownto-carry ratios by any Kentucky player since rushing TDs were tracked at UK beginning in 1949 (min. 100 career carries)
- Finished ninth in the SEC in total rushing yards per game (83.9)

SOPHOMORE:

- In 2017, earned All-SEC First Team honors after totaling 1,333 total rushing yards and 19 TDs
- Set the UK career record for rushing TDs (32)
- Became the first player in school history to rush for 1,000 yards in consecutive seasons
- Set the school record for most rushing yards by a sophomore
- Became just the third player in SEC history to have at least 1,000 rushing yards and at least 13 rushing touchdowns in both his freshman and sophomore seasons, joining Herschel Walker (Georgia, 1980-1981) and Knowshon Moreno (Georgia, 2007-2008)
- Set school record for most total touchdowns in a season in 2017 (19), most rushing touchdowns in a season (19) and most points in a season (116)
- Had seven 100-yard games (tied for second in school history)
- Finished third in the SEC in total rushing yards and rushing yards per game (102.5)

JUNIOR (Career charts on page 41):

- Second in the SEC and ranks eighth nationally in total rushing yards (1,205)
- Second in the SEC and ranks 14th nationally in rushing yards per game (109.5)
- Third in the SEC and ranks 17th nationally in rushing TDs (12)
- Second in the SEC and 35th nationally in all-purpose yards per game (119.1)
- Fourth in the SEC and 25th nationally in total TDs (12)
- Ranks second on UK's career rushing list with 3,629 yards
- Only the fifth player in SEC history to reach 2,400 career yards prior to his junior season
- School record for career rushing touchdowns and career total touchdowns with 44

- Ranks third on UK's career scoring list with 266 points
- Ranks second on UK's career rushing attempts list with 693
- Has 17 100-yard games in his career which ranks second in school history ... Five already this season
- Kentucky is 14-3 when Snell rushes for at least 100 yards
- Players in SEC history with at least 1,000 rushing yards and 12 rushing touchdowns in each of their first three seasons: Herschel Walker, Benny Snell Jr.

Most Career Rushing TDs Among All Active FBS Players

Devin Singletary, Florida Atlantic
Myles Gaskin, Washington
Benny Snell Jr., Kentucky
Nick Fitzgerald, Miss. State

Most Career Rushing Yards Among Active FBS Juniors

4,201 Devin Singletary, Florida Atlantic
3,629 Benny Snell Jr., Kentucky
3,539 Justice Hill, Oklahoma State

Most Career Points Per Game Among All Active FBS Non-Kickers

7.2	Benny Snell Ir., Kentucky
7.8	Travis Etienne, Clemson
7.8	Nathan Rourke, Ohio
8.9	Zach Abey, Navy
10.9	Devin Singletary, Florida Atlantic

Most Career Rushing Touchdowns Prior To Senior Season, SEC History

Herschel Walker, Georgia (1980-1982)

Benny Snell, Kentucky (2016-present)
 Tim Tebow, Florida (2006-2008)
 Derrick Henry, Alabama (2013-2015)
 Mark Ingram, Alabama (2008-2010)
 Darren McFadden, Arkansas (2005-2007)

#SNELLYEAH

49

- Benny Snell Jr., has earned a reputation as one of the nation's fiercest runners, flashing the speed to take it the house but also an ability and willingness to run through defenders for the touch yardage that moves the chains. The proof is in the YAC (yards after contact):
- Snell accumulated 897 rushing yards after contact in his his first two seasons, which includes yardage lost on negative rush plays.
- The total ranked eighth nationally in 2017 according to *Pro Football Focus*.
- Snell leads all returning SEC running backs with 44 missed tackles forced on his rushing attempts, 14 more than Alabama's Damien Harris and Mississippi State's Aeris Williams.
- Snell is a semifinalist for the Doak Walker Award for the nation's top running back and

the Maxwell Award for the College Player of the Year.

QUICKEST TO 3,000

- Benny Snell Jr., has 3,629 career rushing yards through 35 career games with at least one rushing attempt. He's the quickest player in school history to reach 3,000 career rushing yards. Moe Williams reached 3,000 career rushing yards in his 32nd game with a rushing attempt and Sonny Collins reached 3,000 career rushing yards in his 33rd game with a rushing attempt.
- He's the fifth SEC player since 2000 to reach 3,000 career rushing yards within their first 30 career games with a rushing attempt.

Fewest Career Games With A Rushing Attempt To Reach 3,000 Career Rushing Yards, SEC Players (Since 2000)

- 1. 26 Leonard Fournette, LSU (2014-2016)
- 2. 27 Darren McFadden, Arkansas (2005-2007)
- **3. 29 Benny Snell Jr., Kentucky (2016-18)** 29 Nick Chubb, Georgia (2014-2016) 29 Todd Gurley, Georgia (2012-2014)

Fewest Career Games With A Rushing Attempt To Reach 40 Career Rushing Touchdowns, SEC History

- 1. 28 Herschel Walker, Georgia (1980-1982)
- 2. 29 Benny Snell, Kentucky (2016-present)

DOUBLE DIPPING

 Heading into the 2018 season there are only seven schools in FBS/Division I that maintain at least two straight seasons of playing in a bowl game and the basketball program earning a bid to the NCAA men's basketball tournament. Kentucky has done so in consecutive years after making the TaxSlayer Bowl and Franklin American Mortgage Music City Bowl:

West Virginia - 4 Miami (Fla.) - 3 Michigan - 3 **KENTUCKY - 2** Florida State - 2 Kansas State - 2 Virginia Tech - 2

SNAP TO IT

- Kentucky entered the season without any quarterback on its roster having ever stepped on the playing field during a game, as none of the Cats' top four projected quarterbacks have taken an FBS snap. Furthermore, this as the first time since 2000 that the Cats open a season without a quarterback having thrown a single pass.
- The Cats are one of the few programs in the country in that position this season, with Minnesota and Nebraska also opening the year without any experience. For Kentucky,





returnees Danny Clark, Gunnar Hoak and Walker Wood all watched the 2017 season, while signee Terry Wilson came from junior college after a redshirt season at Oregon. Nebraska will have a transfer with FBS experience on its roster but he is sitting out as a transfer, while Minnesota has only freshmen and redshirt freshmen.

COMEBACK CATS

The Cats' never-say-die attitude dedication to mental toughness has shined in recent seasons, including the 2018 season opener vs. Central Michigan when they erased a 17-7 deficit on the way to a 35-20 victory and a 14-3 fourth quarter deficit at Missouri. Since 2014, UK has more wins than any SEC program when trailing by at least 10 points at some point during the game.

- 9 KENTUCKY
- 7 South Carolina, Tennessee

HELLO, I'M NEW HERE

Although Kentucky is one of the more experienced teams in the country this season a new wave of talent is on the way, with 29 players making their Wildcat debut in the 2018.

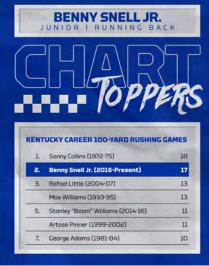
- Offense: TE Brendan Bates, WR Brayden Berezowitz, QB Danny Clark, WR Allen Dailey Jr., OL Sebastien Dolcine, OL Austin Dotson, WR Akeem Hayes, QB Gunnar Hoak, OL Darian Kinnard, OT E.J. Price, RB Christopher Rodriguez Jr., TE/FB Drew Schlegel, WR Brett Slusher, WR Ahmad Wagner, OT Naasir Watkins and QB Terry Wilson.
- Defense: S Tyrell Ajian, DB Jamari Brown, S Yusuf Corker, LB Jamin Davis, CB Stanley Garner, DL Davoan Hawkins, DL Marquan McCall, CB Michael Nesbitt, LB Chris Oats, LB DeAndre Square, LB Jordan Wright
- Special Teams: P Max Duffy, K Chance Poore

EARNED NOT GIVEN

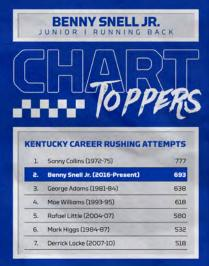
A trio of Wildcats earned the ultimate sign of respect from the coaching staff, being rewarded with full scholarships after arriving in Lexington as walk-ons. Senior wide receiver David Bouvier, senior kicker Miles Butler and junior running back Zach Johnson all were placed on scholarship in a team meeting during training camp, sending teammates into a frenzy of happiness.

- Bouvier (Lexington, Ky.) is a local product who has shown an aptitude for special teams and caught a nine-yard pass in the 2016 TaxSlayerBowl. The 5-foot-9, 168-pounder is a three-time member of the SEC Academic Honor Roll and three-time Dean's List honoree. He caught a scoring pass in each of the Cats' first two games of 2018.
- Butler (Paducah, Ky.) has the most playing experience of the three, having handled
















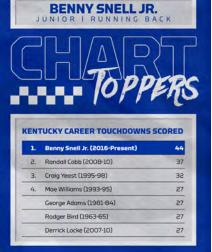












punt duties during the Vanderbilt game last season, when he averaged 38.7 yards on three kicks, with all three punts being placed within the 20-yard line. In 2015, he made all four of his field goal attempts and 11 of 12 PATs. His career long field goal is 46 yards. The 5-foot-9, 165-pounder has been named to the Dean's List for seven semesters and earned SEC Academic Honor Roll for 2015-17.

 Johnson (Cincinnati, Ohio) is in his third season with the program after opting to walk on out of Colerain High School. The 5-foot-10, 185-pound back saw action in eight games last season on special teams and returned a pair of kickoffs for 35 yards.

HERE, THERE, EVERYWHERE

- While most college football programs recruit regionally, Kentucky has expanded its reach as far west as Colorado, east to New Jersey, north to Michigan and south to Florida. Furthermore, the Cats have a second punter/ kicker in as many years from Australia, tapping into the ranks of young men who have a history with Australian rules football.
- The Cats' geographic roster breaks down in 17 different states and Australia: Ohio (28), Kentucky (27), Florida (19), Georgia (11), Maryland (3), Oklahoma (3), Tennessee (3), Alabama (3), Louisiana (2), Michigan (2), Colorado (1), Indiana (1), Mississippi (1), New Jersey (1), North Carolina (1), Virginia (1), South Carolina (1) and Australia (1).

WHAT'S IN A NAME?

- UK's uniform preparers have a little extra work to do this season and a little less space with which to do it. The Cats have 10 players whose names have "Jr." in it, two that are hyphenated and three that could stump even the top finishers in the National Spelling Bee.
- The 10 players who are a "Jr." include: Derrick Baity Jr., Lynn Bowden Jr., Allen Dailey Jr., Christopher Rodriguez Jr., Cedrick Dort Jr., Lonnie Johnson Jr., E.J. Price (Edward Junior), Benny Snell Jr., Calvin Taylor Jr., and Clevan Thomas Jr.
- The Cats also have Abule Abadi-Fitzgerald, who has 16 characters in his last name, as well as George Asafo-Adjei and three Berezowitz brothers (Brayden, Bryan and Zac).

HANGING WITH THE HOME-IES

- When Kentucky broke through under former coach Rich Brooks from 2006-09 it was done in large part because of a home-grown nucleus led by quarterback Andre' Woodson (Radcliff), wide receiver Keenan Burton (Louisville), tight end Jacob Tamme (Danville), defensive tackle Corey Peters (Louisville) and others.
- It's notable that the team once again has a strong group of young men from the Commonwealth.



KENTUCKY IN OVERTIME GAMES

Date	Opponent	Home/Away	Number of Overtimes	Final Score
Oct. 4, 1997	Alabama	Home	1	W, 40-34
Sept. 2, 2000	Louisville	Away	1	L, 40-34
Nov. 1, 2003	Arkansas	Home	7 (NCAA record)	L, 71-63
Oct. 13, 2007	LSU	Home	3	W, 43-37
Nov. 24, 2007	Tennessee	Home	4	L, 52-50
Nov. 28, 2009	Tennessee	Home	1	L, 30-24
Sept. 15, 2012	Western Kentucky	Home	1	L, 32-31
Sept. 13, 2014	Florida	Away	3	L, 36-30
Oct. 3, 2015	Eastern Kentucky	Home	1	W, 34-27
Oct. 6, 2018	Texas A&M	Away	1	L, 20-14

• The offensive line that has paved the way for 187.3 rushing yards per game is coached by home-grown John Schlarman and piloted by center Drake Jackson (Versailles). One of the team's leading tackler is Kash Daniel (Paintsville) and the game-clinching defensive score vs. Florida came from Davonte Robinson (Lexington).



ROSE IS AN EAGLE

- Junior RB A.J. Rose earned an Eagle Scout, the highest achievement or rank attainable in the Boy Scouting program of the Boy Scouts of America
- Only four percent of Boy Scouts are granted this rank after a lengthy review process
- Other Notable Eagle Scouts
- >> Neil Armstrong Astronaunt
- >> Gerald R. Ford first Eagle Scout to serve as President
- >> Peter McLoughlin President of the Seattle Seahawks
- >> Steven Spielberg Filmmaker
- >> Sam Walton- Founder of Wal-Mart
- >> Reed Timmer Famous storm chaser

THE STREAK IS BROKEN ...

On Sept. 8, Kentucky ended a 31-game drought against the Florida Gators.

- Was UK's first win in Gainesville since 1979 and first time UK has defeated a ranked UF team in Gainesville.
- Was UK's first win over a ranked Florida team since 1976, when UF was ranked No. 15.
- Moved the Cats to 2-0 for the second straight season and fourth time in the past five years.
- Won SEC opener for the second year in a row, first time that has been accomplished since 2006-07.
- Won SEC road opener for the second year in a row, first time that has been accomplished since 1983-84.
- Was Kentucky's first win over a ranked opponent since winning at No. 11 Louisville
- Was UK's first win over a ranked SEC opponent since No. 25 Missouri in 2015.
- Was UK's first road win over a ranked SEC opponent since 1998 at No. 21 LSU.
- Was UK's largest margin of victory in a road win vs. a ranked SEC opponent (11 points) since October 15th, 1977 at LSU (20 points)
- The 16 points scored by Florida was the second-lowest total for the Gators in the series since 1986. The Gators scored 14 in 2015 in a 14-9 win in Lexington.
- Kentucky was the first school to rush for at least 300 yards against Florida since 2002 (Miami (FL), September 7, 2002).
- Benny Snell Jr. was the fourth SEC player since 2000 to rush for 175+ yards at Florida (Travis Stephens, Marcus Lattimore, Trent Richardson).
- Terry Wilson is the only player since 2000 to have at least 150 passing yards and 100 rushing yards in a single game against Florida.
- Game balls were awarded to offensive line coach John Schlarman, who is battling serious illness, and sophomore defensive end Josh Paschal, who is currently out of action while receiving treatment for a malignant melanoma on his foot.
- Kentucky earned Reveal Suits National Team of the Week as selected by the Football Writers Association of America.

CATS TIE/IMPROVE WIN TOTAL

UK is the only school in the nation that has tied or improved its win total in each of the last six seasons:

2012: two wins

HONORING THE CATS IN 2018

KENTUCKY

Reveal Suits National Team of the Week (9/10)

- Bronko Nagurski finalist
- * Butkus Award finalist
- * Bednarik Award finalist
- * Walter Camp Trophy semifinalist
- * Lott Impact Trophy semifinalist
- * Lott Impact Trophy Player of the Week (9/29, 10/30) * SEC Defensive Player of the Week
- (9/10), (9/24), (10/1), (10/29)
- * Midseason All-America Team ESPN, Sporting News
- * First-Team Preseason All-SEC (Coaches)
 * First-Team Preseason All-SEC (Street and Smith's)
- * Second-Team Preseason All-SEC (Media, Phil Steele,
- Lindy's)
 * Third-Team Defense Preseason All-SEC (Athlon Sports)

GEORGE ASAFO-ADJEI

SEC Offensive Lineman of the Week (10/1), (10/22)

DERRICK BAITY

* Preseason Third-Team All-SEC (Lindy's)

DAVID BOUIVIER

Burlsworth Trophy nominee

MILES BUTLER

Campbell Award semifinalist

LYNN BOWDEN JR.

- SEC Special Teams Player of the Week (10/29)
- * Third-Team All-Purpose and Return Specialist Preseason All-SEC (Coaches)
- * Third-Team All-Purpose Preseason All-SEC (Athlon Sports)

C.J. CONRAD

* Pop Warner Little Scholars College Football Award finalist

- * Third-Team Preseason All-SEC (Coaches)
- * Third-Team Preseason All-SEC (Media)
- * Second-Team Preseason All-SEC (Athlon Sports, Phil Steele, Lindy's)

MIKE EDWARDS

- First-Team Preseason All-SEC (Coaches, Athlon Sports, Street and Smith's, Lindy'
- * Second-Team Preseason All-SEC (Media)

BENNY SNELL JR.

- * Doak Walker Award semifinalist
- Maxwell Trophy semifinalist
- * First-Team Preseason All-SEC (Coaches, Media, Athlon Sports, Phil Steele, Street and Smith's, Lindy's)
- * CFBA National Performer of the Year nominee
- * CFP Awards HM (9/24)

BUNCHY STALLINGS

- Midseason All-America Team ESPN
- * SEC Offensive Lineman of the Week (9/10), (9/24) * Third-Team Preseason All-SEC (Athlon Sports)

TERRY WILSON

- Manning Award Quarterback of the Week (9/13)
- * Manning Award "Stars of the Week" (9/10)
- * Davey O'Brien Award's Great 8 List (9/10)

COACH MARK STOOPS

Paul "Bear" Bryant Coach of the Year candidate * George Munger Collegiate Coach of the Year semifinalist

DEFENSIVE COORDINATOR MATT HOUSE

Broyles Award candidate

OFFENSIVE LINE COACH JOHN SCHLARMAN

Orange Bowl-FWAA Courage Award candidate

OFFENSIVE LINE

Joe Moore Award candidate



CATS IN THE PROS

A total of nine former Kentucky Wildcats are currently on National Football League rosters, with two additional players in the CFL. Here is the list, along with their years at UK:

<u>Arizona Cardinals</u> #98 Corey Peters, DT (2006-09)

<u>Baltimore Ravens</u> #90 Za'Darius Smith, OLB (2013-14)

<u>Chicago Bears</u> #59 Danny Trevathan, LB (2008-11)

<u>Green Bay Packers</u> #18 Randall Cobb, WR (2008-10)

New Orleans Saints #75 Larry Warford, G (2009-12)

<u>New York Jets</u> #54 Avery Williamson, LB (2010-13)

<u>Pittsburgh Steelers</u> #48 Bud Dupree, OLB (2011-14) #41 Farrington Huguenin, LB (2012-15)

<u>Tennessee Titans</u> #59 Wesley Woodyard, LB (2004-07)



CATS IN THE CFL

Cory "C.J." Johnson, DT (2014-15) Winnipeg Blue Bombers

Micah Johnson, LB (2006-09)

Calgary Stampeders

- 2013: two wins (first season under Coach Mark Stoops)
- 2014: five wins
- 2015: five wins
- 2016: seven wins
- 2017: seven wins
- 2018: eight wins

UK ADEPT AT HOLDING THIRD-QUARTER LEADS

- Kentucky has won 43 of its past 45 games when staked to a lead at the end of the third quarter, dating back to a 2008 loss vs. South Carolina.
- UK is 26-2 in the Mark Stoops era when holding a third-quarter lead. The only losses were in 2016 vs. Georgia and 2017 vs. Florida. The Cats avenged the 2017 Florida defeat in 2018 by ending a 31-game losing streak to the Gators.

ACADEMIC SUCCESS

- Kentucky currently has two players on its roster who have already earned their undergraduate degrees in David Bouvier and Adrian Middleton.
- Twelve Wildcats (George Asafo-Adjei, Dorian Baker, Blake Best, Miles Butler, C.J. Conrad, Tymere Dubose, Mike Edwards, Lonnie Johnson, Bunchy Stallings, Calvin Taylor, Darius West and Tristan Yeomans) are all

- expected to graduate in December with their undergraduate degrees
- Last season, Kentucky had 20 total graduates, including three who earned a master's degree (Dylan Greenberg, Jacob Hyde, Austin MacGinnis).
- Last season, UK had 27 players on the 2017 SEC Fall Academic Honor Roll.
- Several players have strong cume GPAs over their academic careers, including Miles Butler (4.0), Brayden Berezowitz (4.0), Bryan Berezowitz (4.0), Luke Fortner (3.965), Brett Slusher (3.881), Donald Smith (3.690) and David Bouvier (3.564).



THREE WILDCATS DO SERVICE WORK IN **ETHIOPIA**

• In May of 2018, three Wildcats, offensive tackle George Asafo-Adjei, offensive guard Bunchy Stallings and long snapper Tristan Yeomans, were chosen by the athletic department to

- participate in a service/educational trip to the Ethiopia. During the week-long trip, they interacted with residents of impoverished communities, visited and helped paint a preschool, constructed wooden shoe-shining boxes, delivered blankets to widows.
- UK has taken football student-athletes to Ethiopia on a service trip since 2011. Due to the state department's travel ban to Ethiopia in 2017, the Cats visited the Dominican Republic.

2011: Stuart Hines, Danny Trevathan

2012: Mikie Benton, Matt Smith, Larry Warford

2013: Kevin Mitchell, Jonathan George, Avery Williamson

2014: Alvin "Bud" Dupree, Landon Foster, **Braylon Heard**

2015: Austin MacGinnis, Marcus McWilson, Alex Montgomery

2016: Greg Hart, De'Niro Laster, Courtney Love

*2017: Jordan Bonner, C.J. Conrad, Denzil Ware (Dominican Republic)

2018: George Asafo-Adjei, Bunchy Stallings, Tristan Yeomans

ELEVEN-YEAR OLD LUKE KLAUSING SIGNS WITH UK FOOTBALL

- Head coach Mark Stoops announced the signing of 11-year-old wide receiver Luke Klausing of St. Agnes Catholic School in Louisville, Kentucky to a national letter of intent on
- Klausing was named the newest member the Kentucky football team during an inspirational Team IMPACT Signing Day celebration at Kroger Field. The event was sponsored by Vertex Pharmaceuticals.
- Klausing is one of 30,000 patients in the United States living courageously with cystic fibrosis (CF), a disease predominantly diagnosed in children by the age of 2. He was diagnosed at five days old. By sponsoring Signing Days of children with CF, Vertex Pharmaceuticals helps spread awareness for the disease—and the life-long, positive effects Team IMPACT has on these children.
- Team IMPACT is a national nonprofit that connects children facing serious and chronic illnesses with local college athletic teams, forming lifelong bonds and life-changing outcomes. Through the support of Vertex Pharmaceuticals, children who have CF, like Luke sign with local college athletic teams and become an official member of the team to support the child's physical, social and emotional needs. By being a part of the Kentucky Football program, Luke will attend Wildcats practices, games, team dinners, events and more.
- His bio is located in the Player Bio section of the game notes.









COUCH NAMED TO COLLEGE FOOTBALL HOF BALLOT

Former Kentucky quarterback Tim Couch has been named to the 2019 ballot for induction into the College Football Hall of Fame, the National Football Foundation (NFF) & College Hall of Fame announced. Couch is one of 76 players and six coaches from the Football Bowl Subdivision and 100 players and 32 coaches from the divisional ranks.

- A storied name of the Kentucky program, Couch, was the team's quarterback from 1996-98. After giving up his senior season of eligibility, he was drafted as the No. 1 pick by Cleveland in the 1999 NFL Draft. In 1998, the junior quarterback was named a first-team All-American and consensus Southeastern Conference Player of the Year. Couch completed 400 of 553 passes for 4,275 yards and 36 touchdowns and led the nation in pass completions while ranked second in completion percentage, passing yardage and touchdown passes, and fourth in total offense. After guiding the Wildcats to the Outback Bowl, UK's first New Year's Day bowl appearance in 47 years, Couch finished fourth in Heisman Trophy balloting. He was also a finalist for the Davey O'Brien National Quarterback Award as a junior and sophomore. His breakout sophomore campaign featured 363 of 547 passes completed for 3,884 yards and 37 touchdowns while leading the nation in pass attempts, completions, yardage, and completion percentage. Also during his sophomore year, Couch earned second-team All-SEC honors and finished ninth in Heisman voting. He played in seven games as a true freshman, with two starts. Career wise, Couch completed 795 passes on 1,184 attempts for 8,435 yards and 74 touchdowns. The legend ended his career with seven NCAA records, 14 SEC records, and 26 school records
- The announcement of the 2019 Class will be made Monday, Jan. 7, 2019, in Santa Clara, Calif.
 The city is serving as the host for the CFP National Championship, which will be played later
 that day at Levi's Stadium.

KENTUCKY'S YOUNGSTOWN BOYS

 As a neighbor of Pittsburgh, a.k.a. Steel City USA, Youngstown, Ohio has a reputation as a blue collar community defined by hard work and relationships forged over generations that are stronger than steel. Kentucky's football program is, in many ways, defined by that bond as it creates a southern alumni club from Youngstown, the hometown of head coach Mark Stoops and several other key members of the program. Below is a list of staffers and players from Youngstown, Ohio:

Mark Stoops - Head Coach (Cardinal Mooney)

Vince Marrow - Recruiting Coord./Tight Ends (Cardinal Mooney)

Steve Clinkscale - Defensive Backs (Chaney)

Frank Buffano - Director of Operations (Cardinal Mooney)

Lynn Bowden Jr. - Wide Receiver (Warren Harding)

Jordan Jones - Linebacker (Cardinal Mooney)

Tymere Dubose - Defensive Tackle (Youngstown Christian)

DID YOU KNOW?

- This is the 128th season of intercollegiate football for Kentucky.
- A picture of longevity, UK Equipment Manager Tom Kalinowski is in his 41st season in that role. A group of former players, staff members and current UK coaches pitched in during the summer of 2017 to surprise him with a new Ford Escape.
- The Kentucky cheerleaders have won an unprecedented 23 national cheerleading championships, including 19 of the last 23, at the annual Universal Cheerleaders Association championships.

- Kentucky is one of only 10 schools that have won an NCAA men's basketball championship while also having a claim on a national championship in football.
- UK is one of only seven universities in the U.S. that have programs in agriculture, engineering, law, medicine and pharmacy on a single campus.

RICH BROOKS NAMED UK'S LEGEND

- Former UK head coach Rich Brooks was named to the 2018 AT&T SEC Football Legends class, an assemblage of former football standouts who will be honored at events surrounding the SEC Football Championship Game in Atlanta in December.
- Rich Brooks guided the Kentucky football fortunes for seven years from 2003-09 and is the only head coach in UK history to guide the Wildcats to postseason bowl games in four consecutive years and win three straight bowls. The streak began in 2006 with a stunning upset of Clemson in the Music City Bowl. The 2007 season was highlighted by a Top-10 ranking, a victory over No. 1 (and eventual national champion) LSU and was capped by a bowl victory over Florida State. Following the 2008 season, UK defeated East Carolina in the Liberty Bowl. In his final season in 2009, Brooks was named SEC Coach of the Year by CollegeFootballNews.com. With the Wildcats reflecting the toughness shown by their head coach, in his last four seasons he led UK to 12 fourth-quarter comeback wins. Prior to joining Kentucky, Brooks served as head coach for the St. Louis Rams of the NFL and the University of Oregon.
- The class will be honored at the 2018 SEC Football "Weekend of Champions" Nov. 30-Dec. 1 in Atlanta, Ga, highlighted by the annual SEC Legends Dinner presented by AT&T on Fri., Nov. 30 at the Hyatt Regency in Atlanta. The group will also be recognized prior to the SEC Football Championship Game, which will be held at the new Mercedes-Benz Stadium on Sat., Dec. 1.



KROGER FIELD

On game day, Kroger Field often becomes the third-largest city in Kentucky.



- Since its opening in 1973, Kentucky has played 299 games within the friendly confines of newly-named Kroger Field. UK has a 162-133-4 record (.548), 26-17 under Mark Stoops.
- UK had its first sellout of the season with 63,081 -- third-largest since the 2015 renovation -- for the South Carolina game.
- The second sellout came against Georgia.
 The 63,543 fans set a new record for Kroger Field since the renovation in 2015.
- Since the 1999 expansion, UK has averaged 62,382 fans per game and ranked in the nation's top 30 teams in attendance in 14 of the last 16 season. Both the single game and season attendance record has been broken in recent years.
- The playing surface is named C.M. Newton Grounds at Kroger Field in honor of the former UK Director of Athletics.

KROGER FIELD

Commonwealth Stadium was renamed to Kroger Field in May of 2017. The agreement-which is between Kroger and JMI Sports, UK's multimedia rights partner-- begins at approximately \$1.85 million annually with a term of up to 12 years. With the partnership, Kroger becomes the Official Fuel Partner of the University of Kentucky and the Official Grocery Partner of Move-In at UK while also providing additional engagement opportunities with UK students. Per the agreement,

Kroger is also the Official Nutrition and Pharmacy Partner of UK Athletics. Kroger Field was transformed into a state-ofthe-art facility after a \$126-million reinvention which was completed prior to the 2015 season. The project was handled by HNTB. The outside of the stadium underwent a dramatic external facelift, receiving a modern look, but one that remained uniquely Kentucky. Inside, the capacity of Kroger Field was reduced over the course of the two-year project to approximately 61,000, but the value of all remaining seats were increased, from the top of the upper deck to front-row seats at midfield. Concourses were revamped and widened throughout the stadium with improved concessions, restrooms and security. Players and coaches reaped the benefits of the new Kroger Field as well, as home-team facilities were built, and a multi-purpose recruiting room hosts future Wildcats on their on-campus visits.

FACTS AND FIGURES

<u>Seating Capacity:</u> 61,000, including the Commonwealth Suites. New bench-back seating has been installed in the South upper level of Kroger Field.

<u>Playing Field:</u> UK switched from natural grass to synthetic turf for the 2015 season. Other SEC schools with a turf surface are: Arkansas, Mississippi State, Missouri and Vanderbilt.

<u>Video Boards:</u> Video boards by Daktronics measuring at 39 by 79 feet, each, bring a total of 6,162 square feet of video capability. The video boards put UK among the nation's leaders in video square footage. The interior seating bowl also has LED ribbon boards.

<u>Sound System:</u> Sportsound system delivers pounding bass energy, smooth mid- and highrange frequencies, and high-impact entertainment. Components of the sound system include a main speaker cluster behind the end zone, under-balcony speakers and concourse speakers.

GAME DAY EXPERIENCES

The "Cat Walk" on Talbott Todd Way: With the unveiling of the new \$45 million Kentucky Football Training Facility in August of 2016, the headquarters of the program moved next door to Kroger Field. That means the Cat Walk presented by Chevy will still begin outside Gate 1 two hours and 15 minutes prior to kickoff, but the team roceeds past Gate 1 and between Kroger Field and Nutter Field House which has been dedicated to former Wildcat Talbott Todd (1963-65). Todd, who passed away from ALS in August of 2017, was an avid supporter of the program. From Talbott Todd Way the team will walk to the locker room in the Joe Craft Kentucky Football Training Facility.

<u>Pregame concerts</u>: The Kentucky Football Pregame Concert Series has returned for the 2018 season. Concerts will begin on the stage outside Gate 12 immediately following the Cat Walk and last until 30 minutes prior to kickoff. The Cat Walk takes place two hours and 15 minutes prior to kickoff.

Coca Cola Fan Zone: Fans of all ages, but especially the younger Wildcats, will enjoy playing at the Fan Zone located in Nutter Field House. It will have inflatable games, free posters, face tattoos and more, available two hours before kickoff.

TOP ATTENDANCES FOR KROGER FIELD

- L. 63,543 Georgia, 2018
- 2. 63,407 Auburn, 2015
- 3. 63,380 EKU, 2015
- 4. 63,081 South Carolina, 2018
- 5. 63,040 Florida, 2015







WHEN WAS THE LAST TIME ...

KENTUCKY

SCORED 40 POINTS: 48 VS. MURRAY STATE, SEPT. 15, 2018

Scored 50 points: 62 vs. New Mexico State, Sept. 17, 2016

Scored 60 points: 62 vs. New Mexico State, Sept. 17, 2016

Scored 70 points: 77 vs. Texas El-Paso, Sept. 7, 2002

Scored 80 points: 83 vs. North Dakota, Nov. 18, 1950

Shut Out an Opponent: vs. Miami (42-0), Sept. 5, 2009

SHUT OUT AN OPPONENT IN THE 2ND HALF: AT MISSOURI, OCT. 27, 2018

SCORED ON FIRST SERIES: TD, AT MISSOURI, OCT. 27, 2018

Scored on first play from scrimmage of game: at Louisville, Nov. 26, 2016

SCORED A TD ON FIRST SERIES: VS. MIDDLE TENNESSEE, NOV. 17, 2018

HAD 25 FIRST DOWNS: 28 VS. MISSISSIPPI STATE, SEPT. 22, 2018

Had 30 First Downs: 30 vs. Mississippi State, Oct. 25, 2015

HAD 250 YARDS RUSHING: 280 VS. VANDERBILT, OCT. 20, 2018

HAD 300 YARDS RUSHING: 303 AT FLORIDA, SEPT. 8, 2018

Had 400 yards rushing: 443 vs. Tennessee, Nov. 13, 2016 Had below 50 yards rushing: 48 vs. Florida, Sept. 28, 2013

Had 300 yards passing: 352 at Louisville, Nov. 26, 2016

Had 400 yards passing: 401 vs. Mississippi State, Oct. 25, 2014

HAD BELOW 50 YARDS PASSING: 18 VS. VANDERBILT, OCT. 20, 2018

Had 300 yards rushing and passing: (381/311) vs. New Mexico State, Sept. 17, 2016

HAD 500 YARDS TOTAL OFFENSE: 528 VS. MURRAY STATE, SEPT. 15, 2018

Had 600 yards total offense: 635 vs. Tennessee, Nov. 13, 2016 HAD BELOW 200 YARDS TOTAL OFFENSE: 178 AT TEXAS A&M, OCT. 6, 2018

HELD OPP. BELOW 100 YARDS RUSHING: 99, VS. MIDDLE TENNESSEE, NOV. 17, 2018

Held opp. below 50 yards rushing: 13 vs Eastern Michigan, Sept. 30, 2017

Held opp. below 100 yards passing: 27 vs. Austin Peay, Nov. 19, 2016

Held opp. below 50 yards passing: 27 vs. Austin Peay, Nov. 19, 2016

Held opponent below 200 yards total offense: 139 vs. Vanderbilt, Sept. 27, 2014

Held opp. below 100 yards total offense: 91 vs. Vanderbilt, Nov. 16, 1996

Recorded a safety: at Mississippi State, Nov. 24, 2013

Recorded zero penalties: vs. Auburn, Oct. 17, 2009

HAD A PLAYER WITH 30 RUSH ATTEMPTS: 32 BY BENNY SNELL VS. VANDERBILT, OCT. 20, 2018

HAD A PLAYER RUSH FOR 100 YARDS: BENNY SNELL (116) VS. MTSU, NOV. 17, 2018

HAD 2 PLAYERS RUSH FOR 100 YARDS: BENNY SNELL (175) AND TERRY WILSON (105) AT **FLORIDA, SEPT. 8, 2018**

Had 2 players rush for 175 yards or more: Benny Snell (192) and Boom Williams (182) vs. Missouri, Oct. 29, 2016

HAD 2 PLAYERS RUSH FOR 100 YARDS OR MORE IN CONSECUTIVE GAMES: BENNY SNELL AND A.J. ROSE VS. CENTRAL MICHIGAN (SEPT. 1, 2018); SNELL AND TERRY WILSON AT FLORIDA (SEPT. 8, 2018).

HAD A PLAYER RUSH FOR 100 YARDS IN CONSECUTIVE GAMES: BENNY SNELL (VS. CENTRAL MICHIGAN, 9/1/18, AND AT FLORIDA, 9/8/18)

Had a player rush for 100 yards in four consecutive games: Derrick Locke, 2010

Had a true freshman rush for 100 yards: 152 by Benny Snell vs. Austin Peay, Nov. 19, 2016

Had a player rush for 200 yards: 211, Benny Snell vs. Louisville, Nov. 25, 2017

Had 4 players with 50+ yards rushing in the same game: 5 vs. Tennessee, Nov. 12, 2016 HAD A PLAYER WITH 3 RUSHING TOUCHDOWNS: 3 BY BENNY SNELL VS. MISSISSIPPI STATE,

SEPT. 22, 2018

HAD A PLAYER WITH 4 RUSHING TOUCHDOWNS: 4 BY BENNY SNELL VS. MISSISSIPPI STATE, **SEPT. 22, 2018**

Had a player with 50 pass attempts: 60 by Maxwell Smith, vs. WKU, Sept. 15, 2012

Had a player with 60 pass attempts: 60 by Maxwell Smith, vs. WKU, Sept. 15, 2012 Had a player with 30 pass completions: 37 by Maxwell Smith, vs. WKU, Sept. 15, 2012

Had a player with 300 passing yards: 338 by Stephen Johnson at Louisville, Nov. 26, 2016

Had 2 players pass for 100 yards: Maxwell Smith (109), Jalen Whitlow (105)

vs. Louisville, Sept. 14, 2013

Had a player with 3 or more touchdowns passes: 3 by Stephen Johnson vs. Florida, Sept. 23, 2017

Had a player with 2 passing touchdowns and 2 rushing touchdowns: Patrick Towles, vs. Mississippi State, Oct. 25, 2014

HAD A PLAYER WITH 10+ RECEPTIONS: 13 BY LYNN BOWDEN JR. AT MISSOURI, OCT. 27, 2018 HAD A PLAYER WITH 100 YARDS RECEIVING: 166 BY LYNN BOWDEN JR. AT MISSOURI, Ост. 27, 2018

Had a player with consecutive 100-yard receiving games: Jeff Badet, 2 (10/22-10/29/16) Had 2 players with 100 yards receiving: 116 by Matt Roark and 102 by La'Rod King, vs. Ole Miss, Nov. 5, 2011

Had a player with 3 touchdown receptions: 3 by C.J. Conrad vs. New Mexico State, Sept. 17, 2016

Had a player with 100 rushing and 100 receiving yards in the same game: Rafael Little (132 rushing, 114 receiving) vs. Vanderbilt, Nov. 11, 2006

HAD A 100-YARD PASSER AND A 100-YARD RUSHER IN THE SAME GAME: TERRY WILSON (151 PASSING YARDS, 105 RUSHING) VS. FLORIDA, SEPT. 22, 2018

Had a 100-yard rusher and a 100-yard receiver in the same game: Benny Snell (117

rush), Garrett Johnson (111 receiving), vs. Missouri, Oct. 7, 2017

Had a player score a TD by rushing and receiving in the same game: Boom Williams vs. Missouri, Oct. 29, 2016

Had a player throw a TD pass and score a rushing and receiving TD in the same game: Randall Cobb vs. Auburn, Oct. 9, 2010

Had a player throw at least two TD passes and score a rushing TD in consecutive games: Patrick Towles in 2015

Had a player throw a TD pass, score a receiving TD and score on a punt return for a TD in the same game: Randall Cobb vs. WKU, Sept. 11, 2010

Had a player return a kickoff for a TD: Derrick Locke (100 yards) vs. Louisville, Sept. 19, 2009

HAD A PLAYER RETURN A PUNT FOR A TD: LYNN BOWDEN JR. (67 YARDS) AT MISSOURI, Ост. 27, 2018

HAD A PLAYER RETURN AN INTERCEPTION FOR A TD: MIKE EDWARDS, 66 YARDS, VS. MIDDLE TENNESSEE, Nov. 17, 2018

HAD A PLAYER RECOVER/RETURN A FUMBLE FOR A TD: DARIUS WEST, AT TEXAS A&M (40 YARDS), SEPT. 8, 2018

Had two defensive TDs in the same game: Mike Douglas (fumble) and Fred Tiller (interception) vs. Louisville, Nov. 29, 2014

HAD A PLAYER RECOVER TWO FUMBLES IN ONE GAME: JOSH ALLEN VS. GEORGIA, NOV. 3, 2018

Had a player block a punt: Josh Paschal vs. Eastern Michigan, Sept. 30, 2017 HAD A PLAYER BLOCK A FIELD GOAL: DARIUS WEST AT MISSOURI, OCT. 27, 2018

Had a player block a PAT: Lonnie Johnson Jr. vs. Eastern Kentucky, Sept. 9, 2017

Had a player return a blocked FG for a TD: David Jones (57 yards) vs. Vanderbilt, Nov. 15, 2008

Had a player return a blocked punt for a TD: Andrew Hopewell (6 yards), vs. Arkansas, Nov. 1, 2006

Had a player score a TD on a fake field goal: Joe Mansour (25 yards), vs. Florida, Sept. 28, 2013

Had a field goal of 50 yards or more: Austin MacGinnis (53 yards) vs. Missouri, Oct. 7,

PLAYED AN OVERTIME GAME: AT TEXAS A&M, OCT. 6, 2018 - (L, 14-20)

Won an overtime game: vs. EKU, Oct. 3, 2015 - (W, 34-27)

WON A GAME ON THE LAST PLAY OF REGULATION AS TIME EXPIRED: 15-14 AT MISSOURI, OCT. 27, 2018 (2-YARD TD PASS)

OPPONENT

Scored 40 points: 44 by Louisville, Nov. 25, 2017

Scored 50 points: 52 by Tennessee, Oct. 31, 2015

SCORED 10 OR LESS POINTS: 7 BY VANDERBILT, OCT. 20, 2018

Shut Out Kentucky: 0-40 by Vanderbilt, Nov. 3, 2012

SHUT OUT KENTUCKY IN 2ND HALF: BY SOUTH CAROLINA, SEPT. 29, 2018

RUSHED FOR 300 YARDS: 331 BY GEORGIA, NOV. 3, 2018

Passed for 300 yards: 308 by Vanderbilt, Nov. 11, 2017

Had 500 yards of total offense: 562 by Louisville, Nov. 25, 2017

Recorded a safety: Louisville, Aug. 31, 2008

Blocked a Kentucky punt: Southern Miss, Sept. 3, 2016

Blocked a Kentucky field goal: Florida, Sept. 25, 2010

Blocked a Kentucky PAT: at Vanderbilt, Nov. 16, 2013

Had a player with 30 rush attempts: 32, Justin Jackson (Northwestern), Dec. 29, 2017 HAD A PLAYER WITH 100 YARDS RUSHING: 156, D'ANDRE SWIFT, 115 ELIJAH HOLIFIELD

(GEORGIA), Nov. 3, 2018 Had a player with 200 yards rushing: 252 by Anthony Dixon (MSU), Oct. 31, 2009

HAD TWO PLAYERS WITH 100 YARDS RUSHING: 156, D'ANDRE SWIFT, 115, ELIJAH HOLFIELD (GEORGIA), Nov. 3, 2018

Had a player with 40 pass attempts: 43 by Kyle Shurmur (Vanderbilt, Nov. 11, 2017) Had a player with 25 pass completions: 30 by Kyle Shurmur (Vanderbilt, Nov. 11, 2017) Had a player with 300 yards passing: 308 by Kyle Shurmur (Vanderbilt, Nov. 11, 2017) Had two players with 100 yards passing: 183 by Aaron Murray and 189 by Hutson

Mason (Georgia), Nov. 23, 2013 Had a player with 10 pass receptions: 10, Ryan Markush (EKU), Sept. 9, 2017

Had a player with 100 yards receiving: 129, Emanuel Hall (Missouri), Oct. 7, 2017 Had a player with 200 yards receiving: 216 by Demarcus Robinson (Florida), Sept. 13, 2014

Had two players with 100 yards receiving: 111, Korey Robertson and 103, Quez Watkins (Southern Miss), Sept. 2, 2017

Had a player return a kickoff for a TD: Evan Berry (UT), 100 yards, Oct. 31, 2015 Had a player return a punt for a TD: Cameron Sutton (UT), 84 yards, Oct. 31, 2015 Had a player return a blocked FG for a TD: Neiko Thorpe (69 yards) vs. Auburn, Oct. 17, 2009 Had a player return a blocked punt for a TD: Chris Rainey (23 yards) vs. Florida,

Sept. 26, 2009 Had a player return an interception for a TD: Kyle Queiro (Northwestern), 26 yards, Dec. 29, 2017

HAD A PLAYER RETURN A FUMBLE FOR A TD: DEVONNI REED (CENTRAL MICHIGAN), 20 YARDS, SEPT. 1, 2018



HEAD COACH MARK STOOPS / SIXTH SEASON / IOWA, 1989



Mark Stoops likes to challenge his team to do things that have never been done at the University of Kentucky, or, haven't been done in a long time. His Wildcats are responding nicely to that challenge.

Since Stoops took over as coach of the Cats in 2013, UK is the only school in the nation that has tied or improved its win total in each of the last six seasons.

That steady progression has culminated in multiple achievements:

- From 2016-18, UK has won at least seven games and finished at least .500 in the Southeastern Conference each season. It's the first time UK has won seven games and finished at least .500 in the league in three consecutive seasons since 1949-51.
- The Wildcats placed second in the SEC Eastern Division in 2016 and 2018, the team's best finishes since the league split into divisions in 1992.
- UK's 2016-17-18 bowl appearances will mark only the third time in school history that the school has earned bowl bids in at least three consecutive seasons.
- · UK won three road games last season, the first time that has happened since 2009.
- Since 2016, the Wildcats are 10-5 in games decided by eight points.

The methodical advancement made by Stoops' teams is a reflection of the coach's rock-steady work ethic, tireless recruiting, and ability to adapt.

Stoops' ability to adjust when necessary shone its brightest at the beginning of the 2016 season. After losing the first two games of the schedule, and seeing his starting quarterback out for the season with an injury, and seeing his defense struggle in the early stages, Stoops didn't retreat. The Wildcat coach chose determination over despair and went back to work.

Stoops re-tooled the offense with then-backup quarterback Stephen Johnson, going to a more physical, ground-based attack. With a history of success as a defensive coordinator, Stoops returned to his roots by becoming more involved with the planning and play-calling on that side of the ball.

The results? The Wildcats went 7-3 in the last 10 regular-season games, topped by a win at No. 11-ranked Louisville and their inaugural appearance in the TaxSlayer Bowl. Stoops was named SEC Coach of the Year runner-up by Athlon Sports.

Returning the Wildcats to the bowl scene again last season, Stoops' progress at Kentucky continues his history of coaching success.

Stoops came to Kentucky from Florida State, where he was defensive coordinator from 2010-12. He inherited a unit a unit ranked 108th in the nation in total defense and turned it into one of the nation's best. In the 2012 season, the Seminoles were second in the nation in total defense, allowing 254.1 yards per game, and sixth nationally in scoring defense at 14.7 points per game. Playing well against the run and the pass, FSU was third in the country in



STOOPS AND CO. MAKING A HIT IN RECRUITING

In just five seasons at the helm of the Kentucky football program, head coach Mark Stoops and his staff have been making noise on the recruiting trail. Kentucky's five classes under Stoops have ranked in the top 50 by all four major recruiting services. Below is a look at UK's recruiting success under Stoops and Co.

Outlet	2013	2014	2015	5016	2017	2018
Rivals	#29	#17	#35	#29	#26	#30
ESPN	#36	#20	#43	#34	#30	#36
247Sports	#41	#23	#38	#34	#29	#38
Scout.com	#38	#21	#45	#39	#35	#44

rushing defense and led the nation in pass defense. FSU led the ACC in seven defensive categories. Stoops also coached the defensive backs under head coach Jimbo Fisher.

Eight Seminoles on defense earned 2012 All-ACC honors, including four first-team selections, highlighted by one of the nation's top defensive end duos in Bjoern Werner and Cornellius Carradine, who combined for 24 sacks and 31 tackles for loss. Werner was a finalist for the 2012 Bronko Nagurski Award as the National Defensive Player of the Year and was among the national leaders in sacks with 13. Stoops also coached cornerback Ronald Darby to ACC Defensive Rookie of the Year.

The Seminoles' prowess was a continuation of the 2011 season, when Stoops' defenders led the nation in fewest yards allowed per carry (2.3), ranked fourth in the nation in total defense (275 yards per game), second in rushing defense (82.7 ypg), fourth in scoring defense (15.1 points per game), and eighth in tackles for loss (8.6 per game) and quarterback sacks (3.1 per game). FSU led the ACC in eight defensive categories.

Stoops overhauled the Florida State defense in 2010, his first season as defensive coordinator. The Seminoles gave up 19.6 points per game, third-best in the ACC and 20th nationally. FSU ranked 42nd nationally in total defense that season; in contrast, the team was 108th nationally in total defense and 94th in scoring defense in 2009, the year before Stoops' arrival. FSU improved its overall defense by more than 80 yards per game, primarily by limiting opponents to 75 fewer rushing yards per game. The Seminoles ranked third in the nation in quarterback sacks and were 21st in tackles for loss. In the secondary, Stoops coached Xavier Rhodes to ACC Defensive Rookie of the Year honors and National Defensive Freshman of the Year accolades.

During Stoops' three seasons, FSU went 10-4, 9-4 and 12-2, including wins over South Carolina in the 2010 Chick-fil-A Bowl, Notre Dame in the 2011 Champs Sports Bowl and Northern Illinois in the 2013 Orange Bowl.

Stoops was defensive coordinator and DBs coach at Arizona from 2004-09, working for his brother, Mike, who was head coach of the Wildcats. During Mark's time there, Arizona's

records improved steadily, going 3-8, 3-8, 6-6, 5-7, 8-5 and 8-5. The Wildcats advanced to the Las Vegas Bowl and Holiday Bowl during the last two years. Mark and Mike are also brothers of Bob Stoops, retired in 2017 after 18 years as the Sooners' head coach. The eldest Stoops brother, Ron Jr., is special teams coordinator at Youngstown State.

Stoops inherited an Arizona unit that was 109th in the nation in total defense and 107th in scoring defense in 2003, the year before he arrived. By the end of his term at Arizona, the Wildcats ranked in the nation's top 25 in total defense his final two seasons and ranked as high as 33rd in scoring defense.

Prior to Arizona, Stoops coached the defensive backs three years at Miami (Fla.). The 2001 national champion Hurricanes led the nation in pass efficiency defense, scoring defense and turnover margin. That team also established a school record with 27 interceptions and 45 total takeaways.

Stoops' 2002 secondary led the nation in pass defense and pass efficiency defense. Despite having to replace all four starters in the defensive backfield, the 2003 team led the nation in pass defense. In his three seasons, Miami went 35-3, including the 12-0 Rose Bowl title campaign, plus appearances in the Fiesta and Orange bowls. Ten Miami defensive backs who played at least one season under Stoops were eventually selected in the National Football League draft – seven in the first round.

Stoops got his first experience in leading a defense as co-defensive coordinator at Houston in the 2000 season. He coached the secondary at Wyoming from 1997-99 and the Cowboys notched three straight winning seasons. A highlight of his time there was a school-record 24 interceptions in the '97 season. His first full-time coaching job was in 1996 at South Florida, helping USF in the start-up of its program before the Bulls had their first kickoff in '97.

Stoops has recruited and developed numerous outstanding defensive backs, many of whom went on to National Football League careers. Among the notables are Antoine Cason and Michael Johnson at Arizona, Miami's Philip Buchanon, Kelly Jennings, Brandon Meriweather, Ed Reed, Antrel Rolle, Mike Rumph and Sean Taylor and Wyoming's Brian Lee.

Most Wins By A Head Coach, School History

- 1. 60 Paul "Bear" Bryant (1946-1953)
- 2. 47 Fran Curci (1973-1981)
- 3. 41 Jerry Claiborne (1982-1989)
- 4. 41 Blanton Collier (1954-1961)
- 5. 39 Rich Brooks (2003-2009)
- 6. 34 Mark Stoops (2013-Present)
- 7. 32 Harry Gamage (1927-1933)
- 8. 26 Bill Curry (1990-1996)

Most Wins By A Head Coach At Kroger Field

- 1. 32 Jerry Claiborne (1982-1989)
- 2. 29 Fran Curci (1973-1981)
- 3. 26 Mark Stoops (2013-Present)
 - 25 Rich Brooks (2003-2009)
- 5. 21 Bill Curry (1990-1996)

STOOPS VS. ALL OPPONENTS

Opponent	Record
Alabama	0-2
Alabama State	1-0
Auburn	0-1
Austin Peay	1-0
Central Michigan	1-0
Charlotte	1-0
Eastern Kentucky	2-0
Eastern Michigan	1-0
Florida	1-5
Georgia	0-6
Georgia Tech	0-1
Louisiana-Lafayette	1-0
Louisiana-Monroe	1-0
Louisville	1-4
LSU	0-1
Miami (Ohio)	1-0
Middle Tennessee	1-0
Mississippi State	2-4
Missouri	4-2
Murray State	1-0
New Mexico State	1-0
Northwestern	0-1
Ohio	1-0
Ole Miss	0-1
South Carolina	5-1
Southern Miss	1-1
Tennessee	1-5
Tennessee-Martin	1-0
Texas A&M	0-1
Vanderbilt	4-2
Western Kentucky	0-1
Totals:	34-39

Stoops was raised in Youngstown, Ohio. As did brothers Bob and Mike, Mark played in the secondary at the University of Iowa for Hall of Fame coach Hayden Fry. He participated in four bowl games as a player. Fry hired Stoops as a graduate assistant coach at Iowa in the 1990 and '91 seasons. The Hawkeyes won the 1990 Big Ten title and played in the Rose Bowl, duplicating feats Stoops also achieved as a player. Stoops went on to coach four years in high school before entering the collegiate ranks.

Mark and his wife, Chantel, have two sons, Will and Zack.



Year	School	Position	W-L	Bowl
1990	Iowa	Graduate Assistant	8-4	Rose
1991	Iowa	Graduate Assistant	10-1-1	Holiday
1992-95	Nordonia HS	Defensive Backs		
1996	South Florida	Defensive Backs	0-0	
1997	Wyoming	Defensive Backs	7-6	
1998	Wyoming	Defensive Backs	8-3	
1999	Wyoming	Defensive Backs	7-4	
2000	Houston	Co-Defensive Coord., Safeties	3-8	
2001	Miami (Fla.)	Defensive Backs	12-0	Rose
2002	Miami (Fla.)	Defensive Backs	12-1	Fiesta
2003	Miami (Fla.)	Defensive Backs	11-2	Orange
2004	Arizona	Defensive Coordinator, DBs	3-8	
2005	Arizona	Defensive Coordinator, DBs	3-8	
2006	Arizona	Defensive Coordinator, DBs	6-6	
2007	Arizona	Defensive Coordinator, DBs	5-7	
2008	Arizona	Defensive Coordinator, DBs	8-5	Las Vegas
2009	Arizona	Defensive Coordinator, DBs	8-5	Holiday
2010	Florida State	Defensive Coordinator, DBs	10-4	Chick-fil-A
2011	Florida State	Defensive Coordinator, DBs	9-4	Champs Sports
2012	Florida State	Defensive Coordinator, DBs	12-2	Orange
2013	Kentucky	Head Coach	2-10	
2014	Kentucky	Head Coach	5-7	
2015	Kentucky	Head Coach	5-7	
2016	Kentucky	Head Coach	7-6	TaxSlayer
2017	Kentucky	Head Coach	7-6	Music City

STOOPS' IMPROVEMENTS **AS DEFENSIVE COORDINATOR**

* indicates the season before Stoops arrived

	ARIZO	NA - NA	ATIONA	L RANK	INGS
	Total Defense	Scoring Defense	Rush Defense	Pass Defense	Pass Efficiency Def.
2003*	109	107	84	112	112
2004	61	55	30	101	83
2005	86	64	93	72	66
2006	49	35	42	69	62
2007	53	59	47	71	33
2008	24	33	39	23	14
2009	25	53	29	33	37

FL	ORIDA	STATE	- NATIO	DNAL RA	ANKINGS
	Total Defense	Scoring Defense	Rush Defense	Pass Defense	Pass Efficiency Def.
2009*	108	94	108	77	110
2010	42	20	29	71	37
2011	4	4	2	20	25
2012	2	7	4	6	4





ASSISTANT COACHES

STEVE CLINKSCALE

DEFENSIVE BACKS

Clinkscale has two safeties and three cornerbacks who started at least five games last season, along with several additional returning lettermen. Senior safety Mike Edwards was named first-team All-SEC by Phil Steele's College Football after intercepting four passes and leading the SEC's defensive backs in tackles for the second season in a row.

2001-06	Ashland	Defensive Backs
2007	Ashland	Linebackers
2008	Western Carolina	Defensive Backs
2009	Toledo	Cornerbacks
2010-11	Toledo	Special Teams Coordinator, Cornerbacks
2012	Illinois	Cornerbacks
2013-14	Cincinnati	Defensive Backs
2015	Cincinnati	Co-Defensive Coordinator, Defensive Backs
2016-present	Kentucky	Defensive Backs



EDDIE GRAN

ASSISTANT HEAD COACH FOR OFFENSE/RUNNING BACKS

Under Gran's leadership, UK had more than 2,000 rushing yards and 2,000 passing yards in both 2016 and 2017, the first time in school history that UK has done that in back-to-back seasons. Gran guided Benny Snell to 1,333 rushing yards and 19 touchdowns last season, setting several school records en route to first-team AP All-SEC honors.

1987-88	California Lutheran	Wide Receivers
1989	Southeast Missouri	Running Backs
1989	East Carolina	Graduate Assistant
1990-91	Miami (Fla.)	Graduate Assistant
1992-93	Cincinnati	Wide Receivers
1994	Idaho State	Wide Receivers
1995-98	Ole Miss	Special Teams Coordinator, Running Backs
1999-2008	Auburn	Special Teams Coordinator, Running Backs
2009	Tennessee	Special Teams Coordinator, Running Backs
2010-12	Florida State	Associate Head Coach, Offensive Coordinator, Running Backs
2013-15	Cincinnati	Offensive Coordinator, Running Backs
2016-present	Kentucky	Assistant Head Coach for Offense, Running Backs



Matt House



Eddie Gran



DEAN HOOD

SPECIAL TEAMS COORDINATOR/ DEFENSIVE BACKS

Hood has a long history of coaching defensive backs and will work with Steve Clinkscale and that group this season. Hood's special teams blocked three kicks last season, two of which were crucial plays in Wildcat wins. UK special teams did not allow any blocked kicks nor allow a punt or kickoff return for a touchdown. Under Hood's tutelage, LB Josh Allen and DE/LB Denzil Ware earned All-SEC recognition.

1987-88	Fairmont (W.Va.)	Secondary Coach
1989	Colgate	Assistant Secondary Coach
1990-93	Glenville State (W.Va.)	Defensive Coordinator/Assistant Head Coach
1994-96	Eastern Kentucky	Secondary Coach
1997-98	Eastern Kentucky	Defensive Coordinator/ Secondary Coach
1999-2000	Ohio	Secondary Coach
2001-07	Wake Forest	Defensive Coordinator/Secondary Coach
2008-15	Eastern Kentucky	Head Coach
2016	Charlotte	Assistant Head Coach/Special Teams Coordinator/Tight Ends
2017	Kentucky	Special Teams Coord./Outside Linebackers
2018-present	Kentucky	Special Teams Coord./Defensive Backs



MATT HOUSE

DEFENSIVE COORDINATOR/ INSIDE LINEBACKERS

in his first season as defensive coordinator, House's unit kept six opponents under 100 rushing yards, the first time UK has done that since 1949. UK improved in points allowed and third-down efficiency last season. House must replace departed middle linebacker Courtney Love, but returns weakside linebacker Jordan Jones, who earned All-SEC honors in 2016.

2001-02	Michigan State	Graduate Assistant, Secondary
2003-04	North Carolina	Defensive Assistant
2005	Gardner-Webb	Defensive Line
2006-07	Buffalo	Defensive Backs, Recruiting Coordinator
2008	Carolina Panthers	Special Teams Assistant, Strength and Conditioning Assistant
2009-11	St. Louis Rams	Quality Control, Def. Assistant Linebackers
2012	Pittsburgh	Secondary
2012 2013-14	Pittsburgh Pittsburgh	Secondary Defensive Coordinator
		,
2013-14	Pittsburgh	Defensive Coordinator





DARIN HINSHAW

CO-OFFENSIVE COORDINATOR/ QUARTERBACKS

Hinshaw has worked with Eddie Gran on an offense that has generated 2,000 rushing yards and 2,000 passing yards in back-to-back seasons, the first time in school history that has been accomplished. Hinshaw is working to develop a talented but inexperienced group of quarterbacks to replace two-year starter Stephen Johnson.

1999	Central Florida	Graduate Assistant
2000	Central Florida	Quarterbacks
2001-02	Middle Tennessee	Running Backs
2003-05	Middle Tennessee	Co-Offensive Coordinator
2006	Georgia Southern	Offensive Coordinator, Quarterbacks
2007-09	Memphis	Wide Receivers
2010-11	Tennessee	Quarterbacks
2012	Tennessee	Wide Receivers
2013-15	Cincinnati	Passing Game Coordinator, Quarterbacks
2016-present	Kentucky	Co-Offensive Coordinator, Quarterbacks



DERRICK **Leblanc**DEFENSIVE LINE

LeBlanc's young defensive line played a key role in helping UK hold six opponents under 100 rushing yards, the first time UK has accomplished that feat since 1949. UK also improved points allowed and third-down efficiency last season. With no senior starters a year ago, the Wildcat line should continue to improve when looking ahead to 2018.

2000	LSU	Defensive Graduate Assistant/ Defensive Line
2001-04	Henderson State	Defensive Line
2005	Arkansas Tech	Defensive Line
2006-07	Missouri State	Defensive Line
2008-11	LSU	Assistant Strength & Conditioning Coord.
2012	Wyoming	Defensive Line
2013-14	Southern Miss	Defensive Line
2016	North Texas	Defensive Line
2017-present	Kentucky	Defensive Line



VINCE MARROW

TIGHT ENDS/ RECRUITING COORDINATOR

Marrow returns senior C.J. Conrad, who caught 16 passes and led the Wildcats with four touchdown receptions while receiving third-team All-SEC honors from Phil Steele's College Football. Marrow will work to develop depth at the position in 2018.

2005-06	Berlin (NFL Europe)	Tackles, Tight Ends
2006-07	Rhein (NFL Europe)	Tackles, Tight Ends
2008	Toledo	Tight Ends
2009	Holland HS	Head Coach
2010	Omaha (United Football League)	Tight Ends
2011-12	Nebraska	Graduate Assistant / Tight Ends
2013	Kentucky	Tight Ends
2014-present	Kentucky	Tight Ends, Recruiting Coordinator



JOHN SCHLARMAN

OFFENSIVE LINE

Schlarman's line paved the way for Benny Snell to rush for 1,333 yards and a school-record 19 touchdowns last season. Five players, center Drake Jackson, guards Bunchy Stallings and Logan Stenberg, and tackles George Asafo-Adjei and Landon Young, have been full or part-time starters during their careers.

1998-99	Bourbon County HS	Defensive Line
2000-01	Kentucky	Graduate Assistant / Offensive Line
2002	Kentucky	Graduate Assistant / Tight Ends, Offensive Line
2003-04	Campbell County HS	Head Coach
2005-06	Newport HS	Head Coach
2007-09	Troy	Offensive Line
2010-12	Troy	Offensive Line, Running Game Coordinator
2013-present	Kentucky	Offensive Line



MICHAEL **SMITH**

WIDE RECEIVERS

A 25-year coaching veteran, Smith has inherited a relatively young group of receivers following the departure of three key wideouts from last season. Dorian Baker, a starter in 2015-16, returns after missing last season because of injury. He has 88 career receptions. Junior Tavin Richardson caught 27 passes a year ago.

1993	Kansas State	Student Assistant
1995-96	Kansas State	Graduate Assistant
1997-2005	Kansas State	Running Backs
2006	Rice	Running Backs
2007	Arizona	Running Backs
2008	Arizona	Inside Wide Receivers
2009-12	Kansas State	Wide Receivers
2013-17	Arkansas	Wide Receivers
2018-present	Kentucky	Wide Receivers



BRAD WHITE

OUTSIDE LINEBACKERS

White joined the staff in February after spending six seasons with the NFL's Indianapolis Colts. Senior Josh Allen, an All-SEC pick a year ago, will lead this group into the 2018 season while White works to develop a set of young, talented outside backers.

2007-08	Wake Forest	Defensive Graduate Assistant
2009	Murray State	Safeties
2010-11	Air Force	Inside Linebackers
2012-13	Indianapolis (NFL)	Defensive Quality Control
2014	Indianapolis (NFL)	Assistant Linebackers
2015-17	Indianapolis (NFL)	Outside Linebackers
2018-present	Kentucky	Outside Linebackers







KENTUCKY 35, CENTRAL MICHIGAN 20

SEPT. 1. 2018 • LEXINGTON, KY KROGER FIELD (49.138)



Looking ripe for an upset because it kept coughing up the football, Kentucky eventually tightened its grip on it as well as Central Michigan.

The Wildcats' depth on both sides of the ball also helped them avoid a potential disaster.

A.J. Rose and Benny Snell, Jr. each rushed for two touchdowns, Gunnar Hoak came off the bench to throw the go-ahead TD pass and Kentucky overcame four first-half turnovers to beat Central Michigan 35-20 in its season opener.

For a while the upset-minded Chippewas seemed poised to make the Wildcats their third Power Five victim in as many

seasons by building a 17-7, second-quarter lead and scoring all their points off two interceptions and two fumbles. Kentucky rallied with two TDs over the final four minutes of the half, including Hoak's 24-yard scoring pass to David Bouvier for a 21-20 edge with 14 seconds remaining.

Kentucky shut out CMU from there, limiting the Mid-American Conference team to 97 second-half yards while outgaining them 427-255 overall to improve to 7-0 in the series.

The Wildcats' offense in particular used strength in numbers to overcome those self-inflicted setbacks.

Snell had TD runs of 52 and 11 yards to finish with 125 yards rushing on 20 attempts. Rose, a sophomore, rushed for TDs of 55 and 4 yards on the way to 104 on eight carries and his first career 100-yard game as Kentucky dominated the ground game 299-118.

Hoak meanwhile demonstrated why it's good to have an able backup with a gutsy bailout after starter Terry Wilson left the game with a shoulder injury sustained while throwing his second interception. The sophomore led Kentucky 71 yards in 41 seconds and hit Bouvier down the middle for his first career TD that shifted momentum for good.

Stoops sidestepped a question about using both QBs next week at Florida but stressed the importance of having them ready after seeing it pay off when Kentucky needed it.

SCORING SUMMARY

Central Michigan	3	17	0	0	-	20
Kentucky	7	14	7	7	-	35

03:16 CMU - ARMSTRONG, M. 26 yd field goal, 7-41 2:57 3 - 0 1st

01:20 UK - Asim Rose 55 yd run (Miles Butler kick), 4-76 1:49 3 - 7

05:51 CMU - GWILLY, K. 4 yd run (ARMSTRONG, M. kick), 14-80 7:03 10 - 7 05:33 CMU - REED, Devonni 20 yd fumble rec (ARMSTRONG, M. kick) 17 - 7 04:00 UK - Benny Snell 52 yd run (Miles Butler kick), 6-76 1:24 17 - 14 01:01 CMU - ARMSTRONG, M. 22 yd field goal, 4-6 0:28 20 - 14

00:14 UK - David Bouvier 24 yd pass from Gunnar Hoak (Miles Butler kick), 6-71 0:41 20 - 21

04:01 UK - Benny Snell 11 yd run (Miles Butler kick), 3-40 1:16 20 - 28 3rd

14:53 UK - Asim Rose 4 yd run (Miles Butler kick), 6-58 2:10 20 - 35

TEAM STATISTICS	CMU	UK
First Downs	11	27
Rush Att./Net Rush	39/118	43/299
Passing C/A/I	17/27/0	15/27/2
Offensive Plays	66	70
Total Offense	255	427
Fumbles/Lost	1/0	5/2
Penalties/Yards	12/106	3/40
Punts/Average	9/46.7	4/50.0
Third-Down Conv.	6 of 18	7 of 13
Time of Possession	31:52	28:08

INDIVIDUAL STATISTICS

RUSHING (ATT.-YD.-TD)

CMU - Poljan 16-47, Ward 11-36, Gwilly 10-26-1

UK - Snell 20-125-2, Rose 8-104-2

PASSING (COMP-ATT-INT-YARDS-TD)

CMU - 17-27-0-137-0

UK - Wilson 11-18-2-78-0. Hoak 4-9-0-50-1

RECEIVING (REC-YARDS-TD)

CMU - Cole 4-51, Childress 2-23, Gwilly 2-16, Sabbagh 2-11, Raimann 2-11, Cossou 2-10 UK - Bowden 5-17, Bouvier 3-48, Conrad 3-9

TACKLES

CMU - Reed 14. Apsev 7 UK - Daniel 11, Allen 10

KENTUCKY 27, #25 FLORIDA 16

SEPT. 8. 2018 • GAINESVILLE, FLA. BEN HILL GRIFFIN STADIUM (80.651)



Benny Snell, Jr. rushed for 175 yards as Kentucky ended a 31-year losing streak against Florida, topping the Gators 27-16 in Gainesville.

Quarterback Terry Wilson completed 11 of 16 passes for 151 yards and a pair of touchdowns, while also rushing for 105 vards and a score.

The win was Kentucky's first over Florida since 1986, and the Cats' first win in Gainesville since 1979.

After the Kentucky defense forced Florida to punt on the opening possession of the game, the Wildcats got on the board. The Cats covered 91 yards in nine plays, capped by a

29-vard touchdown pass from Wilson to David Bouvier. Miles Butler nailed the point after and Kentucky led 7-0 with 5:07 left in the first quarter.

Florida answered with a scoring drive of its own, but the UK defense kept the Gators out of the end zone. Florida was on the UK three-yard line, but a sack by Phil Hoskins and a third-down stop forced the Gators to attempt a 29-yard field goal, which Evan McPherson converted, cutting the UK lead to 7-3.

After Kentucky was forced to punt, Florida went 63 yards in just four plays, scoring on an 18-yard pass from Feleipe Franks to Moral Stephens, giving the Gators a 10-7 lead.

Kentucky would get into Florida territory twice more in the first half, but both drives ended in turnovers. The Cats defense would hold on both occasions, and the Gators held a 10-7 halftime lead.

The Cats took the second-half kickoff and put together an impressive scoring drive. Leaning on Snell, Kentucky drove 90 yards in 10 plays, with Snell covering 36 of those yards. Wilson had a pair of big plays in the drive, with a 19-yard run on third down, and the drive capper, a 24-yard designed run for a touchdown. Butler's PAT was good and Kentucky led 14-10 with 9:49 left in the third quarter.

After a Florida punt, Kentucky struck again. This time, the Cats went 78 yards in just five plays, with Wilson connecting with Lynn Bowden, Jr. for a 54-yard touchdown. The PAT was good and Kentucky led 21-10 with 4:11 left in the third quarter.

Late in the fourth quarter, Franks hit Freddie Swain with a touchdown pass to cut Kentucky's lead to 21-16, after a two-point conversion failed.

The scoring ended when Davonte Robinson recovered a fumble and returned it 30 vards for a score on the game's final play.

SCORING SUMMARY							
Kentucky	7	0	14	6	-	27	
Florida	0	10	0	6	-	16	

05:07 UK - David Bouvier 29 yd pass from Terry Wilson (Miles Butler kick), 9-91 4:33 7 - 0

2nd 14:03 UF - McPherson,E. 29 yd field goal, 11-69 6:00 7 - 3

08:27 UF - Stephens, M. 18 yd pass from Franks, F. (McPherson, E. kick), 4-63 2:08 7 - 10

09:49 UK - Terry Wilson 24 yd run (Miles Butler kick), 10-90 5:06 14 - 10 04:11 UK - Lynn Bowden 54 yd pass from Terry Wilson (Miles Butler kick), 5-78 2:24 21 - 10

4th 03:34 UF - Swain, F. 4 vd pass from Franks, F. (Franks, F. pass failed), 15-99 5:22 21 - 16

00:00 UK - D. Robinson 30 yd fumble recovery 27 - 16

TEAM STATISTICS	UK	UF
First Downs	20	24
Rush Att./Net Rush	41/303	29/128
Passing C/A/I	11/16/1	17/38/1
Offensive Plays	57	67
Total Offense	454	360
Fumbles/Lost	1/1	2/1
Penalties/Yards	12/114	6/55
Punts/Average	4/39.2	3/36.3
Third-Down Conv.	9 of 13	7 of 13
Time of Possession	31:10	28:50

INDIVIDUAL STATISTICS

RUSHING (ATT.-YD.-TD)

UK - Snell 27-175, Wilson 10-105-1, Rose 4-23

UF - Franks 11-44. Perine 4-34. Scarlett 7-25. Davis 4-15. Toney 2-10

PASSING (COMP-ATT-INT-YARDS-TD)

UK - Wilson 11-16-1-151-2 UF - Franks 17-38-1-232-2

RECEIVING (REC-YARDS-TD)

UK - Bowden 4-79-1, Bouvier 2-43-1, Snell 2-8, Conrad 2-3, Richardson 1-18

UF - Swain 3-30-1, Toney 2-35, Scarlett 2-34, Jefferson 2-31, Davis 2-25, Cleveland 2-21

TACKLES

UK - Daniel 11, West 8, Edwards 6, Jones 6

UF - Jackson 9, Joseph 8, Stiner 8, Gardner 8



KENTUCKY 48, MURRAY STATE 10

SEPT. 15. 2018 • LEXINGTON, KY KROGER FIELD (48.217)



Kentucky football coach Mark Stoops wasn't worried about his team overlooking Murray State following a 27-16 win at Florida

Despite a slow start, the Wildcats (3-0) outscored the Racers 31-7 in the second half and rolled to a 48-10 victory Saturday. Murray had trouble stopping Kentucky quarterback Terry Wilson, who threw for 163 yards and rushed for 80 more to keep the Wildcats perfect on the season.

Coming off an 11-point victory over the Gators that ended a 31-game losing streak in their Southeastern Conference opener, the Wildcats (3-0) showed no signs of a letdown and

overwhelmed the Racers from start to finish. Leading 17-3 at the break, Kentucky pulled way in the second half.

Traditionally the Wildcats have struggled against FCS opponents and needed overtime to fend off Ohio Valley Conference member Eastern Kentucky in a 34-27 win in 2015. The task was much easier this time for Kentucky.

Paced by Wilson, the Wildcats used a balanced offense to defeat the Racers, amassing 528 yards of offense, including 245 on the ground. Wilson targeted nine different receivers, mainly Lynn Bowden, Jr., who caught eight passes for 89 yards. Wilson and backup Gunnar Hoak threw for 240 yards and one touchdown.

Benny Snell, Jr. collected 75 yards on 15 carries and added a score. In limited action in the second half, Snell had just four carries as A.J. Rose and Sihiem King collected a bulk of the carries in the second half.

In a surprise trick play, Snell completed a shovel pass to Wilson, who then handed the ball off to Zy'Aire Hughes for a 49-yard score to end the third quarter. Snell's block downfield created a wide-open path to the end zone for Hughes in his first career touchdown.

Murray avoided the shutout on Gabrie Vicente's 29-yard field goal at the end of the first half. Racers quarterback Drew Anderson competed 15-of-32 passes for 118 yards. Backup signal caller Preston Rice scored Murray's lone touchdown with a 21-yard run with 30 seconds remaining.

Overall, Stoops was pleased with the win and likes the where his team stands following the first three weeks of the regular season.

SCORING SUMMARY

Murray State	0	3	0	7	-	10
Kentucky	7	10	17	14	-	48

11:09 UK - Terry Wilson 42 yd run (Miles Butler kick), 8-91 3:51 0 - 7

2nd 11:29 UK - Miles Butler 40 yd field goal, 7-16 3:22 0 - 10

01:43 UK - Benny Snell 7 yd run (Miles Butler kick), 14-64 6:47 0 - 17

00:00 MUR - VICENTE, Gabrie 29 yd field goal, 8-64 1:43 3 - 17

07:19 UK - Miles Butler 38 yd field goal, 16-56 6:42 3 - 20 03:07 UK - Asim Rose 3 yd run (Miles Butler kick), 7-72 2:46 3 - 27

00:05 UK - Zy'Aire Hughes 49 yd pass from Benny Snell (Miles Butler kick), 3-56 1:26 3 - 34

10:16 UK - Allen Dailey 23 yd pass from Gunnar Hoak (Miles Butler kick), 4-80 1:53 3 - 41

03:38 UK - Danny Clark 2 yd run (Miles Butler kick), 8-55 3:59 3 - 48

00:30 MUR - RICE, Preston 21 vd run (VICENTE, Gabrie kick), 9-75 3:08 10 - 48

	/ (,,,,
TEAM STATISTICS	MUR	UK
First Downs	17	28
Rush Att./Net Rush	21/122	43/245
Passing C/A/I	20/41/1	24/31/0
Offensive Plays	62	74
Total Offense	302	528
Fumbles/Lost	1/0	2/0
Penalties/Yards	8/60	7/67
Punts/Average	5/39.8	1/54.0
Third-Down Conv.	9 of 16	6 of 12
Time of Possession	24:05	35:55

INDIVIDUAL STATISTICS

RUSHING (ATT.-YD.-TD)

UK – Wilson 13-80, Snell 15-75, Rodriguez 2-43, King 6-26, Rose 5-19, Clark 1-2 MUR - Castille 8-58, Penick 7-27, Rice 2-25, Nichols 3-7, Anderson 1-1, Feggins 0-4

PASSING (COMP-ATT-INT-YARDS-TD)

UK - Wilson 19-25-0-163-0, Hoak 4-5-0-77-1, Snell 1-1-0-43-1 MUR - Anderson 15-32-0-118-0, Bentley 4-6-1-25-0, Rice 1-3-0-37-0

RECEIVING (REC-YARDS-TD)

UK - Bowden 8-89, Baker 4-25, Conrad 3-24, Thomas 2-51, Dailey 2-38 MUR - Honeycutt 4-76, Hayes 4-35, Gray 3-14

TACKLES

UK - Edwards 5, Baity 4, West 4, Davis 4, Allen 4 MUR - Sanford 7, Koclanakis 7, Catis 7



KENTUCKY 28, MISSISSIPPI STATE 7

SEPT. 22. 2018 • LEXINGTON, KY KROGER FIELD (60.037)



Benny Snell, Jr. rushed for four touchdowns to break a Kentucky career record, including two in the fourth quarter, and the Wildcats held No. 14 Mississippi State to 56 yards rushing for a 28-7 upset Saturday night.

After Tyrell Ajian's 35-yard interception return to the Bulldogs 36, Snell broke left and down the left sideline for his third score with 8 minutes remaining to break Randall Cobb's previous mark of 37 total touchdowns.

The junior wasn't done and added a 23-yard TD run on the next possession for 21-point cushion the Wildcats (4-0, 2-0 Southeastern Conference) preserved for their second win over

a ranked school this month. Kentucky beat then-No. 25 Florida two weeks ago to break a 31-game losing streak to the Gators.

Snell also had TD runs of 1 and 2 yards to finish with 165 on 25 carries, his 15th career 100-yard game. His four rushing TDs also matched a school record he shares with Don Phelps. Kentucky rushed for 229 overall and outgained the Bulldogs 300-201 under a steady drizzle.

MSU (3-1, 0-1) was held nearly 256 rushing yards below its SEC-leading average of 311.7 coming in. The Bulldogs only managed Nick Fitzgerald's 1-yard TD run midway through the second quarter.

SCORING SUMMARY

Mississippi State	0	7	0	0	-	7
Kentucky	0	7	7	14	-	28

08:42 MS - Nick Fitzgerald 1 yd run (Jace Christmann kick), 15-80 8:17 7 - 0

00:50 UK - Benny Snell 2 yd run (Miles Butler kick), 6-47 1:25 7 - 7 06:03 UK - Benny Snell 1 vd run (Miles Butler kick), 11-92 5:35 7 - 14 3rd

08:00 UK - Benny Snell 36 yd run (Miles Butler kick), 1-36 0:09 7 - 21

03:45 UK - Benny Snell 23 yd run (Miles Butler kick), 5-40 2:54 7 - 28

TEAM STATISTICS	MSU	UK
First Downs	11	18
Rush Att./Net Rush	28/56	47/229
Passing C/A/I	16-32-1	8-14-1
Offensive Plays	60	61
Total Offense	201	300
Fumbles/Lost	0/0	0/0
Penalties/Yards	16/139	5/42
Punts/Average	8/37.6	5/39.6
Third-Down Conv.	7 of 17	3 of 10
Time of Possession	29:03	30:57

INDIVIDUAL STATISTICS

RUSHING (ATT.-YD.-TD)

UK - Snell 25-165-4, Rose 9-47-0. Wilson 11-18-0 MSU - Williams 8-22-0, Fitzgerald 16-20-2, Hill 4-14-0

PASSING (COMP-ATT-INT-YARDS-TD)

UK - Wilson 8-14-1-71-0 MSU - Fitzgerald 16-32-1-145-0

RECEIVING (REC-YARDS-TD) UK - Bowden 3-15, Conrad 2-22. Baker 1-23. Ali 1-6. Richardson 1-5

MSU - Mitchel 6-65, Hill 3-19, Guidry 2-36, Johnson 2-13, Williams 2-4, Williams 1-8

UK - West 9, Jones 8, Daniel 7, Edwards 6, Allen 6

MSU - Thompson 7, Abram 6, Dantzler 6, Simmons 6, Sweat 6, McLaurin 6







KENTUCKY 24, SOUTH CAROLINA 10

SEPT. 29. 2018 • LEXINGTON, KY KROGER FIELD (63.081)



For one half, No. 17 Kentucky's offense showed the intensity that helped earn its first Top 25 in nearly 11 years. When things sputtered afterward against South Carolina, the Wildcats' defense rose to the challenge with clutch plays to ensure their new-found status ended on a high note.

Their strong start was certainly critical, too.

Benny Snell, Jr. ran for 99 yards and one of Kentucky's three consecutive first-half touchdowns and the Wildcats held on for a 24-10 victory over South Carolina on Saturday night.

Kentucky (5-0, 3-0 Southeastern Conference) quashed initial concerns about a letdown following their first ranking

since November 2007 by scoring on four straight drives to lead 24-3 at halftime. The Wildcats ended up needing that cushion to offset a scoreless second half and Jake Bentley's 58-yard, third quarter TD pass to Deebo Samuel that kept the Gamecocks (2-2, 1-2) within striking distance.

Mike Edwards' interception with 3:47 remaining snuffed one chance by the Gamecocks before they turned the ball over on downs in the final minute. Those defensive stands sealed Kentucky's fifth consecutive series win and continued its best SEC start since 1977.

The Wildcats registered four turnovers, including interceptions by Derrick Baity, Darius West and Edwards. They scored 10 points off a fumble and interception before West and Edwards picked off Bentley and preserved a second consecutive SEC win by

And it's still a work in progress.

Snell's rushing yardage on 28 carries also made him the third Wildcat to break 3,000 in a career. His 4-yard score with 4:53 remaining in the second quarter extended his TD record to 40. Quarterback Terry Wilson and A.J. Rose ran for TDs from 1 and 24 yards as Kentucky edged South Carolina 327-321 in yardage.

SCORING SUMMARY						
South Carolina	3	0	7	0	-	10
Kentucky	3	21	0	0	-	24

10:06 UK - Miles Butler 29 yd field goal, 4--4 2:00 0 - 3 1st

05:07 SC - Parker White 29 yd field goal, 13-72 4:55 3 - 3

14:21 UK - Terry Wilson 1 yd run (Miles Butler kick), 11-75 5:46 3 - 10 09:15 UK - Asim Rose 24 yd run (Miles Butler kick), 7-80 3:16 3 - 17 04:53 UK - Benny Snell 4 yd run (Miles Butler kick), 6-61 3:23 3 - 24

07:37 SC - Deebo Samuel 58 yd pass from Jake Bentley (Parker White kick), 4-75 1:44 10 - 24

TEAM STATISTICS	USC	UK
First Downs	20	19
Rush Att./Net Rush	35/128	46/195
Passing C/A/I	17/34/3	13/20/1
Offensive Plays	69	66
Total Offense	321	327
Fumbles/Lost	3/1	0/0
Penalties/Yards	11/94	11/115
Punts/Average	3/56.3	4/47.5
Third-Down Conv.	5 of 15	3 of 11
Time of Possession	25:16	34:44

INDIVIDUAL STATISTICS

RUSHING (ATT.-YD.-TD)

Snell 28-99-1, Wilson 9-59-1, Rose 7-38-1

USC - Dowdle 13-44, Bentley 8-37, Turner 5-33, Denson 7-32, Scarnecchia 2-(-18)

PASSING (COMP-ATT-INT-YARDS-TD)

UK - Wilson 13-20-1-132-0

USC - Bentley 12-28-3-148-1. Scarnecchia 4-6-0-45-0

RECEIVING (REC-YARDS-TD)

UK - Bowden 4-18, Conrad 3-31, Baker 2-29, Bouvier 1-21, Snell 1-14, Epps 1-11, Ali 1-8 USC - Smith 4-40, Edwards 3-25, Samuel 2-61, Dowdle 2-29, Vann 2-20, Turner 2-12, Pollard 2-6

UK - West 9, Allen 8, Edwards 5, Daniel 5, Jones 5 USC - Nixon 8, Brunson 8, Montac 7, Sterling 6

KENTUCKY 14, TEXAS A&M 20



OCT. 6, 2018 • COLLEGE STATION, TX KYLE FIELD (99,829)



Despite a valiant effort by its defense, No. 13 Kentucky suffered its first loss of the season on Saturday night, falling 20-14 to Texas A&M in overtime at Kyle Field.

The Wildcats' offense struggled all night against a stout Aggies' defense. Kentucky managed just 178 yards of total offense, with star running back Benny Snell, Jr. held to a season-low 60 yards rushing. Quarterback Terry Wilson passed for 108 yards and a touchdown in the game.

But it was the defense that allowed Kentucky to stay close. Darius West had a huge game with 10 tackles, an interception and a fumble recovery for a 40-yard touchdown that tied the game late in regulation. Mike Edwards had nine tackles, including three

tackles for loss

The game was scoreless until late in the first quarter, when Kentucky got the scoring going. Wilson connected with Lynn Bowden, Jr. on a 54-yard touchdown toss/pass and Miles Butler's extra point gave the Cats a 7-0 lead with 1:10 left in the period. That would be the score after one quarter of play.

It stayed that way until just before halftime, when Texas A&M drove 70 yards in 13 plays, finishing with a three-yard touchdown pass from Kellen Mond to Quartney Davis, tying the game at 7-7 with 1:14 to go in the half. The game would be tied at that score at the break.

Neither team scored in the third quarter, but in the fourth period, momentum seemed to shift in Kentucky's favor. An interception by West gave Kentucky the ball near midfield, setting the Cats up for a potential go-ahead score. But Kentucky went three-and-out, and Rashad Hall returned the ensuing punt to the Kentucky 46, giving A&M the momentum back.

The Aggies took immediate advantage, with the help of a lucky bounce. On the second play after the punt return, Mond's pass, intended for Camron Buckley, glanced off of Buckley's hands and into the arms of Jace Sternberger, who took it 46 yards for a touchdown, giving A&M a 14-7 lead with 10:13 to play in the game.

Inside the final five minutes of regulation, A&M appeared to be ready to put the game away. On a third down and one, Derrick Baity, Jr. forced a Mond fumble, which was recovered by West, who returned it 40 yards for a touchdown. Butler's PAT tied the game at 14-14 with 4:17 to play in regulation.

The teams would be tied 14-14 at the end of regulation, forcing overtime. Kentucky's offensive possession stalled, and Butler's 43-yard field goal hit the crossbar, coming up just short. A&M would need just four plays to score, capped by a Trayveon Williams 10-yard touchdown run to win the game.

Kentucky has next weekend off before returning to SEC action on October 20 by hosting Vanderbilt at Kroger Field.

SCORING SUMMARY							
Kentucky	7	0	0	7	0	-	14
TAMU	0	7	0	7	6	-	20

01:10 UK - Lynn Bowden 54 yd pass from Terry Wilson (Miles Butler kick), 5-68 2:22 7 - 0 01:14 TAMU - Quartney Davis 3 yd pass from Kellen Mond (Seth Small kick), 13-70 4:43 7 - 7 2nd 10:13 TAMU - J. Sternberger 46 yd pass from Kellen Mond (Seth Small kick), 2-48 0:54 7 - 14 04:17 UK - Darius West 40 yd fumble recovery (Miles Butler kick) 14 - 14

OT 15:00 TAMU - T. Williams 10 yd run, 4-25 0:00 14 - 20

TEAM STATISTICS	UK	TAMU
First Downs	8	21
Rush Att./Net Rush	30/70	45/164
Passing C/A/I	13/20/0	18/30/1
Offensive Plays	50	75
Total Offense	178	390
Fumbles/Lost	3/0	3/1
Penalties/Yards	8/52	6/25
Punts/Average	10/48.7	5/59.6
Third-Down Conv.	2 of 13	7 of 17
Time of Possession	34:58	34:58

INDIVIDUAL STATISTICS

RUSHING (ATT.-YD.-TD) UK - Snell 13-60-0, Rose 3-6-0, Wilson 14-4-0

TAMU - Williams 24-138-1, Corbin 4-22-0, Mond 16-15-0

PASSING (COMP-ATT-INT-YARDS-TD)

UK - Wilson 13-20-0-108-1 TAMII - Mond 18=29-1-226-2

RECEIVING (REC-YARDS-TD) UK - Snell 4-18, Bowden 3-55, Conrad 3-25, Ali 1-5, Rose 1-3, Baker 1-2

TAMU - Williams 6-72, Sternberger 5-95, Davis 3-24, Rogers 2-13, Corbin 1-15, Buckley 1-7

IJK - West 10. Edwards 9, Square 6, Baity 5 TAMU - Wilson 12, Alaka 6, Keke 5, Durham 5

2018 RECAPS

7

KENTUCKY 14, VANDERBILT 7

OCT. 20, 2018 • LEXINGTON, KY KROGER FIELD (54,269)



Kentucky's hope of winning with style coming out of an off week quickly evolved into doing whatever it could to get past Vanderbilt.

The No. 14 Wildcats eventually succeeded behind the reliable combination of running back Benny Snell, Jr. and a fierce, opportunistic defense that wouldn't break.

Snell rushed for 169 yards, including the go-ahead 7-yard run with 8:04 remaining that helped Kentucky pull away for a 14-7 victory over Vanderbilt.

The Wildcats clinched bowl eligibility for a third consecutive season and stayed in contention in the East division

with their third straight victory over the Commodores (3-5, 0-4). But it took nose guard Quinton Bohanna to force Jamauri Wakefield's fourth-down fumble that he recovered at the 20 midway through the fourth quarter to jump-start Kentucky from game-long inconsistency.

Snell took control from there, rushing 10 times for 74 yards on the drive that ended with his ninth TD run. The junior rushed 32 times for his 16th career 100-yard game on a blustery night that Kentucky had to work hard to outgain Vanderbilt 298-284.

The SEC's rushing leader also factored big in Kentucky's game-tying scoring drive by carrying eight times for 39 yards, including a 3-yard run to the Commodores' 5. Quarterback Terry Wilson capped it with a short TD pass to Lynn Bowden on the next play, but Snell set the tone.

Bohanna's play was one of four forced four fumbles with two recoveries, the second by Mike Edwards with 1:04 left that sealed the outcome. The Wildcats also recorded four sacks.

"We pride ourselves on being the best team out there and making big plays," said linebacker Josh Allen, who had two sacks among eight tackles.

Vanderbilt played without leading rusher Ke'Shawn Vaughn, who did not make the trip after getting hurt last week against Florida. The Commodores converted a first-quarter takeaway into Kyle Shurmur's 29-yard TD pass to C.J. Bolar, but that was their only lead as they rushed for just 68 yards.

Vanderbilt coach Derek Mason said his decision to go for the first down instead of kicking a field goal in the fourth quarter was based on an earlier missed kick.

SCORING SUMMARY						
Vanderbilt	7	0	0	0	-	7
Kentucky	0	7	0	7	-	14

1st 06:54 VANDY - C.J. Bolar 29 yd pass from Kyle Shurmur (Ryley Guay kick), 6-44 3:31 7 - 0 2nd 06:28 UK - Lynn Bowden 5 yd pass from Terry Wilson (Miles Butler kick), 11-48 5:31 7 - 7 4th 08:04 UK - Benny Snell 7 yd run (Miles Butler kick), 12-80 5:39 7 - 14

TEAM STATISTICS	VANDY	UK
First Downs	12	17
Rush Att./Net Rush	31/112	53/280
Passing C/A/I	15/23/0	3/9/0
Offensive Plays	54	62
Total Offense	284	298
Fumbles/Lost	4/2	3/2
Penalties/Yards	5/25	4/35
Punts/Average	7/41.1	5/43.0
Third-Down Conv.	4 of 13	7 of 13
Time of Possession	28:53	31:07

INDIVIDUAL STATISTICS

RUSHING (ATT.-YD.-TD)

UK – Snell 32-169-1, Wilson 12-91, Rose 5-17, Bowden 2-5

Vandy - Wakefield 19-74, Marlow 2-17, Crawford 2-5, Blasingame 3-3, Lipscomb 1-(1), Shurmur 4-(-34), Reagan 0-4

PASSING (COMP-ATT-INT-YARDS-TD) UK - Wilson 3-9-0-18-1

Vandy - Shurmur 15-23-0-216-1

RECEIVING (REC-YARDS-TD)

UK - Bowden 3-18-1

Vandy - Lipscomb 5-28, Pinkney 3-44, Blasingame 3-40, Bolar 2-78-1, Tennyson 1-20, Wakefield 1-6

TACKLES

UK - Daniel 10, Edwards 9, Allen 8, D. Robinson 7 Vandy - Griffin 18, Wiley 11, Moore 7

B

KENTUCKY 15, MISSOURI 14

OCT. 27, 2018 • COLUMBIA, MO. MEMORIAL STADIUM (53.397)



Terry Wilson threw a 2-yard touchdown pass to C.J. Conrad on the final play to give No. 12 Kentucky a 15-14 victory over Missouri.

Kentucky took over on its own 19 with 1:24 left. With 4 seconds left, Wilson threw toward Ahmad Wagner in the back left corner of the end zone. Wagner caught the ball out of bounds, but Missouri cornerback DeMarkus Acy was called for pass interference, giving Kentucky an untimed down that it turned into the winning score.

Lynn Bowden Jr. returned a punt 67 yards for a touchdown with 5:18 left to pull the Wildcats (7-1, 5-1 Southeastern

Conference) to 14-9.

Kentucky held Missouri without a first down on eight second-half possessions.

Wilson, who was replaced by backup Gunnar Hoak for part of the second half, completed 22 of 31 passes for 267 yards. Bowden had 13 catches for 166 yards. Benny Snell, who entered the game as the nation's fourth-leading rusher, gained just 67 yards on 19 carries.

Missouri opened a 14-3 halftime lead with two 10-play touchdown drives. Damarea Crockett scored on a 2-yard run early in the second quarter, and Larry Rountree added a 1-yard TD run just before halftime.

Missouri's Drew Lock completed 15 of 27 passes for 165 yards.

Kentucky appeared to have squandered its last chance to get back in the game when A.J. Rose was stuffed on a fourth-and-goal run from the 2-yard line with 7:31 left. It was the third failed fourth-down conversion of the game for the Wildcats. But a few minutes later, Bowden returned the punt for a touchdown and the comeback was on.

SCORING SUMMARY						
Kentucky	3	0	0	12	-	15
Missouri	0	14	0	7	-	14

1st 11:12 UK - Chance Poore 31 yd field goal, 7-62 3:48 3 - 0 2nd 14:01 MU - Crockett, Damar 2 yd run (McCann, Tucker kick), 10-73 4:00 3 - 7

00:49 MU - Rountree, Larry 1 yd run (McCann, Tucker kick), 10-51 3:15 3 - 14
4th 05:18 UK - Lynn Bowden 67 yd punt return (Lynn Bowden pass failed) 9 - 14
00:00 UK - C.J. Conrad 2 yd pass from Terry Wilson, 8-81 1:24 15 - 14

TEAM STATISTICS	UK	MIZZOU
First Downs	21	13
Rush Att./Net Rush	35/112	35/113
Passing C/A/I	25/39/1	15/27/0
Offensive Plays	74	62
Total Offense	385	249
Fumbles/Lost	0/0	2/0
Penalties/Yards	5/31	8/69
Punts/Average	5/35.4	9/48.4
Third-Down Conv.	3 of 14	5 of 16
Time of Possession	31:52	28:08

INDIVIDUAL STATISTICS

RUSHING (ATT.-YD.-TD)

UK - Snell 19-67, Wilson 10-11, Rose 5-11, Clark 1-2

Mizzou - Crockett 11-46-1, Rountree 14-45-1, Badie 5-14, Knox 1-(-7), Lock 4-(-14)

PASSING (COMP-ATT-INT-YARDS-TD)

UK - Wilson 22-31-1-267-1, Hoak 3-8-0-27-0

Mizzou - Lock 15-27-0-165-0

RECEIVING (REC-YARDS-TD)

UK - Bowden 13-166, Bouvier 2-43, Snell 2-28, Ali 2-22, Conrad 2-12-1, Richardson 2-8, Baker 1-8, Rigg 1-7 Missouri - Johnson 4-71, Crockett 3-20, Knox 3-12, Okwuegbunam 2-20, Scott 1-32, Badie 1-9, Scales 1-1

TACKLES

UK - Allen 11, Jones 10, West 8

Missouri - Garrett 14, Hall 7, Gillespie 6







#6 GEORGIA 34, KENTUCKY 17

NOV. 3. 2018 • LEXINGTON, KY KROGER FIELD (63.543)



Terry Wilson connected on 23 of 29 passes for 226 yards and a touchdown, but the 11th-ranked Kentucky Wildcats fell to sixth-ranked Georgia 34-17 at Kroger Field.

Georgia got on the board first, using a 65-yard punt return by Mecole Hardman to get great field position at the Kentucky 23 yard line. From there, the Bulldogs needed just four plays to get in the end zone. Quarterback Jake Fromm hit Isaac Nauta on a four-yard touchdown pass, and Rodrigo Blankenship added the extra point to give Georgia a 7-0 lead.

After the teams traded punts, UK drove into Georgia territory, but after catching a Wilson pass, C.J. Conrad fumbled, halting the drive at the Georgia 33 yard line. After a Kentucky penalty, Georgia

drove to the UK 26 yard line before Fromm fumbled a high snap, and UK's Josh Allen recovered at the UK 34, ending the Georgia drive. The first quarter ended with UGA leading 7-0.

At the beginning of the second quarter, Kentucky mounted its best drive of the game, to that point, taking the ball inside the Georgia 10 yard line, but a penalty and a sack forced the Cats into a 34-yard field goal attempt by Chance Poore. The kick was good, and Kentucky cut the deficit to 7-3 with 8:23 left in the half.

Georgia would answer on the ensuing drive, going 75 yards in 14 plays, culminating with a 20-yard touchdown rush from D'Andre Swift. Blankenship's extra point was good, and the Bulldogs took a 14-3 lead with 2:28 left in the first half.

UGA appeared to be ready to add to its lead late in the half, but Fromm fumbled at the UK 29 yard line, and Allen recovered again, thwarting the threat. Georgia led 14-3 at the break.

On the first drive of the second half, Georgia marched 78 yards in nine plays, ending with an Elijah Holyfield four-vard touchdown run. Blankenship connected on the PAT. giving the Bulldogs a 21-3 lead with 10:20 left in the third quarter.

After a Kentucky punt, Swift struck again, this time carrying 83 yards for the touchdown. Blankenship's PAT gave Georgia a 28-3 lead with 7:56 left in the third quarter.

The Cats would not go away, turning the next possession into a scoring drive. Kentucky covered 75 yards in nine plays, ending with a Benny Snell, Jr. touchdown, the 42nd of his career. Poore's PAT was good, and Kentucky cut the Georgia lead to 28-10 with 3:45 left in the third quarter. On that rush, Snell eclipsed the 1,000-yard rushing mark this season, becoming the first running back in school history to accomplish that feat.

Georgia led 28-10 after three quarters, and the Bulldogs added a field goal early in the fourth quarter to lead 31-10. But Kentucky went on another scoring drive, covering 75 yards in just seven plays and 2:43, ending with a spectacular 31-yard touchdown catch by A.J. Rose. Poore's PAT cut the Georgia lead to 31-17 with 9:01 remaining in the game.

The Bulldogs would add a field goal to provide the final margin of victory.

SCORING SUMMARY

Georgia	7	7	14	6	-	34
Kentucky	0	3	7	7	-	17

1st 10:37 UGA - Isaac Nauta 4 yd pass from Jake Fromm (R. Blankenship kick), 4-23 2:04 7 - 0

2nd 08:23 UK - Chance Poore 34 yd field goal, 15-50 7:57 7 -

02:28 UGA - D'Andre Swift 20 yd run (R. Blankenship kick), 14-75 5:55 14 - 3 3rd 10:20 UGA - E. Holyfield 4 vd run (R. Blankenship kick), 9-78 4:36 21 - 3

07:56 UGA - D'Andre Swift 83 yd run (R. Blankenship kick), 2-85 0:53 28 - 3

03:45 UK - Benny Snell 9 yd run (Chance Poore kick), 9-75 4:11 28 - 10 4th 11:44 UGA - R. Blankenship 23 yd field goal, 13-57 6:55 31 - 10

09:01 UK - Asim Rose 31 yd pass from Terry Wilson (Chance Poore kick), 7-75 2:43 31 - 17

03:32 UGA - R. Blankenship 38 yd field goal, 10-54 5:29 34 - 17

TEAM STATISTICS	UGA	UK
First Downs	25	21
Rush Att./Net Rush	50/331	35/84
Passing C/A/I	14/20/0	23/29/1
Offensive Plays	113	226
Total Offense	444	310
Fumbles/Lost	2/2	2/2
Penalties/Yards	4/45	6/64
Punts/Average	1/55.0	4/48.5
Third-Down Conv.	7 of 12	7 of 13
Time of Possession	31:25	28:35

INDIVIDUAL STATISTICS

RUSHING (ATT.-YD.-TD)

Snell 20-73-1, Wilson 12-12, Bowden 1-0, Rose 2-(1)

UGA - Swift 16=156-2, Holyfield 18-115-1, Stanley 1-34, Fields 6-26, Herrien 2-7, Fromm 4-2

PASSING (COMP-ATT-INT-YARDS-TD)

UK - Wilson 23-29-0-226-1 UGA - Fromm 14-20-0-113-1

RECEIVING (REC-YARDS-TD)

UK - Bowden 6-52, Rose 4-59-1, Conrad 3-22, Bouvier 3-15, Epps 2-29, Richardson 2-26, Hughes 1-14 UGA - Holloman 4-39, Ridley 3-37, Swift 3-18, Godwin 2-12

UK - Edwards 11, Robinson 9, Jones 9, Baity 6

UGA - Rice 8, Ledbetter 6, LeCounte 5

TENNESSEE 24, KENTUCKY 7

NOV. 10. 2018 • KNOXVILLE, TENN. NEYLAND STADIUM (95,258)



Benny Snell, Jr. rushed for 81 yards and caught a careerhigh six passes, but No. 12 Kentucky was upset by Tennessee, 24-7 at Nevland Stadium.

Terry Wilson completed 21 of his 34 passes for 172 yards and a touchdown, with an interception. Lynn Bowden, Jr. caught six passes for 57 yards in the game.

On defense. Mike Edwards had a team-high six tackles. while adding a pair of pass breakups. Josh Allen recorded his 11th sack of the season, giving him 25.5 for his career, just a half-sack behind Oliver Barnett for the UK school record. Allen needs just 3.5 sacks to crack the SEC's career sack leaders list.

Tennessee got on the board first in Saturday's contest, after driving 55 yards in eight plays. But the Kentucky defense stood tall, holding the Vols to a 19-yard Brent Cimaglia field goal which was good, giving Tennessee a 3-0 lead with 5:09 left in the first quarter. That would be the score after one period.

In the second quarter, Kentucky had a 15-play drive, but the Wildcats did not score. Freshman Chance Poore, attempting his first career field goal from beyond 50 yards, missed wide right from 51 yards out, keeping the score 3-0 with 12:49 to go in the half.

After the teams exchanged punts. Tennessee got into the end zone at the end of a six-play, 81-yard drive. Tim Jordan capped the drive with a three-yard touchdown run, and Cimaglia's PAT was good, giving Tennessee a 10-0 lead with 2:05 left in the half.

The Cats went three-and-out on the ensuing drive, and Tennessee got the ball back with 1:00 left in the half. The Vols got into UK territory, and on the final play of the half, quarterback Jarrett Guarantano connected with Marquez Calloway on a 39-yard Hail Mary touchdown pass. The PAT made it 17-0 Vols at the half.

Tennessee added a touchdown in the third quarter to go up 24-0 before Kentucky was able to get on the board. The Wildcats did so on a five-play, 60-yard drive that ended with a 19-yard Wilson touchdown pass to tight end C.J. Conrad. Poore's extra point was good, and Kentucky cut the lead to 24-7, which would be the score after three quarters.

In the fourth quarter, Kentucky drove into Tennessee territory before the drive stalled. Poore tried a 30-yard field goal that was blocked. But the Cats got the ball back when freshman linebacker Chris Oats forced and recovered a fumble with 10:04 left in the game. But the Cats were unable to cash in on the turnover, giving the ball back on a Wilson fumble.

SCORING SUMMARY

Kentucky	0	0	7	0	-	7
Tennessee	3	14	7	0	-	24

1st 05:09 UT - Cimaglia, B. 19 yd field goal, 8-55 3:25 0 - 3

2nd 02:05 UT - Jordan, T. 3 yd run (Cimaglia, B. kick), 6-81 2:48 0 - 10

00:00 UT - Callaway,M. 39 yd pass from Guarantano,J. (Cimaglia,B. kick), 5-72 1:00 0 - 17 3rd 07:49 UT - Wood-Anderson 2 yd pass from Guarantano, J. (Cimaglia, B. kick), 8-85 4:14 0 - 24 01:56 UK - C.J. Conrad 19 yd pass from Terry Wilson (Chance Poore kick), 5-60 2:04 7 - 24

First Downs 19 16 Rush Att./Net Rush 35/77 40/215 Passing C/A/I 23/38/2 12/20/0 Offensive Plavs 73 60
Passing C/A/I 23/38/2 12/20/0
Offensive Plays 73 60
Total Offense 262 412
Fumbles/Lost 1/1 2/2
Penalties/Yards 3/20 4/30
Punts/Average 7/46.0 7/38.4
Third-Down Conv. 6 of 17 4 of 12
Time of Possession 29:50 30:10

INDIVIDUAL STATISTICS

RUSHING (ATT.-YD.-TD)

UK - Snell 20-86, Rose 2-9, Bowden 2-1, Wilson 10-(-6)

UT - Chandler 16-89, Jordan 15-63-1, Murphy 1-59, Fils-Aime 2-6, London 1-3, Guarantano 3-0

PASSING (COMP-ATT-INT-YARDS-TD)

UK - Wilson 21-34-1-172-1. Hoak 2-4-1-13-0

UT - Guarantano 12-20-0-197-2

RECEIVING (REC-YARDS-TD)

UK - Bowden 6-57, Snell 6-25, Richardson 4-37, Bouvier 3-19, Conrad 2-39-1, Rose 1-4, Epps 1-4

UT - Wood-Anderson 4-18-1, Callaway 2-56-1, Jordan 2-41, Murphy 1-38, Palmer 1-25, Jennings 1-11, Wolf 1-8

TACKLES

UK - Edwards 6, West, 6, Allen 6, Square 5, Jones 5

UT - Bituli 8, Taylor 7, Abernathy 7, Phillips 6, Johnson Jr. 5

2018 RECAPS



KENTUCKY 34, MIDDLE TENNESSEE 23

NOV. 17. 2018 • LEXINGTON, KY KROGER FIELD (47, 535)



Benny Snell, Jr. rushed 26 times for 116 yards and a pair of touchdowns, and Kentucky won its eighth game of the season, topping Middle Tennessee 34-23 at Kroger Field.

It was the fifth time this season that Snell has rushed for at least 100 yards, and the 17th such game in his UK career. Snell's two touchdowns give him 44 for his career, the second-most rushing touchdowns of any player in SEC history prior to his senior year. Only former Georgia Heisman Trophy winner Herschel Walker had more career touchdowns prior to his senior season (49). The eight wins in a season is the most since Kentucky won eight times in 1984.

Josh Allen had two sacks, breaking a pair of school records

in the process. Allen set UK's career record for sacks with 26.5, while also breaking the UK single-season record with 13. Allen registered a career-high 15 tackles in the game.

UK got on the board first, when Mike Edwards picked off a Brent Stockstill pass and returned it 66 yards for a score, the second of Edwards' career. Miles Butler converted the PAT and UK led 7-0 with 13:33 left in the first quarter.

After Edwards caused a MT fumble, which was recovered by Davonte Robinson, UK drove 50 yards in eight plays. Snell finished the drive with a seven-yard TD run and Butler's PAT gave the Cats a 14-0 lead with 8:36 still remaining in the first quarter.

UK added to its lead with 10-play, 34-yard drive that ended with a 38-yard Butler field goal, giving the Cats a 17-0 lead with 1:35 still left in the first period.

Middle Tennessee scored early in the second quarter to cut Kentucky's lead to 17-7 with 11:20 left in the first half. UK quickly answered with an 11-yard Terry Wilson touchdown pass to C.J. Conrad in the back of the end zone.

Late in the first half, MT added a 33-yard Holt field goal to make it 24-10 with 1:04 left in the half.

In the third, Snell got his second touchdown of the game, this one from six yards out, giving UK a 31-10 lead with 10:30 left in the third quarter.

Middle Tennessee cut into the lead later with a Ty Lee 10-yard touchdown catch. The PAT missed, and the Cats led 31-16 with 4:32 left in the quarter.

Early in the fourth, the Blue Raiders struck again, mounting an 11-play, 65-yard drive that ended with Stockstill's third touchdown pass of the game, this one to Patrick Smith from five yards out. Holt's PAT was good, and UK's lead was cut to 31-23 with 13:18 to go.

UK extended its lead with 4:01 left in the game on a 32-yard Butler field goal, giving the Cats a 34-23 advantage.

SCORING SUMMARY						
Middle Tennessee	0	10	6	7	-	23
Kentucky	17	7	7	3	-	34

1st 13:33 UK - Mike Edwards 66 yd interception return (Miles Butler kick) 0 - 7

08:36 UK - Benny Snell Jr. 7 yd run (Miles Butler kick), 8-50 3:33 0 - 14

01:35 UK - Miles Butler 38 yd field goal, 10-34 5:13 0 - 17

2nd 11:20 MT - MOBLEY, Chaton 6 yd pass from STOCKSTILL, B. (HOLT, Crews kick), 11-94 5:15 7 - 17

08:40 UK - C.J. Conrad 11 yd pass from Terry Wilson (Miles Butler kick), 5-75 2:33 7 - 24

01:04 MT - HOLT, Crews 33 yd field goal, 5-19 1:26 10 - 24

3rd 10:30 UK - Benny Snell Jr. 6 yd run (Miles Butler kick), 9-83 4:25 10 - 31 04:32 MT - LEE, Ty 10 yd pass from STOCKSTILL, B. (HOLT, Crews kick failed), 11-99 5:58 16 - 31

4th 13:18 MT - SMITH, Patrick 5 yd pass from STOCKSTILL, B. (HOLT, Crews kick), 11-65 5:03 23 - 31

04:01 UK - Miles Butler 32 yd field goal, 10-47 5:31 23 - 34

MT	UK
26	15
38/170	40/203
30/33/1	10/14/0
71	54
463	324
2/1	2/0
6/52	6/51
2/32.0	2/31.5
4 of 12	4 of 10
33:22	26:38
	26 38/170 30/33/1 71 463 2/1 6/52 2/32.0 4 of 12

INDIVIDUAL STATISTICS

RUSHING (ATT.-YD.-TD)

Snell 26-116-2, Rose 7-48, Wilson 5-27, Bowden 1-12

MT - Mobley 19-145, West 5-25, Dobson 1-3, Thomas 1-3, Stockstill 12-(-6)

PASSING (COMP-ATT-INT-YARDS-TD)

UK - Wilson 10-14-0-121-1

MT - Stockstill 30-33-1-293-3

RECEIVING (REC-YARDS-TD) UK - Conrad 4-51-1, Epps 3-24, Rigg 1-29, Bowden 1-9, Richardson 1-8

MT - Lee 7-85, Thomas 7-31, Smith 6-38, Mobley 5-62, Dobson 2-46, Casey 1-11, West 1-11, Upton 1-9

UK - Allen 15, Edwards 12, Daniel 8, West 8

MT - Bush 12. Blankenship 10







2018 GAME-BY-GAME STARTERS

OFFENSIVE STARTERS

	TE/WR	ιτ	LG	С	RG	RT	WR	WR/TE	WR	RB	QB
vs. Central Mich.	Conrad	Watkins	Stenberg	Jackson	Stallings	Asafo-Adjei	Baker	Bowden	Richardson	Snell	Wilson
at Florida	Conrad	Price	Stenberg	Jackson	Stallings	Asafo-Adjei	Baker	Bowden	Richardson	Snell	Wilson
vs. Murray State	Conrad	Price	Stenberg	Jackson	Stallings	Asafo-Adjeu	Baker	Bowden	Richardson	Snell	Wilson
vs. Miss. State	Conrad	Price	Stenberg	Jackson	Stallings	Asafo-Adjei	Baker	Bowden	Richardson	Snell	Wilson
vs. South Carolina	Conrad	Price	Stenberg	Jackson	Stallings	Asafo-Adjei	Baker	Bowden	Richardson	Snell	Wilson
at Texas A&M	Bouvier	Price	Stenberg	Jackson	Stallings	Asafo-Adjei	Baker	Bowden	Richardson	Snell	Wilson
vs. Vanderbilt	Conrad	Price	Stenberg	Jackson	Stallings	Asafo-Adjei	Baker	Bowden	Richardson	Snell	Wilson
at Missouri	Conrad	Price	Stenberg	Jackson	Stallings	Asafo-Adjei	Baker	Bowden	Richardson	Snell	Wilson
vs. Georgia	Conrad	Price	Stenberg	Jackson	Stallings	Asafo-Adjei	Epps	Bowden	Richardson	Snell	Wilson
at Tennessee	Conrad	Price	Stenberg	Jackson	Stallings	Asafo-Adjei	Epps	Bowden	Richardson	Snell	Wilson
vs. Middle Tenn.	Conrad	Kinnard	Stenberg	Jackson	Stallings	Asafo-Adjei	Baker	Rigg	Bouvier	Snell	Wilson
at Louisville											

DEFENSIVE STARTERS

	OLB	DE	NG/NICK	DT	SLB/NICK	WLB	MLB	СВ	SS	FS	СВ
vs. Central Mich.	Allen	Carter	Griffin	Middleton	Watson	J. Jones	Ka. Daniel	Baity	Edwards	West	L. Johnson
at Florida	Allen	Carter	Bohanna	Middleton	Griffin	J. Jones	Ka. Daniel	Baity	Edwards	West	L. Johnson
vs. Murray State	Allen	Carter	Dubose	Middleton	Griffin	J. Jones	Ka. Daniel	Baity	Edwards	West	L. Johnson
vs. Miss. State	Allen	Carter	Dubose	Middleton	Watson	J. Jones	Ka. Daniel	Baity	Edwards	West	L. Johnson
vs. South Carolina	Allen	Taylor	Dubose	Middleton	Griffin	J. Jones	Ka. Daniel	Baity	Edwards	West	L. Johnson
at Texas A&M	Allen	Taylor	Dubose	Middleton	Watson	J. Jones	Oats	Baity	Edwards	West	L. Johnson
vs. Vanderbilt	Allen	Taylor	Dubose	Middleton	Watson	J. Jones	Ka. Daniel	Baity	Edwards	West	L. Johnson
at Missouri	Allen	Taylor	Bohanna	Middleton	Watson	J. Jones	Ka. Daniel	Baity	Edwards	West	L. Johnson
vs. Georgia	Allen	Taylor	Bohanna	Middleton	D. Robinson	J. Jones	Ka. Daniel	Baity	Edwards	West	Westry
at Tennessee	Allen	Taylor	Bohanna	Middleton	Watson	J. Jones	Ka. Daniel	Baity	Edwards	D. Robinson	L. Johnson
vs. Middle Tenn.	Allen	Taylor	Bohanna	Middleton	Paschal	J. Jones	Ka. Daniel	Baity	Edwards	West	L. Johnson
at Louisville											



2018 GAME-BY-GAME STATISTICS

Game	Score	First Downs	Time of Possession	Rushing (No-Yds-TD)	Passing (Cmp-Att-Int-Yds-TD)	Total Offense (Plays-Yds-TD)	3rd Down Conversions	Fumbles- Lost
KENTUCKY	35	27	28:08	43-299-4	15-27-2-128-1	70-427-5	7-of-13	5-2
vs. Central Michigan	20	11	31:52	39-118-1	17-27-0-137-0	66-255-1	6-of-18	1-0
KENTUCKY	27	20	31:10	41-303-1	11-16-1-151-2	57-454-3	9-of-13	1-1
at Florida	16	24	28:50	29-128-0	17-38-1-232-2	67-360-2	7of-13	2-1
KENTUCKY	48	28	35:55	43-245-4	24-31-0-283-2	74-528-6	6-of-12	2-0
vs. Murray State	10	17	24:05	21-122-1	20-41-1-180-0	62-302-1	9-of-16	1-0
KENTUCKY	28	18	30:57	47-229-4	8-14-1-71-0	61-300-4	3-of-10	0-0
vs. Mississippi State	7	11	29:03	28-56-1	16-32-1-145-0	60-201-1	7-of-17	0-0
KENTUCKY	24	19	34:44	46-195-3	13-20-1-132-0	66-327-3	3-of-11	0-0
vs. South Carolina	10	20	25:16	35-128-0	17-34-3-193-1	69-321-1	5-of-15	3-1
KENTUCKY	14	8	25:02	30-70-0	13-20-0-108-1	50-178-1	2-of-13	3-0
at Texas A&M	20	21	34:58	45-164-1	18-30-1-226-2	75-390-3	7-of-17	3-1
KENTUCKY	14	17	31:07	53-280-1	3-9-0-18-1	62-298-2	7-of-13	3-2
vs. Vanderbilt	7	12	28:53	31-68-0	15-23-0-216-1	54-284-1	4-of-13	4-2
KENTUCKY	15	21	31:52	35-91-0	25-39-1-294-1	74-385-1	3-of-14	0-0
at Missouri	14	13	28:08	35-84-2	15-27-0-165-0	62-249-2	5-of-16	2-0
KENTUCKY	17	21	28:35	35-84-1	23-29-0-226-1	64-310-2	7-of-13	2-2
vs. Georgia	34	25	30:25	50-331-3	14-20-0-113-1	70-444-4	7-of-12	2-2
KENTUCKY	7	19	29:50	35-77-0	23-38-2-185-1	3-262-1	6-of-17	1-1
at Tennessee	24	16	30:10	40-21-1	12-20-0-197-2	60-412-3	4-0-12	2-2
KENTUCKY	34	15	26:38	40-203-2	10-14-0-121-1	54-324-3	4-of-10	2-0
vs. Middle Tennessee	23	26	33:22	38-170-0	30-33-1-293-3	71-463-3	4-of-12	2-1

KENTUCKY at Louisville

GAME-BY GAME RUSHING

(No-Yds-TD)	Clark	Hoak	King	Rose	Rodriguez	Snell	Wilson
vs. Central Michigan	0-0-0	0-0-0	6-32-0	8-104-2	0-0-0	20-125-2	9-38-0
at Florida	0-0-0	0-0-0	0-0-0	4-23-0	0-0-0	27-175-0	10-105-1
vs. Murray State	1-2-1	0-0-0	6-26-0	5-19-1	2-43-0	15-75-1	13-80-1
vs. Mississippi State	0-0-0	0-0-0	0-0-0	9-47-0	0-0-0	25-165-4	11-18-0
vs. South Carolina	0-0-0	0-0-0	0-0-0	7-38-1	0-0-0	28-99-1	9-59-1
at Texas A&M	0-0-0	0-0-0	0-0-0	3-6-0	0-0-0	13-60-0	14-4-0
vs. Vanderbilt	0-0-0	0-0-0	0-0-0	5-17-0	0-0-0	32-169-1	12-91-0
at Missouri	1-2-0	0-0-0	0-0-0	5-11-0	0-0-0	19-67-0	10-11-0
vs. Georgia	0-0-0	0-0-0	0-0-0	2-(-1)-0	0-0-0	20-73-1	12-12-0
at Tennessee	0-0-0	0-0-0	0-0-0	2-9-0	0-0-0	20-81-0	10-(-6)-0
vs. Middle Tennessee	0-0-0	0-0-0	0-0-0	7-48-0	0-0-0	26-116-2	5-27-0
at Louisville							

GAME-BY GAME RECEIVING

(Rec-Yds-TD)	Ali	Baker	Bouvier	Bowden	Conrad	Dailey	Epps	Hayes	Hughes	Richardson	Rigg	Snell	Thomas
vs. Central Michigan	1-14-0	1-21-0	3-48-1	5-17-0	3-9-0	0-0-0	0-0-0	0-0-0	0-0-0	0-0-0	0-0-0	1-7-0	1-12-0
at Florida	0-0-0	0-0-0	2-43-1	4-79-1	2-3-0	0-0-0	0-0-0	0-0-0	0-0-0	1-18-0	0-0-0	2-8-0	0-0-0
vs. Murray State	1-1-0	4-25-0	0-0-0	8-89-0	3-24-0	2-38-1	0-0-0	0-0-0	0-49-1	0-0-0	1-5-0	0-0-0	2-51-0
vs. Mississippi St.	1-6-0	1-23-0	0-0-0	3-15-0	2-22-0	0-0-0	0-0-0	0-0-0	0-0-0	1-5-0	0-0-0	0-0-0	0-0-0
vs. South Carolina	1-8-0	2-29-0	1-21-0	4-18-0	3-31-0	0-0-0	1-11-0	0-0-0	0-0-0	0-0-0	0-0-0	1-14-0	0-0-0
at Texas A&M	1-5-0	1-2-0	0-0-0	3-55-1	3-25-0	0-0-0	0-0-0	0-0-0	0-0-0	0-0-0	0-0-0	4-18-0	0-0-0
vs. Vanderbilt	0-0-0	0-0-0	0-0-0	3-18-0	0-0-0	0-0-0	0-0-0	0-0-0	0-0-0	0-0-0	0-0-0	0-0-0	0-0-0
at Missouri	2-22-0	1-8-0	2-43-0	13-166-0	2-12-1	0-0-0	0-0-0	0-0-0	0-0-0	2-8-0	1-7-0	2-28-0	0-0-0
vs. Georgia	0-0-0	1-4-0	3-15-0	6-52-0	3-22-0	0-0-0	2-29-0	0-0-0	1-14-0	2-26-0	0-0-0	1-5-0	0-0-0
at Tennessee	0-0-0	0-0-0	3-19-0	6-57-0	2-39-1	0-0-0	1-4-0	0-0-0	0-0-0	4-37-0	0-0-0	6-25-0	0-0-0
vs. Middle Tenn.	0-0-0	0-0-0	0-0-0	1-9-0	4-51-1	0-0-0	3-24-0	0-0-0	0-0-0	1-8-0	1-29-0	0-0-0	0-0-0
at Louisville													



2018 STATISTICS



GAME-BY-GAME PASSING

(Cmp-Att-Int-Yds-TD)	Hoak	Wilson
vs. Central Michigan	4-9-0-50-1	11-18-2-78-0
at Florida	0-0-0-0	11-16-1-151-2
vs. Murray State	4-5-0-77-1	19-25-0-163-0
vs. Mississippi St.	0-0-0-0	8-14-1-71-0
vs. South Carolina	0-0-0-0	13-20-1-132-0
at Texas A&M	0-0-0-0	13-20-0-108-1
vs. Vanderbilt	0-0-0-0	3-9-0-18-1
at Missouri	3-8-0-27-0	22-31-1-267-1
vs. Georgia	0-0-0-0	23-29-0-226-1
at Tennessee	2-4-1-13-0	21-34-1-172-1
vs. Middle Tenn.	0-0-0-0	10-14-0-121-1
at Louisville		

GAME-BY-GAME PUNTING

(No-Yds-Avg-LG-In20)	Duffy
vs. Central Michigan	4-200-50.0-54-2
at Florida	4-157-39.2-43-2
vs. Murray State	1-54-54.0-54-1
vs. Mississippi State	5-221-44.2-49-2
vs. South Carolina	4-190-47.5-52-4
at Texas A&M	10-487-48.7-63-3
vs. Vanderbilt	5-215-43.0-51-2
at Missouri	5-177-35.4-44-2
vs. Georgia	4-194-48.5-56-3
at Tennessee	7-322-46.0-56-4
vs. Middle Tennessee	2-67-33.5-47-0
at Louisville	

GAME-BY-GAME FIELD GOALS

FG Made (Miss)	Butler	Poore
vs. Central Michigan	-	-
at Florida	-	-
vs. Murray State	40, 38	-
vs. Mississippi State	(36)	-
vs. South Carolina	29, (43)	-
at Texas A&M	(43)	-
vs. Vanderbilt	(39)	-
at Missouri	-	31
vs. Georgia	-	34
at Tennessee	-	(51, 30)
vs. Middle Tennessee	38, 32	
at Louisville		

GAME-BY GAME DEFENSIVE LINE (Tackles-Tackles-For-Loss-Sacks)

Game	Allen	Bohanna	Carter	Ke. Daniel	Dubose	Hoskins	Looney	McCall	Middleton	Taylor	
vs. Central Mich.	10-3.0-1	2-0-0	2-0-0	1-0-0	3-1-1	3-0-0	3-0-0	0-0-0	1-0-0	3-0-0	
at Florida	5-0.5-1.0	0-0-0	2-0-0	0-0-0	0-0-0	2-1-1	1-0-0	0-0-0	1-1-0	0-0-0	
vs. Murray State	4-0-0	0-0-0	0-0-0	3-0-0	2-0-0	2-0-0	0-0-0	3-1.5-1	0-0-0	1-0-0	
vs. Miss. State	6-2-1	0-0-0	1-0-0	0-0-0	2-0-0	0-0-0	1-0-0	0-0-0	1-0-0	2-1-1	
vs. South Carolina	8-4-3	2-0-0	0-0-0	0-0-0	1-0-0	3-0-0	1-0-0	0-0-0	0-0-0	2-0-0	
at Texas A&M	4-0-0	2-0-0	1-0-0	0-0-0	0-0-0	4-1-1	2-0-0	0-0-0	1-0.5-0	1-0-0	
vs. Vanderbilt	8-2-2	0-0-0	1-0-0	0-0-0	1-0.5-0	2-0.5-0	3-0-0	1-0-0	1-1-1	1-0-0	
at Missouri	11-2-2	2-1-0	0-0-0	0-0-0	0-0-0	1-0-0	0-0-0	0-0-0	1-0-0	0-0-0	
vs. Georgia	3-0-0	3-0.5-0	0-0-0	0-0-0	1-0-0	1-0-0	1-0-0	0-0-0	1-0-0	1-1-0	
at Tennessee	6-1-1	1-0-0	4-2-0	0-0-0	0-0-0	0-0-0	1-0-0	0-0-0	0-0-0	3-2-0	
vs. Middle Tenn.	15-2-2	3-1-1	1-0-0	0-0-0	0-0-0	2-1-1	1-1-0	0-0-0	2-1-1	4-0-0	
at Louisville											

GAME-BY GAME LINEBACKERS (Tackles-Tackles-For-Loss-Sacks-Pass Breakups)

Game	Ka. Daniel	Davis	Jones	Oats	Square	Watson	Wright
vs. Central Mich.	11-0-0-0	1-0-0-0	8-1.5-1-0	0-0-0-0	3-0-0-0	6-0-0-1	0-0-0-0
at Florida	11-0.5-0-0	0-0-0-0	6-0-0-0	0-0-0-0	2-0-0-0	1-0-0-0	0-0-0-0
vs. Murray State	3-1.0-0-0	4-0-0-1	2-0-0-4	1-0-0-0	2-0.5-1-0	0-0-0-0	3-0-0-1
vs. Miss. State	7-0-0-0	1-0-0-0	8-0-0-0	1-0-0-0	0-0-0-0	4-1-1-0	0-0-0-0
vs. South Carolina	5-0-0-0	1-0-0-0	5-1.0-0-0	4-0-0-0	1-0-0-0	2-1.0-1.0-1	0-0-0-0
at Texas A&M	4-0-0-0	0-0-0-0	2-1-1-0	4-1.5-1.0-0	6-0-0-0	4-1.0-1.0-0	0-0-0-0
vs. Vanderbilt	11-2.0-0-0	0-0-0-0	5-0-0-0	1-0-0-0	2-0-0-0	2-1.0-1.0-0	0-0-0-0
at Missouri	3-0-0-1	0-0-0-0	10-0-0-0	0-0-0-0	2-0-0-0	0-0-0-0	0-0-0-0
vs. Georgia	4-0-0-0	0-0-0-0	9-0.5-0-0	3-0.5-0-0	1-0-0-0	0-0-0-0	0-0-0-0
at Tennessee	2-1-0-0	1-0-0-0	5-0-0-0	4-0-0-0	5-1-0-0	0-0-0-0	0-0-0-0
vs. Middle Tenn.	8-0-0-0	0-0-0-0	4-0-0-0	1-0-0-0	2-1-0-0	1-1-1-0	0-0-0-0
at Louisville							

GAME-BY GAME DEFENSIVE BACKS (Tackles-Pass Breakups-Int.)

Game	Ajian	Baity	Corker	Edwards	Griffin	L. Johnson	Z. Johnson	Nesbitt	Robinson	West	Westry	
vs. Central Mich.	0-0-0	2-0-0	2-0-0	2-0-0	0-0-0	1-0-0	2-0-0	0-0-0	3-0-0	7-0-0	1-0-0	
at Florida	0-0-0	3-2-0	0-0-0	6-1-0	4-0-0	3-1-0	1-0-0	0-0-0	1-0-0	8-0-1	1-0-0	
vs. Murray State	2-0-0	4-0-0	1-0-0	5-0-0	1-1-0	0-0-0	0-0-0	1-0-0	1-1-0	4-1-0	2-0-0	
vs. Miss. State	0-1-1	3-1-1	0-0-0	6-0-0	0-0-0	0-0-0	2-0-0	0-0-0	3-1-0	9-2-0	1-0-0	
vs. South Carolina	0-0-0	3-0-1	1-0-0	5-0-1	1-1-0	3-0-0	1-0-0	0-0-0	0-0-0	9-2-1	1-0-0	
at Texas A&M	1-1-0	5-2-0	1-0-0	9-0-0	3-0-0	3-0-0	0-0-0	0-0-0	1-0-0	10-0-1	2-0-0	
vs. Vanderbilt	0-0-0	0-1-0	0-0-0	9-1-0	0-0-0	1-0-0	0-0-0	0-0-0	7-1-0	3-0-0	1-0-0	
at Missouri	0-0-0	3-1-0	0-0-0	4-1-0	1-0-0	1-0-0	0-0-0	0-0-0	1-0-0	8-1-0	2-0-0	
vs. Georgia	1-0-0	6-0-0	0-0-0	11-1-0	1-0-0	4-1-0	0-0-0	1-0-0	9-0-0	2-0-0	5-0-0	
at Tennessee	3-0-0	2-0-0	0-0-0	6-0-0	0-0-0	1-1-0	1-0-0	0-0-0	4-1-0	6-0-0	0-1-0	
vs. Middle Tenn.	0-0-0	3-0-0	0-0-0	12-0-1	0-0-0	1-0-0	0-0-0	0-0-0	5-0-0	8-0-0	2-0-0	
at Louisville												

2018 MISCELLANEOUS STATISTICS

TURNOVERS

		FO	RCED BY KENTU	СКҮ	FORCED BY OPPONENT				
Opponent	Fum	Int	Tot	Margin	UK Pts Off	Fum	Int	Tot	Opp Pts Off
vs. Central Michigan	0	0	0	-4	0	2	2	4	20
at Florida	1	1	2	0	6	1	1	2	0
vs. Murray State	0	1	1	+1	7	0	0	0	0
vs. Mississippi State	0	1	1	0	7	0	1	1	0
vs. South Carolina	1	3	4	+3	10	0	1	1	0
at Texas A&M	1	1	2	+2	7	0	0	0	0
vs. Vanderbilt	2	0	2	0	7	2	0	2	7
at Missouri	0	0	0	-1	0	0	1	1	0
vs. Georgia	2	0	2	0	3	2	0	0	0
at Tennessee	2	0	2	-1	0	1	2	3	0
vs. Middle Tennessee	1	1	2	+2	14	0	0	0	0
at Louisville									
TOTALS	10	8	18	+2	61	8	8	16	27

KENTUCKY BIG PLAYS

	RUSHING						PASSING				SPECIAL TEAMS	
Opponent	15+	20+	30+	40+	50+	20+	30+	40+	50+	Block	Return for TD	
vs. Central Michigan	2	2	2	2	2	2	0	0	0	0	0	
at Florida	5	4	1	1	0	2	1	1	1	0	0	
vs. Murray State	5	3	1	1	0	6	2	2	0	0	0	
vs. Mississippi State	4	3	1	0	0	2	0	0	0	0	0	
vs. South Carolina	4	1	0	0	0	2	0	0	0	0	0	
at Texas A&M	0	0	0	0	0	1	1	1	1	0	0	
vs. Vanderbilt	4	3	0	0	0	0	0	0	0	0	0	
at Missouri	1	0	0	0	0	4	2	2	0	1	1	
vs. Georgia	0	0	0	0	0	1	1	0	0	0	0	
at Tennessee	2	0	0	0	0	1	0	0	0	0	0	
vs. Middle Tennessee	3	2	2	0	0	1	0	0	0	0	1	
at Louisville												
TOTALS	30	18	7	4	2	21	6	6	2	1	1	

OPPONENT BIG PLAYS

			RUSHING			PASSING				SPEC	IAL TEAMS
Opponent	15+	20+	30+	40+	50+	20+	30+	40+	50+	Block	Return for TD
vs. Central Michigan	1	0	0	0	0	2	2	0	0	0	1
at Florida	2	1	0	0	0	1	1	0	0	0	0
vs. Murray State	3	2	1	0	0	3	2	0	0	0	0
vs. Mississippi State	0	0	0	0	0	2	0	0	0	0	0
vs. South Carolina	3	1	0	0	0	2	1	1	1	0	0
at Texas A&M	5	1	0	0	0	2	2	1	0	0	0
vs. Vanderbilt	0	0	0	0	0	4	2	1	0	0	0
at Missouri	1	1	0	0	0	3	1	0	0	0	0
vs. Georgia	6	4	3	1	1	1	0	0	0	0	0
at Tennessee	3	3	1	1	1	4	3	0	0	0	0
vs. Middle Tennessee	6	4	1	0	0	3	1	0	0	0	0
at Louisville											
TOTALS	30	17	6	2	2	27	15	3	1	0	1

DRIVE CHART STATISTICS

Opponent	No.	Avg Plays	Avg Yds	Avg Time	For TD	Avg Plays	Avg Yds	Avg Time
vs. Central Michigan	15	4.6	28.4	1:52	5	5.0	64.2	1:28
at Florida	9	6.3	50.4	3:28	3	8.0	86.3	4:01
vs. Murray State	10	7.4	52.8	3:25	6	7.3	69.6	3:27
vs. Mississippi State	12	5.0	25.0	2:34	4	5.7	53.7	2:28
vs. South Carolina	12	5.5	27.2	2:54	3	8.0	72.0	4:08
at Texas A&M	12	4.1	14.8	2:05	1	5.0	68.0	2:22
vs. Vanderbilt	12	5.1	24.8	2:35	2	11.5	64.0	5:35
at Missouri	12	6.2	32.1	2:39	1	8.0	81.0	1:24
vs. Georgia	10	6.4	31.0	2:51	2	8.0	75.0	3:27
at Tennessee	13	5.6	20.2	2:18	1	5.0	60.0	2:04
vs. Middle Tennessee	10	5.4	32.4	2:39	3	7.3	69.3	3:30
at Louisville								







2018 EXPLOSIVE PLAYS

RUNS 15+
Rodriguez, 16 yards
Rodriguez, 27 yards
(2 rush for 43 yards, 21.5 avg., 0 TD)
Rose, 55 yards*
Rose, 24 yards*
Rose, 31 yards
(3 rush for 110 yards, 36.6 avg., 2 TD)
Snell, 52 yards*
Snell, 44 yards
Snell, 20 yards
Snell, 17 yards
Snell, 22 yards
Snell, 20 yards
Snell, 18 yards
Snell, 36 yards*
Snell, 23 yards*
Snell, 16 yards
Snell, 15 yards
Snell, 22 yards
Snell, 15 yards
Snell, 19 yards
Snell, 17 yards
(15 rush for 356 yards, 23.7 avg., 3 TD)
Wilson, 31 yards
Wilson, 19 yards
Wilson, 24 yards*
Wilson, 42 yards*
Wilson, 21 yards
Wilson, 16 yards
Wilson, 15 yards
Wilson, 22 yards
Wilson, 23 yards
Wilson, 19 yards
Wilson, 36 yards

RE(CEI	VI	NG	20+

Richardson, 20 yards

Riggs, 29 yards

Rose, 31 yards*

(1 rec. for 20 yards, 20.0 avg., 0 TD)

(1 rec. for 29 yards, 29.0 avg., 0 TD)

(1 rec. for 31 yards, 31.0 avg., 0 TD)

(11 rush for 268 yards, 24.3 avg., 2 TD)

Total: 31 rush for 777 yards, 25.0 avg, 7 TD

Baker, 21 yards
Baker, 23 yards
Baker, 20 yards
(3 rec. for 64 yards, 21.3 avg., 0 TD)
Bouvier, 24 yards*
Bouvier, 29 yards*
Bouvier, 21 yards
Bouvier, 27 yards
(4 rec. for 101 yards, 25.2 avg., 2 TD)
Bowden, 54 yards*
Bowden, 25 yards
Bowden, 24 yards
Bowden, 20 yards
Bowden, 54 yards*
Bowden, 45 yards
Bowdem. 43 yards
(7 rec. for 265 yards, 37.8 avg., 2 TD)
Conrad, 23 yards
(1 rec. for 23 yards, 23.0 avg., 0 TD)
Dailey, 23 yards*
(1 rec. for 23 yards, 23.0 avg., 1 TD)
Hughes, 49 yards*
(1 rec. for 49 yards, 49.0 avg., 1 TD)

Snell, 28 yards

(1 rec. for 28 yards, 28.0 avg., 0 TD)

Thomas, 40 yards

(1 rec. for 40 yards, 40.0 avg., 0 TD)

Total: 22 rec. for 647 yards, 29.4 avg., 7 TD)

KICK RETURNS 30+

Bowden, 42 yards Bowden, 36 yards

(2 return for 78 yards, 39.0 avg.)

Total: 2 return for 78 yards, 39.0 avg, 0 TD

PUNT RETURNS 20+

Bouvier, 21 yards

(1 return for 21 yards, 21.0 avg.)

Bowden, 67 yards

(1 return for 67 yards, 67.0 avg., 1 TD)

Total: 2 return for 88 yards, 44.0 avg., 1 TD

DEFENSIVE RETURNS 20+

Edwards, 66 yards*

(1 return for 66 yards, 66.0 avg.)

D. Robinson, 20 yards*

(1 return for 20 yards, 20.0 avg.)

D. West, 40 yards*

(1 return for 40 yards, 40.0 avg.)

Total: 3 returns for 126 yards, 42.0 avg., 3 TD

Total: 60 plays for 1716 yards, 28.6 avg.

* denotes a touchdown scoring play

OPPONENT BIG PLAYS

OFF CIVELVE DIG FEATS	
Total:	
Run (15+)	30 for 734 yds
Receiving (20+)	27 for 842 yds
Kick Returns (30+)	0 for 0 yds
Punt Returns (20+)	3 for 133 yds
Defensive Returns (20+)	2 for 56 yds

UK LONG PLAYS (20+) BY THE NUMBERS

TOTAL: 62 for 1765 yards (29.1 avg.)

20+ Plays By Yards	No.	TD	
100+	0	0	
90-99	0	0	
80-89	0	0	
70-79	0	0	
60-69	2	2	
50-59	3	4	
40-49	8	3	
30-39	7	3	
20-29	27	6	
TOTAL	47	18	

20+ Plays By Type	No.	TD	
Rushing	19	7	
Passing	21	7	
Punt returns	2	1	
Kick returns (30+)	2	0	
Interceptions	1	1	
Fumble returns	2	2	
TOTAL	47	18	



2018 SCORING DRIVE ANALYSIS

GAME-BY-GAME SCORING DRIVES

Game	Plays/Yards	Time (Poss.)	Qtr./Clock	Res.	Scoring Play
CMU	4/76	1:49	1/1:20	TD	Rose 55 yd rush
CMU	6/76	1:24	2/4:00	TD	Snell 52 yd rush
CMU	6/71	0:41	2/0:14	TD	Bouvier 24 yd pass from Hoak
CMU	3/40	1:16	3/4:01	TD	Snell 11 yd rush
CMU	6/58	2:10	4/14:53	TD	Rose 4 yd rush
UF	9/91	4:33	1/5:07	TD	Bouvier 29 yd pass from T. Wilson
UF	10/90	2:08	2/8:27	TD	T. Wilson 24 yd rush
UF	5/78	2:24	3/4:11	TD	Bowden 54 yd pass from T. Wilson
UF	0/0	0:00	4/0:00	TD	D. Robinson 20 yd fumble recovery
MSU	8/91	3:51	1/11:09	TD	T. Wilson 42 yd rush
MSU	7/16	3:22	2/11:29	FG	Butler 40 yd FG
MSU	14/64	6:47	2/1:43	TD	Snell 7 yd rush
MSU	16/56	6:42	3/7:19	FG	Butler 38 yd FG
MSU	7/72	2:46	3/3:07	TD	Rose 3 yd rush
MSU	3/56	1:26	3/0:05	TD	Hughes 49 yd TD rush
MSU	4/80	1:53	4/10:16	TD	Dailey 23 yd TD pass from Hoak
MSU	8/55	3:59	4/3:38	TD	Clark 2 yd rush
MSST	6/47	1:25	2/0:50	TD	Snell 2 yd rush
MSST	11/92	5:35	3/6:03	TD	Snell 1 yd rush
MSST	1/36	0:09	4/8:00	TD	Snell 36 yd rush
MSST	5/40	2:54	4/3:45	TD	Snell 23 yd rush
SC	4/-4	2:00	1/10:06	FG	Butler 29 yd FG
SC	11/75	5:46	2/14:21	TD	Wilson 1 yd rush
SC	7/80	3:16	2/9:15	TD	Rose 24 yd rush
SC	6/61	3:23	2/4:53	TD	Snell 4 yd rush
TAMU	5/68	2:22	1/1:10	TD	Bowden 54 yd pass from T. Wilson
TAMU	0/0	0:00	4/4:17	TD	West 40 yd fumble return
VU	11/48	5:31	2/6:28	TD	Bowden 5 yd pass from T. Wilson
VU	12/80	5:39	4/8:04	TD	Snell 7 yd rush
MU	7/62	3:48	1/11:12	FG	Poore 31 yd FG
MU	8/81	1:24	4/0:00	TD	Wilson 2 yd pass from Conrad
UGA	15/50	7:57	2/8:23	FG	Poore 34 yd FG
UGA	9/75	4:11	3/3:45	TD	Snell 9 yd rush
UGA	7/75	2:43	4/9:01	TD	Rose 31 yd pass from T. Wilson
UT	5/60	2:04	3/1:56	TD	Conrad 19 yd pass from T. Wilson
MT	0/0	0:00	1/13:33	TD	Edwards 66 yd INT return
MT		3:33	1/8:36	TD	Snell 7 yd rush
	8/50				•
MT	10/34	5:13	1/1:35	FG	Butler 38 yd FG
MT	5/75	2:33	2/8:40	TD	Conrad 11 yd pass from T. Wilson
MT	9/83	4:25	3/10:30	TD	Snell 6 yd rush
MT	10/47	5:31	4/4:01	FG	Butler 32 yd FG

GAME OPENING DRIVES

	KENT	иску	OPPONENT		
Game	Res/Pts	Yds	Res/Pts	Yds	
vs. Central Michigan	Punt/0	5	Punt/0	6	
at Florida	TD/7	91	Punt/0	41	
vs. Murray State	TD/7	91	Punt/0	28	
vs. Mississippi State	Punt/0	17	Punt/0	-4	
vs. South Carolina	Punt/0	5	Punt/0	1	
at Texas A&M	Punt/0	19	Punt/0	16	
vs. Vanderbilt	Fumble/0	29	Punt/0	17	
at Missouri	FG/3	62	MFG/0	50	
vs. Georgia	Punt/0	15	TD/7	23	
at Tennessee	Punt/0	20	Punt/0	19	
vs. Middle Tennessee	TD/7	0	INT/0	26	
at Louisville					
Total/Avg	24/2.2	354/32.1	7/0.6	223/20.3	

2ND HALF OPENING DRIVES

	KENT	UCKY	OPPONENT		
Game	Res/Pts	Yds	Res/Pts	Yds	
vs. Central Michigan	Punt/0	4	Punt/0	22	
at Florida	TD/7	90	Punt/0	25	
vs. Murray State	FG/3	56	Punt/0	-2	
vs. Mississippi State	TD/7	92	Punt/0	8	
vs. South Carolina	MFG/0	50	TD/7	75	
at Texas A&M	Punt/0	12	MFG/0	52	
vs. Vanderbilt	Punt/0	3	MFG/0	45	
at Missouri	Punt/0	39	Punt/0	1	
vs. Georgia	Punt/0	8	TD/7	78	
at Tennessee	Punt/0	6	Punt/0	-2	
vs. Middle Tennessee	TD/7	83	TD/6	99	
at Louisville					
Total/Avg	24/2.2	446/40.5	20/1.8	401/36.5	

GAME-BY-GAME TD DRIVES

Yds TD Drive Poss. Time TDs Plays TDs 0-9 14 0 00:00-00:59 2 1 1 10-19 3 0 01:00-01:59 7 2 - 20-29 6 0 02:00-02:59 8 3 2 30-39 2 1 03:00-03:59 5 4 2 40-49 2 4 04:00-04:59 3 5 5 50-59 4 4 05:00-05:59 5 6 5 60-69 0 4 06:00-06:59 1 7 3 70-79 0 9 07:00-07:59 - 8 4 80-89 0 5 08:00-08:59 - 9 3 90-99 0 4 09:00-09:59 - 10 1 Total 31 31 10:00-10:59 - 11 3 1:2:00-12:59							
10-19 3 0 01:00-01:59 7 2 - 20-29 6 0 02:00-02:59 8 3 2 30-39 2 1 03:00-03:59 5 4 2 40-49 2 4 04:00-04:59 3 5 5 50-59 4 4 05:00-05:59 5 6 5 60-69 0 4 06:00-06:59 1 7 3 70-79 0 9 07:00-07:59 - 8 4 80-89 0 5 08:00-08:59 - 9 3 90-99 0 4 09:00-09:59 - 10 1 Total 31 31 10:00-10:59 - 11 3 11:00-11:59 - 12 1 1 12:00-12:59 - 13 - 13:00-13:59 - 14 1	Yds	TD	Drive	Poss. Time	TDs	Plays	TDs
20-29 6 0 02:00-02:59 8 3 2 30-39 2 1 03:00-03:59 5 4 2 40-49 2 4 04:00-04:59 3 5 5 50-59 4 4 05:00-05:59 5 6 5 60-69 0 4 06:00-06:59 1 7 3 70-79 0 9 07:00-07:59 - 8 4 80-89 0 5 08:00-08:59 - 9 3 90-99 0 4 09:00-09:59 - 10 1 Total 31 31 10:00-10:59 - 11 3 11:00-11:59 - 12 1 12:00-12:59 - 13 - 1	0-9	14	0	00:00-00:59	2	1	1
30-39 2 1 03:00-03:59 5 4 2 40-49 2 4 04:00-04:59 3 5 5 50-59 4 4 05:00-05:59 5 6 5 60-69 0 4 06:00-06:59 1 7 3 70-79 0 9 07:00-07:59 - 8 4 80-89 0 5 08:00-08:59 - 9 3 90-99 0 4 09:00-09:59 - 10 1 Total 31 31 10:00-10:59 - 11 3 11:00-11:59 - 12 1 1 12:00-12:59 - 13 - 13:00-13:59 - 14 1	10-19	3	0	01:00-01:59	7	2	-
40-49 2 4 04:00-04:59 3 5 5 50-59 4 4 05:00-05:59 5 6 5 60-69 0 4 06:00-06:59 1 7 3 70-79 0 9 07:00-07:59 - 8 4 80-89 0 5 08:00-08:59 - 9 3 90-99 0 4 09:00-09:59 - 10 1 Total 31 31 10:00-10:59 - 11 3 11:00-11:59 - 12 1 12:00-12:59 - 13 - 13:00-13:59 - 14 1	20-29	6	0	02:00-02:59	8	3	2
50-59 4 4 05:00-05:59 5 6 5 60-69 0 4 06:00-06:59 1 7 3 70-79 0 9 07:00-07:59 - 8 4 80-89 0 5 08:00-08:59 - 9 3 90-99 0 4 09:00-09:59 - 10 1 Total 31 31 10:00-10:59 - 11 3 11:00-11:59 - 12 1 12:00-12:59 - 13 - 13:00-13:59 - 14 1	30-39	2	1	03:00-03:59	5	4	2
60-69 0 4 06:00-06:59 1 7 3 70-79 0 9 07:00-07:59 - 8 4 80-89 0 5 08:00-08:59 - 9 3 90-99 0 4 09:00-09:59 - 10 1 Total 31 31 1:00-11:59 - 12 1 12:00-12:59 - 13 - 13:00-13:59 - 14 1	40-49	2	4	04:00-04:59	3	5	5
70-79 0 9 07:00-07:59 - 8 4 80-89 0 5 08:00-08:59 - 9 3 90-99 0 4 09:00-09:59 - 10 1 Total 31 31 1:00-11:59 - 12 1 12:00-12:59 - 13 - 13:00-13:59 - 14 1	50-59	4	4	05:00-05:59	5	6	5
80-89 0 5 08:00-08:59 - 9 3 90-99 0 4 09:00-09:59 - 10 1 Total 31 31 10:00-10:59 - 11 3 11:00-11:59 - 12 1 12:00-12:59 - 13 - 13:00-13:59 - 14 1	60-69	0	4	06:00-06:59	1	7	3
90-99 0 4 09:00-09:59 - 10 1 Total 31 31 10:00-10:59 - 11 3 11:00-11:59 - 12 1 12:00-12:59 - 13 - 13:00-13:59 - 14 1	70-79	0	9	07:00-07:59	-	8	4
Total 31 31 10:00-10:59 - 11 3 11:00-11:59 - 12 1 12:00-12:59 - 13 - 13:00-13:59 - 14 1	80-89	0	5	08:00-08:59	-	9	3
11:00-11:59 - 12 1 12:00-12:59 - 13 - 13:00-13:59 - 14 1	90-99	0	4	09:00-09:59	-	10	1
12:00-12:59 - 13 - 13:00-13:59 - 14 1	Total	31	31	10:00-10:59	-	11	3
13:00-13:59 - 14 1				11:00-11:59	-	12	1
				12:00-12:59	-	13	-
14:00-14:59 - 15 -				13:00-13:59	-	14	1
				14:00-14:59	-	15	-
15:00 - + - 16 -				15:00 - +	-	16	-

DRIVE ANALYSIS

Game	Total Drive	TD	FG	MFG	Р	TO	4DN
vs. Central Michigan	15	5	0	0	4	4	0-1
at Florida	9	3	0	0	4	2	0-0
vs. Murray State	10	6	2	0	1	0	3-3
vs. Mississippi State	12	4	0	1	5	1	1-1
vs. South Carolina	12	3	1	1	4	1	1-1
at Texas A&M	12	1	0	1	10	0	0-0
vs. Vanderbilt	12	2	0	1	5	2	0-0
at Missouri	12	1	1	0	5	1	0-3
vs. Georgia	10	2	1	0	4	2	0-1
at Tennessee	13	1	0	2	7	3	1-1
vs. Middle Tennessee	10	4	2	0	2	0	0-1
at Louisville							
Totals	127	32	7	6	51	16	6-12



2018 STATISTICS



KENTUCKY AND SEC RECORDS

CAI	CAREER RECEIVING YARDAGE LEADERS						
#	Player	Years					
1.	Craig Yeast	1995-98					

#	Player	Years	Rec	Yards	Avg	TD
1.	Craig Yeast	1995-98	208	2,899	13.9	28
2.	Keenan Burton	2003-07	189	2,376	12.6	25
3.	Derek Abney	2000-03	197	2,339	11.9	18
4.	Garrett Johnson	2014-17	155	2,089	13.5	11
5.	Dicky Lyons Jr.	2004, 2006-08	141	1,752	12.4	18
6.	Quentin McCord	1996, 1998-2000	112	1,743	15.6	15
7.	La'Rod King	2009-12	134	1,706	12.7	17
8.	Randall Cobb	2008-10	144	1,661	11.5	13
9.	Anthony White	1996-99	194	1,520	7.8	8
10.	Felix Wilson	1977-79	90	1,508	16.8	10
11.	Tom Hutchinson	1960-62	94	1,483	15.7	9
12.	Kevin Coleman	1995-98	107	1,428	13.3	13
13.	Larry Seiple	1964-66	72	1,422	19.8	10
14.	Jacob Tamme	2004-07	133	1,417	10.6	11
15.	Jeff Badet	2013, 2015-16	82	1,385	16.9	7
16.	Rafael Little	2004-07	131	1,324	10.1	5
17.	James Whalen	1997-99	120	1,324	11.0	13
18.	Rick Kestner	1963-65	82	1,280	15.6	10
19.	Chris Matthews	2009-10	93	1,279	13.9	12
20.	Ryan Timmons	2013-16	112	1,254	11.2	5
21.	Derek Smith	1999-2001	89	1,224	13.8	9
22.	Phil Logan	1987-90	83	1,219	14.7	7
23.	Steve Meilinger	1951-53	75	1,210	16.1	17
24.	Steve Johnson	2006-07	72	1,200	16.6	14
25.	Dorian Baker	2014-present	99	1,127	11.4	6
26.	Javess Blue	2013-14	72	1,111	15.4	9
26.	Derek Homer	1997-2000	129	1,052	8.2	2
27.	Demarco Robinson	2011-14	86	1,028	12.0	3
	C.J. Conrad	2015-present	77	935	12.1	12

CAREER RUSHING LEADERS

#	Player	Years	Att	YARDS	Avg.	TD
1.	Sonny Collins	1972-75	777	3,835	4.9	26
2.	Benny Snell Jr.	2016-present	693	3,629	5.2	44
3.	Moe Williams	1993-95	618	3,333	5.4	26
4.	Rafael Little	2004-07	580	2,996	5.2	16
5.	Mark Higgs	1984-87	532	2,892	5.4	25
6.	George Adams	1981-84	638	2,648	4.2	25
7.	Derrick Locke	2007-10	518	2,618	5.1	22
8.	S. "Boom" Williams	2014-16	366	2,511	6.9	18
9.	Artose Pinner	1999-2002	438	2,105	4.8	17
10.	Marc Logan	1983-86	389	1,769	4.5	11
11.	Derrick Ramsey	1975-77	446	1,764	3.9	25
12.	Anthony White	1996-99	364	1,758	4.8	11
13.	Jojo Kemp	2013-16	338	1,709	5.1	19
14.	Rodger Bird	1963-65	397	1,699	4.2	21
15.	Derek Homer	1997-2000	353	1,689	4.8	11
16.	Ivy Joe Hunter	1985-88	361	1,687	4.7	19
17.	Bill Leskovar	1949-51	324	1,664	5.1	9
18.	Steve Campassi	1972-75	370	1,609	4.3	8
19.	Raymond Sanders	2010-13	340	1,542	4.5	11
20.	Al Baker	1986-90	378	1,534	4.1	15
21.	Mike Fanuzzi	1971-74	344	1,484	4.3	16
22.	Bobby Cravens	1956-58	323	1,448	4.5	6
23.	Tony Dixon	2004, 2006-08	345	1,388	4.0	16
24.	Alfred Rawls	1988-89	286	1,370	4.8	16
25.	Randy Brooks	1976-80	358	1,314	3.7	6
26.	Randall Cobb	2008-10	228	1,313	5.8	22
27.	Don Phelps	1946-49	295	1,297	4.4	15
28.	Chris Hill	1975-78	260	1,264	4.9	4
29.	Rod Stewart	1975-78	268	1,250	4.7	9
30.	Doug Kotar	1971-73	293	1,167	3.9	5
31.	Damon Hood	1991-94	281	1,144	4.1	9

CAREER RUSHING ATTEMPTS

#	Player	Years	Yards	Att	
1.	Sonny Collins	1972-75	3,835	777	
2.	Benny Snell Jr.	2016-present	3,629	693	
3.	George Adams	1981-84	2,648	638	
4.	Moe Williams	1993-95	3,333	618	
5.	Rafael Little	2004-07	2,996	580	
6.	Mark Higgs	1984-97	2,892	532	

CAREER AVERAGE PER RUSHING ATTEMPT (MIN. 200)

#	Player	Years	Average per rush
1.	Boom Williams	2014-16	6.91 (366/2511)

2.	Randall Cobb	2008-10	5.76 (228/1313)
3.	Mark Higgs	1984-87	5.43 (532/2892)
4.	Moe Williams	1993-95	5.39 (618/3333)
5.	Benny Snell Jr.	2016-present	5.24 (693/3629)
6.	Rafael Little	2004-07	5.17(580/2996),

CAREER TOUCHDOWNS SCORED

#	Player	Years	TDs
1.	Benny Snell Jr.	2016-present	44
2.	Randall Cobb	2008-10	37
3.	Craig Yeast	1995-98	32
3.	Moe Williams	1993-95	27
	George Adams	1981-84	
	Rodger Bird	1963-65	
	Derrick Locke	2007-10	

CAREER RUSHING TOUCHDOWNS LEADERS

#	Player	Years	TDs
1.	Benny Snell Jr.	2016-present	44
2.	Sonny Collins	1972-1975	26
	Moe Williams	1993-1995	26
4.	Derrick Ramsey	1975-1977	25
	George Adams	1981-1984	25
	Mark Higgs	1984-1987	25
7.	Derrick Locke	2007-2010	22
	Randall Cobb	2008-2010	22
9.	Rodger Bird	1963-1965	21
10.	Ivy Joe Hunter	1985-1988	19
	Jojo Kemp	2013-16	19
12.	Dicky Lyons, Sr.	1966-1968	18
	Boom Williams	2014-16	18
14.	Artose Pinner	1999-2002	17

CAREER SCORING LEADERS

#	Player	Years	TD/FG	PAT	Pts
1.	Austin MacGinnis	2014-17	0/72	143	359
2.	Lones Seiber	2006-09	0/49	158	305
3.	Benny Snell Jr.	2016-present	44/0	1	266
4.	Joey Worley	1984-87	0/57	75	246
5.	Seth Hanson	1997-98, 2000-01	0/35	127	232
6.	Taylor Begley	2002-05	0/36	118	226
	Randall Cobb	2008-10	37/0	2	226
8.	Craig Yeast	1995-98	32/0	0	192
9.	Craig McIntosh	2009-12	0/31	81	174
10.	Doug Pelfrey	1990-92	0/34	65	167

CAREER 100-YARD RUSHING GAMES

#	Player	Years	Games
1.	Sonny Collins	1972-75	18
2.	Benny Snell Jr.	2016-present	17
3.	Rafael Little	2004-07	13
	Moe Williams	1993-95	13
5.	"Boom" Williams	2014-16	11
	Artose Pinner	1999-2002	11

CAREER QB SACKS

#	Player	Years	Sacks
1.	Josh Allen	2015-present	27.5
2.	Oliver Barnett	1986-89	26
3.	Alvin "Bud" Dupree	2011-14	23.5
4.	Dennis Johnson	1998-2001	19
5.	Jeremy Jarmon	2006-08	17.5

CAREER TACKLES FOR LOSS (SINCE 1977)

#	riayei	Icais	IFLS
1.	Oliver Barnett	1986-89	43
2.	Josh Allen	2015-present	37
	Bud Dupree	2011-14	37
	Vincent Burns	2002-04	
	Marlon McCree	1997-2002	
6.	Danny Trevathan	2008-11	32.5
7.	Jeremy Jarmon	2006-08	30

CAREER INTERCEPTIONS

#	Player	Years	Interceptions
1.	Darryl Bishop	1986-89	14
2.	Wilbur Jamerson	1947-50	11
	Tony Mayes	1983-86	11

KENTUCKY AND SEC RECORDS

l.	Mike Edwards	2015-present	10
	Larry Carter	1977-79	10
	Buzz Burnam	1970-72	10
	Marcus McClinton	2004-08	10

SEC CAREER RUSHING TOUCHDOWNS LEADERS

#	TDs	Player	Years
# 1.	57	Tim Tebow, Florida	2006-09
2.	49	Herschel Walker, Georgia	1980-82
3.	46	Kevin Faulk, LSU	1995-98
4.	45	Carnell Williams, Auburn	2001-04
5.	44	Benny Snell Jr.	2016-present
		Dalton Hilliard, LSU	1982-85
		Nick Chubb, Georgia	2014-17
8.	43	Bo Jackson, Auburn	1982-85
		Nick Fitzgerald, Mississippi State	2015-18
10.	42	Anthony Dixon, Mississippi State	2006-09
		Mark Ingram, Alabama	2008-10
		Derrick Henry, Alabama	2013-15
13.	41	Shaun Alexander, Alabama	1996-99
		Darren McFadden, Arkansas	2005-07
		Dak Prescott, Mississippi State	2012-15
16.	40	Charles Alexander, LSU	1975-78
		Leonard Fournette, LSU	2014-16
18.	38	Marcus Lattimore, South Carolina	2010-12
19.	37	Deuce McAllister, Ole Miss	1997-00
20.	36	Lars Tate, Georgia	1984-87
		Emmitt Smith, Florida	1987-89
		Todd Gurley, Georgia	2012-14
		Alex Collins, Arkansas	2013-15

SEC CAREER RUSHING YARDS GAINED

SEC CAREER RUSHING YARDS GAINED					
#	Yards	Player	Years		
1.	*5,259	Herschel Walker, Georgia (33 games)	1980-82		
2.	4,769	Nick Chubb, Georgia (47 games)	2014-17		
3.	4,590	Darren McFadden, Arkansas (38 games)	2005-07		
4.	4,557	Kevin Faulk, LSU (41 games)	1995-98		
5.	4,303	Bo Jackson, Auburn (38 games)	1982-85		
6.	4,173	Ralph Webb, Vanderbilt (49 games)	2014-17		
7.	4,163	Errict Rhett, Florida (48 games)	1990-93		
8.	4,050	Dalton Hilliard, LSU (44 games)	1982-85		
9.	4,035	Charles Alexander, LSU (44 games)	1975-78		
10.	3,994	Anthony Dixon, Mississippi State (47 game	s) 2006-09		
11.	3,928	Emmitt Smith, Florida (31 games)	1987-89		
12.	3,835	Sonny Collins, Kentucky (41 games)	1972-75		
13.	3,831	Carnell Williams, Auburn (42 games)	2001-04		
14.	3,830	Leonard Fournette, LSU (32 games)	2014-16		
15.	3,703	Alex Collins, Arkansas (38 games)	2013-15		
16.	3,638	Sony Michel, Georgia (47 games)	2014-17		
17.	3,629	Benny Snell Jr., Kentucky (36 games)	2016-present		
18.	3,591	Derrick Henry, Alabama (41 games)	2013-15		
19.	3,565	Shaun Alexander, Alabama (42 games)	1996-99		
20.	3,523	James Brooks, Auburn (38 games)	1977-80		

^{*—}NCAA record for three years

SEC CAREER SACKS

L CAREER JACKS		
Sacks	Player	Years
52.0	Derrick Thomas, Alabama	1985-88
49.0	Billy Jackson, Mississippi State	1980-83
37.0	Ben Williams, Ole Miss	1972-75
36.0	David Pollack, Georgia	2001-04
33.0	Alex Brown, Florida	1998-01
33.0	Derek Barnett, Tennessee	2014-16
32.5	Myles Garrett, Texas A&M	2014-16
32.	Reggie White, Tennessee	1980-83
29.0	Richard Tardits, Georgia	1985-88
29.0	Eric Norwood, South Carolina	2006-09
27.5	Josh Allen, Kentucky	2015-present
	Sacks 52.0 49.0 37.0 36.0 33.0 33.0 32.5 32. 29.0	SacksPlayer52.0Derrick Thomas, Alabama49.0Billy Jackson, Mississippi State37.0Ben Williams, Ole Miss36.0David Pollack, Georgia33.0Alex Brown, Florida33.0Derek Barnett, Tennessee32.5Myles Garrett, Texas A&M32.Reggie White, Tennessee29.0Richard Tardits, Georgia29.0Eric Norwood, South Carolina

UK SINGLE-SEASON RECORDS

MOST QUARTERBACK SACKS, SEASON

#	Sacks	Player	Year
1.	13	Josh Allen	2018

2.	12	Dennis Johnson	2001
3.	10.5	Chris Ward	1996
4.	10	Dean Wells	1992
5.	9	Jeremy Jarmon	2007
		Oliver Barnett	1988

MOST 100-YARD RUSHING GAMES, SEASON

#	Games	Player	Year
1.	8	Artose Pinner	2002
2.	7	Benny Snell Jr.	2017
	7	Moe Williams	1995
4.	6	Rafael Little	2007
	6	Mark Higgs	1987
	6	George Adams	1984
	6	Sonny Collins	1975
8.	5	Stanley "Boom" Williams	2015
	5	Benny Snell Jr.	2016
	5	Benny Snell Jr.	2018

MOST TACKLES FOR LOSS, SEASON (SINCE 1977)

#	TFLs	Player	Year
1.	22	Art Still	1977
2.	19	Dennis Johnson	2001
3.	18	Vincent Burns	2003
4.	17.5	Josh Allen	2018
5.	16	Danny Trevathan	2010
6.	15.5	Jordan Jones	2016
7.	15	Marlon McCree	2000
8.	14.5	Vincent Burns	2002
9.	14.0	Oliver Barnett	1989

MOST RUSH ATTEMPTS, SEASON

-	245	Benny Snell Jr. (1205 yards), 2018
5.	248	Sonny Collins (1150 yards), 1975
4.	253	George Adams (1085 yards), 1984
3.	262	Benny Snell Jr. (1333 yards), 2017
2.	283	Artose Pinner (1414 yards), 2002
1.	294	Moe Williams (1600 yards), 1995

MOST RUSHING YARDS, SEASON

1.	1600	Moe Williams (294 att.), 1995
2.	1414	Artose Pinner (283 att.), 2002
3.	1333	Benny Snell Jr. (262 att.), 2017
4.	1278	Mark Higgs (193 att.), 1987
5.	1213	Sonny Collins (224 att.), 1973
6.	1205	Benny Snell (245 att.), 2018
7.	1170	Stanley "Boom" Williams (171), 2016
8.	1150	Sonny Collins (248), 1975

MOST TOUCHDOWNS RUSHING, SEASON

ŀ.	12	Benny Snell Jr., 2018
	13	Sonny Collins, 1973
	13	Derrick Ramsey, 1977
	13	George Adams, 1984
	13	Artose Pinner, 2002
3.	13	Benny Snell Jr., 2016
2.	17	Moe Williams, 1995
L.	19	Benny Snell Jr., 2017

MOST TOUCHDOWNS SCORED, SEASON

	_	
	15	Craig Yeast, 1998
	15	Artose Pinner, 2002
3.	15	Randall Cobb, 2009
2.	17	Moe Williams, 1995
1.	19	Benny Snell Jr., 2017

- 12 Benny Snell Jr., 2018





2018 **DEPTH CHART (11/19)**

OFFENSE

Left Tackle

E.J. Price, 6-6, 305, So-TR

Darian Kinnard, 6-5, 357, Fr-HS

or 66 Naasir Watkins, 6-5, 318, Fr-RS

Left Guard

Logan Stenberg, 6-6, 320, Jr-2L

Luke Fortner, 6-6, 293, So-1L

Center

Drake Jackson, 6-2, 290, So-1L

Mason Wolfe, 6-6, 315, Jr-1L

Right Guard

Bunchy Stallings, 6-3, 305, Sr-2L

Austin Dotson, 6-6, 322, Fr-RS

Right Tackle

George Asafo-Adjei, 6-5, 315, Sr-3L

Darian Kinnard, 6-5, 357, Fr-HS

Tight End

C.J. Conrad, 6-5, 252, Sr-3L

Justin Rigg, 6-6, 257, Jr-2L

Brenden Bates, 6-4, 240, Fr-HS

Wide Receiver (X)

Tavin Richardson, 6-3, 207, Jr-2L 11

82 Josh Ali, 6-0, 181, So-1L

Zy'Aire Hughes, 6-1, 182, So-1L

Wide Receiver (Y)

David Bouvier, 5-9, 168, Sr-Sq

Tavin Richardson, 6-3, 207, Jr-2L

Wide Receiver (F)

Lynn Bowden Jr., 6-1, 195, So-1L

David Bouvier, 5-9, 168, Sr-Sq

Wide Receiver (Z)

Dorian Baker, 6-3, 205, Sr-3L

or 81 Isaiah Epps, 6-2, 181, So-1L

Allen Dailey Jr., 6-3, 195, Fr-HS

Quarterback

Terry Wilson, 6-3, 205, So-JC

12 Gunnar Hoak, 6-4, 206, So-Sq

8 Danny Clark, 6-2, 232, Fr-RS

Running Back

Benny Snell Jr., 5-11, 223, Jr-2L

A.J. Rose, 6-1, 208, So-1L

SPECIALISTS

Kicker

95 Miles Butler, 5-9, 165, Sr-1L

Chance Poore, 6-2, 210, Fr-HS 12

Punter

93 Max Duffy, 6-1, 194, So-TR

Grant McKinniss, 6-1, 200, Jr-1L

Long Snapper

Tristan Yeomans, PS, 6-2, 208, Sr-2L

Blake Best, FG, PAT, 6-1, 220, Jr-2L

Punt Return

David Bouvier, 5-9, 168, Sr-Sq

Mike Edwards, 6-0, 201, Sr-3L

Lynn Bowden Jr., 6-1, 195, So-1L

Kickoff Return

Lynn Bowden Jr., 6-1, 195, So-1L

Sihiem King, 5-9, 172, Sr-3L

Tristan Yeomans, PS, 6-2, 208, Sr-2L 42

Grant McKinniss, 6-1, 200, Jr-1L

DEFENSE

Strongside Linebacker

Jamar "Boogie" Watson, 6-3, 234, So-1L

Jordan Wright, 6-5, 236, Fr-RS

Defensive Tackle

Adrian Middleton, 6-3, 298, Sr-3L

Phil Hoskins, 6-5, 306, Jr-1L

Nose Guard

Quinton Bohanna, 6-4, 340, So-1L

98 Tymere Dubose, 6-5, 315, Sr-3L

Marquan McCall, 6-3, 368, Fr-HS

Defensive End

T.J. Carter, 6-4, 265, Jr-2L

Calvin Taylor Jr., 6-9, 300, Jr-1L 91

59 Kordell Looney, 6-3, 297, So-1L

Defensive End/Outside Linebacker

41 Josh Allen, 6-5, 230, Sr-3L

Alex King, 6-3, 236, Fr-RS

Middle Linebacker

Kash Daniel, 6-1, 242, Jr-2L

Chris Oats, 6-3, 228, Fr-HS

Weakside Linebacker

Jordan Jones, 6-2, 218, Sr-3L

DeAndre Square, 6-1, 208, Fr-HS

or 22 Chris Oats, 6-3, 228, Fr-HS

Nickelback

Mike Edwards, 6-0, 201, Sr-3L

9 Davonte Robinson, 6-2, 200, So-1L 3

Jordan Griffin, 6-0, 194, Jr-2L

Cornerback

Derrick Baity, 6-3, 188, Sr-3L

Chris Westry, 6-4, 197, Sr-3L

Cornerback

Lonnie Johnson, 6-3, 206, Sr-1L

Michael Nesbitt, 6-0, 196, Fr-RS

Strong Safety

Mike Edwards, 6-0, 201, Sr-3L

Jordan Griffin, 6-0, 194, Jr-2L

Tyrell Ajian, 6-0, 187, Fr-RS

Free Safety

Darius West, 6-0, 210, Sr-3L

Davonte Robinson, 6-2, 200, So-1L

29 Yusuf Corker, 6-0, 185, Fr-RS

Date	Opponent		Score	Overall	Conference	Time	Attend
Sep 01, 2018	CENTRAL MICHIGAN	W	35-20	1-0	0-0	3:25	49138
* Sep 08, 2018	at #25 Florida	W	27-16	2-0	1-0	3:41	80651
Sep 15, 2018	MURRAY STATE	W	48-10	3-0	1-0	3:11	48217
* Sep 22, 2018	#14 MISSISSIPPI ST.	W	28-7	4-0	2-0	3:09	60037
* Sep 29, 2018	SOUTH CAROLINA	W	24-10	5-0	3-0	3:27	63081
* Oct 06, 2018	at TAMU	Lo	14-20	5-1	3-1	3:28	99829
* Oct 20, 2018	VANDERBILT	W	14-7	6-1	4-1	2:52	54269
* Oct 27, 2018	at Missouri	W	15-14	7-1	5-1	3:30	53397
* Nov 03, 2018	#6 GEORGIA	L	17-34	7-2	5-2	3:07	63543
* Nov 10, 2018	at Tennessee	L	7-24	7-3	5-3	3:12	95258
Nov 17, 2018	MIDDLE TENNESSEE	W	34-23	8-3	5-3	3:07	47535

The Automated ScoreBook Kentucky Overall Team Statistics (as of Nov 18, 2018) All games

Team Statistics	UK	ОРР
SCORING	263	185
Points Per Game	23.9	16.8
Points Off Turnovers	61	27
FIRST DOWNS	213	194
Rushing	117	84
Passing	80	89
Penalty	16	21
RUSHING YARDAGE	2076	1503
Yards gained rushing	2341	1835
Yards lost rushing	265	332
Rushing Attempts	448	391
Average Per Rush	4.6	3.8
Average Per Game	188.7	136.6
TDs Rushing	20	10
PASSING YARDAGE	1717	2097
Comp-Att-Int	168-257-8	191-325-8
Average Per Pass	6.7	6.5
Average Per Catch	10.2	11.0
Average Per Game	156.1	190.6
TDs Passing	11	12
TOTAL OFFENSE	3793	3600
Total Plays	705	716
Average Per Play	5.4	5.0
Average Per Game	344.8	327.3
KICK RETURNS: #-Yards	21-436	20-352
PUNT RETURNS: #-Yards	12-130	18-235
INT RETURNS: #-Yards	8-180	8-35
KICK RETURN AVERAGE	20.8	17.6
PUNT RETURN AVERAGE	10.8	13.1
INT RETURN AVERAGE	22.5	4.4
FUMBLES-LOST	19-8	22-10
PENALTIES-Yards	70-631	86-705
Average Per Game	57.4	64.1
PUNTS-Yards	51-2284	59-2594
Average Per Punt	44.8	44.0
Net punt average	39.4	38.7
KICKOFFS-Yards	51-3008	40-2483
Average Per Kick	59.0	62.1
Net kick average	40.3	39.9
TIME OF POSSESSION/Game	30:22	29:38
3RD-DOWN Conversions	57/139	65/161
3rd-Down Pct	41%	40%
4TH-DOWN Conversions	6/12	6/15
4th-Down Pct	50%	40%
SACKS BY-Yards	30-218	23-160
MISC YARDS	9	0
TOUCHDOWNS SCORED	35	23
FIELD GOALS-ATTEMPTS	7-13	9-14
ON-SIDE KICKS	0-0	0-0
RED-ZONE SCORES	(24-30) 80%	(25-32) 78%
RED-ZONE TOUCHDOWNS	(17-30) 57%	(16-32) 50%
PAT-ATTEMPTS	(32-32) 100%	(20-21) 95%
ATTENDANCE	385820	329135
Games/Avg Per Game Neutral Site Games	7/55117	4/82284 0/0

Score by Quarters	1st	2nd	3rd	4th	ОТ	Total
Kentucky	51	69	66	77	0	263
Opponents	23	89	34	33	6	185

The Automated ScoreBook Kentucky Overall Individual Statistics (as of Nov 18, 2018) All games

20.0 1 20

13.1 0 65

lg

21

67

67

lg

19

66

0

18

35

66

36

lg 42

0 42

38

lg 20

40

40

Rushing	gp-gs	att		loss	net	avg	td	lg	avg		Punt Returns	no.	yds	avg	td
Benny Snell Jr.	11-11	245	1239	34	1205	4.9	12	52			David Bouvier	9	52	5.8	0
Terry Wilson	11-11	115	619	180	439	3.8	3	42	39.		Lynn Bowden Jr.	3		26.0	1
Asim Rose	11-0	57	350	29	321	5.6	4	55	29.		Total	12	130		1
Sihiem King	2-0	12	58	0	58	4.8	0	11	29.		Opponents	18	235	13.1	0
Chris Rodriguez Jr.	2-0	2	43	0	43	21.5	0	27	21.	.5					
Lynn Bowden Jr.	11-10	6	28	10	18	3.0	0	12	1.	.6	Interceptions	no.	yds		td
Danny Clark	2-0	2	4	0	4	2.0	1	2	2.	.0	Darius West	3	51	17.0	0
Team	6-0	9	0	12	-12	-1.3	0	0	-2,		Mike Edwards	2	79	39.5	1
Total	11	448	2341	265	2076	4.6	20	55	188.	.7	Derrick Baity	1	-3	-3.0	0
Opponents	11	391	1835	332	1503	3.8	10	83	136.	.6	Jamin Davis	1	18	18.0	0
											Tyrell Ajian	1	35	35.0	0
Passing	gp-gs	ef	fic com	p-att-i	nt p	ct	yds	td	lg	avg/g	Total	8	180	22.5	1
Terry Wilson	11-11	127.:	39 154	1-230-	7 67	.0 1	507	8		137.0	Opponents	8	35	4.4	0
Gunnar Hoak	4-0	121.	65 13	3-26-1	50	0.0	167	2	40	41.8	• •				
Benny Snell Jr.	11-11	791.	20 1	I-1-0	100	0.0	43	1	0	3.9	Kick Returns	no.	yds	avg	td
Total	11	129.3	39 168	3-257-	8 65	.4 1	717	11	54	156.1	Lynn Bowden Jr.	20	436	21.8	0
Opponents	11	120.2	23 191	I-325-	8 58	.8 2	097	12	58	190.6	Brenden Bates	1	0	0.0	0
											Total	21	436	20.8	0
Receiving	gp-gs	no.	yds	avg	td	lg	avg	/g			Opponents	20	352	17.6	0
Lynn Bowden Jr.	11-10	56	575	10.3	3	54	52	.3							
C.J. Conrad	11-10	27	238	8.8	3	23	21	.6			Fumble Returns	no.	yds	avg	td
Benny Snell Jr.	11-11	17	105	6.2	0	28	9	.5			Davonte Robinson	1	20	20.0	1
David Bouvier	11-2	14	189	13.5	2	29	17	.2			Darius West	1	40	40.0	1
Dorian Baker	10-9	11	112	10.2	0	23	11	.2			Total	2	60	30.0	2
Tavin Richardson	11-10	11	102	9.3	0	20	9	.3			Opponents	1	20	20.0	1
Isaiah Epps	11-2	8	76	9.5	0	18	6	.9							
Josh Ali	10-0	7	56	8.0	0	14	5	.6							
Asim Rose	11-0	6	66	11.0	1	31	6	.0							
Clevan Thomas Jr.	3-0	3	63	21.0	0	40	21	.0							
Justin Rigg	11-1	3	41	13.7	0	29	3	.7							
Allen Dailey Jr.	11-0	2	38	19.0	1	23	3	.5							
Zy'Aire Hughes	6-0	1	63	63.0	1	14	10	.5							
Akeem Hayes	1-0	1	-1	-1.0	0	0	-1	.0							
Terry Wilson	11-11	1	-6	-6.0	0	0	-0	.5							
Total	11	168	1717	10.2		54	156								
Opponents	11	191	2097	11.0	12	58	190	.6							
* *															

The Automated ScoreBook Kentucky Overall Individual Statistics (as of Nov 18, 2018) All games

				PAT				
Scoring	td	fg	kick	rush	rcv pass	dxp	saf	pts
Benny Snell Jr.	12	-	-	-		-	-	72
Miles Butler	-	5-9	29-29	-		-	-	44
Asim Rose	5	-	-	-		-	-	30
Lynn Bowden Jr.	4	-	-	-	- 0-1	-	-	24
Terry Wilson	3	-	-	-		-	-	18
C.J. Conrad	3	-	-	-		-	-	18
David Bouvier	2	-	-	-		-	-	12
Chance Poore	-	2-4	3-3	-		-	-	9
Zy'Aire Hughes	1	-	-	-		-	-	6
Allen Dailey Jr.	1	-	-	-		-	-	6
Danny Clark	1	-	-	-		-	-	6
Mike Edwards	1	-	-	-		-	-	6
Darius West	1	-	-	-		-	-	6
Davonte Robinson	1	-	-	-		-	-	6
Total	35	7-13	32-32	-	- 0-1	-	-	263
Opponents	23	9-14	20-21	-	- 0-1	-	-	185

Total Offense	g	plays	rush	pass	total	avg/g
Terry Wilson	11	345	439	1507	1946	176.9
Benny Snell Jr.	11	246	1205	43	1248	113.5
Asim Rose	11	57	321	0	321	29.2
Gunnar Hoak	4	26	0	167	167	41.8
Sihiem King	2	12	58	0	58	29.0
Chris Rodriguez Jr.	2	2	43	0	43	21.5
Lynn Bowden Jr.	11	6	18	0	18	1.6
Danny Clark	2	2	4	0	4	2.0
Team	6	9	-12	0	-12	-2.0
Total	11	705	2076	1717	3793	344.8
Opponents	11	716	1503	2097	3600	327.3

Field Goals	fg	pct. 01-19	20-29	30-39	40-49	50-99	lg	blk
Miles Butler	5-9	55.6 0-0	1-1	3-5	1-3	0-0	40	0
Chance Poore	2-4	50.0 0-0	0-0	2-3	0-0	0-1	34	1

Punting	no.	yds	avg	lg	tb	fc	i20	50+	blk
Max Duffy	51	2284	44.8	63	2	13	25	15	0
Total	51	2284	44.8	63	2	13	25	15	0
Opponents	59	2594	44.0	82	9	12	19	17	0
Kickoffs	no.	yds	avg	tb	ob	retr	n r	net	ydln
Kickoffs Grant McKinniss		yds 3008			ob	retr	ı r	net	ydln
	51		59.0	24	0				ydln 24
Grant McKinniss	51 51	3008	59.0 59.0	24 24	0	17.6	5 40).3	24

FG Sequence	Kentucky	Opponents
Central Michigan	-	(26),(22)
Florida	-	(29),36
Murray State	(40),(38)	(29)
#14 Mississippi St.	36	-
South Carolina	(29),43	(29),38
TAMU	43	40
Vanderbilt	39	31
Missouri	(31)	43
Georgia	(34)	(23),(38)
Tennessee	51,30	(19)
Middle Tennessee	(38),(32)	(33)

Numbers in (parentheses) indicate field goal was made.

The Automated ScoreBook Kentucky Overall Individual Statistics (as of Nov 18, 2018) All games

All Purpose	g	rush	rcv	pr	kr	ir	total	avg/g
Benny Snell Jr.	11	1205	105	0	0	0	1310	119.1
Lynn Bowden Jr.	11	18	575	78	436	0	1107	100.6
Terry Wilson	11	439	-6	0	0	0	433	39.4
Asim Rose	11	321	66	0	0	0	387	35.2
David Bouvier	11	0	189	52	0	0	241	21.9
C.J. Conrad	11	0	238	0	0	0	238	21.6
Dorian Baker	10	0	112	0	0	0	112	11.2
Tavin Richardso	11	0	102	0	0	0	102	9.3
Mike Edwards	11	0	0	0	0	79	79	7.2
Isaiah Epps	11	0	76	0	0	0	76	6.9
Zy'Aire Hughes	6	0	63	0	0	0	63	10.5
Clevan Thomas	3	0	63	0	0	0	63	21.0
Sihiem King	2	58	0	0	0	0	58	29.0
Josh Ali	10	0	56	0	0	0	56	5.6
Darius West	11	0	0	0	0	51	51	4.6
Chris Rodriguez	2	43	0	0	0	0	43	21.5
Justin Rigg	11	0	41	0	0	0	41	3.7
Allen Dailey Jr.	11	0	38	0	0	0	38	3.5
Tyrell Ajian	11	0	0	0	0	35	35	3.2
Jamin Davis	11	0	0	0	0	18	18	1.6
Danny Clark	2	4	0	0	0	0	4	2.0
Akeem Hayes	1	0	-1	0	0	0	-1	-1.0
Derrick Baity	11	0	0	0	0	-3	-3	-0.3
Team	6	-12	0	0	0	0	-12	-2.0
Total	11	2076	1717	130	436	180	4539	412.6
Opponents	11	1503	2097	235	352	35	4222	383.8

The Automated ScoreBook Kentucky Overall Defensive Statistics (as of Nov 18, 2018) All games

			Tackles				Sacks	Pass d	lefense		Fumbles			
##	Defensive Leaders	gp-gs	ua	a	tot	tfl/yds	no-yds	int-yds	brup	qbh	rcv-yds	ff	blkd kick	saf
41	Josh Allen	<u>вр-вз</u> 11-11	48	32	80	17.5-95	13.0-84	iiit-yus	4	5	2-0	5		
7	Mike Edwards	11-11	53	22	75	9.0-25	15.0 04	2-79	6	1	1-0	1	•	
25	Darius West	11-10	42	32	74	1.0-2		3-51	6	_	1-40	-	1	
56	Kash Daniel	11-10	34	34	68	3.5-9		3 31	1	5	1 10	•	_	
34	Jordan Jones	11-11	29	35	64	4.0-26	1.5-18		4	2	1-0	1	•	•
9	Davonte Robinson	11-2	22	13	35	3.0-5	1.5 10		4		2-20		·	
8	Derrick Baity	11-10	23	11	34	1.5-2		13	6	1		1		
43	DeAndre Square	11-0	12	14	26	2.5-4			1	3		1		į
91	Calvin Taylor Jr.	11-7	15	6	21	4.0-14	1.0-10		1		1-0			
92	Phil Hoskins	11-0	9	11	20	3.5-25	3.0-24			1		1		į
31	Jamar Watson	10-6	14	6	20	5.0-39	5.0-39		2	1		1		
22	Chris Oats	11-1	13	6	19	2.0-4	1.0-2			_	1-0	1		į
21	Chris Westry	11-1	16	2	18	1.0-11	1.0-11		1					
6	Lonnie Johnson Jr.	11-11	13	5	18		1.0 11		3			1		į
9Q	Quinton Bohanna	10-5	8	8	16	3.5-14	1.0-8				1-0	1		
59	Kordell Looney	11-0	6	8	14	1.0-3	1.0 0		1	2			·	
90	T.J. Carter	11-4	7	5	12	1.5-3			2	3				
3G	Jordan Griffin	10-4	<i>,</i> 7	4	11	1.5 5			2	J		•	·	
98	Tymere Dubose	10-5	3	7	10	1.5-5	0.5-4		-	1		•	•	•
99	Adrian Middleton	11-11	7	2	9	3.5-20	2.0-17		•	_		•	·	
23	Tyrell Ajian	11-0	5	3	8	5.5 25		1-35	2					
44	Jamin Davis	11-0	5	3	8			1-18	1					į
28	Zach Johnson	11-0	5	2	7									
29	Yusuf Corker	11-0	2	3	5									į
20	Kengera Daniel	3-0	3	1	4									
50	Marquan Mccall	7-0	2	2	4	1.5-2	1.0-1					1		į
46	Drew Schlegel	9-0	3	1	4									
87	C.J. Conrad	11-10	1	2	3									
1	Lynn Bowden Jr.	11-10	2	1	3									
15	Jordan Wright	7-0	2	1	3				1	2				
2N	Michael Nesbitt	9-0	1	1	2					_				
11	Tavin Richardson	11-10		1	1									į
4	Joshua Paschal	1-1	1	_	1									
86	Grant McKinniss	11-0	1		1									
	Team	6-0	1		1									
	Allen Dailey Jr.	11-0	1		1									
83	Justin Rigg	11-1	1		1									
93	Max Duffy	11-0	1		1									
42	Tristan Yeomans	11-0	_	1	1									
	Josh Ali	10-0	1		1									
71	Logan Stenberg	11-11		1	1			•						
64		11-11	1	-	1									
-	Total	11	420	286	706	70-308	30-218	8-180	48	27	10-60	15	1	
	Opponents	11	397	348	745	67-259	23-160	8-35	29	18	8-20	12	1	
	- -							2 03			J = U	1	_	

SEASON CAREER

Rushing	gp	att	gain	loss	net	avg	td I	g avg/g		an	att	gain	loss	net	avg	td	lg	avg/g
Benny Snell Jr.	<u>9P</u> 11	245	1239		1205			2 109.5		<u>gp</u> 37	693	3723	94	3629	5.2	44	71	98.1
Terry Wilson	11	115	619	180	439	3.8		2 39.9		11	115	619	180	439	3.8	3	42	39.9
Asim Rose	11	57	350	29	321	5.6		5 29.2		18	72	393	35	358	5.0	4	55	19.9
Sihiem King	2	12	58	0	58	4.8	0 1			40	113	658	28	630	5.6	4	62	15.8
Chris Rodriguez Jr.	2	2	43	0		21.5	0 2			2	2	43	0	43	21.5	0	27	21.5
Lynn Bowden Jr.	11	6	28	10		3.0		2 1.6		24	18	68	13	55	3.1	0	12	2.3
Danny Clark	2	2	4	0	4	2.0		2 2.0		3	2	4	0	4	2.0	1	2	1.3
Team	6	9	0	12		-1.3		0 -2.0		-	_		-			•	_	
Total	11	448	2341		2076			5 188.7										
Opponents	11	391	1835		1503			3 136.6										
Passing	gp			p-att-int			ds td			gp	effi		p-att-int	pct	yds		Ιg	
Terry Wilson	11	127.3		1-230-7	67.0					11	127.3		-230-7	67.0	1507		54	
Gunnar Hoak	4	121.6		3-26-1	50.0		67 2			4	121.6		-26-1	50.0	167		40	
Benny Snell Jr.	11	791.2		1-1-0	100.0		43 1	0 3.9		37	160.8	0 3	-7-0	42.9	59	1	C	1.6
Total	11	129.3		3-257-8	65.4			54 156.1										
Opponents	11	120.2	23 191	1-325-8	58.8	3 20	97 12	58 190.6										
Receiving	gp	no.	yds	avg	td	lg .	avg/g			gp	no.	yds	avg	td	lg	avg/g		
Lynn Bowden Jr.	<u> </u>	56	575	10.3	3	54	52.3			24	73	785	10.8	3	54	32.7		
C.J. Conrad	11	27	238	8.8	3	23	21.6			47	77	935	12.1	12	72	19.9		
Benny Snell Jr.	11	17	105	6.2	0	28	9.5			37	29	216	7.4	0	28	5.8		
David Bouvier	11	14	189	13.5	2	29	17.2			17	15	198	13.2	2	29	11.6		
Dorian Baker	10	11	112	10.2	0	23	11.2			42	99	1127	11.4	6	53	26.8		
Tavin Richardson	11	11	102	9.3	0	20	9.3			37	47	633	13.5	1	41	17.1		
Isaiah Epps	11	8	76	9.5	0	18	6.9			24	12	131	10.9	0	28	5.5		
Josh Ali	10	7	56	8.0	0	14	5.6			19	10	81	8.1	0	14	4.3		
Asim Rose	11	6	66	11.0	1	31	6.0			18	7	67	9.6	1	31	3.7		
Clevan Thomas Jr.	3	3	63	21.0	0	40	21.0			11	4	67	16.8	0	40	6.1		
Justin Rigg	11	3	41	13.7	0	29	3.7			26	6	81	13.5	0	29	3.1		
Allen Dailey Jr.	11	2	38	19.0	1	23	3.5			11	2	38	19.0	1	23	3.5		
Zy'Aire Hughes	6	1	63	63.0	1	14	10.5			13	1	63	63.0	1	14	4.8		
Akeem Hayes	1	1	-1	-1.0	0	0	-1.0			1	1	-1	-1.0	0	0	-1.0		
Terry Wilson	11	1	-6	-6.0	0	0	-0.5			11	1	-6	-6.0	0	0	-0.5		
Total	11	168	1717	10.2	11	54	156.1											
Opponents	11	191	2097	11.0	12	58	190.6											
Total Offense	q	plays	rush	pass	total	avg/g	7		q	nl:	ays	rush	pass	total	avg/g			
Terry Wilson	<u>9</u> 11	345	439	1507	1946	176.9			11		345		1507	1946	176.9			
Benny Snell Jr.	11	246	1205	43	1248	113.			37			3629	59	3688	99.7			
Asim Rose	11	57	321	0	321	29.2			18		72	358	0	358	19.9			
Gunnar Hoak	4	26	0	167	167	41.8			4		26	0	167	167	41.8			
Sihiem King	2	12	58	0	58	29.0			40	1	113	630	0	630	15.8			
Chris Rodriguez Jr.	2	2	43	0	43	21.			2		2	43	0	43	21.5			
Lynn Bowden Jr.	11	6	18	0	18	1.6			24		22	55	92	147	6.1			
Danny Clark	2	2	4	0	4	2.0			3		2	4	0	4	1.3			
Team	6	9	-12	0	-12	-2.0					_							
Total	11	705	2076	1717	3793													
Opponents	11	716	1503	2097	3600													
• •																		

SEASON CAREER

				PAT			1						P	ΑT				
Scoring	td	fg	kick	rush		pass	dxp	saf	pts	td	fg	kick	rus		pass	dxp	saf	pts
Benny Snell Jr.	12	-	-	-	-	٠.	-	-	72	44	-	-	0-	1 1	-	-	-	266
Miles Butler	-	5-9	29-29	-	-	-	-	-	44	-	9-13	40-41	-	-	-	-	-	67
Asim Rose	5	-	-	-	-	-	-	-	30	5	-	-	-		-	-	-	30
Lynn Bowden Jr.	4	-	-	-	-	0-1	-	-	24	4	-	-	-	-	0-1	-	-	24
C.J. Conrad	3	-	-	-	-	-	-	-	18	12	-	-	-	1	-	-	-	74
Terry Wilson	3	-	-	-	-	-	-	-	18	3	-	-	-		-	-	-	18
David Bouvier	2	-	-	-	-	-	-	-	12	2	-	-	-	-	-	-	-	12
Chance Poore	-	2-4	3-3	-	-	-	-	-	9	-	2-4	3-3	-	-	-	-	-	9
Darius West	1	-	-	-	-	-	-	-	6	1	-	-	-	-	-	-	-	6
Mike Edwards	1	-	-	-	-	-	-	-	6	2	-	-	-	-	-	-	-	12
Zy'Aire Hughes	1	-	-	-	-	-	-	-	6	1	-	-	-	-	-	-	-	6
Danny Clark	1	-	-	-	-	-	-	-	6	1	-	-	-	-	-	-	-	6
Davonte Robinson	1	-	-	-	-	-	-	-	6	1	-	-	-		-	-	-	6
Allen Dailey Jr.	1	-	-	-	-	-	-	-	6	1	-	-	-	-	-	-	-	6
Total	35	7-13	32-32	-	-	0-1	-	-	263									
Opponents	23	9-14	20-21	-	-	0-1	-	-	185									
Punt Returns	no.	yds	avg	td lo	J					no.	yds	avg	td	lg				
David Bouvier	9	52	5.8	0 21						9	52	5.8	0	21				
Lynn Bowden Jr.	3		26.0	1 67						3	78	26.0	1	67				
Total	12			1 67														
Opponents	18	235	13.1	0 65	5													
Kick Returns	no.	yds		td lo	1					no.	yds	avg	td	Ig 93				
Lynn Bowden Jr.	20			0 42						57	1305	22.9	0					
Brenden Bates	1	0		0 ()					1	0	0.0	0	0				
Total	21	436		0 42														
Opponents	20	352	17.6	0 38	3													
Interceptions	no.	yds		td lo						no.	yds	avg	td	<u>lg</u>				
Darius West	3			0 19						4	72	18.0	0	21				
Mike Edwards	2		39.5	1 66						10	146	14.6	2	66				
Jamin Davis	1		18.0	0 18						1	18	18.0	0	18				
Derrick Baity	1		-3.0	0 0						6	55	9.2	0	45				
Tyrell Ajian	1		35.0	0 35						1	35	35.0	0	35				
Total	8			1 66														
Opponents	8	35	4.4	0 36)													
Franchis Batama													4.1	1				
Fumble Returns Davonte Robinson	no. 1	yds 20		td Ic)					no.	<u>yds</u> 20	avg 20.0	td	<u>lg</u> 20				
										1			1					
Darius West	1		40.0	1 40	7					1	40	40.0	1	40				
Total	2																	
Opponents	1	20	20.0	1 20	J													

			SEAS	ON							CAREER					
All Purpose	q	rush	rcv	pr	kr	ir	total	avg/g	q	rush	rcv	pr	kr	ir	total	avg/g
Benny Snell Jr.	11	1205	105	0	0	0	1310	119.1	37	3629	216	0	125	0	3970	107.3
Lynn Bowden Jr.	11	18	575	78	436	0	1107	100.6	24	55	785	78	1305	0	2223	92.6
Terry Wilson	11	439	-6	0	0	0	433	39.4	11	439	-6	0	0	0	433	39.4
Asim Rose	11	321	66	0	0	0	387	35.2	18	358	67	0	9	0	434	24.1
David Bouvier	11	0	189	52	0	0	241	21.9	17	0	198	52	0	0	250	14.7
C.J. Conrad	11	0	238	0	0	0	238	21.6	47	0	935	0	0	0	935	19.9
Dorian Baker	10	0	112	0	0	0	112	11.2	42	3	1127	0	0	0	1130	26.9
Tavin Richardson	11	0	102	0	0	0	102	9.3	37	0	633	0	0	0	633	17.1
Mike Edwards	11	0	0	0	0	79	79	7.2	49	0	0	0	0	146	146	3.0
Isaiah Epps	11	0	76	0	0	0	76	6.9	24	0	131	0	0	0	131	5.5
Zy'Aire Hughes	6	0	63	0	0	0	63	10.5	13	0	63	0	0	0	63	4.8
Clevan Thomas J	3	0	63	0	0	0	63	21.0	11	0	67	0	0	0	67	6.1
Sihiem King	2	58	0	0	0	0	58	29.0	40	630	106	0	818	0	1554	38.8
Josh Ali	10	0	56	0	0	0	56	5.6	19	0	81	0	0	0	81	4.3
Darius West	11	0	0	0	0	51	51	4.6	34	0	0	0	0	72	72	2.1
Chris Rodriguez	2	43	0	0	0	0	43	21.5	2	43	0	0	0	0	43	21.5
Justin Rigg	11	0	41	0	0	0	41	3.7	26	0	81	0	0	0	81	3.1
Allen Dailey Jr.	11	0	38	0	0	0	38	3.5	11	0	38	0	0	0	38	3.5
Tyrell Ajian	11	0	0	0	0	35	35	3.2	11	0	0	0	0	35	35	3.2
Jamin Davis	11	0	0	0	0	18	18	1.6	11	0	0	0	0	18	18	1.6
Danny Clark	2	4	0	0	0	0	4	2.0	3	4	0	0	0	0	4	1.3
Akeem Hayes	1	0	-1	0	0	0	-1	-1.0	1	0	-1	0	0	0	-1	-1.0
Derrick Baity	11	0	0	0	0	-3	-3	-0.3	49	0	0	0	0	55	55	1.1
Team	6	-12	0	0	0	0	-12	-2.0								
Total	11	2076	1717	130	436	180	4539	412.6								
Opponents	11	1503	2097	235	352	35	4222	383.8								

Field Goals	att	good	long	blkd	att	good	long	blkd
Miles Butler	9	5	40	0	13	9	46	0
Chance Poore	4	2	34	1	4	2	34	1
Total	13	7	40	1				
Opponents	14	9	38	1				

Punting	no. yds avg lg blk	no.	yds	avg	lg	blk
Max Duffy	51 2284 44.8 63 0	51	2284	44.8	63	0
Total	51 2284 44.8 63 0					
Opponents	59 2594 44.0 82 0					

Kickoffs	no. yds avg tb ob	no.	yds	avg	tb	ob
Grant McKinniss	51 3008 59.0 24 0	51	3008	59.0	24	0
Total	51 3008 59.0 24 0					
Opponents	40 2483 62.1 18 0					

SEASON CAREER

##	Defensive Leaders	gp	ua	а	total	tfl	sack	int pk	וור	fr	ff	blk	gp	ua	a	total	tfl	sack	int n	hu	fr	ff	hlk
41	Josh Allen	11	48	32	80		13.0	iiii pi	4	7	5	DIK	49	112	99	211	37.0	27.5	1	8	2	11	<u>DIR</u>
7	Mike Edwards	11	53	22	75	9.0	10.0	2	6	1	1	•	49	187	124	311	20.5	1.5	10	23	1	2	i.
25	Darius West	11	42	32	74	1.0	•	3	6	1	•	1	34	111	66	177	5.0	1.0	4	7	i	2	1
56	Kash Daniel	11	34	34	68	3.5			1				37	50	44	94	3.5			1		Ē.	
34	Jordan Jones	11	29	35	64	4.0	1.5	•	4	1	1	•	41	142	105	247	27.0	7.5	•	9	2	3	•
9	Davonte Robinson	11	22	13	35	3.0			4	2			24	36	18	54	3.0			4	2	Ĭ.	
8	Derrick Baity	11	23	11	34	1.5		1	6	_	1	·	49	108	36	144	5.0		6	24	1	2	
43	DeAndre Square	11	12	14	26	2.5		•	1		1	•	11	12	14	26	2.5			1		1	
91	Calvin Taylor Jr.	11	15	6	21	4.0	1.0	•	1	1	•	•	25	24	20	44	5.0	2.0	•	1	1		
31	Jamar Watson	10	14	6	20	5.0	5.0	•	2	•	1	•	23	19	8	27	7.0	7.0	•	3		2	
92	Phil Hoskins	11	9	11	20	3.5	3.0	•	_	•	1	•	18	10	12	22	3.5	3.0	•	J	1	1	
22	Chris Oats	11	13	6	19	2.0	1.0	•	•	1	1	•	11	13	6	19	2.0	1.0	•	•	1	1	
21	Chris Westry	11	16	2	18	1.0	1.0	•	1	•	•	•	49	94	37	131	3.5	2.0	3	14	1	1	
6	Lonnie Johnson Jr.	11	13	5	18	0.0	1.0	•	3	•	1	•	24	48	11	59	3.0	1.0		8	•	1	2
	Quinton Bohanna	10	8	8	16	3.5	1.0	•	J	1	1	•	22	13	17	30	3.5	1.0	•	1	1	1	_
59	Kordell Looney	11	6	8	14	1.0	1.0	•	1	•		•	22	9	15	24	2.0	1.0		1	•		
90	T.J. Carter	11	7	5	12	1.5	•	•	2	•	•	•	35	23	18	41	5.0	3.0	•	4	•	•	
3G		10	7	4	11	0.0		•	2	•	•	•	31	25	14	39	0.0	3.0	1	5	•	•	
98	Tymere Dubose	10	3	7	10	1.5	0.5	•	2	•		•	31	11	10	21	3.0	0.5	ı	J	•		
99	Adrian Middleton	11	7	2	9	3.5	2.0		•	•	•	•	41	42	35	77	12.0	3.0	•	1	•		
23	Tyrell Ajian	11	5	3	8	0.0	2.0	1	2	•	•	•	11	5	3	8	0.0	3.0	1	2	•	•	
44	Jamin Davis	11	5	3	8	0.0		1	1	•		•	11	5	3	8	0.0		1	1	•	•	•
28	Zach Johnson	11	5	2	7	0.0	•		•	•	•	•	19	7	3	10	0.0	•	ļ		•		
29	Yusuf Corker	11	2	3	5	0.0		•	•	•		•	11	2	3	5	0.0		•	•	•	•	•
46	Drew Schlegel	9	3	1	4	0.0	•	•	•	•		•	9	3	1	4	0.0	•	•	•	•		
20	Kengera Daniel	3	3	1	4	0.0			•	•		•	26	11	3	14	1.0	1.0			•	•	
50	Marguan Mccall	7	2	2	4	1.5	1.0	•	•	•	1	•	7	2	2	4	1.5	1.0	•	•	•	1	
1	Lynn Bowden Jr.	11	2	1	3	0.0	1.0	•	•	•		•	24	2	1	3	0.0	1.0		•	•		
87	C.J. Conrad	11	1	2	3	0.0	•	•	•	•	•	•	47	2	2	4	0.0	•	•	•	•		•
15	Jordan Wright	7	2	1	3	0.0		•	1	•		•	7	2	1	3	0.0		•	1	•	•	
2N	Michael Nesbitt	9	1	1	2	0.0	•	•		•	•	•	9	1	1	2	0.0	•	•	ı	•		
71	Logan Stenberg	11	ı	1	1	0.0		•	•	•		•	36	1	1	2	0.0			•	•	•	
64	George Asafo-Adjei	11	1		1	0.0	•	•	٠	•	•	•	47	1	ı	1	0.0	•	٠	•	٠	•	•
42	Tristan Yeomans	11	ı	1	1	0.0		•	•	•		•	36	2	3	5	0.0			•	2	•	
89	Allen Dailey Jr.	11	1	ı	1	0.0	•	•	•	•	•	•	11	1	J	1	0.0	•	•	•	2		
83	Justin Rigg	11	1		1	0.0		•	٠			•	26	2		2	0.0			•	٠	•	
	Joshua Paschal	1	1	•	1	0.0	•	•	٠	•	•	•	14	12		18	4.5	2 E	•	•	٠		1
4 82	Josh Ali	10	1		1	0.0							19	12	6	1	0.0	3.5			٠	•	- 1
11	Tavin Richardson	11	ļ	1	1	0.0		•	•	•		•	37	I	2	2	0.0		•	•	•		
			1	1		0.0							31	•	Z	2	0.0			•	٠	•	
93	Team Max Duffy	6 11	1		1	0.0		•			•	•	11	1		1	0.0						
	Max Duffy		1		1	0.0							24	1		1	0.0						
86	Grant McKinniss	11 11	120	204	704	70	20	0 /		10	1E	<u> </u>	Z 4	ı			0.0						
	Total		420	286	706	67	30		18	10	15	1											
	Opponents	11	397	348	745	6/	23	8 2	29	8	12	I											

INDIVIDUAL GAME HIGHS

Rushes	32	Benny Snell Jr. vs Vanderbilt (Oct 20, 2018)
Yards Rushing	175	Benny Snell Jr. at Florida (Sep 08, 2018)
TD Rushes	4	Benny Snell Jr. vs #14 Mississippi St. (Sep 22, 2018)
Long Rush	55	Asim Rose vs Central Michigan (Sep 01, 2018)
Pass attempts	34	Terry Wilson at Tennessee (Nov 10, 2018)
Pass completions	23	Terry Wilson vs Georgia (Nov 03, 2018)
Yards Passing	267	Terry Wilson at Missouri (Oct 27, 2018)
TD Passes	2	Terry Wilson at Florida (Sep 08, 2018)
Long Pass	54	Terry Wilson at Florida (Sep 08, 2018)
	54	Terry Wilson at TAMU (Oct 06, 2018)
Receptions	13	Lynn Bowden Jr. at Missouri (Oct 27, 2018)
Yards Receiving	166	Lynn Bowden Jr. at Missouri (Oct 27, 2018)
TD Receptions	1	David Bouvier vs Central Michigan (Sep 01, 2018)
	1	Lynn Bowden Jr. at Florida (Sep 08, 2018)
	1	David Bouvier at Florida (Sep 08, 2018)
	1	Allen Dailey Jr. vs Murray State (Sep 15, 2018)
	1	Zy'Aire Hughes vs Murray State (Sep 15, 2018)
	1	Lynn Bowden Jr. at TAMU (Oct 06, 2018)
	1	Lynn Bowden Jr. vs Vanderbilt (Oct 20, 2018)
	1	C.J. Conrad at Missouri (Oct 27, 2018)
	1	Asim Rose vs Georgia (Nov 03, 2018)
	1	C.J. Conrad at Tennessee (Nov 10, 2018)
	1	C.J. Conrad vs Middle Tennessee (Nov 17, 2018)
Long Reception	54	Lynn Bowden Jr. at Florida (Sep 08, 2018)
	54	Lynn Bowden Jr. at TAMU (Oct 06, 2018)
Field Goals	2	Miles Butler vs Murray State (Sep 15, 2018)
	2	Miles Butler vs Middle Tennessee (Nov 17, 2018)
Long Field Goal	40	Miles Butler vs Murray State (Sep 15, 2018)
Punts	10	Max Duffy at TAMU (Oct 06, 2018)
Punting Avg	54.0	Max Duffy vs Murray State (Sep 15, 2018)
Long Punt	63	Max Duffy at TAMU (Oct 06, 2018)
Punts inside 20	4	Max Duffy vs South Carolina (Sep 29, 2018)
	4	Max Duffy at Tennessee (Nov 10, 2018)
Long Punt Return	67	Lynn Bowden Jr. at Missouri (Oct 27, 2018)
Long Kickoff Return	42	Lynn Bowden Jr. vs South Carolina (Sep 29, 2018)
Tackles	15	Josh Allen vs Middle Tennessee (Nov 17, 2018)
Sacks	3.0	Josh Allen vs South Carolina (Sep 29, 2018)
Tackles For Loss	4.0	Josh Allen vs South Carolina (Sep 29, 2018)
Interceptions	1	Darius West at Florida (Sep 08, 2018)
	1	Jamin Davis vs Murray State (Sep 15, 2018)
	1	Tyrell Ajian vs #14 Mississippi St. (Sep 22, 2018)
	1	Mike Edwards vs South Carolina (Sep 29, 2018)
	1	Derrick Baity vs South Carolina (Sep 29, 2018)
	1	Darius West vs South Carolina (Sep 29, 2018)
	1	Darius West at TAMU (Oct 06, 2018)
	1	Mike Edwards vs Middle Tennessee (Nov 17, 2018)

TEAM GAME HIGHS

Rushes	53	vs Vanderbilt (Oct 20, 2018)
Yards Rushing	303	at Florida (Sep 08, 2018)
Yards Per Rush	7.4	at Florida (Sep 08, 2018)
TD Rushes	4	vs Central Michigan (Sep 01, 2018)
	4	vs Murray State (Sep 15, 2018)
	4	vs #14 Mississippi St. (Sep 22, 2018)
Pass attempts	39	at Missouri (Oct 27, 2018)
Pass completions	25	at Missouri (Oct 27, 2018)
Yards Passing	294	at Missouri (Oct 27, 2018)
Yards Per Pass	9.4	at Florida (Sep 08, 2018)
TD Passes	2	at Florida (Sep 08, 2018)
	2	vs Murray State (Sep 15, 2018)
Total Plays	74	vs Murray State (Sep 15, 2018)
	74	at Missouri (Oct 27, 2018)
Total Offense	528	vs Murray State (Sep 15, 2018)
Yards Per Play	8.0	at Florida (Sep 08, 2018)
Points	48	vs Murray State (Sep 15, 2018)
Sacks By	7	vs Middle Tennessee (Nov 17, 2018)
First Downs	28	vs Murray State (Sep 15, 2018)
Penalties	12	at Florida (Sep 08, 2018)
Penalty Yards	115	vs South Carolina (Sep 29, 2018)
Turnovers	4	vs Central Michigan (Sep 01, 2018)
Interceptions By	3	vs South Carolina (Sep 29, 2018)
Punts	10	at TAMU (Oct 06, 2018)
Punting Avg	54.0	vs Murray State (Sep 15, 2018)
Long Punt	63	at TAMU (Oct 06, 2018)
Punts inside 20	4	vs South Carolina (Sep 29, 2018)
	4	at Tennessee (Nov 10, 2018)
Long Punt Return	67	at Missouri (Oct 27, 2018)

OPPONENT INDIVIDUAL GAME HIGHS

Rushes	24	T. Williams, at TAMU (Oct 06, 2018)
Yards Rushing	156	D'Andre Swift, vs Georgia (Nov 03, 2018)
TD Rushes	2	D'Andre Swift, vs Georgia (Nov 03, 2018)
Long Rush	83	D'Andre Swift, vs Georgia (Nov 03, 2018)
Pass attempts	38	Franks, F., at Florida (Sep 08, 2018)
Pass completions	30	STOCKSTILL, B., vs Middle Tennessee (Nov 17, 2018)
Yards Passing	293	STOCKSTILL, B., vs Middle Tennessee (Nov 17, 2018)
TD Passes	3	STOCKSTILL, B., vs Middle Tennessee (Nov 17, 2018)
Long Pass	58	Jake Bentley, vs South Carolina (Sep 29, 2018)
Receptions	7	LEE, Ty, vs Middle Tennessee (Nov 17, 2018)
·	7	THOMAS, Tavares, vs Middle Tennessee (Nov 17, 2018)
Yards Receiving	95	J. Sternberger, at TAMU (Oct 06, 2018)
TD Receptions	1	Swain,F., at Florida (Sep 08, 2018)
·	1	Stephens, M., at Florida (Sep 08, 2018)
	1	Deebo Samuel, vs South Carolina (Sep 29, 2018)
	1	Quartney Davis, at TAMU (Oct 06, 2018)
	1	J. Sternberger, at TAMU (Oct 06, 2018)
	1	C.J. Bolar, vs Vanderbilt (Oct 20, 2018)
	1	Isaac Nauta, vs Georgia (Nov 03, 2018)
	1	Callaway,M., at Tennessee (Nov 10, 2018)
	1	Wood-Anderson, at Tennessee (Nov 10, 2018)
	1	LEE, Ty, vs Middle Tennessee (Nov 17, 2018)
	1	SMITH, Patrick, vs Middle Tennessee (Nov 17, 2018)
	1	MOBLEY, Chaton, vs Middle Tennessee (Nov 17, 2018)
Long Reception	58	Deebo Samuel, vs South Carolina (Sep 29, 2018)
Field Goals	2	ARMSTRONG, M., vs Central Michigan (Sep 01, 2018)
	2	R. Blankenship, vs Georgia (Nov 03, 2018)
Long Field Goal	38	R. Blankenship, vs Georgia (Nov 03, 2018)
Punts	9	SHELDON, Jack, vs Central Michigan (Sep 01, 2018)
	9	Fatony, Corey, at Missouri (Oct 27, 2018)
Punting Avg	59.6	Braden Mann, at TAMU (Oct 06, 2018)
Long Punt	82	Braden Mann, at TAMU (Oct 06, 2018)
Punts inside 20	5	Fatony, Corey, at Missouri (Oct 27, 2018)
Long Punt Return	65	Mecole Hardman, vs Georgia (Nov 03, 2018)
Long Kickoff Return	38	Badie, Tyler, at Missouri (Oct 27, 2018)
Tackles	18	Jordan Griffin, vs Vanderbilt (Oct 20, 2018)
Sacks	4.0	Taylor,D., at Tennessee (Nov 10, 2018)
Tackles For Loss	4.0	Taylor,D., at Tennessee (Nov 10, 2018)
Interceptions	2	Osborne,M., at Tennessee (Nov 10, 2018)

OPPONENT TEAM GAME HIGHS

Rushes	50	vs Georgia (Nov 03, 2018)
Yards Rushing	331	vs Georgia (Nov 03, 2018)
Yards Per Rush	6.6	vs Georgia (Nov 03, 2018)
TD Rushes	3	vs Georgia (Nov 03, 2018)
Pass attempts	41	vs Murray State (Sep 15, 2018)
Pass completions	30	vs Middle Tennessee (Nov 17, 2018)
Yards Passing	293	vs Middle Tennessee (Nov 17, 2018)
Yards Per Pass	9.9	at Tennessee (Nov 10, 2018)
TD Passes	3	vs Middle Tennessee (Nov 17, 2018)
Total Plays	75	at TAMU (Oct 06, 2018)
Total Offense	444	vs Georgia (Nov 03, 2018)
Yards Per Play	6.9	at Tennessee (Nov 10, 2018)
Points	34	vs Georgia (Nov 03, 2018)
Sacks By	6	at TAMU (Oct 06, 2018)
First Downs	25	vs Georgia (Nov 03, 2018)
Penalties	16	vs #14 Mississippi St. (Sep 22, 2018)
Penalty Yards	139	vs #14 Mississippi St. (Sep 22, 2018)
Turnovers	4	vs South Carolina (Sep 29, 2018)
Interceptions By	2	vs Central Michigan (Sep 01, 2018)
	2	at Tennessee (Nov 10, 2018)
Punts	9	vs Central Michigan (Sep 01, 2018)
	9	at Missouri (Oct 27, 2018)
Punting Avg	59.6	at TAMU (Oct 06, 2018)
Long Punt	82	at TAMU (Oct 06, 2018)
Punts inside 20	5	at Missouri (Oct 27, 2018)
Long Punt Return	65	vs Georgia (Nov 03, 2018)

The Automated ScoreBook Kentucky Team Game-by-Game (as of Nov 18, 2018) All games

TEAM STATISTICS

			Rushin	g		Receiving				Passing				Kic	k Retu		Pui	- 1	tot			
Date	Opponent	no.	yds	td	lg	no.	yds	td	lg	cmp-att-int	yds	td	lg	no.	yds	td	Ig	no.	yds	td	Ig	off
Sep 01	CENTRAL MICHIGAN	43	299	4	55	15	128	1	24	15-27-2	128	1	24	5	102	0	23	4	41	0	21	427
Sep 08	at Florida	41	303	1	44	11	151	2	54	11-16-1	151	2	54	2	33	0	19	0	0	0	0	454
Sep 15	MURRAY STATE	43	245	4	42	24	283	2	40	24-31-0	283	2	40	2	9	0	9	1	2	0	2	528
Sep 22	#14 MISSISSIPPI ST.	47	229	4	36	8	71	0	23	8-14-1	71	0	23	2	36	0	23	0	0	0	0	300
Sep 29	SOUTH CAROLINA	46	195	3	24	13	132	0	21	13-20-1	132	0	21	1	42	0	42	1	7	0	7	327
Oct 06	at TAMU	30	70	0	11	13	108	1	54	13-20-0	108	1	54	0	0	0	0	2	1	0	5	178
Oct 20	VANDERBILT	53	280	1	23	3	18	1	11	3-9-0	18	1	11	2	47	0	28	1	1	0	1	298
Oct 27	at Missouri	35	91	0	15	25	294	1	45	25-39-1	294	1	45	0	0	0	0	2	63	1	67	385
Nov 03	GEORGIA	35	84	1	11	23	226	1	31	23-29-0	226	1	31	1	36	0	36	0	0	0	0	310
Nov 10	at Tennessee	35	77	0	19	23	185	1	20	23-38-2	185	1	20	2	45	0	25	1	15	0	15	262
Nov 17	MIDDLE TENNESSEE	40	203	2	36	10	121	1	29	10-14-0	121	1	29	4	86	0	27	0	0	0	0	324
		448	2076	20	55	168	1717	11	54	168-257-8	1717	11	54	21	436	0	42	12	130	1	67	3793
Opponent	S	391	1503	10	83	191	2097	12	58	191-325-8	2097	12	58	20	352	0	38	18	235	0	65	3600

Games: 11 • Avg/rush: 4.6 • Avg/catch: 10.2 • Pass effic: 129.39 • KR avg: 20.8 • PR avg: 10.8 • All purpose avg/game: 412.6 • Total offense avg/gm: 344.8

		1	Ta	ckles	1	Sacks	Fun	nble	Pass I	Defens	e	blkd	PAT A	s		off		
Date	Opponent	ua	a	total	tfl-yds	no-yds	ff	fr-yds	int-yds	qbh	brup	kick	kick	rush	rcv	saf	t/o	pts
Sep 01	CENTRAL MICHIGAN	40	40	80	6.0-24	2.0-16	0	0-0	0-0	4	1	0	5-5	0	0	0	0	35
Sep 08	at Florida	29	30	59	4.0-19	2.0-14	1	1-20	1-15	4	6	0	3-3	0	0	0	6	27
Sep 15	MURRAY STATE	28	24	52	4.0-9	1.0-1	1	0-0	1-18	6	11	0	6-6	0	0	0	7	48
Sep 22	#14 MISSISSIPPI ST.	32	26	58	4.0-27	3.0-23	0	0-0	1-35	4	6	0	4-4	0	0	0	7	28
Sep 29	SOUTH CAROLINA	39	22	61	7.0-32	4.0-24	3	1-0	3-27	2	5	0	3-3	0	0	0	10	24
Oct 06	at TAMU	46	28	74	9.0-35	4.0-27	1	1-40	1-19	2	3	0	2-2	0	0	0	7	14
Oct 20	VANDERBILT	31	30	61	8.0-44	4.0-37	3	2-0	0-0	3	4	0	2-2	0	0	0	7	14
Oct 27	at Missouri	46	6	52	4.0-28	2.0-17	2	0-0	0-0	0	4	1	0-0	0	0	0	0	15
Nov 03	GEORGIA	39	34	73	4.0-6	0.0-0	0	2-0	0-0	1	2	0	2-2	0	0	0	3	17
Nov 10	at Tennessee	40	20	60	9.0-23	1.0-7	2	2-0	0-0	1	5	0	1-1	0	0	0	0	7
Nov 17	MIDDLE TENNESSEE	50	26	76	11.0-61	7.0-52	2	1-0	1-66	0	1	0	4-4	0	0	0	14	34
		420	286	706	70.0-308	30.0-218	15	10-60	8-180	27	48	1	32-32	0	0	0	61	263
Oppone	nts	397	348	745	67.0-259	23.0-160	12	8-20	8-35	18	29	1	20-21	0	0	0	27	185

					Pun	iting				Field	Goals		Kickoffs						
Date	Opponent	no.	yds	avg	long	blkd	tb	fc	50+	i20	md-att	long b	lkd	no.	yds	avg	tb	ob	
Sep 01	CENTRAL MICHIGAN	4	200	50.0	54	0	0	0	3	2	0-0	0	0	6	383	63.8	1	0	
Sep 08	at Florida	4	157	39.2	43	0	0	1	0	2	0-0	0	0	4	260	65.0	2	0	
Sep 15	MURRAY STATE	1	54	54.0	54	0	0	0	1	1	2-2	40	0	9	582	64.7	8	0	
Sep 22	#14 MISSISSIPPI ST.	5	221	44.2	49	0	1	1	0	2	0-1	0	0	5	300	60.0	2	0	
Sep 29	SOUTH CAROLINA	4	190	47.5	52	0	0	1	2	4	1-2	29	0	5	257	51.4	1	0	
Oct 06	at TAMU	10	487	48.7	63	0	0	4	4	3	0-1	0	0	3	179	59.7	2	0	
Oct 20	VANDERBILT	5	215	43.0	51	0	0	1	1	2	0-1	0	0	3	161	53.7	1	0	
Oct 27	at Missouri	5	177	35.4	44	0	1	0	0	2	1-1	31	0	3	166	55.3	1	0	
Nov 03	GEORGIA	4	194	48.5	56	0	0	1	2	3	1-1	34	0	4	259	64.8	2	0	
Nov 10	at Tennessee	7	322	46.0	56	0	0	4	2	4	0-2	0	1	2	106	53.0	1	0	
Nov 17	MIDDLE TENNESSEE	2	67	33.5	47	0	0	0	0	0	2-2	38	0	7	355	50.7	3	0	
		51	2284	44.8	63	0	2	13	15	25	7-13	40	1	51	3008	59.0	24	0	
Oppone	nts	59	2594	44.0	82	0	9	12	17	19	9-14	38	1	40	2483	62.1	18	0	

The Automated ScoreBook Kentucky Opponent Game-by-Game (as of Nov 18, 2018) All games

OPPONENT STATISTICS

			Rushin	g		Receiving				Passing				Kic	k Retu	ırns		Pu		tot		
Date	Opponent	no.	yds	td	lg	no.	yds	td	lg	cmp-att-int	yds	td	lg	no.	yds	td	Ig	no.	yds	td	Ig	off
Sep 01	CENTRAL MICHIGAN	39	118	1	17	17	137	0	34	17-27-0	137	0	34	5	97	0	30	2	1	0	1	255
Sep 08	at Florida	29	118	0	21	17	232	2	30	17-38-1	232	2	30	2	47	0	28	1	25	0	25	350
Sep 15	MURRAY STATE	21	122	1	34	20	180	0	37	20-41-1	180	0	37	1	22	0	22	1	0	0	0	302
Sep 22	#14 MISSISSIPPI ST.	28	56	1	12	16	145	0	24	16-32-1	145	0	24	3	60	0	22	2	3	0	3	201
Sep 29	SOUTH CAROLINA	35	128	0	20	17	193	1	58	17-34-3	193	1	58	2	27	0	16	2	19	0	21	321
Oct 06	at TAMU	45	164	1	21	18	226	2	46	18-30-1	226	2	46	1	12	0	12	4	65	0	43	390
Oct 20	VANDERBILT	31	68	0	11	15	216	1	49	15-23-0	216	1	49	2	-2	0	0	2	19	0	11	284
Oct 27	at Missouri	35	84	2	20	15	165	0	32	15-27-0	165	0	32	1	38	0	38	1	16	0	16	249
Nov 03	GEORGIA	50	331	3	83	14	113	1	20	14-20-0	113	1	20	2	44	0	24	1	65	0	65	444
Nov 10	at Tennessee	40	215	1	59	12	197	2	39	12-20-0	197	2	39	1	7	0	7	1	18	0	18	412
Nov 17	MIDDLE TENNESSEE	38	99	0	16	30	293	3	34	30-33-1	293	3	34	0	0	0	0	1	4	0	4	392
		391	1503	10	83	191	2097	12	58	191-325-8	2097	12	58	20	352	0	38	18	235	0	65	3600
Kentucky		448	2076	20	55	168	1717	11	54	168-257-8	1717	11	54	21	436	0	42	12	130	1	67	3793

Games: 11 • Avg/rush: 3.8 • Avg/catch: 11.0 • Pass effic: 120.23 • KR avg: 17.6 • PR avg: 13.1 • All purpose avg/game: 383.8 • Total offense avg/gm: 327.3

			Ta	ckles	- 1	Sacks	Fun	nble	Pass I	Defens	e	blkd	PAT A	Attempt	s		off	
Date	Opponent	ua	a	total	tfl-yds	no-yds	ff	fr-yds	int-yds	qbh	brup	kick	kick	rush	rcv	saf	t/o	pts
Sep 01	CENTRAL MICHIGAN	47	18	65	2.0-5	0.0-0	2	2-20	2-36	3	4	0	2-2	0	0	0	20	20
Sep 08	at Florida	17	64	81	3.0-5	0.0-0	1	1-0	1-0	0	2	0	1-1	0	0	0	0	16
Sep 15	MURRAY STATE	50	22	72	6.0-22	1.0-6	2	0-0	0-0	0	1	0	1-1	0	0	0	0	10
Sep 22	#14 MISSISSIPPI ST.	34	30	64	10.0-41	3.0-30	0	0-0	1-0	0	0	0	1-1	0	0	0	0	7
Sep 29	SOUTH CAROLINA	41	28	69	8.0-17	0.0-0	0	0-0	1-0	1	2	0	1-1	0	0	0	0	10
Oct 06	at TAMU	26	24	50	8.0-32	6.0-25	2	0-0	0-0	3	2	0	2-2	0	0	0	0	20
Oct 20	VANDERBILT	28	48	76	3.0-7	0.0-0	1	2-0	0-0	1	5	0	1-1	0	0	0	7	7
Oct 27	at Missouri	43	26	69	7.0-25	3.0-16	0	0-0	110	3	4	0	2-2	0	0	0	0	14
Nov 03	GEORGIA	38	28	66	5.0-37	4.0-33	2	2-0	0-0	3	1	0	4-4	0	0	0	0	34
Nov 10	at Tennessee	41	26	67	9.0-50	5.0-40	1	1-0	2-9	3	7	1	3-3	0	0	0	0	24
Nov 17	MIDDLE TENNESSEE	32	34	66	6.0-18	1.0-10	1	0-0	0-0	1	1	0	2-3	0	0	0	0	23
		397	348	745	67.0-259	23.0-160	12	8-20	8-35	18	29	1	20-21	0	0	0	27	185
Kentuck	У	420	286	706	70.0-308	30.0-218	15	10-60	8-180	27	48	1	32-32	0	0	0	61	263

					Pun	iting					Field	Goals			Ki	ckoffs		
Date	Opponent	no.	yds	avg	long	blkd	tb	fc	50+	i20	md-att	long	blkd	no.	yds	avg	tb	ob
Sep 01	CENTRAL MICHIGAN	9	420	46.7	64	0	1	0	3	3	2-2	26	0	5	298	59.6	0	0
Sep 08	at Florida	3	109	36.3	49	0	1	1	0	1	1-2	29	0	4	262	65.5	2	0
Sep 15	MURRAY STATE	5	199	39.8	55	0	0	0	1	1	1-1	29	0	2	95	47.5	0	0
Sep 22	#14 MISSISSIPPI ST.	8	301	37.6	59	0	0	2	1	3	0-0	0	0	2	114	57.0	0	0
Sep 29	SOUTH CAROLINA	3	155	51.7	66	0	1	1	1	0	1-2	29	0	3	194	64.7	1	0
Oct 06	at TAMU	5	298	59.6	82	0	2	0	4	2	0-1	0	0	3	195	65.0	3	0
Oct 20	VANDERBILT	7	288	41.1	60	0	3	2	1	2	0-1	0	0	2	116	58.0	0	0
Oct 27	at Missouri	9	436	48.4	57	0	1	2	4	5	0-1	0	1	3	195	65.0	3	0
Nov 03	GEORGIA	1	55	55.0	55	0	0	1	1	0	2-2	38	0	7	455	65.0	6	0
Nov 10	at Tennessee	7	269	38.4	52	0	0	2	1	1	1-1	19	0	4	253	63.2	2	0
Nov 17	MIDDLE TENNESSEE	2	64	32.0	34	0	0	1	0	1	1-1	33	0	5	306	61.2	1	0
		59	2594	44.0	82	0	9	12	17	19	9-14	38	1	40	2483	62.1	18	0
Kentuck	У	51	2284	44.8	63	0	2	13	15	25	7-13	40	1	51	3008	59.0	24	0

The Automated ScoreBook Kentucky Team Game-by-Game Comparison (as of Nov 18, 2018) All games

			First [Downs		Rushing	Passing		Total Offense	Return	Turn-
Opponent	Score	Total	Rush	Pass	Pen	Number-Yards	Comp-Att-Int	Yards	Plays-Yards	Yards	Overs
CENTRAL MICHIGAN	35 - 20	27 / 11	15 / 7	8 / 3	4 / 1	43-299 / 39-118	15-27-2 / 17-27-0	128 / 137	70-427 / 66-255	143 / 154	4 / 0
Florida	27 - 16	20 / 24	15 / 5	5 / 14	0 / 5	41-303 / 29-118	11-16-1 / 17-38-1	151 / 232	57-454 / 67-350	68 / 72	2/2
MURRAY STATE	48 - 10	28 / 17	14 / 7	13 / 8	1 / 2	43-245 / 21-122	24-31-0 / 20-41-1	283 / 180	74-528 / 62-302	29 / 22	0 / 1
#14 MISSISSIPPI ST.	28 - 7	18 / 11	11 / 5	3 / 6	4 / 0	47-229 / 28-56	8-14-1 / 16-32-1	71 / 145	61-300 / 60-201	71 / 63	1 / 1
SOUTH CAROLINA	24 - 10	19 / 20	11 / 11	7 / 8	1 / 1	46-195 / 35-128	13-20-1 / 17-34-3	132 / 193	66-327 / 69-321	76 / 46	1 / 4
TAMU	14 - 20	8 / 21	5 / 10	3 / 9	0 / 2	30-70 / 45-164	13-20-0 / 18-30-1	108 / 226	50-178 / 75-390	60 / 77	0 / 2
VANDERBILT	14 - 7	17 / 12	15 / 4	2 / 7	0 / 1	53-280 / 31-68	3-9-0 / 15-23-0	18 / 216	62-298 / 54-284	48 / 17	2 / 2
Missouri	15 - 14	21 / 13	5 / 3	13 / 7	3 / 3	35-91 / 35-84	25-39-1 / 15-27-0	294 / 165	74-385 / 62-249	63 / 44	1 / 0
GEORGIA	17 - 34	21 / 25	8 / 16	11 / 6	2 / 3	35-84 / 50-331	23-29-0 / 14-20-0	226 / 113	64-310 / 70-444	36 / 109	2 / 2
Tennessee	7 - 24	19 / 16	8 / 8	10 / 7	1 / 1	35-77 / 40-215	23-38-2 / 12-20-0	185 / 197	73-262 / 60-412	60 / 34	3 / 2
MIDDLE TENNESSEE	34 - 23	15 / 24	10 / 8	5 / 14	0 / 2	40-203 / 38-99	10-14-0 / 30-33-1	121 / 293	54-324 / 71-392	152 / 4	0 / 2
Totals	263 - 185	213 / 194	117 / 84	80 / 89	16 / 21	448-2076 / 391-1503	168-257-8 / 191-325-8	1717 / 2097	705-3793 / 716-3600	806 / 642	16 / 18

	3rd Down	4th Down	Time of	ТОР	Avg	Avg	Avg	Punting	Penalties	
Opponent	Conversions	Conversions	Possession	Margin	Yds/Rush	Yds/Pass	Yds/Play	Number-Avg	Number-Yards	Sacks
CENTRAL MICHIGAN	7-13 / 6-18	0-1 / 0-1	28:08 / 31:52	-3:44	7.0 / 3.0	4.7 / 5.1	6.1 / 3.9	4-50.0 / 9-46.7	3-40 / 12-106	2 / 0
Florida	9-13 / 7-13	0-0 / 1-1	31:10 / 28:50	2:20	7.4 / 4.1	9.4 / 6.1	8.0 / 5.2	4-39.2 / 3-36.3	12-114 / 6-55	2 / 0
MURRAY STATE	6-12 / 9-16	3-3 / 0-2	35:55 / 24:05	11:50	5.7 / 5.8	9.1 / 4.4	7.1 / 4.9	1-54.0 / 5-39.8	7-67 / 8-60	1 / 1
#14 MISSISSIPPI ST.	3-10 / 7-17	1-1 / 0-1	30:57 / 29:03	1:54	4.9 / 2.0	5.1 / 4.5	4.9 / 3.3	5-44.2 / 8-37.6	5-42 / 16-139	3 / 3
SOUTH CAROLINA	3-11 / 5-15	1-1 / 2-3	34:44 / 25:16	9:28	4.2 / 3.7	6.6 / 5.7	5.0 / 4.7	4-47.5 / 3-51.7	11-115 / 11-94	4 / 0
TAMU	2-13 / 7-17	0-0 / 1-2	25:02 / 34:58	-9:56	2.3 / 3.6	5.4 / 7.5	3.6 / 5.2	10-48.7 / 5-59.6	8-52 / 6-25	4 / 6
VANDERBILT	7-13 / 4-13	0-0 / 0-1	31:07 / 28:53	2:14	5.3 / 2.2	2.0 / 9.4	4.8 / 5.3	5-43.0 / 7-41.1	4-35 / 5-25	4 / 0
Missouri	3-14 / 5-16	0-3 / 0-0	31:52 / 28:08	3:44	2.6 / 2.4	7.5 / 6.1	5.2 / 4.0	5-35.4 / 9-48.4	5-31 / 8-69	2/3
GEORGIA	7-13 / 7-12	0-1 / 0-0	28:35 / 31:25	-2:50	2.4 / 6.6	7.8 / 5.7	4.8 / 6.3	4-48.5 / 1-55.0	6-64 / 4-45	0 / 4
Tennessee	6-17 / 4-12	1-1 / 0-0	29:50 / 30:10	-0:20	2.2 / 5.4	4.9 / 9.9	3.6 / 6.9	7-46.0 / 7-38.4	3-20 / 4-30	1 / 5
MIDDLE TENNESSEE	4-10 / 4-12	0-1 / 2-4	26:38 / 33:22	-6:44	5.1 / 2.6	8.6 / 8.9	6.0 / 5.5	2-33.5 / 2-32.0	6-51 / 6-57	7 / 1
Totals	57-139 / 65-161	6-12 / 6-15	333:58 / 326:02	7:56	4.6 / 3.8	6.7 / 6.5	5.4 / 5.0	51-44.8 / 59-44.0	70-631 / 86-705	30 / 23

Note: Game totals are displayed in the format TEAM/OPPONENT for each category

The Automated ScoreBook Kentucky By-Quarter Statistics (as of Nov 18, 2018) All games

3rd-Down Conversions

Date	Opponent		Score	Overa	all	1st (Ωtr	2nd (Qtr	3rd (Ωtr	4th C)tr	Overtin	ne
Sep 01, 2018	CENTRAL MICHIGAN	W	35-20	7-13	53.8	2-4	50.0	1-2	50.0	1-3	33.3	3-4	75.0		
Sep 08, 2018	at Florida	W	27-16	9-13	69.2	2-2	100.0	3-4	75.0	3-3	100.0	1-4	25.0		
Sep 15, 2018	MURRAY STATE	W	48-10	6-12	50.0	1-2	50.0	3-5	60.0	2-4	50.0	0-1	0.0		
Sep 22, 2018	#14 MISSISSIPPI ST.	W	28-7	3-10	30.0	1-4	25.0	1-3	33.3	1-1	100.0	0-2	0.0		
Sep 29, 2018	SOUTH CAROLINA	W	24-10	3-11	27.3	1-3	33.3	2-2	100.0	0-4	0.0	0-2	0.0		
Oct 06, 2018	at TAMU	L	14-20	2-13	15.4	2-4	50.0	0-3	0.0	0-2	0.0	0-3	0.0	0-1	0.0
Oct 20, 2018	VANDERBILT	W	14-7	7-13	53.8	0-1	0.0	3-5	60.0	2-4	50.0	2-3	66.7		
Oct 27, 2018	at Missouri	W	15-14	3-14	21.4	0-2	0.0	0-3	0.0	1-4	25.0	2-5	40.0		
Nov 03, 2018	GEORGIA	L	17-34	7-13	53.8	2-4	50.0	3-5	60.0	0-1	0.0	2-3	66.7		
Nov 10, 2018	at Tennessee	L	7-24	6-17	35.3	2-4	50.0	1-5	20.0	2-4	50.0	1-4	25.0		
Nov 17, 2018	MIDDLE TENNESSEE	W	34-23	4-10	40.0	2-3	66.7	0-2	0.0	1-2	50.0	1-3	33.3		
	Kentucky			57-139	41.0	15-33	45.5	17-39	43.6	13-32	40.6	12-34	35.3	0-1	0.0
	Opponents			65-161	40.4	17-37	45.9	19-44	43.2	13-37	35.1	16-43	37.2	0-0	0.0

4th-Down Conversions

Date	Opponent		Score	Over	all	1st Q)tr	2nd (Qtr	3rd	Qtr	4th (2tr	Overtir	ne
Sep 01, 2018	CENTRAL MICHIGAN	W	35-20	0-1	0.0	0-0	0.0	0-0	0.0	0-0	0.0	0-1	0.0		
Sep 08, 2018	at Florida	W	27-16	0-0	0.0	0-0	0.0	0-0	0.0	0-0	0.0	0-0	0.0		
Sep 15, 2018	MURRAY STATE	W	48-10	3-3	100.0	0-0	0.0	1-1	100.0	1-1	100.0	1-1	100.0		
Sep 22, 2018	#14 MISSISSIPPI ST.	W	28-7	1-1	100.0	0-0	0.0	0-0	0.0	0-0	0.0	1-1	100.0		
Sep 29, 2018	SOUTH CAROLINA	W	24-10	1-1	100.0	0-0	0.0	0-0	0.0	1-1	100.0	0-0	0.0		
Oct 06, 2018	at TAMU	L	14-20	0-0	0.0	0-0	0.0	0-0	0.0	0-0	0.0	0-0	0.0	0-0	0.0
Oct 20, 2018	VANDERBILT	W	14-7	0-0	0.0	0-0	0.0	0-0	0.0	0-0	0.0	0-0	0.0		
Oct 27, 2018	at Missouri	W	15-14	0-3	0.0	0-1	0.0	0-1	0.0	0-0	0.0	0-1	0.0		
Nov 03, 2018	GEORGIA	L	17-34	0-1	0.0	0-0	0.0	0-0	0.0	0-0	0.0	0-1	0.0		
Nov 10, 2018	at Tennessee	L	7-24	1-1	100.0	0-0	0.0	0-0	0.0	0-0	0.0	1-1	100.0		
Nov 17, 2018	MIDDLE TENNESSEE	W	34-23	0-1	0.0	0-0	0.0	0-0	0.0	0-0	0.0	0-1	0.0		
	Kentucky			6-12	50.0	0-1	0.0	1-2	50.0	2-2	100.0	3-7	42.9	0-0	0.0
	Opponents			6-15	40.0	0-0	0.0	2-4	50.0	1-1	100.0	3-10	30.0	0-0	0.0

Time of Possession

Date	Opponent		Score	Overall	1st Qtr	2nd Qtr	3rd Qtr	4th Qtr	Overtime
Sep 01, 2018	CENTRAL MICHIGAN	W	35-20	28:08	7:31	4:47	7:02	8:48	
Sep 08, 2018	at Florida	W	27-16	31:10	4:33	9:25	8:48	8:24	
Sep 15, 2018	MURRAY STATE	W	48-10	35:55	8:30	10:09	10:54	6:22	
Sep 22, 2018	#14 MISSISSIPPI ST.	W	28-7	30:57	9:48	5:32	6:15	9:22	
Sep 29, 2018	SOUTH CAROLINA	W	24-10	34:44	8:51	10:11	9:42	6:00	
Oct 06, 2018	at TAMU	L	14-20	25:02	9:10	4:33	5:21	5:58	0:00
Oct 20, 2018	VANDERBILT	W	14-7	31:07	4:18	8:27	7:54	10:28	
Oct 27, 2018	at Missouri	W	15-14	31:52	8:08	7:02	8:30	8:12	
Nov 03, 2018	GEORGIA	L	17-34	28:35	10:10	7:58	5:42	4:45	
Nov 10, 2018	at Tennessee	L	7-24	29:50	10:01	7:04	6:20	6:25	
Nov 17, 2018	MIDDLE TENNESSEE	W	34-23	26:38	8:46	4:36	5:41	7:35	
	Kentucky		Total	333:58	89:46	79:44	82:09	82:19	0:00
			Avg.	30:21	8:09	7:14	7:28	7:29	0:00
	Opponents		Total	326:02	75:14	85:16	82:51	82:41	0:00
			Avg.	29:38	6:50	7:45	7:31	7:31	0:00

The Automated ScoreBook Kentucky Passing Game-by-Game (as of Nov 18, 2018) All games

#3 Terry Wilson	Comp	Att	Int	Pct	Yards	TD	Long	Sacked	Effic
Central Michigan	11	18	2	61.1	78	0	21	0-0	75.29
Florida	11	16	1	68.8	151	2	54	0-0	176.77
Murray State	19	25	0	76.0	163	0	25	1-6	130.77
#14 Mississippi St.	8	14	1	57.1	71	0	23	3-30	85.46
South Carolina	13	20	1	65.0	132	0	21	0-0	110.44
TAMU	13	20	0	65.0	108	1	54	6-25	126.86
Vanderbilt	3	9	0	33.3	18	1	11	0-0	86.80
Missouri	22	31	1	71.0	267	1	45	3-16	147.51
Georgia	23	29	0	79.3	226	1	31	4-33	156.15
Tennessee	21	34	1	61.8	172	1	20	5-40	108.08
Middle Tennessee	10	14	0	71.4	121	1	29	1-10	167.60
TOTALS	154	230	7	67.0	1507	8	54	23-160	127.39
#12 Gunnar Hoak	Comp	Att	Int	Pct	Yards	TD	Long	Sacked	Effic
Central Michigan	4	9	0	44.4	50	1	24	0-0	127.78
Murray State	4	5	0	80.0	77	1	40	0-0	275.36
Missouri	3	8	0	37.5	27	0	28	0-0	65.85
Tennessee	2	4	1	50.0	13	0	8	0-0	27.30
TOTALS	13	26	1	50.0	167	2	40	0-0	121.65
#26 Benny Snell	Comp	Att	Int	Pct	Yards	TD	Long	Sacked	Effic
Murray State	1	1	0	100.0	43	1	0	0-0	791.20
TOTALS	1	1	0	100.0	43	1	0	0-0	791.20

The Automated ScoreBook Kentucky Red-Zone Results (as of Nov 18, 2018) All games

Kentucky Inside Opponent Red-Zone

				Times	Times	Total		Rush	Pass	FGs		Failed	to sco	re inside	RZ	
Date	Opponent		Score	In RZ	Scored	Pts	TDs	TDs	TDs	Made	FGA	Down	Int	Fumb	Half	Game
Sep 01, 2018	CENTRAL MICHIGAN	W	35-20	2	2	14	2	2	0	0	0	0	0	0	0	0
Sep 08, 2018	at Florida	W	27-16	0	0	0	0	0	0	0	0	0	0	0	0	0
Sep 15, 2018	MURRAY STATE	W	48-10	5	5	27	3	3	0	2	0	0	0	0	0	0
Sep 22, 2018	#14 MISSISSIPPI ST.	W	28-7	4	2	14	2	2	0	0	1	0	0	0	1	0
Sep 29, 2018	SOUTH CAROLINA	W	24-10	4	3	17	2	2	0	1	0	0	1	0	0	0
Oct 06, 2018	at TAMU	L	14-20	1	0	0	0	0	0	0	1	0	0	0	0	0
Oct 20, 2018	VANDERBILT	W	14-7	2	2	14	2	1	1	0	0	0	0	0	0	0
Oct 27, 2018	at Missouri	W	15-14	3	2	9	1	0	1	1	0	1	0	0	0	0
Nov 03, 2018	GEORGIA	L	17-34	2	2	10	1	1	0	1	0	0	0	0	0	0
Nov 10, 2018	at Tennessee	L	7-24	2	1	7	1	0	1	0	1	0	0	0	0	0
Nov 17, 2018	MIDDLE TENNESSEE	W	34-23	5	5	27	3	2	1	2	0	0	0	0	0	0
	Totals			30	24	139	17	13	4	7	3	1	1	0	1	0

24 of 30 (80.0%)

Opponents Inside Kentucky Red-Zone

				Times	Times	Total		Rush	Pass	FGs		Failed	to sco	re inside	· RZ	
Date	Opponent		Score	In RZ	Scored	Pts	TDs	TDs	TDs	Made	FGA	Down	Int	Fumb	Half	Game
Sep 01, 2018	CENTRAL MICHIGAN	W	35-20	3	3	13	1	1	0	2	0	0	0	0	0	0
Sep 08, 2018	at Florida	W	27-16	4	3	16	2	0	2	1	1	0	0	0	0	0
Sep 15, 2018	MURRAY STATE	W	48-10	2	1	3	0	0	0	1	0	1	0	0	0	0
Sep 22, 2018	#14 MISSISSIPPI ST.	W	28-7	1	1	7	1	1	0	0	0	0	0	0	0	0
Sep 29, 2018	SOUTH CAROLINA	W	24-10	2	1	3	0	0	0	1	0	0	1	0	0	0
Oct 06, 2018	at TAMU	L	14-20	3	2	13	2	1	1	0	1	0	0	0	0	0
Oct 20, 2018	VANDERBILT	W	14-7	2	0	0	0	0	0	0	1	0	0	1	0	0
Oct 27, 2018	at Missouri	W	15-14	2	2	14	2	2	0	0	0	0	0	0	0	0
Nov 03, 2018	GEORGIA	L	17-34	5	5	27	3	2	1	2	0	0	0	0	0	0
Nov 10, 2018	at Tennessee	L	7-24	3	3	17	2	1	1	1	0	0	0	0	0	0
Nov 17, 2018	MIDDLE TENNESSEE	W	34-23	5	4	23	3	0	3	1	0	1	0	0	0	0
	Totals			32	25	136	16	8	8	9	3	2	1	1	0	0

25 of 32 (78.1%)

The Automated ScoreBook Kentucky Rushing/Receiving Game-by-Game (as of Nov 18, 2018) All games

RUSHING	No-Yds/TD	CMU	UF	MUR	MS	SC	TAMU	VANDY	MU	UGA	UT	MT
Benny Snell	245-1205/12	20-125/2	27-175/0	15-75/1	25-165/4	28-99/1	13-60/0	32-169/1	19-67/0	20-73/1	20-81/0	26-116/2
Terry Wilson	115-439/3	9-38/0	10-105/1	13-80/1	11-18/0	9-59/1	14-4/0	12-91/0	10-11/0	12-12/0	106/0	5-27/0
Asim Rose	57-321/4	8-104/2	4-23/0	5-19/1	9-47/0	7-38/1	3-6/0	5-17/0	5-11/0	21/0	2-9/0	7-48/0
Sihiem King	12-58/0	6-32/0	DNP	6-26/0	DNP	DNP	DNP	DNP	DNP	DNP	DNP	DNP
Chris Rodriguez	2-43/0	DNP	DNP	2-43/0	DNP	DNP	DNP	DNP	DNP	DNP	DNP	-
Lynn Bowden Jr.	6-18/0	-	-	-	-	-	-	2-5/0	-	1-0/0	2-1/0	1-12/0
Danny Clark	2-4/1	DNP	DNP	1-2/1	DNP	DNP	DNP	DNP	1-2/0	DNP	DNP	DNP
Team	912/0	DNP	DNP	1-0/0	21/0	21/0	DNP	22/0	DNP	DNP	18/0	1-0/0
RECEIVING	No-Yds/TD	CMU	UF	MUR	MS	SC	TAMU	VANDY	MU	UGA	UT	MT
Lynn Bowden Jr.	56-575/3	5-17/0	4-79/1	8-89/0	3-15/0	4-18/0	3-55/1	3-18/1	13-166/0	6-52/0	6-57/0	1-9/0
C.J. Conrad	27-238/3	3-9/0	2-3/0	3-24/0	2-22/0	3-31/0	3-25/0	J-10/1	2-12/1	3-22/0	2-39/1	4-51/1
David Bouvier	14-189/2	3-48/1	2-3/0	3-24/0	2-2210	1-21/0	3-23/0	-	2-12/1	3-22/0	3-19/0	4-31/1
Dorian Baker	11-112/0	1-21/0	2-43/1	4-25/0	1-23/0	2-29/0	1-2/0	-	1-8/0	1-4/0	DNP	-
Benny Snell	17-112/0	1-21/0	2-8/0	4-23/0	1-23/0	1-14/0	4-18/0	_	2-28/0	1-5/0	6-25/0	_
T. Richardson	11-102/0	-	1-18/0	_	1-5/0	-	- 10/0	-	2-8/0	2-26/0	4-37/0	1-8/0
Isaiah Epps	8-76/0	-	-	1-8/0	-	1-11/0	_	_	-	2-29/0	1-4/0	3-24/0
Asim Rose	6-66/1	_	-	-	_	-	1-3/0	-	-	4-59/1	1-4/0	-
Clevan Thomas	3-63/0	1-12/0	-	2-51/0	DNP	DNP	DNP	DNP	DNP	DNP	DNP	DNP
Zy'Aire Hughes	1-63/1	DNP	DNP	0-49/1	DNP	DNP	DNP	-	-	1-14/0	-	-
Josh Ali	7-56/0	1-14/0	-	1-1/0	1-6/0	1-8/0	1-5/0	-	2-22/0	-	_	DNP
Justin Rigg	3-41/0	-	-	1-5/0	-	-	-	-	1-7/0	-	-	1-29/0
Allen Dailey	2-38/1	-	-	2-38/1	-	-	-	-	-	-	-	-
Akeem Hayes	11/0	DNP	DNP	11/0	DNP	DNP	DNP	DNP	DNP	DNP	DNP	DNP
Terry Wilson	16/0	-	-	16/0	-	-	-	-	-	-	-	-

The Automated ScoreBook Kentucky All-Purpose Yards Game-by-Game (as of Nov 18, 2018) All games

ALL-PURPOSE YARDS	Total	CMU	UF	MUR	MS	SC	TAMU	VANDY	MU	UGA	UT	MT
Benny Snell	1310	132	183	75	165	113	78	169	95	78	106	116
Lynn Bowden Jr.	1107	119	112	98	51	60	55	70	229	88	118	107
Terry Wilson	433	38	105	74	18	59	4	91	11	12	-6	27
Asim Rose	387	104	23	19	47	38	9	17	11	58	13	48
David Bouvier	241	89	43	2	-	28	1	1	43	15	19	-
C.J. Conrad	238	9	3	24	22	31	25	-	12	22	39	51
Dorian Baker	112	21	-	25	23	29	2	-	8	4	DNP	-
T. Richardson	102	-	18	-	5	-	-	-	8	26	37	8
Mike Edwards	79	-	-	-	-	13	-	-	-	-	-	66
Isaiah Epps	76	-	-	8	-	11	-	-	-	29	4	24
Zy'Aire Hughes	63	DNP	DNP	49	DNP	DNP	DNP	-	-	14	-	-
Clevan Thomas	63	12	-	51	DNP	DNP	DNP	DNP	DNP	DNP	DNP	DNP
Sihiem King	58	32	DNP	26	DNP	DNP	DNP	DNP	DNP	DNP	DNP	DNP
Josh Ali	56	14	-	1	6	8	5	-	22	-	-	DNP
Darius West	51	-	15	-	-	17	19	-	-	-	-	-
Chris Rodriguez	43	DNP	DNP	43	DNP	DNP	DNP	DNP	DNP	DNP	DNP	-
Justin Rigg	41	-	-	5	-	-	-	-	7	-	-	29
Allen Dailey	38	-	-	38	-	-	-	-	-	-	-	-
Tyrell Ajian	35	-	-	-	35	-	-	-	-	-	-	-
Jamin Davis	18	-	-	18	-	-	-	-	-	-	-	-
Danny Clark	4	DNP	DNP	2	DNP	DNP	DNP	DNP	2	DNP	DNP	DNP
Akeem Hayes	-1	DNP	DNP	-1	DNP	DNP	DNP	DNP	DNP	DNP	DNP	DNP
Derrick Baity	-3	-	-	-	-	-3	-	-	-	-	-	-
Team	-12	-	-	-	-1	-1	-	-2	-	-	-8	-

The Automated ScoreBook Kentucky Return Stats Game-by-Game (as of Nov 18, 2018) All games

PUNT RETURNS	No-Yds	CMU	UF	MUR	MS	SC	TAMU	VANDY	MU	UGA	UT	MT
Lynn Bowden Jr.	3-78	-	-	-	-	-	-	-	2-63	-	1-15	-
David Bouvier	9-52	4-41	-	1-2	-	1-7	2-1	1-1	-	-	-	-
KICK RETURNS	No-Yds	CMU	UF	MUR	MS	SC	TAMU	VANDY	MU	UGA	UT	MT
Lynn Bowden Jr.	20-436	5-102	2-33	1-9	2-36	1-42	-	2-47	-	1-36	2-45	4-86
Brenden Bates	1-0	DNP	DNP	1-0	DNP	DNP	DNP	DNP	DNP	DNP	DNP	DNP
INT. RETURNS	No-Yds	CMU	UF	MUR	MS	SC	TAMU	VANDY	MU	UGA	UT	MT
Darius West	3-51	-	1-15	-	-	1-17	1-19	-	-	-	-	-
Mike Edwards	2-79	-	-	-	-	1-13	-	-	-	-	-	1-66
Tyrell Ajian	1-35	-	-	-	1-35	-	-	-	-	-	-	-
Jamin Davis	1-18	-	-	1-18	-	-	-	-	-	-	-	-
Derrick Baity	13	-	-	-	-	13	-	-	-	-	-	-
•												
FUMBLE RETURNS	No-Yds	CMU	UF	MUR	MS	SC	TAMU	VANDY	MU	UGA	UT	MT
Darius West	1-40	-	-	-	-	-	1-40	-	-	-	-	-
D. Robinson	1-20	-	1-20	-	-	-	-	-	-	-	-	-

The Automated ScoreBook Kentucky Total Tackles Game-by-Game (as of Nov 18, 2018) All games

Total Tackles	UA-A	Total	CMU	UF	MUR	MS	SC	TAMU	VANDY	MU	UGA	UT	MT
Josh Allen	48-32	80	6-4	1-4	1-3	3-3	6-2	4-0	5-3	9-2	1-2	4-2	8-7
Mike Edwards	53-22	75	1-1	4-2	3-2	5-1	4-1	7-2	5-4	4-0	8-3	5-1	7-5
Darius West	42-32	74	4-3	5-3	3-1	4-5	5-4	4-6	1-2	7-1	1-1	5-1	3-5
Kash Daniel	34-34	68	5-6	4-7	1-2	4-3	3-2	4-0	2-8	3-0	1-3	2-0	5-3
Jordan Jones	29-35	64	2-6	1-5	1-1	2-6	2-3	2-0	3-2	9-1	2-7	2-3	3-1
D. Robinson	22-13	35	2-1	1-0	0-1	2-1	-	0-1	5-2	1-0	5-4	2-2	4-1
Derrick Baity	23-11	34	0-2	1-2	3-1	3-0	1-2	4-1	-	3-0	3-3	2-0	3-0
DeAndre Square	12-14	26	1-2	0-2	0-2	-	1-0	2-4	0-2	1-1	1-0	4-1	2-0
Calvin Taylor	15-6	21	2-1	-	1-0	1-1	2-0	0-1	1-0	-	3-1	3-0	2-2
Jamar Watson	14-6	20	5-1	1-0	DNP	1-3	1-1	3-1	2-0	-	-	-	1-0
Phil Hoskins	9-11	20	1-2	2-0	0-2	-	0-3	2-2	0-2	1-0	1-0	-	2-0
Chris Oats	13-6	19	-		0-1	1-0	2-2	2-2	1-0		2-1	4-0	1-0
Chris Westry	16-2	18	1-0	1-0	2-0	1-0	1-0	2-0	1-0	1-1	4-1	-	2-0
Lonnie Johnson	13-5	18	1-0	0-3	-	-	3-0	3-0	1-0	1-0	2-2	1-0	1-0
Quinton Bohanna	8-8	16	1-1	-	DNP	_	1-1	0-2	1-0	2-0	1-2	1-0	1-2
Kordell Looney	6-8	14	0-3	1-0	-	1-0	1-0	2-0	0-3	-	0-1	0-1	1-0
T.J. Carter	7-5	12	0-2	2-0	_	0-1	-	0-1	1-0	-	-	3-1	1-0
Jordan Griffin	7-4	11	-	2-2	1-0	DNP	0-1	2-1	-	1-0	1-0	-	-
Tymere Dubose	3-7	10	0-3	-	1-1	1-1	1-0	-	0-1	-	0-1	_	DNP
A. Middleton	7-2	9	0-3	1-0	-	1-0	-	0-1	1-0	1-0	1-0	-	2-0
Tyrell Ajian	5-3	8	U-1 -	-	2-0	-	1-0	0-1	-	1-0	1-0	1-2	2-0
Jamin Davis	5-3	8	1-0	-	2-0	1-0	1-0	U-1 -	-	-	-	0-1	-
Zach Johnson	5-3 5-2	7	2-0	1-0	Z-Z -	1-0	1-0	-	-	-	-	0-1	-
Yusuf Corker	2-3	5	1-1		0-1		1-0	0-1	-				
	2-3 3-1		1-1	-	0-1 2-1	- DNP	DNP	DNP	- DNP	- DNP	- DNP	- DNP	- DNP
Kengera Daniel	3-1 2-2	4	DNP	-	2-1 2-1	DNP	DNP						
Marquan Mccall		4		-				DNP	0-1	-	- 0.1	-	-
Drew Schlegel	3-1	4	1-0	-	1-0	-	DNP	DNP	1-0	-	0-1	-	-
C.J. Conrad	1-2	3	- DND	-	-	-	-	1-0	-	-	0-1	0-1	- DND
Jordan Wright	2-1	3	DNP	DNP	2-1	-	-	-	-	-	-	DNP	DNP
Lynn Bowden Jr.	2-1	3	1-0	- DND	-	-	1-0	-	- DND	-	-	0-1	-
Michael Nesbitt	1-1	2	-	DNP	0-1	-	-	-	DNP	-	1-0	-	-
Logan Stenberg	0-1	1	-	-	-	-	-	-	-	-	-	0-1	-
Josh Ali	1-0	1	-	1-0	-	-	-	-	-	-	-	-	DNP
Justin Rigg	1-0	1	-	-	-	-	-	-	-	1-0	-	-	-
G. Asafo-Adjei	1-0	1	-	-	-	-	-	-	-	1-0	-	-	-
Grant McKinniss	1-0	1	1-0	-	-	-	-	-	-	-	-	-	-
Allen Dailey	1-0	1	-	-	-	-	-	1-0	-	-	-	-	-
Tristan Yeomans	0-1	1	-	-	-	-	-	0-1	-	-	-	-	-
Max Duffy	1-0	1	-	-	-	-	-	1-0	-	-	-	-	-
T. Richardson	0-1	1	-	-	-	-	-	-	-	-	-	0-1	-
Team	1-0	1	-	-	-	-	-	-	-	-	-	1-0	-
Joshua Paschal	1-0	1	DNP	DNP	DNP	DNP	DNP	DNP	DNP	DNP	DNP	DNP	1-0

The Automated ScoreBook Kentucky Tackle For Loss Game-by-Game (as of Nov 18, 2018) All games

TACKLES FOR LOSS	UA-A	Total	CMU	UF	MUR	MS	SC	TAMU	VANDY	MU	UGA	UT	MT
Josh Allen	17-1	17.5	3.0-11	1.5-6	-	2.0-10	4.0-19	-	2.0-13	2.0-17	-	1.0-7	2.0-12
Mike Edwards	8-2	9.0	0.5-1	-	1.0-5	-	1.0-2	3.0-5	-	1.0-7	-	0.5-1	2.0-4
Jamar Watson	5-0	5.0	-	-	DNP	1.0-7	1.0-7	1.0-5	1.0-9	-	-	-	1.0-11
Calvin Taylor	4-0	4.0	-	-	-	1.0-10	-	-	-	-	1.0-1	2.0-3	-
Jordan Jones	3-2	4.0	1.5-8	-	-	-	1.0-4	1.0-13	-	-	0.5-1	-	-
Kash Daniel	2-3	3.5	-	0.5-1	1.0-2	-	-	-	1.0-3	-	-	1.0-3	-
Quinton Bohanna	3-1	3.5	-	-	DNP	-	-	-	1.0-1	1.0-4	0.5-1	-	1.0-8
Phil Hoskins	3-1	3.5	-	1.0-9	-	-	-	1.0-7	0.5-1	-	-	-	1.0-8
A. Middleton	3-1	3.5	-	1.0-3	-	-	-	0.5-0	1.0-15	-	-	-	1.0-2
D. Robinson	3-0	3.0	-	-	-	-	-	-	1.0-1	-	1.0-2	1.0-2	-
DeAndre Square	2-1	2.5	-	-	0.5-0	-	-	-	-	-	-	1.0-2	1.0-2
Chris Oats	1-2	2.0	-	-	-	-	-	1.5-3	-	-	0.5-1	-	-
Derrick Baity	1-1	1.5	-	-	-	-	-	1.0-2	-	-	0.5-0	-	-
Marquan Mccall	1-1	1.5	DNP	-	1.5-2	DNP	DNP	DNP	-	-	-	-	-
T.J. Carter	1-1	1.5	-	-	-	-	-	-	-	-	-	1.5-3	-
Tymere Dubose	0-3	1.5	1.0-4	-	-	-	-	-	0.5-1	-	-	-	DNP
Chris Westry	1-0	1.0	-	-	-	-	-	-	-	-	-	-	1.0-11
Darius West	1-0	1.0	-	-	-	-	-	-	-	-	-	1.0-2	-
Kordell Looney	1-0	1.0	-	-	-	-	-	-	-	-	-	-	1.0-3

The Automated ScoreBook Kentucky Sacks Game-by-Game (as of Nov 18, 2018) All games

SACKS	UA-A	Total	CMU	UF	MUR	MS	SC	TAMU	VANDY	MU	UGA	UT	MT
Josh Allen	13-0	13.0	1.0-7	1.0-5	-	1.0-6	3.0-17	-	2.0-13	2.0-17	-	1.0-7	2.0-12
Jamar Watson	5-0	5.0	-	-	DNP	1.0-7	1.0-7	1.0-5	1.0-9	-	-	-	1.0-11
Phil Hoskins	3-0	3.0	-	1.0-9	-	-	-	1.0-7	-	-	-	-	1.0-8
A. Middleton	2-0	2.0	-	-	-	-	-	-	1.0-15	-	-	-	1.0-2
Jordan Jones	1-1	1.5	0.5-5	-	-	-	-	1.0-13	-	-	-	-	-
Chris Westry	1-0	1.0	-	-	-	-	-	-	-	-	-	-	1.0-11
Quinton Bohanna	1-0	1.0	-	-	DNP	-	-	-	-	-	-	-	1.0-8
Chris Oats	1-0	1.0	-	-	-	-	-	1.0-2	-	-	-	-	-
Calvin Taylor	1-0	1.0	-	-	-	1.0-10	-	-	-	-	-	-	-
Marquan Mccall	1-0	1.0	DNP	-	1.0-1	DNP	DNP	DNP	-	-	-	-	-
Tymere Dubose	0-1	0.5	0.5-4	-	-	-	-	-	-	-	-	-	DNP

The Automated ScoreBook Kentucky Fumbles Game-by-Game (as of Nov 18, 2018) All games

FUMBLES	No-Lost	CMU	UF	MUR	MS	SC	TAMU	VANDY	MU	UGA	UT	MT
Terry Wilson	8-4	1-1	1-1	1-0	-	-	1-0	2-1	-	-	1-1	1-0
Lynn Bowden Jr.	4-2	2-1	-	-	-	-	-	1-1	-	-	-	1-0
Asim Rose	2-1	-	-	-	-	-	1-0	-	-	1-1	-	-
Benny Snell	2-0	1-0	-	-	-	-	1-0	-	-	-	-	-
C.J. Conrad	1-1	-	-	-	-	-	-	-	-	1-1	-	-
Dorian Baker	1-0	-	-	1-0	-	-	-	-	-	-	DNP	-
David Bouvier	1-0	1-0	-	-	-	-	-	-	-	-	-	-
FUMBLES FORCED	Number	CMU	UF	MUR	MS	SC	TAMU	VANDY	MU	UGA	UT	MT
Josh Allen	5	-	1	-	-	1	-	1	2	-	-	-
DeAndre Square	1	-	-	-	-	-	-	-	-	-	1	-
Derrick Baity	1	-	-	-	-	-	1	-	-	-	-	-
Marquan Mccall	1	DNP	-	1	DNP	DNP	DNP	-	-	-	-	-
Lonnie Johnson	1	-	-	-	-	-	-	1	-	-	-	-
Mike Edwards	1	-	-	-	-	-	-	-	-	-	-	1
Jordan Jones	1	-	-	-	-	1	-	-	-	-	-	-
Jamar Watson	1	-	-	DNP	-	1	-	-	-	-	-	-
Quinton Bohanna	1	-	-	DNP	-	-	-	1	-	-	-	-
Chris Oats	1	-	-	-	-	-	-	-	-	-	1	-
Phil Hoskins	1	-	-	-	-	-	-	-	-	-	-	1
FUMBLES RECOVERED	Number	CMU	UF	MUR	MS	SC	TAMU	VANDY	MU	UGA	UT	MT
D. Robinson	2	-	1	-	-	_	-	-	-	-	-	1
Josh Allen	2	-	-	-	-	-	-	-	-	2	-	-
Chris Oats	1	-	-	-	-	-	-	-	-	-	1	-
Mike Edwards	1		-	-	-	-	-	1	-	-	-	-
Jordan Jones	1	-	-	-	-	1	-	-	-	-	-	-
Quinton Bohanna	1	-	-	DNP	-	-	-	1	-	-	-	-
Darius West	1	-	-	-	-	-	1	-	-	-	-	-
Calvin Taylor	1										1	