





## KENTUCKY WILDCATS (7-3, 5-3 SEC)

9/1	CENTRAL MICHIGAN [ESPNU	] W, 35-20
9/8	at #25 Florida* [SECN]	W, 27-16
9/15	MURRAY STATE [SECN-A]	W, 48-10
9/22	#14 MISS. STATE* [ESPN2]	W, 28-7
9/29	SOUTH CAROLINA* [SECN]	W, 24-10
10/6	at Texas A&M* [ESPN]	., 14-20 (OT)
10/20	VANDERBILT* [SECN]	W, 14-7
10/27	at Missouri* [SECN]	W, 15-14
11/3	#6 GEORGIA* [CBS]	L, 17-34
11/10	at Tennessee* [SECN]	L, 7-24
11/17	MIDDLE TENNESSEE [SECN-A	l] Noon
11/24	at Louisville [ESPN2]	7 p.m.

All times ET; \*SEC game; Home games in bold

## **MIDDLE TENNESSEE** (7-3, 6-1 C-USA)

9/1	at Vanderbilt	L, 7-35
9/8	TENNESSEE-MARTIN	W, 61-37
9/15	at Georgia	L, 7-49
9/29	FLORIDA ATLANTIC*	W, 25-24
10/5	at Marshall*	W, 34-24
10/13	at Florida International*	L, 21-24
10/20	CHARLOTTE*	W, 21-13
10/27	at Old Dominion*	W, 51-17
11/2	WESTERN KENTUCKY*	W, 29-10
11/10	at UTEP*	W, 48-32
11/17	at Kentucky	11 a.m.
11/24	UAB*	2 p.m.
All times	CT; *Conference USA game;	Home games
in bold		

### **ABOUT THE GAME**

#### TV • SEC NETWORK ALTERNATE

Play-by-Play Dave Lamont Analyst Ray Bentley Sideline Tera Talmadge

## **RADIO • UK SPORTS NETWORK**

Play-by-Play Tom Leach Analyst Jeff Piecoro Sideline Dick Gabriel

#### SATELLITE RADIO

Channel 191 - XM Channel 98- Sirius

#### INTERNET RADIO • www.UKathletics.com

Live Audio - free; Live Stats

TICKETS • UKathletics.com

**HASHTAG • #GETUP** 

## SATURDAY, NOV. 17 • NOON ET • SEC NETWORK ALTERNATE **LEXINGTON, KY. • KROGER FIELD (61,000)**

#### DECORATED SENIOR CLASS SAYS GOODBYE IN HOME FINALE

Kentucky will host Senior Day on Saturday, honoring 16 young men who will play their final game at Kroger Field when Middle Tennessee comes to town. The game is set for a noon kickoff and will air on the SEC Network's Alternate channel.

This class will leave the program as one of the most decorated in its history, having already won 26 games and appeared in two bowl games with a third straight all but assured this season. In their career, the group has ended the albatross of the losing streak to Florida, knocked off Tennessee, upset a ranked Louisville team on the road, and went a combined 8-0 vs. Missouri and South Carolina. They also finished .500 or better in the SEC three straight seasons and this year recorded the first winning record in league play for the program in 41 years.

The UK defense is led by senior pass rusher extraordinaire Josh Allen, who has a 11 sacks and 15.5 TFL this season. Allen is the most visible player on a unit stacked with seniors, including linebacker Jordan Jones, safeties Mike Edwards and Darius West, cornerbacks Derrick Baity Jr., Chris Westry and Lonnie Johnson Jr., lineman Adrian Middleton and more.

#### **GAME CENTER - #GETUP**

**KENTUCKY WILDCATS** MTSU BLUE RAIDERS

Record:

Ranking:

Coach:

Record:

vs. UK:

at MTSU:

Record: 7-3 (5-3 SEC) Ranking: AP - 20; Coaches - 21 Coach: Mark Stoops (Iowa, '89) Record: 33-39 (6th season)

at UK: same vs. MTSU: 0-0

Series:

Last Game: L, 24-7, at Tennessee (11/10)

Kentucky leads 2-0

0-1 Last Game: W, 48-32, at UTEP (11/10)

same

7-3 (6-1 C-USA)

AP - NR; Coaches - NR

86-75 (13th season)

Rick Stockstill (Florida St., '82)

Last Meeting: UK won, 20-14, in Lexington (9/13/08)

#### **QUICK NOTES**

- UK is 7-3, UK's best 10-game start of a season since 2007.
- The Cats are looking to improve to 8-3 which would be the best 11-game start to a season since 1984 (8-3).
- UK is bowl-eligible for the third straight season.
- At 5-3, UK posted a winning record in the SEC for the first time since 1977.
- UK tied for second in the SEC Eastern Division. Along with the 2016 season, it is the highest finish for the Wildcats since the league split into division in 1992.
- UK has at least four SEC wins in three straight seasons for the first time in school history.
- UK went .500 or better in the SEC for three straight seasons, first time that has been accomplished since 1953-56.
- UK has 13 SEC wins over the last three seasons, tying the school record for most conference victories over a three-year period.
- UK is 161-133-4 (.547) at Kroger Field, including 5-1 this season. The only loss came vs. No. 6 Georgia on Nov. 3.
- The current senior class (2015-18) has 26 total wins, the fifth-most since freshmen became eligible to play in 1972-73. It would move into a tie for fourth with the 1974-77 class with one more win.
- The Cats ranks 11th nationally in scoring defense, allowing just 16.2 points per game. They also rank 18th nationally and fourth in the SEC in total defense yards per game (321.8), 22nd nationally in team passing efficiency defense (112.41 rating points), and 16th in pass yards allowed (180.4).
- UK has allowed 162 points this season, fewest in the first 10 games of a season since 1993 (147).
- UK has allowed more than 20 points in a game just twice this season.
- UK ranks 25th nationally and fourth in the SEC in red zone defense (0.778).
- Senior LB Josh Allen is a finalist for the Bronko Nagurski Trophy (best defensive player) as well as a semifinalist for the Chuck Bednarik Award (most outstanding defensive player), the Dick Butkus Award (top linebacker) and the Maxwell Award (player of the year). He is also a quarterfinalist for the Lott IMPACT Trophy (national defensive player of the year).
- Allen has been a pass rush terror so far this season. He is 11th in the nation and leads the SEC with 15.5 tackles for loss. His 11 quarterback sacks ranks third nationally. Nine of Allen's 11 sacks on the season have come in the second half, including six in the fourth quarter and three in the third. He has forced five fumbles, second in the nation.

Notes continued on page five



#### ALPHABETICAL ROSTER

- Abule Abadi-Fitzgerald, DT, Fr-RS, Lakeland, Fla.
- 23\* Tyrell Ajian, S, Fr-RS, Mansfield, Ohio
- 84 B.J. Alexander, WR, Fr-HS, Miami Gardens, Fla.
- 82 Josh Ali, WR, So-1L, Hollywood, Fla.
- 41 Josh Allen, OLB, Sr-3L, Montclair, N.J.
- 64 George Asafo-Adjei, OT, Sr-3L, West Chester, Ohio
- 8\* Derrick Baity Jr., CB, Sr-3L, Tampa, Fla.
- 2 Dorian Baker, WR, Sr-3L, Cleveland Heights, Ohio
- 39 Elijah Barnett, OLB, Jr-Sq, Lexington, Ky.
- 80 Brenden Bates, TE, Fr-HS, Cincinnati, Ohio
- 37\* Tyler Beisner, WR, Fr-HS, Goshen, Ky.
- 23\* Bravden Berezowitz, WR. Jr-Sq. Lexington, Kv.
- Bryan Berezowitz, WR, Jr-Sq, Lexington, Ky. 27\*
- 29\* Zac Berezowitz, WR, Fr-HS Lexington, Ky.
- 53 Blake Best, LS, Jr-2L, Duluth, Ga.
- 95\* Quinton Bohanna, NG, So-1L, Cordova, Tenn.
- 33 David Bouvier, WR, Sr-Sq, Lexington, Ky.
- 1 Lynn Bowden Jr., WR, So-1L, Youngstown, Ohio
- 35\* Immanuel Bowie, DB, Fr-HS, Lexington, Ky.
- 32\* Jamari Brown, DB, 6-1, Sunrise, Fla.
- 95\* Miles Butler, K, Sr-1L, Paducah, Ky.
- 90 T.J. Carter, DE, Jr-2L, Mableton, Ga.
- ۸\* Danny Clark, QB, Fr-RS, Columbus, Ohio
- 87 C.J. Conrad, TE, Sr-3L, LaGrange, Ohio
- 29\* Yusuf Corker, S, Fr-RS, McDonough, Ga.
- 62 Tyler Couch, OL, Fr-HS, Paintsville, Ky. 48
- Will Crum, WR, Fr-HS, Louisville, Ky. 35\*
- John Daido, WR, So-Sq, Vienna, Va. 89 Allen Dailey Jr., WR, Fr-HS, Pinson, Ala.
- 56 Kash Daniel, LB, Jr-2L, Paintsville, Ky.
- 20\*
- Kengera Daniel, DE, Sr-3L, Raleigh, N.C. 44 Jamin Davis, LB, Fr-RS, Ludowici, Ga.
- 76 Sebastien Dolcine, OT, Fr-RS, Hollywood, Fla.
- 27\* Cedrick Dort Jr., DB, So-1L, Palm Beach Gardens, Fla.
- 61 Austin Dotson, OT, Fr-RS, Belfry, Ky. (Belfry)
- 98 Tymere Dubose DT, Sr-3L, Youngstown, Ohio
- 93\* Max Duffy, P, So-TR, Perth, Australia
- 31\* Darren Edmond, WR, Fr-HS, Norman, Okla.
- 7 Mike Edwards, S, Sr-3L, Cincinnati, Ohio
- 81 Isaiah Epps, WR, So-1L, Jenks, Okla. 79
- Luke Fortner, OT, So-1L, Sylvania, Ohio
- 86\* Brandon Frazier, DE. 6-2, New Orleans, La.
- 37\* Stanley Garner, CB, Fr-HS, Parkway, Fla.
- 94\* Colin Goodfellow, P, So-Sq, Cleveland, Ohio
- 3\* Jordan Griffin, S, Jr-2L, Riverdale, Ga.
- 69 Collin Hartmann, DE, Fr-HS, Somerset, Ky.
- 55 Davoan Hawkins, DL, Fr-HS, Lauderhill, Fla.
- 19
- Akeem Hayes, WR, Fr-HS, Hollywood, Fla. 36\* Patrick Henschen, TE, So-Sq, Newport, Ky.
- Jackson High, LB, So-Sq, Union, Ky.
- 12\* Gunnar Hoak, QB, So-Sq, Dublin, Ohio
- Kenneth Horsey, OL, Fr-HS, Sanford, Fla.
- 92 Phil Hoskins, DL, Jr-1L, Toledo, Ohio
- 13 Zy'Aire Hughes, WR, So-1L, Paducah, Ky.
- Drake Jackson, C, So-1L, Versailles, Ky.
- 6 Lonnie Johnson Jr., CB, Sr-1L, Gary, Ind.
- 28 Zach Johnson, RB, Jr-1L, Cincinnati, Ohio 34 Jordan Jones, LB, Sr-3L, Youngstown, Ohio
- 58 Alex King, OLB, Fr-RS, Mason, Ohio
- Sihiem King, RB, Sr-3L, Colquitt, Ga.
- Darian Kinnard, OL, Fr-HS, Knoxville, Tenn.

### **NUMERICAL ROSTER**

			NOI	VIER	ICAL	RUSTER
1	Lynn Bowden Jr.	WR	6-1	195	So-1L	Youngstown, Ohio (Warren Harding)
2	Dorian Baker	WR	6-3	205	Sr-3L	Cleveland Heights, Ohio (Cleveland Heights)
3*	Terry Wilson	QB	6-3	205	So-JC	Oklahoma City, Okla. (Garden City CC/Oregon/Del City)
3*	Jordan Griffin	S	6-0	194	Jr-2L	Riverdale, Ga. (Jonesboro)
4	Joshua Paschal	DL	6-3	278	So-1L	Olney, Md. (Our Lady of Good Counsel)
5	Sihiem King	RB	5-9	172	Sr-3L	Colquitt, Ga. (Colquitt County)
6	Lonnie Johnson Jr.	CB	6-3	206	Sr-1L	Gary, Ind. (Garden City CC/Gary West Side)
7	Mike Edwards	S	6-0	201	Sr-3L	Cincinnati, Ohio (Winton Woods)
8*	Derrick Baity Jr.	CB	6-3	188	Sr-3L	Tampa, Fla. (H.B. Plant)
8*	Danny Clark	QB	6-2	232	Fr-RS	Columbus, Ohio (Archbishop Hoban)
9	Davonte Robinson	S	6-2	200	So-1L	Lexington, Ky. (Henry Clay)
10	Asim "A.J." Rose	RB	6-1	208	So-1L	Cleveland, Ohio (Garfield Heights)
11	Tavin Richardson	WR	6-3	207	Jr-2L	Greer, S.C. (Byrnes)
12*	Gunnar Hoak	QB	6-4	206	So-Sq	Dublin, Ohio (Dublin Coffman)
12*	Chance Poore	K	6-2	210	Fr-HS	Anderson, S.C. (Westside)
13	Zy'Aire Hughes	WR	6-1	182	So-1L	Paducah, Ky. (McCracken County)
14	Ahmad Wagner	WR	6-5	238	Jr-TR	Huber Heights, Ohio (Iowa/Wayne)
15*	Kolbe Langhi	QB	6-4	209	Fr-HS	Hopkinsville, Ky. (Christian County)
15*	Jordan Wright	OLB	6-5	236	Fr-RS	Fort Lauderdale, Fla. (Dillard)
17	Walker Wood	QB	6-0	190	Fr-RS	Lexington, Ky. (Lafayette)
18	Clevan Thomas Jr.	WR	5-11	207	So-1L	Miami, Fla. (Charles W. Flanagan)
19	Akeem Hayes	WR	5-8	153	Fr-HS	Hollywood, Fla. (Chaminade-Madonna)
20*	Kengera Daniel	DE	6-5	235	Sr-3L	Raleigh, N.C. (Millbrook)
20*	Kavosiey Smoke	RB	5-9	219	Fr-HS	Wetumpka, Ala. (Wetumpka)
21	Chris Westry	CB	6-4	197	Sr-3L	Orange Park, Fla. (Oakleaf)
22	Chris Oats	LB	6-3	228	Fr-HS	Cincinnati, Ohio (Winton Woods)
23*	Brayden Berezowitz	WR	5-9	180	Jr-Sq	Lexington, Ky. (Henry Clay)
23*	Tyrell Ajian	S	6-0	187	Fr-RS	Mansfield, Ohio (Madison Comprehensive)
24	Christopher Rodriguez Jr.	RB	5-11	218	Fr-HS	McDonough, Ga. (Ola)
25*	Brett Slusher	WR	6-2	193	Jr-Sq	Fort Mitchell, Ky. (Beechwood)
25*	Darius West	S	6-0	210	Sr-3L	Lima, Ohio (Central Catholic)
26*	Benny Snell Jr.	RB	5-11	223	Jr-2L	Westerville, Ohio (Westerville Central)
26*	Michael Nesbitt	DB	6-0	196	Fr-RS	Fort Lauderdale, Fla. (Boyd Anderson)
27*	Cedrick Dort Jr.	DB	5-11	176	So-1L	Palm Beach Gardens, Fla. (Dwyer)
27*	Bryan Berezowitz	WR	5-9	180	Jr-Sq	Lexington, Ky. (Henry Clay)
28	Zach Johnson	RB	5-10	185	Jr-1L	Cincinnati, Ohio (Colerain)
29*	Zac Berezowitz	WR	5-11	180	Fr-HS	Lexington, Ky. (Henry Clay)
29*	Yusuf Corker	S	6-0	185	Fr-RS	McDonough, Ga. (Woodland)
30*	Domonique Williams	СВ	5-10	184	Jr-JC	Knoxville, Tenn. (Highland CC/Fulton)
30*	Donald Smith	RB	5-6	170	So-Sq	Harrodsburg, Ky. (Mercer County)
31*	Darren Edmond	WR	5-11	184	Fr-HS	Norman, Okla. (Paul Laurence Dunbar - KY)
31*	Jamar Watson	OLB	6-3	234	So-1L	Forestville, Md. (Bishop McNamara)
32* 32*	Jamari Brown	DB	6-1	187	Fr-HS	Sunrise, Fla. (Blanche Ely)
	Tyler Markray	RB		214		West Bloomfield, Mich. (Walled Lake Central) Lexington, Ky. (Lexington Catholic)
33	David Bouvier	WR	5-9	168	Sr-Sq	
34 35*	Jordan Jones	LB DB	6-2 5-9	218	Sr-3L	Youngstown, Ohio (Cardinal Mooney)
35* 35*	Immanuel Bowie John Daido	DB WR	5-9 6-5	167 213	Fr-HS So-Sq	Lexington, Ky. (Tatescreek) Vienna, Va. (Oakton)
36*	Patrick Henschen	TE	6-6	213	So-Sq	Newport, Ky. (Newport Central Catholic)
36*	Ashtan Pierre	LB	6-2	200	Fr-HS	Pompano Beach, Fla. (Deerfield Beach)
37*	Tyler Beisner	WR	5-9	142	Fr-HS	Goshen, Ky. (North Oldham)
37*	Stanley Garner	CB	5-9 6-1	171	Fr-HS	Parkway, Fla. (Dillard)
38	William Nalty	LB	6-0	228	So-Sq	Metairie, La. (Metairie Park Country Day)
39	Elijah Barnett	LB	6-3	238	Jr-Sq	Lexington, Ky. (Henry Clay)
40	Jackson High	LB	5-11	238	So-Sq	Union, Ky. (Ryle)
41	Josh Allen	OLB	6-5	260	Sr-3L	Montclair, N.J. (Montclair)
42	Tristan Yeomans	LS	6-2	208	Sr-2L	Waycross, Ga. (Ware County/New Mexico Military)
43	DeAndre Square	LB	6-1	208	Fr-HS	Detroit, Mich. (Cass Tech)
43 44	Jamin Davis	LB	6-4	208	Fr-RS	Ludowici, Ga. (Long County)
45	Jaylen Scott	DB	5-10	200		Clarksville, Tenn. (Kenwood/ASA College Miami)
46	Drew Schlegel		35-10	218	Jr-Sq	Parker, Colo. (Regis Jesuit)
47	Harold Lacy	LB	6-2	225	So-TR	Memphis, Tenn. (Middle Tennessee/Cordova)
47	Will Crum	WR	6-6	195	Fr-HS	Louisville, Ky. (St. Xavier)
49	Shawn Lawson	DE	6-3	220	Fr-HS	Jonesboro, Ga. (Jonesboro)
50	Marquan McCall	DL	6-3	368	Fr-HS	Detroit, Mich. (Oak Park)
55	quail moodii		5 5	550		Deticit, when tour tark)





47	Harold Lacy, LB, So-TR, Memphis, Tenn.
15*	Kolbe Langhi, QB, Fr-HS, Hopkinsville, Ky.
49	Shawn Lawson, DE, Fr-HS, Jonesboro, Ga.
78	Nick Lewis, OT, Fr-HS, Jacksonville, Fla.
59	Kordell Looney, DT, So-1L, Springfield, Ohio
93*	Jerquavion Mahone, DL, Fr-HS, Jordan City, Ga.
32*	Tyler Markray, RB, Fr-HS, West Bloomfield, Mich.
50	Marquan McCall DL, 6-3, Detroit, Mich.
86*	Grant McKinniss, P, Jr-1L, Findlay, Ohio
99	Adrian Middleton, DT, Sr-3L, Bowling Green, Ky.
38	William Nalty, LB, So-Sq, Metairie, La.
73	Matthew Napier, OT, Fr-HS, Nicholasville, Ky.
26*	Michael Nesbitt, DB, Fr-RS, Fort Lauderdale, Fla.
22	Chris Oats, LB, Fr-HS, Cincinnati, Ohio
85	Bryce Oliver, WR, Fr-HS, Fort Lauderdale, Fla.
4	Joshua Paschal, DL, So-1L, Olney, Md.
36*	Ashtan Pierre, LB, Fr-HS, Pompano Beach, Fla.
12*	Chance Poore, K, Fr-HS, Anderson, S.C.
72	E.J. Price, OL, So-TR, Lawrenceville, Ga.
11	Tavin Richardson, WR, Jr-2L Greer, S.C.
83	Justin Rigg, TE, Jr-2L, Springboro, Ohio
9	Davonte Robinson, S, So-1L, Lexington, Ky.
24	Christopher Rodriguez Jr., RB, Fr-HS,McDonough, Ga.
10	Asim "A.J." Rose, RB, So-1L, Cleveland, Ohio
96	Matt Ruffolo, K, So-Sq, Centerville, Ohio
46	Drew Schlegel, TE/FB, Jr-Sq, Parker, Colo.
45	Jaylen Scott, DB, So-TR, Clarksville, Tenn.
25*	Brett Slusher, WR, Jr-Sq, Fort Mitchell, Ky.
30*	Donald Smith, RB, So-Sq, Harrodsburg, Ky.
20*	Kavosiey Smoke, RB, Fr-HS, Wetumpka, Ala.
26*	Benny Snell Jr., RB, Jr-2L, Westerville, Ohio
43	DeAndre Square, LB, Fr-HS, Detroit, Mich.
65	"Bunchy" Stallings, OG, Sr-2L, McComb, Miss.
71	Logan Stenberg, OG, Jr-2L, Madison, Ala.
91	Calvin Taylor Jr., DE, Jr-1L, Augusta, Ga
18	Clevan Thomas Jr., WR, So-1L, Miami, Fla.
63	Sam Turner, OT, Fr-HS, Hazard, Ky.
88	Keaton Upshaw, TE, Fr-HS, Lima, Ohio
14	Ahmad Wagner, WR, Jr-TR, Huber Heights, Ohio
66	Naasir Watkins, OL, Fr-RS, Laurel, Md.
31*	Jamar Watson, OLB, So-1L, Forestville, Md.
25*	Darius West, S, Sr-3L, Lima, Ohio
21	Chris Westry, CB, Sr-3L, Orange Park, Fla.
97	Chris Whittaker, OLB, Fr-RS, Hollywood, Fla.
30*	Domonique Williams, CB, Jr-JC, Knoxville, Tenn.
3*	Terry Wilson, QB, So-JC, Oklahoma City, Okla.
60	Quintin Wilson, C, Fr-HS, Cincinnati, Ohio
77	Mason Wolfe, OT, Jr-1L, Henderson, Ky.
17	Walker Wood, QB, Fr-RS, Lexington, Ky.
15*	Jordan Wright, OLB, Fr-RS, Fort Lauderdale, Fla.
42	Tristan Yeomans, LS, Sr-2L, Waycross, Ga

Landon Young, OT, Jr-2L, Lexington, Ky.

52	Drake Jackson	С	6-2	303	So-1L
53	Blake Best	LS	6-1	220	Jr-2L
55	Davoan Hawkins	DL	6-2	271	Fr-HS
56	Kash Daniel	LB	6-1	242	Jr-2L
58	Alex King	OLB	6-3	236	Fr-RS
59	Kordell Looney	DT	6-3	297	So-1L
60	Quintin Wilson	C	6-1	311	Fr-HS
61	Austin Dotson	OT	6-6	322	Fr-RS
62	Tyler Couch	OL	6-1	243	Fr-HS
63	Sam Turner	OL	6-10	310	Fr-HS
64	George Asafo-Adjei	OT	6-5	315	Sr-3L
65	"Bunchy" Stallings	OG	6-3	305	Sr-2L
66	Naasir Watkins	OL	6-5	318	Fr-RS
67	Landon Young	OT	6-7	305	Jr-2L
68	Kenneth Horsey	OL	6-3	332	Fr-HS
69	Collin Hartmann	DL	6-4	265	Fr-HS
70	Darian Kinnard	OL	6-5	357	Fr-HS
71	Logan Stenberg	OG	6-6	320	Jr-2L
72	E.J. Price	OL	6-6	305	So-TR
73	Matthew Napier	OL	6-6	329	Fr-HS
76	Sebastien Dolcine	OT	6-4	318	Fr-RS
77	Mason Wolfe	OT	6-6	315	Jr-1L
78	Nick Lewis	OT	6-9	350	Fr-HS
79	Luke Fortner	OT	6-6	293	So-1L
80	Brenden Bates	TE	6-4	240	Fr-HS
81	Isaiah Epps	WR	6-2	181	So-1L
82	Josh Ali	WR	6-0	181	So-1L
83	Justin Rigg	TE	6-6	257	Jr-2L
84	B.J. Alexander	WR	6-3	178	Fr-HS
85	Bryce Oliver	WR	6-1	209	Fr-HS
86*	Brandon Frazier	DE	6-2	243	Fr-RS
86*	Grant McKinniss	Р	6-1	200	Jr-1L
87	C.J. Conrad	TE	6-5	252	Sr-3L
88	Keaton Upshaw	TE	6-5	234	Fr-HS
89	Allen Dailey Jr.	WR	6-2	202	Fr-HS
90	T.J. Carter	DE	6-4	265	Jr-2L
91	Calvin Taylor Jr.	DE	6-9	300	Jr-1L
92	Phil Hoskins	DL	6-5	306	Jr-1L
93*	Max Duffy	Р	6-1	194	So-TR
93*	Jerquavion Mahone	DL	6-3	308	Fr-HS
94*	Colin Goodfellow	Р	6-2	218	So-Sq
94*	Abule Abadi-Fitzgerald	DT	6-6	281	Fr-RS
95*	Quinton Bohanna	NG	6-4	340	So-1L
95*	Miles Butler	K	5-9	165	Sr-1L
96	Matt Ruffolo	K	5-11	215	So-Sq
97	Chris Whittaker	OLB	6-3	227	Fr-RS
98	Tymere Dubose	DT	6-5	315	Sr-3L
99	Adrian Middleton	DT	6-3	298	Sr-3L

Versailles, Ky. (Woodford County)
Duluth, Ga. (Peachtree Ridge)
Lauderhill, Fla. (Chaminade-Madonna)
Paintsville, Ky. (Paintsville)
Mason, Ohio (William Mason)
Springfield, Ohio (Springfield)
Cincinnati, Ohio (Turpin)
Belfry, Ky. (Belfry)
Paintsville, Ky. (Paintsville)
Hazard, Ky. (Perry County Central)
West Chester, Ohio (Lakota West)
McComb, Miss. (Spain Park)
Laurel, Md. (Our Lady of Good Counsel)
Lexington, Ky. (Lafayette)
Sanford, Fla. (Sanford Seminole)
Somerset, Ky. (Somerset)
Knoxville, Tenn. (St. Ignatius - Ohio)
Madison, Ala. (James Clemens)
Lawrenceville, Ga. (USC/Archer)
Niele de seille 16 (Fact Leaseniee)
Nicholasville, Ky. (East Jessamine)
Hollywood, Fla. (Miramar)
Henderson, Ky. (Henderson County)
Jacksonville, Fla. (The Bolles School)
Sylvania, Ohio (Sylvania Northview)
Cincinnati, Ohio (Archbishop Moeller)
Jenks, Okla. (Jenks)
Hollywood, Fla. (Chaminade-Madonna)
Springboro, Ohio (Springboro)
Miami Gardens, Fla. (Chaminade-Madonna)
Fort Lauderdale, Fla. (Dillard)
New Orleans, La. (Jackson State/John Ehret)
Findlay, Ohio (Findlay)
LaGrange, Ohio (Keystone)
Lima, Ohio (Lima Senior)
Pinson, Ala. (Pinson Valley)
Mableton, Ga. (Whitefield Academy)
Augusta, Ga. (Augusta Christian)
Toledo, Ohio (Highland CC/Whitmer)
Perth, Australia (Curtin Univ./Kent Street)
Jordan City, Ga. (Manchester)
Cleveland, Ohio (St. Ignatius)
Lakeland, Fla. (Victory Christian Academy)
Cordova, Tenn. (Cordova)
Paducah, Ky. (Tilghman)
Centerville, Ohio (Archbishop Alter)
Hollywood, Fla. (Chaminade-Madonna)
Youngstown, Ohio (Youngstown Christian)
Bowling Green, Ky. (South Warren)

## **PRONOUNCIATION GUIDE**

Abule (ah-BOO-lay) Abadi (ah-BODY) Fitzgerald George Asafo (ah-SAH-fo)-Adjei (ad-JAY)

Tyrell Ajian (a-jun)

Derrick Baity (same as "batey")

David Bouvier (Boo-VEE-ay)

Lynn Bowden (BO-den – long "o sound)

Bryan, Brayden and Zac Berezowitz: Berezowitz

(BREZ-o-wits)

Yusuf (YOU-suf) Corker John Daido (DAY-doe) Kengera (ken-JAIR-uh) Daniel

Jamin (JAY-min) Davis

Tymere Dobose (du-BOSE)

Sebastien Dolcine (dole-SEEN)

Davoan (day-VEE-on) Hawkins

Patrick Henschen (HEN-chen)

Zy'Aire (ZY-air) Hughes

Sihiem (sah-HEEM) King

Jerquavion (jer-QUAY-vee-on) Mahone

Tavin (TAY-vin) Richardson

Drew Schlegel (SHLAY-gul)

Kavosiey (kah-VAH-see-ay) Smoke

Clevan (clee-VAN – like the van you drive) Thomas

Naasir (nah-SEER) Watkins Tristan Yeomans (YO-mans)



**UK Media Relations** Susan Lax

## **WEEKLY MEDIA SCHEDULE - WEEK 12 - MIDDLE TENNESSEE GAME**

859.608.5019 slax0@uky.edu

Monday - 12	Tuesday - 13	Wednesday - 14	Thursday - 15	Friday - 16	Saturday - 17	Sunday - 18
Stoops news conference - Noon ET Mark Stoops Call-In Show: 6-7 p.m. ET UK Sports Network	Interview request deadline 5:15 p.m., offensive players/ coaches	Interview request deadline 5:15 p.m., defensive players/ coaches	Coach Stoops media availability after practice, 5 p.m.	No availability	Middle Tennessee at UK Noon Kroger Field SEC Network - Alternate	No availability

QUICK FACTS

Location: Lexington, Ky. Founded: 1865 Enrollment: 30,000 Nickname: Wildcats

Colors: Blue (PMS 286) and White Conference: Southeastern (Eastern Division)

Stadium: Kroger Field (61,000) President: Dr. Eli Capilouto Athletics Director: Mitch Barnhart Faculty Representative: Joseph L. Fink III

COACHING STAFF

Assistant Coaches: Steve Clinkscale, defensive backs

Eddie Gran, assistant head coach offense/ running backs

Darin Hinshaw, co-offensive coordinator,

Dean Hood, special teams coordinator, defensive backs

Matt House, defensive coordinator/inside linebackers

Derrick LeBlanc, defensive line

Vince Marrow, tight ends, recruiting coord. John Schlarman, offensive line Michael Smith, wide receivers

Brad White, outside linebackers **Graduate Assistant Coaches:** 

Michael Colosimo, offense Evan McKissack, offense Courtney Love, defense Maxwell Smith, defense

**Quality Control:** 

Josh Estes-Waugh, quality control Tommy Mangino, quality control Louie Matsakis, quality control Josh Pruitt, quality control Dillon Sanders, quality control

FOOTBALL ATHLETICS COMMUNICATIONS AND PUBLIC RELATIONS STAFF DIRECTORY Assistant AD/Athletics Communications and PR/

Stoops Contact Tony Neely - 859-576-9943 (cell) tneely@uky.edu

Associate Athletics Communications and PR **Director/Football Contact** 

Susan Lax - 859-608-5019 (cell) slax0@uky.edu

Assistant Athletics Communications and PR **Director/Secondary Football Contact** Matt May - 859-806-7463 (cell) matt.may@uky.edu

Associate Athletics Communications and PR Director/Credentials and Press Box Coordinator Evan Crane - 859-257-8431 wesley.crane@uky.edu

Office Coordinator

Stephanie Guy - 859-257-3838 stephanie.guy@uky.edu

## **MEDIA INFORMATION**

#### **CREDENTIAL REQUESTS**

Media credentials for the 2018 University of Kentucky football home schedule should be

requested online at www.sportssystems.com/kentucky.

Credentials should be requested by the sports editor/director of the media entity. All of the credential requests from a media outlet should go on one credential form. If you have any questions, please contact Evan Crane at 859-257-3838.

Credentials for away games should be requested through the home team media relations director.

#### **UK WEBSITE -- UKATHLETICS.COM**

Visit the official University of Kentucky Athletics web site at UKathletics.com. The official Southeastern Conference web site is secsports.com.

#### **UK MEDIA CONFERENCE**

Every Monday - excluding bye weeks - head coach Mark Stoops will host a news conference/ luncheon in the Kroger Field Media Room inside Gate 1. Lunch will be served at 11:15 a.m. in the recruiting room by Gate 14 with Coach Stoops talking at Noon in the media room.

#### **UK NEWS CONFERENCE VIDEO**

The Mark Stoops news conferences held on Mondays during the season will be available to the media for video download through XOS Video. E-mail Susan Lax for access information.

#### SEC HEAD COACHES' TELECONFERENCE

The SEC head coaches' teleconference is on Wednesdays from 11 a.m. to 1 p.m. ET. Coach Mark Stoops' time slot is 12:40 p.m. The call-in number is 877-381-5694. A passcode will be issued each week by the SEC office.

### INTERVIEWS AT PRACTICE

Interviews will be conducted at the Joe Craft Football Training Center or by telephone at the conclusion of each practice on Tuesdays and Wednesdays.

#### COLLEGEPRESSBOX.COM

Collegepressbox.com is the official media website for Division I football. Access and download weekly game notes, quotes, statistics, media guides, headshots, logos and more for each conference and its member schools. Login information will be distributed to accredited media or you can apply for a password at collegepressbox.com/password.

#### **FOLLOW KENTUCKY FOOTBALL ON SOCIAL MEDIA**



@UKFootball @UKCoachStoops @CoachMHouse @CoachDeanHood @CoachMichaelSmi @CoachWhiteFB

@DLTough @CoachHinshaw @vincemarrow @CoachSchlarman @CoachGran @coachclink



Kentucky Football

Kentucky Wildcats



@UKFootball



UKStoopsTroops







SEC STANDINGS						
EASTERN DIVISION						
Team	SEC	Pct.	All	Pct.		
Georgia	7-1	.875	9-1	.900		
KENTUCKY	5-3	.625	7-3	.700		
Florida	5-3	.625	7-3	.700		
South Carolina	4-4	.500	5-4	.556		
Missouri	2-4	.333	6-4	.600		
Tennessee	2-4	.333	5-5	.500		
Vanderbilt	1-5	.167	4-6	.400		
WESTERN DIVI	SION					
Team	SEC	Pct.	All	Pct.		
Alabama	7-0	1.000	10-0	1.000		
LSU	5-2	.714	8-2	.800		
Texas A&M	4-3	.571	6-4	.600		
Auburn	3-4	.429	6-4	.600		
Miss. State	2-4	.333	6-4	.600		
Ole Miss	1-5	.167	5-5	.500		
Arkansas	0-6	.000	2-8	.200		

## **WEEK 12 IN SEC**

#### **NOVEMBER 17**

#### MIDDLE TENNESSEE AT KENTUCKY NOON; SEC NETWORK-ALTERNATE

The Citadel at Alabama Noon; SEC Network

Idaho at Florida Noon; ESPNU

Arkansas at Mississippi State Noon; ESPN

Missouri at Tennessee 3:30 p.m.; CBS Sports

Massachusetts at Georgia 4 p.m.; SEC Network

Liberty at Auburn 4 p.m.; SEC Network-Alternate

**UAB at Texas A&M** 7 p.m.; ESPN2

Rice at LSU 7:30 p.m.; ESPNU

Ole Miss at Vanderbilt 7:30 p.m.; SEC Network

Chattanooga at South Carolina 7:30 p.m.; SEC Network-Alternate

All times ET

- Allen needs half a sack to tie the school's career sacks record (26) and one sack to tie the singleseason sacks record (12).
- Junior RB Benny Snell Jr. ranks eighth among active FBS players in career rushing yards with 3,513. He currently ranks second all-time at UK. To become UK's all-time leading rusher, Snell needs 323 yards to break Sonny Collins' mark of 3,835 (1972-75).
- Snell now has 1,089 yards this season, becoming the first player in school history with three 1,000-yard seasons.
- He is also the third player in SEC history to have 1,000 rushing yards and 10 rushing TDs in each of his first three seasons, joining Georgia's Herschel Walker (1980-82) and Darren McFadden (2005-
- Snell Jr. is second in the SEC and ranks 15th nationally in rushing yards per game (108.9). He is 11th in the nation in total rushing yards (1,089).
- Snell is a semifinalist for the Doak Walker Award given to the nation's top running back.
- Senior tight end C.J. Conrad is a finalist for the 2018 Pop Warner College Football Award.
- Sophomore wide receiver Lynn Bowden has caught at least three passes in every game this season and caught 25 passes over the last three games. He leads all receivers with 55 catches, 566 yards and three scores.
- Mark Stoops has 33 wins at Kentucky for sixth place in school history. He is currently on the watch list for the 2018 Paul "Bear" Bryant Coach of the Year Award.
- The Wildcats have either matched or exceeded the previous season's win total in all six seasons of the Mark Stoops era. UK is the only school in the nation that has tied or improved its win total every year since 2013.
- Defensive coordinator/inside linebackers coach Matt House is a nominee for the Broyles Award for the national assistant coach of the year.
- Offensive line coach John Schlarman is a candidate for the Orange Bowl-FWAA Courage Award. Schlarman was diagnosed with cancer this summer and has not missed a practice or game while going through chemotherapy.
- Four Wildcats are midseason All-Americans by various media outlets: LB Josh Allen, RB Benny Snell Jr., OG Bunchy Stallings and S Darius West.
- Since 2016, UK has a 10-5 record in close games -- i.e., games decided by one possession (eight points or less). That's been a key factor in spurring the Wildcats to three-straight seasons of bowl
- The Cats have appeared in back-to-back bowl games for the first time since 2009 and 2010.

#### **SENIOR DAY SALUTE**

• Sixteen players will be playing their final home game at Kroger Field on Saturday:

b . l	, 0	· · · · · · · · · · · · · ·
Josh Allen	OLB, 6-5, 260	Montclair, N.J.
George Asafo-Adjei	OT, 6-5, 315	West Chester, Ohio
Derrick Baity Jr.	CB, 6-3, 188	Tampa, Fla.
Dorian Baker	WR, 6-3, 205	Cleveland Heights, Ohio
David Bouvier	WR, 5-9, 168	Lexington, Ky.
Miles Butler	K, 5-9, 165	Paducah, Ky.
C.J. Conrad	TE, 6-5, 252	LaGrange, Ohio
Tymere Dubose	DT, 6-5, 315	Youngstown, Ohio
Mike Edwards	S, 6-0, 201	Cincinnati, Ohio
Lonnie Johnson Jr.	CB, 6-3, 206	Gary, Ind.
Jordan Jones	LB, 6-2, 218	Youngstown, Ohio
Adrian Middleton	DT, 6-3, 298	Bowling Green, Ky.
"Bunchy" Stallings	OG, 6-3, 305	McComb, Miss.
Darius West	S, 6-0, 210	Lima, Ohio
Chris Westry	CB, 6-4, 197	Orange Park, Fla.
Tristan Yeomans	LS, 6-2, 208	Waycross, Ga.
	George Asafo-Adjei Derrick Baity Jr. Dorian Baker David Bouvier Miles Butler C.J. Conrad Tymere Dubose Mike Edwards Lonnie Johnson Jr. Jordan Jones Adrian Middleton "Bunchy" Stallings Darius West Chris Westry	George Asafo-Adjei OT, 6-5, 315  Derrick Baity Jr. CB, 6-3, 188  Dorian Baker WR, 6-3, 205  David Bouvier WR, 5-9, 168  Miles Butler K, 5-9, 165  C.J. Conrad TE, 6-5, 252  Tymere Dubose DT, 6-5, 315  Mike Edwards S, 6-0, 201  Lonnie Johnson Jr. CB, 6-3, 206  Jordan Jones LB, 6-2, 218  Adrian Middleton DT, 6-3, 298  "Bunchy" Stallings OG, 6-3, 305  Darius West S, 6-0, 210  Chris Westry CB, 6-4, 197

#### **SCOUTING MIDDLE TENNESSEE**

- Middle Tennessee is 7-3 on the season overall and have won four in a row.
- The Blue Raiders lead the Conference USA Eastern Division with a 6-1 record.
- MTSU is coming off a 48-32 win at UTEP.
- Blue Raiders coach Rick Stockstill is in his 13th season and is third on the school's all-time wins list. The teams has been bowl eligible 10 times in those 13 seasons, including 2018.
- MTSU Quarterback Brent Stockstill is the coach's son and also is one of the winningest QBs in the program's history. He holds school career records with 11,249 passing yards and 98 passing TDs.
- Stockstill made the watch lists for the Davey O'Brien, Maxwell, Johnny Unitas Golden Arm and Wuerffel Trophy.



KEN	TUCKY	IN THE PO	LLS
DATE	<u>AP</u>	<u>COACHES</u>	<u>BCS</u>
Preseason	RV	RV	
Week 2	-	RV	
Week 3	RV	RV	
Week 4	RV	RV	
Week 5	17	17	
Week 6	13	15	
Week 7	18	20	
Week 8	14	17	
Week 9	12	14	
Week 10	11	12	9
Week 11	12	12	11
Week 12	20	21	
Week 13			
Week 14			
Week 15			

#### **2018 OPPONENTS IN THE POLLS**

WEEK 12 (NOV. 12)		
OPPONENT	AP	COACHES
Central Michigan	-	-
Florida	15	15
Murray State	-	-
Mississippi State	25	23
South Carolina	-	-
Texas A&M	RV	RV
Vanderbilt	-	-
Missouri	-	RV
Georgia	5	5
Tennessee	-	RV
Middle Tennessee	-	-
Louisville	-	-

COMPARISON STATS				
KENTUCKY		MTSU		
7-3	Record	7-3		
5-3	Conference Record	6-1		
22.9	Scoring/game	30.4		
346.9	Total Offense/game	380.8		
187.3	Rushing/game	140.4		
	Passing/game			
	Kickoff Returns (avg.)			
	Punt Returns (avg.)			
	Punting (avg)			
	Time of Possession			
	Third-Down Conv. (pct)			
	Fourth-Down Conv. (pct)			
	Points Allowed/game			
	Total Defense/game			
	Passing Defense/game			

- Two receivers Ty Lee and Patrick Smith each have at least 40 receptions, 400 yards and five touchdowns.
- Three running backs -- Chaton Mobley, Terelle West and Tavares Thomas -- have rushed for at least 200 yards this season
- The defense can cause havoc up front with 66 tackles for loss, including 26 quarterback sacks.

#### **SERIES VS. MIDDLE TENNESSEE**

- Kentucky leads the all-time series 2-0 with both wins coming in Lexington.
- The Cats won 44-22 in 2002 and 20-14 in 2008.
- In the 2008 win, the Cats trailed 16-10 entering the fourth quarter but used a Mike Hartline to Derrick Locke six-yard touchdown pass and a 25-yard Lones Seiber field goal to take the lead.
- UK defensive back Robbie McAtee tackled MTSU's Eldred King at the one-yard line as time expired to secure the wild victory. The play gained 61 yards but came up one yard short.
- Wildcats receiver Dicky Lyons Jr. caught 12 passes for 79 yards that day.
- Kentucky missed three field goals and had one blocked in that game.
- MTSU coach Rick Stockstill was in his third season in his now 13-year tenure in that game.
- In 2002, UK piled up over 500 yards of total offense as Jared Lorenzen passed for 305 yards and three touchdowns.
- Running back Artose Pinner plowed his way for 163 yards and three scores on just 24 carries as part of 182 yards from scrimmage.
- Receiver Aaron Boone caught six passes for 111 yards and a touchdown.
- MTSU rushed for over 200 yards in that game.

#### **KENTUCKY-MIDDLE TENNESSEE CONNECTIONS**

- · Kentucky has five players on its roster from the state of Tennessee: DL Quinton Bohanna (Cordova), OT Darian Kinnard (Knoxville), LB Harold Lacy (Memphis), DB Jaylen Scott (Clarksville), DB Domonique Williams (Knoxville).
- MTSU has four players from the Commonwealth on its roster: RB Landon Board (Owensboro), WR Peyton Burke (Lexington), CB Joseph Freeland (Hopkinsville) and OL Cole Kirby (Franklin).
- UK co-offensive coordinator/quarterbacks coach Darin Hinshaw spent three seasons at Middle Tennessee from 2003-05 as the running backs coach.
- Hinshaw also served as the wide receivers coach at Memphis (2007-09) under head coach Tommy West, who currently is MTSU's defensive line coach.
- Middle Tennessee offensive coordinator/quarterbacks coach Tony Franklin is a familiar name with UK Football. He was the running backs coach from 1997-99 and the offensive coordinator in 2000. He also coached the Lexington Horsemen, an arena football team, in 2003.
- Franklin and UK assistant head coach for offense Eddie Gran spent a year together in 2008 on Auburn's staff.

### A KENTUCKY WIN WOULD...

- Improve Kentucky to 8-3, the best 11-game start to a season since 1984 (8-3).
- Be just the fourth time the Cats have won eight regular season games in the past 57 years, also 1976 (eight regular-season wins), 1977 (10) and 1984 (eight).







#### **KENTUCKY BY THE NUMBERS**

KENT	UCK	Y	BA	П	IE	N	UN	<b>1</b> B	ER5
						2	018		Stoops
Record									
SEC West									
East							4-2		15-21
Non-Confere									
Home Road									
Neutral site.									
Night									
Day TV Games									17-21
CBS									
ESPN									
ESPNU ESPN2									
ESPNews									
SEC Netwo									
Fox Sports CBS Sports									
0_0 0,000									
UK scores or									
Opp scores of UK scores fir									
Opponent so	ores fir	st .					3-2		14-24
UK leads afte									
Opponent le Teams are ti									
UK leads at I	nalftime	e					3-0		21-4
Opponent le									
Teams are ti UK leads afte									
Opponent le	ads aft	er 3	rdQ				1-2		4-34
Teams are ti									
Game goes t	o overt	ıme					0-1		1-2
Scoring less									
Scoring 20+									
Scoring 30+ Allowing less									
Allowing 20+	points	i					1-2		9-29
Allowing 304	- points						0-1		5-26
UK has more	total y	ard:	S				7-1		25-4
Opp. has mo									
UK has more Opp. has mo									
UK has more									
Opp. has mo									
Rushing for a									
Rushing for 2	200+ ya	ırds					4-0		22-7
Passing for 2									
Passing for 3									
UK has 100-									
Opp. has 100	O-yard r	rush	er				0-2		9-27
No turnover	S						1-1		7-8
One or two									
3 or more tu No takeaway									
3 or more ta	keawa	/S					1-0		9-4
UK has more	e penalt	ies					1-2		11-14
Opp. has mo Teams have	re pena	altie	S				5-1		18-22
reallis liave	equal p	Jena	iities .				1-0		4-3
UK has more									
Opp. has mo	re TOP						1-3		10-27
UK defense :	scores .						1-1		6-5
Opponent de	efense :	scor	es				1-0		5-7
UK returns K Opp. returns									
Playing on n	atural g	rass	S				1-2		10-24
Playing on a									
In white unit	orms .						1-1		2-6
In white unis	s/blue r	ant	S				1-1		5-14
In blue unis/ In black unif									
In blue unifo									
In grey unifo	rms						1-0		3-3
In grey unifo	rms/bl	ue p	ants.				0-1		3-4

#### **MILESTONES TO WATCH**

- Junior RB <u>Benny Snell Jr.</u> has 3,513 career rushing yards and is second all-time on Kentucky's career rushing list. He needs 322 yards to tie Sonny Collins (3,835 from 1972-75) for first.
- Snell has 16 career 100-yard rushing games, which is second on UK's career chart. He needs two more to tie Sonny Collins (1972-75).
- Snell ranks third on UK's career scoring list with 254 points. He needs 52 points to move past Lones Seiber (305) for second place.
- Senior WR <u>Dorian Baker</u> has 99 career receptions and needs just one more to become the 16th player to reach 100 for his UK career. He needs 27 to crack UK's career top 10 list.
- Baker has 1,127 career receiving yards, ranking 25th in school history. He needs 73 yards to tie Steve Johnson (1,200 from 2006-07) for 24th.
- Senior TE <u>C.J. Conrad</u> counts 11 touchdowns among his 73 career receptions, giving him a scoring grab once in every 6.6 catches.
- Senior S <u>Mike Edwards</u> has nine career interceptions. With one more he'd move into a tie for fourth with Larry Carter (1977-79), Buzz Burnam (1970-72) and Marcus McClinton (2004-08).
- Edwards has 299 career tackles and needs one to join the UK 300-tackle club. He would be the 19th member of that exclusive club.
- Senior LB <u>Josh Allen</u> has 25.5 career sacks, moving him into second place on UK's all-time list.
   He needs one-half sack to tie Oliver Barnett for most in UK history.
- Allen has 11 sacks this season, one shy of the UK single-season record of 12 set by Dennis Johnson in 2001.
- Senior CB <u>Derrick Baity Jr.</u> has 24 career pass breakups and needs two more to match Leonard Burress (2000-03), Eric Kelly (1997-2000) and Van Hiles (1993-96) for third on UK's career list.
- Improve Kentucky to 17-8 over its last 25 regular-season games, best 25-game regular-season stretch since Nov. 6, 1976 through the end of the 1978 season (17-7-1)
- Give the current senior class (2015-18) the most wins (27) in their career since the class from (2007-10) won 28. The class from 2006-2009 won 30 total games.

#### **CATS RANKED IN NATIONAL POLLS, CFB PLAYOFF POLL**

- Kentucky entered the national polls on Sept. 23 after defeating Mississippi State. It is the first time the Cats have been ranked since the 2007 season.
- The Cats now are No. 20 in the Associated Press poll and No. 21 in the coaches' poll.
- UK has been ranked eight consecutive weeks for the first time since the 1977 team appeared in the polls for 10 consecutive weeks from Oct. 3 through the final AP Poll of the season on Jan. 3, 1978.
- The Cats were ranked ninth in the first College Football Playoff poll released on Oct. 30.

### ALLEN NAMED SEMIFINALIST FOR CHUCK BEDNARIK AND DICK BUTKUS AWARD

- Senior linebacker Josh Allen has been named a semifinalist for both the Chuck Bednarik Award and the Butkus Award. He is a quarterfinalist for the Lott IMPACT Trophy and also is a candidate for the Bronko Nagurski Trophy.
- Allen has been a terror on defense the entire season as he leads the Southeastern Conference
  and ranks third nationally in sacks (11.0) and leads the SEC and ranks 11th nationally in tackles
  for loss (14.5). He also ranks second nationally in forced fumbles (five).
- With 11 sacks on the season, Allen is one shy of the single-season record set by Dennis Johnson, who had 12 in 2001.
- Nine of Allen's 11 sacks this season have come in the second half, including six in the fourth guarter and three in the third.
- His 35.0 TFLs rank fifth on UK's career list.
- Allen earned first-team midseason All-America honors from the Associated Press, ESPN.com, Pro Football Focus, CBS Sports and The Athletic. He has been named the SEC Defensive Player of the Week four times and the Lott IMPACT Trophy Player of the Week twice this season.

#### STOOPS ON WATCH LIST FOR 2018 PAUL "BEAR" BRYANT COACH OF THE YEAR

- Mark Stoops has led Kentucky to a 7-3 record this season and the team's first national rankings (currently No. 20 AP, No. 21 Coaches) since the 2007 season.
- Kentucky finished tied for second in the SEC Eastern Division. Along with the second-place finish in 2016 under Stoops, it is UK's two highest finishes since the league split into divisions in 1992.
- The winner will be announced live on Jan. 9, 2019 during the awards dinner and ceremony at the Post Oak Hotel in Houston.



TRACKING KENTUCKY'S OPPONENTS				
Opponent	UK vs. Opp	Opp. Record	Last Week	Next Game
Central Michigan	Sept. 1	1-10	L, 13-24, at Bowling Green	vs. Toledo - Nov. 23
at Florida	Sept. 8	7-3	W, 35-31, vs. South Carolina	vs. Idaho - Nov. 17
Murray State	Sept. 15	5-5	W, 40-38, at SEMO	vs. Austin Peay - Nov. 17
Mississippi State	Sept. 22	6-4	L, 0-24, at Alabama	vs. Arkansas - Nov. 17
South Carolina	Sept. 29	5-4	L, 31-35, at Florida	vs. Chattanooga - Nov. 17
at Texas A&M	Oct. 6	6-4	W, 38-24, vs. Ole Miss	vs. UAB - Nov. 17
Vanderbilt	Oct. 20	4-6	L, 28-33, at Missouri	vs. Ole Miss - Nov. 17
at Missouri	Oct. 27	6-4	W, 33-28, vs. Vanderbilt	at Tennessee - Nov. 17
Georgia	Nov. 3	9-1	W, 27-10, vs. Auburn	vs. UMass - Nov. 17
at Tennessee	Nov. 10	5-5	W, 24-7, vs. Kentucky	vs. Missouri - Nov. 17
Middle Tennessee	Nov. 17	7-3	W, 48-32, vs. UTEP	at Kentucky - Nov. 17
at Louisville	Nov. 24	2-8	L, 23-54, at Syracuse	vs. NC State - Nov. 17

#### IN OUR LAST GAME...

- In the final SEC game of the season, Kentucky fell at Tennessee, 24-7. The loss extended a dry spell in Knoxville that dates to the Cats' last win in Neyland Stadium in 1984.
- Down 24-0 in the third quarter, the Cats pulled within 24-7 and had multiple opportunities to get closer but could not capitalize on drives into Tennessee territory.
- Running back Benny Snell Jr. ground out 81 yards rushing on 20 carries and added six receptions for 25 yards.
- Linebacker Josh Allen recorded a sack and tackle for loss and nearly got home for several additional
  plays behind the line as he continued to be a force on defense.
- The Cats defense had been the SEC's top defense against downfield pass attempts coming into
  the game but the Volunteers were able to hit four big plays in the passing game, including three
  passes of 34 yards or longer.

#### CATS CAN COME FROM BEHIND, WIN AT THE WIRE

- Based in the Horse Capital of the World, everyone here knows a great horse is one that can come from behind or win at the wire. The Kentucky football team has had those characteristics under Coach Mark Stoops.
- Since the beginning of the 2016 season, UK has shown it can win at the wire with a 10-5 record (66.7 percent) in games decided by one possession -- i.e., eight points -- or less. UK was 4-1 in such games in 2016, 4-3 last year and 2-1 this season.
- The Wildcats also have been able to come from behind. Since Mark Stoops took over as head coach in 2013, UK has come from behind and won nine times when trailing by 10 or more points at some point of the game, including wins this season over Central Michigan (behind by 10) and Missouri (behind by 11). That's the most 10-point comebacks for any coach in school history, surpassing eight such games by Rich Brooks from 2003-09.

#### FOUR WILDCATS EARN MIDSEASON ALL-AMERICA HONORS

- Senior linebacker Josh Allen, junior running back Benny Snell Jr., senior offensive guard Bunchy Stallings and senior safety Darius West earned midseason All-America honors from various media outlets.
- Allen earned first-team honors from the Associated Press, ESPN.com, Pro Football Focus and The Athletic.
- Snell earned second-team honors from the AP and The Athletic.
- Stallings earned second-team honors by ESPN and The Athletic.
- West was a second-team midseason All-America choice by The Athletic.

## **OFFENSE NOTES**

- "Balance" has been the hallmark of the Kentucky offense the last two seasons under Eddie Gran, UK assistant head coach for offense.
- The Wildcats have rushed for more than 2,000 yards and passed for more than 2,000 yards in each of the previous two campaigns, the first time in school history that UK has done so in back-to-back seasons.

### **BIG PLAYS SPUR KENTUCKY OFFENSE**

- Before the season, UK assistant head coach for offense Eddie Gran noted the need for more big plays, and to this point, the Wildcats have done just that.
- In the first 10 games of the 2017 season, UK had 11 offensive touchdown plays of at least 20 yards in length. This year, the Cats have struck for 14 TDs of at least 20 yards.

100-YARD RUSHERS			
Player	2018	Career	'18 Opponent
Benny Snell Jr.	4	16	C. Michigan Florida Mississippi St. Vanderbilt
A.J. Rose Terry Wilson	1 1	1 1	C. Michigan Florida

100-YARD RECEIVERS				
Player	2018	Career	'18 Opponent	
Lynn Bowden Jr.	1	1	Missouri	
C.J. Conrad		1		

INTERCEPTIONS			
Player Darius West Mike Edwards Derrick Baity Jr. Tyrell Ajian Jamin Davis Chris Westry Josh Allen Jordan Griffin	3 1 1 1 1	Career  4 9 6 1 1 3 2 1	

TRACKING	SACK	LEADERS
Player	2018	Career
Josh Allen	11.0	25.5
Boogie Watson	4.0	6.0
Phil Hoskins	2.0	2.0
Jordan Jones	2.0	8.0
Calvin Taylor Jr.	2.0	3.0
Marquan McCall	1.0	1.0
Adrian Middleton	1.0	2.0
Chris Oats	1.5	1.5
Derrick Baity Jr.	0.5	0.5
Quinton Bohana	0.5	0.5
Davonte Robinson	0.5	0.5
Tymere Dubose	0.5	0.5
T.J. Carter		3.0
Mike Edwards		1.5
Chris Westry		1.5
Lonnie Johnson Jr.		1.0

DOUBLE-FIGURE TACKLERS			
Player	2018	Career	
Kash Daniel	3	3	
Josh Allen	2	2	
Mike Edwards	1	10	
Jordan Jones	1	6	
Darius West	1	3	





#### **2018 STAT LEADERS**

	PASSING
UK	COMP-ATT-INT-YDS-TD
Terry Wilson	144-216-7-1386-7

### RUSHING

ATT-YDS-TD
219-1089-10
110-412-3
50-273-4

#### RECEIVING

UK	REC-YDS-ID
Lynn Bowden Jr.	55-566-3
C.J. Conrad	23-187-2

#### **TACKLES**

TACKLES
66-3 INT, FR, TD
65-15.5 TFL-11.0 Sacks-5 FF- 2 FR
63-7 TFL, 6 PBU, INT, FR
60-4 TFL, 4 PBU

#### **STAT SUPERLATIVES**

Most Games Played (min. 30): Josh Allen (48), Derrick Baity Jr. (48), Mike Edwards (48), Chris Westry (48), George Asafo-Adjei (46), C.J. Conrad (46), Dorian Baker (41), Sihiem King (40), Jordan Jones (40), Adrian Middleton (40), Blake Best (39), Kash Daniel (36), Tavin Richardson (36), Benny Snell Jr. (36), Logan Stenberg (35), Tristan Yeomans (35), T.J. Carter (34), Darius West (33), Tymere Dubose (31), Jordan Griffin (30)

Most Games Started (min. 20): Mike Edwards (41), C.J. Conrad (39), Derrick Baity Jr. (39), Chris Westry (34), Adrian Middleton (35), Dorian Baker (32), Josh Allen (31), Jordan Jones (31), Benny Snell Jr. (24), Tavin Richardson (23), Logan Stenberg (23), Bunchy Stallings (22), Darius West (22)

Consecutive Games Started (min. 12): Mike Edwards (41), Adrian Middleton (35), Josh Allen (24), Logan Stenberg (23), Benny Snell Jr. (23), Bunchy Stallings (21), Drake Jackson (17), Jordan Jones (17), Georgia Asafo-Adjei (16), Tavin Richardson (16), Lonnie Johnson Jr. (15)

Consecutive Games with a Tackle (min. 12): Mike Edwards (44), Jordan Jones (33), Darius West (24), Derrick Baity Jr. (23), Josh Allen (13)

Consecutive Games with a Reception (min. 5): Lynn Bowden Jr. (11)

## WHERE ARE THE COACHES?

#### <u>SIDELINE</u> **Mark Stoops**, Head Coach

Eddie Gran, HC Offense/RBs
Matt House, Defensive Coordinator, ILBs
Vince Marrow, Tight Ends
John Schlarman, Offensive Line
Michael Smith, Wide Receivers
Steve Clinkscale, Defensive Backs
Derrick LeBlanc, Defensive Line

#### PRESS BOX

Darin Hinshaw, Co-OC/Quarterbacks Dean Hood, DBs, Special Teams Brad White, OLBs

## **2018 TEAM CAPTAINS**

Six players were voted team captains by their peers on Friday, Aug. 31. They are Josh Allen, George Asafo-Adjei, C.J. Conrad, Kash Daniel, Mike Edwards and Benny Snell Jr. The four game captains for each game will be decided on a week-by-week basis. They are listed below.

Florida	Josh Allen, George Asafo-Adjei, C.J. Conrad, Mike Edwards Josh Allen, Kash Daniel, Mike Edwards, Benny Snell Jr.
	George Asafo-Adjei, C.J. Conrad, Kash Daniel, Benny Snell Jr.
Miss. State	Josh Allen, George Asafo-Adjei, C.J. Conrad, Mike Edwards
South Carolina	Josh Allen, Kash Daniel, Mike Edwards, Benny Snell Jr.
Texas A&M	George Asafo-Adjei, C.J. Conrad, Benny Snell Jr.
Vanderbilt	George Asafo-Adjei, C.J. Conrad, Kash Daniel, Benny Snell Jr.
Missouri	George Asafo-Adjei, C.J. Conrad, MIke Edwards, Josh Allen
Georgia	Josh Allen, Kash Daniel, Mike Edwards, Benny Snell Jr.
Tennessee	C.J. Conrad, George Asafo-Adjei, Josh Allen, Mike Edwards
Middle Tennessee	TBD
Louisville	TBD

• When you move the benchmark to 25-yard touchdowns, the contrast increases significantly. In the first 10 games of 2017, UK had just four touchdown plays of at least 25 yards in length. In 2018, the Cats have nine TDs of 25+ yards.

#### **REACHING THE CENTURY MARK, TIMES TWO**

- Kentucky is one of just 14 teams in FBS to have a pair of 100-yard rushers in two separate games this season.
- Against Florida, Benny Snell Jr. (175) and Terry Wilson (105) each topped the century mark, while Snell (125) and A.J. Rose (104) did so against Central Michigan.
- The other 13 schools to accomplish the feat include Mississippi State, Louisiana, Pittsburgh, Connecticut and Wyoming (three times), Appalachian State (2), Arizona (2), Boston College (2), Clemson (2), Illinois (2), Maryland (2), Oregon (2), Troy (2).

#### Quarterbacks

- Starting the season, quarterbacks coach Darin Hinshaw had a big challenge, as no quarterback on the roster had thrown a pass in a major-college game.
- Junior-college transfer Terry Wilson (sophomore eligibility) won the starting job and has started
  every game this season, completing 66.7 percent of his passes for 1,386 yards and seven
  touchdowns. He's also dangerous as a runner with 412 yards and three TDs. Wilson, who
  redshirted as a freshman at Oregon, threw for 2,133 yards and 26 touchdowns last season in juco.
- Wilson was the "Manning Quarterback of the Week" after accounting for 256 yards total offense and three touchdowns (one rushing, two passing) in the win at Florida.
- Sophomore Gunnar Hoak has seen action in four games. He saw his first UK action vs. Central Michigan, entering the game in the second quarter and directing a touchdown drive just before halftime, capped by his 24-yard TD toss to David Bouvier. He also threw a touchdown pass in the win over Murray State.
- Redshirt freshman Danny Clark displayed a strong arm in practice last season and scored a twoyard rushing touchdown on his first career rushing attempt in the Murray State game. He also brief action in the Missouri game.
- The quarterbacks were forced to replace Stephen Johnson, a tenacious leader who posted a 14-10 record as the primary QB and led UK to two bowl games in the last two seasons.

## Most Rushing Yards By Quarterback, Single Season, School History

909 Mike Fanuzzi (1974)
 771 Derrick Ramsey (1976)
 618 Derrick Ramsey (1977)
 412 Terry Wilson (2018)

## PART OF THE GRAN-D DESIGN

• Since taking over the Kentucky running game upon his arrival in 2016, Eddie Gran has fashioned the Cats into one of the more physical and prolific rushing attacks not only in the SEC, but in the country. The Cats averaged 234.2 rushing yards per game in 2016, Gran's first in Lexington and then 161.7 yards per game last season. Those numbers are significant in that only twice in the previous 20 seasons had a UK offense rushed for more than 162 yards per game (2015 and 2009) and not for more than 200 per game since 1993 (210.5).



		<b>EDDIE GRAN RUSH</b>	IING HISTORY
SEASON	SCHOOL	TEAM RUSHING YDS/GM	1000-YARD RUSHER
2017	Kentucky	161.7	Benny Snell Jr. (1,333)
2016	Kentucky	234.2	Boom Williams (1,170); Benny Snell (1,1091)
2015	Cincinnati	177.8	
2014	Cincinnati	156.5	
2013	Cincinnati	168.5	
2012	Florida State	205.9	
2011	Florida State	149.5	
2010	Florida State	171.4	
2009	Tennessee	157.2	Montario Hardesty (1,345)
2008	Auburn	137.5	
2007	Auburn	156.9	
2006	Auburn	172.7	
2005	Auburn	194.1	Kenny Irons (1,293)
2004	Auburn	183.3	Carnell Williams (1,165)
2003	Auburn	184.6	Carnell Williams (1,307)
2002	Auburn	203.7	Ronnie Brown (1,008)
2001	Auburn	151.4	
2000	Auburn	163.3	Rudi Johnson (1,567)
1999	Auburn	68	
1998	Ole Miss	173.1	Deuce McAllister (1,161)
1997	Ole Miss	133.8	
1996	Ole Miss	102.2	
1995	Ole Miss	125.4	

- Gran has mentored the likes of Benny Snell Jr. and Stanley "Boom" Williams at Kentucky, Chris Thompson, Devonta Freeman and James Wilder Jr. (Florida State), Montario Hardesty (Tennessee), Carnell Williams, Ronnie Brown, Kenny Irons and Rudi Johnson (Auburn) and Deuce McAllister (Ole Miss). During his 23 seasons as a running backs coach he's spent 20 of those against top-shelf competition in the SEC and Atlantic Coast Conference, making the numbers even more impressive.
- Some of the more compelling stats from Gran's 23 seasons at Ole Miss (1995-98), Auburn (1999-2008), Tennessee (2009), Florida State (2010-12), Cincinnati (2013-15) and Kentucky:
- 17 seasons averaging at least 150.0 rushing yards per game
- 10 seasons averaging at least 172.0 rushing yards per game
- 11 individual 1,000-yard rushers, including Benny Snell Jr. this season
- Nine seasons with a running back who scored at least 10 rushing touchdowns
- Three seasons averaging at least 200.0 rushing yards per game
- Only once has his running attack averaged less than 100.0 yards per game
- Only twice has his running attack averaged less than 125.0 yards per game

#### **Running Backs**

- The UK backfield is headlined by Benny Snell Jr., but goes much deeper than UK's All-SEC ballcarrier.
- Snell is averaging 108.9 yards per game, which is second in the SEC and 15th in the nation.
- Snell (125 yards) and sophomore A.J. Rose (104) each surpassed the century mark and scored two
  touchdowns vs. Central Michigan. It was a career-high performance for Rose, who scored from
  55 yards away on his first carry of the season. Rose has run for 264 yards this season with four
  touchdowns and is averaging 5.5 yards per carry.
- Snell (175) and QB Terry Wilson (105) each surpassed the century mark at Florida, giving UK back
  -to-back games with 100-yard rushers for the first time since 1979.
- Snell is the first player in school history to rush for 1,000 yards in three seasons. He is already
  second in school history with 3,513 career yards and owns the school record for rushing TDs and
  total touchdowns with 42.

### **Tight Ends**

- The tight end position is highlighted by All-SEC tight end C.J. Conrad. He is second on the team this season with 23 receptions. He has now totaled 73 receptions for 884 yards and 11 TDs in his UK career.
- Conrad is joined by junior Justin Rigg (6-6, 257), who is an excellent blocker and is also a passcatching threat.

#### **CATS SCRATCHES**

#### SENIOR • OL • GEORGE ASAFO-ADJEI

- Nickname is "Big George"
- Speaks English and Ghanaian

#### SENIOR • LB • JOSH ALLEN

- Played first three years of high school in Alabama before moving back to his hometown in N.J. his senior season
- First-team all-state wide receiver for Abbeville (Ala.) High School as a junior
- Moved to LB his senior year of high school
   Was just a two-star prospect at Montclair
   High School with the only offers coming from
   Monmouth and Hawaii
- Increased his size and body weight from 220 when he arrived on campus to 260
- Has a fraternal twin brother, Isaiah
- Josh's sister, Myisha Hines-Allen, played collegiate basketball at Louisville and currently is a forward for the WNBA's Washington Mystics
   He and the "other" Josh Allen (Wyoming QB) have become friends through social media ... there is a third Josh Allen who plays at Miami Ohio
- Has an 81.5-inch wing span (6'7 feet)

#### SENIOR • TE • C.J. CONRAD

- Comes from a family of athletes
- Brother, Austin, is currently a redshirt freshman defensive end at Ohio
- There will be at least one parent at each of their games during the season
- Sister, Mackenzie, played collegiate softball at Akron and Coastal Carolina
- Both parents (Lois and Mike) played collegiate basketball at Tiffin University
- Grew up working on his grandfather's dairy farm, helping milk over 600 Holstein cows during the summers

#### JUNIOR • LB • KASH DANIEL

- Father, Scott, was a former professional bass fisherman
- Is currently playing with two screws in his left hand

#### SOPHOMORE • P • MAX DUFFY

- Currently 25 years old, the oldest player on the team ... Turns 26 in April
- Second straight punter from Australia, following Matt Panton
- Had never played collegiate football before arriving at Kentucky

#### SENIOR • S • MIKE EDWARDS

- Wears a pink mouthpiece in memory of his aunt, Angie Evans, who passed away from breast cancer in 2013
- Wears No. 7 because he's a huge John Elway and Denver Broncos fan
- Nickname is the "Badger" because he is a fan of Tyrann Mathieu and has a blonde-dyed mohawk

### SOPHOMORE • C • DRAKE JACKSON

Family owns and operates a popular barbeque business in Kentucky

#### FRESHMAN • RB • CHRIS RODRIGUEZ JR.

 Turned 18 in September and is the youngest player on the team







## CATS SCRATCHES CONTINUED

#### **SOPHOMORE • RB • A.J. ROSE**

- Earned an Eagle Scout, the highest achievement or rank attainable in the Boy Scouting program of the Boy Scouts of America
- Only four percent of Boy Scouts are granted this rank after a lengthy review process

#### JUNIOR • RB • BENNY SNELL JR.

- Snell family has a legacy of running backs
- His dad, Ben Snell Sr., starred as a running back at Ohio Northern and was drafted by the Baltimore Ravens then played in NFL Europe and the XFL
- His great uncle, Matt Snell, was a running back for the New York Jets from 1964-72
- Matt Snell rushed for 121 yards and a touchdown in the Jets' stunning 16-7 upset of the Baltimore Colts in Super Bowl III

#### **SOPHOMORE • QB • TERRY WILSON**

- · Nickname is "Terry Touchdown"
- · Has not cut his hair since the 8th grade

## **ON THE WATCH LISTS**

#### Josh Aller

- Bronko Nagurski Trophy Finalist
- Walter Camp Player of the Year Semifinalist
- Bednarik Award Semifinalist
- Butkus Award Semifinalist
- Lott IMPACT Trophy Quarterfinalist
- Reese's Senior Bowl

#### **Derrick Baity**

Reese's Senior Bowl

#### C.J. Conrad

- Pop Warner College Football Award Finalist
- Mackey Award
- Reese's Senior Bowl

## **Max Duffy**

Ray Guy Award

#### Mike Edwards

Reese's Senior Bowl

#### Lonnie Johnson Jr.

Reese's Senior Bowl

#### Jordan Jones

Reese's Senior Bowl

## Benny Snell Jr.

- Doak Walker Award Semifinalist
- Maxwell Award Semifinalist
- 2018 CFPA National Performer of the Year

#### **Head Coach Mark Stoops**

Bear Bryant Award

#### **Defensive Coordinator Matt House**

Broyles Award

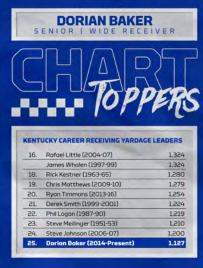
## Offensive Line Coach John Schlarman

Orange Bowl-FWAA Courage Award


#### Offensive Line

Joe Moore Award









#### **CONRAD AMONG TOP UK TIGHT ENDS**

- Senior tight end C.J. Conrad has proven to be one of the most dangerous players at his position in the country and continues to move up the UK career charts in his final season.
- Conrad needs 116 yards to become the 28th Wildcat to chart 1,000 career receiving yards.

## **Career Receptions-to-TD Radio**

1.	Aaron Boone (2001-02)	3.69:1
2.	Howard Schnellenberger (1952-55)	4:1
3.	Steve Meilinger (1951-53)	4.41:1
4.	Al Bruno (1948-50)	4.73:1
5.	Stevie Johnson (2006-07)	5.14:1
6.	Lance Mickelson (1997-98)	5.33:1
	C.J. Conrad (2015-present)	6.64:1

#### Most Career Receiving TD's by Tight End

1.	James Whalen (1997-99)	13
2.	Jacob Tamme (2004-07)	11
	C.J. Conrad (2015-present)	11
4.	Derek Smith (1999-2001)	9



#### Most Career Receiving Yards by Tight End

1.	Jacob Tamme (2004-07)	1,417
2.	James Whalen (1997-99)	1,324
3.	Derek Smith (1999-2001)	1,224
4.	C.J. Conrad (2015-present)	884
5.	Jim Campbell (1978-81)	793

# CONRAD NAMED FINALIST FOR 2018 POP WARNER COLLEGE FOOTBALL AWARD

- Conrad was named a finalist for the 2018 Pop Warner Little Scholars, the nation's oldest youth football organization, celebrating its 90th season.
- The Pop Warner National College Football Award recognizes a college graduating senior who has made a difference on the field, in the classroom and in his community, and serves as a role model to Pop Warner's young studentathletes.
- Prior to the 2018 season, Conrad created a program called "Tuesdays with C.J." where he visits the Kentucky Children's Hospital each Tuesday to hang out with the patients and brighten their day.
- Conrad was chosen to participate in a oneweek service trip to the Dominican Republic in 2017 where he interacted with residents of impoverished communities, visited an orphanage, constructed park benches in a sugar cane village, distributed food to the hungry, visited a nursing home and spent time with special needs children at a local daycare.
- Conrad has also been a guest speaker at several local schools and organizations and in his hometown of LaGrange, Ohio, talking about leadership. Conrad's mission is to educate and help provide opportunities to young children from small towns like himself, the chance to succeed on and off the field by using the game of football.
- In the classroom, Conrad, a member of the 2017 SEC Academic Honor Roll and Dean's List, is on track to graduate in December with a degree in communications.

#### Wide Receivers

- The Kentucky wide receivers are somewhat younger this season after the departure of four key contributors, but a pair of veterans and several gifted youngsters give UK the ability to have a capable receiving corps.
- It was bad news at the time, of course, but senior Dorian Baker's season-ending injury in August, 2017, has enabled him to return for a fifth year. Baker has caught 99 passes for 1,127 yards and six touchdowns during his career.
- Sophomore Lynn Bowden leads the team with 55 catches, ranking fifth in the SEC in receptions per game. He has been on a roll lately, with 25 receptions in the past three games. He has a pair of career-long 54-yard scoring strikes, on the road at Florida and

Texas A&M.

 Bowden's 13 catches vs. Missouri tie for the second-most catches in a single game in school history.

## Most Receptions By A Sophomore, School History

66 - Derek Abney (2001)

59 - Anthony White (1997)

55 - Lynn Bowden Jr. (2018)

55 - Dorian Baker (2015)

## Most Receiving Yards By A Sophomore, School History

822 - Dicky Lyons, Jr. (2006)

741 - Derek Abney (2001)

716 - Derek Smith (2000)

694 - Garrett Johnson (2015)

608 - Dorian Baker (2015)

566 - Lynn Bowden Jr. (2018)

#### **BOWDEN CATCHING THE MOST**

- Sophomore WR Lynn Bowden currently has 55 receptions, while the team has completed a total of 158 passes. That means Bowden has accounted for 34.8 percent of the team's receptions.
- Among seasons with at least 100 completed passes, Bowden would have the third-highest percentage of team receptions in school history.

#### Highest Percentage Of Total Team Receptions, Single Season (Min. 100 Comp.)

- 1. 41.7 Felix Wilson, 1978 (43 receptions of 103 completions)
- 2. 36.2 Rick Kestner, 1964 (42 receptions of 116 completions)
- 3. 34.8 Lynn Bowden, 2018 (55 receptions of 158 completions)
- David Bouvier, a fifth-year senior who had caught only one pass entering this season, has emerged as a clutch receiver. Averaging 13.5 per catch, he had key TD receptions in the wins over Central Michigan and Florida, then had two vital catches on the gamewinning drive at Missouri.
- Sophomore receivers Josh Ali and Isaiah Epps have seen action in every game and have caught seven and five passes, respectively.
- Sophomore Zy'Aire Hughes scored a 49-yard touchdown on his first career offensive touch, ironically not being credited with a catch on the play after Benny Snell Jr. took the direct snap, passed to quarterback Terry Wilson, who latereled to Hughes.

#### Offensive Line

## SCHALRMAN NOMINATED FOR ORANGE BOWL-FWAA COURAGE AWARD

 John Schlarman is a nominee for the 2018 Capital One Orange Bowl-FWAA Courage

- Award. Schlarman was diagnosed with an undisclosed cancer this summer and has coached through chemotherapy treatments. He has not missed a practice or game this season.
- Schlarman was a four-year starter with the Wildcats from 1994-97.
- Schlarman is in his sixth season at Kentucky.
  His O-line boasts four returning starters who
  have helped Benny Snell Jr., become the first
  player in school history with 1,000 rushing
  yards in three consecutive seasons.
- Sophomore Drake Jackson, out of Woodford County High School, took over the center position midway in the 2017 season and has been a fixture ever since.
- Senior Bunchy Stallings is a two-year starter in the offensive line, currently stationed at right guard. He was named SEC Offensive Lineman of the Week after the wins against Florida and Mississippi State and is an All-America candidate.
- Senior George Asafo-Adjei (6-5, 315) has started every game at right tackle and was named SEC Offensive Lineman of the Week after the wins over South Carolina and Vanderbilt.
- The Wildcats got a bad break during August practice when junior Landon Young, a returning starter at left tackle, sustained a knee injury and is out for the season. E.J.
   Price has taken over as the starter. It is Price's first action at UK after sitting out a year via transfer from Southern California.
- Junior Logan Stenberg (6-6, 320) is in his second season as the starter at left guard.
- Sophomores Mason Wolfe and Luke Fortner have provided the reserve help at the center/ guard positions.

## UK OFFENSIVE LINE RECOGNIZED BY JOE MOORE AWARD

- The offensive line has been named a member of the midseason honor roll for the Joe Moore Award
- This season the Wildcats' running game is averaging 187.3 yards per game, good for seventh in the SEC and 51st nationally. Junior running back Benny Snell Jr. continues to rewrite the record book and now sits second on UK's all-time rushing list with 3,513 yards. This season, he has rushed for 1,089 yards and 10 touchdowns in nine games for a 108.9 yards-per-game average (15th nationally).

## **SPECIAL TEAMS NOTES**

- Special teams coordinator Dean Hood brings a wealth of knowledge to the program as he is in his 31st year of college coaching.
- Special teams played a huge role in the win at Missouri. Darius West blocked a field in the first quarter. In the fourth quarter, then Lynn Bowden's 67-yard punt return for a touchdown sparked UK's comeback win. It







- was Bowden's first collegiate punt return.
- Senior kicker Miles Butler has made 3 of 7 field goals this season and all 25 extra points.
- True freshman Chance Poore took over as the starting kicker beginning with the Missouri game. He has made 2-of-4 field goal attempts and all three extra-point tries. He was the No. 1 punter/kicker in the 2018 class by ProKicker. com.
- For the second-consecutive season, UK has an Australian transplant handling the punting duties. Max Duffy has done very well, ranking third in the SEC and 10th nationally with a 45.2-yard average. More than half of his punts, 25 of 49, have been within the opponent 20-yard line, yet he also has only two touchbacks. He arrived in the United States as an early enrollee in January and used the off-season to learn American football rules, how to say "ya'll" and how to put on his pads correctly. Another Aussie, Matt Panton, was UK's punter in 2017. Duffy is currently on the watch list for the Ray Guy Award given annually to the nation's top punter.
- Hood's special teams blocked three kicks in 2017, two of which were crucial plays in Wildcat wins. UK special teams did not allow any blocked kicks nor allow a punt or kickoff return for a touchdown.
- Junior Grant McKinniss, the starting punter in 2016, handles the kickoff duties and has 20 touchbacks on the season.
- Senior Tristan Yeomans returns to handle the long snapping for punts, while junior Blake Best is the snapper for field goals and PATs.
- The kickoff return specialist, Lynn Bowden
  Jr., set UK records last season for most
  kickoff returns in a season (37), game (7 vs.
  Louisville) and most kickoff yards in a season
  (869). His 869 kickoff return yards ranked
  eighth most in SEC history. He is averaging
  21.9 yards per return this season.
- Bowden returned a 67-yard punt for a TD vs.
   Missouri, his first punt return of his career.
- Senior David Bouvier has also been handling punt returns and is averaging 5.8 per return.

#### **DUFFY IS SPECIAL**

- First-year punter Max Duffy has been sensational this season, setting two school records and remaining on pace to set a third.
- The Australian punter is averaging 45.2 yards per punt, which ranks 10th nationally and third in the SEC. If he continues on this pace he has a chance to set the UK single-season record for best average yards per punt. He has already met the minimum number requirement of 30 punts:


45.58 - Glenn Pakulak (2002)

\*45.24 - Max Duffy (2018)

45.23 - Tim Masthay (2008)

44.61 - Paul Calhoun (1984)





44.50 - Glenn Pakulak (2001) (\*through 10 games)

 Duffy's incredible effort at Texas A&M on Oct. 6 set two school records after he punted 10 times for 487 yards, an average of 48.7 yards per kick:

Best Average Per Punt in Game (min. 8)

48.70 - Max Duffy (vs. Texas A&M, Oct. 6, 2018)

48.38 - Landon Foster (vs. Arkansas, Oct. 13, 2012)

47.25 - Matt Panton (vs. E. Michigan, Sept. 30, 2017)

Best Average Per Punt in Game (min. 10) 48.70 - Max Duffy (vs. Texas A&M, Oct. 6, 2018) 42.90 - Dave Hardt (vs. Georgia, Oct. 25, 1969) 42.40 - Ryan Tydlacka (vs. LSU, Oct. 1, 2011)

## **DEFENSE NOTES**

## HOUSE NOMINATED FOR 2018 BROYLES AWARD

- Defensive coordinator Matt House has been chosen as one of the 53 nominees for the 2018 Broyles Award, which honors college football's top assistant coaches.
- The 53 nominees in this year's class
  were selected from approximately 1,500
  assistant coaches representing 130 Division
  I-programs across the country. The Broyles
  Award selection process includes the
  Football Writers Association of America
  (FWAA), a college football hall-of-fame
  selection committee and current college
  head coaches.
- House, who is in his third season at UK and second as defensive coordinator, directs a UK defense that ranks 11th nationally in scoring defense, allowing just 16.2 points per game. The defense also ranks 18th nationally and fourth in the SEC in total defense yards per game (321.8), 16th in passing yards allowed (180.4) and 22nd

nationally in team passing efficiency defense (112.4).

• UK has allowed 162 points this season, fewest in the first 10 games of a season since 1993 (147 points in 10 games).

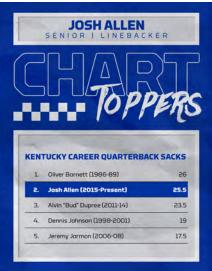
#### Linebackers

- First-year outside linebackers coach Brad
  White inherited one of the nation's top pass
  rushers, Josh Allen, when he came on board
  in the spring.
- Allen is a finalist for the Bronko Nagurski
  Trophy awarded to the nation's top defensive
  player. He is a semifinalist for the Bednarik
  Award (National Defensive Player of the
  Year), Butkus Award (National Linebacker of
  the Year) and Walter Camp Player of the Year
  Award. He's also a quarterfinalist for Lott
  IMPACT Trophy as National Defensive Player
  of the Year.
- Allen has been a force on the outside, improving his numbers each season even as he sees more and more attention from opponents. The senior could have left for the NFL Draft but decided to come back for his final year, giving the Cats one of scariest pass rushers in the country.
- Allen has begun his senior year with a bang, totaling 62 tackles, 15.5 for loss, 11.0 sacks, and he caused a fumble that UK returned for a touchdown to clinch the win over Florida. He also caused a fumble on Vanderbilt's final possession to preserve the win over the Commodores.
- Weakside linebacker Jordan Jones has 60 tackles, including 4.0 for loss, and had four pass breakups vs. Murray State. He missed four games last season due to injury but is looking to return to his 2016 form when he totaled 109 tackles and earned All-SEC honors.
- Sophomore Jamar "Boogie" Watson started the opener at strongside linebacker and had














a career-high six tackles, along with a pass breakup. He has four sacks on the season.

- Junior middle linebacker Kash Daniel is the successor to the graduated Courtney Love after a two-year apprenticeship. Daniel has 60 tackles, including a career-high 11 in wins over Central Michigan, Florida and Vanderbilt.
- Seeing reserve action at the inside linebacker posts are redshirt freshman Jamin Davis (eight tackles, one interception) and true freshmen DeAndre Square (24 tackles, 1.0 TFL, 1 FF) and Chris Oats (18 tackles, 0.5 TFL, FF, FR).
- Oats made his first career start at Texas A&M, notching his first career sack in the process.
- Oats forced and recovered a fumble on the same play at Tennessee.

#### Secondary

Coach Steve Clinkscale is in his third season as the secondary coach and is joined by Dean Hood, who is sliding from linebackers to work

- with the defensive backs. The pair has nine experienced players to utilize, which gives UK one of the deepest units in the SEC at cornerback and safety.
- UK opponents have completed only 55.1 percent of their passes this season and the Wildcats rank 22nd in the nation in pass efficiency defense.
- · Senior safety Mike Edwards has earned a reputation as one of the league's top defensive backs. He was first-team All-SEC as a junior and second-team All-SEC as a sophomore. He flirted with declaring for the NFL Draft a year early but returned or 2018.
- Edwards has nine career interceptions, one this season.
- Edwards is just one tackle away from 300 career tackles. He will become the 19th player overall and just the second defensive back in school history to accomplish that feat.

#### **Most Career INTs Among Active SEC Players**

Mike Edwards, Kentucky

Mark McLaurin, Mississippi State 8

Greedy Williams, LSU

#### Most Career Passes Defended Among Active **SEC Players**

Mike Edwards, Kentucky 32 30 Derrick Baity, Kentucky 29 Deandre Baker, Georgia

- Senior Darius West has six pass breakups and three interceptions. He is 10th in the SEC in total passes defended.
- West leads the team in tackles with 66 and had a game-tying 40-yard fumble return for a touchdown in the closing minutes of regulation at Texas A&M. He also had an interception in that game.
- Sophomore Davonte Robinson is a backup safety. He has 30 tackles this season and, on the final play of the game, returned a fumble 30 yards for a touchdown at Florida. He had a career-high tackles in back-to-back games with seven vs. Vanderbilt and nine vs. Georgia.
- Seniors Derrick Baity Jr. and Chris Westry are back together for a final season as two of the most experienced players in the SEC. The two have played in 94 combined games with 72 starts and snatched nine interceptions. Both players have more than 100 career tackles and at least 13 pass breakups. Baity was named SEC co-Defensive Player of the Week after having a hand in three turnovers in the second half of the Cats' 23-13 road win at South Carolina last season.
- Junior Jordan Griffin has been a luxury for the Cats the past two seasons, a player capable of starting who gave the defense four legitimate SEC cornerbacks against offenses increasingly deploying more receivers. Griffin has two pass breakups this season.
- Junior college transfer Lonnie Johnson Jr. showed big-time playmaking ability at cornerback in his first season at UK with 41 total tackles, 3.0 tackles for loss, 1.0 sack and five pass breakups. He also blocked an extra point against Eastern Kentucky and started the final five games of the season. With a year of experience he is considered an important piece of the defensive puzzle in 2018.
- Freshman Tyrell Ajian has seen action as a sixth DB and had a crucial interception and pass breakup in the win over Mississippi State.

#### **Defensive Line**

- In his second season on the UK staff defensive line, coach Derrick LeBlanc likes what he sees this season. Despite not having a senior starter in 2017 the Cats held six opponents to less than 100 yards rushing, the first time a UK defense had done that since 1949.
- UK has played eight down linemen so far this season, the best depth the Wildcats have had









What can't Josh Allen do for Kentucky? Rushers the passer, covers, tackles, runs things down from the backside. Crazy good player! 10/6/18.9.03 PM



Best defensive player in the #SEC plays for @UKFootball his number is #41 if you don't believe watch the game! 10/6/18, 9:03 PM

on the front line in many years.

- Senior Adrian Middleton is in his third season as the starting defensive tackle. He has 75 tackles, including 11.0 for loss, during his career
- Junior T.J. Carter really came on the second half of the 2017 season with three tackles for loss and three sacks over the final five games of the regular season. The defensive end started 12 games and recorded 18.0 tackles to go along with the tackles for loss and sacks. He also had two quarterback hurries and a pass breakup.
- UK was hit with heartbreaking news in fall camp when sophomore defensive end Josh Paschal was diagnosed with melanoma in his right foot. Paschal is undergoing treatment and his return is uncertain. Last season, he showed flashes of brilliance with 4.5 tackles for loss and 3.5 sacks and had bulked up to 278 pounds in the offseason.
- The towering presence on the UK defensive line is Calvin Taylor Jr., who stands 6-foot-9. The junior earned his first start against Northwestern in the Music City Bowl. This season, he has 17 tackles and four for loss, including a sack.
- Senior Tymere Dubose is part of the Youngstown-Lexington pipeline. He is having the best season of his career as a senior, totaling 10 tackles, including 1.5 for loss.
- Sophomore nose guard Quinton Bohanna opened some eyes in 2017 as a true freshman, stepping in and playing very well without having any collegiate experience. The 340-pounder started the final five games of the season and was credited with 14 tackles on the year.
- He forced and recovered a game-changing, fourth quarter fumble in this season's win over Vanderbilt.
- Junior Phil Hoskins and sophomore Kordell Looney provide much-needed depth on the interior of the line. Hoskins has sacks on the road at Florida and Texas A&M and he leads the UK D-Linemen with 18 total tackles.

#### **DEPTH CHARGE IN THE D-LINE**

- A key factor of the Kentucky defense this season has been the improved depth in the down lineman positions – noseguard, tackle and end -- in UK's 3-4 defense.
- Eight Wildcats have seen significant action this season in the D-Line – noseguards Quinton Bohanna, Tymere Dubose and Marquan McCall; tackles Adrian Middleton and Phil Hoskins; and ends Calvin Taylor, Kordell Looney and T.J. Carter. A year ago, UK used fewer players and the starters played significantly more snaps.
- The ability to keep a fresher rotation in the game is paying off significantly. This year's D-Line has combined for 16 tackles for loss, including 5.5 quarterback sacks, to this point of the season. For the entire season last year, the interior linemen had 11 TFL and five sacks.

#### **LIVING ON THE EDGE**

- Kentucky pass rushing aficionado Josh Allen has taken up residence in opposing quarterbacks' minds for several years but now has a young protege who is looking to be the Cats' next great edge rusher.
- Allen has 25.5 sacks and 35.0 tackles for loss in 47 career games. He also has forced 11 fumbles, picked off a pass and registered 12 quarterback hurries. His 11 forced fumbles ties the UK career record shared with Danny Trevathan (2008-11).
- This season, Allen has totaled 65 tackles, 15.5 tackles for loss, 11.0 sacks, five QB hurries, five forced fumbles, four pass break-ups and two fumbles recovered. He leads the SEC and is 11th nationally in TFL per game.
- He leads the SEC with 11.0 sacks, which is good for third nationally.
- His five forced fumbles is second in the nation.
   His two fumble recoveries is tied for the most in the SEC and 16th-most nationally.
- Allen is just the only FBS player since 2000 to have at least 56 tackles, 14.5 tackles for loss, 10 sacks, four passes defended and five forced fumbles.

### **BETTER LATE THAN NEVER**

- Josh Allen's sacks this season have set the tone for the defense.
- Nine of Allen's 11 sacks have come in the second half, including six in the fourth quarter and three in the third.
- Of the opponents' 11 offensive drives in which Josh Allen has registered a sack, the opponents have had a total of 62 plays run for 145 yards of total offense, just 2.3 yards per play. Those 11 drives resulted in zero points scored, seven punts, and four turnovers. Here's a breakdown:

vs. Central Michigan: 3 plays, -4 yards, puntat Florida: 3 plays, 24 yards, turnover (fumble) returned for a touchdown

- > vs. Mississippi State: 3 plays, -4 yards, punt
- > vs. South Carolina: 3 plays, 0 yards, punt
- > vs. South Carolina: 20 plays, 71 yards, turnover (interception)
- > vs. South Carolina: 8 plays, 27 yards, turnover on downs
- > vs. Vanderbilt: 7 plays, 17 yards, punt
- > vs. Vanderbilt: 6 plays, 30 yards, turnover (fumble)
- > at Missouri: 3 plays, -6 yards, punt
- > at Missouri: 3 plays, -2 yards, punt
- > at Tennessee: 3 plays, -8 yards, punt

#### **BENNY IN THE RECORD BOOKS**

Throughout his career, Benny Snell Jr. has continued to etch his name into the Kentucky record books. Here's a snapshot of his records in each of his three seasons:

#### FRESHMAN:

- In 2016, earned All-SEC Freshman honors after rushing a team-high 186 times for 1,091 yards and 13 touchdowns, averaging 5.9 yards per carry
- The 1,091 rushing yards is a school record for most rushing yards by a freshman, besting Moe Williams who had 928 rushing yards as a freshman in 1993
- Had 13 rushing touchdowns, breaking Randall Cobb (2008)'s record for most rushing TDs by a UK freshman (7) and most total touchdowns (9)
- Had the most rushing TDs in a single season (13) since Artose Pinner had 13 in 2002
- With 152 yards against Austin Peay, he eclipsed 100 yards on the ground for the fifth time, setting the school's freshman record for most 100-yard rushing games in a season
- First UK player with a rushing touchdown in three consecutive games since Derrick Locke in 2010 and first freshman with a rushing touchdown in three consecutive games since Randall Cobb in 2008
- First freshman in school history to have 100 rushing yards and a rushing touchdown in three consecutive games
- His career-high 192 yards rushing vs. Mizzou set a school record for most rushing yards by a freshman in a single game ... Previous high was Derick Logan's 186 yards against Mississippi State on Nov. 9, 1996
- The 192 rushing yards tied for the ninth most in a single game in school history and the most since Rafael Little rushed for 198 yards vs. Vanderbilt on Nov. 12, 2005
- His 38 carries vs. Mizzou were the most since Derick Logan had 41 attempts vs. Mississippi State in 1996
- His five rushing TDs in the first four games of 2016 were the most by a UK player in his first four games of his freshman season in school history
- Had one of the best rushing touchdownto-carry ratios by any Kentucky player since





rushing TDs were tracked at UK beginning in 1949 (min. 100 career carries)

• Finished ninth in the SEC in total rushing yards per game (83.9)

#### **SOPHOMORE:**

- In 2017, earned All-SEC First Team honors after totaling 1,333 total rushing yards and
- Set the UK career record for rushing TDs (32)
- Became the first player in school history to rush for 1,000 yards in consecutive seasons
- Set the school record for most rushing yards by a sophomore
- · Became just the third player in SEC history to have at least 1,000 rushing yards and at least 13 rushing touchdowns in both his freshman and sophomore seasons, joining Herschel Walker (Georgia, 1980-1981) and Knowshon Moreno (Georgia, 2007-2008)
- Set school record for most total touchdowns in a season in 2017 (19), most rushing touchdowns in a season (19) and most points in a season (116)
- Had seven 100-yard games (tied for second in school history)
- Finished third in the SEC in total rushing yards and rushing yards per game (102.5)

#### JUNIOR (Career charts on page 41):

- Second in the SEC and ranks 11th nationally in total rushing yards (1,089)
- Second in the SEC and ranks 15th nationally in rushing yards per game (108.9)
- Fourth in the SEC and ranks 28th nationally in rushing TDs (10)
- Second in the SEC and 35th nationally in all-purpose yards per game (119.4)
- Sixth in the SEC and 43rd nationally in total TDs (10)
- Ranks second on UK's career rushing list with 3,513 yards
- Only the fifth player in SEC history to reach 2,400 career yards prior to his junior season
- School record for career rushing touchdowns and career total touchdowns with 42
- Ranks third on UK's career scoring list with 254 points
- Ranks second on UK's career rushing attempts
- Has 16 100-yard games in his career which ranks second in school history ... Four already this season
- Kentucky is 13-3 when Snell rushes for at least 100 yards
- Players in SEC history with at least 1,000 rushing yards and 10 rushing touchdowns in each of their first three seasons: Herschel Walker, Darren McFadden, Benny Snell Jr.

#### **Most Career Rushing TDs Among All Active FBS Players**

64 Devin Singletary, Florida Atlantic 51 Myles Gaskin, Washington 42 Benny Snell Jr., Kentucky Nick Fitzgerald, Miss. State

#### **Most Career Rushing Yards Among Active FBS** Juniors

4.110 Devin Singletary, Florida Atlantic 3,539 Justice Hill, Oklahoma State 3,513 Benny Snell Jr., Kentucky

#### **Most Career Points Per Game Among All Active FBS Non-Kickers**

Devin Singletary, Florida Atlantic 10.8 8.8 Zach Abey, Navy 7.8 Nathan Rourke, Ohio 7.1 Benny Snell Jr., Kentucky

#### Most Career Rushing Touchdowns Prior To Senior Season, SEC History

Herschel Walker, Georgia (1980-1982)

43 Tim Tebow, Florida (2006-2008) 42 Derrick Henry, Alabama (2013-2015) 42 Mark Ingram, Alabama (2008-2010) 42 Benny Snell, Kentucky (2016-present)

41 Darren McFadden, Arkansas (2005-2007)

#### **#SNELLYEAH**

49

- Benny Snell Jr., has earned a reputation as one of the nation's fiercest runners, flashing the speed to take it the house but also an ability and willingness to run through defenders for the touch yardage that moves the chains. The proof is in the YAC (yards after contact):
- Snell accumulated 897 rushing yards after contact in his his first two seasons, which includes yardage lost on negative rush plays.
- The total ranked eighth nationally in 2017 according to Pro Football Focus.
- Snell leads all returning SEC running backs with 44 missed tackles forced on his rushing attempts, 14 more than Alabama's Damien Harris and Mississippi State's Aeris Williams.
- · Snell is a semifinalist for the Doak Walker Award for the nation's top running back and the Maxwell Award for the College Player of the Year

#### QUICKEST TO 3.000

- Benny Snell Jr., has 3,513 career rushing yards through 34 career games with at least one rushing attempt. He's the quickest player in school history to reach 3,000 career rushing yards. Moe Williams reached 3,000 career rushing yards in his 32nd game with a rushing attempt and Sonny Collins reached 3,000 career rushing yards in his 33rd game with a rushing attempt.
- He's the fifth SEC player since 2000 to reach 3,000 career rushing yards within their first 30 career games with a rushing attempt.

### **Fewest Career Games With A Rushing Attempt** To Reach 3,000 Career Rushing Yards, SEC Players (Since 2000)

- 1. 26 Leonard Fournette, LSU (2014-2016)
- 2. 27 Darren McFadden, Arkansas (2005-2007)
- 3. 29 Benny Snell Jr., Kentucky (2016-18)
  - 29 Nick Chubb, Georgia (2014-2016)
  - 29 Todd Gurley, Georgia (2012-2014)

#### **Fewest Career Games With A Rushing Attempt** To Reach 40 Career Rushing Touchdowns, SEC History

- 1. 28 Herschel Walker, Georgia (1980-1982)
- 2. 29 Benny Snell, Kentucky (2016-present)

#### **DOUBLE DIPPING**

• Heading into the 2018 season there are only seven schools in FBS/Division I that maintain at least two straight seasons of playing in a bowl game and the basketball program earning a bid to the NCAA men's basketball tournament. Kentucky has done so in consecutive years after making the TaxSlayer Bowl and Franklin American Mortgage Music City Bowl:

West Virginia - 4 Miami (Fla.) - 3 Michigan - 3 **KENTUCKY - 2** Florida State - 2 Kansas State - 2

Virginia Tech - 2

## **SNAP TO IT**

- Kentucky entered the season without any quarterback on its roster having ever stepped on the playing field during a game, as none of the Cats' top four projected quarterbacks have taken an FBS snap. Furthermore, this as the first time since 2000 that the Cats open a season without a quarterback having thrown a single pass.
- The Cats are one of the few programs in the country in that position this season, with Minnesota and Nebraska also opening the year without any experience. For Kentucky, returnees Danny Clark, Gunnar Hoak and Walker Wood all watched the 2017 season, while signee Terry Wilson came from junior college after a redshirt season at Oregon. Nebraska will have a transfer with FBS experience on its roster but he is sitting out as a transfer, while Minnesota has only freshmen and redshirt freshmen.

#### **COMEBACK CATS**

The Cats' never-say-die attitude and dedication to mental toughness has shined in recent seasons, including the 2018 season opener vs. Central Michigan when they erased a 17-7 deficit on the way to a 35-20 victory and a 14-3 fourth quarter deficit at Missouri. Since 2014, UK has more wins than







any SEC program when trailing by at least 10 points at some point during the game.

#### 9 - KENTUCKY

7 - South Carolina, Tennessee

#### **HELLO, I'M NEW HERE**

Although Kentucky is one of the more experienced teams in the country this season a new wave of talent is on the way, with 29 players making their Wildcat debut in the 2018.


- Offense: TE Brendan Bates, WR Brayden Berezowitz, QB Danny Clark, WR Allen Dailey Jr., OL Sebastien Dolcine, OL Austin Dotson, WR Akeem Hayes, QB Gunnar Hoak, OL Darian Kinnard, OT E.J. Price, RB Christopher Rodriguez Jr., TE/FB Drew Schlegel, WR Brett Slusher, WR Ahmad Wagner, OT Naasir Watkins and QB Terry Wilson.
- Defense: S Tyrell Ajian, DB Jamari Brown, S Yusuf Corker, LB Jamin Davis, CB Stanley Garner, DL Davoan Hawkins, DL Marquan McCall, CB Michael Nesbitt, LB Chris Oats, LB DeAndre Square, LB Jordan Wright
- Special Teams: P Max Duffy, K Chance Poore

#### **EARNED NOT GIVEN**

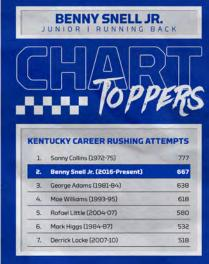
A trio of Wildcats earned the ultimate sign of respect from the coaching staff, being rewarded with full scholarships after arriving in Lexington as walk-ons. Senior wide receiver David Bouvier, senior kicker Miles Butler and junior running back Zach Johnson all were placed on scholarship in a team meeting during training camp, sending teammates into a frenzy of happiness.

- Bouvier (Lexington, Ky.) is a local product who has shown an aptitude for special teams and caught a nine-yard pass in the 2016 TaxSlayerBowl. The 5-foot-9, 168-pounder is a three-time member of the SEC Academic Honor Roll and three-time Dean's List honoree. He caught a scoring pass in each of the Cats' first two games of 2018.
- Butler (Paducah, Ky.) has the most playing experience of the three, having handled punt duties during the Vanderbilt game last season, when he averaged 38.7 yards on three kicks, with all three punts being placed within the 20-yard line. In 2015, he made all four of his field goal attempts and 11 of 12 PATs. His career long field goal is 46 yards. The 5-foot-9, 165-pounder has been named to the Dean's List for seven semesters and earned SEC Academic Honor Roll for 2015-17.
- Johnson (Cincinnati, Ohio) is in his third season with the program after opting to walk on out of Colerain High School. The 5-foot-10, 185-pound back saw action in eight games last season on special teams and returned a pair of kickoffs for 35 yards.










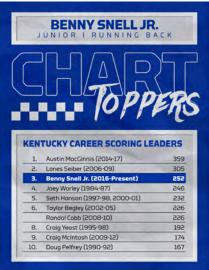
















#### HERE, THERE, EVERYWHERE

- While most college football programs recruit regionally, Kentucky has expanded its reach as far west as Colorado, east to New Jersey, north to Michigan and south to Florida. Furthermore, the Cats have a second punter/ kicker in as many years from Australia, tapping into the ranks of young men who have a history with Australian rules football.
- The Cats' geographic roster breaks down in 17 different states and Australia: Ohio (28), Kentucky (27), Florida (19), Georgia (11), Maryland (3), Oklahoma (3), Tennessee (3), Alabama (3), Louisiana (2), Michigan (2), Colorado (1), Indiana (1), Mississippi (1), New Jersey (1), North Carolina (1), Virginia (1), South Carolina (1) and Australia (1).

#### WHAT'S IN A NAME?

- UK's uniform preparers have a little extra work to do this season and a little less space with which to do it. The Cats have 10 players whose names have "Jr." in it, two that are hyphenated and three that could stump even the top finishers in the National Spelling Bee.
- The 10 players who are a "Jr." include: Derrick Baity Jr., Lynn Bowden Jr., Allen Dailey Jr., Christopher Rodriguez Jr., Cedrick Dort Jr., Lonnie Johnson Jr., E.J. Price (Edward Junior), Benny Snell Jr., Calvin Taylor Jr., and Clevan Thomas Jr.
- The Cats also have Abule Abadi-Fitzgerald, who has 16 characters in his last name, as well as George Asafo-Adjei and three Berezowitz brothers (Brayden, Bryan and Zac).

#### **HANGING WITH THE HOME-IES**

- When Kentucky broke through under former coach Rich Brooks from 2006-09 it was done in large part because of a home-grown nucleus led by quarterback Andre' Woodson (Radcliff), wide receiver Keenan Burton (Louisville), tight end Jacob Tamme (Danville), defensive tackle Corey Peters (Louisville) and others.
- It's notable that the team once again has a strong group of young men from the Commonwealth.
- The offensive line that has paved the way for 187.3 rushing yards per game is coached by home-grown John Schlarman and piloted by center Drake Jackson (Versailles).
   One of the team's leading tackler is Kash Daniel (Paintsville) and the game-clinching defensive score vs. Florida came from Davonte Robinson (Lexington).



#### **KENTUCKY IN OVERTIME GAMES**

Date	Opponent	Home/Away	Number of Overtimes	Final Score
Oct. 4, 1997	Alabama	Home	1	W, 40-34
Sept. 2, 2000	Louisville	Away	1	L, 40-34
Nov. 1, 2003	Arkansas	Home	7 (NCAA record)	L, 71-63
Oct. 13, 2007	LSU	Home	3	W, 43-37
Nov. 24, 2007	Tennessee	Home	4	L, 52-50
Nov. 28, 2009	Tennessee	Home	1	L, 30-24
Sept. 15, 2012	Western Kentucky	Home	1	L, 32-31
Sept. 13, 2014	Florida	Away	3	L, 36-30
Oct. 3, 2015	Eastern Kentucky	Home	1	W, 34-27
Oct. 6, 2018	Texas A&M	Away	1	L, 20-14



#### **ROSE IS AN EAGLE**

- Junior RB A.J. Rose earned an Eagle Scout. the highest achievement or rank attainable in the Boy Scouting program of the Boy Scouts of America
- · Only four percent of Boy Scouts are granted this rank after a lengthy review process
- Other Notable Eagle Scouts
- >> Neil Armstrong Astronaunt
- >> Gerald R. Ford first Eagle Scout to serve as President
- >> Peter McLoughlin President of the Seattle Seahawks
- >> Steven Spielberg Filmmaker
- >> Sam Walton- Founder of Wal-Mart
- >> Reed Timmer Famous storm chaser

## THE STREAK IS BROKEN ...

On Sept. 8, Kentucky ended a 31-game drought against the Florida Gators.

- Was UK's first win in Gainesville since 1979 and first time UK has defeated a ranked UF team in Gainesville.
- Was UK's first win over a ranked Florida team since 1976, when UF was ranked No. 15.
- Moved the Cats to 2-0 for the second straight season and fourth time in the past five years.
- Won SEC opener for the second year in a row, first time that has been accomplished since 2006-07.

- Won SEC road opener for the second year in a row, first time that has been accomplished since 1983-84.
- Was Kentucky's first win over a ranked opponent since winning at No. 11 Louisville in 2016.
- Was UK's first win over a ranked SEC opponent since No. 25 Missouri in 2015.
- Was UK's first road win over a ranked SEC opponent since 1998 at No. 21 LSU.
- Was UK's largest margin of victory in a road win vs. a ranked SEC opponent (11 points) since October 15th, 1977 at LSU (20 points)
- The 16 points scored by Florida was the second-lowest total for the Gators in the series since 1986. The Gators scored 14 in 2015 in a 14-9 win in Lexington.
- Kentucky was the first school to rush for at least 300 yards against Florida since 2002 (Miami (FL), September 7, 2002).
- Benny Snell Jr. was the fourth SEC player since 2000 to rush for 175+ yards at Florida (Travis Stephens, Marcus Lattimore, Trent Richardson).
- Terry Wilson is the only player since 2000 to have at least 150 passing yards and 100 rushing yards in a single game against Florida.
- Game balls were awarded to offensive line coach John Schlarman, who is battling serious illness, and sophomore defensive end Josh Paschal, who is currently out of action while receiving treatment for a malignant melanoma on his foot.
- Kentucky earned Reveal Suits National Team of the Week as selected by the Football Writers Association of America.

#### **CATS TIE/IMPROVE WIN TOTAL**

UK is the only school in the nation that has tied or improved its win total in each of the last six seasons:

- 2012: two wins
- 2013: two wins (first season under Coach Mark Stoops)
- 2014: five wins
- 2015: five wins
- 2016: seven wins
- 2017: seven wins
- 2018: seven wins

#### **HONORING THE CATS IN 2018**

#### KENTUCKY

Reveal Suits National Team of the Week (9/10)

#### JOSH ALLEN

- Bronko Nagurski finalist
- \* Walter Camp Trophy semifinalist
- \* Butkus Award semifinalist
- \* Bednarik Award semifinalist
- \* Lott Impact Trophy quarterfinalist
- \* Lott Impact Trophy Player of the Week (9/29, 10/30) \* SEC Defensive Player of the Week
- (9/10), (9/24), (10/1), (10/29)
- \* Midseason All-America Team ESPN, Sporting News
- \* First-Team Preseason All-SEC (Coaches)
  \* First-Team Preseason All-SEC (Street and Smith's)
- \* Second-Team Preseason All-SEC (Media, Phil Steele, Lindy's)
- \* Third-Team Defense Preseason All-SEC (Athlon Sports)

#### GEORGE ASAFO-ADIFI

SEC Offensive Lineman of the Week (10/1), (10/22)

## DERRICK BAITY

\* Preseason Third-Team All-SEC (Lindy's)

#### DAVID BOUIVIER

**Burlsworth Trophy nominee** 

#### MILES BUTLER

Campbell Award semifinalist

#### LYNN BOWDEN JR.

- SEC Special Teams Player of the Week (10/29)
- \* Third-Team All-Purpose and Return Specialist Preseason All-SEC (Coaches)
- \* Third-Team All-Purpose Preseason All-SEC (Athlon Sports)

#### C.J. CONRAD

- \* Pop Warner Little Scholars College Football Award finalist
- Third-Team Preseason All-SEC (Coaches)
- \* Third-Team Preseason All-SEC (Media)
- Second-Team Preseason All-SEC (Athlon Sports, Phil Steele, Lindy's)

#### MIKE EDWARDS

- First-Team Preseason All-SEC (Coaches, Athlon Sports, Street and Smith's, Lindy's
- \* Second-Team Preseason All-SEC (Media)

#### BENNY SNELL JR.

- \* Doak Walker Award semifinalist
- \* Maxwell Trophy semifinalist
- \* First-Team Preseason All-SEC (Coaches, Media, Athlon Sports, Phil Steele, Street and Smith's, Lindy's)
- \* CFBA National Performer of the Year nominee
- \* CFP Awards HM (9/24)

#### BUNCHY STALLINGS

- Midseason All-America Team ESPN
- \* SEC Offensive Lineman of the Week (9/10), (9/24) \* Third-Team Preseason All-SEC (Athlon Sports)

#### TERRY WILSON

- Manning Award Quarterback of the Week (9/13)
- \* Manning Award "Stars of the Week" (9/10)
- \* Davey O'Brien Award's Great 8 List (9/10)

#### COACH MARK STOOPS

\* Paul "Bear" Bryant Coach of the Year candidate

#### **DEFENSIVE COORDINATOR MATT HOUSE**

**Brovles Award candidate** 

## OFFENSIVE LINE COACH JOHN SCHLARMAN

\* Orange Bowl-FWAA Courage Award candidate

#### OFFENSIVE LINE

Joe Moore Award candidate

## **CATS IN THE PROS**

A total of nine former Kentucky Wildcats are currently on National Football League rosters, with two additional players in the CFL. Here is the list, along with their years at UK:

<u>Arizona Cardinals</u> #98 Corey Peters, DT (2006-09)

<u>Baltimore Ravens</u> #90 Za'Darius Smith, OLB (2013-14)

<u>Chicago Bears</u> #59 Danny Trevathan, LB (2008-11)

<u>Green Bay Packers</u> #18 Randall Cobb, WR (2008-10)

New Orleans Saints #75 Larry Warford, G (2009-12)

<u>New York Jets</u> #54 Avery Williamson, LB (2010-13)

<u>Pittsburgh Steelers</u> #48 Bud Dupree, OLB (2011-14) #41 Farrington Huguenin, LB (2012-15)

<u>Tennessee Titans</u> #59 Wesley Woodyard, LB (2004-07)



## CATS IN THE CFL

Cory "C.J." Johnson, DT (2014-15) Winnipeg Blue Bombers

Micah Johnson, LB (2006-09)

Calgary Stampeders

#### UK ADEPT AT HOLDING THIRD-QUARTER **LEADS**

- Kentucky has won 42 of its past 44 games when staked to a lead at the end of the third quarter, dating back to a 2008 loss vs. South Carolina.
- UK is 25-2 in the Mark Stoops era when holding a third-quarter lead. The only losses were in 2016 vs. Georgia and 2017 vs. Florida. The Cats avenged the 2017 Florida defeat in 2018 by ending a 31-game losing streak to the Gators.

#### **ACADEMIC SUCCESS**

- Kentucky currently has two players on its roster who have already earned their undergraduate degrees in David Bouvier and Adrian Middleton.
- Twelve Wildcats (George Asafo-Adjei, Dorian Baker, Blake Best, Miles Butler, C.J. Conrad. Tymere Dubose, Mike Edwards, Lonnie Johnson, Bunchy Stallings, Calvin Taylor, Darius West and Tristan Yeomans) are all expected to graduate in December with their undergraduate degrees
- Last season, Kentucky had 20 total graduates, including three who earned a master's degree (Dylan Greenberg, Jacob Hyde, Austin MacGinnis).
- Last season, UK had 27 players on the 2017 SEC Fall Academic Honor Roll.

• Several players have strong cume GPAs over their academic careers, including Miles Butler (4.0), Brayden Berezowitz (4.0), Bryan Berezowitz (4.0), Luke Fortner (3.965), Brett Slusher (3.881), Donald Smith (3.690) and David Bouvier (3.564).



#### THREE WILDCATS DO SERVICE WORK IN **ETHIOPIA**

- In May of 2018, three Wildcats, offensive tackle George Asafo-Adjei, offensive guard Bunchy Stallings and long snapper Tristan Yeomans, were chosen by the athletic department to participate in a service/educational trip to the Ethiopia. During the week-long trip, they interacted with residents of impoverished communities, visited and helped paint a preschool, constructed wooden shoe-shining boxes, delivered blankets to widows.
- UK has taken football student-athletes to Ethiopia on a service trip since 2011. Due to

the state department's travel ban to Ethiopia in 2017, the Cats visited the Dominican Republic

2011: Stuart Hines, Danny Trevathan

2012: Mikie Benton, Matt Smith, Larry Warford

2013: Kevin Mitchell, Jonathan George, Avery Williamson

2014: Alvin "Bud" Dupree, Landon Foster, Bravlon Heard

2015: Austin MacGinnis, Marcus McWilson, Alex Montgomery

2016: Greg Hart, De'Niro Laster, Courtney Love

\*2017: Jordan Bonner, C.J. Conrad, Denzil Ware (Dominican Republic)

2018: George Asafo-Adjei, Bunchy Stallings, Tristan Yeomans

#### **ELEVEN-YEAR OLD LUKE KLAUSING SIGNS WITH UK FOOTBALL**

- Head coach Mark Stoops announced the signing of 11-year-old wide receiver Luke Klausing of St. Agnes Catholic School in Louisville, Kentucky to a national letter of intent on
- Klausing was named the newest member the Kentucky football team during an inspirational Team IMPACT Signing Day celebration at Kroger Field. The event was sponsored by Vertex Pharmaceuticals.
- Klausing is one of 30,000 patients in the United States living courageously with cystic fibrosis (CF), a disease predominantly diagnosed in children by the age of 2. He was diagnosed at five days old. By sponsoring Signing Days of children with CF, Vertex Pharmaceuticals helps spread awareness for the disease—and the life-long, positive effects Team IMPACT has on these children.
- Team IMPACT is a national nonprofit that connects children facing serious and chronic illnesses with local college athletic teams, forming lifelong bonds and life-changing outcomes. Through the support of Vertex Pharmaceuticals, children who have CF, like Luke sign with local college athletic teams and become an official member of the team to support the child's physical, social and emotional needs. By being a part of the Kentucky Football program, Luke will attend Wildcats practices, games, team dinners, events and more.
- His bio is located in the Player Bio section of the game notes.

#### **KENTUCKY'S YOUNGSTOWN BOYS**

• As a neighbor of Pittsburgh, a.k.a. Steel City USA, Youngstown, Ohio has a reputation as a blue collar community defined by hard work and relationships forged over generations that are stronger than steel. Kentucky's football program is, in many ways, defined by that bond as it creates a southern alumni club









#### **COUCH NAMED TO COLLEGE FOOTBALL HOF BALLOT**

Former Kentucky quarterback Tim Couch has been named to the 2019 ballot for induction into the College Football Hall of Fame, the National Football Foundation (NFF) & College Hall of Fame announced. Couch is one of 76 players and six coaches from the Football Bowl Subdivision and 100 players and 32 coaches from the divisional ranks.

- A storied name of the Kentucky program, Couch, was the team's quarterback from 1996-98. After giving up his senior season of eligibility, he was drafted as the No. 1 pick by Cleveland in the 1999 NFL Draft. In 1998, the junior quarterback was named a first-team All-American and consensus Southeastern Conference Player of the Year. Couch completed 400 of 553 passes for 4,275 yards and 36 touchdowns and led the nation in pass completions while ranked second in completion percentage, passing yardage and touchdown passes, and fourth in total offense. After guiding the Wildcats to the Outback Bowl, UK's first New Year's Day bowl appearance in 47 years, Couch finished fourth in Heisman Trophy balloting. He was also a finalist for the Davey O'Brien National Quarterback Award as a junior and sophomore. His breakout sophomore campaign featured 363 of 547 passes completed for 3,884 yards and 37 touchdowns while leading the nation in pass attempts, completions, yardage, and completion percentage. Also during his sophomore year, Couch earned second-team All-SEC honors and finished ninth in Heisman voting. He played in seven games as a true freshman, with two starts. Career wise, Couch completed 795 passes on 1,184 attempts for 8,435 yards and 74 touchdowns. The legend ended his career with seven NCAA records, 14 SEC records, and 26 school records
- The announcement of the 2019 Class will be made Monday, Jan. 7, 2019, in Santa Clara, Calif. The city is serving as the host for the CFP National Championship, which will be played later that day at Levi's Stadium.

from Youngstown, the hometown of head coach Mark Stoops and several other key members of the program. Below is a list of staffers and players from Youngstown, Ohio:

Mark Stoops - Head Coach (Cardinal Mooney)

Vince Marrow - Recruiting Coord./Tight Ends (Cardinal Mooney)

Steve Clinkscale - Defensive Backs (Chaney)

Frank Buffano - Director of Operations (Cardinal Mooney)

**Lynn Bowden Jr.** - Wide Receiver (Warren Harding)

Jordan Jones - Linebacker (Cardinal Mooney)

**Tymere Dubose** - Defensive Tackle (Youngstown Christian)

#### **DID YOU KNOW?**

- This is the 128th season of intercollegiate football for Kentucky.
- A picture of longevity, UK Equipment Manager Tom Kalinowski is in his 41st season in that role. A group of former players, staff members and current UK coaches pitched in during the summer of 2017 to surprise him with a new Ford Escape.
- The Kentucky cheerleaders have won an unprecedented 23 national cheerleading championships, including 19 of the last 23, at the annual Universal Cheerleaders Association championships.
- Kentucky is one of only 10 schools that have won an NCAA men's basketball championship while also having a claim on a national championship in football.
- UK is one of only seven universities in the U.S. that have programs in agriculture,

engineering, law, medicine and pharmacy on a single campus.


#### **RICH BROOKS NAMED UK'S LEGEND**

- Former UK head coach Rich Brooks was named to the 2018 AT&T SEC Football Legends class, an assemblage of former football standouts who will be honored at events surrounding the SEC Football Championship Game in Atlanta in December.
- Rich Brooks guided the Kentucky football fortunes for seven years from 2003-09 and is the only head coach in UK history to guide the Wildcats to postseason bowl games in four consecutive years and win three straight bowls. The streak began in 2006 with a stunning upset of Clemson in the Music City Bowl. The 2007 season was highlighted by a Top-10 ranking, a victory over No. 1 (and eventual national champion) LSU and was capped by a bowl victory over Florida State. Following the 2008 season, UK defeated East Carolina in the Liberty Bowl. In his final season in 2009, Brooks was named SEC Coach of the Year by CollegeFootballNews.com. With the Wildcats reflecting the toughness shown by their head coach, in his last four seasons he led UK to 12 fourth-quarter comeback wins. Prior to joining Kentucky, Brooks served as head coach for the St. Louis Rams of the NFL and the University of Oregon.
- The class will be honored at the 2018 SEC Football "Weekend of Champions" Nov. 30-Dec. 1 in Atlanta, Ga, highlighted by the annual SEC Legends Dinner presented by AT&T on Fri., Nov. 30 at the Hyatt Regency in Atlanta. The group will also be recognized prior to the SEC Football Championship Game, which will be held at the new Mercedes-Benz Stadium on Sat., Dec. 1.



## **KROGER FIELD**

On game day, Kroger Field often becomes the third-largest city in Kentucky.



- Since its opening in 1973, Kentucky has played 296 games within the friendly confines of newly-named Kroger Field. UK has a 161-133-4 record (.547), 25-17 under Mark Stoops.
- UK had its first sellout of the season with 63,081 -- third-largest since the 2015 renovation -- for the South Carolina game.
- The second sellout came against Georgia.
   The 63,543 fans set a new record for Kroger Field since the renovation in 2015.
- Since the 1999 expansion, UK has averaged 62,382 fans per game and ranked in the nation's top 30 teams in attendance in 14 of the last 16 season. Both the single game and season attendance record has been broken in recent years.
- The playing surface is named C.M. Newton Grounds at Kroger Field in honor of the former UK Director of Athletics.

#### **KROGER FIELD**

Commonwealth Stadium was renamed to Kroger Field in May of 2017. The agreement-which is between Kroger and JMI Sports, UK's multimedia rights partner-- begins at approximately \$1.85 million annually with a term of up to 12 years. With the partnership, Kroger becomes the Official Fuel Partner of the University of Kentucky and the Official Grocery Partner of Move-In at UK while also providing additional engagement opportunities with UK students. Per the agreement,

Kroger is also the Official Nutrition and Pharmacy Partner of UK Athletics. Kroger Field was transformed into a state-ofthe-art facility after a \$126-million reinvention which was completed prior to the 2015 season. The project was handled by HNTB. The outside of the stadium underwent a dramatic external facelift, receiving a modern look, but one that remained uniquely Kentucky. Inside, the capacity of Kroger Field was reduced over the course of the two-year project to approximately 61,000, but the value of all remaining seats were increased, from the top of the upper deck to front-row seats at midfield. Concourses were revamped and widened throughout the stadium with improved concessions, restrooms and security. Players and coaches reaped the benefits of the new Kroger Field as well, as home-team facilities were built, and a multi-purpose recruiting room hosts future Wildcats on their on-campus visits.

#### **FACTS AND FIGURES**

<u>Seating Capacity:</u> 61,000, including the Commonwealth Suites. New bench-back seating has been installed in the South upper level of Kroger Field.

<u>Playing Field:</u> UK switched from natural grass to synthetic turf for the 2015 season. Other SEC schools with a turf surface are: Arkansas, Mississippi State, Missouri and Vanderbilt.

<u>Video Boards:</u> Video boards by Daktronics measuring at 39 by 79 feet, each, bring a total of 6,162 square feet of video capability. The video boards put UK among the nation's leaders in video square footage. The interior seating bowl also has LED ribbon boards.

<u>Sound System:</u> Sportsound system delivers pounding bass energy, smooth mid- and highrange frequencies, and high-impact entertainment. Components of the sound system include a main speaker cluster behind the end zone, under-balcony speakers and concourse speakers.

#### **GAME DAY EXPERIENCES**

The "Cat Walk" on Talbott Todd Way: With the unveiling of the new \$45 million Kentucky Football Training Facility in August of 2016, the headquarters of the program moved next door to Kroger Field. That means the Cat Walk presented by Chevy will still begin outside Gate 1 two hours and 15 minutes prior to kickoff, but the team roceeds past Gate 1 and between Kroger Field and Nutter Field House which has been dedicated to former Wildcat Talbott Todd (1963-65). Todd, who passed away from ALS in August of 2017, was an avid supporter of the program. From Talbott Todd Way the team will walk to the locker room in the Joe Craft Kentucky Football Training Facility.

<u>Pregame concerts</u>: The Kentucky Football Pregame Concert Series has returned for the 2018 season. Concerts will begin on the stage outside Gate 12 immediately following the Cat Walk and last until 30 minutes prior to kickoff. The Cat Walk takes place two hours and 15 minutes prior to kickoff.

Coca Cola Fan Zone: Fans of all ages, but especially the younger Wildcats, will enjoy playing at the Fan Zone located in Nutter Field House. It will have inflatable games, free posters, face tattoos and more, available two hours before kickoff.

# TOP ATTENDANCES FOR KROGER FIELD

- l. 63,543 Georgia, 2018
- 2. 63,407 Auburn, 2015
- 3. 63,380 EKU, 2015
- 4. 63,081 South Carolina, 2018
- 5. 63,040 Florida, 2015







## WHEN WAS THE LAST TIME ...

#### **KENTUCKY**

SCORED 40 POINTS: 48 VS. MURRAY STATE, SEPT. 15, 2018

Scored 50 points: 62 vs. New Mexico State, Sept. 17, 2016

Scored 60 points: 62 vs. New Mexico State, Sept. 17, 2016

Scored 70 points: 77 vs. Texas El-Paso, Sept. 7, 2002

Scored 80 points: 83 vs. North Dakota, Nov. 18, 1950

Shut Out an Opponent: vs. Miami (42-0), Sept. 5, 2009

SHUT OUT AN OPPONENT IN THE 2ND HALF: AT MISSOURI, OCT. 27, 2018

SCORED ON FIRST SERIES: TD, AT MISSOURI, OCT. 27, 2018

Scored on first play from scrimmage of game: at Louisville, Nov. 26, 2016

SCORED A TD ON FIRST SERIES: VS. MURRAY STATE, SEPT. 15, 2018 HAD 25 FIRST DOWNS: 28 VS. MISSISSIPPI STATE, SEPT. 22, 2018

Had 30 First Downs: 30 vs. Mississippi State, Oct. 25, 2015

HAD 250 YARDS RUSHING: 280 VS. VANDERBILT, OCT. 20, 2018

HAD 300 YARDS RUSHING: 303 AT FLORIDA, SEPT. 8, 2018

Had 400 yards rushing: 443 vs. Tennessee, Nov. 13, 2016

Had below 50 yards rushing: 48 vs. Florida, Sept. 28, 2013

Had 300 yards passing: 352 at Louisville, Nov. 26, 2016

Had 400 yards passing: 401 vs. Mississippi State, Oct. 25, 2014

HAD BELOW 50 YARDS PASSING: 18 VS. VANDERBILT, OCT. 20, 2018

Had 300 yards rushing and passing: (381/311) vs. New Mexico State, Sept. 17, 2016

HAD 500 YARDS TOTAL OFFENSE: 528 VS. MURRAY STATE, SEPT. 15, 2018

Had 600 yards total offense: 635 vs. Tennessee, Nov. 13, 2016 HAD BELOW 200 YARDS TOTAL OFFENSE: 178 AT TEXAS A&M, OCT. 6, 2018

HELD OPP. BELOW 100 YARDS RUSHING: 84, AT MISSOURI, OCT. 27, 2018

Held opp. below 50 yards rushing: 13 vs Eastern Michigan, Sept. 30, 2017

Held opp. below 100 yards passing: 27 vs. Austin Peay, Nov. 19, 2016

Held opp. below 50 yards passing: 27 vs. Austin Peay, Nov. 19, 2016

Held opponent below 200 yards total offense: 139 vs. Vanderbilt, Sept. 27, 2014

Held opp. below 100 yards total offense: 91 vs. Vanderbilt, Nov. 16, 1996

Recorded a safety: at Mississippi State, Nov. 24, 2013

Recorded zero penalties: vs. Auburn, Oct. 17, 2009

HAD A PLAYER WITH 30 RUSH ATTEMPTS: 32 BY BENNY SNELL VS. VANDERBILT, OCT. 20, 2018

HAD A PLAYER RUSH FOR 100 YARDS: BENNY SNELL (169) VS. VANDERBILT, OCT. 20, 2018

HAD 2 PLAYERS RUSH FOR 100 YARDS: BENNY SNELL (175) AND TERRY WILSON (105) AT **FLORIDA, SEPT. 8, 2018** 

Had 2 players rush for 175 yards or more: Benny Snell (192) and Boom Williams (182) vs. Missouri, Oct. 29, 2016

HAD 2 PLAYERS RUSH FOR 100 YARDS OR MORE IN CONSECUTIVE GAMES: BENNY SNELL AND A.J. ROSE VS. CENTRAL MICHIGAN (SEPT. 1, 2018); SNELL AND TERRY WILSON AT FLORIDA (SEPT. 8, 2018).

HAD A PLAYER RUSH FOR 100 YARDS IN CONSECUTIVE GAMES: BENNY SNELL (VS. CENTRAL MICHIGAN, 9/1/18, AND AT FLORIDA, 9/8/18)

Had a player rush for 100 yards in four consecutive games: Derrick Locke, 2010

Had a true freshman rush for 100 yards: 152 by Benny Snell vs. Austin Peay, Nov. 19, 2016

Had a player rush for 200 yards: 211, Benny Snell vs. Louisville, Nov. 25, 2017 Had 4 players with 50+ yards rushing in the same game: 5 vs. Tennessee, Nov. 12, 2016

HAD A PLAYER WITH 3 RUSHING TOUCHDOWNS: 3 BY BENNY SNELL VS. MISSISSIPPI STATE, SEPT. 22, 2018

HAD A PLAYER WITH 4 RUSHING TOUCHDOWNS: 4 BY BENNY SNELL VS. MISSISSIPPI STATE, **SEPT. 22, 2018** 

Had a player with 50 pass attempts: 60 by Maxwell Smith, vs. WKU, Sept. 15, 2012

Had a player with 60 pass attempts: 60 by Maxwell Smith, vs. WKU, Sept. 15, 2012

Had a player with 30 pass completions: 37 by Maxwell Smith, vs. WKU, Sept. 15, 2012

Had a player with 300 passing yards: 338 by Stephen Johnson at Louisville, Nov. 26, 2016

Had 2 players pass for 100 yards: Maxwell Smith (109), Jalen Whitlow (105) vs. Louisville, Sept. 14, 2013

Had a player with 3 or more touchdowns passes: 3 by Stephen Johnson vs. Florida, Sept. 23, 2017

Had a player with 2 passing touchdowns and 2 rushing touchdowns: Patrick Towles, vs. Mississippi State, Oct. 25, 2014

HAD A PLAYER WITH 10+ RECEPTIONS: 13 BY LYNN BOWDEN JR. AT MISSOURI, OCT. 27, 2018 HAD A PLAYER WITH 100 YARDS RECEIVING: 166 BY LYNN BOWDEN JR. AT MISSOURI, Ост. 27, 2018

Had a player with consecutive 100-yard receiving games: Jeff Badet, 2 (10/22-10/29/16) Had 2 players with 100 yards receiving: 116 by Matt Roark and 102 by La'Rod King, vs. Ole Miss, Nov. 5, 2011

Had a player with 3 touchdown receptions: 3 by C.J. Conrad vs. New Mexico State, Sept. 17, 2016

Had a player with 100 rushing and 100 receiving yards in the same game: Rafael Little (132 rushing, 114 receiving) vs. Vanderbilt, Nov. 11, 2006

HAD A 100-YARD PASSER AND A 100-YARD RUSHER IN THE SAME GAME: TERRY WILSON (151 PASSING YARDS, 105 RUSHING) VS. FLORIDA, SEPT. 22, 2018

Had a 100-yard rusher and a 100-yard receiver in the same game: Benny Snell (117

rush), Garrett Johnson (111 receiving), vs. Missouri, Oct. 7, 2017

Had a player score a TD by rushing and receiving in the same game: Boom Williams vs. Missouri, Oct. 29, 2016

Had a player throw a TD pass and score a rushing and receiving TD in the same game: Randall Cobb vs. Auburn, Oct. 9, 2010

Had a player throw at least two TD passes and score a rushing TD in consecutive games: Patrick Towles in 2015

Had a player throw a TD pass, score a receiving TD and score on a punt return for a TD in the same game: Randall Cobb vs. WKU, Sept. 11, 2010

Had a player return a kickoff for a TD: Derrick Locke (100 yards) vs. Louisville, Sept. 19, 2009 HAD A PLAYER RETURN A PUNT FOR A TD: LYNN BOWDEN JR. (67 YARDS) AT MISSOURI,

Ост. 27, 2018 Had a player return an interception for a TD: Marcus McWilson, 45 yards, vs.

Mississippi State, Oct. 22, 2016 HAD A PLAYER RECOVER/RETURN A FUMBLE FOR A TD: DARIUS WEST, AT TEXAS A&M (40 YARDS), SEPT. 8, 2018

Had two defensive TDs in the same game: Mike Douglas (fumble) and Fred Tiller (interception) vs. Louisville, Nov. 29, 2014

HAD A PLAYER RECOVER TWO FUMBLES IN ONE GAME: JOSH ALLEN VS. GEORGIA, NOV. 3, 2018

Had a player block a punt: Josh Paschal vs. Eastern Michigan, Sept. 30, 2017

HAD A PLAYER BLOCK A FIELD GOAL: DARIUS WEST AT MISSOURI, OCT. 27, 2018

Had a player block a PAT: Lonnie Johnson Jr. vs. E. Kentucky, Sept. 9, 2017

Had a player return a blocked FG for a TD: David Jones (57 yards) vs. Vanderbilt, Nov. 15, 2008

Had a player return a blocked punt for a TD: Andrew Hopewell (6 yards), vs. Arkansas, Nov. 1, 2006

Had a player score a TD on a fake field goal: Joe Mansour (25 yards), vs. Florida, Sept. 28, 2013

Had a field goal of 50 yards or more: Austin MacGinnis (53 yards) vs. Missouri, Oct. 7,

PLAYED AN OVERTIME GAME: AT TEXAS A&M, OCT. 6, 2018 - (L, 14-20)

Won an overtime game: vs. EKU, Oct. 3, 2015 - (W, 34-27)

WON A GAME ON THE LAST PLAY OF REGULATION AS TIME EXPIRED: 15-14 AT MISSOURI, OCT. 27, 2018 (2-YARD TD PASS)

#### **OPPONENT**

Scored 40 points: 44 by Louisville, Nov. 25, 2017

Scored 50 points: 52 by Tennessee, Oct. 31, 2015

SCORED 10 OR LESS POINTS: 7 BY VANDERBILT, OCT. 20, 2018

Shut Out Kentucky: 0-40 by Vanderbilt, Nov. 3, 2012

SHUT OUT KENTUCKY IN 2ND HALF: BY SOUTH CAROLINA, SEPT. 29, 2018

RUSHED FOR 300 YARDS: 331 BY GEORGIA, NOV. 3, 2018

Passed for 300 yards: 308 by Vanderbilt, Nov. 11, 2017

Had 500 yards of total offense: 562 by Louisville, Nov. 25, 2017

Recorded a safety: Louisville, Aug. 31, 2008

Blocked a Kentucky punt: Southern Miss, Sept. 3, 2016

Blocked a Kentucky field goal: Florida, Sept. 25, 2010

Blocked a Kentucky PAT: at Vanderbilt, Nov. 16, 2013

Had a player with 30 rush attempts: 32, Justin Jackson (Northwestern), Dec. 29, 2017 HAD A PLAYER WITH 100 YARDS RUSHING: 156, D'ANDRE SWIFT, 115 ELIJAH HOLIFIELD

(GEORGIA), Nov. 3, 2018

Had a player with 200 yards rushing: 252 by Anthony Dixon (MSU), Oct. 31, 2009 HAD TWO PLAYERS WITH 100 YARDS RUSHING: 156, D'ANDRE SWIFT, 115, ELIJAH HOLFIELD

(GEORGIA), Nov. 3, 2018 Had a player with 40 pass attempts: 43 by Kyle Shurmur (Vanderbilt, Nov. 11, 2017)

Had a player with 25 pass completions: 30 by Kyle Shurmur (Vanderbilt, Nov. 11, 2017) Had a player with 300 yards passing: 308 by Kyle Shurmur (Vanderbilt, Nov. 11, 2017) Had two players with 100 yards passing: 183 by Aaron Murray and 189 by Hutson

Mason (Georgia), Nov. 23, 2013 Had a player with 10 pass receptions: 10, Ryan Markush (EKU), Sept. 9, 2017 Had a player with 100 yards receiving: 129, Emanuel Hall (Missouri), Oct. 7, 2017 Had a player with 200 yards receiving: 216 by Demarcus Robinson (Florida), Sept. 13, 2014

Had two players with 100 yards receiving: 111, Korey Robertson and 103, Quez Watkins (Southern Miss), Sept. 2, 2017

Had a player return a kickoff for a TD: Evan Berry (UT), 100 yards, Oct. 31, 2015 Had a player return a punt for a TD: Cameron Sutton (UT), 84 yards, Oct. 31, 2015 Had a player return a blocked FG for a TD: Neiko Thorpe (69 yards) vs. Auburn, Oct. 17, 2009 Had a player return a blocked punt for a TD: Chris Rainey (23 yards) vs. Florida,

Sept. 26, 2009 Had a player return an interception for a TD: Kyle Queiro (Northwestern), 26 yards, Dec. 29, 2017

HAD A PLAYER RETURN A FUMBLE FOR A TD: DEVONNI REED (CENTRAL MICHIGAN), 20 YARDS, SEPT. 1, 2018



## **HEAD COACH MARK STOOPS / SIXTH SEASON / IOWA, 1989**



Mark Stoops likes to challenge his team to do things that have never been done at the University of Kentucky, or, haven't been done in a long time. His Wildcats are responding nicely to that challenge.

Since Stoops took over as coach of the Cats in 2013, UK is the only school in the nation that has tied or improved its win total in each of the last six seasons.

That steady progression has culminated in multiple achievements:

- In 2016 and '17, UK posted consecutive seven-win seasons, along with 4-4 records in the Southeastern Conference. It's the first time UK has won seven games and finished at least .500 in the league in back-to-back seasons in 40 years.
- The Wildcats placed second in the SEC Eastern Division in 2016 and 2018, the team's best finishes since the league split into divisions in 1992.
- UK's 2016-17 bowl appearances mark only the fifth time in school history that the school has earned bowl bids in at least two consecutive seasons.
- UK won three road games last season, the first time that has happened since 2009.
- Since 2016, the Wildcats are 10-5 in games decided by eight points.

The methodical advancement made by Stoops' teams is a reflection of the coach's rock-steady work ethic, tireless recruiting, and ability to adapt.

Stoops' ability to adjust when necessary shone its brightest at the beginning of the 2016 season. After losing the first two games of the schedule, and seeing his starting quarterback out for the season with an injury, and seeing his defense struggle in the early stages, Stoops didn't retreat. The Wildcat coach chose determination over despair and went back to work.

Stoops re-tooled the offense with then-backup quarterback Stephen Johnson, going to a more physical, ground-based attack. With a history of success as a defensive coordinator, Stoops returned to his roots by becoming more involved with the planning and play-calling on that side of the ball.

The results? The Wildcats went 7-3 in the last 10 regular-season games, topped by a win at No. 11-ranked Louisville and their inaugural appearance in the TaxSlayer Bowl. Stoops was named SEC Coach of the Year runner-up by Athlon Sports.

Returning the Wildcats to the bowl scene again last season, Stoops' progress at Kentucky continues his history of coaching success.

Stoops came to Kentucky from Florida State, where he was defensive coordinator from 2010-12. He inherited a unit a unit ranked 108th in the nation in total defense and turned it into one of the nation's best. In the 2012 season, the Seminoles were second in the nation in total defense, allowing 254.1 yards per game, and sixth nationally in scoring defense at 14.7 points per game. Playing well against the run and the pass, FSU was third in the country in



## **STOOPS AND CO. MAKING A HIT IN RECRUITING**

In just five seasons at the helm of the Kentucky football program, head coach Mark Stoops and his staff have been making noise on the recruiting trail. Kentucky's five classes under Stoops have ranked in the top 50 by all four major recruiting services. Below is a look at UK's recruiting success under Stoops and Co.

Outlet	2013	2014	2015	5016	2017	2018
Rivals	#29	#17	#35	#29	#26	#30
ESPN	#36	#20	#43	#34	#30	#36
247Sports	#41	#23	#38	#34	#29	#38
Scout.com	#38	#21	#45	#39	#35	#44

rushing defense and led the nation in pass defense. FSU led the ACC in seven defensive categories. Stoops also coached the defensive backs under head coach Jimbo Fisher.

Eight Seminoles on defense earned 2012 All-ACC honors, including four first-team selections, highlighted by one of the nation's top defensive end duos in Bjoern Werner and Cornellius Carradine, who combined for 24 sacks and 31 tackles for loss. Werner was a finalist for the 2012 Bronko Nagurski Award as the National Defensive Player of the Year and was among the national leaders in sacks with 13. Stoops also coached cornerback Ronald Darby to ACC Defensive Rookie of the Year.

The Seminoles' prowess was a continuation of the 2011 season, when Stoops' defenders led the nation in fewest yards allowed per carry (2.3), ranked fourth in the nation in total defense (275 yards per game), second in rushing defense (82.7 ypg), fourth in scoring defense (15.1 points per game), and eighth in tackles for loss (8.6 per game) and quarterback sacks (3.1 per game). FSU led the ACC in eight defensive categories.

Stoops overhauled the Florida State defense in 2010, his first season as defensive coordinator. The Seminoles gave up 19.6 points per game, third-best in the ACC and 20th nationally. FSU ranked 42nd nationally in total defense that season; in contrast, the team was 108th nationally in total defense and 94th in scoring defense in 2009, the year before Stoops' arrival. FSU improved its overall defense by more than 80 yards per game, primarily by limiting opponents to 75 fewer rushing yards per game. The Seminoles ranked third in the nation in quarterback sacks and were 21st in tackles for loss. In the secondary, Stoops coached Xavier Rhodes to ACC Defensive Rookie of the Year honors and National Defensive Freshman of the Year accolades.

During Stoops' three seasons, FSU went 10-4, 9-4 and 12-2, including wins over South Carolina in the 2010 Chick-fil-A Bowl, Notre Dame in the 2011 Champs Sports Bowl and Northern Illinois in the 2013 Orange Bowl.

Stoops was defensive coordinator and DBs coach at Arizona from 2004-09, working for his brother, Mike, who was head coach of the Wildcats. During Mark's time there, Arizona's

records improved steadily, going 3-8, 3-8, 6-6, 5-7, 8-5 and 8-5. The Wildcats advanced to the Las Vegas Bowl and Holiday Bowl during the last two years. Mark and Mike are also brothers of Bob Stoops, retired in 2017 after 18 years as the Sooners' head coach. The eldest Stoops brother, Ron Jr., is special teams coordinator at Youngstown State.

Stoops inherited an Arizona unit that was 109th in the nation in total defense and 107th in scoring defense in 2003, the year before he arrived. By the end of his term at Arizona, the Wildcats ranked in the nation's top 25 in total defense his final two seasons and ranked as high as 33rd in scoring defense.

Prior to Arizona, Stoops coached the defensive backs three years at Miami (Fla.). The 2001 national champion Hurricanes led the nation in pass efficiency defense, scoring defense and turnover margin. That team also established a school record with 27 interceptions and 45 total takeaways.

Stoops' 2002 secondary led the nation in pass defense and pass efficiency defense. Despite having to replace all four starters in the defensive backfield, the 2003 team led the nation in pass defense. In his three seasons, Miami went 35-3, including the 12-0 Rose Bowl title campaign, plus appearances in the Fiesta and Orange bowls. Ten Miami defensive backs who played at least one season under Stoops were eventually selected in the National Football League draft – seven in the first round.

Stoops got his first experience in leading a defense as co-defensive coordinator at Houston in the 2000 season. He coached the secondary at Wyoming from 1997-99 and the Cowboys notched three straight winning seasons. A highlight of his time there was a school-record 24 interceptions in the '97 season. His first full-time coaching job was in 1996 at South Florida, helping USF in the start-up of its program before the Bulls had their first kickoff in '97.

Stoops has recruited and developed numerous outstanding defensive backs, many of whom went on to National Football League careers. Among the notables are Antoine Cason and Michael Johnson at Arizona, Miami's Philip Buchanon, Kelly Jennings, Brandon Meriweather, Ed Reed, Antrel Rolle, Mike Rumph and Sean Taylor and Wyoming's Brian Lee.

#### Most Wins By A Head Coach, School History

- 1. 60 Paul "Bear" Bryant (1946-1953)
- 2. 47 Fran Curci (1973-1981)
- 3. 41 Jerry Claiborne (1982-1989)
- 4. 41 Blanton Collier (1954-1961)
- 5. 39 Rich Brooks (2003-2009)
- 6. 33 Mark Stoops (2013-Present)
- 7. 32 Harry Gamage (1927-1933)
- 8. 26 Bill Curry (1990-1996)

#### Most Wins By A Head Coach At Kroger Field

- 1. 32 Jerry Claiborne (1982-1989)
- 2. 29 Fran Curci (1973-1981)
- 3. 25 Mark Stoops (2013-Present)
  - 25 Rich Brooks (2003-2009)
- 5. 21 Bill Curry (1990-1996)

## **STOOPS VS. ALL OPPONENTS**

Opponent	Record
Alabama	0-2
Alabama State	1-0
Auburn	0-1
Austin Peay	1-0
Central Michigan	1-0
Charlotte	1-0
Eastern Kentucky	2-0
Eastern Michigan	1-0
Florida	1-5
Georgia	0-6
Georgia Tech	0-1
Louisiana-Lafayette	1-0
Louisiana-Monroe	1-0
Louisville	1-4
LSU	0-1
Miami (Ohio)	1-0
Mississippi State	2-4
Missouri	4-2
Murray State	1-0
New Mexico State	
Northwestern	0-1
Ohio	1-0
Ole Miss	0-1
South Carolina	5-1
Southern Miss	1-1
Tennessee	1-5
Tennessee-Martin	
Texas A&M	0-1
Vanderbilt	4-2
Western Kentucky	0-1
Totals:	33-39

Stoops was raised in Youngstown, Ohio. As did brothers Bob and Mike, Mark played in the secondary at the University of Iowa for Hall of Fame coach Hayden Fry. He participated in four bowl games as a player. Fry hired Stoops as a graduate assistant coach at Iowa in the 1990 and '91 seasons. The Hawkeyes won the 1990 Big Ten title and played in the Rose Bowl, duplicating feats Stoops also achieved as a player. Stoops went on to coach four years in high school before entering the collegiate ranks.

Mark and his wife, Chantel, have two sons, Will and Zack.



Year	School	Position	W-L	Bowl
1990	Iowa	Graduate Assistant	8-4	Rose
1991	Iowa	Graduate Assistant	10-1-1	Holiday
1992-95	Nordonia HS	Defensive Backs		
1996	South Florida	Defensive Backs	0-0	
1997	Wyoming	Defensive Backs	7-6	
1998	Wyoming	Defensive Backs	8-3	
1999	Wyoming	Defensive Backs	7-4	
2000	Houston	Co-Defensive Coord., Safeties	3-8	
2001	Miami (Fla.)	Defensive Backs	12-0	Rose
2002	Miami (Fla.)	Defensive Backs	12-1	Fiesta
2003	Miami (Fla.)	Defensive Backs	11-2	Orange
2004	Arizona	Defensive Coordinator, DBs	3-8	
2005	Arizona	Defensive Coordinator, DBs	3-8	
2006	Arizona	Defensive Coordinator, DBs	6-6	
2007	Arizona	Defensive Coordinator, DBs	5-7	
2008	Arizona	Defensive Coordinator, DBs	8-5	Las Vegas
2009	Arizona	Defensive Coordinator, DBs	8-5	Holiday
2010	Florida State	Defensive Coordinator, DBs	10-4	Chick-fil-A
2011	Florida State	Defensive Coordinator, DBs	9-4	Champs Sports
2012	Florida State	Defensive Coordinator, DBs	12-2	Orange
2013	Kentucky	Head Coach	2-10	
2014	Kentucky	Head Coach	5-7	
2015	Kentucky	Head Coach	5-7	
2016	Kentucky	Head Coach	7-6	TaxSlayer
2017	Kentucky	Head Coach	7-6	Music City

## STOOPS' IMPROVEMENTS **AS DEFENSIVE COORDINATOR**

\* indicates the season before Stoops arrived

ARIZONA - NATIONAL RANKINGS						
	Total Defense	Scoring Defense	Rush Defense	Pass Defense	Pass Efficiency Def.	
2003*	109	107	84	112	112	
2004	61	55	30	101	83	
2005	86	64	93	72	66	
2006	49	35	42	69	62	
2007	53	59	47	71	33	
2008	24	33	39	23	14	
2009	25	53	29	33	37	

FLORIDA STATE - NATIONAL RANKINGS					
	Total Defense	Scoring Defense	Rush Defense	Pass Defense	Pass Efficiency Def.
2009*	108	94	108	77	110
2010	42	20	29	71	37
2011	4	4	2	20	25
2012	2	7	4	6	4





## **ASSISTANT COACHES**

## STEVE CLINKSCALE

#### **DEFENSIVE BACKS**

Clinkscale has two safeties and three cornerbacks who started at least five games last season, along with several additional returning lettermen. Senior safety Mike Edwards was named first-team All-SEC by Phil Steele's College Football after intercepting four passes and leading the SEC's defensive backs in tackles for the second season in a row.

2001-06	Ashland	Defensive Backs
2007	Ashland	Linebackers
2008	Western Carolina	Defensive Backs
2009	Toledo	Cornerbacks
2010-11	Toledo	Special Teams Coordinator, Cornerbacks
2012	Illinois	Cornerbacks
2013-14	Cincinnati	Defensive Backs
2015	Cincinnati	Co-Defensive Coordinator, Defensive Backs
2016-present	Kentucky	Defensive Backs



## **EDDIE GRAN**

## ASSISTANT HEAD COACH FOR OFFENSE/RUNNING BACKS

Under Gran's leadership, UK had more than 2,000 rushing yards and 2,000 passing yards in both 2016 and 2017, the first time in school history that UK has done that in back-to-back seasons. Gran guided Benny Snell to 1,333 rushing yards and 19 touchdowns last season, setting several school records en route to first-team AP All-SEC honors.

1987-88	California Lutheran	Wide Receivers
1989	Southeast Missouri	Running Backs
1989	East Carolina	Graduate Assistant
1990-91	Miami (Fla.)	Graduate Assistant
1992-93	Cincinnati	Wide Receivers
1994	Idaho State	Wide Receivers
1995-98	Ole Miss	Special Teams Coordinator, Running Backs
1999-2008	Auburn	Special Teams Coordinator, Running Backs
2009	Tennessee	Special Teams Coordinator, Running Backs
2010-12	Florida State	Associate Head Coach, Offensive Coordinator, Running Backs
2013-15	Cincinnati	Offensive Coordinator, Running Backs
2016-present	Kentucky	Assistant Head Coach for Offense, Running Backs



Matt House



Eddie Gran



## DEAN HOOD

## SPECIAL TEAMS COORDINATOR/ DEFENSIVE BACKS

Hood has a long history of coaching defensive backs and will work with Steve Clinkscale and that group this season. Hood's special teams blocked three kicks last season, two of which were crucial plays in Wildcat wins. UK special teams did not allow any blocked kicks nor allow a punt or kickoff return for a touchdown. Under Hood's tutelage, LB Josh Allen and DE/LB Denzil Ware earned All-SEC recognition.

1987-88	Fairmont (W.Va.)	Secondary Coach
1989	Colgate	Assistant Secondary Coach
1990-93	Glenville State (W.Va.)	Defensive Coordinator/Assistant Head Coach
1994-96	Eastern Kentucky	Secondary Coach
1997-98	Eastern Kentucky	Defensive Coordinator/ Secondary Coach
1999-2000	Ohio	Secondary Coach
2001-07	Wake Forest	Defensive Coordinator/Secondary Coach
2008-15	Eastern Kentucky	Head Coach
2016	Charlotte	Assistant Head Coach/Special Teams Coordinator/Tight Ends
2017	Kentucky	Special Teams Coord./Outside Linebackers
2018-present	Kentucky	Special Teams Coord./Defensive Backs



## MATT HOUSE

# DEFENSIVE COORDINATOR/ INSIDE LINEBACKERS

in his first season as defensive coordinator, House's unit kept six opponents under 100 rushing yards, the first time UK has done that since 1949. UK improved in points allowed and third-down efficiency last season. House must replace departed middle linebacker Courtney Love, but returns weakside linebacker Jordan Jones, who earned All-SEC honors in 2016 .

2001-02	Michigan State	Graduate Assistant, Secondary
2003-04	North Carolina	Defensive Assistant
2005	Gardner-Webb	Defensive Line
2006-07	Buffalo	Defensive Backs, Recruiting Coordinator
2008	Carolina Panthers	Special Teams Assistant, Strength and Conditioning Assistant
2009-11	St. Louis Rams	Quality Control, Def. Assistant Linebackers
2009-11 2012	St. Louis Rams Pittsburgh	Quality Control, Def. Assistant Linebackers Secondary
2012	Pittsburgh	Secondary
2012 2013-14	Pittsburgh Pittsburgh	Secondary Defensive Coordinator





## DARIN HINSHAW

## CO-OFFENSIVE COORDINATOR/ QUARTERBACKS

Hinshaw has worked with Eddie Gran on an offense that has generated 2,000 rushing yards and 2,000 passing yards in back-to-back seasons, the first time in school history that has been accomplished. Hinshaw is working to develop a talented but inexperienced group of quarterbacks to replace two-year starter Stephen Johnson.

1999	Central Florida	Graduate Assistant
2000	Central Florida	Quarterbacks
2001-02	Middle Tennessee	Running Backs
2003-05	Middle Tennessee	Co-Offensive Coordinator
2006	Georgia Southern	Offensive Coordinator, Quarterbacks
2007-09	Memphis	Wide Receivers
2010-11	Tennessee	Quarterbacks
2012	Tennessee	Wide Receivers
2013-15	Cincinnati	Passing Game Coordinator, Quarterbacks
2016-present	Kentucky	Co-Offensive Coordinator, Quarterbacks



# DERRICK **Leblanc**DEFENSIVE LINE

LeBlanc's young defensive line played a key role in helping UK hold six opponents under 100 rushing yards, the first time UK has accomplished that feat since 1949. UK also improved points allowed and third-down efficiency last season. With no senior starters a year ago, the Wildcat line should continue to improve when looking ahead to 2018.



## VINCE MARROW

## TIGHT ENDS/ RECRUITING COORDINATOR

Marrow returns senior C.J. Conrad, who caught 16 passes and led the Wildcats with four touchdown receptions while receiving third-team All-SEC honors from Phil Steele's College Football. Marrow will work to develop depth at the position in 2018.

2005-06	Berlin (NFL Europe)	Tackles, Tight Ends
2006-07	Rhein (NFL Europe)	Tackles, Tight Ends
2008	Toledo	Tight Ends
2009	Holland HS	Head Coach
2010	Omaha (United Football League)	Tight Ends
2011-12	Nebraska	Graduate Assistant / Tight Ends
2013	Kentucky	Tight Ends
2014-present	Kentucky	Tight Ends, Recruiting Coordinator



## JOHN SCHLARMAN

## OFFENSIVE LINE

Schlarman's line paved the way for Benny Snell to rush for 1,333 yards and a school-record 19 touchdowns last season. Five players, center Drake Jackson, guards Bunchy Stallings and Logan Stenberg, and tackles George Asafo-Adjei and Landon Young, have been full or part-time starters during their careers.

1998-99	Bourbon County HS	Defensive Line
2000-01	Kentucky	Graduate Assistant / Offensive Line
2002	Kentucky	Graduate Assistant / Tight Ends, Offensive Line
2003-04	Campbell County HS	Head Coach
2005-06	Newport HS	Head Coach
2007-09	Troy	Offensive Line
2010-12	Troy	Offensive Line, Running Game Coordinator
2013-present	Kentucky	Offensive Line



## MICHAEL SMITH

#### **WIDE RECEIVERS**

A 25-year coaching veteran, Smith has inherited a relatively young group of receivers following the departure of three key wideouts from last season. Dorian Baker, a starter in 2015-16, returns after missing last season because of injury. He has 88 career receptions. Junior Tavin Richardson caught 27 passes a year ago.

1993	Kansas State	Student Assistant
1995-96	Kansas State	Graduate Assistant
1997-2005	Kansas State	Running Backs
2006	Rice	Running Backs
2007	Arizona	Running Backs
2008	Arizona	Inside Wide Receivers
2009-12	Kansas State	Wide Receivers
2013-17	Arkansas	Wide Receivers
2018-present	Kentucky	Wide Receivers



## BRAD WHITE

## **OUTSIDE LINEBACKERS**

White joined the staff in February after spending six seasons with the NFL's Indianapolis Colts. Senior Josh Allen, an All-SEC pick a year ago, will lead this group into the 2018 season while White works to develop a set of young, talented outside backers.

2007-08	Wake Forest	Defensive Graduate Assistant
2009	Murray State	Safeties
2010-11	Air Force	Inside Linebackers
2012-13	Indianapolis (NFL)	Defensive Quality Control
2014	Indianapolis (NFL)	Assistant Linebackers
2015-17	Indianapolis (NFL)	Outside Linebackers
2018-present	Kentucky	Outside Linebackers







#### KENTUCKY 35, CENTRAL MICHIGAN 20

#### SEPT. 1. 2018 • LEXINGTON, KY KROGER FIELD (49.138)



Looking ripe for an upset because it kept coughing up the football, Kentucky eventually tightened its grip on it as well as Central Michigan.

The Wildcats' depth on both sides of the ball also helped them avoid a potential disaster.

A.J. Rose and Benny Snell, Jr. each rushed for two touchdowns, Gunnar Hoak came off the bench to throw the go-ahead TD pass and Kentucky overcame four first-half turnovers to beat Central Michigan 35-20 in its season opener.

For a while the upset-minded Chippewas seemed poised to make the Wildcats their third Power Five victim in as many

seasons by building a 17-7, second-quarter lead and scoring all their points off two interceptions and two fumbles. Kentucky rallied with two TDs over the final four minutes of the half, including Hoak's 24-yard scoring pass to David Bouvier for a 21-20 edge with 14 seconds remaining.

Kentucky shut out CMU from there, limiting the Mid-American Conference team to 97 second-half yards while outgaining them 427-255 overall to improve to 7-0 in the series.

The Wildcats' offense in particular used strength in numbers to overcome those self-inflicted setbacks.

Snell had TD runs of 52 and 11 yards to finish with 125 yards rushing on 20 attempts. Rose, a sophomore, rushed for TDs of 55 and 4 yards on the way to 104 on eight carries and his first career 100-yard game as Kentucky dominated the ground game 299-118.

Hoak meanwhile demonstrated why it's good to have an able backup with a gutsy bailout after starter Terry Wilson left the game with a shoulder injury sustained while throwing his second interception. The sophomore led Kentucky 71 yards in 41 seconds and hit Bouvier down the middle for his first career TD that shifted momentum for good.

Stoops sidestepped a question about using both QBs next week at Florida but stressed the importance of having them ready after seeing it pay off when Kentucky needed it.

#### SCORING SUMMARY

Central Michigan	3	17	0	0	-	20
Kentucky	7	14	7	7	-	35

03:16 CMU - ARMSTRONG, M. 26 yd field goal, 7-41 2:57 3 - 0 1st

01:20 UK - Asim Rose 55 yd run (Miles Butler kick), 4-76 1:49 3 - 7

05:51 CMU - GWILLY, K. 4 yd run (ARMSTRONG, M. kick), 14-80 7:03 10 - 7 05:33 CMU - REED, Devonni 20 yd fumble rec (ARMSTRONG, M. kick) 17 - 7 04:00 UK - Benny Snell 52 yd run (Miles Butler kick), 6-76 1:24 17 - 14

01:01 CMU - ARMSTRONG, M. 22 yd field goal, 4-6 0:28 20 - 14 00:14 UK - David Bouvier 24 yd pass from Gunnar Hoak (Miles Butler kick), 6-71 0:41 20 - 21

04:01 UK - Benny Snell 11 yd run (Miles Butler kick), 3-40 1:16 20 - 28 3rd

14:53 UK - Asim Rose 4 yd run (Miles Butler kick), 6-58 2:10 20 - 35

TEAM STATISTICS	CMU	UK
First Downs	11	27
Rush Att./Net Rush	39/118	43/299
Passing C/A/I	17/27/0	15/27/2
Offensive Plays	66	70
Total Offense	255	427
Fumbles/Lost	1/0	5/2
Penalties/Yards	12/106	3/40
Punts/Average	9/46.7	4/50.0
Third-Down Conv.	6 of 18	7 of 13
Time of Possession	31:52	28:08

#### INDIVIDUAL STATISTICS

#### RUSHING (ATT.-YD.-TD)

CMU - Poljan 16-47, Ward 11-36, Gwilly 10-26-1

UK - Snell 20-125-2, Rose 8-104-2

#### PASSING (COMP-ATT-INT-YARDS-TD)

CMU - 17-27-0-137-0

UK - Wilson 11-18-2-78-0. Hoak 4-9-0-50-1

#### RECEIVING (REC-YARDS-TD)

CMU - Cole 4-51, Childress 2-23, Gwilly 2-16, Sabbagh 2-11, Raimann 2-11, Cossou 2-10 UK - Bowden 5-17, Bouvier 3-48, Conrad 3-9

#### **TACKLES**

CMU - Reed 14. Apsev 7 UK - Daniel 11, Allen 10

## KENTUCKY 27, #25 FLORIDA 16



## SEPT. 8. 2018 • GAINESVILLE, FLA. BEN HILL GRIFFIN STADIUM (80.651)



Benny Snell, Jr. rushed for 175 yards as Kentucky ended a 31-year losing streak against Florida, topping the Gators 27-16 in Gainesville.

Quarterback Terry Wilson completed 11 of 16 passes for 151 yards and a pair of touchdowns, while also rushing for 105 vards and a score.

The win was Kentucky's first over Florida since 1986, and the Cats' first win in Gainesville since 1979.

After the Kentucky defense forced Florida to punt on the opening possession of the game, the Wildcats got on the board. The Cats covered 91 yards in nine plays, capped by a

29-vard touchdown pass from Wilson to David Bouvier. Miles Butler nailed the point after and Kentucky led 7-0 with 5:07 left in the first quarter.

Florida answered with a scoring drive of its own, but the UK defense kept the Gators out of the end zone. Florida was on the UK three-yard line, but a sack by Phil Hoskins and a third-down stop forced the Gators to attempt a 29-yard field goal, which Evan McPherson converted, cutting the UK lead to 7-3.

After Kentucky was forced to punt, Florida went 63 yards in just four plays, scoring on an 18-yard pass from Feleipe Franks to Moral Stephens, giving the Gators a 10-7 lead.

Kentucky would get into Florida territory twice more in the first half, but both drives ended in turnovers. The Cats defense would hold on both occasions, and the Gators held a 10-7 halftime lead.

The Cats took the second-half kickoff and put together an impressive scoring drive. Leaning on Snell, Kentucky drove 90 yards in 10 plays, with Snell covering 36 of those yards. Wilson had a pair of big plays in the drive, with a 19-yard run on third down, and the drive capper, a 24-yard designed run for a touchdown. Butler's PAT was good and Kentucky led 14-10 with 9:49 left in the third quarter.

After a Florida punt, Kentucky struck again. This time, the Cats went 78 yards in just five plays, with Wilson connecting with Lynn Bowden, Jr. for a 54-yard touchdown. The PAT was good and Kentucky led 21-10 with 4:11 left in the third quarter.

Late in the fourth quarter, Franks hit Freddie Swain with a touchdown pass to cut Kentucky's lead to 21-16, after a two-point conversion failed.

The scoring ended when Davonte Robinson recovered a fumble and returned it 30 vards for a score on the game's final play.

SCORING SUMMARY							
Kentucky	7	0	14	6	-	27	
Florida	0	10	0	6	-	16	

05:07 UK - David Bouvier 29 yd pass from Terry Wilson (Miles Butler kick), 9-91 4:33 7 - 0 2nd 14:03 UF - McPherson,E. 29 yd field goal, 11-69 6:00 7 - 3

08:27 UF - Stephens, M. 18 yd pass from Franks, F. (McPherson, E. kick), 4-63 2:08 7 - 10

09:49 UK - Terry Wilson 24 yd run (Miles Butler kick), 10-90 5:06 14 - 10

04:11 UK - Lynn Bowden 54 yd pass from Terry Wilson (Miles Butler kick), 5-78 2:24 21 - 10 4th 03:34 UF - Swain, F. 4 vd pass from Franks, F. (Franks, F. pass failed), 15-99 5:22 21 - 16

00:00 UK - D. Robinson 30 yd fumble recovery 27 - 16

TEAM STATISTICS	UK	UF
First Downs	20	24
Rush Att./Net Rush	41/303	29/128
Passing C/A/I	11/16/1	17/38/1
Offensive Plays	57	67
Total Offense	454	360
Fumbles/Lost	1/1	2/1
Penalties/Yards	12/114	6/55
Punts/Average	4/39.2	3/36.3
Third-Down Conv.	9 of 13	7 of 13
Time of Possession	31:10	28:50

#### INDIVIDUAL STATISTICS

#### RUSHING (ATT.-YD.-TD)

UK - Snell 27-175, Wilson 10-105-1, Rose 4-23

UF - Franks 11-44. Perine 4-34. Scarlett 7-25. Davis 4-15. Toney 2-10

#### PASSING (COMP-ATT-INT-YARDS-TD)

UK - Wilson 11-16-1-151-2 UF - Franks 17-38-1-232-2

#### RECEIVING (REC-YARDS-TD)

UK - Bowden 4-79-1, Bouvier 2-43-1, Snell 2-8, Conrad 2-3, Richardson 1-18

UF - Swain 3-30-1, Toney 2-35, Scarlett 2-34, Jefferson 2-31, Davis 2-25, Cleveland 2-21

#### TACKLES

UK - Daniel 11, West 8, Edwards 6, Jones 6

UF - Jackson 9, Joseph 8, Stiner 8, Gardner 8

## **2018 RECAPS**



#### KENTUCKY 48, MURRAY STATE 10

#### SEPT. 15. 2018 • LEXINGTON, KY KROGER FIELD (48.217)



Kentucky football coach Mark Stoops wasn't worried about his team overlooking Murray State following a 27-16 win at Florida

Despite a slow start, the Wildcats (3-0) outscored the Racers 31-7 in the second half and rolled to a 48-10 victory Saturday. Murray had trouble stopping Kentucky quarterback Terry Wilson, who threw for 163 yards and rushed for 80 more to keep the Wildcats perfect on the season.

Coming off an 11-point victory over the Gators that ended a 31-game losing streak in their Southeastern Conference opener, the Wildcats (3-0) showed no signs of a letdown and

overwhelmed the Racers from start to finish. Leading 17-3 at the break, Kentucky pulled way in the second half.

Traditionally the Wildcats have struggled against FCS opponents and needed overtime to fend off Ohio Valley Conference member Eastern Kentucky in a 34-27 win in 2015. The task was much easier this time for Kentucky.

Paced by Wilson, the Wildcats used a balanced offense to defeat the Racers, amassing 528 yards of offense, including 245 on the ground. Wilson targeted nine different receivers, mainly Lynn Bowden, Jr., who caught eight passes for 89 yards. Wilson and backup Gunnar Hoak threw for 240 yards and one touchdown.

Benny Snell, Jr. collected 75 yards on 15 carries and added a score. In limited action in the second half, Snell had just four carries as A.J. Rose and Sihiem King collected a bulk of the carries in the second half.

In a surprise trick play, Snell completed a shovel pass to Wilson, who then handed the ball off to Zy'Aire Hughes for a 49-yard score to end the third quarter. Snell's block downfield created a wide-open path to the end zone for Hughes in his first career touchdown.

Murray avoided the shutout on Gabrie Vicente's 29-yard field goal at the end of the first half. Racers quarterback Drew Anderson competed 15-of-32 passes for 118 yards. Backup signal caller Preston Rice scored Murray's lone touchdown with a 21-yard run with 30 seconds remaining.

Overall, Stoops was pleased with the win and likes the where his team stands following the first three weeks of the regular season.

#### SCORING SUMMARY

Murray State	0	3	0	7	-	10
Kentucky	7	10	17	14	-	48

11:09 UK - Terry Wilson 42 yd run (Miles Butler kick), 8-91 3:51 0 - 7

2nd 11:29 UK - Miles Butler 40 yd field goal, 7-16 3:22 0 - 10

01:43 UK - Benny Snell 7 yd run (Miles Butler kick), 14-64 6:47 0 - 17

00:00 MUR - VICENTE, Gabrie 29 yd field goal, 8-64 1:43 3 - 17

07:19 UK - Miles Butler 38 yd field goal, 16-56 6:42 3 - 20 03:07 UK - Asim Rose 3 yd run (Miles Butler kick), 7-72 2:46 3 - 27

00:05 UK - Zy'Aire Hughes 49 yd pass from Benny Snell (Miles Butler kick), 3-56 1:26 3 - 34

10:16 UK - Allen Dailey 23 yd pass from Gunnar Hoak (Miles Butler kick), 4-80 1:53 3 - 41 03:38 UK - Danny Clark 2 yd run (Miles Butler kick), 8-55 3:59 3 - 48

00:30 MUR - RICE, Preston 21 vd run (VICENTE, Gabrie kick), 9-75 3:08 10 - 48

,	, ,	
TEAM STATISTICS	MUR	UK
First Downs	17	28
Rush Att./Net Rush	21/122	43/245
Passing C/A/I	20/41/1	24/31/0
Offensive Plays	62	74
Total Offense	302	528
Fumbles/Lost	1/0	2/0
Penalties/Yards	8/60	7/67
Punts/Average	5/39.8	1/54.0
Third-Down Conv.	9 of 16	6 of 12
Time of Possession	24:05	35:55

#### INDIVIDUAL STATISTICS

#### RUSHING (ATT.-YD.-TD)

UK – Wilson 13-80, Snell 15-75, Rodriguez 2-43, King 6-26, Rose 5-19, Clark 1-2 MUR - Castille 8-58, Penick 7-27, Rice 2-25, Nichols 3-7, Anderson 1-1, Feggins 0-4

#### PASSING (COMP-ATT-INT-YARDS-TD)

UK - Wilson 19-25-0-163-0, Hoak 4-5-0-77-1, Snell 1-1-0-43-1 MUR - Anderson 15-32-0-118-0, Bentley 4-6-1-25-0, Rice 1-3-0-37-0

#### RECEIVING (REC-YARDS-TD)

UK - Bowden 8-89, Baker 4-25, Conrad 3-24, Thomas 2-51, Dailey 2-38 MUR - Honeycutt 4-76, Hayes 4-35, Gray 3-14

#### **TACKLES**

UK - Edwards 5, Baity 4, West 4, Davis 4, Allen 4 MUR - Sanford 7, Koclanakis 7, Catis 7

#### **KENTUCKY 28, MISSISSIPPI STATE 7**

#### SEPT. 22. 2018 • LEXINGTON, KY KROGER FIELD (60.037)



Benny Snell, Jr. rushed for four touchdowns to break a Kentucky career record, including two in the fourth quarter, and the Wildcats held No. 14 Mississippi State to 56 yards rushing for a 28-7 upset Saturday night.

After Tyrell Ajian's 35-yard interception return to the Bulldogs 36, Snell broke left and down the left sideline for his third score with 8 minutes remaining to break Randall Cobb's previous mark of 37 total touchdowns.

The junior wasn't done and added a 23-yard TD run on the next possession for 21-point cushion the Wildcats (4-0, 2-0 Southeastern Conference) preserved for their second win over

a ranked school this month. Kentucky beat then-No. 25 Florida two weeks ago to break a 31-game losing streak to the Gators.

Snell also had TD runs of 1 and 2 yards to finish with 165 on 25 carries, his 15th career 100-yard game. His four rushing TDs also matched a school record he shares with Don Phelps. Kentucky rushed for 229 overall and outgained the Bulldogs 300-201 under a steady drizzle.

MSU (3-1, 0-1) was held nearly 256 rushing yards below its SEC-leading average of 311.7 coming in. The Bulldogs only managed Nick Fitzgerald's 1-yard TD run midway through the second quarter.

#### SCORING SUMMARY

Mississippi State	0	7	0	0	-	7
Kentucky	0	7	7	14	-	28

08:42 MS - Nick Fitzgerald 1 yd run (Jace Christmann kick), 15-80 8:17 7 - 0

00:50 UK - Benny Snell 2 yd run (Miles Butler kick), 6-47 1:25 7 - 7 06:03 UK - Benny Snell 1 vd run (Miles Butler kick), 11-92 5:35 7 - 14 3rd

08:00 UK - Benny Snell 36 yd run (Miles Butler kick), 1-36 0:09 7 - 21

03:45 UK - Benny Snell 23 yd run (Miles Butler kick), 5-40 2:54 7 - 28

TEAM STATISTICS	MSU	UK
First Downs	11	18
Rush Att./Net Rush	28/56	47/229
Passing C/A/I	16-32-1	8-14-1
Offensive Plays	60	61
Total Offense	201	300
Fumbles/Lost	0/0	0/0
Penalties/Yards	16/139	5/42
Punts/Average	8/37.6	5/39.6
Third-Down Conv.	7 of 17	3 of 10
Time of Possession	29:03	30:57

#### INDIVIDUAL STATISTICS

#### RUSHING (ATT.-YD.-TD)

UK - Snell 25-165-4, Rose 9-47-0. Wilson 11-18-0 MSU - Williams 8-22-0, Fitzgerald 16-20-2, Hill 4-14-0

#### PASSING (COMP-ATT-INT-YARDS-TD)

UK - Wilson 8-14-1-71-0 MSU - Fitzgerald 16-32-1-145-0

#### RECEIVING (REC-YARDS-TD)

UK - Bowden 3-15, Conrad 2-22. Baker 1-23. Ali 1-6. Richardson 1-5

MSU - Mitchel 6-65, Hill 3-19, Guidry 2-36, Johnson 2-13, Williams 2-4, Williams 1-8

UK - West 9, Jones 8, Daniel 7, Edwards 6, Allen 6

MSU - Thompson 7, Abram 6, Dantzler 6, Simmons 6, Sweat 6, McLaurin 6







# 5

#### **KENTUCKY 24, SOUTH CAROLINA 10**

#### SEPT. 29, 2018 • LEXINGTON, KY KROGER FIELD (63.081)



For one half, No. 17 Kentucky's offense showed the intensity that helped earn its first Top 25 in nearly 11 years. When things sputtered afterward against South Carolina, the Wildcats' defense rose to the challenge with clutch plays to ensure their new-found status ended on a high note.

Their strong start was certainly critical, too.

Benny Snell, Jr. ran for 99 yards and one of Kentucky's three consecutive first-half touchdowns and the Wildcats held on for a 24-10 victory over South Carolina on Saturday night.

Kentucky (5-0, 3-0 Southeastern Conference) quashed initial concerns about a letdown following their first ranking

since November 2007 by scoring on four straight drives to lead 24-3 at halftime. The Wildcats ended up needing that cushion to offset a scoreless second half and Jake Bentley's 58-yard, third quarter TD pass to Deebo Samuel that kept the Gamecocks (2-2, 1-2) within striking distance.

Mike Edwards' interception with 3:47 remaining snuffed one chance by the Gamecocks before they turned the ball over on downs in the final minute. Those defensive stands sealed Kentucky's fifth consecutive series win and continued its best SEC start since 1977.

The Wildcats registered four turnovers, including interceptions by Derrick Baity, Darius West and Edwards. They scored 10 points off a fumble and interception before West and Edwards picked off Bentley and preserved a second consecutive SEC win by double digits.

And it's still a work in progress.

Snell's rushing yardage on 28 carries also made him the third Wildcat to break 3,000 in a career. His 4-yard score with 4:53 remaining in the second quarter extended his TD record to 40. Quarterback Terry Wilson and A.J. Rose ran for TDs from 1 and 24 yards as Kentucky edged South Carolina 327-321 in yardage.

SCORING SUMMARY						
South Carolina	3	0	7	0	-	10
Kentucky	3	21	0	0	-	24

1st 10:06 UK - Miles Butler 29 yd field goal, 4--4 2:00 0 - 3

05:07 SC - Parker White 29 yd field goal, 13-72 4:55 3 - 3

2nd 14:21 UK - Terry Wilson 1 yd run (Miles Butler kick), 11-75 5:46 3 - 10 09:15 UK - Asim Rose 24 yd run (Miles Butler kick), 7-80 3:16 3 - 17 04:53 UK - Benny Snell 4 yd run (Miles Butler kick), 6-61 3:23 3 - 24

3rd 07:37 SC - Deebo Samuel 58 yd pass from Jake Bentley (Parker White kick), 4-75 1:44 10 - 24

TEAM STATISTICS	USC	UK
First Downs	20	19
Rush Att./Net Rush	35/128	46/195
Passing C/A/I	17/34/3	13/20/1
Offensive Plays	69	66
Total Offense	321	327
Fumbles/Lost	3/1	0/0
Penalties/Yards	11/94	11/115
Punts/Average	3/56.3	4/47.5
Third-Down Conv.	5 of 15	3 of 11
Time of Possession	25:16	34:44

#### INDIVIDUAL STATISTICS

RUSHING (ATT.-YD.-TD)

UK – Snell 28-99-1, Wilson 9-59-1, Rose 7-38-1

USC - Dowdle 13-44, Bentley 8-37, Turner 5-33, Denson 7-32, Scarnecchia 2-(-18)

PASSING (COMP-ATT-INT-YARDS-TD)

UK - Wilson 13-20-1-132-0

USC - Bentley 12-28-3-148-1, Scarnecchia 4-6-0-45-0

RECEIVING (REC-YARDS-TD)

UK - Bowden 4-18, Conrad 3-31, Baker 2-29, Bouvier 1-21, Snell 1-14, Epps 1-11, Ali 1-8 USC - Smith 4-40, Edwards 3-25, Samuel 2-61, Dowdle 2-29, Vann 2-20, Turner 2-12, Pollard 2-6

TACKLES

UK - West 9, Allen 8, Edwards 5, Daniel 5, Jones 5 USC - Nixon 8, Brunson 8, Montac 7, Sterling 6

## KENTUCKY 14, TEXAS A&M 20



## OCT. 6, 2018 • COLLEGE STATION, TX KYLE FIELD (99,829)



Despite a valiant effort by its defense, No. 13 Kentucky suffered its first loss of the season on Saturday night, falling 20-14 to Texas A&M in overtime at Kyle Field.

The Wildcats' offense struggled all night against a stout Aggies' defense. Kentucky managed just 178 yards of total offense, with star running back Benny Snell, Jr. held to a season-low 60 yards rushing. Quarterback Terry Wilson passed for 108 yards and a touchdown in the game.

But it was the defense that allowed Kentucky to stay close. Darius West had a huge game with 10 tackles, an interception and a fumble recovery for a 40-yard touchdown that tied the game late in regulation. Mike Edwards had nine tackles, including three

tackles for loss.

The game was scoreless until late in the first quarter, when Kentucky got the scoring going. Wilson connected with Lynn Bowden, Jr. on a 54-yard touchdown toss/pass and Miles Butler's extra point gave the Cats a 7-0 lead with 1:10 left in the period. That would be the score after one quarter of play.

It stayed that way until just before halftime, when Texas A&M drove 70 yards in 13 plays, finishing with a three-yard touchdown pass from Kellen Mond to Quartney Davis, tying the game at 7-7 with 1:14 to go in the half. The game would be tied at that score at the break.

Neither team scored in the third quarter, but in the fourth period, momentum seemed to shift in Kentucky's favor. An interception by West gave Kentucky the ball near midfield, setting the Cats up for a potential go-ahead score. But Kentucky went three-and-out, and Rashad Hall returned the ensuing punt to the Kentucky 46, giving A&M the momentum back.

The Aggies took immediate advantage, with the help of a lucky bounce. On the second play after the punt return, Mond's pass, intended for Camron Buckley, glanced off of Buckley's hands and into the arms of Jace Sternberger, who took it 46 yards for a touchdown, giving A&M a 14-7 lead with 10:13 to play in the game.

Inside the final five minutes of regulation, A&M appeared to be ready to put the game away. On a third down and one, Derrick Baity, Jr. forced a Mond fumble, which was recovered by West, who returned it 40 yards for a touchdown. Butler's PAT tied the game at 14-14 with 4:17 to play in regulation.

The teams would be tied 14-14 at the end of regulation, forcing overtime. Kentucky's offensive possession stalled, and Butler's 43-yard field goal hit the crossbar, coming up just short. A&M would need just four plays to score, capped by a Trayveon Williams 10-yard touchdown run to win the game.

Kentucky has next weekend off before returning to SEC action on October 20 by hosting Vanderbilt at Kroger Field.

SCORING SUMMARY							
Kentucky	7	0	0	7	0	-	14
TAMU	0	7	0	7	6	-	20

1st 01:10 UK - Lynn Bowden 54 yd pass from Terry Wilson (Miles Butler kick), 5-68 2:22 7 - 0
 2nd 01:14 TAMU - Quartney Davis 3 yd pass from Kellen Mond (Seth Small kick), 13-70 4:43 7 - 7
 4th 01:13 TAMU - J. Sternberger 46 yd pass from Kellen Mond (Seth Small kick), 2-48 0:54 7 - 14
 04:17 UK - Darius West 40 yd fumble recovery (Miles Butler kick) 14 - 14

OT 15:00 TAMU - T. Williams 10 yd run, 4-25 0:00 14 - 20

TEAM STATISTICS	UK	TAMU
First Downs	8	21
Rush Att./Net Rush	30/70	45/164
Passing C/A/I	13/20/0	18/30/1
Offensive Plays	50	75
Total Offense	178	390
Fumbles/Lost	3/0	3/1
Penalties/Yards	8/52	6/25
Punts/Average	10/48.7	5/59.6
Third-Down Conv.	2 of 13	7 of 17
Time of Possession	34:58	34:58

#### INDIVIDUAL STATISTICS

RUSHING (ATT.-YD.-TD)
UK - Snell 13-60-0, Rose 3-6-0, Wilson 14-4-0

TAMU - Williams 24-138-1, Corbin 4-22-0, Mond 16-15-0

174VIO VVIIII4III3 24 130 1, COIDIII 4 22 0, IVIOII4 10 13 V

PASSING (COMP-ATT-INT-YARDS-TD)
UK - Wilson 13-20-0-108-1

TAMU - Mond 18=29-1-226-2

RECEIVING (REC-YARDS-TD)

UK - Snell 4-18, Bowden 3-55, Conrad 3-25, Ali 1-5, Rose 1-3, Baker 1-2

TAMU - Williams 6-72, Sternberger 5-95, Davis 3-24, Rogers 2-13, Corbin 1-15, Buckley 1-7

TACKLES

UK - West 10, Edwards 9, Square 6, Baity 5 TAMU - Wilson 12, Alaka 6, Keke 5, Durham 5

## **2018 RECAPS**

7

#### **KENTUCKY 14, VANDERBILT 7**

## OCT. 20, 2018 • LEXINGTON, KY KROGER FIELD (54,269)



Kentucky's hope of winning with style coming out of an off week quickly evolved into doing whatever it could to get past Vanderbilt.

The No. 14 Wildcats eventually succeeded behind the reliable combination of running back Benny Snell, Jr. and a fierce, opportunistic defense that wouldn't break.

Snell rushed for 169 yards, including the go-ahead 7-yard run with 8:04 remaining that helped Kentucky pull away for a 14-7 victory over Vanderbilt.

The Wildcats clinched bowl eligibility for a third consecutive season and stayed in contention in the East division

with their third straight victory over the Commodores (3-5, 0-4). But it took nose guard Quinton Bohanna to force Jamauri Wakefield's fourth-down fumble that he recovered at the 20 midway through the fourth quarter to jump-start Kentucky from game-long inconsistency.

Snell took control from there, rushing 10 times for 74 yards on the drive that ended with his ninth TD run. The junior rushed 32 times for his 16th career 100-yard game on a blustery night that Kentucky had to work hard to outgain Vanderbilt 298-284.

The SEC's rushing leader also factored big in Kentucky's game-tying scoring drive by carrying eight times for 39 yards, including a 3-yard run to the Commodores' 5. Quarterback Terry Wilson capped it with a short TD pass to Lynn Bowden on the next play, but Snell set the tone.

Bohanna's play was one of four forced four fumbles with two recoveries, the second by Mike Edwards with 1:04 left that sealed the outcome. The Wildcats also recorded four sacks.

"We pride ourselves on being the best team out there and making big plays," said linebacker Josh Allen, who had two sacks among eight tackles.

Vanderbilt played without leading rusher Ke'Shawn Vaughn, who did not make the trip after getting hurt last week against Florida. The Commodores converted a first-quarter takeaway into Kyle Shurmur's 29-yard TD pass to C.J. Bolar, but that was their only lead as they rushed for just 68 yards.

Vanderbilt coach Derek Mason said his decision to go for the first down instead of kicking a field goal in the fourth quarter was based on an earlier missed kick.

SCORING SUMMARY						
Vanderbilt	7	0	0	0	-	7
Kentucky	0	7	Ω	7	-	14

1st 06:54 VANDY - C.J. Bolar 29 yd pass from Kyle Shurmur (Ryley Guay kick), 6-44 3:31 7 - 0 2nd 06:28 UK - Lynn Bowden 5 yd pass from Terry Wilson (Miles Butler kick), 11-48 5:31 7 - 7 4th 08:04 UK - Benny Snell 7 yd run (Miles Butler kick), 12-80 5:39 7 - 14

TEAM STATISTICS	VANDY	UK
First Downs	12	17
Rush Att./Net Rush	31/112	53/280
Passing C/A/I	15/23/0	3/9/0
Offensive Plays	54	62
Total Offense	284	298
Fumbles/Lost	4/2	3/2
Penalties/Yards	5/25	4/35
Punts/Average	7/41.1	5/43.0
Third-Down Conv.	4 of 13	7 of 13
Time of Possession	28:53	31:07

#### INDIVIDUAL STATISTICS

#### RUSHING (ATT.-YD.-TD)

UK – Snell 32-169-1, Wilson 12-91, Rose 5-17, Bowden 2-5

Vandy - Wakefield 19-74, Marlow 2-17, Crawford 2-5, Blasingame 3-3, Lipscomb 1-(1), Shurmur 4-(-34), Reagan 0-4

#### PASSING (COMP-ATT-INT-YARDS-TD)

UK - Wilson 3-9-0-18-1 Vandy - Shurmur 15-23-0-216-1

RECEIVING (REC-YARDS-TD)

UK - Bowden 3-18-1

Vandy - Lipscomb 5-28, Pinkney 3-44, Blasingame 3-40, Bolar 2-78-1, Tennyson 1-20, Wakefield 1-6

#### TACKLES

UK - Daniel 10, Edwards 9, Allen 8, D. Robinson 7 Vandy - Griffin 18, Wiley 11, Moore 7

# 8

#### KENTUCKY 15, MISSOURI 14

## OCT. 27, 2018 • COLUMBIA, MO. MEMORIAL STADIUM (53.397)



Terry Wilson threw a 2-yard touchdown pass to C.J. Conrad on the final play to give No. 12 Kentucky a 15-14 victory over Missouri.

Kentucky took over on its own 19 with 1:24 left. With 4 seconds left, Wilson threw toward Ahmad Wagner in the back left corner of the end zone. Wagner caught the ball out of bounds, but Missouri cornerback DeMarkus Acy was called for pass interference, giving Kentucky an untimed down that it turned into the winning score.

Lynn Bowden Jr. returned a punt 67 yards for a touchdown with 5:18 left to pull the Wildcats (7-1, 5-1 Southeastern

Conference) to 14-9.

Kentucky held Missouri without a first down on eight second-half possessions.

Wilson, who was replaced by backup Gunnar Hoak for part of the second half, completed 22 of 31 passes for 267 yards. Bowden had 13 catches for 166 yards. Benny Snell, who entered the game as the nation's fourth-leading rusher, gained just 67 yards on 19 carries.

Missouri opened a 14-3 halftime lead with two 10-play touchdown drives. Damarea Crockett scored on a 2-yard run early in the second quarter, and Larry Rountree added a 1-yard TD run just before halftime.

Missouri's Drew Lock completed 15 of 27 passes for 165 yards.

Kentucky appeared to have squandered its last chance to get back in the game when A.J. Rose was stuffed on a fourth-and-goal run from the 2-yard line with 7:31 left. It was the third failed fourth-down conversion of the game for the Wildcats. But a few minutes later, Bowden returned the punt for a touchdown and the comeback was on.

SCORING SUMMARY						
Kentucky	3	0	0	12	-	15
Missouri	0	14	0	7	-	14

1st 11:12 UK - Chance Poore 31 yd field goal, 7-62 3:48 3 - 0 2nd 14:01 MU - Crockett, Damar 2 yd run (McCann, Tucker kick), 10-73 4:00 3 - 7

00:49 MU - Rountree, Larry 1 yd run (McCann, Tucker kick), 10-51 3:15 3 - 14 4th 05:18 UK - Lynn Bowden 67 yd punt return (Lynn Bowden pass failed) 9 - 14 00:00 UK - C.J. Conrad 2 yd pass from Terry Wilson, 8-81 1:24 15 - 14

TEAM STATISTICS	UK	MIZZOU
First Downs	21	13
Rush Att./Net Rush	35/112	35/113
Passing C/A/I	25/39/1	15/27/0
Offensive Plays	74	62
Total Offense	385	249
Fumbles/Lost	0/0	2/0
Penalties/Yards	5/31	8/69
Punts/Average	5/35.4	9/48.4
Third-Down Conv.	3 of 14	5 of 16
Time of Possession	31:52	28:08

#### INDIVIDUAL STATISTICS

RUSHING (ATT.-YD.-TD)

UK - Snell 19-67, Wilson 10-11, Rose 5-11, Clark 1-2

Mizzou - Crockett 11-46-1, Rountree 14-45-1, Badie 5-14, Knox 1-(-7), Lock 4-(-14)

PASSING (COMP-ATT-INT-YARDS-TD)

UK - Wilson 22-31-1-267-1, Hoak 3-8-0-27-0

Mizzou - Lock 15-27-0-165-0

RECEIVING (REC-YARDS-TD)

UK - Bowden 13-166, Bouvier 2-43, Snell 2-28, Ali 2-22, Conrad 2-12-1, Richardson 2-8, Baker 1-8, Rigg 1-7 Missouri - Johnson 4-71, Crockett 3-20, Knox 3-12, Okwuegbunam 2-20, Scott 1-32, Badie 1-9, Scales 1-1

TACKLES

UK - Allen 11, Jones 10, West 8

Missouri - Garrett 14, Hall 7, Gillespie 6







#### **#6 GEORGIA 34, KENTUCKY 17**

## NOV. 3. 2018 • LEXINGTON, KY KROGER FIELD (63.543)



Terry Wilson connected on 23 of 29 passes for 226 yards and a touchdown, but the 11th-ranked Kentucky Wildcats fell to sixth-ranked Georgia 34-17 at Kroger Field.

Georgia got on the board first, using a 65-yard punt return by Mecole Hardman to get great field position at the Kentucky 23 yard line. From there, the Bulldogs needed just four plays to get in the end zone. Quarterback Jake Fromm hit Isaac Nauta on a four-yard touchdown pass, and Rodrigo Blankenship added the extra point to give Georgia a 7-0 lead.

After the teams traded punts, UK drove into Georgia territory, but after catching a Wilson pass, C.J. Conrad fumbled, halting the drive at the Georgia 33 yard line. After a Kentucky penalty, Georgia

drove to the UK 26 yard line before Fromm fumbled a high snap, and UK's Josh Allen recovered at the UK 34, ending the Georgia drive. The first quarter ended with UGA leading 7-0.

At the beginning of the second quarter, Kentucky mounted its best drive of the game, to that point, taking the ball inside the Georgia 10 yard line, but a penalty and a sack forced the Cats into a 34-yard field goal attempt by Chance Poore. The kick was good, and Kentucky cut the deficit to 7-3 with 8:23 left in the half.

Georgia would answer on the ensuing drive, going 75 yards in 14 plays, culminating with a 20-yard touchdown rush from D'Andre Swift. Blankenship's extra point was good, and the Bulldogs took a 14-3 lead with 2:28 left in the first half.

UGA appeared to be ready to add to its lead late in the half, but Fromm fumbled at the UK 29 yard line, and Allen recovered again, thwarting the threat. Georgia led 14-3 at the break.

On the first drive of the second half, Georgia marched 78 yards in nine plays, ending with an Elijah Holyfield four-vard touchdown run. Blankenship connected on the PAT. giving the Bulldogs a 21-3 lead with 10:20 left in the third quarter.

After a Kentucky punt, Swift struck again, this time carrying 83 yards for the touchdown. Blankenship's PAT gave Georgia a 28-3 lead with 7:56 left in the third quarter.

The Cats would not go away, turning the next possession into a scoring drive. Kentucky covered 75 yards in nine plays, ending with a Benny Snell, Jr. touchdown, the 42nd of his career. Poore's PAT was good, and Kentucky cut the Georgia lead to 28-10 with 3:45 left in the third quarter. On that rush, Snell eclipsed the 1,000-yard rushing mark this season, becoming the first running back in school history to accomplish that feat.

Georgia led 28-10 after three quarters, and the Bulldogs added a field goal early in the fourth quarter to lead 31-10. But Kentucky went on another scoring drive, covering 75 yards in just seven plays and 2:43, ending with a spectacular 31-yard touchdown catch by A.J. Rose. Poore's PAT cut the Georgia lead to 31-17 with 9:01 remaining in the game.

The Bulldogs would add a field goal to provide the final margin of victory.

## SCORING SUMMARY

Georgia	7	7	14	6	-	34
Kentucky	0	3	7	7	-	17

1st 10:37 UGA - Isaac Nauta 4 vd pass from Jake Fromm (R. Blankenship kick), 4-23 2:04 7 - 0

2nd 08:23 UK - Chance Poore 34 yd field goal, 15-50 7:57 7 -02:28 UGA - D'Andre Swift 20 yd run (R. Blankenship kick), 14-75 5:55 14 - 3

3rd 10:20 UGA - E. Holyfield 4 vd run (R. Blankenship kick), 9-78 4:36 21 - 3

07:56 UGA - D'Andre Swift 83 yd run (R. Blankenship kick), 2-85 0:53 28 - 3

03:45 UK - Benny Snell 9 yd run (Chance Poore kick), 9-75 4:11 28 - 10 4th 11:44 UGA - R. Blankenship 23 yd field goal, 13-57 6:55 31 - 10

09:01 UK - Asim Rose 31 yd pass from Terry Wilson (Chance Poore kick), 7-75 2:43 31 - 17

03:32 UGA - R. Blankenship 38 yd field goal, 10-54 5:29 34 - 17

TEAM STATISTICS	UGA	UK
First Downs	25	21
Rush Att./Net Rush	50/331	35/84
Passing C/A/I	14/20/0	23/29/1
Offensive Plays	113	226
Total Offense	444	310
Fumbles/Lost	2/2	2/2
Penalties/Yards	4/45	6/64
Punts/Average	1/55.0	4/48.5
Third-Down Conv.	7 of 12	7 of 13
Time of Possession	31:25	28:35

#### INDIVIDUAL STATISTICS

RUSHING (ATT.-YD.-TD)

Snell 20-73-1, Wilson 12-12, Bowden 1-0, Rose 2-(1)

UGA - Swift 16=156-2, Holyfield 18-115-1, Stanley 1-34, Fields 6-26, Herrien 2-7, Fromm 4-2

PASSING (COMP-ATT-INT-YARDS-TD)

UK - Wilson 23-29-0-226-1 UGA - Fromm 14-20-0-113-1

RECEIVING (REC-YARDS-TD)

UK - Bowden 6-52, Rose 4-59-1, Conrad 3-22, Bouvier 3-15, Epps 2-29, Richardson 2-26, Hughes 1-14 UGA - Holloman 4-39, Ridley 3-37, Swift 3-18, Godwin 2-12

UK - Edwards 11, Robinson 9, Jones 9, Baity 6

UGA - Rice 8, Ledbetter 6, LeCounte 5

#### **TENNESSEE 24, KENTUCKY 7**

## NOV. 10. 2018 • KNOXVILLE, TENN. NEYLAND STADIUM (95,258)



Benny Snell, Jr. rushed for 81 yards and caught a careerhigh six passes, but No. 12 Kentucky was upset by Tennessee, 24-7 at Nevland Stadium.

Terry Wilson completed 21 of his 34 passes for 172 yards and a touchdown, with an interception. Lynn Bowden, Jr. caught six passes for 57 yards in the game.

On defense. Mike Edwards had a team-high six tackles. while adding a pair of pass breakups. Josh Allen recorded his 11th sack of the season, giving him 25.5 for his career, just a half-sack behind Oliver Barnett for the UK school record. Allen needs just 3.5 sacks to crack the SEC's career sack leaders list.

Tennessee got on the board first in Saturday's contest, after driving 55 yards in eight plays. But the Kentucky defense stood tall, holding the Vols to a 19-yard Brent Cimaglia field goal which was good, giving Tennessee a 3-0 lead with 5:09 left in the first quarter. That would be the score after one period.

In the second quarter, Kentucky had a 15-play drive, but the Wildcats did not score. Freshman Chance Poore, attempting his first career field goal from beyond 50 yards, missed wide right from 51 yards out, keeping the score 3-0 with 12:49 to go in the half.

After the teams exchanged punts. Tennessee got into the end zone at the end of a six-play, 81-yard drive. Tim Jordan capped the drive with a three-yard touchdown run, and Cimaglia's PAT was good, giving Tennessee a 10-0 lead with 2:05 left in the half.

The Cats went three-and-out on the ensuing drive, and Tennessee got the ball back with 1:00 left in the half. The Vols got into UK territory, and on the final play of the half, quarterback Jarrett Guarantano connected with Marquez Calloway on a 39-yard Hail Mary touchdown pass. The PAT made it 17-0 Vols at the half.

Tennessee added a touchdown in the third quarter to go up 24-0 before Kentucky was able to get on the board. The Wildcats did so on a five-play, 60-yard drive that ended with a 19-yard Wilson touchdown pass to tight end C.J. Conrad. Poore's extra point was good, and Kentucky cut the lead to 24-7, which would be the score after three quarters.

In the fourth quarter, Kentucky drove into Tennessee territory before the drive stalled. Poore tried a 30-yard field goal that was blocked. But the Cats got the ball back when freshman linebacker Chris Oats forced and recovered a fumble with 10:04 left in the game. But the Cats were unable to cash in on the turnover, giving the ball back on a Wilson fumble.

## SCORING SUMMARY

Kentucky	0	0	7	0	-	7
Tennessee	3	14	7	0	-	24

1st 05:09 UT - Cimaglia, B. 19 yd field goal, 8-55 3:25 0 - 3

2nd 02:05 UT - Jordan, T. 3 yd run (Cimaglia, B. kick), 6-81 2:48 0 - 10

00:00 UT - Callaway,M. 39 yd pass from Guarantano,J. (Cimaglia,B. kick), 5-72 1:00 0 - 17 3rd 07:49 UT - Wood-Anderson 2 yd pass from Guarantano, J. (Cimaglia, B. kick), 8-85 4:14 0 - 24 01:56 UK - C.J. Conrad 19 vd pass from Terry Wilson (Chance Poore kick). 5-60 2:04 7 - 24

TEAM STATISTICS	UK	UT
First Downs	19	16
Rush Att./Net Rush	35/77	40/215
Passing C/A/I	23/38/2	12/20/0
Offensive Plays	73	60
Total Offense	262	412
Fumbles/Lost	1/1	2/2
Penalties/Yards	3/20	4/30
Punts/Average	7/46.0	7/38.4
Third-Down Conv.	6 of 17	4 of 12
Time of Possession	29:50	30:10

#### INDIVIDUAL STATISTICS

RUSHING (ATT.-YD.-TD)

UK - Snell 20-86, Rose 2-9, Bowden 2-1, Wilson 10-(-6)

UT - Chandler 16-89, Jordan 15-63-1, Murphy 1-59, Fils-Aime 2-6, London 1-3, Guarantano 3-0

#### PASSING (COMP-ATT-INT-YARDS-TD)

UK - Wilson 21-34-1-172-1. Hoak 2-4-1-13-0

UT - Guarantano 12-20-0-197-2

#### RECEIVING (REC-YARDS-TD)

UK - Bowden 6-57, Snell 6-25, Richardson 4-37, Bouvier 3-19, Conrad 2-39-1, Rose 1-4, Epps 1-4

UT - Wood-Anderson 4-18-1, Callaway 2-56-1, Jordan 2-41, Murphy 1-38, Palmer 1-25, Jennings 1-11, Wolf 1-8

#### TACKLES

UK - Edwards 6, West, 6, Allen 6, Square 5, Jones 5

UT - Bituli 8, Taylor 7, Abernathy 7, Phillips 6, Johnson Jr. 5

## **2018 GAME-BY-GAME STARTERS**

## **OFFENSIVE STARTERS**

	TE/WR	LT	LG	С	RG	RT	WR	WR/TE	WR	RB	QB
vs. Central Mich.	Conrad	Watkins	Stenberg	Jackson	Stallings	Asafo-Adjei	Baker	Bowden	Richardson	Snell	Wilson
at Florida	Conrad	Price	Stenberg	Jackson	Stallings	Asafo-Adjei	Baker	Bowden	Richardson	Snell	Wilson
vs. Murray State	Conrad	Price	Stenberg	Jackson	Stallings	Asafo-Adjeu	Baker	Bowden	Richardson	Snell	Wilson
vs. Miss. State	Conrad	Price	Stenberg	Jackson	Stallings	Asafo-Adjei	Baker	Bowden	Richardson	Snell	Wilson
vs. South Carolina	Conrad	Price	Stenberg	Jackson	Stallings	Asafo-Adjei	Baker	Bowden	Richardson	Snell	Wilson
at Texas A&M	Bouvier	Price	Stenberg	Jackson	Stallings	Asafo-Adjei	Baker	Bowden	Richardson	Snell	Wilson
vs. Vanderbilt	Conrad	Price	Stenberg	Jackson	Stallings	Asafo-Adjei	Baker	Bowden	Richardson	Snell	Wilson
at Missouri	Conrad	Price	Stenberg	Jackson	Stallings	Asafo-Adjei	Baker	Bowden	Richardson	Snell	Wilson
vs. Georgia	Conrad	Price	Stenberg	Jackson	Stallings	Asafo-Adjei	Epps	Bowden	Richardson	Snell	Wilson
at Tennessee	Conrad	Price	Stenberg	Jackson	Stallings	Asafo-Adjei	Epps	Bowden	Richardson	Snell	Wilson

vs. Middle Tenn.

at Louisville

## **DEFENSIVE STARTERS**

	OLB	DE	NG/NICK	DT	SLB/NICK	WLB	MLB	СВ	SS	FS	СВ
vs. Central Mich.	Allen	Carter	Griffin	Middleton	Watson	J. Jones	Ka. Daniel	Baity	Edwards	West	L. Johnson
at Florida	Allen	Carter	Bohanna	Middleton	Griffin	J. Jones	Ka. Daniel	Baity	Edwards	West	L. Johnson
vs. Murray State	Allen	Carter	Dubose	Middleton	Griffin	J. Jones	Ka. Daniel	Baity	Edwards	West	L. Johnson
vs. Miss. State	Allen	Carter	Dubose	Middleton	Watson	J. Jones	Ka. Daniel	Baity	Edwards	West	L. Johnson
vs. South Carolina	Allen	Taylor	Dubose	Middleton	Griffin	J. Jones	Ka. Daniel	Baity	Edwards	West	L. Johnson
at Texas A&M	Allen	Taylor	Dubose	Middleton	Watson	J. Jones	Oats	Baity	Edwards	West	L. Johnson
vs. Vanderbilt	Allen	Taylor	Dubose	Middleton	Watson	J. Jones	Ka. Daniel	Baity	Edwards	West	L. Johnson
at Missouri	Allen	Taylor	Bohanna	Middleton	Watson	J. Jones	Ka. Daniel	Baity	Edwards	West	L. Johnson
vs. Georgia	Allen	Taylor	Bohanna	Middleton	D. Robinson	J. Jones	Ka. Daniel	Baity	Edwards	West	Westry
at Tennessee	Allen	Taylor	Bohanna	Middleton	Watson	J. Jones	Ka. Daniel	Baity	Edwards	D. Robinson	L. Johnson

vs. Middle Tenn.

at Louisville





## **2018 GAME-BY-GAME STATISTICS**

Game	Score	First Downs	Time of Possession	Rushing (No-Yds-TD)	Passing (Cmp-Att-Int-Yds-TD)	Total Offense (Plays-Yds-TD)	3rd Down Conversions	Fumbles- Lost
KENTUCKY	35	27	28:08	43-299-4	15-27-2-128-1	70-427-5	7-of-13	5-2
vs. Central Michigan	20	11	31:52	39-118-1	17-27-0-137-0	66-255-1	6-of-18	1-0
KENTUCKY	27	20	31:10	41-303-1	11-16-1-151-2	57-454-3	9-of-13	1-1
at Florida	16	24	28:50	29-128-0	17-38-1-232-2	67-360-2	7of-13	2-1
KENTUCKY	48	28	35:55	43-245-4	24-31-0-283-2	74-528-6	6-of-12	2-0
vs. Murray State	10	17	24:05	21-122-1	20-41-1-180-0	62-302-1	9-of-16	1-0
KENTUCKY	28	18	30:57	47-229-4	8-14-1-71-0	61-300-4	3-of-10	0-0
vs. Mississippi State	7	11	29:03	28-56-1	16-32-1-145-0	60-201-1	7-of-17	0-0
KENTUCKY	24	19	34:44	46-195-3	13-20-1-132-0	66-327-3	3-of-11	0-0
vs. South Carolina	10	20	25:16	35-128-0	17-34-3-193-1	69-321-1	5-of-15	3-1
KENTUCKY	14	8	25:02	30-70-0	13-20-0-108-1	50-178-1	2-of-13	3-0
at Texas A&M	20	21	34:58	45-164-1	18-30-1-226-2	75-390-3	7-of-17	3-1
KENTUCKY	14	17	31:07	53-280-1	3-9-0-18-1	62-298-2	7-of-13	3-2
vs. Vanderbilt	7	12	28:53	31-68-0	15-23-0-216-1	54-284-1	4-of-13	4-2
KENTUCKY	15	21	31:52	35-91-0	25-39-1-294-1	74-385-1	3-of-14	0-0
at Missouri	14	13	28:08	35-84-2	15-27-0-165-0	62-249-2	5-of-16	2-0
KENTUCKY	17	21	28:35	35-84-1	23-29-0-226-1	64-310-2	7-of-13	2-2
vs. Georgia	34	25	30:25	50-331-3	14-20-0-113-1	70-444-4	7-of-12	2-2
KENTUCKY	7	19	29:50	35-77-0	23-38-2-185-1	3-262-1	6-of-17	1-1
at Tennessee	24	16	30:10	40-21-1	12-20-0-197-2	60-412-3	4-0-12	2-2

KENTUCKY

vs. Middle Tennessee

KENTUCKY

at Louisville

## **GAME-BY GAME RUSHING**

(No-Yds-TD)	Clark	Hoak	King	Rose	Rodriguez	Snell	Wilson
vs. Central Michigan	0-0-0	0-0-0	6-32-0	8-104-2	0-0-0	20-125-2	9-38-0
at Florida	0-0-0	0-0-0	0-0-0	4-23-0	0-0-0	27-175-0	10-105-1
vs. Murray State	1-2-1	0-0-0	6-26-0	5-19-1	2-43-0	15-75-1	13-80-1
vs. Mississippi State	0-0-0	0-0-0	0-0-0	9-47-0	0-0-0	25-165-4	11-18-0
vs. South Carolina	0-0-0	0-0-0	0-0-0	7-38-1	0-0-0	28-99-1	9-59-1
at Texas A&M	0-0-0	0-0-0	0-0-0	3-6-0	0-0-0	13-60-0	14-4-0
vs. Vanderbilt	0-0-0	0-0-0	0-0-0	5-17-0	0-0-0	32-169-1	12-91-0
at Missouri	1-2-0	0-0-0	0-0-0	5-11-0	0-0-0	19-67-0	10-11-0
vs. Georgia	0-0-0	0-0-0	0-0-0	2-(-1)-0	0-0-0	20-73-1	12-12-0
at Tennessee	0-0-0	0-0-0	0-0-0	2-9-0	0-0-0	20-81-0	10-(-6)-0
a satisfied To a conservation							

vs. Middle Tennessee

at Louisville

## **GAME-BY GAME RECEIVING**

(Rec-Yds-TD)	Ali	Baker	Bouvier	Bowden	Conrad	Dailey	Epps	Hayes	Hughes	Richardson	Rigg	Snell	Thomas
vs. Central Michigan	1-14-0	1-21-0	3-48-1	5-17-0	3-9-0	0-0-0	0-0-0	0-0-0	0-0-0	0-0-0	0-0-0	1-7-0	1-12-0
at Florida	0-0-0	0-0-0	2-43-1	4-79-1	2-3-0	0-0-0	0-0-0	0-0-0	0-0-0	1-18-0	0-0-0	2-8-0	0-0-0
vs. Murray State	1-1-0	4-25-0	0-0-0	8-89-0	3-24-0	2-38-1	0-0-0	0-0-0	0-49-1	0-0-0	1-5-0	0-0-0	2-51-0
vs. Mississippi St.	1-6-0	1-23-0	0-0-0	3-15-0	2-22-0	0-0-0	0-0-0	0-0-0	0-0-0	1-5-0	0-0-0	0-0-0	0-0-0
vs. South Carolina	1-8-0	2-29-0	1-21-0	4-18-0	3-31-0	0-0-0	1-11-0	0-0-0	0-0-0	0-0-0	0-0-0	1-14-0	0-0-0
at Texas A&M	1-5-0	1-2-0	0-0-0	3-55-1	3-25-0	0-0-0	0-0-0	0-0-0	0-0-0	0-0-0	0-0-0	4-18-0	0-0-0
vs. Vanderbilt	0-0-0	0-0-0	0-0-0	3-18-0	0-0-0	0-0-0	0-0-0	0-0-0	0-0-0	0-0-0	0-0-0	0-0-0	0-0-0
at Missouri	2-22-0	1-8-0	2-43-0	13-166-0	2-12-1	0-0-0	0-0-0	0-0-0	0-0-0	2-8-0	1-7-0	2-28-0	0-0-0
vs. Georgia	0-0-0	1-4-0	3-15-0	6-52-0	3-22-0	0-0-0	2-29-0	0-0-0	1-14-0	2-26-0	0-0-0	1-5-0	0-0-0
at Tennessee	0-0-0	0-0-0	3-19-0	6-57-0	2-39-1	0-0-0	1-4-0	0-0-0	0-0-0	4-37-0	0-0-0	6-25-0	0-0-0

vs. Middle Tenn.

at Louisville

## 2018 STATISTICS

## **GAME-BY-GAME PASSING**

(Cmp-Att-Int-Yds-TD)	Hoak	Wilson
vs. Central Michigan	4-9-0-50-1	11-18-2-78-0
at Florida	0-0-0-0	11-16-1-151-2
vs. Murray State	4-5-0-77-1	19-25-0-163-0
vs. Mississippi St.	0-0-0-0	8-14-1-71-0
vs. South Carolina	0-0-0-0	13-20-1-132-0
at Texas A&M	0-0-0-0	13-20-0-108-1
vs. Vanderbilt	0-0-0-0	3-9-0-18-1
at Missouri	3-8-0-27-0	22-31-1-267-1
vs. Georgia	0-0-0-0	23-29-0-226-1
at Tennessee	2-4-1-13-0	21-34-1-172-1
vs. Middle Tenn.		
at Louisville		

#### **GAME-BY-GAME PUNTING**

(No-Yds-Avg-LG-In20)	Duffy
vs. Central Michigan	4-200-50.0-54-2
at Florida	4-157-39.2-43-2
vs. Murray State	1-54-54.0-54-1
vs. Mississippi State	5-221-44.2-49-2
vs. South Carolina	4-190-47.5-52-4
at Texas A&M	10-487-48.7-63-3
vs. Vanderbilt	5-215-43.0-51-2
at Missouri	5-177-35.4-44-2
vs. Georgia	4-194-48.5-56-3
at Tennessee	7-322-46.0-56-4
vs. Middle Tennessee	
at Louisville	

#### **GAME-BY-GAME FIELD GOALS**

FG Made (Miss)	Butler	Poore
vs. Central Michigan	-	-
at Florida	-	-
vs. Murray State	40, 38	-
vs. Mississippi State	(36)	-
vs. South Carolina	29, (43)	-
at Texas A&M	(43)	-
vs. Vanderbilt	(39)	-
at Missouri	-	31
vs. Georgia	-	34
at Tennessee	-	(51, 30)
vs. Middle Tennessee		
at Louisville		

## **GAME-BY GAME DEFENSIVE LINE** (Tackles-Tackles-For-Loss-Sacks)

Game	Allen	Bohanna	Carter	Ke. Daniel	Dubose	Hoskins	Looney	McCall	Middleton	Taylor
vs. Central Mich.	10-3.0-1	2-0-0	2-0-0	1-0-0	3-1-1	3-0-0	3-0-0	0-0-0	1-0-0	3-0-0
at Florida	5-0.5-1.0	0-0-0	2-0-0	0-0-0	0-0-0	2-1-1	1-0-0	0-0-0	1-1-0	0-0-0
vs. Murray State	4-0-0	0-0-0	0-0-0	3-0-0	2-0-0	2-0-0	0-0-0	3-1.5-1	0-0-0	1-0-0
vs. Miss. State	6-2-1	0-0-0	1-0-0	0-0-0	2-0-0	0-0-0	1-0-0	0-0-0	1-0-0	2-1-1
vs. South Carolina	8-4-3	2-0-0	0-0-0	0-0-0	1-0-0	3-0-0	1-0-0	0-0-0	0-0-0	2-0-0
at Texas A&M	4-0-0	2-0-0	1-0-0	0-0-0	0-0-0	4-1-1	2-0-0	0-0-0	1-0.5-0	1-0-0
vs. Vanderbilt	8-2-2	0-0-0	1-0-0	0-0-0	1-0.5-0	2-0.5-0	3-0-0	1-0-0	1-1-1	1-0-0
at Missouri	11-2-2	2-1-0	0-0-0	0-0-0	0-0-0	1-0-0	0-0-0	0-0-0	1-0-0	0-0-0
vs. Georgia	3-0-0	3-0.5-0	0-0-0	0-0-0	1-0-0	1-0-0	1-0-0	0-0-0	1-0-0	1-1-0
at Tennessee	6-1-1	1-0-0	4-2-0	0-0-0	0-0-0	0-0-0	1-0-0	0-0-0	0-0-0	3-2-0
vs. Middle Tonn										

vs. Middle Tenn. at Louisville

## GAME-BY GAME LINEBACKERS (Tackles-Tackles-For-Loss-Sacks-Pass Breakups)

Game	Ka. Daniel	Davis	Jones	Oats	Square	Watson	Wright
vs. Central Mich.	11-0-0-0	1-0-0-0	8-1.5-1-0	0-0-0-0	3-0-0-0	6-0-0-1	0-0-0-0
nt Florida	11-0.5-0-0	0-0-0-0	6-0-0-0	0-0-0-0	2-0-0-0	1-0-0-0	0-0-0-0
s. Murray State	3-1.0-0-0	4-0-0-1	2-0-0-4	1-0-0-0	2-0.5-1-0	0-0-0-0	3-0-0-1
vs. Miss. State	7-0-0-0	1-0-0-0	8-0-0-0	1-0-0-0	0-0-0-0	4-1-1-0	0-0-0-0
s. South Carolina	5-0-0-0	1-0-0-0	5-1.0-0-0	4-0-0-0	1-0-0-0	2-1.0-1.0-1	0-0-0-0
at Texas A&M	4-0-0-0	0-0-0-0	2-1-1-0	4-1.5-1.0-0	6-0-0-0	4-1.0-1.0-0	0-0-0-0
s. Vanderbilt	11-2.0-0-0	0-0-0-0	5-0-0-0	1-0-0-0	2-0-0-0	2-1.0-1.0-0	0-0-0-0
at Missouri	3-0-0-1	0-0-0-0	10-0-0-0	0-0-0-0	2-0-0-0	0-0-0-0	0-0-0-0
vs. Georgia	4-0-0-0	0-0-0-0	9-0.5-0-0	3-0.5-0-0	1-0-0-0	0-0-0-0	0-0-0-0
at Tennessee	2-1-0-0	1-0-0-0	5-0-0-0	4-0-0-0	5-1-0-0	0-0-0-0	0-0-0-0

vs. Middle Tenn.

at Louisville

## GAME-BY GAME DEFENSIVE BACKS (Tackles-Pass Breakups-Int.)

Game	Ajian	Baity	Corker	Edwards	Griffin	L. Johnson	Z. Johnson	Nesbitt	Robinson	West	Westry
vs. Central Mich.	0-0-0	2-0-0	2-0-0	2-0-0	0-0-0	1-0-0	2-0-0	0-0-0	3-0-0	7-0-0	1-0-0
at Florida	0-0-0	3-2-0	0-0-0	6-1-0	4-0-0	3-1-0	1-0-0	0-0-0	1-0-0	8-0-1	1-0-0
vs. Murray State	2-0-0	4-0-0	1-0-0	5-0-0	1-1-0	0-0-0	0-0-0	1-0-0	1-1-0	4-1-0	2-0-0
vs. Miss. State	0-1-1	3-1-1	0-0-0	6-0-0	0-0-0	0-0-0	2-0-0	0-0-0	3-1-0	9-2-0	1-0-0
vs. South Carolina	0-0-0	3-0-1	1-0-0	5-0-1	1-1-0	3-0-0	1-0-0	0-0-0	0-0-0	9-2-1	1-0-0
at Texas A&M	1-1-0	5-2-0	1-0-0	9-0-0	3-0-0	3-0-0	0-0-0	0-0-0	1-0-0	10-0-1	2-0-0
vs. Vanderbilt	0-0-0	0-1-0	0-0-0	9-1-0	0-0-0	1-0-0	0-0-0	0-0-0	7-1-0	3-0-0	1-0-0
at Missouri	0-0-0	3-1-0	0-0-0	4-1-0	1-0-0	1-0-0	0-0-0	0-0-0	1-0-0	8-1-0	2-0-0
vs. Georgia	1-0-0	6-0-0	0-0-0	11-1-0	1-0-0	4-1-0	0-0-0	1-0-0	9-0-0	2-0-0	5-0-0
at Tennessee	3-0-0	2-0-0	0-0-0	6-0-0	0-0-0	1-1-0	1-0-0	0-0-0	4-1-0	6-0-0	0-1-0

vs. Middle Tenn.

at Louisville







## **2018 MISCELLANEOUS STATISTICS**

## **TURNOVERS**

		FO	RCED BY KENTU	СКҮ			FORCED BY	OPPONENT	
Opponent	Fum	Int	Tot	Margin	UK Pts Off	Fum	Int	Tot	Opp Pts Off
vs. Central Michigan	0	0	0	-4	0	2	2	4	20
at Florida	1	1	2	0	6	1	1	2	0
vs. Murray State	0	1	1	+1	7	0	0	0	0
vs. Mississippi State	0	1	1	0	7	0	1	1	0
vs. South Carolina	1	3	4	+3	10	0	1	1	0
at Texas A&M	1	1	2	+2	7	0	0	0	0
vs. Vanderbilt	2	0	2	0	7	2	0	2	7
at Missouri	0	0	0	-1	0	0	1	1	0
vs. Georgia	2	0	2	0	3	2	0	0	0
at Tennessee	2	0	2	-1	0	1	2	3	0
vs. Middle Tennessee									
at Louisville									
TOTALS	9	7	16	-	47	8	8	16	27

## **KENTUCKY BIG PLAYS**

	RUSHING						PAS	SING		SPECIAL TEAMS	
Opponent	15+	20+	30+	40+	50+	20+	30+	40+	50+	Block	Return for TD
vs. Central Michigan	2	2	2	2	2	2	0	0	0	0	0
at Florida	5	4	1	1	0	2	1	1	1	0	0
vs. Murray State	5	3	1	1	0	6	2	2	0	0	0
vs. Mississippi State	4	3	1	0	0	2	0	0	0	0	0
vs. South Carolina	4	1	0	0	0	2	0	0	0	0	0
at Texas A&M	0	0	0	0	0	1	1	1	1	0	0
vs. Vanderbilt	4	3	0	0	0	0	0	0	0	0	0
at Missouri	1	0	0	0	0	4	2	2	0	1	1
vs. Georgia	0	0	0	0	0	1	1	0	0	0	0
at Tennessee	2	0	0	0	0	1	0	0	0	0	0
vs. Middle Tennessee											
at Louisville											
TOTALS	27	16	5	4	2	20	6	6	2	1	1

#### **OPPONENT BIG PLAYS**

			RUSHING			PASSING				SPECIAL TEAMS	
Opponent	15+	20+	30+	40+	50+	20+	30+	40+	50+	Block	Return for TD
vs. Central Michigan	1	0	0	0	0	2	2	0	0	0	1
at Florida	2	1	0	0	0	1	1	0	0	0	0
vs. Murray State	3	2	1	0	0	3	2	0	0	0	0
vs. Mississippi State	0	0	0	0	0	2	0	0	0	0	0
vs. South Carolina	3	1	0	0	0	2	1	1	1	0	0
at Texas A&M	5	1	0	0	0	2	2	1	0	0	0
vs. Vanderbilt	0	0	0	0	0	4	2	1	0	0	0
at Missouri	1	1	0	0	0	3	1	0	0	0	0
vs. Georgia	6	4	3	1	1	1	0	0	0	0	0
at Tennessee	3	3	1	1	1	4	3	0	0	0	0
vs. Middle Tennessee											
at Louisville											
TOTALS	24	13	5	2	2	24	14	3	1	0	1

#### **DRIVE CHART STATISTICS**

Opponent	No.	Avg Plays	Avg Yds	Avg Time	For TD	Avg Plays	Avg Yds	Avg Time
vs. Central Michigan	15	4.6	28.4	1:52	5	5.0	64.2	1:28
at Florida	9	6.3	50.4	3:28	3	8.0	86.3	4:01
vs. Murray State	10	7.4	52.8	3:25	6	7.3	69.6	3:27
vs. Mississippi State	12	5.0	25.0	2:34	4	5.7	53.7	2:28
vs. South Carolina	12	5.5	27.2	2:54	3	8.0	72.0	4:08
at Texas A&M	12	4.1	14.8	2:05	1	5.0	68.0	2:22
vs. Vanderbilt	12	5.1	24.8	2:35	2	11.5	64.0	5:35
at Missouri	12	6.2	32.1	2:39	1	8.0	81.0	1:24
vs. Georgia	10	6.4	31.0	2:51	2	8.0	75.0	3:27
at Tennessee	13	5.6	20.2	2:18	1	5.0	60.0	2:04
vs. Middle Tennessee								
at Louisville								

#### **2018 EXPLOSIVE PLAYS**

#### **RUNS 15+** Rodriguez, 16 yards Rodriguez, 27 yards (2 rush for 43 yards, 21.5 avg., 0 TD) Rose, 55 yards\* Rose, 24 yards\* (2 rush for 79 yards, 39.5 avg., 2 TD) Snell, 52 yards\* Snell, 44 yards Snell, 20 yards Snell, 17 yards Snell, 22 yards Snell, 20 yards Snell, 18 yards Snell, 36 yards\* Snell, 23 yards\* Snell, 16 yards Snell, 15 yards Snell, 22 yards Snell, 15 yards Snell, 19 yards (14 rush for 339 yards, 24.2 avg., 3 TD) Wilson, 31 yards Wilson, 19 yards Wilson, 24 yards\* Wilson, 42 yards\* Wilson, 21 yards Wilson, 16 yards Wilson, 15 yards Wilson, 22 yards Wilson, 23 yards Wilson, 19 yards (10 rush for 232 yards, 23.2 avg., 2 TD) Total: 28 rush for 693 yards, 24.8 avg, 7 TD **RECEIVING 20+** Baker, 21 yards Baker, 23 yards Baker, 20 yards (3 rec. for 64 yards, 21.3 avg., 0 TD) Bouvier, 24 yards\* Bouvier, 29 yards\* Bouvier, 21 yards Bouvier, 27 yards (4 rec. for 101 yards, 25.2 avg., 2 TD) Bowden, 54 yards\* Bowden, 25 yards Bowden, 24 yards Bowden, 20 yards Bowden, 54 yards\* Bowden, 45 yards Bowdem. 43 yards (7 rec. for 265 yards, 37.8 avg., 2 TD) Conrad, 23 yards

KICK RETURNS 30+	
Bowden, 42 yards	
Bowden, 36 yards	
(2 return for 78 yards, 39	.0 avg.)
Total: 2 return for 78 yar	ds, 39.0 avg, 0 TD
PUNT RETURNS 20+	
Bouvier, 21 yards	
(1 return for 21 yards, 21	.0 avg.)
Bowden, 67 yards	
(1 return for 67 yards, 67	.0 avg., 1 TD)
Total: 2 return for 88 yar	ds, 44.0 avg., 1 TD
DEFENSIVE RETURNS 20+	-
D. Robinson, 20 yards*	
(1 return for 20 yards, 20	.0 avg.)
D. West, 40 yards*	
(1 return for 40 yards, 40	.0 avg.)
Total: 2 returns for 60 ya	rds, 30.0 avg., 0 TD
Total: 55 plays for 1537 y	ards, 27.9 avg.
* denotes a touchdown so	coring play
OPPONENT BIG PLAYS	
Total:	
Run (15+)	24 for 594 yds
Receiving (20+)	24 for 764 yds

#### UK LONG PLAYS (20+) BY THE NUMBERS

TOTAL: 53 for 1547 yards (29.1 avg.)

Kick Returns (30+)

Punt Returns (20+)

Kick returns (30+)

Interceptions

TOTAL

Fumble returns

Defensive Returns (20+)

20+ Plays By Yards	No.	TD	
100+	0	0	
90-99	0	0	
80-89	0	0	
70-79	0	0	
60-69	1	1	
50-59	3	4	
40-49	8	3	
30-39	5	3	
20-29	26	6	
TOTAL	43	17	
20+ Plays By Type	No.	TD	
Rushing	17	7	
Passing	20	7	
Punt returns	2	1	

0

2

0 for 0 yds 3 for 133 yds

2 for 56 yds

0

0

2

17

(1 rec. for 23 yards, 23.0 avg., 0 TD)

(1 rec. for 23 yards, 23.0 avg., 1 TD)

(1 rec. for 49 yards, 49.0 avg., 1 TD)

(1 rec. for 20 yards, 20.0 avg., 0 TD)

(1 rec. for 31 yards, 31.0 avg., 0 TD)

(1 rec. for 28 yards, 28.0 avg., 0 TD)

(1 rec. for 40 yards, 40.0 avg., 0 TD)

Total: 21 rec. for 618 yards, 29.4 avg., 7 TD)

Dailey, 23 yards\*

Hughes, 49 yards\*

Rose, 31 yards\*

Snell, 28 yards

Thomas, 40 yards

Richardson, 20 yards





## **2018 SCORING DRIVE ANALYSIS**

## **GAME-BY-GAME SCORING DRIVES**

_			- /		
Game	Plays/Yards		Qtr./Clock	Res.	Scoring Play
CMU	4/76	1:49	1/1:20	TD	Rose 55 yd rush
CMU	6/76	1:24	2/4:00	TD	Snell 52 yd rush
CMU	6/71	0:41	2/0:14	TD	Bouvier 24 yd pass from Hoak
CMU	3/40	1:16	3/4:01	TD	Snell 11 yd rush
CMU	6/58	2:10	4/14:53	TD	Rose 4 yd rush
UF	9/91	4:33	1/5:07	TD	Bouvier 29 yd pass from T. Wilson
UF	10/90	2:08	2/8:27	TD	T. Wilson 24 yd rush
UF	5/78	2:24	3/4:11	TD	Bowden 54 yd pass from T. Wilson
UF	0/0	0:00	4/0:00	TD	D. Robinson 20 yd fumble recovery
MSU	8/91	3:51	1/11:09	TD	T. Wilson 42 yd rush
MSU	7/16	3:22	2/11:29	FG	Butler 40 yd FG
MSU	14/64	6:47	2/1:43	TD	Snell 7 yd rush
MSU	16/56	6:42	3/7:19	FG	Butler 38 yd FG
MSU	7/72	2:46	3/3:07	TD	Rose 3 yd rush
MSU	3/56	1:26	3/0:05	TD	Hughes 49 yd TD rush
MSU	4/80	1:53	4/10:16	TD	Dailey 23 yd TD pass from Hoak
MSU	8/55	3:59	4/3:38	TD	Clark 2 yd rush
MSST	6/47	1:25	2/0:50	TD	Snell 2 yd rush
MSST	11/92	5:35	3/6:03	TD	Snell 1 yd rush
MSST	1/36	0:09	4/8:00	TD	Snell 36 yd rush
MSST	5/40	2:54	4/3:45	TD	Snell 23 yd rush
SC	4/-4	2:00	1/10:06	FG	Butler 29 yd FG
SC	11/75	5:46	2/14:21	TD	Wilson 1 yd rush
SC	7/80	3:16	2/9:15	TD	Rose 24 yd rush
SC	6/61	3:23	2/4:53	TD	Snell 4 yd rush
TAMU	5/68	2:22	1/1:10	TD	Bowden 54 yd pass from T. Wilson
TAMU	0/0	0:00	4/4:17	TD	West 40 yd fumble recovery
VU	11/48	5:31	2/6:28	TD	Bowden 5 yd pass from T. Wilson
VU	12/80	5:39	4/8:04	TD	Snell 7 yd rush
MU	7/62	3:48	1/11:12	FG	Poore 31 yd FG
MU	8/81	1:24	4/0:00	TD	Wilson 2 yd pass from Conrad
UGA	15/50	7:57	2/8:23	FG	Poore 34 yd FG
UGA	9/75	4:11	3/3:45	TD	Snell 9 yd rush
UGA	7/75	2:43	4/9:01	TD	Rose 31 yd pass from T. Wilson
UT	5/60	2:04	3/1:56	TD	Conrad 19 yd pass from T. Wilson

## **GAME OPENING DRIVES**

	KENT	<b>UCKY</b>	ОРРС	NENT
Game	Res/Pts	Yds	Res/Pts	Yds
vs. Central Michigan	Punt/0	5	Punt/0	6
at Florida	TD/7	91	Punt/0	41
vs. Murray State	TD/7	91	Punt/0	28
vs. Mississippi State	Punt/0	17	Punt/0	-4
vs. South Carolina	Punt/0	5	Punt/0	1
at Texas A&M	Punt/0	19	Punt/0	16
vs. Vanderbilt	Fumble/0	29	Punt/0	17
at Missouri	FG/3	62	MFG/0	50
vs. Georgia	Punt/0	15	TD/7	23
at Tennessee	Punt/0	20	Punt/0	19
vs. Middle Tennessee				
at Louisville				
Total/Avg	17/1.7	354/35.4	7/0.7	197/19.7

#### **2ND HALF OPENING DRIVES**

	KENT	<b>UCKY</b>	ОРРС	DNENT
Game	Res/Pts	Yds	Res/Pts	Yds
vs. Central Michigan	Punt/0	4	Punt/0	22
at Florida	TD/7	90	Punt/0	25
vs. Murray State	FG/3	56	Punt/0	-2
vs. Mississippi State	TD/7	92	Punt/0	8
vs. South Carolina	MFG/0	50	TD/7	75
at Texas A&M	Punt/0	12	MFG/0	52
vs. Vanderbilt	Punt/0	3	MFG/0	45
at Missouri	Punt/0	39	Punt/0	1
vs. Georgia	Punt/0	8	TD/7	78
at Tennessee	Punt/0	6	Punt/0	-2
vs. Middle Tennessee				
at Louisville				
Total/Avg	17/1.7	363/36.3	14/1.4	302/30.2

### **GAME-BY-GAME TD DRIVES**

Yds	TD	Drive	Poss. Time	TDs	Plays	TDs
0-9	12	0	00:00-00:59	2	1	1
10-19	2	0	01:00-01:59	7	2	-
20-29	6	0	02:00-02:59	7	3	2
30-39	2	1	03:00-03:59	4	4	2
40-49	2	4	04:00-04:59	2	5	4
50-59	4	3	05:00-05:59	5	6	5
60-69	0	4	06:00-06:59	1	7	3
70-79	0	8	07:00-07:59	-	8	3
80-89	0	4	08:00-08:59	-	9	2
90-99	0	4	09:00-09:59	-	10	1
Total	28	28	10:00-10:59	-	11	3
			11:00-11:59	-	12	1
			12:00-12:59	-	13	-
			13:00-13:59	-	14	1
			14:00-14:59	-	15	-
			15:00 - +	-	16	-

## **DRIVE ANALYSIS**

Game	Total Drive	TD	FG	MFG	Р	то	4DN
vs. Central Michigan	15	5	0	0	4	4	0-1
at Florida	9	3	0	0	4	2	0-0
vs. Murray State	10	6	2	0	1	0	3-3
vs. Mississippi State	12	4	0	1	5	1	1-1
vs. South Carolina	12	3	1	1	4	1	1-1
at Texas A&M	12	1	0	1	10	0	0-0
vs. Vanderbilt	12	2	0	1	5	2	0-0
at Missouri	12	1	1	0	5	1	0-3
vs. Georgia	10	2	1	0	4	2	0-1
at Tennessee	13	1	0	2	7	3	1-1
vs. Middle Tennessee							
at Louisville							
Totals	117	28	5	6	49	16	6-11



## **KENTUCKY AND SEC RECORDS**

#	Player	Years	Rec	Yards	Avg	TD
1.	Craig Yeast	1995-98	208	2,899	13.9	28
2.	Keenan Burton	2003-07	189	2,376	12.6	25
3.	Derek Abney	2000-03	197	2,339	11.9	18
4.	Garrett Johnson	2014-17	155	2,089	13.5	11
5.	Dicky Lyons Jr.	2004, 2006-08	141	1,752	12.4	18
6.	Quentin McCord	1996, 1998-2000	112	1,743	15.6	15
7.	La'Rod King	2009-12	134	1,706	12.7	17
8.	Randall Cobb	2008-10	144	1,661	11.5	13
9.	Anthony White	1996-99	194	1,520	7.8	8
10.	Felix Wilson	1977-79	90	1,508	16.8	10
11.	Tom Hutchinson	1960-62	94	1,483	15.7	9
12.	Kevin Coleman	1995-98	107	1,428	13.3	13
13.	Larry Seiple	1964-66	72	1,422	19.8	10
14.	Jacob Tamme	2004-07	133	1,417	10.6	11
15.	Jeff Badet	2013, 2015-16	82	1,385	16.9	7
16.	Rafael Little	2004-07	131	1,324	10.1	5
17.	James Whalen	1997-99	120	1,324	11.0	13
18.	Rick Kestner	1963-65	82	1,280	15.6	10
19.	Chris Matthews	2009-10	93	1,279	13.9	12
20.	Ryan Timmons	2013-16	112	1,254	11.2	5
21.	Derek Smith	1999-2001	89	1,224	13.8	9
22.	Phil Logan	1987-90	83	1,219	14.7	7
23.	Steve Meilinger	1951-53	75	1,210	16.1	17
24.	Steve Johnson	2006-07	72	1,200	16.6	14
25.	Dorian Baker	2014-present	99	1,127	11.4	6
26.	Javess Blue	2013-14	72	1,111	15.4	9
26.	Derek Homer	1997-2000	129	1,052	8.2	2
27.	Demarco Robinson	2011-14	86	1,028	12.0	3

#### **CAREER RUSHING LEADERS**

#	Player	Years	Att	YARDS	Avg.	TD
1.	Sonny Collins	1972-75	777	3,835	4.9	26
2.	Benny Snell Jr.	2016-present	667	3,513	5.3	42
3.	Moe Williams	1993-95	618	3,333	5.4	26
4.	Rafael Little	2004-07	580	2,996	5.2	16
5.	Mark Higgs	1984-87	532	2,892	5.4	25
6.	George Adams	1981-84	638	2,648	4.2	25
7.	Derrick Locke	2007-10	518	2,618	5.1	22
8.	S. "Boom" Williams	2014-16	366	2,511	6.9	18
9.	Artose Pinner	1999-2002	438	2,105	4.8	17
10.	Marc Logan	1983-86	389	1,769	4.5	11
11.	Derrick Ramsey	1975-77	446	1,764	3.9	25
12.	Anthony White	1996-99	364	1,758	4.8	11
13.	Jojo Kemp	2013-16	338	1,709	5.1	19
14.	Rodger Bird	1963-65	397	1,699	4.2	21
15.	Derek Homer	1997-2000	353	1,689	4.8	11
16.	Ivy Joe Hunter	1985-88	361	1,687	4.7	19
17.	Bill Leskovar	1949-51	324	1,664	5.1	9
18.	Steve Campassi	1972-75	370	1,609	4.3	8
19.	Raymond Sanders	2010-13	340	1,542	4.5	11
20.	Al Baker	1986-90	378	1,534	4.1	15
21.	Mike Fanuzzi	1971-74	344	1,484	4.3	16
22.	Bobby Cravens	1956-58	323	1,448	4.5	6
23.	Tony Dixon	2004, 2006-08	345	1,388	4.0	16
24.	Alfred Rawls	1988-89	286	1,370	4.8	16
25.	Randy Brooks	1976-80	358	1,314	3.7	6
26.	Randall Cobb	2008-10	228	1,313	5.8	22
27.	Don Phelps	1946-49	295	1,297	4.4	15
28.	Chris Hill	1975-78	260	1,264	4.9	4
29.	Rod Stewart	1975-78	268	1,250	4.7	9
30.	Doug Kotar	1971-73	293	1,167	3.9	5
31.	Damon Hood	1991-94	281	1,144	4.1	9

## **CAREER RUSHING ATTEMPTS**

#	Player	Years	Yards	Att	
1.	Sonny Collins	1972-75	3,835	777	
2.	Benny Snell Jr.	2016-present	3,513	667	
3.	George Adams	1981-84	2,648	638	
4.	Moe Williams	1993-95	3,333	618	
5.	Rafael Little	2004-07	2,996	580	
6.	Mark Higgs	1984-97	2,892	532	
7.	Derrick Locke	2007-10	2,618	518	

#### **CAREER AVERAGE PER RUSHING ATTEMPT (MIN. 200)**

#	Player	Years	Average per rush
1.	Boom Williams	2014-16	6.91 (366/2511)
2.	Randall Cobb	2008-10	5.76 (228/1313)
3.	Mark Higgs	1984-87	5.43 (532/2892)
4.	Moe Williams	1993-95	5.39 (618/3333)
5.	Benny Snell Jr.	2016-present	5.30 (667/3513)
6.	Rafael Little	2004-07	5.17(580/2996),

#### **CAREER TOUCHDOWNS SCORED**

#	Player	Years	TDs
1.	Benny Snell Jr.	2016-present	42
2.	Randall Cobb	2008-10	37
3.	Craig Yeast	1995-98	32
3.	Moe Williams	1993-95	27
	George Adams	1981-84	
	Rodger Bird	1963-65	
	Derrick Locke	2007-10	

#### **CAREER RUSHING TOUCHDOWNS LEADERS**

#	Player	Years	TDs
1.	Benny Snell Jr.	2016-present	42
2.	Sonny Collins	1972-1975	26
	Moe Williams	1993-1995	26
4.	Derrick Ramsey	1975-1977	25
	George Adams	1981-1984	25
	Mark Higgs	1984-1987	25
7.	Derrick Locke	2007-2010	22
	Randall Cobb	2008-2010	22
9.	Rodger Bird	1963-1965	21
10.	Ivy Joe Hunter	1985-1988	19
	Jojo Kemp	2013-16	19
12.	Dicky Lyons, Sr.	1966-1968	18
	Boom Williams	2014-16	18
14.	Artose Pinner	1999-2002	17

#### **CAREER SCORING LEADERS**

#	Player	Years	TD/FG	PAT	Pts
1.	Austin MacGinnis	2014-17	0/72	143	359
2.	Lones Seiber	2006-09	0/49	158	305
3.	Benny Snell Jr.	2016-present	42/0	1	254
4.	Joey Worley	1984-87	0/57	75	246
5.	Seth Hanson	1997-98, 2000-01	0/35	127	232
6.	Taylor Begley	2002-05	0/36	118	226
	Randall Cobb	2008-10	37/0	2	226
8.	Craig Yeast	1995-98	32/0	0	192
9.	Craig McIntosh	2009-12	0/31	81	174
10.	Doug Pelfrey	1990-92	0/34	65	167

#### **CAREER 100-YARD RUSHING GAMES**

#	Player	Years	Games
1.	Sonny Collins	1972-75	18
2.	Benny Snell Jr.	2016-present	16
3.	Rafael Little	2004-07	13
	Moe Williams	1993-95	13
5.	"Boom" Williams	2014-16	11
	Artose Pinner	1999-2002	11

#### **CAREER QB SACKS**

#	Player	Years	Sacks
1.	Oliver Barnett	1986-89	26
2.	Josh Allen	2015-present	25.5
3.	Alvin "Bud" Dupree	2011-14	23.5
4.	Dennis Johnson	1998-2001	19
5.	Jeremy Jarmon	2006-08	17.5



## **2018 STATISTICS**



## **KENTUCKY AND SEC RECORDS**

#### **CAREER TACKLES FOR LOSS (SINCE 1977)**

#	Player	Years	TFLs	
1.	Oliver Barnett	1986-89	43	
2.	Bud Dupree	2011-14	37	
	Vincent Burns	2002-04		
	Marlon McCree	1997-2002		
5.	Josh Allen	2015-present	35	
6.	Danny Trevathan	2008-11	32.5	
7.	Jeremy Jarmon	2006-08	30	

#### **SEC CAREER RUSHING TOUCHDOWNS LEADERS**

#	TDs	Player	Years
1.	57	Tim Tebow, Florida	2006-09
2.	49	Herschel Walker, Georgia	1980-82
3.	46	Kevin Faulk, LSU	1995-98
4.	45	Carnell Williams, Auburn	2001-04
5.	44	Dalton Hilliard, LSU	1982-85
		Nick Chubb, Georgia	2014-17
7.	43	Bo Jackson, Auburn	1982-85
8.	42	Benny Snell Jr.	2016-present
		Anthony Dixon, Mississippi State	2006-09
		Mark Ingram, Alabama	2008-10
		Derrick Henry, Alabama	2013-15
12.	41	Shaun Alexander, Alabama	1996-99
		Darren McFadden, Arkansas	2005-07
		Dak Prescott, Mississippi State	2012-15
15.	40	Charles Alexander, LSU	1975-78
		Leonard Fournette, LSU	2014-16
17.	38	Marcus Lattimore, South Carolina	2010-12
18.	37	Deuce McAllister, Ole Miss	1997-00
19.	36	Lars Tate, Georgia	1984-87
		Emmitt Smith, Florida	1987-89
		Todd Gurley, Georgia	2012-14
		Alex Collins, Arkansas	2013-15

#### SEC CAREER RUSHING YARDS GAINED

# 1.	Yards	Player	Years
1.	*5,259	Herschel Walker, Georgia (33 games)	1980-82
2.	4,769	Nick Chubb, Georgia (47 games)	2014-17
3.	4,590	Darren McFadden, Arkansas (38 games)	2005-07
4.	4,557	Kevin Faulk, LSU (41 games)	1995-98
5.	4,303	Bo Jackson, Auburn (38 games)	1982-85
6.	4,173	Ralph Webb, Vanderbilt (49 games)	2014-17
7.	4,163	Errict Rhett, Florida (48 games)	1990-93
8.	4,050	Dalton Hilliard, LSU (44 games)	1982-85
9.	4,035	Charles Alexander, LSU (44 games)	1975-78
10.	3,994	Anthony Dixon, Mississippi State (47 game	s) 2006-09
11.	3,928	Emmitt Smith, Florida (31 games)	1987-89
12.	3,835	Sonny Collins, Kentucky (41 games)	1972-75
13.	3,831	Carnell Williams, Auburn (42 games)	2001-04
14.	3,830	Leonard Fournette, LSU (32 games)	2014-16
15.	3,703	Alex Collins, Arkansas (38 games)	2013-15
16.	3,638	Sony Michel, Georgia (47 games)	2014-17
17.	3,591	Derrick Henry, Alabama (41 games)	2013-15
18.	3,565	Shaun Alexander, Alabama (42 games)	1996-99
19.	3,523	James Brooks, Auburn (38 games)	1977-80
20.	3,513	Benny Snell Jr., Kentucky (35 games)	2016-present
*-NCAA ı	record for	three years	

## **UK SINGLE-SEASON RECORDS**

## MOST QUARTERBACK SACKS, SEASON

#	Sacks	Player	Year
1.	12	Dennis Johnson	2001
2.	11	Josh Allen	2018
3.	10.5	Chris Ward	1996
4.	10	Dean Wells	1992
5.	9	Jeremy Jarmon	2007
		Oliver Barnett	1988

## **MOST 100-YARD RUSHING GAMES, SEASON**

#	Games	Player	Year
1.	8	Artose Pinner	2002
2.	7	Benny Snell Jr.	2017

	7	Moe Williams	1995
4.	6	Rafael Little	2007
	6	Mark Higgs	1987
	6	George Adams	1984
	6	Sonny Collins	1975
8.	5	Stanley "Boom" Williams	2015
	5	Benny Snell Jr.	2016
10.	4	Benny Snell Jr.	2018

#### **MOST TACKLES FOR LOSS, SEASON (SINCE 1977)**

#	TFLs	Player	Year
1.	22	Art Still	1977
2.	19	Dennis Johnson	2001
3.	18	Vincent Burns	2003
4.	16	Danny Trevathan	2010
5.	15.5	Josh Allen	2018
	15.5	Jordan Jones	2016
6.	15	Marlon McCree	2000
7.	14.5	Vincent Burns	2002
8.	14.0	Oliver Barnett	1989
1			



## 2018 **DEPTH CHART (11/12)**

### **OFFENSE**

#### **Left Tackle**

E.J. Price, 6-6, 305, So-TR

Darian Kinnard, 6-5, 357, Fr-HS

or 66 Naasir Watkins, 6-5, 318, Fr-RS

#### **Left Guard**

Logan Stenberg, 6-6, 320, Jr-2L

Luke Fortner, 6-6, 293, So-1L

#### Center

Drake Jackson, 6-2, 290, So-1L

Mason Wolfe, 6-6, 315, Jr-1L

### **Right Guard**

Bunchy Stallings, 6-3, 305, Sr-2L

Austin Dotson, 6-6, 322, Fr-RS

#### **Right Tackle**

George Asafo-Adjei, 6-5, 315, Sr-3L

Darian Kinnard, 6-5, 357, Fr-HS

#### **Tight End**

87 C.J. Conrad, 6-5, 252, Sr-3L

Justin Rigg, 6-6, 257, Jr-2L

Brenden Bates, 6-4, 240, Fr-HS

#### Wide Receiver (X)

Tavin Richardson, 6-3, 207, Jr-2L 11

82 Josh Ali, 6-0, 181, So-1L

Zy'Aire Hughes, 6-1, 182, So-1L

#### Wide Receiver (Y)

David Bouvier, 5-9, 168, Sr-Sq

Tavin Richardson, 6-3, 207, Jr-2L

#### Wide Receiver (F)

Lynn Bowden Jr., 6-1, 195, So-1L

David Bouvier, 5-9, 168, Sr-Sq

#### Wide Receiver (Z)

Dorian Baker, 6-3, 205, Sr-3L

or 81 Isaiah Epps, 6-2, 181, So-1L

Allen Dailey Jr., 6-3, 195, Fr-HS

#### Quarterback

Terry Wilson, 6-3, 205, So-JC

12 Gunnar Hoak, 6-4, 206, So-Sq

8 Danny Clark, 6-2, 232, Fr-RS

#### **Running Back**

Benny Snell Jr., 5-11, 223, Jr-2L

A.J. Rose, 6-1, 208, So-1L

### **SPECIALISTS**

## Kicker

95 Miles Butler, 5-9, 165, Sr-1L

Chance Poore, 6-2, 210, Fr-HS 12

#### **Punter**

93 Max Duffy, 6-1, 194, So-TR

Grant McKinniss, 6-1, 200, Jr-1L

#### **Long Snapper**

Tristan Yeomans, PS, 6-2, 208, Sr-2L

Blake Best, FG, PAT, 6-1, 220, Jr-2L

### **Punt Return**

David Bouvier, 5-9, 168, Sr-Sq

Mike Edwards, 6-0, 201, Sr-3L

Lynn Bowden Jr., 6-1, 195, So-1L

#### **Kickoff Return**

Lynn Bowden Jr., 6-1, 195, So-1L

Sihiem King, 5-9, 172, Sr-3L

Tristan Yeomans, PS, 6-2, 208, Sr-2L 42

Grant McKinniss, 6-1, 200, Jr-1L

### **DEFENSE**

#### Strongside Linebacker

Jamar "Boogie" Watson, 6-3, 234, So-1L

Jordan Wright, 6-5, 236, Fr-RS

#### **Defensive Tackle**

Adrian Middleton, 6-3, 298, Sr-3L

Phil Hoskins, 6-5, 306, Jr-1L

#### **Nose Guard**

Quinton Bohanna, 6-4, 340, So-1L

98 Tymere Dubose, 6-5, 315, Sr-3L

Marquan McCall, 6-3, 368, Fr-HS

#### **Defensive End**

T.J. Carter, 6-4, 265, Jr-2L

Calvin Taylor Jr., 6-9, 300, Jr-1L 91

59 Kordell Looney, 6-3, 297, So-1L

#### **Defensive End/Outside Linebacker**

41 Josh Allen, 6-5, 230, Sr-3L

Alex King, 6-3, 236, Fr-RS

#### Middle Linebacker

Kash Daniel, 6-1, 242, Jr-2L

Chris Oats, 6-3, 228, Fr-HS

#### Weakside Linebacker

Jordan Jones, 6-2, 218, Sr-3L

DeAndre Square, 6-1, 208, Fr-HS

or 22 Chris Oats, 6-3, 228, Fr-HS

#### Nickelback

Mike Edwards, 6-0, 201, Sr-3L

9 Davonte Robinson, 6-2, 200, So-1L 3

Jordan Griffin, 6-0, 194, Jr-2L

#### Cornerback

Chris Westry, 6-4, 197, Sr-3L

or 8 Derrick Baity, 6-3, 188, Sr-3L

#### Cornerback

Lonnie Johnson, 6-3, 206, Sr-1L

Michael Nesbitt, 6-0, 196, Fr-RS

#### Strong Safety

Mike Edwards, 6-0, 201, Sr-3L

Jordan Griffin, 6-0, 194, Jr-2L

Tyrell Ajian, 6-0, 187, Fr-RS

#### Free Safety

Darius West, 6-0, 210, Sr-3L

Davonte Robinson, 6-2, 200, So-1L

29 Yusuf Corker, 6-0, 185, Fr-RS

Date	Opponent		Score	Overall	Conference	Time	Attend
Sep 01, 2018	CENTRAL MICHIGAN	W	35-20	1-0	0-0	3:25	49138
* Sep 08, 2018	at #25 Florida	W	27-16	2-0	1-0	3:41	80651
Sep 15, 2018	MURRAY STATE	W	48-10	3-0	1-0	3:11	48217
* Sep 22, 2018	#14 MISSISSIPPI ST.	W	28-7	4-0	2-0	3:09	60037
* Sep 29, 2018	SOUTH CAROLINA	W	24-10	5-0	3-0	3:27	63081
* Oct 06, 2018	at TAMU	Lo	14-20	5-1	3-1	3:28	99829
* Oct 20, 2018	VANDERBILT	W	14-7	6-1	4-1	2:52	54269
* Oct 27, 2018	at Missouri	W	15-14	7-1	5-1	3:30	53397
* Nov 03, 2018	#6 GEORGIA	L	17-34	7-2	5-2	3:07	63543
* Nov 10, 2018	at Tennessee	L	7-24	7-3	5-3	3:12	95258

## The Automated ScoreBook Kentucky Overall Team Statistics (as of Nov 11, 2018) All games

Team Statistics	UK	OPP
SCORING	229	162
Points Per Game	22.9	16.2
Points Off Turnovers	47	27
FIRST DOWNS	198	170
Rushing	107	76
Passing	75	75
Penalty	16	19
RUSHING YARDAGE	1873	1404
Yards gained rushing	2115	1683
Yards lost rushing	242	279
Rushing Attempts	408	353
Average Per Rush	4.6	4.0
Average Per Game	187.3	140.4
TDs Rushing	18	10
PASSING YARDAGE	1596	1804
Comp-Att-Int	158-243-8	161-292-7
Average Per Pass	6.6	6.2
Average Per Catch	10.1	11.2
Average Per Game	159.6	180.4
TDs Passing	10	9
TOTAL OFFENSE	3469	3208
Total Plays	651	645
Average Per Play	5.3	5.0
Average Per Game	346.9	320.8
KICK RETURNS: #-Yards	17-350	20-352
PUNT RETURNS: #-Yards	12-130	17-231
INT RETURNS: #-Yards	7-114	8-35
KICK RETURN AVERAGE	20.6	17.6
PUNT RETURN AVERAGE	10.8	13.6
INT RETURN AVERAGE	16.3	4.4
FUMBLES-LOST	17-8	20-9
PENALTIES-Yards	64-580	80-648
Average Per Game	58.0	64.8
PUNTS-Yards	49-2217	57-2530
Average Per Punt	45.2	44.4
Net punt average	39.7	38.9
KICKOFFS-Yards	44-2653	35-2177
Average Per Kick	60.3	62.2
Net kick average	40.4	40.1
TIME OF POSSESSION/Game	30:44	29:16
3RD-DOWN Conversions	53/129	61/149
3rd-Down Pct	41%	41%
4TH-DOWN Conversions	6/11	4/11
4th-Down Pct	55%	36%
SACKS BY-Yards	23-166	22-150
MISC YARDS	9	0
TOUCHDOWNS SCORED	31	20
FIELD GOALS-ATTEMPTS	5-11	8-13
ON-SIDE KICKS	0-0	0-0
RED-ZONE SCORES	(19-25) 76%	(21-27) 78%
RED-ZONE TOUCHDOWNS	(14-25) 56%	(13-27) 48%
PAT-ATTEMPTS	(28-28) 100%	(18-18) 100%
ATTENDANCE	338285	329135
Games/Avg Per Game	6/56381	4/82284
Neutral Site Games		0/0

Score by Quarters	1st	2nd	3rd	4th	ОТ	Total
Kentucky	34	62	59	74	0	229
Opponents	23	79	28	26	6	162

## The Automated ScoreBook Kentucky Overall Individual Statistics (as of Nov 11, 2018) All games

Rushing	gp-gs att		net	avg td			Punt Returns	no.	yds avg		lg
Benny Snell Jr.	10-10 219			5.0 10	52	108.9	David Bouvier	9	52 5.8	0	21
Terry Wilson	10-10 110	577 165	412	3.7 3	42	41.2	Lynn Bowden Jr.	3	78 26.0	1	67
Asim Rose	10-0 50	298 25	273	5.5 4	55	27.3	Total	12	130 10.8	1	67
Sihiem King	2-0 12	58 0	58	4.8 0	11	29.0	Opponents	17	231 13.6	0	65
Chris Rodriguez Jr.	1-0 2	43 0	43 2	21.5 0	27	43.0					
Lynn Bowden Jr.	10-10 5	16 10	6	1.2 0	12	0.6	Interceptions	no.	yds avg	td	lg
Danny Clark	2-0 2	4 0	4	2.0 1	2	2.0	Darius West	3	51 17.0	0	19
Team	5-0 8	0 12	-12	-1.5 0	0	-2.4	Derrick Baity	1	-3 -3.0	0	0
Total	10 408	2115 242	1873	4.6 18	55	187.3	Tyrell Ajian	1	35 35.0	0	35
Opponents	10 353	1683 279	1404	4.0 10	83	140.4	Mike Edwards	1	13 13.0	0	13
							Jamin Davis	1	18 18.0	0	18
Passing	gp-gs e	ffic comp-att	int po	ct yds	td	lg avg/g	Total	7	114 16.3	0	35
Terry Wilson	10-10 124	.78 144-216	-7 66.	7 1386	7	54 138.6	Opponents	8	35 4.4	0	36
Gunnar Hoak	4-0 121	.65 13-26-	1 50.	0 167	2	40 41.8					
Benny Snell Jr.	10-10 791	.20 1-1-0	100.	0 43	1	0 4.3	Kick Returns	no.	yds avg	td	lg
Total	10 127	.19 158-243	-8 65.	0 1596	10	54 159.6	Lynn Bowden Jr.	16	350 21.9	0	42
Opponents	10 112	.41 161-292	-7 55.	1 1804	9	58 180.4	Brenden Bates	1	0 0.0	0	0
							Total	17	350 20.6	0	42
Receiving	gp-gs no.				g/g		Opponents	20	352 17.6	0	38
Lynn Bowden Jr.	10-10 55				6.6						
C.J. Conrad	10-9 23	187 8	1 2		8.7		Fumble Returns	no.	yds avg		lg
Benny Snell Jr.	10-10 17	105 6	2 0		0.5		Darius West	1	40 40.0	1	40
David Bouvier	10-1 14	189 13	5 2		8.9		Davonte Robinson	1	20 20.0		20
Dorian Baker	9-8 11	112 10	2 0	23 1	2.4		Total	2	60 30.0	2	40
Tavin Richardson	10-10 10	94 9.	4 0	20	9.4		Opponents	1	20 20.0	1	20
Josh Ali	10-0 7	56 8	0 0		5.6						
Asim Rose	10-0 6	66 11.	0 1	31	6.6						
Isaiah Epps	10-2 5	52 10	4 0	18	5.2						
Clevan Thomas Jr.	3-0 3	63 21	0 0	40 2	1.0						
Allen Dailey Jr.	10-0 2	38 19	0 1	23	3.8						
Justin Rigg	10-0 2	12 6	0 0	7	1.2						
Zy'Aire Hughes	5-0 1	63 63	0 1	14 1	2.6						
Akeem Hayes	1-0 1	-1 -1.	0 0	0 -	1.0						
Terry Wilson	10-10 1	-6 -6	0 0	0 -	0.6						
Total	10 158	1596 10	1 10	54 15	9.6						
Opponents	10 161	1804 11	2 9	58 18	0.4						

## The Automated ScoreBook Kentucky Overall Individual Statistics (as of Nov 11, 2018) All games

				PAT				
Scoring	td	fg	kick	rush	rcv pass	dxp	saf	pts
Benny Snell Jr.	10	-	-	-		-	-	60
Miles Butler	-	3-7	25-25	-		-	-	34
Asim Rose	5	-	-	-		-	-	30
Lynn Bowden Jr.	4	-	-	-	- 0-1	-	-	24
Terry Wilson	3	-	-	-		-	-	18
C.J. Conrad	2	-	-	-		-	-	12
David Bouvier	2	-	-	-		-	-	12
Chance Poore	-	2-4	3-3	-		-	-	9
Zy'Aire Hughes	1	-	-	-		-	-	6
Allen Dailey Jr.	1	-	-	-		-	-	6
Danny Clark	1	-	-	-		-	-	6
Davonte Robinson	1	-	-	-		-	-	6
Darius West	1	-	-	-		-	-	6
Total	31	5-11	28-28	-	- 0-1	-	-	229
Opponents	20	8-13	18-18	-	- 0-1	-	-	162

Total Offense	g	plays	rush	pass	total	avg/g
Terry Wilson	10	326	412	1386	1798	179.8
Benny Snell Jr.	10	220	1089	43	1132	113.2
Asim Rose	10	50	273	0	273	27.3
Gunnar Hoak	4	26	0	167	167	41.8
Sihiem King	2	12	58	0	58	29.0
Chris Rodriguez Jr.	1	2	43	0	43	43.0
Lynn Bowden Jr.	10	5	6	0	6	0.6
Danny Clark	2	2	4	0	4	2.0
Team	5	8	-12	0	-12	-2.4
Total	10	651	1873	1596	3469	346.9
Opponents	10	645	1404	1804	3208	320.8

Field Goals	fg	pct. 01-19	20-29	30-39	40-49	50-99	lg	<u>blk</u>
Miles Butler	3-7	42.9 0-0	1-1	1-3	1-3	0-0	40	0
Chance Poore	2-4	50.0 0-0	0-0	2-3	0-0	0-1	34	1

(29),38

(23),(38)

40

31

43

(19)

Field Goals	fg	pct. 01-19	20-29	30-39	40-49	50-99	lg	blk	Punting	no. yds	avg	lg	tb	fc	i20 50+	blk
Miles Butler	3-7	42.9 0-0	1-1	1-3	1-3	0-0	40	0	Max Duffy	49 2217	45.2	63	2	13	25 15	0
Chance Poore	2-4	50.0 0-0	0-0	2-3	0-0	0-1	34	1	Total	49 2217	45.2	63	2	13	25 15	0
									Opponents	57 2530	44.4	82	9	11	18 17	0
FG Sequence	Kentuc	ky		Oppo	nents											
Central Michigan	-			(26),(	22)				Kickoffs	no. yds	avg	tb	ob	retn	net	ydln
Florida	-			(29),3	86				Grant McKinniss	44 2653	60.3	21	0			
Murray State	(40),(3	8)		(29)					Total	44 2653	60.3	21	0	17.6	40.4	24
#14 Mississippi St.	36			-					Opponents	35 2177	62.2	17	0	20.6	40.1	24

Numbers in (parentheses) indicate field goal was made.

(29),43

43

39

(31)

(34)

51,30

South Carolina

TAMU

Vanderbilt

Missouri

Georgia

Tennessee

## The Automated ScoreBook Kentucky Overall Individual Statistics (as of Nov 11, 2018) All games

All Purpose	g	rush	rcv	pr	kr	ir	total	avg/g
Benny Snell Jr.	10	1089	105	0	0	0	1194	119.4
Lynn Bowden Jr.	10	6	566	78	350	0	1000	100.0
Terry Wilson	10	412	-6	0	0	0	406	40.6
Asim Rose	10	273	66	0	0	0	339	33.9
David Bouvier	10	0	189	52	0	0	241	24.1
C.J. Conrad	10	0	187	0	0	0	187	18.7
Dorian Baker	9	0	112	0	0	0	112	12.4
Tavin Richardso	10	0	94	0	0	0	94	9.4
Clevan Thomas	3	0	63	0	0	0	63	21.0
Zy'Aire Hughes	5	0	63	0	0	0	63	12.6
Sihiem King	2	58	0	0	0	0	58	29.0
Josh Ali	10	0	56	0	0	0	56	5.6
Isaiah Epps	10	0	52	0	0	0	52	5.2
Darius West	10	0	0	0	0	51	51	5.1
Chris Rodriguez	1	43	0	0	0	0	43	43.0
Allen Dailey Jr.	10	0	38	0	0	0	38	3.8
Tyrell Ajian	10	0	0	0	0	35	35	3.5
Jamin Davis	10	0	0	0	0	18	18	1.8
Mike Edwards	10	0	0	0	0	13	13	1.3
Justin Rigg	10	0	12	0	0	0	12	1.2
Danny Clark	2	4	0	0	0	0	4	2.0
Akeem Hayes	1	0	-1	0	0	0	-1	-1.0
Derrick Baity	10	0	0	0	0	-3	-3	-0.3
Team	5	-12	0	0	0	0	-12	-2.4
Total	10	1873	1596	130	350	114	4063	406.3
Opponents	10	1404	1804	231	352	35	3826	382.6

## The Automated ScoreBook Kentucky Overall Defensive Statistics (as of Nov 11, 2018) All games

				т.	ackles		Sacks	Page 6	lefense		Fumbles		blkd	
##	Defensive Leaders	gp-gs	ua	a	tot	tfl/yds	no-yds	int-yds	brup	qbh	rcv-yds	ff	kick	saf
25	Darius West	10-9	39	27	66	1.0-2	no yus	3-51	6	40	1-40		1	
41	Josh Allen	10-10	40	25	65	15.5-83	11.0-72	3 31	4	5	2-0	5	-	
7	Mike Edwards	10-10	46	17	63	7.0-21	11.0 /2	1-13	6	1	1-0			
34	Jordan Jones	10-10	26	34	60	4.0-26	1.5-18	1 13	4	2	1-0	1		
56	Kash Daniel	10-9	29	31	60	3.5-9			1	5		_		
8	Derrick Baity	10-9	20	11	31	1.5-2		13	6	1		1		
9	Davonte Robinson	10-2	18	12	30	3.0-5			4		1-20		_	
43	DeAndre Square	10-0	10	14	24	1.5-2			1	3		1		
31	Jamar Watson	9-6	13	6	19	4.0-28	4.0-28		2	1		1		
22	Chris Oats	10-1	12	6	18	2.0-4	1.0-2				1-0	1		
92	Phil Hoskins	10-0	7	11	18	2.5-17	2.0-16			1			_	
91	Calvin Taylor Jr.	10-6	13	4	17	4.0-14	1.0-10		1		1-0			
6	Lonnie Johnson Jr.	10-10	12	5	17				3			1		
21	Chris Westry	10-1	14	2	16				1					
59	Kordell Looney	10-0	5	8	13				1	2			_	
9Q	Quinton Bohanna	9-4	7	6	13	2.5-6		·		_	1-0	1		
90	T.J. Carter	10-4	6	5	11	1.5-3			1	3				
3G	Jordan Griffin	9-4	7	4	11			·	2					
98	Tymere Dubose	10-5	3	7	10	1.5-5	0.5-4	•	_	1	•	•	•	•
44	Jamin Davis	10-0	5	3	8	1.5 5	0.5 1	1-18	1	_	•			
23	Tyrell Ajian	10-0	5	3	8		•	1-35	2	•	•	•	•	•
28	Zach Johnson	10-0	5	2	7			1 33	_		•			
99	Adrian Middleton	10-10	5	2	7	2.5-18	1.0-15	•		•	•	•	•	•
29	Yusuf Corker	10-0	2	3	5	2.5 10	1.0 13		•		•	•		
50	Marquan Mccall	6-0	2	2	4	1.5-2	1.0-1	•	•		•	1	•	•
20	Kengera Daniel	3-0	3	1	4	1.5 2	1.0 1	•		•	•		•	•
46	Drew Schlegel	8-0	3	1	4		•	•	•		•	1	•	•
15	Jordan Wright	7-0	2	1	3		•	•	1	2	•		•	•
87	C.J. Conrad	10-9	1	2	3		•	•		_	•	1	•	•
1	Lynn Bowden Jr.	10-10	2	1	3		•	•	•	•	•		•	•
2N	Michael Nesbitt	8-0	1	1	2		•	•	•		•	1	•	•
83	Justin Rigg	10-0	1	-	1		•	•	•	•	•		•	•
71	Logan Stenberg	10-10		1	1		•	•	•		•	1	•	•
11	Tavin Richardson	10-10	•	1	1		•	•	•	•	•		•	•
	Allen Dailey Jr.	10-0	1	_	1		•	•	•	•	•	•	•	•
	Tristan Yeomans	10-0		1	1	·	•	•	•	•	•		•	
	Team	5-0	1	_	1		•	•	•	•	•	•	•	•
	Josh Ali	10-0	1	•	1	1	•		•	•	•		•	
86	Grant McKinniss	10-0	1	•	1		•	•	•	•	•	•	•	•
93		10-0	1	•	1		•	•	•		•	•	•	•
64	George Asafo-Adjei	10-0	1	•	1	•	•	•	•		•			•
04	Total	10-10	370	260	630	59-247	23-166	7-114	47	27	9-60	13	1	•
	Opponents		365	314	679		22-150	8-35		17	9-60 8-20			•
	Opponents	10	305	314	0/9	61-241	22-150	8-35	28	1/	ŏ-2U	11	1	

SEASON CAREER

Rushing	gp	att	gain	loss	net	avg	td	lg	avg/g			an	att	gain	loss	net	avg	td	lg a	avg/g
Benny Snell Jr.	<u>9P</u> 10	219	1119	30	1089	5.0	10	52	108.9			<b>gp</b> 36	667	3603	90	3513	5.3	42	71	97.6
Terry Wilson	10		577	165	412	3.7	3	42	41.2			10	110	577	165	412	3.7	3	42	41.2
Asim Rose	10	50	298	25	273	5.5	4	55	27.3			17	65	341	31	310	4.8	4	55	18.2
Sihiem King	2	12	58	0	58	4.8	0	11	29.0			40	113	658	28	630	5.6	4	62	15.8
Chris Rodriguez Jr.	1	2	43	0		21.5	0	27	43.0			1	2	43	0	43	21.5	0	27	43.0
Lynn Bowden Jr.	10	5	16	10	6	1.2	0	12				23	17	56	13	43	2.5	0	12	1.9
Danny Clark	2		4	0	4	2.0	1	2	2.0			3	2	4	0	4	2.0	1	2	1.3
Team	5	8	0	12		-1.5	0	0	-2.4			Ü	-	•	Ü	•	2.0	•	_	1.0
Total	10	408	2115		1873	4.6	18	55	187.3											
Opponents	10		1683		1404		10		140.4											
Passing	gp		fic com				yds	td		vg/g		gp	effic		p-att-int	pct	yds		lg	avg/g
Terry Wilson	10			4-216-7			386	7		38.6		10	124.78		-216-7	66.7	1386		54	138.6
Gunnar Hoak	4	121.		3-26-1	50.		167	2	40	41.8		4	121.65		-26-1	50.0	167	2	40	41.8
Benny Snell Jr.	10			1-1-0	100.		43	1	0	4.3		36	160.80	) 3	-7-0	42.9	59	1	0	1.6
Total	10			3-243-8				10		59.6										
Opponents	10	112.4	41 16	1-292-7	55.	.1 18	804	9	58 18	80.4										
Receiving	gp	no.	yds	avg	td	lg	avg	/a				gp	no.	yds	avg	td	lg	avg/g		
Lynn Bowden Jr.	10	55	566	10.3	3	54	56.					23	72	776	10.8	3	54	33.7		
C.J. Conrad	10	23	187	8.1	2	23	18.					46	73	884	12.1	11	72	19.2		
Benny Snell Jr.	10	17	105	6.2	0	28	10.					36	29	216	7.4	0	28	6.0		
David Bouvier	10	14	189	13.5	2	29	18.					16	15	198	13.2	2	29	12.4		
Dorian Baker	9	11	112	10.2	0	23	12.					41	99	1127	11.4	6	53	27.5		
Tavin Richardson	10	10	94	9.4	0	20	9.					36	46	625	13.6	1	41	17.4		
Josh Ali	10	7	56	8.0	0	14	5.					19	10	81	8.1	0	14	4.3		
Asim Rose	10	6	66	11.0	1	31	6.	.6				17	7	67	9.6	1	31	3.9		
Isaiah Epps	10	5	52	10.4	0	18	5.	.2				23	9	107	11.9	0	28	4.7		
Clevan Thomas Jr.	3	3	63	21.0	0	40	21.	.0				11	4	67	16.8	0	40	6.1		
Allen Dailey Jr.	10	2	38	19.0	1	23	3.	.8				10	2	38	19.0	1	23	3.8		
Justin Rigg	10	2	12	6.0	0	7	1.	.2				25	5	52	10.4	0	18	2.1		
Zy'Aire Hughes	5	1	63	63.0	1	14	12.	.6				12	1	63	63.0	1	14	5.2		
Akeem Hayes	1	1	-1	-1.0	0	0	-1.	.0				1	1	-1	-1.0	0	0	-1.0		
Terry Wilson	10	1	-6	-6.0	0	0	-0.					10	1	-6	-6.0	0	0	-0.6		
Total	10	158	1596	10.1	10	54	159.	.6												
Opponents	10	161	1804	11.2	9	58	180.	.4												
Total Offense	g	plays	rush	pass	total	avg	/a				g	pla	vs r	ush	pass	total	avg/g			
Terry Wilson	10	326	412	1386	1798						10				1386	1798	179.8			
Benny Snell Jr.	10	220	1089	43	1132						36			513	59	3572	99.2			
Asim Rose	10	50	273	0	273						17			310	0	310	18.2			
Gunnar Hoak	4	26	0	167	167						4		26	0	167	167	41.8			
Sihiem King	2	12	58	0	58						40			630	0	630	15.8			
Chris Rodriguez Jr.	1	2	43	0	43						1		2	43	0	43	43.0			
Lynn Bowden Jr.	10	5	6	0	6		.6				23		21	43	92	135	5.9			
Danny Clark	2	2	4	0	4		.0				3		2	4	0	4	1.3			
Team	5	8	-12	0	-12															
Total	10	651	1873	1596	3469															
Opponents	10	645	1404	1804	3208	320	.8													

SEASON CAREER

				PA	Т		1						PA	Г				
Scoring	td	fg	kick	rush		pass	dxp	saf	pts	td	fg	kick	rush		pass	dxp	saf	pts
Benny Snell Jr.	10	-	-	-	-	•	-	-	60	42	-	-	0-1	1	-	-	-	254
Miles Butler	-	3-7	25-25	-	-	-	-	-	34	-	7-11	36-37	-	-	-	-	-	57
Asim Rose	5	-	-	-	-	-	-	-	30	5	-	-	-	-	-	-	-	30
Lynn Bowden Jr.	4	-	-	-	-	0-1	-	-	24	4	-	-	-	-	0-1	-	-	24
Terry Wilson	3	-	-	-	-		-	-	18	3	-	-	-	-	-	-	-	18
David Bouvier	2	-	-	-	-	-	-	-	12	2	-	-	-	-	-	-	-	12
C.J. Conrad	2	-	-	-	-	-	-	-	12	11	-	-	-	1	-	-	-	68
Chance Poore	-	2-4	3-3	-	-	-	-	-	9	-	2-4	3-3	-	-	-	-	-	9
Darius West	1	-	-	-		-	-	-	6	1	-	-	-	-	-	-	-	6
Zy'Aire Hughes	1	-	-	-	-	-	-	-	6	1	-	-	-	-	-	-	-	6
Davonte Robinson	1	-	-	-		-	-	-	6	1	-	-	-	-	-	-	-	6
Allen Dailey Jr.	1	-	-	-	-	-	-	-	6	1	-	-	-	-	-	-	-	6
Danny Clark	1	-	-	-	-	-	-	-	6	1	-	-	-	-	-	-	-	6
Total	31	5-11	28-28	-	-	0-1	-	-	229									
Opponents		8-13	18-18	-	-		-	-	162									
- 11							•											
Punt Returns	no.	yds	avg	td I	g					no.	yds	avg	td	lg				
David Bouvier	9	52		0 2	1					9	52	5.8	0	<u>lg</u> 21				
Lynn Bowden Jr.	3	78	26.0	1 6	7					3	78	26.0	1	67				
Total	12	130	10.8	1 6	7													
Opponents	17	231	13.6	0 6	5													
11																		
Kick Returns	no.	yds	avg	td I	g					no.	yds	avg	td	lg				
Lynn Bowden Jr.	16	350		0 4						53	1219	23.0	0	93				
Brenden Bates	1	0	0.0	0	0					1	0	0.0	0	0				
Total	17	350	20.6	0 4	2													
Opponents	20	352	17.6	0 3	8													
Interceptions	no.	yds	avg	td I	g					no.	yds	avg	td	lg				
Darius West	3	51	17.0	0 1	9					4	72	18.0	0	21				
Jamin Davis	1	18	18.0	0 1	8					1	18	18.0	0	18				
Mike Edwards	1	13	13.0	0 1	3					9	80	8.9	1	46				
Derrick Baity	1	-3	-3.0	0	0					6	55	9.2	0	45				
Tyrell Ajian	1	35	35.0	0 3	5					1	35	35.0	0	35				
Total	7	114		0 3	5													
Opponents	8	35	4.4	0 3	6													
11																		
Fumble Returns	no.	yds	avg	td I	g					no.	yds	avg	td	lg				
Davonte Robinson	1	20		1 2						1	20	20.0	1	20				
Darius West	1	40	40.0	1 4	0					1	40	40.0	1	40				
Total	2	60	30.0	2 4														
Opponents	1		20.0	1 2														

			SEAS	ON							CAREER					
All Purpose	g	rush	rcv	pr	kr	ir	total	avg/g	g		rcv	pr	kr	ir	total	avg/g
Benny Snell Jr.	10	1089	105	0	0	0	1194	119.4	36		216	0	125	0	3854	107.1
Lynn Bowden Jr.	10	6	566	78	350	0	1000	100.0	23		776	78	1219	0	2116	92.0
Terry Wilson	10	412	-6	0	0	0	406	40.6	10	412	-6	0	0	0	406	40.6
Asim Rose	10	273	66	0	0	0	339	33.9	17	310	67	0	9	0	386	22.7
David Bouvier	10	0	189	52	0	0	241	24.1	16	0	198	52	0	0	250	15.6
C.J. Conrad	10	0	187	0	0	0	187	18.7	46	0	884	0	0	0	884	19.2
Dorian Baker	9	0	112	0	0	0	112	12.4	41	3	1127	0	0	0	1130	27.6
Tavin Richardson	10	0	94	0	0	0	94	9.4	36	0	625	0	0	0	625	17.4
Clevan Thomas J	3	0	63	0	0	0	63	21.0	11	0	67	0	0	0	67	6.1
Zy'Aire Hughes	5	0	63	0	0	0	63	12.6	12	0	63	0	0	0	63	5.2
Sihiem King	2	58	0	0	0	0	58	29.0	40	630	106	0	818	0	1554	38.8
Josh Ali	10	0	56	0	0	0	56	5.6	19	0	81	0	0	0	81	4.3
Isaiah Epps	10	0	52	0	0	0	52	5.2	23	0	107	0	0	0	107	4.7
Darius West	10	0	0	0	0	51	51	5.1	33	0	0	0	0	72	72	2.2
Chris Rodriguez	1	43	0	0	0	0	43	43.0	1	43	0	0	0	0	43	43.0
Allen Dailey Jr.	10	0	38	0	0	0	38	3.8	10	0	38	0	0	0	38	3.8
Tyrell Ajian	10	0	0	0	0	35	35	3.5	10	0	0	0	0	35	35	3.5
Jamin Davis	10	0	0	0	0	18	18	1.8	10	0	0	0	0	18	18	1.8
Mike Edwards	10	0	0	0	0	13	13	1.3	48	0	0	0	0	80	80	1.7
Justin Rigg	10	0	12	0	0	0	12	1.2	25	0	52	0	0	0	52	2.1
Danny Clark	2	4	0	0	0	0	4	2.0	3	4	0	0	0	0	4	1.3
Akeem Hayes	1	0	-1	0	0	0	-1	-1.0	1	0	-1	0	0	0	-1	-1.0
Derrick Baity	10	0	0	0	0	-3	-3	-0.3	48	0	0	0	0	55	55	1.1
Team	5	-12	0	0	0	0	-12	-2.4								
Total	10	1873	1596	130	350	114	4063	406.3								
Opponents	10	1404	1804	231	352	35	3826	382.6								
Field Goals		a	itt goo	d Ion	g blk	d			att	good	long	blkd				
Miles Butler			7	3 4	0 (	)			11	7	46	0				
Chance Poore				2 3		1			4	2	34	1				
Total				5 4		1										
Opponents		1	3	8 3	8 '	1										
Punting						vg lg	j blk		no.	yds	avg lg	blk				
Max Duffy				49 2			3 0		49	2217	45.2 63	0				
Total				49 2	217 45	5.2 63	3 0									
Opponents				57 2	2530 44	1.4 82	2 0									
Kickoffs		no.		avg tb	ob				no.	yds	avg tb					
Grant McKinniss				0.3 21	0				44	2653	60.3 21	0				
Total			2653 60		0											
Onnonents		35 '	2177 6	2 2 17	Λ											

Total Opponents

35 2177 62.2 17 0

SEASON CAREER

##	Defensive Leaders	gp	ua	<u>a</u>	total		sack			fr	ff	<u>blk</u>	gp	ua	a	total	tfl	sack	int pbu	fr	ff b	<u> əlk</u>
25	Darius West	10	39	27	66	1.0		3	6	1	Ė	1	33	108	61	169	5.0		4 7	1	2	1
41	Josh Allen	10	40	25			11.0		4	2	5		48	104	92	196	35.0	25.5	1 8	2	11	
7	Mike Edwards	10	46	17	63	7.0		1	6	1			48	180	119	299	18.5	1.5	9 23	1	1	
34	Jordan Jones	10	26	34	60	4.0	1.5		4	1	1		40	139	104	243	27.0	7.5	. 9	2	3	
56	Kash Daniel	10	29	31	60	3.5			1				36	45	41	86	3.5		. 1			_
8	Derrick Baity	10	20	11	31	1.5		1	6		1		48	105	36	141	5.0		6 24	1	2	
9	Davonte Robinson	10	18	12	30	3.0			4	1			23	32	17	49	3.0		. 4	1		
43	DeAndre Square	10	10	14	24	1.5			1		1		10	10	14	24	1.5		. 1		1	
31	Jamar Watson	9	13	6	19	4.0	4.0		2		1		22	18	8	26	6.0	6.0	. 3		2	
22	Chris Oats	10	12	6	18	2.0	1.0			1	1		10	12	6	18	2.0	1.0		1	1	
92	Phil Hoskins	10	7	11	18	2.5	2.0						17	8	12	20	2.5	2.0		1		
6	Lonnie Johnson Jr.	10	12	5	17	0.0			3		1		23	47	11	58	3.0	1.0	. 8		1	2
91	Calvin Taylor Jr.	10	13	4	17	4.0	1.0		1	1			24	22	18	40	5.0	2.0	. 1	1		
21	Chris Westry	10	14	2	16	0.0			1				48	92	37	129	2.5	1.0	3 14	1	1	
59	Kordell Looney	10	5	8	13	0.0			1				21	8	15	23	1.0		. 1			
9Q	Quinton Bohanna	9	7	6	13	2.5				1	1		21	12	15	27	2.5		. 1	1	1	
90	T.J. Carter	10	6	5	11	1.5			1				34	22	18	40	5.0	3.0	. 3			
3G	Jordan Griffin	9	7	4	11	0.0			2				30	25	14	39	0.0		1 5			
98	Tymere Dubose	10	3	7	10	1.5	0.5						31	11	10	21	3.0	0.5				
23	Tyrell Ajian	10	5	3	8	0.0		1	2				10	5	3	8	0.0		1 2			
44	Jámin Ďavis	10	5	3	8	0.0		1	1				10	5	3	8	0.0		1 1			
28	Zach Johnson	10	5	2	7	0.0							18	7	3	10	0.0					
99	Adrian Middleton	10	5	2	7	2.5	1.0						40	40	35	75	11.0	2.0	. 1			
29	Yusuf Corker	10	2	3	5	0.0							10	2	3	5	0.0					
46	Drew Schlegel	8	3	1	4	0.0							8	3	1	4	0.0					
20	Kengera Daniel	3	3	1	4	0.0							26	11	3	14	1.0	1.0				
50	Marquan Mccall	6	2	2	4	1.5	1.0				1		6	2	2	4	1.5	1.0			1	
15	Jordan Wright	7	2	1	3	0.0			1				7	2	1	3	0.0		. 1			
87	C.J. Conrad	10	1	2	3	0.0							46	2	2	4	0.0					
1	Lynn Bowden Jr.	10	2	1	3	0.0							23	2	1	3	0.0					
-	Michael Nesbitt	8	1	1	2	0.0						·	8	1	1	2	0.0					
64	George Asafo-Adjei	10	1		1	0.0	•		•			•	46	1		1	0.0	•			•	
42	Tristan Yeomans	10		1	1	0.0	•	•	•	•	•	•	35	2	3	5	0.0	•	•	2	•	•
83	Justin Rigg	10	1		1	0.0	·	•	•	•	•	·	25	2		2	0.0				•	i.
89	Allen Dailey Jr.	10	1	•	1	0.0	•	•	•	•	•	•	10	1	•	1	0.0	•		•	•	
71	Logan Stenberg	10		1	1	0.0			•			•	35	1	1	2	0.0	•			•	•
82	Josh Ali	10	1		1	0.0	•	•	•	•	•	•	19	1	'	1	0.0	•		•	•	
11	Tavin Richardson	10		1	1	0.0		•	•				36		2	2	0.0			•	•	
TM		5	1		1	0.0	•	•	•	•	•	•	50	•		2	0.0	•		•	•	
93	Max Duffy	10	1		1	0.0		•	•	•	•	•	10	1		1	0.0					
86	Grant McKinniss	10	1		1	0.0		•	•			•	23	1	•	1	0.0			•	•	
00	Total	10	370	260	630	59	23	7	47	9	13	<u> </u>	23	- 1	•	ı	0.0			•	•	•
	Opponents	10	365	314	679	61	23		28	8	11	1										
	Орропеніз	10	303	314	0/9	ΟÍ	22	0	20	0	11	ı										

## INDIVIDUAL GAME HIGHS

Rushes	32	Benny Snell Jr. vs Vanderbilt (Oct 20, 2018)
Yards Rushing	175	Benny Snell Jr. at Florida (Sep 08, 2018)
TD Rushes	4	Benny Snell Jr. vs #14 Mississippi St. (Sep 22, 2018)
Long Rush	55	Asim Rose vs Central Michigan (Sep 01, 2018)
Pass attempts	34	Terry Wilson at Tennessee (Nov 10, 2018)
Pass completions	23	Terry Wilson vs Georgia (Nov 03, 2018)
Yards Passing	267	Terry Wilson at Missouri (Oct 27, 2018)
TD Passes	2	Terry Wilson at Florida (Sep 08, 2018)
Long Pass	54	Terry Wilson at Florida (Sep 08, 2018)
	54	Terry Wilson at TAMU (Oct 06, 2018)
Receptions	13	Lynn Bowden Jr. at Missouri (Oct 27, 2018)
Yards Receiving	166	Lynn Bowden Jr. at Missouri (Oct 27, 2018)
TD Receptions	1	David Bouvier vs Central Michigan (Sep 01, 2018)
	1	Lynn Bowden Jr. at Florida (Sep 08, 2018)
	1	David Bouvier at Florida (Sep 08, 2018)
	1	Allen Dailey Jr. vs Murray State (Sep 15, 2018)
	1	Zy'Aire Hughes vs Murray State (Sep 15, 2018)
	1	Lynn Bowden Jr. at TAMU (Oct 06, 2018)
	1	Lynn Bowden Jr. vs Vanderbilt (Oct 20, 2018)
	1	C.J. Conrad at Missouri (Oct 27, 2018)
	1	Asim Rose vs Georgia (Nov 03, 2018)
	1	C.J. Conrad at Tennessee (Nov 10, 2018)
Long Reception	54	Lynn Bowden Jr. at Florida (Sep 08, 2018)
	54	Lynn Bowden Jr. at TAMU (Oct 06, 2018)
Field Goals	2	Miles Butler vs Murray State (Sep 15, 2018)
Long Field Goal	40	Miles Butler vs Murray State (Sep 15, 2018)
Punts	10	Max Duffy at TAMU (Oct 06, 2018)
Punting Avg	54.0	Max Duffy vs Murray State (Sep 15, 2018)
Long Punt	63	Max Duffy at TAMU (Oct 06, 2018)
Punts inside 20	4	Max Duffy vs South Carolina (Sep 29, 2018)
	4	Max Duffy at Tennessee (Nov 10, 2018)
Long Punt Return	67	Lynn Bowden Jr. at Missouri (Oct 27, 2018)
Long Kickoff Return	42	Lynn Bowden Jr. vs South Carolina (Sep 29, 2018)
Tackles	11	Kash Daniel vs Central Michigan (Sep 01, 2018)
	11	Kash Daniel at Florida (Sep 08, 2018)
	11	Josh Allen at Missouri (Oct 27, 2018)
	11	Mike Edwards vs Georgia (Nov 03, 2018)
Sacks	3.0	Josh Allen vs South Carolina (Sep 29, 2018)
Tackles For Loss	4.0	Josh Allen vs South Carolina (Sep 29, 2018)
Interceptions	1	Darius West at Florida (Sep 08, 2018)
	1	Jamin Davis vs Murray State (Sep 15, 2018)
	1	Tyrell Ajian vs #14 Mississippi St. (Sep 22, 2018)
	1	Mike Edwards vs South Carolina (Sep 29, 2018)
	1	Derrick Baity vs South Carolina (Sep 29, 2018)
	1	Darius West vs South Carolina (Sep 29, 2018)
	1	Darius West at TAMU (Oct 06, 2018)

## **TEAM GAME HIGHS**

Rushes	53	vs Vanderbilt (Oct 20, 2018)
Yards Rushing	303	at Florida (Sep 08, 2018)
Yards Per Rush	7.4	at Florida (Sep 08, 2018)
TD Rushes	4	vs Central Michigan (Sep 01, 2018)
	4	vs Murray State (Sep 15, 2018)
	4	vs #14 Mississippi St. (Sep 22, 2018)
Pass attempts	39	at Missouri (Oct 27, 2018)
Pass completions	25	at Missouri (Oct 27, 2018)
Yards Passing	294	at Missouri (Oct 27, 2018)
Yards Per Pass	9.4	at Florida (Sep 08, 2018)
TD Passes	2	at Florida (Sep 08, 2018)
	2	vs Murray State (Sep 15, 2018)
Total Plays	74	vs Murray State (Sep 15, 2018)
	74	at Missouri (Oct 27, 2018)
Total Offense	528	vs Murray State (Sep 15, 2018)
Yards Per Play	8.0	at Florida (Sep 08, 2018)
Points	48	vs Murray State (Sep 15, 2018)
Sacks By	4	vs South Carolina (Sep 29, 2018)
	4	at TAMU (Oct 06, 2018)
	4	vs Vanderbilt (Oct 20, 2018)
First Downs	28	vs Murray State (Sep 15, 2018)
Penalties	12	at Florida (Sep 08, 2018)
Penalty Yards	115	vs South Carolina (Sep 29, 2018)
Turnovers	4	vs Central Michigan (Sep 01, 2018)
Interceptions By	3	vs South Carolina (Sep 29, 2018)
Punts	10	at TAMU (Oct 06, 2018)
Punting Avg	54.0	vs Murray State (Sep 15, 2018)
Long Punt	63	at TAMU (Oct 06, 2018)
Punts inside 20	4	vs South Carolina (Sep 29, 2018)
	4	at Tennessee (Nov 10, 2018)
Long Punt Return	67	at Missouri (Oct 27, 2018)

## OPPONENT INDIVIDUAL GAME HIGHS

Rushes	24	T. Williams, at TAMU (Oct 06, 2018)
Yards Rushing	156	D'Andre Swift, vs Georgia (Nov 03, 2018)
TD Rushes	2	D'Andre Swift, vs Georgia (Nov 03, 2018)
Long Rush	83	D'Andre Swift, vs Georgia (Nov 03, 2018)
Pass attempts	38	Franks,F., at Florida (Sep 08, 2018)
Pass completions	18	Kellen Mond, at TAMU (Oct 06, 2018)
Yards Passing	232	Franks,F., at Florida (Sep 08, 2018)
TD Passes	2	Franks,F., at Florida (Sep 08, 2018)
	2	Kellen Mond, at TAMU (Oct 06, 2018)
	2	Guarantano, J., at Tennessee (Nov 10, 2018)
Long Pass	58	Jake Bentley, vs South Carolina (Sep 29, 2018)
Receptions	6	Osirus Mitchell, vs #14 Mississippi St. (Sep 22, 2018)
	6	T. Williams, at TAMU (Oct 06, 2018)
Yards Receiving	95	J. Sternberger, at TAMU (Oct 06, 2018)
TD Receptions	1	Swain,F., at Florida (Sep 08, 2018)
	1	Stephens, M., at Florida (Sep 08, 2018)
	1	Deebo Samuel, vs South Carolina (Sep 29, 2018)
	1	Quartney Davis, at TAMU (Oct 06, 2018)
	1	J. Sternberger, at TAMU (Oct 06, 2018)
	1	C.J. Bolar, vs Vanderbilt (Oct 20, 2018)
	1	Isaac Nauta, vs Georgia (Nov 03, 2018)
	1	Callaway, M., at Tennessee (Nov 10, 2018)
	1	Wood-Anderson, at Tennessee (Nov 10, 2018)
Long Reception	58	Deebo Samuel, vs South Carolina (Sep 29, 2018)
Field Goals	2	ARMSTRONG, M., vs Central Michigan (Sep 01, 2018)
	2	R. Blankenship, vs Georgia (Nov 03, 2018)
Long Field Goal	38	R. Blankenship, vs Georgia (Nov 03, 2018)
Punts	9	SHELDON, Jack, vs Central Michigan (Sep 01, 2018)
	9	Fatony, Corey, at Missouri (Oct 27, 2018)
Punting Avg	59.6	Braden Mann, at TAMU (Oct 06, 2018)
Long Punt	82	Braden Mann, at TAMU (Oct 06, 2018)
Punts inside 20	5	Fatony, Corey, at Missouri (Oct 27, 2018)
Long Punt Return	65	Mecole Hardman, vs Georgia (Nov 03, 2018)
Long Kickoff Return	38	Badie, Tyler, at Missouri (Oct 27, 2018)
Tackles	18	Jordan Griffin, vs Vanderbilt (Oct 20, 2018)
Sacks	4.0	Taylor,D., at Tennessee (Nov 10, 2018)
Tackles For Loss	4.0	Taylor, D., at Tennessee (Nov 10, 2018)
Interceptions	2	Osborne, M., at Tennessee (Nov 10, 2018)

## **OPPONENT TEAM GAME HIGHS**

Rushes	50	vs Georgia (Nov 03, 2018)
Yards Rushing	331	vs Georgia (Nov 03, 2018)
Yards Per Rush	6.6	vs Georgia (Nov 03, 2018)
TD Rushes	3	vs Georgia (Nov 03, 2018)
Pass attempts	41	vs Murray State (Sep 15, 2018)
Pass completions	20	vs Murray State (Sep 15, 2018)
Yards Passing	232	at Florida (Sep 08, 2018)
Yards Per Pass	9.9	at Tennessee (Nov 10, 2018)
TD Passes	2	at Florida (Sep 08, 2018)
	2	at TAMU (Oct 06, 2018)
	2	at Tennessee (Nov 10, 2018)
Total Plays	75	at TAMU (Oct 06, 2018)
Total Offense	444	vs Georgia (Nov 03, 2018)
Yards Per Play	6.9	at Tennessee (Nov 10, 2018)
Points	34	vs Georgia (Nov 03, 2018)
Sacks By	6	at TAMU (Oct 06, 2018)
First Downs	25	vs Georgia (Nov 03, 2018)
Penalties	16	vs #14 Mississippi St. (Sep 22, 2018)
Penalty Yards	139	vs #14 Mississippi St. (Sep 22, 2018)
Turnovers	4	vs South Carolina (Sep 29, 2018)
Interceptions By	2	vs Central Michigan (Sep 01, 2018)
	2	at Tennessee (Nov 10, 2018)
Punts	9	vs Central Michigan (Sep 01, 2018)
	9	at Missouri (Oct 27, 2018)
Punting Avg	59.6	at TAMU (Oct 06, 2018)
Long Punt	82	at TAMU (Oct 06, 2018)
Punts inside 20	5	at Missouri (Oct 27, 2018)
Long Punt Return	65	vs Georgia (Nov 03, 2018)

## The Automated ScoreBook Kentucky Team Game-by-Game (as of Nov 11, 2018) All games

## TEAM STATISTICS

			Rushin	g			Receivir	ng		Pas	ssing			Kid	k Retu	ırns		Pu	nt Retu	urns		tot
Date	Opponent	no.	yds	td	lg	no.	yds	td	lg	cmp-att-int	yds	td	lg	no.	yds	td	Ig	no.	yds	td	lg	off
Sep 01	CENTRAL MICHIGAN	43	299	4	55	15	128	1	24	15-27-2	128	1	24	5	102	0	23	4	41	0	21	427
Sep 08	at Florida	41	303	1	44	11	151	2	54	11-16-1	151	2	54	2	33	0	19	0	0	0	0	454
Sep 15	MURRAY STATE	43	245	4	42	24	283	2	40	24-31-0	283	2	40	2	9	0	9	1	2	0	2	528
Sep 22	#14 MISSISSIPPI ST.	47	229	4	36	8	71	0	23	8-14-1	71	0	23	2	36	0	23	0	0	0	0	300
Sep 29	SOUTH CAROLINA	46	195	3	24	13	132	0	21	13-20-1	132	0	21	1	42	0	42	1	7	0	7	327
Oct 06	at TAMU	30	70	0	11	13	108	1	54	13-20-0	108	1	54	0	0	0	0	2	1	0	5	178
Oct 20	VANDERBILT	53	280	1	23	3	18	1	11	3-9-0	18	1	11	2	47	0	28	1	1	0	1	298
Oct 27	at Missouri	35	91	0	15	25	294	1	45	25-39-1	294	1	45	0	0	0	0	2	63	1	67	385
Nov 03	GEORGIA	35	84	1	11	23	226	1	31	23-29-0	226	1	31	1	36	0	36	0	0	0	0	310
Nov 10	at Tennessee	35	77	0	19	23	185	1	20	23-38-2	185	1	20	2	45	0	25	1	15	0	15	262
Kentucky		408	1873	18	55	158	1596	10	54	158-243-8	1596	10	54	17	350	0	42	12	130	1	67	3469
		353	1404	10	83	161	1804	9	58	161-292-7	1804	9	58	20	352	0	38	17	231	0	65	3208

Games: 10 • Avg/rush: 4.6 • Avg/catch: 10.1 • Pass effic: 127.19 • KR avg: 20.6 • PR avg: 10.8 • All purpose avg/game: 406.3 • Total offense avg/gm: 346.9

		Ta	ckles		Sacks	Fun	nble	Pass I	Defens	e	blkd	PAT A	ttempt	s		off	
Date Opponent	ua	а	total	tfl-yds	no-yds	ff	fr-yds	int-yds	qbh	brup	kick	kick	rush	rcv	saf	t/o	pts
Sep 01 CENTRAL MICHIGAN	40	40	80	6.0-24	2.0-16	0	0-0	0-0	4	1	0	5-5	0	0	0	0	35
Sep 08 at Florida	29	30	59	4.0-19	2.0-14	1	1-20	1-15	4	6	0	3-3	0	0	0	6	27
Sep 15 MURRAY STATE	28	24	52	4.0-9	1.0-1	1	0-0	1-18	6	11	0	6-6	0	0	0	7	48
Sep 22 #14 MISSISSIPPI ST.	32	26	58	4.0-27	3.0-23	0	0-0	1-35	4	6	0	4-4	0	0	0	7	28
Sep 29 SOUTH CAROLINA	39	22	61	7.0-32	4.0-24	3	1-0	3-27	2	5	0	3-3	0	0	0	10	24
Oct 06 at TAMU	46	28	74	9.0-35	4.0-27	1	1-40	1-19	2	3	0	2-2	0	0	0	7	14
Oct 20 VANDERBILT	31	30	61	8.0-44	4.0-37	3	2-0	0-0	3	4	0	2-2	0	0	0	7	14
Oct 27 at Missouri	46	6	52	4.0-28	2.0-17	2	0-0	0-0	0	4	1	0-0	0	0	0	0	15
Nov 03 GEORGIA	39	34	73	4.0-6	0.0-0	0	2-0	0-0	1	2	0	2-2	0	0	0	3	17
Nov 10 at Tennessee	40	20	60	9.0-23	1.0-7	2	2-0	0-0	1	5	0	1-1	0	0	0	0	7
Kentucky	370	260	630	59.0-247	23.0-166	13	9-60	7-114	27	47	1	28-28	0	0	0	47	229
•	365	314	679	61.0-241	22.0-150	11	8-20	8-35	17	28	1	18-18	0	0	0	27	162

					Pun	iting					Field	Goals			Ki	ckoffs		
Date	Opponent	no.	yds	avg	long	blkd	tb	fc	50+	i20	md-att	long bli	kd	no.	yds	avg	tb	ob
Sep 01	CENTRAL MICHIGAN	4	200	50.0	54	0	0	0	3	2	0-0	0	0	6	383	63.8	1	0
Sep 08	at Florida	4	157	39.2	43	0	0	1	0	2	0-0	0	0	4	260	65.0	2	0
Sep 15	MURRAY STATE	1	54	54.0	54	0	0	0	1	1	2-2	40	0	9	582	64.7	8	0
Sep 22	#14 MISSISSIPPI ST.	5	221	44.2	49	0	1	1	0	2	0-1	0	0	5	300	60.0	2	0
Sep 29	SOUTH CAROLINA	4	190	47.5	52	0	0	1	2	4	1-2	29	0	5	257	51.4	1	0
Oct 06	at TAMU	10	487	48.7	63	0	0	4	4	3	0-1	0	0	3	179	59.7	2	0
Oct 20	VANDERBILT	5	215	43.0	51	0	0	1	1	2	0-1	0	0	3	161	53.7	1	0
Oct 27	at Missouri	5	177	35.4	44	0	1	0	0	2	1-1	31	0	3	166	55.3	1	0
Nov 03	GEORGIA	4	194	48.5	56	0	0	1	2	3	1-1	34	0	4	259	64.8	2	0
Nov 10	at Tennessee	7	322	46.0	56	0	0	4	2	4	0-2	0	1	2	106	53.0	1	0
Kentuck	ХУ	49	2217	45.2	63	0	2	13	15	25	5-11	40	1	44	2653	60.3	21	0
		57	2530	44.4	82	0	9	11	17	18	8-13	38	1	35	2177	62.2	17	0

## The Automated ScoreBook Kentucky Opponent Game-by-Game (as of Nov 11, 2018) All games

## OPPONENT STATISTICS

			Rushin	g		- 1	Receivir	ng		Pas	sing			Kic	k Retu	ırns		Pu	nt Retu	urns		tot
Date	Opponent	no.	yds	td	lg	no.	yds	td	lg	cmp-att-int	yds	td	lg	no.	yds	td	Ig	no.	yds	td	Ig	off
Sep 01	CENTRAL MICHIGAN	39	118	1	17	17	137	0 3	34	17-27-0	137	0	34	5	97	0	30	2	1	0	1	255
Sep 08	at Florida	29	118	0	21	17	232	2 3	30	17-38-1	232	2	30	2	47	0	28	1	25	0	25	350
Sep 15	MURRAY STATE	21	122	1	34	20	180	0 3	37	20-41-1	180	0	37	1	22	0	22	1	0	0	0	302
Sep 22	#14 MISSISSIPPI ST.	28	56	1	12	16	145	0 2	24	16-32-1	145	0	24	3	60	0	22	2	3	0	3	201
Sep 29	SOUTH CAROLINA	35	128	0	20	17	193	1 5	58	17-34-3	193	1	58	2	27	0	16	2	19	0	21	321
Oct 06	at TAMU	45	164	1	21	18	226	2 4	16	18-30-1	226	2	46	1	12	0	12	4	65	0	43	390
Oct 20	VANDERBILT	31	68	0	11	15	216	1 4	19	15-23-0	216	1	49	2	-2	0	0	2	19	0	11	284
Oct 27	at Missouri	35	84	2	20	15	165	0 3	32	15-27-0	165	0	32	1	38	0	38	1	16	0	16	249
Nov 03	GEORGIA	50	331	3	83	14	113	1 2	20	14-20-0	113	1	20	2	44	0	24	1	65	0	65	444
Nov 10	at Tennessee	40	215	1	59	12	197	2 3	39	12-20-0	197	2	39	1	7	0	7	1	18	0	18	412
Opponent	S	353	1404	10	83	161	1804	9 5	58	161-292-7	1804	9	58	20	352	0	38	17	231	0	65	3208
		408	1873	18	55	158	1596	10 5	54	158-243-8	1596	10	54	17	350	0	42	12	130	1	67	3469

Games: 10 • Avg/rush: 4.0 • Avg/catch: 11.2 • Pass effic: 112.41 • KR avg: 17.6 • PR avg: 13.6 • All purpose avg/game: 382.6 • Total offense avg/gm: 320.8

			Ta	ckles		Sacks	Fun	nble	Pass I	Defens	e	blkd	PAT A	Attempt	s		off	
Date	Opponent	ua	a	total	tfl-yds	no-yds	ff	fr-yds	int-yds	qbh	brup	kick	kick	rush	rcv	saf	t/o	pts
Sep 01	CENTRAL MICHIGAN	47	18	65	2.0-5	0.0-0	2	2-20	2-36	3	4	0	2-2	0	0	0	20	20
Sep 08	at Florida	17	64	81	3.0-5	0.0-0	1	1-0	1-0	0	2	0	1-1	0	0	0	0	16
Sep 15	MURRAY STATE	50	22	72	6.0-22	1.0-6	2	0-0	0-0	0	1	0	1-1	0	0	0	0	10
Sep 22	#14 MISSISSIPPI ST.	34	30	64	10.0-41	3.0-30	0	0-0	1-0	0	0	0	1-1	0	0	0	0	7
Sep 29	SOUTH CAROLINA	41	28	69	8.0-17	0.0-0	0	0-0	1-0	1	2	0	1-1	0	0	0	0	10
Oct 06	at TAMU	26	24	50	8.0-32	6.0-25	2	0-0	0-0	3	2	0	2-2	0	0	0	0	20
Oct 20	VANDERBILT	28	48	76	3.0-7	0.0-0	1	2-0	0-0	1	5	0	1-1	0	0	0	7	7
Oct 27	at Missouri	43	26	69	7.0-25	3.0-16	0	0-0	110	3	4	0	2-2	0	0	0	0	14
Nov 03	GEORGIA	38	28	66	5.0-37	4.0-33	2	2-0	0-0	3	1	0	4-4	0	0	0	0	34
Nov 10	at Tennessee	41	26	67	9.0-50	5.0-40	1	1-0	2-9	3	7	1	3-3	0	0	0	0	24
Oppone	nts	365	314	679	61.0-241	22.0-150	11	8-20	8-35	17	28	1	18-18	0	0	0	27	162
		370	260	630	59.0-247	23.0-166	13	9-60	7-114	27	47	1	28-28	0	0	0	47	229

	1			Pun	iting				- 1	Field	Goals	1		Ki	ckoffs		
Date Opponent	no.	yds	avg	long	blkd	tb	fc	50+	i20	md-att	long l	olkd	no.	yds	avg	tb	ob
Sep 01 CENTRAL MICHIGAN	9	420	46.7	64	0	1	0	3	3	2-2	26	0	5	298	59.6	0	0
Sep 08 at Florida	3	109	36.3	49	0	1	1	0	1	1-2	29	0	4	262	65.5	2	0
Sep 15 MURRAY STATE	5	199	39.8	55	0	0	0	1	1	1-1	29	0	2	95	47.5	0	0
Sep 22 #14 MISSISSIPPI ST.	8	301	37.6	59	0	0	2	1	3	0-0	0	0	2	114	57.0	0	0
Sep 29 SOUTH CAROLINA	3	155	51.7	66	0	1	1	1	0	1-2	29	0	3	194	64.7	1	0
Oct 06 at TAMU	5	298	59.6	82	0	2	0	4	2	0-1	0	0	3	195	65.0	3	0
Oct 20 VANDERBILT	7	288	41.1	60	0	3	2	1	2	0-1	0	0	2	116	58.0	0	0
Oct 27 at Missouri	9	436	48.4	57	0	1	2	4	5	0-1	0	1	3	195	65.0	3	0
Nov 03 GEORGIA	1	55	55.0	55	0	0	1	1	0	2-2	38	0	7	455	65.0	6	0
Nov 10 at Tennessee	7	269	38.4	52	0	0	2	1	1	1-1	19	0	4	253	63.2	2	0
Opponents	57	2530	44.4	82	0	9	11	17	18	8-13	38	1	35	2177	62.2	17	0
	49	2217	45.2	63	0	2	13	15	25	5-11	40	1	44	2653	60.3	21	0

## The Automated ScoreBook Kentucky Team Game-by-Game Comparison (as of Nov 11, 2018) All games

			First I	Downs		Rushing	Passing		Total Offense	Return	Turn-
Opponent	Score	Total	Rush	Pass	Pen	Number-Yards	Comp-Att-Int	Yards	Plays-Yards	Yards	Overs
CENTRAL MICHIGAN	35 - 20	27 / 11	15 / 7	8 / 3	4 / 1	43-299 / 39-118	15-27-2 / 17-27-0	128 / 137	70-427 / 66-255	143 / 154	4 / 0
Florida	27 - 16	20 / 24	15 / 5	5 / 14	0 / 5	41-303 / 29-118	11-16-1 / 17-38-1	151 / 232	57-454 / 67-350	68 / 72	2 / 2
MURRAY STATE	48 - 10	28 / 17	14 / 7	13 / 8	1 / 2	43-245 / 21-122	24-31-0 / 20-41-1	283 / 180	74-528 / 62-302	29 / 22	0 / 1
#14 MISSISSIPPI ST.	28 - 7	18 / 11	11 / 5	3 / 6	4 / 0	47-229 / 28-56	8-14-1 / 16-32-1	71 / 145	61-300 / 60-201	71 / 63	1 / 1
SOUTH CAROLINA	24 - 10	19 / 20	11 / 11	7 / 8	1 / 1	46-195 / 35-128	13-20-1 / 17-34-3	132 / 193	66-327 / 69-321	76 / 46	1 / 4
TAMU	14 - 20	8 / 21	5 / 10	3 / 9	0 / 2	30-70 / 45-164	13-20-0 / 18-30-1	108 / 226	50-178 / 75-390	60 / 77	0 / 2
VANDERBILT	14 - 7	17 / 12	15 / 4	2 / 7	0 / 1	53-280 / 31-68	3-9-0 / 15-23-0	18 / 216	62-298 / 54-284	48 / 17	2 / 2
Missouri	15 - 14	21 / 13	5 / 3	13 / 7	3 / 3	35-91 / 35-84	25-39-1 / 15-27-0	294 / 165	74-385 / 62-249	63 / 44	1 / 0
GEORGIA	17 - 34	21 / 25	8 / 16	11 / 6	2 / 3	35-84 / 50-331	23-29-0 / 14-20-0	226 / 113	64-310 / 70-444	36 / 109	2 / 2
Tennessee	7 - 24	19 / 16	8 / 8	10 / 7	1 / 1	35-77 / 40-215	23-38-2 / 12-20-0	185 / 197	73-262 / 60-412	60 / 34	3 / 2
Totals	229 - 162	198 / 170	107 / 76	75 / 75	16 / 19	408-1873 / 353-1404	158-243-8 / 161-292-7	1596 / 1804	651-3469 / 645-3208	654 / 638	16 / 16

	3rd Down	4th Down	Time of	ТОР	Avg	Avg	Avg	Punting	Penalties	
Opponent	Conversions	Conversions	Possession	Margin	Yds/Rush	Yds/Pass	Yds/Play	Number-Avg	Number-Yards	Sacks
CENTRAL MICHIGAN	7-13 / 6-18	0-1 / 0-1	28:08 / 31:52	-3:44	7.0 / 3.0	4.7 / 5.1	6.1 / 3.9	4-50.0 / 9-46.7	3-40 / 12-106	2 / 0
Florida	9-13 / 7-13	0-0 / 1-1	31:10 / 28:50	2:20	7.4 / 4.1	9.4 / 6.1	8.0 / 5.2	4-39.2 / 3-36.3	12-114 / 6-55	2 / 0
MURRAY STATE	6-12 / 9-16	3-3 / 0-2	35:55 / 24:05	11:50	5.7 / 5.8	9.1 / 4.4	7.1 / 4.9	1-54.0 / 5-39.8	7-67 / 8-60	1 / 1
#14 MISSISSIPPI ST.	3-10 / 7-17	1-1 / 0-1	30:57 / 29:03	1:54	4.9 / 2.0	5.1 / 4.5	4.9 / 3.3	5-44.2 / 8-37.6	5-42 / 16-139	3 / 3
SOUTH CAROLINA	3-11 / 5-15	1-1 / 2-3	34:44 / 25:16	9:28	4.2 / 3.7	6.6 / 5.7	5.0 / 4.7	4-47.5 / 3-51.7	11-115 / 11-94	4 / 0
TAMU	2-13 / 7-17	0-0 / 1-2	25:02 / 34:58	-9:56	2.3 / 3.6	5.4 / 7.5	3.6 / 5.2	10-48.7 / 5-59.6	8-52 / 6-25	4 / 6
VANDERBILT	7-13 / 4-13	0-0 / 0-1	31:07 / 28:53	2:14	5.3 / 2.2	2.0 / 9.4	4.8 / 5.3	5-43.0 / 7-41.1	4-35 / 5-25	4 / 0
Missouri	3-14 / 5-16	0-3 / 0-0	31:52 / 28:08	3:44	2.6 / 2.4	7.5 / 6.1	5.2 / 4.0	5-35.4 / 9-48.4	5-31 / 8-69	2/3
GEORGIA	7-13 / 7-12	0-1 / 0-0	28:35 / 31:25	-2:50	2.4 / 6.6	7.8 / 5.7	4.8 / 6.3	4-48.5 / 1-55.0	6-64 / 4-45	0 / 4
Tennessee	6-17 / 4-12	1-1 / 0-0	29:50 / 30:10	-0:20	2.2 / 5.4	4.9 / 9.9	3.6 / 6.9	7-46.0 / 7-38.4	3-20 / 4-30	1 / 5
Totals	53-129 / 61-149	6-11 / 4-11	307:20 / 292:40	14:40	4.6 / 4.0	6.6 / 6.2	5.3 / 5.0	49-45.2 / 57-44.4	64-580 / 80-648	23 / 22

Note: Game totals are displayed in the format TEAM/OPPONENT for each category

## The Automated ScoreBook Kentucky By-Quarter Statistics (as of Nov 11, 2018) All games

## 3rd-Down Conversions

Date	Opponent		Score	Overa	all	1st (	Ωtr	2nd	Qtr	3rd (	Qtr	4th C	Ωtr	Overtir	ne
Sep 01, 2018	CENTRAL MICHIGAN	W	35-20	7-13	53.8	2-4	50.0	1-2	50.0	1-3	33.3	3-4	75.0		
Sep 08, 2018	at Florida	W	27-16	9-13	69.2	2-2	100.0	3-4	75.0	3-3	100.0	1-4	25.0		
Sep 15, 2018	MURRAY STATE	W	48-10	6-12	50.0	1-2	50.0	3-5	60.0	2-4	50.0	0-1	0.0		
Sep 22, 2018	#14 MISSISSIPPI ST.	W	28-7	3-10	30.0	1-4	25.0	1-3	33.3	1-1	100.0	0-2	0.0		
Sep 29, 2018	SOUTH CAROLINA	W	24-10	3-11	27.3	1-3	33.3	2-2	100.0	0-4	0.0	0-2	0.0		
Oct 06, 2018	at TAMU	L	14-20	2-13	15.4	2-4	50.0	0-3	0.0	0-2	0.0	0-3	0.0	0-1	0.0
Oct 20, 2018	VANDERBILT	W	14-7	7-13	53.8	0-1	0.0	3-5	60.0	2-4	50.0	2-3	66.7		
Oct 27, 2018	at Missouri	W	15-14	3-14	21.4	0-2	0.0	0-3	0.0	1-4	25.0	2-5	40.0		
Nov 03, 2018	GEORGIA	L	17-34	7-13	53.8	2-4	50.0	3-5	60.0	0-1	0.0	2-3	66.7		
Nov 10, 2018	at Tennessee	L	7-24	6-17	35.3	2-4	50.0	1-5	20.0	2-4	50.0	1-4	25.0		
	Kentucky			53-129	41.1	13-30	43.3	17-37	45.9	12-30	40.0	11-31	35.5	0-1	0.0
	Opponents			61-149	40.9	17-36	47.2	17-39	43.6	12-35	34.3	15-39	38.5	0-0	0.0

## 4th-Down Conversions

Date	Opponent		Score	Over	all	1st Q	tr	2nd (	Qtr	3rd (	Qtr	4th (	Ωtr	Overtin	ne
Sep 01, 2018	CENTRAL MICHIGAN	W	35-20	0-1	0.0	0-0	0.0	0-0	0.0	0-0	0.0	0-1	0.0		
Sep 08, 2018	at Florida	W	27-16	0-0	0.0	0-0	0.0	0-0	0.0	0-0	0.0	0-0	0.0		
Sep 15, 2018	MURRAY STATE	W	48-10	3-3	100.0	0-0	0.0	1-1	100.0	1-1	100.0	1-1	100.0		
Sep 22, 2018	#14 MISSISSIPPI ST.	W	28-7	1-1	100.0	0-0	0.0	0-0	0.0	0-0	0.0	1-1	100.0		
Sep 29, 2018	SOUTH CAROLINA	W	24-10	1-1	100.0	0-0	0.0	0-0	0.0	1-1	100.0	0-0	0.0		
Oct 06, 2018	at TAMU	L	14-20	0-0	0.0	0-0	0.0	0-0	0.0	0-0	0.0	0-0	0.0	0-0	0.0
Oct 20, 2018	VANDERBILT	W	14-7	0-0	0.0	0-0	0.0	0-0	0.0	0-0	0.0	0-0	0.0		
Oct 27, 2018	at Missouri	W	15-14	0-3	0.0	0-1	0.0	0-1	0.0	0-0	0.0	0-1	0.0		
Nov 03, 2018	GEORGIA	L	17-34	0-1	0.0	0-0	0.0	0-0	0.0	0-0	0.0	0-1	0.0		
Nov 10, 2018	at Tennessee	L	7-24	1-1	100.0	0-0	0.0	0-0	0.0	0-0	0.0	1-1	100.0		
	Kentucky			6-11	54.5	0-1	0.0	1-2	50.0	2-2	100.0	3-6	50.0	0-0	0.0
	Opponents			4-11	36.4	0-0	0.0	1-3	33.3	0-0	0.0	3-8	37.5	0-0	0.0

## Time of Possession

Date	Opponent		Score	Overall	1st Qtr	2nd Qtr	3rd Qtr	4th Qtr	Overtime
Sep 01, 2018	CENTRAL MICHIGAN	W	35-20	28:08	7:31	4:47	7:02	8:48	
Sep 08, 2018	at Florida	W	27-16	31:10	4:33	9:25	8:48	8:24	
Sep 15, 2018	MURRAY STATE	W	48-10	35:55	8:30	10:09	10:54	6:22	
Sep 22, 2018	#14 MISSISSIPPI ST.	W	28-7	30:57	9:48	5:32	6:15	9:22	
Sep 29, 2018	SOUTH CAROLINA	W	24-10	34:44	8:51	10:11	9:42	6:00	
Oct 06, 2018	at TAMU	L	14-20	25:02	9:10	4:33	5:21	5:58	0:00
Oct 20, 2018	VANDERBILT	W	14-7	31:07	4:18	8:27	7:54	10:28	
Oct 27, 2018	at Missouri	W	15-14	31:52	8:08	7:02	8:30	8:12	
Nov 03, 2018	GEORGIA	L	17-34	28:35	10:10	7:58	5:42	4:45	
Nov 10, 2018	at Tennessee	L	7-24	29:50	10:01	7:04	6:20	6:25	
	Kentucky		Total	307:20	81:00	75:08	76:28	74:44	0:00
			Avg.	30:44	8:06	7:30	7:38	7:28	0:00
	Opponents		Total	292:40	69:00	74:52	73:32	75:16	0:00
			Avg.	29:16	6:54	7:29	7:21	7:31	0:00

## The Automated ScoreBook Kentucky Passing Game-by-Game (as of Nov 11, 2018) All games

#3 Terry Wilson	Comp	Att	Int	Pct	Yards	TD	Long	Sacked	Effic
Central Michigan	11	18	2	61.1	78	0	21	0-0	75.29
Florida	11	16	1	68.8	151	2	54	0-0	176.77
Murray State	19	25	0	76.0	163	0	25	1-6	130.77
#14 Mississippi St.	8	14	1	57.1	71	0	23	3-30	85.46
South Carolina	13	20	1	65.0	132	0	21	0-0	110.44
TAMU	13	20	0	65.0	108	1	54	6-25	126.86
Vanderbilt	3	9	0	33.3	18	1	11	0-0	86.80
Missouri	22	31	1	71.0	267	1	45	3-16	147.51
Georgia	23	29	0	79.3	226	1	31	4-33	156.15
Tennessee	21	34	1	61.8	172	1	20	5-40	108.08
TOTALS	144	216	7	66.7	1386	7	54	22-150	124.78
#12 Gunnar Hoak	Comp	Att	Int	Pct	Yards	TD	Long	Sacked	Effic
Central Michigan	4	9	0	44.4	50	1	24	0-0	127.78
Murray State	4	5	0	80.0	77	1	40	0-0	275.36
Missouri	3	8	0	37.5	27	0	28	0-0	65.85
Tennessee	2	4	1	50.0	13	0	8	0-0	27.30
TOTALS	13	26	1	50.0	167	2	40	0-0	121.65
#26 Benny Snell	Comp	Att	Int	Pct	Yards	TD	Long	Sacked	Effic
Murray State	1	1	0	100.0	43	1	0	0-0	791.20
TOTALS	1	1	0	100.0	43	1	0	0-0	791.20

## The Automated ScoreBook Kentucky Red-Zone Results (as of Nov 11, 2018) All games

## Kentucky Inside Opponent Red-Zone

				Times	Times	Total		Rush	Pass	FGs		Failed	to sco	re inside	: RZ	
Date	Opponent		Score	In RZ	Scored	Pts	TDs	TDs	TDs	Made	FGA	Down	Int	Fumb	Half	Game
Sep 01, 2018	CENTRAL MICHIGAN	W	35-20	2	2	14	2	2	0	0	0	0	0	0	0	0
Sep 08, 2018	at Florida	W	27-16	0	0	0	0	0	0	0	0	0	0	0	0	0
Sep 15, 2018	MURRAY STATE	W	48-10	5	5	27	3	3	0	2	0	0	0	0	0	0
Sep 22, 2018	#14 MISSISSIPPI ST.	W	28-7	4	2	14	2	2	0	0	1	0	0	0	1	0
Sep 29, 2018	SOUTH CAROLINA	W	24-10	4	3	17	2	2	0	1	0	0	1	0	0	0
Oct 06, 2018	at TAMU	L	14-20	1	0	0	0	0	0	0	1	0	0	0	0	0
Oct 20, 2018	VANDERBILT	W	14-7	2	2	14	2	1	1	0	0	0	0	0	0	0
Oct 27, 2018	at Missouri	W	15-14	3	2	9	1	0	1	1	0	1	0	0	0	0
Nov 03, 2018	GEORGIA	L	17-34	2	2	10	1	1	0	1	0	0	0	0	0	0
Nov 10, 2018	at Tennessee	L	7-24	2	1	7	1	0	1	0	1	0	0	0	0	0
	Totals			25	19	112	14	11	3	5	3	1	1	0	1	0
	19 of 25 (76.0%)															

## Opponents Inside Kentucky Red-Zone

				Times	Times	Total		Rush	Pass	FGs		Failed	to sco	re inside	· RZ	
Date	Opponent		Score	In RZ	Scored	Pts	TDs	TDs	TDs	Made	FGA	Down	Int	Fumb	Half	Game
Sep 01, 2018	CENTRAL MICHIGAN	W	35-20	3	3	13	1	1	0	2	0	0	0	0	0	0
Sep 08, 2018	at Florida	W	27-16	4	3	16	2	0	2	1	1	0	0	0	0	0
Sep 15, 2018	MURRAY STATE	W	48-10	2	1	3	0	0	0	1	0	1	0	0	0	0
Sep 22, 2018	#14 MISSISSIPPI ST.	W	28-7	1	1	7	1	1	0	0	0	0	0	0	0	0
Sep 29, 2018	SOUTH CAROLINA	W	24-10	2	1	3	0	0	0	1	0	0	1	0	0	0
Oct 06, 2018	at TAMU	L	14-20	3	2	13	2	1	1	0	1	0	0	0	0	0
Oct 20, 2018	VANDERBILT	W	14-7	2	0	0	0	0	0	0	1	0	0	1	0	0
Oct 27, 2018	at Missouri	W	15-14	2	2	14	2	2	0	0	0	0	0	0	0	0
Nov 03, 2018	GEORGIA	L	17-34	5	5	27	3	2	1	2	0	0	0	0	0	0
Nov 10, 2018	at Tennessee	L	7-24	3	3	17	2	1	1	1	0	0	0	0	0	0
	Totals			27	21	113	13	8	5	8	3	1	1	1	0	0
	21 of 27 (77.8%)															

## The Automated ScoreBook Kentucky Rushing/Receiving Game-by-Game (as of Nov 11, 2018) All games

RUSHING	No-Yds/TD	CMU	UF	MUR	MS	SC	TAMU	VANDY	MU	UGA	UT
Benny Snell	219-1089/10	20-125/2	27-175/0	15-75/1	25-165/4	28-99/1	13-60/0	32-169/1	19-67/0	20-73/1	20-81/0
Terry Wilson	110-412/3	9-38/0	10-105/1	13-80/1	11-18/0	9-59/1	14-4/0	12-91/0	10-11/0	12-12/0	106/0
Asim Rose	50-273/4	8-104/2	4-23/0	5-19/1	9-47/0	7-38/1	3-6/0	5-17/0	5-11/0	21/0	2-9/0
Sihiem King	12-58/0	6-32/0	DNP	6-26/0	DNP	DNP	DNP	DNP	DNP	DNP	DNP
Chris Rodriguez	2-43/0	DNP	DNP	2-43/0	DNP	DNP	DNP	DNP	DNP	DNP	DNP
Lynn Bowden Jr.	5-6/0	-	-	-	-	-	-	2-5/0	-	1-0/0	2-1/0
Danny Clark	2-4/1	DNP	DNP	1-2/1	DNP	DNP	DNP	DNP	1-2/0	DNP	DNP
Team	812/0	DNP	DNP	1-0/0	21/0	21/0	DNP	22/0	DNP	DNP	18/0
RECEIVING	No-Yds/TD	CMU	UF	MUR	MS	SC	TAMU	VANDY	MU	UGA	UT
Lynn Bowden Jr.	55-566/3	5-17/0	4-79/1	8-89/0	3-15/0	4-18/0	3-55/1	3-18/1	13-166/0	6-52/0	6-57/0
David Bouvier	14-189/2	3-48/1	2-43/1	-	-	1-21/0	-	-	2-43/0	3-15/0	3-19/0
C.J. Conrad	23-187/2	3-9/0	2-3/0	3-24/0	2-22/0	3-31/0	3-25/0	-	2-12/1	3-22/0	2-39/1
Dorian Baker	11-112/0	1-21/0	-	4-25/0	1-23/0	2-29/0	1-2/0	-	1-8/0	1-4/0	DNP
Benny Snell	17-105/0	1-7/0	2-8/0	-	-	1-14/0	4-18/0	-	2-28/0	1-5/0	6-25/0
T. Richardson	10-94/0	-	1-18/0	-	1-5/0	-	-	-	2-8/0	2-26/0	4-37/0
Asim Rose	6-66/1	-	-	-	-	-	1-3/0	-	-	4-59/1	1-4/0
Clevan Thomas	3-63/0	1-12/0	-	2-51/0	DNP	DNP	DNP	DNP	DNP	DNP	DNP
Zy'Aire Hughes	1-63/1	DNP	DNP	0-49/1	DNP	DNP	DNP	-	-	1-14/0	-
Josh Ali	7-56/0	1-14/0	-	1-1/0	1-6/0	1-8/0	1-5/0	-	2-22/0	-	-
Isaiah Epps	5-52/0	-	-	1-8/0	-	1-11/0	-	-	-	2-29/0	1-4/0
Allen Dailey	2-38/1	-	-	2-38/1	-	-	-	-	-	-	-
Justin Rigg	2-12/0	-	-	1-5/0	-	-	-	-	1-7/0	-	-
Akeem Hayes	11/0	DNP	DNP	11/0	DNP	DNP	DNP	DNP	DNP	DNP	DNP
Terry Wilson	16/0	-	-	16/0	-	-	-	-	-	-	-

# The Automated ScoreBook Kentucky All-Purpose Yards Game-by-Game (as of Nov 11, 2018) All games

ALL-PURPOSE YARDS	Total	CMU	UF	MUR	MS	SC	TAMU	VANDY	MU	UGA	UT
Benny Snell	1194	132	183	75	165	113	78	169	95	78	106
Lynn Bowden Jr.	1000	119	112	98	51	60	55	70	229	88	118
Terry Wilson	406	38	105	74	18	59	4	91	11	12	-6
Asim Rose	339	104	23	19	47	38	9	17	11	58	13
David Bouvier	241	89	43	2	-	28	1	1	43	15	19
C.J. Conrad	187	9	3	24	22	31	25	-	12	22	39
Dorian Baker	112	21	-	25	23	29	2	-	8	4	DNP
T. Richardson	94	-	18	-	5	-	-	-	8	26	37
Clevan Thomas	63	12	-	51	DNP	DNP	DNP	DNP	DNP	DNP	DNP
Zy'Aire Hughes	63	DNP	DNP	49	DNP	DNP	DNP	-	-	14	-
Sihiem King	58	32	DNP	26	DNP	DNP	DNP	DNP	DNP	DNP	DNP
Josh Ali	56	14	-	1	6	8	5	-	22	-	-
Isaiah Epps	52	-	-	8	-	11	-	-	-	29	4
Darius West	51	-	15	-	-	17	19	-	-	-	-
Chris Rodriguez	43	DNP	DNP	43	DNP	DNP	DNP	DNP	DNP	DNP	DNP
Allen Dailey	38	-	-	38	-	-	-	-	-	-	-
Tyrell Ajian	35	-	-	-	35	-	-	-	-	-	-
Jamin Davis	18	-	-	18	-	-	-	-	-	-	-
Mike Edwards	13	-	-	-	-	13	-	-	-	-	-
Justin Rigg	12	-	-	5	-	-	-	-	7	-	-
Danny Clark	4	DNP	DNP	2	DNP	DNP	DNP	DNP	2	DNP	DNP
Akeem Hayes	-1	DNP	DNP	-1	DNP	DNP	DNP	DNP	DNP	DNP	DNP
Derrick Baity	-3	-	-	-	-	-3	-	-	-	-	-
Team	-12	-	-	-	-1	-1	-	-2	-	-	-8

## The Automated ScoreBook Kentucky Return Stats Game-by-Game (as of Nov 11, 2018) All games

PUNT RETURNS	No-Yds	CMU	UF	MUR	MS	SC	TAMU	VANDY	MU	UGA	UT
Lynn Bowden Jr.	3-78	-	-	-	-	-	-	-	2-63	-	1-15
David Bouvier	9-52	4-41	-	1-2	-	1-7	2-1	1-1	-	-	-
KICK RETURNS	No-Yds	CMU	UF	MUR	MS	SC	TAMU	VANDY	MU	UGA	UT
Lynn Bowden Jr.	16-350	5-102	2-33	1-9	2-36	1-42	-	2-47	-	1-36	2-45
Brenden Bates	1-0	DNP	DNP	1-0	DNP	DNP	DNP	DNP	DNP	DNP	DNP
INT. RETURNS	No-Yds	CMU	UF	MUR	MS	SC	TAMU	VANDY	MU	UGA	<u>UT</u>
Darius West	3-51	-	1-15	-	-	1-17	1-19	-	-	-	-
Tyrell Ajian	1-35	-	-	-	1-35	-	-	-	-	-	-
Mike Edwards	1-13	-	-	-	-	1-13	-	-	-	-	-
Derrick Baity	13	-	-	-	-	13	-	-	-	-	-
Jamin Davis	1-18	-	-	1-18	-	-	-	-	-	-	-
FUMBLE RETURNS	No-Yds	CMU	UF	MUR	MS	SC	TAMU	VANDY	MU	UGA	UT
Darius West	1-40	-	-	-	-	-	1-40	-	-	-	-
D. Robinson	1-20	-	1-20	-	-	-	-	-	-	-	-

# The Automated ScoreBook Kentucky Total Tackles Game-by-Game (as of Nov 11, 2018) All games

Total Tackles	UA-A	Total	CMU	UF	MUR	MS	SC	TAMU	VANDY	MU	UGA	UT
Darius West	39-27	66	4-3	5-3	3-1	4-5	5-4	4-6	1-2	7-1	1-1	5-1
Josh Allen	40-25	65	6-4	1-4	1-3	3-3	6-2	4-0	5-3	9-2	1-2	4-2
Mike Edwards	46-17	63	1-1	4-2	3-2	5-1	4-1	7-2	5-4	4-0	8-3	5-1
Kash Daniel	29-31	60	5-6	4-7	1-2	4-3	3-2	4-0	2-8	3-0	1-3	2-0
Jordan Jones	26-34	60	2-6	1-5	1-1	2-6	2-3	2-0	3-2	9-1	2-7	2-3
Derrick Baity	20-11	31	0-2	1-2	3-1	3-0	1-2	4-1	-	3-0	3-3	2-0
D. Robinson	18-12	30	2-1	1-0	0-1	2-1	-	0-1	5-2	1-0	5-4	2-2
DeAndre Square	10-14	24	1-2	0-2	0-2	-	1-0	2-4	0-2	1-1	1-0	4-1
Jamar Watson	13-6	19	5-1	1-0	DNP	1-3	1-1	3-1	2-0	-	-	-
Chris Oats	12-6	18	-	-	0-1	1-0	2-2	2-2	1-0	-	2-1	4-0
Phil Hoskins	7-11	18	1-2	2-0	0-2	-	0-3	2-2	0-2	1-0	1-0	-
Calvin Taylor	13-4	17	2-1		1-0	1-1	2-0	0-1	1-0	-	3-1	3-0
Lonnie Johnson	12-5	17	1-0	0-3	-	-	3-0	3-0	1-0	1-0	2-2	1-0
Chris Westry	14-2	16	1-0	1-0	2-0	1-0	1-0	2-0	1-0	1-1	4-1	-
Kordell Looney	5-8	13	0-3	1-0	-	1-0	1-0	2-0	0-3		0-1	0-1
Quinton Bohanna	7-6	13	1-1	-	DNP	-	1-1	0-2	1-0	2-0	1-2	1-0
Jordan Griffin	7-4	11		2-2	1-0	DNP	0-1	2-1	-	1-0	1-0	-
T.J. Carter	6-5	11	0-2	2-0	-	0-1	-	0-1	1-0	-	-	3-1
Tymere Dubose	3-7	10	0-3	-	1-1	1-1	1-0	-	0-1	_	0-1	-
Tyrell Ajian	5-3	8	-	-	2-0	-	1-0	0-1	-	-	1-0	1-2
Jamin Davis	5-3	8	1-0	_	2-2	1-0	1-0	0-1	_		-	0-1
A. Middleton	5-2	7	0-1	1-0	-	1-0	-	0-1	1-0	1-0	1-0	-
Zach Johnson	5-2	7	2-0	1-0	-	1-0	1-0	0-1	1-0	1-0	-	0-1
Yusuf Corker	2-3	5	1-1	-	0-1	1-1	1-0	0-1	-	_	-	-
Marquan Mccall	2-3	4	DNP	-	2-1	DNP	DNP	DNP	0-1	-	-	-
Drew Schlegel	3-1	4	1-0	-	1-0	DINE	DNP	DNP	1-0	-	0-1	-
Kengera Daniel	3-1	4	1-0	-	2-1	DNP	DNP	DNP	DNP	DNP	DNP	DNP
C.J. Conrad	3-1 1-2	3	1-0	-	Z-1 -	DINP -	DINP -	1-0	DINP -	DINP -	0-1	0-1
Lynn Bowden Jr.	1-2 2-1	3	1-0				1-0					0-1
	2-1 2-1	3	DNP	- DNP	- 2-1	-		-	-	-	-	DNP
Jordan Wright						-	-	-	DND -	-	-	
Michael Nesbitt	1-1	2	-	DNP	0-1	-	-	-	DNP	-	1-0	- 0 1
Logan Stenberg	0-1	1	-	-	-	-	-	-	-	-	-	0-1
Josh Ali	1-0	1	-	1-0	-	-	-	-	-	-	-	-
Justin Rigg	1-0	1	-	-	-	-	-	-	-	1-0	-	-
Grant McKinniss	1-0	1	1-0	-	-	-	-	-	-	-	-	-
Allen Dailey	1-0	1	-	-	-	-	-	1-0	-	-	-	-
Tristan Yeomans	0-1	1	-	-	-	-	-	0-1	-	-	-	-
Max Duffy	1-0	1	-	-	-	-	-	1-0	-	-	-	-
T. Richardson	0-1	1	-	-	-	-	-	-	-	-	-	0-1
Team	1-0	1	-	-	-	-	-	-	-	-	-	1-0
G. Asafo-Adjei	1-0	1	-	-	-	-	-	-	-	1-0	-	-

## The Automated ScoreBook Kentucky Tackle For Loss Game-by-Game (as of Nov 11, 2018) All games

TACKLES FOR LOSS	UA-A	Total	CMU	UF	MUR	MS	SC	TAMU	VANDY	MU	UGA	UT
Josh Allen	15-1	15.5	3.0-11	1.5-6	-	2.0-10	4.0-19	-	2.0-13	2.0-17	-	1.0-7
Mike Edwards	6-2	7.0	0.5-1	-	1.0-5	-	1.0-2	3.0-5	-	1.0-7	-	0.5-1
Jamar Watson	4-0	4.0	-	-	DNP	1.0-7	1.0-7	1.0-5	1.0-9	-	-	-
Calvin Taylor	4-0	4.0	-	-	-	1.0-10	-	-	-	-	1.0-1	2.0-3
Jordan Jones	3-2	4.0	1.5-8	-	-	-	1.0-4	1.0-13	-	-	0.5-1	-
Kash Daniel	2-3	3.5	-	0.5-1	1.0-2	-	-	-	1.0-3	-	-	1.0-3
D. Robinson	3-0	3.0	-	-	-	-	-	-	1.0-1	-	1.0-2	1.0-2
Phil Hoskins	2-1	2.5	-	1.0-9	-	-	-	1.0-7	0.5-1	-	-	-
Quinton Bohanna	2-1	2.5	-	-	DNP	-	-	-	1.0-1	1.0-4	0.5-1	-
A. Middleton	2-1	2.5	-	1.0-3	-	-	-	0.5-0	1.0-15	-	-	-
Chris Oats	1-2	2.0	-	-	-	-	-	1.5-3	-	-	0.5-1	-
T.J. Carter	1-1	1.5	-	-	-	-	-	-	-	-	-	1.5-3
DeAndre Square	1-1	1.5	-	-	0.5-0	-	-	-	-	-	-	1.0-2
Tymere Dubose	0-3	1.5	1.0-4	-	-	-	-	-	0.5-1	-	-	-
Marquan Mccall	1-1	1.5	DNP	-	1.5-2	DNP	DNP	DNP	-	-	-	-
Derrick Baity	1-1	1.5	-	-	-	-	-	1.0-2	-	-	0.5-0	-
Darius West	1-0	1.0	-	-	-	-	-	-	-	-	-	1.0-2

## The Automated ScoreBook Kentucky Sacks Game-by-Game (as of Nov 11, 2018) All games

SACKS	UA-A	Total	CMU	UF	MUR	MS	SC	TAMU	VANDY	MU	UGA	UT
Josh Allen	11-0	11.0	1.0-7	1.0-5	-	1.0-6	3.0-17	-	2.0-13	2.0-17	-	1.0-7
Jamar Watson	4-0	4.0	-	-	DNP	1.0-7	1.0-7	1.0-5	1.0-9	-	-	-
Phil Hoskins	2-0	2.0	-	1.0-9	-	-	-	1.0-7	-	-	-	-
Jordan Jones	1-1	1.5	0.5-5	-	-	-	-	1.0-13	-	-	-	-
Marquan Mccall	1-0	1.0	DNP	-	1.0-1	DNP	DNP	DNP	-	-	-	-
Calvin Taylor	1-0	1.0	-	-	-	1.0-10	-	-	-	-	-	-
Chris Oats	1-0	1.0	-	-	-	-	-	1.0-2	-	-	-	-
A. Middleton	1-0	1.0	-	-	-	-	-	-	1.0-15	-	-	-
Tymere Dubose	0-1	0.5	0.5-4	-	-	-	-	-	-	-	-	-

## The Automated ScoreBook Kentucky Fumbles Game-by-Game (as of Nov 11, 2018) All games

FUMBLES	No-Lost	CMU	UF	MUR	MS	SC	TAMU	VANDY	MU	UGA	UT
Terry Wilson	7-4	1-1	1-1	1-0	-	-	1-0	2-1	-	-	1-1
Lynn Bowden Jr.	3-2	2-1	-	-	-	-	-	1-1	-	-	-
Asim Rose	2-1	-	-	-	-	-	1-0	-	-	1-1	-
Benny Snell	2-0	1-0	-	-	-	-	1-0	-	-	-	-
David Bouvier	1-0	1-0	-	-	-	-	-	-	-	-	-
Dorian Baker	1-0	-	-	1-0	-	-	-	-	-	-	DNP
C.J. Conrad	1-1	-	-	-	-	-	-	-	-	1-1	-
FUMBLES FORCED	Number	CMU	UF	MUR	MS	SC	TAMU	VANDY	MU	UGA	UT
Josh Allen	5	-	1	-	-	1	-	1	2	-	-
Jamar Watson	1	-	-	DNP	-	1	-	-	-	-	-
Quinton Bohanna	1	-	-	DNP	-	-	-	1	-	-	-
Chris Oats	1	-	-	-	-	-	-	-	-	-	1
Lonnie Johnson	1	-	-	-	-	-	-	1	-	-	-
Marquan Mccall	1	DNP	-	1	DNP	DNP	DNP	-	-	-	-
Derrick Baity	1	-	-	-	-	-	1	-	-	-	-
DeAndre Square	1	-	-	-	-	-	-	-	-	-	1
Jordan Jones	1	-	-	-	-	1	-	-	-	-	-
FUMBLES RECOVERED	Number	CMU	UF	MUR	MS	SC	TAMU	VANDY	MU	UGA	UT
Josh Allen	2	-	-	-	-	-	-	-	-	2	-
Darius West	1	-	-	-	-	-	1	-	-	-	-
Chris Oats	1	-	-	-	-	-	-	-	-	-	1
Calvin Taylor	1	-	-	-	-	-	-	-	-	-	1
Quinton Bohanna	1	-	-	DNP	-	-	-	1	-	-	-
Mike Edwards	1	-	-	-	-	-	-	1	-	-	-
D. Robinson	1	-	1	-	-	-	-	-	-	-	-

Jordan Jones

##	PLAYER	GP-GS	CMU	UF	MUR	MS	SC	TAMU	VANDY	MU	UGA	UT
1	Lynn Bowden Jr.	10/10	START	START	START	START	START	START	START	START	START	START
23	Tyrell Ajian	10/-	XXX	XXX	XXX	XXX	XXX	XXX	XXX	XXX	XXX	XXX
82	Josh Ali	10/-	XXX	XXX	XXX	XXX	XXX	XXX	XXX	XXX	XXX	XXX
41	Josh Allen	10/10	START	START	START	START	START	START	START	START	START	START
64	G. Asafo-Adjei	10/10	START	START	START	START	START	START	START	START	START	START
8	Derrick Baity	10/9	START	START	START	START	START	START	START	START	XXX	START
2	Dorian Baker	9/8	START	START	START	START	START	START	START	START	XXX	
80	Brenden Bates	1/-			XXX							
2B	Bra. Berezowitz	1/-			XXX							
53	Blake Best	10/-	XXX	XXX	XXX	XXX	XXX	XXX	XXX	XXX	XXX	XXX
9Q	Quinton Bohanna	9/4	XXX	START		XXX	XXX	XXX	XXX	START	START	START
33	David Bouvier	10/1	XXX	XXX	XXX	XXX	XXX	START	XXX	XXX	XXX	XXX
32	Jamari Brown	1/-			XXX							
95	Miles Butler	8/-	XXX	XXX	XXX	XXX	XXX	XXX	XXX	XXX		
90	T.J. Carter	10/4	START	START	START	START	XXX	XXX	XXX	XXX	XXX	XXX
8C	Danny Clark	2/-			XXX					XXX		
87	C.J. Conrad	10/9	START	START	START	START	START	XXX	START	START	START	START
29	Yusuf Corker	10/-	XXX	XXX	XXX	XXX	XXX	XXX	XXX	XXX	XXX	XXX
89	Allen Dailey	10/-	XXX	XXX	XXX	XXX	XXX	XXX	XXX	XXX	XXX	XXX
56	Kash Daniel	10/9	START	START	START	START	START	XXX	START	START	START	START
20	Kengera Daniel	3/-	XXX	XXX	XXX							
44	Jamin Davis	10/-	XXX	XXX	XXX	XXX	XXX	XXX	XXX	XXX	XXX	XXX
76	S. Dolcine	1/-			XXX							
61	Austin Dotson	7/-	XXX		XXX	XXX	XXX	XXX		XXX		XXX
98	Tymere Dubose	10/5	XXX	XXX	START	START	START	START	START	XXX	XXX	XXX
93	Max Duffy	10/5	XXX	XXX	XXX	XXX	XXX	XXX	XXX	XXX	XXX	XXX
73	Mike Edwards	10/10	START	START	START	START	START	START	START	START	START	START
81	Isaiah Epps	10/10	XXX	XXX	XXX	XXX	XXX	XXX	XXX	XXX	START	START
79	Luke Fortner	9/-	XXX		XXX	XXX	XXX	XXX	XXX	XXX	XXX	XXX
37	Stanley Garner	1/-		•••	XXX		ΛΛΛ					
3G	Jordan Griffin	9/4	 START	 START	START		START	XXX	XXX	XXX	XXX	XXX
55	Davoan Hawkins	1/-	START		XXX		START	^^^	^^^			^^^
19		1/-	•••	•••	XXX			•••		•••		
12	Akeem Hayes Gunnar Hoak	4/-	XXX	•••	XXX					XXX		XXX
92	Phil Hoskins	10/-	XXX	XXX	XXX	XXX	XXX	XXX	XXX	XXX	XXX	XXX
13		5/-			XXX					XXX	XXX	XXX
52	Zy'Aire Hughes Drake Jackson	10/10	 START	 START	START	 START	 START	 START	XXX START	START	START	START
6	Lonnie Johnson	10/10	START	START	START	START	START	START	START	START	START	START
28	Zach Johnson	10/-	XXX	XXX	XXX	XXX	XXX	XXX	XXX	XXX	XXX	XXX
34	Jordan Jones	10/10	START	START	START	START	START	START	START	START	START	START
58	Alex King	7/-		•••	XXX	XXX	•••	XXX	XXX	XXX	XXX	XXX
5	Sihiem King	2/-	XXX		XXX							
70	Darian Kinnard	6/-	XXX		XXX				XXX	XXX	XXX	XXX
59	Kordell Looney	10/-	XXX	XXX	XXX	XXX	XXX	XXX	XXX	XXX	XXX	XXX
50	Marquan Mccall	6/-		XXX	XXX				XXX	XXX	XXX	XXX
86	Grant McKinniss	10/-	XXX	XXX	XXX	XXX	XXX	XXX	XXX	XXX	XXX	XXX
99	A. Middleton	10/10	START	START	START	START	START	START	START	START	START	START

##	PLAYER	GP-GS	CMU	UF	MUR	MS	SC	TAMU	VANDY	MU	UGA	UT
2N	Michael Nesbitt	8/-	XXX		XXX	XXX	XXX	XXX		XXX	XXX	XXX
22	Chris Oats	10/1	XXX	XXX	XXX	XXX	XXX	START	XXX	XXX	XXX	XXX
1P	Chance Poore	3/-								XXX	XXX	XXX
72	E.J. Price	10/9	XXX	START								
11	T. Richardson	10/10	START									
83	Justin Rigg	10/-	XXX									
9	D. Robinson	10/2	XXX	START	START							
24	Chris Rodriguez	1/-			XXX							
10	Asim Rose	10/-	XXX									
46	Drew Schlegel	8/-	XXX	XXX	XXX	XXX			XXX	XXX	XXX	XXX
2A	Brett Slusher	7/-	XXX		XXX	XXX	XXX		XXX		XXX	XXX
26	Benny Snell	10/10	START									
43	DeAndre Square	10/-	XXX									
65	J. Stallings	10/10	START									
71	Logan Stenberg	10/10	START									
91	Calvin Taylor	10/6	XXX	XXX	XXX	XXX	START	START	START	START	START	START
18	Clevan Thomas	3/-	XXX	XXX	XXX							
14	Ahmad Wagner	8/-		XXX	XXX	XXX	XXX		XXX	XXX	XXX	XXX
66	Naasir Watkins	8/1	START	XXX	XXX	XXX	XXX			XXX	XXX	XXX
31	Jamar Watson	9/6	START	XXX		START	XXX	START	START	START	XXX	START
25	Darius West	10/9	START	XXX								
21	Chris Westry	10/1	XXX	START	XXX							
3W	Dom Williams	1/-				XXX						
3	Terry Wilson	10/10	START									
77	Mason Wolfe	9/-	XXX		XXX							
15	Jordan Wright	7/-			XXX							
42	Tristan Yeomans	10/-	XXX									