

# SETON HALL PIRATES // 12 NCAA TOURNAMENT APPEARANCES 3 BIG EAST CHAMPIONSHIPS 1989 NATIONAL RUNNER-UP

### GAME 9 | NEUTRAL GAME 4



### SETON HALL (5-3, 0-0 BIG EAST)

HEAD COACH: Kevin Willard (Pittsburgh, '97)

RECORD AT SETON HALL: (155-116, 9th Season), CAREER RECORD: (200-165, 12th Season)

### No. 9 KENTUCKY WILDCATS (7-1, 0-0 SEC)

HEAD COACH: John Calipari (Clarion, '82)

RECORD AT UK: (282-65, 10th Season), CAREER RECORD: (727-205\*, 27th Season) \*on-court record

### WHAT'S HAPPENING TODAY?

Seton Hall returns to its home away from home. Madison Square Garden, to take on No. 9 Kentucky in the Citi Hoops Classic at 12 p.m.

### LAST TIME OUT

Junior Quincy McKnight led five players in double-figures scoring with a season-high 18 points as Seton Hall picked up a 77-57 victory over New Hampshire on Tuesday night at Prudential Center. It was the program's 1,500th win, and Kevin Willard's 200th career win as a head coach. McKnight finished 5-of-11 shooting to go along with five rebounds and three assists. Sophomore Sandro Mamukelashvili earned his first career double-double with 14 points and 11 boards. He also added three assists, two blocks and two steals. Myles Cale finished with 14 points, Michael Nzei poured in 11, and Myles Powell scored 10. The Wildcats were within seven of the lead with 15:38 remaining, but a 17-5 run by the Pirates over the following 5:39 put the game out of reach.

THE PREVIOUS MEETING In a game that featured 19 turnvoers from each team, Seton Hall came away with a 63-60 victory Arena on Nov. 26, 1988. The Pirates were led by Daryll Walker's 13 points and seven rebounds, and the team was 21-of-25 at the free throw line. Seton Hall went on to win the Great Alaska Shootout with a 92-81 championship victory over Kansas. In the semifinal against Kentucky, the Pirates held the Wildcats with out a three-point field goal (0-of-2). Kentucky then went on to hit a three in every one of its games for nearly the next three decades. The historic 1,047-game streak with a 3-point make came to an end against Davidson in last year's NCAA Tournament.

### LAST GAME STARTERS

			-								
No.	Name	Pos.	Cl.	Ht.	Wt.	PPG	RPG	APG	FG%	3FG%	FT%
<u>13</u>	Myles Powell	G	Jr.	6-2	195	22.4	3.5	2.3	45.4	35.3	<u>88.7</u>
1	Mike Nzei	F	Sr.	6-8	205	11.3	5.1	0.9	71.7	00.0	<u>51.9</u>
<u>23</u>	Sandro Mamukelashvili	F	So.	6-10	230	9.0	7.9	1.8*	45.6	20.0	<u>58.6</u>
0	Quincy McKnight	G	Jr.	6-4	185	8.8	3.1	2.6	45.8	41.7	<u>72.4</u>
22	Myles Cale	G	So.	6-6	210	7.8	3.4	1.4	40.0	41.2	46.7

### **KEY RESERVES**

<u>15</u>	Taurean Thompson	F	So.	6-11	215	5.7	2.0	0.9 <b>*</b>	38.3	20.0	40.0
2	Anthony Nelson	G	Fr.	6-4	175	2.9	1.4	1.4	35.7	00.0	1.000
<u>14</u>	Jared Rhoden	G	Fr.	6-6	205	2.8	2.1	0.1	34.8	16.7	66.7
<u>35</u>	Romaro Gill	С	Jr.	7-2	255	2.0	1.7	0.7*	55.6	00.0	<u>57.1</u>
<u>32</u>	Darnell Brodie	F	Fr.	6-9	265	1.0	0.0	0.0	50.0	00.0	00.0
<u>33</u>	Shavar Reynolds	G	So.	6-2	195	1.0	0.6	0.6	10.0	10.0	1.000
<u>30</u>	Asiah Avent	G	Jr.	6-3	190	0.0	0.0	0.0	00.0	00.0	00.0

ALL-TIME VS. KENTUCKY The Pirates are 1-1 in the all-time series with Kentucky, and the programs have not met since the Great Alaska Shootout in 1988. The only previous matchup was a 98-74 Wildcat victory at the Kentucky Invitational on Dec. 19, 1981 in Lexington.

### **POWELL DOES IT ALL**

Myles Powell has been as advertised so far in his third season at The Hall. His 22.4 points per game ranks 20th in the nation and is tied for the most in the BIG EAST. He is third in the conference in free throw percentage (88.7), steals per game (1.8) and three-point field goals per game (3.0). Powell has 12 career 20-point games including four this season, and has scored in double-figures in 10 straight. His 40-point outburst against Grand Canyon is tied for the most in a regulation Wooden Legacy Tournament game (James Harden vs. UTEP 2008).

### HOME AWAY FROM HOME

In recent years, the Pirates have played some of their best basketball at Madison Square Garden. Over the last three seasons, Seton Hall is 8-3 at The Garden, including a BIG EAST Championship victory over Villanova in 2016.

02/21/16 - St. John's (W, 62-61) 03/10/16 - Creighton (W, 81-73)\* 03/11/16 - No. 5 Xavier (W, 87-83)\* 03/12/16 - No. 3 Villanova (W, 69-67)\* 12/12/16 - No. 16 South Carolina (W, 67-64) 02/11/17 - St. John's (L, 70-78) 03/09/17 - Marquette (W, 82-76)\* 03/10/17 - No. 2 Villanova (L, 53-55)\* 11/30/17 - No. 22 Texas Tech (W, 89-79) 02/24/18 - St. John's (W, 81-74 OT) 03/08/18 - Butler (L, 74-75)\*

\* BIG EAST Tournament game

### **2018-19 STATISTICS**

GO #HALLin ON GAMEDAY

Date/Time: Saturday, Dec. 8 / 12 p.m. Site: Madison Square Garden (19,812) / New York, N.Y. TV: FOX | Gus Johnson, Jim Jackson & Andy Katz Online: FOXsportsGO.com

Radio: AM970 The Answer | Gary Cohen & Dave Popkin SHU Pirates Mobile App

Twitter: @SetonHallMBB

## 2018-19 SCHEDULE

DATE	OPPONENT	TV	TIME/RESULT
<u>Oct. 27</u>	at Boston College (exhib.)	N/A	W, 76-62
<u>Nov. 6</u>	WAGNER %	FS2	W, 89-49
<u>Nov. 10</u>	NEW HAVEN % (exhib.)	N/A	W, 73-64
<u>Nov. 14</u>	at Nebraska !	BTN	L, 57-80
<u>Nov. 17</u>	SAINT LOUIS	FS2	L, 64-66
<u>Nov. 22</u>	vs. Grand Canyon #	ESPN3	W, 82-75
<u>Nov. 23</u>	vs. Hawai'i #	ESPN2	W, 64-54
<u>Nov. 25</u>	vs. Miami #	ESPN2	W, 83-81
Dec. 1	LOUISVILLE	FOX	L, 65-70
Dec. 4	NEW HAMPSHIRE	FS1	W, 77-57
<u>Dec. 8</u>	vs. Kentucky \$	FOX	12 p.m.
Dec. 15	RUTGERS ^	FS1	2 p.m.
Dec. 19	SACRED HEART	FS2	6:30 p.m.
<u>Dec. 22</u>	at Maryland	FS1	<u>5:30 p.m.</u>
Dec. 29	ST. JOHN'S *	FSN	8:30 p.m.
<u>Jan. 2</u>	at Xavier *	FS1	6:30 p.m.
<u>Jan 6.</u>	at DePaul *	FS1	TBA
<u>Jan. 9</u>	BUTLER *	FS1	8:30 p.m.
<u>Jan. 12</u>	at Marquette *	FS1	2 p.m.
<u>Jan. 15</u>	at Providence *	FS1	6:30 p.m.
<u>Jan. 19</u>	DEPAUL *	FS1	8 p.m.
<u>Jan. 27</u>	at Villanova *	FOX	2:30 p.m.
<u>Jan. 30</u>	PROVIDENCE *	FSN	7 p.m.
Feb. 2	at Butler *	FS1	12 p.m.
Feb. 9	CREIGHTON *	CBSSN	8 p.m.
Feb. 13	GEORGETOWN *	FS1	8:30 p.m.
<u>Feb. 17</u>	at Creighton *	FS1	3 p.m.
Feb. 20	XAVIER *	CBSSN	7 p.m.
Feb. 23	at St. John's *	FS1	8 p.m.
March 2	at Georgetown *	CBSSN	6:30 p.m.
March 6	MARQUETTE *	FS1	6:30 p.m.
March 9	VILLANOVA *	TBA	ТВА
March 13-16	BIG EAST Tournament **	ТВА	TBA

### All games in CAPS and BOLD are home games \* BIG EAST game

! Gavitt Tipoff Games

# Wooden Legacy

\$ Citi Hoops Classic at Madison Square Garden

% at Walsh Gymnasium in South Orange, N.J.

^ Garden State Hardwood Classic

\*\* 2019 BIG EAST Tournament at Madison Square Garden All home games are played at Prudential Center in Newark, N.J. unless noted otherwise

blocked shots per game

## INSIDE THE HALL

GENERAL INFORMATION	
Location	South Orange, NJ 07079
Founded	
Enrollment	
Affiliation	NCAA Division I
Conference	BIG EAST
Nickname	
Colors	Blue and White
Home Court (Capacity)	Prudential Center (10,481)
Secondary Home Court (Capacity)	Walsh Gymnasium (1,655)
Interim President	Dr. Mary Meehan
Vice President/Director of Athletics	Patrick Lyons
Athletic Department Phone	
Ticket Office Phone	(973) 275-HALL
-	

### MEN'S BASKETBALL COACHING STAFF

Head Coach	Kevin Willard
Alma Mater/Year	Pittsburgh/1997
Record at Seton Hall/Years	155-117/eight years
Career Record/Years	
Assistant Coaches	Grant Billmeier (Seton Hall '07)
	Tony Skinn (George Mason '06)
Duan	e Woodward (Boston College, '98)
Director of Basketball Operations	Kyle Smyth (Iona '12)
Coordinator of Basketball Operations	Kevin Lynch (Seton Hall '14)
Coordinator of Basketball Operations	Charlie Butler (Seton Hall '15)
Graduate Assistant	Brandon Hall (Saint Peter's '12)
Office Phone	

### TEAM INFORMATION

2017-18 Record	
BIG EAST Record/Finish	
PostseasonBIG EAST Qua	arterfinals/NCAA Second Round
Players Returning/Lost	
Starters Returning/Lost	
Newcomers	

### PROGRAM HISTORY

First Season	
All-Time Record	
NCAA Tournament Appearances	
NIT Appearances	
BIG EAST Championships	

## >> MEDIA INFORMATION

ATHLETIC COMMUNICATIONS OFFICE Associate Athletics Director for Digital Media & Communications: Thomas Chen E-mail: thomas.chen@shu.edu Cell phone: (914) 843-7185 Office phone: (973) 761-9493

Office fax: (973) 761-9061

Assistant Director of Digital Media & Communications: Jon Turner E-mail: jonathan.turner@shu.edu Cell phone: (856) 296-8305

### MEDIA CREDENTIALS

Credentials for media covering Seton Hall at Walsh Gym, on the University's campus, or at Prudential Center, should be made by visiting our credential website at www.sportssystems.com/setonhall. Otherwise please contact Tom Chen at (973) 761-9493, by fax (973) 761-9061, or by email to thomas.chen@shu.edu with questions. Seton Hall reserves the right to revoke press credentials at any time for any reason.

### INTERVIEWS

All requests for player interviews, either in person or via phone, must be arranged through Tom Chen in the Athletics Communications Office. Advance notice of at least 24 hours is preferred. Interview requests for Coach Kevin Willard must be made at least 24 hours in advance.

### POST-GAME

Seton Hall coach Kevin Willard will be available for interviews following a post-game cooling off period. The Seton Hall locker room is not open to the media, but a separate area will be designated for player interviews.

### New Squad, Same #HALLin

- » After graduating a highly acclaimed senior class that combined for over 5,000 points and three NCAA Tournament appearances, Seton Hall begins anew with only five student-athletes who played a game for the Pirates last season. They are joined by three very talented transfers who sat out last season and are ready to contribute as well as three very talented freshmen ready to make an impact.
- » Combined, they are aiming to send Seton Hall to the NCAA Tournament for a fourth straight year, a feat the school has accomplished only one other time - 1991-94.

### **Tough Schedule Awaits**

- » Although Seton Hall has many new faces on its roster, that did not scare Seton Hall head coach Kevin Willard when building out a schedule.
- » In the non-conference, The Pirates are facing three teams from the Big Ten, two from the ACC, one from the SEC and the preseason favorite in the Atlantic 10.
- » When you include the BIG EAST schedule, the Pirates are playing 24 of their 30 games against teams that were in the preseason KenPom top 80.
- » Quote from Willard about his schedule: "I think the schedule is going to be good for us. It's going to test us. When you're young, you can get a false sense of security playing an easier schedule."
- » Below are the average preseason KenPom rankings of each BIG EAST team's known non-conference opponents with the highest ranked opponent in parentheses: » Creighton - 125.2\* (9) » Seton Hall - 134.5 (7)

  - Villanova 139.5 (1) »
  - Butler 147.5 (19) »
  - Providence 153.3 (16) »
  - Xavier 160.5 (17) »
  - Marquette 171.8 (1) »
  - Georgetown 188.5 (8) » St. John's - 212.7 (2)
  - » DePaul - 215.5 (32) »
  - \*Does not include Creighton's game » against a Div. III school

### Beasts of the BIG EAST

- » The last three seasons in the BIG EAST have been some of the best in school history, and Seton Hall ranks high among the 10 league members in that span. Since the start of the 2016 conference season and including conference tournament games, Seton Hall has the third-most wins among the 10 schools: » Villanova - 53 (2015, '17 & '18 champs)

  - Xavier 42 »
  - Seton Hall 36 (2016 champs) » Providence - 33 (2014 champs) »
  - Butler 32 »
  - Creighton 31 »
  - Marguette 29 ×
  - Georgetown 18 »
  - St. John's 14 »
  - DePaul 9 »

## PIRATE POINTS

### KenPom Facts

» Seton Hall's success over the last three years has been reflected in the KenPom ratings. The Hall's average KenPom rating over the last three years is 33.3, including a final rating of 26 in 2017-18. During this three-year span, Seton Hall has racked up 41 wins over KenPom top 100 teams.

### **Terrific Twenties**

- » Seton Hall completed 2017-18 with its third-consecutive 20-win season and the fourth under head coach Kevin Willard. Only twice before in program history had Seton Hall recorded three consecutive 20win seasons: 1951-53 under head coach Honey Russell and 1991-93 under head coach P.J. Carlesimo.
- » Willard's four 20-win seasons are the third-most in Seton Hall history behind P.J. Carlesimo and Honey Russell, who each have five
- » Seton Hall has never had four consecutive 20-win seasons.
- » After going 10-8 in the BIG EAST last season, Seton Hall now has three consecutive years of double-digit conference wins for the first time in program history.

### Raining Threes

» Junior Myles Powell already ranks eighth all-time at Seton Hall in three-pointers made with 186. This is in only 74 career games. If he keeps this pace up, he will be within striking distance of the all-time Pirates record, which is held by Jeremy Hazell, who made 328 triples from 2007-11. With his two threes against New Hampshire on Tuesday, he passed his former assistant coach Shaheen Holloway (1996-00) on the all-time list, and is three away from tying his former teammate Khadeen Carrington (2014-18) for seventh all-time (189).

### Finish Strong

» Seton Hall is 69-8 (.896) in its last 77 games (dating back to the start of the 2015-16 season) when holding a lead of seven or more at any point in the contest.

### <u>Graduates in the Pros</u>

» All four of Seton Hall's 2018 graduates are now playing professional basketball. Angel Delgado signed a two-way contract with the Los Angeles Clippers. Desi Rodriguez went to training camp with the Clippers and then signed a G-League contract with the Agua Caliente Clippers. Ismael Sanogo signed a G-League contract with the Long Island Nets, and Khadeen Carrington is overseas playing in Montenegro with Mornar Bar.

### Leaping Up The Leaderboard

» Myles Powell is also making strides on the all-time scoring leaderboard at The Hall. In fact, he has already climbed up 16 spots on the leaderboard to number 40. He reached the career 1,000-point milestone against Hawaii, and now has 1,058 career points.



### A Glimpse At The Future

» Seton Hall secured two commitments for the 2019-20 season as Tyrese Samuel and Dashawn Davis have signed National Letters of intent to join the Seton Hall family, Willard announced last week. Samuel is a 6-8 forward from Montreal, Quebec, Canada, and is currently attending Orangeville Prep in Ontario. He is a top-100 and consensus fourstar recruit and previously attended Wasatch Academy ini Utah and Riverdale Baptist in Maryland. At Wasatch in 2017-18, he averaged 12.0 points and 5.0 rebounds for a Tigers squad that went 17-2. Davis is a 6-3 guard hailing from Bronx, N.Y., and he is currently playing his high school ball at Our Saviour Lutheran, also in the Bronx, the same school that produced current Pirates freshman Jared Rhoden. As a junior at Our Saviour Lutheran, Davis showed tremendous scoring prowess, averaging 18.5 points for a powerful Falcons squad that won 31 games.

### Ball Movement Leads to Buckets

» When the Pirates share the ball, they are more likely to have positive results. In the team's five wins this season, Seton Hall averaged 15.4 assists. Conversely, in the three losses, the team averaged 6.0 assists.

## PIRATE POINTS

### **<u>Pirates Value Possessions</u>**

» In Seton Hall's eight games thus far, opponents have turned the ball over 122 times compared to 81 for the Pirates (+41). Additionally, Seton Hall has 50 steals on the year while its opponents have just 32. The Pirates are 14th in the nation in turnovers per game (10.3), and 21st in turnover margin per game (+5.0). Point men Quincy McKnight and Anthony Nelson have played a combined 326 minutes and turned the ball over just 19 times.

### Mighty Mike

» Michael Nzei is as effective as they come. He is currently 23rd in effective field goal percentage in the country. Additionally, he was an incredible 17-of-21 (80.1 percent) from the field over the three games at the Wooden Legacy over Thanksgiving weekend, including an 8-of-8 performance and a career-high 21 points in the title game against Miami. For the season, Nzei is 38-of-53 (71.7 percent) from the floor.

### Mamukelashvili Double-Dips

» Sandro finished with 14 points and 11 boards vs. UNH on Tuesday for his first career double-double. It was the first double-dip for Seton Hall since Angel Delgado's absurd 24-point, 23-rebound performance against Kansas in the round of 32 at the NCAA Tournament in Wichita, Kan. on March 17, 2018.

## BY THE NUMBERS

# 1,500

All-time victories for the Seton Hall men's basketball program

Career victories for head coach Kevin Willard

## 56

Points in the paint vs. Miami in the Wooden Legacy Championship for the Pirates 200

Turnovers forced against Saint Louis, the most for an opponent Pirates offense, ranks 14th in the in a game since 11/21/12 vs. Maine (27 - W, 76-49)

155

Wins as Seton Hall head coach for Kevin Willard, passing the legendary Bill Raftery for the 4th-most in program history

Turnovers per game for the country

## SINGLE HALF HIGHS & LOWS

### **SHU Team Points**

- » High --> 1st 45 vs. Miami 2nd - 46 vs. Wagner » Low --> 1st - 25 vs. Hawaii
  - 2nd 30 at Nebraska

### **Opponent Team Points**

- » High --> 1st 45 vs. Miami
- 2nd 47 at Nebraska » Low --> 1st - 19 vs. New Hampshire 2nd - 22 vs. Wagner

### SHU FG%

- » High --> 1st 65.2% vs. Grand Canyon 2nd - 59.1% vs. Grand Canyon
- » Low --> 1st 35.5% vs. Hawaii
  - 2nd 29.0% vs. Saint Louis

### **Opponent FG%**

» High --> 1st - 66.7% vs. Miami 2nd - 59.3% at Nebraska » Low --> 1st - 27.8% at Nebraska 2nd - 24.1% vs. Wagner

### Kevin Willard vs. The SEC

- » During head coach Kevin Willard's tenure at Seton Hall, the Pirates have a combined record of 6-5 against teams currently in the SEC. A total of seven of the 11 games were at a neutral site, two were at home, and two on the road.

  - »
  - le road. 11/19/10 vs. Alabama (W, 83-78) 12/08/10 vs. Arkansas (L, 62-71) 12/02/11 vs. Auburn (W, 81-59) 11/29/12 at LSU (L, 67-72) 12/21/14 at Georgia (L, 47-65) 11/22/15 vs. Ole Miss (W, 75-63) 11/28/15 vs. Georgia (W, 69-62) 11/24/16 vs. Florida (L, 76-81) 12/12/16 vs. No. 16 South Carolina (W, 67-64) 03/17/17 vs. Arkansas (L. 71-77) »
  - 03/17/17 vs. Arkansas (L, 71-77 11/24/17 vs. Vanderbilt (W, 72-59) »

### **Quincy Takes Control**

» Junior Quincy McKnight was outstanding over the team's three games at the Wooden Legacy. In 91 minutes on the court as the primary point guard, he turned the ball over just once, dished out 12 assists, and averaged 9.3 points. In the championship game against Miami, he shot 7-of-9 from the field and totaled 16 points, five assists and three steals. He is coming off a seasonhigh 18 point performance on Tuesday vs. UNH, and is shooting an efficient 5-of-12 (41.7 percent) from deep this season.

### **Rebounding Leads to Wins**

- » There has been a direct correlation so far this season between Seton Hall's success on the glass and winning. In all five of their wins they have held a rebounding advantage, and in each of their losses they have allowed more opponent rebounds.
- » It has been a rebound-by-committee type of season so far, with seven different Pirates averaging 2.0 rebounds or more, led by Mamukelashvili, who is currently fifth in the BIG EAST with 7.9 rebounds per game.
- The Pirates currently out-score opponents in the paint by 14.4 points per game (36.5-22.2).

### Up Next

» Seton Hall will then have a week to prepare for Rutgers and the Garden State Hardwood Classic on Saturday, Dec. 15 at 2 p.m. in front of a sold out Prudential Center.

### INDIVIDUAL ACCOLADES

### **Myles Powell**

 2018-19 Preseason All-BIG EAST Second Team Wooden Legacy Most Outstanding Player BIG EAST Weekly Honor Roll 11/28/18

### Michael Nzei

Wooden Legacy First Team All-Tournament

### **Quincy McKnight**

Wooden Legacy Second Team All-Tournament

### Sandro Mamukelashvili

Wooden Legacy Honorable Mention

### #HALLIN 🎕 @SETONHALLMBB

10.3

## SCOUTING THE PIRATES



DOUBLE-DOUBLES SEASON --> --CAREER --> 3 STREAK --> --DOUBLE-FIGURE SCORING

SEASON ---> 4 CAREER --> 51 STREAK --> 1 20+ POINT GAMES SEASON --> --CAREER --> 14 STREAK --> --

> 5+ ASSIST GAMES SEASON --> 1 CAREER --> 11 STREAK --> --



SEASON --> --CAREER --> 3 STREAK --> --DOUBLE-FIGURE SCORING SEASON --> 6 CAREER --> 15 STREAK --> 4

DOUBLE-DOUBLES

20+ POINT GAMES SEASON --> 1 CAREER --> 1 STREAK --> --

10+ REBOUND GAMES SEASON --> --CAREER --> 5 STREAK --> --



DOUBLE-DOUBLES SEASON --> --CAREER --> --STREAK --> --

DOUBLE-FIGURE SCORING SEASON --> --Career --> --Streak --> --

> 20+ POINT GAMES SEASON ---> --CAREER ---> --STREAK ---> --

5+ ASSIST GAMES SEASON --> 2 CAREER --> 2 STREAK --> ---



DOUBLE-DOUBLES SEASON --> --CAREER --> --STREAK --> --DOUBLE-FIGURE SCORING SEASON --> 8 CAREER --> 51 STREAK --> 10

20+ POINT GAMES SEASON --> 4 CAREER --> 12 STREAK --> --

5+ ASSIST GAMES SEASON --> --CAREER --> 6 STREAK --> --



DOUBLE-DOUBLES SEASON --> --CAREER --> --STREAK --> --DOUBLE-FIGURE SCORING SEASON --> --CAREER --> --STREAK --> --20+ POINT GAMES SEASON --> --CAREER --> --STREAK --> --CAREEN --> --STREAK --> --STREAK --> --STREAK --> --



DOUBLE-DOUBLES SEASON --> --CAREER --> 1 STREAK --> --DOUBLE-FIGURE SCORING

SEASON --> 1 CAREER --> 19 STREAK --> --

20+ POINT GAMES SEASON --> --CAREER --> 1 STREAK --> --

10+ REBOUND GAMES SEASON --> --CAREER --> 1 STREAK --> --



SEASON --> --CAREER --> --STREAK --> --DOUBLE-FIGURE SCORING SEASON --> 2 CAREER --> 3 STREAK --> 1

DOUBLE-DOUBLES

20+ POINT GAMES SEASON --> --CAREER --> --STREAK --> --

10+ REBOUND GAMES SEASON --> --CAREER --> --STREAK --> --



DOUBLE-DOUBLES SEASON -> 1 CAREER -> 1 STREAK -> 1 DOUBLE-FIGURE SCORING SEASON -> 3 CAREER -> 5 STREAK -> 2 20+ POINT GAMES SEASON -> --CAREER -> --STREAK -> --10+ REBOUND GAMES SEASON -> 2 CAREER -> 2 STREAK -> 1



DOUBLE-DOUBLES SEASON --> --CAREER --> --STREAK --> --DOUBLE-FIGURE SCORING SEASON --> --

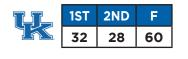
SEASON --> --CAREER --> --STREAK --> --

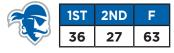
20+ POINT GAMES SEASON --> --CAREER --> --STREAK --> --

10+ REBOUND GAMES SEASON --> --CAREER --> --STREAK --> --

## THE PREVIOUS MEETING

Nov. 26, 1988 ● Game #2 ● vs. Kentucky Great Alaska Shootout Semifinal Sullivan Arena | Anchorage, Alaska





### UK Leaders:

- Mills 21 pts, 10-of-14 FG, 2 ast
   Filis 20 pts, 8-of-21 FG, 6 reb
- » Ellis 20 pts, 8-of-21 FG, 6 reb
- » Sutton 4 pts, 6 ast, 3 reb, 2 stl

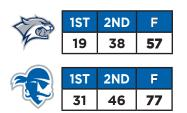
### **SHU Leaders:**

- » Walker 13 pts, 3-of-9 FG, 7 reb
- » Greene 12 pts, 4-of-7 FG, 3 ast
- » Morton 11 pts, 4-of-15 FG, 3 stl

- In a game that featured 19 turnovers from each team, Seton Hall came away with a 63-60 victory in the Great Alaska Shootout semifinal game at Sullivan Arena.
- The Pirates were led by Daryll Walker's 13 points and seven rebounds.
- Seton Hall was just 2-of-17 from three point range, while the Wildcats were held 0-of-2 from distance.
- A key difference in the game was free throw shooting. Seton Hall shot 21-of-25 from the line, while Kentucky was just 8-of-13.

## PIRATES LAST TIME OUT

Dec. 4, 2018 ● Home Game #4 ● vs. New Hampshire Non-Conference Game #8 Prudential Center | Newark, N.J.



### **UNH Leaders:**

- » Lester 12 pts, 5-of-7 FG, 3 reb, 3 ast
- » Martinez 9 pts, 3-of-7 FG, 3 reb
- » Jordan 7 pts, 2-of-11 FG, 5 reb, 2 ast

### SHU Leaders:

- » McKnight 18 pts, 5-of-11 FG, 3 ast
- » Mamukelashvili 14 pts, 11 reb, 2 blk
- » Cale 14 pts, 5-of-7 FG, 7 reb
- Junior Quincy McKnight led five players in double-figures scoring with a season-high 18 points as Seton Hall picked up a 77-57 victory over New Hampshire on Tuesday night at Prudential Center, the 1,500th victory in program history and Kevin Willard's 200th career win as a head coach.
- The Wildcats were within seven points of the lead with 15:38 remaining, but a 17-5 run by the Pirates over the following 5:39 put the game out of reach.





# FILL IT UP

### 3-PT FG MADE

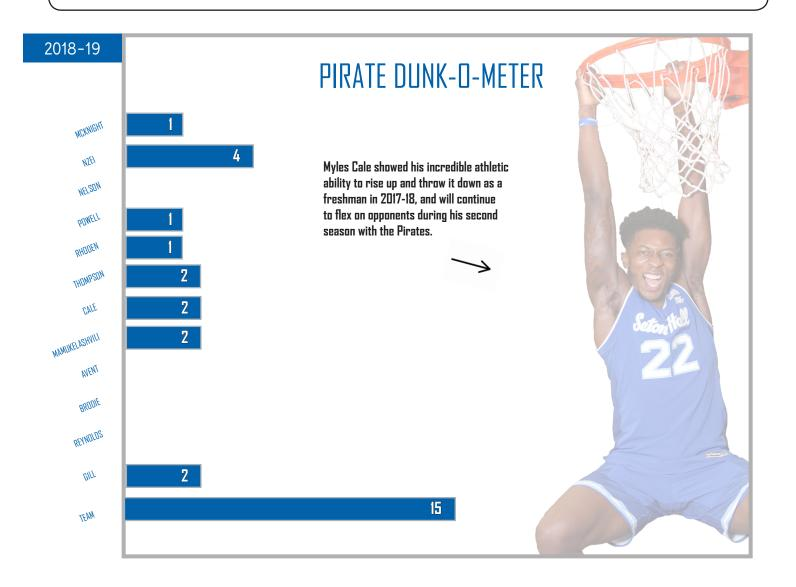
 Jeremy Hazell (2007-11) - 328
 Terry Dehere (1989-93) - 315
 Darius Lane (1999-02) - 273
 Andre Barrett (2000-04) - 244
 Jamar Nutter (2004-08) - 219
 Levell Sanders (1994-98) - 205
 Khadeen Carrington (2014-18) - 189
 Myles Powell (2016-pres.) - 186
 Shaheen Holloway (1996-00) - 185
 Arturas Karnisovas (1990-94) - 184
 Donnell Williams (1994-98) - 178
 Fuquan Edwin (2010-14) - 172
 Rimas Kaukenas (1996-00) - 141
 Desi Rodriguez (2014-18) - 139 John Leahy (1991-95)

### **3-PT FG ATTEMPTED**

- 1. Jeremy Hazell (2007-11) 954
- 2. Terry Dehere (1989-93) 809
- 3. Darius Lane (1999-02) 718
- 4. Andre Barrett (2000-04) 696
- 5. Shaheen Holloway (1996-00) 606 Jamar Nutter (2004-08)
- 7. Levell Sanders (1994-98) 569
- 8. Khadeen Carrington (2014-18) 536
- 9. Myles Powell (2016-pres.) 521
- 10. Donnell Williams (1994-98) 481
- 11. Fuquan Edwin (2010-14) 472
- 12. Ty Shine (1998-02) 446
- Arturas Karnisovas (1990-94)
- 14. Rimas Kaukenas (1996-00) 425
- 15. Desi Rodriguez (2014-18) 386

### **ALL-TIME SCORING LEADERS**

- Terry Dehere (1989-93) 2,494
   Darius Lane (1999-02) 1,377
   Jordan Theodore (2008-12) 1,371
   Brian Laing (2004-08) 1,313
   Rimas Kaukenas (1996-00) 1,292
   Donnell Williams (1994-98) 1,289
   John Ramsay (1972-75) 1,236
   Richie Regan (1950-54) 1,167
   Jamar Nutter (2004-08) 1,165
   Herb Pope (2009-12) 1,161
   Richie Dec (1962-65) 1,123
   Jerry Walker (1990-93) 1,075
   Danny Hurley (1991-96) 1,070
- 39. Anthony Avent (1988-91) 1,067
- 40. Myles Powell (2016-pres.) 1,058



## TREND TRACKER

### THE LAST TIME...

	40 M L D LL C LC 11/22/10
A Seton Hall player scored 30 points	
A Seton Hall player scored 40 points	
A Seton Hall player scored 50 points	
A Seton Hall player grabbed 15 rebounds	
The Hall had two 15+ rebounders	
A Seton Hall player grabbed 20 rebounds	
A Seton Hall player had 20+ pts, 20+ reb	
A Seton Hall player totaled 10 assists	
A Seton Hall player recorded 5 steals	
A Seton Hall player recorded 5 blocks	
A Seton Hall player recorded 10 blocks	10, Eddie Griffin vs. Norfolk State 12/4/00
A Seton Hall player recorded a double-double14 pts	
Two Seton Hall players recorded a double-double	
A Seton Hall player recorded a double-double (pts/ast)	
A Seton Hall player recorded a triple-double	21 pts, 12 reb, 10 blk, Eddie Griffin vs. Norfolk State 12/4/00
Seton Hall was ranked in AP Top-25	No. 19 1/15/18
Seton Hall defeated at AP Top-25 team	vs. No. 25 Creighton, 90-84 (12/28/17)
Seton Hall defeated an AP Top-25 team non-conference	at No. 17 Louisville, 79-77 (12/3/17)
Seton Hall scored 100+ points	
Seton Hall allowed <50 points	
Seton Hall allowed <20 pts in a half	19 vs. New Hampshire (First half, 12/4/18)
Seton Hall held an opponent under 30% FG	
Seton Hall grabbed 50+ rebounds	
Seton Hall grabbed 60+ rebounds	
Seton Hall committed <5 turnovers	4 vs. Marquette 2/7/18
Seton Hall committed <10 turnovers	
Seton Hall forced 25+ turnovers	
Seton Hall did not make a 3-pointer	vs. Georgetown, 0-of-13 (1/25/09, 317 games)
Seton Hall held opponent w/o a 3-pointer	at USF, 0-of-9 (12/18/14)
Seton Hall did not have a double-digit scorer	
Seton Hall held opponent w/o double-digit scorer	vs. Saint Peter's 12/13/15
Seton Hall had 5 players in double-digit scoring	vs. New Hampshire 12/4/18
Seton Hall had six players in double-digit scoring	
Seton Hall had two 20+ point scorers	vs. Kansas, 3/17/18 (Carrington-28, Delgado-24)
Seton Hall had three 20+ point scorers	at Iowa, 11/17/16 (Powell-26, Rodriguez-25, Carrington-20)
Seton Hall had two 30+ point scorers	
Seton Hall played an overtime game	vs. No. 4 Villanova (L, 68-69 OT 2/28/18)
Seton Hall erased a 15+ point deficit and won	
Seton Hall erased a 20+ point deficit and won	

LOOK GOOD, FEEL GOOD, PLAY GOOD



HOME WHITE | ROAD BLUE | ALTERNATE GREY | THROWBACK WHITE | THROWBACK BLUE

### SETON HALL'S RECORD...

· · · ·	
Overall	
BIG EAST	0-0
At home	2-2
On the road	0-1
At neutral sites	
After a win	
After a loss	
In overtime	0-0
vs. ranked opponents (AP)	
11 , ,	
Games decided by 1-3 points	1-1
Games decided by 4-5 points	01
Gumes accured by 4-5 points	0-1
Games decided by 6-10 points	
Games decided by 11-20 points	
Games decided by 20+ points	2-1
Leading at the half	
Trailing at the half	
Tied at the half	1-0
SHU has more field goals	5-0
Opponent has more field goals	0-2
Field goals are tied	0-1
SHU shoots 40% or better	
SHU shoots under 40%	
SHU out-shoots opponent	
Opponent out-shoots SHU	
Opponent shoots 40% or better	
Opponent shoots under 40%	
SHU out-rebounds opponent	
Opponent out-rebounds SHU	0-3
Rebounds are tied	0-0
SHU has more FT attempts	
	4-2
Opponent has more FT attempts	1-1
FT attempts are tied	0-0
SHU 3FG% is 40% or better	2-0
SHU 3FG% is under 40%	
SHU commits more turnovers	
Opponent commits more turnovers	4-2
Turnovers are tied	0-0
SHU has positive assist-to-turnover ratio	5-1
SHU has positive assist-to-turnover ratio SHU has negative assist-to-turnover ratio	
SHU has negative assist-to-turnover ratio	0-2
	0-2
SHU has negative assist-to-turnover ratio SHU assists and turnovers are even	0-2 0-0
SHU has negative assist-to-turnover ratio SHU assists and turnovers are even SHU scores 100+ points	0-2 0-0 0-0
SHU has negative assist-to-turnover ratio SHU assists and turnovers are even SHU scores 100+ points SHU scores 90-99 points	0-2 0-0 0-0 0-0
SHU has negative assist-to-turnover ratio SHU assists and turnovers are even SHU scores 100+ points SHU scores 90-99 points SHU scores 80-89 points	0-2 0-0 0-0 0-0 3-0
SHU has negative assist-to-turnover ratio SHU assists and turnovers are even SHU scores 100+ points SHU scores 90-99 points SHU scores 80-89 points SHU scores 70-79 points	0-2 0-0 0-0 3-0 1-0
SHU has negative assist-to-turnover ratio SHU assists and turnovers are even SHU scores 100+ points SHU scores 90-99 points SHU scores 80-89 points SHU scores 70-79 points	0-2 0-0 0-0 3-0 1-0
SHU has negative assist-to-turnover ratio SHU assists and turnovers are even SHU scores 100+ points SHU scores 90-99 points SHU scores 80-89 points SHU scores 70-79 points SHU scores 60-69 points	0-2 0-0 0-0 3-0 1-0 1-2
SHU has negative assist-to-turnover ratio SHU assists and turnovers are even SHU scores 100+ points SHU scores 90-99 points SHU scores 80-89 points SHU scores 60-69 points SHU scores 60-69 points	0-2 0-0 0-0 3-0 1-0 1-2 0-1
SHU has negative assist-to-turnover ratio SHU assists and turnovers are even SHU scores 100+ points SHU scores 90-99 points SHU scores 80-89 points SHU scores 70-79 points SHU scores 60-69 points	0-2 0-0 0-0 3-0 1-0 1-2 0-1
SHU has negative assist-to-turnover ratio SHU assists and turnovers are even SHU scores 100+ points SHU scores 90-99 points SHU scores 80-89 points SHU scores 70-79 points SHU scores 60-69 points SHU scores 50-59 points SHU scores under 50 points	0-2 0-0 0-0 3-0 1-0 1-2 0-1 0-0
SHU has negative assist-to-turnover ratio SHU assists and turnovers are even SHU scores 100+ points SHU scores 90-99 points SHU scores 80-89 points SHU scores 70-79 points SHU scores 60-69 points SHU scores 50-59 points SHU scores under 50 points SHU scores 100+ points	0-2 0-0 0-0 3-0 1-0 1-2 0-1 0-0 0-0
SHU has negative assist-to-turnover ratio SHU assists and turnovers are even SHU scores 100+ points SHU scores 90-99 points SHU scores 80-89 points SHU scores 70-79 points SHU scores 60-69 points SHU scores 50-59 points SHU scores 100+ points SHU scores 100+ points Opponent scores 90-99 points	0-2 0-0 0-0 3-0 1-0 1-2 0-1 0-0 0-0 0-0
SHU has negative assist-to-turnover ratio SHU assists and turnovers are even SHU scores 100+ points SHU scores 90-99 points SHU scores 80-89 points SHU scores 70-79 points SHU scores 60-69 points SHU scores 50-59 points SHU scores under 50 points SHU scores 100+ points	0-2 0-0 0-0 3-0 1-0 1-2 0-1 0-0 0-0 0-0
SHU has negative assist-to-turnover ratio SHU assists and turnovers are even SHU scores 100+ points SHU scores 90-99 points SHU scores 80-89 points SHU scores 70-79 points SHU scores 60-69 points SHU scores 50-59 points SHU scores 100+ points SHU scores 100+ points Opponent scores 90-99 points	0-2 0-0 0-0 3-0 1-0 1-2 0-1 0-0 0-0 0-0 1-1
SHU has negative assist-to-turnover ratio SHU assists and turnovers are even SHU scores 100+ points SHU scores 90-99 points SHU scores 80-89 points SHU scores 70-79 points SHU scores 60-69 points SHU scores 50-59 points Opponent scores 100+ points Opponent scores 90-99 points Opponent scores 80-89 points Opponent scores 70-79 points Opponent scores 70-79 points	0-2 0-0 0-0 3-0 1-0 1-2 0-1 0-0 0-0 0-0 1-1 1-1
SHU has negative assist-to-turnover ratio SHU assists and turnovers are even SHU scores 100+ points SHU scores 90-99 points SHU scores 80-89 points SHU scores 70-79 points SHU scores 60-69 points SHU scores 50-59 points Opponent scores 100+ points Opponent scores 90-99 points Opponent scores 80-89 points Opponent scores 70-79 points Opponent scores 60-69 points Opponent scores 60-69 points	0-2 0-0 0-0 3-0 1-0 1-2 0-1 0-0 0-0 0-0 1-1 1-1 0-1
SHU has negative assist-to-turnover ratio SHU assists and turnovers are even SHU scores 100+ points SHU scores 90-99 points SHU scores 80-89 points SHU scores 70-79 points SHU scores 60-69 points SHU scores 50-59 points Opponent scores 100+ points Opponent scores 90-99 points Opponent scores 90-99 points Opponent scores 70-79 points Opponent scores 70-79 points Opponent scores 50-59 points Opponent scores 50-59 points Opponent scores 50-59 points	0-2 0-0 0-0 3-0 1-0 1-2 0-1 0-0 0-0 0-0 1-1 1-1 0-1 2-0
SHU has negative assist-to-turnover ratio . SHU assists and turnovers are even SHU scores 100+ points SHU scores 90-99 points SHU scores 80-89 points SHU scores 70-79 points SHU scores 60-69 points SHU scores 50-59 points SHU scores under 50 points Opponent scores 100+ points Opponent scores 90-99 points Opponent scores 70-79 points Opponent scores 70-79 points Opponent scores 70-79 points Opponent scores 70-79 points Opponent scores 50-59 points	0-2 0-0 0-0 3-0 1-0 1-2 0-1 0-0 0-0 0-0 1-1 1-1 2-0 1-0
SHU has negative assist-to-turnover ratio SHU assists and turnovers are even SHU scores 100+ points SHU scores 90-99 points SHU scores 80-89 points SHU scores 70-79 points SHU scores 60-69 points SHU scores 50-59 points Opponent scores 100+ points Opponent scores 90-99 points Opponent scores 90-99 points Opponent scores 70-79 points Opponent scores 70-79 points Opponent scores 50-59 points Opponent scores 50-59 points Opponent scores 50-59 points	0-2 0-0 0-0 3-0 1-0 1-2 0-1 0-0 0-0 0-0 1-1 1-1 2-0 1-0
SHU has negative assist-to-turnover ratio . SHU assists and turnovers are even SHU scores 100+ points SHU scores 90-99 points SHU scores 80-89 points SHU scores 70-79 points SHU scores 60-69 points SHU scores 00-59 points SHU scores under 50 points Opponent scores 100+ points Opponent scores 90-99 points Opponent scores 70-79 points Opponent scores 70-59 points Opponent scores 50-59 points In white jerseys	0-2 0-0 0-0 3-0 1-0 1-2 0-1 0-0 0-0 0-0 1-1 1-1 2-0 1-0 1-1
SHU has negative assist-to-turnover ratio SHU assists and turnovers are even SHU scores 100+ points SHU scores 90-99 points SHU scores 80-89 points SHU scores 60-69 points SHU scores 50-59 points SHU scores 100+ points Opponent scores 100+ points Opponent scores 80-89 points Opponent scores 80-89 points Opponent scores 60-69 points Opponent scores 60-59 points Opponent scores 50-59 points Opponent scores 50-59 points Opponent scores 50-59 points Opponent scores 100+ points Opponent scores 100+ points Opponent scores 100+ points In white jerseys In silver jerseys	$\begin{array}{c} 0-2\\ 0-0\\ 0-0\\ 0-0\\ 3-0\\ 1-0\\ 1-2\\ 0-1\\ 0-0\\ 0-0\\ 1-1\\ 1-1\\ 2-0\\ 1-0\\ 1-1\\ 1-0\\ \end{array}$
SHU has negative assist-to-turnover ratio SHU assists and turnovers are even SHU scores 100+ points SHU scores 90-99 points SHU scores 80-89 points SHU scores 70-79 points SHU scores 60-69 points SHU scores 50-59 points SHU scores 100+ points Opponent scores 100+ points Opponent scores 80-89 points Opponent scores 80-89 points Opponent scores 50-59 points In white jerseys In silver jerseys In blue jerseys SHU scores scores scores 50-59 points SHU scores scores 50-59 points SHU scores scores 50-59 points SHU scores scores 50-59 points SHU scores 50-50 points SHU scores 50	$\begin{array}{c} 0-2\\ 0-0\\ 0-0\\ 0-0\\ 1-0\\ 1-2\\ 0-1\\ 0-0\\ 0-0\\ 1-1\\ 1-1\\ 2-0\\ 1-0\\ 1-1\\ 1-0\\ 0-1\\ \end{array}$
SHU has negative assist-to-turnover ratio SHU assists and turnovers are even SHU scores 100+ points SHU scores 90-99 points SHU scores 80-89 points SHU scores 60-69 points SHU scores 50-59 points Opponent scores 100+ points Opponent scores 100+ points Opponent scores 90-99 points Opponent scores 80-89 points Opponent scores 70-79 points Opponent scores 60-69 points Opponent scores 50-59 points Opponent scores 50-59 points Opponent scores under 50 points Opponent scores 100+ points In white jerseys In silver jerseys In blue jerseys In blue throwback jerseys	0-2 0-0 0-0 1-0 1-2 0-1 0-0 0-0 0-0 1-1 1-1 1-1 2-0 1-1 1-0 1-2 1-1 2-1
SHU has negative assist-to-turnover ratio SHU assists and turnovers are even SHU scores 100+ points SHU scores 90-99 points SHU scores 80-89 points SHU scores 70-79 points SHU scores 60-69 points SHU scores 50-59 points SHU scores 100+ points Opponent scores 100+ points Opponent scores 80-89 points Opponent scores 80-89 points Opponent scores 50-59 points In white jerseys In silver jerseys In blue jerseys SHU scores scores scores 50-59 points SHU scores scores 50-59 points SHU scores scores 50-59 points SHU scores scores 50-59 points SHU scores 50-50 points SHU scores 50	0-2 0-0 0-0 1-0 1-2 0-1 0-0 0-0 0-0 1-1 1-1 1-1 2-0 1-1 1-0 1-2 1-1 2-1
SHU has negative assist-to-turnover ratio SHU assists and turnovers are even SHU scores 100+ points SHU scores 90-99 points SHU scores 80-89 points SHU scores 60-69 points SHU scores 50-59 points SHU scores under 50 points Opponent scores 100+ points Opponent scores 80-89 points Opponent scores 70-79 points Opponent scores 50-59 points In white jerseys In blue jerseys In blue throwback jerseys. In white throwback jerseys.	0-2 0-0 0-0 3-0 1-0 1-2 0-1 0-0 0-0 0-0 0-0 1-1 1-1 2-0 1-0 1-1 1-0 0-1 2-1 1-0
SHU has negative assist-to-turnover ratio . SHU assists and turnovers are even SHU scores 100+ points SHU scores 90-99 points SHU scores 80-89 points SHU scores 60-69 points SHU scores 60-69 points SHU scores 50-59 points SHU scores under 50 points Opponent scores 100+ points Opponent scores 90-99 points Opponent scores 80-89 points Opponent scores 50-59 points Opponent scores 50-59 points Opponent scores 50-59 points Opponent scores s0-59 points Opponent scores s0-59 points In white jerseys In silver jerseys In blue jerseys In blue throwback jerseys In white throwback jerseys On Monday	$\begin{array}{c} 0-2\\ 0-0\\ 0-0\\ 0-0\\ 3-0\\ 1-2\\ 0-1\\ 0-0\\ 0-0\\ 1-1\\ 1-1\\ 0-1\\ 2-0\\ 1-0\\ 1-0\\ 1-0\\ 1-0\\ 0-1\\ 2-1\\ 1-0\\ 0-0\\ 0-0\\ 0-0\\ 0-0\\ 0-0\\ 0-0\\ 0$
SHU has negative assist-to-turnover ratio SHU assists and turnovers are even SHU scores 100+ points SHU scores 90-99 points SHU scores 80-89 points SHU scores 60-69 points SHU scores 50-59 points Opponent scores 100+ points Opponent scores 100+ points Opponent scores 80-89 points Opponent scores 80-89 points Opponent scores 70-79 points Opponent scores 50-59 points Opponent scores suder 50 points Opponent scores under 50 points Opponent scores under 50 points In white jerseys In silver jerseys In blue throwback jerseys In white throwback jerseys In white throwback jerseys On Monday On Tuesday	$\begin{array}{c} 0-2\\ 0-0\\ 0-0\\ 3-0\\ 1-0\\ 1-2\\ 0-1\\ 0-0\\ 0-0\\ 1-1\\ 1-1\\ 0-1\\ 2-0\\ 1-0\\ 1-0\\ 1-0\\ 1-0\\ 0-1\\ 2-1\\ 1-0\\ 0-0\\ 2-0\\ 2-0\\ \end{array}$
SHU has negative assist-to-turnover ratio SHU assists and turnovers are even	$\begin{array}{c} 0-2\\ 0-0\\ 0-0\\ 3-0\\ 1-0\\ 1-2\\ 0-1\\ 0-0\\ 0-0\\ 1-1\\ 1-1\\ 0-1\\ 2-0\\ 1-0\\ 1-0\\ 1-0\\ 1-0\\ 0-1\\ 2-1\\ 1-0\\ 0-0\\ 2-0\\ 2-0\\ \end{array}$
SHU has negative assist-to-turnover ratio . SHU assists and turnovers are even SHU scores 100+ points SHU scores 90-99 points SHU scores 80-89 points SHU scores 60-69 points SHU scores 50-59 points SHU scores 100+ points Opponent scores 100+ points Opponent scores 70-79 points Opponent scores 70-59 points Opponent scores 50-59 points Opponent scores 50-59 points In white jerseys In silver jerseys In silver jerseys In blue irrowback jerseys In white throwback jerseys On Monday On Tuesday. On Wednesday.	$\begin{array}{c} 0-2\\ 0-0\\ 0-0\\ 0-0\\ 3-0\\ 1-2\\ 0-1\\ 0-0\\ 0-0\\ 1-1\\ 1-1\\ 0-1\\ 1-2-0\\ 1-0\\ 1-1\\ 1-0\\ 0-1\\ 2-1\\ 1-0\\ 0-0\\ 2-0\\ 0-1\\ 1-0\\ 0-1\end{array}$
SHU has negative assist-to-turnover ratio . SHU assists and turnovers are even SHU scores 100+ points SHU scores 90-99 points SHU scores 80-89 points SHU scores 60-69 points SHU scores 50-59 points SHU scores 100+ points Opponent scores 100+ points Opponent scores 100+ points Opponent scores 70-79 points In buit scores 50-59 points In white jerseys In silver jerseys In blue jerseys In blue throwback jerseys In white throwback jerseys On Monday On Tuesday. On Thursday.	$\begin{array}{c} 0-2\\ 0-0\\ 0-0\\ 0-0\\ 3-0\\ 1-2\\ 0-1\\ 0-0\\ 0-0\\ 0-0\\ 1-1\\ 1-1\\ 0-1\\ 2-0\\ 1-0\\ 1-1\\ 1-0\\ 0-1\\ 2-1\\ 1-0\\ 0-0\\ 2-0\\ 0-1\\ 1-0\\ 1-0\\ \end{array}$
SHU has negative assist-to-turnover ratio . SHU assists and turnovers are even SHU scores 100+ points SHU scores 90-99 points SHU scores 80-89 points SHU scores 60-69 points SHU scores 60-69 points SHU scores onder 50 points Opponent scores 100+ points Opponent scores 100+ points Opponent scores 70-79 points Opponent scores 70-79 points Opponent scores 60-69 points Opponent scores 60-69 points Opponent scores 50-59 points Opponent scores 50-59 points Opponent scores 50-59 points In white jerseys In silver jerseys In silver jerseys In blue ifforwards is provided in the server SHU scores and it for the server SHU scores 50 - 50 points Opponent scores 50 - 50 points Opponent scores 50 - 50 points Opponent scores 100+ points On the scores 100+ points On Tuesday On Thursday On Friday	$\begin{array}{c} 0-2\\ 0-0\\ 0-0\\ 0-0\\ 1-0\\ 1-2\\ 0-1\\ 0-0\\ 0-0\\ 1-1\\ 1-1\\ 0-1\\ 1-1\\ 2-0\\ 1-0\\ 1-0\\ 1-0\\ 1-0\\ 1-0\\ 1-0\\ 1-0\\ 1$
SHU has negative assist-to-turnover ratio . SHU assists and turnovers are even SHU scores 100+ points SHU scores 90-99 points SHU scores 80-89 points SHU scores 60-69 points SHU scores 50-59 points SHU scores 00+ points SHU scores 100+ points Opponent scores 100+ points Opponent scores 100+ points Opponent scores 70-79 points Opponent scores 50-59 points Opponent scores 50-59 points Opponent scores 50-59 points Opponent scores 50-59 points In silver jerseys In silver jerseys In blue jerseys In blue throwback jerseys In white throwback jerseys In white throwback jerseys On Monday On Tuesday. On Thursday. On Friday On Saturday	$\begin{array}{c} 0-2\\ 0-0\\ 0-0\\ 0-0\\ 1-0\\ 1-2\\ 0-1\\ 0-0\\ 0-0\\ 1-1\\ 1-1\\ 0-1\\ 1-1\\ 2-0\\ 1-1\\ 1-0\\ 0-1\\ 1-0\\ 0-1\\ 1-0\\ 0-0\\ 2-0\\ 0-1\\ 1-0\\ 1-0\\ 0-2\end{array}$
SHU has negative assist-to-turnover ratio . SHU assists and turnovers are even SHU scores 100+ points SHU scores 90-99 points SHU scores 80-89 points SHU scores 60-69 points SHU scores 60-69 points SHU scores onder 50 points Opponent scores 100+ points Opponent scores 100+ points Opponent scores 70-79 points Opponent scores 70-79 points Opponent scores 60-69 points Opponent scores 60-69 points Opponent scores 50-59 points Opponent scores 50-59 points Opponent scores 50-59 points In white jerseys In silver jerseys In silver jerseys In blue ifforwards is provided in the server SHU scores and it for the server SHU scores 50 - 50 points Opponent scores 50 - 50 points Opponent scores 50 - 50 points Opponent scores 100+ points On the scores 100+ points On Tuesday On Thursday On Friday	$\begin{array}{c} 0-2\\ 0-0\\ 0-0\\ 0-0\\ 1-0\\ 1-2\\ 0-1\\ 0-0\\ 0-0\\ 1-1\\ 1-1\\ 0-1\\ 1-1\\ 2-0\\ 1-1\\ 1-0\\ 0-1\\ 1-0\\ 0-1\\ 1-0\\ 0-0\\ 2-0\\ 0-1\\ 1-0\\ 1-0\\ 0-2\end{array}$
SHU has negative assist-to-turnover ratio . SHU assists and turnovers are even SHU scores 100+ points SHU scores 90-99 points SHU scores 80-89 points SHU scores 60-69 points SHU scores 50-59 points SHU scores 00+ points SHU scores 100+ points Opponent scores 100+ points Opponent scores 100+ points Opponent scores 70-79 points Opponent scores 50-59 points Opponent scores 50-59 points Opponent scores 50-59 points Opponent scores 50-59 points In silver jerseys In silver jerseys In blue jerseys In blue throwback jerseys In white throwback jerseys In white throwback jerseys On Monday On Tuesday. On Thursday. On Friday On Saturday	$\begin{array}{c} 0-2\\ 0-0\\ 0-0\\ 0-0\\ 1-0\\ 1-2\\ 0-1\\ 0-0\\ 0-0\\ 1-1\\ 1-1\\ 0-1\\ 1-1\\ 2-0\\ 1-1\\ 1-0\\ 0-1\\ 1-0\\ 0-1\\ 1-0\\ 0-0\\ 2-0\\ 0-1\\ 1-0\\ 1-0\\ 0-2\end{array}$
SHU has negative assist-to-turnover ratio . SHU assists and turnovers are even SHU scores 100+ points SHU scores 90-99 points SHU scores 80-89 points SHU scores 60-69 points SHU scores 50-59 points SHU scores 100+ points SHU scores 100+ points Opponent scores 100+ points Opponent scores 90-99 points Opponent scores 70-79 points Opponent scores 70-59 points Opponent scores 50-59 points Opponent scores 50-59 points In white jerseys In silver jerseys In blue jerseys In blue ithrowback jerseys On Monday On Tuesday. On Sunday. On Sunday.	$\begin{array}{c} 0-2\\ 0-0\\ 0-0\\ 0-0\\ 1-0\\ 1-2\\ 0-1\\ 0-0\\ 0-0\\ 1-1\\ 1-1\\ 0-1\\ 2-0\\ 1-1\\ 1-0\\ 0-1\\ 2-1\\ 1-0\\ 0-1\\ 2-1\\ 1-0\\ 0-1\\ 1-0\\ 0-1\\ 2-1\\ 1-0\\ 1-0\\ 1-0\\ 1-0\\ 1-0\\ 1-0\\ 1-0\\ 1$
SHU has negative assist-to-turnover ratio . SHU assists and turnovers are even SHU scores 100+ points SHU scores 90-99 points SHU scores 80-89 points SHU scores 60-69 points SHU scores 50-59 points SHU scores 100+ points Opponent scores 100+ points Opponent scores 100+ points Opponent scores 70-79 points In white jerseys In silver jerseys In silver jerseys In blue jerseys In blue itrowback jerseys In white throwback jerseys On Monday On Thursday. On Wednesday. On Sturday In November.	$\begin{array}{c} 0-2\\ 0-0\\ 0\\ 0\\ 0\\ 0\\ 0\\ 0\\ 0\\ 0\\ 0\\ 0\\ 0\\ 0\\ 0$
SHU has negative assist-to-turnover ratio.         SHU assists and turnovers are even         SHU scores 100+ points         SHU scores 90-99 points         SHU scores 80-89 points         SHU scores 70-79 points         SHU scores 50-59 points         SHU scores 100+ points         SHU scores 00-99 points         SHU scores 00-99 points         SHU scores 00-99 points         SHU scores 100+ points         Opponent scores 100+ points         Opponent scores 90-99 points         Opponent scores 00-99 points         Opponent scores 60-69 points         Opponent scores 60-69 points         Opponent scores 60-59 points         Opponent scores 100+ points         Opponent scores 50-59 points         Opponent scores 100+ points         In white jerseys         In blue jerseys         In blue invowback jerseys         In white throwback jerseys         On Tuesday         On Wednesday         On Friday         On Sunday         In November         In December <td><math display="block">\begin{array}{c} 0-2\\ 0-0\\ 0\\ 0\\ 0\\ 0\\ 0\\ 0\\ 0\\ 0\\ 0\\ 0\\ 0\\ 0\\ 0</math></td>	$\begin{array}{c} 0-2\\ 0-0\\ 0\\ 0\\ 0\\ 0\\ 0\\ 0\\ 0\\ 0\\ 0\\ 0\\ 0\\ 0\\ 0$
SHU has negative assist-to-turnover ratio.         SHU assists and turnovers are even         SHU scores 100+ points         SHU scores 90-99 points         SHU scores 80-89 points         SHU scores 60-69 points         SHU scores 60-69 points         SHU scores 00-99 points         SHU scores 00-99 points         SHU scores 00-99 points         SHU scores 00-99 points         SHU scores 100+ points         Opponent scores 100+ points         Opponent scores 100+ points         Opponent scores 70-79 points         Opponent scores 60-69 points         Opponent scores 50-59 points         Opponent scores 50-59 points         Opponent scores 50-59 points         Opponent scores 50-59 points         Opponent scores sole scores 50         In silver jerseys         In silver jerseys         In blue jerseys         In blue throwback jerseys         In white throwback jerseys         On Tuesday         On Tuesday         On Friday         On Sunday         In November         In January	$\begin{array}{c} 0-2\\ 0-0\\ 0\\ 0\\ 0\\ 0\\ 0\\ 0\\ 0\\ 0\\ 0\\ 0\\ 0\\ 0\\ 0$
SHU has negative assist-to-turnover ratio.         SHU assists and turnovers are even         SHU scores 100+ points         SHU scores 90-99 points         SHU scores 80-89 points         SHU scores 60-69 points         SHU scores 50-59 points         SHU scores 100+ points         SHU scores 00-99 points         SHU scores 00-99 points         SHU scores 00-99 points         Opponent scores 100+ points         Opponent scores 00-99 points         Opponent scores 00-99 points         Opponent scores 00-99 points         Opponent scores 100+ points         Opponent scores 50-59 points         In white jerseys         In blue jerseys         In blue throwback jerseys         In blue throwback jerseys         In white throwback jerseys         On Thuesday         On Thursday         On Saturday         On Saturday         On Sunday         In November         In December         In February	$\begin{array}{c} 0-2\\ 0-0\\ 0-0\\ 0-0\\ 1-0\\ 1-2\\ 0-1\\ 0-0\\ 0-0\\ 1-1\\ 1-1\\ 2-0\\ 1-0\\ 1-0\\ 1-0\\ 1-0\\ 1-0\\ 1-0\\ 1-0\\ 1$
SHU has negative assist-to-turnover ratio.         SHU assists and turnovers are even         SHU scores 100+ points         SHU scores 90-99 points         SHU scores 80-89 points         SHU scores 60-69 points         SHU scores 60-69 points         SHU scores 00-99 points         SHU scores 00-99 points         SHU scores 00-99 points         SHU scores 00-99 points         SHU scores 100+ points         Opponent scores 100+ points         Opponent scores 100+ points         Opponent scores 70-79 points         Opponent scores 70-79 points         Opponent scores 60-69 points         Opponent scores 100+ points         Opponent scores 70-79 points         Opponent scores 50-59 points         Opponent scores 50-59 points         Opponent scores 100+ points         In white jerseys         In silver jerseys         In blue ipresys         In blue throwback jerseys         In white throwback jerseys         On Tuesday         On Tuesday         On Friday         On Sunday         In November         In January	$\begin{array}{c} 0-2\\ 0-0\\ 0-0\\ 0-0\\ 1-0\\ 1-2\\ 0-1\\ 0-0\\ 0-0\\ 1-1\\ 1-1\\ 2-0\\ 1-0\\ 1-0\\ 1-0\\ 1-0\\ 1-0\\ 1-0\\ 1-0\\ 1$
SHU has negative assist-to-turnover ratio.         SHU assists and turnovers are even         SHU scores 100+ points         SHU scores 90-99 points         SHU scores 80-89 points         SHU scores 60-69 points         SHU scores 50-59 points         SHU scores 100+ points         SHU scores 00-99 points         SHU scores 00-99 points         SHU scores 00-99 points         Opponent scores 100+ points         Opponent scores 00-99 points         Opponent scores 00-99 points         Opponent scores 00-99 points         Opponent scores 100+ points         Opponent scores 50-59 points         In white jerseys         In blue jerseys         In blue throwback jerseys         In blue throwback jerseys         In white throwback jerseys         On Thuesday         On Thursday         On Saturday         On Saturday         On Sunday         In November         In December         In February	$\begin{array}{c} 0-2\\ 0-0\\ 0-0\\ 0-0\\ 1-0\\ 1-2\\ 0-1\\ 0-0\\ 0-0\\ 1-1\\ 1-1\\ 2-0\\ 1-0\\ 1-0\\ 1-0\\ 1-0\\ 1-0\\ 1-0\\ 1-0\\ 1$

Myles Powell	3
Michael Nzei 1-	0
Quincy McKnight 1-	0

## NEW JERSEY'S NCAA TOURNAMENT TEAM

All-Time NCAA Tournament Appearances By Each New Jersey Div. I Team						
	NCAA Appearances	Last Appearance				
Princeton	25	2017				
Seton Hall	12	2018				
Rutgers	6 🥤	1991				
Fairleigh Dickins	on 5	2016				
Monmouth	4	2006				
Rider	3	1994				
NJIT	0	None				

100

### NCA Tournament Appearances By Each New Jersey Div. I Team Since Field Expanded to 64 in 1985

School	NCAA Appearances	Last Appearance	M J
Seton Hall	12	2018	
Princeton	11	2017	- For
Fairleigh Dickins	son 5	2016	1
Monmouth	4	2006	
Rider	2	1994	¥ -
Rutgers	2	1991	2
NJIT	0	None	

### All-Time NCAA Tournament Final Four Apearances By Each New Jersey Div. 1 Team School NCAA Final Fours NCAA Final Four Record

School	NCAA Final Fours	NCAA Final Four Reco
Seton Hall	1 (1989)	1-1
Princeton	1 (1965)	1-1*
Fairleigh Dickinsc	on None	None
Monmouth	None	None
Fairleigh Dickinsc	on None	None
Rutgers	1 (1976)	0-2*
NJIT	None	None

• includes appearances in NCAA Third Place Consolation Games

### All-Time NCAA Tournament Wins By Each New Jersey Div. I Team School **NCAA Wins** Last Win Seton Hall 16 2018 Princeton 13 1998 5 1983 Rutgers 2006 Monmouth 1

1 Ioninouun		2000
Fairleigh Dickinson	0	None
Rider	0	None
NJIT	0	None
		AL A

### All-Time NCAA Tournament Wins By Each New Jersey Div. I Team Since Field Expanded to 64 in 1985

Since Field Expand		
School	NCAA Wins	Last Win
Seton Hall	16	2018
Princeton	2	1998
Monmouth	1	2006
Rutgers	0	None
Fairleigh Dickinson	0	None
Rider	0 / 3	None
NJIT	0	None

## ALL-TIME VS. NJ OPPONENTS

Fairleigh Dickinson	19-4
Saint Peter's	
NJIT	6-0
Rutgers	
Princeton	
Monmouth	
Rider	14-0
Overall	164-61 (.729)



## RIVALRY QUICK FACTS

• First meeting was on February 4, 1916

- Teams have played in every season since
- 1994-95

• Schools separated by approximate 27-mile drive

• 19 of last 23 meetings decided by six points or fewer or in overtime

• Garden State Hardwood Classic was announced and trophy was unveiled at joint press conference held at the Skylark Diner in Edison, N.J. - a local landmark

• The custom-made hardware that was handcrafted from wood salvaged from the Asbury Park boardwalk in the aftermath of Hurricane Sandy and features the names of the winners engraved on the back

• Trophy stands 32 inches high and weighs 33 pounds

• Current eight-year agreement between the two teams runs through 2026 after two schools announced a six-year extension in May 2018

# HEAD COACH Ninth Season

AT THE HALL: 155-117, .570 | 12th SEASON OVERALI

### Education

- Bachelor of Arts at University of Pittsburgh '97
- Coaching Experience
- Head Coach: Seton Hall University, 2010-present Led 2017-18 team to program's first NCAA Tournament win pices 2014 /in since 2004
- Led 2016-17 team to NCAA Tournament, marking back-
- to-back appearances for the first time in 20 years Led 2015-16 team to the BIG EAST Tournament Leo 2013-16 team to the bib EAST fournament championship, the first for the program since 1993, and an NCAA Tournament appearance
   His student-athletes have combined for 44 BIG EAST All-Academic team selections
   His program has received three NCAA APR Public Recognition awards for academic progress in the top III agreent of the nation

- 10 percent of the nation

- His team's grade-point-average was over 3.0 after the Spring 2018 semester = Has 17 wins over nationally-ranked opponents, including four over top-five teams = Mentored Isaiah Whitehead, Seton Hall's first NBA Draft pick since 2001

 the greatest turnarounds in college basketball history; Iona was 2-28 in season prior to Willard's arrival
 Associate Head Coach: University of Louisville, 2005-07
 Helped guide the 2006-07 team to the NCAA Tournaret Tournament Assistant Coach: University of Louisville, 2001-05

>

> >

>

>

> >

Head Coach: Iona College, 2007-10 • Led 2009-10 team to 21 victories, completing one of

 Helped guide the team to two Conference USA championships and three straight NCAA appearances including a run to the Final Four in 2005 Coaching Associate: Boston Celtics, 1997-01

**Collegiate Playing Career** 

- Three-year letterwinner, University of Pittsburgh (1994-97)
- Member of BIG EAST All-Academic team
   Dne-year letterwinner, Western Kentucky Univ. (1993-94)

Come to Seton Hall University, develop your academic and athletic skills, play in the greatest basketball conference in the country, compete for conference championships and NCAA Tournament bids and graduate with a degree all while enjoying a great student-athlete experience.

That's the program that Kevin Willard has built in his eight seasons as the head coach of the Seton Hall men's basketball program. With a keen eye for recruiting, an emphasis on individual instruction and skill development and a dedication to academic success, he and his coaching staff have built the Pirates into winners on the court and in the classroom.

In 2017-18, he coached The Hall to its third consecutive NCAA Tournament appearance, a feat the school has not accomplished since a string of four straight NCAA berths from 1991-94. In addition, he has led the Pirates to three straight 20-win seasons for the first time since 1991-93 and three-straight years of double-digit BIG EAST wins for the first time ever.

Kevin Willard holding the 2016 BIG EAST Championship trophyWillard has mentored 12 All-BIG EAST selections and three BIG EAST All-Rookies, and this includes Fuquan Edwin, the 2014 BIG EAST Defensive Player of the Year, Angel Delgado, the 2015 BIG EAST Rookie of the Year, 2017 unanimous All-BIG EAST selection and 2018 Kareem Abdul-Jabbar Award winner, and Isaiah Whitehead, the 2016 unanimous All-BIG EAST first team selection who went on to be selected in the second round of the 2016 NBA Draft.

Making a huge emphasis on effort in the classroom, Willard's student-athletes have also combined for 44 BIG EAST All-Academic team selections, and the program has boasted a perfect single-year academic progress rate in five of the seven NCAA reports since he became head coach as well as perfect multi-year APR scores in 2016 and 2017. The NCAA has also recognized Seton Hall with NCAA APR Public Recognition awards for boasting an APR in the top 10 percent in the country three consecutive years from 2015-17.

Willard has proven to be a strong evaluator and recruiter of talent, as he brought in a consensus top-15 national recruiting class in 2014, led by Whitehead, the program's first McDonald's All-American since 2001 and just the fifth all-time. He also has been able to retain Metropolitan New York's top talent; the 2018-19 roster boasts six scholarship studentathletes hailing from either New York or New Jersey.

The 2017-18 season was filled with accolades and milestones as a senior-laden squad delivered the program's first NCAA Tournament victory since 2004, a 94-83 win over NC State that was followed by an eye-opening performance against top-seeded Kansas. The Pirates, who were ranked as high as No. 13 in the Associated Press poll on the season, played a rigorous schedule throughout the year, achieving banner wins over Texas Tech, Louisville, Butler and Providence. Twenty-six of Seton Hall's 34 games came against KenPom top-100

## AGAINST 2018-19 OPPONENTS >>

>> Wagner 3-0	>> St. John's 8-5
>> Nebraska0-1	>> Xavier6-6
>> Saint Louis0-1	>> DePaul10-4
>> Grand Canyon1-0	>> Butler
>> Hawaii2-0	>> Marquette6-11
>> Miami (Fla.)1-0	>> Providence10-7 #
>> Louisville1-7 !	>> Villanova
>> New Hampshire2-0 🛽	>> Creighton
>> Kentucky0-0	>> Georgetown 8-5
>> Rutgers6-6	
>> Sacred Heart 0-0	! 1-6 with SHU 🛽 🕮 1-0 with SHU
>> Maryland	# 9-7 with SHU \$ 6-5 with SHU

teams, and the Pirates won 15 of those contests, while also earning nine wins against teams that advanced to national postseason.

The Hall also proved to be an elite BIG EAST squad once again as the Pirates finished in a tie for third place and maintained their position as one of the best teams since the realignment of the new BIG EAST in 2014. Including conference tournament wins, Seton Hall has the fifth-most league wins in the 10-team conference since 2014 (50) and the third-most league wins since 2016 (36).

The Pirates finished 2017-18 rated No. 24 in the Sagarin Ratings, No. 26 in the KenPom, No. 27 in the BPI and No. 31 in the NCAA RPI while also receiving votes in the final Associated Press and USA Today Coaches polls.

### Honey Russell 294 1 2 P.J. Carlesimo 212 3 Frank Hill 178 Kevin Willard 4 155 5 **Bill Raftery** 154

### MOST COACHING WINS IN SETON HALL HISTORY >>

## TOP ACCOLADES >>

- » 2017 Peter A. Carlesimo Met Writers Coach of the Year
- » 2017 Forbes Top-10 NCAA Basketball Coaches for the Next 10 Years
- » 2016 Peter A. Carlesimo Met Writers Coach of the Year
- 2016 BIG EAST Co-Coach of the Year »



## IN THE POLLS

AP Top-25 Poll							
(Dec. 3 - Week 5)							
Rank	School	Record	Points	Trend			
1	Gonzaga (43)	8-0	1578	-			
2	Kansas (19)	6-0	1539	-			
3	Duke (1)	7-1	1463	-			
4	Virginia (1)	7-0	1367	-			
5	Michigan	8-0	1339	+2			
6	Nevada	8-0	1300	-1			
7	Tennessee	6-1	1238	-1			
8	Auburn	6-1	1154	-			
9	Kentucky	7-1	1070	+1			
10	Michigan State	6-2	915	-1			
11	Florida State	6-1	871	+4			
12	Wisconsin	7-1	809	+10			
13	Texas Tech	7-0	783	+7			
14	North Carolina	6-2	782	-3			
15	Virginia Tech	6-1	675	-2			
16	Kansas State	6-1	629	-4			
17	Buffalo	7-0	515	+4			
18	Iowa	6-1	417	-4			
19	Ohio State	7-1	385	-3			
20	Arizona State	7-0	384	+6			
21	Villanova	6-2	356	+2			
22	Mississippi State	6-1	243	+3			
23	Maryland	7-1	204	+1			
24	Nebraska	7-1	176	+2			
25	Furman	8-0	101	+1			

Others receiving votes: Purdue 100, Syracuse 62, Marquette 47, Iowa State 46, Texas 44, Creighton 42, St. John's 39, Houston 30, NC State 14, Indiana 13, Arizona 12, Louisville 11, Clemson 11, TCU 9, Radford 9, Oregon 3, Arkansas 3, UCLA 3, Notre Dame 3, Florida 2, Boston College 2, Oklahoma 1, Davidson 1

### USA Today/Coaches Top-25 Poll (Dec. 3 - Week 5)

Rank	School	Record	Points	Trend
1	Gonzaga (21)	8-0	788	-
2	Kansas (10)	8-0	771	-
3	Duke	7-1	712	-
4	Virginia	7-0	704	-
5	Michigan (1)	8-0	680	-
6	Nevada	8-0	629	-
7	Tennessee	6-1	618	-
8	Kentucky	7-1	547	+1
9	Auburn	6-1	534	+1
10	Michigan State	6-2	483	-2
11	Florida State	6-1	405	+3
12	North Carolina	6-2	389	+1
13	Texas Tech	7-0	387	+6
14	Virginia Tech	6-1	359	-2
15	Kansas State	6-1	346	-5
16	Wisconsin	7-1	322	+6
17	Ohio State	7-1	249	-1
18	Buffalo	7-0	241	+2
19	Iowa	6-1	185	-4
20	Arizona State	7-0	156	+6
21	Villanova	6-2	143	+2
22	Mississippi State	6-1	124	+3
23	Maryland	7-1	120	+3
24	Purdue	5-3	89	-6
25	Nebraska	7-1	73	+1

Others receiving votes: **Maryland** 77, Arizona State 51, UCLA 37, LSU 36, **Miami 30**, Furman 27, **Creighton 26**, Minnesota 19, NC State 19, Iowa State 16, **Butler 12**, UCF 9, **St. John's 9**, **Nebraska 8**, Syracuse 7, Houston 7, TCU 7, Indiana 5, West Virginia 4, Arkansas 1, North Texas 1

Seton Hall 2018-19 opponents in BOLD

THE LAST TIME SHU WAS RANKED IN THE AP					
Top-25:	No. 19	Jan. 15, 2018			
Тор-20:	No. 19	Jan. 15, 2018			
Top-15:	No. 13	Jan. 8, 2018			
Тор-10:	No. 8	Dec. 19, 2000			
Top-5:	No. 2	March 24, 1953			
No. 1:	No. 1	Feb. 24, 1953			

## WEEK-BY-WEEK RANKINGS

WEEK	AP	COACHES	NCAA NET	KenPom
Preseason	NR	NR		54
2	NR			40
3	NR	NR		58
4	NR	NR	85	54
5	NR	NR	86	58

## 2018-19 BIG EAST PRESEASON POLL



1. Villanova (8)	79
2. Marquette (1)	70
3. Providence	58
4. St. John's	57
5. Butler (1)	45
6. Xavier	41
7. Georgetown	33
8. Seton Hall	26
9. Creighton	25
10. DePaul	16

## 2018-19 BIG EAST STANDINGS

		<b>BIG EAST</b>		OVE	RAL	.L
	W	L	РСТ	W	L	PCT
<u>St. John's</u>	0	0	.000	8	0	1.000
<u>Georgetown</u>	0	0	.000	7	1	<u>.875</u>
<b>DePaul</b>	0	0	.000	5	1	.833
<u>Marquette</u>	0	0	.000	7	2	.778
<b>Providence</b>	0	0	.000	7	2	.778
Villanova	0	0	.000	7	2	.778
<b>Creighton</b>	0	0	.000	6	2	.750
Butler	0	0	.000	6	2	.750
Xavier	0	0	.000	6	3	.667
Seton Hall	0	0	.000	5	3	.625
					(as o	of 12/6/18)

(as of 12/6/18)

## 2018-19 EBBS & FLOWS

## THE STAT CREW SYSTEM HALL Player High/Low Analysis (as of Dec 05, 2018) All games

### HALL - INDIVIDUAL GAME HIGHS

THE STAT CREW SYSTEM HALL Opponent High/Low Analysis (as of Dec 05, 2018) All games

### **OPPONENT INDIVIDUAL GAME HIGHS**

		HAL	L - INDIVIDUAL GAME HIGHS				
Deinte	40		Dennell Midles up Creed Convert (11/22/10)	Points	29		James Palmer at Nebraska (11/14/18)
Points	40		Powell, Myles vs Grand Canyon (11/22/18)		21		Milstead, Damari vs Grand Canyon (11/22/18)
	30 24		Powell, Myles vs Wagner (11/06/18)		20		Lever, Alessandro vs Grand Canyon (11/22/18)
	24		Powell, Myles at Nebraska (11/14/18) Powell, Myles vs Louisville (12/01/18)		18		Chris Lykes vs Miami (11/25/18)
	21		Nzei,Michael vs Miami (11/25/18)		18		Zach Johnson vs Miami (11/25/18)
Field Goals Made	12		Powell, Myles vs Grand Canyon (11/22/18)	Field Contention	18		Isaac Copeland at Nebraska (11/14/18)
	10		Powell, Myles vs Wagner (11/06/18)	Field Goals Made	8		Anthony Lawrence vs Miami (11/25/18)
Field Goal Att.	21		Powell, Myles at Nebraska (11/14/18)		7		Chris Lykes vs Miami (11/25/18) Miletaad Damari vs Grand Canvon (11/22/18)
	19		Powell, Myles vs Louisville (12/01/18)		7		Milstead, Damari vs Grand Canyon (11/22/18) Lever, Alessandro vs Grand Canyon (11/22/18)
FG Pct (min 5 made)	1.000	(8-8)	Nzei, Michael vs Miami (11/25/18)		7		James Palmer at Nebraska (11/14/18)
	.833	(5-6)	Nzei, Michael at Nebraska (11/14/18)	Field Goal Att.	20		James Palmer at Nebraska (11/14/18)
	.833	(5-6)	Nzei,Michael vs Wagner (11/06/18)		16		Anthony Lawrence vs Miami (11/25/18)
3-Point FG Made	5		Powell, Myles vs Grand Canyon (11/22/18)	FG Pct (min 5 made)	.714	(5-7)	Jayden Martinez vs New Hampshire (12/04/18)
	5		Powell, Myles vs Wagner (11/06/18)	. ,	.714	(5-7)	Zach Johnson vs Miami (11/25/18)
3-Point FG Att.	12		Powell, Myles vs Louisville (12/01/18)	3-Point FG Made	4		Stansberry, Eddie vs Hawaii (11/23/18)
	12	(2.4)	Powell, Myles vs Miami (11/25/18)		3		Luke Rosinski vs New Hampshire (12/04/18)
3-Pt FG Pct (min 2 made)	.750	(3-4)	Cale, Myles vs New Hampshire (12/04/18)		3		Ryan McMahon vs Louisville (12/01/18)
	.714 .714	(5-7) (5-7)	Powell, Myles vs Grand Canyon (11/22/18) Powell, Myles vs Wagner (11/06/18)		3		Finke, Michael vs Grand Canyon (11/22/18)
Free Throws Made	./14	(5-7)	Powell, Myles vs Grand Canyon (11/22/18)		3		Dion Wiley vs Saint Louis (11/17/18)
Fiee milows Made	9		Powell,Myles vs Couisville (12/01/18)	3-Point FG Att.	9		Stansberry, Eddie vs Hawaii (11/23/18)
	9		Powell,Myles at Nebraska (11/14/18)		8		James Palmer at Nebraska (11/14/18)
Free Throw Att.	14		Powell,Myles vs Grand Canyon (11/22/18)	3-Pt FG Pct (min 2 made)	1.000	(3-3)	Dion Wiley vs Saint Louis (11/17/18)
	11		Powell, Myles vs Louisville (12/01/18)		.667	(2-3)	Jayden Martinez vs New Hampshire (12/04/18)
FT Pct (min 3 made)	1.000	(9-9)	Powell,Myles at Nebraska (11/14/18)		.667	(2-3)	Malik Williams vs Louisville (12/01/18)
	1.000	(5-5)	Powell, Myles vs Wagner (11/06/18)		.667 .667	(2-3) (2-3)	Zach Johnson vs Miami (11/25/18) Glynn Watson Jr. at Nebraska (11/14/18)
	1.000	(4-4)	Powell, Myles vs Hawaii (11/23/18)	Free Throws Made	13	(2=3)	James Palmer at Nebraska (11/14/18)
	1.000	(4-4)	Reynolds, Shavar vs Wagner (11/06/18)	Thee Throws Made	6		Zach Johnson vs Miami (11/25/18)
Rebounds	12		Mamukelashvili, Sandr at Nebraska (11/14/18)		6		Dion Wiley vs Saint Louis (11/17/18)
	11		Mamukelashvili,Sandr vs New Hampshire (12/04/18)		6		Javon Bess vs Saint Louis (11/17/18)
Assists	5		McKnight, Quincy vs Miami (11/25/18)	Free Throw Att.	18		James Palmer at Nebraska (11/14/18)
	5		Nelson, Anthony vs Hawaii (11/23/18)		10		Dion Wiley vs Saint Louis (11/17/18)
	5		Cale, Myles vs Grand Canyon (11/22/18)	FT Pct (min 3 made)	1.000	(6-6)	Zach Johnson vs Miami (11/25/18)
	5		Nelson, Anthony vs Wagner (11/06/18)		1.000	(6-6)	Javon Bess vs Saint Louis (11/17/18)
Steals	4		Powell, Myles vs Louisville (12/01/18)		1.000	(4-4)	Lever, Alessandro vs Grand Canyon (11/22/18)
Blocked Shots	4		Powell, Myles vs Saint Louis (11/17/18) Mamukelashvili, Sandr vs Louisville (12/01/18)		1.000	(4-4)	Isaac Copeland at Nebraska (11/14/18)
BIOCKEU SHOLS	3		Thompson, Taurean vs Wagner (11/06/18)	Rebounds	13		Javon Bess vs Saint Louis (11/17/18)
Turnovers	4		Powell,Myles vs Miami (11/25/18)		10		Isaac Copeland at Nebraska (11/14/18)
Turnovers	4		Nelson, Anthony vs Miami (11/25/18)	Assists	8		Glynn Watson Jr. at Nebraska (11/14/18)
	4		Powell, Myles vs Saint Louis (11/17/18)	Chaola	6 3		Buggs, Drew vs Hawaii (11/23/18)
Fouls	5		McKnight, Quincy at Nebraska (11/14/18)	Steals	2		Tramaine Isabell Jr. vs Saint Louis (11/17/18) VJ King vs Louisville (12/01/18)
	4		McKnight, Quincy vs Louisville (12/01/18)		2		Chris Lykes vs Miami (11/25/18)
	4		Mamukelashvili, Sandr vs Hawaii (11/23/18)		2		Javon Bess vs Saint Louis (11/17/18)
	4		Thompson, Taurean vs Grand Canyon (11/22/18)		2		Brady Heiman at Nebraska (11/14/18)
	4		McKnight, Quincy vs Grand Canyon (11/22/18)		2		Isaac Copeland at Nebraska (11/14/18)
	4		Mamukelashvili, Sandr vs Grand Canyon (11/22/18)	Blocked Shots	4		Malik Williams vs Louisville (12/01/18)
	4		Mamukelashvili,Sandr vs Saint Louis (11/17/18)		3		Carte'Are Gordon vs Saint Louis (11/17/18)
	4		Powell, Myles vs Saint Louis (11/17/18)		3		Isaac Copeland at Nebraska (11/14/18)
	4		Thompson, Taurean at Nebraska (11/14/18)	Turnovers	6		Jordan Goodwin vs Saint Louis (11/17/18)
	4		Thompson, Taurean vs Wagner (11/06/18) McKnight, Quincy vs Wagner (11/06/18)		6		Tramaine Isabell Jr. vs Saint Louis (11/17/18)
Minutes	38		Powell,Myles vs Louisville (12/01/18)	Fouls	5		Tramaine Isabell Jr. vs Saint Louis (11/17/18)
minuces					4		Luke Rosinski vs New Hampshire (12/04/18)
	38		Powell, Myles vs Hawaii (11/23/18)		4		Chris Lester vs New Hampshire (12/04/18)
	38		Powell, Myles vs Grand Canyon (11/22/18)		4		Darius Perry vs Louisville (12/01/18)
	38 37		Powell, Myles at Nebraska (11/14/18)		4		Chris Lykes vs Miami (11/25/18)
	37		Powell,Myles vs Miami (11/25/18)		4		Ebuka Izundu vs Miami (11/25/18)
	37		Powell, Myles vs Saint Louis (11/17/18)		4		Anthony Lawrence vs Miami (11/25/18)
					4		Buggs, Drew vs Hawaii (11/23/18)
					4		Drammeh, Sheriff vs Hawaii (11/23/18)
					4		Lever, Alessandro vs Grand Canyon (11/22/18)
					4		Drechsel, Trey vs Grand Canyon (11/22/18)
					4		D.J. Foreman vs Saint Louis (11/17/18)
					4		Hasahn French vs Saint Louis (11/17/18)
					4		Dion Wiley vs Saint Louis (11/17/18)
					4		Tanner Borchardt at Nebraska (11/14/18)
					4		Isaiah Roby at Nebraska (11/14/18)

4

Isaiah Roby at Nebraska (11/14/18) Nigel Jackson vs Wagner (11/06/18) Lonne Rivera vs Wagner (11/06/18) Romone Saunders vs Wagner (11/06/18)

## 2018-19 EBBS & FLOWS

### THE STAT CREW SYSTEM HALL Team High/Low Analysis (as of Dec 05, 2018) All games

HALL - TEAM GAME HIGHS

POINTS	89		WAGNER (11/06/18)
FOINTS	83		vs Miami (11/25/18)
	82		vs Grand Canvon (11/22/18)
	77		NEW HAMPSHIRE (12/04/18)
	65		LOUISVILLE (12/01/18)
FIELD GOALS MADE	34		vs Miami (11/25/18)
TILLD GOALS MADE	30		WAGNER (11/06/18)
FIELD GOAL ATTEMPTS	65		vs Miami (11/25/18)
TILLD GOAL ATTEMPTS	62		LOUISVILLE (12/01/18)
FIELD GOAL PERCENTAGE	.622	(28-45)	
TILLD GOAL FLRCLINTAGE	.523		vs Miami (11/25/18)
3 PT FIELD GOALS MADE	.525	(34-05)	WAGNER (11/06/18)
5 FT TILLD GOALS MADE	8		NEW HAMPSHIRE (12/04/18)
3 PT EG ATTEMPTS	24		WAGNER (11/06/18)
5 PT FG ATTEMPTS	24		vs Miami (11/25/18)
3 PT FG PERCENTAGE	.500	(6.12)	
3 PT FG PERCENTAGE		(6-12)	vs Grand Canyon (11/22/18)
FREE THROWS MADE	.417 22	(10-24)	
FREE THROWS MADE			SAINT LOUIS (11/17/18)
	20		vs Grand Canyon (11/22/18)
FREE THROW ATTEMPTS	33		vs Grand Canyon (11/22/18)
	31	(	SAINT LOUIS (11/17/18)
FREE THROW PERCENTAGE	.800		LOUISVILLE (12/01/18)
	.760	(19-25)	WAGNER (11/06/18)
REBOUNDS	41		WAGNER (11/06/18)
	38		NEW HAMPSHIRE (12/04/18)
	38		at Nebraska (11/14/18)
ASSISTS	20		WAGNER (11/06/18)
	15		NEW HAMPSHIRE (12/04/18)
	15		vs Miami (11/25/18)
	15		vs Grand Canyon (11/22/18)
STEALS	11		WAGNER (11/06/18)
	8		SAINT LOUIS (11/17/18)
BLOCKED SHOTS	8		WAGNER (11/06/18)
	4		NEW HAMPSHIRE (12/04/18)
	4		LOUISVILLE (12/01/18)
	4		SAINT LOUIS (11/17/18)
TURNOVERS	14		at Nebraska (11/14/18)
	13		vs Miami (11/25/18)
FOULS	23		vs Grand Canyon (11/22/18)
	21		vs Miami (11/25/18)

THE STAT CREW SYSTEM HALL High/Low Analysis (as of Dec 05, 2018) All games

### **Opponent - GAME HIGHS**

POINTS	81		vs Miami (11/25/18)
	80		at Nebraska (11/14/18)
	75		vs Grand Canyon (11/22/18)
	70		LOUISVILLE (12/01/18)
	66		SAINT LOUIS (11/17/18)
FIELD GOALS MADE	30		vs Miami (11/25/18)
	26		at Nebraska (11/14/18)
FIELD GOAL ATTEMPTS	63		at Nebraska (11/14/18)
	57		LOUISVILLE (12/01/18)
FIELD GOAL PERCENTAGE	.545	(30-55)	vs Miami (11/25/18)
	.476	(20-42)	SAINT LOUIS (11/17/18)
3 PT FIELD GOALS MADE	11		NEW HAMPSHIRE (12/04/18)
	11		vs Grand Canyon (11/22/18)
3 PT FG ATTEMPTS	30		vs Grand Canyon (11/22/18)
	29		NEW HAMPSHIRE (12/04/18)
3 PT FG PERCENTAGE	.625	(5-8)	SAINT LOUIS (11/17/18)
	.379	(11-29)	NEW HAMPSHIRE (12/04/18)
FREE THROWS MADE	21		SAINT LOUIS (11/17/18)
	20		at Nebraska (11/14/18)
FREE THROW ATTEMPTS	30		SAINT LOUIS (11/17/18)
	27		at Nebraska (11/14/18)
FREE THROW PERCENTAGE	.917	(11-12)	
	.778	(14-18)	
REBOUNDS	44		at Nebraska (11/14/18)
	42		LOUISVILLE (12/01/18)
ASSISTS	18		vs Grand Canyon (11/22/18)
	15		at Nebraska (11/14/18)
STEALS	8		SAINT LOUIS (11/17/18)
	7		at Nebraska (11/14/18)
BLOCKED SHOTS	7		LOUISVILLE (12/01/18)
	7		SAINT LOUIS (11/17/18)
TURNOVERS	24		SAINT LOUIS (11/17/18)
	16		NEW HAMPSHIRE (12/04/18)
	16		LOUISVILLE (12/01/18)
	16		vs Miami (11/25/18)
	16		WAGNER (11/06/18)
FOULS	27		SAINT LOUIS (11/17/18)
	22		vs Grand Canyon (11/22/18)
		THE OT	AT ODEW OVOTEN

### THE STAT CREW SYSTEM HALL High/Low Analysis (as of Dec 05, 2018) All games

### **Opponent - GAME LOWS**

DOMITO			
POINTS	49		WAGNER (11/06/18)
	54		vs Hawaii (11/23/18)
	57		NEW HAMPSHIRE (12/04/18)
	66		SAINT LOUIS (11/17/18)
	70		LOUISVILLE (12/01/18)
FIELD GOALS MADE	18		WAGNER (11/06/18)
	20		SAINT LOUIS (11/17/18)
	20		vs Hawaii (11/23/18)
FIELD GOAL ATTEMPTS	42		SAINT LOUIS (11/17/18)
	48	(10 50)	vs Hawaii (11/23/18)
FIELD GOAL PERCENTAGE	.321	(18-56)	
	.375	(21-56)	
3 PT FIELD GOALS MADE	5		SAINT LOUIS (11/17/18)
	6		WAGNER (11/06/18)
3 PT FG ATTEMPTS	8		SAINT LOUIS (11/17/18)
	20		vs Miami (11/25/18)
3 PT FG PERCENTAGE	.231	(6-26)	WAGNER (11/06/18)
	.333	(9-27)	LOUISVILLE (12/01/18)
FREE THROWS MADE	4		NEW HAMPSHIRE (12/04/18)
	6		vs Hawaii (11/23/18)
FREE THROW ATTEMPTS	6		NEW HAMPSHIRE (12/04/18)
	10		WAGNER (11/06/18)
	10		vs Hawaii (11/23/18)
FREE THROW PERCENTAGE	.600	(6-10)	vs Hawaii (11/23/18)
	.667	(4-6)	NEW HAMPSHIRE (12/04/18)
REBOUNDS	25		vs Grand Canyon (11/22/18)
	29		WAGNER (11/06/18)
	29		vs Miami (11/25/18)
	29		NEW HAMPSHIRE (12/04/18)
ASSISTS	8		SAINT LOUIS (11/17/18)
	10		WAGNER (11/06/18)
STEALS	1		NEW HAMPSHIRE (12/04/18)
	2		vs Grand Canyon (11/22/18)
	2		vs Hawaii (11/23/18)
BLOCKED SHOTS	1		WAGNER (11/06/18)
	1		NEW HAMPSHIRE (12/04/18)
TURNOVERS	8		at Nebraska (11/14/18)
	11		vs Grand Canyon (11/22/18)
FOULS	14		LOUISVILLE (12/01/18)
	16		at Nebraska (11/14/18)

### THE STAT CREW SYSTEM HALL High/Low Analysis (as of Dec 05, 2018) All games

### HALL - GAME LOWS

POINTS	57		at Nebraska (11/14/18)
	64		SAINT LOUIS (11/17/18)
	64		vs Hawaii (11/23/18)
	65		LOUISVILLE (12/01/18)
	77		NEW HAMPSHIRE (12/04/18)
FIELD GOALS MADE	19		SAINT LOUIS (11/17/18)
	21		at Nebraska (11/14/18)
FIELD GOAL ATTEMPTS	45		vs Grand Canyon (11/22/18)
	54		vs Hawaii (11/23/18)
FIELD GOAL PERCENTAGE	.333	(19-57)	
	.356	(21-59)	
3 PT FIELD GOALS MADE	2		at Nebraska (11/14/18)
	3		LOUISVILLE (12/01/18)
3 PT FG ATTEMPTS	12		vs Grand Canyon (11/22/18)
	16		at Nebraska (11/14/18)
3 PT FG PERCENTAGE	.125	(2-16)	at Nebraska (11/14/18)
	.167	(3-18)	LOUISVILLE (12/01/18)
FREE THROWS MADE	9		vs Miami (11/25/18)
	12		LOUISVILLE (12/01/18)
FREE THROW ATTEMPTS	14		vs Miami (11/25/18)
	15		LOUISVILLE (12/01/18)
FREE THROW PERCENTAGE	.606	(20-33)	
	.643	(9-14)	vs Miami (11/25/18)
REBOUNDS	28		SAINT LOUIS (11/17/18)
	28		LOUISVILLE (12/01/18)
ASSISTS	3		at Nebraska (11/14/18)
	4		SAINT LOUIS (11/17/18)
STEALS	1		at Nebraska (11/14/18)
	5		vs Miami (11/25/18)
BLOCKED SHOTS	1		vs Miami (11/25/18)
	2		vs Hawaii (11/23/18)
TURNOVERS	7		LOUISVILLE (12/01/18)
	8		WAGNER (11/06/18)
	8		SAINT LOUIS (11/17/18)
FOULS	13		NEW HAMPSHIRE (12/04/18)
	15		LOUISVILLE (12/01/18)

## **NUMERICAL** ROSTER

No.	Name	Cl.	Pos.	Ht.	Wt.	Home
0	Quincy McKnight	Jr.	G	6-4	185	Bridge
1	Mike Nzei	Sr.	F	6-8	205	Makur
2	Anthony Nelson	Fr.	G	6-4	175	New Y
13	Myles Powell	Jr.	G	6-2	195	Trento
14	Jared Rhoden	Fr.	G/F	6-6	205	Baldw
15	Taurean Thompson	So.	F	6-11	215	New Y
21	lke Obiagu*	So.	С	7-1	255	Abuja,
22	Myles Cale	So.	G/F	6-6	210	Middle
23	Sandro Mamukelashvili	So.	F	6-10	230	Tbilisi,
30	Asiah Avent	Jr.	G	6-3	190	Spring
32	Darnell Brodie	Fr.	F	6-9	265	Newar
33	Shavar Reynolds	So.	G	6-2	195	Manch
35	Romaro Gill	Jr.	С	7-2	255	St. Th

etown (Previous School) eport, Conn. (Sacred Heart) ırdi, Nigeria (Out Savior New American - N.Y.) York, N.Y. (South Kent School) on, N.J. (Trenton Catholic) vin, N.Y. (Our Savior Lutheran) York, N.Y. (Syracuse) a, Nigeria (Florida State) letown, Del. (Appoquinimink) i, Georgia (Montverde Academy - Fla.) gfield, N.J. (Hartford) ark, N.J. (Montverde Academy - Fla.) chester, N.J. (Manchester Township) nomas, Jamaica (Vincennes University)

\* Will sit out 2018-19 season due to NCAA transfer regulations

## **ALPHABETICAL** ROSTER

No.	Name	Cl.	Pos.	Ht.	Wt.	Hometown (Previous School)
30	Asiah Avent	Jr.	G	6-3	190	Springfield, N.J. (Franklin)
32	Darnell Brodie	Fr.	F	6-9	265	Newark, N.J. (Montverde Academy - Fla.)
22	Myles Cale	So.	G/F	6-6	210	Middletown, Del. (Appoquinimink)
35	Romaro Gill	Jr.	С	7-2	255	St. Thomas, Jamaica (Vincennes University)
23	Sandro Mamukelashvili	So.	F	6-10	230	Tbilisi, Georgia (Montverde Academy - Fla.)
0	Quincy McKnight	Jr.	G	6-4	185	Bridgeport, Conn. (Sacred Heart)
2	Anthony Nelson	Fr.	G	6-4	175	New York, N.Y. (South Kent School)
1	Mike Nzei	Sr.	F	6-8	205	Makurdi, Nigeria (Out Savior New American - N.Y.)
21	lke Obiagu*	So.	С	7-1	255	Abuja, Nigeria (Florida State)
13	Myles Powell	Jr.	G	6-2	195	Trenton, N.J. (Trenton Catholic)
33	Shavar Reynolds	So.	G	6-2	195	Manchester, N.J. (Manchester Township)
14	Jared Rhoden	Fr.	G/F	6-6	205	Baldwin, N.Y. (Our Savior Lutheran)
15	Taurean Thompson	So.	F	6-11	215	New York, N.Y. (Syracuse)

Head Coach: Kevin Willard (Pittsburgh '97), Ninth Season Assistant Coach: Grant Billmeier (Seton Hall '07) Assistant Coach: Tony Skinn (George Mason '06) Assistant Coach: Duane Woodward (Boston College '98) Director of Basketball Operations: Kyle Smyth (Iona '12) Coordinator of Basketball Operations: Kevin Lynch (Seton Hall '14) Coordinator of Basketball Operations: Charlie Butler (Seton Hall '15) Graduate Assistant: Brandon Hall (Saint Peter's '12)

## **PRONUNCIATION** GUIDE

Asiah Avent	Isaiah
Darnell Brodie	bro-DEE
Myles Cale	KALE
Sandro Mamukelashvili	ma-MOO-kell-osh-VEE-lee
Michael Nzei	EN-zee
Ike Obiagu	EYE-key O-bee-ah-goo





# QUINCY McKNIGHT

#0 • JUNIOR • GUARD • 6-4 • 185 • BRIDGEPORT, CONN. • SACRED HEART

### 2018 Wooden Legacy All-Tournament second team · 2018 BIG EAST All-Academic team

>> Averaged 9.3 points & 4.0 assists at Wooden Legacy, playing 91 minutes with just one turnover >> Averaging only one turnover every 24.9 minutes >> Has 14 career 20-point games >> Was All-NEC & NABC All-District first team and All-Met Writers third team his sophomore season at Sacred Heart >> Played 54 out of a possible 55 minutes in a triple-OT game at Bryant on Jan. 14, 2017, when he scored 44 points

CAF	REE	R S	TAT	IST	ICS				<b>3-Р</b> ол	π					REBO	OUNDS									
YEAR	GP	GS	MIN	AVG	FG	FGA	PCT	FG	FGA	PCT	FT	FTA	PCT	0FF	DEF	тот	AVG	PF	<i>F0</i>	AST	ТО	BLK	STL	PTS	AVG
											201	5-17 AT	SACRED	HEART											
<u>15-16</u>	27	27	867	32.1	119	275	.433	10	40	.250	61	108	.565	28	114	142	5.3	84	0	68	75	11	42	309	11.4
<u>16-17</u>	32	32	1040	32.5	203	473	.429	27	84	.321	172	222	.775	26	130	156	4.9	94	0	95	148	5	52	605	18.9
<u>18-19</u>	8	8	199	24.9	22	48	.458	5	12	.417	21	29	.724	2	23	25	3.1	24	1	21	8	0	12	70	<u>8.8</u>
TOTAL	67	67	2106	31.4	344	<i>796</i>	.432	42	136	.309	254	359	.708	56	267	323	4.8	202	1	184	231	16	106	984	14.7

### 2018-19 SEASON HIGHLIGHTS

- PLAYED 91 MINUTES WITH ONLY ONE TURNOVER IN SETON HALL'S WOODEN LEGACY CHAMPIONSHIP RUN TO EARN SECOND-TEAM ALL-TOURNAMENT HONORS
- SEASON-BEST 16 POINTS ON 7-OF-9 SHOOTING IN THE WOODEN LEGACY TITLE GAME VICTORY OVER MIAMI
- · SEASON-HIGH 18 POINTS IN WIN OVER UNH

 SEASON HIGHS

 PTS: 18 - vs. New Hampshire 12/4/18

 REB: 6 - vs. Wagner 11/6/18

 AST: 5 - vs. Miami (FL) 11/25/18

 FGM: 7 - vs. Miami (FL) 11/25/18

 FGA: 11 - vs. New Hampshire 12/4/18

 3FGM: 2 - vs. New Hampshire 12/4/18

 3FGA: 5 - vs. New Hampshire 12/4/18

 FTM: 6 - vs. New Hampshire 12/4/18

 FTA: 8 - vs. New Hampshire 12/4/18

 BLK:

 STL: 3 - vs. Miami (FL) 11/25/18

 TO: 2, 3x - last vs. New Hampshire 12/4/18

 MIN: 33 - vs. Miami (FL) 11/25/18

CAREER HIGHS PTS: 44 - at Bryant 1/14/17 REB: 13 - vs. Central Connecticut 2/13/16 AST: 6, 6x - last at Fairleigh Dickinson 2/2/17 FGM: 16 - at Bryant 1/14/17 FGA: 26 - at Bryant 1/14/17 3FGM: 4 - at Bryant 1/14/17 3FGA: 6 - at Bryant 1/14/17 FTM: 15 - at Boston College 12/18/16 FTA: 18 - at Boston College 12/18/16 BLK: 2 - vs. LIU-Brooklyn 3/2/16 STL: 6 - at Fairleigh Dickinson 2/20/16 TO: 10, 2x - last vs. Robert Morris 12/29/16 MIN: 54 - at Bryant 1/14/17

### McKNIGHT GAME-BY-GAME

OPPONENT	DATE	GS	MIN	FG	РСТ	3FG	PCT	FT	PCT	OFF	DEF	REB	PF	AST	TO	BLK	STL	PTS	AVG
OPPUNENT		-03	WIIN	Γu	FCI	Jru	FCI		PGI		UEF	nco	FF	AST	-10	DLK	SIL	-113	
NAGNER	11/06/18	*	16	2-3	.667	1-1	1.000	1-2	.500	0	6	6	4	4	2	0	2	6	6.0
at Nebraska	11/14/18	*	20	0-1	.000	0-0	.000	1-2	.500	0	1	1	5	1	2	0	0	1	3.5
SAINT LOUIS	11/17/18	*	24	4-8	.500	1-3	.333	5-6	.833	0	4	4	2	1	0	0	2	14	7.0
vs. Grand Canyo	n 11/22/18	*	30	3-7	.429	0-0	.000	5-6	.833	1	4	5	4	4	0	0	2	11	8.0
/s. Hawai'i	11/23/18	*	28	0-5	.000	0-2	.000	1-2	.500	0	0	0	1	3	0	0	1	1	6.6
/s. Miami (FL)	11/25/18	*	33	7-9	.778	1-1	1.000	1-2	.500	1	3	4	3	5	1	0	3	16	8.2
OUISVILLE	12/01/18	*	18	1-4	.250	0-0	.000	1-1	1.000	0	0	0	4	0	1	0	0	3	7.4
JNH	12/04/18	*	31	5-11	.455	2-5	.400	6-8	.750	0	5	5	1	3	2	0	2	18	8.8
vs. Kentucky	12/08/18																		
RUTGERS	12/15/18																		
SACRED HEART	12/19/18																		
at Maryland	12/22/18																		
st. John's*	12/29/18																		
at Xavier*	01/02/19																		
at DePaul*	01/06/19																		
BUTLER*	01/09/19																		
at Marquette*	01/12/19																		
at Providence*	01/15/19																		
DEPAUL*	01/19/19																		
at Villanova*	01/27/19																		
PROVIDENCE*	01/30/19																		
at Butler*	02/02/19																		
CREIGHTON*	02/09/19																		
GEORGETOWN	* 02/13/19																		
at Creighton*	02/17/19																		
(AVIER*	02/20/19																		
at St. John's*	02/23/19																		
t Georgetown*	03/02/19																		
MARQUETTE*	03/06/19																		
VILLANOVA*	03/09/19																		



<u>14-15</u>

at Butler\*

CREIGHTON\*

at Creighton\*

at St. John's\*

VILLANOVA\*

XAV/IFR\*

GEORGETOWN\* 02/13/19

at Georgetown\* 03/02/19 MARQUETTE\*

02/02/19

02/09/19

02/17/19

02/20/19

02/23/19

03/06/19

03/09/19

# CHAEL NZEI

#1 • SENIOR • FORWARD • 6-8 MAKURDI, NIGERIA • OUR SAVIOR NEW AMERICAN (N.Y.)

2018 Senior CLASS Award Nominee · 2018 Wooden Legacy All-Tournament first team · 2018 BIG EAST All-Academic team 2017 BIG EAST All-Academic team · 2016 BIG EAST All-Academic team · 2015 BIG EAST All-Academic team

>> Team's most efficient shooter - career 64%

>> Third in the BIG EAST in field goal percentage

>> His effective FG% of 71.7 is currently 26th in the nation >> Has three career double-doubles & Pirates are 12-3 all-time when he

scores at least 10 pts

>> Made 17 of his 21 field goal attempts at Wooden Legacy >> Earned his undergraduate degree in economics in May 2018, now getting his MBA >> Interned this past summer at Cantor Fitzgerald

MILESTONE TRACKER То 500 Ртз..... 16 To 200 FGM ..... 5 То 50 Вік ..... 4 To 500 REB ...... 99

F

CAREER STATISTICS 3-POINT REBOUNDS YEAR GP GS MIN AVG FG FGA PCT FG FGA PCT FT FTA PCT OFF DEF TOT AVG PF FO AST TO BLK STL PTS AVG REDSHIRT SEASON 15-16 34 3 458 13.5 50 79 633 0 0 000 18 37 486 51 50 101 30 59 0 6 22 19 6 118 35 <u>16-17 33 14 595 18.0</u> 54 82 .659 0 0 .000 35 59 .593 62 65 127 3.8 81 29 18 12 143 4.3 1 7 <u>17-18 34 17</u> 565 166 53 92 576 Л п nnn 27 47 574 50 82 132 39 49 Л 17 23 8 9 133 39 18-19 8 8 261 32.6 38 53 .717 0 0 .000 14 27 .519 14 27 41 5.1 16 0 7 6 1 2 *90* 11.3 TOTAL 109 42 1879 172 195 306 637 0 0 000 94 170 553 177 224 401 37 205 1 37 81 46 29 484 44

F

### 2018-19 SEASON HIGHLIGHTS

· HAD 16 POINTS, 10 IN THE SECOND HALF, IN WOODEN SEMIFINAL WIN OVER HAW AI'I

· POSTED CAREER-HIGH 21 POINTS AND MADE ALL 8 FIELD GOALS IN WOODEN TITLE GAME WIN OVER MIAMI TO SECURE ALL-TOURNAMENT HONORS

### SEASON HIGHS PTS: 21 - vs. Miami (FL) 11/25/18

REB: 9 - at Nebraska 11/14/18 AST: 4 - vs. Louisville 12/1/18 FGM: 8 - vs. Miami (FL) 11/25/18 FGA: 10 Px - last vs New Hampshire 12/4/18 FTM: 5 - vs. Miami (FL) 11/25/18 FTA: 7 - vs. Miami (FL) 11/25/18 BLK: STL: 1, 2x - last vs. Grand Canyon 11/22/18 **TO:** 2, 2x - last vs. Hawai'i 11/23/18 MIN: 36, 2x - last vs. Louisville 12/1/18

**CAREER HIGHS** 

PTS: 21 - vs. Miami (FL) 11/25/18 REB: 14 - vs. Creighton 12/28/17 AST: 4 - vs. Louisville 12/1/18 FGM: 8 - vs. Miami (FL) 11/25/18 FGA: 10, 3x - last vs. New Hampshire 12/4/18 FTM: 5, 3x - last vs. Miami (FL) 11/25/18 FTA: 7 - vs. Miami (FL) 11/25/18 BLK: 2. 5x - last vs. Indiana 11/15/17 STL: 3 - vs. Georgetown 2/28/17 TO: 3, 3x - last vs. Creighton 12/28/17 MIN: 37 - vs. Quinnipiac 11/25/16

### NZEI GAME-BY-GAME

OPPONENT	DATE	GS	MIN	FG	PCT	3FG	PCT	FT	PCT	OFF	DEF	REB	PF	AST	TO	BLK	STL	PTS	AVG
WAGNER	11/06/18	*	24	5-6	.833	0-0	.000	1-2	.500	5	2	7	0	1	0	0	1	11	11.0
at Nebraska	11/14/18	*	27	5-6	.833	0-0	.000	3-5	.600	3	6	9	1	0	0	0	0	13	12.0
SAINT LOUIS	11/17/18	*	35	0-2	.000	0-0	.000	2-4	.500	0	3	3	3	0	1	0	0	2	8.7
vs. Grand Canyor	n 11/22/18	*	36	2-3	.667	0-0	.000	0-2	.000	0	1	1	3	1	2	0	1	4	7.5
vs. Hawai'i	11/23/18	*	35	7-10	.700	0-0	.000	2-5	.400	3	3	6	3	0	2	0	0	16	9.2
vs. Miami (FL)	11/25/18	*	33	8-8	1.000	0-0	.000	5-7	.714	1	3	4	2	0	0	0	0	21	11.2
LOUISVILLE	12/01/18	*	36	6-8	.750	0-0	.000	0-0	.000	1	5	6	3	4	1	0	0	12	11.3
UNH	12/04/18	*	35	5-10	.500	0-0	.000	1-2	.500	1	4	5	1	1	0	1	0	11	11.3
vs. Kentucky	12/08/18																		
RUTGERS	12/15/18																		
SACRED HEART	12/19/18																		
at Maryland	12/22/18																		
ST. JOHN'S*	12/29/18																		
at Xavier*	01/02/19																		
at DePaul*	01/06/19																		
BUTLER*	01/09/19																		
at Marquette*	01/12/19																		
at Providence*	01/15/19																		
DEPAUL*	01/19/19																		
at Villanova*	01/27/19																		
PROVIDENCE*	01/30/19																		



#2 • FRESHMAN • GUARD • 6-4 • 175 • NEW YORK, N.Y. • SOUTH KENT SCHOOL (CONN.)

>> Class AA All-NEPSAC first team and All-New England third team his senior year at South Kent >> Expected to have significant minutes at point >> Brother, Courtney, played basketball at Richmond, Rutgers & William Paterson MILESTONE TRACKER

CA	REE	R S	TAT	IST	ICS				<b>3-Р</b> ол	IT					REBO	OUNDS									
YEAR	GP	GS	MIN	AVG	FG	FGA	PCT	FG	FGA	PCT	FT	FTA	РСТ	0FF	DEF	тот	AVG	PF	FO	AST	ТО	BLK	STL	PTS	AVG
<u>18-19</u>	8	0	127	<i>15.9</i>	10	28	.357	0	4	.000	3	3	1.000	0	11	11	1.4	13	0	20	11	0	4	23	2.9
TOTAL	. 8	0	127	15.9	10	28	.357	0	4	.000	3	3	1.000	0	11	11	1.4	13	0	20	11	0	4	23	2.9

### 2018-19 SEASON HIGHLIGHTS

• PLAYED OUTSTANDING DEFENSE AND HAD FIVE ASSISTS IN JUST 13 MINUTES IN A WODDEN LEGACY SEMIFINAL WIN OVER HAWAI'I

	SEASON HIGHS
PTS: 6	3 - at Nebraska 11/14/18
REB: 2	2, 2x - last vs. New Hampshire 12/4/18
AST: 5	5, 2x - last vs. Hawai'i 11/23/18
FGM: 3	3 - at Nebraska 11/14/18
FGA: 6	3, 3x - last vs. Louisville 12/1/18
3FGM	:
3FGA:	1, 4x - last vs. New Hampshire 12/4/18
FTM: a	2 - vs. Wagner 11/6/18
FTA: 2	2 - vs. Wagner 11/6/18
BLK:	
STL: 2	l, 2x - last vs. Louisville 12/1/18
<b>TO:</b> 4 ·	- vs. Miami (FL) 11/25/18
MIN: 2	24 - vs. Wagner 11/6/18
	-

CAREER HIGHS
<b>PTS:</b> 6 - at Nebraska 11/14/18
<b>REB:</b> 2, 2x - last vs. New Hampshire 12/4/18
<b>AST:</b> 5, 2x - last vs. Hawai'i 11/23/18
FGM: 3 - at Nebraska 11/14/18
FGA: 6, 3x - last vs. Louisville 12/1/18
3FGM:
<b>3FGA:</b> 1, 4x - last vs. New Hampshire 12/4/18
FTM: 2 - vs. Wagner 11/6/18
FTA: 2 - vs. Wagner 11/6/18
BLK:
STL: 2, 2x - last vs. Louisville 12/1/18
<b>TO:</b> 4 - vs. Miami (FL) 11/25/18
MIN: 24 - vs. Wagner 11/6/18

### **NELSON GAME-BY-GAME**

OPPONENT	DATE	GS	MIN	FG	PCT	3FG	РСТ	FT	PCT	OFF	DEF	REB	PF	AST	TO	BLK	STL	PTS	AVG
WAGNER	11/06/18		24	1-5	.200	0-1	.000	2-2	1.000	0	1	1	2	5	1	0	2	4	4.0
at Nebraska	11/14/18		21	3-6	.500	0-0	.000	0-0	.000	0	2	2	1	2	2	0	0	6	5.0
SAINT LOUIS	11/17/18		22	2-6	.333	0-1	.000	0-0	.000	0	1	1	2	0	1	0	0	4	4.7
vs. Grand Canyor	n 11/22/18		12	0-1	.000	0-1	.000	0-0	.000	0	0	0	1	0	2	0	0	0	3.5
vs. Hawai'i	11/23/18		13	1-1	1.000	0-0	.000	0-0	.000	0	1	1	2	5	1	0	0	2	3.2
vs. Miami (FL)	11/25/18		5	0-0	.000	0-0	.000	0-0	.000	0	0	0	3	2	4	0	0	0	2.7
LOUISVILLE	12/01/18		22	1-6	.167	0-0	.000	0-0	.000	0	4	4	2	4	0	0	2	2	2.6
UNH	12/04/18		8	2-3	.667	0-1	.000	1-1	1.000	0	2	2	0	2	0	0	0	5	2.9
vs. Kentucky	12/08/18																		
RUTGERS	12/15/18																		
SACRED HEART	12/19/18																		
at Maryland	12/22/18																		
ST. JOHN'S*	12/29/18																		
at Xavier*	01/02/19																		
at DePaul*	01/06/19																		
BUTLER*	01/09/19																		
at Marquette*	01/12/19																		
at Providence*	01/15/19																		
DEPAUL*	01/19/19																		
at Villanova*	01/27/19																		
PROVIDENCE*	01/30/19																		
at Butler*	02/02/19																		
CREIGHTON*	02/09/19																		
GEORGETOWN*																			
at Creighton*	02/17/19																		
XAVIER*	02/20/19																		
at St. John's*	02/23/19																		
at Georgetown*	03/02/19																		
MARQUETTE*	03/06/19																		
VILLANOVA*	03/09/19																		





# **MYLES POWELL**

#13 • JUNIOR • GUARD • 6-2 • 195 • TRENTON, N.J. • TRENTON CATHOLIC

2018 Wooden Legacy Most Outstanding Player · 2018 Wooden Legacy All-Tournament first team 2018-19 Preseason ALL-BIG EAST second team · 2018 BIG EAST Most Improved Player · 2018 BIG EAST All-Academic team

>> Second in the BIG EAST and 20th in the nation in scoring >> Already 8th all-time at Seton Hall in career three-pointers made with 186, only 34 away from reaching the top five >> 40th all-time at Seton Hall in scoring >> Averaged 25.3 pts at Wooden Legacy to earn MOP honors >> His 40-point game vs. Grand Canyon was only the 15th 40-point single game in Seton Hall history >> First Pirate since Sterling Gibbs to have multiple 30-point games in one season

To 400 FGM....57

CAREER STATISTICS	<b>3-Р</b> оімт	REBOUNDS	
<u>Year GP GS MIN AVG FG FGA</u>	PCT FG FGA PCT FT FT	TA PCT OFF DEF TOT AVG PF	FO AST TO BLK STL PTS AVG
<u>16-17 33 2 785 23.8 118 301</u>	<u>.392 68 205 .332 49 6</u>	<u>60 .817 19 55 74 2.2 67</u>	<u>0 29 32 6 30 353 10.7</u>
<u>17-18 34 33 1078 31.7 171 395</u>	<u>.433 94 248 .379 90 1</u>	<u>14 .789 17 73 90 2.6 82</u>	<u>0 94 68 8 34 526 15.5</u>
<u>18-19 8 8 279 34.9 54 119</u>	.454 24 68 .353 47 5	<u>53 .887 2 26 28 3.5 16</u>	0 18 18 1 14 179 22.4
TOTAL 75 13 2112 286 313 815	A21 186 521 357 186 2	27 819 38 154 192 26 165	0 1/1 118 15 78 1058 1/1

### 2018-19 SEASON HIGHLIGHTS

- · DOMINATED AGAINST WAGNER; MATCHED CAREER HIGH IN SCORING WITH 30 POINTS AND MADE 83 PERCENT OF HIS SHOTS INCLUDING FREE THROWS
- POSTED THE 15TH 40-POINT GAME IN SCHOOL HISTORY WITH 40 POINTS IN WOODEN LEGACY QUARTERFINAL WIN OVER GRAND CANYON; THE 40 POINTS TIED THE TOURNAMENT RECORD FOR MOST POINTS IN REGULATION; HIS 21 POINTS IN THE FIRST HALF SET A NEW TOURNAMENT RECORD
- SCORED HIS 1,000TH CAREER POINT IN A WIN OVER HAWAI'I
- · NAMED TO BIG EAST HONOR ROLL ON NOVEMBER 26

### SEASON HIGHS

 PTS: 40 - vs. Grand Canyon 11/22/18

 REB: 7 - vs. Grand Canyon 11/22/18

 AST: 4, 2x - last vs. New Hampshire 12/4/18

 FGM: 12 - vs. Grand Canyon 11/22/18

 FGA: 21 - at Nebraska 11/14/18

 3FGM: 5, 2x - last vs. Grand Canyon 11/22/18

 FGA: 12, 2x - last vs. Grand Canyon 11/22/18

 3FGA: 12, 2x - last vs. Louisville 12/1/18

 FTM: 11 - vs. Grand Canyon 11/22/18

 FTA: 14 - vs. Grand Canyon 11/22/18

 BLK: 1 - vs. New Hampshire 12/4/18

 STL: 4, 2x - last vs. Louisville 12/11/18

 TO: 4 - vs. Miami (FL) 11/25/18

 MIN: 38, 4x - last vs. Louisville 12/1/18

CAREER HIGHS

PTS: 40 - vs. Grand Canyon 11/22/18 REB: 9 - vs. NC State 3/15/18 AST: 6, 2x - last vs. Villanova 2/28/18 FGM: 12 - vs. Grand Canyon 11/22/18 FGA: 21- at Nebraska 11/14/18 3FGM: 7 - vs. Columbia 12/1/16 3FGA: 14 - vs. Villanova 2/28/18 FTM: 11 - vs. Grand Canyon 11/22/18 FTA: 14 - vs. Grand Canyon 11/22/18 FTA: 14 - vs. Georgetown 1/13/18 STL: 6 - vs. Georgetown 1/13/18 T0: 5 - vs. Wagner 12/20/17 MIN: 44 - vs. Villanova 2/28/18

### **POWELL GAME-BY-GAME**

												_							
OPPONENT	DATE	GS	MIN	FG	PCT	3FG	PCT	FT	PCT	OFF	DEF	REB	PF	AST	TO	BLK	STL	PTS	AVG
WAGNER	11/06/18	*	24	10-13	.769	5-7	.714	5-5	1.000	0	3	3	2	3	2	0	2	30	30.0
at Nebraska	11/14/18	*	38	7-21	.333	1-9	.111	9-9	1.000	1	2	3	2	0	1	0	0	24	27.0
SAINT LOUIS	11/17/18	*	37	4-13	.308	2-7	.286	6-7	.857	0	1	1	4	0	3	0	4	16	23.3
vs. Grand Canyo	n 11/22/18	*	38	12-16	.750	5-7	.714	11-14	.786	0	7	7	0	4	1	0	2	40	27.5
vs. Hawai'i	11/23/18	*	38	6-13	.462	3-8	.375	4-4	1.000	0	4	4	1	3	3	0	1	19	25.8
vs. Miami (FL)	11/25/18	*	37	6-15	.400	4-12	.333	1-1	1.000	1	2	3	2	2	4	0	0	17	24.3
LOUISVILLE	12/01/18	*	38	6-19	.316	2-12	.167	9-11	.818	0	4	4	2	2	1	0	4	23	24.1
UNH	12/04/18	*	29	3-9	.333	2-6	.333	2-2	1.000	0	3	3	3	4	2	1	1	10	22.4
vs. Kentucky	12/08/18																		
RUTGERS	12/15/18																		
SACRED HEART	12/19/18																		
at Maryland	12/22/18																		
ST. JOHN'S*	12/29/18																		
at Xavier*	01/02/19																		
at DePaul*	01/06/19																		
BUTLER*	01/09/19																		
at Marquette*	01/12/19																		
at Providence*	01/15/19																		
DEPAUL*	01/19/19																		
at Villanova*	01/27/19																		
PROVIDENCE*	01/30/19																		
at Butler*	02/02/19																		
CREIGHTON*	02/09/19																		
GEORGETOWN	* 02/13/19																		
at Creighton*	02/17/19																		
XAVIER*	02/20/19																		
at St. John's*	02/23/19																		
at Georgetown*	03/02/19																		
MARQUETTE*	03/06/19																		
VILLANOVA*	03/09/19																		



## RED RHODEN #14 • FRESHMAN • GUARD/FORWARD • 6-6 • 205 • BALDWIN, N.Y. • OUR SAVIOUR LUTHERAN

>> USA Today All-N.Y. first team and All-NYChoops second team his senior year at Our Saviour >> Averaged 29.3 points, 7.2 rebounds, 3.2 steals & 1.3 assists in his senior year

>> Finished high school career with over 2,000 points

MILESTONE TRACKER

Ē

	REE	R S	TAT	<b>IST</b>	ICS				<b>3-Р</b> ол	π					REBO	OUNDS									
YEAR	GP	GS	MIN	AVG	FG	FGA	PCT	FG	FGA	PCT	FT	FTA	PCT	0FF	DEF	тот	AVG	PF	FO	AST	ТО	BLK	STL	PTS	AVG
<u>18-19</u>	8	0	<i>99</i>	12.4	8	23	.348	2	12	.167	4	6	.667	7	10	17	2.1	4	0	1	2	1	4	22	2.8
TOTAL	. 8	0	<i>99</i>	12.4	8	23	.348	2	12	.167	4	6	.667	7	10	17	2.1	4	0	1	2	1	4	22	2.8

### 2018-19 SEASON HIGHLIGHTS

T **SEASON HIGHS** PTS: 8 - vs. Miami (FL) 11/25/18 REB: 4, 3x - last vs. New Hampshire 12/4/18 AST: 1 - vs. Miami (FL) 11/25/18 FGM: 4 - vs. Miami (FL) 11/25/18 FGA: 7 - vs. Miami (FL) 11/25/18 **3FGM:** 1, 2x - last at Nebraska 11/14/18 **3FGA:** 3, 2x - last at Nebraska 11/14/18 FTM: 3 - vs. New Hampshire 12/4/18 FTA: 4 - vs. New Hampshire 12/4/18 **BLK:** 1 - vs. Wagner 11/6/18 STL: 2 - vs. Hawaii 11/23/18 TO: 1, 2x - last vs. Miami (FL) 11/25/18 MIN: 24 - vs. Miami (FL) 11/25/18

**CAREER HIGHS** PTS: 8 - vs. Miami (FL) 11/25/18

REB: 4, 3x - last vs. New Hampshire 12/4/18 AST: 1 - vs. Miami (FL) 11/25/18 FGM: 4 - vs. Miami (FL) 11/25/18 FGA: 7 - vs. Miami (FL) 11/25/18 3FGM: 1, 2x - last at Nebraska 11/14/18 **3FGA:** 3, 2x - last at Nebraska 11/14/18 FTM: 3 - vs. New Hampshire 12/4/18 FTA: 4 - vs. New Hampshire 12/4/18 BLK: 1 - vs. Wagner 11/6/18 STL: 2 - vs. Hawai'i 11/23/18 TO: 1, 2x - last vs. Miami (FL) 11/25/18 MIN: 24 - vs. Miami (FL) 11/25/18

### **RHODEN GAME-BY-GAME**

OPPONENT	DATE	GS	MIN	FG	PCT	3FG	РСТ	FT	PCT	OFF	DEF	REB	PF	AST	TO	BLK	STL	PTS	AVG
NAGNER	11/06/18		17	2-5	.400	1-3	.333	1-2	.500	1	3	4	0	0	0	1	0	6	6.0
at Nebraska	11/14/18		10	1-4	.250	1-3	.333	0-0	.000	2	0	2	1	0	0	0	0	3	4.5
SAINT LOUIS	11/17/18		6	0-0	.000	0-0	.000	0-0	.000	0	0	0	0	0	0	0	0	0	3.0
vs. Grand Canyo	n 11/22/18		6	0-2	.000	0-2	.000	0-0	.000	0	1	1	0	0	0	0	0	0	2.3
/s. Hawai'i	11/23/18		12	0-0	.000	0-0	.000	0-0	.000	0	1	1	1	0	1	0	2	0	1.8
vs. Miami (FL)	11/25/18		24	4-7	.571	0-2	.000	0-0	.000	2	2	4	2	1	1	0	1	8	2.8
OUISVILLE	12/01/18		5	0-1	.000	0-1	.000	0-0	.000	0	1	1	0	0	0	0	0	0	2.4
JNH	12/04/18		19	1-4	.250	0-1	.000	3-4	.750	2	2	4	0	0	0	0	1	5	2.8
vs. Kentucky	12/08/18																		
RUTGERS	12/15/18																		
SACRED HEART	12/19/18																		
at Maryland	12/22/18																		
ST. JOHN'S*	12/29/18																		
at Xavier*	01/02/19																		
at DePaul*	01/06/19																		
BUTLER*	01/09/19																		
at Marquette*	01/12/19																		
at Providence*	01/15/19																		
DEPAUL*	01/19/19																		
at Villanova*	01/27/19																		
PROVIDENCE*	01/30/19																		
at Butler*	02/02/19																		
CREIGHTON*	02/09/19																		
GEORGETOWN'	* 02/13/19																		
at Creighton*	02/17/19																		
XAVIER*	02/20/19																		
at St. John's*	02/23/19																		
at Georgetown*	03/02/19																		
MARQUETTE*	03/06/19																		
VILLANOVA*	03/09/19																		



# TAUREAN THOMPSON

#15 • SOPHOMORE • FORWARD • 6-11 • 215 • NEW YORK, N.Y. • SYRACUSE

>> Averaged 9.2 points at Syracuse in 2016-17 and averaged 15.0 points & 8.0 rebounds in Orange's Postseason NIT run >> Outstanding offensive abilities both inside and out

>> Played at St. Anthony's where team was 28-2 in 2014-15 and won NJSIAA Non-Public B North championship

MILESTONE TRACKER То 400 Ртз..... 48 To 200 FGM.....52 To 200 REB ...... 57 To 50 BLK ...... 10

CA	RE	ER S	<b>STA</b>	IST	ICS				<b>З-Р</b> ол	ΙΤ					REB	OUNDS									
YEAR	GP	GS	MIN	AVG	FG	FGA	РСТ	FG	FGA	PCT	FT	FTA	PCT	0FF	DEF	тот	AVG	PF	FO	AST	ТО	BLK	STL	PTS	AVG
							2016-17 AT SYRACUSE UNIVERSITY																		
<u>16-1</u>	7 34	21	607	17.9	130	238	.546	3	16	.188	49	<i>76</i>	.645	47	82	129	<u>3.8</u>	84	0	19	44	33	23	312	<u>9.2</u>
<u>18-1</u>	97	0	82	11.7	18	47	.383	2	10	.200	2	5	.400	6	8	14	2.0	17	0	1	6	6	0	40	5.7
TOTA	L 41	21	689	16.8	148	285	.519	5	26	.192	51	81	.630	53	<i>90</i>	143	3.5	101	0	20	50	39	23	352	8.6

P

### 2018-19 SEASON HIGHLIGHTS

· HAD AN EXCELLENT PERFORMANCE VS. GRAND CANYON IN THE WOODEN LEGACY QUARTERFINALS WITH 12 POINTS AND TWO BLOCKS IN JUST 15 MINUTES

SEASON HIGHS PTS: 12 - vs. Grand Canyon 11/22/18

REB: 4 - vs. Hawai'i 11/23/18 AST: 1 - vs. Miami (FL) 11/25/18 FGM: 5 - vs. Grand Canyon 11/22/18 FGA: 11 - vs. Hawai'i 11/23/18 **3FGM:** 1, 2x - last vs. Grand Canyon 11/22/18 3FGA: 3 - vs. Wagner 11/6/18 FTM: 1, 2x - last vs. Miami (FL) 11/25/18 FTA: 2, 2x - last vs. Miami (FL) 11/25/18 BLK: 3 - vs. Wagner 11/6/18 STL: **TO:** 3 - at Nebraska 11/14/18 MIN: 21 - vs. Wagner 11/6/18

**CAREER HIGHS** PTS: 22 - vs. Boston University 12/10/16 **REB:** 12 - at Georgia Tech 2/19/17 AST: 5 - vs. Eastern Michigan 12/19/16 FGM: 10 - vs. Boston University 12/10/16 FGA: 21 - at Georgia Tech 2/19/17 3FGM: 1, 5x - last vs. Grand Canyon 11/22/18 3FGA: 3 - vs. Wagner 11/6/18 FTM: 5, 2x - last at Louisville 2/26/17 FTA: 8 - at Boston College 1/1/17 BLK: 3. 5x - last vs. Wagner 11/6/18 STL: 5 - vs. Ole Miss 3/18/17 **T0:** 4 - at Louisville 2/26/17 MIN: 33 - at Georgia Tech 2/19/17

### THOMPSON GAME-BY-GAME

OPPONENT	DATE	GS	MIN	FG	PCT	3FG	PCT	FT	PCT	OFF	DEF	REB	PF	AST	TO	BLK	STL	PTS	AVG
WAGNER	11/06/18		21	3-9	.333	1-3	.333	0-1	.000	1	1	2	4	0	1	3	0	7	7.0
at Nebraska	11/14/18		5	0-3	.000	0-2	.000	0-0	.000	0	2	2	4	0	3	0	0	0	3.5
SAINT LOUIS	11/17/18		6	1-5	.200	0-0	.000	0-0	.000	1	1	2	2	0	0	0	0	2	3.0
vs. Grand Canyor	n 11/22/18		15	5-7	.714	1-2	.500	1-2	.500	1	1	2	4	0	1	2	0	12	5.3
vs. Hawai'i	11/23/18		15	4-11	.364	0-2	.000	0-0	.000	2	2	4	1	0	0	1	0	8	5.8
vs. Miami (FL)	11/25/18		14	3-8	.375	0-1	.000	1-2	.500	1	1	2	2	1	1	0	0	7	6.0
LOUISVILLE	12/01/18		6	2-4	.500	0-0	.000	0-0	.000	0	0	0	0	0	0	0	0	4	5.7
UNH	12/04/18									DNP									
vs. Kentucky	12/08/18																		
RUTGERS	12/15/18																		
SACRED HEART	12/19/18																		
at Maryland	12/22/18																		
ST. JOHN'S*	12/29/18																		
at Xavier*	01/02/19																		
at DePaul*	01/06/19																		
BUTLER*	01/09/19																		
at Marquette*	01/12/19																		
at Providence*	01/15/19																		
DEPAUL*	01/19/19																		
at Villanova*	01/27/19																		
PROVIDENCE*	01/30/19																		
at Butler*	02/02/19																		
CREIGHTON*	02/09/19																		
GEORGETOWN'																			
at Creighton*	02/17/19																		
XAVIER*	02/20/19																		
at St. John's*	02/23/19																		
at Georgetown*	03/02/19																		
MARQUETTE*	03/06/19																		
VILLANOVA*	03/09/19																		



## MYLES CALE #22 • SOPHOMORE • GUARD/FORWARD • 6-6 • 210 • MIDDLETOWN, DEL. • APPOQUINIMINK

>> Posted freshman year numbers similar to Desi Rodriguez's freshman year

>> Averaged 28 minutes over final seven games of last season, during which SHU went 4-3

**MILESTONE TRACKER** To 300 Pts...... 91 To 100 Ast.....67 To 100 REB ..... 18 To 100 STL.....74

CA	REE	ER S	TAT	<b>IST</b>	ICS				<b>3-Р</b> ол	π					REBO	OUNDS									
YEAR	GP	GS	MIN	AVG	FG	FGA	PCT	FG	FGA	PCT	FT	FTA	PCT	OFF	DEF	тот	AVG	PF	FO	AST	ТО	BLK	STL	PTS	AVG
<u>17-18</u>	34	5	584	17.2	56	120	.467	13	46	.283	22	35	.629	18	37	55	1.6	49	0	22	31	5	20	147	4.3
<u>18-19</u>	8	8	215	26.9	24	60	.400	7	17	.412	7	15	.467	7	20	27	3.4	17	0	11	11	1	6	62	7.8
TOTA	. 42	13	<i>799</i>	19.0	80	180	.444	20	63	.317	29	50	.580	25	57	82	2.0	66	0	33	42	6	26	209	5.0

### 2018-19 SEASON HIGHLIGHTS

- · CAREER-HIGH FIVE ASSISTS IN THE WIN OVER GRAND CANYON IN THE WOODEN LEGACY QUARTERFINALS
- · CAREER-HIGH 14 POINTS & SEVEN REBOUNDS, PLUS HE MADE 3 OF HIS 4 **3-POINT ATTEMPTS IN A WIN OVER NEW HAMPSHIRE**
- T **SEASON HIGHS** PTS: 14 - vs. New Hampshire 12/4/18 REB: 7 - vs. New Hampshire 12/4/18 AST: 5 - vs. Grand Canyon 11/22/18 FGM: 5 - vs. New Hampshire 12/4/18 FGA: 13 - vs. Louisville 12/1/18 3FGM: 3 - vs. New Hampshire 12/4/18 3FGA: 4, 2x - last vs. New Hampshire 12/4/18 FTM: 2 - vs. Grand Canyon 11/22/18 FTA: 7 - vs. Grand Canyon 11/22/18 BLK: 1 - vs. Wagner 11/6/18 STL: 2, 2x - last vs. Hawaii 11/23/18 TO: 3, 2x - last vs. New Hampshire 12/4/18 MIN: 36 - vs. Louisville 12/1/18

CAREER HIGHS
<b>PTS:</b> 14 - vs. New Hampshire 12/4/18
REB: 7 - vs. New Hampshire 12/4/18
<b>AST:</b> 5 - vs. Grand Canyon 11/22/18
FGM: 5, 2x - last vs. New Hampshire 12/4/18
FGA: 13 - vs. Louisville 12/1/18
<b>3FGM:</b> 3 - vs. New Hampshire 12/4/18
<b>3FGA:</b> 5 - at Creighton 1/17/18
FTM: 6 - vs. Butler 3/8/18
FTA: 7 - vs. Grand Canyon 11/22/18
<b>BLK:</b> 1, 6x - last vs. Wagner 11/6/18
<b>STL:</b> 4 - at Louisville 12/3/17
TO: 3, 3x - last vs. New Hampshire 12/4/18
MIN: 37, 2x - last vs. Butler 3/3/18

### **CALE GAME-BY-GAME**

OPPONENT	DATE	GS	MIN	FG	РСТ	3FG	РСТ	FT	PCT	OFF	DEF	REB	PF	AST	TO	BLK	STL	PTS	AVG
WAGNER	11/06/18	*	21	3-6	.500	1-3	.333	1-1	1.000	0	2	2	2	2	0	1	1	8	8.0
at Nebraska	11/14/18	*	28	1-7	.143	0-1	.000	0-0	.000	0	0	0	2	0	2	0	0	2	5.0
SAINT LOUIS	11/17/18	*	29	3-9	.333	1-1	1.000	1-2	.500	1	1	2	1	2	0	0	1	8	6.0
vs. Grand Canyon	11/22/18	*	31	3-5	.600	0-0	.000	2-7	.286	0	3	3	3	5	3	0	2	8	6.5
vs. Hawai'i	11/23/18	*	26	4-9	.444	1-2	.500	1-1	1.000	1	4	5	3	0	0	0	2	10	7.2
· · · ·	11/25/18	*	14	1-4	.250	0-2	.000	1-2	.500	0	5	5	3	1	1	0	0	3	6.5
LOUISVILLE	12/01/18	*	36	4-13	.308	1-4	.250	0-0	.000	2	1	3	0	0	2	0	0	9	6.9
UNH	12/04/18	*	30	5-7	.714	3-4	.750	1-2	.500	3	4	7	3	1	3	0	0	14	7.8
vs. Kentucky	12/08/18																		
	12/15/18																		
SACRED HEART																			
	12/22/18																		
	12/29/18																		
	01/02/19																		
	01/06/19																		
	01/09/19																		
1	01/12/19																		
	01/15/19																		
	01/19/19																		
	01/27/19																		
	01/30/19																		
	02/02/19																		
	02/09/19																		
GEORGETOWN*																			
•	02/17/19																		
	02/20/19																		
	02/23/19																		
•	03/02/19																		
	03/06/19																		
VILLANOVA*	03/09/19																		



# SANDRO MAMUKELASHVILI

#23 • SOPHOMORE • FORWARD • 6-10 • 230 • TBILISI, GEORGIA • MONTVERDE ACADEMY (FLA.)

### 2018 Wooden Legacy Tournament Honorable Mention · 2018 BIG EAST All-Academic Team

>> Fifth in the BIG EAST in rebounding & third in blocks >> Averaged 7.3 points, 7.3 rebounds and 1.7 assists at the Wooden Legacy >> Nicknamed "Mamu" and speaks four languages >> Ranked the third-highest recruit in Europe for his 1999 birth year, according to Eurohopes.com>> Attended Montverde Academy & helped team to runner-up finish at DICK'S High School National Championship Tournament

T

YEAR         GP         GS         MIN         AVG         FG         FGA         PCT         FT         FTA         PCT         OFF         DEF           17-18         34         0         325         9.6         32         68         471         8         27         296         15         25         .600         27         36           18-19         8         231         28.9         26         57         .456         3         15         .200         17         29         .586         16         .47           TUTAL         42         8         .556         .13.2         .58         .125         .464         .11         .42         .262         .32         .54         .593         .43         .83														OUNDS											
YEAR	GP	GS	MIN	AVG	FG	FGA	РСТ	FG	FGA	PCT	FT	FTA	PCT	0FF	DEF	тот	AVG	PF	FO	AST	ТО	BLK	STL	PTS	AVG
<u>17-18</u>	34	0	325	<u>9.6</u>	32	<u>68</u>	.471	8	27	.296	15	25	.600	27	36	63	1.9	51	1	16	14	16	8	87	2.6
18-19	8	8	231	28.9	26	57	.456	3	15	.200	17	29	.586	16	47	63	7.9	20	0	11	9	14	5	72	9.0
TOTAL	L 42	8	556	13.2	<b>58</b>	125	.464	11	42	.262	32	54	.593	43	83	126	3.0	71	2	27	23	30	13	159	<i>3.8</i>

### 2018-19 SEASON HIGHLIGHTS

- NEARLY HAD FIRST CAREER DOUBLE-DOUBLE WITH 8 POINTS AND CAREER-HIGH 12 REBOUNDS AT NEBRASKA
- $\cdot$  HIT FIRST THREE OF THE SEASON VS. HAWAI'I THAT HELPED GIVE PIRATES MOMENTUM TO FINISH OFF THE RAINBOW WARRIORS AT THE WOODEN LEGACY SEMIFINALS
- · BLOCKED A SEASON-HIGH FOUR SHOTS VS. LOUISVILLE
- BEST OVERALL PERFORMANCE OF HIS CAREER VS. NEW HAMPSHIRE: 14 POINTS, 11 REBOUNDS, THREE ASSISTS, TWO BLOCKS, TWO STEALS

### SEASON HIGHS

PTS: 14 - vs. New Hampshire 12/4/18 REB: 12 - at Nebraska 11/14/18 AST: 3 - vs. New Hampshire 12/4/18 FGM: 6 - vs. New Hampshire 12/4/18 FGA: 12 - vs. Miami (FL) 11/25/18 FFGM: 1, 3x - last vs. New Hampshire 12/4/18 3FGA: 4, 2x - last vs. Naimi (FL) 11/25/18 FTM: 5, 2x - last vs. Miami (FL) 11/25/18 FTA: 7 - vs. Saint Louis 11/17/18 BLK: 4 - vs. Louisville 12/1/18 STL: 2 - vs. New Hampshire 12/4/18 TO: 3 - vs. Grand Canyon 11/22/18 MIN: 35 - at Nebraska 11/14/18 CAREER HIGHS PTS: 17 - at Xavier 2/14/18 REB: 12 - at Nebraska 11/14/18 AST: 3 - vs. New Hampshire 12/4/18 FGM: 6 - vs. New Hampshire 12/4/18 FGA: 12 - vs. Miami (FL) 11/25/18 3FGM: 1, 11x - last vs. New Hampshire 12/4/18 3FGA: 4, 2x - last vs. Miami (FL) 11/25/18 FTM: 6 - at Xavier 2/14/18 FTA: 7 - vs. Saint Louis 11/17/18 BLK: 4, 2x - last vs. Louisville 12/1/18 STL: 2, 2x - last vs. New Hampshire 12/4/18 TO: 3, 2x - last vs. Grand Canyon 11/22/18 MIN: 35 - at Nebraska 11/14/18

### MAMUKELASHVILI GAME-BY-GAME

OPPONENT	DATE	GS	MIN	FG	PCT	3FG	PCT	FT	PCT	OFF	DEF	REB	PF	AST	TO	BLK	STL	PTS	AVG
WAGNER	11/06/18	*	24	2-4	.500	0-2	.000	3-4	.750	3	2	5	0	2	0	2	0	7	7.0
at Nebraska	11/14/18	*	35	4-9	.444	0-1	.000	0-4	.000	3	9	12	2	0	1	2	1	8	7.5
SAINT LOUIS	11/17/18	*	29	3-10	.300	0-4	.000	5-7	.714	2	5	7	4	0	1	2	1	11	8.7
vs. Grand Canyor	n <b>11/22/18</b>	*	26	2-3	.667	0-0	.000	1-2	.500	1	7	8	4	1	3	1	0	5	7.8
vs. Hawai'i	11/23/18	*	27	1-4	.250	1-2	.500	5-6	.833	2	7	9	4	1	2	0	0	8	7.8
vs. Miami (FL)	11/25/18	*	30	4-12	.250	1-4	.250	0-0	.000	0	5	5	2	3	0	1	1	9	8.0
LOUISVILLE	12/01/18	*	31	4-6	.667	0-1	.000	2-3	.667	1	5	6	2	1	0	4	0	10	8.3
UNH	12/04/18	*	29	6-9	.667	1-1	1.000	1-3	.333	4	7	11	2	3	2	2	2	14	9.0
vs. Kentucky	12/08/18																		
RUTGERS	12/15/18																		
SACRED HEART																			
at Maryland	12/22/18																		
ST. JOHN'S*	12/29/18																		
at Xavier*	01/02/19																		
at DePaul*	01/06/19																		
BUTLER*	01/09/19																		
at Marquette*	01/12/19																		
at Providence*	01/15/19																		
DEPAUL*	01/19/19																		
at Villanova*	01/27/19																		
PROVIDENCE*	01/30/19																		
at Butler*	02/02/19																		
CREIGHTON*	02/09/19																		
GEORGETOWN*																			
at Creighton*	02/17/19																		
XAVIER*	02/20/19																		
at St. John's*	02/23/19																		
at Georgetown*	03/02/19																		
MARQUETTE*	03/06/19																		
VILLANOVA*	03/09/19																		



#30 · JUNIOR · GUARD · 6-3 · 190 · SPRINGFIELD, N.J. · HARTFORD

>> Previously attended the University of Hartford but was not on the men's basketball team >> Captained Franklin High School his senior year >> Father, Anthony Avent Sr., was a 1,000-point scorer at Seton Hall & a 1991 All-America honorable mention

	REE	R S	STA1	IST	ICS		3-Point A PCT FG FGA PCT FT								REBO	OUNDS									
YEAR	GP	GS	MIN	AVG	FG	FGA	PCT	FG	FGA	PCT	FT	FTA	PCT	0FF	DEF	тот	AVG	PF	<i>F0</i>	AST	ТО	BLK	STL	PTS	AVG
<u>18-19</u>	2	0	3	1.5	0	1	.000	0	1	.000	0	0	.000	0	0	0	0.0	1	0	0	0	0	0	0	0.0
TOTAL	. 2	0	3	1.5	0	1	.000	0	1	.000	0	0	.000	0	0	0	0.0	1	0	0	0	0	0	0	0.0

### 2018-19 SEASON HIGHLIGHTS

5	SEASON HIGHS		CAREER HIGHS
~~	SEASON Mano	~~	GARLER MARIO
PTS:		PTS:	
REB:		REB:	
AST:		AST:	
FGM:		FGM:	
FGA:		FGA:	
3FGM:		3FGM:	
3FGA:		3FGA:	
FTM:		FTM:	
FTA:		FTA:	
BLK:		BLK:	
STL:		STL:	
TO:		TO:	
MIN:		MIN:	

### **AVENT GAME-BY-GAME**

OPPONENT	DATE	GS	MIN	FG	РСТ	3FG	РСТ	FT	PCT	OFF	DEF	REB	PF	AST	TO	BLK	STL	PTS	AVG
WAGNER	11/06/18		2	0-0	.000	0-0	.000	0-0	.000	0	0	0	1	0	0	0	0	0	0.0
at Nebraska	11/14/18									DNP									
SAINT LOUIS	11/17/18									DNP									
vs. Grand Canyor	n 11/22/18									DNP									
vs. Hawai'i	11/23/18									DNP									
vs. Miami (FL)	11/25/18									DNP									
LOUISVILLE	12/01/18									DNP									
UNH	12/04/18		1	0-1	.000	0-1	.000	0-0	.000	0	0	0	0	0	0	0	0	0	0.0
vs. Kentucky	12/08/18																		
RUTGERS	12/15/18																		
SACRED HEART	12/19/18																		
at Maryland	12/22/18																		
ST. JOHN'S*	12/29/18																		
at Xavier*	01/02/19																		
at DePaul*	01/06/19																		
BUTLER*	01/09/19																		
at Marquette*	01/12/19																		
at Providence*	01/15/19																		
DEPAUL*	01/19/19																		
at Villanova*	01/27/19																		
	01/30/19																		
at Butler*	02/02/19																		
CREIGHTON*	02/09/19																		
GEORGETOWN*																			
at Creighton*	02/17/19																		
XAVIER*	02/20/19																		
at St. John's*	02/23/19																		
at Georgetown*	03/02/19																		
MARQUETTE*	03/06/19																		
VILLANOVA*	03/09/19																		



#32 • FRESHMAN • FORWARD • 6-9 • 265 • NEWARK, N.J. • MONTVERDE ACADEMY (FLA.)

>> Played postgraduate year at Montverde Academy under Kevin Boyle >> Played high school basketball at Newark East Side, same school that delivered Ismael Sanogo >> His Newark East Side team was runner-up in the 2014 New Jersey Tournament of Champions

	REE	ER S	TA1	<b>IST</b>	ICS		3-Ролт A PCT FG FGA PCT FT								REBO	OUNDS									
YEAR	GP	GS	MIN	AVG	FG	FGA	PCT	FG	FGA	PCT	FT	FTA	PCT	0FF	DEF	тот	AVG	PF	FO	AST	ТО	BLK	STL	PTS	AVG
<u>18-19</u>	2	0	6	3.0	1	2	.500	0	0	.000	0	0	.000	0	0	0	0.0	0	0	0	0	0	0	2	1.0
TOTAL	. 2	0	6	3.0	1	2	.500	0	0	.000	0	0	.000	0	0	0	0.0	0	0	0	0	0	0	2	1.0

### 2018-19 SEASON HIGHLIGHTS

SEASON HIGHS	CAREER HIGHS
<b>PTS:</b> 2 - vs. Wagner 11/6/18	<b>PTS:</b> 2 - vs. Wagner 11/6/18
REB:	REB:
AST:	AST:
<b>FGM:</b> 1 - vs. Wagner 11/6/18	FGM: 1 - vs. Wagner 11/6/18
FGA: 2 - vs. Wagner 11/6/18	FGA: 2 - vs. Wagner 11/6/18
3FGM:	3FGM:
3FGA:	3FGA:
FTM:	FTM:
FTA:	FTA:
BLK:	BLK:
STL:	STL:
TO:	TO:
<b>MIN:</b> 4 - vs. Wagner 11/6/18	MIN: 4 - vs. Wagner 11/6/18

### **BRODIE GAME-BY-GAME**

OPPONENT	DATE	GS	MIN	FG	PCT	3FG	PCT	FT	PCT	OFF	DEF	REB	PF	AST	то	BLK	STL	PTS	AVG
WAGNER	11/06/18		4	1-2	.500	0-0	.000	0-0	.000	0	0	0	0	0	0	0	0	2	2.0
at Nebraska	11/14/18									DNP									
SAINT LOUIS	11/17/18									DNP									
vs. Grand Canyor	n 11/22/18									DNP									
vs. Hawai'i	11/23/18									DNP									
vs. Miami (FL)	11/25/18									DNP									
LOUISVILLE	12/01/18									DNP									
UNH	12/04/18		2	0-0	.000	0-0	.000	0-0	.000	0	0	0	0	0	0	0	0	0	1.0
vs. Kentucky	12/08/18																		
RUTGERS	12/15/18																		
SACRED HEART	12/19/18																		
at Maryland	12/22/18																		
ST. JOHN'S*	12/29/18																		
at Xavier*	01/02/19																		
at DePaul*	01/06/19																		
BUTLER*	01/09/19																		
at Marquette*	01/12/19																		
at Providence*	01/15/19																		
DEPAUL*	01/19/19																		
at Villanova*	01/27/19																		
PROVIDENCE*	01/30/19																		
at Butler*	02/02/19																		
CREIGHTON*	02/09/19																		
GEORGETOWN*	02/13/19																		
at Creighton*	02/17/19																		
XAVIER*	02/20/19																		
at St. John's*	02/23/19																		
at Georgetown*	03/02/19																		
MARQUETTE*	03/06/19																		
VILLANOVA*	03/09/19																		

22





# SHAVAR REYNOLDS

#33 • SOPHOMORE • GUARD • 6-2 • 195 • MANCHESTER, N.J. • MANCHESTER TOWNSHIP

### 2018 BIG EAST ALL-ACADEMIC TEAM

>> Played four years at Manchester Township, where he was a 1,000-point scorer >> Helped Manchester to 54-28 record over last three seasons >> Produced two triple-doubles during his senior year at Manchester

MILESTONE T	RACKER
To 100 Pts 86	To 100 FGM97
To 100 Reb 90	To 100 Ast94

CAREER STATISTICS 3-POINT												REBO	OUNDS										
Year GP GS	MIN	AVG	FG	FGA	PCT	FG	FGA	PCT	FT	FTA	PCT	0FF	DEF	тот	AVG	PF	FO	AST	ТО	BLK	STL	PTS	AVG
<u>17-18 19 0</u>	24	1.3	2	7	.286	1	2	.500	2	2	1.000	1	4	5	0.3	5	0	1	2	0	1	7	0.4
<u>18-19 8 0</u>	57	7.1	1	10	.100	1	9	.111	4	4	1.000	1	4	5	0.6	12	0	5	2	0	3	7	0.9
<b>TOTAL</b> 27 0	81	3.0	3	17	.176	2	11	.182	6	6	1.000	2	8	10	0.4	17	0	6	4	0	4	14	0.5
2018-19 SEASON HIGHLIGHTS											Ę	R		SEA	SON	HIGH	S				C/	REER	HIGHS
															11/6/1 11/6/1						-	er 11/6/ er 11/6/	
														-	11/6/1						-	er 11/6/	

FGA: 4 - vs. Wagner 11/6/18 3FGM: 1 - vs. Wagner 11/6/18 3FGA: 4 - vs. Wagner 11/6/18 FTM: 4 - vs. Wagner 11/6/18 FTA: 4 - vs. Wagner 11/6/18 BLK: STL: 3 - vs. Wagner 11/6/18 TO: 1, 2x - last vs. New Hampshire 12/4/18 MIN: 16, 2x - last vs. New Hampshire 12/4/18

FGM: 1 - vs. Wagner 11/6/18

CAREER HIGHS
PTS: 7 - vs. Wagner 11/6/18
REB: 4 - vs. Wagner 11/6/18
AST: 3 - vs. Wagner 11/6/18
FGM: 1, 3x - last vs. Wagner 11/6/18
FGA: 4 - vs. Wagner 11/6/18
3FGA: 4 - vs. Wagner 11/6/18
3FGA: 4 - vs. Wagner 11/6/18
FTM: 4 - vs. Wagner 11/6/18
FTA: 4 - vs. Wagner 11/6/18
ELK:
STL: 3 - vs. Wagner 11/6/18
T0: 1, 3x - last vs. Miami (FL) 11/25/18

MIN: 16, 2x - last vs. New Hampshire 12/4/18

### **REYNOLDS GAME-BY-GAME**

OPPONENT	DATE	GS	MIN	FG	PCT	3FG	PCT	FT	PCT	OFF	DEF	REB	PF	AST	TO	BLK	STL	PTS	AVG
VAGNER	11/06/18		16	1-4	.250	1-4	.250	4-4	1.000	1	3	4	1	3	0	0	3	7	7.0
it Nebraska	11/14/18		4	0-0	.000	0-0	.000	0-0	.000	0	0	0	1	0	0	0	0	0	3.5
SAINT LOUIS	11/17/18		4	0-1	.000	0-1	.000	0-0	.000	0	0	0	1	1	0	0	0	0	2.3
s. Grand Canyo	n 11/22/18		3	0-0	.000	0-0	.000	0-0	.000	0	0	0	3	0	0	0	0	0	1.8
s. Hawai'i	11/23/18		4	0-1	.000	0-1	.000	0-0	.000	0	0	0	1	0	0	0	0	0	1.4
s. Miami (FL)	11/25/18		7	0-1	.000	0-1	.000	0-0	.000	0	1	1	1	0	1	0	0	0	1.2
OUISVILLE	12/01/18		3	0-0	.000	0-0	.000	0-0	.000	0	0	0	1	0	0	0	0	0	1.0
JNH	12/04/18		16	0-3	.000	0-2	.000	0-0	.000	0	0	0	3	1	1	0	0	0	0.9
s. Kentucky	12/08/18																		
RUTGERS	12/15/18																		
ACRED HEART	12/19/18																		
t Maryland	12/22/18																		
ST. JOHN'S*	12/29/18																		
t Xavier*	01/02/19																		
t DePaul*	01/06/19																		
BUTLER*	01/09/19																		
t Marquette*	01/12/19																		
t Providence*	01/15/19																		
)EPAUL*	01/19/19																		
t Villanova*	01/27/19																		
ROVIDENCE*	01/30/19																		
t Butler*	02/02/19																		
REIGHTON*	02/09/19																		
<b>BEORGETOWN</b>	02/13/19																		
t Creighton*	02/17/19																		
AVIER*	02/20/19																		
t St. John's*	02/23/19																		
t Georgetown*	03/02/19																		
ARQUETTE*	03/06/19																		
/ILLANOVA*	03/09/19																		



#35 • JUNIOR • CENTER • 7-2 • 255 • ST. THOMAS, JAMAICA • VINCENNES UNIVERSITY

### **2018 BIG EAST ALL-ACADEMIC TEAM**

>> Played junior college basketball at Vincennes, where he ranked 10th in the nation in blocked shots (85) during his sophomore season >> Helped Vincennes go 32–3, win the Region 16 district championship and reach quarterfinals of NJCAA Div. I Championship

CA	REE	R S	TAT	IST	ICS		3-Роілт А РСТ FG FGA РСТ FT								REBO	OUNDS									
YEAR	GP	GS	MIN	AVG	FG	FGA	PCT	FG	FGA	PCT	FT	FTA	PCT	0FF	DEF	тот	AVG	PF	FO	AST	ТО	BLK	STL	PTS	AVG
<u>18-19</u>	7	0	44	<u>6.3</u>	5	9	.556	0	0	.000	4	7	.571	2	10	12	1.7	7	0	0	6	5	0	14	2.0
TOTAL	7	0	44	6.3	5	9	.556	0	0	.000	4	7	.571	2	10	12	1.7	7	0	0	6	5	0	14	2.0

### 2018-19 SEASON HIGHLIGHTS

T.	SEASON HIGHS
PTS: 7	7 - vs. Saint Louis 11/17/18
REB: 4	1 - at Nebraska 11/14/18
AST:	
FGM: a	2 - vs. Saint Louis 11/17/18
FGA: 3	3 - vs. Saint Louis 11/17/18
FTM: 3	3 - vs. Saint Louis 11/17/18
FTA: 5	5 - vs. Saint Louis 11/17/18
BLK: 2	? - vs. Saint Louis 11/17/18
STL:	
<b>TO:</b> 2,	2x - last vs. Louisville 12/11/18
<b>MIN:</b> 1	2 - at Nebraska 11/14/18

CAREER HIGHS PTS: 7 - vs. Saint Louis 11/17/18 REB: 4 - at Nebraska 11/14/18 AST: FGM: 2 - vs. Saint Louis 11/17/18 FGA: 3 - vs. Saint Louis 11/17/18 FTM: 3 - vs. Saint Louis 11/17/18 FTA: 5 - vs. Saint Louis 11/17/18 BLK: 2 - vs. Saint Louis 11/17/18 STL: TO: 2, 2x - last vs. Louisville 12/11/18 MIN: 12 - at Nebraska 11/14/18

### **GILL GAME-BY-GAME**

		UA																	
OPPONENT	DATE	GS	MIN	FG	PCT	3FG	PCT	FT	PCT	OFF	DEF	REB	PF	AST	то	BLK	STL	PTS	AVG
WAGNER	11/06/18		7	0-1	.000	0-0	.000	1-2	.500	0	3	3	1	0	1	1	0	1	1.0
at Nebraska	11/14/18		12	0-2	.000	0-0	.000	0-0	.000	1	3	4	1	0	2	1	0	0	0.5
SAINT LOUIS	11/17/18		11	2-3	.667	0-0	.000	3-5	.600	1	1	2	1	0	1	2	0	7	2.7
vs. Grand Canyo	n 11/22/18		3	1-1	1.000	0-0	.000	0-0	.000	0	1	1	1	0	0	0	0	2	2.5
vs. Hawai'i	11/23/18		2	0-0	.000	0-0	.000	0-0	.000	0	0	0	1	0	0	1	0	0	2.0
vs. Miami (FL)	11/25/18		3	1-1	1.000	0-0	.000	0-0	.000	0	0	0	1	0	0	0	0	2	2.0
LOUISVILLE	12/01/18		7	1-1	1.000	0-0	.000	0-0	.000	0	2	2	1	0	2	0	0	2	2.0
UNH	12/04/18									DNP									
vs. Kentucky	12/08/18																		
RUTGERS	12/15/18																		
SACRED HEART	12/19/18																		
at Maryland	12/22/18																		
ST. JOHN'S*	12/29/18																		
at Xavier*	01/02/19																		
at DePaul*	01/06/19																		
BUTLER*	01/09/19																		
at Marquette*	01/12/19																		
at Providence*	01/15/19																		
DEPAUL*	01/19/19																		
at Villanova*	01/27/19																		
PROVIDENCE*	01/30/19																		
at Butler*	02/02/19																		
CREIGHTON*	02/09/19																		
GEORGETOWN <sup>3</sup>	* 02/13/19																		
at Creighton*	02/17/19																		
XAVIER*	02/20/19																		
at St. John's*	02/23/19																		
at Georgetown*	03/02/19																		
MARQUETTE*	03/06/19																		
VILLANOVA*	03/09/19																		



# 2018-19 OVERALL STATS

RECORD:	OVERALL	HOME	AWAY	NEUTRAL
ALL GAMES	5-3	2-2	0-1	3-0
CONFERENCE	0-0	0-0	0-0	0-0
NON-CONFERENCE	5-3	2-2	0-1	3-0


					Total		3-Poi	nt	F-Thro	w	l	Rebou	inds									
##	Player	gp-gs	min	avg	fg-fga	fg%	3fg-fga	3fg%	ft-fta	ft%	off	def	tot	avg	pf	dq	а	to	blk	stl	pts	avg
13	Powell,Myles	8-8	279	34.9	54-119	.454	24-68	.353	47-53	.887	2	26	28	3.5	16	0	18	18	1	14	179	22.4
01	Nzei,Michael	8-8	261	32.6	38-53	.717	0-0	.000	14-27	.519	14	27	41	5.1	16	0	7	6	1	2	90	11.3
23	Mamukelashvili,Sandr	8-8	231	28.9	26-57	.456	3-15	.200	17-29	.586	16	47	63	7.9	20	0	11	9	14	5	72	9.0
00	McKnight,Quincy	8-8	199	24.9	22-48	.458	5-12	.417	21-29	.724	2	23	25	3.1	24	1	21	8	0	12	70	8.8
22	Cale,Myles	8-8	215	26.9	24-60	.400	7-17	.412	7-15	.467	7	20	27	3.4	17	0	11	11	1	6	62	7.8
15	Thompson, Taurean	7-0	82	11.7	18-47	.383	2-10	.200	2-5	.400	6	8	14	2.0	17	0	1	6	6	0	40	5.7
02	Nelson,Anthony	8-0	127	15.9	10-28	.357	0-4	.000	3-3	1.000	0	11	11	1.4	13	0	20	11	0	4	23	2.9
14	Rhoden, Jared	8-0	99	12.4	8-23	.348	2-12	.167	4-6	.667	7	10	17	2.1	4	0	1	2	1	4	22	2.8
35	Gill,Romaro	7-0	44	6.3	5-9	.556	0-0	.000	4-7	.571	2	10	12	1.7	7	0	0	6	5	0	14	2.0
32	Brodie,Darnell	2-0	6	3.0	1-2	.500	0-0	.000	0-0	.000	0	0	0	0.0	0	0	0	0	0	0	2	1.0
33	Reynolds,Shavar	8-0	57	7.1	1-10	.100	1-9	.111	4-4	1.000	1	4	5	0.6	12	0	5	2	0	3	7	0.9
30	Avent, Asiah	2-0	3	1.5	0-1	.000	0-1	.000	0-0	.000	0	0	0	0.0	1	0	0	0	0	0	0	0.0
	Team										10	12	22					2				
	Total	8	1603		207-457	.453	44-148	.297	123-178	.691	67	198	265	33.1	147	1	95	81	29	50	581	72.6
	Opponents	8	1598		185-433	.427	65-186	.349	95-129	.736	65	203	268	33.5	157	-	100	122	31	32	532	66.5

TEAM STATISTICS			HALL	OPP
SCORING			581	532
Points per game			72.6	66.5
Scoring margin			+6.1	-
FIELD GOALS-ATT			207-457	185-433
Field goal pct			.453	.427
3 POINT FG-ATT			44-148	65-186
3-point FG pct			.297	.349
3-pt FG made per game	Э		5.5	8.1
FREE THROWS-ATT			123-178	95-129
Free throw pct			.691	.736
F-Throws made per gar	ne		15.4	11.9
REBOUNDS			265	268
Rebounds per game			33.1	33.5
Rebounding margin			-0.4	-
ASSISTS			95	100
Assists per game			11.9	12.5
TURNOVERS			81	122
Turnovers per game			10.1	15.3
Turnover margin			+5.1	-
Assist/turnover ratio			1.2	0.8
STEALS			50	32
Steals per game			6.3	4.0
BLOCKS			29	31
Blocks per game			3.6	3.9
ATTENDANCE			24394	20657
Home games-Avg/Gam	e		4-6098	1-15713
Neutral site-Avg/Game			-	3-1648
Score by Periods	1st	2nd	Totals	
HALL	273	308	581	
Opponents	253	279	532	

Date	Opponent		Score	Att.
11/06/18	WAGNER	W	89-49	1655
11/14/18	at Nebraska	L	57-80	15713
11/17/18	SAINT LOUIS	L	64-66	7854
11/22/18	vs Grand Canyon	W	82-75	1266
11/23/18	vs Hawaii	W	64-54	2089
11/25/18	vs Miami	W	83-81	1589
12/01/18	LOUISVILLE	L	65-70	8505
12/04/18	NEW HAMPSHIRE	W	77-57	6380

\* - Conference game

## **TV/RADIO SPOT CHART**



**QUINCY McKNIGHT** Jr. • G • 6–4 • 185 • Bridgeport, Conn.



Sr. • F • 6-8 • 205 • Makurdi, Nigeria



**ANTHONY NELSON** Fr. • G • 6-4 • 175 • New York, N.Y.



Jr. • G • 6-2 • 195 • Trenton, N.J.



**JARED RHODEN** FR. • G/F • 6-6 • 205 • Baldwin, N.Y.



**TAUREAN THOMPSON** So. • F • 6-11 • 215 • New York, N.Y.




So. • C • 7–1 • 255 • Abuja, Nigeria



So. • G/F • 6-6 • 210 • Middletown, Del.





**ASIAH AVENT** Jr. • G • 6-3 • 190 • Springfield, N.J.



**DARNELL BRODIE** Fr. • F • 6-9 • 265 • Newark, N.J.



SHAVAR REYNOLDS So. • G • 6-2 • 195 • Manchester, N.J.



**ROMARO GILL** Jr. • C • 7-2 • 255 • St. Thomas, Jamaica



**KEVIN WILLARD** Head Coach • 9th Season • Pittsburgh '97



**GRANT BILLMEIER** Assistant Coach • 4th Season • Seton Hall '07



**TONY SKINN** Assistant Coach • 1st Season • George Mason '06



**DUANE WOODWARD** Assistant Coach • 1st Season • Boston College '98



**KYLE SMYTH** Director of Ops • 5th Season • Iona '12



**KEVIN LYNCH** Coordinator of Ops • 5th Season • Seton Hall '14

