

KENTUCKY

2018-19 MEN'S BASKETBALL

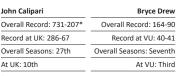




Saturday, Jan. 12 • 8:30 p.m. ET • Rupp Arena (23,000) • Lexington, Ky. #VUvsUK #DreamBIG • @KentuckyMBB 🕥 🚹 📵 🚺

THE BASICS





BY THE NUMBERS

All-time wins, NCAA 2.274 leader

SEC regular-season titles 48 the Wildcats have won

Record under Calipari 47-12 following a loss

> Consecutive home victories

TALE OF THE TAPE

12

UK	STAT	VU
82.6	Points PG	80.6
70.3	Opp. Points PG	71.9
38.0	Rebounds PG	40.1
14.6	Assists PG	13.7
5.4	Blocks PG	4.9
6.9	Steals PG	5.1
.490	FG Pct.	.455
.352	3-Pt FG Pct.	.337
.759	FT Pct.	.715
.429	Opp. FG Pct.	.407
.389	Opp. 3-Pt FG Pct.	.322

A WIN WOULD ...

- Be UK's 13th consecutive home victory
- · Keep the Wildcats a game back of first place in the SEC
- Put Calipari within 10 wins of Joe B. Hall's Kentucky win total
- · Extend UK's winning streak to five games vs. Vanderbilt
- Improve UK's record to 146-7 against the Commodores and 82-14 in the series when the game is played in Lexington
- Mark 11 straight victories over Vanderbilt in Lexington

PREVIOUS GAME STARTERS



ASHTON HAGANS 6-3 • 192 • GUARD • FRESHMAN CARTERSVILLE, GA. I NEWTON

Tied single-game UK record with eight steals vs. UNC | Three or more steals in four straight | Leads UK with 3.4 assists per game and has three or more in eight straight | Career-high scoring in three straight, including 18 vs. Texas A&M



KELDON JOHNSON 6-6 • 211 • GUARD • FRESHMAN SOUTH HILL, VA. | OAK HILL ACADEMY

Julius Erving watch list for best small forward | Wooden, Naismith watch lists for player of the year | Leads UK in scoring with 15.6 points per game | Scored in double figures in all but two games | Scored 21 points with four treys vs. UNC



TYLER HERRO 6-5 • 195 • GUARD • FRESHMAN

MILWAUKEE | WHITNALL HIGH SCHOOL

Jerry West watch list for best shooting guard | Averaging 13.8 points with teamhigh 26 3-pointers | USBWA National Freshman of the Week (Jan. 3) | Tallied a career-high 24 points en route to being named the game's MVP at Louisville



REID TRAVIS 6-8 • 238 • FORWARD • GRADUATE STUDENT

MINNEAPOLIS I STANFORD

Preseason All-SEC First Team | Two-time All-Pac-12 First Team | Totaled more than 1,400 points, 700 boards at Stanford | Averaging 13.8 points and 6.1 rebounds a game | Scored 20 or more points in a team-high-tying four games



PJ WASHINGTON

6-8 • 228 • FORWARD • SOPHOMORE DALLAS | FINDLAY PREP

Career-high 29 points vs. Seton Hall and 12 rebounds for third double-double Near triple-double vs. UNC with 11 points, 10 boards and career-high eight assists | Wooden, Naismith, NABC watch lists for player of the year

LEADERS

	POINTS PER GAME					
UK	Keldon Johnson	15.6				
VU	Simisola Shittu*	14.3				
	REBOUNDS PER GAME					
UK	PJ Washington	8.1				
VU	Simisola Shittu	8.3				
	ASSISTS PER GAM	E				
UK	Ashton Hagans	3.4				
VU	Saben Lee	3.7				
	STEALS PER GAME					
UK	Ashton Hagans	2.1				
VU	Saben Lee	1.0				
3-POINTERS						
UK	Tyler Herro	26				
VU	Matt Ryan	34				
	FIELD-GOAL PERCENT	AGE				
UK	Nick Richards	.621				
VU	Clevon Brown*	.514				
	FREE-THROW PERCENT	TAGE				
UK	Immanuel Quickley	.895				
VU	Matt Ryan	.810				

NEED TO KNOW

Kentucky was picked to win the SEC regular-season title by the media

Kentucky is 983-279 (.779) all-time in SEC play. Only two other teams have won more than 700 league games

Ashton Hagans is the first UK player with four straight games of at least three steals since Cliff Hawkins in the 2003-04 season. He's also scored career highs in points in three straight

Tyler Herro leads UK in scoring over the last eight games at 16.6 points per game. He's reached double figures in all eight and knocked down multiple 3-pointers in seven of the eight

John Calipari has won a combined 30 regular-season and tournament league titles as a head coach and trails only Mark Few (32) among active coaches. Only Few and Adolph Rupp (41) have more all time

DECEMBER 10/9 -/- UNC GREENSBORO 1 15 19/18 -/-19/18 9/10 vs. North Carolina4 29 16/15 RV/RV at Louisville JANUARY 13/14 -/- at Alabama* 18/18 -/- TEXAS A&M* 12 18/18 15 -/--/-19 -/-22 26 29 FEBRUARY

12

16

19

23

26

5

9

13-

MARCH

-/-

-/-

SCHEDULE

NOVEMBER

-/-VMI²

2/2 -/- ^TRANSYLVANIA

vs. Duke¹

AINDIANA UNIV. OF PA

SOUTHERN ILLINOIS

NORTH DAKOTA²

TENNESSEE STATE

WINTHROP²

MONMOUTH

vs. Seton Hall³

VANDERBILT*

at Georgia*

at Auburn*

KANSAS⁵

at Vanderbilt³

at Florida*

TENNESSEE*

at Missouri*

at Tennessee*

at Ole Miss*

-/- SEC Tournament⁶

FLORIDA*

AUBURN*

-/- ARKANSAS*

LSU*

MISSISSIPPI STATE

SOUTH CAROLINA*

at Mississippi State

UTAH

SEC

SEC

ESPN

SEC

SEC

SEC

SEC

SEC

ESPN2

ESPN2

CBS

ESPN2

ESPN

SEC

SEC

ESPN

ESPN

ESPN

ESPN/2

ESPN/2

ESPN/2

SEC

CBS

ESPN/2

ESPN/2

ESPN/2

CBS

FSPN/2/

SEC

CBS

ESPN/2/

U/SEC

CBS

FSPN/

W. 94-66

W, 86-64

L, 118-84

W. 71-59

W. 96-58

W, 92-82

W, 87-74

W. 77-62

W, 90-44

W, 78-61

L, 84-83^{OT}

W, 88-61

W, 80-72

W, 71-58

L, 77-75

W, 85-74

8:30 p.m.

7 p.m.

4 p.m.

7 p.m.

6 p.m.

9 p.m.

4/6 p.m.

7 p.m.

1 p.m.

7 p.m.

8 p.m.

9 p.m.

9 p.m.

2 p.m.

9 p.m.

2 p.m.

TBA

1:30 p.m.

OCTOBER

2

6

9

14 10/2

18

21 10/1 -/-

23

17 All times Eastern | *SEC conference game | HOME GAMES IN CAPS | ^Exhibition ¹State Farm Champions Classic (Indianapolis | Bankers Life Fieldhouse) ²Ohio Vallev Hardwood Showcase (Rupp Arena | Lexinaton, Kv.) ³Citi Hoops Classic (Madison Square Garden | New York) ⁴CBS Sports Classic (United Center | Chicago) ⁵SEC/Big 12 Challenge (Rupp Arena | Lexington, Ky.) ⁶SEC Tournament (Bridgestone Arena | Nashville, Tenn.)

BROADCAST INFO

SEC NFTWORK



LIK SPORTS **NETWORK**

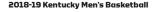
Tom Leach, play-by-play Mike Pratt, analyst

SATELLITE RADIO

Sirius 105 | XM 190 | Internet 961







*Darius Garland out for the season

TV CHART



HAGANS Freshman | Guard 6-3 | 192 Cartersville, Ga. Newton **y** @H23Ash @@ashton.hagans



Johnson Freshman | Guard 6-6 | 211 South Hill, Va. Oak Hill Academy @keldonjohnson



RICHARDS Sophomore | Forward 6-11 | 244 Kingston, Jamaica The Patrick School @iamnickrichards @nickrichards_ @iamnickrichards



QUICKLEY Freshman | Guard 6-3 | 185 Havre de Grace, Md. The John Carroll School @@immanuelquickley_



DAVID Senior | Guard 6-2 | 188 Pittsburgh Mt. Lebanon @JonnyDavid @idavid010 @JonnyDavidUK10



CALIPARI Junior | Guard 6-0 | 179 Franklin Lakes, N.J. MacDuffie School @bradcalipari @brad.calipari Ä @bradcalipari



JEMARL BAKER JR. R-Freshman | Guard 6-4 | 192 Menifee, Calif. Eleanor Roosevelt @jemarlbakerjr @jemarlbakerjr



HERRO Freshman | Guard 6-5 | 195 Milwaukee Whitnall @raf_tyler @ molimitherro



ZAN PAYNE Freshman | G/F 6-4 | 240 Lexington, Ky. Lexington Catholic @youngpayne2321 @@alexander.payne23



TRAVIS Graduate | Forward 6-8 | 240 Minneapolis Stanford University @2ReidTravis2 @ @reid_travis_22



MONTGOMERY Freshman | Forward 6-10 | 225 Fort Pierce, Fla. Wheeler @E_Montgomery @_mont23



WASHINGTON Sophomore | Forward 6-8 | 228 Dallas Findlay Prep @PJWashington @pj_washington



Head Coach 10th Season @UKCoachCalipari @ @UKCoachCalipari @UKCoachCalipari



Assoc. Head Coach Fifth season as associate HC



Assistant Coach Fourth season as assistant @CoachTonyBarbee



Assistant Coach Fifth season at UK Third season as assistant @UKCoachJustus @ @UKCoachJustus



Special Asstistant Third season as special asst.

Pronunciation Guide

JEMARL Baker (Jamal) Brad/John CALIPARI (cal-uh-PEAR-ee) Ashton HAGANS (HAY-Gens)

					RUS			
ALP	ALPHABETICAL							
No.	Name	Pos.	Нт.	WT.	CL.			
13	Jemarl Baker Jr.	G	6-4	192	R-Fr.			
12	Brad Calipari	G	6-0	179	Jr.			
10	Jonny David	G	6-2	188	Sr.			
2	Ashton Hagans	G	6-3	192	Fr.			
14	Tyler Herro	G	6-5	195	Fr.			
3	Keldon Johnson	G	6-6	211	Fr.			
23	EJ Montgomery	F	6-10	225	Fr.			
21	Zan Payne	G/F	6-4	240	Fr.			
5	Immanuel Quickley	G	6-3	185	Fr.			
4	Nick Richards	F	6-11	244	So.			
22	Reid Travis	F	6-8	240	Gr.			
25	PJ Washington	F	6-8	228	So.			

Head Coach: John Calipari (Clarion, 1982) Associate Head Coach: Kenny Payne (Louisville, 2003) Assistant Coaches: Tony Barbee (UMass, 1993) Joel Justus (UNC Wilmington, 2004)

Special Asst. to the Head Coach: John Robic (Denison, 1986) Assoc. AD/Basketball Operations: Chris Woolard (UCLA, 1997)

Roster

				-		-
LΡ	PHABETICAL					
э.	NAME	Pos.	Нт.	WT.	CL.	HOMETOWN (PREVIOUS SCHOOL)
}	Jemarl Baker Jr.	G	6-4	192	R-Fr.	Menifee, Calif. (Eleanor Roosevelt)
	Brad Calipari	G	6-0	179	Jr.	Franklin Lakes, N.J. (MacDuffie School)
)	Jonny David	G	6-2	188	Sr.	Pittsburgh (Mt. Lebanon)
	Ashton Hagans	G	6-3	192	Fr.	Cartersville, Ga. (Newton)
ļ	Tyler Herro	G	6-5	195	Fr.	Milwaukee (Whitnall)
	Keldon Johnson	G	6-6	211	Fr.	South Hill, Va. (Oak Hill Academy)
}	EJ Montgomery	F	6-10	225	Fr.	Fort Pierce, Fla. (Wheeler)
	Zan Payne	G/F	6-4	240	Fr.	Lexington, Ky. (Lexington Catholic)
	Immanuel Quickley	G	6-3	185	Fr.	Havre de Grace, Md. (The John Carroll School)
	Nick Richards	F	6-11	244	So.	Kingston, Jamaica (The Patrick School)
	Reid Travis	F	6-8	240	Gr.	Minneapolis (Stanford University)
•	PJ Washington	F	6-8	228	So.	Dallas (Findlay Prep)

Director of Basketball Admin.: Will Barton (Kentucky, 2013) Strength Coach: Robert Harris (Kentucky State, 2009) Athletic Trainer: Chris Simmons (Memphis, 2002) Equipment Manager: Mark Evans (Kentucky, 2013) Recruiting Analyst: Brady Kennedy (Kentucky, 2016)

POLLS, STATS, MEDIA INFO

Weekly Media Schedule

11_{Fri.}

Media: 2 p.m.

Practice: 2:30 p.m.

12 sat.

vs. Vanderbilt 8:30 p.m. | SEC Network

13 sun.

Practice: 3 p.m.

No media availability

14_{Mon.}

SEC teleconference: 11

Media: 2 p.m.

Travel day

Practice: 2:30 p.m

7 p.m. | TBD

at Georgia

16 Wed.

Off day

John Calipari Show: 6 p.m.

17 Thu.

Practice: 2:30 p.m.

No media availability

Communications & PR Staff



Eric Lindsev Director

Cell - 859.619.0944

Email - eric.lindsey@uky.edu



Deb Moore

Associate Director Cell - 859.559.5781

Email - deb.moore@uky.edu



Jake Most

Assistant Director Cell - 516.996.3229 Email - jake.most@uky.edu

Media Information

CREDENTIAL REQUESTS

Requests for single-game credentials should be made as far in advance as possible and no later than five days prior to game day online at sportssystems.com/Kentucky.

The University of Kentucky's decision to issue credentials to a media outlet for the purposes of covering a UK basketball home or away event is determined by a variety of factors. They include the following:

- Amount of coverage given to Kentucky throughout the season Intention/ability to cover all 22 sports at Kentucky Distribution/size of publication: free, subscription, sale on newstands, website traffic, etc.
 Radio or TV station program format and size of audience.

- Radio or TV station program format and size of audience Length of existence of the publication, amount of original copy generated, number of full-time employees of the publication and the journalistic experience of the reporter(s)
 Attendance at Kentucky media sessions, including Olympic sport opportunities
 Space availability
 Professionalism, which includes but is not limited to conduct at games, press conferences, practices, on social media, etc.

The University of Kentucky has the right to revoke credentials under its own discretion.

INTERVIEW POLICIES-GENERAL
All interviews with University of Kentucky basketball players or staff members must be arranged through the Communications and public relations office. Media should never contact a player or coach directly.

The Wildcat Coal Lodge, dormitories, team locker rooms and other team quarters are private team areas. Media members are not permitted in these areas unless accompanied by appropriate university personnel.

PRACTICE/PRESS CONFERENCES

Other than announced exceptions, UK basketball practices are closed to the media. UK will accept requests to attend practice. All requests must be made by 10 a.m. the day before the practice. In cases in which practices are open to the media, no cell phones are allowed in the practice facility.

Player interviews are conducted prior to practices the day before a game and will be available to all UK media in the Joe Craft Center lower-level lobby. UK will accept requests for player interviews, but they must be submitted 24 hours prior to the scheduled availability.

Coach John Calipari or an assistant coach will meet with members of the media immediately following player interviews in the lower level lobby of the Joe Craft Center.

Gameday shoot-arounds are closed to the media

TELEPHONE PLAYER INTERVIEWS
Telephone interviews are available to the media on a call-back basis. Individual player and coach telephone numbers will not be given to members of the media.

Players are instructed not to conduct interviews when contacted directly by telephone. The communications and public relations office will arrange for telephone interviews at a time most convenient for the student-athlete.

Other special requests are handled on a case-by-case basis.

POSTGAME INTERVIEWS
Following each game, there is a cooling-off period, during which time the players shower and dress. Approximately 10 minutes after the game ends, Coach Calipari conducts his postgame press conference while a player is taken to the UK Sports Network.

Following Coach Calipari's press conference and the cooling-off period, selected UK players are brought to the media interview room.

The Polls

Associated Press Top 25 Jan. 7

- 1. Duke (37)
- 2. Michigan (9)
- 3. Tennessee (13)
- 4. Virginia (5)
- 5. Gonzaga
- 6. Michigan State
- 7. Kansas
- 8. Texas Tech
- 9. Virginia Tech
- 10. Nevada
- 11. Auburn
- 12. North Carolina
- 13. Florida State
- 14. Mississippi State
- 15. NC State
- 16. Ohio State
- 17. Houston
- 18. Kentucky
- 19. Buffalo 20. Iowa State
- 21. Marguette
- 22. Indiana
- 23. Oklahoma
- 24. St. John's
- 25. TCU

Receiving Votes: Villanova, Wisconsin, Iowa, Minnesota, Purdue, Nebraska, Maryland, Seton Hall, Alabama, UCF, Louisville, Texas, North Texas, Arizona State, Florida

USA Today Coaches Poll Jan. 7

- 1. Virginia (11)
- 2. Duke (8)
- 3. Tennessee (6)
- 4. Michigan (6)
- 5. Michigan State
- 6. Gonzaga
- 7. Virginia Tech
- 8. Texas Tech
- 9. Kansas
- 10. Auburn 11. Nevada
- 12. North Carolina
- 13. Florida State
- 14. Mississippi State
- 15. Houston
- 16. NC State
- 17. Ohio State 18. Kentucky
- 19. Marquette
- 20. Buffalo
- 20. Iowa State
- 22. Oklahoma
- 23. St. John's
- 24. Indiana 25 Iowa

Receiving Votes: Wisconsin, Villanova, TCU, Nebraska, UCF, Arizona State, Seton Hall, North Texas, Minnesota, Furman, Texas, Kansas State

UK in the Rankings

Team Rankings (through games on Jan. 8)

Category	Stat	SEC [NCAA
Scoring	82.6	3rd [35th]
Scoring Defense	70.3	7th [148th]
Scoring Margin	+12.4	4th [43rd]
Free Throw %	.759	2nd [39th]
Field Goal %	.490	4th [30th]
Field Goal % Def.	.429	12th [130th]
3-Point FG %	.352	4th [134th]
3-Point FG % Def.	.389	14th [332nd]
Rebounding Off.	38.0	9th
Rebounding Def.	28.6	1st
Rebounding Margin	+9.4	1st [7th]
Blocks Per Game	5.4	6th [16th]
Assists Per Game	14.6	6th [119th]
Steals Per Game	6.9	9th [159th]
Turnover Margin	+1.6	7th [130th]
Assist/TO Ratio	1.1	8th [153rd]
Off. Rebs. Per Game	11.9	5th [57th]
Def. Rebs. Per Game	26.1	9th [129th]
Def. Rebound %	.747	2nd
Off. Rebound %	.376	2nd
3-Point FG Per Game	6.3	13th [301st]

Individual Rankings

Category/Player Stat SEC [NCAA] Asst. to TO Ratio/Hagans 9th [215th] Def. Rebs. Per Game/Washington 5.7 7th [88th] T4th [88th] Double-Doubles/Washington T8th [208th] Double-Doubles/Johnson 2 Field-Goal Pct /Johnson 507 6th [93rd] Minutes Per Game/Johnson 31.0 T11th Minutes Per Game/Johnson 29.3 20th Rebounds Per Game/Washington T6th [77th] 8.1 Rebounds Per Game/Travis 18th 6.1 Points Per Game/Johnson 6th [202nd] 15.6 Points Per game/Travis 13.8 T13th Points Per game/Herro 13.8 T13th Steals Per Game/Hagans 2nd [93rd]

SEC Standings (through games on Jan. 9)

Team	SEC Record	Overall Record	Games Back
Ole Miss	2-0 (1.000)	12-2 (.857)	0.0
South Carolina	2-0 (1.000)	7-7 (.500)	0.0
Tennessee	2-0 (1.000)	13-1 (.929)	0.0
LSU	1-0 (1.000)	11-3 (.786)	0.5
Alabama	1-1 (.500)	10-4 (.714)	1.0
Arkansas	1-1 (.500)	10-4 (.714)	1.0
Florida	1-1 (.500)	9-5 (.643)	1.0
Georgia	1-1 (.500)	9-5 (.643)	1.0
Kentucky	1-1 (.500)	11-3 (.786)	1.0
Auburn	0-1 (.000)	11-3 (.786)	1.5
Mississippi State	0-1 (.000)	12-2 (.857)	1.5
Missouri	0-1 (.000)	9-4 (.643)	1.5
Texas A&M	0-2 (.000)	6-7 (.462)	2.0
Vanderbilt	0-2 (.000)	9-5 (.643)	2.0

Upcoming in the SEC

Jan. 12-19

Contest	Time	TV Network
Saturday, Jan. 12 Missouri at South Carolina Ole Miss at Mississippi State Texas A&M at Alabama Georgia at Auburn Tennessee at Florida LSU at Arkansas Vanderbilt at Kentucky	1 p.m. 1 p.m. 3:30 p.m. 4 p.m. 6 p.m. 6 p.m. 8:30 p.m.	SEC Network CBS SEC Network ESPN/2/U ESPN/2 SEC Network SEC Network
Tuesday, Jan. 15 Arkansas at Tennessee Florida at Mississippi State <i>Kentucky at Georgia</i> LSU at Ole Miss	7 p.m. 7 p.m. 7 p.m. 9 p.m.	ESPN/2/U/SEC ESPN/2/U/SEC ESPN/2/U/SEC SEC Network
Wednesday, Jan. 16 South Carolina at Vanderbilt Auburn at Texas A&M Alabama at Missouri	7 p.m. 7 p.m. 9 p.m.	SEC Network ESPN2/U SEC Network
Saturday, Jan. 19 Florida at Georgia Arkansas at Ole Miss Alabama at Tennessee Missouri at Texas A&M <i>Kentucky at Auburn</i> South Carolina at LSU Mississippi State at Vanderbili	Noon 1 p.m. 2 p.m. 3:30 p.m. 4 p.m. 6 p.m. t 8:30 p.m.	CBS SEC Network ESPN/2/U SEC Network ESPN SEC Network SEC Network

All times Eastern



Honoring the Cats

Ashton Hagans

SEC Freshman of the Week (Dec. 24)

Tvler Herro

- USBWA Wayman Tisdale National Freshman of the Week (Jan. 2)
- NCAA.com National Player of the Week (Dec. 31)
- Bluegrass Sports Commission MVP of UK-Louisville Game (Dec. 29)
- SEC Freshman of the Week (Dec. 31)
- Jerry West Award Preseason Watch List

Keldon Johnson

- John R. Wooden Award Midseason Top 25
- SEC Freshman of the Week (Dec. 17)
- SEC Freshman of the Week (Nov. 26)
- John R. Wooden Award Preseason Top 50 • Citizen Naismith Trophy Early Season Watch
- Julius Erving Award Preseason Watch List

Nick Richards

 Kareem Abdul-Jabbar Award Preseason Watch List

Reid Travis

- Lute Olson Award Midseason Watch List
- Senior CLASS Award Candidate
- John R. Wooden Award Preseason Top 50
- NABC Division I Player of the Year Watch List
- Citizen Naismith Trophy Early Season Watch
- Preseason AP All-American Honorable Mention
- Preseason All-SEC First Team
- Karl Malone Award Preseason Watch List

PJ Washington

- John R. Wooden Award Preseason Top 50
- NABC Division I Player of the Year Watch List
- · Citizen Naismith Trophy Early Season Watch List
- Preseason All-SEC Second Team
- NBC Sports Preseason All-America Fourth
- Karl Malone Award Preseason Watch List

Tracking the Cats

Charges Drawn

Quade Green - 2 Keldon Johnson - 1 Nick Richards - 1

First Sub

Nick Richards - 7 Quade Green - 4 Ashton Hagans - 4 Immanuel Quickley - 4 EJ Montgomery - 2 Reid Travis - 2

Five-Second Violations

Forced by Kentucky - 1 Forced by Opponent - 0 **Shot-Clock Violations** Forced by Kentucky - 10

Forced by Opponent - 1 Tipoffs

Won by Kentucky - 5 Won by Opponent - 9

Traditional 3-Point Plays

Reid Travis - 8 Ashton Hagans - 5 PJ Washington - 5 Keldon Johnson - 3 Quade Green - 1 Tyler Herro - 1 Immanuel Quickley - 1

Traditional 4-Point Plays

Jemarl Baker Jr. - 1

Herro, Bench Lead Wildcats to First SEC Win

After a slow start, Kentucky coach John Calipari was happy to see his team finish off Texas A&M.

Tyler Herro had 21 points, Ashton Hagans scored a career-high 18 and No. 18/18 Kentucky overcame a 10-0 deficit before holding off Texas A&M for an 85-74 victory on Tuesday night.

"The whole season is about building," Calipari said. "We won a game. We won a league game. We won our first league game. Good start."

Kentucky (11-3, 1-1 Southeastern Conference) started slowly on both ends with four missed shots, turnovers and defensive breakdowns the Aggies seized upon for a pair of 10-point leads. Kentucky quickly regrouped with a 19-6 run over 5:21. Hagans had a pair of steals during the spurt in which everything clicked.

The Wildcats led 46-34 at the break before having to withstand a second-half comeback by the Aggies (6-7, 0-2), who got within 66-64 with 7:55 left. Immanuel Quickley answered with a 3-pointer and PJ Washington eventually followed with a traditional three-point play for an 11-point cushion that held up.

'We started pretty slow and eventually we got it going a little bit," said Herro, who was 7 of 14 from the field with three from long range for his second 20-point effort in three games. "Second half, we played a little bit better. Overall, we have to start games quicker and better."

Hagans made 10 of 11 free throws along with shooting 4 of 6 as the Wildcats made 15 of 27 (56 percent) after halftime to finish 52 percent overall.

"The Alabama game was tough," Quickley said, "but we bounced back. It felt extremely good."

Jay Jay Chandler and TJ Starks each had 18 points for Texas A&M, which shot better than 50 percent for much of the game. The Aggies cooled off late and finished 48 percent.

- UK shot 51.8 percent from the field. It was UK's sixth game of the season shooting 50 percent or better, all wins
- The Wildcats made a season-high 91.3 percent on their foul shots, 21 of 23 (91.3 percent). It was the highest percenatage of makes since UK shot 90 percent (9 of 10) against Wisconsin on April 4, 2015
- UK had 11 steals, one shy of the season high
- Kentucky is now 47-12 under Calipari in "bounce back" games after losses, including 3-0 this season
- UK improved to 244-5 (.980) under Calipari when leading by at least 10 points at any point in the game
- Kentucky has won 12 in a row at Rupp Arena, dating back to last season
- UK's bench scored 23 points, with Quickley scoring 10 and Jemarl Baker Jr. adding four. The scoring output from the bench was its best since the Monmouth game
- Hagans has scored a career high in points in three straight games (11 vs. Louisville, 12 vs. Alabama, 18 vs. Texas A&M)

S-E-C! S-E-C! S-E-C!

Kentucky has the unquestionable reputation as the league's gold standard. Since the SEC's inception in 1932-33, the Wildcats have been the most dominant team in the league, recording a 983-279 mark (.779) in regular-season conference play. Only two other teams have won more than 700 regular-season SEC games (Alabama and Tennessee), and no other team has a better winning percentage.

- Kentucky has averaged 11.6 wins and only 3.3 losses per season in 85 seasons in the SEC
- UK has won 48 SEC titles and 31 SEC Tournament championships
- The Wildcats have won 16 of the last 26 SEC Tournament titles
- · Kentucky has won at least a share of five of the last nine SEC regular-season championships under head coach John Calipari
- UK has played in the championship game of the SEC Tournament in eight of Calipari's nine seasons, winning the tournament six times, including each of the last four
- The SEC won the Big 12/SEC Challenge for the first time with a 6-4 margin in 2018
- Eight teams made the 2018 NCAA Tournament field, the second most of any league in the country and a new conference record. The league
- Four teams from the SEC rank in the top 25 of both major polls
- Ten SEC schools rank in the top 75 and four are in the top 25 of the NCAA's Jan. 8 NET rankings

Super Herro

For each of the last 10 seasons with John Calipari at the helm, he's stressed a number of things: Every player is on his own path. Every player must embrace a role and focus on the areas of his strengths which in turn betters the team. Finally, he asks every player to continue to impact

For Tyler Herro, determining a role and figuring out the college game took a little more time than many expected after a prolific performance in the Bahamas. Over his first six games, Herro averaged a respectable 10.0 points per game. He was shooting 39.3 percent from the field and 29.6 percent from 3-point range. Known as an expolsive scorer, he knocked down just two or more 3s in just two of the six games.

But then, something clicked. The game slowed down. He found ways to get his shot off. His offensive play was sparked by his defensive effort. Beginning with a 16-point, eight-rebound, five-steal effort against Monmouth on Nov. 28, Herro's game has gone to another level.

Over the last eight games, he's averaging a team-best 16.6 points per game and reached double figures in all eight. He's shooting 48.5 percent from the floor and 36.0 percent from deep. He's also drained multiple 3-pointers in seven of the eight games.

His breakthrough performance came in the form of a career-high 24-point effort on the road at Louisville, which marked the second-most points ever by a UK freshman against its archrival. He was named the Bluegrass Sports Commission's MVP of the game and then went on to win the USBWA Wayman Tisdale's National Freshman of the Week honor. NCAA.com named him its national player of the week, and he took home SEC Freshman of the Week accolades.

As Kentucky continues to navigate its way through the next half of its schedule, Herro's development offensively will continue to evolve. But, it will also be important for him to continue to impact the game should team's try to take him away. Over the last eight games, Herro is also averaging 4.3 rebounds per game and 1.3 steals.

Hagans' Defense-First Mentality Paying Dividends, Making History

Ultimately the game of basketball is about who can score the most points, but if John Calipari was to write down some of the most important things that affect a basketball game, scoring would not be near the top of the list.

No player has had a bigger impact than Ashton Hagans doing the "other" things, especially defensively. Embracing his role as a defensive stopper, he has underscored the notion that there are other ways to affect the game than just scoring the ball.

Consider this: He's averaging just 5.9 points on the season (although, he's averaging 9.7 since taking over a starting role), but he's been one of the most important players in Kentucky's improved play. Take, for example, the North Carolina win. Hagans scored seven points, but his fingerprints were all over the outcome, especially on the defensive end, where he tied a school record with eight steals (previously set by Wayne Turner on Nov. 24, 1997, vs. George Washington and Rajon Rondo on Feb. 19, 2005, vs. Mississippi State).

UNC head coach and Hall of Famer Roy Williams said it best: "Ashton Hagans is 2 for 6, seven points, and I thought in some ways he was more dominating in the game than anybody.'

In some ways, it was reminiscent of Anthony Davis' 2012 national championship game performance. In that game, Davis made just 1 of 10 shots but was the most dominant player on the floor because of what he did defensively. He blocked six shots, came up with three steals and grabbed 16 rebounds en route to Final Four Most Outstanding Player honors.

Hagans' 2.07 steals per game is not only ranked second in the Southeastern Conference, he's ranked second nationally in steals per game among freshmen who are averaging 25.0 minutes or less per game. Hagans' steal rate per 40 minutes is 3.67 for the season, and over his last four games that number rises to 6.4 steals per outing.



		JIO IJ LE	uu Deni	ic Com	pui			
Opponent	Biggest Lead	Biggest Deficit	Biggest Run	Changes	Ties	Led	Trailed	Result
vs. Duke	None	37 (2nd)	7-0	0	0	0:00	39:14	L, 118-84
S. ILLINOIS	12 (2nd)	8 (1st)	9-0	5	3	17:40	19:31	W, 71-59
N. DAKOTA	38 (2nd)	4 (1st)	15-0	5	2	35:45	1:32	W, 96-58
VMI	19 (2nd)	2 (1st)	12-0	8	6	31:53	2:20	W, 92-82
WINTHROP		1 (1st)	11-0	2	0	39:22	0:21	W, 87-74
	26 (2nd)							
TENNESSEE ST.	20 (2nd)	6 (1st)	11-0	3	2	29:28	8:45	W, 77-62
MONMOUTH	47 (2nd)	N/A	11-0	0	2	38:53	0:00	W, 90-44
UNCG	17 (2nd)	5 (1st)	10-0	5	5	16:52	19:45	W, 78-61
vs. Seton Hall	8 (1st)	4 (2nd)	8-0	13	11	24:19	7:40	L, 84-83 ^{ot}
UTAH	28 (2nd)	8 (1st)	13-0	2	2	33:21	5:06	W, 88-61
vs. N. Carolina	12 (2nd)	3 (1st)	5-0	2	4	35:33	2:53	W, 89-72
at Louisville	16 (2nd)	3 (1st)	11-0	3	3	36:24	1:09	W, 71-58
at Alabama	5 (1st)	11 (2nd)	10-0	10	9	10:10	25:49	L, 77-75
TEXAS A&M	14 (1st)	10 (1st)	13-0	1	0	30:13	8:09	W, 85-74
VANDERBILT								
at Georgia								
at Auburn								
MISSISSIPPI ST.								
KANSAS								
at Vanderbilt								
at Florida								
SOUTH CAROLI	NA							
at Mississippi S	t.							
LSU								
TENNESSEE								
at Missouri								
AUBURN								
ARKANSAS								
at Tennessee								
at Ole Miss								
FLORIDA								
BIGGEST/MOS	Т 47	37	15-0	13	11	39:22	39:14	
TOTALS							142:16	

2018-19 Lead-Deficit Comparison

Hagans has corralled at least three steals over the last four games, the first UK player to achieve that mark since Cliff Hawkins did it from Dec. 27, 2003 to Jan. 10, 2004.

And it's worth nothing that as Hagans' defensive stock has been on the rise, his offensive numbers have followed. He's scored seven or more points in six of the last eight games, including back-to-back-to-back career-high scoring days vs. Louisville (11), Alabama (12) and Texas A&M (18). He's also dished out three or more assists in all eight.

Camp Cal Comes to a Close

Class has remained in session for the Wildcats even over the academic holday break.

No, the players are not in school during this time of the season for the winter break but learning and development is at its peak during what John Calipari likes to call "Camp Cal."

During this time period, when there are no restrictions on practice hours and the Wildcats are free of any academic responsibilities, the Wildcats often practice two times a day and sometimes even three if one includes a workout session with strength and conditioning coach Rob Harris. With no responsibilities outside practice, Calipari likes the team to be together focusing on basketball for much of the break as possible.

In between practices, Calipari will sometimes have the players over to his house to eat and rest. In the evenings, the team will go out together to eat almost every night. The team will basically eat, sleep and drink basketball during this time of the season, and it's often when Calipari's teams improve the most.

The proof is in the numbers. As successful as Calipari's teams have been in the nonconference portion of their schedule, it's the conference season where his teams really take off. UK has won five regular-season Southeastern Conference titles in nine seasons under Calipari and another six SEC Tournament championships.

This season has been no different. Kentucky's best two wins of the season, vs. North Carolina and at Louisville, both took place during Camp Cal.

Camp Cal came to a close this week with the start of the spring semester on Wednesday.

Football Success Spells Basketball Glory?

The Kentucky football team enjoyed a historic season in 2018. The Wildcats accomplished all sorts of firsts, set school records and competed for a conference championship until late in the season. UK ultimately finished with 10 wins for the first time since 1977, punctuated by a victory over Penn State in the VRBO Citrus Bowl

So what in the world does that have to do with Kentucky basketball?

Well, if you're into historical omens, past football success has coincidentally served as a precursor to the ultimate college basketball accomplishment. In the previous two fall seasons that UK football won at least 10 games, in the fall of 1950 and the fall of 1977, Kentucky basketball followed with a national championship in the spring of 1951 and the spring of 1978.

Can the basketball Wildcats make it three for three?

Kentucky Picked to Win 49th SEC Title

With a mix of seasoned veterans and another crop of talented newcomers, Kentucky will once again be the hunted. Of course that's the same mantra every season, but a select panel of media confirmed the standard for 2018-19 when it voted the Wildcats to win their sixth regular-season title under 10th-year head coach John Calipari.

Should Kentucky achieve the feat, it would mark the program's 49th overall regular-season title.

It's the 14th time since the 1998-99 season the Wildcats are the overall preseason favorite. Calipari has directed his teams to regular-season SEC crowns in 2010, 2012, 2015, 2016 and 2017. Kentucky has claimed the SEC Tournament title in each of the last four seasons and six in all, winning in 2010, 2011, 2015, 2016, 2017 and 2018.

Each school selected media members that cover their team and additional media from across the nation were selected by the conference office to comprise the voting panel. Points were compiled on a 14-13-12-11-10-9-8-7-6-5-4-3-2-1 basis. Each media member also voted for two All-SEC teams.

Travis, Washington Tabbed Preseason All-SEC

In a league as talented as it's ever been, Reid Travis and PJ Washington were tabbed preseason All-Southeastern Conference picks by both the league's coaches and the league's media.

Travis and Washington were both picked to the first team by the league's coaches. Travis was tabbed a first-team selection by the media while Washington was picked for the second team. Both players, along with Keldon Johnson, received at least one vote for the preseason pick for SEC Player of the Year by the media

Kentucky has featured at least one player on the coaches' final All-SEC First Team since the 2006-07 season.



CATS IN THE NBA

At the beginning of the 2018-19 season, 31 former Wildcats were on an opening-day roster, more than any other school in the country. The following listing is as of opening day.

Name	Team
Bam Adebayo	Miami Heat
Eric Bledsoe	Milwaukee Bucks
Devin Booker	Phoenix Suns
Isaiah Briscoe	Orlando Magic
Willie Cauley-Stein	Sacramento Kings
DeMarcus Cousins	Golden State Warriors
Anthony Davis	New Orleans Pelicans
Hamido Diallo	Oklahoma City Thunder
De'Aaron Fox	Sacramento Kings
Wenyen Gabriel	Sacramento Kings
Shai Gilgeous-Alexander	Los Angeles Clippers
Andrew Harrison	Memphis Grizzlies
Enes Kanter	New York Knicks
Michael Kidd-Gilchrist	Charlotte Hornets
Brandon Knight	Phoenix Suns
Kevin Knox	New York Knicks
Skal Labissiere	Sacramento Kings
Trey Lyles	Denver Nuggets
Jodie Meeks	Milwaukee Bucks
Darius Miller	New Orleans Pelicans
Malik Monk	Charlotte Hornets
Jamal Murray	Denver Nuggets
Nerlens Noel	Oklahoma City Thunder
Patrick Patterson	Oklahoma City Thunder
Alex Poythress	Atlanta Hawks
Julius Randle	New Orleans Pelicans
Rajon Rondo	Los Angeles Lakers
Karl-Anthony Towns	Minnesota Timberwolves
Tyler Ulis	Chicago Bulls
Jarred Vanderbilt	Denver Nuggets
John Wall	Washington Wizards

Several former Wildcats are among the NBA league leaders in the major statistical categories. Stats are through Jan. 8. Former UK players are in **BOLD**.

Points Per Game

- 1. James Harden (Rockets) 33.

- 3. Anthony Davis (Pelicans) 28.7 13. Devin Booker (Suns) 24.8 18. Karl-Anthony Towns (Timberwolves) 22.1

Rebounds Per Game

- 1. Andre Drummond (Pistons) 14.9

 4. Anthony Davis (Pelicans) 13.3
- T8. Karl-Anthony Towns (Timberwolves) 12.3 12. Enes Kanter (Knicks) 11.0 19. Julius Randle (Lakers) 9.3

Assists Per Game

- Assists Fer Galle

 1. Russell Westbrook (Thunder) 10.3

 73. John Wall (Wizards) 8.7

 78. De'Aaron Fox (Kings) 7.3

 11. Devin Booker (Suns) 6.9

Blocks Per Game

- 1. Myles Turner (Pacers) 2.78
- 2. Anthony Davis (Pelicans) 2.64 6. Karl-Anthony Towns (Timberwolves) 1.88 13. Nerlens Noel (Thunder) 1.44

Steals Per Game

- Russell Westbrook (Thunder) 2.53
- 8. De'Aaron Fox (Kings) 1.80 9. Anthony Davis (Pelicans) 1.78 20. John Wall (Wizards) 1.53

- Field-Goal Percentage
 1. Rudy Gobert (Jazz) .658
 17. Julius Randle (Pelicans) .544
 18. Enes Kanter (Knicks) .543

Double-Doubles

- Double-Doubles
 1. Joel Embiid (76ers) 35
 4. Anthony Davis (Pelicans) 28
 8. Karl-Anthony Towns (Timberwolves) 26
 T9. Enes Kanter (Knicks) 25
 T15. Julius Randle (Pelicans) 20

Bounce Back

The Wildcats don't lose very often during the John Calipari era, but when they do, they almost always bounce back. UK improved to 47-12 under Calipari following its loss to Alabama with a win over Texas A&M.

The Wildcats have only lost back-to-back games 12 times during the Calipari era with three of those losses having come during a four-game losing streak from Feb. 3-14, 2018. That was the first four-game losing streak under Calipari.

Previously, the last time UK lost four games in a row was in February 2009, when the Wildcats dropped four straight games to end the regular season. It's the first time Calipari had lost four straight since the end of the 2004-05 season at Memphis.

Johnson the Catalyst?

Arguably the most dangerous component of this Kentucky team -- and perhaps one of the main reasons UK started the season No. 2 in both major polls, the sixth time under John Calipari that the Wildcats have been ranked in the top three in both polls -- is UK's depth and number of options to attack opponents. Just about any player can go for 20 or more points on any given night.

Take, for instance, PJ Washington, who already has two games of 25 or more points. Then there's Reid Travis, who has scored more than 1,600 career points. Or Tyler Herro, who can catch fire and throw up a big number in the blink of an eye.

But to this point, the most consistent scorer has been Keldon Johnson.

That Johnson leads UK in scoring at 15.6 points per game isn't a surprise; but it's been his consistency and his efficiency that has started to turn heads.

When one considers that freshmen are typically plagued by bouts of inconsistency as they learn good shot selection and how hard it is to compete on a nightly basis at the college level. Johnson seems to be humming right along with all but two games in double figures. His lone two games with single-digit scoring: nine and eight points.

Johnson has scored 20 or more in four games this season, but more importantly, he's experiencing success without shooting a ton of balls or doing so at an inefficient rate. He's making 50.7 percent of his shots, he's averaging 5.4 free-throw attempts per game and he's become one of Kentucky's most consistent 3-point shooters with a 39.2-percent clip.

The ability to make the 3-ball in recent weeks has elevated Johnson's game to another level. After making just six of his first 19 attempts over the first eight games, he made 14 3-pointers over a five game stretch.

As of Jan. 5, Johnson is the only freshman in the country averaging at least 15 points per game, shooting at least 50 percent from the field, at least 39 percent from 3-point range and made at least 20 3s.

Calipari, who earlier in the season wondered who would step up and be the "catalyst" of this team, may have found him.

Good or Great? Washington Shows Ability to be 'as Good as any Player'

PJ Washington has shown the ability to be a very good college player. He's also shown the ability to be an elite, first-round NBA Draft type of player. It's that difference -- from good to great -- that has John Calipari wanting more from his sophomore forward.

Three displays of dominance from Washington were a pair of neutral-site performances and one on the road against good competition. In New York vs. Seton Hall, Washington scored a career-high 29 points to go along with 12 rebounds, a career-high-tying four blocks and four assists. Washington ignited the Wildcats early, was Kentucky's go-to player late in the game with 16 of the Wildcats' final 33 points in regulation and overtime, and was clutch at the free-throw line, making a career-best 12 of 13 from the charity stripe.

Then vs. No. 9/10 North Carolina, Washington put his full arsenal of skills on display with a memorable all-around performance. He posted 11 points, 10 rebounds and a career-high eight assists, just missing out on the fourth triple-double in school history. He settled for his team-leading fourth double-double of the season in just 11 games.

At Louisville, Washington displayed another all-around performance. He had five points, eight boards, three assists, a steal and another career-high-tying four blocks in 34 minutes of play.


Earlier this season, Washington had a dominant three-game stretch vs. North Dakota, VMI and Wintrhop in which he averaged 21.0 points, 12.0 rebounds and 2.7 assists. Included in that stretch was a 25-point game that featured a career-best four 3-pointers, back-to-back double-doubles and a career-high 18-rebound game against VMI.

All told, Washington is averaging 12.5 points on the season and a team-best 8.1 rebounds while shooting 51.3 percent from the floor. He's also posting 2.2 assists and 1.1 blocks per game.

Here's the catch: If Washington can display dominating performances like he did vs. UNC, Seton Hall, North Dakota, VMI and Winthrop, he should be doing it every game, his coach believes.

"That's who he should be the whole game," Calipari said following the Seton Hall performance. "That's who you are. Why aren't you getting 35 and 20? ... If that's who you are and you're making free throws and you're doing the things that you're doing, you're as good as any player in the country. Be that guy every night."

Measurables



Top Wing Span

- 1. Nick Richards 7'5"
- 2. PJ Washington 7'3"
- 3. Reid Travis 7'0.25"
- 4. EJ Montgomery 6'11.5"

5. Keldon Johnson - 6'8.75"

Top Vertical

- 1. Immanuel Quickley 37.0"
- T2. Johnson/Richards/
- Washington 36.50"
- 5. Ashton Hagans 36.0" 6. Reid Travis - 35.5"

Top Hand Width

- 1. Nick Richards 10.5"
- 2. PJ Washington 10.25"
- 3. EJ Montgomery 10.0"
- 4. Ashton Hagans 9.75"
- 5. Jemarl Baker Jr. -9.25"



Travis a Candidate for Senior CLASS Award

Reid Travis is one of 30 candidates for the Senior CLASS Award the organization announced. Honoring student-athletes who excel both on and off the court, the candidates must be classified as an NCAA Division I senior and have notable achievements in four areas of excellence in community, classroom, character and competition to be eligible for the award.

An acronym for Celebrating Loyalty and Achievement for Staying in School, the Senior CLASS Award focuses on the total student-athlete and encourages students to use their platform in athletics to make a positive impact as leaders in their communities.

Ten finalists will be named in February and placed on the official ballot for a nationwide vote from fans, coaches and media. The winner will be announced during the 2019 NCAA Men's Final Four in Minneapolis in April.

Travis graduated from Stanford University in June with a degree in science, technology and society before transferring to Kentucky as a graduate student this summer. He is enrolled in UK's master's program in health promotion with an emphasis in sport leadership. Travis is intrigued by career aspirations in technology entrepreneurship after his time in Silicon Valley.

While at Stanford, he served the Ronald McDonald house once a month, interacting with families and serving dinner. The Cardinal became close with one particular patient, Ty from Lake Tahoe, and the squad adopted him as a member of their team. Ty spent time at practices and games while getting treatment at Stanford. Additionally, Travis has been a mainstay as a volunteer alongside his mom, Jacqueline, at their hometown church in Minneapolis. He's assisted her with setups and the organization of various meals and mass preparation.

While at Kentucky, he helps oversee the execution of UK's God's Pantry initiative as a part of his "Good Deeds" project. He is a part of the organization of stuffing bagged lunches and deliveries to local elementary schools. The entire team participated in Samaritan's Feet in the Bahamas and worked with the Salvation Army at Thanksgiving.

On the court, he is a two-time first-team All-Pac 12 selection. He was named to the National Association of Basketball Coaches All-District First Team and the U.S. Basketball Writers Association All-District team a season ago. Travis capped his career with the Cardinal having become one of just three players in program history to amass at least 1,400 career points and 700 rebounds in fewer than 100 games played. He ranked third in the Pac-12 in both scoring (19.5 points per game) and rebounding (8.7 rebounds per game) while scoring in double-figures in all but one game.

This season, Travis is averaging 13.8 points and 6.1 rebounds per game for the 11-3 Wildcats. Both of those totals rank second on the team. He's connecting on 54.6 percent of his field goals and 70.7 percent of his free throws. Just 14 games into his career with UK, he's blocked 11 shots, already the most he's had in a single season during his career.

Cats Trying to Shore up 3-Point Defense Woes

John Calipari-coached teams are typically among the best in the country at defending the 3-point shot.

Dating back to 2008-09 (the first season the NCAA has 3-point field-goal percentage defense statistics readily available), Calipari's last 10 teams (including his 2008-09 Memphis squad) have ranked in the top 100 in all but one season in 3-point field-goal percentage de-

fense. Three of those have ranked in the top 10 and not a single team allowed opponents to shoot better than 32.6 percent from behind the arc.

As a matter of fact, if one factors in Calipari's teams at UK, Memphis and UMass, only two teams have ever allowed the opposition to shoot better than 35.0 percent for a season and 14 of his prior 26 teams limited the opposition to 32.0 percent or less.

It's been a different story this season.

Punctuated by VMI's historic 3-point display In the middle of November, a performance that included 19 3-pointers -- the most ever by a Kentucky opponent -- and 10 by Bubba Parham, opponents are making 38.9 percent of their long-range shots against UK and making 8.5 3-point field goals per game. Kentucky's 3-point field-goal percentage defense ranks 332nd in the country (through games on Jan. 8).

Winthrop followed the historic VMI performance with 13-pointers of its own, and after a three-game improvement vs. Tennessee State, Monmouth and UNC Greensboro, Seton Hall hit 11. Five Kentucky opponents have hit 10 or more 3-pointers this season.

In other words, it doesn't just *seem* like Kentucky's foes are making more perimeter shots than they normally do; they *are*.

There is no question Kentucky needs to make some improvements on the perimeter, but perhaps there are other factors involved as well.

First, the season isn't even halfway over yet. Fourteen games isn't a season-defining sample size, and if history tells us anything, the numbers will return to the median. If no other Calipari team has allowed opponents to shoot better than 32.6 percent from behind the arc, chances are Kentucky's current 3-point field-goal percentage defense will continue to get better.

The other could be the opponents. Up until Monmouth, Kentucky's opponents were all 3-point-shooting-happy teams.

At the time, five of the first six opponents UK faced ranked in the top 80 in 3-point field goal percentage and three ranked in the top 20 in 3-point field goals made per game. Sometimes a good offense just beats a good defense, and though Calipari would be the first to tell you the defense needs to get significantly better, part of the early-season perimeter struggles on defense could just be buzzard's luck in scheduling good 3-point shooting teams.

Cats Not Counting on the Long Ball

While Kentucky has struggled to defend the 3, it hasn't relied on it offensively even though John Calipari think this could be hist best 3-point shooting team at Kentucky.

UK is generating just 22.8 percent of its points from 3-pointers, ranked 339th in the country, according to KenPom.com (through games on Jan. 8). In recent weeks, Calipari has called this more of a post-up team, and the numbers show it, as UK is taking just 17.9 3-point attempts per game.

But, it should be noted that while the numbers are low compared to the rest of the country, they're about the norm for Calipari's past Kentucky teams. There's an old expression in basketball that you live by the 3 or die by the 3, but UK has generally done neither under Calipari.

In fact, the Wildcats' 3-point field-goal attempt percentage of 30.7 percent is about average for Calipari's previous Kentucky teams, as is the make percentage of .352 (see numbers below).

UK's Record vs. AP Ranked Opponents and as an AP Ranked Opponent Under Cal Opponent Rank 2 15 16 20 TOTAL Kentucky (RK) 1 8 9 10 14 17 18 19 21 22 24 25 RV NR 1-0 2-0 2-0 0 - 10-1 2-0 1-0 _ 0 - 12-0 1-0 1-0 _ 1-0 3-0 1-0 6-2 46-2 69-7 0-1 1-0 0-1 1-0 1-0 1-0 0-1 4-0 23-0 32-3 1-0 3 1-0 0-1 1-0 0-1 1-0 17-0 20-2 0-11-0 1-0 1-0 6-2 9-3 0-1 1-0 1-0 8-0 10-1 1-0 1-0 0-1 1-0 1-0 6-0 10-1 0-1 2-1 2-2 1-0 2-3 11-0 14-4 3-2 3-2 0-3 10-1 10-5 10 0 - 11-0 0-1 1-0 2-0 6-1 11-3 1-0 1-0 12 1-1 3-1 13 6-2 6-2 0-1 1-1 7-1 8-3 15 1-0 1-0 3-0 5-0 16 1-0 2-0 4-1 7-1 17 1-1 3-2 4-3 3-2 5-2 18 0-1 8-4 19 1-0 1-0 2-0 4-0 20 0 - 11-0 3-1 4-2 1-0 2-1 3-1 21 1-0 5-1 22 1-0 7-1 23 0-1 3-0 3-1 24 0-1 0-1 0-2 25 0-1 0-1 1-1 1-3 1-0 RV 0 - 11-0 2-0 0 - 11-0 1-0 0 - 16-3 NR 1-0 2-1 261-61 Total TOTAL 1-2 1-2 0-2 3-4 4-1 2-1 4-1 3-0 2-2 1-2 1-1 4-0 5-0 1-1 1-1 4-0 3-0 1-2 1-1 1-1 4-0 3-0 1-2 1-1 1-0 Total 53-27

Points Per Possession

I Office I Ci	1 03362	
Game	Off. PPP	Def. PPP
vs. Duke	1.02	1.44
SOUTHERN ILLINOIS	1.04	0.87
NORTH DAKOTA	1.35	0.82
VMI	1.31	1.17
WINTHROP	1.10	0.94
TENNESSEE STATE	1.07	0.86
MONMOUTH	1.30	0.64
UNC GREENSBORO	1.10	0.86
vs. Seton Hall	1.06	1.08
UTAH	1.40	0.97
vs. North Carolina	0.96	0.87
at Louisville	1.15	0.94
at Alabama	0.96	0.99
TEXAS A&M	1.16	1.01
VANDERBILT		
at Georgia		
at Auburn		
MISSISSIPPI STATE		
KANSAS		
at Vanderbilt		
at Florida		
SOUTH CAROLINA		
at Mississippi State		
LSU		
TENNESSEE		
at Missouri		
AUBURN		
ARKANSAS		
at Tennessee		
at Ole Miss		
FLORIDA		

Overall

UK offensive high - 1.40 vs. UTAH
UK offensive low - 0.96, twice, last at Alabama
Kentucky SEC offensive high - 1.16 vs. Texas A&M
Kentucky SEC offensive low - 0.96 at Alabama
Kentucky postseason high Kentucky postseason low -

Opponent offensive high - 1.44 vs. Duke
Opponent offensive low - 0.64 vs. MONMOUTH
Opponent SEC offensive high - 1.01 vs. Texas A&M
Opponent SEC offensive low - 0.99 at Alabama
Opponent postseason high Opponent postseason low -

Clutch Free Throws

Free-throw totals during a single-digit game with 5:00 to play or OT:

Player	FTs (Pct.)
Quade Green	4-4 (1.000)
Immanuel Quickley	4-4 (1.000)
PJ Washington	8-11 (.727)
Ashton Hagans	4-6 (.667)
Keldon Johnson	4-6 (.667)
Reid Travis	3-5 (.600)
Nick Richards	1-2 (.500)
Tyler Herro	0-1 (.000)
EJ Montgomery	0-1 (.000)

Kentucky 28-40 (.700)

Calipari would like to see his teams take between 20 to 24 3-point attempts per game. Although the season average falls below that, the Wildcats have taken more attempts in recent games. After taking 20 or more 3-point shots in just one of the first eight games, UK has taken 20 or more in four of the last six games, including a season-high 26 vs. North Carolina.

UK has made 38 3-pointers over its last five games.

Year	Pct. of Attempts that were 3s	3-Point FG Pct.
2009-10:	.313	.331 (lowest)
2010-11:	.324 (highest)	.397 (highest)
2011-12:	.265	.378
2012-13:	.293	.346
2013-14:	.276	.332
2014-15:	.271	.349
2015-16:	.310	.366
2016-17:	.316	.353
2017-18:	.258 (lowest)	.357
2018-19:	.307	.352

Cats Cleaning the Glass

Although this Kentucky team isn't quite as long in the frontcourt as some of John Calipari's more recent teams, and has hit a bit of a downward stretch where its been outrebounded in three of the last five games, it has rebounded the ball in dominating fashion this season and the proof is in the numbers.

UK has corralled 166 offensive rebounds on the season and snared 18 or more offensive rebounds against Southern Illinois, North Dakota and VMI. The Cats have hauled in double-digit offensive rebounds in nine of 14 games.

That rate has propelled the Wildcats to 11th in KenPom.com's rankings for offensive rebounding percentage at 37.6 percent (through games on Jan. 8). The advantage on the offensive glass has enabled the Wildcats to average 11.9 second-chance points per game.

Prior to the Utah game, Kentucky had outrebounded eight consecutive opponents by a combined 138 rebounds, an average of plus-17.3 per game. It was the best eight-game stretch under Calipari. For the season, UK is plus-132. The 10.2 per game rebounding margin ranks seventh in the country (through games on Jan. 8).

After an off rebounding night vs. Utah, Kentucky returned to its season dominance by outrebounding North Carolina, which entered the Dec. 22 game as best offensive rebounding team in the country, by 10. UK limited the Tar Heels to just five offensive boards.

Three Wildcats are averaging 5.6 rebounds or more per game, but sophomore PJ Washington has led the way with 8.1 boards per game. He's grabbed seven or more rebounds in 10 of the last 12 games, including double-figure outings in back-to-back games vs. VMI and Winthrop.

Washington grabbed a career-high 18 boards in the win over VMI with seven offensive boards and 11 on the defensive end.

The remarkable thing is Washington's 18-rebound game isn't even the best of the season. Against Southern Illinois, Nick Richards gobbled up a career-high 19 rebounds -- exactly what SIU totaled as a team -- to help lift Kentucky to a plus-29 margin on the boards. According to Big Blue History, a comprehensive fan website, it's the first time in school history a UK player has recorded as many rebounds as the opponent.

Richards had nine boards on the offensive end vs. SIU -- tied for the most in the Calipari era -- and 10 on the defensive end. The 19 total boards were the most by a Wildcat since Michael Kidd-Gilchrist had 19 in a win over Louisville on Dec. 31, 2011.

The two games by Washington and Richards marked the first time since the 2011-12 season that two different Wildcats have hauled in 18 or more in the same season. Kidd-Gilchrist (19 vs. Louisville) and Anthony Davis (18 vs. Chattanooga on Dec. 17, 2011) were the last tandem to turn the trick.

Taking Advantage of Free Points

One of Kentucky's strengths this season has been its success at the free-throw line. UK is earning 23.4 percent of its points at the charity stripe and connecting at a 74.9-percent rate. Kentucky's free-throw rate is ranked 21st in the country, according to KenPom. com (through games on Jan. 8), while its make percentage is 39th in the nation.

Seven players are shooting 70.7 percent or better, led by freshman Tyler Herro's 85.2 percent.

Kentucky's strong performance at the line isn't relegated to its success rate of makes, but also the frequency in which the Cats are getting to the line and the number of makes per game. Through 14 games, Kentucky is traveling to the line an average of 25.5 times

a game. The Wildcats are making an average of 19.4 a game. The opposition is averaging 10.9 makes on an average of 15.4 trips a game.

John Calipari's best free-throw shooting team at Kentucky shot 72.6 percent in 2014-15. The 2013-14 squad averaged the most trips (28.7) and makes (19.5) per game under Calipari's tutelage.

Big-Game Cal, Cats

John Calipari's teams aren't just good against the best teams in the country, they're great. Not only does Kentucky have a 53-27 record (.663) vs. Associated Press Top 25 teams, UK is 5-4 when both teams are ranked in the AP top five under Calipari.

All-time, Calipari is 11-8 when both teams are ranked in the AP top five. When both teams are ranked in the AP Top 25, Calipari's all-time record is 76-50, including a 45-23 mark at Kentucky. When both are ranked in the top 10 he has a 24-16 record, including 13-9 at UK.

Taking Care of Business

Kentucky's 53-27 record vs. opponents ranked in the Associated Press Top 25 in John Calipari's tenure is impressive, but the Wildcats' ability to beat all-comers can't be overlooked. Under Calipari, UK is 233-40 vs. unranked competition, an .853 winning percentage.

National Domination

It took 117 seasons of basketball to do, but Kentucky has finally pulled off the rare and impressive feat of having defeated a team from all 50 states in the country.

North Dakota was the lone state from which the Wildcats had never played an opponent (nor, obviously, beaten one). UK finally had the opportunity in November and took care of business with a 96-58 win.

North Dakota is one of five states UK has played only once, the other four being Delaware, New Mexico, South Dakota and Vermont.

Tennessee -- not Kentucky -- is the state that UK has played more games, won more contests and dropped more matchups against than any other state because of Southeastern Conference rivals Tennessee and Vanderbilt.

Cats Deliver the Knockout Punch

UK is 244-5 (.980) in the John Calipari era when leading by at least 10 points at any time in the contest.

When Kentucky failed to put away South Carolina in 2017-18 after leading by as many as 14 points in the second half, it was the first time the Wildcats let a double-digit lead wind up in a loss since losing two such games in the 2015-16 campaign.

UK also blew two double-digit leads during the 2012-13 season. Four of the five losses have been to conference opponents.

Perhaps most impressive of all is that 70.5 percent of games Calipari has coached in at Kentucky have produced 10-point leads at some point during the game for UK. The Wildcats have led by 10 points or more in a whopping 85.3 percent of Calipari's 286 career wins at Kentucky.

Always Efficient

According to Ken Pomeroy's calculations on kenpom.com, UK's teams under John Calipari have consistently ranked among the most efficient teams in the country per possession.

Year	Offense (Rank)	Defense (Rank)	Overall
2019	115.0 (12)	93.6 (28)	12th
2018	115.8 (24)	95.4 (22)	17th
2017	119.1 (12)	91.4 (7)	4th
2016	120.4 (5)	98.0 (53)	6th
2015	119.3 (5)	86.5 (2)	1st
2014	117.6 (10)	96.9 (41)	11th
2013	108.8 (42)	99.1 (129)	42nd
2012	122.9 (2)	88.2 (9)	1st
2011	118.1 (7)	90.4 (15)	6th
2010	116.1 (15)	86.2 (6)	3rd

through games on Jan. 8

Hold Them to 55 Points, 40 Percent

Defense has always been a recipe for success for the Wildcats under John Calipari. The special ingredient: 55 points. UK is a perfect 65-0 under Calipari when holding the opponent to 55 points or fewer. The Wildcats are 159-7 (.958) under Calipari when limiting the opponent to 63 points or less. Kentucky's 61-59 loss to Tennessee in 2017-18 snapped a 60-game winning streak when holding the opponent to 63 or less.



Kentucky has also fared well when it keeps its opponents to less than a 40-percent field-goal clip from the floor. UK is 168-15 (.918) against opponents under Calipari when its field-goal percentage is 40 percent or lower.

Calipari Plans to Redshirt for 2018-19

Junior Brad Calipari plans to redshirt for the 2018-19 season. If he doesn't play this season, he will have two seasons of eligibility remaining. He will continue to practice and travel with the team.

The two-time Southeastern Conference Academic Honor Roll member is on track to graduate in three years with a degree in communication. After that he plans to pursue graduate school.

Calipari has played in 27 career games in his first two seasons as a Wildcat and has recorded 11 points and five rebounds. He played in five of UK's six exhibition games in the preseason, totaling three points, three rebounds and two assists in 40 minutes. He played eight minutes vs. Transylvania but did not appear in the final tune-up against Indiana University of Pennsylvania

Best in the Bluegrass

Kentucky has been dominant against teams in the state under John Calipari. With Saturday's win over Louisville, Kentucky is 17-2 against in-state foes with Calipari at the helm.

The mark also includes a 10-2 mark vs. Louisville. Two of the victories over the Cardinals came in postseason play. UK had its four-game winning streak snapped in 2016-17 but has won all five meetings played in Rupp Arena, including a 29-point blowout in 2017-18, the third-biggest margin of victory in the history of the series. Louisville's two wins have come by a combined six points.

Here's a list of the meetings between the state's two premier programs since Calipari took over at UK:

- Jan. 2, 2010 UK won 71-62 at Rupp Arena
- Dec. 31, 2010 UK won 78-63 at the KFC Yum! Center
- Dec. 31, 2011 UK won 69-62 at Rupp Arena
- March 31, 2012 UK won 69-61 at the Superdome (NCAA Final Four in New Orleans)
- Dec. 29, 2012 Louisville won 80-77 at the KFC Yum! Center
- Dec. 28, 2013 UK won 73-66 at Rupp Arena
- March 28, 2014 UK won 74-69 at Lucas Oil Stadium (NCAA Sweet 16 in Indianapolis)
- Dec. 27, 2014 UK won 58-50 at the KFC Yum! Center
- Dec. 26, 2015 UK won 75-73 at Rupp Arena
- Dec. 21, 2016 Louisville won 73-70 at the KFC Yum! Center
- Dec. 29, 2017 UK won 90-61 at Rupp Arena
- Dec. 29, 2018 UK won 71-58 at the KFC Yum! Center

Keep a Watchful Eye on These Cats

Stocked full of some of the nation's top talent, a handful of Wildcats are on a number of national watch lists to begin the season. In mid-January, Keldon Johnson was named to the Wooden Award midseason watch list for player of the year and Reid Travis is on the midseason list for the Lute Olson All America Team:

- Tyler Herro Jerry West Award (Naismith Memorial Basketball Hall of Fame's best shooting guard)
- Keldon Johnson John R. Wooden Award preseason and midseason (Los Angeles Athletic Club National Player of the Year), Citizen Naismith Trophy (Atlanta Tipoff Club NPOY), Julius Erving Award (HOF's best small forward)
- Nick Richards Kareem Abdul-Jabbar Award (HOF's best center)
- PJ Washington National Association of Basketball Coaches Division I Player of the Year, John R. Wooden Award, Citizen Naismith Trophy, Karl Malone Award (HOF's best power forward)
- Reid Travis Lute Olson Award, NABC Division I Player of the Year, John R. Wooden Award, Citizen Naismith Trophy, Karl Malone Award (HOF's best power forward), Senior CLASS Award

And the Award Goes to ... Kentucky!

As John Calipari's team has dominated the Southeastern Conference during his tenure, so have his players.

Kentucky has won more weekly SEC honors (93) than any other school during the Calipari

A breakdown of Kentucky's most used lineups, including a breakdown of each lineup's +/- statistics:

era, including 75 SEC Freshman of the Week honors and 18 SEC Player of the Week awards.

UK has won four SEC Freshman of the Week awards already this season. Keldon Johnson has won it twice, while Ashton Hagans and Tyler Herro have each collected honors as well.

Baker Making up for Lost Time

Redshirt freshman guard Jemarl Baker Jr. made his much-anticipated debut vs. Seton Hall in New York. After redshirting last season and missing the first eight games of the 2018-19 season. Baker made his Kentucky debut late in the second half vs. the Pirates.

Baker did not record any statistics other than a minute of action, but it was an important minute for a player who has waited a long time to get on a college court in game action. He made his home debut against Utah and then really entered the regular rotation in a high-profile game with 15 key minutes -- a career high -- vs. No. 9/10 North Carolina.

Although he failed to score in the win vs. the Tar Heels, he showed his scoring ability in the late action vs. Utah and with a first-half 3-pointer at Louisville. Encouraged by John Calipari to shoot when he has the opportunity, Baker drilled a pair of 3-pointers on two attempts in just two minutes vs. the Utes for his first collegiate points. He was then a difference maker in UK's first SEC win of the season with four points, three assists and a rebound in 13 minutes vs. Texas A&M. John Calipari said he "changed the complexion" of the game because he was a "willing passer."

The sharpshooting guard out of Menifee, California, missed all of last season after undergoing knee surgery. He returned to full action over the summer but was withheld from game action, including the Bahamas, because of a few instances of swelling.

He averaged 17.1 points, 4.1 assists and 3.5 rebounds as a senior at Eleanor Roosevelt High School

Kentucky Signs Allen, Maxey

The first two dominoes of what expects to be another stellar Kentucky recuiting class fell this week with the official commitments of highly coveted prospects Tyrese Maxey and Dontaie Allen.

Both signed national letters of intent during the fall signing period and will be eligible to play for Kentucky starting with the 2019-20 season.

Maxey is a consensus top-10 player and a five-star prospect. Allen was a fast-riser in the recruiting rankings this summer and is a four-star prospect.

In every season in the Calipari era, the Wildcats have signed a top-three recruiting class according to the Recruiting Services Consensus Index, which tallies major recruiting rankings and plugs them into a formula to calculate a consensus ranking.

UK can only comment on prospective student-athletes who have signed official paperwork to play at Kentucky.

- Allen At 6-foot-6, 200 pounds, Allen is a wing player by definition because of his ability to play both the guard and forward positions. His ability to shoot and handle the ball bodes well for where the game is trending towards, but he'll also pose matchup problems for smaller defenders because of his athleticism and size. He dominated the Kentucky high school scene during his junior season, averaging 31.8 points and 11.4 rebounds for Pendleton. He shot 59.1 percent from the floor and 39.6 percent from 3-point range. He's ranked as high as No. 54 by Rivals. He's the first player from the state of Kentucky to sign a national letter of intent with UK since Dominque Hawkins and Derek Willis, who were both part of the class of 2013 (current freshman Zan Payne joined the team as a walk-on in the spring and did not sign an NLI)
- Maxey A combo guard out of Garland, Texas, Maxey is a gifted scorer. He averaged 22.5 points, 7.0 rebounds, 3.1 assists and 2.3 steals per game last season while leading South Garland High School to the state semifinals. He was one of the leading scorers on the Nike summer circuit this past season. At 6-foot-4, 185 pounds, Maxey can play both guard positions because of his ability to put the ball in the basket, but he projects as a lead guard at the next level. Maxey is ranked as high as No. 7 overall by ESPN and No. 9 by Rivals. 247 Sports tabs him as the 10th-best overall player in his class. Perhaps his crowning prep achievement to this point was leading USA Basketball to a gold medal at the 2018 FIBA Americas Championship. With Maxey's contributions, Team USA posted a 6-0 record in St. Catharines, Canada. Maxey averaged 8.8 points and 2.0 rebounds during the run

Forever Young

When PJ Washington, Quade Green (who has now transferred) and Nick Richards, three key pieces on the 2017-18 Southeastern Conference Tournament championship team, de-

2018-19 Lineup Comparison

, , , , , , , , , , , , , , , , , , , ,	.		,		
Most Frequent Lineups	Total Minutes	Points For	Points Against	+/-	+/- per 40 min.
Hagans, Johnson, Herro, Travis, Washington	96:15	219	194	+25	+10.39
Johnson, Herro, Travis, Washington, Quickley	44:26	84	71	+13	+11.70
Johnson, Herro, Travis, Richards, Quickley	23:31	48	48	0	0.00
Hagans, Johnson, Herro, Travis, Montgomery	20:27	42	43	-1	-1.96
Johnson, Herro, Washington, Quickley, Montgomery	18:34	46	31	+15	+32.32
Johnson, Herro, Washington, Richards, Quickley	17:29	39	30	+9	+20.59
Johnson, Herro, Travis, Quickley, Montgomery	17:08	40	21	+19	+44.36
Johnson, Travis, Washington, Green, Quickley	14:46	32	9	+23	+62.30
Hagans, Herro, Travis, Washington, Baker	13:35	26	26	0	0.00
Hagans, Johnson, Washington, Green, Montgomery	13:04	30	25	+5	+15.31



cided to return for their sophomore seasons, it marked a big boost in returning talent.

The trio accounted for 2,224 minutes, 905 points, 434 rebounds, 157 assists and 64 blocks a season ago. They combined for 80 starts in 2017-18. That's a lot by the John Calipari era standard

As a matter of fact, throw in the returning reserves Brad Calipari and Jonny David and UK returned its highest percentage of minutes (33.1 percent), points (32.0 percent) and rebounds (30.6) since the 2014-15 team that went 38-1 and advanced to the Final Four. And that's not even factoring in a graduate transfer (Reid Travis) with more than 100 career starts.

But, to call this team experienced would be inaccurate -- at least according to Ken Pomeroy's experience rankings.

A year after checking in with the least amount of experience in the history of the KenPom. com rankings. UK is near the bottom once again.

Through the first 14 games of the season, Kentucky ranks 350 out of 353 teams in terms of experience with an average age of 0.68 years. It's the second-least experienced Power 5 team in the country, according to KenPom.

And according to one NCAA survey, UK is one of just 16 schools with one or fewer scholarship players that are seniors or graduate transfers. That same survey revealed that Kentucky is tied nationally for the second-most players who are sophomores or younger on scholarship.

Having said all that, it does rank as one of Calipar's most experienced teams at Kentucky, and that's important. Every team but one in the Calipari era has made the NCAA Tournament, but Calipari's best teams have always combined young talent with a few returning pieces.

The 2009-10 squad with John Wall and DeMarcus Cousins had veteran Patrick Patterson. The 2010-11 Final Four team had DeAndre Liggins and Josh Harrellson. The 2011-12 national championship team boasted three key returners in Terrence Jones, Doron Lamb and Darius Miller. The 2013-14 national runner-up squad featured Alex Poythress and Willie Cauley-Stein. And then the 2014-15 team that nearly ran the table had both Poythress and Cauley-Stein back again in addition to Andrew and Aaron Harrison and Dakari Johnson.

Kentucky's Schedule as Good as it Gets

Kentucky's schedule is always among the toughest in the country but this season's might be the best of the John Caliapri era.

UK faced the likes of Duke (Nov. 6) in Indianapolis in the State Farm Champions Classic, Seton Hall (Dec. 8) in Madison Square Garden in the Citi Hoops Classic, Utah (Dec. 15) in Rupp Arena, North Carolina (Dec. 22) in Chicago in the CBS Sports Classic and concluded December with a road game at Louisville (Dec. 29). UK will also face Kansas (Jan. 26) in Rupp Arena as a part of the SEC/Big 12 Challenge.

And that's just the nonconference slate.

The Southeastern Conference featured eight teams in the NCAA Tournament a season ago. UK will play three of those teams twice.

The Wildcats will face 16 teams that played in the postseason in 2018, including 12 in the NCAA Tournament. UK's competition combined to go 526-356 (.596) last season.

Thirteen teams finished the 2017-18 season with an RPI in the top 50 and seven ended the season in one of the major two polls.

Kentucky's nonconference schedule will see the Wildcats play in premier venues such as the United Center in Chicago (vs. UNC), Bankers Life Fieldhouse in Indianapolis (vs. Duke) and Madison Square Garden in New York (vs. Seton Hall), plus a difficult road game at Louisville.

Five of UK's nonconference opponents played in the NCAA Tournament last season. According to a survey among NCAA schools, that's tied for the third most in the country.

Seven Kentucky opponents entered the 2018-19 season ranked in the Associated Press Top 25, including four top-10 opponents in Kansas (1), Duke (4), Tennessee (6) and North Carolina (8). Four more teams sit just outside the top 25 and received votes.

UK Leads Nation with 31 Players on NBA Rosters

Every year the numbers gets bigger and wilder, but the bottom line remains the same: No school can match the Kentucky men's basketball team's ability to develop players and put them in the NBA.

A whopping 31 players on NBA opening-day rosters (including two-way, inactive and suspension lists) played and finished their college basketball careers at the University of Kentucky, the nation's most prolific NBA player-producing program in the country. UK's 31 players were once again the most of any college basketball program, beating the next-closest school (Duke with 25) by six players.

Of the 31 players in the NBA to start the 2018-19 season, 6.3 percent played and finished their college basketball careers at UK. There are actually fewer teams without a Wildcat (11) than there are NBA teams featuring Wildcats (19).

Kentucky's NBA dominance was best represented in Sacramento, Denver, New Orleans and Oklahoma City, where a combined 13 Wildcats now play at the highest level of the game. Former UK stars Willie Cauley-Stein, De'Aaron Fox, Wenyen Gabriel and Skal Labissiere call Sacramento their home; Trey Lyles, Jamal Murray and Jarred Vanderbilt play for Denver; Anthony Davis, Darius Miller and Julius Randle are in New Orleans; and Hamidou Diallo, Nerlens Noel and Patrick Patterson suit up for OKC.

Three other franchises – the Milwaukee Bucks (Eric Bledsoe, Jodie Meeks) the Charlotte Hornets (Michael Kidd-Gilchrist, Malik Monk) and the New York Knicks (Enes Kanter, Kevin Knox) – opened the season with at least two Wildcats apiece.

Of the 31 Wildcats on an opening-day NBA roster, head coach John Calipari has coached 29 of them. With Tyreke Evans (Indianapolis Pacers) and Derrick Rose (Minnesota Timberwolves), who played for Calipari at Memphis, Calipari has coached 31 players on 2018-19 opening-day rosters

Using figures compiled by basketball-reference.com and spotrac.com, Calipari-coached players only (which includes Rose and Evans but not Meeks or Rondo) have amassed nearly \$1.9 billion in career NBA contracts (\$1.87 billion). In the nine seasons Calipari has been the

head coach at Kentucky, his players have totaled more than \$1.5 billion in NBA contracts.

In just the 2018-19 season alone, UK players are slated to make almost \$190 million. Calipari-coached players only (which includes Rose and Evans but not Meeks or Rondo) will make nearly \$195 million.

Among the most noteworthy performances of the season so far:

- Fox not only posted his first career triple-double on Nov. 1, he became the youngest player in league history to record 30 or more points, 15 or more assists, and 10 or rebounds in a game. He joined LeBron James as the only players in NBA history to record 30-point triple-doubles before their 21st birthday
- Devin Booker hit the game-winning shot at the buzzer vs. the Memphis Grizzlies on Nov. 4
- Kanter became the first Knick since 1970-71 to record 20 points and 20 rebounds off the bench with his 23-point, 24-rebound effort vs. the Bulls on Nov. 5
- Murray just missed out on becoming the eighth former Calipari player to score 50 or more points in a game with a career-high 48 points vs. the Celtics on Nov. 5
- Randle recorded a triple-double vs. the San Antonio Spurs on Nov. 19. In the process, he became just the fourth player in NBA history to record a triple-double in 25 minutes or less
- Davis reached 10,000 points on Nov. 21, becoming the eighth-youngest player to reach the milestone
- Kanter recorded his fourth career 20-20 game as a Knick on Nov. 25. He's one of eight players to have done it four times with the Knicks
- Knox scored 26 points off the bench on Dec. 1 to become the youngest player in franchise history to score 20 or more points
- On Dec. 9, Knox joined LeBron James as just the second player in NBA history with at least 25 points and 15 rebounds as a teenager. He also became just the second Knicks rookie over the last 35 years with 25 points and 15 rebounds in a game
- Davis tallied his 15th career 40-point, 15-rebound effort on Dec. 10. Only Shaquille O'Neal (19) has more over the last 35 years in the NBA
- On Dec. 16, John Wall became the second player in Washington's history to have multiple career games with 40 or more points and 10 or more assists
- On Dec. 28, Davis scored 48 points and had 17 rebounds, marking his ninth career game
 with 45-plus points and 15-plus boards. It's the most of any player since the ABA-NBA
 merger. Shaquille O'Neal is second with seven such games. Davis has amassed 48-plus
 points and 17-plus boards four times in his career. Since 2004, the entire NBA has combined
 to amass those numbers just once
- On Jan. 3, Knox was named the Eastern Conference Rookie of the Month for his play during the month of December. He led the conference's rookies in scoring (17.1 ppg), 3-pointers (33), was second in rebounding (6.0 rpg) and led all rookies in minutes (34.9 mpg). He's the sixth different former UK player to win a Rookie of the Month honor
- On Jan. 3, Murray scored 34 of his 36 points in the second half in a win over the Kings. It was the most points scored in a half by a Nuggets player since Carmelo Anthony had 36 in the second half vs. Minnesota on Dec. 10, 2008.
- On Jan. 8, Noel charted his 20th consecutive game with at least one block, marking the longest such streak in the NBA this season.

Four Drafted in 2018; Five Make NBA Rosters

Kentucky's aforementioned presence in the NBA was bolstered by yet another strong NBA Draft. Four players -- Hamidou Diallo (45th), Shai Gilgeous-Alexander (11th), Kevin Knox (ninth) and Jarred Vanderbilt (41st) were all selected in the 2018 NBA Draft.

Wenyen Gabriel went undrafted but proved himself worthy of a chance with a team with a great summer of workouts and NBA Summer League showing. Ultimately the Sacramento Kings signed him to a two-way deal.

In nine seasons with John Calipari at the helm, Kentucky has churned out three No. 1 selections, 26 first-rounders, 19 lottery picks and 35 total players in the NBA Draft. The 35 draft picks are nearly twice as many as the next school (Duke). With another surge of first-round picks, Kentucky has more first-round selections (36) than any other school in the NBA lottery era (since 1985).

Davis Inducted into UK Athletics Hall of Fame

Anthony Davis was inducted into the UK Athletics Hall of Fame as a member of the 2017 class in September.

Davis led UK to the 2012 national championship with one of the most dominating seasons by a freshman in college basketball history. A winner of virtually every major national award, Davis was tabbed, among others: National Player of the Year, NCAA Final Four Most Outstanding Player, NCAA Consensus First Team All-American, National Freshman of the Year, Southeastern Conference Player of the Year, SEC Defensive Player of the Year and SEC Freshman of the Year

The 2011-12 Wildcat guided UK to a 38-2 record and an SEC regular-season championship while shattering the single-season school record for blocks in a season with 186, which ranks as the fourth in NCAA history.

Davis was selected No. 1 overall in the 2012 NBA Draft and is now in his seventh season in the league. He's a five-time NBA All-Star, a three-time All-NBA First Team member, the 2017 NBA All-Star MVP and a 2012 Olympic gold medalist.

Success Rate

The Wildcats received an NCAA award in the spring of 2018 for placing in the top 10 percent of all men's basketball teams in the country in the NCAA's annual Academic Progress Rate. UK scored a perfect 1,000.

It's the fourth straight year the men's basketball team received the award and the fifth time since 2009.

The APR provides a real-time look at a team's academic success by the progress of each stu-



dent-athlete on scholarship. The APR measures academic eligibility, retention and graduation. The scores are a four-year composite, covering the 2013-14 through 2016-17 school years.

Every Division I sports team across the nation calculates its APR each academic year, similar to a report card. Scholarship student-athletes each semester earn one point for remaining eligible and one point for staying in school or graduating.

UK has received a perfect 1,000 mark in each of the last five single-year APR rates.

The NCAA cut score to compete in the 2017-18 postseason is a 930 four-year APR. Teams scoring below 930 can face consequences intended to direct additional focus on academics. Those penalties can include practice restrictions and playing-season reductions.

Kentucky to Remain in Champions Classic through 2022

The State Farm Champions Classic, perhaps the signature annual event of the college basketball regular season, will continue through 2022 with Kentucky a part of it.

The Champions Classic, a neutral-site doubleheader featuring UK, Duke, Kansas and Michigan State, has added three more years to the current series, which was played in Indianapolis this season and New York next year. The additional three years will bring the event back to Chicago in 2020, New York in 2021 and Indianapolis in 2022.

UK, which played Duke this season at Bankers Life Fieldhouse in Indianapolis to tip off the season, will get Michigan State in 2019, Kansas in 2020, Duke in 2021 and Michigan State in 2022.

The event has been one of the most-watched collegiate events since its inception in 2011 with millions of fans tuning in every year. The series, which pits four programs that have a combined 18 national championships, 56 Final Four appearances and four Naismith Memorial Basketball Hall of Fame coaches, has been tightly bunched. Duke leads the pack with a 5-3 record, UK and Kansas are tied at 4-4, and Michigan State trails with a 3-5 mark.

Kentucky is also still a part of the CBS Sports Classic, which is currently under contract through 2019. UK will play North Carolina on Dec. 22 in Chicago as a part of that series and Ohio State on Dec. 21, 2019, in Las Vegas.

Green Transfers from Kentucky

Sophomore guard Quade Green has decided to transfer from the University of Kentucky. Green notified Kentucky of his decision last week and will have the ability to transfer to any school without any restrictions, per NCAA rules.

"I have loved my time at Kentucky and love Coach Cal and the staff," Green said. "This was a difficult decision and one I didn't take lightly. However, after talking with my family and the coaching staff, I just felt like it was best that I explore other opportunities for my athletic and academic future. I have enjoyed my time at Kentucky and I'll never forget the Big Blue Nation for its love and its support."

Green appeared in 43 games for the Wildcats over parts of two seasons, averaging 9.0 points and 2.6 assists per game. He was third on the 2017-18 team as a freshman with 41 3-pointers and had made 11 of 26 this season (42.3 percent).

The Philadelphia native started 13 of 34 games in 2017-18 and was averaging 17.8 minutes per game this season. He played a key role on the 2018 Southeastern Conference Tournament championship team, topping double figures 17 times, including six of his final 11 games played. He had three or more assists in 17 games last season. Green hit the game-winning layup in a comeback victory vs. Vanderbilt.

"I met with Quade yesterday and we talked through a lot of different things," UK men's basketball head coach John Calipari said. "The thing that struck me most is what a great kid Quade is. He felt like he was in a position that he couldn't overcome and he had the maturity to come in and sit down and talk through it with me.

"Quade has my full support with this decision. We haven't had many kids leave, but when we do, we always support them and, in just about every case, stay in touch with each other. I hope that will be the case with Quade."

Green scored in double figures in four games this season, including a season-high 17 points with three 3-pointers vs. VMI. He made a career-high four 3-pointers vs. Monmouth and dished out three or more assists in five games this season.

	Wins vs. Losses											
Result	FG%	Opp. FG%	3-Pt. FG%	Opp 3-Pt. FG%	FT%	RPG	APG	TOPG	BPG	SPG	PPG	Opp PPG
Wins	.506	.410	.379	.372	.754	38.6	14.5	13.8	5.7	7.8	83.2	64.1
Losses	.435	.492	.255	.440	.776	35.7	15.0	13.7	4.3	3.7	80.7	93.0



KENTUCKY BY THE NUMBERS

Quickley - 1

Date N.6 N.9 N.14 N.23 N.28 D.1 D.8 D.22 D.29 J. 5 J. 8 J. 12 J. 15 J. 19 J. 22 J. 26 J. 29 F. 2 F. 5 F. 9 F. 12 F. 16 F. 19 F. 23 F. 26 M. 2	Opponent #4/3 Duke¹ SOUTHERN ILLINOIS NORTH DAKOTA² VMI² WINTHROP² TENNESSEE STATE² MONMOUTH UNC GREENSBORO Seton Hall³ UTAH North Carolina⁴ at Louisville at Alabama* TEXAS A&M* VANDERBILT* at Georgia* at Auburn* MISSISSIPPI STATE* KANSAS³ at Vanderbilt* at Florida* SOUTH CAROLINA* at Mississippi State* LSU* TENNESSEE* at Missouri* AUBURN* ARKANSAS* at Tennessee* at Ole Miss*	Result L, 118-84 W, 71-59 W, 96-59 W, 92-82 W, 87-74 W, 77-62 W, 90-44 W, 78-61 L, 84-83° W, 88-61 W, 80-72 W, 71-58 L, 77-75 L, 85-74	Points Johnson - 23 Two tied - 15 Washington - 25^ Travis - 22 Washington - 19^ Johnson - 27^ Herro - 16^ Travis - 22^ Washington - 29^ Johnson - 24^ Johnson - 21^ Herro - 24^ Washington - 15 Herro - 21^	Rebounds Herro - 9 Richards - 19^ Johnson - 10^ Washington - 11^ Travis - 9^ Two tied - 8^ Travis - 12^ Washington - 12^ Montgomery - 5 Washington - 10^ Washington - 8 Two tied - 7 Johnson - 6	Blocks Herro - 2^ Richards - 3^ Two tied - 2^ Montgomery - 3^ Two tied - 2^ Richards - 3^ Four tied - 1 Washington - 4^ Washington - 3^ Two tied - 2^ Washington - 4^ Richards - 1 Two tied - 2^	Steals Johnson - 1 Quickley - 2 Herro - 5^ Two tied - 2^ Washington - 3^ Washington - 2^ Herro - 5^ Hagans - 3^ Travis - 2 Two tied - 2^ Hagans - 8^ Hagans - 3^ Two tied - 3^ Hagans - 5^	Assists Herro - 5 Two tied - 3 Green - 5^ Hagans - 4^ Herro - 7^ Green - 4^ Two tied - 3^ Hagans - 3^ Two tied - 4 Hagans - 7^ Washington - 8^ Two tied - 3 Hagans - 6^ Hagans - 5^
M. 5 M. 9	at Tennessee* at Ole Miss* FLORIDA* es in BOLD CAPS; *SEC game, ^ game h	nigh	Times Led	Times Led	Times Led	Times Led	Times Led
1 - Char 2 - Ohio 3 - CITI 4 - CBS	mpions Classic (Bankers Life Fieldhouse o Valley Hardwood Showcase (Rupp Are Sports Classic (Madison Square Garder Sports Classic (United Center Chicago (BIG 12 Challenge (Rupp Arena)	Indianapolis) ena) n New York)	Johnson - 5 Washington - 4 Herro - 3 Travis - 2	Washington - 7 Johnson - 3 Herro - 2 Travis - 2	Richards - 8 Montgomery - 6 Washington - 4 Herro - 2 Hagans - 1	Hagans - 6 Herro - 3 Washington - 3 Johnson - 2 Green - 1	Hagans - 9 Green - 4 Washington - 3 Herro - 2

	Comparing the Calipari Era											
A look at the statistics throughout the John Calipari era following 14 games												
Year	FG%	Opp. FG%	3-Pt. FG%	FT%	RPG	Assists	TOs.	Blocks	Steals	Points	PPG	Record
2018-19	.490	.429	.352	.759	38.0	205	193	76	97	1157	82.6	11-3
2017-18	.484	.403	.366	.688	39.9	216	199	80	93	1118	79.9	12-2
2016-17	.488	.401	.354	.694	41.7	269	155	93	104	1316	94.0	12-2
2015-16	.469	.408	.316	.651	39.3	190	182	77	94	1087	77.6	11-3
2014-15	.468	.311	.340	.667	41.4	235	163	114	114	1068	76.3	14-0
2013-14	.479	.383	.300	.663	44.1	178	179	100	57	1136	81.1	11-3
2012-13	.489	.371	.357	.640	39.6	223	181	106	109	1090	77.9	10-4
2011-12	.484	.350	.363	.710	42.1	201	185	129	100	1142	81.6	13-1
2010-11	.474	.385	.413	.704	40.5	194	157	97	80	1130	80.7	12-2
2009-10	.505	.382	.422	.695	42.6	241	214	107	99	1171	83.6	14-0

Richards - 1

Montgomery - 1



Travis - 1

Richards - 1

Green - 1

Travis - 1

Quickley - 1

MISCELLANEOUS STATS

	Team Leaders													
	GAME LEADERS GAMES WITH													
No.	NAME	PTS.	REBS.	BLKS.	Assts.	STLS.	10+ PTS	20+ PTS	10+REBS	3+Assts	3+BLKS	3+STLS	3+3s	DOUBLE-DOUBLE
0	Quade Green	- (3)	- (1)	-	4 (11)	1 (5)	4 (21)	- (1)	-	5 (22)	-	1 (1)	2 (6)	-
2	Ashton Hagans	-	-	1(1)	9 (9)	6 (6)	3 (3)	- '	-	11 (11)	-	5 (5)	- ' '	-
3	Keldon Johnson	5 (5)	3 (3)	-	-	2 (2)	12 (12)	4 (4)	2 (2)	2 (2)	-	2 (2)	2 (2)	2 (2)
4	Nick Richards	- (1)	1 (9)	8 (20)	-	-	1 (8)	- (1)	1 (2)	-	2 (6)	-	-	- (1)
5	Immanuel Quickley	1(1)	-	-	-	1(1)	4 (4)	- '	-	2 (2)	- ' '	1(1)	-	<u>-</u> ' '
10	Jonny David	-	-	-	-	-	- ' '	-	-	-	-	- ' '	-	-
12	Brad Calipari	-	-	- (1)	-	-	-	-	-	-	-	-	-	-
13	Jemarl Baker Jr.	-	-	- ' '	-	-	-	-	-	1(1)	-	-	-	-
14	Tyler Herro	3 (3)	2 (2)	2 (2)	2 (2)	3 (3)	11 (11)	2 (2)	-	4 (4)	-	2 (2)	4 (4)	-
21	Zan Payne	- '	-	-	-	-	-	-	-	-	-	- ' '	- ' '	-
22	Reid Travis*	2 (38)	2 (51)	1 (12)	- (3)	1 (16)	10 (79)	4 (32)	1 (32)	1 (6)	- (2)	- (5)	- (1)	1 (27)
23	EJ Montgomery	- ` ′	1(1)	6 (6)	- ` ´	- ` ′	1(1)	- ` ′	- ' '	- ' '	1(1)	- ` ´	- ` ′	- ` ′
25	PJ Washington	4 (10)	7 (14)	4 (15)	3 (6)	3 (13)	6 (29)	2 (4)	4 (7)	5 (13)	3 (5)	1 (4)	1 (1)	4 (7)

Career total in (parentheses); *Includes Stanford career

Starting Lineups									
Guard	Guard	G/F	Forward	Forward	Games	W-L			
Hagans	Herro	Johnson	Washington	Travis	6	3-3			
Quickley	Herro	Johnson	Washington	Travis	4	4-0			
Quickley	Herro	Johnson	Washington	Richards	2	2-0			
Quickley	Herro	Johnson	Washington	Montgomery	1	1-0			

Starter Games Started Hagans 6 Herro 13 Johnson 13 Montgomery 1 Quickley 7 Richards 2 Travis 10 Washington 13	Wins 3 10 10 1 7 2 7 10	Losses 3 3 0 0 0 3 3	
---	---	----------------------	--

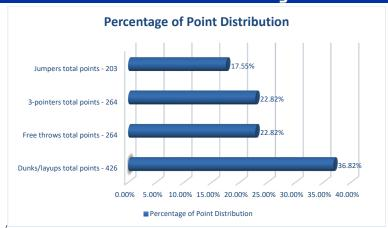
Washington 13		10	3	
Streaks		Win-	Loss M	argins
Overall	Won 1	Margin	Games Won	Games Lost
Unranked AP teams anywhere	Won 1			
Ranked AP teams anywhere	Won 1	1		1
Home	Won 12			
Home AP ranked teams	Lost 1	2		1
Home AP unranked teams	Won 14			
Home SEC	Won 4	3		
Home nonconference	Won 17			
Home AP ranked SEC	Lost 1	4		
Home AP unranked SEC	Won 6			
Home AP ranked nonconference	Lost 1	5		
Home AP unranked nonconference	Won 51			
Road	Lost 1	6		
Road AP ranked teams	Lost 1			
Road AP unranked teams	Lost 1	7		
Road SEC	Lost 2			
Road nonconference	Won 2	8	1	
Road AP ranked SEC	Lost 5			
Road AP unranked SEC	Lost 2	9		
Road AP ranked nonconference	Won 1			
Road AP unranked nonconference	Won 1	10	1	
Neutral	Won 1	-		
Neutral AP ranked teams	Won 1	11	1	
Neutral AP unranked teams	Lost 2	-		
Neutral SEC	Won 12	12	1	
Neutral nonconference	Won 1			
Neutral AP ranked SEC	Won 3	13	2	
Neutral AP unranked SEC	Won 11			
Neutral AP ranked nonconference	Won 1	14		
Neutral AP unranked nonconference	Lost 2			
Neutral AP ulliankeu noncomerence	LUSI Z	15	1	
Active Consecutive Made Starts		16		
PJ Washington	20	10		
Tyler Herro	14	17	1	
Keldon Johnson	14	1/	1	
Reid Travis	8	18		
Ashton Hagans	6	10		
7 Sitter Hagaris		19		
Active Consecutive Made Free Throws		15		
Ashton Hagans	10	20		
Keldon Johnson	10	20		
Tyler Herro	6	21		
Jonny David	2			
PJ Washington	2	22		
Jemarl Baker Jr.	1	22		
Nick Richards	1	23		
INICK RICHALUS	1	23		
Active Consecutive Games with a 3-Pointer	r	24		
Tyler Herro	5			
Immanuel Quickley	2	25+	3	1
Jemarl Baker Jr.	1			

Dunk Tracker								
Dunks in 2018-19	Dunks in Career							
15	55							
9	37							
12	12 (UK only)							
9	9							
9	9							
2	2							
1	1							
	Dunks in 2018-19 15 9 12 9 12							

	Kent	ucky's
KENTUCKY RECORD	ALL	SEC
Leading at halftime:	10-2	1-1
Tied at the half:	0-0	0-0
Trailing at halftime:	1-1	0-0
Shoot > 50%:	6-0	1-0
Shoot < 50%:	5-3	0-1
Shoot higher % than opp.:	11-0	1-0
Shoot lower % than opp.:	0-3	0-1
Opp. shoot worse than 50%:	11-2	1-1
Opp. shoot 50% or higher:	0-1	0-0
Score less than 60 points:	0-0	0-0
Score 60-69 points:	0-0	0-0
Score 70-79 points:	4-1	0-1
Score 80-89 points:	4-2	1-0
Score 90-99 points:	3-0	0-0
Score 100+ points:	0-0	0-0
Opp. score less than 60 pts.:	4-0	0-0
Opp. score 60-69 pts.:	3-0	0-0
Opp. score 70-79 pts.:	3-1	1-1
Opp. score 80-89 points:	1-1	0-0
Opp. score 90-99 points:	0-0	0-0
Opp. score 100+ points:	0-1	0-0
Outrebounded opponent:	9-1	0-0
Outrebounded by opponent:	2-2	1-1
Equal number of rebounds:	0-0	0-0
Fewer turnovers than opp.:	7-2	1-1
Same turnovers as opp.:	2-0	0-0
More turnovers than opp.:	2-1	0-0
Make 8 or more 3-pointers:	3-0	0-0
Make 7 or fewer 3-pointers:	8-3	1-1
Games decided by 5 or fewer:	0-2	0-1
Overtime games:	0-1	0-0

ecord When		
KENTUCKY RECORD	ALL	SEC
On CBS:	1-0	0-0
On ESPN/ESPN2/ESPNU:	3-2	0-1
On FOX:	0-1	0-0
On SEC Network/(+):	7-0	1-0
vs. SEC at Home:	0-0	0-0
vs. SEC on Road:	0-1	0-1
Games vs. AP ranked opp.:	1-1	0-0
Games following a loss:	3-0	1-0
Games following a win:	8-2	0-1
More points in the paint:	9-2	1-1
Fewer/Same points in the paint:	2-1	0-0
More bench points than opp.:	6-0	1-0
Fewer or same bench pts.:	5-3	0-1
More 2nd-chance points:	7-1	0-1
Fewer or same 2nd chance pts.:	4-2	1-0
More or same points off TOs:	8-1	1-1
Fewer points off TOs:	3-2	0-0
On Monday:	0-0	0-0
On Tuesday:	1-1	1-0
On Wednesday	3-0	0-0
On Thursday:	0-0	0-0
On Friday:	2-0	0-0
On Saturday:	4-2	0-1
On Sunday:	1-0	0-0
In November	6-1	0-0
In December	4-1	0-0
In January	1-1	1-1
In February	0-0	0-0
In March	0-0	0-0
In April	0-0	0-0

How the Cats are Scoring



Fast Fo	acts
Shooting Percentage	.490
Avg. Assists Per Game	14.6
Points Off Turnovers	20.3
Second-Chance Points	11.9
Points in the Paint	38.1
Fast Break Points	12.1
Bench Points	21.1
Points Per Possession	1.145
Avg. Time of Possession	16.7

How UK	Scored Its	First	Point	ts
Player	Dunk/Layup	Jumper	3PT	FT
Hagans	1			
Herro	1	1		
Johnson	1	2	3	
Quickley				1
Travis		1		1
Washington	2			



THE LAST TIME UK ...

INDIVIDUALS

SCORING

Scored 25 points: PJ Washington (29) vs. Seton Hall, 12/8/18 Scored 30 points: Shai Gilgeous-Alexander (30) vs. Vanderbilt, 1/30/18

Scored 35 Points: De'Aaron Fox (39) vs. UCLA, 3/24/17 Scored 40 points: Malik Monk (47) vs. North Carolina, 12/17/16

Scored 45 points: Malik Monk (47) vs. North Carolina, 12/17/16

Scored 50 points: Jodie Meeks (54) at Tennessee, 1/13/09 Scored 55 points: Never

Two players had 20 points: Keldon Johnson (21), Reid Travis (20), vs. North Carolina, 12/22/18

Three players had 20 points: DeMarcus Cousins (27)/John Wall (21)/Patrick Patterson (20) vs. Sam Houston State, 11/19/09

Two players had 30 points: Patrick Patterson (33) and Jodie Meeks (32) vs. Tennessee State, 12/22/08

Scored 20 points in two straight games: Keldon Johnson (2) 12/15/18 - 12/22/18

Scored 20 points in three straight games: Kevin Knox (3) 2/20/18 - 2/28/18

Scored 20 points in four straight games: Malik Monk (4) 11/23/16 - 12/3/16

Scored 20 points in five straight games: Jamal Murray (12) 2/2/16 - 3/12/16

Scored 20 points in six straight games: Jamal Murray (12) 2/2/16 - 3/12/16

Scored 20 points in seven straight games: Jamal Murray (12) 2/2/16 - 3/12/16

Scored 20 points in eight straight games: Jamal Murray (12) 2/2/16 - 3/12/16

Scored 20 points in nine straight games: Jamal Murray (12) 2/2/16 - 3/12/16

Scored 20 points in 10 straight games: Jamal Murray (12) 2/2/16 - 3/12/16

Scored 20 points in 11 straight games: Jamal Murray (12) 2/2/16 - 3/12/16

Scored 20 points in 12 straight games: Jamal Murray (12) 2/2/16 - 3/12/16

Scored 20 points in 15 straight games: Dan Issel (18) 12/1/69

Scored 25 points in three straight games: Tayshaun Prince (3) 3/11/01-3/17/01

Scored 30 points in two straight games: Jodie Meeks vs. Appalachian State (46) 12/20/08; vs. Tennessee State (32) 12/22/08

Scored 30 points in three straight games: Dan Issel (6) 2/14/70 - 3/2/70

Scored in double figures in 10 straight games: Shai Gilgeous-Alexander (10) 2/20/18-3/22/18

Scored in double figures in 15 straight games: Malik Monk (30) 11/11/16-2/28/17

Scored in double figures in 20 straight games: Malik Monk (30) 11/11/16-2/28/17

Scored in double figures in 25 straight games: Malik Monk (30) 11/11/16-2/28/17

Scored in double figures in 30 straight games: Malik Monk (30) 11/11/16-2/28/17

Scored in double figures in 33 straight games: Jamal Murray (34) 11/17/15 - 3/19/16

Scored in double figures in 34 straight games: Jamal Murray (34) 11/17/15 - 3/19/16

Scored in double figures in 35 straight games: Kenny Walker (36) 11/14/85 - 3/22/86

Five players scored in double figures: PJ Washington (15), Keldon Johnson (13), Ashton Hagans (12), Tyler Herro (12), Reid Travis (12) at Alabama, 1/5/19

Six players scored in double figures: Kevin Knox (21), Shai Gilgeous-Alexander (14), Quade Green (12), PJ Washington (12), Hamidou Diallo (11), Jarred Vanderbilt (11) vs. Mis-

Seven players scored in double figures: Randolph Morris (17), Kelenna Azubuike (15), Patrick Sparks (14), Chuck Hayes (12), Rajon Rondo (11), Ravi Moss (10) and Ramel Bradley (10) vs. Mississippi State 2/19/05,

Four players with 15 or more points: Kevin Knox (22), Quade Green (18), Shai Gilgeous-Alexander (17), Wenyen Gabriel (15) vs. Ole Miss, 2/28/18

DOUBLE-DOUBLES

Double-double: PJ Washington (11 points, 10 rebounds) vs. North Carolina, 12/22/18

Triple-double: Isaiah Briscoe (19 points, 11 rebounds, 10 assists) at Ole Miss, 12/29/16

20-10 (rebs) game: PJ Washington (29 points, 12 rebounds)

20-10 (assts) game: De'Aaron Fox (24 points, 10 assists) vs. North Carolina, 12/17/16

20-15 game: Nick Richards (25 points, 15 rebounds) vs. Fort Wayne, 11/22/17

30-10 game: Tayshaun Prince (33 points, 11 rebounds) vs. Tennessee State, 12/22/98

Back-to-back 20-10 games: Julius Randle (3) 11/8/13 -

11/10/13 Three straight 20-10 games: Julius Randle (3) 11/8/13 -

11/12/13 Double-double in points and rebs.: PJ Washington (11 points, 10 rebounds) vs. North Carolina, 12/22/18

Double-double in points and assists: Isaiah Briscoe (19 points, 10 assists) at Ole Miss, 12/29/16

Double-double in points and blocks: Never Double-double in points and steals: Never

Double-double in two consecutive games: PJ Washington (19 p, 18 r) vs. VMI, 11/18/18; (19 p, 11 r) vs. Winthrop, 11/21/18

Double-double in three consecutive games: - Julius Randle (19 p, 15 r) vs. Kansas State, 3/21/14; (13 p, 10 r), vs. Wichita State, 3/23/14; (15 p, 12 r), vs. Louisville, 3/28/14; (16 p, 11 r), vs. Michigan, 3/30/14

Double-double in four consecutive games: Julius Randle (19 p, 15 r) vs. Kansas State, 3/21/14; (13 p, 10 r), vs. Wichita State, 3/23/14; (15 p, 12 r), vs. Louisville, 3/28/14; (16 p, 11 r), vs. Michigan, 3/30/14

Double-double in five consecutive games: Julius Randle (14 p, 10 r) at Arkansas, (2/27/14); (10 p, 15 r) at South Carolina (3/1/14); (12 p, 11 r) vs. Alabama, (3/4/14); (16 p, 10 r) at Florida, (3/8/14); (17 p, 16 r) vs. LSU, (3/14/14); (12 p, 11 r) vs. Georgia, (3/15/14)

Double-double in six consecutive games: Julius Randle (14 p, 10 r) at Arkansas, (2/27/14); (10 p, 15 r) at South Carolina (3/1/14); (12 p, 11 r) vs. Alabama, (3/4/14); (16 p, 10 r) at Florida, (3/8/14); (17 p, 16 r) vs. LSU, (3/14/14); (12 p, 11 r) vs. Georgia, (3/15/14)

Double-double in seven consecutive games: Julius Randle (7) 11/18/13-11/27/13

Double-double in 10 consecutive games: Jim Andrews, 1972-73 season

Two players record double-doubles: Reid Travis (22 points, 12 rebounds), Keldon Johnson (13 points, 11 rebounds) vs. UNC Greensboro, 12/1/18

Three players record double-doubles: DeMarcus Cousins (19 pts, 14 rebs)/Patrick Patterson (19 pts, 10 rebs)/John Wall (18 pts, 10 rebs) at Mississippi State, 2/16/10

Four players record double-doubles: Jack Givens (30 pts, 13 rebs)/Kyle Macy (16 pts, 10 assts)/Mike Phillips (22 pts, 18 rebs)/Rick Robey (23 pts, 13 rebs) vs. Southern Methodist, 11/26/77

Five players record double-doubles: Never

FIELD GOALS

Made 12 FG in a game: Shai Gilgeous-Alexander (12) vs. Vanderbilt. 1/30/18

Made 15 FG in a game: Malik Monk (18) vs. North Carolina, 12/17/16

Made 16 FG in a game: Malik Monk (18) vs. North Carolina, 12/17/16

Made 17 FG in a game: Malik Monk (18) vs. North Carolina,

Made 18 FG in a game: Malik Monk (18) vs. North Carolina, 12/17/16

Made 19 FG in a game: Dan Issel (19) vs. Alabama, 2/23/70 Made 20 FG in a game: Dan Issel (23) vs. Ole Miss, 2/7/70

Made 21 FG in a game: Dan Issel (23) vs. Ole Miss, 2/7/70 Made 22 FG in a game: Dan Issel (23) vs. Ole Miss, 2/7/70

Made 23 FG in a game: Dan Issel (23) vs. Ole Miss, 2/7/70 Made 24 FG in a game: Never

Attempted 17 FG in a game: Tyler Herro (17) vs. North Carolina, 12/22/18

Attempted 18 FG in a game: Kevin Knox (18) at Arkansas, 2/20/18

Attempted 19 FG in a game: Shai Gilgeous-Alexander (19) vs. Vanderbilt, 1/30/18

Attempted 20 FG in a game: De'Aaron Fox (20) vs. UCLA,

Attempted 25 FG in a game: Malik Monk (28) vs. North Carolina, 12/17/16

3-POINTERS

Made 5 3-pointers in a game: Keldon Johnson (6) vs. Utah, 12/15/18

Made 6 3-pointers in a game: Keldon Johnson (6) vs. Utah, 12/15/18

Made 7 3-pointers in a game: Wenyen Gabriel (7) vs. Ala-

bama, 3/10/18

Made 8 3-pointers in a game: Malik Monk (8) vs. North Carolina, 12/17/16

Made 9 3-pointers in a game: Jodie Meeks (10) at Tennessee, 1/13/09

Made 10 3-pointers in a game: Jodie Meeks (10) at Tennessee, 1/13/09

Made 11 3-pointers in a game: Never

Attempted 10 3-pointers in a game: Malik Monk (11) vs. Georgia, 1/31/17 Attempted 15 3-pointers in a game: Jodie Meeks (15) at Ten-

nessee, 1/13/09 Attempted 16 3-pointers in a game: Derrick Miller (16) vs.

LSU 2/15/90 Attempted 17 3-pointers in a game: Derrick Miller (19) vs.

Kansas 12/6/89

Attempted 18 3-pointers in a game: Derrick Miller (19) vs. Kansas 12/6/89

Attempted 19 3-pointers in a game: Derrick Miller (19) vs. Kansas 12/6/89

Attempted 20 3-pointers in a game: Never

Made a 3-pointer in 10 straight games: Kevin Knox (10), 2/10/18-3/11/18

Made a 3-pointer in 15 straight games: Jamal Murray (36), 11/13/15 - 3/19/16, Derek Willis (17), 1/12/16 - 3/17/16 Made a 3-pointer in 20 straight games: Jamal Murray (36), 11/13/15 - 3/19/16

Made a 3-pointer in 30 straight games: Jamal Murray (36), 11/13/15 - 3/19/16

Made two 3-pointers in 10 straight games: Kevin Knox (11), 2/10/16 - 3/11/18

Made three 3-pointers in 10 straight games: Gerald Fitch (20) 1/14/03 - 3/23/03

Made three 3-pointers in 15 straight games: Gerald Fitch (20) 1/14/03 - 3/23/03

Made three 3-pointers in 20 straight games: Gerald Fitch (20) 1/14/03 - 3/23/03

Made three 3-pointers in 25 straight games: Keith Bogans (29) 3/14/02 - 2/26/03

FREE THROWS

Made 8 FT in a game: Ashton Hagans (10), vs. Texas A&M, 1/8/19

Made 9 FT in a game: Ashton Hagans (10), vs. Texas A&M, 1/8/19

Made 10 FT in a game: Ashton Hagans (10), vs. Texas A&M,

Made 11 FT in a game: PJ Washington (12), vs. Seton Hall, 12/8/18

Made 12 FT in a game: PJ Washington (12), vs. Seton Hall, 12/8/18

Made 13 FT in a game: Keldon Johnson (13), vs. Tennessee State, 11/23/18

Made 14 FT in a game: Tyler Ulis (14) at Arkansas, 1/21/16 Made 15 FT in a game: Rodrick Rhodes (16) vs. Ole Miss 1/18/95

Made 16 FT in a game: Rodrick Rhodes (16) vs. Ole Miss 1/18/95

Made 17 FT in a game: Dwight Anderson (18) vs. Mississippi State 2/12/79

Made 18 FT in a game: Dwight Anderson (18) vs. Mississippi State 2/12/79

Made 18 FT in a game: Never

Attempted 10 FT in a game: Ashton Hagans (11), vs. Texas A&M, 1/8/19

Attempted 15 FT in a game: Keldon Johnson (18), vs. Tennessee State, 11/23/18

Attempted 20 FT in a game: PJ Washington (20) vs. Kansas State. 3/22/18

Attempted 25 FT in a game: Never

REBOUNDS

15 Rebs: PJ Washington (18) vs. VMI, 11/18/18

16 Rebs: PJ Washington (18) vs. VMI, 11/18/18

17 Rebs: PJ Washington (18) vs. VMI, 11/18/18 18 Rebs: PJ Washington (18) vs. VMI, 11/18/18

19 Rebs: Nick Richards (19) vs. Southern Illinois, 11/9/18

20 Rebs: Jared Prickett (20) vs. Arkansas 2/9/94

25 Rebs: Mike Phillips (28) vs. Tennessee 1/10/76

30 Rebs: Cotton Nash (30) vs. Ole Miss 2/8/64

34 Rebs: Bob Burrow (34) vs. Temple 12/10/55

35 Rebs: Never

10+ Rebs in three consecutive games: Julius Randle (4) 3/21/14 - 3/30/14

10+ Rebs in four consecutive games: Julius Randle (4) 3/21/14 3/30/14 10+ Rebs in five consecutive games: Julius Randle (10)

THE LAST TIME UK ...

2/12/14 - 3/15/14

10+ Rebs in six consecutive games: Julius Randle (10) 2/12/14 3/15/14

10+ Rebs in seven consecutive games: Julius Randle (10) 2/12/14 - 3/15/14

10+ rebs in eight consecutive games: Julius Randle (10) 2/12/14 - 3/15/14

10+ rebs in nine consecutive games: Julius Randle (10) 2/12/14 - 3/15/14

10+ rebs in 10 consecutive games: Julius Randle (10) 2/12/14 - 3/15/14

Two players had 10 rebounds: Reid Travis (12) and Keldon Johnson (11) vs. UNC Greensboro, 12/1/18

Three players had 10 rebounds: Michael Kidd-Gilchrist (19), Terrence Jones (11), Anthony Davis (10) vs. Louisville, 12/31/11

ASSISTS

6 assists: Ashton Hagans (6) at Alabama, 1/5/19 7 assists: PJ Washington (8) vs. North Carolina, 12/22/18 8 assists: PJ Washington (8) vs. North Carolina, 12/22/18 9 assists: Shai Gilgeous-Alexander (9) vs. Georgia, 3/9/18 10 assists: Shai Gilgeous-Alexander (10) vs. Ole Miss, 2/28/18 11 assists: Isaiah Briscoe (11) at Ole Miss, 12/29/16 12 assists: De'Aaron Fox (12) vs. Stephen F. Austin, 11/11/16 13 assists: Tyler Ulis (14) vs. LSU, 3/5/16 14 assists: Tyler Ulis (14) vs. LSU, 3/5/16 15 assists: John Wall (16) vs. Hartford, 12/29/09 16 assists: John Wall (16) vs. Hartford, 12/29/09 16 assists: Never 5+ assists in four consecutive games: De'Aaron Fox (6) 11/15/16 - 12/3/16

8+ assists in two consecutive games: Shai Gilgeous-Alexander (2) 3/9/18 - 3/10/18

BLOCKS

4 blocks: PJ Washington (4) at Louisville, 12/29/18 5 blocks: Skal Labissiere (6) vs. Stony Brook, 3/17/16 6 blocks: Skal Labissiere (6) vs. Stony Brook, 3/17/16 7 blocks: Karl-Anthony Towns (7) vs. Vanderbilt, 1/20/15 8 blocks: Willie Cauley-Stein (9) vs. Boise State, 12/10/13 9 blocks: Willie Cauley-Stein (9) vs. Boise State, 12/10/13 10 blocks: Nerlens Noel (12) at Ole Miss, 1/29/13 11 blocks: Nerlens Noel (12) at Ole Miss, 1/29/13 12 blocks: Nerlens Noel (12) at Ole Miss, 1/29/13

STEALS

4 steals: Ashton Hagans (5) vs. Texas A&M, 1/8/19 5 steals: Ashton Hagans (5) vs. Texas A&M, 1/8/19 6 steals: Ashton Hagans (8) vs. North Carolina, 12/22/18 7 steals: Ashton Hagans (8) vs. North Carolina, 12/22/18 8 steals: Ashton Hagans (8) vs. North Carolina, 12/22/18

MINUTES

Played every minute: PJ Washington (40) vs. Kansas State, 3/22/18

Played 40+ minutes: Keldon Johnson (43) vs. Seton Hall, 12/8/18

Played more than 50 minutes: Patrick Patterson (50) vs. Vanderbilt, 1/12/08

FOULS

Fouled out: Keldon Johnson vs. North Carolina, 12/22/18 Two players fouled out: Jarred Vanderbilt, Wenyen Gabriel, at Texas A&M, 2/10/18

Three players fouled out: Hamidou Diallo, Wenyen Gabriel, Nick Richards at South Carolina, 1/16/18

Four players fouled out: Skal Labissiere, Marcus Lee, Alex Poythress, Derek Willis at Kansas, 1/30/16

Technical foul: PJ Washington, vs. Texas A&M, 1/8/19

TEAM

13 blocks: Never

WINS/LOSSES
Won 10 straight games: 14, 2/7/17 - 3/24/17 Won 20 straight games: 38, 11/14/14 - 3/28/15 Won 30 straight games: 38, 11/14/14 - 3/28/15 Won 40 straight games: Never Lost consecutive games: 4, 2/3/18 - 2/14/18 Lost three straight games: 4, 2/3/18 - 2/14/18 Lost four straight games: 4, 2/3/18 - 2/14/18 Lost five straight games: 5, 12/23/89 - 1/6/90 Lost 10 straight games: Never

Started four freshmen: EJ Montgomery, Keldon Johnson, Immanuel Quickley, Tyler Herro vs. VMI, 11/18/18

Started five freshmen: Hamidou Diallo, Shai Gilgeous-Alexander, Kevin Knox, Nick Richards, PJ Washington vs. Kansas State, 3/22/18

SCORING

Scored 90 or more points: 92 vs. Monmouth, 11/28/18 (W, 90-44)

Scored 90 or more points (SEC game): 96 vs. Ole Miss, 2/28/18 (W, 96-78)

Scored 100 or more points: 107 vs. UIC, 11/26/17 (W, 107-73) Scored 100 or more points (SEC game): 100 vs. Texas A&M, 1/3/17 (W, 100-58)

Scored 110 or more points: 115 vs. Arizona State, 11/28/16 (W, 115-69)

Scored 110 or more points (SEC game): 110 vs. Auburn, 2/21/15 (W, 110-75)

Scored 120 or more points: 120 vs. Vanderbilt, 2/7/96 (W, 120-81)

Scored 120 or more points (SEC game): 120 vs. Vanderbilt, 2/7/96 (W, 120-81)

Scored 130 or more points: 143 vs. Georgia, 2/27/56 (W,

Scored 140 or more points: 143 vs. Georgia, 2/27/56 (W,

Scored 150 or more points: Never

Scored less than 50 points: 48 vs. Vanderbilt, 3/15/13 (L, 64-48)

Scored 100 points in two consecutive games: vs. Cleveland State (11/23/16), vs. UT Martin (11/25/16), vs. Arizona State (11/28/16)

Scored 100 Points in three consecutive games: vs. Cleveland State (11/23/16), vs. UT Martin (11/25/16), vs. Arizona State (11/28/16)

Scored 100 points in consecutive SEC games: 2/27/56-3/3/56

SHOOTING PERCENTAGES

Shot 70% from the field: .722 vs. Mississippi St., 2/15/86 Shot 65% from the field: .667 vs. UIC, 11/26/17

Shot 30% or less from the field: .281 at Texas A&M (1/10/15) Allowed 50% shooting: .544 vs. Duke, 11/6/18

Allowed 60% shooting: .640 by Florida, 3/4/07 Allowed 30% or less shooting: .276 by Monmouth, 11/28/18

(16-58) Allowed 20% or less shooting: .197 by Montana State, 11/23/14 (12-61)

FREE THROWS

Shot 90% or better from FT line: 91.3 (21-23) vs. Texas A&M (1/8/19)

Shot 100% from FT Line: 11-11 vs. Florida, 2/7/12 Shot 50% or less from FT line: .471 (8-17) at Texas A&M, 2/10/18

Attempted 40 FT: vs. Tennessee State (41), 11/23/18 Attempted five or less FT: vs. South Carolina (4) 1/21/06 Made 30 FT: 30 vs. Auburn, 3/14/15 (30-35)

3-POINTERS

Hit 0 3-pointers: 0 vs. Davidson, 3/15/18 (0-6) Hit 10 3-pointers: 12 vs. Utah, 12/15/18 (12-21) Hit 11 3-pointers: 12 vs. Utah, 12/15/18 (12-21) Hit 12 3-pointers: 12 vs. Utah, 12/15/18 (12-21) Hit 13 3-pointers: 13 vs. Texas A&M, 1/3/17 (13-25) Hit 14 3-pointers: 15 vs. Georgia, 3/1/12 (15-27) **Hit 15 3-pointers:** 15 vs. Georgia, 3/1/12 (15-27) Hit 16 3-pointers: 16 vs. UNC-Asheville, 12/23/96 (16-33) Hit 17 3-pointers: 20 vs. LSU, 3/4/95 (20-35) Hit 18 3-pointers: 20 vs. LSU, 3/4/95 (20-35) Hit 19 3-pointers: 20 vs. LSU, 3/4/95 (20-35) Hit 20 3-pointers: 20 vs. LSU, 3/4/95 (20-35) Hit 21 3-pointers: 21 vs. North Carolina, 12/27/89 (21-48)

Hit 22 3-pointers: Never

SCORING MARGINS

Won game by 50 points or more: 58 vs. Montana State (W, 86-28) 11/23/14

Won game by 60 points or more: 62 vs. Vanderbilt (W, 106-44) 3/5/03 Won game by 70 points or more: 74 vs. Tennessee-Martin

(W, 124-50) 11/26/94 Lost game by 30 points or more: 34 vs. Duke (L, 118-84)

11/6/18 Lost game by 40 points or more: 41 at Vanderbilt (L, 93-52)

2/12/08 Lost game by 50 points or more: 55 at Kansas (L, 150-95) Lost game by 60 points or more: 70 vs. Central (L. 87-17) 1/28/1910

Lost game by 70 points or more: 70 vs. Central (L, 87-17) 1/28/1910

Game decided by one point: vs. Seton Hall, 12/8/18 (L, 84-83

Game decided by two points: at Alabama, 1/5/19 (L, 77-75) Game decided by three points: vs. Kansas State, 3/22/18 (L,

Two consecutive games decided by one point: vs. North Carolina (W, 73-72) 12/3/11 and at Indiana (L, 73-72) 12/10/11 Three consecutive games decided by one point: Never

Two consecutive games decided by two points: at Ole Miss (L, 71-69) 2/1/11 and Florida (L, 70-68) 2/5/11

Came back from 10-point deficit for win: W, 85-74 vs. Texas A&M (1/9/19); Trailed by 10 at 12-2 (15:11 in 1st)
Came back from 11-point deficit for win: W, 87-72 at Arkan-

sas (2/20/18); Trailed by 11 at 11-0 (17:71 in 1st)

Came back from 12-point deficit for win: W, 83-81 (OT) vs. Vanderbilt (1/30/18); Trailed by 14 at 45-31 (15:23 in 2nd) Came back from 13-point deficit for win: W, 83-81 (OT) vs.

Vanderbilt (1/30/18); Trailed by 14 at 45-31 (15:23 in 2nd) Came back from 14-point deficit for win: W, 83-81 (OT) vs. Vanderbilt (1/30/18); Trailed by 14 at 45-31 (15:23 in 2nd)

Came back from 15-point deficit for win: W, 83-76 at West Virginia (1/27/18); Trailed by 17 at 40-23 (18:57 in 2nd) Came back from 16-point deficit for win: W, 83-76 at West

Virginia (1/27/18); Trailed by 17 at 40-23 (18:57 in 2nd)) Came back from 17-point deficit for win: W, 83-76 at West Virginia (1/27/18); Trailed by 17 at 40-23 (18:57 in 2nd)

Came back from 18-point deficit for win: W, 73-67 vs. Vanderbilt (2/28/17); Trailed by 19 at 25-6 (8:03 in 1st)

Came back from 19-point deficit for win: W, 73-67 vs. Vanderbilt (2/28/17); Trailed by 19 at 25-6 (8:03 in 1st)

Came back from 20-point deficit for win: W, 82-79 at Vanderbilt (2/22/97); Trailed by 22 at 40-18 (3:51 in 1st)

Came back from 30-point deficit for win: W, 99-95 at LSU (2/15/94); Trailed by 31 at 68-37 (15:34 in 2nd)

Came back from 31-point deficit for win: W, 99-95 at LSU (2/15/94); Trailed by 31 at 68-37 (15:34 in 2nd)

REBOUNDS

Pulled down 50 rebounds: 53 (15-38) vs. Troy, 11/20/17 Pulled down 55 rebounds: 59 (20-39) vs. Arizona State, 11/28/16

Pulled down 60 rebounds: 62 (19-43) vs. Morehead State, 12/16/96

OVERTIME GAMES

Played an overtime game: vs. Seton Hall, 12/8/18 (L, 84-83

Won an overtime game: vs. Vanderbilt, 1/30/18 (W, 83-81

Played an SEC overtime game: vs. Vanderbilt, 1/30/18 (W, 83-81 OT)

Won an SEC overtime game: vs. Vanderbilt, 1/30/18 (W, 83-81 OT)

Lost an overtime game: vs. Seton Hall, 12/8/18 (L, 84-83 OT) Lost an SEC overtime game: at Texas A&M, 2/20/16 (L, 79-77

Played an overtime game in SEC Tournament: vs. Texas A&M, 3/13/16 (W, 82-77 OT)

Won an overtime game in SEC Tournament: vs. Texas A&M, 3/13/16 (W, 82-77 OT)

Played two overtimes: at Texas A&M, 1/10/15 (W, 70-64 2ot) Played three overtimes: vs. Temple 12/7/57 (W, 85-83) Played four overtimes: Never played four overtime game

Played consecutive games that went to overtime: 1/6/15 vs. Ole Miss (W, 89-86) and 1/10/15 at Texas A&M (70-64)



THE LAST TIME A UK OPPONENT ...

INDIVIDUALS

SCORING

Scored 25 points: Myles Powell (28), Seton Hall, 12/9/18 Scored 30 points: Bubba Parham (35), VMI, 11/21/18 Scored 35 Points: Bubba Parham (35), VMI, 11/21/18 Scored 40 points: Elston Turner (40), Texas A&M, 1/12/13 Scored 45 points: David Robinson (45), Navy, 1/25/87 Scored 50 points: Austin Carr (50), Notre Dame, 12/29/79 Scored 60 points: Pete Maravich (64), LSU, 2/21/70 Scored 65 points: Never

Two players had 20 points: R.J. Barrett, Zion Williamson, Cam Reddish, Duke, 11/6/18

Three players had 20 points: R.J. Barrett, Zion Williamson, Cam Reddish, Duke, 11/6/18

Two players had 30 points: Ronnie Henderson (36) and Claren Ceasar (32), LSU, 2/15/94

Five players scored in double figures: Alabama, 1/5/19

FIELD GOALS

Made 15 FG in a game: David Robinson (17), Navy, 1/25/87 Made 16 FG in a game: David Robinson (17), Navy, 1/25/87 Made 17 FG in a game: David Robinson (17), Navy, 1/25/87 Made 18 FG in a game: Steve Downing (19), Indiana, 12/11/71 Made 19 FG in a game: Steve Downing (19), Indiana, 12/11/71 Made 20 FG in a game: Johnny Neumann (20), Ole Miss,

Made 21 FG in a game: Austin Carr (21), Notre Dame, 12/29/70

Made 22 FG in a game: Austin Carr (22). Notre Dame, 3/12/70 Made 23 FG in a game: Pete Maravich (23), LSU, 2/21/70 Made 24 FG in a game: Never

Attempted 17 FG in a game: Jordan Nwora (17), Louisville, 12/29/18

Attempted 18 FG in a game: Bubba Parham (20), VMI, 11/28/18

Attempted 19 FG in a game: Bubba Parham (20), VMI, 11/28/18

Attempted 20 FG in a game: Bubba Parham (20), VMI, 11/28/18

Attempted 25 FG in a game: R.J. Barrett (26), Duke, 11/6/18 Attempted 30 FG in a game: Freeman Williams (40), Portland State, 12/16/17

Attempted 35 FG in a game: Freeman Williams (40), Portland State, 12/16/17

Attempted 40 FG in a game: Freeman Williams (40), Portland State, 12/16/17

Attempted 45 FG in a game: Johnny Neumann (50), Ole Miss,

Attempted 50 FG in a game: Johnny Neumann (50), Ole Miss, 1/2/71

Attempted 53 FG in a game: Pete Maravich (53), LSU, 2/22/69 Attempted 54 FG in a game: Never

3-POINTERS

Made 5 3-pointers in a game: Tevin Mack (6), Alabama,

Made 6 3-pointers in a game: Tevin Mack (6), Alabama,

Made 7 3-pointers in a game: Bubba Parham (10), VMI, 11/18/18

Made 8 3-pointers in a game: Bubba Parham (10), VMI, 11/18/18

Made 9 3-pointers in a game: Bubba Parham (10), VMI, 11/18/18

Made 10 3-pointers in a game: Bubba Parham (10), VMI, 11/18/18

Made 11 3-pointers in a game: Corey Allmond (11), Sam Houston State, 11/19/2009

Made 12 3-pointers in a game: Never

Attempted 10 3-pointers in a game: Myles Powell (11), Seton Hall, 12/8/18

Attempted 15 3-pointers in a game: Bubba Parham (16), VMI,

Attempted 16 3-pointers in a game: Bubba Parham (16), VMI,

Attempted 17 3-pointers in a game: Chris Jackson (17), LSU, 2/15/90

Attempted 18 3-pointers in a game: Jeff Boschee (18), Kansas,

Attempted 19 3-pointers in a game: Never

FREE THROWS

Made 10 FT in a game: Jeff Roberson (10), Vanderbilt, 1/30/18 Made 11 FT in a game: J.J. Frazier (12), Georgia, 2/18/17 Made 12 FT in a game: J.J. Frazier (12), Georgia, 2/18/17 Made 13 FT in a game: Sindarius Thornwell (14), South Carolina, 1/21/17

Made 14 FT in a game: Sindarius Thornwell (14), South Carolina, 1/21/17

Made 15 FT in a game: Brenton Williams (15), South Carolina, 3/1/14

Made 16 FT in a game: Dan Cross (16), Florida, 2/18/95 Made 17 FT in a game: John Mengelt (17), Auburn, 3/2/70 Made 18 FT in a game: Pete Maravich (18), LSU, 2/21/70 Made 19 FT in a game: Never

Attempted 10 FT in a game: Grant Williams (10), Tennessee,

Attempted 15 FT in a game: J.J. Frazier (15), Georgia, 2/18/17 Attempted 20 FT in a game: PJ Washington (20) vs. Kansas State, 3/22/18

Attempted 25 FT in a game: Harding McCaleb (25), Louisville,

Attempted 26 FT in a game: Never

REBOUNDS

15 Rebs: Kennedy Meeks (17), North Carolina, 3/26/17 16 Rebs: Kennedy Meeks (17), North Carolina, 3/26/17 17 Rebs: Kennedy Meeks (17), North Carolina, 3/26/17 18 Rebs: Sean May (19), North Carolina, 12/4/04 19 Rebs: Sean May (19), North Carolina, 12/4/04 20 Rebs: Andrew DeClercq (20), Florida, 1/18/94 25 Rebs: Leon Douglas (25), Alabama, 1/20/75 30 Rebs: Kenneth Stanley (30), USC, 12/4/61 31 Rebs: Never

Two players had 10 rebounds: Desean Murray (11) and Anfernee McLemore (11), Auburn, 2/4/18

Three players had 10 rebounds: Craig Victor II (12), Tim Quarterman (10), Ben Simmons (10), LSU, 1/5/16

ASSISTS

10 assists: Tonny Trocha-Morelos (10), Texas A&M, 3/4/2017 11 assists: Dwyane Wade (11), Marquette, 3/29/03 12 assists: Edgar Padilla (12), UMass, 3/30/96 13 assists: Billy McCaffrey (14), Vanderbilt, 1/13/93 14 assists: Billy McCaffrey (14), Vanderbilt, 1/13/93

15 assists: Eric Richardson (15), Alabama, 2/4/84 16 assists: Never

BLOCKS

5 blocks: Akolda Manyang (5), Utah Valley, 11/10/17 6 blocks: Sagaba Konate (7), West Virginia, 1/27/18 7 blocks: Sagaba Konate (7), West Virginia, 1/27/18 8 blocks: Jarvis Varnado (10), Mississippi State, 1/15/08 9 blocks: Jarvis Varnado (10), Mississippi State, 1/15/08 10 blocks: Jarvis Varnado (10), Mississippi State, 1/15/08 11 blocks: Samaki Walker (11), Louisville, 1/1/95 12 blocks: Never

STEALS

5 steals: Ben Simmons (7), LSU, 3/5/16 6 steals: Ben Simmons (7), LSU, 3/5/16 7 steals: Ben Simmons (7), LSU, 3/5/16

8 steals: Never

TEAM

SCORING

Scored 90 or more points: 118, Duke, 11/6/18 (L, 118-84) Scored 90 or more points (SEC game): 90, Georgia, 3/4/09

Scored 100 or more points: 118, Duke, 11/6/18 (L, 118-84) Scored 100 or more points (SEC game): 101, Arakansas, 2/10/93 (L, 101-94)

Scored 110 or more points: 118, Duke, 11/6/18 (L, 118-84) Scored 110 or more points (SEC game): 110, Vanderbilt,

3/4/67 (L, 110-94) Scored 120 or more points: 121, North Carolina, 12/27/89 (L, 121-110)

Scored 120 or more points (SEC game): Never

Scored 130 or more points: 150, Kansas, 12/9/89 (L, 150-95) Scored 140 or more points: 150, Kansas, 12/9/89 (L, 150-95) Scored 150 or more points: 150, Kansas, 12/9/89 (L, 150-95) Scored 160 or more points: Never

Scored less than 50 points (SEC game): 48, Georgia, 2/9/16 (W, 82-48)

Scored less than 40 points: 39, West Virginia, 3/26/15 (W, 78-39)

Scored less than 40 points (SEC game): 37, Missouri, 1/13/15 (W, 86-37) Scored less than 30 points: 28, Montana State, 11/23/14 (W,

86-28)

Scored less than 30 points (SEC game): 26, Georgia Tech, 1/28/46 (W 86-37)

Scored less than 20 points: 18, Western Ontario, 12/10/49

Scored less than 20 points (SEC game): 18, Alabama, 2/10/40 (W. 46-18)

Scored less than 10 points: 9, Tulane, 12/21/34 (W, 39-9)

Scored less than 10 points (SEC game): Never Scored less than 5 points: Never

SHOOTING PERCENTAGES

Shot 70% from the field: Never

Shot 60% from the field: .640, Florida, 3/4/07 Shot 50% from the field: .544, Duke, 11/6/18

Shot 30% or less from the field: .276, Monmouth, 11/28/18

(16-58)

Shot 20% or less from the field: .197, Montana State, 11/23/14 (12-61)

Shot 10% or less from the field: Never (shooting percentages not recorded prior to 1947)

3-Pointers

Made 10 or more 3-pointer: 10, Alabama, 1/5/19 Made 15 or more 3-pointers: 19, VMI, 11/18/18

Made 20 or more 3-pointers: Never

Made zero 3-pointers: 0, Auburn, 1/19/13 (0-15)

FREE THROWS

Shot 90% or better from FT line: 92.3 (12-13), Texas A&M, 1/9/19

Shot 100% from FT Line: 5-5, VMI, 11/18/18 Shot 50% or less from FT line: .346 (9-26), Alabama, 2/11/17 Attempted 40 FT: 47, Kansas, 1/30/16 (30-47) Attempted five or less FT: 5, VMI, 11/18/18 (5-5) Made 30 FT: 30, Tennessee, 2/2/16 (30-34)

REBOUNDS

Pulled down 50 rebounds: 54 (17-37), Florida, 2/4/17



RUPP ARENA

Year-by-Year Records Season W-L Percetange 2018-19 9-0 1.000 2017-18 16-2 .889 2016-17 15-2 .882 2015-16 17-0 1.000 1.000 2014-15 19-0 2013-14 16-2 .889 2012-13 .889 16-2 2011-12 18-0 1.000 15-0 1.000 2010-11 2009-10 18-0 1.000 2008-09 12-6 .667 2007-08 14-4 .778 2006-07 14-2 .875 2005-06 10-5 .667 2004-05 14-1 .933 2003-04 11-2 846 2002-03 12-1 .923 2001-02 12-3 .800 2000-01 11-1 .917 1999-2000 14-0 1.000 1998-99 12-1 .923 1997-98 9-3 .750 1996-97 12-1 .923 1995-96 13-0 1.000 1994-95 12-1 .923 1993-94 13-1 .929 1992-93 16-0 1.000 1991-92 15-2 .882 1990-91 13-0 1.000 1989-90 13-2 .867 1988-89 8-6 .571 1987-88 14-2 .875 1986-87 13-2 .867 1985-86 18-0 1.000 1984-85 11-3 .786 1983-84 16-0 1.000 1982-83 14-1 .933 1981-82 15-1 .938 1980-81 15-0 1.000 1979-80 12-3 .800 1978-79 11-4 .733 1977-78 16-0 1.000 1976-77 12-2 857 Total 586-68 .896

Top 10 All-Time Attendances

No.	Att.	Opp.	Date	Result
1.	24,479	Louisville	1/20/10	W, 71-62
2.	24,468	N. Carolina	12/5/09	W, 68-66
3.	24,465	Florida	2/10/07	L, 64-61
4.	24,459	Florida	2/4/03	W, 70-55
5.	24,432	Louisville	12/17/05	W, 73-61
6.	24,431	Florida	2/25/17	W, 76-66
7.	24,428	Florida	3/7/15	W, 67-50
8.	24,425	Florida	2/15/14	L, 69-59
9.	24,418	Kansas	1/28/17	L, 79-73
10.	24,416	Arkansas	2/28/15	W, 84-67

Top 10 Attendances of 18-19

Att.	Орр.	Date	Result
22,048	Texas A&M	1/8/19	W, 85-74
21, 922	Utah	12/15/18	W, 88-61
21,853	UNCG	12/1/18	W, 78-61
20,277	S. Illinois	11/9/18	W, 71-59
20,224	Tenn. State	11/23/18	W, 77-62
20,207	VMI	11/18/18	W, 92-82
20,070	Winthrop	11/21/18	W, 87-74
18,680	Monmouth	11/28/18	W, 90-44
18,555	N. Dakota	11/14/19	W, 96-58
-			
	22,048 21, 922 21,853 20,277 20,224 20,207 20,070 18,680	22,048 Texas A&M 21,922 Utah 21,853 UNCG 20,277 S. Illinois 20,224 Tenn. State 20,207 VMI 20,070 Winthrop 18,680 Monmouth	22,048 Texas A&M 1/8/19 21,922 Utah 12/15/18 21,853 UNCG 12/1/18 20,277 S. Illinois 11/9/18 20,224 Tenn. State 11/23/18 20,207 VMI 11/18/18 20,070 Winthrop 11/21/18 18,680 Monmouth 11/28/18

Cats Rock at Rupp

The Wildcats are 586-68 (.896) in Rupp Arena. Among the most notable marks of dominance as the nation's toughest venue to play include:

- A school record 54-game winning streak to begin the John Calipari
- The Wildcats are 310-42 (.881) in regular-season SEC games in the building
- Kentucky set a new program home record of 19 wins in 2014-15
- The Wildcats have gone undefeated at home in five of John Calipari's nine complete seasons
- Overall, UK has posted a perfect mark in 13 of Rupp Arena's 42 seasons

Cal Owns Longest Win Streaks in Rupp

With UK's 2011-12 season-opening victory over Marist, UK head coach John Calipari recorded his 34th consecutive win in Rupp Arena as UK's head coach. It broke former UK head coach Rick Pitino's longest streak of 33 games in the venue.

The winning streak reached as long as 54 games. Calipari didn't suffer his first loss in Rupp Arena until losing to Baylor in his fourth season. The 54-game run, however, was his longest career winning streak. He also had the second-longest streak in the arena as the Cats won 42 straight from March 4, 2014 to Nov. 25, 2016.

Pack the House

Kentucky has led the nation in average home attendance in 20 of the last 23 seasons. That number includes a Rupp Arena record of 24,110 in John Calipari's first season (2009-10) as head coach.

- Kentucky averaged 21,875 fans during the 2017-18 season
- UK has averaged 23,000 or more fans in seven of Calipari's nine complete seasons
- The Wildcats led the nation in average attendance in 2017-18

The Top-Ranked Team at Home

Kentucky has lost just three times at home as the Associated Press topranked team in the history of the program and just twice in Rupp Arena. Prior to the loss to UCLA by three on Dec. 3, 2016, the other two losses came by just one point.

The Wildcats are 53-2 all-time as the AP No. 1 team in Rupp Arena since its opening in 1976. The first loss was to Auburn, 53-52, on Jan. 9, 1988.

Coach Cal in Rupp Arena

It's been downright difficult to beat the Wildcats in Rupp Arena during the John Calipari era. UK is 159-8 (.952) in Rupp Arena under Calipari.

- UK is 17-4 (.810) vs. ranked opponents in Rupp in the Calipari era
- The Wildcats are 142-4 (.973) vs. unranked teams in Rupp under Cal
- UK is 85-3 (.966) at home vs. nonconference foes under Calipari
- Calipari notched his 100th career win in Rupp Arena as UK's coach with the Wildcats' 110-75 rout of Auburn on Feb. 21, 2014. It took Calipari just 104 games to reach the century mark at home, the fastest of any UK coach

Cal Passes Hall for Rupp Record

With a 101-70 victory over Cleveland State on Nov. 23, 2016, John Calipari passed former UK head coach Joe B. Hall for wins in Rupp Arena

Calipari currently has 159 victories inside the historic venue. Hall won

Rupp Arena Quick Facts

2018-19 Opponent Breakdown

Southern Illinois (Nov. 9)

All-time games in Rupp Arena: One UK record in Rupp vs. SIU: 1-0 Last time in Rupp Arena: UK, 71-59 (11/9/18)

North Dakota (Nov. 14)

All-time games in Rupp Arena: One UK record in Rupp vs. NDU: 1-0 Last time in Rupp Arena: UK, 96-58 (11/14/18)

VMI (Nov. 18)

All-time games in Rupp Arena: Three UK record in Rupp vs. VMI: 2-1 Last time in Rupp Arena: UK, 92-82 (11/18/08)

Winthrop (Nov. 21)

All-time games in Rupp Arena: Three UK record in Rupp vs. WU: 3-0 Last time in Rupp Arena: UK, 87-74 (11/21/18)

Tennessee State (Nov. 23)

All-time games in Rupp Arena: Four UK record in Rupp vs. TSU: 4-0 Last time in Rupp Arena: UK, 77-62 (11/23/18)

Monmouth (Nov. 28)

All-time games in Rupp Arena: One UK record in Rupp vs. MU: 1-0 Last time in Rupp Arena: UK, 90-44 (11/28/18)

UNC Greensboro (Nov. 23)

All-time games in Rupp Arena: One UK record in Rupp vs. UNCG: 1-0 Last time in Rupp Arena: UK, 78-61 (12/1/18)

Utah (Dec. 15)

All-time games in Rupp Arena: Three UK record in Rupp vs. Utah: 2-1 Last time in Rupp Arena: UK, 88-61 (12/15/18)

Texas A&M (Jan. 8)

All-time games in Rupp Arena: Six UK record in Rupp vs. TAMU: 4-2 Last time in Rupp Arena: UK, 85-74 (1/8/19)

Vanderbilt (Jan. 12)

All-time games in Rupp Arena: 40 UK record in Rupp vs. VU: 38-2 Last time in Rupp Arena: UK, 83-81°t (1/30/18)

Mississippi State (Jan. 22)

All-time games in Rupp Arena: 29 UK record in Rupp vs. MSU: 27-2 Last time in Rupp Arena: UK, 78-65 (1/23/18)

Kansas (Jan. 26)

All-time games in Rupp Arena: Six UK record in Rupp vs. KU: 4-2 Last time in Rupp Arena: KU, 79-73 (1/28/17)

South Carolina (Feb. 5) All-time games in Rupp Arena: 26 UK record in Rupp vs. USC: 24-2 Last time in Rupp Arena: UK, 85-69 (1/21/17)

LSU (Feb. 12)

All-time games in Rupp Arena: 31 UK record in Rupp vs. LSU: 26-5 Last time in Rupp Arena: UK, 92-85 (2/7/17)

Tennessee (Feb. 16)

All-time games in Rupp Arena: 42 UK record in Rupp vs. UT: 37-5 Last time in Rupp Arena: UT, 61-59 (2/6/18)

Auburn (Feb. 23)

All-time games in Rupp Arena: 29 UK record in Rupp vs. AU: 27-2 Last time in Rupp Arena: UK, 92-72 (1/14/17)

Arkansas (Feb. 26)

All-time games in Rupp Arena: 15 UK record in Rupp vs. UA: 12-3 Last time in Rupp Arena: UK, 97-71 (1/7/17)

Florida (Jan. 20) All-time games in Rupp Arena: 42 UK record in Rupp vs. UF: 34-8 Last time in Rupp Arena: UF, 66-64 (1/20/18)



UK vs. AP Ranked Foes Under Cal

In John Calipari Era (2009-Present)

53-27

53	3-27	
vs. No. 9 North Carolina (Chicago)	Dec. 22, 2018	W, 80-72
vs. No. 4 Duke (Indianapolis) vs. No. 13 Tennessee (SECT)	Nov. 6, 2018 March 11, 2018	L, 118-84 W, 77-72
at No. 10 Auburn	Feb. 14, 2018	L, 76-66
vs. No. 15 Tennessee	Feb. 6, 2018	L, 61-59
at No. 7 West Virginia	Jan. 27, 2018	W, 83-76
at No. 23 Tennessee	Jan. 6, 2018	L, 76-65
vs. No. 4 Kansas (Chicago) vs. No. 6 North Carolina (NCAA)	Nov. 14, 2017 March 26, 2017	L, 65-61 L, 75-73
vs. No. 8 UCLA (NCAA)	March 24, 2017	W, 86-75
vs. No. 19 Wichita St. (NCAA)	March 19, 2017	W, 65-62
vs. No. 13 Florida	Feb. 25, 2017	W, 76-66
at No. 24 Florida vs. No. 2 Kansas	Feb. 4, 2017 Jan. 28, 2017	L, 88-66 L, 79-73
vs. No. 24 South Carolina	Jan. 21, 2017	W, 85-69
at No. 10 Louisville	Dec. 21, 2016	L, 73-70
vs. No. 7 North Carolina (Las Vegas)	Dec. 17, 2016	W, 103-100
vs. No. 11 UCLA	Dec. 3, 2016	L, 97-92
vs. No. 13 Michigan St. (New York) vs. No. 14 Indiana (NCAA)	Nov. 15, 2016 March 19, 2016	W, 69-48 L, 73-67
vs. No. 17 Texas A&M (SECT)	March 13, 2016	W, 82-77
at No. 4 Kansas	Jan. 30, 2016	L, 90-84
vs. No. 16 Louisville	Dec. 27, 2015	W, 75-73
vs. No. 5 Duke (Chicago)	Nov. 17, 2015	W, 74-63
vs. No. 3 Wisconsin (NCAA) vs. No. 8 Notre Dame (NCAA)	April 4, 2015 March 28, 2015	L, 71-64 W, 68-66
vs. No. 20 West Virginia (NCAA)	March 26, 2015	W. 78-39
vs. No. 21 Arkansas (SECT)	March 15, 2015	W, 78-63
vs. No. 18 Arkansas	Feb. 28, 2015	W, 84-67
at No. 4 Louisville	Dec. 27, 2014	W, 58-50
vs. No. 21 North Carolina vs. No. 6 Texas	Dec. 13, 2014 Dec. 5, 2014	W, 84-70 W, 63-51
vs. No. 5 Kansas (Indianapolis)	Nov. 18, 2014	W, 72-40
vs. No. 18 UConn (NCAA)	April 7, 2014	L, 60-54
vs. No. 12 Wisconsin (NCAA)	April 5, 2014	W, 74-73
vs. No. 7 Michigan (NCAA)	March 30, 3014	W, 75-72
vs. No. 5 Louisville (NCAA) vs. No. 2 Wichita St. (NCAA)	March 28, 2014 March 23, 2014	W, 74-69 W, 78-76
vs. No. 1 Florida (SECT)	March 16, 2014	L, 61-60
at No. 1 Florida	March 8, 2014	L, 84-65
vs. No. 3 Florida	Feb. 15, 2014	L, 69-59
vs. No. 4 Louisville	Dec. 28, 2013	W, 73-66 L, 82-77
at No. 18 North Carolina vs. No. 20 Baylor (Dallas)	Dec. 14, 2013 Dec. 6, 2013	L, 67-62
vs. No. 2 Michigan St. (Chicago)	Nov. 12, 2013	L, 78-74
vs. No. 11 Florida	March 9, 2013	W, 61-57
at No. 7 Florida	Feb. 12, 2013	L, 69-52
at No. 16 Ole Miss at No. 4 Louisville	Jan. 29, 2013 Dec. 29, 2012	W, 87-74 L, 80-77
vs. No. 9 Duke (Atlanta)	Nov. 13, 2012	L, 75-68
vs. No. 6 Kansas (NCAA)	April 2, 2012	W, 67-59
vs. No. 17 Louisville (NCAA)	March 31, 2012	W, 69-61
vs. No. 9 Baylor (NCAA)	March 25, 2012	W, 82-70
vs. No. 16 Indiana (NCAA) vs. No. 22 Florida (SECT)	March 23, 2012 March 10, 2012	W, 87-71
at No. 16 Florida	March 4, 2012	W, 74-71 W, 74-59
vs. No. 8 Florida	Feb. 7, 2012	W, 78-58
vs. No. 4 Louisville	Dec. 31, 2011	W, 69-62
vs. No. 5 North Carolina	Dec. 3, 2011	W, 73-72
vs. No. 12 Kansas (New York) vs. No. 9 UConn (NCAA)	Nov. 15, 2011 April 2, 2011	W, 75-65 L, 56-55
vs. No. 7 North Carolina (NCAA)	March 27, 2011	W, 76-69
vs. No. 1 Ohio State (NCAA)	March 25, 2011	W, 62-60
vs. No. 22 West Virginia (NCAA)	March 19, 2011	W, 71-63
vs. No. 12 Florida (SECT)	March 13, 2011	W, 70-54
vs. No. 21 Vanderbilt vs. No. 13 Florida	March 1, 2011 Feb. 26, 2011	W, 68-66 W, 76-68
at No. 21 Vanderbilt	Feb. 12, 2011	L, 81-77
at No. 22 Louisville	Dec. 31, 2010	W, 78-63
vs. No. 23 Notre Dame (Louisville)	Dec. 8, 2010	W, 72-58 W, 74-67
vs. No. 13 Washington (Maui)	Nov. 23, 2010	W, 74-67
vs. No. 6 West Virginia (NCAA) vs. No. 15 Tennessee (SECT)	March 27, 2010 March 13, 2010	L, 73-66 W, 74-45
at No. 19 Tennessee	Feb. 27, 2010	L, 74-65
at No. 17 Vanderbilt	Feb. 20, 2010	
vs. No. 12 Tennessee	Feb. 13, 2010	W, 58-56 W, 73-62
vs. No. 25 Ole Miss	Feb. 2, 2010	W, 85-75
vs. No. 21 Vanderbilt vs. No. 14 UConn (New York)	Jan. 30, 2010 Dec. 9, 2009	W, 85-72 W, 64-61
vs. No. 10 North Carolina	Dec. 5, 2009	W, 68-66

Calipari's Record at UK vs:

vs. No. 1	1-2
vs. Top 3	2-6
vs. Top 5	9-10
vs. Top 10	21-17
vs. Top 15	33-20
vs. Top 20	43-24
vs. Top 25	53-27
Home	17-4
Away	6-11
Neutral	30-12
SEC Tourney	5-1
NCAA Tourney	15-6

Entering year No. 10 at Kentucky, John Calipari's time in Lexington has been every bit as successful -- and more -- as fans could have hoped when he agreed to become the head coach at UK back in the spring of 2009.

By just about every measure, he's been the most successful coach in college basketball during his time at Kentucky as he gets ready to put the first decade behind him. Among schools who have been to at least two Elite Eights and a Final Four since 2009-10, Calipari ranks:

- Second in wins (286)
- First in NCAA Tournament wins (28)
- Fourth in NCAA titles (one)
 First in Final Four appearances (four)
- First in Elite Eight appearances (six)
- First in Sweet 16 appearances (seven)
- Third in regular-season conference titles (five) Second in league tournament titles (six)

700 Victories and Counting

With Kentucky's win over UIC on Nov. 26, 2017, John Calipari reached the 700 on-court win plateau. He is one of just 41 coaches, regardless of NCAA level of classification, to reach that barrier. Only 29 coaches have done it with at least 10 seasons at the Division I level. Calipari became the fourth-fastest coach to 700 on-court wins ever. Only Adolph Rupp (836 games), Jerry Tarkanian (876 games) and Roy Williams (879 games) did it faster.

Moving Up the Kentucky Career Wins List

With a 78-65 victory vs. Mississippi State on Jan. 23, 2018, John Calipari notched his 264th career win at Kentucky, moving him past Tubby Smith, who finished his UK career with a 263-83 mark. Calipari trails only the legendary Adolph Rupp (876 wins) and Joe B. Hall (297) for most wins at Kentucky. Calipari currently has 286 wins at Kentucky.

Although he's still climbing the charts, he's doing it faster than anyone else in school history. With a thrilling 75-73 victory over rival Louisville on Dec. 26, 2015, John Calipari captured his 200th career win at Kentucky faster than any coach in UK history -- and nearly faster than anyone has ever done it at any school.

Calipari reached the 200-win plateau in his 240th career game at Kentucky. Rick Pitino, previously the fastest to 200 wins at UK prior to Calipari, didn't capture his 200th Wildcat win until his 249th game. Rupp reached 200 during his 250th game.

Not only did Calipari reach the 200-win mark in record pace at Kentucky, he also nearly set the all-time Division I mark. With the

win over U of L, he became the second-fastest Division I men's basketball coach to reach 200 victories at a single school, behind only LIU-Brooklyn's Clair Bee, who achieved the feat in 231 games.

Calipari is only the fifth UK coach to reach the 200-win plateau. He's currently the only coach in NCAA history with at least 189 victories at three different schools

Calipari reached his 250th career win at Kentucky with a 73-63 comeback victory vs. Utah Valley for the 2017-18 season opener. Calipari reached 250 wins at UK faster than any UK coach. It took Rupp 312 games to reach 250 wins, whereas it took Calipari just 303.

Calipari Third on UK Games Coached List

With a win over UNC Greensboro on Dec. 1, 10th-year head coach John Calipari passed Tubby Smith for third in UK's lineage of coaching tenures in program history. Smith's 10-year career with the Wildcats ended with his 346th game. Calipari and UK's win over UNCG marked the 347th career game he's been at the helm.

Hall of Famer Adolph Rupp is obviously first with a 42-year tenure spanning 1,066 career games and 876 wins. Joe B. Hall ranks second with 397 career games and 297 wins. Calipari now sits 11 wins shy of becoming the program's second all-time winningest coach and 44 games from becoming the second-longest tenured head coach.

The Dec. 22 game vs. North Carolina was Calipari's 350th career game at Kentucky. Through 350 games, Calipari's record at UK was 284-66, just one game off the pace of Rupp through his first 350 games.

First-Ballot Hall of Famer

Kentucky men's basketball coach John Calipari joined basketball's fraternity of legends in September 2015 after being elected to the Naismith Memorial Basketball Hall of Fame on the first ballot.

Calipari joined an elite group of basketball players and coaches in the Naismith Hall of Fame, considered to be one of the ultimate honors in the sport. The Class of 2015 included Calipari, Dick Bevetta, Wildcat Louie Dampier, Lindsay Gaze, Tom Heinsohn, John Isaacs, Spencer Haywood, Lisa Leslie, Dikembe Mutombo, George Raveling and JoJo White.

Calipari in Elite Company with Conference Championships

Kentucky men's basketball coach John Calipari added another first to his Hall of Fame career in 2017.

When Kentucky clinched at least a share of the 2017 Southeastern Conference championship by beating Vanderbilt on Feb. 28, 2017, he made history as a head coach. Calipari became the first NCAA Division I coach to lead three different programs (UMass, Memphis, Kentucky) to five on-court regular-season league titles five different times. He won the Atlantic 10 at the helm of UMass in 1992, 93, 94, 95 and 96. Memphis claimed the Conference USA crown in 2004, 06, 07, 08 and 09. Kentucky has captured the SEC five times in 2010, 12, 15, 16 and 17.

Perhaps more impressive is that Calipari has 30 combined regular-season and tournament championships after the 2018 SEC Tournament title. That trails only Mark Few of Gonzaga (32 titles) among all active coaches. All-time, Calipari trails only the great Adolph Rupp (41) and Few

Calipari Unrivaled in Conference

John Calipari has won 15 league regular-season championships (including the 2010, 2012, 2015, 2016 and 2017 SEC championships) seven more than the next-closest coach in the SEC (Bruce Pearl has eight conference titles). With a 2018 SEC Tournament championship -- Calipari's fourth straight and sixth at UK -- he owns 15 conference tournament titles, 11 more than his closest competitors (Ben Howland

He's tallied a 330-102 (.764) all-time record within conference play as a head coach and owns a 122-36 (.772) record since joining the SEC. Although he's been publicly outspoken against conference tournaments -- only because he doesn't favor playing three or more games on consecutive days to win the tournament -- his teams have gotten up for them. Calipari's teams at UMass, Memphis and Kentucky have been to 19 conference championship games in his 26-year career, winning a remarkable 15 of them.

There's No Place Like Home

Since the 2000-01 season, John Calipari-coached teams have posted a 312-27 (.920) record at home. At UK, Coach Cal is 159-8 (.952) in Rupp Arena.

In five of Calipari's nine complete seasons at Kentucky, the Wildcats have posted an undefeated record at home, including a school-record 19-0 mark during the 2014-15 season.

ON PACE WITH THE BARON OF THE BLUEGRASS

- Legendary coach Adolph Rupp won 876 career games while he was the coach of UK. He also led Kentucky to five NCAA titles during his 41-year tenure.
- John Calipari is just behind pace with Rupp to begin his career at UK in total victories. Calipari (.810) is slightly behind Rupp (.822) in total UK career winning percentage.

Coach	Games	Record	Next Game (354th Game)
Adolph Rupp	353	288-65	def. Idaho 65-35 (Dec. 9, 1946)
John Calipari	353	286-67	Jan. 12 vs. Vanderbilt
Joe B. Hall	353	268-85	def. Florida 67-65 (Feb. 13, 1984)



UK vs. AP Ranked Foes Under Cal

Record as AP Top-Ranked Coach Since 2009-10

Coach	Schools	Records
1. John Calipari	Kentucky	69-7
2. Mike Krzyzewski	Duke	44-7
3. Bill Self	Kansas	42-8
4. Jay Wright	Villanova	28-6
5. Jim Boeheim	Syracuse	15-4
6. Tom Crean	Indiana	14-3
7. Thad Matta	Ohio State	13-2
8. Mark Few	Gonzaga	13-3
9. Sean Miller	Arizona	12-1
10. Billy Donovan	Florida	11-1
TO: BILLY DOUGNAN	Fiorida	11-1

Record as AP Top-Ranked Coach Active

Coach	Schools	Records
1. Mike Krzyzewski	Duke	210-31
2. John Calipari	UK, Memphis, UMass	110-12
3. Roy Williams	UNC, Kansas	95-18
4. Bill Self	Kansas	44-9
5. Bruce Weber	Illinois	30-2
6. Jay Wright	Villanova	28-6
7. Jim Boeheim	Syracuse	24-5
8. Bob Huggins	Cincinnati	20-4
9. Tom Crean	Indiana	14-3
10.Mark Few	Gonzaga	13-3

through games on Jan. 8

As good as John Calipari's team's have been at home, they're pretty good in hostile environments on the road. Dating back to the 2005-06 season, Calipari has recorded a 93-44 (.679) record on the road. At neutral-site venues, Kentucky is 73-18 (.802) all-time under Calipari.

Calipari owns both of UK's longest winning streaks in the arena. He began his career at UK with a 54-game winning streak at Rupp

Arena. It was the longest winning streak since the arena opened in 1976. With a win over Georgia on Feb. 9, 2016, he secured the sec

Calipari at No. 1

Coach John Calipari

John Calipari

Rick Pitino

Joe B. Hall

Rick Pitino

1.

3

John Calipari is one of just two coaches (Frank McGuire) to lead three programs to a No. 1 ranking. Calipari has led six of his 10 UK teams to the ranking and seven of his last 12 teams to the No. 1 ranking (he's done it nine times overall).

When Coach Cal's teams have been at the top, they've been difficult to knock off:

ond-longest streak in the storied building at 34 games (which ended at 42).

Life Away From Home Isn't So Bad Either

Streak (Yrs)

54 (2010-13)

42 (2014-17)

33 (1992-94)

30 (1981-82)

27 (1995-97)

- Calipari is 110-12 (.902) as the top-ranked Associated Press Top 25 coach in the country
- He's 69-7 (.908) when his team is at the top of the AP Top 25 as UK's head coach
- Calipari tallied a 32-4 mark at UMass when the Minutemen were No. 1 and he was 9-1 at Memphis when he had the Tigers at the pinnacle of the rankings
- Calipari (110) trails only Duke's Mike Krzyzewski (210) in active coaches with victories at No. 1
- Calipari has coached 122 career games as a No. 1 team, the fourth most in NCAA history, trailing Krzyzewski (241), John Wooden (228) and Adolph Rupp (131)
- Among coaches who have owned a No. 1 ranking in at least 119 games, Calipari's winning percentage of .902 trails only Wooden (.952) and is ahead of active coach Krzyzewski (.871)

30 is the new 20: Calipari Secures Another 20-Win Season

With an 87-66 win over Missouri on Feb. 24, 2018, John Calipari achieved another feat in his decorated coaching career. With his 20th victory in 2018, he secured his 24th consecutive on-court 20-win season. He leads all active coaches with that streak, ahead of Mike Krzyzewski (22) and Bill Self (20) who both also claimed a 20-win season in 2017-18.

With a first-round win over Northern Kentucky in the 2017 NCAA Tournament, Calipari and the Cats clinched a 30-win season for the

fourth time as UK's head coach. Calipari has 10 seasons with 30 or more on-court wins. Only Krzyzewski (14) and Roy Williams (12) have more 30-win seasons as an active head coach. Calipari is the first coach in NCAA Division I history to record five straight on-court 30-win seasons, notching 30 wins in consecutive seasons from 2005-06 to 2009-10.

The Success Rate

All-Ar DeMa AP (1)

John \
AP (1)

Antho

Micha

AP (3)

Julius NABC

Willie NABO

Karl-A

Tyler I

SEC Player of the Year John Wall Anthony Davis Tyler Ulis Malik Monk

SEC Defensive Player of the Year Anthony Davis Nerlens Noel

Tyler Ulis

Willie Cauley-Stein

John Calipari has graduated 100 percent of the players (18 of 18) who have been eligible to receive their diploma by the end of their senior years and exhausted their athletic eligibility. Of that group, Patrick Patterson, Jarrod Polson and Alex Poythress completed their

All-Time Calipari Draft Picks

Player (School)	Round	Year (Overall)
Bam Adebayo (UK)	First	2017 (14)
Eric Bledsoe (UK)	First	2010 (18)
Devin Booker (UK)	First	2015 (13)
Antonio Burks (MEM)	Second	2004 (36)
Marcus Camby (UMASS)	First	1996 (2)
Rodney Carney (MEM)	First	2006 (16)
DeMarcus Cousins (UK)	First	2010 (5)
Willie Cauley-Stein (UK)	First	2015 (6)
Anthony Davis (UK)	First	2012 (1)
Hamidou Diallo (UK)	Second	2018 (45)
Joey Dorsey (MEM)	Second	2008 (33)
C. Douglas-Roberts (MEM)	Second	2008 (40)
Robert Dozier (MEM)	Second	2009 (60)
Tyreke Evans (MEM)	First	2009 (4)
De'Aaron Fox (UK)	First	2017 (5)
S. Gilgeous-Alexander (UK)	First	2018 (11)
Archie Goodwin (UK)	First	2013 (29)
Josh Harrellson (UK)	Second	2011 (45)
Andrew Harrison (UK)	Second	2015 (44)
Dakari Johnson (UK)	Second	2015 (48)
Terrence Jones (UK)	First	2012 (18)
Enes Kanter (UK)	First	2011 (3)
Michael Kidd-Gilchrist	First	2012 (2)
Brandon Knight (UK)	First	2011 (8)
Kevin Knox (UK)	First	2018 (9)
Skal Labissiere (UK)	First	2016 (28)
Doron Lamb (UK)	Second	2012 (42)
DeAndre Liggins (UK)	Second	2011 (53)
Trey Lyles (UK)	First	2015 (12)
Darius Miller (UK)	Second	2012 (46)
Malik Monk (UK)	First	2017 (11)
Jamal Murray (UK)	First	2016 (7)
Nerlens Noel (UK)	First	2013 (6)
Daniel Orton (UK)	First	2010 (29)
Patrick Patterson (UK)	First	2010 (14)
Julius Randle (UK)	First	2014 (7)
Lou Roe (UMass)	Second	1995 (30)
Derrick Rose (MEM)	First	2008 (1)
Marquis Teague (UK)	First	2012 (29)
Karl-Anthony Towns (UK)	First	2015 (1)
Tyler Ulis (UK)	Second	2016 (34)
Jarred Vanderbilt (UK)	Second	2018 (41)
Dajuan Wagner (MEM)	First	2002 (6)
John Wall (UK)	First	2010 (1)
Shawne Williams (MEM)	First	2006 (17)
James Young (UK)	First	2014 (17)
1		

UK Collegiate Awards Under Calipari

merica Honors	All-SEC	
arcus Cousins (2010)	D. Cousins (2010)	1st (Coaches/AP)
), NABC (2), USBWA (2), SN (2)	P. Patterson (2010)	1st (Coaches)/2nd (AP)
	John Wall (2010)	1st (Coaches/AP)
Wall (2010)	T. Jones (2011)	1st (Coaches/AP)
), NABC (2), USBWA (2), SN (2)	B. Knight (2011)	1st (Coaches)/2nd (AP)
	Anthony Davis (2012)	1st (Coaches/AP)
ony Davis (2012)	M. Kidd-Gilchrist (2012)	
), NABC (2), USBWA (2), SN (2)	T. Jones (2012)	2nd (Coaches/AP)
	Doron Lamb (2012)	2nd (Coaches)
ael Kidd-Gilchrist (2012)	Nerlens Noel (2013)	1st (Coaches/AP)
r), USBWA (2), NABC (3), SN (2)	Julius Randle (2014)	1st (Coaches/AP)
	James Young (2014)	2nd (Coaches)
Randle (2014)	Devin Booker (2015)	2nd (Coaches)
C (3)	W. Cauley-Stein (2015)	1st (Coaches/AP)
	Aa. Harrison (2015)	2nd (Coaches/AP)
e Cauley-Stein (2015)	K. Towns (2015)	1st (Coaches/AP)
C (1), USBWA (1), SN (1)	Tyler Ulis (2016)	1st (Coaches/AP)
()	Jamal Murray (2016)	1st (Coaches/AP)
Anthony Towns (2015) SN (3)	Malik Monk (2017)	1st (Coaches/AP)
	De'Aaron Fox (2017)	1st (Coaches/AP)
Ulis (2016)	Bam Adebayo (2017)	2nd (Coaches/AP)
), SN (1), USBWA (2), NABC (2)	Kevin Knox (2018)	1st (Coaches)
	S. GAlexander (2018)	2nd (Coaches)

Malik Monk (2017) SN (2), USBWA (2), NABC (2), AP (2) All-SEC Defensive Team

Patrick Patterson	2010
DeAndre Liggins	2011
Anthony Davis	2012
Michael Kidd-Gilchri	ist 2012
Nerlens Noel	2013
Willie Cauley-Stein	2013
Willie Cauley-Stein	2015
Tyler Ulis '	2016

DeMarcus Cousins John Wall Brandon Knight

Terrence Jones Doron Lamb Anthony Davis

Michael Kidd-Gilchrist

Willie Cauley-Stein Archie Goodwin Nerlens Noel Alex Poythress Julius Randle

James Young

Devin Booker

Jamal Murray

De'Aaron Fox

Bam Adebayo

Malik Monk

Trey Lyles Karl-Anthony Towns Tyler Ulis

Coaches' All-SEC Freshman Team Eric Bledsoe 2010

2010 2010 2011

2011

2013 2014

2014 2015

2015

2016

2017

SEC Freshman(Co	oaches)/Newcome	or(AP)

of the Year	
DeMarcus Cousins	2010 (Coaches)
John Wall	2010 (AP)
Terrence Jones	2011 (Coaches/AP)
Anthony Davis	2012 (Coaches/AP)
Nerlens Noel	2013 (Coaches/AP)
Julius Randle	2014 (Coaches/AP)
Karl-Anthony Towns	2015 (Coaches/AP)
Malik Monk	2017 (Coaches/AP)
Kevin Knox	2018 (Coaches)

SEC Sixth Man of the Year

Darius Miller	2012 (Coaches)
Kyle Wiltjer	2013 (Coaches)
Devin Booker	2015 (Coaches)

CoSIDA Academic All-America Alex Poythress (2nd) 2016

All-SEC	
D. Cousins (2010)	1st (Coaches/AP)
P. Patterson (2010)	1st (Coaches)/2nd (AP
lohn Wall (2010)	1st (Coaches/AP)
Γ. Jones (2011)	1st (Coaches/AP)
3. Knight (2011)	1st (Coaches)/2nd (AP
Anthony Davis (2012)	1st (Coaches/AP)
M. Kidd-Gilchrist (2012)	
Г. Jones (2012)	2nd (Coaches/AP)
Doron Lamb (2012)	2nd (Coaches)
Nerlens Noel (2013)	1st (Coaches/AP)
Iulius Randle (2014)	1st (Coaches/AP)
lames Young (2014)	2nd (Coaches)
Devin Booker (2015)	2nd (Coaches)
W. Cauley-Stein (2015)	1st (Coaches/AP)
Aa. Harrison (2015)	2nd (Coaches/AP)
K. Towns (2015)	1st (Coaches/AP)
Tyler Ulis (2016)	1st (Coaches/AP)
lamal Murray (2016)	1st (Coaches/AP)
Malik Monk (2017)	1st (Coaches/AP)
De'Aaron Fox (2017)	1st (Coaches/AP)
Bam Adebayo (2017)	2nd (Coaches/AP)
Kevin Knox (2018)	1st (Coaches)
S. GAlexander (2018)	2nd (Coaches)

SEC All-Tournament Team

Shai Gilgeous-Alexander 2018 **NCAA Final Four Team** Anthony Davis (MVP) Michael Kidd-Gilchrist

NCAA Regional Tournament DeMarcus Cousins 2010

Doron Lamb Julius Randle

James Young

John Wall

Josh Harrellson B. Knight (MVP) DeAndre Liggins

Doron Lamb

Marcus Lee

Aaron Harrison

M. Kidd-Gilchrist (MVP) Anthony Davis

Julius Randle (MVP)

Willie Cauley-Stein Andrew Harrison

K. Towns (MVP) De'Aaron Fox Isaac Humphries

2012

2014

2014

2010

2011 2011

2011

2012

2014

2014

2014

2015 2015

2015

John Wall	2010
Eric Bledsoe	2010
DeMarcus Cousins	2010
Darius Miller	2011
Brandon Knight	2011
Josh Harrellson	2011
Anthony Davis	2012
Terrence Jones	2012
Aaron Harrison	2014
Julius Randle	2014
Willie Cauley-Stein	2015
Aaron Harrison	2015
Andrew Harrison	2015
Jamal Murray	2016
Tyler Ulis	2016
Bam Adebayo	2017
De'Aaron Fox	2017
Dominique Hawkins	2017
Wenyen Gabriel	2018
S. Gilgeous-Alexander	
Kevin Knox	2018

SEC Tournament MVP

John Wall	2010
Darius Miller	2011
Willie Cauley-Stein	2015
Tyler Ulis	2016
De'Aaron Fox	2017
S. Gilgeous-Alexander	2018



2010 (Coaches/AP) 2012 (Coaches/AP) 2016 (Coaches/AP) 2017 (AP)

2012 (Coaches) 2013 (Coaches) 2015 (Coaches) 2016 (Coaches)

degrees in three years. Jonny David and Brad Calipari are on track to graduate in May of 2019.

In the NCAA's Academic Progress Rate, which measures eligibility, retention and graduation, UK has posted a single-year Academic Progress Rate of 977 or higher in every season under Calipari, including a perfect 1,000 in the last five single-year reports. Kentucky's four-year composite score in the most recent report, which was released in May of 2018, was a 1,000, earning the team an NCAA academic award for the fourth year in a row for finishing in the top 10 percent of Division I men's basketball programs.

Under Calipari, the Wildcats routinely post a 3.0 grade-point average or better.

Dream Makei

As someone who prides himself on helping young men reach their dreams, Coach Cal has helped 46 players earn selection in the NBA Draft during his college coaching career, including 35 over his first nine seasons at Kentucky, which is more than any other coach.

- Four No. 1 overall selections (Derrick Rose, John Wall, Anthony Davis and Karl-Anthony Towns) during the nine drafts from 2008 to 2016. No other coach has more than two No. 1 picks
- In 2010, five of his UK players were selected in the first round for the first time in NBA history
- His six players in the 2012 and 2015 NBA drafts are the most in the two-round era
- Churned out 35 NBA Draft picks, 26 first-rounders, three No. 1 overall selections, seven top-five picks and 19 lottery picks at Kentucky
 Of the 54 players who have finished their college careers at Kentucky under Calipari, 35 have been selected in the NBA Draft
 (64 8 percent)
- Of the 21 players at UK who have declared for the NBA Draft after their freshman seasons, all 23 of 25 have been first-round picks. He is 27 for 29 in that regard when including his players from Memphis
- Dating back to the 2008 draft, 40 players under Coach Cal have been taken in the NBA Draft, including 28 first-rounders
- Only coach to produce the top two picks in the same draft (2012 Anthony Davis and Michael Kidd-Gilchrist)
- Produced a top-10 pick in 11 straight drafts since 2008, the only school to do so during that time period

Developing Talent

John Calipari hasn't just signed the best talent in the country while he's been at Kentucky; he's been the best at developing that talent and getting it ready for the next level.

Of the 30 top-25 Rivals.com players Kentucky has signed and have completed their college eligibility at UK, 26 were drafted and 21 were selected in the first round. But that's only half the story. Calipari's players don't just make it to the pros; they're better prepared than anyone else. The proof is in the numbers.

Over the course of his career, Calipari's nearly 50 NBA pros have nearly \$1.9 billion in NBA contracts alone, which doesn't include endorsement deals and overseas contracts. Of his UK players in the NBA, they've earned nearly \$1.5 billion in guaranteed contracts.

Double-Digit Win Streaks

Kentucky's 38-game winning streak in 2014-15 was historic, but it wasn't completely out of the norm for John Calipari. With Kentucky's 14-game winning streak at the end of the 2016-17 season, Calipari has 18 streaks in his career where his teams have won 10 or more consecutive games during the season.

They've won 15 or more straight games nine times, 20 or more six times, 25 or more five times, and 30 or more one time. UK's 14-game winning streak before its season-ending loss last season was its longest since the 38-game winning streak in 2014-15.

1. 38 Kentucky, 2014-15	6. 24 Kentucky, 2011-12	T10. 14 UMass, 1991-92	T16. 10 Memphis, 2001-02
2. 27 Memphis, 2008-09	7. 19 Kentucky, 2009-10	T12. 12 Memphis, 2007-08	T16. 10 UMass, 1993-94
T3. 26 Memphis, 2007-08	8. 16 UMass, 1994-95	T12. 12 Memphis, 2002-03	T16. 10 Kentucky, 2010-11
T3. 26 UMass, 1995-96	9. 15 Memphis, 2005-06	T12. 12 UMass, 1992-93	
5. 25 Memphis, 2006-07	T10. 14 Kentucky, 2016-17	15. 11 Memphis, 2003-04	

Calipari Knows Defense

Although the 2018-19 Wildcats are off to a slow defensive start, defense has always been a staple of John Calipari-coached teams. Dating back to complete NCAA records beginning in 2001-02, Calipari's teams have been among national leaders in several critical defensive categories.

Year	FG % Def.	3PT FG % Def.	Rebound Margin	Scoring Margin	Blocks
2001-02 (UM)	13th (39.5)	N/A (29.3)	11th (+6.6)	15th (+11.2)	54th (4.4)
2002-03 (UM)	28th (40.6)	N/A (29.3)	44th (+4.1)	32nd (+8.0)	26th (5.1)
2003-04 (UM)	34th (40.5)	N/A (35.8)	58th (+3.4)	48th (+7.1)	20th (5.0)
2004-05 (UM)	4th (38.4)	N/A (32.7)	75th (+2.9)	62nd (+5.9)	13th (5.4)
2005-06 (UM)	2nd (38.0)	N/A (30.3)	9th (+6.7)	5th (+14.6)	8th (6.4)
2006-07 (UM)	12th (39.0)	N/A (31.3)	28th (+5.3)	5th (+5.8)	12th (5.9)
2007-08 (UM)	12th (39.1)	N/A (30.2)	16th (+6.2)	2nd (+18.0)	8th (6.1)
2008-09 (UM)	1st (37.1)	10th (30.0)	19th (+6.1)	2nd (+16.3)	7th (6.0)
2009-10 (UK)	3rd (37.8)	47th (31.3)	4th (+8.1)	6th (+14.3)	4th (7.2)
2010-11 (UK)	15th (39.4)	59th (32.4)	60th (+3.6)	13th (+11.4)	3rd (6.3)
2011-12 (UK)	1st (37.4)	67th (31.8)	12th (+6.8)	1st (+16.8)	1st (8.6)
2012-13 (UK)	30th (39.2)	104th (32.4)	48th (+4.3)	48th (+8.2)	3rd (6.6)
2013-14 (UK)	59th (41.1)	67th (32.2)	2nd (+9.4)	43rd (+8.2)	13th (5.9)
2014-15 (UK)	1st (35.4)	3rd (27.1)	15th (+6.8)	1st (+20.1)	2nd (6.9)
2015-16 (UK)	24th (39.7)	75th (32.6)	39th (+5.2)	17th (+11.4)	6th (5.8)
2016-17 (UK)	98th (42.4)	12th (30.6)	39th (+4.7)	9th (+13.4)	15th (5.3)
2017-18 (UK)	14th (40.4)	4th (30.1)	40th (+5.1)	68th (+6.5)	31st (4.8)
2018-19 (UK)	130th (42.6)	332nd (38.4)	7th (+10.2)	43rd (+12.5)	16th (5.5)
					rankings through Jan. 8

Former Players' NBA Awards

NBA Player of the Yea	ar	Anthony Davis (1st)	2015	Anthony Davis (2nd)	2017	John Wall	2014
Derrick Rose	2011	DeMarcus Cousins (2nd)	2015	Anthony Davis (2nd)	2015	Derrick Rose	2012
		Derrick Rose (1st)	2012	John Wall (2nd)	2015	Derrick Rose	2011
NBA Rookie of the Ye	ar	Derrick Rose (1st)	2011	Marcus Camby (1st)	2008	Derrick Rose	2010
Karl-Anthony Towns	2016			Marcus Camby (1st)	2007		
Tyreke Evans	2010	All-NBA Rookie Team		Marcus Camby (2nd)	2006	All-Star Game MVP	
Derrick Rose	2009	Jamal Murray (2nd)	2017	Marcus Camby (2nd)	2005	Anthony Davis	2017
		K. Towns (1st)	2016			•	
NBA Defensive Player	r of	Devin Booker (1st)	2016	NBA All-Star Team		Rising Stars Challeng	e MVP
the Year		W.Cauley-Stein (2nd)	2016	DeMarcus Cousins	2018	Jamal Murray	2017
Marcus Camby	2007	Nerlens Noel (1st)	2015	Anthony Davis	2018	John Wall	2011
		Anthony Davis (1st)	2013	Karl-Anthony Towns	2018	Tyreke Evans	2010
NBA Cares Communit	ty Assist	M. Kidd-Gilchrist (2nd)	2013	John Wall	2018		
Award		Brandon Knight (1st)	2012	DeMarcus Cousins	2017	Slam Dunk Contest V	Vinner
DeMarcus Cousins	2017	D. Cousins (1st)	2011	Anthony Davis	2017	John Wall	2014
John Wall	2016	John Wall (1st)	2011	John Wall	2017		
		Eric Bledsoe (2nd)	2011	DeMarcus Cousins	2016	Three-Point Contest	Winner
All-NBA Team		Tyreke Evans (1st)	2010	Anthony Davis	2016	Devin Booker	2018
Anthony Davis (1st)	2018	Derrick Rose (1st)	2010	John Wall	2016		
K. Towns (3rd)	2018	Marcus Camby (1st)	1997	DeMarcus Cousins	2015	Skills Challenge Winr	ner
Anthony Davis (1st)	2017			Anthony Davis	2015	Karl-Antony Towns	2016
John Wall (3rd)	2017	All-NBA Defensive Tea	m	John Wall	2015		
DeMarcus Cousins (2nd	d) 2016	Anthony Davis (1st)	2018	Anthony Davis	2014		

Recruiting Trail

The Wildcats have signed more top-25 players under John Calipari's leadership than any other school. Nearly a quarter of all Rivals' top-10 prospects nationally over the past 10 classes have signed with Coach Cal and the Cats.

	10 classes have signed with Co	ach Cal	and the	e Cats.		
١	PLAYER (YEAR)	ESPN	RIVALS		MCD	JB
	Dontaie Allen ('19) Tyrese Maxey ('19)	91 7	54 9	84 10		
	Ashton Hagans ('18)	20	13	12		
	Tyler Herro ('18)	30	36	38		Υ
	Keldon Johnson ('18)	7	15	18	Υ	Υ
	EJ Montgomery ('18)	14	11	6	Υ	
	Zan Payne ('18) Immanuel Quickley ('18)	NR 25	NR 22	NR 19	Υ	
١	Jemarl Baker ('17)	66	82	90	1	
	Hamidou Diallo ('17)	11~	10~	11		
	Shai Gilgeous-Alexander ('17)	35	34	20		
	Quade Green (17)	24	22	33	Υ	Υ
	Kevin Knox ('17)	10 17	10 17	18 15	Y Y	Y Y
	Nick Richards ('17) Jarred Vanderbilt ('17)	19	14	12	Ϋ́	Ϋ́
1	PJ Washington ('17)	12	15	9	Υ	Y
	Bam Adebayo ('16)	5	7	12	Υ	Υ
I	Brad Calipari ('16)	NR	NR	NR	.,	.,
	De'Aaron Fox ('16) Wenyen Gabriel ('16)	6 14	6 13	6 14	Υ	Y Y
1	Sacha Killeya-Jones ('16)	24	24	25	Υ	
	Malik Monk ('16)	9	9	10	Y	Υ
	Tai Wynyard ('16)	NR	NR	NR		
	Isaiah Briscoe (*15)	13	10 NP@	16	Υ	Υ
	Jonny David ('15) Isaac Humphries ('15)	NR@ 49	NR@ NR^	NR@ 62		
	Skal Labissiere ('15)	2	1	2		Υ
	Charles Matthews ('15)	42	48	74		Υ
	Jamal Murray ('15)	NA^	9	10		
	Dillon Pulliam ('15) Devin Booker ('14)	NA# 18	NA# 29	NA# 22	Υ	Υ
	Trey Lyles ('14)	6	13	17	Ϋ́	Ϋ́
	Karl-Anthony Towns ('14)	9	5	2	Υ	Y
	Tyler Ulis ('14)	25	21	20	Υ	Υ
	EJ Floreal ('13)	NR@ 9	NR@ 7	NR@ 5	Υ	Υ
	Aaron Harrison ('13) Andrew Harrison ('13)	5	5	3	Ϋ́	Ϋ́
	Dominique Hawkins ('13)	NR	NR	151	•	•
	Dakari Johnson ('13)	7	9	8	Υ	Υ
	Marcus Lee ('13)	25	19	14	Y	Y
	Julius Randle ('13) Derek Willis ('13)	3 NR	2 115	2 58	Υ	Υ
	James Young ('13)	8	11	10	Υ	Υ
	Archie Goodwin ('12)	15	14	18	Υ	Υ
	Willie Cauley-Stein ('12)	40	40	47		
	Tod Lanter ('12) Julius Mays ('12)	NA#@ NA#	NA#@	NA#@ NA#		
	Nerlens Noel ('12)	1	2	1		Υ
	Alex Poythress ('12)	13	8	7	Υ	Υ
	Twany Beckham ('11)	NA#	NA#	NA#	.,	V
	Anthony Davis ('11) Ryan Harrow ('11)	1 NA#	2 NA#	1 NA#	Υ	Y
	Michael Kidd-Gilchrist ('11)	4	3	2	Υ	Υ
	Sam Malone ('11)	NR@	NR@	NR@		
	Brian Long ('11)	NR@	NR@	NR@	.,	V
	Marquis Teague ('11) Kyle Wiltjer ('11)	8 19	5 22	6 21	Y Y	Y
	Terrence Jones ('10)	9	13	8*	Ϋ́	Ϋ́
'	Enes Kanter ('10)	25	3	3*		
ı	Brandon Knight ('10)	4	6	6*	Υ	Υ
1	Doron Lamb ('10)	29 NR@	21 NP@	28* NR*@	Υ	Υ
ı	Jarrod Polson ('10) Stacey Poole, Jr. ('10)	51	NR@ 33	67*	·	
ı	Eloy Vargas ('10)	NA#	NA#	NA*#		
ı	Eric Bledsoe ('09)	NR	23	37*		
ı	DeMarcus Cousins ('09)	4 NA#	2 N A #	3* NA*#	Υ	Υ
ı	Darnell Dodson ('09) Jon Hood ('09)	92	NA# 40	NA*# 46*		
ı	Daniel Orton ('09)	13	22	17*		Υ
ı	John Wall ('09)	5	1	2*		Υ
ı	Top-10 Players	22	23 2	3		
ı	Top-25 Players			2		
ı	Top-50 Players	47	50 4	8		
ı						

^{*} Scout.com ranking | ~ final ranking in the 2017 class before early enrollment | ^ reclassified after final rankings were released | # transfer | @ joined team as walk-on

37



McDonald's All-Americans

Jordan Brand Classic All-Americans

A "players-first" coach with a penchant for helping people reach their dreams, John Calipari, a Naismith Memorial Basketball Hall of Famer, has guided six teams to the Final Four, led one to a national championship and helped 46 players get selected in the NBA Draft during his 26-year college coaching career.

Calipari guided Kentucky to its eighth national championship and his first national title in 2012. In becoming only the second coach in NCAA history to lead three different schools to the Final Four, he has racked up more than 700 on-court victories, 19 NCAA Tournament appearances, six Final Fours and numerous national coach of the year honors.

In 2015, Coach Cal led college basketball's first ever 38-0 team, and became one of just three coaches to make four Final Fours in a five-year span. At the end of the season, Calipari became the 96th coach to join the Naismith Memorial Basketball Hall of Fame.

While building a program out of obscurity at Massachusetts, laying the foundation at Memphis and restoring luster at the sport's greatest program at Kentucky, he has totaled the second-most wins in NCAA history in the first 20 years of a college coaching career.

Quite honestly, though, Calipari's on-court success overshadows a much more significant picture.

In his goal to lead a players-first program, he has helped 46 players realize their dreams and guided them to NBA Draft selections, including a record five first-round draft picks in 2010. Two years later, six Wildcats heard their names called at the 2012 draft, the most in the two-round draft era. UK, with Calipari's help, would tie those six picks again in 2015, including a record-tying four lottery selections. His four No. 1 overall picks are twice as many as any other coach, and he's had 35 players drafted during his first nine years at Kentucky, including 26 first-round picks.

Calipari's players have entered the league NBA-ready. His players have garnered 18 All-Star selections, with Anthony Davis winning the game's MVP honor in 2017. Rose was named MVP in 2011, five players have been tabbed All-NBA, three have been named NBA Rookie of the Year, and 11 players from Calipari's first nine teams at Kentucky have made the NBA All-Rookie teams.

Much like he did at UMass, where his players graduated at nearly 80 percent, Calipari has stressed academics. Fifteen of his last 18 seniors at Memphis earned their bachelor's degrees, and all 17 players at UK who were eligible to graduate by the end of their senior years walked away with a diploma in hand, including three players who earned their degree in just three years. Another Wildcat, Dillon Pulliam, is set to graduate in May of 2018. Calipari's teams routinely have posted a combined team grade-point averages of 3.0 or better.

His foundation, The Calipari Foundation, has raised millions of dollars to help the lives of those in need in the Commonwealth and across the country. In 2010, he used a telethon to raise more than \$1 million for victims of the devastating earthquake in Haiti. He organized another one in 2012 for victims of Superstorm Sandy and another one in 2017 for victims of Hurricane Harvey.

In 2013, Calipari developed the idea of hosting an annual alumni weekend around his basketball fantasy experience with the intent to raise money for charity. After generating \$350,000 for selected organizations and charities during the inaugural game, the weekend (the game and the fantasy experience) has generated more than \$1 million for charity every year since, including in 2014 without the funds from an alumni game and 2016 with a celebrity softball game in place of the traditional basketball game.

In 2017, Coach Cal was named the head coach of the 2017 USA Basketball Men's U19 World Cup Team, which finished third at the 2017 FIBA U19 World Cup in Cairo.

Author of five books, including the New York Times Best Seller "Players First: Coaching from the Inside Out," Calipari is a master of communication and maximizing talent. He lives by the motto that "it's never a matter of how far you have fallen, but instead it's about how high you bounce back."

CHART SHOWS STATS FROM 2009-10 SEASON THROUGH 2017-18 ONLY SCHOOLS WITH AT LEAST TWO OR MORE ELITE EIGHTS AND AT LEAST ONE FINAL FOUR WERE CONSIDERED								
TEAMS WINS NCAA NATIONAL FINAL ELITE SWEET LEAGUE TOURNAMENT WINS TITLES FOURS EIGHTS 16'S TITLES (RS) TITLES								
ARIZONA A	247	13	0	0	3	5	5	3
DUKE	267	23	(2)	2	4	6	1	3
FLORIDA 🥌	226	17	0	1	5	5	3	1
GONZAGA	271	17	0	1	2	4	8	7
KANSAS 🦃	278	23	0	2	5	5	9	5
KENTUCKY	275	28	1 (4	6	7	5	6
LOUISVILLE	238	16	1	2	3	4	2	3
MICHIGAN	217	17	0	2	3	4	2	2
MICHIGAN ST.	238	17	0	2	3	5	3	3
N. CAROLINA	248	22	1	2	4	5	4	1
SYRACUSE 5	232	18	0	2	3	5	0	0
UCONN	197	13	(2)	2	2	2	0	2
VILLANOVA W	244	16	(2)	2	2	2	4	3
WISCONSIN (228	18	0	2	2	6	1	1

BIOGRAPHICAL INFORMATION

Date of Birth: Feb. 10, 1959 | Wife: Ellen

Children: Erin, Megan, Brad

Education

Clarion State (1982)

Head Coaching Experience

University of Massachusetts (1989-96) New Jersey Nets (NBA) (1997-99) University of Memphis (2001-09) University of Kentucky (2010-present)

COACHING AWARDS

- 2018 Naismith Hall of Fame 'Service Above Self' Honoree
- 2018 NABC Metropolitan Award
- 2015 Naismith Memorial Basketball Hall of Fame Inductee
- 2015 AP National Coach of the Year
- 2015 Naismith National Coach of the Year
- 2015 NABC National Coach of the Year
- 2015 The Sporting News National Coach of the Year
- 2015 Adolph Rupp National Coach of the Year
- 2015 SEC Coach of the Year (AP/Coaches)
- 2015 USBWA District IV Coach of the Year
- 2012 Nell & John Wooden Coach of the Year Leadership Award
- 2012 Naismith National Coach of the Year Finalist
- 2012 SEC Coach of the Year (AP/Coaches)
- 2010 Adolph Rupp National Coach of the Year
- 2010 Naismith National Coach of the Year Finalist
- 2010 SEC Coach of the Year (AP)
- 2010 Sporting News SEC Coach of the Year
- 2010 Yahoo! Sports SEC Coach of the Year
- 2010 USBWA District IV Coach of the Year
- 2009 NABC National Co-Coach of the Year
- 2009 Sports Illustrated National Coach of the Year
- 2009 Phelan National Coach of the Year
- 2009 Iba National Coach of the Year Finalist
- 2009 C-USA Coach of the Year
- 2008 Naismith National Coach of the Year
- 2008 C-USA Coach of the Year
- 2008 Iba National Coach of the Year Finalist
- 2008 Phelan National Coach of the Year Finalist
- 2007 Phelan National Coach of the Year Finalist
- 2007 USBWA District IV Coach of the Year
- 2007 Basketball Times South Region Coach of the
- 2006 C-USA Coach of the Year
- 2004 NABC District 7 Coach of the Year
- 1996 Naismith National Coach of the Year
- 1996 NABC National Coach of the Year
- 1996 The Sporting News National Coach of the Year
- 1996 Atlantic 10 Coach of the Year
- 1995 Naismith National Coach of the Year Finalist
- 1994 Naismith National Coach of the Year Finalist
- 1994 Atlantic 10 Coach of the Year
- 1993 USBWA District I Coach of the Year
- 1993 Atlantic 10 Coach of the Year
- 1992 Eastern Basketball Coach of the Year



NCAA DIVISION I ACTIVE WINNINGEST COACHES

(On-Court By Percentage - Min. 10 yrs. at Division I level)

NO.	COACH/TEAM	YRS.	PCT.
1.	Mark Few/Gonzaga	18	.819
2.	Roy Williams/UNC	30	.788
3.	John Calipari/Kentucky	26	.779
4.	Mike Krzyzewski/Duke	43	.765
5.	Bill Self/Kansas	25	.765

*numbers going into the 2018-19 season

SINCE 2005-06...

Since the 2005-06 season, John Calipari's on-court record ranks him as the winningest coach. Totals through Jan. 8, 2019.

	Соасн	RECORD
1.	John Calipari	423-81
2.	Bill Self	412-81
3.	Mike Krzyzewski	392-93
4.	Mark Few	390-83
5.	Roy Williams	384-114

MISCELLANEOUS ON-COURT RECORDS

Overall On-Court Record:	731-207 (.779)
March/April Record:	157-44 (.781)
NCAA Record:	53-18 (.746)
Record in Conference Games:	330-102 (.764)
Record in Conference Tournament	:56-12 (.824)

- Calipari owns the most single-season wins with 38, tying his own record (Memphis in '08 and UK in '12) in 2015 with 38 wins. He owns the most single-season wins at UMass, Memphis and UK
- Calipari is one of two coaches (Roy Williams) in NCAA Division I history to have 400 or more wins in the first 16 years as a head coach. Calipari had 416 wins in his first 16 years
- Calipari is the winningest coach in NCAA Division I history for a five-year span with 173 victories (2008-12)
- Calipari is the first coach in NCAA Division I history to record five straight on-court 30-win seasons. Memphis hit the 30-win plateau from 2006-09
- Calipari is one of only two coaches (Rick Pitino) to lead three different schools to a Final Four
- Calipari is one of only three coaches (John Wooden, Mike Kzryzewski) to go to four Final Fours in five seasons
- Calipari started with a 54-0 record in Rupp Arena as head coach of the Wildcats
- Calipari has 31 players that have been chosen in the NBA Draft (24 first-round picks) over the last eight seasons
- Calipari has more wins (327) in a 10-year period (2006-15)
 than any other coach in college basketball history
- Calipari is the second-fastest Division I men's basketball coach to reach 200 victories at a single school, behind only LIU-Brooklyn's Claire Bee
- Calipari's 30 combined regular season and tournament league titles trail only Mark Few (32) of Gonzaga for the most among active coaches
- Calipari became the fourth-fastest coach to 700 on-court wins, behind only Adolph Rupp, Jerry Tarkanian and Roy Williams
- Calipari has the third-most wins in school history, behind only Adolph Rupp and Joe B. Hall

CAL IN CONFERENCE

	CONFERENCE	Tournament	Conference
SEC COACHES	CHAMPIONSHIPS	Championships	Coach of the Year
Avery Johnson, Alabama	0	0	0
Mike Anderson, Arkansas	1	1	1
Bruce Pearl, Auburn	8	2	7
Michael White, Florida	3	0	3
Tom Crean, Georgia	3	0	3
John Calipari, Kentucky	15	15	9
Will Wade, LSU	0	0	1
Cuonzo Martin, Missouri	1	0	1
Kermit Davis, Ole Miss	7	4	3
Ben Howland, Mississippi State	7	4	3
Frank Martin, South Carolina	0	0	1
Rick Barnes, Tennessee	4	1	6
Billy Kennedy, Texas A&M	5	2	4
Bryce Drew, Vanderbilt	4	2	3
TOTALS	58	31	45

CALIPARI VS. ALL OPPONENTS

Alabama 15-4
Albany 1-0
Arizona 2-1
Arizona State 2-1
Arkansas 11-6
Arkansas-Little Rock 3-0
Arkansas-Pine Bluff 1-0
Arkansas State 4-0
Auburn 9-2
Austin Peay 6-1
Baylor 1-2
Belmont 2-0
Boise State1-0
Boston 7-1
Boston College 2-0
Bradley 1-0
Bucknell 1-0
Buffalo 2-0
BYU 1-0
Cal State Northridge 1-0
Canisius 1-0
Central Conn. St 2-0
Charlotte 2-3
Chattanooga 2-0
Christian Brothers 2-0
Cincinnati 6-7
Cleveland State 4-0
Coastal Carolina 1-0
Colorado 1-1
Colorado State 0-1
Columbia 1-0
Connecticut 2-5
Coppin State 1-0
Cornell 1-0
Dartmouth 1-0
Davidson 1-0
Dayton 1-0
DePaul 4-2
Detroit 1-0
Drexel 2-0
Duke 1-3
Duquesne 12-4
East Carolina 7-0
East Tennessee State 4-0
Eastern Kentucky 3-0
Eastern Michigan 2-0
Fairfield1-0
Florida 15-8
Florida State 1-1
Florida Tech 0-1
Fordham 5-0
Fort Wayne 1-0

George Mason 1-0
George Washington 8-9
Georgetown2-1
Georgia16-2
Georgia Tech 1-1
Gonzaga 4-0
Grand Canyon 1-0
Hampton1-0
Hartford2-0
Harvard 2-0
Hofstra 1-0
Holy Cross 4-1
Houston16-3
Howard1-0
Illinois 1-1
Illinois State 1-0
Indiana 3-2
lowa0-1
lowa State2-0
Jackson State 2-0
Kansas 3-6
Kansas State 2-1
Keene State 1-0
Kentucky2-4
La Salle 3-0
Lafayette (Pa.) 1-0
Lamar
,
Lipscomb 1-0 Long Beach State 1-0
Long Beach State 1-0 Louisiana Tech 1-1
Louisville
Loyola 1-0
Lowell 2-1
LSU
Manhattan2-0
Marist 2-0
Marquette 3-1
Marshall
Maryland 5-3
Massachusetts 1-0
Memphis 1-0
Miami (Fla.) 0-1
Miami (Ohio) 2-0
Michigan1-0
Michigan State 2-1
Middle Tennessee 3-0
Milwaukee 1-0
Mississippi State 12-0
Mississippi Valley St 1-0
Missouri 8-3
Monmouth 2-0

Murray State 1-0
Nevada 1-0
New Hampshire 5-0
New Mexico 1-0
New Orleans 1-0
NJIT 1-0
North Carolina 7-3
North Carolina State 1-0
North Dakota 1-0
North Texas 1-0
Northeastern 3-1
Northern Kentucky 2-0
Northwestern State 1-0
Notre Dame 2-1
Oakland 1-0
Ohio State 1-2
Oklahoma 5-1
Oklahoma State 0-2
Old Dominion 2-0
Ole Miss 14-4
Oral Roberts 1-0
Oregon State 1-0
Pennsylvania 3-0
Penn State 4-4
Pepperdine 1-0
Pittsburgh 2-1
Portland 3-0
Princeton 2-0
Providence 3-1
Purdue2-1
Radford1-0
Rhode Island 16-2
Rice 4-0
Richmond 1-0
Rider 1-0
Robert Morris 1-1
Rutgers 11-4
Saint Louis 4-3
Sam Houston State 1-0
Samford 3-0
Santa Clara 1-0
Savannah State 1-0
Seton Hall 1-1
Siena 4-0
SMU
South Carolina 13-3
South Connecticut 1-0
Southeastern Louisiana 3-0
Southern Cal
Southern Illinois 1-0
Southern Miss 15-4
Southwest Texas St 1-0

Morehead State..... 2-0

St. Bonaventure 17-1
St. John's 1-0
St. Joseph's 15-5
St. Mary's 1-0
St. Peter's 1-0
Stanford 3-2
Stephen F. Austin 1-0
Stony Brook 1-0
Syracuse 3-2
TCU 7-1
Temple
Tennessee
Tennessee State 1-0
Tennessee Tech 1-0
Texas 2-2
Texas A&M 9-3
Towson State 1-0
Troy 1-0
Tulane16-0
Tulsa 11-1
UAB14-3
UCF 5-0
UCLA 4-4
UNC Asheville 2-0
UNC Greensboro 2-0
UNC Wilmington 1-0
UIC 1-0
USF 10-1
Utah2-1
Utah Valley 1-0
UTEP 5-0
UT Arlington 3-0
UT Martin 5-0
Valparaiso 1-0
Vanderbilt 15-4
Vermont
Villanova 2-0
Virginia 0-1
Virginia Tech 3-0
VMI 1-0
Wake Forest 2-1
West Virginia 13-7
Western Kentucky 2-0
Wichita State 2-0
Winthrop 3-0
Wisconsin 1-1
Wofford 1-0
Wright State 1-0
Xavier 2-2
Yale 1-0



Montana State..... 1-0

INDIVIDUAL GAME RECORDS CAL ERA

MOST POINTS			
Pts.	Player vs. Opponent	Date	
47	Malik Monk vs. North Carolina	12/17/16	
39	De'Aaron Fox vs. UCLA	3/24/17	
37	Malik Monk vs. GEORGIA	1/31/17	
35	Jamal Murray vs. FLORIDA	2/6/16	
35	Terrence Jones vs. AUBURN	1/11/11	
34	Kevin Knox at West Virginia	1/27/17	
34	Malik Monk at Ole Miss	12/29/16	
33	Malik Monk vs. FLORIDA	2/25/17	
33	Jamal Murray at Vanderbilt	2/27/16	
33	Jamal Murray vs. Ohio State	12/19/15	
32	Doron Lamb vs. WINTHROP	12/22/10	
30	Shai Gilgeous-Alexander vs. VANDERBILT	1/30/18	
30	Tyler Ulis vs. Texas A&M	3/13/16	
30	Brandon Knight vs. West Virginia	3/19/11	
29	PJ Washington vs. Seton Hall	12/8/18	
29	Shai Gilgeous-Alexander vs. Tennessee	3/11/18	
29	Julius Randle vs. BELMONT	12/21/13	
29	Terrence Jones vs. Oklahoma	11/22/10	
29	Eric Bledsoe vs. East Tennessee State	3/18/10	

SEC: 37, Malik Monk vs. GEORGIA, 1/31/17
Postseason: 39, De'Aaron Fox vs. UCLA, 3/24/17
SEC Tourney: 30, Tyler Ulis vs. Texas A&M, 3/13/16
NCAA Tourney: 39, De'Aaron Fox vs. UCLA, 3/24/17
Rupp Arena: 37, Malik Monk vs. GEORGIA, 1/31/17
On the Road: 34, Kevin Knox at West Virginia, 1/27/17
Neutral: 47, Malik Monk vs. North Carolina, 1/27/17
Neutral: 47, Malik Monk vs. North Carolina, 1/27/17
SEC Road: 34, Malik Monk vs. North Carolina, 1/27/16
SEC Road: 34, Malik Monk vs. North Carolina, 1/27/16
Freshman: 47, Malik Monk vs. North Carolina, 1/27/16
Sophomore: 30, Tyler Ulis vs. Texas A&M, 3/13/16
Junior: 25, Derek Willis vs. TENNESSEE, 2/18/16
Senior: 25, Alex Poythress at Alabama, 1/19/16
Opener: 25, Terrence Jones vs. ETSU, 11/12/10
SEC Opener: 34, Malik Monk at Ole Mis, 12/29/16
**In some cases, the most recent occurrence is listed

MOST POINTS IN AN SEC GAME

Pts.	Player vs. Opponent	Date
37	Malik Monk vs. GEORGIA	1/31/17
35	Jamal Murray vs. FLORIDA	2/6/16
35	Terrence Jones vs. AUBURN	1/11/11
34	Malik Monk at Ole Miss	12/29/16
33	Malik Monk vs. FLORIDA	2/25/17
33	Jamal Murray at Vanderbilt	2/27/16
30	Shai Gilgeous-Alexander vs. VANDERBILT	1/30/18
28	Jamal Murray vs. TENNESSEE	2/18/16
28	Anthony Davis vs. VANDERBILT	2/25/12
27	Malik Monk vs. VANDERBILT	2/28/17
27	Malik Monk vs. SOUTH CAROLINA	1/21/17
27	De'Aaron Fox vs. ARKANSAS	1/7/17
27	Tyler Ulis at South Carolina	2/13/16
27	Terrence Jones at LSU	1/28/12
27	Anthony Davis vs. ARKANSAS	1/17/12
27	DeMarcus Cousins at South Carolina	1/26/10
26	Malik Monk vs. TEXAS A&M	1/3/17
26	Jamal Murray at South Carolina	2/13/16
26	Aaron Harrison vs. OLE MISS	1/6/15
26	Andrew Harrison vs. TENNESSEE	1/18/14
26	James Young vs. MISSISSIPPI STATE	1/8/14
26	Kyle Wiltjer at Ole Miss	1/29/13
26	Brandon Knight at Arkansas	2/23/11

MOST POINTS IN A HALF

Player vs. Opponent	Date
Malik Monk ² vs. FLORIDA	2/25/17
Malik Monk ¹ vs. North Carolina	12/17/16
Jamal Murray ² vs. Ohio State	12/19/15
De'Aaron Fox ² vs. UCLA	3/24/17
Malik Monk ¹ at Ole Miss	12/29/16
Malik Monk ² vs. GEORGIA	1/31/17
Julius Randle ² vs. Michigan State	11/12/13
Terrence Jones ² vs. AUBURN	1/11/11
Eric Bledsoe ² vs. MOREHEAD STATE 1 / First Half; 2 / Second Half	11/13/09
	Malik Monk ² vs. FLORIDA Malik Monk ² vs. North Carolina Jamal Murray ² vs. Ohio State De'Aaron Fox ² vs. UCLA Malik Monk ² at Ole Miss Malik Monk ² vs. GEORGIA Julius Randle ² vs. Michigan State Terrence Jones ² vs. AUBURN Eric Bledsoe ² vs. MOREHEAD STATE

MOST POINTS OFF THE BENCH

Pts.	Player vs. Opponent	Date
35	Terrence Jones vs. AUBURN	1/11/11
32	Doron Lamb vs. WINTHROP	12/22/10
27	Malik Monk vs. VANDERBILT	2/28/17
26	Kyle Wiltjer at Ole Miss	1/29/13
24	Shai Gilgeous-Alexander vs. LOUISVILLE	12/29/17
24	Kyle Wiltjer vs. LOYOLA	12/22/11
24	Doron Lamb at North Carolina	12/4/10
23	Wenyen Gabriel vs. Alabama	3/10/18
23	Kyle Wiltjer vs. LIPSCOMB	12/15/12
22	Reid Travis vs. VMI	11/18/18

MOST 3-POINTERS MADE

3's	Player vs. Opponent	Date
8	Malik Monk vs. North Carolina	12/17/16
8	Jamal Murray vs. FLORIDA	2/6/16
8	Eric Bledsoe vs. ETSU	3/18/10

MOST FREE THROWS

FTs	Player vs. Opponent	Date
14	Tyler Ulis at Arkansas	1/21/16
13	Keldon Johnson vs. TENNESSEE STATE	11/23/18
13	De'Aaron Fox vs. UCLA	3/24/17
13	Julius Randle at Ole Miss	2/18/14
13	Julius Randle vs. BELMONT	12/21/13

12	PJ Washington vs. Seton Hall	12/8/18
12	Shai Gilgeous-Alexander vs. GEORGIA	12/31/17
12	Tyler Ulis at Tennessee	2/2/16
12	Dakari Johnson vs. UT ARLINGTON	11/25/14
12	Archie Goodwin at Ole Miss	1/29/13
12	Archie Goodwin vs. MOREHEAD STATE	11/21/12
12	Anthony Davis vs. LOUISVILLE	12/31/11

MOST REBOUNDS

IVIUSI	KEBUUNDS	
Rebs	Player vs. Opponent	Date
19	Nick Richards vs. SOUTHERN ILLINOIS	11/9/18
19	Michael Kidd-Gilchrist vs. LOUISVILLE	12/31/11
18	PJ Washington vs. VMI	11/18/18
18	Bam Adebayo vs. Northern Kentucky	3/17/17
18	Anthony Davis vs. CHATTANOOGA	12/17/11
18	DeMarcus Cousins vs. LOUISVILLE	1/2/10
18	Patrick Patterson vs. RIDER	11/21/09
18	DeMarcus Cousins vs. SAM HOUSTON STATE	11/19/09
17	Terrence Jones vs. Notre Dame	12/8/10
17	Terrence Jones at Washington	11/23/10
16	Wenyen Gabriel vs. AUBURN	1/14/17
16	Julius Randle vs. LSU	3/14/14
16	Julius Randle vs. UNC ASHEVILLE	11/8/13
16	Nerlens Noel vs. BAYLOR	12/1/12
16	Anthony Davis vs. Kansas	4/2/12
16	Anthony Davis vs. LITTLE ROCK	1/3/12

Postseason: 18, Bam Adebayo, vs. NKÜ, 3/17/17
SEC Tourney: 16, Julius Randle vs. LSU, 3/14/14
NCAA Tourney: 18, Bam Adebayo, vs. NKÜ, 3/17/17
Rupp Arena: 19, Nick Richards vs. SOUTHERN ILLINOIS, 11/9/18
On the Road: 17, Terrence Jones at Wash., 11/23/10
SEC Road: 15, Bam Adebayo at Missouri, 2/21/17
Ranked Opp.: 19, Michael Kidd-Gilchrist vs. LOUISVILLE, 12/31/11
Freshman: 19, Michael Kidd-Gilchrist vs. LOUISVILLE, 12/31/11
Sophomore: 19, Nick Richards vs. SOUTHERN ILLINOIS, 11/9/18
Junior: 18, Patrick Patterson vs. RIDER, 11/21/09
Senior: 14, Josh Harrellson at Arkansas, 2/23/11
Opener: 16, Julius Randle vs. UNC ASHEVILLE, 11/8/13
SEC Opener: 12, Willie Cauley-Stein vs. OLE MISS, 1/6/15
**In some cases, the most recent occurrence is listed

SEC: 16, Wenyen Gabriel, vs. AUBURN, 1/14/17

MOST OFFENSIVE REBOUNDS

Rebs	Player vs. Opponent	Date
9	Nick Richards vs. SOUTHERN ILLINOIS	11/9/18
9	Willie Cauley-Stein vs. ARKANSAS	2/27/14
9	DeMarcus Cousins vs. OLE MISS	2/2/10
9	Patrick Patterson vs. RIDER	11/21/09
8	Bam Adebayo vs. UT MARTIN	11/25/16
8	Dakari Johnson vs. GRAND CANYON	11/14/14
8	DeMarcus Cousins vs. VANDERBILT	1/30/10
8	Patrick Patterson at Indiana	12/12/09
8	DeMarcus Cousins vs. SAM HOUSTON STATE	11/19/09

MOST DEFENSIVE REBOUNDS

Rebs	Player vs. Opponent	Date
15	Terrence Jones vs. Notre Dame	12/8/10
14	DeMarcus Cousins vs. LOUISVILLE	1/2/10
13	Anthony Davis vs. LSU	3/9/12
13	Michael Kidd-Gilchrist vs. LOUISVILLE	12/31/11
13	Anthony Davis vs. CHATTANOOGA	12/17/11
13	Terrence Jones vs. Washington	11/23/10
12	Jarred Vanderbilt vs. MISSOURI	2/24/18
12	Bam Adebayo vs. Northern Kentucky	3/17/17
12	Karl-Anthony Towns vs. GEORGIA	2/3/15
12	Julius Randle vs. Kansas State	3/21/14
12	Anthony Davis vs. Kansas	4/2/12
12	Anthony Davis vs. Louisville	3/31/12
12	Anthony Davis vs. LITTLE ROCK	1/3/12

MOST ASSISTS

Assts.	Player vs. Opponent	Date
16	John Wall vs. HARTFORD	12/29/09
14	Tyler Ulis vs. LSU	3/5/16
14	John Wall vs. UNC Asheville	11/30/09
12	De'Aaron Fox vs. STEPHEN F. AUSTIN	11/11/16
12	Tyler Ulis at South Carolina	2/13/16
11	Isaiah Briscoe at Ole Miss	12/29/16
11	De'Aaron Fox vs. CLEVELAND STATE	11/23/16
11	Tyler Ulis at Florida	3/1/16
11	Tyler Ulis at Texas A&M	2/20/16
11	Tyler Ulis vs. FLORIDA	2/6/16
11	John Wall vs. East Tennessee State	3/18/10
11	John Wall vs. RIDER	11/21/09

SEC: 14, Tyler Ulis vs. LSU, 3/5/16
Postseason: 11, John Wall vs. ETSU, 3/18/10
SEC Tourney: 9, Shai Gilgeous-Alexander vs. Georgia, 3/9/18
NCAA Tourney: 11, J. Wall vs. ETSU, 3/18/10
Rupp Arena: 16, John Wall vs. HARTFORD, 12/29/09
On the Road: 12, Tyler Ulis, at South Carolina, 2/13/16
SEC Road: 12, Tyler Ulis, at South Carolina, 2/13/16
Freshman: 16, John Wall vs. HARTFORD, 12/29/09
Sophomore: 14, Tyler Ulis, at South Carolina, 2/13/16
Freshman: 16, John Wall vs. HARTFORD, 12/29/09
Sophomore: 14, Tyler Ulis, at SUMTHROP, 12/22/10
Senior: 10, Julius Mays vs. LAFAYETTE, 11/16/12
Opener: 12, DeAaron Fox vs. SFA, 11/11/16
SEC Opener: 11, Isaiah Briscoe at Ole Miss, 12/29/16

MOST POINTS/REBOUNDS/ASSISTS

Player vs. Opponent	Date
Malik Monk vs. UNC	12/17/16
Terrence Jones vs. Notre Dame	12/8/10
PJ Washington vs. Seton Hall	12/8/18
De'Aaron Fox vs. UCLA	3/24/17
Terrence Jones vs. Oklahoma	11/22/10
DeMarcus Cousins vs. SAM HOUSTON STATE	11/19/09
Michael Kidd-Gilchrist vs. LOUISVILLE	12/31/11
Jamal Murray at Vanderbilt	2/27/16
Terrence Jones vs. AUBURN	1/11/11
Malik Monk vs. FLORIDA	2/25/17
Isaiah Briscoe vs. GEORGIA	1/31/17
Jamal Murray vs. FLORIDA	2/6/16
	Malik Monk vs. UNC Terrence Jones vs. Notre Dame PJ Washington vs. Seton Hall De'Aaron Fox vs. UCLA Terrence Jones vs. Oklahoma DeMarcus Cousins vs. SAM HOUSTON STATE Michael Kidd-Gilchrist vs. LOUISVILLE Jamal Murray at Vanderbilt Terrence Jones vs. AUBURN Malik Monk vs. FLORIDA Isaiah Briscoe vs. GEORGIA

MOST MINUTES WITHOUT A TURNOVER

Mins.	Player vs. Opponent	Date	
44	Darius Miller at Arkansas	2/23/11	
41	Aaron Harrison vs. LSU	2/22/14	
40	Tyler Ulis vs. Duke	11/17/15	
40	Aaron Harrison vs. OLE MISS	1/6/15	
40	Alex Poythress vs. MISSOURI	2/23/13	
39	Nerlens Noel vs. TEXAS A&M	1/12/13	
39	Ryan Harrow at Louisville	12/29/12	
39	Anthony Davis vs. ALABAMA	1/21/12	
39	Michael Kidd-Gilchrist vs. LOUISVILLE	12/31/11	
38	Aaron Harrison at LSU	1/28/14	
38	Patrick Patterson vs. Mississippi State	3/14/10	

MOST BLOCKED SHOTS

Blks.	Player vs. Opponent	Date
12	Nerlens Noel at Ole Miss	1/29/13
9	Willie Cauley-Stein vs. BOISE STATE	12/10/13
9	Willie Cauley-Stein vs. Providence	12/1/13
8	Nerlens Noel at Alabama	1/22/13
8	Anthony Davis at South Carolina	2/4/12
8	Anthony Davis vs. ST. JOHN'S	12/1/11
7	Karl-Anthony Towns vs. VANDERBILT	1/20/15
7	Willie Cauley-Stein vs. EAST MICHIGAN	11/27/13
7	Willie Cauley-Stein vs. MISSOURI	2/23/13
7	Nerlens Noel at Auburn	1/19/13
7	Nerlens Noel vs. TEXAS A&M	1/12/13
7	Nerlens Noel vs. LIPSCOMB	12/15/12
7	Nerlens Noel vs. PORTLAND	12/8/12
7	Anthony Davis vs. Western Kentucky	3/15/12
7	Anthony Davis at Vanderbilt	2/11/12
7	Anthony Davis vs. TENNESSEE	1/31/12
7	Anthony Davis vs. ARKANSAS	1/17/12
7	Anthony Davis vs. SOUTH CAROLINA	1/7/12
7	Anthony Davis vs. Kansas	11/15/11

SEC: 12, Nerlens Noel at Ole Miss, 1/29/13
Postseason: 7, A. Davis vs. Western Kentucky, 3/15/12
SEC Tourney: 6, Anthony Davis vs. LSU, 3/11/12
NCAA Tourney: 7, A. Davis vs. Western Kentucky, 3/15/12
Rupp Arena: 9, Willie Cauley-Stein vs. BOISE STATE, 12/10/13
On the Road: 12, Nerlens Noel at Ole Miss, 1/29/13
SEC Road: 12, Nerlens Noel at Ole Miss, 1/29/13
SEC Road: 12, Nerlens Noel at Ole Miss, 1/29/13
Freshman: 12, Nerlens Noel at Ole Miss, 1/29/13
Sophomore: 9, Willie Cauley-Stein vs. BOISE STATE, 12/10/13
Junior: 4, Willie Cauley-Stein vs. ARKANSAS, 2/28/15
Senior: 6, Josh Harrellson vs. PENN, 1/3/11
Opener: 5, Anthony Davis vs. MARIST, 11/11/11
SEC Opener: 7, A. Davis vs. SOUTH CAROLINA, 1/7/12
**In some cases, the most recent occurrence is listed

MOST STEALS

Stls.	Player vs. Opponent	Date
3	Ashton Hagans vs. North Carolina	12/22/18
õ	Tyler Ulis vs. OLE MISS	1/2/16
õ	Willie Cauley-Stein vs. GEORGIA	1/25/14
õ	Nerlens Noel vs. BAYLOR	12/1/12
5	John Wall vs. UConn	12/9/09
õ	John Wall vs. UNC Asheville	11/30/09
5	Ashton Hagans vs. TEXAS A&M	1/8/19
5	Tyler Herro vs. MONMOUTH	11/28/18
5	Tyler Herro vs. NORTH DAKOTA	11/14/18
5	Shai Gilgeous-Alexander vs. Davidson	3/15/18
5	Malik Monk vs. UCLA	12/3/16
5	Aaron Harrison vs. ARKANSAS	2/28/15
5	Willie Cauley-Stein vs. Texas	12/5/14
5	DeAndre Liggins vs. TENNESSEE	2/8/11
5	Darius Miller at Portland	11/19/10

SEC: 6, Tyler Ulis vs. OLE MISS, 1/2/16
Postseason: 5, Shai Gilgeous-Alexander vs. Davidson, 3/15/18
SEC Tourney: 5, John Wall vs. Mississippi State, 3/14/10
NCAA Tourney: 5, Shai Gilgeous-Alexander vs. Davidson, 3/15/18
Rupp Arena: 6, Tyler Ulis vs. OLE MISS, 1/2/16
On the Road: 5, Darius Miller at Portland, 11/19/10
SEC Road: 3, Fox/Monk at Ole Miss, 12/29/16
Ranked Opp.: 8, Ashton Hagans vs. North Carolina, 12/22/18
Freshman: 8, Ashton Hagans vs. North Carolina, 12/22/18
Sophomore: 6, Tyler Ulis vs. OLE MISS, 1/2/16
Junior: 5, Willie Cauley-Stein vs. TEXAS, 12/5/14
Senior: 4, Knox/Gilgeous-Alexander vs. UTAH VALLEY, 11/10/17
Opener: 4, Knox/Gilgeous-Alexander vs. UTAH VALLEY, 11/10/17
SEC Opener: 6, Tyler Ulis vs. OLE MISS, 1/2/16



TEAM GAME RECORDS CAL ERA

MOST FIELD GOALS			
FGs.	Opponent	Date	
46	MARIST	11/11/11	
44	vs. Arizona State	11/28/16	
44	AUBURN	2/21/15	
42	UIC	11/26/17	
42	LIU BROOKLYN	11/23/12	
41	UT MARTIN	11/25/16	
41	HARTFORD	12/29/09	
40	vs. North Carolina	12/17/16	
40	LAFAYETTE	11/16/12	
38	CLEVELAND STATE	11/23/16	
38	LSU	3/5/16	
38	vs. Wake Forest	3/20/10	

FEWEST FIELD GOALS

FGs.	Opponent	Date
14	at South Carolina	3/1/14
16	vs. Kansas State	3/22/18
16	ALABAMA	3/4/14
17	GEORGIA	12/31/17
17	LOUISVILLE	12/31/11
17	at Auburn	2/12/14
18	vs. LSU	3/9/12
18	vs. Vanderbilt	3/15/13
18	vs. Florida	3/16/14
18	vs. UConn	4/7/14
18	at Texas A&M	1/10/15
18	at South Carolina	1/24/15

MOST FIELD-GOAL ATTEMPTS

FGs.	Opponent	Date
84	vs. Arizona State	11/28/16
80	UCLA	12/3/16
77	ARKANSAS	1/23/10
76	ARKANSAS	2/27/14
75	MARIST	11/11/11
74	at Ole Miss	12/29/16
74	vs. North Carolina	12/17/16
74	UT MARTIN	11/25/16

FEWEST FIELD-GOAL ATTEMPTS

FGS.	Opponent	Date
39	at South Carolina	1/24/15
40	at Robert Morris	3/19/13
41	ALABAMA	1/31/15
41	TENNESSEE	1/31/12
42	vs. Kansas State	3/22/18
42	vs. Alabama	3/10/18
42	FLORIDA	2/15/14
42	vs. Providence	12/1/13
42	vs. LSU	3/9/12
42	vs. Cleveland State	11/24/09

MOST FREE THROWS

FTs.	Opponent	Date
35	vs. Indiana	3/23/12
33	at South Carolina	3/1/14
32	LOUISVILLE	12/31/11
31	MOREHEAD STATE	11/21/12
31	INDIANA	12/11/10
30	vs. Auburn	3/14/15
30	UNC ASHEVILLE	11/8/13
30	vs. Baylor	3/25/12
29	VMI	11/18/18
29	ILLINOIS STATE	11/30/15
29	at North Carolina	12/14/13

FEWEST FREE THROWS

FTs.	Opponent	Date
3	ETSU	11/17/17
4	vs. UConn	4/2/11
4	VANDERBILT	1/23/16
5	vs. Georgia	3/9/18
6	vs. Michigan	3/30/14
6	at Florida	2/12/13

5	at Alabama	1/22/13
5	vs. Princeton	3/17/11

MOST FREE-THROW ATTEMPTS

141031	THE THROW ATT	-1411 13
FTs.	Opponent	Date
48	UNC ASHEVILLE	11/8/13
46	ILLINOIS STATE	11/30/15
44	vs. Baylor	3/25/12
44	INDIANA	12/11/10
43	at North Carolina	12/14/13
43	LOUISVILLE	12/31/11
42	at South Carolina	3/1/14
41	vs. TENNESSEE STATE	11/23/18
41	vs. LSU	3/14/14
41	MOREHEAD STATE	11/21/12

FEWEST FREE-THROW ATTEMPTS

LUULSI	TILL TIMOW AT	I E IVII I S
FTs.	Opponent	Date
6	VANDERBILT	1/23/16
10	vs. Georgia	3/9/18
10	vs. Wisconsin	4/4/15
11	at Louisville	12/29/18
11	at LSU	2/10/15
11	vs. Michigan	3/30/14
11	MISSISSIPPI STATE	2/27/13
11	at Florida	2/12/13
11	at Alabama	1/22/13
11	at Florida	3/4/12
11	GEORGIA	3/1/12
11	FLORIDA	2/7/12
11	vs. Princeton	3/17/11

MOST 3-POINTERS

3s.	Opponent	Date
15	GEORGIA	3/1/12
15	vs.ETSU	3/18/10
14	HARTFORD	12/29/09
13	TEXAS A&M	1/3/17
13	vs. Alabama	3/11/16
13	ETSU	11/12/10
12	UTAH	12/15/18
12	FLORIDA	2/6/16
12	vs. UCLA	12/20/14
12	CHATTANOOGA	12/17/11
12	vs. North Carolina	3/27/11
12	WINTHROP	12/22/10
12	VANDERBILT	1/30/10

FEWEST 3-POINTERS

35.	Opponent	Date
0	vs. Davidson	3/15/18
1	at South Carolina	1/16/18
1	at Vanderbilt	1/10/17
1	Texas	12/5/14
1	LSU	2/22/14
1	vs. LSU	3/9/12
1	Tennessee	1/31/12
1	vs. Alabama	3/12/10

MOST 3-POINT ATTEMPTS

3s.	Opponent	Date
33	CHATTANOOGA	12/17/11
33	vs. ETSU	3/18/10
33	ARKANSAS	1/23/10
32	vs. West Virginia	3/27/10
28	vs. Arizona State	11/28/16
28	at Texas A&M	1/10/15
28	ALABAMA	3/4/14
28	vs. Vanderbilt	3/11/12
28	HARTFORD	12/29/09
27	GEORGIA	3/1/12
27	vs. UConn	4/2/11

FEWEST 3-POINT ATTEMPTS

3s.	Opponent	Date
5	vs. Wisconsin	4/4/15

5	vs. Wisconsin	4/5/14
5	at Tennessee	1/14/12
õ	vs. Davidson	3/15/18
õ	FLORIDA	3/7/15
õ	Vanderbilt	1/20/15
7	at Missouri	1/29/15
7	PROVIDENCE	11/30/14
7	vs. Louisville	3/31/12
7	at Indiana	12/10/11

MOST REBOUNDS

Rebs.	Opponent	Date
59	vs. Arizona State	11/28/16
59	ARKANSAS	1/23/10
57	LOUISVILLE	12/31/11
56	ROBERT MORRIS	11/17/13
54	NJIT	11/14/15

ILVVLJI	KEDOONDS	
Rebs.	Opponent	Date
21	ALABAMA	1/31/15
21	at Tennessee	2/16/13
22	vs. Wisconsin	4/4/15
23	UTAH	12/15/18
24	GEORGIA	2/3/15
24	NORTH CAROLINA	12/13/14
24	TENNESSEE	1/18/14
25	vs. Baylor	12/6/13
25	at Robert Morris	3/19/13

MOST OFFENSIVE REBOUNDS

Rebs.	Opponent	Date
26	ARKANSAS	2/27/14
24	GRAND CANYON	11/14/14
24	vs. West Virginia	3/27/10
22	NJIT	11/14/15
22	at Auburn	2/2/14
22	ARKANSAS	1/23/10
21	at West Virginia	1/27/18
21	VALPARAISO	12/7/16
21	COLUMBIA	12/10/14
21	at South Carolina	3/1/14
21	BAYLOR	12/1/12
21	at Indiana	12/12/09

FEWEST OFFENSIVE REBOUNDS

Rebs.	Opponent	Date
1	vs. Alabama	3/10/18
3	at South Carolina	1/24/14
5	GEORGIA	2/3/15
5	ALABAMA	1/31/15
5	MISSISSIPPI STATE	2/15/11
5	GEORGIA	1/29/11

MOST DEFENSIVE REBOUNDS

Opponent	Date
vs. Arizona State	11/28/16
ROBERT MORRIS	11/17/13
EASTERN MICHIGAN	1/2/13
TROY	11/20/17
vs. Hampton	3/19/15
EASTERN KENTUCKY	12/7/14
vs. Cleveland State	11/24/09
at Texas A&M	1/10/15
LOUISVILLE	12/31/11
ARKANSAS	1/23/10
	vs. Arizona State ROBERT MORRIS EASTERN MICHIGAN TROY vs. Hampton EASTERN KENTUCKY vs. Cleveland State at Texas A&M LOUISVILLE

FEWEST DEFENSIVE REBOUNDS

Rebs.	Opponent	Date
9	at Tennessee	2/16/13
13	NORTH CAROLINA	12/13/14
15	vs. Baylor	12/6/13
15	at Alabama	1/18/11
16	UTAH	12/15/18
16	vs. Wisconsin	4/4/15
16	ALABAMA	1/31/15

.6	TEXAS A&M	1/12/13
.6	at Auburn	1/11/12
.6	vs. UConn	11/24/10

MOST ASSISTS

Assts.	Opponent	Date
33	vs. Arizona State	11/28/16
30	HARTFORD	12/29/09
28	LIU BROOKLYN	11/23/12
28	vs. UNC Asheville	11/30/09
25	CLEVELAND STATE	11/23/16
25	AUBURN	2/21/15
25	vs. UCLA	12/20/14
24	vs. North Carolina	12/22/18
24	at Ole Miss	12/29/16
24	UT MARTIN	11/25/16
24	BOSTON	11/21/14
24	MARIST	11/11/11
24	vs. ETSU	3/18/10

FEWEST ASSISTS

Assts.	Opponent	Date
5	LSU	2/22/14
6	vs. Kansas State	3/22/18
6	at Florida	3/3/18
6	VANDERBILT	3/1/11

MOST TURNOVERS

TOs.	Opponent	Date
24	MOREHEAD STATE	11/13/09
23	SAM HOUSTON STATE	11/19/09
22	ETSU	11/17/17
21	LOUISVILLE	12/31/11
21	vs. Old Dominion	11/20/11
21	NORTH CAROLINA	12/5/09
20	EASTERN MICHIGAN	11/27/13
20	ALBANY	11/13/15
20	vs. Cleveland State	11/24/09

FEWEST TURNOVERS

Os.	Opponent	Date
	at Georgia	3/3/15
	at South Carolina	2/4/12
	ALABAMA	2/23/16
	COLUMBIA	12/10/14
	vs. Wisconsin	4/5/14
	PORTLAND	11/26/11
	vs. Georgia	3/9/18
	vs. Georgia	3/12/16
	at Vanderbilt	2/27/16
	ALABAMA	1/31/15

MOST BLOCKS

Blks.	Opponent	Date
18	ST. JOHN'S	12/1/11
15	vs. Stony Brook	3/17/16
14	at Georgia	3/3/10
13	vs. UCLA	12/20/14
13	at Ole Miss	1/29/13
13	ARKANSAS	1/17/12
13	vs. Kansas	11/15/11
13	MARIST	11/11/11

FEWEST BLOCKS

lks.	Opponent	Date
	at Alabama	1/5/19
	vs. Georgia	3/9/18
	at Vanderbilt	1/10/17
	vs. Alabama	3/11/16
	at LSU	1/5/16
	WRIGHT STATE	11/20/15
	ALABAMA	1/31/15
	at Missouri	1/29/15
	vs. Wisconsin	4/5/14
	at Florida	3/8/14



TEAM GAME RECORDS CAL ERA

MOST STEALS

Stls.	Opponent	Date
15	LAFAYETTE	11/16/12
13	OLE MISS	1/2/16
13	vs. UConn	12/9/09
12	vs. North Carolina	12/22/18
12	NORTH DAKOTA	11/14/18
12	STEPHEN F. AUSTIN	11/11/16
12	BOSTON	11/24/15
12	NORTH CAROLINA	12/13/14
12	PROVIDENCE	11/30/14
12	LIPSCOMB	12/15/12
12	PORTLAND	11/26/11
12	vs. Cornell	3/25/10
12	GEORGIA	1/9/10
12	vs. UNC Asheville	11/30/09

FEWEST STEALS

Stls.	Opponent	Date
0	vs. Baylor	12/6/13
1	vs. Duke	11/7/18
1	at West Virginia	1/27/18
1	vs. Michigan State	11/12/13
1	at Robert Morris	3/19/13
1	vs. West Virginia	3/19/11
1	FLORIDA	2/26/11

MOST PERSONAL FOULS

FIs.	Opponent	Date
33	at Kansas	1/30/16
32	at South Carolina	1/16/18
31	at Arkansas	1/14/14
31	at North Carolina	12/14/13
29	at Missouri	2/3/18
29	at South Carolina	3/1/14
28	VANDERBILT	1/30/10

FEWEST PERSONAL FOULS

1131	Орронене	Dute
7	HARTFORD	12/29/09
8	MONTANA STATE	11/23/14
8	LAFAYETTE	11/16/12
8	vs. Florida	3/10/12
8	vs. Princeton	3/17/11
8	WINTHROP	12/22/10
8	DREXEL	12/21/09
8	vs. UNC Asheville	11/30/09

Date

HIGHEST FIELD-GOAL PCT.

Pct.	Opponent	Date
.677	LIU BROOKLYN	11/23/12
.667	UIC	11/26/17
.647	AUBURN	2/21/15
.645	LAFAYETTE	11/16/12
.643	vs. Alabama	3/10/18
.643	vs. Providence	12/1/13
.614	SOUTH CAROLINA	2/5/13
.613	MARIST	11/11/11
.603	vs. Wake Forest	3/20/10
.603	HARTFORD	12/29/09

LOWEST FIELD-GOAL PCT.

Pct.	Opponent	Date
	- ''	
.269	at South Carolina	3/1/14
.281	at Texas A&M	1/10/15
.296	BAYLOR	12/1/12
.298	LOUISVILLE	12/31/11
.309	at Auburn	2/12/14
.313	at Missouri	2/3/18
.315	GEORGIA	12/31/17
.327	ALABAMA	3/4/14
.339	vs. UConn	4/2/11
.342	ARKANSAS	2/27/14

HIGHEST FREE-THROW PCT.

		. •
Pct.	Opponent	Date
1.000	FLORIDA	2/7/12
1.000	AUSTIN PEAY	12/19/09
.958	TENNESSEE	1/18/14
.955	at Florida	2/7/15
.946	vs. Indiana	3/23/12
.923	at Mississippi State	2/25/15
.913	TEXAS A&M	1/8/19
.900	vs. Wisconsin	4/4/15
.900	at Ole Miss	2/18/14
.895	DREXEL	12/21/09
min 10 atte	mpts	

LOWEST FREE-THROW PCT.

Pct.	Opponent	Date
.200	ETSU	11/17/17
.333	vs. UConn	4/2/11
.391	ETSU	11/12/10
.412	vs. Wake Forest	3/20/10
.435	at Vanderbilt	2/27/16
.471	at Texas A&M	2/10/18
.471	PROVIDENCE	11/30/14
.478	at Louisville	12/29/12
min 10 atte	mpts	

HIGHEST 3-POINT PCT.

Pct.	Opponent	Date
.700	at Florida	3/1/16
.692	DREXEL	12/21/09
.667	vs. Alabama	3/10/18
.667	AUSTIN PEAY	12/19/09
.636	vs. Michigan	3/30/14
.625	MISSOURI	2/24/18
.625	BOSTON	11/30/10
.600	FLORIDA	2/6/16
.600	FLORIDA	2/7/12
.591	vs. Alabama	3/11/16
min 10 at	tempts	

LOWEST 3-POINT PCT.

Pct.	Opponent	Date
.000	vs. Davidson	3/15/18
.077	vs. Alabama	3/12/10
.083	TEXAS	12/5/14
.091	at South Carolina	1/16/18
.091	at Tennessee	2/27/10
.100	at Missouri	2/3/18
.100	TENNESSEE	1/31/12
.111	at Vanderbilt	1/10/17
.118	COLUMBIA	12/10/14
.125	vs. LSU	3/9/12
.125	vs. West Virginia	3/27/10
.125	vs. Cornell	3/25/10
min 10 at	tempts	

HIGHEST REBOUND MARGIN

Margin	Opponent	Date
+31	NJIT	11/14/15
+30	NORTH DAKOTA	11/14/18
+30	GRAND CANYON	11/14/14
+29	SOUTHERN ILLINOIS	11/9/18
+28	NKU	11/10/13
+27	vs. Little Rock	1/3/12
+26	vs. Arizona State	11/28/16
+26	LOUISVILLE	12/31/11
+25	EASTERN KENTUCKY	12/9/15
+25	EASTERN MICHIGAN	1/2/13
+25	at Indiana	12/12/09

LOWEST REBOUND MARGIN

Margin	Opponent	Date
-25	at Florida	2/4/1 7
-18	at Tennessee	2/16/13
-16	vs. Baylor	12/6/13
-16	vs. Maryland	11/9/12

15	TENNESSEE	1/18/14
14	at LSU	1/5/16
12	vs. Wisconsin	4/4/15
12	GEORGIA	2/3/15
12	at South Carolina	1/24/14
12	vs. Alabama	3/12/10
11	at Kansas	1/30/16
11	TEXAS	12/5/14

VICTORY MARGINS

Margin (Score)	Opponent	Date
+58 (86-28)	MONTANA STATE	11/13/14
+52 (101-49)	LAFAYETTE	11/16/12
+50 (108-58)	MARIST	11/11/11
+49 (86-37)	MISSOUI	1/13/15
+48 (92-44)	UT ARLINGTON	11/25/14
+48 (88-40)	RADFORD	11/23/11
+46 (90-44)	MONMOUTH	11/28/18
+46 (115-69)	vs. Arizona State	11/28/16
+44 (88-44)	DREXEL	12/21/09
+43 (104-61)	HARTFORD	12/29/09

VICTORY MARGIN IN RUPP ARENA

Margin (Score)	Opponent	Date
+58 (86-28)	MONTANA STATE	11/13/14
+52 (101-49)	LAFAYETTE	11/16/12
+50 (108-58)	MARIST	11/11/11
+49 (86-37)	MISSOURI	1/13/15
+48 (92-44)	UT ARLINGTON	11/25/14
+48 (88-40)	RADFORD	11/23/11
+46 (90-44)	MONMOUTH	11/28/18
+44 (88-44)	DREXEL	12/21/09
+43 (104-61)	HARTFORD	12/29/09
+42 (100-58)	TEXAS A&M	1/3/17

VICTORY MARGIN IN SEC PLAY

Margin (Score)	Opponent	Date
+49 (86-37)	MISSOURI	1/13/15
+42 (100-58)	TEXAS A&M	1/3/17
+38 (82-44)	LSU	1/15/11
+35 (110-75)	AUBURN	2/21/15
+34 (82-48)	GEORGIA	2/9/16
+34 (88-54)	MISSOURI	1/27/16
+34 (77-43)	SOUTH CAROLINA	2/14/15
+34 (86-52)	at South Carolina	2/4/12
+31 (90-59)	SOUTH CAROLINA	2/19/11
+31 (101-70)	ARKANSAS	1/23/10
+30 (43-36)	MISSISSIPPI STATE	2/27/13
+30 (79-49)	GEORGIA	3/1/12

VICTORY MARGIN ON THE ROAD

iviargin (Score)	Opponent	Date
+34 (86-52)	at South Carolina	2/4/12
+31 (79-48)	at Portland	11/19/10
+27 (89-62)	at South Carolina	2/13/16
+26 (81-55)	at LSU	2/6/10
+24 (74-50)	at LSU	1/28/12
+23 (99-76)	at Ole Miss	12/29/16
+22 (70-48)	at Alabama	1/17/15
+22 (75-53)	at Auburn	1/19/13
+18 (74-56)	at Mississippi State	2/25/15
+18 (66-48)	at Tennessee	2/17/15
+17 (90-73)	at Indiana	12/12/09

VICTORY MARGIN AT A NEUTRAL SITE Date

Margin (Score)	Opponent	Date
+46 (115-69)	vs. Arizona State	11/28/16
+39 (78-39)	vs. West Virginia	3/26/15
+39 (83-44)	vs. UCLA	12/20/14
+38 (85-47)	vs. Penn State	11/19/11
+32 (72-40)	vs. Kansas	11/18/14
+30 (90-60)	vs. Wake Forest	3/20/10
+29 (100-71)	vs. ETSU	3/18/10
+29 (74-45)	vs. Tennessee	3/13/10
+28 (85-57)	vs. Stony Brook	3/17/16

26 (85-59) vs. Alabama 3/11/16

VICTORY MARGIN ON THE ROAD IN THE SEC

Margin (Score)	Opponent	Date
+34 (86-52)	at South Carolina	2/4/12
+27 (89-62)	at South Carolina	2/13/16
+26 (81-55)	at LSU	2/6/10
+24 (74-50)	at LSU	1/28/12
+23)99-76)	at Ole Miss	12/29/16
+22 (70-48)	at Alabama	1/17/15
+22 (75-53)	at Auburn	1/19/13
+18 (74-56)	at Mississippi State	2/25/15
+18 (66-48)	at Tennessee	2/17/15
+16 (77-61)	at Alabama	1/9/16
+16 (69-53)	at Missouri	1/29/15

VICTORY MARGIN IN THE SEC TOURNAMENT

Margin (Score)	Opponent	Date
+29 (74-45)	vs. Tennessee	3/13/10
+26 (85-59)	vs. Alabama	3/11/16
+24 (91-67)	vs. Auburn	3/14/15
+23 (86-63)	vs. Alabama	3/10/18
+18 (85-67)	vs. LSU	3/14/14
+17 (82-65)	vs. Arkansas	3/12/17
+16 (70-54)	vs. Florida	3/13/11
+15 (78-63)	vs. Arkansas	3/15/15
+15 (64-49)	vs. Florida	3/13/15
+14 (72-58)	vs. Alabama	3/12/11

VICTORY MARGIN IN THE NCAA TOURNAMENT

Margin (Score)	Opponent	Date
+39 (78-39)	vs. West Virginia	3/26/15
+30 (90-60)	vs. Wake Forest	3/20/10
+29 (100-71)	vs. ETSU	3/18/10
+28 (85-57)	vs. Stony Brook	3/17/16
+23 (79-56)	vs. Hampton	3/19/15
+20 (95-75)	vs. Buffalo	3/17/18
+17 (62-45)	vs. Cornell	3/25/10
+16 (87-71)	vs. Iowa State	3/17/12
+15 (81-66)	vs. Western Kentucky	3/15/12
+13 (64-51)	vs. Cincinnati	3/21/15
+12 (82-70)	vs. Baylor	3/25/12
+12 (102-90)	vs. Indiana	3/23/12





Freshman | Guard | 6-3 | 192 lbs | Cartersville, Ga. | Newton

™ @H23Ash

ashton.hagans

2018-19 SEASON/CAREER HIGHS

Points Season

18, vs. TEXAS A&M (1/8/19) 18, vs. TEXAS A&M (1/8/19)

Career Rebounds

Season 4, vs. North Carolina (12/22/18) Career 4, vs. North Carolina (12/22/18)

Field Goals

Season 5, 2x, last at Alabama (1/5/19) Career 5, 2x, last at Alabama (1/5/19)

Field Goals Attempted

Season 11, at Louisville (12/29/18) Career 11, at Louisville (12/29/18)

3-Point Field Goals

Season 1, vs. MONMOUTH (11/28/18)
Career 1, vs. MONMOUTH (11/28/18)

3-Point Field Goals Attempted

Season 2, 2x, last vs. Seton Hall (12/8/18) Career 2, 2x, last vs. Seton Hall (12/8/18)

Free Throws

Season 10, vs. TEXAS A&M (1/8/19) Career 10, vs. TEXAS A&M (1/8/19)

Free Throws Attempted

Season 11, vs. TEXAS A&M (1/8/19) Career 11, vs. TEXAS A&M (1/8/19)

Assists

Season 7, vs. UTAH (12/15/18) Career 7, vs. UTAH (12/15/18)

Steals

Season 8, vs. North Carolina (12/22/18) Career 8, vs. North Carolina (12/22/18)

Blocked Shots

Season 2, vs. VMI (11/18/18) Career 2, vs. VMI (11/18/18)

Minutes Played

Season 33, at Alabama (1/5/19) Career 33, at Alabama (1/5/19)

MISCELLANEOUS Dunks	2018-19	CAREER 1
Double-Figure		
Scoring Games	3	3
Double-Figure		
Rebounding Games	0	0
Games With		
Double-Double	0	0
Games Led UK		
in Scoring	0	0
Games Led UK		
in Rebounding	0	0
Games Led UK		
in Assists	9	9
Games Led UK		
in Steals	6	6
Games Led UK		
in Blocks	1	1
Games With		
3+ Assists	11	11
Games With		
3+ Blocks	0	0
Games With		
3+ Steals	5	5
Games With		
3+ 3-Pointers	0	0

• Pronunciation: HAY-gens

• Scored a career high in the last three games, highlighted by an 18-point game vs. Texas A&M

• Made a career-high 10 free throws on 11 attempts vs. the Aggies to go along with five assists and five steals

- Leads UK with 29 steals
- Leads team with 48 total assists, including three or more in his last eight games
- SEC Freshman of the Week on Dec. 24
- Tied Rajon Rondo and Wayne Turner's school record with eight steals against North Carolina
- Also posted seven points, career high-four boards and three assists in 31 minutes vs. UNC
- Dished out a career-high seven assists with just one turnover in 23 minutes vs. Utah
- Considered UK's best on-ball defender
- Forewent his final year of high school eligibility and enrolled at UK a year early
- Swept the major awards in the state of Georgia, winning both the Gatorade Georgia Player of the Year and the Mr. Georgia Basketball honor as a junior
- Averaged 20.2 points, 10.7 assists, 7.6 assists, 3.6 steals while leading Newton to 7A state semifinals
- Rated as the No. 12 overall player in the final Rivals rankings and No. 13 by 247 Sports. ESPN ranked him No. 20 overall
- Consensus top three point guard in class of 2018

Birthday: July 8

Parents: Monica Wheeler and

Marvin Hagans

Major: Undeclared/exploratory studies in agriculture

Off the court he likes to ...

Chill with teammates, play NBA2K, watch highlights, go out to eat and sleep

Did you know ...

He won a football little league state championship as a kid and is a cousin to former NFL player Ronnie Brown



_		
Lame-Ki	/-Lame s	Statistics

				Tota	al I	3-Point	ers I	Free th	rows		Rebou	nds	ı							
Opponent	Date	qs	min	fg-fga	pct	3fg-fga	pct	ft-fta	pct	off	def	tot	avq	pf	а	t/o	blk	stl	pts	avq
vs #4/3 Duke	11/6/18	*	20	1-3	.333	0-1	.000	0-0	.000	0	1	1	1.0	4	4	3	0	0	2	2.0
SOUTHERN ILLINOIS	11/9/18		13	0-0	.000	0-0	.000	0-0	.000	0	0	0	0.5	3	3	2	0	0	0	1.0
NORTH DAKOTA	11/14/18		16	1-3	.333	0-1	.000	0-0	.000	1	1	2	1.0	0	1	2	0	1	2	1.3
VMI	11/18/18		21	2-3	.667	0-0	.000	1-2	.500	0	1	1	1.0	1	4	0	2	2	5	2.3
WINTHROP	11/21/18		16	1-1	1.000	0-0	.000	0-0	.000	1	1	2	1.2	2	1	3	0	1	2	2.2
TENNESSEE STATE	11/23/18		12	1-4	.250	0-1	.000	0-0	.000	0	0	0	1.0	0	1	1	0	0	2	2.2
MONMOUTH	11/28/18		20	2-3	.667	1-2	.500	2-2	1.000	0	2	2	1.1	1	3	2	0	1	7	2.9
UNCG	12/1/18		28	1-3	.333	0-0	.000	3-3	1.000	0	2	2	1.3	2	3	2	1	3	5	3.1
vs Seton Hall	12/8/18	*	30	3-7	.429	0-2	.000	2-3	.667	1	0	1	1.2	3	4	1	0	1	8	3.7
UTAH	12/15/18	*	23	1-7	.143	0-0	.000	0-0	.000	0	0	0	1.1	1	7	2	0	1	2	3.5
vs #9/10 North Carolina	12/22/18	*	31	2-6	.333	0-0	.000	3-4	.750	1	3	4	1.4	3	3	5	1	8	7	3.8
at RV/RV Louisville	12/29/18	*	24	5-11	.455	0-1	.000	1-2	.500	2	0	2	1.4	3	3	1	0	3	11	4.4
at Alabama	1/5/19	*	33	5-10	.500	0-0	.000	2-2	1.000	1	2	3	1.5	2	6	2	0	3	12	5.0
TEXAS A&M	01/8/19	*	30	4-6	.667	0-1	.000	10-11	.909	0	1	1	1.5	1	5	1	0	5	18	5.9
Totals		7	317	29-67	.433	1-9	.111	24-29	.828	7	14	21	1.5	26	48	27	4	29	83	5.9

Games played: 14 Minutes/game: 22.6 Points/game: 5.9 FG Pct: 43.3 3FG Pct: 11.1 FT Pct: 82.8 Rebounds/game: 1.5 Assists/game: 3.4 Turnovers/game: 1.9 Assist/turnover ratio: 1.8 Steals/game: 2.1 Blocks/game: 0.3

	Career Statistics															
Year	GP-GS	Min-Avg	FG-FGA	Pct	3FG-FGA	Pct	FT-FTA	Pct	Off-Def-Tot-Avg	PF-FO	Ast	то	Blk	Stl	Pts	Avg
2018-19	14-7	317-22.6	29-67	.433	1-9	.111	24-29	.828	7-14-21-1.5	26-0	48	27	4	29	83	5.9
TOTAL	14-7	317-22.6	29-67	.433	1-9	.111	24-29	.828	7-14-21-1.5	26-0	48	27	4	29	83	5.9





Freshman | Guard | 6-6 | 211 lbs | South Hill, Va. | Oak Hill Academy

@keldonjohnson

2018-19 SEASON/CAREER HIGHS

Points

Season 27, vs. TENNESSEE STATE (11/23/18) Career 27, vs. TENNESSEE STATE (11/23/18)

Rebounds

Season 11, vs. UNCG (12/1/18) Career 11, vs. UNCG (12/1/18)

Field Goals

Season 8, 2x, last vs. UTAH (12/15/18) Career 8, 2X, last vs. UTAH (12/15/18)

Field Goals Attempted

Season 16, vs. Duke (11/6/18) Career 16, vs. Duke (11/6/18)

3-Point Field Goals

Season 4, vs. North Carolina (12/22/18) Career 4, vs. North Carolina (12/22/18)

3-Point Field Goals Attempted

Season 7, 2x last vs. North Carolina (12/22/18)
Career 7, 2x last vs. North Carolina (12/22/18)

Free Throws

Season 13, vs. TENNESSEE STATE (11/23/18))
Career 13, vs. TENNESSEE STATE (11/23/18)

Free Throws Attempted

Season 18, vs. TENNESSEE STATE (11/23/18) Career 18, vs. TENNESSEE STATE (11/23/18)

Assists

Season 4, at Alabama (1/5/19) Career 4, at Alabama (1/5/19)

Steals

Season 3, 2x, last at Alabama (1/5/19) Career 3, 2x, last at Alabama (1/5/19)

Blocked Shots

Season 1, vs. Duke (11/6/18) Career 1, vs. Duke (11/6/18)

Minutes Played

Season 43, vs. Seton Hall (12/8/18) Career 43, vs. Seton Hall (12/8/18)

MISCELLANEOUS	2018-19	CAREER
Dunks	9	9
Double-Figure		
Scoring Games	12	12
Double-Figure		
Rebounding Games	2	2
Games With		
Double-Double	2	2
Games Led UK		
in Scoring	5	5
Games Led UK		
in Rebounding	3	3
Games Led UK		
in Assists	0	0
Games Led UK		
in Steals	2	2
Games Led UK		
in Blocks	0	0
Games With		
3+ Assists	2	2
Games With		
3+ Blocks	0	0
Games With		
3+ Steals	2	2
Games With		
3+ 3-Pointers	2	2

- Only freshman in the country averaging at least 15 points per game, shooting at least 50
 percent from the field, at least 39 percent from 3-point range and made at least 15 3s
- Averaging a team-best 15.6 points while shooting 50.7 percent from the floor
 - Scored in double figures in 12 of 14 games and 20 or more in a team-high-tying four games
 - Second on the team with 20 3-pointers and is shooting 39.2 percent from 3
- Hit a buzzer-beater half-court shot to force overtime against Seton Hall
- Posted 24 points on 8-of-9 shooting with a career-high six 3-pointers vs. Utah
- Scored a career-high 27 points vs. Tennessee State and made 13 shots from the foul line
- The 13 free throws are tied for the second most by a UK player under John Calipari
- Posted two double-doubles
- His 23 points vs. Duke were tied for the fifth most in a debut in program history
- On the midseason watch list for the John R. Wooden Award and the preseason list for the Naismith Trophy
- Named to the Naismith Memorial Basketball Hall of Fame's Julius Erving Award watch list (best small forward)
- Averaged 12.8 points and 4.2 rebounds per game in six exhibition games while shooting at a 53.8-percent clip
- Averaged 22.1 points, 6.8 boards and 4.4 assists per game for Oak Hill Academy
- Virginia Gatorade High School Player of the Year
- Led his Boo Williams (Va.) AAU team to the semifinals of the Peach Jam

Birthday: Oct. 11

Parents: Rochelle and Chris **Major:** Undeclared/exploratory studies in agriculture

Off the court he likes to ...

Play Fortnite, hang out with friends, spend time with family, fish and go to amusement parks

Did you know ...

He was a member of the National Honor Society in high school and he wishes he had the talent to dance well



Game-By-Game Statistics

				Tota		3-Poin	ters	Free th	rows		Rebou	nds								
Opponent	Date	gs	min	fg-fga	pct	3fg-fga	pct	ft-fta	pct	off	def	tot	avg	pf	а	t/o	blk	stl	pts	avg
vs #4/3 Duke	11/6/18	*	30	8-16	.500	1-3	.333	6-10	.600	1	3	4	4.0	3	2	0	1	1	23	23.0
SOUTHERN ILLINOIS	11/9/18	*	32	5-10	.500	0-3	.000	5-7	.714	0	4	4	4.0	1	2	3	0	1	15	19.0
NORTH DAKOTA	11/14/18	*	34	3-4	.750	0-0	.000	6-8	.750	3	7	10	6.0	2	1	0	0	0	12	16.7
VMI	11/18/18	*	25	4-8	.500	1-2	.500	0-0	.000	2	1	3	5.3	2	2	1	0	1	9	14.8
WINTHROP	11/21/18	*	26	4-10	.400	2-5	.400	3-6	.500	1	6	7	5.6	2	1	2	0	1	13	14.4
TENNESSEE STATE	11/23/18	*	35	7-15	.467	0-2	.000	13-18	.722	3	4	7	5.8	4	0	2	0	0	27	16.5
MONMOUTH	11/28/18	*	31	5-9	.556	1-3	.333	4-5	.800	0	3	3	5.4	1	2	4	0	0	15	16.3
UNCG	12/1/18	*	31	4-7	.571	1-1	1.000	4-6	.667	2	9	11	6.1	1	2	2	0	1	13	15.9
vs Seton Hall	12/8/18	*	43	4-9	.444	2-6	.333	0-0	.000	1	4	5	6.0	3	1	3	0	0	10	15.2
UTAH	12/15/18	*	33	8-9	.889	6-7	.857	2-2	1.000	0	2	2	5.6	2	0	2	0	1	24	16.1
vs #9/10 North Carolina	12/22/18	*	23	7-11	.636	4-7	.571	3-4	.750	0	3	3	5.4	5	3	1	0	3	21	16.5
at RV/RV Louisville	12/29/18	*	34	5-13	.385	1-5	.200	4-4	1.000	1	6	7	5.5	2	2	2	0	1	15	16.4
at Alabama	1/5/19	*	30	5-10	.500	1-3	.333	2-2	1.000	1	6	7	5.6	3	4	1	0	3	13	16.2
TEXAS A&M	01/8/19	*	27	2-9	.222	0-4	.000	4-4	1.000	2	4	6	5.6	1	2	4	0	0	8	15.6
Totals		14	434	71-140	.507	20-51	.392	56-76	.737	17	62	79	5.6	32	24	27	1	13	218	15.6

Games played: 14 Minutes/game: 31.0 Points/game: 15.6 FG Pct: 50.7 3FG Pct: 39.2 FT Pct: 73.7 Rebounds/game: 5.6 Assists/game: 1.7 Turnovers/game: 1.9 Assist/turnover ratio: 0.9 Steals/game: 0.9 Blocks/game: 0.1

	Career Statistics															
Year	GP-GS	Min-Avg	FG-FGA	Pct	3FG-FGA	Pct	FT-FTA	Pct	Off-Def-Tot-Avg	PF-FO	Ast	то	Blk	Stl	Pts	Avg
2018-19	14-14	434-31.0	71-140	.507	20-51	.392	56-76	.737	17-62-79-5.6	32-1	24	27	1	13	218	15.6
TOTAL	14-14	434-31.0	71-140	.507	20-51	.392	56-76	.737	17-62-79-5.6	32-1	24	27	1	13	218	15.6





Sophomore | Forward | 6-11 | 240 lbs | Kingston, Jamaica | Patrick School

@iamnickrichards

@ mickrichards_

aiamnickrichards

2018-19 SEASON/CAREER HIGHS

Points

Season 10. vs. WINTHROP (11/21/18) 25, vs. FORT WAYNE (11/22/17) Career

Rebounds

19, vs. SOUTHERN ILLINOIS (11/9/18) Season Career 19, vs. SOUTHERN ILLINOIS (11/9/18)

Field Goals

4. vs. WINTHROP (11/21/18) Season Career 9, vs. FORT WAYNE (11/22/17)

Field Goals Attempted

Season 8. vs. SOUTHERN ILLINOIS (11/9/18) 10, vs. FORT WAYNE (11/22/17) Career

3-Point Field Goals Season

Career

3-Point Field Goals Attempted

Season Career Free Throws

Season

2. 3x. last vs. MONMOUTH (11/28/18) 7, vs. FORT WAYNE (11/22/17) Career

Free Throws Attempted

Season 3. vs. SOUTHERN ILLINOIS (11/9/18) 7, 2x, last vs. VANDERBILT (1/30/18) Career

Assists

Season 2, at Alabama (1/5/19) 2, 2x, last at Alabama (1/5/19) Career

Steals Season

1, 3x, last vs. OLE MISS (2/28/18) Career

Blocked Shots

3. 2x. last vs. MONMOUTH (11/28/18) Season Career 3, 6x, last vs. MONMOUTH (11/28/18)

Minutes Played

27.vs. SOUTHERN ILLINOIS (11/9/18) Season 27, vs. SOUTHERN ILLINOIS (11/9/18) Career

MISCELLANEOUS	2018-19	CAREER	
Dunks	9	37	
Double-Figure			
Scoring Games	1	8	
Double-Figure			
Rebounding Games	1	2	
Games With			
Double-Double	0	1	
Games Led UK			
in Scoring	0	1	
Games Led UK			
in Rebounding	1	9	
Games Led UK			
in Assists	0	0	
Games Led UK			
in Steals	0	0	
Games Led UK			
in Blocks	8	20	
Games With			
3+ Assists	0	0	
Games With			
3+ Blocks	2	6	
Games With			
3+ Steals	0	0	
Games With			
3+ 3-Pointers	0	0	

• Leads the team with 19 blocks

- Grabbed six rebounds and blocked two shots in 10 minutes vs. North Carolina
- Scored 10 points, including six of UK's first 11 in the second half, in the win over Winthrop
- Scored six points and had a career-high-tying three blocks in win over Monmouth
- Played one of the best games of his career vs. Southern Illinois with eight points, a career-high 19 rebounds and a career-high-tying three blocks
- The 19 rebounds were the most by a UK player since Michael Kidd-Gilchrist hauled in 19 boards vs. Louisville on Dec. 31, 2011. The 19 rebounds also matched SIU's team total
- Named to the Naismith Memorial Basketball Hall of Fame's Kareem Abdul Jabbar Award preseason watch list (best center)
- Averaged 11.5 points, 5.2 rebounds with a team-hightying 10 blocks in the six exhibition games
- · Scored in double figures seven times during his freshman season and started all 37 games
- Averaged 5.1 points, 4.4 rebounds and 0.9 blocks per game a season ago
- Finished second on the team in blocks with 33 and fourth in total rebounds with 163
- Recorded a double-double (25 points, 15 rebounds) vs. Fort Wayne
- Became the third UK player in the Calipari era with 25 points and 15 rebounds in a game (Terrence Jones vs. Notre Dame, 12/8/10); DeMarcus Cousins vs. Sam Houston State, 11/19/09)
- Has the top wingspan on the team at 7-foot-5

Birthday: Nov. 29 Mother: Marion Tenn Major: Undeclared/exploratory studies in agriculture

Off the court he likes to ...

Play FIFA (video game), shop for sneakers, shop for clothes, watch movies, and hang out with friends and family

Did you know ...

He's the second UK player to hail from the Patrick School, joining Michael Kidd-Gilchrist. He's also a soccer enthusiast



Game-By-Game St	atistics

				Tot	al	3-Poin	ters	Free th	nrows		Rebou	nds								
Opponent	Date	gs	min	fg-fga	pct	3fg-fga	pct	ft-fta	pct	off	def	tot	avg	pf	а	t/o	blk	stl	pts	avg
vs #4/3 Duke	11/6/18		13	0-1	.000	0-0	.000	0-0	.000	0	2	2	2.0	3	0	3	1	0	0	0.0
SOUTHERN ILLINOIS	11/9/18		27	3-8	.375	0-0	.000	2-3	.667	9	10	19	10.5	2	1	3	3	0	8	4.0
NORTH DAKOTA	11/14/18		16	1-2	.500	0-0	.000	0-0	.000	1	1	2	7.7	5	0	2	2	0	2	3.3
VMI	11/18/18		8	3-3	1.000	0-0	.000	0-0	.000	1	1	2	6.3	1	0	0	0	0	6	4.0
WINTHROP	11/21/18	*	12	4-4	1.000	0-0	.000	2-2	1.000	1	0	1	5.2	2	0	2	2	0	10	5.2
TENNESSEE STATE	11/23/18	*	10	1-1	1.000	0-0	.000	0-0	.000	0	1	1	4.5	2	0	0	0	0	2	4.7
MONMOUTH	11/28/18		9	2-3	.667	0-0	.000	2-2	1.000	2	0	2	4.1	3	0	0	3	0	6	4.9
UNCG	12/1/18		1	0-0	.000	0-0	.000	0-0	.000	0	0	0	3.6	1	0	1	1	0	0	4.3
vs Seton Hall	12/8/18		12	1-2	.500	0-0	.000	1-2	.500	2	3	5	3.8	1	0	0	0	0	3	4.1
UTAH	12/15/18		12	0-0	.000	0-0	.000	0-0	.000	0	2	2	3.6	3	0	0	1	0	0	3.7
vs #9/10 North Carolina	12/22/18		10	1-2	.500	0-0	.000	0-0	.000	1	5	6	3.8	1	0	0	2	0	2	3.5
at RV/RV Louisville	12/29/18		7	0-0	.000	0-0	.000	0-0	.000	2	1	3	3.8	1	0	0	1	0	0	3.3
at Alabama	1/5/19		13	0-1	.000	0-0	.000	1-2	.500	2	1	3	3.7	0	2	0	1	0	1	3.1
TEXAS A&M	01/8/19		11	2-2	1.000	0-0	.000	1-1	1.000	0	1	1	3.5	2	0	0	2	0	5	3.2
Totals		2	161	18_29	621	0-0	000	9_12	750	21	28	49	3.5	27	3	11	19	Λ	45	32

Games played: 14 Minutes/game: 11.5 Points/game: 3.2 FG Pct: 62.1 FT Pct: 75.0

Rebounds/game: 3.5 Assists/game: 0.2 Turnovers/game: 0.8 Assist/turnover ratio: 0.3 Blocks/game: 1.4

	Career Statistics															
Year	GP-GS	Min-Avg	FG-FGA	Pct	3FG-FGA	Pct	FT-FTA	Pct	Off-Def-Tot-Avg	PF-FO	Ast	TO	Blk	Stl	Pts	Avg
2017-18	37-37	543-14.7	69-112	.616	0-0	.000	51-71	.718	55-108-163-4.4	76-1	9	26	33	3	189	5.1
2018-19	14-2	161-11.5	18-29	.621	0-0	.000	9-12	.750	21-28-49-3.5	27-1	3	11	19	0	45	3.2
TOTAL	51-30	70/1-13 8	97-1/11	617	0-0	000	60-83	722	76-136-212-// 2	103-2	12	27	52	2	23/	4.6





■ @IQ_GodSon

@immanuelquickley_

2018-19 SEASON/CAREER HIGHS

Points

15, vs. SOUTHERN ILLINOIS (11/9/18) Season Career 15, vs. SOUTHERN ILLINOIS (11/9/18)

Rebounds

6, vs. WINTHROP (11/21/18) Season Career 6, vs. WINTHROP (11/21/18)

Field Goals

Season 6, vs. SOUTHERN ILLINOIS (11/9/18) 6, vs. SOUTHERN ILLINOIS (11/9/18) Career

Field Goals Attempted

Season 10, vs. SOUTHERN ILLINOIS (11/9/18) 10, vs. SOUTHERN ILLINOIS (11/9/18) Career

3-Point Field Goals

2, 5x, last vs. TEXAS A&M (1/8/19) Season Career 2, 5x, last vs. TEXAS A&M (1/8/19

3-Point Field Goals Attempted

4. 2x. last at Alabama (1/5/19) Season Career 4, 2x, last at Alabama (1/5/19)

Free Throws

Season 8, vs. NORTH DAKOTA (11/14/18) 8, vs. NORTH DAKOTA (11/14/18) Career

Free Throws Attempted

10, vs. NORTH DAKOTA (11/14/18) 10, vs. NORTH DAKOTA (11/14/18) Career

Assists

4, vs. NORTH DAKOTA (11/14/18) Season 4, vs. NORTH DAKOTA (11/14/18) Career

Steals

3, vs. TEXAS A&M (1/8/19) Season 3, vs. TEXAS A&M (1/8/19) Career

Blocked Shots

Season 1, vs. North Carolina (12/22/18) Career 1, vs. North Carolina (12/22/18)

Minutes Played

31, 2x, last vs. WINTHROP (11/21/18) Season 31, 2x, last vs. WINTHROP (11/21/18) Career

MISCELLANEOUS	2018-19	CAREER
Dunks	0	0
Double-Figure		
Scoring Games	4	4
Double-Figure		
Rebounding Games	0	0
Games With		
Double-Double	0	0
Games Led UK		
in Scoring	1	1
Games Led UK		
in Rebounding	0	0
Games Led UK		
in Assists	0	0
Games Led UK		
in Steals	1	1
Games Led UK		
in Blocks	0	0
Games With		
3+ Assists	2	2
Games With		
3+ Blocks	0	0
Games With		
3+ Steals	1	1
Games With		
3+ 3-Pointers	0	0

• Played well over his last two games at Alabama and vs. Texas A&M with a combined 18 points on 7-of-9 shooting, including two 3-pointers in both games

- Scored 12 points in the win over Utah, his best output since scoring 12 on Nov. 14
- Made 30 of his 35 foul shots, an 83.3-percent clip
- Had 12 points and a season-high four assists to couple with two steals vs. North Dakota
- Scored a team-high-tying 15 points in the win vs. Southern Illinois
- Made 6 of 10 from the floor, including 2 of 4 from behind the arc
- Went a perfect 6 for 6 from the line against Duke
- Dished out a team-high 24 assists with just three turnovers over the six exhibition games
- Averaged 7.3 points, 4.5 rebounds and 4.5 assists per game in the four Bahamas exhibition games
- Had four or more assists in all four wins in the
- Scored 12 points with five assists and a steal against Mega Bemax
- Two-time state champion at the John Carroll School
- Three-time Maryland All-State selection
- Averaged 20.0 points, 6.0 rebounds and 6.0 assists per game as a senior
- Also a member of the USA U17 and U19 teams, winning gold with U17 team at the FIBA Championships
- McDonald's Game All American
- Won the 3-point contest at the event
- Ranked a top-three player at his position in class of 2018 by ESPN, 247 and Rivals

Birthday: June 17

Parents: Nitrease and Mar-

Major: Undeclared/exploratory studies in agriculture

Off the court he likes to ...

Play the drums, watch movies, go to church, dance and play video games

Did you know ...

An honor-roll student in high school, he also excels musically and can play the saxaphone, the piano and the



Game-By-Game Statistics

				Tota	al	3-Poin	iters	Free th	rows		Rebou	nds								
Opponent	Date	gs	min	fg-fga	pct	3fg-fga	pct	ft-fta	pct	off	def	tot	avg	pf	а	t/o	blk	stl	pts	avg
vs #4/3 Duke	11/6/18		19	0-3	.000	0-2	.000	6-6	1.000	0	1	1	1.0	2	1	1	0	0	6	6.0
SOUTHERN ILLINOIS	11/9/18	*	31	6-10	.600	2-4	.500	1-1	1.000	0	4	4	2.5	2	0	2	0	2	15	10.5
NORTH DAKOTA	11/14/18	*	27	2-5	.400	0-2	.000	8-10	.800	0	1	1	2.0	0	4	0	0	2	12	11.0
VMI	11/18/18	*	27	0-4	.000	0-3	.000	6-6	1.000	0	1	1	1.8	0	2	1	0	1	6	9.8
WINTHROP	11/21/18	*	31	1-1	1.000	1-1	1.000	0-0	.000	0	6	6	2.6	3	3	1	0	0	3	8.4
TENNESSEE STATE	11/23/18	*	26	3-6	.500	1-2	.500	2-2	1.000	1	0	1	2.3	0	2	1	0	0	9	8.5
MONMOUTH	11/28/18	*	20	1-3	.333	0-2	.000	2-2	1.000	0	2	2	2.3	0	2	2	0	0	4	7.9
UNCG	12/1/18	*	17	0-2	.000	0-2	.000	1-2	.500	0	1	1	2.1	1	1	1	0	0	1	7.0
vs Seton Hall	12/8/18		26	3-6	.500	2-3	.667	0-2	.000	0	1	1	2.0	1	2	1	0	0	8	7.1
UTAH	12/15/18		23	4-7	.571	2-3	.667	2-2	1.000	0	1	1	1.9	3	2	1	0	0	12	7.6
vs #9/10 North Carolina	12/22/18		15	0-1	.000	0-1	.000	2-2	1.000	0	3	3	2.0	2	1	3	1	0	2	7.1
at RV/RV Louisville	12/29/18		18	1-3	.333	0-2	.000	0-0	.000	0	1	1	1.9	3	2	2	0	2	2	6.7
at Alabama	1/5/19		15	3-5	.600	2-4	.500	0-0	.000	0	2	2	1.9	1	0	1	0	0	8	6.8
TEXAS A&M	01/8/19		13	4-4	1.000	2-2	1.000	0-1	.000	0	1	1	1.9	0	2	0	0	3	10	7.0
Totals		7	308	28-60	467	12-33	364	30-36	833	1	25	26	19	18	24	17	1	10	98	7.0

Games played: 14 Minutes/game: 22.0 Points/game: 7.0 FG Pct: 46.7 3FG Pct: 36.4 FT Pct: 83.3

Rebounds/game: 1.9 Assists/game: 1.7 Turnovers/game: 1.2 Assist/turnover ratio: 1.4 Steals/game: 0.7 Blocks/game: 0.1

							Career	Stati	stics							
Year	GP-GS	Min-Avg	FG-FGA	Pct	3FG-FGA	Pct	FT-FTA	Pct	Off-Def-Tot-Avg	PF-FO	Ast	TO	Blk	Stl	Pts	Avg
2018-19	14-7	308-22.0	28-60	.467	12-33	.364	30-36	.833	1-25-26-1.9	18-0	24	17	1	10	98	7.0
TOTAL	14-7	308-22.0	28-60	.467	12-33	.364	30-36	.833	1-25-26-1.9	18-0	24	17	1	10	98	7.0



Senior | Guard | 6-2 | 188 lbs | Pittsburgh | Mt. Lebanon



2018-19 SEASON/CAREER HIGHS

Points

Season

Career 5, vs. TEXAS A&M (1/3/17)

Rebounds

1, vs. NORTH DAKOTA (11/14/18) Season Career 1, vs. NORTH DAKOTA (11/14/18)

Field Goals Season

1, vs. TEXAS A&M (1/3/17) Career

Field Goals Attempted

Season

1, 4X, last vs. TEXAS A&M (1/3/17) Career

3-Point Field Goals Season

1, vs. TEXAS A&M (1/3/17) Career

3-Point Field Goals Attempted

Season

Career 1, 3x, last vs. TEXAS A&M (1/3/17)

Free Throws Season

Career

2, 2x, last vs. TEXAS A&M (1/3/17)

Free Throws Attempted

Season

2, 3x, last vs. TEXAS A&M (1/3/17) Career

Assists Season

Career

Steals Season

Career **Blocked Shots**

Season Career

Minutes Played

Season 2, 2x, last vs. MONMOUTH (11/28/18) 3, vs. CLEVELAND ST. (11/23/16) Career

MISCELLANEOUS	2018-19	CAREER
Dunks	0	0
Double-Figure		
Scoring Games	0	0
Double-Figure		
Rebounding Games	0	0
Games With		
Double-Double	0	0
Games Led UK		
in Scoring	0	0
Games Led UK		
in Rebounding	0	0
Games Led UK		
in Assists	0	0
Games Led UK		
in Steals	0	0
Games Led UK		
in Blocks	0	0
Games With		
3+ Assists	0	0
Games With		
3+ Blocks	0	0
Games With		
3+ Steals	0	0
Games With		
3+ 3-Pointers	0	0

@JonnyDavid

@jdavid010

@JonnyDavidUK10

- Played a minute vs. Utah
- Snared his first career rebound, on the offensive end, in two minutes against North Dakota
- Saw two minutes of action in the win over Monmouth
- Played one minute in UK's exhibition win over Transylvania
- Saw action in UK's final two Bahamas exhibition games
- Scored the game's final bucket in the win over Team Toronto
- Hauled in a rebound vs. Mega Bemax
- Seen action in 24 career games and scored seven career points
- SEC Academic Honor Roll member the past three seasons
- On pace to graduate in May with a degree in kinesiology
- 1,000-point scorer in high school
- His father was a letterwinner at the University of Pittsburgh while head coach John Calipari was an assistant coach

Birthday: Nov. 7

Parents: Joseph and Sandi

Major: Kinesiology

Off the court he likes to ...

Hang out with family and friends, play video games, watch Netflix/movies, go on adventures, and travel

Did you know ...

He averaged 18.5 points as a senior and knocked down the winning shot on senior night to win a sectional title



			Gai	me-	·By-G	ame	Sto	ıtisti	C5										
			Total		3-Point	ers	Free th	rows		Rebou	nds								
Opponent	Date gs	min	fg-fga	pct	3fg-fga	pct	ft-fta	pct	off	def	tot	avg	pf	а	t/o	blk	stl	pts	avg
SOUTHERN ILLINOIS	11/9/18	dnp	-	-	-	-	-	-	-	-	-	-	-	-	-	-	-	-	-
NORTH DAKOTA	11/14/18	2	0-0	.000	0-0	.000	0-0	.000	1	0	1	1.0	0	0	0	0	0	0	0.0
VMI	11/18/18	dnp	-	-	-	-	-	-	-	-	-	-	-	-	-	-	-	-	-
WINTHROP	11/21/18	dnp	-		-	-	-	-	-	-	-	-	-	-	-	-	-	-	-
TENNESSEE STATE	11/23/18	dnp	-	-	-	-	-	-	-	-	-	-	-	-	-	-	-	-	-
MONMOUTH	11/28/18	2	0-0	.000	0-0	.000	0-0	.000	0	0	0	0.5	0	0	0	0	0	0	0.0
UNCG	12/1/18	dnp	-	-	-	-	-	-	-	-	-	-	-	-	-	-	-	-	-
vs Seton Hall	12/8/18	dnp	-	-	-	-	-	-	-	-	-	-	-	-	-	-	-	-	-
UTAH	12/15/18	1	0-0	.000	0-0	.000	0-0	.000	0	0	0	0.3	0	0	0	0	0	0	0.0
Totals	0	5	0-0	.000	0-0	.000	0-0	.000	1	0	1	0.3	0	0	0	0	0	0	0.0

Games played: 3 Minutes/game: 1.7 Rebounds/game: 0.3

							Caree	r Stati	stics							
Year	GP-GS	Min-Avg	FG-FGA	Pct	3FG-FGA	Pct	FT-FTA	Pct	Off-Def-Tot-Avg	PF-FO	Ast	TO	Blk	Stl	Pts	Avg
2015-16	11-0	11-1.0	0-2	.00	0-2	.000	2-2	1.000	0-0-0-0.0	1-0	0	1	0	0	2	0.2
2016-17	7-0	11-1.6	1-2	.500	1-1	1.000	2-4	.500	0-0-0-0.0	0-0	0	3	0	0	5	0.7
2017-18	6-0	4-0.7	0-0	.000	0-0	.000	0-0	.000	0-0-0-0.0	1-0	0	2	0	0	0	0.0
2018-19	3-0	5-1.7	0-0	.000	0-0	.000	0-0	.000	1-0-1-0.3	0-0	0	0	0	0	0	0.0
ΤΟΤΔΙ	27-0	31-1.1	1-4	.250	1-3	.333	4-6	.667	1-0-1-0.0	2-0	0	6	0	0	7	0.3





Junior | Guard | 6-0 | 179 lbs | Franklin Lakes, N.J. | MacDuffie School

@bradcalipari

f abradcalipari

2018-19 SEASON/CAREER HIGHS

Points Season

Career 3, 3x, last vs. MISSOURI (2/24/18)

Rebounds Season

Career 1, 5x, last at Texas A&M (2/10/18)

Field Goals Season

1, 3x, last vs. MISSOURI (2/24/18) Career

Field Goals Attempted

Season

3. 2x. last vs. Arizona State (11/28/16) Career

3-Point Field Goals Season

Career

1, 3x, last vs. MISSOURI (2/24/18)

3-Point Field Goals Attempted

Season

Career 3, vs. CLEVELAND STATE (11/23/16)

Free Throws Season

Career 2, vs. CANISIUS (11/13/16)

Free Throws Attempted

Season

3, vs. CANISIUS (11/13/16) Career

Assists

Season

1, 2x, last vs. LOUISVILLE (12/29/17) Career

Steals

Season

Season Career

Blocked Shots

Career 1, vs. CLEVELAND STATE (11/23/16)

Minutes Played

8, vs. CLEVELAND STATE (11/23/16) Career

MISCELLANEOUS	2018-19	CAREER
Dunks	0	0
Double-Figure		
Scoring Games	0	0
Double-Figure		
Rebounding Games	0	0
Games With		
Double-Double	0	0
Games Led UK		
in Scoring	0	0
Games Led UK		
in Rebounding	0	0
Games Led UK		
in Assists	0	0
Games Led UK		
in Steals	0	0
Games Led UK		
in Blocks	0	1
Games With		
3+ Assists	0	0
Games With		
3+ Blocks	0	0
Games With		
3+ Steals	0	0
Games With		
3+ 3-Pointers	0	0

• Pronunciation: cal-uh-PEAR-ee

- Plans to redshirt in 2018-19 and will have two years of eligibility remaining
- On track to graduate this season. Plans to pursue graduate school
- Totaled eight minutes in UK's exhibition against Transylvania
- Played in all four games in the Bahamas. He drained a 3-pointer against the Bahamas National Team and had a rebound in three of the four wins
- Also dished out an assist against Team Toronto
- Has been a part of two international basketball trips with Global Sports Academy
- Averaged 14.3 points, 6.5 assists and 3.3 rebounds in four games in Croatia in 2017
- Averaged 13.2 points and 7.0 assists in four games in Europe in 2018
- Two-time SEC Academic Honor Roll member
- Played in 15 games as a freshman, scoring eight points. Saw action in 12 games and recorded three points and two boards as a sophomore
- Averaged 15.3 points, 3.6 assists and 2.6 rebounds per game as a senior in high school
- Finished his high school career as a 1,000-point scorer

Birthday: Nov. 11 Parents: John and Ellen Major: Communication

Off the court he likes to ...

Play Fortnite, sleep, watch Spongebob Squarepants, cook and listen to music

Did you know ...

He earned academic honors in high schoola for art, specializing in drawing. His definition of a true hero is anyone who is a servant leader



Game-By-Game Statistics

							Caree	r Stati	istics							
Year	GP-GS	Min-Avg	FG-FGA	Pct	3FG-FGA	Pct	FT-FTA	Pct	Off-Def-Tot-Avg	PF-FO	Ast	то	Blk	Stl	Pts	Avg
2016-17	15-0	45-3.0	2-13	.154	2-12	.167	2-5	.400	1-2-3-0.2	3-0	1	2	1	0	8	0.5
2017-18	12-0	28-2.3	1-7	.143	1-7	.143	0-0	.000	0-2-2-0.2	0-0	1	2	0	0	3	0.3
2018-19	0-0	0-0.0	0-0	.000	0-0	.000	0-0	.000	0-0-0-0.0	0-0	0	0	0	0	0	0.0
ΤΩΤΔΙ	27-0	73-2 7	3-20	150	3-19	158	2-5	400	1-4-5-0 2	3-0	2	4	1	0	11	0.4



JEMARL **BAKER JR.**

Redshirt Freshman | Guard | 6-4 | 192 lbs | Menifee, Calif. | Eleanor Roosevelt

@jemarlbakerjr 🔟 @jemarlbakerjr

2018-19 SEASON/CAREER HIGHS

Points

6, vs. UTAH (12/15/18) Season 6, vs. UTAH (12/15/18) Career

Rebounds

Season 1, 3x, last vs. TEXAS A&M (1/8/19) Career 1, 3x, last vs. TEXAS A&M (1/8/19)

Field Goals

Season 2, vs. UTAH (12/15/18) 2, vs. UTAH (12/15/18) Career

Field Goals Attempted

Season 4, at Louisville (12/29/18) Career 4, at Louisville (12/29/18)

3-Point Field Goals

Season 2, vs. UTAH (12/15/18) 2, vs. UTAH (12/15/18) Career 3-Point Field Goals Attempted Season 4, at Louisville (12/29/18)

Career 4, at Louisville (12/29/18) Free Throws

1, vs. TEXAS A&M (1/8/19) Season Career 1, vs. TEXAS A&M (1/8/19)

Free Throws Attempted

1, vs. TEXAS A&M (1/8/19) Season 1, vs. TEXAS A&M (1/8/19) Career

Assists

3, vs. TEXAS A&M (1/8/19) Season Career 3, vs. TEXAS A&M (1/8/19)

Steals Season Career

Blocked Shots 1, vs. North Carolina (12/22/18) Season 1, vs. North Carolina (12/22/18) Career

Minutes Played

15, vs. North Carolina (12/22/18) Season Career 15, vs. North Carolina (12/22/18)

MISCELLANEOUS	2018-19	CAREER
Dunks	0	0
Double-Figure		
Scoring Games	0	0
Double-Figure		
Rebounding Games	0	0
Games With		
Double-Double	0	0
Games Led UK		
in Scoring	0	0
Games Led UK		
in Rebounding	0	0
Games Led UK		
in Assists	0	0
Games Led UK		
in Steals	0	0
Games Led UK		
in Blocks	0	0
Games With		
3+ Assists	1	1
Games With		
3+ Blocks	0	0
Games With		
3+ Steals	0	0
Games With		
3+ 3-Pointers	0	0

• Pronunciation: like Jamal

· Logged 13 key minutes vs. Texas A&M that included a four-point play, a career-high three assists and solid defense

• Calipari said Baker's ability to be a "willing passer" changed "the whole complexion of the game'

• Played a career-high 15 minutes vs. North Carolina

• Heeding the advice of Coach Cal to shoot the ball when he gets his opportunity, made back-to-back 3-pointers in two minutes vs. Utah

· Made his debut against Seton Hall, entering the game in in the last minute of the first half

• Did not participate in any of the four Bahamas exhibition game as he was heldout due to knee

• Returned to practice after the Bahamas and scored 12 points in the Blue-White Game

• Dean's List in fall of 2017 and an SEC First-Year Academic Honor Roll member

• Redshirted in 2017-18 after undergoing knee surgery in October

• Considered one of the premier shooters in the country with range that extends beyond the college 3-point arc

• A consensus four-star prospect ranked among the top 100

• Averaged 17.1 points, 4.1 assists and 3.5 rebounds per game as a senior

Birthday: June 12

Parents: Jemarl Sr. and Portia Major: Undeclared/exploratory studies in agriculture

Off the court he likes to ... Shop, play video games, eat, watch movies and listen to music

Did you know ...

His dad played basketball at Cal State Northridge and his sister Anyia played hoops at Grand Canyon University



dulle-by-dulle Statistics																			
			Tot	al	3-Poin	ters	Free th	nrows		Rebou	nds	1							
Opponent	Date (gs min	fg-fga	pct	3fg-fga	pct	ft-fta	pct	off	def	tot	avg	pf	а	t/o	blk	stl	pts	avg
NORTH DAKOTA	11/14/18	dnp	-	-	-	-	-	-	-	-	-	-	-	-	-	-	-	-	
VMI	11/18/18	dnp	-	-	-	-	-	-	-	-	-	-	-	-	-	-	-	-	-
WINTHROP	11/21/18	dnp	-	-	-	-	-	-	-	-	-	-	-	-	-	-	-	-	-
TENNESSEE STATE	11/23/18	dnp	-	-	-	-	-	-	-	-	-	-	-	-	-	-	-	-	-
MONMOUTH	11/28/18	dnp	-	-	-	-	-	-	-	-	-	-	-	-	-	-	-	-	-
UNCG	12/1/18	dnp	-	-	-	-	-	-	-	-	-	-	-	-	-	-	-	-	-
vs Seton Hall	12/8/18	1	0-0	.000	0-0	.000	0-0	.000	0	0	0	0.0	0	0	0	0	0	0	0.0
UTAH	12/15/18	2	2-2	1.000	2-2	1.000	0-0	.000	0	0	0	0.0	1	0	0	0	0	6	3.0
vs #9/10 North Carolina	12/22/18	15	0-3	.000	0-3	.000	0-0	.000	0	1	1	0.3	0	1	1	1	0	0	2.0
at RV/RV Louisville	12/29/18	8	1-4	.250	1-4	.250	0-0	.000	1	0	1	0.5	1	0	1	0	0	3	2.3
at Alabama	1/5/19	6	0-0	.000	0-0	.000	0-0	.000	0	0	0	0.4	0	0	0	0	0	0	1.8
TEXAS A&M	01/8/19	13	1-3	.333	1-2	.500	1-1	1.000	0	1	1	0.5	2	3	1	0	0	4	2.2
Totals		0 45	4-12	.333	4-11	.364	1-1	1.000	1	2	3	0.5	4	4	3	1	0	13	2.2

Game-Ry-Game Statistics

Games played: 6 Minutes/game: 7.5 Points/game: 2.2 FG Pct: 33.3 3FG Pct: 36.4 FT Pct: 100.0

Rebounds/game: 0.5 Assists/game: 0.7 Turnovers/game: 0.5 Assist/turnover ratio: 1.3 Blocks/game: 0.2

							Career	Statis	tics							
Year	GP-GS	Min-Avg	FG-FGA	Pct	3FG-FGA	Pct	FT-FTA	Pct	Off-Def-Tot-Avg	PF-FO	Ast	то	Blk	Stl	Pts	Avg
2018-19	6-0	45-7.5	4-12	.333	4-11	.364	1-1	1.000	1-2-3-0.5	4-0	4	3	1	0	13	2.2
TOTAL	6-0	45-7.5	4-12	.333	4-11	.364	1-1	1.000	1-2-3-0.5	4-0	4	3	1	0	13	2.2





Freshman | Guard | 6-5 | 195 lbs | Milwaukee | Whitnall



@raf_tyler @ anolimitherro

2018-19 SEASON/CAREER HIGHS

Points Season

24, at Louisville (12/29/18) 24, at Louisville (12/29/18)

Career Rebounds

9, vs. Duke (11/6/18) Season Career 9, vs. Duke (11/6/18)

Field Goals

Season 10, at Louisville (12/29/18) 10, at Louisville (12/29/18) Career

Field Goals Attempted

Season 17, vs. North Carolina (12/22/18) 17, vs. North Carolina (12/22/18) Career

3-Point Field Goals

4, at Louisville (12/29/18) Season Career 4, at Louisville (12/29/18)

3-Point Field Goals Attempted

8. 2x. last. vs. North Carolina (12/22/18) Season Career 8, 2x, last. vs. North Carolina (12/22/18)

Free Throws

Season 5, vs. Duke (11/6/18) 5, vs. Duke (11/6/18) Career

Free Throws Attempted

Season 6, vs. UNCG (12/1/18) 6, vs. UNCG (12/1/18) Career

Assists

Season 7, vs. WINTHROP (11/21/18) 7, vs. WINTHROP (11/21/18) Career

Steals

5, 2x, last vs. MONMOUTH (11/28/18) Season Career 5, 2x, last vs. MONMOUTH (11/28/18)

Blocked Shots

2, 2x, last vs. Seton Hall (12/8/18) Season 2, 2x, last vs. Seton Hall (12/8/18 Career

Minutes Played

36, 3x, last vs. TEXAS A&M (1/8/18) Season 36, 3x, last vs. TEXAS A&M (1/8/18) Career

MISCELLANEOUS	2018-19	CAREER
Dunks	2	2
Double-Figure		
Scoring Games	11	11
Double-Figure		
Rebounding Games	0	0
Games With		
Double-Double	0	0
Games Led UK		
in Scoring	3	3
Games Led UK		
in Rebounding	2	2
Games Led UK		
in Assists	2	2
Games Led UK		
in Steals	3	3
Games Led UK		
in Blocks	2	2
Games With		
3+ Assists	4	4
Games With		
3+ Blocks	0	0
Games With		
3+ Steals	2	2
Games With		
3+ 3-Pointers	4	4

• Pronunciation: Hero

• Recorded 21 points on 7-of-14 shooting with three 3-pointers vs. Texas A&M

• Scored a career-high 24 to win Bluegrass Sports Commission MVP of the Louisville game

• USBWA Wayman Tisdale National Freshman of the Week and NCAA.com National Player of the Week for the week of Dec. 31 after the Louisville game

• SEC Freshman of the Week on Dec. 31

• Reached double figures in eight straight and 11 of 14 overall

• Leads UK with a 16.6 scoring average during his eight-game double-figure scoring streak, including a team-best 18 3-pointers

• Leads UK in 3-pointers made (26) and second on the team in steals (17)

• Made at least two 3-pointers in nine of his last 11

• Named to the Naismith Memorial Basketball Hall of Fame's Jerry West Award preseason watch list (best shooting guard)

- Led the Wildcats in scoring during Bahamas trip. Averaged 17.3 points per game while also adding 2.3 rebounds and 1.8 assists
- Jordan Brand Classic and Nike Hoop Summit pick
- Averaged 32.9 points, 7.4 rebounds, 3.6 assists and 3.3 steals per game as a First Team All-State selection his senior season
- Shot better than 50 percent from the floor and 43.5 percent from behind the arc his senior season
- 2,000-point scorer in high school, he scored 40 or more eight times as a senior

Birthday: Jan. 20 Parents: Jen and Chris Major: Undeclared/exploratory studies in agriculture

Off the court he likes to ...

Play video games, eat, hang out with friends, spend time with family and ride roller coasters

Did you know ...

His nickname is "Boy Wonder" and he chose No. 14 because he's been wearing it since his freshman year in high school



Game-By-Game Statistics

				Total		3-Poin	ers	Free th	rows		Rebou	nds								
Opponent	Date	gs	min	fg-fga	pct	3fg-fga	pct	ft-fta	pct	off	def	tot	avg	pf	а	t/o	blk	stl	pts	avg
vs #4/3 Duke	11/6/18	*	33	4-11	.364	1-6	.167	5-5	1.000	0	9	9	9.0	1	5	1	2	0	14	14.0
SOUTHERN ILLINOIS	11/9/18	*	20	0-6	.000	0-2	.000	0-0	.000	1	2	3	6.0	1	0	1	0	1	0	7.0
NORTH DAKOTA	11/14/18	*	25	7-12	.583	1-2	.500	3-3	1.000	0	1	1	4.3	0	3	2	0	5	18	10.7
VMI	11/18/18	*	19	2-6	.333	1-3	.333	0-0	.000	0	2	2	3.8	2	2	2	1	0	5	9.3
WINTHROP	11/21/18	*	25	6-14	.429	3-8	.375	0-0	.000	0	3	3	3.6	1	7	1	0	0	15	10.4
TENNESSEE STATE	11/23/18	*	25	3-7	.429	2-6	.333	0-0	.000	0	4	4	3.7	1	0	2	0	1	8	10.0
MONMOUTH	11/28/18	*	28	6-10	.600	2-5	.400	2-2	1.000	1	7	8	4.3	1	1	0	0	5	16	10.9
UNCG	12/1/18	*	35	6-12	.500	2-6	.333	4-6	.667	1	4	5	4.4	3	1	3	1	0	18	11.8
vs Seton Hall	12/8/18	*	26	4-13	.308	0-6	.000	2-2	1.000	0	2	2	4.1	3	1	1	2	0	10	11.6
UTAH	12/15/18	*	31	7-12	.583	2-6	.333	1-2	.500	0	2	2	3.9	0	1	0	0	2	17	12.1
vs #9/10 North Carolina	12/22/18	*	36	6-17	.353	3-8	.375	0-1	.000	1	3	4	3.9	2	5	3	0	1	15	12.4
at RV/RV Louisville	12/29/18	*	36	10-13	.769	4-6	.667	0-0	.000	1	4	5	4.0	2	1	2	1	2	24	13.3
at Alabama	1/5/19	*	35	4-12	.333	2-6	.333	2-2	1.000	0	3	3	3.9	2	0	1	0	0	12	13.2
TEXAS A&M	01/8/19	*	36	7-14	.500	3-7	.429	4-4	1.000	2	3	5	4.0	3	1	4	0	0	21	13.8
Totals		14	410	72-159	.453	26-77	.338	23-27	.852	7	49	56	4.0	22	28	23	7	17	193	13.8

Games played: 14 Minutes/game: 29.3 Points/game: 13.8 FG Pct: 45.3 3FG Pct: 33.8 FT Pct: 85.2

Rebounds/game: 4.0 Assists/game: 2.0 Turnovers/game: 1.6 Assist/turnover ratio: 1.2 Steals/game: 1.2 Blocks/game: 0.5

							Career	Stati	stics							
Year	GP-GS	Min-Avg	FG-FGA	Pct	3FG-FGA	Pct	FT-FTA	Pct	Off-Def-Tot-Avg	PF-FO	Ast	то	Blk	Stl	Pts	Avg
2018-19	14-14	410-29.3	72-159	.453	26-77	.338	23-27	.852	7-49-56-4.0	22-0	28	23	7	17	193	13.8
TOTAL	14-14	410-29.3	72-159	.453	26-77	.338	23-27	.852	7-49-56-4.0	22-0	28	23	7	17	193	13.8





Freshman | Guard/Forward | 6-4 | 240 lbs | Lexington, Ky. | Lexington Catholic

2018-19 SEASON/CAREER HIGHS **Points** Season Career Rebounds Season Career **Field Goals** Season Career Field Goals Attempted Season Career 3-Point Field Goals Season

- Career 3-Point Field Goals Attempted
- Career Free Throws Season

Season

- Career Free Throws Attempted
- Season Career
- Assists Season Career
- Steals Season
- Career **Blocked Shots** Season Career
- **Minutes Played** Season

Career

MISCELLANEOUS 2018-19 CAREER Dunks Double-Figure Scoring Games 0 Double-Figure Ω **Rebounding Games** 0 Games With Double-Double 0 0 Games Led UK in Scoring 0 0 Games Led UK in Rebounding 0 Games Led UK in Assists 0 0 Games Led UK in Steals 0 Games Led UK in Blocks 0 Ω Games With 3+ Assists 0 0 Games With 3+ Blocks 0 Games With 3+ Steals Games With 3+ 3-Pointers 0 0

@young_payne2321 @ @alexander.payne23



- during his senior season in high school
- A highly-productive player out of Lexington Catholic. Scored 1,282 career points, which ranks 14th all-time in program history
- Also collected 934 career rebounds, which ranks fourth all-time in school history
- Three-year starter
- Averaged 19.3 points and 8.7 rebounds a game as a senior

Birthday: March 23 Parents: Kenny and Michelle Major: Undeclared/exploratory studies in agriculture

Off the court he likes to ... Watch movies, shop, fish, hang out with friends and watch football

Did you know ... He chose No. 21 because that's the number his father,

associate head coach Kenny Payne, wore in college at Louisville



Game-By-Game Statistics

	Career Statistics															
Year	GP-GS	Min-Avg	FG-FGA	Pct	3FG-FGA	Pct	FT-FTA	Pct	Off-Def-Tot-Avg	PF-FO	Ast	ТО	Blk	Stl	Pts	Avg
2018-19	0-0	0-0.0	0-0	.000	0-0	.000	0-0	.000	0-0-0-0.0	0-0	0	0	0	0	0	0.0
TOTAL	0-0	0-0.0	0-0	.000	0-0	.000	0-0	.000	0-0-0-0.0	0-0	0	0	0	0	0	0.0





Graduate Student | Forward | 6-8 | 238 lbs | Minneapolis | Stanford

@2ReidTravis2

© @reid travis 22

2018-19 SEASON/CAREER HIGHS

Points

22, 3x, last vs. UNCG (12/1/18) Season Career 33, vs. WASHINGTON (2/22/18)

Rebounds

Season 12 vs UNCG (12/1/18) Career 17, vs. Harvard (11/12/16)

Field Goals

Season 8, vs. UNCG (12/1/18)

11, 4x, last vs. WASHINGTON (2/22/18) Career

Field Goals Attempted

16, vs. UNCG (12/1/18)

19, 2x, last at Long Beach St. (12/3/17) Career

3-Point Field Goals

1, 5x, last vs. North Carolina (12/22/18) Season 3, vs. ARIZONA STATE (1/17/18) Career

3-Point Field Goals Attempted

4. vs. North Carolina (12/22/18) Season 6, vs. ARIZONA STATE (1/17/18) Career

Free Throws

Season 10, vs. VMI (11/18/18) 19, at Kansas (12/3/16) Career

Free Throws Attempted

13, vs. Duke (11/6/18) Season 22, at Kansas (12/3/16) Career

Assists

Season 3, vs. North Carolina (12/22/18) 4, 2x, last vs. CAL POLY (11/10/17) Career

Steals

2, vs. Seton Hall (12/8/18) Season Career 4, vs. DEPAUL (12/15/15)

Blocked Shots

2. 2x. last vs. Louisville (12/29/18) Season 3, 2x, last vs. DARTMOUTH (12/12/15) Career

Minutes Played

Season 38, vs. North Carolina (12/22/18) 44, vs. GREEN BAY (11/13/15) Career

MISCELLANEOUS	2018-19	CAREER*
Dunks	12	-
Double-Figure		
Scoring Games	10	79
Double-Figure		
Rebounding Games	1	32
Games With		
Double-Double	1	27
Games Led UK		
in Scoring	2	38
Games Led UK		
in Rebounding	2	51
Games Led UK		
in Assists	0	3
Games Led UK		
in Steals	1	16
Games Led UK		
in Blocks	1	12
Games With		
3+ Assists	1	6
Games With		
3+ Blocks	0	2
Games With		
3+ Steals	0	5
Games With		
3+ 3-Pointers	0	1
*includes Stanford statistics		

• Preseason All-SEC First Team selection by the league's media

· Senior CLASS Award candidate

- Reached double-figure scoring in seven of the last nine games
- Averaging 13.8 points and 6.1 rebounds, both second best on the team
- Shooting 54.6 percent, the best mark on the team of players with a minimum of 30 shots
- Scored 22 points in three games this season
- Recorded his first double-double at UK -- and 27th of his career -- with 12 rebounds to go along with his 22 points vs. UNC Greensboro
- On the Naismith Trophy, Wooden Award and NABC National Player of the Year watch lists
- Named to the Naismith Memorial Basketball Hall of Fame's Karl Malone Award preseason watch list (best power forward)
- Graduate transfer who concluded his career at Stanford as a three-time captain and two-time All-Pac-12 First Team member
- One of three Stanford players in program history to have at least 1,400 points and 700 rebounds in fewer than 100 games played
- Ranked third in the Pac-12 in both scoring (19.5 ppg) and rebounding (8.7 rpg)
- Scored in double figures in all but one of his 35 games played as a senior
- Only player in the Pac-12 and one of only five Power 5 conference players to finish the season ranked in the top five of his league in both scoring and rebounding

Birthday: Nov. 25 Parents: Nathaniel and Jacaueline

Graduate Program: Sport Leadership

Off the court he likes to ...

Facetime with family, go to the movies, fish, watch "The Office" or "Seinfeld," and bowl

Did you know ...

He wrote poetry and participated in poetry contests while he was in middle school



Game-By-Game Statistics

				Tota	al l	3-Poin	ters	Free th	rows		Rebou	nds								
Opponent	Date	gs	min	fg-fga	pct	3fg-fga	pct	ft-fta	pct	off	def	tot	avg	pf	а	t/o	blk	stl	pts	avg
vs #4/3 Duke	11/6/18	×	30	6-8	.750	1-1	1.000	9-13	.692	4	3	7	7.0	2	1	3	1	0	22	22.0
SOUTHERN ILLINOIS	11/9/18	*	14	1-2	.500	0-0	.000	4-6	.667	2	3	5	6.0	2	1	0	1	0	6	14.0
NORTH DAKOTA	11/14/18	*	21	4-12	.333	1-2	.500	2-2	1.000	4	3	7	6.3	3	0	1	0	0	11	13.0
VMI	11/18/18		24	6-8	.750	0-1	.000	10-12	.833	3	3	6	6.3	2	0	3	0	0	22	15.3
WINTHROP	11/21/18		25	3-5	.600	0-0	.000	2-3	.667	2	1	3	5.6	2	2	4	1	1	8	13.8
TENNESSEE STATE	11/23/18		24	4-4	1.000	0-0	.000	5-9	.556	4	5	9	6.2	4	1	2	2	0	13	13.7
MONMOUTH	11/28/18	*	27	4-6	.667	1-2	.500	4-5	.800	0	6	6	6.1	1	1	1	1	0	13	13.6
UNCG	12/1/18	*	37	8-16	.500	1-1	1.000	5-6	.833	4	8	12	6.9	1	2	0	0	1	22	14.6
vs Seton Hall	12/8/18	*	34	3-6	.500	0-0	.000	7-8	.875	1	5	6	6.8	5	2	3	1	2	13	14.4
UTAH	12/15/18	×	32	7-10	.700	0-1	.000	2-4	.500	1	2	3	6.4	0	1	0	0	0	16	14.6
vs #9/10 North Carolina	12/22/18	*	38	6-15	.400	1-4	.250	7-11	.636	3	4	7	6.5	2	3	1	1	0	20	15.1
at RV/RV Louisville	12/29/18	×	30	4-8	.500	0-1	.000	1-2	.500	1	3	4	6.3	3	0	0	2	0	9	14.6
at Alabama	1/5/19	*	29	6-13	.462	0-2	.000	0-1	.000	1	5	6	6.2	3	1	5	0	0	12	14.4
TEXAS A&M	01/8/19	*	30	3-6	.500	0-0	.000	0-0	.000	2	2	4	6.1	2	1	0	1	1	6	13.8
Totals		11	395	65-119	.546	5-15	.333	58-82	.707	32	53	85	6.1	32	16	23	11	5	193	13.8

Games played: 14 Minutes/game: 28.2 Points/game: 13.8 FG Pct: 54.6 3FG Pct: 33.3 FT Pct: 70.7

Rebounds/game: 6.1 Assists/game: 1.1 Assist/turnover ratio: 0.7 Steals/game: 0.4 Blocks/game: 0.8

	Career Statistics															
Year	GP-GS	Min-Avg	FG-FGA	Pct	3FG-FGA	Pct	FT-FTA	Pct	Off-Def-Tot-Avg	PF-FO	Ast	то	Blk	Stl	Pts	Avg
2014-15	28-12	646-23.1	67-137	.489	0-0	.000	39-85	.459	62-94-156-5.6	60-0	12	27	7	24	173	6.2
2015-16	8-8	262-32.8	39-70	.557	0-0	.000	24-50	.480	26-31-57-7.1	19-1	6	17	5	6	102	12.8
2016-17	27-27	813-30.1	176-304	.579	0-1	.000	118-181	.652	93-146-239-8.9	64-1	14	56	5	14	470	17.4
2017-18	35-35	1190-34.0	250-474	.527	18-61	.295	164-243	.675	104-202-306-8.7	91-3	47	72	4	26	682	19.5
2018-19	14-11	395-28.2	65-119	.546	5-15	.333	58-82	.707	32-53-85-6.1	32-1	16	23	11	5	193	13.8
TOTAL	112-93	3306-29.5	597-1104	.541	23-76	.303	403-641	.629	317-526-843-7.5	266-6	95	195	32	75	1620	14.5





Freshman | Forward | 6-10 | 225 lbs | Fort Pierce, Fla. | Wheeler

@E_Montgomery

@_mont23

2018-19 SEASON/CAREER HIGHS

Points

Season 10, vs. SOUTHERN ILLINOIS (11/9/18) Career 10, vs. SOUTHERN ILLINOIS (11/9/18)

Rebounds

Season 7, 2x, last vs. N. DAKOTA (11/14/18) Career 7, 2x, last vs. N. DAKOTA (11/14/18)

Field Goals

Season 4, 4x, last vs. UNCG (12/1/18) Career 4, 4x, last vs. UNCG (12/1/18)

Field Goals Attempted

Season 8, 2x, last vs. N. DAKOTA (11/14/18) Career 8, 2x, last vs. N. DAKOTA (11/14/18)

3-Point Field Goals

Season Career

3-Point Field Goals Attempted

Season 1, 3x, last at Louisville (12/29/18)
Career 1, 3x, last at Louisville (12/29/18
Free Throws

Free Inrows

Season 3, vs. TENNESSEE STATE (11/23/18)
Career 3, vs. TENNESSEE STATE (11/23/18)

Free Throws Attempted

Season 4, vs. TENNESSEE STATE (11/23/18)
Career 4, vs. TENNESSEE STATE (11/23/18)

Assists Season

 Season
 2, 2x, last vs. MONMOUTH (11/28/18)

 Career
 2, 2x, last vs. MONMOUTH (11/28/18)

Steals

 Season
 2, vs. MONMOUTH (11/28/18)

 Career
 2, vs. MONMOUTH (11/28/18)

Blocked Shots

Season 3, vs. VMI (11/18/18) Career 3, vs. VMI (11/18/18)

Minutes Played

Season 26, 2x, last vs. MONMOUTH (11/28/18) Career 26, 2x, last vs. MONMOUTH (11/28/18)

MISCELLANEOUS	2018-19	CAREER
Dunks	9	9
Double-Figure		
Scoring Games	1	1
Double-Figure		
Rebounding Games	0	0
Games With		
Double-Double	0	0
Games Led UK		
in Scoring	0	0
Games Led UK		
in Rebounding	0	0
Games Led UK		
in Assists	0	0
Games Led UK		
in Steals	0	0
Games Led UK		
in Blocks	6	6
Games With		
3+ Assists	0	0
Games With		
3+ Blocks	1	1
Games With		
3+ Steals	0	0
Games With		
3+ 3-Pointers	0	0

• Tied for second on the team with 16 blocks

 All-around contributor, averaging 4.8 points, 3.7 rebounds and 1.1 blocks in 15.3 minutes per game

• Made his first career start vs. VMI and blocked a team-high three shots

• Strong showing vs. Southern Illinois with 10 points, seven boards and two swats

 Nearly matched that effort with eight points, seven boards and two blocks vs. North Dakota in a season-high 26 minutes

• Said Calipari after the UND game: "EJ Montgomery's going to have to play more. ... You need to have separators in the game at some point that can make a play out of nothing. He does that."

Led Kentucky with 14 points on 7-of-10 shooting against Transylvania

• Also had nine rebounds and a blocked shot

 Tallied eight points and had six rebounds in 19 minutes against the Bahamas National Team during UK's exhibition tour this summer

- Missed the final three games with back spasms
- Averaged 25.6 points, 13.6 rebounds and 4.3 assists per game as a senior at Wheeler
- Scored 12 points and hauled in five rebounds in the McDonald's All American Game
- Considered a five-star recruit and ranked as high as No. 6 overall by 247 Sports
- Rivals ranked him No. 11 overall, while ESPN listed him at No. 14

Birthday: Sept. 12

Parents: Efrem and Glenda **Major:** Undeclared/exploratory studies in agriculture

Off the court he likes to ...

Watch movies, hang out with friends, play video games, spend time with family and go to the beach

Did you know ...

Both of his parents and two older sisters played basketball in college and his favorite movies are "Love and Basketball" and "The Purge"



Game-By-Game Statistics

			Total	al	3-Pointers		Free throws		Rebounds										
Opponent	Date	gs min	fg-fga	pct	3fg-fga	pct	ft-fta	pct	off	def	tot	avg	pf	а	t/o	blk	stl	pts	avg
vs #4/3 Duke	11/6/18	22	4-6	.667	0-0	.000	0-0	.000	3	3	6	6.0	4	1	3	0	0	8	8.0
SOUTHERN ILLINOIS	11/9/18	17	4-8	.500	0-0	.000	2-3	.667	4	3	7	6.5	1	0	1	2	0	10	9.0
NORTH DAKOTA	11/14/18	26	4-8	.500	0-1	.000	0-0	.000	3	4	7	6.7	3	0	1	2	0	8	8.7
VMI	11/18/18	* 16	1-5	.200	0-0	.000	1-2	.500	2	3	5	6.3	3	0	2	3	0	3	7.3
WINTHROP	11/21/18	16	2-4	.500	0-0	.000	2-2	1.000	1	1	2	5.4	2	2	0	2	0	6	7.0
TENNESSEE STATE	11/23/18	24	1-3	.333	0-0	.000	3-4	.750	3	3	6	5.5	1	0	1	2	0	5	6.7
MONMOUTH	11/28/18	26	3-6	.500	0-1	.000	1-2	.500	1	3	4	5.3	4	2	1	1	2	7	6.7
UNCG	12/1/18	15	4-6	.667	0-0	.000	0-0	.000	3	2	5	5.3	1	0	2	1	0	8	6.9
vs Seton Hall	12/8/18	8	0-1	.000	0-0	.000	0-0	.000	0	0	0	4.7	2	0	1	0	0	0	6.1
UTAH	12/15/18	12	1-3	.333	0-0	.000	0-0	.000	2	3	5	4.7	0	1	0	1	0	2	5.7
vs #9/10 North Carolina	12/22/18	2	1-1	1.000	0-0	.000	0-0	.000	1	0	1	4.4	1	0	1	0	0	2	5.4
at RV/RV Louisville	12/29/18	10	1-2	.500	0-1	.000	0-1	.000	0	2	2	4.2	3	0	0	0	0	2	5.1
at Alabama	1/5/19	8	1-4	.250	0-0	.000	0-0	.000	0	0	0	3.8	0	0	0	0	0	2	4.8
TEXAS A&M	01/8/19	12	2-4	.500	0-0	.000	0-0	.000	0	2	2	3.7	0	0	1	2	1	4	4.8
Totals		1 214	29-61	.475	0-3	.000	9-14	.643	23	29	52	3.7	25	6	14	16	3	67	4.8

Games played: 14 Minutes/game: 15.3 Points/game: 4.8 FG Pct: 47.5 3FG Pct: 0.0 FT Pct: 64.3 Rebounds/game: 3.7 Assists/game: 0.4 Turnovers/game: 1.0 Assist/turnover ratio: 0.4 Steals/game: 0.2 Blocks/game: 1.1

	Career Statistics															
Year	GP-GS	Min-Avg	FG-FGA	Pct	3FG-FGA	Pct	FT-FTA	Pct	Off-Def-Tot-Avg	PF-FO	Ast	то	Blk	Stl	Pts	Avg
2018-19	14-1	214-15.3	29-61	.475	0-3	.000	9-14	.643	23-29-52-3.7	25-0	6	14	16	3	67	4.8
TOTAL	14-1	214-15.3	29-61	.475	0-3	.000	9-14	.643	23-29-52-3.7	25-0	6	14	16	3	67	4.8





Sophomore | Forward | 6-8 | 228 lbs | Dallas | Findlay Prep

@PJWashington

@ @pj_washington

2018-19 SEASON/CAREER HIGHS

P	o	i	n	t	s	

Season 29, vs. Seton Hall (12/8/18) 29, vs. Seton Hall (12/8/18) Career

Rebounds

18, vs. VMI (11/18/18) Season 18, vs. VMI (11/18/18) Career

Field Goals

9, vs. NORTH DAKOTA (11/14/18) Season 9, vs. NORTH DAKOTA (11/14/18) Career

Field Goals Attempted

15, vs. Seton Hall (12/8/18) Season 15, vs. Seton Hall (12/8/18) Career

3-Point Field Goals

4, vs. NORTH DAKOTA (11/14/18) Season 4, vs. NORTH DAKOTA (11/14/18) Career 3-Point Field Goals Attempted

5, vs. NORTH DAKOTA (11/14/18) Season

5, vs. NORTH DAKOTA (11/14/18) Career Free Throws

12, vs. Seton Hall (12/8/18) Season Career 12, vs. Seton Hall (12/8/18)

Free Throws Attempted

13, vs. Seton Hall (12/8/18) Season Career 20, vs. Kansas State (3/22/18)

Assists

Season 8, vs. North Carolina (12/22/18) 8, vs. North Carolina (12/22/18) Career

Steals Season

3, vs. WINTHROP (11/21/18) 3, 4x, last vs. WINTHROP (11/21/18) Career

Blocked Shots

4, 2x, last at Louisville (12/29/18) Season Career 4, 4x, last at Louisville (12/29/18)

Minutes Played

35, vs. Seton Hall (12/8/18) Season 40, vs. Kansas State (3/22/18) Career

MISCELLANEOUS	2018-19	CAREER
Dunks	15	55
Double-Figure		
Scoring Games	6	29
Double-Figure		
Rebounding Games	4	7
Games With		
Double-Double	4	7
Games Led UK		
in Scoring	4	10
Games Led UK		
in Rebounding	7	14
Games Led UK		
in Assists	3	6
Games Led UK		
in Steals	3	13
Games Led UK		
in Blocks	4	15
Games With		
3+ Assists	5	13
Games With		
3+ Blocks	3	5
Games With	·	
3+ Steals	1	4
Games With	·	
3+ 3-Pointers	1	1

• Preseason All-SEC First Team selection by the league's media

- Averaging a team-best 8.1 rebounds per game to go along with 12.5 points
- Posted his fourth double-double of the season with 11 points and 10 rebounds and came pretty close to a triple-double with a career-high eight assists against North Carolina
- Scored a career-high 29 points in a double-double performance (12 rebounds) against Seton Hall. Also blocked a career-high-tying four shots and tied his season best with four assists
- Became first player since Bam Adebayo in March of 2017 to have consecutive double-doubles. He posted game highs in points (19) and rebounds (11) in win over Winthrop and had 19 points and a career-high 18 rebounds (the third most ever by a John Calipari player at Kentucky) vs. VMI
- Scored 25 points, including a career-best four 3-pointers, in the win over North Dakota in just 17
- On the Naismith Trophy, Wooden Award and NABC National Player of the Year watch lists
- Named to the Naismith Memorial Basketball Hall of Fame's Karl Malone Award preseason watch list (best power forward)
- Led the team with an average of 15.0 points per game over the six-game exhibition slate. He also logged 7.2 rebounds a game with 10 assists, 10 blocks and seven steals
- Declared for the NBA Draft and went through the Draft process before returning for his sophomore season

Birthday: August 23 Parents: Sherry and Paul Sr. Major: Undeclared/exploratory studies in agriculture

Off the courthe likes to ...

Play Fortnite, spend time with friends, talk to loved ones, shop and watch TV

Did you know ...

He befriended UK football star Josh Allen during a service trip to Marshall County this summer



Game-By-Game Statistics

				Total		3-Poin	ters	Free th	rows		Rebou	nds								
Opponent	Date	gs	min	fg-fga	pct	3fg-fga	pct	ft-fta	pct	off	def	tot	avg	pf	а	t/o	blk	stl	pts	avg
vs #4/3 Duke	11/6/18	*	17	3-7	.429	1-2	.500	1-2	.500	1	1	2	2.0	5	0	0	0	0	8	8.0
SOUTHERN ILLINOIS	11/9/18	*	20	1-2	.500	0-0	.000	1-2	.500	2	4	6	4.0	3	1	5	0	0	3	5.5
NORTH DAKOTA	11/14/18	*	17	9-13	.692	4-5	.800	3-5	.600	1	6	7	5.0	2	1	3	1	1	25	12.0
VMI	11/18/18	*	33	6-12	.500	0-0	.000	7-9	.778	7	11	18	8.3	0	3	1	0	0	19	13.8
WINTHROP	11/21/18	*	27	7-11	.636	0-1	.000	5-7	.714	1	10	11	8.8	0	4	3	1	3	19	14.8
TENNESSEE STATE	11/23/18	*	27	1-6	.167	0-1	.000	4-8	.500	2	5	7	8.5	2	0	1	1	2	6	13.3
MONMOUTH	11/28/18	*	19	3-6	.500	1-2	.500	1-1	1.000	2	6	8	8.4	5	1	1	0	0	8	12.6
UNCG	12/1/18	*	28	4-9	.444	1-1	1.000	0-1	.000	3	5	8	8.4	4	2	4	0	0	9	12.1
vs Seton Hall	12/8/18	*	35	8-15	.533	1-3	.333	12-13	.923	4	8	12	8.8	1	4	2	4	0	29	14.0
UTAH	12/15/18	*	31	4-8	.500	0-2	.000	1-2	.500	3	1	4	8.3	0	1	1	3	2	9	13.5
vs #9/10 North Carolina	12/22/18	*	30	5-9	.556	1-3	.333	0-0	.000	3	7	10	8.5	2	8	2	2	0	11	13.3
at RV/RV Louisville	12/29/18	*	33	2-3	.667	0-0	.000	1-2	.500	2	6	8	8.4	3	3	1	4	1	5	12.6
at Alabama	1/5/19	*	31	4-10	.400	0-3	.000	7-8	.875	1	6	7	8.3	4	1	1	0	1	15	12.8
TEXAS A&M	01/8/19	*	28	4-8	.500	0-2	.000	1-1	1.000	1	4	5	8.1	2	2	1	0	1	9	12.5
Totals		14	376	61-119	.513	9-25	.360	44-61	.721	33	80	113	8.1	33	31	26	16	11	175	12.5

Games played: 14 Minutes/game: 26.9 Points/game: 12.5 FG Pct: 51.3 3FG Pct: 36.0 FT Pct: 72.1

Rebounds/game: 8.1 Assists/game: 2.2 Turnovers/game: 1.9 Assist/turnover ratio: 1.2 Steals/game: 0.8 Blocks/game: 1.1

							Career	Stat	istics							
Year	GP-GS	Min-Avg	FG-FGA	Pct	3FG-FGA	Pct	FT-FTA	Pct	Off-Def-Tot-Avg	PF-FO	Ast	TO	Blk	Stl	Pts	Avg
2017-18	37-30	1012-27.4	135-260	.519	5-21	.238	126-208	.606	67-144-211-5.7	100-4	57	71	31	28	401	10.8
2018-19	14-14	376-26.9	61-119	.513	9-25	.360	44-61	.721	33-80-113-8.1	33-2	31	26	16	11	175	12.5
ΤΟΤΔΙ	51-44	1388-27.2	196-379	.517	14-46	304	170-269	.632	100-224-324-6.4	133-6	88	97	47	39	576	11.3

BOX SCORES

GAME ONE #4/3 DUKE 118, #2/2 KENTUCKY 84

		11	1/6/18 9:30		e vs Ke inkers Life			e (Inc	tianap	olis)					7 5
ا	ke 118 • 1-0														
Ju	ike 110 ● 1-0		Total	3-Ptr		Dak	nun	de							
	Player				FT-FTA				PF	те	Α	то	RIL	StI	Min
1	Zion Williamson	- 1	11-13	1-1	5-7	3	4	7	3	28	2	1	1	1	23
,	Cam Reddish	f	6-14	3-8	7-7	0	2	2	4	22	3	Ô	0	4	24
	R.1. Barrett	- 7	13-26	3-7	4-8	0	4	4	2	33	6	2	0	0	32
)	Marques Bolden		3-4	0-0	1-3	3	1	4	4	7	1	0	1	0	25
3	Tre lones	0	2-7	1-1	1-2	0	4	4	1	6	7	0	Ô	1	31
2	lavin Del aurier		0-0	0-0	0-0	0	3	3	4	0	0	1	1	2	11
4	Jordan Goldwire		0-0	0-0	0-0	0	0	0	0	0	0	0	0	0	6
5	Alex O'Connell		3-6	3-4	0-0	1	2	3	1	9	0	0	0	0	11
n	Antonio Vrankovic		1-1	0-0	2-2	0	0	0	3	4	0	0	0	0	5
1	lack White		4-8	1-5	0-0	6	5	11	4	9	3	0	0	2	30
0	Justin Robinson		0-0	0-0	0-0	0	0	0	0	0	0	0	0	0	2
	Team		0-0	0-0	0-0	0	0	0		۷	0	0			
-	Totals		43-79	12-26	20-29		25	38	26	118	22	4	3	10	200
FC	5% 1st Half: 22-40 55.0% 5% 1st Half: 6-12 50.0% F% 1st Half: 9-13 69.2% entucky 84 • 0-1	2ni		-14 42.9 -16 68.8	9% Gar	ne: 4 ne: 1 ne: 2	2-26 0-29	46 69	.2%						Deadball ebounds 5,1
F	5 % 1st Half: 6-12 50.0% F % 1st Half: 9-13 69.2%	2ni	d half: 6- d half: 11	-14 42.9 -16 68.8 3-Ptr	9% Gar	ne: 1 ne: 2	2-26 0-29	46 69 ds	.2%	теІ	A	то	Blk		ebounds
FG FG (e	5 % 1st Half: 6-12 50.0% f % 1st Half: 9-13 69.2% entucky 84 • 0-1	2ni	d half: 6- d half: 11	-14 42.9 -16 68.8 3-Ptr	9% Gar 8% Gar	ne: 1 ne: 2	2-26 0-29	46 69 ds	.2% .0%	TP 22	A 1	TO 3	Blk 1	R	ebounds 5,1
e e	5 % 1st Half: 6-12 50.0% f % 1st Half: 9-13 69.2% entucky 84 • 0-1	2ni 2ni	thalf: 6- thalf: 11 Total FG-FGA	-14 42.9 -16 68.8 3-Ptr FG-FGA	9% Gar 8% Gar FT-FTA	Ret Off	2-26 0-29 ooun Def	46 69 ds Tot	.2% .0% PF 2 5	22 8		3		Sti	ebounds 5,1 Min
e e e	3 % 1st Half: 6-12 50.0% 1 % 1st Half: 9-13 69.2% entucky 84 ◆ 0-1 Player Travis, Reid	2ni 2ni	thalf: 6- thalf: 11 Total FG-FGA 6-8	3-Ptr FG-FGA	FT-FTA	Ret Off	2-26 0-29 ooun Def 3 1	46 69 ds Tot 7 2	.2% .0% PF 2 5 4	22 8 2	0 4	0 3	1	Sti O O	Min 30 17 20
e e 2 2 2	3 % 1st Half: 6-12 50.0% 1 % 1st Half: 9-13 69.2% ***mtucky 84 ◆ 0-1 **Player** Travis, Reid Washington, PJ	2ni 2ni	Total FG-FGA 6-8 3-7	3-Ptr FG-FGA 1-1 1-2	9% Gar 8% Gar FT-FTA 9-13 1-2	Ret Off 4	2-26 0-29 ooun Def 3 1 1	46 69 ds Tot 7 2 1 4	.2% .0% PF 2 5 4 3	22 8	1 0 4 2	3	1 0 0	Sti 0	Min 30
FC FT 2 2 3	5 % 1st Half: 6-12 50.0% F % 1st Half: 9-13 69.2% Intucky 84 • 0-1 Player Travis, Reid Washington, PJ Ashton Hagans Keldon Johnson Herro, Tyler	2ni 2ni f f	Total FG-FGA 6-8 3-7 1-3	3-Ptr FG-FGA 1-1 1-2 0-1	FT-FTA 9-13 1-2 0-0	Ret Off 4 1 0	2-26 0-29 0oun Def 3 1 1 3 9	46 69 Tot 7 2 1 4 9	.2% .0% PF 2 5 4 3	22 8 2	1 0 4 2 5	0 3	1 0 0 1 2	Sti 0 0 0 1 0 0	Min 30 17 20
e 2 3 4	3 % 1st Half: 6-12 50.0% F% 1st Half: 9-13 69.2% Intucky 84 ● 0-1 Player Travis, Reid Washington, PJ Ashton Hagans Keldon Johnson Herro, Tyler Quade Green	f f g	Total FG-FGA 6-8 3-7 1-3 8-16 4-11 0-4	3-Ptr FG-FGA 1-1 1-2 0-1 1-3 1-6 0-2	FT-FTA 9-13 1-2 0-0 6-10 5-5 1-2	Ret Off 4 1 0 0 0	2-26 0-29 0oun Def 3 1 1 3 9	46 69 ds Tot 7 2 1 4 9	2% .0% PF 2 5 4 3 1 1	22 8 2 23 14 1	1 0 4 2 5 3	3 0 3 0 1	1 0 0 1 2	Stl 0 0 0 1 0 0 0	Min 30 17 20 30 33 16
F	3 % 1st Half: 6-12 50.0% "% 1st Half: 9-13 69.2% Intucky 84 ◆ 0-1 Player Travis, Reid Washington, PJ Ashton Hagans Keldon Johnson Herro, Tyler Quade Green Nick Richards	f f g	Total FG-FGA 6-8 3-7 1-3 8-16 4-11 0-4 0-1	3-Ptr FG-FGA 1-1 1-2 0-1 1-3 1-6 0-2 0-0	FT-FTA 9-13 1-2 0-0 6-10 5-5 1-2 0-0	Ret Off 4 1 0 0 0 0 0	2-26 0-29 0oun Def 3 1 1 3 9 1 2	46 69 ds Tot 7 2 1 4 9	2% .0% PF 2 5 4 3 1 1 3	22 8 2 23 14 1	1 0 4 2 5 3 0	3 0 3 0 1 1 3	1 0 0 1 2 0	Stl 0 0 0 1 0 0 0 0	Min 30 17 20 30 33 16 13
FC F	3 % 1st Half: 6-12 50.0% f* % 1st Half: 9-13 69.2% ntucky 84 ● 0-1 Player Travis, Reid Washington, PJ Ashton Hagans Keldon Johnson Herro, Tyler Quade Green Nick Richards Immanuel Quickley	f f g	Total FG-FGA 6-8 3-7 1-3 8-16 4-11 0-4 0-1 0-3	3-Ptr FG-FGA 1-1 1-2 0-1 1-3 1-6 0-2 0-2 0-2	FT-FTA 9-13 1-2 0-0 6-10 5-5 1-2 0-0 6-6	Ret Off 4 1 0 0 0 0 0 0	2-26 0-29 0-29 0-29 0-29 3 1 1 3 9 1 2	46 69 ds Tot 7 2 1 4 9 1 2 1	2% .0% PF 2 5 4 3 1 1 3 2	22 8 2 23 14 1 0 6	1 0 4 2 5 3 0	3 0 3 0 1 1 3 1	1 0 0 1 2 0 1	Stl 0 0 0 0 0 0 0 0 0	Min 30 17 20 30 33 16 13 19
e 2 3 4 5 5 5 5 5 5 5 5 5 5 5 5 5 5 5 5 5 5	3% 1st haff: 6-12 50.0% *N 1st haff: 6-22 50.0% *N 1st haff: 9-2% *N 1st haff: 9-2% *	f f g	Total FG-FGA 6-8 3-7 1-3 8-16 4-11 0-4 0-1	3-Ptr FG-FGA 1-1 1-2 0-1 1-3 1-6 0-2 0-0	FT-FTA 9-13 1-2 0-0 6-10 5-5 1-2 0-0	Ret Off 4 1 0 0 0 0 0 3	2-26 0-29 0oun Def 3 1 1 3 9 1 2 1 3	46 69 ds Tot 7 2 1 4 9 1 2 1 6	2% .0% PF 2 5 4 3 1 1 3	22 8 2 23 14 1	1 0 4 2 5 3 0	3 0 3 0 1 1 3	1 0 0 1 2 0	Stl 0 0 0 1 0 0 0 0	Min 30 17 20 30 33 16 13
e 2 3 4 5 5 5 5 5 5 5 5 5 5 5 5 5 5 5 5 5 5	3% 1st Half: 6-12 50.0% *N 1st Half: 36.2% *N 1st Half: 36.2% *	f f g	Total FG-FGA 6-8 3-7 1-3 8-16 4-11 0-4 0-1 4-6	3-Ptr FG-FGA 1-1 1-2 0-1 1-3 1-6 0-2 0-0 0-2 0-0	9% Gar 3% Gar 9-13 1-2 0-0 6-10 5-5 1-2 0-0 6-6 0-0	Ret Off 4 1 0 1 0 0 0 3 2	2-26 0-29 00un Def 3 1 1 3 9 1 2 1 3	46 69 ds Tot 7 2 1 4 9 1 2 1 6 4	PF 2 5 4 3 1 1 3 2 4	22 8 2 23 14 1 0 6 8	1 0 4 2 5 3 0 1 1	3 0 3 0 1 1 3 1 3	1 0 0 1 2 0 1 0 0	Sti 0 0 0 0 0 0 0 0 0 0	Min 30 17 20 30 33 16 13 19 22
e 2 3 4 5 5 5 5 5 5 5 5 5 5 5 5 5 5 5 5 5 5	3% 1st haff: 6-12 50.0% *N 1st haff: 6-22 50.0% *N 1st haff: 9-2% *N 1st haff: 9-2% *	f f g	Total FG-FGA 6-8 3-7 1-3 8-16 4-11 0-4 0-1 0-3	3-Ptr FG-FGA 1-1 1-2 0-1 1-3 1-6 0-2 0-0 0-2 0-0	FT-FTA 9-13 1-2 0-0 6-10 5-5 1-2 0-0 6-6	Ret Off 4 1 0 1 0 0 0 3 2	2-26 0-29 0oun Def 3 1 1 3 9 1 2 1 3	46 69 ds Tot 7 2 1 4 9 1 2 1 6	2% .0% PF 2 5 4 3 1 1 3 2	22 8 2 23 14 1 0 6	1 0 4 2 5 3 0 1 1	3 0 3 0 1 1 3 1	1 0 0 1 2 0 1	Stl 0 0 0 0 0 0 0 0 0	Min 30 17 20 30 33 16 13 19 22
E 2 2 3 4 5 5 3 4 5 5 6 5 6 6 6 6 6 6 6 6 6 6 6 6 6 6 6	3% 1st Half: 6-12 50.0% *N 1st Half: 36.2% *N 1st Half: 36.2% *	2nn f f f g g	Total FG-FGA 6-8 3-7 1-3 8-16 4-11 0-4 4-6 26-59 4-6 Half: 13 5 half: 14 5 half: 15 5 half: 13 5 half: 15 5 ha	3-Ptr FG-FGA 1-1 1-2 0-1 1-3 1-6 0-2 0-0 0-2 0-0 4-17	9% Gar 9-13 1-2 0-0 6-10 5-5 1-2 0-0 6-6 0-0	Ret Off 4 1 0 1 0 0 0 3 2	2-26 0-29 0-29 0-29 0-29 3 1 1 3 9 1 2 1 3 2 26 6-59	46 69 ds Tot 7 2 1 4 9 1 2 1 6 4 37	PF 2 5 4 3 1 1 1 3 2 4 25 15%	22 8 2 23 14 1 0 6 8	1 0 4 2 5 3 0 1 1	3 0 3 0 1 1 3 1 3	1 0 0 1 2 0 1 0 0	Sti 0 0 0 0 0 0 0 0 0 0 0 0 0 0 0 0 0 0 0	Min 30 17 20 30 33 16 13 19 22
FC F	1% 1st Half: 6-12 50.0% Intucky 84 • 0-1 Player Travis, Reid Washington, P.1 Ashton Hagans Keldon Johnson Herro, Tyler Quade Green Nick Richards Immanuel Quickley Montgomery, E.1 Team Totals % 1st Half: 13-12 40.6% % 1st Half: 11-10 10.0%	f f g g g q	Total FG-FGA 6-8 3-7 1-3 8-16 4-11 0-3 4-6 26-59 d half: 13 deff Clark	3-Ptr FG-FGA 1-1 1-2 0-1 1-3 1-6 0-2 0-0 0-2 0-0 4-17	9% Gar 9-13 1-2 0-0 6-10 5-5 1-2 0-0 6-6 0-0	Ret 2 Ret 1 0 0 0 0 0 3 2 11 ne: 2 2 ne:	2-26 0-29 0-29 0-29 0-29 3 1 1 3 9 1 2 1 3 2 26 6-59	46 69 ds Tot 7 2 1 4 9 1 2 1 6 4 37	PF 2 5 4 3 1 1 1 3 2 4 25 15%	22 8 2 23 14 1 0 6 8	1 0 4 2 5 3 0 1 1	3 0 3 0 1 1 3 1 3	1 0 0 1 2 0 1 0 0	Sti 0 0 0 0 0 0 0 0 0 0 0 0 0 0 0 0 0 0 0	Min 30 17 20 30 33 16 13 19 22 200 Deadball abounds
FC F	1% 15 Haff 6-12 5.00 M Fix Ishaff 9-13 69.2% House 7 Have 7 Hav	f f f g g g a 2ni	Total FG-FGA 6-8 3-7 1-3 8-16 4-11 0-4 0-1 0-3 4-6 4-6 13 d half: 13 d half: 13 d half: 13 deff Clark (-None.	3-Ptr FG-FGA 1-1 1-2 0-1 1-3 1-6 0-2 0-0 0-2 0-0 4-17	9% Gar 9-13 1-2 0-0 6-10 5-5 1-2 0-0 6-6 0-0	Ret 2 Ret 1 0 0 0 0 0 3 2 11 ne: 2 2 ne:	2-26 0-29 0oun Def 3 1 1 3 9 1 2 1 3 2 2 6-59 4-17 8-38	466 69 ds Tot 7 2 1 4 9 1 2 1 6 4 37 44 23 73	PF 2 5 4 3 1 1 1 3 2 4 4 25 .1% .7%	22 8 2 23 14 1 0 6 8	1 0 4 2 5 3 0 1 1	3 0 3 0 1 1 3 1 3 1 3	1 0 0 1 2 0 1 0 0 5	Stil 0 0 0 0 0 0 0 0 0 0 0 0 0 0 0 0 0 0 0	Min 30 17 20 30 33 16 13 19 22 200 20adball ebounds 6,1
FC F	1% 15 Haff 6-12 5.00 M Fix Ishaff 9-13 69.2% House 7 Have 7 Hav	f f g g g 2ni	Total FG-FGA 6-8 3-7 1-3 8-16 4-11 0-4 4-6 26-59 d half: 13 d half	3-Ptr FG-FGA 1-1 1-2 0-1 1-3 1-6 0-2 0-0 0-2 0-0 4-17 1-27 48.1 1-7 76.5	9% Gar 9-13 1-2 0-0 6-10 5-5 1-2 0-0 6-6 0-0	Ret 2 Ret 1 0 0 0 0 0 3 2 11 ne: 2 2 ne:	2-26 0-29 0-29 0-29 0-29 3 1 1 3 9 1 2 1 3 2 26 6-59	466 69 ds Tot 7 2 1 4 9 1 2 1 6 4 37 44 23 73	PF 2 5 4 3 1 1 3 2 4 25 .1% .5% .7%	22 8 2 23 14 1 0 6 8	1 0 4 2 5 3 0 0 1 1 1 1 7 1 7 1 7 1 7 1 7 1 7 1 7 1	3 0 3 0 1 1 3 1 3 1 3	1 0 0 1 2 0 1 0 0 5	Stil 0 0 0 0 0 0 0 0 0 0 0 0 0 0 0 0 0 0 0	Min 30 17 20 30 33 16 13 19 22 200 Deadball abounds

GAME FOUR #10/2 KENTUCKY 92, VMI 82

TK.



			Total	3-Ptr			our								
	Player		FG-FGA	FG-FGA	FT-FTA	Off	Def	Tot	PF	TP	Α	TO	Blk	Stl	Min
15	Lewis, Myles	f	1-4	0-0	0-0	2	1	3	4	2	1	0	0	0	14
25	Creammer, Tyler	f	4-7	3-4	2-2	1	4	5	4	13	1	1	0	0	23
02	Gilkeson, Garrett	g	5-8	3-5	0-0	2	4	6	4	13	2	2	0	1	33
03	Parham, Bubba	g	11-20	10-16	3-3	1	2	3	3	35	4	3	0	0	38
05	Parham, Greg	9	4-12	2-8	0-0	0	2	2	1	10	3	2	0	0	34
01	Fahl, Tragen		0-0	0-0	0-0	0	0	0	1	0	0	0	1	0	3
12	Bond, Ta'Vonne		0-1	0-0	0-0	0	0	0	0	0	0	2	0	0	7
21	Arnold, Connor		0-0	0-0	0-0	0	0	0	0	0	0	0	0	0	3
31	Patel, Sarju		3-9	0-4	0-0	0	2	2	4	6	3	2	0	0	28
34	Stephens, Jake		1-1	1-1	0-0	0	0	0	5	3	0	1	0	1	17
	Team					0	1	1							
	Totals		29-62	19-38	5-5	6	16	22	26	82	14	13	1	2	200
3FC	6 % 1st Half: 12-29 41.4% 6 % 1st Half: 7-16 43.8% 7 % 1st Half: 3-3 100.0	2no	i half: 17 i half: 12 i half: 2		% Gan	ne: 1	9-62 9-38 5-5	3 50	0.0% 0.00						Deadball ebounds
					Gan										

Ke	ntucky 92 • 3-1														
			Total	3-Ptr		Rel	bour	ds .							
	Player		FG-FGA	FG-FGA	FT-FTA	Off	Def	Tot	PF	TP	Α	TO	Blk	Stl	Min
23	Montgomery, EJ	f	1-5	0-0	1-2	2	3	5	3	3	0	2	3	0	16
25	Washington, PJ	f	6-12	0-0	7-9	7	11	18	0	19	3	1	0	0	33
03	Johnson, Keldon	9	4-8	1-2	0-0	2	1	3	2	9	2	1	0	1	25
05	Quickley, Immanuel	g	0-4	0-3	6-6	0	1	1	0	6	2	1	0	1	27
14	Herro, Tyler	g	2-6	1-3	0-0	0	2	2	2	5	2	2	1	0	19
00	Green, Quade		5-10	3-5	4-4	1	2	3	1	17	2	1	0	2	27
02	Hagans, Ashton		2-3	0-0	1-2	0	1	1	1	5	4	0	2	2	21
04	Richards, Nick		3-3	0-0	0-0	1	1	2	1	6	0	0	0	0	8
22	Travis, Reid		6-8	0-1	10-12	3	3	6	2	22	0	3	0	0	24

Team 2 2 0 2 5 1 1 6 6 200 Totals 29-59 5-14 29-35 18 25 43 12 92 15 11 6 6 200 FG % 1st Half: 15-36 41.7% 2nd half: 14-23 60.9% Game: 29-59 49.2% 3FG % 1st Half: 3-10 30.0% 2nd half: 2-4 50.0% Game: 5-14 35.7% FT % 1st Half: 15-18 33.3% 2nd half: 14-17 82.4% Game: 5-14 35.7% Officials: Anthony Jordan, Owen Shortt, Josue Nieves Technical fouls: VMI-None. Kentucky-None.

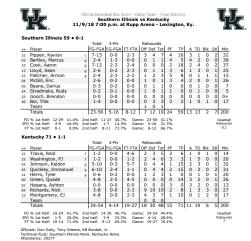
In Off 2nd Fast
Points Paint T/O Chance Break Bench
VMI 14 18 3 2 9
UK 42 25 23 8 50 Last FG - VMI 2nd-00:42, UK 2nd-01:30. Largest lead - VMI by 2 1st-14:49, UK by 19 2nd-12:45. VMI sed for 02:20. UK led for 31:53. Game was tied for 05:47.

GAME SEVEN #10/9 KENTUCKY 90, MONMOUTH 44

			Total	3-Ptr		Dak	nune	de							
	Player			FG-FGA	ET-ETA				PF	TP	Δ	TO	BIL	Sti	Min
04	Traore, Mustapha	ſ	7-4	0-0	0-0	1	0	1	5	4	0	1	0	0	9
00	Salnave, Rav	9	5-17	0-2	4-5	2	2	4	3	14	2	3	0	1	38
03	Hammond, Deion	9	0-5	0-4	0-0	î	ñ	1	2	0	1	1	ő	ô	18
05	Rutherford, Nick	9	0-4	0-1	0-0	1	5	6	1	o	0	4	1	2	26
13	McClary, Marcus	9	2-4	0-0	0-2	2	1	3	2	4	0	1	Ô	1	12
0.5	Martin, Melik		3-6	1-3	0-0	2	2	4	1	7	0	1	0	0	21
10	Gross Jr., Trevon		0-0	0-0	0-0	ô	Ô	0	ô	ó	0	ô	0	0	1
11	Papas, George		1-4	0-3	0-0	0	0	0	2	2	0	0	0	1	12
14	Calloway Jr., Dave		1-1	1-1	0-0	ñ	0	n	n n	3	0	0	0	ô	- 2
24	Pillari, Louie		1-5	0-2	0-0	0	0	0	0	2	0	0	0	0	11
25	Chaput, Samuel		0-3	0-0	0-1	ő	0	n	1	ô	1	2	0	1	14
32	Ouinn, Diago		1-3	0-0	6-8	3	2	5	2	8	0	2	1	0	24
						1	0	1	2	0	0	1	0	0	12
	Thierunhe Sam														
44	Ibiezuqbe, Sam Team		0-2	0-0	0-0	0	0	0	-	٩		1	U	U	12
FC 3FC		2ni	16-58 thaif: 7- thaif: 2	2-16 31 22.6 11 18.3 9 66.3	10-16 % Gan	0 13 ne: 1	0 12 6-58	25 27 12	21	44	4	16	2	6	
FC 3FC	Team Totals 5 % 1st Half: 9-27 33.3% 5 % 1st Half: 0-5 0.0%	2ni	16-58 thair: 7- thair: 2- thair: 6	2-16 -31 22.6 -11 18.1 -9 66.1	10-16 % Gan	0 13 ne: 1 ne: 1	0 12 6-58 2-16 0-16	25 27 12 62	21		Ť		_	6	200 eadball
FC 3FC FI	Team Totals 3% 1st Haif: 9-27 33.3% 3% 1st Haif: 0-5 0.0% 1% 1st Haif: 4-7 57.1% entucky 90 • 6-1	2ni	16-58 thair: 7- thair: 2- thair: 6	2-16 31 22.6 11 18.1 19 66.1	10-16 5% Gan 7% Gan	0 13 ne: 1 ne: 1	0 12 6-58 2-16 0-16	25 27 12 62	21 .6% .5%	44	4	16	2	6	200 Deadball ebound 4,2
FC 3FC FI	Team Totals 5 % 1st Half: 9-27 33.3% 5 % 1st Half: 0-5 0.0% 6 1st Half: 4-7 57.1% entucky 90 • 6-1	2ni 2ni	16-58 thaif: 7- thaif: 2- thaif: 6 Total FG-FGA	2-16 31 22.6 11 18.3 9 66.3 3-Ptr FG-FGA	10-16 5% Gan 7% Gan	0 13 ne: 1 ne: 1 Ret Off	0 12 6-58 2-16 0-16	25 27 12 62 ds Tot	21 '.6% '.5%	44 TP	4 A	16 TO	2 Bik	6 R	200 Seadbal abound 4,2
F0 3F0 F1 Ke	Team Totals 5 % 1st Half: 9-27 33.3% 5 % 1st Half: 0-5 0.0% 1 % 1st Half: 0-7 57.1% ntucky 90 ◆ 6-1 Player Travis, Reid	2ni 2ni	16-58 thair: 7- thair: 2- thair: 6 Total FG-FGA	2-16 31 22.6 11 18.3 -9 66.3 3-Ptr FG-FGA	10-16 5% Gan 5% Gan 5% Gan FT-FTA 4-5	0 13 ne: 1 ne: 1 Ret Off	0 12 6-58 2-16 0-16 counce Def '	27 12 62 ds Tot	21 :6% :5% :5%	44 TP	4 A	16 TO	2 Bik	6 Sti	200 Deadbal abound 4,2 Min 27
F0 3F0 F1 Ke	Team Totals 5 % 1st Haif: 9-27 33.3% 5 % 1st Haif: 0-5 0.0% 6 % 1st Haif: 4-7 57.1% entucky 90 • 6-1 Player Travis, Reid Washington, PJ	2ni 2ni f	16-58 thair: 7- thair: 2- thair: 6 Total FG-FGA 4-6 3-6	2-16 31 22.6 11 18.3 -9 66.3 3-Ptr FG-FGA 1-2 1-2	10-16 5% Gan 5% Gan 5% Gan 5% Gan 4-5 1-1	0 13 ne: 1 ne: 1 ne: 1 Off 0 2	0 12 6-58 2-16 0-16 0-16 0-16	25 27 12 62 ds Tot 6	21 .6% .5% .5%	44 TP 13 8	4 1 1	16 TO	2 Bik 1 0	6 Sti	200 Deadbal abbound 4,2 Min 27
F0 3F0 F1 Ke 22 25 03	Team Totals 3 % 1st Haif: 9-27 33.3 % 3 % 1st Haif: 9-5 0.0 % 1 % 1st Haif: 4-7 57.1 % Intucky 90 ◆ 6-1 Player Travis, Reid Washington, PJ Johnson, Keldon	2ni 2ni f f	16-58 1 haif: 7-1 haif: 2-1 haif: 6 Total FG-FGA 4-6 3-6 5-9	2-16 31 22.6 -11 18.5 -9 66.3 3-Ptr FG-FGA 1-2 1-2 1-3	10-16 5% Gan 2% Gan 7% Gan FT-FTA 4-5 1-1 4-5	0 13 ne: 1 ne: 1 Ret Off 0 2	0 12 6-58 2-16 0-16 0-16 0-16	0 25 27 12 62 ds Tot 8 3	21 1.6% 1.5% 1.5%	7P 13 8 15	4 1 1 2	16 TO 1 1 4	2 Bik 1 0	6 8 8 0 0	200 Deadbal ebound 4,2 Min 27 19 31
FC 3FC F1 Ke	Team Totals 5 % 1st Half: 9-27 33.3% 5 % 1st Half: 9-5 0.0% 5 % 1st Half: 0-5 0.0% 6 % 1st Half: 47 57.1% Intucky 90 • 6-1 Player Travis, Reid Washington, PJ Johnson, Keldon Quickley, Immanuel	f f g	16-58 1 half: 7 1 half: 2 1 half: 6 Total FG-FGA 4-6 3-6 5-9 1-3	2-16 31 22.6 11 18.3 19 66.3 3-Ptr FG-FGA 1-2 1-2 1-3 0-2	10-16 % Gan % Gan FT-FTA 4-5 1-1 4-5 2-2	0 13 ne: 1 ne: 1 Ret Off 0 2 0 0	0 12 6-58 2-16 0-16 0-16 0-16 0-16 0-16	0 25 27 12 62 ds Tot 8 3 2	21 26% 5% 5% 1 5	TP 13 8 15 4	4 1 1 2 2	16 TO 1 1 4 2	2 Bik 1 0 0	6 Sti	200 Deadbal abound 4,2 Min 27 19 31 20
FC 3FC F1 Ke 22 25 03 05 14	Team Totals 3 % 1st Half: 9-27 33.3 % 5 % 1st Half: 0-5 0.0 % 7 % 1st Half: 4-7 57.1 % entucky 90 ◆ 6-1 Player Travis, Reid Washington, PJ Johnson, Keldon Quickley, Immanuel Herro, Tyle	2ni 2ni f f	16-58 half: 7- half: 2- half: 6 Total FG-FGA 4-6 3-6 5-9 1-3 6-10	2-16 31 22.6 11 18. -9 66. 3-Ptr FG-FGA 1-2 1-2 1-3 0-2 2-5	10-16 5% Gan 5% Gan 7% Gan 4-5 1-1 4-5 2-2 2-2	0 13 ne: 1 ne: 1 ne: 1 0 0 0 1	0 12 6-58 2-16 0-16 0-16 0-16 0-16 7	0 25 27 12 62 ds Tot 6 8 3 2 8	21 26% 55% 55%	TP 13 8 15 4 16	4 1 1 2 2 1	16 1 1 4 2 0	2 Bik 1 0 0 0	6 Sti 0 0 0 5	200 Deadbal ebound 4,2 Min 27 19 31 20 28
FC 3FC FI Ke ## 22 25 03 05 14 00	Team Totals % Int Half: 9-27 33.3% % Int Half: 9-27 33.3% % Int Half: 0-5 0.0% % Int Half: 47 57.1% ntucky 90 • 6-1 Player Travis, Reid Washington, P.J Johnson, Keldon Quickley, Immanuel Herro, Tyler Green, Quade	f f g	16-58 d half: 7 d half: 2 d half: 6 Total FG-FGA 4-6 3-6 5-9 1-3 6-10 4-7	2-16 31 22.6 11 18.1 19 66.1 3-Ptr FG-FGA 1-2 1-3 0-2 2-5 4-7	10-16 5% Gan 2% Gan 4-5 1-1 4-5 2-2 2-2	0 13 ne: 1 ne: 1 ne: 1 0 0 1 0 0 1	0 12 6-58 2-16 0-16 0-16 0-16 0-17 2 7 2	0 25 27 12 62 ds Tot 8 3 2 8 2	21 26% 5% 5% 5% 1 5 1 0 1	TP 13 8 15 4 16 14	A 1 1 2 2 1 3	16 10 1 1 4 2 0 3	2 Bik 1 0 0 0	6 Sti	200 Deadbal ebound 4,2 Min 27 19 31 20 28 18
FC 3FC FI Ke 22 25 03 05 14 00 02	Team Totals 5% te tiadr. 9-27 33.3% 5% te tiadr. 9-5 50.5% 5% tex hair. 9-5 6.0% 6% tex hair. 9-5 7.1% mtucky 90 • 6-1 Player Travis, Reid Washington, PJ Johnson, Keldon Quickley, Immanuel Herro, Tyler Green, Quade	f f g	16-58 half: 7 half: 2 half: 6 Total FG-FGA 4-6 3-6 5-9 1-3 6-10 4-7 2-3	2-16 31 22.6 11 18.3 -9 66.3 3-Ptr FG-FGA 1-2 1-2 1-3 0-2 2-5 4-7 1-2	10-16 5% Gan 2% Gan 7% Gan 4-5 1-1 4-5 2-2 2-2 2-2	0 13 ne: 1 ne: 1 ne: 1 0 0 0 0 0 0 0 0 0 0 0 0 0 0 0 0 0 0	0 12 6-58 2-16 0-16 0-16 0-16 0-17 0-17 0-18	0 25 27 12 62 ds Tot 8 3 2 8 2 2	21 26% 55% 55% 1 5 1 0 1 0 1	TP 13 8 15 4 16 14 7	4 1 1 2 2 1 3 3	16 TO 1 1 4 2 0 3 2	2 Bik 1 0 0 0 0	6 Stil 0 0 0 0 0 1	200 beadbal ebound 4,2 Min 27 19 31 20 28 18 20
FC 3FC FT Ke 222 25 03 05 14 00 02 04	Team Totals 5% 1st kair. 9-27 33.3% 5% 1st kair. 0-5 0.0% 5% 1st kair. 0-5 0.0% 5% 1st kair. 0-5 0.0% 5% 1st kair. 0-7 57.1% mtw. 40 0-6-1 Player Travis, Reid Washington, PJ Washington, PJ Quickley, Immanuel Herro, Tyler Green, Quade Hagans, Ashton Kichards, Nick	f f g	16-58 half: 7 half: 2 half: 6 Total FG-FGA 4-6 3-6 5-9 1-3 6-10 4-7 2-3 2-3	2-16 31 22.6 11 18.2 -9 66.3 3-Ptr FG-FGA 1-2 1-3 0-2 2-5 4-7 1-2 0-2	10-16 5% Gan 2% Gan 7% Gan 4-5 1-1 4-5 2-2 2-2 2-2 2-2	0 13 ne: 1 ne: 1 ne: 1 0 0 0 1 1 0 0 0 2 2 0 0 2 2 0 0 1 1 0 0 0 2 2 0 0 0 1 1 0 0 0 0	0 12 6-58 2-16 0-16 0-16 6 6 3 2 7 2 2 0	0 25 27 12 62 ds Tot 6 8 3 2 8 2 2 2	21 26% 5% 5% 1 0 1 0 1 3	TP 13 8 15 4 16 14 7 6	4 1 1 2 2 1 3 3 0	16 TO 1 1 4 2 0 3 2 0	2 Bik 1 0 0 0 0 0 0 3	6 Sti 0 0 0 0 5 0 1 0	200 Deadbal abbound 4,2 Min 27 19 31 20 28 18 20 9
FC 3FC FI Ke 22 25 03 05 14 00 02 04 10	Team Totals 5% 1st Natr. 9-27 33.3%, 5% 1st Natr. 9-5 50.0%, 5% 1st Natr. 9-5 50.0%, 7% 1st Natr. 9-7 57.1%, mucky 90 • 6-1 Player Travis, Reid Washington, Pl Johnson, Keldon Quickley, Immanuel Herro, Tyler Green, Quaston Richards, Nick David, Jonny	f f g	Total FG-FGA 4-6 3-6 3-6-10 4-7 2-3 0-0	2-16 31 22.6 11 18.3 -9 66.3 3-Ptr FG-FGA 1-2 1-2 1-3 0-2 2-5 4-7 1-2 0-0	10-16 5% Gan 2% Gan 7% Gan 4-5 1-1 4-5 2-2 2-2 2-2 2-2 2-2 2-2	0 13 ne: 1 ne: 1 ne: 0 0 0 0 1 1 0 0 0 2 0 0 0 1 0 0 0 0 0 0	0 12 6-58 2-16 0-16 0-16 0 0 0 0 0 0 0 0 0 0 0 0 0 0 0 0 0 0 0	0 25 27 12 62 ds Tot 6 8 3 2 8 2 2 2 2	21 .6% .5% .5% PF 1 0 1 0 1 3 0	TP 13 8 15 4 16 14 7 6 0	A 1 1 2 2 1 3 3 3 0 0 0	16 10 11 14 20 03 20 00	2 Bik 1 0 0 0 0 0 0 3 0	6 Still 0 0 0 5 0 1 0 0 0	200 Deadbal ebound 4,2 Min 27 19 31 20 28 18 20 9 2
FC 3FC FI Ke 22 25 03 05 14 00 02 04 10	Team Totals 5% 1st Natr. 9-27 33.3% 5% 1st Natr. 0-5 0.0% 5% 1st Natr. 0-5 0.0% 7% 1st Natr. 0-5 0.0% 7% 1st Natr. 0-7 57.1% mucky 90 • 6-1 Player Travis, Reid Washington, PJ Johnson, Nedon Johnson, Temanuel Herro, Tyler Green, Quade Hagans, Ashton Richards, Nick David, Jonny Montgomery, EJ	f f g	16-58 half: 7 half: 2 half: 6 Total FG-FGA 4-6 3-6 5-9 1-3 6-10 4-7 2-3 2-3	2-16 31 22.6 11 18.2 -9 66.3 3-Ptr FG-FGA 1-2 1-3 0-2 2-5 4-7 1-2 0-2	10-16 5% Gan 2% Gan 7% Gan 4-5 1-1 4-5 2-2 2-2 2-2 2-2	0 13 ne: 1 ne: 1 ne: 0 0 0 0 1 1 0 0 0 2 0 1 1 0 0 0 1 1 0 0 0 1 1 0 0 0 1 1 0 0 0 1 1 0 0 0 1 1 0 0 0 0 1 1 0	0 12 6-58 2-16 0-16 0-16 0 0 0 0 0 0 0 0 0 0 0 0 0 0 0 0 0 0 0	0 25 12 62 62 7 ot 8 3 2 8 2 2 2 0 4	21 26% 5% 5% 1 0 1 0 1 3	TP 13 8 15 4 16 14 7 6	4 1 1 2 2 1 3 3 0	16 TO 1 1 4 2 0 3 2 0	2 Bik 1 0 0 0 0 0 0 3	6 Sti 0 0 0 0 5 0 1 0	200 Deadbal abbound 4,2 Min 27 19 31 20 28 18 20 9
3F6 F7 Ke 22 25 03 05 14 00 02 04 10	Team Totals % 1st Nat? 9-27 33.3% % 1st Nat? 0-5 0.0% % 1st Nat? 0-5 0.0% Twin 1st Nat? 0-7 57.1% Twin 1st Nat? 0-7 57.1% Twin 1st Nat? 0-7 57.1% Player Travis, Reid Washington, Pl Johnson, Keldon Quickley, Immanuel Herro, Tyler Green, Quaden Richards, Nick David, Jonny Montgomery, EJ Team	f f g	Total FG-FGA 4-6 3-6 5-9 1-3 6-10 4-7 2-3 2-3 0-0 3-6	2-16 31 22.6 31 18.2 11 18.2 19 66.3 3-Ptr FG-FGA 1-2 1-2 1-3 0-2 2-5 4-7 1-2 0-0 0-1	10-16 5% Gan 5% Gan 5% Gan 4-5 1-1 4-5 2-2 2-2 2-2 2-2 2-2 1-2	0 13 ne: 1 ne: 1 ne: 1 ne: 1 0 0 0 0 0 0 0 0 0 0 0 0 0 0 0 0 0 0	0 12 6-58 2-16 0-16 0-16 6 6 3 2 7 2 2 0 0 3	0 25 12 62 62 63 70t 6 8 3 2 8 2 2 2 0 4 3	21 2.6% 2.5% 2.5% 1 5 1 0 1 0 1 3 0 4	TP 13 8 15 4 16 14 7 6 0 7	A 1 1 2 2 1 3 3 0 0 2	16 10 1 1 4 2 0 3 2 0 0 1	2 Bik 1 0 0 0 0 0 0 3 0 1	6 Still 8 O O O O O O O O O O O O O O O O O O	200 beadbal 4,2 Min 27 19 31 20 28 18 20 9 2 26
FC 3FC FI Ke 22 25 03 05 14 00 02 04 10	Team Totals 5% 1st Natr. 9-27 33.3% 5% 1st Natr. 0-5 0.0% 5% 1st Natr. 0-5 0.0% 7% 1st Natr. 0-5 0.0% 7% 1st Natr. 0-7 57.1% mucky 90 • 6-1 Player Travis, Reid Washington, PJ Johnson, Nedon Johnson, Temanuel Herro, Tyler Green, Quade Hagans, Ashton Richards, Nick David, Jonny Montgomery, EJ	f f g	Total FG-FGA 4-6 3-6 5-9 1-3 6-10 4-7 2-3 2-3 0-0 3-6	2-16 31 22.6 11 18.3 -9 66.3 3-Ptr FG-FGA 1-2 1-2 1-3 0-2 2-5 4-7 1-2 0-0	10-16 5% Gan 5% Gan 5% Gan 4-5 1-1 4-5 2-2 2-2 2-2 2-2 2-2 1-2	0 13 ne: 1 ne: 1 ne: 1 ne: 1 0 0 0 0 0 0 0 0 0 0 0 0 0 0 0 0 0 0	0 12 6-58 2-16 0-16 0-16 6 6 3 2 7 2 2 0 0 3	0 25 12 62 62 7 ot 8 3 2 8 2 2 2 0 4	21 2.6% 2.5% 2.5% 1 5 1 0 1 0 1 3 0 4	TP 13 8 15 4 16 14 7 6 0 7	A 1 1 2 2 1 3 3 3 0 0 0	16 10 1 1 4 2 0 3 2 0 0 1	2 Bik 1 0 0 0 0 0 0 3 0	6 Still 0 0 0 5 0 1 0 0 0	200 beadbal 4,2 Min 27 19 31 20 28 18 20 9 2 26
FC 3FC FI Ke 22 25 03 05 14 00 02 04 10	Team Totals % 1st Nat? 9-27 33.3% % 1st Nat? 0-5 0.0% % 1st Nat? 0-5 0.0% Twin 1st Nat? 0-7 57.1% Twin 1st Nat? 0-7 57.1% Twin 1st Nat? 0-7 57.1% Player Travis, Reid Washington, Pl Johnson, Keldon Quickley, Immanuel Herro, Tyler Green, Quaden Richards, Nick David, Jonny Montgomery, EJ Team	f f g	Total FG-FGA 4-6 3-6 5-9 1-3 6-10 4-7 2-3 2-3 0-0 3-6	2-16 31 22.6 31 18.2 11 18.2 19 66.3 3-Ptr FG-FGA 1-2 1-2 1-3 0-2 2-5 4-7 1-2 0-0 0-1	10-16 5% Gan 5% Gan 5% Gan 4-5 1-1 4-5 2-2 2-2 2-2 2-2 2-2 1-2	0 13 ne: 1 ne: 1 ne: 1 ne: 1 0 0 0 0 0 0 0 0 0 0 0 0 0 0 0 0 0 0	0 12 6-58 2-16 0-16 0-16 6 6 3 2 7 2 2 0 0 3	0 25 12 62 62 63 70t 6 8 3 2 8 2 2 2 0 4 3	21 2.6% 2.5% 2.5% 1 5 1 0 1 0 1 3 0 4	TP 13 8 15 4 16 14 7 6 0 7	A 1 1 2 2 1 3 3 0 0 2	16 10 1 1 4 2 0 3 2 0 0 1	2 Bik 1 0 0 0 0 0 0 3 0 1	6 Still 8 O O O O O O O O O O O O O O O O O O	200 deadbail debound 4,2 Min 27 19 31 20 28 18 20 9 2 26

re by periods 1st 2nd Total mouth 22 22 44 tucky 44 46 90

GAME TWO #2/2 KENTUCKY 71, SOUTHERN ILLINOIS 59



Last FG - SIU 2nd-02:38, UK 2nd-00:34. Largest lead - SIU by 8 1st-15:11, UK by 12 2nd-00:34. SIII led for 19:31. UK led for 17:40. Game was tied for 02:49.

GAME FIVE #10/10 KENTUCKY 87, WINTHROP 74

| In Off 2nd Fast | Points | Paint T/O | Chance Break Bench | SIU 28 19 8 8 6 | UK 30 11 17 14 32 |

Score tied - 3 times. Lead changed - 5 times.



Official Basketball Box Score - Game Totals - Final Statistics
Winthrop vs Kentucky
11/21/18 1:00 p.m. at Rupp Arena - Lexington, KY

Wi	nthrop	74	•	2-3
	Discor			

		lotal	3-Ptr		. Re	bour	ids .							
	Player	FG-FGA	FG-FGA	FT-FTA	Off	Def	Tot	PF	TP	A	TO	Blk	Stl	Min
25	Ferguson, Josh r	4-9	3-5	0-0	1	7	8	3	11	2	4	0	1	36
00	Smith, Nych g	2-10	0-2	0-0	0	2	2	1	4	4	2	0	0	26
03	Anumba, Micheal	1-4	0-1	2-3	1	1	2	1	4	1	1	0	0	18
13	Broman, Bjorn g	2-9	2-7	0-0	0	2	2	3	6	0	1	0	0	30
21	Zunic, Kyle g		2-2	0-2	0	0	0	1	10	2	1	0	0	18
11	Falden, Charles	3-5	2-2	3-3	0	3	3	0	11	1	1	0	2	21
14	Pickett, Adam	5-8	0-2	0-0	0	4	4	4	10	5	7	0	1	24
15	Ukaegbu, Jermaine	2-2	0-0	0-0	0	0	0	5	4	0	1	0	0	7
22	Awad, Austin	4-7	3-6	0-0	0	1	1	3	11	0	0	0	0	17
30	Scerbinskis, Raivis	1-1	1-1	0-0	0	0	0	0	3	1	0	0	0	3
	Team				0	0	0				1			
	Totals	28-59	13-28	5-8	2	20	22	21	74	16	19	0	4	200
FG													Deadbal	

	% 1st Half: % 1st Half:	7-17 2-5	41.2% 40.0%			i-11 54.5 3-3 10			13-21 5-8		.5%					R	tebound 1
Ke	ntucky 87	• 4-	ı														
					Total	3-Ptr		Re	bour	nds							
	Player				FG-FG/	FG-FGA	FT-FTA	Off	Def	Tot	PF	TP	Α	TO	Blk	Stl	Min
04	Richards, I	Nick		f	4-4	0-0	2-2	1	0	1	2	10	0	2	2	0	12
25	Washingto	in, PJ		f	7-11	0-1	5-7	1	10	11	0	19	4	3	1	3	27
03	Johnson, F	(eldo	1	g	4-10	2-5	3-6	1	6	7	2	13	1	2	0	1	26
05	Quickley, I	Imma	nuel	9	1-1	1-1	0-0	0	6	6	3	3	3	1	0	0	31

31-55 7-18 18-24 FG % 1st Half: 18-30 60.0% 2nd half: 13-25 52.0% Game: 31-55 56.4% 3FG % 1st Half: 4-10 40.0% 2nd half: 3-8 37.5% Game: 7-18 38.9% FT% 1st Half: 11-16 68.8% 2nd half: 7-8 87.5% Game: 18-24 75.0%

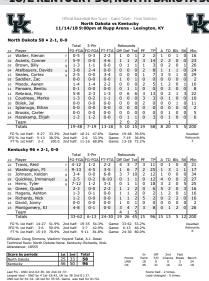
Officials: Todd Austin, Will Howard, K.B. Burdett Jr. Technical fouls: Winthrop-None. Kentucky-None.

core by periods	1st	2nd	Total		In	
Winthrop	37	37	74	Points WINTHR	Paint 24	
Kentucky	51	36	87	UK	42	

GAME EIGHT #10/9 KENTUCKY 78, UNC GREENSBORO 61

12/1/8 11:09 mat Rupp Area— Lexington, KY	ee F	© 61 • 7-2 Player	2/1,	/18 1:								~				9 ;
Payer	ee F	Player				t Kupp	Are	na -	Le	ĸıng	ton,	ĸŧ				
Figure F	14 C															
Calloway, Kyrin 2-6 1-3 0-0 1 6 7 1 5 0 1 1 1 34 Dickey, James 7 2-6 0-0 0-2 2 2 4 5 4 0 1 2 1 24 Massey, Malik 0-7 0-7 0-0 0 1 0 1 1 0 1 1 0 1 2 Massey, Malik 0-7 0-7 0-0 1 0 1 1 0 1 1 0 1 2 Massey, Malik 0-7 0-7 0-7 0-7 0-7 1 2 3 2 2 2 1 0 3 Miller, Isalah 6-16 0-1 0-0 1 2 3 2 2 2 2 2 3 Miller, Isalah 6-16 0-1 0-0 1 2 3 1 2 2 2 2 2 3 Miller, Isalah 0-1 0-1 0-0 0 0 0 0 0 0 0 0	14 C															
Dickey, James 2-6 0-0 0-2 2 2 4 5 4 0 1 2 1 24	21 E			FG-FG.	A FG-FGA	FT-FTA	Off	Def	Tot	PF	TP	Α	то	Blk	Stl	Min
Massey, Malk 0-7		Galloway, Kyrin	f	2-6	1-3	0-0	1	6	7	1	5	0	1	1	1	34
Adomso, Francis 6-12 5-7 5-7 2 1 3 2 22 2 4 0 0 29	22 8	Dickey, James	f	2-6	0-0	0-2	2	2	4	5	4	0	1	2	1	24
Troy, Demetrius 6 4-13 1-3 0-0 2 1 3 2 9 2 1 3 3 50 Miller, Issaiah 6 6-16 0-10 0-0 1 1 2 0 11 2 0 12 2 2 0 2 3 1 3 50 Miller, Staiah 6 6-16 0-10 0-0 1 2 3 1 1 2 0 0 12 2 0 0 2 3 1 3 50 Miller, Staiah 7 0 0-10 1 0 0 1 1 2 0 1 1 2 0 0 1 0 0 0 0 6 Machadalam, Mohamme 1-2 0-0 0-0 1 2 0 1 0 1 0 0 0 0 0 0 6 Machadam, Mohamme 1-2 0-0 0-0 1 2 0 0 0 0 0 0 0 0 0 0 0 0 0 0 0 0 0		Massev, Malik		0-7	0-4	0-0	1	0		1	0		1	0	1	25
Miller, Isalash 6-16 0-1 0-0 1 1 1 2 0 12 2 2 0 2 31 Abdulsalam, Mohamme 1-2 0-0 0-0 1 2 3 1 2 0 0 0 0 0 6 Allegri, Angelo All	10 F	Alonso, Francis	9	6-12	5-7	5-7		1					4			29
Abdukslam, Mohamme 1-2 0-0 0-0 1 2 3 1 2 0 0 0 0 6 6 Milegri, Angelo 0-1 0-0 0 0 0 0 0 0 0 0 0 0 0 0 0 0 0 0	11 7	Troy, Demetrius		4-13	1-3	0-0	2	1			9		1	0		30
Abdulsalam, Mohamme 1-2 0-0 0-0 1 2 3 1 2 0 0 0 0 6 6 Milegri, Angelo 0-1 0-0 0 0 0 0 0 0 0 0 0 0 0 0 0 0 0 0	01 1	Miller, Isaiah		6-16	0-1	0-0	1	1	2	0	12	2	2	0	2	31
Hamilton, First A-3-3 0-0 1-1 1 3 4 5 7 0 1 0 0 14			e	1-2	0-0	0-0	1	2				0	0	0	0	6
Hamilton, First A-3-3 0-0 1-1 1 3 4 5 7 0 1 0 0 14	13 A	Alleari, Angelo		0-1	0-1	0-0	0	0	0	0	0	0	0	0	0	1
Team	35 H	Hamilton, Eric		3-3	0-0	1-1	1	3	4	5	7	0	1	0	0	14
Team	44 F	Hunter, Kaleb		0-1	0-1	0-0	0	0	0	0	0	0	0	0	0	6
18 h 18 H 18 H 18 H 2 H 3 C 18 M 2 H 18 H 2 H 3 C 18 M 2 H 3 H 3 H 3 H 3 H 3 H 3 H 3 H 3 H 3 H	7	Team					1	2	3							
Tayls, 18 is 14 is 64 250% 2nd hair. 1-12 8.7% Genee. 7-20 35.0% A note: 1-12 8.7% Genee. 7-20 35.0% A note: 1-12 8.7% Genee. 7-20 35.0% A note: 1-12 8.7% A	7	Totals		24.6	7-20	6.10	12	10	20	17	61	7	11	2	0	200
Travis, Red #8-16 1-1 5-6 4 8 12 1 22 2 0 0 1 37 Washington, P1 4 9 1-11 0-1 3 5 8 4 9 2 4 0 0 1 37 Washington, P2 4 9 1-11 0-1 3 5 8 4 9 2 4 0 0 1 37 Washington, Reldon 6 4-7 1-1 4-6 2 9 11 1 13 2 2 0 1 31 Quickley, Immanuel 9 0-2 0-2 1-2 0 1 1 1 1 1 1 0 0 1 31 Herro, Tyler 6-12 2-6 4-6 1 4 5 3 18 1 3 1 0 35 Green, Quade 1-3 0-1 10-0 0 0 0 1 2 1 2 1 2 0 0 3	FT 9	% 1st Half: 6-8 75.0% % 1st Half: 6-8 75.0%	2nc	i half: I i half: i half:	10-36 27.1 1-12 8. 0-2 0.	8% Gar 3% Gar	ne: 2 ne: ne:	7-20 6-10	35 35 60	.8%	01	,	11	,		Deadball sebounds
Washington, PI t 4-9 1-1 0-1 3 5 8 4 9 2 4 0 0 2 Johnson, Keldon 0 4-7 1-1 4-6 2 9 11 1 13 2 2 0 1 3 1 0 0 1 3 1 0 0 1 1 1 1 1 0 0 1 1 1 1 0 0 1 1 3 1 0	FT 9	% 1st Half: 6-8 75.0% % 1st Half: 6-8 75.0% tucky 78 • 7-1	2nc	i half: I i half: i half: i half:	10-36 27.1 1-12 8.1 0-2 0.1	8% Gar 3% Gar 0% Gar	ne: 2 ne: ne:	24-67 7-20 6-10	35 35 60 ds	.8% .0% .0%					R	Deadball ebounds 4
Johnson, Keldon 0 4-7 1-1 4-6 2 9 11 1 32 2 0 1 31 Quickley, Immanuel 9 0-2 0-2 1-2 1 1 1 1 1 1 1 0 1 31 Herro, Tyler 9 6-12 2-6 4-6 1 4-5 3 18 1 3 1 0 35 Green, Quade 1-3 0-1 0-0 0 0 1 2 1 2 0 8	SFG 9 FT 9 Kent	% 1st Half: 6-8 75.0% % 1st Half: 6-8 75.0% tucky 78 • 7-1	2nd 2nd	half: 1 half: half: half: Total	10-36 27.1 1-12 8.1 0-2 0.1 3-Ptr	8% Gar 3% Gar 0% Gar	ne: 2 ne: ne: Rel	24-67 7-20 6-10 ooun Def	35 35 60 ds	.8% .0% .0%	ТР	A	TO	Blk	Sti	Deadball sebounds 4
Quickley, Immanuel 9 0-2 0-2 1-2 0 1 1 1 1 1 1 0 0 17 Herro, Tyler 9 6-12 2-6 4-6 1 4 5 3 18 1 3 1 0 35 Green, Quade 1-3 0-1 0-0 0 0 0 1 2 1 2 0 0 8	Kent	% 1st Half: 6-8 75.0% % 1st Half: 6-8 75.0% tucky 78 • 7-1 Player Travis, Reid	2nd 2nd	half: i half: i half: i half: Total FG-FG. 8-16	10-36 27.1 1-12 8.1 0-2 0.1 3-Ptr A FG-FGA 1-1	8% Gar 3% Gar 0% Gar FT-FTA 5-6	ne: 2 ne: ne: Rel	24-67 7-20 6-10 boun Def	35 35 60 ds Tot	.8% .0% .0%	TP 22	A 2	TO 0	Blk 0	Sti 1	Min 37
Herro, Tyler 9 6-12 2-6 4-6 1 4 5 3 18 1 3 1 0 35 Green, Quade 1-3 0-1 0-0 0 0 0 1 2 1 2 0 0 8	Keni	% 1st Half: 6-8 75.0% % 1st Half: 6-8 75.0% tucky 78 • 7-1 Player Travis, Reld Washington, PJ	2nc 2nc	half: 1 half: half	10-36 27:1 1-12 8:0-2 0:1 3-Ptr A FG-FGA 1-1 1-1	8% Gar 3% Gar 0% Gar FT-FTA 5-6 0-1	Rel Off 4	24-67 7-20 6-10 coun Def 8	35 35 60 ds Tot 12 8	.8% .0% .0%	TP 22 9	A 2 2	TO 0 4	Blk 0 0	Sti 1	Min 37
Green, Quade 1-3 0-1 0-0 0 0 0 1 2 1 2 0 0 8	3FG 9 FT 9 Kent 22 1 25 \ 103 J	% 1st Half: 6-8 75.0% % 1st Half: 6-8 75.0% tucky 78 • 7-1 Player Travis, Reid Washington, PJ Johnson, Keldon	2nc 2nc	Total FG-FG 8-16 4-9 4-7	10-36 27:1 1-12 8:0-2 0:1 3-Ptr A FG-FGA 1-1 1-1	8% Gar 3% Gar 0% Gar FT-FTA 5-6 0-1 4-6	Rei Off 4 3 2	24-67 7-20 6-10 5oun Def 8 5	35 35 60 ds Tot 12 8	.8% .0% .0%	TP 22 9 13	A 2 2 2 2	TO 0 4 2	Blk 0 0	Sti 1 0 1	Min 37 28 31
	3FG 9 FT 9 Kent 22 1 25 V	% 1st Half: 6-8 75.0% % 1st Half: 6-8 75.0% tucky 78 • 7-1 Player Travis, Reid Washington, PJ Johnson, Keldon Quickley, Immanuel	f f g	Total FG-FG 8-16 4-9 4-7 0-2	10-36 27.3 1-12 8.3 0-2 0.1 3-Ptr A FG-FGA 1-1 1-1 1-1 0-2	8% Gar 3% Gar 0% Gar FT-FTA 5-6 0-1 4-6 1-2	Rel Off 4 3 2	84-67 7-20 6-10 boun Def 8 5 9	35 35 60 ds Tot 12 8 11	.8% .0% .0%	TP 22 9 13	A 2 2 2 2	TO 0 4 2 1	Blk 0 0 0	Sti 1 0 1 0 1 0	Min 37 28 31
	SFG 9 FT 9 Kent 22 T 25 V 03 J 05 C 14 H	% 1st Halff 6-8 75.0% % 1st Halff 6-8 75.0% tucky 78 • 7-1 Player Travis, Reld Washington, PJ Johnson, Keldon Quickley, Immanuel Herro, Tyler	f f g	Total FG-FG. 8-16 4-9 4-7 0-2 6-12	3-Ptr A FG-FGA 1-1 1-1 1-1 1-1 0-2 2-6	8% Gar 3% Gar 0% Gar FT-FTA 5-6 0-1 4-6 1-2 4-6	Rel Off 4 3 2 0 1	24-67 7-20 6-10 Def 8 5 9 1	35 60 ds Tot 12 8 11 1	.8% .0% .0% .0%	TP 22 9 13 1 18	A 2 2 2 1 1	TO 0 4 2 1 3	Bik 0 0 0 0	Sti 1 0 1 0 0 0	Min 37 28 31 17 35
nagans, Asiron 1-3 0-0 3-3 0 2 2 2 5 3 2 1 3 28	3FG 9 FT 9 Kent 22 1 25 V 03 J 05 C 14 H	% 1st Half: 6-8 75.0% % 1st Half: 6-8 75.0% tucky 78 • 7-1 Player Travis, Reld Washington, PJ Johnson, Keldon Quickley, Immanuel Herro, Tyler Green, Quade	f f g	Total FG-FG. 8-16 4-9 4-7 0-2 6-12 1-3	3-Ptr A FG-FGA 1-1 1-1 1-1 1-1 0-2 2-6 0-1	8% Gar 3% Gar 0% Gar 5-6 0-1 4-6 1-2 4-6 0-0	Rei Off 4 3 2 0 1	24-67 7-20 6-10 Def 8 5 9 1 4	35 60 ds Tot 12 8 11 1 5	.8% .0% .0% .0%	TP 22 9 13 1 18 2	A 2 2 2 1 1	TO 0 4 2 1 3 2	Blk 0 0 0 0 1	Sti 1 0 1 0 0 0 0 0	Min 37 28 31 17 35 8
	## FT 9 Kent ## FT 9 Kent ## FT 9 Kent ## FT 9 ##	% 1st Half: 6-8 75.0% % 1st Half: 6-8 75.0% tucky 78 • 7-1 Player Travis, Reid Washington, PJ Johnson, Keldon Quickley, Immanuel Herro, Tyler Green, Quade Hagans, Ashton	f f g	Total FG-FG 8-16 4-9 4-7 0-2 6-12 1-3 1-3	3-Ptr A FG-FGA 1-1 1-1 1-1 1-1 0-2 2-6 0-1 0-0	8% Gar 3% Gar 0% Gar 5-6 0-1 4-6 1-2 4-6 0-0 3-3	Rel Off 4 3 2 0 1 0 0	24-67 7-20 6-10 Def 8 5 9 1 4 0 2	35 35 60 ds Tot 12 8 11 1 5 0 2	.8% .0% .0% .0%	TP 22 9 13 1 18 2	A 2 2 2 1 1 1 3	TO 0 4 2 1 3 2 2 2	Blk 0 0 0 0 1 0	Sti 1 0 1 1 0 0 0 3	Min 37 28 31 17 35 8 28
	## FT 9 Kent ## F 9 22 1 25 \ \ \ \ \ \ \ \ \ \ \ \ \ \ \ \ \ \ \	% 1st Half: 6-8 75.0% k1st Half: 6-8 75.0% tucky 78 • 7-1 Player Travis, Reid Washington, PJ Johnson, Keldon Quickley, Immanuel Herro, Tyler Green, Quade Hagans, Ashton	f f g	Total FG-FG 8-16 4-9 4-7 0-2 6-12 1-3 1-3 0-0	3-Ptr A FG-FGA FG-1-1 1-1 1-1 1-1 0-2 2-6 0-1 0-0 0-0	8% Gar 3% Gar 0% Gar 10% Gar 1-1 4-6 1-2 4-6 0-0 3-3 0-0	Rei Off 4 3 2 0 1 0 0 0	24-67 7-20 6-10 Def 8 5 9 1 4 0 2	ds Tot 12 8 11 1 5 0 2	.8% .0% .0%	TP 22 9 13 1 18 2 5	A 2 2 2 1 1 1 3 0	TO 0 4 2 1 3 2 2 1 1	Blk 0 0 0 0 1 1	Stil 1 0 1 1 0 0 0 0 3 0 0	Min 37 28 31 17 35 8 28 1
Montgomery, EJ 4-6 0-0 0-0 3 2 5 1 8 0 2 1 0 15	3FG 9 FT 9 Kent 22 T 25 V 03 J 05 (0 14 H 00 (0 02 H 04 F 23 N	% 1st half: 6-8 75.0% % 1st half: 6-75.0% *tucky 78 • 7-1 Player Travis, Reid Washington, P Johnson, Keldon Quickley, Immanuel Herro, Tyler Green, Quade Hagans, Ashton Richards, Nick Montqomery, EJ	f f g	Total FG-FG 8-16 4-9 4-7 0-2 6-12 1-3 1-3 0-0	3-Ptr A FG-FGA FG-1-1 1-1 1-1 1-1 0-2 2-6 0-1 0-0 0-0	8% Gar 3% Gar 0% Gar 10% Gar 1-1 4-6 1-2 4-6 0-0 3-3 0-0	Rei Off 4 3 2 0 1 0 0 0 3	24-67 7-20 6-10 Def 8 5 9 1 4 0 2 0 2	35 35 60 ds Tot 12 8 11 1 5 0 2	.8% .0% .0%	TP 22 9 13 1 18 2 5	A 2 2 2 1 1 1 3 0	TO 0 4 2 1 3 2 2 1 1	Blk 0 0 0 0 1 1	Stil 1 0 1 1 0 0 0 0 3 0 0	Min 37 28 31 17 35 8 28 1
11	FT 9	% 1st Half: 6-8 75.0% % 1st Half: 6-8 75.0% tucky 78 • 7-1	2nc	i half: I i half: i half: i half:	10-36 27.1 1-12 8.1 0-2 0.1	8% Gar 3% Gar 0% Gar	ne: 2 ne: ne:	24-67 7-20 6-10	35 35 60 ds	.8% .0% .0%					R	De
	(ent)	% 1st Half: 6-8 75.0% % 1st Half: 6-8 75.0% tucky 78 • 7-1 Player Travis, Reid Washington, PJ Johnson, Keldon Quickley, Immanuel Herro, Tyler Green, Quade Hagans, Ashton	f f g	Total FG-FG 8-16 4-9 4-7 0-2 6-12 1-3 1-3	3-Ptr A FG-FGA 1-1 1-1 1-1 1-1 0-2 2-6 0-1 0-0	8% Gar 3% Gar 0% Gar 5-6 0-1 4-6 1-2 4-6 0-0 3-3	Rei Off 4 3 2 0 1 0 0 0	24-67 7-20 6-10 Def 8 5 9 1 4 0 2	ds Tot 12 8 11 1 5 0 2	.8% .0% .0% .0%	TP 22 9 13 1 18 2 5	A 2 2 2 1 1 1 3 0	TO 0 4 2 1 3 2 2 1 1	Blk 0 0 0 0 1 0	Stil 1 0 1 1 0 0 0 0 3 0 0	Min 37 28 31 17 35 8 28 1
Montgomery, EJ 4-6 0-0 0-0 3 2 5 1 8 0 2 1 0 15	(ent)	% 1st Half: 6-8 75.0% k1st Half: 6-8 75.0% tucky 78 • 7-1 Player Travis, Reid Washington, PJ Johnson, Keldon Quickley, Immanuel Herro, Tyler Green, Quade Hagans, Ashton	2nc 2nc	Total FG-FG 8-16 4-9 4-7 0-2 6-12 1-3 1-3 0-0	3-Ptr A FG-FGA FG-1-1 1-1 1-1 1-1 0-2 2-6 0-1 0-0 0-0	8% Gar 3% Gar 0% Gar 10% Gar 1-1 4-6 1-2 4-6 0-0 3-3 0-0	Rei Off 4 3 2 0 1 0 0 0 3	24-67 7-20 6-10 Def 8 5 9 1 4 0 2	35 35 60 ds Tot 12 8 11 1 5 0 2	.8% .0% .0%	TP 22 9 13 1 18 2 5	A 2 2 2 1 1 1 3 0	TO 0 4 2 1 3 2 2 1 1	Blk 0 0 0 0 1 1	Stil 1 0 1 1 0 0 0 0 3 0 0	Min 37 28 31 17 35 8 28 1
	FT 9 Kent 10 F 12 T 15 V 10 G 14 H 10 C 10 F 10 F	% 1st half: 6-8 75.0% % 1st half: 6-75.0% *tucky 78 • 7-1 Player Travis, Reid Washington, P Johnson, Keldon Quickley, Immanuel Herro, Tyler Green, Quade Hagans, Ashton Richards, Nick Montqomery, EJ	2nc 2nc	Total FG-FG 8-16 4-9 4-7 0-2 6-12 1-3 1-3 0-0 4-6	3-Ptr A FG-FGA 1-1 1-1 1-1 1-1 1-1 1-0-2 2-6 0-1 0-0 0-0 0-0	8% Gar 3% Gar 0% Gar 5-6 0-1 4-6 1-2 4-6 0-0 3-3 0-0 0-0	Rei off 4 3 2 0 1 0 0 0 3 2	24-67 7-20 6-10 Def 8 5 9 1 4 0 2 0 2	35 35 60 ds Tot 12 8 11 1 5 0 2 0 5	PF 1 4 1 1 3 1 2 1 1 1	TP 22 9 13 1 18 2 5 0 8	A 2 2 2 1 1 1 3 0 0	TO 0 4 2 1 3 2 2 1 1	Blk 0 0 0 0 1 1	Stil 1 0 1 1 0 0 0 3 0 0 0	Min 37 28 31 17 35 8 28 1 15

GAME THREE #10/2 KENTUCKY 96, NORTH DAKOTA 58



GAME SIX #10/10 KENTUCKY vs. TENNESSEE STATE



Tennessee State vs Kentucky
11/23/18 7:00 p.m. at Rupp Arena - Lexington, KY



			Total	3-Ptr			boun								
	Player		FG-FGA	FG-FGA	FT-FTA	Off	Def	Tot	PF	TP	Α	TO	Blk	Stl	Min
02	Egbuta, Emmanuel	f	4-10	0-0	5-7	1	5	6	4	13	1	0	0	2	30
80	Chaffee Jr., Stokley	- 1	3-4	0-0	2-2	3	1	4	4	8	0	2	0	0	22
00	Chaney, Armani	g	1-6	0-3	0-0	0	1	1	3	2	4	2	0	0	24
3	Fitzpatrick-Dorsey	g	8-14	2-5	0-2	1	3	4	3	18	2	4	0	0	31
1	McKnight, Kamar	g	3-10	1-3	3-6	3	6	9	3	10	2	1	0	1	32
1	Littlejohn, Michael		0-0	0-0	0-0	0	0	0	0	0	2	1	0	0	6
14	Moore, Damarri		0-1	0-0	0-0	0	1	1	0	0	0	0	0	0	5
)5	Morris, Dave		0-4	0-2	2-2	0	1	1	2	2	0	1	1	1	17
10	Davis, Tripp		2-2	2-2	0-0	0	0	0	2	6	0	0	0	1	17
12	Cummings, Daniel		1-1	1-1	0-0	0	0	0	4	3	0	2	0	0	8
13	Henderson, Dajion		0-2	0-0	0-0	0	0	0	4	0	0	2	0	0	8
	Team					2	0	2				4			
_	Totals		22-54	6-16	12-19	10	18	28	29	62	11	19	1	5	200

FG % 1st Half: 10-28 35.7% 2nd half: 12-26 46.2% Game: 22-54 40.7% 3FG % 1st Half: 2-5 40.0% 2nd half: 4-11 36.4% Game: 6-16 37.5% FT % 1st Half: 5-9 55.6% 2nd half: 7-10 70.0% Game: 12-19 63.2%

Kentucky 77 • 5-1

Total 3-Ptr | Frank | 23-52 4-15 27-41 14 23 37 14 77 8 14 5 Team 4 200 FG % 1st Half: 9-27 33.3% 2nd half: 14-25 56.0% Game: 23-52 44.2% 3FG % 1st Half: 1-10 10.0% 2nd half: 3-5 60.0% Game: 4-15 26.7% FT % 1st Half: 16-20 80.0% 2nd half: 11-21 52.4% Game: 27-41 65.9%

Officials: Don Daily, Patrick Evans, Rob Rorke Technical fouls: Tennessee State-None. Kentucky-Richards, Nick

Score by periods Tennessee State	27	2nd	Total 62	Poir	its	In Paint	Off T/O	2nd Chance	Fast Break	Ber
	25	42	77	TSU		32	17	12	7	1:
Kentucky	35	42	77	TSL		32	23	12 18	7	

GAME NINE SETON HALL 84, #9/8 KENTUCKY 83 (OT)

4	5		12/8/18 1	ioon at Ma	dison Squ	uare G	arder	n, Ne	w Yor	k					J
Set	ton Hall 84 • 6-3		Total	3-Ptr		Reh	oun	ds							
	Player			FG-FGA	ET-ETA				PF	TP	ΙA	то	Blk	Stl	Mir
	CALE.MYLES	1	4-18	3-10	6-6	0	4	4	2	17	0	3	0	0	44
	MAMUKELASHVILI.S	1	1-3	0-1	1-2	4	4	8	5	3	3	1	0	0	20
00	MCKNIGHT.OUINCY	0	5-9	1-2	4-4	0	1	1	4	15	5	6	1	4	40
01	NZEI.MICHAEL	q	2-2	0-0	1-2	1	3	4	5	5	0	1	3	0	20
13	POWELL.MYLES	0	9-16	6-11	4-8	0	1	1	1	28	4	4	0	1	43
02	NELSON, ANTHONY	-	1-3	0-0	1-2	0	1	1	2	3	0	0	0	0	12
	RHODEN.JARED		0-0	0-0	0-0	1	3	4	5	0	1	0	0	1	12
	THOMPSON, TAUREAN		5-8	1-2	2-2	1	5	6	1	13	2	1	1	2	25
35	GILL.ROMARO		0-0	0-0	0-0	0	0	0	0	0	0	0	0	0	0+
						3	3	6							
	Team						25	35							
3FG FT	Totals % 1st Half: 7-21 33.3% % 1st Half: 3-9 33.3% % 1st Half: 8-14 57.1% ntucky 83 • 7-2	2nd	27-59 half: 14 half: 6 half: 11		1% OT:	6-9 2-3 0-0	6	6.79 6.79 6.09	6 G	84 Same: Same: Same:	27- 11-	26	42.39	6 F	Deadb
3FG FT	Totals % 1st Half: 7-21 33.3% % 1st Half: 3-9 33.3% % 1st Half: 8-14 57.1%	2nd	half: 14 half: 6 half: 11	-29 48.3 -14 42.9 -12 91.7	1% OT: 1% OT: 1% OT:	6-9 2-3 0-0	6i 6i	6.79 6.79 0.09	6 G	iame: iame:	27- 11- 19-	59 26 26	45.89 42.39 73.19	6 I	Deadb sebour 4
3FG FT Ker	Totals % 1st Half: 7-21 33.3% % 1st Half: 3-9 33.3% % 1st Half: 8-14 57.1% ntucky 83 • 7-2 Player	2nd	half: 14 half: 6 half: 11 Total FG-FGA	-29 48.3 -14 42.5 -12 91.7 3-Ptr FG-FGA	% OT: % OT: % OT:	6-9 2-3 0-0 Reb	6i 6i iouni Def	6.79 6.79 0.09 ds Tot	6 G	iame: iame: iame:	27- 11- 19-	59 26 26	45.89 42.39 73.19	6 F	Deadb sebour 4
3FG FT Ker	Totals % 1st Half: 7-21 33.3% % 1st Half: 3-9 33.3% % 1st Half: 8-14 57.1% atucky 83 • 7-2 Player Travis, Reid	2nd 2nd	half: 14 half: 6 half: 11 Total FG-FGA 3-6	-29 48.3 -14 42.5 -12 91.7 3-Ptr FG-FGA 0-0	% OT: % OT: % OT:	6-9 2-3 0-0 Reb Off	60 60 10 10 10 10 10 10 10 10 10 10 10 10 10	6.79 6.79 0.09 ds Tot	PF 5	Same: Same: Same:	27- 11- 19-	59 26 26 TO	45.89 42.39 73.19 Blk	Sti 2	Mir 34
SFG FT Ker 22 25	Totals % 1st Half: 7-21 33.3% % 1st Half: 3-3 33.3% % 1st Half: 8-14 57.1% httucky 83 • 7-2 Player Travis, Reid Washington, PJ	2nd 2nd	half: 14 half: 6 half: 11 Total FG-FGA 3-6 8-15	3-Ptr FG-FGA 0-0 1-3	% OT: % OT: % OT: FT-FTA 7-8 12-13	6-9 2-3 0-0 Reb Off	60 60 60 60 60 60 60 60 60 60 60 60 60 6	6.79 6.79 0.09 ds Tot 6	PF 5	iame: iame: iame: TP 13 29	27- 11- 19- A 2	59 26 26 TO 3	45.89 42.39 73.19 Blk 1 4	Stl 2	Mir 34
3FG FT Ker 22 25 02	Totals % 1st Half: 7-21 13.3% % 1st Half: 3-9 33.3% % 1st Half: 8-14 57.1% ntucky 83 • 7-2 Player Travis, Reid Washington, PJ Hagans, Ashton	2nd 2nd	half: 14 half: 6 half: 11 Total FG-FGA 3-6 8-15 3-7	3-Ptr FG-FGA 0-0 1-3 0-2	FT-FTA 7-8 12-13 2-3	6-9 2-3 0-0 Ret Off 1 4	ouni Def 5 8	6.79 6.79 0.09 ds Tot 6 12	PF 5 1 3	TP 13 29 8	27- 11- 19- A 2 4	TO 3 2 1	45.89 42.39 73.19 Blk 1 4 0	Stl 2 0 1	Mir 34 35
3FG FT Ker 22 25 02 03	Totals % 1st Half: 7-21 33.3% % 1st Half: 3-9 33.3% % 1st Half: 8-14 57.1% ntucky 83 • 7-2 Player Travis, Reid Washington, PJ Hagans, Ashton Johnson, Keldon	2nd 2nd	half: 14 half: 6 half: 11 Total FG-FGA 3-6 8-15 3-7 4-9	3-Ptr FG-FGA 0-0 1-3 0-2 2-6	FT-FTA 7-8 12-13 2-3 0-0	6-9 2-3 0-0 Reb Off 1 4 1	ouni Def 5 8 0 4	6.79 6.79 0.09 ds Tot 6 12 1	PF 5 1 3 3	TP 13 29 8	27- 11- 19- A 2 4 4 1	TO 3 2 1 3	45.89 42.39 73.19 Blk 1 4 0	Stl 2 0 1 0	Mir 34 35 30 43
3FG FT Ker 22 25 02 03 14	Totals % 1st Maif: 7-21 33.3% % 1st Maif: 3-9 33.3% % 1st Haif: 8-14 57.1% ntucky 83 • 7-2 Player Travis, Reid Washington, PJ Hagans, Ashton Johnson, Keldon Herro, Tyler	f f g	Total FG-FGA 3-6 8-15 3-7 4-9 4-13	3-Ptr FG-FGA 0-0 1-3 0-2 2-6 0-6	FT-FTA 7-8 12-13 2-3 0-0 2-2	6-9 2-3 0-0 Reb Off 1 4 1 1	5 8 0 4 2	6.79 6.79 0.09 ds Tot 6 12 1 5	PF 5 1 3 3 3 3	TP 13 29 8 10	27- 11- 19- A 2 4 4 1 1	TO 3 2 1 3	45.89 42.39 73.19 Blk 1 4 0 0	Stl 2 0 1 0 0	Mir 34 35 30 43 26
3FG FT Ker 22 25 02 03 14 00	Totals % 1st Half: 7-21 33.3% % 1st Half: 3-9 33.3% % 1st Half: 8-14 57.1% ntucky 83 • 7-2 Player Travis, Reid Washington, PJ Hagans, Ashton Johnson, Keldon Herro, Tyler Green, Quade	f f g	Total FG-FGA 3-6 8-15 3-7 4-9 4-13 1-3	3-Ptr FG-FGA 0-0 1-3 0-2 2-6 0-0	7-8 12-13 2-3 0-0 2-2 0-0	6-9 2-3 0-0 Reb Off 1 4 1 1 0 0	5 8 0 4 2	6.79 6.79 0.09 ds Tot 6 12 1 5 2	PF 5 1 3 3 3 3 2	TP 13 29 8 10 10	27- 11- 19- A 2 4 4 1 1	TO 3 2 1 3 1 3	45.89 42.39 73.19 Blk 1 4 0 0 2	Stl 2 0 1 0 0 0 0	Mir 34 35 30 43 26
3FG FT Ker 22 25 02 03 14 00 04	Totals % 1:4 Maff: 7-21 33.3% % 1:4 Maff: 3-9 33.3% % 1:4 Maff: 8-14 57.1% https://dx.doi.org/10.2007/	f f g	Total FG-FGA 3-6 8-15 3-7 4-9 4-13 1-2	3-Ptr FG-FGA 0-0 1-3 0-2 2-6 0-0 0-0	FT-FTA 7-8 12-13 0-0 2-2 0-0 1-2	6-9 2-3 0-0 Reb Off 1 4 1 1 0 0	5 8 0 4 2 1	6.79 6.79 0.09 ds Tot 6 12 1 5 2	PF 5 1 3 3 3 2 1	TP 13 29 8 10 10 2	27- 11- 19- A 2 4 4 1 1 0 0	TO 3 2 1 3 1 3 0	45.89 42.39 73.19 Blk 1 4 0 0 2 0 0	Sti 2 0 1 1 0 0 0 0 0	Mir 34 35 30 43 26 10
3FG FT Ker 22 25 02 03 14 00 04 05	Totals % 1st Half: 7-21 33.3% % 1st Half: 7-21 33.3% % 1st Half: 3-9 33.3% % 1st Half: 8-14 57.1% https://doi.org/10.1% https://doi.org/10.	f f g	Total FG-FGA 3-6 8-15 3-7 4-9 4-13 1-2 3-6	3-Ptr FG-FGA 0-0 1-3 0-2 2-6 0-0 0-0 2-3	FT-FTA 7-8 12-13 0-0 2-2 0-0 1-2 0-2	6-9 2-3 0-0 Reb Off 1 4 1 1 0 0 2	5 8 0 4 2 1 3 1	ds Tot 6.79 0.09 ds 12 1 5 2 1 5	PF 5 1 3 3 3 2 1 1	TP 13 29 8 10 10 2 3	27- 11- 19- A 2 4 4 1 1 0 0 2	TO 3 2 1 3 1 3 0 1 1	Blk 1 4 0 0 0 0 0	Sti 2 0 1 0 0 0 0 0 0 0 0	Mir 34 35 30 43 26 10 12 26
3FG FT Ker 22 25 02 03 14 00 04 05 13	Totals % 124 Half: 7-21 33.3% % 124 Half: 7-9 33.3% % 124 Half: 3-9 33.3% 124 Half: 3-9 33.3% 124 Half: 3-7.1% 124 Half: 3-7.1% 125 Half: 3-7.1% 12	f f g	Total FG-FGA 3-6 8-15 3-7 4-9 4-13 1-2 3-6 0-0	3-Ptr FG-FGA 0-0 1-3 0-2 2-6 0-6 0-0 0-0 2-3 0-0	7-8 12-13 2-3 0-0 2-2 0-0 1-2 0-2 0-0	6-9 2-3 0-0 Reb Off 1 4 1 0 0 2	5 8 0 4 2 1 3 1 0	6.79 6.79 0.09 ds Tot 6 12 1 5 2 1 0	PF 5 1 3 3 3 2 1 1 0	TP 13 29 8 10 10 2 3 8	27- 11- 19- A 2 4 4 1 1 1 0 0 0 2	TO 3 2 1 3 1 3 0 1 0	45.89 42.39 73.19 Blk 1 4 0 0 0 2 0 0 0	Stil 2 0 1 1 0 0 0 0 0 0 0 0 0	Mir 34 35 30 42 26 10 12 26 1
3FG FT Ker 22 25 02 03 14 00 04 05 13	Totals % 1st Half: 7-21 33.3% % 1st Half: 7-21 33.3% % 1st Half: 3-9 33.3% % 1st Half: 3-1 57.1% half being	f f g	Total FG-FGA 3-6 8-15 3-7 4-9 4-13 1-2 3-6	3-Ptr FG-FGA 0-0 1-3 0-2 2-6 0-0 0-0 2-3	FT-FTA 7-8 12-13 0-0 2-2 0-0 1-2 0-2	6-9 2-3 0-0 Reb Off 1 4 1 0 0 2 0 0	5 8 0 4 2 1 3 1 0 0	6.79 6.79 0.09 ds Tot 6 12 1 5 2 1 5 2 1 0 0	PF 5 1 3 3 3 2 1 1	TP 13 29 8 10 10 2 3	27- 11- 19- A 2 4 4 1 1 0 0 2	TO 3 2 1 3 1 3 0 1 1	Blk 1 4 0 0 0 0 0	Sti 2 0 1 0 0 0 0 0 0 0 0	Mir 34 35 30 43 26
3FG FT Ker 22 25 02 03 14 00 04 05 13	Totals % 1et Helf: 7-21 33.3% % 1et Helf: 9-3 33.3% % 1et Helf: 9-3 33.3% % 1et Helf: 8-7.1% for Let Helf: 9-7.1%	f f g	Total FG-FGA 3-6 8-15 3-7 4-9 4-13 1-2 3-6 0-0 0-1	3-Ptr FG-FGA 0-0 1-3 0-2 2-6 0-0 0-0 2-3 0-0 0-0	FT-FTA 7-8 12-13 2-3 0-0 2-2 0-0 1-2 0-0 0-0	6-9 2-3 0-0 Reb Off 1 4 1 0 0 2 0 0 4	5 8 0 4 2 1 3 1 0 0 1	6.79 6.79 0.09 ds Tot 6 12 1 5 2 1 5 2 1 0 0 5	PF 5 1 3 3 3 2 1 1 0 2	TP 13 29 8 10 10 2 3 8 0 0	27- 11- 19- A 2 4 4 1 1 0 0 0 2 0	TO 3 2 1 3 1 3 0 1 1 0 1	45.89 42.39 73.19 Blk 1 4 0 0 0 2 0 0 0	Sti 2 0 1 1 0 0 0 0 0 0 0 0 0 0 0	Mirr 34 35 30 43 26 10 12 26 18
3FG FT Ker 22 25 02 03 14 00 04 05 13 23	Totals % Iar Natir 7-21 33.3% % Iar Natir 3-9 33.3% % Iar Natir 3-9 33.3% % Iar Natir 3-9 33.3% Natir	f f f g g	Total FG-FGA 3-6 8-15 3-7 4-9 4-13 1-2 3-6 0-0 1 27-62	3-Ptr FG-FGA 0-0 1-3 0-2 2-6 0-0 0-0 2-3 0-0 5-20	FT-FTA 7-8 12-13 2-3 0-0 2-2 0-0 1-2 0-0 0-0 24-30	6-9 2-3 0-0 Reb Off 1 4 1 1 0 0 2 0 0 0 0 4 1 1 1 1 1 1 1 1 1 1 1 1 1 1 1	5 8 0 4 2 1 3 1 0 0 1 25	6.79 6.79 0.09 ds Tot 6 12 1 5 2 1 0 0 5	PF 5 1 3 3 3 3 2 1 1 0 2 2 21	TP 13 29 8 10 10 2 3 8 0 0 0 83	A 2 4 4 1 1 0 0 2 0 0	TO 3 2 1 3 1 3 0 1 0 1	85.89 42.39 73.19 88k 1 4 0 0 2 0 0 0 0 0	Sti 2 0 1 1 0 0 0 0 0 0 0 0 0 0 0 0 0 0 0 0	Mir 344 35 30 43 266 10 12 266 225
3FG FT Ker ## 22 25 02 03 14 00 04 05 13 23 FG	Totals % 1et Helf: 7-21 33.3% % 1et Helf: 9-3 33.3% % 1et Helf: 9-3 33.3% % 1et Helf: 8-7.1% for Let Helf: 9-7.1%	f f g g q	Total FG-FGA 3-6 8-15 3-7 4-9 4-13 1-2 3-6 0-0 0-1 27-62 8 half: 15	3-Ptr FG-FGA 0-0 1-3 0-2 2-6 0-0 0-0 2-3 0-0 5-20	FT-FTA 7-8 12-13 2-3 0-0 2-2 0-0 1-2 0-0 0-0 24-30	6-9 2-3 0-0 Reb Off 1 4 1 0 0 2 0 0 4	5 8 0 4 2 1 3 1 0 0 1 25 66	6.79 6.79 0.09 ds Tot 6 12 1 5 2 1 5 2 1 0 0 5	PF 5 1 3 3 3 2 1 1 0 2 2 21 6 6	TP 13 29 8 10 10 2 3 8 0 0	27- 11- 19- A 2 4 4 1 1 0 0 2 0 0 0	TO 3 2 1 3 1 3 0 1 1 5 62	85.89 42.39 73.19 88k 1 4 0 0 2 0 0 0 0 0	Sti 2 0 1 1 0 0 0 0 0 0 0 0 0 0 0 0 0 0 0 0	Mirr 34 35 30 43 26 10 12 26 18

| In Off 2nd Fast | Points Paint T/O Chance Break Bench | HALL 30 17 12 6 16 | UK 42 14 10 6 13 Score tied - 13 times. Lead changed - 11 times. Last FG - HALL OT-00:08, UK OT-00:42. Largest lead - HALL by 4 2nd-12:39, UK by 8 1st-04:31. HALL led for 07:40. UK led for 24:19. Game was tied for 13:01.



Score tied - 5 times. Lead changed - 5 times.

Last FG - UNCG 2nd-03:23, UK 2nd-00:40. Largest lead - UNCG by 5 1st-19:04, UK by 17 2nd-00:40. UNCG led for 19:45. UK led for 16:52. Game was tied for 03:23

2017-18 Kentucky Men's Baskethall

| In Off 2nd Fast | Points | Paint | T/O Chance Break | Bench | MONMO | 18 | 10 | 14 | 2 | 22 | UK | 34 | 28 | 11 | 18 | 34 |

BOX SCORES

GAME 10 #19/18 KENTUCKY 88, UTAH 61

U	KC 12		cial Baske 5/18 5	Utal	ı vs Ke	ntu	cky							ı	T.
Uta	ah 61 • 4-5		Total	3-Ptr			houn								
	Player				ET-FTA				PF	TP	٨	TO	Blk	СН	Min
03	Tillman, Donnie	-	1-6	1-3	0-0	3	2	5	1	3	3	1	1	1	25
11	Gach, Both		8-10	4-6	2-2	1	2	3	2	22	1	3	0	1	26
21	Battin, Riley	÷	2-7	1-4	0-0	2	5	7	õ	5	Ô	2	0	ô	
34	Johnson, Javce	c	5-6	0-0	1-1	1	1	2	3	11	0	0	1	0	
02	Barefield, Sedrick	0	1-7	0-3	2-3	1	3	4	1	4	5	3	0	0	
01	Jones, Charles	-	0-2	0-2	0-0	0	0	0	0	0	2	2	0	0	
05	Van Dyke, Parker		2-4	1-3	0-0	0	1	1	0	5	0	0	0	0	14
13	Topalovic, Novak		0-3	0-0	0-0	0	2	2	2	0	1	1	0	0	11
20	Allen, Timmy		3-5	0-0	1-2	2	1	3	4	7	0	1	0	0	19
25	Rydalch, Beau		0-0	0-0	0-0	0	0	0	0	0	0	0	0	0	0+
31	Morley, Brandon		2-4	0-2	0-0	1	0	1	2	4	0	1	0	0	7
	Team					2	1	3				4			
	Totals		24-54	7-23	6-8	13	18	31	15	61	12	18	2	2	200
3FC FT	6 % 1st Half: 12-29 41.4% 6 % 1st Half: 3-12 25.0% 7 % 1st Half: 0-0 0.0%	2no		-25 48.0 11 36.4 -8 75.0	% Gar	ne:	24-54 7-23 6-8	30	1.4% 1.4% i.0%						Deadball Sebounds 2
Ke	ntucky 88 • 8-2														
			Total	3-Ptr			boun								
**	Player				FT-FTA		Def			TP	Α		Blk		Min
22	Travis, Reid	f	7-10	0-1	2-4	1	2	3	0	16	1	0	0	0	32
25	Washington, PJ	f	4-8	0-2	1-2	3	1	4	0	9	1	1	3	2	31
02	Hagans, Ashton	9	1-7	0-0	0-0	0	0	0	1	2	7	2	0	1	23
03	Johnson, Keldon	9	8-9	6-7	2-2	0	2	2	2	24	0	2	0	1	33

FG % 1st Half: 17-32 53.1% 2nd half: 17-26 65.4% Game: 34-58 58.6% 3FG % 1st Half: 6-12 50.0% 2nd half: 6-9 66.7% Game: 12-21 57.1% FF % 1st Half: 1-2 50.0% 2nd half: 7-10 70.0% Game: 8-12 66.7% Officials: Doug Shows, Rand McCall, Chuck Jones Technical fouls: Utah-None. Kentucky-None. Attendance: 21927

Last FG - UTAH 2nd-02:56, UK 2nd-00:40. Largest lead - UTAH by 8 1st-16:59, UK by 28 2nd-00:40. UTAH led for 05:06. UK led for 33:21. Game was tied for 01:33.

| In Off 2nd Fast | Points | Paint | T/O | Chance Break Bench | UTAH 28 9 7 8 16 | UK 34 34 11 11 20 |

GAME 13 **ALABAMA 77, #13/14 KENTUCKY 75**



Official Basketball Box Score – Game Totals – Final Statistics **Kentucky vs Alabama** 1/5/1912 p.m. CT at Tuscaloosa, Ala. (Coleman Coliseum) Total 3-Ptr Rebounds

	Player		FG-FGA	FG-FGA	FT-FTA	Off	Def	Tot	PF	TP	Α	TO	Blk	Stl	Min
22	Travis, Reid	f	6-13	0-2	0-1	1	5	6	3	12	1	5	0	0	29
25	Washington, PJ	f	4-10	0-3	7-8	1	6	7	4	15	1	1	0	1	31
02	Hagans, Ashton	g	5-10	0-0	2-2	1	2	3	2	12	6	2	0	3	33
03	Johnson, Keldon	g	5-10	1-3	2-2	1	6	7	3	13	4	1	0	3	30
14	Herro, Tyler	g	4-12	2-6	2-2	0	3	3	2	12	0	1	0	0	35
04	Richards, Nick		0-1	0-0	1-2	2	1	3	0	1	2	0	1	0	13
05	Quickley, Immanuel		3-5	2-4	0-0	0	2	2	1	8	0	1	0	0	15
13	Baker, Jemarl		0-0	0-0	0-0	0	0	0	0	0	0	0	0	0	6
23	Montgomery, EJ		1-4	0-0	0-0	0	0	0	0	2	0	0	0	0	8
	Team					0	1	1							
	Totals		28-65	5-18	14-17	6	26	32	15	75	14	11	1	7	200

FG % 1st Half: 15-30 50.0% 2nd half: 13-35 37.1% Game: 28-65 43.1% Deadball Game is Half: 26-6 33.3% 2nd half: 3-12 25.0% Game: 5-18 27.8% Rebounds FT % 1st Half: 8-9 88.9% 2nd half: 6-8 75.0% Game: 14-17 82.4% 1

Alabama 77 • 10-3, 1-0

		Total	3-Ptr		Rel	oour	ds							
	Player	FG-FGA	FG-FGA	FT-FTA	Off	Def	Tot	PF	TP	A	TO	Blk	Stl	Min
00	Hall, Donta	5-7	0-0	1-3	2	8	10	1	11	0	1	0	0	30
34	Mack, Tevin	8-12	6-8	0-0	1	4	5	1	22	1	2	0	0	29
02	Lewis Jr., Kira	4-14	2-6	2-2	0	2	2	2	12	3	4	0	0	34
10	Jones, Herbert	4-4	0-0	2-2	1	7	8	4	10	6	0	0	0	23
12	Ingram, Dazon	2-7	1-2	6-6	1	3	4	2	11	4	5	0	0	30
01	Norris, Riley	0-2	0-2	0-0	1	1	2	0	0	0	0	0	1	14
03	Reese, Alex	2-6	1-2	0-0	1	3	4	1	5	0	1	1	0	13
05	Johnson Jr, Avery	0-1	0-0	0-0	0	1	1	1	0	0	0	0	1	4
23	Petty, John	2-5	0-3	2-4	0	1	1	2	6	0	2	2	0	16
30	Smith, Galin	0-1	0-0	0-0	0	2	2	2	0	0	1	1	0	7
	Team				0	1	1				1			
	Totals	27-59	10-23	13-17	7	33	40	16	77	14	17	4	2	200

FG % 1st Half: 15-31 48.4% 2nd half: 12-28 42.9% Game: 27-59 45.8% 3FG % 1st Half: 7-11 63.6% 2nd half: 3-12 25.0% Game: 10-23 43.5% FT % 1st Half: 1-3 33.3% 2nd half: 12-14 85.7% Game: 13-17 76.5%

Officials: Doug Shows, Chuck Jones, Brian Shey Technical fouls: Kentucky-None. Alabama-None.

In Off 2nd Fast
Points Paint T/O Chance Break Bench
UK 36 20 10 8 11
UA 32 9 9 6 11 Last FG - UK 2nd-00:04, UA 2nd-01:01. Largest lead - UK by 5 1st-09:38, UA by 11 2nd-03:11. UK led for 10:10. UA led for 25:49. Game was tied for 04:01.

> **GAME 16 KENTUCKY at GEORGIA**

GAME 11 #19/18 KENTUCKY 80, #9/10 NORTH CAROLINA 72

Kentucky 80 • 9-2
 Rebounds
 Rebounds

 3
 4
 7
 2
 20
 3
 1
 1
 0
 38
 8
 2
 0
 30
 1
 1
 0
 38
 3
 1
 1
 0
 38
 3
 1
 1
 0
 38
 3
 1
 1
 0
 38
 3
 3
 1
 1
 0
 38
 3
 3
 5
 2
 1
 3
 1
 0
 3
 3
 2
 2
 1
 3
 1
 3
 4
 2
 0
 2
 0
 3
 1
 3
 4
 2
 0
 2
 0
 1
 3
 4
 3
 2
 3
 1
 3
 0
 3
 1
 3
 0
 2
 0
 2
 0
 1
 3
 0
 3
 1
 3
 0
 2
 0
 1
 3
 1
 3
 0
 3
 1
 3
 0 FG % 1st Half: 14-35 40.0% 2nd half: 14-30 46.7% Game: 28-65 43.1% 3FG % 1st Half: 4-15 26.7% 2nd half: 5-11 45.5% Game: 9-26 34.6% FT % 1st Half: 8-12 66.7% 2nd half: 7-10 70.0% Game: 15-22 68.2% ## Playe
Pla | Total | 3Pt | Receiveds | Total | 3Pt |

FG % 1st Half: 14-34 41.2% 2nd half: 13-29 44.8% Game: 27-63 42.9% 3FG % 1st Half: 1-2 40.0% 2nd half: 5-13 38.5% Game: 7-18 38.9% FT % 1st Half: 1-2 50.0% 2nd half: 10-14 71.4% Game: 11-16 68.8% Officials: Patrick Evans, Chris Rastatter, Ted Valentine Technical fouls: Kentucky-TEAM. #9/10 North Carolina-None. Attendance: 15124 2018-19 Mem's Basketball. Round: 0. Kentucky vs North Caro

Last FG - UK 2nd-03:53, UNC 2nd-00:40. Largest lead - UK by 12 2nd-19:29, UNC by 3 1st-13:44. UK led for 35:33. UNC led for 02:53. Game was tied for 01:34.

GAME 14 TEXAS A&M at #18/18 KENTUCKY

Texas A&M vs Kentucky 01/8/19 7 p.m. at Rupp Arena - Lexington, Ky.



		Total	3-Ptr		Ret	boun	ds								
	Player	FG-FGA	FG-FGA	FT-FTA	Off	Def	Tot	PF	TP	Α	TO	Blk	StI	Min	
01	Flagg, Savion r	5-11	3-4	0-0	2	7	9	0	13	3	4	1	0	39	
21	Mekowulu, Christian r	1-3	0-0	4-4	0	4	4	2	6	0	0	2	1	25	
00	Chandler, Jay Jay g	7-9	0-0	4-4	0	1	1	4	18	0	2	0	1	28	
02	Starks, TJ g	7-15	2-5	2-3	0	0	0	4	18	0	5	0	2	34	
11	Mitchell, Wendell g	3-10	2-4	2-2	1	5	6	3	10	5	4	0	1	29	
13	Mahan, Brandon	1-4	1-4	0-0	0	1	1	2	3	0	1	0	0	16	
24	Walker, John	2-2	0-0	0-0	0	2	2	2	4	0	2	0	1	14	
32	Nebo, Josh	1-2	0-0	0-0	2	0	2	2	2	0	1	0	2	15	
	Team				3	1	4								
	Totals	27-56	8-17	12-13	8	21	29	19	74	8	19	3	8	200	
3FG	6 % 1st Half: 4-8 50.0% 2nd	d half: 13 d half: 4 d half: 10	-9 44.4	% Gan	ne: 2 ne: 1	8-17	47	1.2% 1.1% 1.3%						Deadball ebounds 1,1	

			Total	3-Ptr		Rel	bour	ds .							
	Player		FG-FGA	FG-FGA	FT-FTA	Off	Def	Tot	PF	TP	Α	TO	Blk	StI	Min
22	Travis, Reid	f	3-6	0-0	0-0	2	2	4	2	6	1	0	1	1	30
25	Washington, PJ	f	4-8	0-2	1-1	1	4	5	2	9	2	1	0	1	28
02	Hagans, Ashton	g	4-6	0-1	10-11	0	1	1	1	18	5	1	0	5	30
03	Johnson, Keldon	9	2-9	0-4	4-4	2	4	6	1	8	2	4	0	0	27
14	Herro, Tyler	9	7-14	3-7	4-4	2	3	5	3	21	1	4	0	0	36
04	Richards, Nick		2-2	0-0	1-1	0	1	1	2	5	0	0	2	0	11
05	Ouickley, Immanuel		4-4	2-2	0-1	0	1	1	0	10	2	0	0	3	13
13	Baker, Jemarl		1-3	1-2	1-1	0	1	1	2	4	3	1	0	0	13
23	Montgomery, EJ		2-4	0-0	0-0	0	2	2	0	4	0	1	2	1	12
	Team					0	2	2							
	Totals		29-56	6-18	21-23	7	21	28	13	85	16	12	- 5	11	200

FG % 1st Half: 14-29 48.3% 2nd half: 15-27 55.6% Game: 29-56 51.8% 3FG % 1st Half: 4-10 40.0% 2nd half: 2-8 25.0% Game: 6-18 33.3% ET % 1st Half: 14-16 97.5% 2nd half: 2-7 10.00 Game: 6-18 33.3%

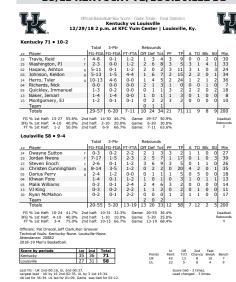
Officials: Pat Adams, Michael Roberts, Ron Groover Technical fouls: Texas ABM-Mekowulu, Christian; Walker, John. Kentucky-Washington, PJ. Attendance: 22048

Last FG - TAMU 2nd-00:01, UK 2nd-00:49. Largest lead - TAMU by 10 1st-16:25, UK by 14 1st-06:02. TAMI Led for 08:09. UK led for 30:13. Game was tied for 00:58.



GAME 17 KENTUCKY at AUBURN

GAME 12 #16/15 KENTUCKY 71, LOUISVILLE 58



GAME 15 VANDERBILT at #18/18 KENTUCKY

GAME 18 MISSISSIPPI STATE at KENTUCKY





The Automated ScoreBook Kentucky Combined Team Statistics (as of Jan 09, 2019) All games



RECORD:	OVERALL	HOME	AWAY	NEUTRAL
ALL GAMES	11-3	9-0	1-1	1-2
CONFERENCE	1-1	1-0	0-1	0-0
NON-CONFERENCE	10-2	8-0	1-0	1-2

					Total		3-Poir	nt	F-Thro	W		Rebou	ınds									
##	Player	gp-gs	min	avg	fg-fga	fg%	3fg-fga	3fg%	ft-fta	ft%	off	def	tot	avg	pf	dq	а	to	blk	stl	pts	avg
03	Johnson, Keldon	14-14	434	31.0	71-140	.507	20-51	.392	56-76	.737	17	62	79	5.6	32	1	24	27	1	13	218	15.6
22	Travis, Reid	14-11	395	28.2	65-119	.546	5-15	.333	58-82	.707	32	53	85	6.1	32	1	16	23	11	5	193	13.8
14	Herro, Tyler	14-14	410	29.3	72-159	.453	26-77	.338	23-27	.852	7	49	56	4.0	22	0	28	23	7	17	193	13.8
25	Washington, PJ	14-14	376	26.9	61-119	.513	9-25	.360	44-61	.721	33	80	113	8.1	33	2	31	26	16	11	175	12.5
00	Green, Quade	9-0	160	17.8	22-49	.449	11-26	.423	17-19	.895	3	9	12	1.3	7	0	21	21	0	9	72	8.0
05	Quickley, Immanuel	14-7	308	22.0	28-60	.467	12-33	.364	30-36	.833	1	25	26	1.9	18	0	24	17	1	10	98	7.0
02	Hagans, Ashton	14-7	317	22.6	29-67	.433	1-9	.111	24-29	.828	7	14	21	1.5	26	0	48	27	4	29	83	5.9
23	Montgomery, EJ	14-1	214	15.3	29-61	.475	0-3	.000	9-14	.643	23	29	52	3.7	25	0	6	14	16	3	67	4.8
04	Richards, Nick	14-2	161	11.5	18-29	.621	0-0	.000	9-12	.750	21	28	49	3.5	27	1	3	11	19	0	45	3.2
13	Baker, Jemarl	6-0	45	7.5	4-12	.333	4-11	.364	1-1	1.000	1	2	3	0.5	4	0	4	3	1	0	13	2.2
10	David, Jonny	3-0	5	1.7	0-0	.000	0-0	.000	0-0	.000	1	0	1	0.3	0	0	0	0	0	0	0	0.0
	Team										20	15	35					1				
	Total	14	2825		399-815	.490	88-250	.352	271-357	.759	166	366	532	38.0	226	5	205	193	76	97	1157	82.6
	Opponents	14	2825		356-829	.429	119-306	.389	153-216	.708	124	276	400	28.6	289	-	169	215	36	80	984	70.3

UK	OPP
1157	984
82.6	70.3
+12.4	-
399-815	356-829
.490	.429
88-250	119-306
.352	.389
6.3	8.5
271-357	153-216
.759	.708
19.4	10.9
532	400
38.0	28.6
+9.4	-
205	169
14.6	12.1
193	215
13.8	15.4
+1.6	-
1.1	8.0
97	80
6.9	5.7
76	36
5.4	2.6
183836	77581
9-20426	2-16653
-	3-14758
	1157 82.6 +12.4 399-815 .490 88-250 .352 6.3 271-357 .759 19.4 532 38.0 +9.4 205 14.6 193 13.8 +1.6 1.1 97 6.9 76 5.4 183836

Score by Periods	1st	2nd	OT	Totals
Kentucky	567	577	13	1157
Opponents	454	516	14	984

	Date	Opponent		Score	Att.
1	11/6/18	vs #4/3 Duke	L	84-118	18907
	11/9/18	SOUTHERN ILLINOIS	W	71-59	20277
2	11/14/18	NORTH DAKOTA	W	96-58	18555
2	11/18/18	VMI	W	92-82	20207
2	11/21/18	WINTHROP	W	87-74	20070
2	11/23/18	TENNESSEE STATE	W	77-62	20224
	11/28/18	MONMOUTH	W	90-44	18680
	12/1/18	UNCG	W	78-61	21853
3	12/8/18	vs Seton Hall	Lot	83-84	10244
	12/15/18	UTAH	W	88-61	21922
4	12/22/18	vs #9/10 North Carolina	W	80-72	15124
	12/29/18	at RV/RV Louisville	W	71-58	20882
*	1/5/19	at Alabama	L	75-77	12424
*	01/8/19	TEXAS A&M	W	85-74	22048

^{* -} Conference game



The Automated ScoreBook Kentucky Combined Team Statistics (as of Jan 09, 2019) Conference games



RECORD:	OVERALL	HOME	AWAY	NEUTRAL
ALL GAMES	1-1	1-0	0-1	0-0
CONFERENCE	1-1	1-0	0-1	0-0
NON-CONFERENCE	0-0	0-0	0-0	0-0

					Total		3-Point		F-Throw		Rebounds											
##	Player	gp-gs	min	avg	fg-fga	fg%	3fg-fga	3fg%	ft-fta	ft%	off	def	tot	avg	pf	dq	a	to	blk	stl	pts	avg
14	Herro, Tyler	2-2	71	35.5	11-26	.423	5-13	.385	6-6	1.000	2	6	8	4.0	5	0	1	5	0	0	33	16.5
02	Hagans, Ashton	2-2	63	31.5	9-16	.563	0-1	.000	12-13	.923	1	3	4	2.0	3	0	11	3	0	8	30	15.0
25	Washington, PJ	2-2	59	29.5	8-18	.444	0-5	.000	8-9	.889	2	10	12	6.0	6	0	3	2	0	2	24	12.0
03	Johnson, Keldon	2-2	57	28.5	7-19	.368	1-7	.143	6-6	1.000	3	10	13	6.5	4	0	6	5	0	3	21	10.5
22	Travis, Reid	2-2	59	29.5	9-19	.474	0-2	.000	0-1	.000	3	7	10	5.0	5	0	2	5	1	1	18	9.0
05	Quickley, Immanuel	2-0	28	14.0	7-9	.778	4-6	.667	0-1	.000	0	3	3	1.5	1	0	2	1	0	3	18	9.0
23	Montgomery, EJ	2-0	20	10.0	3-8	.375	0-0	.000	0-0	.000	0	2	2	1.0	0	0	0	1	2	1	6	3.0
04	Richards, Nick	2-0	24	12.0	2-3	.667	0-0	.000	2-3	.667	2	2	4	2.0	2	0	2	0	3	0	6	3.0
13	Baker, Jemarl	2-0	19	9.5	1-3	.333	1-2	.500	1-1	1.000	0	1	1	0.5	2	0	3	1	0	0	4	2.0
	Team										0	3	3									
	Total	2	400		57-121	.471	11-36	.306	35-40	.875	13	47	60	30.0	28	0	30	23	6	18	160	80.0
	Opponents	2	400		54-115	.470	18-40	.450	25-30	.833	15	54	69	34.5	35	-	22	36	7	10	151	75.5

TEAM STATISTICS	UK	OPP
SCORING	160	151
Points per game	80.0	75.5
Scoring margin	+4.5	-
FIELD ĞOALŠ-ATT	57-121	54-115
Field goal pct	.471	.470
3 POINT FG-ATT	11-36	18-40
3-point FG pct	.306	.450
3-pt FG made per game	5.5	9.0
FREE THROWS-ATT	35-40	25-30
Free throw pct	.875	.833
F-Throws made per game	17.5	12.5
REBOUNDS	60	69
Rebounds per game	30.0	34.5
Rebounding margin	-4.5	-
ASSISTS	30	22
Assists per game	15.0	11.0
TURNOVERS	23	36
Turnovers per game	11.5	18.0
Turnover margin	+6.5	-
Assist/turnover ratio	1.3	0.6
STEALS	18	10
Steals per game	9.0	5.0
BLOCKS	6	7
Blocks per game	3.0	3.5
ATTENDANCE	22048	12424
Home games-Avg/Game	1-22048	1-12424
Neutral site-Avg/Game	-	0-0

Score by Periods	1st	2nd	Totals
Kentucky	86	74	160
Opponents	72	79	151

	Date	Opponent		Score	Att.
*	1/5/19	at Alabama	L	75-77	12424
*	01/8/19	TEXAS A&M	W	85-74	22048

^{* -} Conference game



The Automated ScoreBook Kentucky Category Leaders (as of Jan 09, 2019) All games



Points	G	Pts	Pts/G	Scoring Average	G	Pts	Avg/G
Johnson, Keldon	14	218	15.6	Johnson, Keldon	14	218	15.6
Herro, Tyler	14	193	13.8	Herro, Tyler	14	193	13.8
Travis, Reid	14	193	13.8	Travis, Reid	14	193	13.8
Washington, PJ	14	175	12.5	Washington, PJ	14	175	12.5
Quickley, Immanuel	14	98	7.0	Green, Quade	9	72	8.0
Hagans, Ashton	14	83	5.9	Quickley, Immanuel	14	98	7.0
Green, Quade	9	72	8.0	Hagans, Ashton	14	83	5.9
Montgomery, EJ	14	67	4.8	Montgomery, EJ	14	67	4.8
Richards, Nick	14	45	3.2	Richards, Nick	14	45	3.2
Baker, Jemarl	6	13	2.2	Baker, Jemarl	6	13	2.2
				David, Jonny	3	0	0.0
FG Percentage	FG	Att	Pct	Field Goal Attempts	G	Att	Att/G
Richards, Nick	18	29	.621	Herro, Tyler	14	159	11.4
Travis, Reid	65	119	.546	Johnson, Keldon	14	140	10.0
Washington, PJ	61	119	.513	Travis, Reid	14	119	8.5
Johnson, Keldon	71	140	.507	Washington, PJ	14	119	8.5
Montgomery, EJ	29	61	.475	•	14	67	4.8
				Hagans, Ashton	14	07	4.0
Quickley, Immanuel	28	60	.467	Field Cools Made	_	Mada	MadalC
Herro, Tyler	72	159	.453	Field Goals Made	G	Made	Made/G
Green, Quade	22	49	.449	Herro, Tyler	14	72	5.1
Hagans, Ashton	29	67	.433	Johnson, Keldon	14	71	5.1
Baker, Jemarl	4	12	.333	Travis, Reid	14	65	4.6
				Washington, PJ	14	61	4.4
				Hagans, Ashton	14	29	2.1
				Montgomery, EJ	14	29	2.1
3-Point Percentage	3FG	Att	Pct	3-Point FG Attempts	G	Att	Att/G
Green, Quade	11	26	.423	Herro, Tyler	14	77	5.5
Johnson, Keldon	20	51	.392	Johnson, Keldon	14	51	3.6
Baker, Jemarl	4	11	.364	Quickley, Immanuel	14	33	2.4
Quickley, Immanuel	12	33	.364	Green, Quade	9	26	2.9
Washington, PJ	9	25	.360	Washington, PJ	14	25	1.8
Herro, Tyler	26	77	.338				
Travis, Reid	5	15	.333	3-Point FG Made	G	Made	Made/G
Hagans, Ashton	1	9	.111	Herro, Tyler	14	26	1.9
Montgomery, EJ	0	3	.000	Johnson, Keldon	14	20	1.4
0				Quickley, Immanuel	14	12	0.9
				Green, Quade	9	11	1.2
				Washington, PJ	14	9	0.6
Free Throw Percent	FG	Att	Pct	Free Throw Attempts	G	Att	Att/G
Baker, Jemarl	1	1	1.000	Travis, Reid	14	82	5.9
Green, Quade	17	19	.895	Johnson, Keldon	14	76	5.4
Herro, Tyler	23	27	.852	Washington, PJ	14	61	4.4
Quickley, Immanuel	30	36	.833	Quickley, Immanuel	14	36	2.6
Hagans, Ashton	24	29	.828	Hagans, Ashton	14	29	2.1
Richards, Nick	9	12	.750	riagans, Ashton	17	21	۷.۱
Johnson, Keldon	56	76	.737	Free Throws Made	G	Made	Made/G
Washington, PJ	44	61	.737 .721	Travis, Reid	<u>G</u> 14		4.1
_		82	.721			56	
Travis, Reid	58 9			Johnson, Keldon	14		4.0
Montgomery, EJ	9	14	.643	Washington, PJ	14	44	3.1
				Quickley, Immanuel	14	30	2.1
				Hagans, Ashton	14	24	1.7



The Automated ScoreBook Kentucky Category Leaders (as of Jan 09, 2019) All games



Rebounds	G	Reb	Reb/G	Assists	G	No.	Ast/G
Washington, PJ	14	113	8.1	Hagans, Ashton	14	48	3.4
Travis, Reid	14	85	6.1	Washington, PJ	14	31	2.2
Johnson, Keldon	14	79	5.6	Herro, Tyler	14	28	2.0
Herro, Tyler	14	56	4.0	Johnson, Keldon	14	24	1.7
Montgomery, EJ	14	52	3.7	Quickley, Immanuel	14	24	1.7
Rebound Average	G	Reb	Avg/G	Steals	G	No.	StI/G
Washington, PJ	14	113	8.1	Hagans, Ashton	14	29	2.1
Travis, Reid	14	85	6.1	Herro, Tyler	14	17	1.2
Johnson, Keldon	14	79	5.6	Johnson, Keldon	14	13	0.9
Herro, Tyler	14	56	4.0	Washington, PJ	14	11	0.8
Montgomery, EJ	14	52	3.7	Quickley, Immanuel	14	10	0.7
Offensive Rebounds	G	No.	Avg/G	Blocked Shots	G	No.	Blk/G
Washington, PJ	14	33	2.4	Richards, Nick	14	19	1.4
Travis, Reid	14	32	2.3	Washington, PJ	14	16	1.1
Montgomery, EJ	14	23	1.6	Montgomery, EJ	14	16	1.1
Richards, Nick	14	21	1.5	Travis, Reid	14	11	0.8
Johnson, Keldon	14	17	1.2	Herro, Tyler	14	7	0.5
Defensive Rebounds	G	No.	Avg/G	Minutes	G	No.	Min/G
Washington, PJ	14	80	5.7	Johnson, Keldon	14	434	31.0
Johnson, Keldon	14	62	4.4	Herro, Tyler	14	410	29.3
Travis, Reid	14	53	3.8	Travis, Reid	14	395	28.2
Herro, Tyler	14	49	3.5	Washington, PJ	14	376	26.9
Montgomery, EJ	14	29	2.1	Hagans, Ashton	14	317	22.6
Fouls	G	No.	Per/G	Turnovers	G	No.	TO/G
Washington, PJ	14	33	2.4	Hagans, Ashton	14	27	1.9
Travis, Reid	14	32	2.3	Johnson, Keldon	14	27	1.9
Johnson, Keldon	14	32	2.3	Washington, PJ	14	26	1.9
Richards, Nick	14	27	1.9	Travis, Reid	14	23	1.6
Hagans, Ashton	14	26	1.9	Herro, Tyler	14	23	1.6
Foulouts	G	No.					
Washington, PJ	14	2					
Johnson, Keldon	14	1					
Travis, Reid	14	1					
Richards, Nick	14	1					



The Automated ScoreBook Kentucky Overall/Conference Statistics (as of Jan 09, 2019) All games



				Ove	erall Sta	tistics								Conf	erence S	Statistics				
SUMMARY	gp-gs r	min/a	fg%	3fg%	ft%	r/g	a/q	stl l	blk	pts/q	ap-as	min/g	fg%	3fg%	ft%	r/q	a/q	stl	blk	pts/g
Johnson, Keldon	14-14	31.0	.507	.392	.737	5.6	1.7	13	1	15.6	2-2	28.5	.368	.143	1.000	6.5	3.0	3	0	10.5
Travis, Reid	14-11	28.2	.546	.333	.707	6.1	1.1		11	13.8	2-2	29.5	.474	.000	.000	5.0	1.0	1	1	9.0
Herro, Tyler	14-14	29.3	.453	.338	.852	4.0	2.0	17	7	13.8	2-2	35.5	.423	.385	1.000	4.0	0.5	0	0	16.5
Washington, PJ	14-14	26.9	.513	.360	.721	8.1	2.2		16	12.5	2-2	29.5	.444	.000	.889	6.0	1.5	2		
Green, Quade	9-0	17.8	.449	.423	.895	1.3	2.3	9	0	8.0		27.0		.000	.007	0.0	1.0	_	Ū	12.0
Quickley, Immanuel	14-7	22.0	.467	.364	.833	1.9	1.7	10	1	7.0	2-0	14.0	.778	.667	.000	1.5	1.0	3	0	9.0
Hagans, Ashton	14-7	22.6	.433	.111	.828	1.5	3.4	29	4	5.9	2-2	31.5	.563	.000	.923	2.0	5.5	8	0	15.0
Montgomery, EJ	14-1	15.3	.475	.000	.643	3.7	0.4		16	4.8	2-0	10.0	.375	.000	.000	1.0	0.0	1	2	3.0
Richards, Nick	14-2	11.5	.621	.000	.750	3.5	0.2		19	3.2	2-0	12.0	.667	.000	.667	2.0	1.0	0	3	3.0
Baker, Jemarl	6-0	7.5	.333	.364	1.000	0.5	0.7	0	1	2.2	2-0	9.5	.333	.500	1.000	0.5	1.5	0	0	2.0
David, Jonny	3-0	1.7	.000	.000	.000	0.3	0.0	0	0	0.0	20	7.5	.555	.500	1.000	0.5	1.0	U	U	2.0
Totals	14	1.7	.490	.352	.759	38.0	14.6		76	82.6	2		.471	.306	.875	30.0	15.0	18	6	80.0
Opponent	14		.429	.389	.708		12.1		36	70.3	2		.470	.450	.833	34.5	11.0	10	7	75.5
Орронені	14		.427	.307	.700	20.0	12.1	00	30	70.5	2		.470	.430	.033	34.3	11.0	10	,	75.5
				Ove	erall Sta	tistics								Conf	erence S	Statistics				
SCORING	fg-fga			3fg-fga	3fg%	ft-fta	ft%			pts/g	fg-fg			3fg-fga	3fg%	ft-fta			pts	pts/g
Johnson, Keldon	71-140	.50	07	20-51	.392	56-76	.737	21	8	15.6	7-19		.368	1-7	.143	6-0	5 1.00	00	21	10.5
Travis, Reid	65-119	.5	46	5-15	.333	58-82	.707	19	3	13.8	9-19) .	474	0-2	.000	0-1	1 .00	00	18	9.0
Herro, Tyler	72-159	.4!	53	26-77	.338	23-27	.852	19	3	13.8	11-2	6.	.423	5-13	.385	6-0	5 1.00	00	33	16.5
Washington, PJ	61-119	.5	13	9-25	.360	44-61	.721	17	5	12.5	8-18	3 .	.444	0-5	.000	8-9	.88	39	24	12.0
Green, Quade	22-49	.4	49	11-26	.423	17-19	.895	7	2	8.0										
Quickley, Immanuel	28-60	.40	67	12-33	.364	30-36	.833	9	8	7.0	7-9		.778	4-6	.667	0-1	1 .00	00	18	9.0
Hagans, Ashton	29-67	.43	33	1-9	.111	24-29	.828	8	13	5.9	9-16		.563	0-1	.000	12-13	3 .92	23	30	15.0
Montgomery, EJ	29-61	.4	75	0-3	.000	9-14	.643	6	7	4.8	3-8		.375	0-0	.000	0-0	00.	00	6	3.0
Richards, Nick	18-29	.6.	21	0-0	.000	9-12	.750	4	5	3.2	2-3		.667	0-0	.000	2-3	3 .66	57	6	3.0
Baker, Jemarl	4-12	.33	33	4-11	.364	1-1	1.000	1	3	2.2	1-3		.333	1-2	.500	1-1	1 1.00	00	4	2.0
David, Jonny	0-0	.00	00	0-0	.000	0-0	.000		0	0.0										
Totals	399-815	5 .49	90	88-250	.352	271-357	.759	115	7	82.6	57-12		.471	11-36	.306	35-40	.87	75	160	80.0
Opponent	356-829	.42	29 1	19-306	.389	153-216	.708	98	4	70.3	54-11	5 .	470	18-40	.450	25-30	.83	33	151	75.5
				Ove	erall Sta	tistics								Conf	erence ^c	Statistics				
TOTALS	o-reb	d-reb	tota				to	a/t	0	hi pts	o-rek	d-rek	o tota				to		a/to	hi pts
Johnson, Keldon	17	62	79				27	0.		27	0-161						5		1.2	13
Travis, Reid	32	53	85				23	0.		22	;						5		0.4	12
Herro, Tyler	7	49	56				23	1.		24				3 5			5		0.4	21
Washington, PJ	33	80	113				26	1.		29							2		1.5	15
Green, Quade	3	9	12				21	1.		17		- 10	. I.	_ (, 0	. 3	2		1.5	13
Quickley, Immanuel	1	25	26				17	1.		15	() ;	3 '	3 1	0) 2	1		2.0	10
Hagans, Ashton	7	14	21				27	1.		18				4 3			3		3.7	18
Montgomery, EJ	23	29	52				14	0.		10	(2 (1		0.0	4
Richards, Nick	21	28	49				11	0.		10	2			4 2			0		0.0	5
Baker, Jemarl	1	20	3				3	1.		6	(1 2			1		3.0	4
David, Jonny	1	0	1				0	0.		0		,		. 2	. 0	, 3			3.0	4
Totals	166	366	532				193	1.		96	13	3 47	7 60) 28	3 0	30	23		1.3	85
	124	276	400			169	215	0.		118	15						36		0.6	77
Opponent	124	270	400	, 209	-	109	Z 10	U.	U	110	- 13	, O ⁴	+ 0	, 30	, -	. 22	ა0	'	0.0	11



The Automated ScoreBook Kentucky Opponent Game-by-Game (as of Jan 09, 2019) All games



OPPONENT STATISTICS

				Total		3-Pointers		Free throws		Rebounds										
Opponent	Date	Score		fg-fga	pct	3fg-fga	pct	ft-fta	pct	off	def	tot	avg	pf	а	t/o	blk	stl	pts	avg
vs #4/3 Duke	11/6/18	84-118	L	43-79	.544	12-26	.462	20-29	.690	13	25	38	38.0	26	22	4	3	10	118	118.0
SOUTHERN ILLINOIS	11/9/18	71-59	W	23-56	.411	5-16	.313	8-12	.667	7	12	19	28.5	24	13	13	2	7	59	88.5
NORTH DAKOTA	11/14/18	96-58	W	19-48	.396	7-19	.368	13-18	.722	5	10	15	24.0	19	8	20	5	5	58	78.3
VMI	11/18/18	92-82	W	29-62	.468	19-38	.500	5-5	1.000	6	16	22	23.5	26	14	13	1	2	82	79.2
WINTHROP	11/21/18	87-74	W	28-59	.475	13-28	.464	5-8	.625	2	20	22	23.2	21	16	19	0	4	74	78.2
TENNESSEE STATE	11/23/18	77-62	W	22-54	.407	6-16	.375	12-19	.632	10	18	28	24.0	29	11	19	1	5	62	75.5
MONMOUTH	11/28/18	90-44	W	16-58	.276	2-16	.125	10-16	.625	13	12	25	24.1	21	4	16	2	6	44	71.0
UNCG	12/1/18	78-61	W	24-67	.358	7-20	.350	6-10	.600	12	18	30	24.9	17	7	11	3	8	61	69.8
vs Seton Hall	12/8/18	83-84	Lot	27-59	.458	11-26	.423	19-26	.731	10	25	35	26.0	25	15	16	5	8	84	71.3
UTAH	12/15/18	88-61	W	24-54	.444	7-23	.304	6-8	.750	13	18	31	26.5	15	12	18	2	2	61	70.3
vs #9/10 North Carolina	12/22/18	80-72	W	27-63	.429	7-18	.389	11-16	.688	5	28	33	27.1	19	18	18	3	8	72	70.5
at RV/RV Louisville	12/29/18	71-58	W	20-55	.364	5-20	.250	13-19	.684	13	20	33	27.6	12	7	12	2	5	58	69.4
at Alabama	1/5/19	75-77	L	27-59	.458	10-23	.435	13-17	.765	7	33	40	28.5	16	14	17	4	2	77	70.0
TEXAS A&M	01/8/19	85-74	W	27-56	.482	8-17	.471	12-13	.923	8	21	29	28.6	19	8	19	3	8	74	70.3
Opponents		984		356-829	.429	119-306	.389	153-216	.708	124	276	400	28.6	289	169	215	36	80	984	70.3
Kentucky		1157		399-815	.490	88-250	.352	271-357	.759	166	366	532	38.0	226	205	193	76	97	1157	82.6

Games played: 14 Points/game: 70.3 FG Pct: 42.9 3FG Pct: 38.9 FT Pct: 70.8 Rebounds/game: 28.6 Assists/game: 12.1 Turnovers/game: 15.4 Assist/turnover ratio: 0.8 Steals/game: 5.7

Blocks/game: 2.6



The Automated ScoreBook Kentucky Team High/Low Analysis (as of Jan 09, 2019) All games



Kentucky - TEAM GAME HIGHS

POINTS	96		NORTH DAKOTA (11/14/18)
	92		VMI (11/18/18)
	90		MONMOUTH (11/28/18)
	88		UTAH (12/15/18)
	87		WINTHROP (11/21/18)
FIELD GOALS MADE	34		UTAH (12/15/18)
	33		NORTH DAKOTA (11/14/18)
FIELD GOAL ATTEMPTS	65		at Alabama (1/5/19)
	65		vs #9/10 North Carolina (12/22/18)
FIELD GOAL PERCENTAGE	.586	(34-58)	UTAH (12/15/18)
	.566	(30-53)	MONMOUTH (11/28/18)
3 PT FIELD GOALS MADE	12	, ,	UTAH (12/15/18)
	10		MONMOUTH (11/28/18)
3 PT FG ATTEMPTS	26		vs #9/10 North Carolina (12/22/18)
	24		MONMOUTH (11/28/18)
3 PT FG PERCENTAGE	.571	(12-21)	UTAH (12/15/18)
	.462	(6-13)	NORTH DAKOTA (11/14/18)
FREE THROWS MADE	29	, ,	VMI (11/18/18)
	28		vs #4/3 Duke (11/6/18)
FREE THROW ATTEMPTS	41		TENNESSEE STATE (11/23/18)
	38		vs #4/3 Duke (11/6/18)
FREE THROW PERCENTAGE	.913	(21-23)	TEXAS A&M (01/8/19)
	.870	(20-23)	MONMOUTH (11/28/18)
REBOUNDS	48		SOUTHERN ILLINOIS (11/9/18)
	46		UNCG (12/1/18)
ASSISTS	24		vs #9/10 North Carolina (12/22/18)
	20		WINTHROP (11/21/18)
STEALS	12		vs #9/10 North Carolina (12/22/18)
	12		NORTH DAKOTA (11/14/18)
BLOCKED SHOTS	8		at RV/RV Louisville (12/29/18)
	8		vs #9/10 North Carolina (12/22/18)
TURNOVERS	19		WINTHROP (11/21/18)
	19		SOUTHERN ILLINOIS (11/9/18)
FOULS	25		vs #4/3 Duke (11/6/18)
	21		at RV/RV Louisville (12/29/18)
	21		vs Seton Hall (12/8/18)



The Automated ScoreBook Kentucky High/Low Analysis (as of Jan 09, 2019) All games



Opponent - GAME HIGHS

POINTS	118		vs #4/3 Duke (11/6/18)
	84		vs Seton Hall (12/8/18)
	82		VMI (11/18/18)
	77		at Alabama (1/5/19)
	74		TEXAS A&M (01/8/19)
	74		WINTHROP (11/21/18)
FIELD GOALS MADE	43		vs #4/3 Duke (11/6/18)
	29		VMI (11/18/18)
FIELD GOAL ATTEMPTS	79		vs #4/3 Duke (11/6/18)
	67		UNCG (12/1/18)
FIELD GOAL PERCENTAGE	.544	(43-79)	vs #4/3 Duke (11/6/18)
	.482	(27-56)	TEXAS A&M (01/8/19)
3 PT FIELD GOALS MADE	19	, ,	VMI (11/18/18)
	13		WINTHROP (11/21/18)
3 PT FG ATTEMPTS	38		VMI (11/18/18)
	28		WINTHROP (11/21/18)
3 PT FG PERCENTAGE	.500	(19-38)	VMI (11/18/18)
	.471	(8-17)	TEXAS A&M (01/8/19)
FREE THROWS MADE	20		vs #4/3 Duke (11/6/18)
	19		vs Seton Hall (12/8/18)
FREE THROW ATTEMPTS	29		vs #4/3 Duke (11/6/18)
	26		vs Seton Hall (12/8/18)
FREE THROW PERCENTAGE	1.000	(5-5)	VMI (11/18/18)
	.923	(12-13)	TEXAS A&M (01/8/19)
REBOUNDS	40		at Alabama (1/5/19)
	38		vs #4/3 Duke (11/6/18)
ASSISTS	22		vs #4/3 Duke (11/6/18)
	18		vs #9/10 North Carolina (12/22/18)
STEALS	10		vs #4/3 Duke (11/6/18)
	8		TEXAS A&M (01/8/19)
	8		vs #9/10 North Carolina (12/22/18)
	8		vs Seton Hall (12/8/18)
	8		UNCG (12/1/18)
BLOCKED SHOTS	5		vs Seton Hall (12/8/18)
	5		NORTH DAKOTA (11/14/18)
TURNOVERS	20		NORTH DAKOTA (11/14/18)
	19		TEXAS A&M (01/8/19)
	19		TENNESSEE STATE (11/23/18)
	19		WINTHROP (11/21/18)
FOULS	29		TENNESSEE STATE (11/23/18)
	26		VMI (11/18/18)
	26		vs #4/3 Duke (11/6/18)



The Automated ScoreBook Kentucky High/Low Analysis (as of Jan 09, 2019) All games



Kentucky - GAME LOWS

POINTS	71		SOUTHERN ILLINOIS (11/9/18)
	71		at RV/RV Louisville (12/29/18)
	75		at Alabama (1/5/19)
	77		TENNESSEE STATE (11/23/18)
	78		UNCG (12/1/18)
FIELD GOALS MADE	23		TENNESSEE STATE (11/23/18)
	24		SOUTHERN ILLINOIS (11/9/18)
FIELD GOAL ATTEMPTS	52		TENNESSEE STATE (11/23/18)
	53		MONMOUTH (11/28/18)
FIELD GOAL PERCENTAGE	.431	(28-65)	vs #9/10 North Carolina (12/22/18)
	.431	(28-65)	at Alabama (1/5/19)
3 PT FIELD GOALS MADE	4	, ,	vs #4/3 Duke (11/6/18)
	4		SOUTHERN ILLINOIS (11/9/18)
	4		TENNESSEE STATE (11/23/18)
3 PT FG ATTEMPTS	12		UNCG (12/1/18)
	13		NORTH DAKOTA (11/14/18)
3 PT FG PERCENTAGE	.235	(4-17)	vs #4/3 Duke (11/6/18)
	.250	(5-20)	vs Seton Hall (12/8/18)
FREE THROWS MADE	7	, ,	at RV/RV Louisville (12/29/18)
	8		UTAH (12/15/18)
FREE THROW ATTEMPTS	11		at RV/RV Louisville (12/29/18)
	12		UTAH (12/15/18)
FREE THROW PERCENTAGE	.636	(7-11)	at RV/RV Louisville (12/29/18)
	.659	(27-41)	TENNESSEE STATE (11/23/18)
REBOUNDS	23	, ,	UTAH (12/15/18)
	28		TEXAS A&M (01/8/19)
ASSISTS	8		TENNESSEE STATE (11/23/18)
	11		SOUTHERN ILLINOIS (11/9/18)
	11		at RV/RV Louisville (12/29/18)
STEALS	1		vs #4/3 Duke (11/6/18)
	3		vs Seton Hall (12/8/18)
BLOCKED SHOTS	1		at Alabama (1/5/19)
	4		UNCG (12/1/18)
TURNOVERS	6		UTAH (12/15/18)
	9		at RV/RV Louisville (12/29/18)
FOULS	10		UTAH (12/15/18)
	12		VMI (11/18/18)



The Automated ScoreBook Kentucky High/Low Analysis (as of Jan 09, 2019) All games



Opponent - GAME LOWS

POINTS	44		MONMOUTH (11/28/18)
. 6	58		NORTH DAKOTA (11/14/18)
	58		at RV/RV Louisville (12/29/18)
	59		SOUTHERN ILLINOIS (11/9/18)
	61		UNCG (12/1/18)
	61		UTAH (12/15/18)
FIELD GOALS MADE	16		MONMOUTH (11/28/18)
	19		NORTH DAKOTA (11/14/18)
FIELD GOAL ATTEMPTS	48		NORTH DAKOTA (11/14/18)
	54		TENNESSEE STATE (11/23/18)
	54		UTAH (12/15/18)
FIELD GOAL PERCENTAGE	.276	(16-58)	MONMOUTH (11/28/18)
	.358	(24-67)	UNCG (12/1/18)
3 PT FIELD GOALS MADE	2	(= ,	MONMOUTH (11/28/18)
	5		SOUTHERN ILLINOIS (11/9/18)
	5		at RV/RV Louisville (12/29/18)
3 PT FG ATTEMPTS	16		SOUTHERN ILLINOIS (11/9/18)
	16		TENNESSEE STATE (11/23/18)
	16		MONMOUTH (11/28/18)
3 PT FG PERCENTAGE	.125	(2-16)	MONMOUTH (11/28/18)
	.250	(5-20)	at RV/RV Louisville (12/29/18)
FREE THROWS MADE	5	, ,	VMI (11/18/18)
	5		WINTHROP (11/21/18)
FREE THROW ATTEMPTS	5		VMI (11/18/18)
	8		WINTHROP (11/21/18)
	8		UTAH (12/15/18)
FREE THROW PERCENTAGE	.600	(6-10)	UNCG (12/1/18)
	.625	(5-8)	WINTHROP (11/21/18)
	.625	(10-16)	MONMOUTH (11/28/18)
REBOUNDS	15		NORTH DAKOTA (11/14/18)
	19		SOUTHERN ILLINOIS (11/9/18)
ASSISTS	4		MONMOUTH (11/28/18)
	7		UNCG (12/1/18)
	7		at RV/RV Louisville (12/29/18)
STEALS	2		VMI (11/18/18)
	2		UTAH (12/15/18)
	2		at Alabama (1/5/19)
BLOCKED SHOTS	0		WINTHROP (11/21/18)
	1		VMI (11/18/18)
	1		TENNESSEE STATE (11/23/18)
TURNOVERS	4		vs #4/3 Duke (11/6/18)
	11		UNCG (12/1/18)
FOULS	12		at RV/RV Louisville (12/29/18)
	15		UTAH (12/15/18)



The Automated ScoreBook Kentucky Player High/Low Analysis (as of Jan 09, 2019) All games



Kentucky - INDIVIDUAL GAME HIGHS

Points	29		Washington, PJ vs Seton Hall (12/8/18)
	27		Johnson, Keldon vs Tennessee State (11/23/18)
	25		Washington, PJ vs North Dakota (11/14/18)
	24		Herro, Tyler at RV/RV Louisville (12/29/18)
	24		Johnson, Keldon vs Utah (12/15/18)
Field Goals Made	10		Herro, Tyler at RV/RV Louisville (12/29/18)
	9		Washington, PJ vs North Dakota (11/14/18)
Field Goal Att.	17		Herro, Tyler vs #9/10 North Carolina (12/22/18)
	16		Travis, Reid vs UNCG (12/1/18)
	16		Johnson, Keldon vs #4/3 Duke (11/6/18)
FG Pct (min 5 made)	.889	(8-9)	Johnson, Keldon vs Utah (12/15/18)
	.769	(10-13)	Herro, Tyler at RV/RV Louisville (12/29/18)
3-Point FG Made	6		Johnson, Keldon vs Utah (12/15/18)
	4		Herro, Tyler at RV/RV Louisville (12/29/18)
	4		Johnson, Keldon vs #9/10 North Carolina (12/22/18)
	4		Green, Quade vs Monmouth (11/28/18)
	4		Washington, PJ vs North Dakota (11/14/18)
3-Point FG Att.	8		Herro, Tyler vs #9/10 North Carolina (12/22/18)
	8		Herro, Tyler vs Winthrop (11/21/18)
3-Pt FG Pct (min 2 made)	1.000	(2-2)	Quickley, Immanuel vs Texas A&M (01/8/19)
,	1.000	(2-2)	Baker, Jemarl vs Utah (12/15/18)
Free Throws Made	13	(/	Johnson, Keldon vs Tennessee State (11/23/18)
	12		Washington, PJ vs Seton Hall (12/8/18)
Free Throw Att.	18		Johnson, Keldon vs Tennessee State (11/23/18)
	13		Washington, PJ vs Seton Hall (12/8/18)
	13		Travis, Reid vs #4/3 Duke (11/6/18)
FT Pct (min 3 made)	1.000	(6-6)	Quickley, Immanuel vs VMI (11/18/18)
(1.000	(6-6)	Quickley, Immanuel vs #4/3 Duke (11/6/18)
	1.000	(5-5)	Herro, Tyler vs #4/3 Duke (11/6/18)
	1.000	(4-4)	Johnson, Keldon vs Texas A&M (01/8/19)
	1.000	(4-4)	Herro, Tyler vs Texas A&M (01/8/19)
	1.000	(4-4)	Johnson, Keldon at RV/RV Louisville (12/29/18)
	1.000	(4-4)	Green, Quade vs Winthrop (11/21/18)
	1.000	(4-4)	Green, Quade vs VMI (11/18/18)
	1.000	(3-3)	Hagans, Ashton vs UNCG (12/1/18)
	1.000	(3-3)	Herro, Tyler vs North Dakota (11/14/18)
Rebounds	19	(5 5)	Richards, Nick vs Southern Illinois (11/9/18)
responds	18		Washington, PJ vs VMI (11/18/18)
Assists	8		Washington, PJ vs #9/10 North Carolina (12/22/18)
riodisto	7		Hagans, Ashton vs Utah (12/15/18)
	7		Herro, Tyler vs Winthrop (11/21/18)
Steals	8		Hagans, Ashton vs #9/10 North Carolina (12/22/18)
Steals	5		Hagans, Ashton vs Texas A&M (01/8/19)
	5		Herro, Tyler vs Monmouth (11/28/18)
	5		Herro, Tyler vs North Dakota (11/14/18)
Blocked Shots	4		Washington, PJ at RV/RV Louisville (12/29/18)
DIOUNOU OTIOLO	4		Washington, PJ vs Seton Hall (12/8/18)
Turnovers	5		Travis, Reid at Alabama (1/5/19)
TAITIOVOIS	5		Hagans, Ashton vs #9/10 North Carolina (12/22/18)
	5		Washington, PJ vs Southern Illinois (11/9/18)
Fouls	5		Johnson, Keldon vs #9/10 North Carolina (12/22/18)
i ould	5		Travis, Reid vs Seton Hall (12/8/18)
	5		Washington, PJ vs Monmouth (11/28/18)
	J		washington, i J vs worlinouth (11/20/10)

	5	Richards, Nick vs North Dakota (11/14/18)
	5	Washington, PJ vs #4/3 Duke (11/6/18)
Minutes	43	Johnson, Keldon vs Seton Hall (12/8/18)
	38	Travis, Reid vs #9/10 North Carolina (12/22/18)
	37	Travis, Reid vs UNCG (12/1/18)
	36	Herro, Tyler vs Texas A&M (01/8/19)
	36	Herro, Tyler at RV/RV Louisville (12/29/18)
	36	Herro, Tyler vs #9/10 North Carolina (12/22/18)



The Automated ScoreBook Kentucky Opponent High/Low Analysis (as of Jan 09, 2019) All games



OPPONENT INDIVIDUAL GAME HIGHS

Points	35		Parham, Bubba vs VMI (11/18/18)
	33		R.J. Barrett vs #4/3 Duke (11/6/18)
	28		POWELL,MYLES vs Seton Hall (12/8/18)
	28		Zion Williamson vs #4/3 Duke (11/6/18)
	22		Mack, Tevin at Alabama (1/5/19)
	22		Gach, Both vs Utah (12/15/18)
	22		Alonso, Francis vs UNCG (12/1/18)
	22		Cam Reddish vs #4/3 Duke (11/6/18)
Field Goals Made	13		R.J. Barrett vs #4/3 Duke (11/6/18)
	11		Parham, Bubba vs VMI (11/18/18)
	11		Zion Williamson vs #4/3 Duke (11/6/18)
Field Goal Att.	26		R.J. Barrett vs #4/3 Duke (11/6/18)
	20		Parham, Bubba vs VMI (11/18/18)
FG Pct (min 5 made)	.846	(11-13)	Zion Williamson vs #4/3 Duke (11/6/18)
(.833	(5-6)	Johnson, Jayce vs Utah (12/15/18)
3-Point FG Made	10	(0 0)	Parham, Bubba vs VMI (11/18/18)
o i omit o maao	6		Mack, Tevin at Alabama (1/5/19)
	6		POWELL,MYLES vs Seton Hall (12/8/18)
3-Point FG Att.	16		Parham, Bubba vs VMI (11/18/18)
o i ome i o i ii.	11		POWELL,MYLES vs Seton Hall (12/8/18)
3-Pt FG Pct (min 2 made)	1.000	(2-2)	Davis, Tripp vs Tennessee State (11/23/18)
or troret (min 2 made)	1.000	(2-2)	Zunic, Kyle vs Winthrop (11/21/18)
	1.000	(2-2)	Falden, Charles vs Winthrop (11/21/18)
Free Throws Made	7	(2 2)	Cam Reddish vs #4/3 Duke (11/6/18)
Tree mows made	6		Ingram, Dazon at Alabama (1/5/19)
	6		CALE,MYLES vs Seton Hall (12/8/18)
	6		Quinn, Diago vs Monmouth (11/28/18)
Free Throw Att.	8		POWELL,MYLES vs Seton Hall (12/8/18)
Tice illiow Att.	8		Quinn, Diago vs Monmouth (11/28/18)
	8		R.J. Barrett vs #4/3 Duke (11/6/18)
FT Pct (min 3 made)	1.000	(7-7)	Cam Reddish vs #4/3 Duke (11/6/18)
1 1 1 ct (min 3 made)	1.000	(6-6)	Ingram, Dazon at Alabama (1/5/19)
	1.000	(6-6)	CALE,MYLES vs Seton Hall (12/8/18)
	1.000	(4-4)	Chandler, Jay Jay vs Texas A&M (01/8/19)
	1.000	(4-4)	Mekowulu, Christian vs Texas A&M (01/8/19)
	1.000	(4-4)	MCKNIGHT,QUINCY vs Seton Hall (12/8/18)
	1.000	(3-3)	Seventh Woods vs #9/10 North Carolina (12/22/18)
	1.000	(3-3)	Falden, Charles vs Winthrop (11/21/18)
	1.000	(3-3)	Parham, Bubba vs VMI (11/18/18)
Rebounds	11	(3-3)	Jack White vs #4/3 Duke (11/6/18)
Rebounds	10		Hall, Donta at Alabama (1/5/19)
Assists	7		Tre Jones vs #4/3 Duke (11/6/18)
A331313	6		Jones, Herbert at Alabama (1/5/19)
			R.J. Barrett vs #4/3 Duke (11/6/18)
Steals	6		MCKNIGHT,QUINCY vs Seton Hall (12/8/18)
SIEGIS	4		Cam Reddish vs #4/3 Duke (11/6/18)
Blocked Shots	4		NZEI,MICHAEL vs Seton Hall (12/8/18)
DIOCKER SHORS	3 2		Mekowulu, Christian vs Texas A&M (01/8/19)
			. ,
	2		Petty, John at Alabama (1/5/19)
Turnovore	2		Dickey, James vs UNCG (12/1/18) Dickett, Adam vs Wintbron (11/21/19)
Turnovers	7		Pickett, Adam vs Winthrop (11/21/18)
Fouls	6		MCKNIGHT,QUINCY vs Seton Hall (12/8/18)
Fouls	5		NZEI,MICHAEL vs Seton Hall (12/8/18)

5	RHODEN, JARED vs Seton Hall (12/8/18)
5	MAMUKELASHVILI,S vs Seton Hall (12/8/18)
5	Hamilton, Eric vs UNCG (12/1/18)
5	Dickey, James vs UNCG (12/1/18)
5	Traore, Mustapha vs Monmouth (11/28/18)
5	Ukaegbu, Jermaine vs Winthrop (11/21/18)
5	Stephens, Jake vs VMI (11/18/18)
5	Fletcher, Armon vs Southern Illinois (11/9/18)



The Automated ScoreBook Kentucky Team Game-by-Game Comparison (as of Jan 08, 2019) All games



Opponent	1st	2nd	Score	Mar	Total FG	FG Pct	3-Pointers	3FG Pct	Free Throws	FT Pct	Rebou	unds	Assist	T/Over	Block	Steal	Fouls
#4/3 Duke	42/59	42/59	84-118	(34)	26-59/43-79	.441/.544	4-17/12-26	.235/.462	28-38/20-29	.737/.690	37/38	(1)	17/22	15/4	5/3	1/10	25/26
SOUTHERN ILLINOIS	31/28	40/31	71-59	+12	24-54/23-56	.444/.411	4-14/5-16	.286/.313	19-27/8-12	.704/.667	48/19	+29	11/13	19/13	6/2	5/7	15/24
NORTH DAKOTA	46/25	50/33	96-58	+38	33-62/19-48	.532/.396	6-13/7-19	.462/.368	24-30/13-18	.800/.722	45/15	+30	15/8	13/20	5/5	12/5	15/19
VMI	48/34	44/48	92-82	+10	29-59/29-62	.492/.468	5-14/19-38	.357/.500	29-35/5-5	.829/1000	43/22	+21	15/14	11/13	6/1	6/2	12/26
WINTHROP	51/37	36/37	87-74	+13	31-55/28-59	.564/.475	7-18/13-28	.389/.464	18-24/5-8	.750/.625	37/22	+15	20/16	19/19	6/0	8/4	16/21
TENNESSEE STATE	35/27	42/35	77-62	+15	23-52/22-54	.442/.407	4-15/6-16	.267/.375	27-41/12-19	.659/.632	37/28	+9	8/11	14/19	5/1	4/5	14/29
MONMOUTH	44/22	46/22	90-44	+46	30-53/16-58	.566/.276	10-24/2-16	.417/.125	20-23/10-16	.870/.625	40/25	+15	15/4	14/16	5/2	8/6	16/21
UNCG	37/40	41/21	78-61	+17	28-58/24-67	.483/.358	5-12/7-20	.417/.350	17-24/6-10	.708/.600	46/30	+16	12/7	17/11	4/3	5/8	15/17
Seton Hall	31/25	39/45	83-84	(1)	27-62/27-59	.435/.458	5-20/11-26	.250/.423	24-30/19-26	.800/.731	38/35	+3	14/15	15/16	7/5	3/8	21/25
UTAH	41/27	47/34	88-61	+27	34-58/24-54	.586/.444	12-21/7-23	.571/.304	8-12/6-8	.667/.750	23/31	(8)	13/12	6/18	5/2	6/2	10/15
#9/10 North Carolina	40/31	40/41	80-72	+8	28-65/27-63	.431/.429	9-26/7-18	.346/.389	15-22/11-16	.682/.688	44/33	+11	24/18	18/18	8/3	12/8	18/19
RV/RV Louisville	35/27	36/31	71-58	+13	29-57/20-55	.509/.364	6-20/5-20	.300/.250	7-11/13-19	.636/.684	34/33	+1	11/7	9/12	8/2	9/5	21/12
Alabama	40/38	35/39	75-77	(2)	28-65/27-59	.431/.458	5-18/10-23	.278/.435	14-17/13-17	.824/.765	32/40	(8)	14/14	11/17	1/4	7/2	15/16
TEXAS A&M	46/34	39/40	85-74	+11	29-56/27-56	.518/.482	6-18/8-17	.333/.471	21-23/12-13	.913/.923	28/29	(1)	16/8	12/19	5/3	11/8	13/19

Note: Game totals are displayed in the format TEAM/OPPONENT for each category