11 SEC CHAMPIONSHIPS | 25 ALL-AMERICANS | 12 SEC PLAYERS OF THE YEAR | 46 NBA DRAFT PICKS

THE MATCHUP

#1 TENNESSEE VOLUNTEERS

23-1 | 11-0 SEC

Head Coach: Rick Barnes

Record at Tennessee: 80-45 (.640) / 4th year **Career Record:** 684-359 (.656) / 32nd year

vs. Kentucky: 5-5

vs

#5 KENTUCKY WILDCATS

20-4 | 9-2 SEC

Head Coach: John Calipari

Record at Kentucky: 295-68 (.813) / 10th year **Career Record:** 698-206 (.772) / 27th year

vs. Tennessee: 15-9

GAME 25 | TENNESSEE vs. KENTUCKY - Feb. 16, 2019 | 8:05 p.m. ET | Rupp Arena (23,000)



BROADCAST INFORMATION

TV | ESPN

Dan Shulman, PxP Jay Bilas, analyst Maria Taylor, reporter

VIDEO STREAM

WatchESPN and ESPN app

RADIO | Vol Network

Bob Kesling, PxP Bert Bertelkamp, analyst Tim Berry, engineer

SATELLITE RADIO | SiriusXM

Sirius: 84 | XM: 84



UKATHLETICS.COM

PROBABLE STARTERS

Tenn	essee	9	Ht.	Wt.	Yr.	Hometown	PPG	RPG	Other
G	0	Jordan Bone	6-3	180	Jr.	Nashville, Tenn.	13.2	3.2	6.5 apg
G	1	Lamonté Turner	6-2	195	RS-Jr.	Florence, Ala.	11.7	2.3	.375 3FG%
G	5	Admiral Schofield	6-6	241	Sr.	Zion, III.	16.7	6.4	.405 3FG%
F	2	Grant Williams	6-7	236	Jr.	Charlotte, N.C.	19.4	7.4	3.5 apg
F	11	Kyle Alexander	6-11	215	Sr.	Milton, Ontario	8.5	6.9	.643 FG%
Kent	ucky		Ht.	Wt.	Yr.	Hometown	PPG	RPG	Other
G	2	Ashton Hagans	6-3	192	Fr.	Cartersville, Ga.	7.1	2.4	4.4 apg
G	14	Tyler Herro	6-5	195	Fr.	Milwaukee, Wis.	13.3	4.0	.354 3FG%
G	_	17 1 1 1 1		044	_	C 11 1131 17	440		407.7500/
_	3	Keldon Johnson	6-6	211	Fr.	South Hill, Va.	14.0	5.3	.407 3FG%
F	3 25	PJ Washington	6-6 6-8	228	Fr. So.	Dallas, Texas	14.0 14.4	5.3 8.1	.407 3FG%

109 YEARS | 178 MILES | 225 MEETINGS

THE SERIES

- Tennessee trails the all-time series with Kentucky, 154-71, dating to 1910. The Vols have won two of the last three meetings.
- The Wildcats have a 90-17 edge when the series is played in Lexington.
- Tennessee is 1-0 vs. Kentucky when the Vols are the AP's top-ranked team (March 2, 2008).

A WIN WOULD...

- Extend Tennessee's programrecord win streak to 20 games (it's also the longest win streak of Rick Barnes' 32-year head coaching career).
- Stretch the Vols' *true road game* win streak to nine.
- Make the Vols 9-1 all-time as the AP's top-ranked team.
- Extend Tennessee's programrecord win streak in regularseason SEC games to 16 games.
- Improve Tennessee's record on Saturdays to 10-0 this season.

STORYLINES

- This is the first matchup of two top-five SEC teams since March 8, 2003, when third-ranked Florida fell to second-ranked Kentucky, 69-67, in Gainesville.
- Saturday's game is the first time an SEC team ranked in the top five has hosted the top-ranked team since Feb. 2, 1966, when No. 3 Vanderbilt hosted No. 1 Kentucky.
- At tipoff Saturday, 85 full days will have elapsed since Tennessee's last loss
- The Vols have shot 50 percent or better 16 times this season and rank second in the country with a .515 field-goal percentage.
- Point guard Jordan Bone is directly responsible for 33.1 percent of Tennessee's total scoring this season when you factor in his points scored and the points resulting from his assists.
- In SEC games, Tennessee averages a league-best 11.3 turnovers per game.

HONORS WATCH

Kyle Alexander

• SEC All-Defensive Team

Jordan Bone

- Bob Cousy Award (1 of 10)
- All-SEC

Jordan Bowden

• SEC Sixth Man of the Year

Admiral Schofield

- Wooden Award (1 of 20)
- Naismith Trophy (1 of 30)
- Julius Erving Award (1 of 10)
- All-American
- All-SEC

Grant Williams

- Wooden Award (1 of 20)
- Naismith Trophy (1 of 30)
- USBWA Oscar Robertson Trophy (1 of 12)
- Lute Olson Award
- NABC Division I Player of the Year
- Naismith Defensive Player of the Year
- All-American
- SEC Player of the Year
- Karl Malone Award (1 of 10)

2018-19 SCHEDULE

RECORD	23-1
SEC	11-0
NON-CONFERENCE	12-1
HOME	15-0
AWAY	6-0
NEUTRAL	2-1

NEU	TRAL	
DATE	OPPONENT (TV)	TIME/RESUL
N6	Lenoir-Rhyne (SECN)	W, 86-4
N9	Louisiana (SECN+)	W, 87-6
N13	Georgia Tech (ESPN2)	W, 66-5
N21	1-vs. Louisville (ESPN2)	W, 92-8
N23	1-vs. #2 Kansas	(OT) L, 87-8
N28	Eastern Kentucky (SECN)	W, 95-6
D2	Texas A&M-Corpus Christi (SECN) W, 79-5
D9	2-vs. #1 Gonzaga (ESPN)	W, 76-7
D15	at Memphis (ESPN2)	W, 102-9
D19	Samford (SECN+)	W, 83-70
D22	Wake Forest (ESPN2)	W, 83-6
D29	Tennessee Tech (SECN+)	<u>W, 93-5</u>
J5	Georgia* (SECN)	W, 96-50
J8	at Missouri* (ESPN2)	W. 87-6
J12	at Florida* (ESPN)	W. 78-6
J15	Arkansas* (ESPN2)	W, 106-8
J19	Alabama* (ESPN2)	W, 71-6
J23	at Vanderbilt* (ESPN2)	(OT) W, 88-8
J26	3-West Virginia (ESPN)	W, 83-6
J29	at South Carolina* (SECN)	W, 92-7
F2	at Texas A&M* (ESPN)	W. 93-7
F5	Missouri* (ESPN2)	W. 72-6
F9	Florida* (ESPN)	W, 73-6
F13	South Carolina* (SECN)	W, 85-7
F16	at #5 Kentucky* (ESPN)	8 p.m
F19	Vanderbilt* (ESPN)	7 p.m
F23	at LSU* (ESPN)	Noo
F27	at Ole Miss* (SECN)	7 p.m
M2	Kentucky* (CBS)	2 p.m
M5	Mississippi State*	9 p.m
M9	at Auburn* (ESPN/ESPN2)	Noo
M13-17	SEC Tournament	

Schedule Key

1-NIT Season Tip-Off (Brooklyn, N.Y.)
2-Jerry Colangelo Classic (Phoenix, Ariz.)
3-SEC/Big 12 Challenge
4-SFC Tournament (Nashville, Tenn.)

*SEC Game; SECN - SEC Network

All Times Eastern; Opponent Rankings are AP



Are you viewing these game notes on a wifi-enabled mobile device? If so, click on any game's score above to view the video highlights from that contest.

SCHEDULE NOTE

Six of Tennessee's seven remaining regularseason games are against teams with a NET rating of 35 or better: No. 6 Kentucky (twice), No. 14 LSU, No. 23 Auburn, No. 27 Mississippi State and No. 33 Ole Miss.

OUICK FACTS

THE BASICS

Location: Knoxville, Tenn. Founded: 1794 Conference: Southeastern Enrollment: 28,894 Colors: Orange & White Nickname: Volunteers Mascot: Smokey Band: Pride of the Southland

Interim University President: Randy Boyd Interim Knoxville Chancellor: Wayne Davis Faculty Representative: Dr. Donald Bruce Director of Athletics: Phillip Fulmer Athletic Department Phone: 865-974-1220 Ticket Office Phone: 1-800-332-VOLS (8657)

COURT FACTS

THOMPSON-BOLING ARENA

Capacity: 21,678 Record in Arena: 382-129 (.748), 32nd season Record on Current Court: 51-11 (.823), 4th season Largest Crowd: 25,610 vs. Kentucky (1/21/89) Largest Crowd at Current Capacity: 22,326 vs. Gonzaga (1/7/09)

MEDIA INFORMATION

CREDENTIALS

Outlets interested in obtaining credentials to cover Tennessee basketball home games must apply for credentials via Sports Systems:

www.sportssystems.com/clients/seccredentials/

Applications for single-game credentials should be submitted at least one week in advance of the game(s) one plans to cover.

COVERING PRACTICE

Only select Tennessee basketball practices are open to the media. Contact Assistant AD Tom Satkowiak (tomsid@tennessee.edu) for dates and times. See Page 279 of the Tennessee Media Guide for specific coverage guidelines.

WEEKLY PRESS CONFERENCES

During SEC play, Rick Barnes hosts weekly media press conferences in the Ray and Lucy Hand Digital Studio. Lunch for attendees is provided in the Media Relations office.

SEC COACHES TELECONFERENCE

This year's SEC coaches teleconferences are scheduled to occur Jan. 3, 14 and 24 (Thursday); Feb. 4 and 18; March 4 and 11. The postseason call takes place March 18. All SEC teleconferences can be listened to online at SECsports.com shortly after conclusion.

Order of Appearance (All Times Eastern)

11:00 a.m.	Bryce Drew, Vanderbilt
11:07 a.m.	Michael White, Florida
11:14 a.m.	Frank Martin, South Carolina
11:21 a.m.	Tom Crean, Georgia
11:28 a.m.	Will Wade, LSU
11:35 a.m.	John Calipari, Kentucky
11:42 a.m.	Rick Barnes, Tennessee
11:49 a.m.	Mike Anderson, Arkansas
11:56 a.m.	Avery Johnson, Alabama
12:03 p.m.	Bruce Pearl, Auburn
12:10 pm.	Kermit Davis, Ole Miss
12:17 p.m.	Ben Howland, Mississippi State
12:24 p.m.	Cuonzo Martin, Missouri
12:31 p.m.	Billy Kennedy, Texas A&M



TENNESSEE ROSTER

No.	Name	Pos.	Ht.	Wt.	CI.	Hometown (Previous School)
11	Kyle Alexander	F	6-11	215	Sr.	Milton, Ontario (Orangeville Prep)
0	Jordan Bone	G	6-3	180	Jr.	Nashville, Tenn. (The Ensworth School)
23	Jordan Bowden	G	6-5	193	Jr.	Knoxville, Tenn. (22 Feet Academy [S.C.])
32	D.J. Burns	F	6-9	272	Fr.	Rock Hill, S.C. (York Preparatory Academy)
24^	Lucas Campbell	G	6-4	185	Sr.	Knoxville, Tenn. (Christian Academy of Knoxville)
4^	Jacob Fleschman	G	6-3	170	RS-So.	Austin, Texas (Westlake High School)
10	John Fulkerson	F	6-9	197	RS-So.	Kingsport, Tenn. (The Christ School [N.C.])
34^	Brock Jancek	F	6-8	212	Fr.	Knoxville, Tenn. (Knoxville Catholic HS)
13	Jalen Johnson	G	6-6	187	RS-So.	Durham, N.C. (Wesleyan Christian Academy)
33	Zach Kent	F	6-11	225	RS-Fr.	Magnolia, Del. (Blair Academy [N.J.])
35	Yves Pons	G/F	6-6	209	So.	Fuveau, France (INSEP Academy)
5	Admiral Schofield	G	6-6	241	Sr.	Zion, III. (Zion-Benton Township HS)
1	Lamonté Turner	G	6-2	195	RS-Jr.	Florence, Ala. (IMG Academy [Fla.])
15	Derrick Walker	F	6-8	236	So.	Kansas City, Mo. (Sunrise Christian Academy)
2	Grant Williams	F	6-7	236	Jr.	Charlotte, N.C. (Providence Day School)
12^	Brad Woodson	G	6-1	177	Sr.	Murfreesboro, Tenn. (Riverdale HS)

[^]walk-on

STAFF

Head Coach: Rick Barnes

Record at Tennessee: 80-45 (4th Year) Overall Record: 684-359 (32nd Year) Associate Head Coach: Rob Lanier

Assistant Coach: Desmond Oliver Assistant Coach: Michael Schwartz

Strength & Conditioning Coach: Garrett Medenwald

Athletic Trainer: Chad Newman

Director of Player Development/Video Coord.: Bryan Lentz Director of Basketball Operations: Mary-Carter Eggert Director of Student-Athlete Development: Aubin Goporo

Assistant to the Head Coach: Kyle Condon Graduate Managers: Dylan Brewster and Luke Schapker

PRONUNCIATION GUIDE

Jordan Bowden	BAU-din (like old FSU coach)
Aubin Goporo	Aw-bin guh-POR-oh
Brock Jancek	JAN-sik
Rob Lanier	luh-NEER
Garrett Medenwald	MAY-dihn-wald
Yves Pons	EEV POHNS
Lamonté Turner	luh-MAHN-tay

TENNESSEE BASKETBALL MEDIA RELATIONS



TOM SATKOWIAK Assistant AD for Communications Cell: 865-696-2897

Email: TomSID@tennessee.edu Twitter: @TomSatkowiak



JOSH LIVELY Media Relations Graduate Assistant Cell: 865-235-9728 Email: jlively3@vols.utk.edu Twitter: @Josh_Lively1

SOCIAL















BY THE NUMBERS



There are only six active NCAA head coaches who have more career Division I wins to their credit than **Rick Barnes** (684).

14

Tennessee has scored 40 or more points in the paint in 14 games this season.

26%

Of the 475 personal fouls committed by Tennessee opponents, 124—or 26 percent—have been committed against **Grant Williams** (5.2 fdpg).

NOTEWORTHY

SERIES HISTORY & NOTES

- The Kentucky series is UT's oldest and most-played among SEC opponents. The Vols and Wildcats first met on Feb. 5, 1910, and have clashed 225 times over the years.
- On 11 different occasions—first in 1950 and most recently in 2017—Tennessee has defeated a Kentucky team ranked in the AP top five.
- No program in college basketball has logged more wins over Kentucky than Tennessee (71).
- Kentucky is one of only two SEC schools (along with Alabama) to lead its all-time series against the Volunteers.
- Four Tennessee All-Americans were Kentucky natives:
 Allan Houston, Chris Lofton, Danny Schultz and Paul "Lefty" Walther.
- The Vols have beaten the Wildcats just five times at Rupp Arena, posting victories in 1977, 1979, 1999, 2006 and 2018.
- UT has never won back-to-back games at Rupp.
- Tennessee has 14 all-time wins over the Wildcats at Thompson-Boling Arena, including three straight.

CALIPARI AMONG TENNESSEE'S MOST-FACED ACTIVE COACHES

 On Saturday, John Calipari will coach his 25th career game against the Vols. Among active college coaches, that stands as the second-most career meetings against Tennessee.

COACH	MEETINGS	UT's RECORD vs.
Tubby Smith	26	7-19
John Calipari	24	9-15
Frank Martin	13	9-4
Mark Gottfried	13	4-9

VOLS HAVE NINE WINS AGAINST CALIPARI 2.0

 Since UK coach John Calipari returned to the college game in 2000-01, Tennessee has dealt him nine losses.
 No team has more wins over Calipari-coached teams during that span.

TEAM	WINS	
TENNESSEE	9	
Florida	8	
Louisville	7	
Cincinnati	5	
Kansas, Ole Miss, Southern Miss	4	

NATION'S LONGEST WIN STREAK

- Tennessee is riding a program-record 19-game win streak.
- It is the longest active win streak in Division I.
- The Vols' eight-game active win streak in <u>true road</u> <u>games</u> also is the longest in Division I and the second-longest in program history.
- Tennessee's 23-game <u>home</u> win streak is the secondlongest active streak in Division I. Houston has won 32 straight at home; Buffalo, like UT, has won 22 straight.

VOLS OFF TO HOT SEC START

 Tennessee's 11-0 start to SEC play is its best start in program history.

SECOND TIME'S A CHARM

- Over the last two seasons, Rick Barnes and his staff have guided the Volunteers to an 8-0 record in regular-season rematch games (SEC Tournament games not included).
- Tennessee was 5-0 when facing SEC foes for a second time last season, and the Vols are 3-0 so far this year (wins over Missouri, Florida and South Carolina).

TENNESSEE'S FIELD-GOAL PERCENTAGE THROUGH THE ROOF

- During last season's SEC title run, Tennessee shot better than 50 percent from the field in nine games.
- This season, the Vols have shot better than 50 percent in 16 games—including seven SEC games.
- The Vols lead the SEC and rank second in the country in field-goal percentage (.515).
- Tennessee's top shooting performance this season came at Texas A&M on Feb. 2, when the Big Orange shot .645 (40-62).
- In that win in College Station, the Vols shot 74 percent (31 of 42) on two-point field goals.

TENNESSEE RANKS AMONG NATION'S BEST, STATISTICALLY

- Tennessee leads the country in assists per game (20.0 apg) and ranks second in field-goal percentage (.515) and assist/turnover ratio (1.76). The Vols rank third nationally in blocks per game (5.9 bpg) and fourth in scoring margin (17.9 ppg).
- The Big Orange also rank among the top 10 nationally in scoring offense (seventh, 85.4 ppg).
- According to KenPom, Tennessee ranks second nationally in offensive efficiency (behind Gonzaga).

ROAD WARRIORS

- Dating to the start of last season, Tennessee has won 20 total games away from home.
- That includes victories this year over Louisville and Gonzaga (both at neutral sites) as well as wins at Memphis, Missouri, Florida, Vanderbilt, South Carolina and Texas A&M.

SEC HOME/ROAD BREAKDOWN

• Tennessee is 6-0 at home and 5-0 on the road through its first 11 SEC games. Here's a statistical breakdown by location:

SEC HOME	STATISTIC	SEC ROAD
83.8	Points Per Game	84.6
66.5	Points Allowed Per Game	71.8
.500	FG Pct.	.549
.345	3FG Pct.	.366
.296	3FG Pct. Defense	.395
+2.3	Rebound Margin	+5.2
+1.8	Turnover Margin	+3.2
15.7	Grant Williams PPG	22.4
10.0	Jordan Bone PPG	15.2
.125 (2-16)	Jordan Bone 3FG Pct.	.591 (13-22)
.565 (13-23)	Admiral Schofield 3FG Pct.	.190 (4-21)

THE VOLS MAKE FOR A HOT TICKET

- Tennessee's six true road games this season have drawn an average of 13,694 fans, which comes out to an average capacity of 92.8 percent.
- Games at Memphis, Florida, Vanderbilt and South Carolina were at or above capacity.



SPECIALTY STAT TRACKER

Opponent	In Paint	Off TOs	2nd Chance	Bench
Lenoir-Rhyne	46	22	14	15
Louisiana	36	19	13	11
Georgia Tech	22	6	10	4
vs. Louisville	44	23	10	26
vs. #2 Kansas	40	16	9	12
Eastern Kentucky	48	25	18	23
Texas A&M-CC	32	15	6	28
vs. #1 Gonzaga	20	16	14	16
at Memphis	28	15	13	20
Samford	52	13	11	11
Wake Forest	42	10	10	12
Tennessee Tech	62	24	12	23
Georgia	48	25	14	37
at Missouri	40	22	12	33
at Florida	34	12	12	31
Arkansas	32	35	15	50
Alabama	40	13	10	18
at Vanderbilt	42	16	8	19
West Virginia	40	20	8	16
at South Carolina	42	21	21	11
at Texas A&M	48	18	5	16
Missouri	30	10	6	20
Florida	36	17	10	18
South Carolina	38	10	20	26
at Kentucky				
Vanderbilt				
at Ole Miss				
Kentucky				
Mississippi St.				
at Auburn				
SEC Tournament				
Total +/-	+302	+171	+52	-37
Season Highs	62	35	21	50
	02	- 55	21	50

FAST BREAK

The Volunteers under head coach **Rick Barnes** are a perfect 3-0 at home against bitter rival Kentucky, defeating the Wildcats in Thompson-Boling Arena in 2016, 2017 and 2018.

THE OPPONENT

NOTING THE WILDCATS



STAT LEADERS

SCORING	G-GS	Pts.	PPG
P.J. Washington	24-24	346	14.4
Keldon Johnson	24-24	336	14.0
REBOUNDING	G-GS	Rebs.	RPG
PJ Washington	24-24	194	8.1
Reid Travis	24-21	169	7.0
ASSISTS	G-GS	Asts.	APG
ASSISTS Ashton Hagans	G-GS 24-17	Asts. 105	APG 4.4
Ashton Hagans	24-17	105	4.4
Ashton Hagans	24-17	105	4.4
Ashton Hagans Tyler Herro	24-17 24-24	105 54	4.4 2.3
Ashton Hagans Tyler Herro BLOCKS	24-17 24-24 G-GS	105 54 Blks.	4.4 2.3 BPG

SPG

1.0

Stls

ABOUT KENTUCKY

Ashton Hagans

Tyler Herro

- Prior to Kentucky's loss to LSU on Tuesday, John Calipari's squad had been playing the best basketball of any team in the country. In nonconference play, UK logged ranked wins over North Carolina, Louisville and Kansas. Kentucky dropped its first matchup of the SEC slate but responded by winning its next nine conference games.
- Sophomore forward P.J. Washington (14.4 ppg, 8.1 rpg, 1.1 bpg) has inserted himself into the National Player of the Year conversation with his impressive play lately. As the team's leading scorer and rebounder, Washington has scored at least 20 points in five of the last six games and recorded three of his seven double-doubles during that stretch.
- Forward **Keldon Johnson** (14.0 ppg, 5.3 rpg, 1.5 apg) is second on the team in scoring and one of several talented freshmen on the team. The backcourt duo of **Ashton Hagans** (71 ppg, 4.4 apg, 2.4 rpg, 2.1 spg) and **Tyler Herro** (13.3 ppg, 4.0 rpg, 2.3 apg, 1.0 spg) leads Kentucky in assists and steals per game and has been crucial in the maturation of the team.
- In a freshman class that featured multiple guards, UK needed some depth in the frontcourt and landed graduate transfer forward and All-Pac 12 performer Reid Travis (11.6 ppg, 7.0 rpg, .519 FG%) from Stanford. Travis also brings much-needed experience to the Wildcats, who also returned several pieces from last season's SEC Tournament Championship squad.
- Kentucky plays a similar style to Tennessee. UT ranks first in the SEC in field-goal percentage and fieldgoal percentage defense, while UK ranks second (.475 FG%, .407 FG% defense). In scoring defense, the Wildcats are second in the conference, holding opponents to an average of 65.5 points per game.

LAST MEETING VS. KENTUCKY

- Despite erasing a 17-point deficit, No. 2-seeded Tennessee fell to Kentucky in the SEC Tournament Championship Game, 77-72, at the Scottrade Center in St. Louis, Missouri, on March 11, 2018.
- All-SEC wing Admiral Schofield led the Vols with 22 points and 10 rebounds for his third double-double of the season. He was Tennessee's lone representative on the All-Tournament Team.
- SEC Player of the Year **Grant Williams** chipped in 15 points, nine boards, three assists and three steals.
- After a corner three by Jordan Bone banked off the glass for a much-needed basket, Tennessee made it a 68-67 game in favor of UK with 1:13 remaining. The Wildcats sealed the game, though, after a step-back jumper and a pair of free throws made it 72-67. Bone finished with 12 points and four assists.
- The Big Orange were aggressive to start the second half, using a 10-2 run capped off by a three from Schofield to give UT a 41-38 lead at the 16:34 mark.
- Kentucky responded with a 14-2 run of its own to gain a 52-43 advantage with 12:29 left, forcing the Vols to call a timeout. Just when it seemed the Wildcats were going to pull ahead, the Volunteers went on a 14-3 run of their own to regain a 57-55 lead, finished by SEC Co-Sixth Man of the Year Lamonté Turner's deep three to beat the shot clock. He finished with 10 points and four assists.
- Everything was falling for Kentucky in the first half, as the Cats took a 33-16 lead with less than five minutes left in the period. With the game on the line, the Vols responded by going on a 15-3 run to go into halftime down just five at 36-31.
- Freshman guard **Shai Gilgeous-Alexander** led Kentucky with a game-high 29 points.

MEMORABLE VOL PERFORMANCES AGAINST KENTUCKY

- Kevin Punter Jr.'s 27 points were the most scored by a Vol against the Kentucky in 10 years as Tennessee defeated the Wildcats, 84-77, Feb. 2, 2016, in Knoxville. The senior point guard made three 3-pointers and was 11-of-12 at the free-throw line.
- Chris Lofton reeled off 31 points, Major Wingate scored 12 and longtime NBA point guard C.J. Watson added 10 as No. 11 Tennessee beat Kentucky 75-67 at Rupp Arena on Feb. 7. 2006.
- Beating the Wildcats was three times as nice during the 1978-79 season. UT notched program win No. 900 in Lexington on Jan. 20, 66-55, before topping UK 101-84 in Knoxville on Feb. 17. Then the Vols won the 1979 SEC Tournament with a 75-69 win over UK in Birmingham, Alabama, on March 3. Current Vol Network radio analyst Bert Bertelkamp was a junior on that Tennessee team.
- As Bernard King walked off the court at Memorial Gym after a deflating 88-82 loss on Jan. 13, 1975, a Kentucky fan flipped a lit cigarette into the Tennessee legend's hair. Outraged, King vowed he would never lose to Kentucky again. He vigorously carried out that promise, finishing his career 5-1 against the Wildcats.

BARNES + CALIPARI = 1,300+ WINS

- Saturday's game features the two winningest coaches (total career Division I wins) in the SEC.
- John Calipari is the league's active leader in career wins, with 698. Rick Barnes is a close second with 683 victories to his credit.
- Among all active Division I head coaches, Calipari and Barnes rank sixth and seventh, respectively, in total head coaching wins.
- Barnes and Calipari became friends while working a Pitt basketball camp in the late 1970s. The star player at that camp? Current Arizona head coach Sean Miller.

WATCH LISTS & IN-SEASON HONORS



Jordan Bone

In-Season Honors

- SEC Co-Player of the Week (Feb. 4)
- NIT Season Tip-Off All-Tournament Team

Watch Lists

• Bob Cousy Point Guard of the Year Award



Admiral Schofield

In-Season Honors

- Oscar Robertson National Player of the Week (Dec. 11)
- NBC Sports National Player of the Week (Dec. 10)
- SEC Co-Player of the Week (Dec. 10)
- NCAA March Madness Player of the Week (Dec. 10)
- SEC Player of the Week (Dec. 17)

Watch Lists

- Citizen Naismith Trophy Men's Player of the Year
- Wooden Award Midseason Watch List
- Julius Erving Small Forward of the Year Award



Grant Williams

In-Season Honors

- USBWA Oscar Robertson Player of the Week (Jan. 29)
- CBS Sports Player of the Week (Jan. 29)
- NCAA March Madness Player of the Week (Jan. 28)
- Naismith Trophy Player of the Week (Jan. 28)
- SEC Player of the Week (Jan. 28)
- SEC Co-Player of the Week (Nov. 26)
- NIT Season Tip-Off All-Tournament Team
- The Sporting News Midseason All-America Team
- Sports Illustrated Midseason All-America Team

Preseason SEC Player of the Year

- SEC Media
- Sports Illustrated
- Lindy's
- Blue Ribbon

Watch Lists

- Citizen Naismith Trophy Men's Player of the Year
- Wooden Award Midseason Watch List
- NABC Division I Player of the Year
- Karl Malone Power Forward of the Year Award
- Lute Olson Award Midseason Watch List
- USBWA Oscar Robertson Trophy

PONS' SUFFERS FACIAL FRACTURE

- Sophomore swingman Yves Pons suffered a facial fracture in practice on Feb. 7 and underwent corrective surgery on Feb. 8. He missed the Florida game, and his status for Wednesday's game is unclear.
- Pons is averaging 15.1 minutes per game and is shooting a healthy .537 from the field.
- 14 of his 29 made field goals this season are dunks.
- The most athletically gifted player on Tennessee's roster, Pons can guard all five positions.
- Tennessee is 13-0 when Pons is in the starting lineup.

MIDSEASON TURN-AROUND

- Due to a nagging shoulder injury Lamonté Turner was held out the first three games of the season before returning for UT's game against Louisville in the NIT Season Tip-Off. The reigning SEC co-Sixth Man of the Year looked like his old self, dropping 13 points behind a trio of 3-pointers, with four assists and two steals.
- During the next two games, Turner shot 5-of-24 (.208) from the field and 2-of-17 (.118) from beyond the arc. His shoulder was still giving him trouble, so Turner was inactive for Tennessee's next six games.
- He returned to the lineup for the SEC opener against Georgia, quietly scoring six points in the blowout win.
- Since then, Turner has looked like the scoring threat that made him so dangerous off the bench last season.
- Against West Virginia on Jan. 26, he made his first start since his freshman season and totaled 23 points, five assists, two steals and a block.
- In the last 10 games, he is shooting 55 percent from the floor, 46 percent from 3-point range, has hit multiple 3-pointers eight times and is averaging 13.0 points per game.

THE DOUBLE-DOUBLE CLUB

- Four different players on Tennessee's roster have combined to record 15 double-doubles this season.
- Grant Williams leads the way with five, followed by Admiral Schofield with four. Kyle Alexander and Jordan Bone each have three. Each of Bone's three double-doubles were of the points/assists variety.
- Interestingly, Tennessee's Lady Vols have <u>five</u> players who have logged a double-double this season.

VOLS HAVE FACED ONLY ONE DOUBLE-DIGIT DEFICIT

• The largest scoring deficit Tennessee has faced this season is 12 points:

DEFICIT	GAME	RESULT
12	vs. West Virginia (11:05, 1st Half)	W, 83-66
9	at Missouri (10:49, 1st Half)	W, 87-63
9	vs. #1 Gonzaga (6:15, 2nd Half)	W, 76-73
9	vs. #2 Kansas (16:05, 2nd Half)	L, 87-81 OT

TENNESSEE'S HISTORY IN THE POLLS

- This is the 100th week in program history that Tennessee has been ranked in the top 10 of the AP poll.
- The Vols are riding a streak of 30 straight weeks in the AP top 25. That is the third-longest streak in program history (see chart below).

MOST CONSECUTIVE WEEKS RANKED IN AP TOP 25

11001 00	NOLCOTIVE WEEKS KANKED IN ALTOL 25
35	From March 1, 1999 - Feb. 19, 2001
32	From March 5, 2007 - Jan. 12, 2009
30	From Dec. 4, 2017 - Present
26	Preseason 2009-10 - Dec. 20, 2010
20	Preseason 1975-76 - Dec. 7, 1976
15	Dec. 8, 1970 - March 16, 1971

246 WEEKS IN THE TOP 25 RANKINGS

 During his 32 seasons as a head coach, Rick Barnes has guided his teams to a total of 246 weeks in the Associated Press Top 25 rankings. That includes 113 total weeks in the top 10.

SCHOOL	WEEKS IN TOP 25	WEEKS IN TOP 10
George Mason	0	0
Providence	2	0
Clemson	34	14
Texas	180	84
Tennessee	30	15
TOTAL	246	113

ON PACE...

- Tennessee's 1.76 assist/turnover ratio would stand as a single-season program record.
- The Vols' 85.4 points per game would rank third alltime in program history.
- Tennessee's .515 field-goal percentage would be the program's highest since 1981-82.
- UT's .767 free-throw percentage would rank second all-time in program history.
- Jordan Bone's 157 assists so far this season already rank ninth on Tennessee's all-time single-season list.
- Grant Williams could challenge Tennessee's singleseason record for free throws made by a junior. Williams has 149, and Allan Houston made 189 as a junior in 1991-92.

DOUBLE-DIGIT CONFERENCE WINS

- Tennessee has finished with double-digit margins of victory in nine of its 11 SEC wins this season.
- UT's average SEC margin of victory is 16.6 ppg.

NATIONAL POLLS

ASSOCIATED PRESS POLL

Updat	ted: Feb. 11		
Rank	School	Record	Points
1	Tennessee (40)	22-1	1,573
2 3 4 5 6 7 8 9	Duke (24)	21-2	1,554
3	Gonzaga	23-2	1,457
4	Virginia	20-2	1,406
5	Kentucky	20-3	1,330
6	Michigan	22-2	1,253
7	Nevada	23-1	1,230
8	North Carolina	19-4	1,178
	Houston	23-1	1,022
10	Marquette	20-4	953
11	Michigan State	19-5	948
12	Purdue	17-6	900
13	Villanova	19-5	753
14	Kansas	18-6	699
15	Texas Tech	19-5	660
16	Louisville	17-7	542
17	Florida State	18-5	455
18	Kansas State	18-5	444
19	LSU	19-4	437
20	Wisconsin	17-7	403
21	lowa	19-5	399
22	Virginia Tech	18-5	393
23	Iowa State	18-6	280
24	Maryland	18-6	196
25	Buffalo	20-3	170

Receiving Votes: Cincinnati 76, Auburn 35, Wofford 22, Washington 17, Lipscomb 6, TCU 5, Texas 3, Clemson 1.

Dropped from Rankings: Cincinnati 25

USA TODAY COACHES' POLL

Undated: Feb. 11

Rank	School	Record	Points
1	Tennessee (30)	22-1	798
2	Duke (2)	21-2	768
3 4 5 6	Gonzaga	23-2	734
4	Virginia	20-2	689
5	Kentucky	20-3	667
6	Nevada	23-1	609
7	Michigan	22-2	607
8	North Carolina	19-4	583
9	Houston	23-1	517
10	Marquette	20-4	488
11	Purdue	17-6	430
12	Michigan State	19-5	420
13	Villanova	19-5	411
14	Kansas	18-6	320
15	Texas Tech	19-5	305
16	Virginia Tech	18-5	266
17	lowa	19-5	250
18	Kansas State	18-5	233
19	Florida State	18-5	211
20	Louisville	17-7	207
21	LSU	19-4	200
22	Iowa State	18-6	194
23	Wisconsin	17-7	174
24	Buffalo	20-3	86
25	Marvland	18-6	65

Receiving Votes: Cincinnati 45, Mississippi State 22, Auburn 20, Washington 16, Furman 13, Wofford 13, Arizona State 8, North Texas 7, Texas 6, Hofstra 6, NC State 5, Ole Miss 4, Syracuse 2, Toledo 1

Dropped from Rankings: Mississippi State 21, Cincinnati 23

TRACKING TENNESSEE

	AP	Coaches
Pre	6	6
11/12	5	no poll
11/19	5	5
11/26	6	7
12/3	7	7
12/10	3	4
12/17	3	4 3
12/24	3	3
12/31	3	3
1/7	3	3
1/14	3	3
1/21	1	1
1/28	1	1
2/4	1	1
2/11	1	1
2/18	-	-
2/25	-	-
3/4	-	-
3/11	-	-
Final		

Ratings Tracker(through Feb. 13)ESPN.com BPI5KenPom.com5NCAA NET Rankings4Sagarin6

Tennessee's "Best" NET Wins: Gonzaga 1, Louisville 16, Florida 41

2018-19 SEC STANDINGS (Through Feb. 15)

	SEC	Pct.	Н	Α	ALL	Pct.	H	A	N	Streak
Tennessee	11-0	1.000	6-0	5-0	23-1	.958	15-0	6-0	2-1	W19
LSU	10-1	.909	4-1	6-0	20-4	.833	12-1	6-1	2-2	W3
Kentucky	9-2	.818	4-1	5-1	20-4	.833	13-1	6-1	1-2	L1
Ole Miss	7-4	.636	3-2	4-2	17-7	.708	9-3	5-3	3-1	W3
South Carolina	7-4	.636	4-1	3-3	12-12	.500	8-5	3-6	1-1	L1
Alabama	6-5	.545	4-1	2-4	15-9	.625	9-2	3-6	3-1	L1
Arkansas	5-6	.455	3-2	2-4	14-10	.583	10-4	3-5	1-1	L2
Auburn	5-6	.455	4-2	1-4	16-8	.667	12-2	2-5	2-1	L2
Florida	5-6	.455	3-3	2-3	13-11	.542	8-4	2-5	3-2	W1
Mississippi St.	5-6	.455	3-3	2-3	17-7	.708	11-3	3-3	3-1	W1
Missouri	3-8	.272	2-4	1-4	12-11	.522	8-5	1-5	3-1	W1
Texas A&M	3-8	.272	1-5	2-3	10-13	.435	7-7	3-4	0-2	W2
Georgia	1-10	.091	1-4	0-6	10-14	.417	8-5	1-7	1-2	L4
Vanderbilt	0-11	.000	0-6	0-5	9-15	.375	8-7	1-7	0-1	L12



TEAM NOTES

BETTER MAKE THE FOULS COUNT

- National Player of the Year candidate Grant Williams has dozens of noteworthy statistics and accomplishments this season, but here is one the most impressive...
- Williams has successfully converted on 26 of 26 "and-1" attempts. If he's fouled on a made basket, the resulting free throw has been automatic

WILLIAMS THRIVES AT DRAWING CONTACT

- One of **Grant Williams'** greatest strengths is his ability to draw contact and get to the free-throw line.
- 32 percent of his points this season (149 of 466) have come at the free-throw line.
- In his career, Williams has attempted 580 free throws, which ranks 19th among active Division I players. He shoots 75 percent from the line (437 for 580).
- No junior in all of Division I has attempted or made more career free throws than Williams.
- Williams ranks 13th in Division I in fouls drawn per 40 minutes (7.2).

WILLIAMS HAS CHANCE TO JOIN ELITE SEC COMPANY

- **Grant Williams** has the opportunity to join a prestigious group of players in SEC history this year by being named SEC Player of the Year in back-to-back seasons.
- Williams, who was named the SEC POY by the league coaches last year, would be the first player to do so since Arkansas' Corliss Williamson in 1994 and 1995.
- In total, only nine players have accomplished the achievement since the award was first started in 1965, including VFLs Bernard King and Dale Ellis and other alltime greats such as Williamson, Pete Maravich and Shaq.
- If Williams were to win the award again, he would tie the Volunteers with LSU for the most players by a team (3) to earn the achievement in back-to-back seasons in SEC history.
- And IF Williams were to win the award again this season, he would have a chance to join an even more exclusive and elite group of players during his senior campaign. King (1975-77) and Maravich (1968-70) are the only players to ever win the award in three consecutive seasons.

YEARS	PLAYER	TEAM
1994-95	Corliss Williamson	Arkansas
1991-92	Shaquille O'Neal	LSU
1989-90	Chris Jackson	LSU
1985-86	Kenny Walker	Kentucky
<u> 1982-83</u>	Dale Ellis	Tennessee
1978-89	Reggie King	Alabama
<u> 1975-77</u>	Bernard King	Tennessee
1968-70	Pete Maravich	LSU
1965-66	Clyde Lee	Vanderbilt

BONE RANKS AMONG UT'S BEST

- As a sophomore last year, point guard Jordan Bone posted the second-best single-season assist/turnover ratio in program history (2.818).
- The Nashville native's career assist/turnover ratio would rank as the **best** in program history (see chart below). He has 347 career assists to just 126 turnovers.

RANK	PLAYER, YEARS	A/T RATIO
Active	Jordan Bone, 2016-present	2.75
1	Jon Higgins, 1999-2003	2.20
2	Dane Bradshaw, 2003-07	2.144
3	Bobby Maze, 2008-10	2.142
4	C.J. Watson, 2002-06	1.820
5	Shane Williams, 1994-96	1.819

Minimum: 2.0 assists per game and 40 games played

WINDICATORS

- Tennessee under **Rick Barnes** is 35-3 when holding its opponent below a .390 field-goal percentage.
- Tennessee under Rick Barnes is 34-3 when it takes a double-digit lead into halftime.
- Tennessee is 16-0 this season when it shoots 50 percent or better as a team.
- The Vols are 15-0 this season when Jordan Bowden scores 10 or more points.
- UT is 15-3 during **Kyle Alexander's** career when he scores 10 or more points.
- The Vols are 10-1 during **John Fulkerson's** career when he grabs five or more rebounds.
- Tennessee is 7-1 during **Lamonté Turner's** career when he makes four or more 3-pointers.
- Tennessee has won the last seven games in which Grant Williams has logged a double-double.

VOLS SIGN TALENTED TRIO

- In November, Tennessee signed three prospects who will enroll as freshmen next summer.
- Five-star point guard and McDonald's All-American Josiah James highlights a signing crop that also includes Knoxville native Drew Pember (6-9 forward) and Buffalo, New York, native Davonte Gaines (6-7 wing).
- James is a national top-20 prospect according to Rivals (No. 14), 247sports (No. 14) and ESPN (No. 20).
 He is the highest-rated prospect to sign with UT since current Los Angeles Clippers forward Tobias Harris signed with the Vols in November of 2009.
- James is the eighth Tennessee signee ever to earn McDonald's All-America honors and the first of Rick Barnes' four-year tenure on Rocky Top.

"QUOTES"

COMMENTS THAT TELL A STORY

"They're old and they beat people up. That's what they do."

- Frank Martin, South Carolina Head Coach

"There are no off-nights when it comes to size, strength, and physicality. As long as Williams and Schofield are on the court together, Tennessee's opponents will have to contend with two physically superior players relentlessly beating the hell out of them."

- Mark Titus, The Ringer

"Once a three-star recruit rated the No. 191 prospect in his class, (Grant Williams) has become the most functionally complete player in Division I."

- Mike DeCourcy, The Sporting News

"(Jordan Bone) is the best point guard in our league. Why? Because he is leading the No. 1 team in the country. He is a solid defensive point guard. He doesn't turn the ball over. He takes great shots. He shoots at a high percentage."

- Mike White, Florida Head Coach

"We may not play a better player than Grant Williams this year."

- Bill Self, Kansas Head Coach

"Grant is our star. I'm just his sidekick. When I need to step up, I'm ready to step up."

- Admiral Schofield

"I'm not scared of coming back to the locker room and looking my teammates in the eye if I miss."

- Lamonté Turner, 2018 SEC Sixth Man of the Year (on why he isn't afraid of taking big shots)

"It's amazing and a blessing. We've been trying to get the Tennessee basketball culture back to where it used to be. It's the opportunity of a lifetime and you just have to seize every moment."

- Jordan Bone, Nashville native

"Barnes has made a career out of basketball fixer-uppers, either rehabbing old beauties in need of a facelift or constructing dream homes out of shacks. From Providence to Clemson to Texas to Tennessee, he has never taken a move-in ready job, preferring instead to strip a program down to its studs and figure out its weak points."

- Dana O'Neil, The Athletic

BOWDEN PLAYS TO HIS STRENGTHS

- Junior wing **Jordan Bowden** is one of Tennessee's top perimeter defenders and shooters
- The Knoxville native is shooting .395 from 3-point range and is 56-for-62 (.903) from the free-throw-line.
- Bowden owns a 2.71 assist/turnover ratio, having recorded 57 assists and 21 turnovers.
- A starter all of last year, Bowden transitioned to a bench role five games into this season and has provided a spark off the bench.
- The absence of Lamonté Turner (shoulder) during the month of December led to Bowden logging minutes as Jordan Bone's backup at the point guard position.

TENNESSEE TIES ITS SECOND-LARGEST SEC MARGIN OF VICTORY

- In this year's SEC opener on Jan. 5, Tennessee posted a convincing win over Georgia, defeating the Dawgs by 46 points, 96-50.
- The Vols scored more points in the first half (53) than UGA scored in the entire game (50).

MARGIN	SCORE	GAME (DATE)
+47	102-55	vs. Ole Miss (1/8/66
+46	96-50	vs. Georgia (1/5/19)
+46	96-50	vs. Ole Miss (2/8/65)
+43	116-73	vs. Florida (1/11/79)
+42	88-46	vs. Ole Miss (2/3/68)

MUSIC CITY LINE DANCE

- Grant Williams enjoyed a record-setting night at the free-throw line on Jan. 23 to lead the Vols to an overtime road win at Vanderbilt's Memorial Gym.
- Williams was a perfect 23-of-23 at the line, setting an SEC record for most free-throw makes without a miss in a single game.
- It was the second-most makes ever in a single game by an SEC player and the third-most makes ever in an SEC intraconference game.
- It also was the most makes without a mess in a single game by a Division I player in 60 years (since Oklahoma State's Arlen Clark went 24-of-24 on March 7, 1959.
- Williams drew an incredible 14 fouls in the win, and he attempted and made more free throws than Vanderbilt's entire team (13 of 21).

FUTURE FOES

- Tennessee this season announced upcoming homeand-home series with Cincinnati and Wisconsin. Both series will begin next season, when the Vols travel to Cincinnati and host the Badgers.
- The Vols also are set to join Florida State, Purdue and VCU at the 2019 Emerald Coast Classic in Niceville, Florida, during Thanksgiving Weekend.
- Tennessee also will host in-state foe Memphis next season for the second of three games under the current series contract.

STRENGTH COACH MEDENWALD WAS A TWO-SPORT STANDOUT

- Vols strength and conditioning coach Garrett Medenwald has an impressive history as a two-sport collegiate student-athlete.
- At Division III Wisconsin-Stevens Point, he was an outfielder for the baseball team, which won the Midwest Regional and finished fifth at the 2010 NCAA Division III College World Series.
- As a football running back at Division III Wisconsin-Whitewater, he helped lead the Warhawks to back-toback national championships in 2010 and 2011.
- Medenwald finished his football career at Whitewater holding several program weight room records in cleans, snatch, split jerk, bench press, pro agility, broad jump, vertical jump and 40-yard dash.
- Also an elite powerlifter, Medenwald was a national qualifier in Olympic weightlifting.

BRAGGING RIGHTS

- Tennessee has won its most recent regular-season meeting against 12 of 13 SEC opponents.
- Auburn is the only team to hand the Vols a loss in its last clash, as the Tigers earned a 94-84 win on Jan. 2, 2018. Tennessee plays at Auburn on March 9.

LANIER GIVES VOLS ADDITIONAL HEAD COACHING EXPERIENCE

- Rick Barnes isn't the only person on Tennessee's bench with Division I head coaching experience.
- Associate head coach Rob Lanier was the head coach at Siena from 2001-05.
- During that span, the Saints posted a 58-70 mark, and advanced to one NCAA Tournament and one NIT.
- Under Lanier, Siena also won the 2002 Metro Atlantic Athletic Conference Tournament Championship.

VOLS LOGGED SIGNATURE WIN OVER TOP-RANKED GONZAGA

- Admiral Schofield exploded for a career-high 30 points—with 25 coming in the second half—to lift Tennessee past No. 1-ranked Gonzaga in Phoenix on Dec. 9. Schofield also drained a career-high six 3-pointers
- Tennessee held the high-powered Bulldogs to 73 points. On the season, Gonzaga ranks third in the country with a scoring offense of 94.1 points per game.
- Schofield became just the second Vol ever to score 30 or more points against the nation's top-ranked team.
- Grant Williams flirted with a triple-double, finishing with 16 points, 12 rebounds and seven assists before fouling out with 2:30 left to play.
- The win was Rick Barnes' first head coachign victory over the nation's top-ranked team, and it marked Tennessee's fifth all-time win over the nation's No. 1 team. All-American Carl Widseth scored 32 in a triumph over No. 1 Kentucky on Jan. 23, 1954).
- **Jordan Bone** dished out nine assists (that led directly to 25 points) and also scored five points on his own.
- The Bulldogs were led by Rui Hachimura (21 points, eight rebounds) and Brandon Clarke (21 points, nine rebounds).
- This season marked the first time in program history that Tennessee played multiple opponents ranked in the top five of the Associate Press poll before the start of conference play. Tennessee fell in overtime to No. 2 Kansas in New York City on Nov. 23 before upsetting top-ranked and previously unbeaten Gonzaga.
- Following the win, Tennessee was named the NABC Division I National Team of the Week, and Schofield was named the Oscar Robertson National POW.

NEW THROWBACK UNIFORMS

- When the Vols took the court in Brooklyn for the NIT Season Tip-Off, they debuted a brand new throwback uniform that resembled those worn by Tennessee teams in the 1980s and 90s.
- Some notable VFLs who wore similar unis—which feature the arc'd words "Tennessee Volunteers" in orange lettering above and below the jersey numbers—include all-time leading scorer Allan Houston (1989-93) and third-leading scorer Tony White (1983-87).
- The Vols are 9-0 this season in their throwback threads, with wins over Louisville, Wake Forest, Georgia, Arkansas, Alabama, West Virginia, Missouri, Florida and South Carolina.
- In that uniform, Tennessee averages 84.6 points per game and owns a +16.8 scoring margin.
- The full uniform is shown in the photo on the bottom-right of this page.

TEAM STAT RANKINGS (SEC & NCAA)

Category Stat	SEC	NCAA	SEC*
Scoring Offense 85.4	1	7	85.5 T-1
Scoring Defense 67.5	3	77	68.9 3
Scoring Margin +17.9	1	4	+16.6 1
FG Pct. .515	1	2	.522 1
FG Pct. Defense .391	1	13	.403 2
3FG Pct. .368	3	65	.389 3
3FG Pct. Defense .333	6	127	.368 13
Free Throw Pct. .767	2	11	.828 1
Rebounds Per Game 38.1	T-5	53	36.0 6
Rebound Defense 33.7	7	-	32.4 2
Rebound Margin +4.4	5	53	+3.6 3
Off. Rebs Per Game 10.2	13	166	9.6 13
Def. Rebs Per Game 27.9	2	36	26.4 2
Assists Per Game 20.0	1	1	18.7 1
Assist/Turnover 1.76	1	2	1.78 1
Turnovers Per Game 11.3	1	38	10.5 1
Turnover Margin +2.5	4	55	+2.5 3
Blocks Per Game 5.9	1	3	5.6 1
Steals Per Game 5.9	10	237	5.6 9
Fouls Per Game 17.5	8	129	
SEC thru Feb. 15 NCAA thru Feb. 1	13	* Conferen	ice games <u>only</u>

GAMES STARTED

	Streak	2018-19	Career	SEC
Kyle Alexander	24	24	92	58
Jordan Bone	29	24	74	45
Jordan Bowden	-	5	68	36
D.J. Burns	-	-	-	-
John Fulkerson	-	-	7	-
Zach Kent	-	-	-	-
Jalen Johnson	-	-	-	-
Yves Pons	-	13	13	6
Admiral Schofield	53	24	81	45
Lamonté Turner	5	5	11	7
Derrick Walker	-	-	-	-
Grant Williams	88	24	88	50

NON-CONFERENCE BREAKDOWN

Team	Record	'18 RPI	'19 NET	Result
Lenoir-Rhyne (DII) 16-7	N/A	N/A	W, 86-41
Louisiana	14-10	65	217	W, 87-65
Georgia Tech	11-14	165	117	W, 66-53
vs. Louisville	17-8	42	16	W, 92-81
vs. #2 Kansas	19-6	3	18	L, 87-81
Eastern Kentucky	11-14	270	252	W, 95-67
Texas A&M-CC	10-14	326	257	W, 79-51
vs. #1 Gonzaga	23-2	22	1	W, 76-73
at Memphis	15-10	108	62	W, 102-92
Samford	15-11	296	149	W, 83-70
Wake Forest	9-14	162	196	W, 83-64
Tennessee Tech	7-18	160	332	W, 93-56
West Virginia	10-14	24	116	W, 83-66
			thi	rough Feb. 13



HIGH-POWERED OFFENSE









OFFENSIVE NOTES

BUCKET-GETTERS

SECOND IN OFF. EFFICIENCY

Tennessee offense is one of the most efficient in America this season. According to KenPom, the Volunteers rank **second** nationally and first in the SEC in adjusted offensive efficiency (124.1).

FLOOR GENERAL

Jordan Bone this year became the first Tennessee player to record three points/assists double-doubles in the same season since **Tyrone Beaman** in 1982-83. **Rodney Woods** had four in 1974-75.

AND A FLOOR "ADMIRAL"

Admiral Schofield had back-to-back games with 25 or more points in pre-conference play. He dropped 30 in the win over top-ranked Gonzaga and followed that with a 29-point effort at Memphis.

85+

In **Rick Barnes'** first three seasons at Tennessee, the Vols reached the 85-point mark 16 times in 101 games. This season, Tennessee has scored 85 or more <u>13</u> times (along with three 83-point games).

DIRTY DOZEN

Five different Vols combined to account for a dozen slam dunks during Tennessee's dismantling of Tennessee Tech on Dec. 29. It was a team high during the Barnes era. **John Fulkerson** had four.

TENNESSEE AIMS FOR AII-TIME BEST ASSIST/TURNOVER RATIO

- Tennessee ranks second in the nation with a 1.76 assist/turnover ratio. That is on track to be the best mark since that stat has been tracked (first recorded in 1977-98).
- The program record for assist/turnover ratio in a season is 1.343, set in 2007-08.

RANK	TEAM	A/T
1	Gonzaga	1.81
2	Tennessee	1.76
3	Southern Miss	1.68
4	Belmont	1.59
5	Nevada	1.59

LEADING THE LEAGUE

- Tennesee leads the SEC in the following offensive statistical categories:
- Scoring offense (85.4 ppg)
- Scoring margin (+17.9 ppg)
- Field-goal percentage (.515)
- Assists per game (20.0 apg)
- Assist/turnover ratio (1.76)

SCHOFIELD, WILLIAMS AMONG SEC'S TOP ACTIVE SCORERS

- Junior forward Grant Williams is the SEC's fourth-leading active scorer (1,399), and senior wing Admiral Schofield (1,361) ranks sixth in scoring among active SEC players.
- They became the 49th and 50th Vols to score 1,000 points during their time on Rocky Top. They both joined the 1,000-point club during the win over Louisville on Nov. 21.

ALEXANDER ELEVATES HIS OFFENSE

- Senior forward Kyle Alexander scored in double figures eight times during his first three seasons as a Vol. This season, he has recorded 12 games of 10 or more points.
- The Canadian big man is shooting .643 from the field and averaging a career-best 8.5 points per game.
- Per KenPom, Alexander ranks 27th among Division I players with an effective field-goal percentage of .653.

HIGH-SCORING EFFORT AT CAROLINA

 Tennessee's 92-70 win at South Carolina on Jan. 29 stands as the most points allowed by the defensiveminded Gamecocks since Georgia scored 97 against them on Jan. 22, 2014.

PICK YOUR POISON

- Tennessee's roster features five different players who have multiple 20-point games during their careers.
- Grant Williams owns a team-high 22 20-point games, while Admiral Schofield follows with 14 such performances.
- Lamonté Turner has scored 20 or more points seven times, Jordan Bowden has done it four times, and Jordan Bone has three such games.

BALANCED SCORING EACH HALF

- Tennessee's scoring output has been balanced in each half this season.
- The Vols score 42.6 points in the first half of games (1,023 total points).
- Tennessee's second-half scoring average stands at 41.8 points (1,003 total points).
- The Vols have been to overtime twice this season, scoring 12 points in the extra period each time.

BONE DRIVING VOLS' OFFENSE

- Point guard **Jordan Bone**—touted by **Rick Barnes** as the team's most improved player prior to the season—is the sparkplug of Tennessee's offense.
- In addition to averaging a career-best 13.2 points, Bone leads the Vols with 6.5 assists per game (first in the SEC) and a 3.14 assist/turnover ratio (second in the SEC)
- Bone's 157 assists have directly led to 363 points.
 Coupled with his 316 points scored, he is responsible for 33.1 percent of the team's scoring (679 of 2,050).

VOLUNTEERS BOAST ONE OF AMERICA'S TOP-SCORING DUOS

Tennessee's imposing duo of Grant Williams (19.4 ppg) and Admiral Schofield (16.7 ppg)—the first- and fifth-leading scorers in the SEC, respectively—make up one of the highest-scoring tandems among major-conference teams (plus top-10 Gonzaga and Nevada).

TEAM	PLAYERS	PPG
Duke	RJ Barrett/Z. Williamson	44.7
Nevada	J. Carolina/Caleb Martin	38.3
Purdue	C. Edwards/R. Cline	37.2
Gonzaga	R. Hachimura/B. Clarke	37.0
Tennessee	G. Williams/A. Schofield	36.1



DEFENSE DEFENDS CHAMPIONSHIPS





DEFENSIVE NOTES

LEADING THE LEAGUE

- Tennesee leads the SEC in the following defensive statistical categories:
- Field-goal percentage defense (.391)
- Blocks per game (5.9)

VOLS CLIMBING BLOCKS LIST

- Senior forward Kyle Alexander ranks second in Tennessee history with 167 career blocks.
- He is the fifth-leading shot blocker among active SEC players.
- Junior forward **Grant Williams** is fifth on UT's career blocks list (eighth among active SEC players).

RANK	PLAYER, YEARS	CAREER BLOCKS
1	C.J. Black, 1996-2000	212
2	Kyle Alexander, 2015-prese	nt 167
3	Wayne Chism, 2006-10	152
4	Doug Roth, 1985-89	146
5	Grant Williams	143
6	Dyron Nix, 1985-1989	142
7	Isiah Victor, 1997-2001	140
8	Charles Hathaway, 1996-200	133
T-9	Vincent Yarbrough, 1998-20	02 131
T-9	Armani Moore, 2012-16	131

BLOCK PARTY

- The Volunteers rank third in the country with 5.9 blocked shots per game.
- Tennessee has blocked eight or more shots in five games this season, with a high of 12 in the win over Tennessee Tech on Dec. 29.

TAKING CHARGE

- Tennessee has drawn 19 charges through 24 games this season.
- Grant Williams leads the team with six drawn charges.
 Kyle Alexander and Admiral Schofield each have five.
- Schofield is UT's active career leader with 30 charges drawn. Williams, just a junior, has 24.

VOLS PUT CLAMPS ON THE ZAGS

- Tennessee put the clamps on then-top-ranked Gonzaga during the final four minutes of the Vols' 76-73 win in Phoenix on Dec. 9.
- The Vols held the Zags without a field goal for the final 4:15 of the second half. Gonzaga's only points during that game-ending span were five free throws.
- The Bulldogs made multiple attempts to get the ball in the hands of hot-shooting guard Zach Norvell Jr. in the game's final minutes, but he couldn't shake Vols junior Jordan Bowden, who prevented Norvell from getting a touch down the stretch.

PONS VERY EFFECTIVE AGAINST ONE OF NATION'S ELITE SCORERS

- Kansas guard Lagerald Vick is one of the nation's most dangerous offensive players. He scored 15 points on 6-of-12 shooting when the Vols faced the Jayhawks at the NIT Season Tip-Off on Nov. 23.
- However, when Vick was guarded by Vols sophomore Yves Pons (10:33 of game action), he was 1-for-3 from the floor (0-of-2 from 3FG) for five points and one turnover.

TENNESSEE NEUTRALIZED HOARD

- Wake Forest freshman Jaylen Hoard is projected to be a first-round pick in June's NBA Draft.
- When the Vols defeated the Demon Deacons, 83-64, on Dec. 22 in Knoxville, Hoard was limited to seven points on 3-of-9 shooting in 25 minutes of action. He also finished with one assist and three turnovers.

HAMMONDS COMPLETELY STIFLED

- Georgia forward Rayshaun Hammonds entered the Jan. 5 showdown vs. Tennessee as UGA's top scorer, averaging 15.0 points and 6.9 rebounds per game.
- He played just 16 minutes against the Vols (foul trouble) and finished the game with zero points, one rebound and a turnover.

RELENTLESS FOR 40

DEFENSIVE HIGHLIGHTS FROM THIS SEASON

Opponents' Points Total Georgia 50 Jan. 5 in Knoxville A&M-Corpus Christi 51 Dec. 2 in Knoxville Tennessee Tech 53 Dec. 29 in Knoxville Georgia Tech 53 Nov. 13 in Knoxville

Opponents' FG Pct.

Georgia Tech	.276	Dec. 13 in Knoxville
Georgia	.321	Jan. 5 in Knoxville
A&M-Corpus Chri	sti .322	Dec. 2 in Knoxville

Opponents' 3FG Pct.

Georgia	.050	Jan. 5 in Knoxville
Georgia Tech	.158	Nov. 13 in Knoxville
Wake Forest	.217	Dec. 22 in Knoxville

Opponents' Turnovers

West Virginia	24	Jan. 26 in Knoxville
Eastern Kentucky	20	Nov. 28 in Knoxville
Arkansas	19	Jan. 15 in Knoxville

Blocks

Tennessee	Tech 12	Dec. 29 in Knoxville
Missouri	9	Feb. 5 in Knoxville
Memphis	9	Dec. 15 in Memphis

Steals

West Virginia 10	Jan. 26 in Knoxville
Tennessee Tech 10	Dec. 29 in Knoxville
A&M-Corpus Christi 10	Dec. 2 in Knoxville

NOTE: Tennessee opened the season against Division II Lenoir-Rhyne. Statistics from that game are not included above.

Udoka Azubuike, Kansas | Nov. 23

Came in averaging: 15.8 ppg, 6.5 rpg
vs. Tennessee: 9 points, 4 rebs, 4 turnovers (17 mins)

Jaylen Hoard, Wake Forest | Dec. 22

Came in averaging: 15.6 ppg, 7.4 rpg
vs. Tennessee: 7 points, 5 rebs, 3 turnovers (25 mins)

Rayshaun Hammonds, Georgia | Jan. 5

Came in averaging: 15.0 ppg, 6.9 rpg vs. Tennessee: 0 points, 1 reb, 1 turnover (16 mins)

THOMPSON-BOLING ARENA



CAPACITY: 21,678 | OVERALL RECORD IN 32 YEARS AT THOMPSON-BOLING ARENA: 382-129

FACILITIES NOTES

14-YEAR STREAKOF TOP-20 ATTENDANCE

- Tennessee finished eighth nationally in average regularseason home attendance last year, drawing an average of 16,210 fans to 15 games at Thompson-Boling Arena.
- · Last season's average home attendance of 16,210 was Tennessee's highest since the 2012-13 campaign, during which it drew an average of 16,635 fans per game at Thompson-Boling Arena.
- · This season, Tennessee ranks fourth nationally in average home attendance (18,654).
- The Vols have ranked among the top 20 in men's college basketball attendance for 14 consecutive years, including six seasons ranked in the top five nationally.

EIGHTH LAST SEASON, UT LOOKS TO REMAIN IN TOP 10 IN AVG. ATTENDANCE

- · Tennessee finished eighth nationally in average regularseason home attendance last year, drawing an average of 16,210 fans to 15 games at Thompson-Boling Arena.
- · Last season's average of 16,210 was Tennessee's highest since 2012-13, during which it drew an average of 16,635
- The Vols have ranked among the top 20 in men's college basketball attendance for 14 consecutive years, including six seasons ranked in the top five nationally.

2017-18 AVERAGE HOME ATTENDANCE LEADERS

1. Kentucky	21,875	6. Creighton	17,000
2. Syracuse	21,462	7. Kansas	16,345
3. North Carolina	18,379	8. Tennessee	16,210
4. Louisville	17,773	9. Arkansas	16,181
5. Wisconsin	17.272	10. Indiana	15.91

HOME HOOPS DURING THE BARNES ERA

- The Volunteers own a 51-11 record at Thompson-Boling Arena under the direction of head coach Rick Barnes.
- With Barnes on the bench, Tennessee is 24-9 at home against SEC opposition.
- The Vols' current 23-game home win streak is longest of the Barnes era.
- Barnes has led the Vols to a 3-3 home record against AP top-25 opponents.

AVERAGE HOME ATTENDANCE DURING THE BARNES ERA

Average	NCAA Rank
14,233	17th
13,637	20th
16,210	8th
18,654	4th
	14,233 13,637 16,210

VOL FANS EAGER TO PACK TBA

- · Two of Tennessee's home games this season sold out before the end of October: West Virginia (Jan. 26) and Kentucky (March 2)
- UT's home games against Georgia (Jan. 5), Alabama (Jan. 19) and Florida (Feb. 9) also each sold out before the start of SEC play.
- Last season, three of the Vols' home games were sellouts: North Carolina (Dec. 17), Kentucky (Jan. 6) and Georgia (March 3)

20,000 STRONG

- Since Rick Barnes was named head coach prior to the 2015-16 campaign, Tennessee has played in front of eight home crowds of 20,000 or larger. That includes five games
- Tennessee has played in front of 58 home crowds larger than 20,000 over the last 13 seasons.

other amenities.

COMMITMENT TO BASKETBALL

room and film-study room.

· Construction of Pratt Pavilion also marked the beginning of the "first phase" of renovations to Thompson-Boling Arena. This \$19 million phase included the addition of 32 luxury suites located in the north balcony, a loge area just below the suites that includes 166 side court seats. new seats for the entire arena, a \$3 million center-hung scoreboard and concourse

• Prior to the 2007-08 season, UT added

a basketball-only practice facility, Pratt

Pavilion, which houses two full-size gyms

as well as an athletic training room, weight

In the "second phase" of Thompson-Boling Arena renovations, the athletics department overhauled the men's and women's basketball offices during the 2010-11 campaign, creating a new and impressive "front door" for both programs.

refurbishments, such as graphics and

- · New to Thompson-Boling Arena for the 2013-14 season was a 360-degree LED ribbon board that runs along the bottom of the upper deck.
- In March of 2014, Thompson-Boling Arena became the third college basketball arena to install an LED lighting system, which features fixtures that are smaller, brighter, and up to 85 percent more efficient than conventional arena metal halide lights.
- · The weight room in Pratt Pavilion was renovated and expanded to 4,350 square feet in the summer of 2016. Additions include a full-court-length stretch of synthetic turf, a custom rubber floor, a 40-foot, steel-reinforced throwing wall, six Keiser Functional Trainers, four TRUEStretch Cages, three custom, 10foot Power Lift pulley units (ideal for taller student-athletes), seven sets of 90-pound PowerBlocks and a zoned, high-powered stereo system.
- In September 2018, work concluded on a \$5 million locker-room renovation at Thompson-Boling Arena. In addition to the beautifully revamped spaces for the men's and women's teams, the Larry Pratt Basketball Locker Room Complex also includes an athletic training facility featuring world-class hydrotherapy systems.

LARGEST VENUES & LEGENDS IN THE RAFTERS

LARGEST COLLEGE ARENAS

1. The Carrier Dome (Syracuse)	35,446	
2. Rupp Arena (Kentucky)	23,500	
3. KFC Yum! Center (Louisville)	22,090	_
4. Dean Smith Center (North Carolina)	21,750	_
5. Thompson Boling Arena (Tennessee)	21,678	_
6. Bud Walton Arena (Arkansas)	19,368	Ξ
7. Marriott Center (BYU)	19,000	_
8. Value City Arena (Ohio State)	18,809	_
T9. Thomas and Mack Center (UNLV)	18,000	_
T9. Colonial Life Arena (South Carolina)	18,000	_
		_

LEGENDS IN THE RAFTERS

RETIRED NUMBERS

Name	No.	Retired on	
Ray Mears (coach)	*	March 1, 2006	
John Ward (broadcaster)	*	March 1, 2006	
Bernard King	53	Feb. 13, 2007	
Ernie Grunfeld	22	March 2, 2008	
Allan Houston	20	March 6, 2011	

RETIRED JERSEYS

March 1, 2014 Dale Ellis

^{*} Honored with a personalized banner bearing the "Power T" logo

MISC NOTES

VOLS WELL REPRESENTED IN THE NBA

- Multiple Tennessee alums will have a presence in the NBA during the 2018-19 season—highlighted by Philadelphia 76ers forward Tobias Harris (2010-11) and Miami Heat guard Josh Richardson (2011-15)
- Harris is in the midst on his eighth NBA season. He
 was the leading scorer for the Los Angeles Clippers
 this season before being traded to Philly on Feb. 6. He
 is averaging a career-best 20.9 points per game this
 season.
- Richardson is in his fourth NBA season—all with Miami. In his first three years in the league, the 25-year-old has appeared in 186 games and averaged 10.3 points, 3.0 rebounds and 2.4 assists. He also shoots at a .376 clip from 3-point range. His averages for points, rebounds and assists have improved every year as a pro, and he earned 81 starting assignments last season.
- Guard Jordan McRae signed a two-way deal with the Washington Wizards this past offseason. McRae won a championship with the Cleveland Cavaliers in 2016.

GRUNFELD, HOUSTON REPPING UT IN NBA FRONT OFFICE ROLES

- A pair of Tennessee alums continue lengthy tenures as NBA front-office executives in 2018-19.
- Washington Wizards President **Ernie Grunfeld** (1973-77) enters his 16th season as the team's top executive.
- And New York Knicks Assistant GM Allan Houston (1989-93) continues to play a key insider's role with that franchise. Houston also serves as GM of the Knicks' NBA G League affiliate, the Westchester Knicks.

THREE VOLS ACTIVE IN NBA G LEAGUE

- Tennessee has three alums currently active in the NBA G League.
- Those players are **Devon Baulkman** (Westchester Knicks), **Scotty Hopson** (Oklahoma City Blue) and **Jarnell Stokes** (Sioux Falls SkyForce).
- Hopson in early December took a break from G-League action and helped the United States qualify for the 2019 FIBA World Cup as a member of USA Basketball's World Cup Qualifying Team.

BURNS AMONG YOUNGEST IN NCAA

- True freshman forward D.J. Burns was 17 years old when he enrolled at Tennessee this past summer. He is redshirting this season.
- Born Oct. 13, 2000, he is tied as the seventh-youngest men's basketball player in Division I this season.

PLAYER	SCHOOL	BIRTHDATE
Everett Perrot	Pepperdine	April 12, 2001
Kira Lewis Jr.	Alabama	April 6, 2001
Zoar Nedd	Hawaii	Dec. 29, 2000
Talen Horton-Tucker	Iowa State	Nov. 25, 2000
Charles Bassey	Western Kentucky	Oct. 28, 2000
Aiden Krause	UC Irvine	Oct. 25, 2000
D.J. Burns	Tennessee	Oct. 13, 2000
Bryce Wills	Stanford	Oct. 13, 2000
Isaiah Wilkins	Virginia Tech	Sept. 29, 2000
Joey Baker	Duke	Sept. 13, 2000
Jared Butler	Baylor	Aug. 25, 2000

list compiled by Zach Greenwell of WKU Athletic Communications

COMPREHENSIVE EXCELLENCE

- The Tennessee's men's basketball team entered the season with its highest AP preseason ranking ever at No. 6, but the now-top-ranked hoops squad isn't the only team enjoying success on Rocky Top this year.
- 10 UT teams are currently ranked in the 2018-19 top 25 of their respective sports—four ranked in the top 10.
- Those teams include men's basketball (1st, AP), men's golf (20th, GCAA), soccer (7th, United Soccer Coaches), softball (6th, NFCA), men's swimming (9th, CSCAA), women's swimming (13th, CSCAA), men's tennis (17th, ITA), women's tennis (24th, ITA), women's track (16th, USTFCCCA) and volleyball (19th, AVCA).

QUICK LOOK BACK AT 2017-18

- Tennessee was tied as the fifth-youngest team in the nation last season (in terms of class/eligibility), and the Volunteers were picked in the preseason to finish 13th in the SEC race.
- In Rick Barnes' third season, the Vols exceeded expectations by winning an SEC regular-season championship, earning a No. 3 seed in the NCAA Tournament and landing at No. 10 in the year-end RPI.
- Tennessee finished the season with a 26-9 record (third-most wins in program history) and Barnes was runner-up for the Naismith National Coach of the Year Award.





LAST THREE GAMES

					Tota	l	3-Poi	nt	F-Throw		Rebounds		ınds									
##	Player	gp-gs	min	avg	fg-fga	fg%	3fg-fga	3fg%	ft-fta	ft%	off	def	tot	avg	pf	dq	а	to	blk	stl	pts	avg
05	Schofield, Admiral	3-3	99	33.0	20-40	.500	6-11	.545	2-2	1.000	2	15	17	5.7	6	0	4	2	1	3	48	16.0
23	Bowden, Jordan	3-0	85	28.3	13-24	.542	6-11	.545	9-10	.900	4	11	15	5.0	2	0	3	2	0	3	41	13.7
02	Williams, Grant	3-3	95	31.7	16-29	.552	0-1	.000	5-6	.833	7	14	21	7.0	8	0	12	6	5	1	37	12.3
00	Bone, Jordan	3-3	95	31.7	13-31	.419	1-10	.100	4-6	.667	1	13	14	4.7	4	0	18	11	0	1	31	10.3
01	Turner, Lamonte	3-3	95	31.7	10-21	.476	6-14	.429	2-2	1.000	2	6	8	2.7	6	0	13	7	1	1	28	9.3
11	Alexander, Kyle	3-3	69	23.0	10-21	.476	0-0	.000	2-6	.333	5	9	14	4.7	6	0	2	3	8	2	22	7.3
10	Fulkerson, John	3-0	30	10.0	3-5	.600	0-0	.000	7-8	.875	2	3	5	1.7	4	0	1	0	3	1	13	4.3
35	Pons, Yves	2-0	10	5.0	2-2	1.000	0-0	.000	2-2	1.000	0	1	1	0.5	0	0	2	0	1	0	6	3.0
13	Johnson, Jalen	3-0	18	6.0	1-2	.500	1-2	.500	1-1	1.000	1	0	1	0.3	1	0	3	0	1	0	4	1.3
15	Walker, Derrick	1-0	4	4.0	0-0	.000	0-0	.000	0-0	.000	0	0	0	0.0	0	0	0	0	0	0	0	0.0
	Team										3	6	9									
	Total	3	600		88-175	.503	20-49	.408	34-43	.791	27	78	105	35.0	37	0	58	31	20	12	230	76.7
	Opponents	3	600		70-187	.374	30-76	.395	24-36	.667	41	61	102	34.0	41	-	39	31	12	14	194	64.7



CAREER RECORDS

Overall Record: 684-359 Conference Games (regular season): 307-217 Non-Conference Games: 315-84 Conference Tournament: 35-30

NCAA Tournament: 21-23 Overtime Games: 31-37 One-Point Games: 17-24 vs. AP Top 25: 100-169

VS. CURRENT SEC HEAD COACHES

COACH	All	Tenn	Tex	Clem	Prov	GMU
Anderson, Mike	4-7	2-4	2-3	-	-	-
Calipari, John	6-5	4-3	2-2	-	-	-
Crean, Tom	1-0	1-0	-	-	-	-
Davis, Kermit	-	-	-	-	-	-
Drew, Bryce	4-1	4-1	-	-	-	-
Howland, Ben	7-2	4-1	3-1	-	-	-
Johnson, Avery	2-2	2-2	-	-	-	-
Kennedy, Billy	4-1	2-1	2-0	-	-	-
Martin, Cuonzo	4-1	3-1	1-0	-	-	-
Martin, Frank	8-7	5-3	3-4	-	-	-
Pearl, Bruce	4-4	3-2	1-2	-	-	-
Wade, Will	1-0	1-0	-	-	-	-
White, Mike	4-1	4-1	-	-	-	-
TOTAL	49-31	35-19	14-12			

vs. BARNES...

Anderson, Mike	was 3-2 at Missouri; 4-2 at Arkansas
Calipari, John	was 1-2 at Memphis; 3-4 at Kentucky
Crean, Tom	is 0-1 at Georgia
Davis, Kermit	No meetings
Drew, Bryce	is 1-4 at Vanderbilt
Howland, Ben	was 1-3 at UCLA; 1-4 at Miss. State
Johnson, Avery	is 2-2 at Alabama
Kennedy, Billy	is 1-4 at Texas A&M
Martin, Cuonzo	is 1-3 at Missouri; was 0-1 at Cal
Martin, Frank	was 4-3 at K-State; 3-5 at SC
Pearl, Bruce	was 2-1 at Tennessee, 2-3 at Auburn
Wade, Will	is 0-1 at LSU
White, Mike	is 1-4 at Florida

► COACH BARNES: CAREER BREAKDOWN Overall

Year

School

SCHOOL	010	eraii	Comi	erence	FINISN	Postseason	Ranking	RPI
George Mason	20-10	.667	9-5	.643	T-2nd		-/-	103
One Season	20-10	.667	9-5	.643				
Dravidanas	10 11	C 21	7.0	470	T C+b	NCAA Taurnament First Daund	/	29
								36
						NII Quarterfinais		53
						NIT 0 15 1		119
								41
					I-4th	NCAA Tournament First Round	-/-	23
SIX Seasons	108-76	.58/	4/-55	.461				50.2
Clemson	15-13	.536	5-11	.313	T-6th	NIT First Round	-/-	33
Clemson	18-11	.621	7-9	.438	6th	NCAA Tournament First Round	-/-	44
Clemson	23-10	.697	9-7	.563	4th	NCAA Tournament Sweet Sixteen	14/8	39
Clemson	18-14	.563	7-9	.438	T-4th	NCAA Tournament First Round		25
Four Seasons	74-48	.607	28-36	.438				35.3
Texas	19-13	.594	13-3	.813	1st	NCAA Tournament First Round	-/-	45
Texas	24-9	.727	13-3	.813	2nd	NCAA Tournament Second Round	15/21	8
Texas	25-9	.735	12-4	.750	T-2nd	NCAA Tournament First Round	18/-	13
Texas	22-12	.647	10-6	.625	T-3rd	NCAA Tournament Sweet Sixteen	-/T18	15
Texas	26-7	.788	13-3	.813	2nd	NCAA Tournament Final Four	5/3	5
Texas	25-8	.758	12-4	.750	T-2nd	NCAA Tournament Sweet Sixteen	12/10	9
Texas	20-11	.645	9-7	.563	T-5th	NCAA Tournament First Round	-/-	38
Texas	30-7	.811	13-3	.813	T-1st	NCAA Tournament Elite Eight	9/9	10
Texas	25-10	.714	12-4	.750	3rd	NCAA Tournament Second Round	11/16	26
Texas	31-7	.816	13-3	.813	T-1st	NCAA Tournament Elite Eight	7/5	6
Texas	23-12	.657	9-7	.563	T-4th	NCAA Tournament Second Round	-/23	38
Texas	24-10	.706	9-7	.563	T-6th	NCAA Tournament First Round	-/-	35
Texas	28-8	.778	13-3	.813	2nd	NCAA Tournament Third Round	8/16	11
Texas	20-14	.588	9-9	.500	6th	NCAA Tournament Second Round	-/-	57
Texas	16-18	.471	7-11	.389	7th	CBI Opening Round	-/-	121
Texas	24-11	.686	11-7	.611	T-3rd	NCAA Tournament Third Round	-/-	41
Texas	20-14	.588	8-10	.444	T-6th	NCAA Tournament Second Round	-/-	51
17 Seasons	402-180	.691	186-94	.664				31.1
Tannassaa	15_10	/ /1	6-12	777	12+h		- /-	142
					IZUI			80
					T_1ct	NCAA Tournament Cocond Dound		10
					1-151	NCAA TOUTHIITHETIL SECOND ROUND	13/10	10
								77.3
4 Seasons	60-45	.040	39-2/	.591				//.3
32 Seasons	684-359	656	307-217	.586				42.6
	George Mason One Season Providence Providence Providence Providence Providence Providence Providence Six Seasons Clemson Clemson Clemson Four Seasons Texas	George Mason 20-10 One Season 20-10 Providence 18-11 Providence 19-13 Providence 19-13 Providence 20-10 Six Seasons 108-76 Clemson 15-13 Clemson 18-11 Clemson 23-10 Clemson 18-14 Four Seasons 74-48 Texas 19-13 Texas 24-9 Texas 25-9 Texas 26-7 Texas 26-7 Texas 25-9 Texas 25-9 Texas 25-10 Texas 25-10 Texas 25-10 Texas 25-10 Texas 25-10 Texas 24-10 Texas 24-10 Texas 20-14 Texas 20-14 Texas 20-14 Texas 20-14 Texas 20	George Mason 20-10 .667 One Season 20-10 .667 Providence 18-11 .621 Providence 19-13 .594 Providence 19-13 .696 Providence 20-13 .606 Providence 20-13 .606 Providence 20-13 .606 Providence 20-10 .667 Six Seasons 108-76 .587 Clemson 15-13 .536 Clemson 18-11 .621 Clemson 18-11 .621 Clemson 18-14 .563 Four Seasons 74-48 .607 Texas 19-13 .594 Texas 24-9 .727 Texas 25-9 .735 Texas 25-9 .735 Texas 25-9 .735 Texas 25-8 .758 Texas 20-11 .645 Texas 25-10 <th< td=""><td>George Mason 20-10 .667 9-5 One Season 20-10 .667 9-5 Providence 18-11 .621 7-9 Providence 17-12 .586 8-8 Providence 19-13 .594 7-9 Providence 20-13 .606 9-9 Providence 20-10 .667 10-8 Six Seasons 108-76 .587 47-55 Clemson 15-13 .536 5-11 Clemson 18-11 .621 7-9 Clemson 18-11 .621 7-9 Clemson 18-11 .621 7-9 Clemson 18-11 .621 7-9 Clemson 18-14 .563 7-9 Four Seasons 74-48 .607 28-36 Texas 19-13 .594 13-3 Texas 24-9 .727 13-3 Texas 25-9 .735 12-4 Texas</td></th<> <td>George Mason 20-10 .667 9-5 .643 One Season 20-10 .667 9-5 .643 Providence 17-12 .586 8-8 .500 Providence 19-13 .594 7-9 .438 Providence 19-13 .594 7-9 .438 Providence 20-13 .606 9-9 .500 Providence 20-10 .667 10-8 .556 Six Seasons 108-76 .587 47-5 .461 Clemson 15-13 .536 5-11 .313 Clemson 18-11 .621 7-9 .438 Texas 19-13 .594 .13-3 .813 Texas 19-13 .594 .13-3 .813 Texas</td> <td>George Mason 20-10 .667 9-5 .643 T-2nd One Season 20-10 .667 9-5 .643 T-2nd Providence 18-11 .621 7-9 .438 T-6th Providence 19-13 .594 7-9 .438 T-7th Providence 14-17 .452 6-12 .333 9th Providence 20-13 .606 9-9 .500 T-4th Providence 20-10 .667 10-8 .556 T-4th Six Seasons 108-76 .587 47-55 .461 Clemson 15-13 .536 5-11 .313 T-6th Clemson 18-11 .621 7-9 .438 6th</td> <td>George Mason 20-10 .667 9-5 .643 T-2nd One Season 20-10 .667 9-5 .643 Providence 18-11 .621 7-9 .438 T-6th NCAA Tournament First Round Providence 17-12 .586 8-8 .500 T-6th NCAA Tournament First Round Providence 19-13 .594 7-9 .438 T-7th NIT Quarterfinals Providence 20-13 .606 9-9 .500 T-4th NIT Semifinals Providence 20-13 .606 9-9 .500 T-4th NIT Semifinals Providence 20-13 .606 9-9 .500 T-4th NIT Semifinals Providence 20-13 .606 7-9 .438 6th NIT Semifinals Providence 20-13 .606 7-9 .438 6th NIT Similar Glemson 18-14 .621 7-9 .438 6th NCAA Tournament First Round</td> <td> Providence</td>	George Mason 20-10 .667 9-5 One Season 20-10 .667 9-5 Providence 18-11 .621 7-9 Providence 17-12 .586 8-8 Providence 19-13 .594 7-9 Providence 20-13 .606 9-9 Providence 20-10 .667 10-8 Six Seasons 108-76 .587 47-55 Clemson 15-13 .536 5-11 Clemson 18-11 .621 7-9 Clemson 18-11 .621 7-9 Clemson 18-11 .621 7-9 Clemson 18-11 .621 7-9 Clemson 18-14 .563 7-9 Four Seasons 74-48 .607 28-36 Texas 19-13 .594 13-3 Texas 24-9 .727 13-3 Texas 25-9 .735 12-4 Texas	George Mason 20-10 .667 9-5 .643 One Season 20-10 .667 9-5 .643 Providence 17-12 .586 8-8 .500 Providence 19-13 .594 7-9 .438 Providence 19-13 .594 7-9 .438 Providence 20-13 .606 9-9 .500 Providence 20-10 .667 10-8 .556 Six Seasons 108-76 .587 47-5 .461 Clemson 15-13 .536 5-11 .313 Clemson 18-11 .621 7-9 .438 Texas 19-13 .594 .13-3 .813 Texas 19-13 .594 .13-3 .813 Texas	George Mason 20-10 .667 9-5 .643 T-2nd One Season 20-10 .667 9-5 .643 T-2nd Providence 18-11 .621 7-9 .438 T-6th Providence 19-13 .594 7-9 .438 T-7th Providence 14-17 .452 6-12 .333 9th Providence 20-13 .606 9-9 .500 T-4th Providence 20-10 .667 10-8 .556 T-4th Six Seasons 108-76 .587 47-55 .461 Clemson 15-13 .536 5-11 .313 T-6th Clemson 18-11 .621 7-9 .438 6th	George Mason 20-10 .667 9-5 .643 T-2nd One Season 20-10 .667 9-5 .643 Providence 18-11 .621 7-9 .438 T-6th NCAA Tournament First Round Providence 17-12 .586 8-8 .500 T-6th NCAA Tournament First Round Providence 19-13 .594 7-9 .438 T-7th NIT Quarterfinals Providence 20-13 .606 9-9 .500 T-4th NIT Semifinals Providence 20-13 .606 9-9 .500 T-4th NIT Semifinals Providence 20-13 .606 9-9 .500 T-4th NIT Semifinals Providence 20-13 .606 7-9 .438 6th NIT Semifinals Providence 20-13 .606 7-9 .438 6th NIT Similar Glemson 18-14 .621 7-9 .438 6th NCAA Tournament First Round	Providence

Finish

Conference

Postseason

Ranking

RPI

20 -	■ 20-WIN SEASONS - ALL ACTIVE COACHES												
RANK	COACH	20-WIN SEASONS											
1	Mike Krzyzewski	34											
2	Jim Boeheim	32											
T-3	Bob Huggins	28											
T-3	Roy Williams	28											
5	John Calipari	26											
6	Bill Self	21											
T-7	Rick Barnes	20											
T-7	Tubby Smith	20											

through 2017-18 season

■ DIV	ISION I WINS - AC	TIVE HEAD COACHES	
RANK	COACH	SCHOOL	WINS
1	Mike Krzyzewski	Duke	1,122
2	Jim Boeheim	Syracuse	945
3	Roy Williams	North Carolina	861
4	Bob Huggins	West Virginia	783
<u>4</u> 5	Cliff Ellis	Coastal Carolina	759
6	John Calipari	Kentucky	698
7	Rick Barnes	Tennessee	684
8	Bill Self	Kansas	673
9	Dana Altman	Oregon	635
10	Lon Kruger	Oklahoma	634
11	Jim Larranaga	Miami (Fla.)	615
12	Tubby Smith	High Point	610
13	Tom Izzo	Michigan State	594
14	Fran Dunphy	Temple	575
through i	Feb. 13		

■ NCAA TOURNAMENTS - ACTIVE SEC COACHES SCHOOL BERTHS COACH Rick Barnes Tennessee 23 John Calipari Kentucky 17 Mississippi State 10 Ben Howland Tom Crean Georgia 9 T-4 Mike Anderson 9 Arkansas T-4 Bruce Pearl Auburn 9 Frank Martin South Carolina 5 Billy Kennedy Texas A&M 4 T-9 Vanderbilt Bryce Drew T-9 Cuonzo Martin Missouri Kermit Davis Ole Miss 5 T-12 Will Wade LSU 2 T-12 Michael White Florida 14 Avery Johnson Alabama through 2017-18 season

	AA TOOKINAITEINI	WIND ACTIVE DEC	COACHE
RANK	COACH	SCHOOL	WINS
1	John Calipari	Kentucky	43
2	Rick Barnes	Tennessee	22
3	Ben Howland	Mississippi State	19
T-4	Tom Crean	Georgia	11
T-4	Bruce Pearl	Auburn	11
6	Frank Martin	South Carolina	10
7	Mike Anderson	Arkansas	9
8	Billy Kennedy	Texas A&M	5
9	Michael White	Florida	4
10	Cuonzo Martin	Missouri	3
11	Kermit Davis	Ole Miss	2
12	Will Wade	LSU	1
13	Avery Johnson	Alabama	1
14	Bryce Drew	Vanderbilt	0
through	2017-18 season		

NCAA TOURNAMENT WINS - ACTIVE SEC COACHES

BARNES RECEIVES EXTENSION, RAISE

- Tennessee Director of Athletics Phillip Fulmer and Rick Barnes agreed on a new contract in September that will keep Barnes at the helm of the Volunteers' program through the 2023-24 season and placed him among the 10 highest-paid coaches in the nation.
- Barnes also requested, and was granted, an increased salary pool for his assistants and staff.

BARNES 22nd ON DIVISION I WINS LIST

- With Tennessee's 92-81 win over Louisville in New York City on Nov. 21, 2018, Rick Barnes passed legendary UCLA head coach John Wooden on the all-time Division I wins list.
- It was Barnes's 665th career victory, which ranked 26th all-time.
- Barnes currently ranks 22nd on the list with 684 wins.
- He is now chasing Phog Allen and Don Haskins, each of whom totaled 719 career wins and are tied for 20th.

POSTSEASON RUN COULD PUT BARNES IN ELITE COMPANY

- Rick Barnes has the opportunity to join an elite club this season. If Tennessee were to make the Sweet Sixteen, Barnes would become the 11th head coach to lead at least three different teams to a Round of 16 appearance (Clemson, Texas, Tennessee).
- Barnes is one of five coaches who could potentially lead their third school to the Round of 16 this season, joining Mike Anderson (Arkansas), Cliff Ellis (Coastal Carolina), Mark Gottfried (Cal State Northridge) and Bruce Pearl (Auburn).
- The 10 coaches who have led at least three different schools to the Round of 16 are: Lon Kruger (has done it with four schools), Gene Bartow, John Calipari, Frank McGuire, Ralph Miller, Rick Pitino, Bill Self, Eddie Sutton, Tubby Smith and Bruce Weber.

UNDER BARNES, VOLS ARE 42-9 AS A RANKED TEAM

 Tennessee has played 51 games as a ranked team (AP poll) under head coach **Rick Barnes**, and the Vols are 42-9 (.824) in those contests.

BARNES IS ONE OF SIX

- Rick Barnes led Texas to the No. 1 ranking for two weeks in January 2010.
- He is one of six coaches ever to lead multiple schools to a No.1 ranking: John Calipari, Frank McGuire, Rick Pitino, Eddie Sutton and Roy Williams.



Keep up with the Vols on Twitter:

@kylejamal4 - Kyle Alexander, Forward
@jordanbone23 - Jordan Bone, Guard
@jordybow3 - Jordan Bowden, Guard
@beastboyburns - D.J. Burns, Forward
@lucascampbell11 - Lucas Campbell, Guard
@jfleschman4 - Jacob Fleschman, Guard
@fulkerson_john - John Fulkerson, Forward
@brockjancek - Brock Jancek, Forward
@the_jalen_ - Jalen Johnson, Guard
@airpons - Yves Pons, Guard/Forward
@admiralelite15 - Admiral Schofield, Guard
@lturn1 - Lamonté Turner, Guard
@derric_k - Derrick Walker, Forward
@grwill2 - Grant Williams, Forward
@bwoodson_12 - Brad Woodson, Guard



FOLLOW THE BEAT

Here is a list of reporters who regularly cover the Tennessee basketball beat and tweet about the Vols:

@charlie_burris - Charlie Burris, Orange & White Report
@vincesports - Vince Ferrara, The Sports Animal
@tylerivens - Tyler Ivens, WNML Radio
@genehenley3 - Gene Henley, Chattanooga Times Free Press
@volquest_rob - Rob Lewis, VolQuest.com
@jimmyhyams - Jimmy Hyams, The Sports Animal
@stevemegargee - Steve Megargee, Associated Press
@troy_provost - Troy Provost-Heron, Maryville Daily Times
@grantramey - Grant Ramey, GoVols247.com
@wesrucker247 - Wes Rucker, GoVols247.com
@davidubben - David Ubben, The Athletic
@blake_vonhagen - Blake Von Hagen, The Daily Beacon
@bymikewilson - Mike Wilson, Knoxville News Sentinel



BARNES vs. THE SEC

vs. Southeastern Conference: 95-55

OPPONENT	All	Tenn	Tex	Clem	Prov	GMU
Alabama	2-3	2-2	-	-	0-1	-
Arkansas	5-5	2-4	3-1	-	-	-
Auburn	3-2	3-2	-	-	-	-
Florida	4-1	4-1	-	-	-	-
Georgia	3-6	2-4	1-1	0-1	-	-
Kentucky	5-5	4-3	0-1	1-1	-	-
LSU	3-5	2-2	1-3	-	-	-
Ole Miss	3-2	2-2	-	-	-	-
Mississippi State	7-1	4-1	3-0	-	-	-
Missouri	15-9	4-2	10-7	1-0	-	-
South Carolina	10-3	5-3	-	4-0	1-0	-
Tennessee	2-2	-	2-2	-	-	-
Texas A&M	27-8	2-1	23-7	2-0	-	-
Vanderbilt	6-3	5-3	1-0	-	-	-

ON THE BENCH



ROB LANIER

Associate Head Coach • St. Bonaventure, 1990

- Fourth season at Tennessee; 10th year working alongside Rick Barnes; this is his 28th season as a Division I coach (was head coach at Siena from 2001-05).
- · Also has experience working as an assistant under Dave Leitao at Virginia (2006-07) and Billy Donovan at Florida (2007-11)
- · Has played a role in signing eight McDonald's All-Americans, and 11 players that he either signed or coached have gone on to become NBA Draft Picks.
- A native of Buffalo, New York, he was a close friend of fellow Vols' staffer Desmond Oliver growing up.



DESMOND OLIVER

Assistant Coach • Dominican College, 1992

- Fourth season at Tennessee; before joining the Vols, he spent five seasons as an assistant coach at Charlotte.
- This is his 23rd season in the Division I coaching ranks; he has experience in the Atlantic 10, Big 12, Ivy League and Metro Atlantic Athletic Conference.
- Also boasts five years of previous SEC coaching experience at Georgia from 2004-09.
- A native of Buffalo, New York, he was a close friend of fellow Vols' staffer Rob Lanier growing up.



MICHAEL SCHWARTZ

Assistant Coach • Texas, 1999

- Third season at Tennessee; played two years under Barnes at Texas and was a member of the 1999 Big 12 Championship team (then became a GA on Texas' staff).
- Spent the 2015-16 season as an assistant coach and recruiting coordinator at Tulsa, helping the Golden Hurricane advance to the NCAA Tournament.
- Prior to that, he spent four seasons as the lead assistant under Rodney Terry (another Barnes pupil) at Fresno State, including one year as associate head coach.
- No stranger to the Southeast and East Coast, Schwartz spent six years on staff at Miami (Fla.) in the ACC.



GARRETT MEDENWALD

Strength & Conditioning Coach • Wisconsin-Whitewater, 2013

- Fourth season at Tennessee; he had three previous years of experience working alongside head coach Rick Barnes at Texas from 2012-15.
- As a football running back at UW-Whitewater, he helped lead the Warhawks to back-to-back national championships in 2010 and 2011.
 An elite powerlifter, Medenwald was a national qualifier in Olympic weightlifting and was a coach and co-founder of the UW-Whitewater Olympic Lifting Club.
- Native of Green Bay, Wisconsin (lifelong Green Bay Packers fan).



CHAD NEWMAN

Athletic Trainer • Tennessee, 1994

- 23rd season with the Tennessee basketball program.
- Under his care, the Vols have advanced to postseason play 14 times, including 10 NCAA Tournament berths and five Sweet Sixteen appearances.
- 2009 Tennessee Athletic Trainer's Society (TATS) Athletic Trainer of the Year.
- Native of Chattanooga, Tennessee



BRYAN LENTZ

Director of Player Development/ Video Coordinator • Lenoir-Rhyne, 2000

- First season at Tennessee; is a North Carolina native.
- Had four previous years of experience as a member of Rick Barnes' basketball staff at Texas.
- His father, John Lentz, was a legendary head coach at Lenoir-Rhyne and was Barnes' roommate during college.
- Spent the 2014-18 seasons as an assistant coach at Appalachian State University in Boone, N.C.



MARY-CARTER EGGERT

Director of Basketball Operations • Tennessee, 2011

- A two-time Tennessee graduate, Eggert is in her fourth season working in a basketball operations role.
- One of only three women currently holding the role of director of basketball operations with a men's program at a "power five" conference school.
- Spent three years on UT's media relations staff, working closely with the Tennessee football program from 2012 to 2014.
- Native of Richmond, Virginia



AUBIN GOPORO

Director of Student-Athlete Development • Florida Tech, 1996

- · A native of the Central African Republic, Goporo is in his second season as a part of the basketball staff
- · Coordinates community outreach and service efforts and also serves as a student-athlete mentor for personal and professional development.
- Served as the Director of Student-Athlete Development last season at the University of Louisiana at Lafayette.
- Spent 15 years at the helm of the boys basketball program at Florida Air Academy in Melbourne, Florida.



KYLE CONDON

Assistant to the Head Coach • Tennessee, 2013

- Is in his 10th overall season working with the basketball program at his alma mater (his fourth year in a full-time role).
- · Was a student manager with the Volunteers for four years and then rose to a graduate position, which he occupied for two years.
- Boasts nine games of NCAA Tournament experience as a manager or administrative staffer.
- The native of Springfield, Virgina, is a two-time Tennessee graduate.



11 KYLE ALEXANDER



SR Forward | 6-11 | 215 | Post-Graduate Studies (second degree) Milton, Ontario, Canada | Orangeville Prep

KYLEJAMAL4

- According to KenPom, his effective shooting percentage of .653 ranks 24th in the nation among Division I players
- Scored in double digits in 12 games this year; had eight 10-point games in first three seasons combined
- Shot at least a 50 percent clip from the field in 12 of the last 16 games, including six over 75 percent
- His 92 career starts are the most among active Vols; his 122 games played are also a team-high
- Ranks second in UT's career blocked shots list (167) and seventh in offensive rebounds (252)
- Recorded at least three blocks in nine games this season; sixth-leading shot blocker among active SEC players • Had five blocks vs. Alabama (1/19) to move into second place on UT's all-time blocks list
- Dominated the paint at Missouri (1/8) with 14 points, a career-high 17 rebounds and three blocks; He's the first Vol since Jarnell Stokes (18 vs. Mercer, 3/23/14) to record at least 15 rebounds in a game
- Recorded the fourth double-double of his career with 12 points and a then-career-high 14 boards vs. Georgia (1/5)
- Earned his bachelor's degree (Communications) in May; now graduate-level courses in pursuit of a master's degree
- His oldest sister, 6-4 center Kayla Alexander, played collegiately at Syracuse from 2009-13 and is the school's all-time leading scorer (2,024) and shot-blocker (350); she now plays for the WNBA's Indiana Fever

SEASON/CAREER BESTS

Season 19 vs. Wake Forest (12/22/18)

Career Same

REBOUNDS

Season 17 at Missouri (1/8/19)

Career Same

ASSISTS

Season 2 (2x), last at Texas A&M (2/2/19) Career 3 at Wake Forest (12/23/17)

BLOCKS

Season 5 vs. Alabama (1/19/19) Career 6 at TCU (1/30/16)

STEALS

Season 2 vs. Arkansas (1/15/19) Career 2 (9x), last vs. Arkansas (1/15/19)

Season 35 at Vanderbilt (1/23/19)

Career Same

FIELD GOALS MADE

Season 9 vs. Wake Forest (12/22/18)

Career Same

FIELD GOALS ATTEMPTED

Season 11 vs. South Carolina (2/13/19)

3-PT. FIELD GOALS MADE

Season 1 (2x), last at Memphis (12/15/18) Career 1 (4x), last at Memphis (12/15/18)

3-PT. FIELD GOALS ATTEMPTED

Season 2 at Memphis (12/15/18)

Career Same

FREE THROWS MADE

Season 6 vs. Lenoir-Rhyne (11/6/18)

Career Same

FREE THROWS ATTEMPTED

Season 8 vs. Lenoir-Rhyne (11/6/18)

Career 8 (2x), last vs. Lenoir-Rhyne (11/6/18)

2018-19 GAME-BY-GAME STATS

Louisiana 11/09/18 f 30 4-6 .667 0-0 .000 2-2 1.000 3 2 5 0 1 0 3 0 10 Georgia Tech 11/13/18 f 32 3-4 .750 1-1 1.000 5-6 .833 4 5 9 4 1 0 1 0 1 0 12 Variani St. Louisville 11/21/18 f 29 3-3 1.000 0-0 .000 1-2 .500 2 4 6 3 1 3 3 0 7 7 Variani St. Louisville 11/21/18 f 29 3-3 1.000 0-0 .000 1-2 .500 2 4 6 3 1 3 3 0 7 7 Variani St. Louisville 11/21/18 f 29 3-3 1.000 0-0 .000 1-2 .500 2 4 6 3 1 3 3 0 7 7 Variani St. Louisville 11/21/18 f 29 3-3 1.000 0-0 .000 1-2 .500 2 4 6 3 1 3 3 0 7 7 Variani St. Louisville 11/21/18 f 21 3-7 .429 0-0 .000 1-1 1.000 4 3 7 2 1 2 0 1 7 1 1 1 10 Ceastern Kentucky 11/28/18 f 21 3-7 .429 0-0 .000 1-1 1.000 4 3 7 2 1 2 0 1 7 1 1 1 10 Variani St. Historiani St. H	OPPONENT	DATE	St	MIN	FG-FGA	PCT	3FG-FGA	PCT	FT-FTA	PCT	OFF	DEF	TOT	PF	Α	T/O	BLK	STL	PTS
Georgia Tech 11/13/18	Lenoir-Rhyne	11/06/18	f	24	5-8	.625	0-1	.000	6-8	.750	2	3	5	1	1	4	4	1	16
NS. LOUISVIILLE 11/21/18 f 29 3-3 1.000 0-0 .000 1-2 .500 2 4 6 3 1 3 3 3 0 7 7	Louisiana	11/09/18	f	30	4-6	.667	0-0	.000	2-2	1.000	3	2	5	0	1	0	3	0	10
vs. #2 Kansas 11/23/18	Georgia Tech	11/13/18	f	32	3-4	.750	1-1	1.000	5-6	.833	4	5	9	4	1	0	1	0	12
Eastern Kentucky 11/28/18 f 21 3-7 429 0-0 .000 1-1 1.000 4 3 7 2 1 2 0 1 7 Texas A&M-CC 12/2/18 f 26 4-4 1.000 0-0 .000 4-5 .800 0 10 10 2 1 3 2 0 12 vs. #1 Gonzaga 12/9/18 f 20 1-3 .333 0-0 .000 0-1 .000 3 3 6 4 0 0 0 0 0 2 at Memphis 12/15/18 f 26 3-6 .500 1-2 .500 3-5 .600 3 6 9 4 1 1 4 0 10 Samford 12/19/18 f 25 3-5 .600 0-0 .000 4-7 .571 1 4 5 3 0 3 1 0 10 Wake Forest 12/22/18 f 30 9-10 .900 0-0 .000 1-4 .250 4 4 8 2 0 1 1 1 1 1 19 Tennessee Tech 12/29/18 f 22 4-5 .800 0-0 .000 0-1 .000 3 11 14 1 2 0 1 1 1 1 19 Tennessee Tech 12/29/18 f 32 6-8 .750 0-0 .000 0-1 .000 3 11 14 1 2 0 1 0 1 0 12 at Missouri 1/8/19 f 32 6-8 .750 0-0 .000 0-1 .000 3 11 14 1 2 0 1 0 1 2 Arkansas 1/15/19 f 21 1-2 .500 0-0 .000 0-2 .2 1.000 7 10 17 0 1 2 3 1 14 at Florida 1/12/19 f 21 1-2 .500 0-0 .000 0-0 .000 3 2 5 4 0 0 0 1 2 3 1 14 at Vanderbilt 1/23/19 f 35 3-3 1.000 0-0 .000 0-0 .000 2 7 9 0 0 0 5 0 6 at Vanderbilt 1/23/19 f 35 3-3 1.000 0-0 .000 0-0 .000 2 7 9 0 0 0 5 0 6 West Virginia 1/26/19 f 12 1-3 .333 0-0 .000 0-0 .000 2 6 8 3 2 0 1 0 0 0 2 at Texas A&M 2/2/19 f 30 3-5 .600 0-0 .000 0-0 .000 2 6 8 3 2 0 1 0 4 Missouri 2/5/19 f 30 3-5 .600 0-0 .000 0-0 .000 2 1 3 5 1 0 0 0 2 at Texas A&M 2/2/19 f 27 2-2 1.000 0-0 .000 0-0 .000 2 1 3 3 1 0 2 1 10 at Kentucky 2/16/19 Wanderbilt 2/19/19 Wanderbilt 2/19/19 Wat SUlling 10 2/23/19 At SUlling 10 2/23/19	vs. Louisville	11/21/18	f	29	3-3	1.000	0-0	.000	1-2	.500	2	4	6	3	1	3	3	0	7
Texas A&M*-CC 12/2/18 f 26 4-4 1.000 0-0 .000 4-5 .800 0 10 10 2 1 3 2 0 12 vs. #1 Gonzaga 12/9/18 f 20 1-3 .333 0-0 .000 0-1 .000 3 3 6 9 4 1 1 4 0 0 0 2 at Memphis 12/15/18 f 26 3-6 .500 1-2 .500 3-5 .600 3 6 9 4 1 1 4 0 0 10 Samford 12/19/18 f 25 3-5 .600 0-0 .000 4-7 .571 1 4 5 3 0 3 1 0 10 Wake Forest 12/22/18 f 30 9-10 .900 0-0 .000 4-7 .571 1 4 5 3 0 3 1 0 10 Wake Forest 12/22/18 f 30 9-10 .900 0-0 .000 1-4 .250 4 4 8 2 0 1 1 1 1 1 1 Tennessee Tech 12/29/18 f 22 4-5 .800 0-0 .000 0-1 .000 1 4 5 1 1 3 3 1 1 8 Georgia 1/5/19 f 29 6-8 .750 0-0 .000 0-1 .000 3 11 14 1 2 0 1 1 0 12 At Hissouri 1/8/19 f 32 6-8 .750 0-0 .000 0-1 .000 3 11 14 1 2 0 1 1 0 12 At Hissouri 1/8/19 f 32 6-8 .750 0-0 .000 0-2 .2000 7 10 17 0 1 2 3 1 14 At Florida 1/12/19 f 21 1-2 .500 0-0 .000 0-0 .000 3 2 5 4 0 0 0 0 1 2 2 Arkansas 1/15/19 f 26 4-6 .667 0-0 .000 4-5 .800 3 2 5 4 0 0 0 0 1 2 2 Arkansas 1/15/19 f 29 3-5 .600 0-1 .000 0-0 .000 2 7 9 0 0 0 5 0 6 At Vanderbilt 1/23/19 f 35 3-3 .000 0-0 .000 0-0 .000 2 7 9 0 0 0 5 0 6 At Vanderbilt 1/23/19 f 3 3 .333 0-0 .000 0-0 .000 0-0 .000 2 1 3 5 1 0 0 2 3 0 6 West Virginia 1/26/19 f 12 1-3 .333 0-0 .000 0-0 .000 2 6 8 3 2 0 1 0 4 Missouri 2/5/19 f 30 3-5 .600 0-0 .000 0-0 .000 2 6 8 3 2 0 1 0 4 Missouri 2/5/19 f 30 3-5 .600 0-0 .000 0-0 .000 2 6 8 3 2 0 1 0 4 Missouri 2/5/19 f 30 3-5 .600 0-0 .000 0-0 .000 2 6 8 3 2 0 1 0 4 Missouri 2/5/19 f 30 3-5 .600 0-0 .000 0-0 .000 2 6 8 0 0 1 1 4 1 6 Florida 2/3/19 f 30 3-5 .600 0-0 .000 0-0 .000 2 6 8 0 0 1 1 4 1 6 Florida 2/3/19 f 30 3-5 .600 0-0 .000 0-0 .000 2 6 8 0 0 1 1 4 1 6 Florida 2/3/19 f 30 3-5 .600 0-0 .000 0-0 .000 2 6 8 0 0 1 1 4 1 6 Florida 2/3/19 f 30 3-5 .600 0-0 .000 0-0 .000 2 6 8 0 0 1 1 4 1 6 Florida 2/3/19 f 30 3-5 .600 0-0 .000 0-0 .000 2 1 3 3 1 0 0 1 1 4 1 6 Florida 2/3/19 f 30 3-5 .600 0-0 .000 0-0 .000 2 1 3 3 1 0 0 1 1 0 4 Missouri 2/5/19 f 30 3-5 .600 0-0 .000 0-0 .000 2 1 3 3 3 1 0 0 1 1 0 1 1 1 1 1 1 1 1 1 1	vs. #2 Kansas	11/23/18	f	34	4-7	.571	0-1	.000	2-3	.667	3	4	7	4	0	1	1	1	10
vs. #1 Gonzaga 12/9/18	Eastern Kentucky	11/28/18	f	21	3-7	.429	0-0	.000	1-1	1.000	4	3	7	2	1	2	0	1	7
at Memphis 12/15/18 f 26 3-6 .500 1-2 .500 3-5 .600 3 6 9 4 1 1 4 0 10 10 10 10 10 10 10 10 10 10 10 10 1	Texas A&M-CC	12/2/18	f	26	4-4	1.000	0-0	.000	4-5	.800	0	10	10	2	1	3	2	0	12
Samford 12/19/18 f 25 3-5 .600 0-0 .000 4-7 .571 1 4 5 3 0 3 1 0 10 Wake Forest 12/22/18 f 30 9-10 .900 0-0 .000 1-4 .250 4 4 8 2 0 1 1 1 1 19 Tennessee Tech 12/29/18 f 22 4-5 .800 0-0 .000 0-0 .000 1 4 5 1 1 3 3 1 8 Georgia 1/5/19 f 29 6-8 .750 0-0 .000 0-1 .000 3 11 14 1 2 0 1 0 12 at Missouri 1/8/19 f 32 6-8 .750 0-0 .000 0-1 .000 3 11 14 1 2 0 1 0 12 at Florida 1/12/19 f 21 1-2 .500 0-0 .000 0-0 .000 3 2 5 4 0 0 0 0 1 2 Arkansas 1/15/19 f 26 4-6 .667 0-0 .000 4-5 .800 3 2 5 4 0 0 0 1 2 Alabama 1/19/19 f 29 3-5 .600 0-1 .000 4-5 .800 3 2 5 4 0 3 0 2 12 Alabama 1/19/19 f 35 3-3 1.000 0-0 .000 0-0 .000 2 7 9 0 0 0 5 0 6 Avest Viriginia 1/26/19 f 12 1-3 .333 0-0 .000 0-0 .000 3 1 4 5 1 0 2 3 0 6 West Viriginia 1/26/19 f 12 1-3 .333 0-0 .000 0-0 .000 3 1 4 5 0 1 2 2 3 0 6 West Viriginia 1/26/19 f 10 1-3 .333 0-0 .000 0-0 .000 2 1 3 5 1 0 0 0 0 2 at Texas A&M 2/2/19 f 27 2-2 1.000 0-0 .000 0-0 .000 2 6 8 3 2 0 1 0 4 Missouri 2/5/19 f 30 3-5 .600 0-0 .000 0-0 .000 2 6 8 0 1 1 4 1 6 Florida 2/9/19 f 30 3-5 .600 0-0 .000 0-0 .000 2 1 3 3 5 1 0 0 0 0 2 at Texas A&M 2/2/19 f 27 2-2 1.000 0-0 .000 0-2 .000 2 6 8 0 1 1 4 1 6 Florida 2/9/19 f 30 3-5 .600 0-0 .000 0-0 .000 2 1 3 3 1 0 2 1 10 at Kentucky 2/16/19 Wanderbilt 2/19/19 Wanderbilt 2/19/19 Mississippi State 3/5/19	vs. #1 Gonzaga	12/9/18	f	20	1-3	.333	0-0	.000	0-1	.000	3	3	6	4	0	0	0	0	2
Wake Forest 12/22/18 f 30 9-10 .900 .0-0 .000 1-4 .250 4 4 8 2 0 1 1 1 19 Tennessee Tech 12/29/18 f 22 4-5 .800 0-0 .000 0-0 .000 1 4 5 1 1 3 3 1 8 Georgia 1/5/19 f 29 6-8 .750 0-0 .000 0-1 .000 3 11 1 1 2 0 1 0 12 at Missouri 1/8/19 f 32 6-8 .750 0-0 .000 2-2 1.000 7 10 17 0 1 2 3 1 14 4 5 4 0 0 1 2 4 4 8 2 0 1 0 1 2 0 1 0 0 0	at Memphis	12/15/18	f	26	3-6	.500	1-2	.500	3-5	.600	3	6	9	4	1	1	4	0	10
Tennessee Tech 12/29/18	Samford	12/19/18	f	25	3-5	.600	0-0	.000	4-7	.571	1	4	5	3	0	3	1	0	10
Georgia 1/5/19 f 29 6-8 .750 0-0 .000 0-1 .000 3 11 14 1 2 0 1 0 12 at Missouri 1/8/19 f 32 6-8 .750 0-0 .000 2-2 1.000 7 10 17 0 1 2 3 1 14 at Florida 1/12/19 f 21 1-2 .500 0-0 .000 0-0 .000 3 2 5 4 0 0 0 1 2 Arkansas 1/15/19 f 26 4-6 .667 0-0 .000 4-5 .800 3 2 5 4 0 0 3 0 2 12 Alabama 1/19/19 f 29 3-5 .600 0-1 .000 0-0 .000 2 7 9 0 0 0 5 0 6 at Vanderbilt 1/23/19 f 35 3-3 1.000 0-0 .000 0-0 .000 2 7 9 0 0 0 5 0 6 at Vanderbilt 1/23/19 f 35 3-3 1.000 0-0 .000 0-0 .000 1 4 5 1 0 2 3 0 6 West Virginia 1/26/19 f 12 1-3 .333 0-0 .000 0-0 .000 1 4 5 1 0 2 3 0 6 West Virginia 1/29/19 f 10 1-3 .333 0-0 .000 0-0 .000 3 1 4 5 0 1 2 0 2 at South Carolina 1/29/19 f 10 1-3 .333 0-0 .000 0-0 .000 2 6 8 3 2 0 1 0 0 4 Missouri 2/5/19 f 30 3-5 .600 0-0 .000 0-0 .000 2 6 8 3 2 0 1 0 4 Missouri 2/5/19 f 30 3-5 .600 0-0 .000 0-0 .000 2 6 8 3 2 0 1 0 4 Missouri 2/5/19 f 30 3-5 .600 0-0 .000 0-2 .000 2 6 8 0 1 1 4 1 6 6 Florida 2/9/19 f 19 2-5 .400 0-0 .000 0-2 .000 2 6 8 0 1 1 4 1 6 6 Florida 2/9/19 f 20 5-11 .455 0-0 .000 0-0 .000 2 1 3 3 1 0 2 1 10 at Kentucky 2/16/19 Vanderbilt 2/19/19 At LSU 2/23/19 At LSU 2/23/19 At LSU 2/23/19 At LSU 2/23/19 At LSU 3/2/19 Mississippi State 3/5/19	Wake Forest	12/22/18	f	30	9-10	.900	0-0	.000	1-4	.250	4	4	8	2	0	1	1	1	19
at Missouri 1/8/19 f 32 6-8 .750 0-0 .000 2-2 1.000 7 10 17 0 1 2 3 1 14 at Florida 1/12/19 f 21 1-2 .500 0-0 .000 0-0 .000 3 2 5 4 0 0 0 0 1 2 Arkansas 1/15/19 f 26 4-6 .667 0-0 .000 4-5 .800 3 2 5 4 0 3 0 2 12 Arkansas 1/19/19 f 29 3-5 .600 0-1 .000 0-0 .000 2 7 9 0 0 0 5 0 6 at Vanderbit 1/23/19 f 35 3-3 1.000 0-0 .000 0-0 .000 1 4 5 1 0 2 3 0 6 at Vanderbit 1/23/19 f 35 3-3 1.000 0-0 .000 0-0 .000 1 4 5 1 0 2 3 0 6 6 West Virginia 1/26/19 f 12 1-3 .333 0-0 .000 0-0 .000 3 1 4 5 1 0 2 3 0 6 6 West Virginia 1/29/19 f 10 1-3 .333 0-0 .000 0-0 .000 3 1 4 5 0 1 2 0 2 at South Carolina 1/29/19 f 10 1-3 .333 0-0 .000 0-0 .000 2 1 3 5 1 0 0 0 0 2 at Texas A&M 2/2/19 f 27 2-2 1.000 0-0 .000 0-0 .000 2 6 8 3 2 0 1 0 4 Missouri 2/5/19 f 30 3-5 .600 0-0 .000 0-2 .000 2 6 8 3 2 0 1 0 4 Missouri 2/5/19 f 30 3-5 .600 0-0 .000 0-2 .000 2 6 8 0 1 1 4 1 1 6 Florida 2/9/19 f 19 2-5 .400 0-0 .000 0-2 .000 2 1 3 3 1 0 2 1 10 at Kentucky 2/16/19 Vanderbilt 2/19/19 At LSU 2/23/19 At LSU 2/23/19 Kentucky 3/2/19 Mississippi State 3/5/19	Tennessee Tech	12/29/18	f	22	4-5	.800	0-0	.000	0-0	.000	1	4	5	1	1	3	3	1	8
at Florida	Georgia	1/5/19	f	29	6-8	.750	0-0	.000	0-1	.000	3	11	14	1	2	0	1	0	12
Arkansas 1/15/19 f 26 4-6 .667 0-0 .000 4-5 .800 3 2 5 4 0 3 0 2 12 Alabama 1/19/19 f 29 3-5 .600 0-1 .000 0-0 .000 2 7 9 0 0 5 0 6 at Vanderbilt 1/23/19 f 35 3-3 1.000 0-0 .000 0-0 .000 1 4 5 1 0 2 3 0 6 West Virginia 1/26/19 f 12 1-3 .3333 0-0 .000 0-0 .000 2 1 4 5 0 1 2 0 2 2 2 2 1 0 0 .000 0 0 .000 2 1 3 5 1 0 0 0 2 2 1 0 1 4 5 0 1 2 0 1 1 4 1 <td>at Missouri</td> <td>1/8/19</td> <td>f</td> <td>32</td> <td>6-8</td> <td>.750</td> <td>0-0</td> <td>.000</td> <td>2-2</td> <td>1.000</td> <td>7</td> <td>10</td> <td>17</td> <td>0</td> <td>1</td> <td>2</td> <td>3</td> <td>1</td> <td>14</td>	at Missouri	1/8/19	f	32	6-8	.750	0-0	.000	2-2	1.000	7	10	17	0	1	2	3	1	14
Alabama 1/19/19 f 29 3-5 .600 0-1 .000 0-0 .000 2 7 9 0 0 0 5 0 6 at Vanderbilt 1/23/19 f 35 3-3 1.000 0-0 .000 0-0 .000 1 4 5 1 0 2 3 0 6 West Virginia 1/26/19 f 12 1-3 .333 0-0 .000 0-0 .000 3 1 4 5 1 0 2 3 0 6 west Virginia 1/26/19 f 12 1-3 .333 0-0 .000 0-0 .000 2 1 3 5 1 0 0 0 2 at South Carolina 1/29/19 f 10 1-3 .333 0-0 .000 0-0 .000 2 1 3 5 1 0 0 0 0 2 at Texas A&M 2/2/19 f 27 2-2 1.000 0-0 .000 0-0 .000 2 6 8 3 2 0 1 0 4 Missouri 2/5/19 f 30 3-5 .600 0-0 .000 0-0 .000 2 6 8 3 2 0 1 0 4 4 1 6 Florida 2/9/19 f 19 2-5 .400 0-0 .000 0-2 .000 2 6 8 0 1 1 4 1 6 Florida 2/9/19 f 19 2-5 .400 0-0 .000 0-2 .000 2 6 8 0 1 1 4 1 6 6 Florida 2/9/19 f 27 2-1 1.455 0-0 .000 0-0 .000 2 1 3 3 1 0 2 1 10 at Kentucky 2/16/19 Vanderbilt 2/19/19 at LSU 2/23/19 At LSU 2/23/19 At LSU 2/23/19 At LSU 3/2/19 Mississippi State 3/5/19	at Florida	1/12/19	f	21	1-2	.500	0-0	.000	0-0	.000	3	2	5	4	0	0	0	1	2
at Vanderbilt 1/23/19 f 35 3-3 1.000 0-0 .000 0-0 .000 1 4 5 1 0 2 3 0 6 6 6 6 6 6 6 6 6 6 6 6 6 6 6 6 6 6	Arkansas	1/15/19	f	26	4-6	.667	0-0	.000	4-5	.800	3	2	5	4	0	3	0	2	12
West Virginia 1/26/19 f 12 1-3 .333 0-0 .000 0-0 .000 3 1 4 5 0 1 2 0 2 at South Carolina 1/29/19 f 10 1-3 .333 0-0 .000 0-0 .000 2 1 3 5 1 0 0 0 2 at Texas A&M 2/2/19 f 27 2-2 1,000 0-0 .000 2 6 8 3 2 0 1 0 4 Missouri 2/5/19 f 30 3-5 .600 0-0 .000 0-2 .000 2 6 8 3 2 0 1 0 4 Florida 2/9/19 f 19 2-5 .400 0-0 .000 2-4 .500 1 2 3 0 2 2 0 6 South Carolina	Alabama	1/19/19	f	29	3-5	.600	0-1	.000	0-0	.000	2	7	9	0	0	0	5	0	6
at South Carolina 1/29/19 f 10 1-3 .333 0-0 .000 0-0 .000 2 1 3 5 1 0 0 0 2 2 1 T T T T T T T T T T T T T T T T T	at Vanderbilt	1/23/19	f	35	3-3	1.000	0-0	.000	0-0	.000	1	4	5	1	0	2	3	0	6
at Texas A&M 2/2/19 f 27 2-2 1.000 0-0 .000 0-0 .000 2 6 8 3 2 0 1 0 4 Missouri 2/5/19 f 30 3-5 .600 0-0 .000 0-2 .000 2 6 8 0 1 1 4 1 6 Florida 2/9/19 f 19 2-5 .400 0-0 .000 2-4 .500 1 2 3 3 0 2 2 0 6 South Carolina 2/13/19 f 20 5-11 .455 0-0 .000 0-0 .000 2 1 3 3 1 0 2 1 10 at Kentucky 2/16/19 Vanderbilt 2/19/19 at LSU 2/23/19 sat Cle Miss 2/27/19 Kentucky 3/2/19 Mississippi State 3/5/19	West Virginia	1/26/19	f	12	1-3	.333	0-0	.000	0-0	.000	3	1	4		0	1	2	0	2
Missouri 2/5/19 f 30 3-5 .600 0-0 .000 0-2 .000 2 6 8 0 1 1 4 1 6 Florida 2/9/19 f 19 2-5 .400 0-0 .000 2-4 .500 1 2 3 3 0 2 2 0 6 South Carolina 2/13/19 f 20 5-11 .455 0-0 .000 0-0 .000 2 1 3 3 1 0 2 1 10 at Kentucky 2/16/19 Vanderbilt 2/19/19 at LSU 2/23/19 at Ole Miss 2/27/19 Kentucky 3/2/19 Mississippi State 3/5/19	at South Carolina	1/29/19	f	10	1-3	.333	0-0	.000	0-0	.000	2	1	3	5	1	0	0	0	2
Florida 2/9/19 f 19 2-5 .400 0-0 .000 2-4 .500 1 2 3 3 0 2 2 0 6 South Carolina 2/13/19 f 20 5-11 .455 0-0 .000 0-0 .000 2 1 3 3 1 0 2 1 10 at Kentucky 2/16/19 Vanderbilt 2/19/19 at LSU 2/23/19 at Ole Miss 2/27/19 Kentucky 3/2/19 Mississippi State 3/5/19	at Texas A&M	2/2/19	f	27	2-2	1.000	0-0	.000	0-0	.000	2	6	8	3	2	0	1	0	4
South Carolina 2/13/19 f 20 5-11 .455 0-0 .000 0-0 .000 2 1 3 3 1 0 2 1 10 at Kentucky 2/16/19 Vanderbilt 2/19/19 at LSU 2/23/19 at Ole Miss 2/27/19 Kentucky 3/2/19 Mississippi State 3/5/19	Missouri	2/5/19	f	30	3-5	.600	0-0	.000	0-2	.000	2	6	8	0	1	1	4	1	6
at Kentucky 2/16/19 Vanderbilt 2/19/19 at LSU 2/23/19 at Cle Miss 2/27/19 Kentucky 3/2/19 Mississippi State 3/5/19	Florida	2/9/19	f	19	2-5	.400	0-0	.000	2-4	.500	1	2	3	3	0	2	2	0	
Vanderbilt 2/19/19 at LSU 2/23/19 at Ole Miss 2/27/19 Kentucky 3/2/19 Mississippi State 3/5/19	South Carolina	2/13/19	f	20	5-11	.455	0-0	.000	0-0	.000	2	1	3	3	1	0	2	1	10
at LSU 2/23/19 at Ole Miss 2/27/19 Kentucky 3/2/19 Mississippi State 3/5/19	at Kentucky	2/16/19																	
at Ole Miss 2/27/19 Kentucky 3/2/19 Mississippi State 3/5/19	Vanderbilt	2/19/19																	
Kentucky 3/2/19 Mississippi State 3/5/19	at LSU	2/23/19																	
Mississippi State 3/5/19	at Ole Miss	2/27/19																	
	Kentucky	3/2/19																	
at Auburn 3/9/19	Mississippi State	3/5/19																	
	at Auburn	3/9/19																	

PRODUCTION TRACKER

	Last Season	This Season	Career
Scored 5+ Points	17	19	51
Scored 10+ Points	7	12	20
Had 5+ Rebounds	17	20	57
Had 10+ Rebounds	5	3	9
Led the Vols in Rebounds	7	4	20
Had a Double-Double	2	3	5
Had Multiple Blocks	17	13	46
Had 4+ Blocks	3	4	10
Led the Vols in Blocks	22	11	53
Had Multiple Steals	6	1	9
Had Multiple Dunks	5	8	14



	GP-GS	Min	Avg	FG-A	Pct	3FG-A	Pct	FT-A	Pct	Off-Def-Rebs	Avg	PF-FO	Ast	TO	Blk	Stl	Pts	Avg
2015-16	32-11	391	12.2	16-37	.432	0-0	.000	21-32	.656	49-52-101	3.2	55-0	2	14	31	5	53	1.7
2016-17	32-23	447	14.0	41-88	.466	1-6	.167	22-44	.500	57-72-129	4.0	53-0	6	15	33	6	105	3.3
2017-18	34-34	690	20.3	77-113	.681	1-1	1.000	37-52	.712	85-104-189	5.6	83-3	11	25	57	19	192	5.6
2018-19	24-24	609	25.4	83-129	.643	2-6	.333	37-58	.638	61-105-166	6.9	59-2	16	32	46	11	205	8.5
ΤΟΤΔΙ	122-92	2137	17 5	217-367	591	4-13	308	117-186	629	252-333-585	48	250-5	35	86	167	41	555	45

U JORDAN BONE



JR Guard | 6-3 | 180 | Recreation and Sport Management Nashville, Tennessee | The Ensworth School



SEASON/CAREER BESTS

POINTS

Season 24 vs. Samford (12/19/18)

Career Same

REBOUNDS

Season 6 (2x), last vs. Kansas (11/23/18) Career 8 at Mississippi State (2/4/17)

ASSISTS

Season 11 vs. Samford (12/19/18)

Career Same

BLOCKS

Season 1(4x), last at South Carolina (1/29/19) Career 1(6x), last at South Carolina (1/29/19)

STEALS

Season 2 (4x), last vs. Arkansas (1/15/19) Career 3 (3x) last vs. Presbyterian (11/10/17)

MINUTES

Season 40 vs. Kansas (11/23/18)

Career Same

FIELD GOALS MADE

Season 11 vs. Samford (12/19/18)

Career Same

FIELD GOALS ATTEMPTED

Season 16 vs. Samford (12/19/18)

Career 16 (2x), last vs. Samford (12/19/18)

3-PT. FIELD GOALS MADE

Season 4 at Texas A&M (2/2/19)

Career 4 (3x), last at Texas A&M (2/2/19)

3-PT. FIELD GOALS ATTEMPTED

Season 7 vs. Louisiana (11/9/18)

Career Same

FREE THROWS MADE

Season 11 at Memphis (12/15/18)

Career Same

FREE THROWS ATTEMPTED

Season 12 at Memphis (12/15/18)

Career Same

@JORDANBONE23

- Bob Cousy Award finalist ranks 11th in the country and leads the SEC in assists per game (6.5 apg) and 15th/2nd in assist/turnover ratio (3.1) on the season
- His career assist/turnover ratio stands at 2.75 (program record is 2.20 by Jon Higgins)
- Joined Tyrone Beaman (1982-83) and Rodney Woods (1974-75) as only the third Vol ever to have three points/assists double-doubles in a season
- Became just the third Vol ever to record at least 20 points and 11 assists in a game, joining All-American Allan Houston (1990) and All-SEC First Team honoree Tony Harris (2000)
- Named SEC co-Player of the Week after 18.5 points, 9.5 assists and 5.0 rebounds per game while shooting 70 percent from the floor and 78 percent from beyond the arc in UT's two road wins at South Carolina and Texas A&M
- According to Rick Barnes, Bone's speed is "elite" and is on par with that of former Barnes pupil and National Player of the Year T.J. Ford
- His oldest brother, Josh Bone, lettered for the Vols from 2009-11, was a contributor on Tennessee's 2010 Elite Eight team and now serves as the video coordinator at Tennessee State; Both were on UT's No. 1-ranked teams

2018-19 GAME-BY-GAME STATS

OPPONENT	DATE	St	MIN	FG-FGA	PCT	3FG-FGA	PCT	FT-FTA	PCT	OFF	DEF	TOT	PF	Α	T/O	BLK	STL	PTS
Lenoir-Rhyne	11/06/18	g	26	8-12	.667	0-2	.000	2-2	1.000	0	6	6	0	3	1	0	2	18
Louisiana	11/09/18	g	28	4-13	.308	2-7	.286	0-0	.000	0	2	2	3	8	3	0	0	10
Georgia Tech	11/13/18	g	34	5-11	.455	0-2	.000	5-8	.625	0	1	1	0	1	3	0	2	15
vs. Louisville	11/21/18	g	29	4-11	.364	1-4	.250	2-2	1.000	0	2	2	2	6	1	1	1	11
vs. #2 Kansas	11/23/18	g	40	6-10	.600	2-3	.667	2-2	1.000	2	4	6	1	5	1	1	1	16
Eastern Kentucky	11/28/18	g	29	6-15	.400	0-6	.000	2-3	.667	0	2	2	3	7	2	0	0	14
Texas A&M-CC	12/2/18	g	33	1-6	.167	1-3	.333	4-4	1.000	0	2	2	1	10	1	0	2	7
vs. #1 Gonzaga	12/9/18	g	36	2-13	.154	1-6	.167	0-0	.000	1	1	2	0	9	3	0	0	5
at Memphis	12/15/18	g	30	3-8	.375	0-3	.000	11-12	.917	1	0	1	3	3	5	0	0	17
Samford	12/19/18	g	37	11-16	.688	2-4	.500	0-0	.000	1	0	1	1	11	2	0	0	24
Wake Forest	12/22/18	g	34	8-15	.533	1-4	.250	1-2	.500	1	3	4	3	5	1	0	0	18
Tennessee Tech	12/29/18	g	26	6-11	.545	1-2	.500	3-3	1.000	0	0	0	0	10	1	0	0	16
Georgia	1/5/19	g	28	4-10	.400	1-4	.250	2-2	1.000	1	1	2	1	5	1	0	1	11
at Missouri	1/8/19	g	35	5-10	.500	2-5	.400	5-6	.833	1	4	5	0	5	0	1	1	17
at Florida	1/12/19	g	37	3-8	.375	2-5	.400	0-0	.000	1	4	5	2	5	2	0	1	8
Arkansas	1/15/19	g	30	2-10	.200	0-1	.000	4-4	1.000	1	1	2	1	8	2	0	2	8
Alabama	1/19/19	g	31	5-10	.500	0-1	.000	0-1	.000	0	2	2	1	7	1	0	0	10
at Vanderbilt	1/23/19	g	36	5-10	.500	2-3	.667	2-3	.667	1	1	2	2	7	0	0	1	14
West Virginia	1/26/19	g	33	4-9	.444	0-1	.000	1-1	1.000	0	5	5	0	5	4	0	1	9
at South Carolina	1/29/19	g	36	7-13	.538	3-5	.600	2-2	1.000	0	5	5	0	9	3	1	0	19
at Texas A&M	2/2/19	g	34	7-7	1.000	4-4	1.000	0-0	.000	0	5	5	2	10	2	0	0	18
Missouri	2/5/19	g	34	5-13	.385	1-4	.250	0-2	.000	0	4	4	3	7	3	0	1	11
Florida	2/9/19	g	30	5-11	.455	0-3	.000	0-0	.000	1	4	5	1	5	4	0	0	10
South Carolina	2/13/19	g	31	3-7	.429	0-3	.000	4-4	1.000	0	5	5	0	6	4	0	0	10
at Kentucky	2/16/19																	
Vanderbilt	2/19/19																	
at LSU	2/23/19																	
at Ole Miss	2/27/19																	
Kentucky	3/2/19																	
Mississippi State	3/5/19																	
at Auburn	3/9/19																	

PRODUCTION TRACKER

	Last Season	This Season	Career
Scored 10+ Points	11	19	35
Scored 15+ Points	4	10	17
Scored 20+ Points	1	1	4
Led the Vols in Scoring	3	2	9
Had 5+ Assists	8	21	35
Had 10+ Assists	0	4	4
Led the Vols in Assists	20	19	47
Had Multiple Steals	6	4	14
Led the Vols in Steals	6	2	12
Made Multiple 3-Pointers	9	8	20
Had a Positive Assist/TO Ratio	29	22	66



	GP-GS	Min	Avg	FG-A	Pct	3FG-A	Pct	FT-A	Pct	Off-Def-Rebs	Avg	PF-FO	Ast	TO	Blk	Stl	Pts	Avg
2016-17	23-17	450	19.6	61-164	.372	14-46	.304	30-39	.769	6-33-39	1.7	29-0	66	32	0	12	166	7.2
2017-18	35-33	810	23.1	92-235	.391	27-71	.380	46-56	.821	8-64-72	2.1	40-0	124	44	2	26	257	7.3
2018-19	24-24	777	32.4	119-259	.459	26-85	.306	52-63	.825	12-64-76	3.2	30-0	157	50	4	16	316	13.2
TOTAL	82-74	2037	24.8	272-658	.413	67-202	.332	128-158	.810	26-161-187	2.3	99-0	347	126	6	54	739	9.0

23 JORDAN BOWDEN



JR Guard | 6-5 | 193 | Africana Studies Knoxville, Tennessee | 22 Feet Academy (S.C.)



SEASON/CAREER BESTS

POINTS

Season 20 (2x), last at Missouri (1/8/19) Career 21 (2x), last vs. Furman (12/20/17)

REBOUNDS

Season 11 vs. Georgia Tech (11/13/18) Career Same

ASSISTS

Season 6 (3x), last vs. Tennessee Tech (12/29/18) Career 7 vs. Georgia (3/3/18)

BLOCKS

Season 1 (5x), last at Texas A&M (2/2/19) Career 2 (2x), last vs. Ole Miss (2/3/18)

STEALS

Season 2 (3x), last at Florida (1/12/19) Career 3 (8x), last vs. Loyola-Chicago (3/17/18)

MINUTES

Season 37 vs. Georgia Tech (11/13/18) Career 37 (2x), last vs. Georgia Tech (11/13/18)

FIELD GOALS MADE

Season 8 vs. Georgia (1/5/19) Career Same

FIELD GOALS ATTEMPTED

Season 13 (3x), last vs. South Carolina (2/13/19) Career 16 at Ole Miss (1/17/17)

3-PT. FIELD GOALS MADE

Season 5 vs. Arkansas (1/15/19) Career 5 (4x), last vs. Arkansas (1/15/19)

3-PT. FIELD GOALS ATTEMPTED

Season 7 (2x), last at Texas A&M (2/2/19) Career 10 (2x), last vs. South Carolina (2/13/18)

FREE THROWS MADE

Season 7 at Memphis (12/15/18) Career 8 vs. Lipscomb (12/9/17)

FREE THROWS ATTEMPTED

Season 8 at Memphis (12/15/18) Career 9 (3x), last vs. Furman (12/20/17)

@JORDYBOW3

- 2019 SEC Sixth Man of the Year candidate ranks third in the league in field-goal percentage (.561), third in free-throw percentage (.897) and 10th in scoring (15.4 ppg) during SEC play
- According to Basketball Reference, he ranks 10th in the country and third in the SEC in offensive rating (131.0)
- Tennessee is 15-0 this season when he has scored at least 10 points
- Knocked down at least three 3-pointers in five games this season; Second on the team in made threes with 34
- Became the first Vol in the last 35 years to score 20 points in back-to-back games to begin SEC play while coming off the bench (20 vs. Georgia, 1/5/19, & 20 at Missouri, 1/8/19)
- Dropped 16 points behind four 3-pointers in win over South Carolina (2/13) at home
- Played excellent defense and knocked down three 3-pointers in the second half to help lift the Vols to a win over No. 1 Gonzaga (12/9); finished with 11 points and four assists
- Joined teammates Lamonté Turner and Admiral Schofield as one of three Vols to make at least 50 3-pointers last season (51); they became the first UT trio to accomplish that feat since the 1999-2000 season
- Constantly smiling and joking, he is one of the funniest players on the team

2018-19 GAME-BY-GAME STATS

Lenoisriana 11/06/18 g 29 3-8 3.75 3-5 6.600 2-2 1.000 1 1 2 4 6 0 1 0 11 Louisiana 11/09/18 g 31 3-6 5.500 3-5 6.600 1-1 1.000 0 2 2 1 4 1 0 0 10 Georgia Tech 11/13/18 g 37 1-6 1.167 1-2 5.500 3-5 6.600 1-1 1.000 0 2 2 3 2 1 0 1 vs. Louisville 11/21/18 g 23 2-3 6.667 0-1 0.000 0-0 0.000 0 2 2 3 2 0 0 1 1 vs. #2 Kansas 11/23/18 g 35 2-6 3.333 0-3 0.000 0-0 0.000 1 3 4 3 1 2 1 0 4 Eastern Kentucky 11/28/18 20 3-7 4.29 1-5 2.200 0-0 0.000 0 1 1 2 1 2 0 0 0 Texas A&M-CC 12/2/18 24 4-6 6.667 1-2 5.500 5-5 1.00 1 1 0 4 0 0 0 1 at Memphis 12/15/18 34 2-6 3.333 1-4 2.500 7-8 8.75 1 4 5 3 6 2 0 0 1 at Memphis 12/15/18 34 2-6 3.333 1-4 2.500 7-8 8.75 1 4 5 3 6 2 0 0 1 Ennessee Tech 12/29/18 23 2-7 2.86 1-5 2.000 1-2 5.500 0 3 3 4 2 0 0 0 0 Tennessee Tech 12/29/18 21 0-6 0.000 0-1 0.000 6-6 1.000 0 1 1 0 0 1 1 0 2 at Kissouri 1/8/19 23 8-13 6.615 1-4 2.500 3-3 1.000 1 2 3 1 2 1 1 0 20 at Kissouri 1/8/19 24 6-7 8.57 5-6 8.33 2-2 0.000 0 1 1 3 1 1 0 1 19 Alabama 1/19/19 27 5-7 7.14 2-3 6.667 0-1 0.000 2 2 4 2 4 1 0 1 10 at Texas A&M 2/2/19 31 7-13 5.58 2-7 2.86 0-0 0.000 0 2 2 4 2 4 1 0 1 10 at South Carolina 2/5/19 28 6-13 4.61 4-6 6.667 0-0 0.000 2 2 4 1 1 1 0 1 10 at Kentucky 2/16/19 27 3-7 3.40 3.40 4-6 6.667 3-667 3-667 3-47 3.50 3-47 3.50 3-47 3.50 3-47 3.50 3-47 3.50 3-47 3.50 3-47 3.50 3-47 3.50 3-47 3.50 3-47 3.50 3-47 3.50 3-47 3.50 3-47	OPPONENT	DATE	St	MIN	FG-FGA	PCT	3FG-FGA	PCT	FT-FTA	PCT	OFF	DEF	TOT	PF	Α	T/O	BLK	STL	PTS
Georgia Tech 11/13/18 g 37 1-6 .167 1-2 .500 2-2 1.000 1 10 11 3 2 1 0 1 5 ys. Louisville 11/21/18 g 23 2-3 .667 0-1 .000 0-0 .000 0 2 2 2 3 2 0 0 0 1 4 vs. #2 Kansas 11/23/18 g 35 2-6 .333 0-3 .000 0-0 .000 1 3 4 3 1 2 1 0 4 Eastern Kentucky 11/28/18 20 3-7 .429 1-5 .200 0-0 .000 0 1 1 2 1 2 1 2 0 0 7 Texas A&M-CC 12/21/18 24 4-6 .667 1-2 .500 5-5 1.00 1 3 4 1 1 1 1 0 2 14 vs. #1 Gonzaga 12/9/18 30 4-10 .400 3-7 .429 0-0 .000 0 1 1 1 0 1 1 0 4 0 0 0 1 1 at Memphis 12/15/18 34 2-6 .333 1-4 .250 7-8 .875 1 4 5 3 6 2 0 0 1 2 Samford 12/19/18 23 2-7 .286 1-5 .200 1-2 .500 0 3 3 4 3 2 0 1 6 Wake Forest 12/22/18 24 0-1 .000 0-1 .000 6-6 1.000 0 3 3 4 2 0 0 0 6 Tennessee Tech 12/29/18 21 0-6 .000 0-1 .000 5-6 .833 2 4 6 3 6 1 0 2 5 Georgia 17/5/19 23 8-13 .615 1-4 .250 3-3 1.000 1 2 3 1 2 1 1 0 2 2 at Hissouri 17/8/19 29 5-11 .455 1-3 .333 0-4 .000 6-6 1.000 0 1 1 0 0 1 1 1 0 0 0 1 1 1 0 0 2 1 1 2 0 1 1 0 0 1 1 1 0 0 1 1 1 0 0 1 1 1 0 0 1 1 1 1 0 0 1 1 1 0 0 1 1 1 1 0 0 1	Lenoir-Rhyne	11/06/18	g			.375	3-5	.600	2-2	1.000	1	1	2	4	6		1	0	
vs. Louisville 11/21/18 g 23 2-3 .667 O-1 .000 O-0 .000 O 2 2 3 2 0 0 1 4 vs. #2 Kansas 11/23/18 g 35 2-6 .333 O-3 .000 O-0 .000 1 3 4 3 1 2 1 0 4 Eastern Kentucky 11/28/18 20 3-7 .429 1-5 .200 0-0 .000 0 1 1 2 1 0 4 Texas A&M-CC 12/2/18 24 4-6 .667 1-2 .500 5-5 1.00 1 3 4 1 1 0 2 1 4 1 1 0 2 0			g								0	_							
vs. #2 Kansas 11/23/18 g 35 2-6 .333 0-3 .000 0-0 .000 1 3 4 3 1 2 1 0 4 Eastern Kentucky 11/28/18 20 3-7 .429 1-5 .200 0-0 .000 0 1 1 2 1 2 0 0 7 7 Texas A&M-CC 12/2/18 24 4-6 .667 1-2 .500 5-5 1.00 1 3 4 1 1 1 0 2 1 2 0 0 7 7 Texas A&M-CC 12/2/18 30 4-10 .400 3-7 .429 0-0 .000 0 1 1 0 4 0 0 0 0 11 at Memphis 12/15/18 30 4-10 .400 3-7 .429 0-0 .000 0 1 1 0 4 5 3 6 2 0 0 12 at Memphis 12/15/18 34 2-6 .333 1-4 .250 7-8 .875 1 4 5 3 6 2 0 0 12 Samford 12/19/18 23 2-7 .286 1-5 .200 1-2 .500 0 3 3 4 4 3 2 0 1 6 Wake Forest 12/22/18 24 0-1 .000 0 0-1 .000 6-6 1.000 0 3 3 4 2 0 0 0 6 6 Tennessee Tech 12/29/18 21 0-6 .000 0-1 .000 5-6 .833 2 4 6 3 6 1 0 2 5 5 6 Corgia 1/5/19 23 8-13 .615 1-4 .250 3-3 .1000 1 2 3 1 2 1 1 0 2 0 at Missouri 1/8/19 26 7-12 .583 0-4 .000 6-6 1.000 0 1 2 3 1 2 1 1 0 2 0 at Florida 1/12/19 29 5-11 .455 1-3 .333 6-7 .857 1 1 2 0 1 2 0 2 17 Arkansas 1/15/19 24 6-7 .857 5-6 .833 2-2 .1000 0 1 1 3 1 1 0 1 19 West Virginia 1/26/19 26 6-12 .500 2-4 .500 1-1 1.000 0 1 1 3 3 2 1 0 1 15 at South Carolina 1/29/19 29 3-5 .600 0 2-2 .866 0-0 .000 0 2 2 4 2 4 1 0 1 16 Missouri 2/5/19 29 3-5 .600 0-2 .000 6-6 1.000 1 5 6 0 0 0 0 0 1 1 1 0 1 15 florida 2/3/19 28 4-6 .667 2-3 .667 0-1 .000 2 2 4 1 1 1 0 0 1 16 Missouri 2/5/19 29 3-5 .600 0-2 .000 6-6 1.000 1 5 6 0 0 0 0 1 1 1 0 1 16 Missouri 2/5/19 29 3-5 .600 0-2 .000 6-6 1.000 1 5 6 0 0 0 0 0 1 12 Florida 2/3/19 28 4-6 .667 2-3 .667 0-0 .000 2 2 4 1 1 1 1 0 1 16 Missouri 2/5/19 29 3-5 .600 0-2 .000 6-6 1.000 1 5 6 0 0 0 0 0 1 12 Florida 2/3/19 28 4-6 .667 2-3 .667 0-0 .000 2 2 4 1 1 1 1 0 1 16 Missouri 2/5/19 29 3-5 .600 0-2 .000 6-6 1.000 1 5 6 0 0 0 0 0 1 12 Florida 2/3/19 28 4-6 .667 2-3 .667 0-0 .000 2 2 4 1 1 1 1 0 1 16 Missouri 2/5/19 29 3-5 .600 0-2 .000 6-6 .000 1 5 5 6 0 0 0 0 0 1 12 Florida 2/3/19 28 4-6 .667 2-3 .667 0-0 .000 2 2 4 1 1 1 1 0 1 16 Missouri 2/5/19 29 3-5 .600 0-2 .000 6-6 .000 1 5 5 6 0 0 0 0 0 1 12 Florida 2/3/19 28 4-6 .667 2-3 .667 0-0 .000 2 2 4 1 1 1 1 0 1 16	Georgia Tech	11/13/18	g	37	1-6	.167	1-2	.500	2-2	1.000	1	10	11	-	2	1	0	1	
Eastern Kentucky 11/28/18 20 3-7 429 1-5 200 0-0 0.000 0 1 1 2 1 2 0 0 7 Texas A&M-CC 12/2/18 24 4-6 6.667 1-2 5.00 5-5 1.00 1 3 4 1 1 1 1 0 2 14 vs. #I Gonzaga 12/9/18 30 4-10 4.00 3-7 4.29 0-0 0.000 0 1 1 0 4 0 0 0 11 at Memphis 12/15/18 34 2-6 3.33 1-4 2.50 7-8 8.75 1 4 5 3 6 2 0 0 12 Samford 12/19/18 23 2-7 286 1-5 200 1-2 500 0 3 3 4 3 2 0 1 6 Wake Forest 12/22/18 24 0-1 0.00 0-1 0.000 6-6 1.000 0 3 3 4 2 0 0 0 6 Tennessee Tech 12/29/18 21 0-6 0.00 0-1 0.000 5-6 8.33 2 4 6 3 6 1 0 2 5 Georgia 1/5/19 23 8-13 615 1-4 250 3-3 1.000 1 2 3 1 2 1 1 0 0 20 at Missouri 1/8/19 26 7-12 5.83 0-4 0.000 6-6 1.000 0 1 1 0 0 0 1 1 0 0 0 1 1 2 0 0 at Florida 1/12/19 29 5-11 455 1-3 333 6-7 8.57 1 1 2 0 1 2 0 2 2 7 Arkansas 1/15/19 24 6-7 8.57 5-6 8.33 2-2 1.000 0 1 1 3 1 1 0 1 12 at Vanderbilt 1/23/19 31 4-11 3.63 1-3 333 0-0 0.000 0 1 1 3 2 1 0 1 10 Mest Virginia 1/26/19 26 6-12 5.00 2-4 5.00 1 1 0.000 0 1 1 3 2 1 0 1 15 Missouri 2/5/19 29 3-5 6.600 0-2 0.000 6-6 1.000 0 1 5 6 0 0 0 0 0 1 12 at Texas A&M 2/2/19 31 7-13 5.538 2-7 2.86 0-0 0.000 0 2 2 0 4 0 1 1 16 Missouri 2/5/19 29 3-5 6.00 0-2 0.000 6-6 1.000 1 5 6 0 0 0 0 0 1 1 1 16 Missouri 2/5/19 29 3-5 6.00 0-2 0.000 6-6 1.000 1 5 6 0 0 0 0 0 1 12 At Mentucky 2/16/19 Vanderbilt 2/19/19	vs. Louisville	11/21/18	g	23	2-3		0-1	.000	0-0	.000	0		2		2	0	0	1	
Texas A&M-CC 12/2/18 24 4-6 .667 1-2 .500 5-5 1.00 1 3 4 1 1 1 1 0 2 14 vs. #1 Gonzaga 12/9/18 30 4-10 .400 3-7 .429 0-0 .000 0 1 1 0 0 4 0 0 0 0 11 at Memphis 12/15/18 34 2-6 .333 1-4 .250 7-8 .875 1 4 5 3 6 2 0 0 12 Samford 12/19/18 23 2-7 .286 1-5 .200 1-2 .500 0 3 3 4 3 2 0 1 6 Wake Forest 12/22/18 24 0-1 .000 0-1 .000 6-6 1.000 0 3 3 4 2 0 0 0 6 Tennessee Tech 12/29/18 21 0-6 .000 0-1 .000 6-6 1.000 0 3 3 4 2 0 0 0 6 Tennessee Tech 12/29/18 21 0-6 .000 0-1 .000 5-6 .833 2 4 6 3 6 1 0 2 5 Georgia 1/5/19 23 8-13 .615 1-4 .250 3-3 1.000 1 2 3 1 2 1 1 0 0 2 5 Georgia 1/5/19 25 8-13 .615 1-4 .250 3-3 1.000 1 2 3 1 2 1 1 0 0 20 at Missouri 1/8/19 29 5-11 .455 1-3 .333 6-7 .857 1 1 2 0 1 1 0 0 1 1 1 20 at Florida 1/12/19 29 5-11 .455 1-3 .333 6-7 .857 1 1 2 0 1 1 2 0 2 17 Arkansas 1/15/19 24 6-7 .857 5-6 .833 2-2 1.000 0 1 1 3 1 1 0 1 19 Alabama 1/19/19 27 5-7 .714 2-3 .667 0-1 .000 2 2 4 2 4 1 0 1 12 at Vanderbilt 1/23/19 31 4-11 .363 1-3 .333 0-0 .000 0 4 4 3 3 2 0 0 1 1 9 West Virginia 1/26/19 26 6-12 .500 2-4 .500 1-1 1.000 0 1 5 6 0 0 0 0 1 12 5 6 0 0 0 0 1 12 6 Missouri 2/5/19 29 3-5 .600 0-2 .000 6-6 1.000 1 5 6 0 0 0 0 0 1 1 2 5 1 1 1 1 1 1 1 1 1 1 1 1 1 1 1 1	vs. #2 Kansas	, ., .	g												1		1	-	
vs. #1 Gonzaga 12/9/18 30 4-10 .400 3-7 .429 0-0 .000 0 1 1 0 4 0 0 0 11 at Memphis 12/15/18 34 2-6 .333 1-4 .250 7-8 .875 1 4 5 3 6 2 0 0 12 Samford 12/19/18 23 2-7 .286 1-5 .200 1-2 .500 0 3 3 4 3 2 0 1 6 Ennessee Tech 12/29/18 24 0-1 .000 0-1 .000 6-6 1.000 0 3 3 4 2 0 0 0 6 Ennessee Tech 12/29/18 21 0-6 .000 0-1 .000 5-6 .833 2 4 6 3 6 1 0 2 5 Ennessee Tech 12/29/18 21 0-6 .000 0-1 .000 5-6 .833 2 4 6 3 6 1 0 2 5 Ennessee Tech 12/29/18 21 0-6 .000 0-1 .000 5-6 .833 2 4 6 3 6 1 0 2 5 Ennessee Tech 12/29/18 23 8-13 .615 1-4 .250 3-3 1.000 1 2 3 1 2 1 1 0 20 at Missouri 1/8/19 26 7-12 .583 0-4 .000 6-6 1.000 0 1 1 0 0 1 1 1 0 20 at Hissouri 1/8/19 29 5-11 .455 1-3 .333 6-7 .857 1 1 2 0 1 2 0 1 2 0 2 17 Arkansas 1/15/19 24 6-7 .857 5-6 .833 2-2 1.000 0 1 1 3 1 1 0 1 19 Alabama 1/19/19 27 5-7 .714 2-3 .667 0-1 .000 2 2 4 2 4 1 0 1 12 at Vanderbilt 1/23/19 31 4-11 .363 1-3 .333 0-0 .000 0 1 1 3 3 2 1 0 1 15 at South Carolina 1/29/19 29 3-5 .600 0-2 .000 6-6 1.000 0 1 5 6 0 0 0 0 0 1 12 End South Carolina 1/29/19 29 3-5 .600 0-2 .000 6-6 1.000 0 1 5 6 0 0 0 0 0 1 12 End South Carolina 2/3/19 28 4-6 .667 2-3 .667 0-0 .000 2 2 4 4 1 1 1 1 0 1 16 End Kentucky 2/16/19 28 6-13 .461 4-6 .667 0-0 .000 2 2 4 4 1 1 1 1 0 1 16 End Kentucky 2/16/19 27 End South Carolina 2/13/19 28 6-13 .461 4-6 .667 0-0 .000 2 2 4 4 1 1 1 1 0 1 16	Eastern Kentucky	11/28/18		20	3-7		1-5	.200	0-0	.000	0	1	1	2	1	2	0	0	
at Memphis 12/15/18 34 2-6 .333 1-4 .250 7-8 .875 1 4 5 3 6 2 0 0 12 Samford 12/19/18 23 2-7 .286 1-5 .200 1-2 .500 0 3 3 4 3 2 0 1 6 Wake Forest 12/22/18 24 0-1 .000 0-1 .000 6-6 1.000 0 3 3 4 2 0 0 0 6 6 Make Forest 12/29/18 21 0-6 .000 0-1 .000 6-6 1.000 0 3 3 4 2 0 0 0 6 6 Georgia 17/5/19 23 8-13 .615 1-4 .250 3-3 1.000 1 2 3 1 2 1 1 0 2 5 Georgia 17/5/19 23 8-13 .615 1-4 .250 3-3 1.000 1 2 3 1 2 1 1 0 2 2 5 Georgia 17/5/19 29 5-11 .455 1-3 .333 6-7 .857 1 1 2 0 1 1 0 0 1 1 1 1 0 0 2 1 1 1 0 2 0 1 1 1 1	Texas A&M-CC			24	4-6	.667	1-2	.500	5-5	1.00	1	3	4	1	1	1	0	2	
Samford 12/19/18 23 2-7 .286 1-5 .200 1-2 .500 0 3 3 4 3 2 0 1 6 Wake Forest 12/22/18 24 0-1 .000 0-1 .000 6-6 1.000 0 3 3 4 2 0 0 0 6 Tennessee Tech 12/29/18 21 0-6 .000 0-1 .000 5-6 .833 2 4 6 3 6 1 0 2 5 Georgia 1/5/19 23 8-13 .615 1-4 .250 3-3 1.000 1 1 0 0 1 1 0 0 1 1 0 0 1 1 0 0 1 1 0 0 1 1 0 0 1 1 2 0 1 2 0 2 1 1	vs. #1 Gonzaga				4-10		3-7				0	1	1	-	4	-	0	0	
Wake Forest 12/22/18 24 0-1 .000 0-1 .000 6-6 1.000 0 3 3 4 2 0 0 0 6 Tennessee Tech 12/29/18 21 0-6 .000 0-1 .000 5-6 .833 2 4 6 3 6 1 0 2 5 Georgia 1/5/19 23 8-13 .615 1-4 .250 3-3 1.000 1 2 3 1 2 1 1 0 20 at Missouri 1/8/19 26 7-12 .583 0-4 .000 6-6 1.000 0 1 1 0 0 1 1 0 0 1 1 0 0 1 1 2 0 1 2 0 1 1 0 0 1 1 0 0 1 1 2 0 2 1	at Memphis	12/15/18			2-6		1-4	.250	7-8	.875	1	4	-	3	6	2	0	0	
Tennessee Tech 12/29/18 21 0-6 .000 0-1 .000 5-6 .833 2 4 6 3 6 1 0 2 5 Georgia V/5/19 23 8-13 615 1-4 250 3-3 1,000 1 2 3 1 2 1 1 0 20 at Missouri 1/8/19 26 7-12 .583 0-4 .000 6-6 1.000 0 1 1 0 0 1 1 0 0 1 1 0 0 1 1 0 0 1 1 0 0 1 1 0 0 1 1 0 0 1 1 0 0 1 1 0 0 1 1 3 1 1 0 1 1 3 1 1 0 1 1 3 1 1 0	Samford	12/19/18		23	2-7	.286	1-5	.200	1-2	.500	0			4		2	0	1	
Georgia 1/5/19 23 8-13 .615 1-4 .250 3-3 1.000 1 2 3 1 2 1 1 0 20 at Hissouri 1/8/19 26 7-12 .583 0-4 .000 6-6 1.000 0 1 1 0 0 1 1 0 0 1 1 0 0 1 1 0 0 1 1 0 0 1 1 0 0 1 1 0 0 1 1 0 0 1 1 0 0 1 1 0 0 1 1 0 0 1 1 0 0 1 1 2 0 1 2 0 1 2 0 1 1 2 0 1 1 2 0 1 1 2 0 1 1 2 0 1 </td <td>Wake Forest</td> <td>12/22/18</td> <td></td> <td></td> <td></td> <td></td> <td>0-1</td> <td>.000</td> <td></td> <td>1.000</td> <td>0</td> <td>3</td> <td>3</td> <td></td> <td>2</td> <td>0</td> <td>0</td> <td>-</td> <td></td>	Wake Forest	12/22/18					0-1	.000		1.000	0	3	3		2	0	0	-	
at Missouri 1/8/19 26 7-12 .583 0-4 .000 6-6 1.000 0 1 1 0 0 0 1 1 0 20 at Florida 1/12/19 29 5-11 .455 1-3 .333 6-7 .857 1 1 2 0 1 2 0 2 17 Arkansas 1/15/19 24 6-7 .857 5-6 .833 2-2 1.000 0 1 1 3 1 1 0 1 19 Alabama 1/19/19 27 5-7 .714 2-3 .6667 0-1 .000 2 2 4 2 4 1 0 1 12 at Vanderbilt 1/23/19 31 4-11 .363 1-3 .333 0-0 .000 0 4 4 3 2 0 0 1 9 West Virginia 1/26/19 26 6-12 .500 2-4 .500 1-1 1.000 0 1 1 3 2 1 0 1 15 at South Carolina 1/29/19 31 7-13 .538 2-7 .286 0-0 .000 0 2 2 0 4 0 1 1 1 6 Missouri 2/5/19 29 3-5 .600 0-2 .000 6-6 1.000 1 5 6 0 0 0 0 1 1 1 6 Missouri 2/5/19 28 4-6 .667 2-3 .667 3-4 .750 1 4 5 1 2 1 0 1 13 South Carolina 2/13/19 28 6-13 .461 4-6 .667 0-0 .000 2 2 4 1 1 1 0 1 16 at Kentucky 2/16/19 Vanderbilt 2/19/19	Tennessee Tech	, ,,					0-1		5-6		2	4	-	3	-	1	0	2	
at Florida 1/12/19 29 5-11 .455 1-3 .333 6-7 .857 1 1 2 0 1 2 0 2 17 Arkansas 1/15/19 24 6-7 .857 5-6 .833 2-2 1.000 0 1 1 3 1 1 0 1 19 Alabama 1/19/19 27 5-7 .714 2-3 .667 0-1 .000 2 2 4 2 4 1 0 1 12 at Vanderbilt 1/23/19 31 4-11 .363 1-3 .333 0-0 .000 0 4 4 3 2 0 0 1 9 West Virginia 1/26/19 26 6-12 .500 2-4 .500 1-1 1.000 0 1 1 3 2 1 0 1 15 at Texas A&M 2/2/19 31 7-13 .538 2-7 .286 0-0 .000 0 2 2 0 4 0 1 1 1 6 Missouri 2/5/19 29 3-5 .600 0-2 .000 6-6 1.000 1 5 6 0 0 0 0 1 1 1 6 Missouri 2/5/19 28 4-6 .667 2-3 .667 3-4 .750 1 4 5 1 2 1 0 1 13 South Carolina 2/13/19 28 6-13 .461 4-6 .667 0-0 .000 2 2 4 1 1 1 0 1 16 at Kentucky 2/16/19 Vanderbilt 2/19/19	Georgia				8-13		1-4	.250	3-3	1.000	1	2	3	1	2	1	1	0	
Arkansas 1/15/19 24 6-7 .857 5-6 .833 2-2 1.000 0 1 1 3 1 1 0 1 19 Alabama 1/19/19 27 5-7 .714 2-3 .667 0-1 .000 2 2 4 4 2 4 1 0 1 12 at Vanderbilt 1/23/19 31 4-11 .363 1-3 .333 0-0 .000 0 4 4 3 2 0 0 1 9 West Virginia 1/26/19 26 6-12 .500 2-4 .500 1-1 1.000 0 1 1 3 2 1 0 1 15 at South Carolina 1/29/19 31 7-13 .538 2-7 .286 0-0 .000 0 2 2 0 4 0 1 1 16 Missouri 2/5/19 29 3-5 .600 0-2 .000 6-6 1.000 1 5 6 0 0 0 0 1 1 16 Missouri 2/5/19 28 4-6 .667 2-3 .667 3-4 .750 1 4 5 1 2 1 0 1 13 South Carolina 2/13/19 28 6-13 .461 4-6 .667 0-0 .000 2 2 4 1 1 1 0 1 16 at Kentucky 2/16/19 Vanderbilt 2/19/19	at Missouri	1/8/19		26	7-12	.583	0-4	.000	6-6	1.000	0	1	1	0	0	1	1	1	
Alabama 1/19/19 27 5-7 .714 2-3 .667 0-1 .000 2 2 4 2 4 1 0 1 12 at Vanderbilt 1/23/19 31 4-11 .363 1-3 .333 0-0 .000 0 4 4 3 2 0 0 1 9 West Virginia 1/26/19 26 6-12 .500 2-4 .500 1-1 1.000 0 1 1 3 2 1 0 1 15 at South Carolina 1/29/19 31 7-13 .538 2-7 .286 0-0 .000 0 2 2 0 4 0 1 1 16 Missouri 2/5/19 29 3-5 .600 0-2 .000 6-6 1.000 1 5 6 0 0 0 1 12 Florida 2/9/19 28 <	at Florida	, , .		29	5-11	.455	1-3	.333	6-7	.857	1	1	2		1	2	0	2	
at Vanderbilt 1/23/19 31 4-11 .363 1-3 .333 0-0 .000 0 4 4 3 2 0 0 1 9 West Virginia 1/26/19 26 6-12 .500 2-4 .500 1-1 1.000 0 1 1 3 2 1 0 1 15 at South Carolina 1/29/19 31 7-13 .538 2-7 .286 0-0 .000 0 2 2 0 4 0 1 1 16 Missouri 2/5/19 29 3-5 .600 0-2 .000 6-6 1.000 1 5 6 0 0 0 0 1 12 Florida 2/9/19 28 4-6 .667 2-3 .667 3-4 .750 1 4 5 1 2 1 0 1 13 South Carolina 2/13/19 28 6-13 .461 4-6 .667 0-0 .000 2 2 4 1 1 1 0 1 16 at Kentucky 2/16/19 Vanderbilt 2/19/19	Arkansas			24	6-7		5-6	.833	2-2	1.000	0	1	1	-	1	1	0	1	
West Virginia 1/26/19 26 6-12 .500 2-4 .500 1-1 1.000 0 1 1 3 2 1 0 1 15 at South Carolina 1/29/19 31 7-13 .538 2-7 .286 0-0 .000 0 2 2 0 4 0 1 1 16 Missouri 2/5/19 29 3-5 .600 0-2 .000 6-6 1.000 1 5 6 0 0 0 0 1 12 Florida 2/9/19 28 4-6 .667 2-3 .667 3-4 .750 1 4 5 1 2 1 0 1 13 South Carolina 2/13/19 28 6-13 .461 4-6 .667 0-0 .000 2 2 4 1 1 0 1 16 At Kentucky 2/16/19 2/16/19 <td></td> <td>, ., .</td> <td></td>		, ., .																	
at South Carolina 1/29/19 31 7-13 .538 2-7 .286 0-0 .000 0 2 2 0 0 4 0 1 1 16 Missouri 2/5/19 29 3-5 .600 0-2 .000 6-6 1.000 1 5 6 0 0 0 0 1 12 Florida 2/9/19 28 4-6 .667 2-3 .667 3-4 .750 1 4 5 1 2 1 0 1 13 South Carolina 2/13/19 28 6-13 .461 4-6 .667 0-0 .000 2 2 4 1 1 1 0 1 16 at Kentucky 2/16/19 Vanderbilt 2/19/19		, ., .		31			1-3	.333	0-0	.000	0	4	4	-	2	0	0	1	
at Texas A&M 2/2/19 31 7-13 .538 2-7 .286 0-0 .000 0 2 2 0 4 0 1 1 16 Missouri 2/5/19 29 3-5 .600 0-2 .000 6-6 1.000 1 5 6 0 0 0 0 1 12 Florida 2/9/19 28 4-6 .667 2-3 .667 3-4 .750 1 4 5 1 2 1 0 1 13 South Carolina 2/13/19 28 6-13 .461 4-6 .667 0-0 .000 2 2 4 1 1 1 0 1 16 at Kentucky 2/16/19 Vanderbilt 2/19/19	West Virginia	1/26/19		26	6-12	.500	2-4	.500	1-1	1.000	0	1	1	3	2	1	0	1	15
Missouri 2/5/19 29 3-5 .600 0-2 .000 6-6 1.000 1 5 6 0 0 0 1 12 Florida 2/9/19 28 4-6 .667 2-3 .667 3-4 .750 1 4 5 1 2 1 0 1 13 South Carolina 2/13/19 28 6-13 .461 4-6 .667 0-0 .000 2 2 4 1 1 0 1 16 at Kentucky 2/16/19 2/19/19 4 6 6 6 0 0 0 0 0 1 12 Vanderbilt 2/19/19 2 6 -13 .461 4-6 .667 0-0 .000 2 2 4 1 1 0 1 16																			
Florida 2/9/19 28 4-6 .667 2-3 .667 3-4 .750 1 4 5 1 2 1 0 1 13 South Carolina 2/13/19 28 6-13 .461 4-6 .667 0-0 .000 2 2 4 1 1 1 0 1 16 at Kentucky 2/16/19 Vanderbilt 2/19/19	at Texas A&M	, , .					2-7	.286			0		2	0	4	0	1		
South Carolina 2/13/19 28 6-13 .461 4-6 .667 0-0 .000 2 2 4 1 1 0 1 16 at Kentucky 2/16/19 Vanderbilt 2/19/19							-				1								
at Kentucky 2/16/19 Vanderbilt 2/19/19													5	1	2	1	0	1	
Vanderbilt 2/19/19	South Carolina	2/13/19		28	6-13	.461	4-6	.667	0-0	.000	2	2	4	1	1	1	0	1	16
21 2 2 7 70																			
dt L30 2/23/13	at LSU	2/23/19																	
at Ole Miss 2/27/19	at Ole Miss																		
Kentucky 3/2/19	Kentucky																		
Mississippi State 3/5/19	Mississippi State	3/5/19																	
at Auburn 3/9/19	at Auburn	3/9/19																	

PRODUCTION TRACKER

	Last Season	This Season	Career
Scored 10+ Points	15	15	40
Scored 20+ Points	1	2	4
Had 5+ Assists	2	4	6
Led the Vols in Assists	4	2	9
Had Multiple Steals	10	3	21
Had 3+ Steals	5	-	8
Led the Vols in Steals	15	3	27
Had Multiple Blocks	2	-	2
Made Multiple 3-Pointers	14	9	34
Made 4+ 3-Pointers	4	2	8
Had a Positive Assist/TO Ratio	20	15	47



	GP-GS	Min	Avg	FG-A	Pct	3FG-A	Pct	FT-A	Pct	Off-Def-Rebs	Avg	PF-FO	Ast	TO	Blk	Stl	Pts	Avg
2016-17	30-28	683	22.8	75-202	.371	35-111	.315	53-63	.841	24-63-87	2.9	62-1	40	22	5	27	238	7.9
2017-18	35-35	978	27.9	98-249	.394	51-129	.395	73-99	.737	32-93-125	3.6	86-3	66	39	11	39	320	9.1
2018-19	23-5	633	27.5	87-182	.478	34-86	.395	56-62	.903	15-62-77	3.3	45-0	57	21	5	18	264	11.5
TOTAL	88-68	2294	26.1	260-633	3 .411	120-326	.368	182-224	.813	71-218-289	3.3	193-4	163	82	21	84	822	9.3

32 D.J. BURNS



FR Forward | 6-9 | 272 | Journalism & Electronic Media Rock Hill, South Carolina | York Preparatory Academy

BEASTBOYBURNS Played five minutes against Tus

- Played five minutes against Tusculum (10/31), recording two points, two boards and a block
- Dropped 23 pounds during the summer and early fall after enrolling in June
- Born on Oct. 13,2000, he is tied as the sixth-youngest men's basketball player in Division I this season
- Was only 17-years-old when he enrolled
- One of four left-handers on the team (along with John Fulkerson, Jalen Johnson and Yves Pons)
- Originally a member of the Class of 2019, he reclassified to the Class of 2018 and graduated one year early from York Preparatory Academy (and still scored more than 1,000 career points)

SHIMIN EGEGA DOT REGEGA DOT ETETA DOT OFF DEFINITION DE A TIO DIVISTI DES

• Was just the third South Carolina native ever to sign with the Vols

SEASON/CAREER BESTS

POINTS

Season -

Career -

REBOUNDS

Season -

Career -

ASSISTS

Season -Career -

BLOCKS

Season -Career -

STEALS

Season -Career -

MINUTES

Season -Career -

FIELD GOALS MADE

Season -Career -

FIELD GOALS ATTEMPTED

Season -

Career -

3-PT. FIELD GOALS MADE

Season -

Career

3-PT. FIELD GOALS ATTEMPTED

Season -

Career -

FREE THROWS MADE

Season -Career -

FREE THROWS ATTEMPTED

Season -

Career -

2018-19 GAME-BY-GAME STATS

ODDONENT

OPPONENT	DATE	St	MIN	FG-FGA	PCT	3FG-FG/	PCT	FI-FIA	PCT	OFF D	EF TOT	PF	Α	1/0	BLK	SIL PIS
Lenoir-Rhyne	11/06/18							DNP								
Louisiana	11/09/18							DNP								
Georgia Tech	11/13/18							DNP								
vs. Louisville	11/21/18							DNP								
vs. #2 Kansas	11/23/18							DNP								
Eastern Kentucky	11/28/18							DNP								
Texas A&M-CC	12/2/18							DNP								
vs. #1 Gonzaga	12/9/18							DNP								
at Memphis	12/15/18							DNP								
Samford	12/19/18							DNP								
Wake Forest	12/22/18							DNP								
Tennessee Tech	12/29/18							DNP								
Georgia	1/5/19							DNP								
at Missouri	1/8/19							DNP								
at Florida	1/12/19							DNP								
Arkansas	1/15/19							DNP								
Alabama	1/19/19							DNP								
at Vanderbilt	1/23/19							DNP								
West Virginia	1/26/19							DNP								
at South Carolina	1/29/19							DNP								
at Texas A&M	2/2/19							DNP								
Missouri	2/5/19							DNP								
Florida	2/9/19							DNP								
South Carolina	2/13/19							DNP								
at Kentucky	2/16/19															
Vanderbilt	2/19/19															
at LSU	2/23/19															
at Ole Miss	2/27/19															
Kentucky	3/2/19															
Mississippi State	3/5/19															
at Auburn	3/9/19															

PRODUCTION TRACKER

	This Season
Scored 5+ Points	-
Scored 10+ Points	-
Had 5+ Rebounds	-
Had 10+ Rebounds	-
Had Multiple Blocks	-
Led the Vols in Blocks	-
Had 3+ Assists	-
Had Multiple Steals	-
Had a Positive Assist/TO Ratio	-
Had Multiple Dunks	-



CAREER STATS

GP-GS Min Avg FG-A Pct 3FG-A Pct FT-A Pct Off-Def-Rebs Avg PF-FO Ast TO Blk Stl Pts Avg

2018-19

TOTAL

24 LUCAS CAMPBELL



SR Guard | 6-4 | 185 | Supply Chain Management Knoxville, Tennessee | Christian Academy of Knoxville



SEASON/CAREER BESTS

POINTS

Season 3 vs. Tennessee Tech (12/29/18) Career 3 (3x), last vs. Tennessee Tech (12/29/18)

REBOUNDS

Season 1 (3x), last vs. Georgia (1/5/19) Career 1 (5x), last vs. Georgia (1/5/19)

ASSISTS

Season 1 vs. Texas A&M-CC (12/2/18) Career 2 vs. Presbyterian (11/10/17)

BLOCKS

Season -Career -

STEALS

Season 1 vs. Georgia (1/5/19) Career Same

MINUTES

Season 4 vs. Tennessee Tech (12/29/18) Career 4 (2x), last vs. Tennessee Tech (12/29/18)

FIELD GOALS MADE

Season 1 (2x), last vs. Georgia (1/5/19) Career 1 (4x), last vs. Georgia (1/5/19)

FIELD GOALS ATTEMPTED

Season 3 vs. Tennessee Tech (12/29/18) Career 3 (2x), last vs. Tennessee Tech (12/29/18)

3-PT. FIELD GOALS MADE

Season 1 vs. Tennessee Tech (12/29/18) Career 1 (2x), last vs. Tennessee Tech (12/29/18)

3-PT. FIELD GOALS ATTEMPTED

Season 2 vs. Tennessee Tech (12/29/18) Career 2 (2x), last vs. Tennessee Tech (12/29/18)

FREE THROWS MADE

Season -

Career 2 (2x), last vs. Missouri (2/18/17)

FREE THROWS ATTEMPTED

Season

Career 3 (2x), last vs. Missouri (2/18/17)

@LUCASCAMPBELL11

- Acts as an extension of the coaching staff on the practice floor
- Finished with two points, a rebound and a steal in UT's win over Georgia (1/5)
- Knocked down his first basket of the season with a 3-pointer in win vs. Tennessee Tech (12/29); also had a rebound
- Made an appearance in the first half of UT's win over Wake Forest (12/22)
- Saw action in UT's win vs. Texas A&M-CC (12/2), recording one assist in the game
- Has appeared in 15 career games
- Enrolled at Tennessee in the fall of 2015 and was a member of the track and field team before joining the basketball team as a walk-on on Oct. 7, 2016
- Knoxville native was an AAU teammate of current Vols forward John Fulkerson
- As a senior in high school, he earned District 4-AA MVP honors in basketball, and he was the bronze medalist in the long jump at the Class A-AA state track & field championships
- One of four walk-ons on the team, along with senior Brad Woodson and redshirt sophomore Jacob Fleschman and true freshman Brock Jancek

2018-19 GAME-BY-GAME STATS

OPPONENT	DATE	St	MIN	FG-FGA	PCT	3FG-FGA	PCT	FT-FTA	PCT	OFF	DEF	TOT	PF	Α	T/O	BLK	STL	PTS
Lenoir-Rhyne	11/06/18		2	0-0	.000	0-0	.000	0-0	.000	0	1	1	0	0	0	0	0	0
Louisiana	11/09/18							DNP										
Georgia Tech	11/13/18							DNP										
vs. Louisville	11/21/18							DNP										
vs. #2 Kansas	11/23/18							DNP										
Eastern Kentucky	11/28/18		1	0-0	.000	0-0	.000	0-0	.000	0	0	0	0	0	0	0	0	0
Texas A&M-CC	12/2/18		1	0-1	.000	0-0	.000	0-0	.000	0	0	0	0	1	0	0	0	0
vs. #1 Gonzaga	12/9/18							DNP										
at Memphis	12/15/18							DNP										
Samford	12/19/18							DNP										
Wake Forest	12/22/18		1	0-0	.000	0-0	.000	0-0	.000	0	0	0	0	0	0	0	0	0
Tennessee Tech	12/29/18		4	1-3	.333	1-2	.500	0-0	.000	0	1	1	0	0	0	0	0	3
Georgia	1/5/19		2	1-2	.500	0-0	.000	0-0	.000	0	1	1	0	0	0	0	1	2
at Missouri	1/8/19							DNP										
at Florida	1/12/19							DNP										
Arkansas	1/15/19							DNP										
Alabama	1/19/19							DNP										
at Vanderbilt	1/23/19							DNP										
West Virginia	1/26/19							DNP										
at South Carolina	1/29/19							DNP										
at Texas A&M	2/2/19							DNP										
Missouri	2/5/19							DNP										
Florida	2/9/19							DNP										
South Carolina	2/13/19							DNP										
at Kentucky	2/16/19																	
Vanderbilt	2/19/19																	
at LSU	2/23/19																	
at Ole Miss	2/27/19																	
Kentucky	3/2/19																	
Mississippi State	3/5/19																	
at Auburn	3/9/19																	



	GP-GS	Min	Avg	FG-A	Pct	3FG-A	Pct	FT-A	Pct	Off-Def-Rebs	Avg	PF-FO	Ast	TO	Blk	Stl	Pts	Avg
2015-16	4-0	8	2.0	1-3	.333	1-2	.500	0-0	.000	0-1-1	0.3	1-0	0	1	0	0	3	0.8
2016-17	3-0	5	1.7	0-0	.000	0-0	.000	4-6	.667	0-0-0	0.0	0-0	0	0	0	0	4	1.3
2017-18	2-0	5	2.5	1-1	1.000	1-1	1.000	0-0	.000	0-1-1	0.5	0-0	2	0	0	0	3	1.5
2018-19	6-0	11	1.8	2-6	.333	1-2	.500	0-0	.000	0-3-3	0.5	0-0	1	0	0	1	5	0.8
TOTAL	15-0	29	1.9	4-10	.400	3-5	.600	4-6	.667	0-5-5	0.3	1-0	3	1	0	1	15	1.0

4 JACOB FLESCHMAN



SO Guard | 6-3 | 170 | Supply Chain Management Austin, Texas | Westlake High School



SEASON/CAREER BESTS

POINTS

Season 3 vs. Eastern Kentucky (11/28/18)

Career Same

REBOUNDS

Season 1 vs. Tennessee Tech (12/29/18) Career Same

ASSISTS

Season 1 vs. Tennessee Tech (12/29/18)

Career Same

BLOCKS

Season -Career -

STEALS

Season -Career -

MINUTESSeason 4 vs. Tennessee Tech (12/29/18)

Career Same

FIELD GOALS MADE

Season 1 vs. Eastern Kentucky (11/28/18)

Career Same

FIELD GOALS ATTEMPTED

Season 2 (2x), last vs. Tennessee Tech (12/29/18)

Career Same

3-PT. FIELD GOALS MADE

Season 1 vs. Eastern Kentucky (11/28/18)

Career Same

3-PT. FIELD GOALS ATTEMPTED

Season 2 (2x), last vs. Tennessee Tech (12/29/18)

Career Same

FREE THROWS MADE

Season -Career -

FREE THROWS ATTEMPTED

Season -

Career -

@JFLESCHMAN4

- Record his first assist and rebound in win vs. Tennessee Tech (12/29)
- Knocked down his first career 3-pointer and basket in the final seconds of UT's win over Eastern Kentucky (11/28)
- Converted the rare four-point play after knocking down a three and drawing the foul in UT's exhibition against Tusculum (10/31)
- After redshirting his first year in the program (2016-17), he has appeared in seven career games
- Is an extremely accurate shooter
- Known to his teammates by his nickname, "Black" or "Blackjack" (given to him by Kevin Durant)
- Ranked among the top five in free-throw percentage in all of Central Texas as both a junior and senior
- His high school has produced several high-profile athletes, including NFL quarterbacks Drew Brees and Nick Foles and MLB pitcher Huston Street
- One of four walk-ons on the team, along with seniors Lucas Campbell and Brad Woodson and true freshman Brock Jancek

2018-19 GAME-BY-GAME STATS

Lenoir-Rhyne	OPPONENT	DATE	St	MIN	FG-FGA	PCT	3FG-FGA	PCT	FT-FTA	PCT	OFF	DEF	TOT	PF	Α	T/O	BLK	STL	PTS
Coorgia Tech 11/13/18	Lenoir-Rhyne	11/06/18		2	0-0	.000	0-0	.000	0-0	.000	0	0	0	1	0	1	0	0	0
VS. Louisville 11/21/18	Louisiana	11/09/18							DNP										
VS. #2 Kansas 11/23/18	Georgia Tech	11/13/18							DNP										
Eastern Kentucky 1/28/18 2 1-2 .500 1-2 .500 0-0 .000 0 0 0 0 0 1 0 0 3 Texas A&M-CC 12/2/18 2 0-0 .000 0-0 .000 0-0 .000 0 0 0 0 0 0	vs. Louisville	11/21/18							DNP										
Texas A&M-CC 12/2/18 2 0-0 .000 0-0 .000 0-0 .000 0 0 0 0 0 0	vs. #2 Kansas								DNP										
vs. #I Gonzaga 12/9/18 DNP at Memphis 12/15/18 DNP Wake Forest 12/29/18 DNP Wake Forest 12/29/18 4 0-2 .000 0-1 .000 0-0 .000 0 1 1 1 1 1 0 0 0 0 0 Georgia 1/5/19 2 0-0 .000 0-0 .000 0-0 .000 0 0 1 1 1 1 1 0 0 0 0 0 at Missouri 1/8/19 DNP Arkansas 1/15/19 DNP Arkansas 1/15/19 DNP at Vanderbilt 1/23/19 DNP at Vanderbilt 1/23/19 DNP at South Carolina 1/26/19 DNP at Texas A&M 2/2/19 DNP Florida 2/9/19 DNP Florida 2/9/19 DNP South Carolina 2/13/19 DNP South Carolina 2/13/19 DNP at Kettucky 2/16/19 Vanderbilt 2/19/19 at LSU 2/23/19 at Cole Miss 2/27/19		, ,						.500				0	0	0	0	1	-	0	
at Memphis 12/15/18 DNP Samford 12/19/18 DNP Wake Forest 12/22/18 DNP Tennessee Tech 12/29/18 4 0-2 .000 0-1 .000 0-0 .000 0 1 1 1 1 1 0 0 0 0 Georgia 1/5/19 2 0-0 .000 0-0 .000 0-0 .000 0 0 0 1 1 1 1 1 0 0 0 0 at Missouri 1/8/19 DNP at Florida 1/12/19 DNP Arkansas 1/15/19 DNP Arkansas 1/15/19 DNP West Virginia 1/26/19 DNP West Virginia 1/26/19 DNP at South Carolina 1/29/19 DNP Thorida 2/9/19 DNP Florida 2/9/19 DNP South Carolina 2/13/19 DNP South Carolina 2/13/19 DNP South Carolina 2/13/19 DNP South Carolina 2/13/19 DNP Thorida 2/9/19 DNP South Carolina 2/13/19 DNP South Carolina 2/13/19 DNP Thorida 2/15/19 DNP				2	0-0	.000	0-0	.000		.000	0	0	0	0	0	0	0	0	0
Samford 12/19/18																			
Wake Forest 12/22/18 DNP Tennessee Tech 12/29/18 4 0-2 .000 0-1 .000 0-0 .000 0 1 1 1 0	at Memphis	12/15/18							DNP										
Tennessee Tech 12/29/18																			
Georgia 1/5/19 2 0-0 .000 0-0 .000 0 0 0 0 0 0 0 1 0 0 0 at Missouri 1/8/19 DNP at Florida 1/12/19 DNP Arkansas 1/15/19 DNP DNP at Vanderbilt 1/23/19 DNP DNP at Vanderbilt 1/23/19 DNP DNP at South Carolina 1/29/19 DNP DNP at Texas A&M 2/2/19 DNP DNP at Texas A&M 2/2/19 DNP																			
at Missouri 1/8/19 DNP at Florida 1/12/19 DNP Arkansas 1/15/19 DNP Alabama 1/19/19 DNP at Vanderbilt 1/23/19 DNP West Virginia 1/26/19 DNP at South Carolina 1/29/19 DNP at Texas A&M 2/2/19 DNP at Texas A&M 2/2/19 DNP Blorida 2/9/19 DNP Florida 2/9/19 DNP Florida 2/9/19 DNP South Carolina 2/13/19 DNP South Carolina 2/13/19 DNP At Kentucky 2/16/19 Vanderbilt 2/19/19 at LSU 2/23/19 at LSU 2/23/19 at Cle Miss 2/27/19	Tennessee Tech	12/29/18		4	0-2	.000	0-1	.000	0-0	.000	0	1	1	1	1	0	0	0	
at Florida 1/12/19 DNP Arkansas 1/15/19 DNP Alabama 1/19/19 DNP Alabama 1/19/19 DNP West Virginia 1/26/19 DNP West Virginia 1/26/19 DNP at South Carolina 1/29/19 DNP at Florida 2/9/19 DNP Florida 2/9/19 DNP South Carolina 2/13/19 DNP South Carolina 2/13/19 DNP South Carolina 2/13/19 DNP At Kentucky 2/16/19 Vanderbilt 2/19/19 at LSU 2/23/19 at Ole Miss 2/27/19				2	0-0	.000	0-0	.000		.000	0	0	0	0	0	1	0	0	0
Arkansas 1/15/19 DNP Alabama 1/19/19 DNP at Vanderbilt 1/23/19 DNP West Virginia 1/26/19 DNP 4t South Carolina 1/29/19 DNP at Texas A&M 2/2/19 DNP Missouri 2/5/19 DNP Florida 2/9/19 DNP South Carolina 2/13/19 DNP at Kentucky 2/16/19 Vanderbilt 2/19/19 at LSU 2/23/19 at Ole Miss 2/27/19																			
Alabama 1/19/19 DNP at Vanderbilt 1/23/19 DNP West Virginia 1/26/19 DNP at South Carolina 1/29/19 DNP at Texas A&M 2/2/19 DNP Missouri 2/5/19 DNP Florida 2/9/19 DNP South Carolina 2/13/19 DNP at Kentucky 2/16/19 Vanderbilt 2/19/19 at LSU 2/23/19 at Ole Miss 2/27/19																			
at Vanderbilt 1/23/19 DNP West Virginia 1/26/19 DNP at South Carolina 1/29/19 DNP at Texas A&M 2/2/19 DNP florida 2/9/19 DNP Florida 2/9/19 DNP South Carolina 2/13/19 DNP South Carolina 2/13/19 DNP South Carolina 2/13/19 DNP at Kentucky 2/16/19 Vanderbilt 2/19/19 at LSU 2/23/19 at Ole Miss 2/27/19																			
West Virginia 1/26/19 DNP at South Carolina 1/29/19 DNP at Texas A&M 2/2/19 DNP Missouri 2/5/19 DNP Florida 2/9/19 DNP South Carolina 2/13/19 DNP st Kentucky 2/16/19 Vanderbilt 2/19/19 at LSU 2/23/19 at Ole Miss 2/27/19		, , , ,																	
at South Carolina 1/29/19 DNP at Texas A&M 2/2/19 DNP Missouri 2/5/19 DNP Florida 2/9/19 DNP South Carolina 2/13/19 DNP at Kentucky 2/16/19 DNP at Kentucky 2/16/19 UNP at LSU 2/23/19 at LSU 2/23/19 at Ole Miss 2/27/19																			
at Texas A&M 2/2/19 DNP Missouri 2/5/19 DNP Florida 2/9/19 DNP South Carolina 2/13/19 DNP at Kentucky 2/16/19 Vanderbilt 2/19/19 at LSU 2/23/19 at Ole Miss 2/27/19																			
Missouri 2/5/19 DNP Florida 2/9/19 DNP South Carolina 2/13/19 DNP at Kentucky 2/16/19 Vanderbilt 2/19/19 at LSU 2/23/19 at Ole Miss 2/27/19																			
Florida 2/9/19 DNP South Carolina 2/13/19 DNP at Kentucky 2/16/19 Vanderbilt 2/19/19 at LSU 2/23/19 at Ole Miss 2/27/19		, , .																	
South Carolina 2/13/19 DNP at Kentucky 2/16/19 Vanderbilt 2/19/19 at LSU 2/23/19 at Ole Miss 2/27/19																			
at Kentucky 2/16/19 Vanderbilt 2/19/19 at LSU 2/23/19 at Ole Miss 2/27/19																			
Vanderbilt 2/19/19 at LSU 2/23/19 at Ole Miss 2/27/19		, ., .							DNP										
at LSU 2/23/19 at Ole Miss 2/27/19																			
at Ole Miss 2/27/19																			
		, ., .																	
Kentucky 3/2/19																			
	Kentucky	3/2/19																	
Mississippi State 3/5/19																			
at Auburn 3/9/19	at Auburn	3/9/19																	



	GP-GS	Min	Avg	FG-A	Pct	3FG-A	Pct	FT-A	Pct	Off-Def-Rebs	Avg	PF-FO	Ast	TO	Blk	Stl	Pts	Avg
2016-17								REDSHIF	RT									
2017-18	2-0	5	2.5	0-0	.000	0-0	.000	0-0	.000	0-0-0	0.0	0-0	0	0	0	0	0	0.0
2018-19	5-0	12	2.4	1-4	.250	1-3	.333	0-0	.000	0-1-1	0.2	2-0	1	3	0	0	3	0.6
TOTAL	7-0	17	2.4	1-4	.250	1-3	.333	0-0	.000	0-1-1	0.1	2-0	1	3	0	0	3	0.4

10 JOHN FULKERSON



RS-SO Forward | 6-9 | 197 | Recreation and Sport Management Kingsport, Tennessee | The Christ School (N.C.)



SEASON/CAREER BESTS

POINTS

Season 15 vs. Tennessee Tech (12/29/18)

Career Same

REBOUNDS

Season 8 vs. Eastern Kentucky (11/28/18) Career 10 vs. Oregon (11/22/16)

ASSISTS

Season 3 vs. Louisiana (11/9/18) Career 5 vs. Presbyterian (11/10/17)

BLOCKS

Season 2 (6x), last vs. South Carolina (2/13/19) Career 5 vs. Oregon (11/22/16)

STEALS

Season 3 vs. Arkansas (1/15/19) Career 3 (2x), last vs. Arkansas (1/15/19)

MINUTES

Season 20 at Memphis (12/15/18) Career 37 vs. Oregon (11/22/16)

FIELD GOALS MADE

Season 6 vs. Tennessee Tech (12/29/18) Career Same

FIELD GOALS ATTEMPTED

Season 7 vs. Tennessee Tech (12/29/18) Career 9 vs. Georgia Tech (12/3/16)

3-PT. FIELD GOALS MADE

Season -Career -

3-PT. FIELD GOALS ATTEMPTED

Season -Career -

FREE THROWS MADE

Season 3 (6x), last vs. Florida (2/9/19) Career 8 vs. Oregon (11/22/16)

FREE THROWS ATTEMPTED

Season 6 vs. Gonzaga (12/9/18) Career 12 vs. Oregon (11/22/16)

@FULKERSON_JOHN

- Described by associate head coach Rob Lanier as the team's "X-Factor" this season
- Had two highlight-reel dunks to go along with six points in win vs. South Carolina (2/13)
- Stepped up big with six points, three rebounds and a block in 15 minutes of action UT's win at South Carolina (1/29)
- Filled the box score with seven points, four rebounds, three steals, two assists and two blocks and a steal UT's win vs. Arkansas (1/15)
- Dropped a career-high 15 points, four rebounds, two blocks and two steals vs. Tennessee Tech (12/29)
- Recorded five points, five rebounds and two blocks in 14 minutes of action in UT's win over No. 1 Gonzaga (12/9)
- Brings a high level of energy off the bench, though he does has seven career starts under his belt
- Appeared in each of UT's first 10 games as a true freshman, but suffered a dislocated right elbow and fractured right wrist against Lipscomb (12/15/16), which sidelined him for the remainder of the 2016-17 season
- One of four left-handers on the team (along with D.J. Burns, Jalen Johnson and Yves Pons)
- Blocked 113 shots as a senior at The Christ School, breaking current Milwaukee Bucks center Marshall Plumlee's single-season school record

2018-19 GAME-BY-GAME STATS

OPPONENT	DATE	St	MIN	FG-FGA	PCT	3FG-FGA	PCT	FT-FTA	PCT	OFF	DEF	TOT	PF	Α	T/O	BLK	STL	PTS
Lenoir-Rhyne	11/06/18		18	3-3	1.000	0-0	.000	0-1	.000	1	4	5	1	2	2	0	2	6
Louisiana	11/09/18		18	2-2	1.000	0-0	.000	1-2	.500	1	1	2	1	3	0	0	0	5
Georgia Tech	11/13/18		16	0-2	.000	0-0	.000	1-2	.500	2	4	6	1	1	0	2	2	1
vs. Louisville	11/21/18		11	4-4	1.000	0-0	.000	3-4	.750	0	1	1	3	0	0	0	0	11
vs. #2 Kansas	11/23/18		8	0-1	.000	0-0	.000	0-0	.000	1	1	2	4	2	3	0	0	0
Eastern Kentucky	11/28/18		14	1-2	.500	0-0	.000	0-0	.000	5	3	8	3	2	0	0	1	2
Texas A&M-CC	12/2/18		9	1-2	.500	0-0	.000	0-0	.000	1	1	2	1	0	1	1	0	2
vs. #1 Gonzaga	12/9/18		14	1-2	.500	0-0	.000	3-6	.500	2	3	5	0	0	0	2	0	5
at Memphis	12/15/18		20	1-2	.500	0-0	.000	3-4	.750	3	3	6	2	2	1	2	1	5
Samford	12/19/18							INJ										
Wake Forest	12/22/18		9	0-2	.000	0-0	.000	0-0	.000	1	0	1	3	1	0	0	0	0
Tennessee Tech	12/29/18		19	6-7	.857	0-0	.000	3-4	.750	1	3	4	3	1	3	2	2	15
Georgia	1/5/19		6	0-1	.000	0-0	.000	0-0	.000	0	0	0	4	2	0	1	0	0
at Missouri	1/8/19		11	2-2	1.000	0-0	.000	0-0	.000	0	1	1	3	0	0	1	0	4
at Florida	1/12/19		9	1-1	1.000	0-0	.000	0-0	.000	1	0	1	2	0	0	0	0	2
Arkansas	1/15/19		17	2-4	.500	0-0	.000	3-4	.750	1	3	4	2	2	2	2	3	7
Alabama	1/19/19		7	0-2	.000	0-0	.000	0-0	.000	0	2	2	2	0	1	0	1	0
at Vanderbilt	1/23/19		7	0-0	.000	0-0	.000	0-0	.000	0	0	0	2	0	0	0	0	0
West Virginia	1/26/19		12	0-1	.000	0-0	.000	1-2	.500	0	2	2	3	0	0	0	0	1
at South Carolina	1/29/19		15	3-4	.750	0-0	.000	0-0	.000	2	1	3	2	0	1	1	0	6
at Texas A&M	2/2/19		5	0-1	.000	0-0	.000	0-0	.000	0	2	2	1	0	1	0	0	0
Missouri	2/5/19		10	0-1	.000	0-0	.000	2-2	1.000	1	1	2	1	0	0	0	0	2
Florida	2/9/19		11	1-2	.500	0-0	.000	3-4	.750	0	0	0	2	0	0	1	0	5
South Carolina	2/13/19		9	2-2	1.000	0-0	.000	2-2	1.000	1	2	3	1	1	0	2	1	6
at Kentucky	2/16/19																	
Vanderbilt	2/19/19																	
at LSU	2/23/19																	
at Ole Miss	2/27/19																	
Kentucky	3/2/19																	
Mississippi State	3/5/19																	
at Auburn	3/9/19																	

PRODUCTION TRACKER

	Last Season	This Season	Career
Scored 5+ Points	2	10	16
Scored 10+ Points	-	2	4
Led the Vols in Scoring	-	-	-
Had 5+ Rebounds	2	5	11
Had 10+ Rebounds	-	-	1
Led the Vols in Rebounds	-	-	3
Had Multiple Assists	3	7	13
Had Multiple Steals	3	4	11
Had Multiple Blocks	1	6	9
Led the Vols in Blocks	3	3	8
Had a Positive Assist/TO Ratio	5	7	17



	GP-GS	Min	Avg	FG-A	Pct	3FG-A	Pct	FT-A	Pct	Off-Def-Rebs	Avg	PF-FO	Ast	TO	Blk	Stl	Pts	Avg
2016-17	10-6	160	16.0	17-30	.567	0-0	.000	13-20	.650	14-32-46	4.6	23-0	10	8	9	11	47	4.7
2017-18	30-1	279	9.3	18-42	.429	0-0	.000	16-22	.727	18-31-49	1.6	36-0	16	22	9	16	52	1.7
2018-19	23-0	275	12.0	30-50	.600	0-0	.000	25-37	.676	24-38-62	2.7	47-0	19	15	17	13	85	3.7
TOTAL	63-7	714	11.3	65-122	.533	0-0	.000	54-79	.684	56-101-157	2.5	106-0	45	45	35	40	184	2.9

34 BROCK JANCEK



FR Forward | 6-8 | 212 | Engineering Knoxville, Tennessee | Knoxville Catholic High School



POINTS

Season -

Career -

REBOUNDS

Season 1 (2x), last vs. Georgia (1/5/19) Career Same

ASSISTS

Season -

Career -

BLOCKS

Season 1 vs. Georgia (1/5/19) Career Same

STEALSSeason -

Career -

MINUTES

Season 2 (3x), last vs. Georgia (1/5/19)

Career Same

FIELD GOALS MADE

Season -Career -

FIELD GOALS ATTEMPTED

Season 1 (3x), last vs. Arkansas (1/15/19)

Career Same

3-PT. FIELD GOALS MADE

Season -

Career

3-PT. FIELD GOALS ATTEMPTED

Season -

Career -

FREE THROWS MADE

Season -Career -

FREE THROWS ATTEMPTED

Season -

Career -

@BROCKJANCEK

- Appeared in six games this season
- Recorded a rebound and a block in win over Georgia (1/5)
- Graduated from Knoxville Catholic High School, where he earned TSWA All-State honors as a senior after averaging 21.0 points and eight rebounds per game
- His father was the Tennessee football program's defensive coordinator from 2013-15 and now holds the same title at Colorado State
- His older brother, Zac, is a senior quarterback on the Tennessee football team; he also has a younger brother who plays quarterback
- One of four walk-ons on the team, along with seniors Lucas Campbell and Brad Woodson and redshirt sophomore Jacob Fleschman

2018-19 GAME-BY-GAME STATS

OPPONENT	DATE	St	MIN	FG-FGA	PCT	3FG-FGA	PCT	FT-FTA	PCT	OFF	DEF	TOT	PF	Α	T/O	BLK	STL	PTS
Lenoir-Rhyne	11/06/18		2	0-1	.000	0-0	.000	0-0	.000	0	0	0	0	0	0	0	0	0
Louisiana	11/09/18							DNP										
Georgia Tech	11/13/18							DNP										
vs. Louisville	11/21/18							DNP										
vs. #2 Kansas	11/23/18							DNP										
Eastern Kentucky	11/28/18		1	0-0	.000	0-0	.000	0-0	.000	0	0	0	0	0	0	0	0	0
Texas A&M-CC	12/2/18		1	0-0	.000	0-0	.000	0-0	.000	0	0	0	0	0	0	0	0	0
vs. #1 Gonzaga	12/9/18							DNP										
at Memphis	12/15/18							DNP										
Samford	12/19/18							DNP										
Wake Forest	12/22/18							DNP										
Tennessee Tech	12/29/18		2	0-1	.000	0-0	.000	0-0	.000	0	1	1	0	0	0	0	0	0
Georgia	1/5/19		2	0-0	.000	0-0	.000	0-0	.000	0	1	1	0	0	0	1	0	0
at Missouri	1/8/19							DNP										
at Florida	1/12/19							DNP										
Arkansas	1/15/19		1	0-1	.000	0-0	.000	0-0	.000	0	0	0	0	0	0	0	0	0
Alabama	1/19/19							DNP										
at Vanderbilt	1/23/19							DNP										
West Virginia	1/26/19							DNP										
at South Carolina	1/29/19							DNP										
at Texas A&M	2/2/19							DNP										
Missouri	2/5/19							DNP										
Florida	2/9/19							DNP										
South Carolina	2/13/19							DNP										
at Kentucky	2/16/19																	
Vanderbilt	2/19/19																	
at LSU	2/23/19																	
at Ole Miss	2/27/19																	
Kentucky	3/2/19																	
Mississippi State	3/5/19																	
at Auburn	3/9/19																	



	GP-GS	Min	Avg	FG-A	Pct	3FG-A	Pct	FT-A	Pct	Off-Def-Rebs	Avg	PF-FO	Ast	TO	Blk	Stl	Pts	Avg
2018-19	6-0	9	1.5	0-3	.000	0-0	.000	0-0	.000	0-2-2	0.3	0-0	0	0	1	0	0	0.0
TOTAL	6-0	9	1.5	0-3	.000	0-0	.000	0-0	.000	0-2-2	0.3	0-0	0	0	1	0	0	0.0

13 Jalen Johnson



RS-SO Guard | 6-6 | 187 | Communication Studies Durham, North Carolina | Wesleyan Christian Academy

@THE_JALEN_

- Knocked down a 3-pointer in seven games this season; 8 of his 11 baskets have come from beyond the arc this season
- Converted a four-point play in UT's victory over South Carolina (2/13) at home
- Gave the Vols solid minutes off the bench in win at South Carolina (1/29); had two points and a rebound in 14 minutes of play
- Posted six points on two 3-pointers and recorded a pair of assists vs. Wake Forest (12/22)
- Matched his career high in scoring with six points on a pair of threes in UT's win vs. Texas A&M-CC (12/2)
- Posted a solid performance off the bench in win vs. EKU (11/28), with four points and a career-high three rebounds
- Saw four minutes of action in UT's win vs. Louisiana (11/9) after missing the opener due to an injury
- Appeared in 13 games off the bench, including eight SEC matchups, after redshirting during the 2016-17 season
- Accurate shooter along the perimeter who also boasts elite athleticism and jumping ability
- Helped lead Wesleyan Christian Academy to two North Carolina state championships during his prep career
- One of four left-handers on the team (along with D.J. Burns, John Fulkerson and Yves Pons)
- Both his parents were Division I track athletes (mother, Nikki Berry, at UNC; father, Brian Johnson, at ECU)

EER BESIS 2018-19 GAME-BY-GAME STATS

OPPONENT	DATE	St	MIN	FG-FGA	PCT	3FG-FGA	PCT	FT-FTA	PCT	OFF	DEF	TOT	PF	Α	T/O	BLK	STL	PTS
Lenoir-Rhyne	11/06/18							INJ										
Louisiana	11/09/18		4	1-1	1.000	0-0	.000	0-0	.000	1	1	2	1	0	0	0	0	2
Georgia Tech	11/13/18		4	1-1	1.000	1-1	1.000	0-0	.000	0	1	1	1	0	1	0	0	3
vs. Louisville	11/21/18							DNP										
vs. #2 Kansas	11/23/18							DNP										
Eastern Kentucky	11/28/18		9	1-1	1.000	1-1	1.000	1-2	.500	1	2	3	1	0	0	0	0	4
Texas A&M-CC	12/2/18		10	2-3	.667	2-3	.667	0-0	.000	0	0	0	0	0	0	0	0	6
vs. #1 Gonzaga	12/9/18		7	0-1	.000	0-1	.000	0-0	.000	0	0	0	1	0	0	0	0	0
at Memphis	12/15/18		7	1-2	.500	1-2	.500	0-0	.000	0	0	0	1	0	0	0	1	3
Samford	12/19/18		12	0-1	.000	0-1	.000	0-0	.000	1	2	3	1	0	0	0	0	0
Wake Forest	12/22/18		9	2-3	.667	2-3	.667	0-0	.000	0	1	1	1	2	0	0	0	6
Tennessee Tech	12/29/18		11	0-0	.000	0-0	.000	0-0	.000	0	2	2	2	1	0	0	0	0
Georgia	1/5/19		11	1-4	.250	0-1	.000	0-0	.000	1	1	2	2	2	1	0	0	2
at Missouri	1/8/19							DNP										
at Florida	1/12/19							DNP										
Arkansas	1/15/19		2	0-0	.000	0-0	.000	0-0	.000	0	0	0	0	0	0	0	0	0
Alabama	1/19/19							DNP										
at Vanderbilt	1/23/19							DNP										
West Virginia	1/26/19		2	0-2	.000	0-0	.000	0-0	.000	0	0	0	0	0	0	0	0	0
at South Carolina	1/29/19		14	1-1	1.000	0-0	.000	0-0	.000	0	1	1	2	0	0	0	0	2
at Texas A&M	2/2/19		3	0-0	.000	0-0	.000	0-0	.000	0	0	0	0	0	1	0	0	0
Missouri	2/5/19		2	0-1	.000	0-1	.000	0-0	.000	0	0	0	0	0	0	1	0	0
Florida	2/9/19		9	0-0	.000	0-0	.000	0-0	.000	0	0	0	1	2	0	0	0	0
South Carolina	2/13/19		7	1-1	1.000	1-1	1.000	1-1	1.000	1	0	1	0	1	0	0	0	4
at Kentucky	2/16/19																	
Vanderbilt	2/19/19																	
at LSU	2/23/19																	
at Ole Miss	2/27/19																	
Kentucky	3/2/19																	
Mississippi State	3/5/19																	
at Auburn	3/9/19																	

SEASON/CAREER BESTS

POINTS

Season 6 vs. Wake Forest (12/22/18) Career 6 (3x), last vs. Wake Forest (12/22/18)

REBOUNDS

Season 3 (2x), last vs. Samford (12/19/18) Career Same

ASSISTS

Season 2 (3x), last vs. Florida (2/9/19) Career 2 (4x), last vs. Florida (2/9/19)

BLOCKS

Season 1 vs. Missouri (2/5/19) Career 1 (3x), last vs. Missouri (2/5/19)

STEALS

Season 1 at Memphis (12/15/18) Career 1 (3x), last at Memphis (12/15/18)

MINUTES

Season 14 at South Carolina (1/29/19) Career 17 at Alabama (2/10/18)

FIELD GOALS MADE

Season 2(2x), last vs. Wake Forest (12/22/18) Career 2(3x), last vs. Wake Forest (12/22/18)

FIELD GOALS ATTEMPTED

Season 4 vs. Georgia (1/5/19)

Career Same

3-PT. FIELD GOALS MADE

Season 2 (2x), last vs. Wake Forest (12/22/18) Career 2 (3x), last vs. Wake Forest (12/22/18)

3-PT. FIELD GOALS ATTEMPTED

Season 3 vs. Wake Forest (12/22/18) Career 3 (2x), last vs. Wake Forest (12/22/18)

FREE THROWS MADE

Season 1 (2x), last vs. South Carolina (2/13/19) Career 1 (3x), last vs. South Carolina (2/13/19)

FREE THROWS ATTEMPTED

Season 2 (2x), last vs. Eastern Kentucky (11/28/18)

Career Same

PRODUCTION TRACKER

	Last Season	i nis Season	Career
Scored 5+ Points	1	2	3
Scored 10+ Points	-	-	-
Had Multiple Assists	1	3	4
Led the Vols in Assists	-	-	-
Had Multiple Steals	-	-	-
Had 3+ Steals	-	-	-
Led the Vols in Steals	1	1	2
Had Multiple Blocks	-	-	-
Made Multiple 3-Pointers	1	2	3
Had a Positive Assist/TO Ratio	2	5	7
Had Multiple Dunks	-	-	-



	GP-GS	Min	Avg	FG-A	Pct	3FG-A	Pct	FT-A	Pct	Off-Def-Rebs	Avg	PF-FO	Ast	TO	Blk	Stl	Pts	Avg
2016-17									REDSHI	RT								
2017-18	13-0	66	5.1	6-11	.545	3-6	.500	1-2	.500	3-7-10	8.0	0-0	5	2	2	2	16	1.2
2018-19	17-0	123	7.2	11-22	.500	8-15	.533	2-3	.667	5-11-16	0.9	14-0	8	3	1	1	32	1.9
TOTAL	30-0	189	6.3	17-33	.515	11-21	.524	3-5	.600	8-18-26	0.9	14-0	13	5	3	3	48	1.6

33 ZACH KENT



RS-FR Forward | 6-11 | 225 | Communication Studies Magnolia, Delaware | Blair Academy (N.J.)



SEASON/CAREER BESTS

POINTS

Season -

Career 4 vs. Presbyterian (11/10/17)

REBOUNDS

Season -

Career 2 vs. Presbyterian (11/10/17)

ASSISTS

Season -

Career -

BLOCKS

Season -Career -

STEALS

Season -Career -

MINUTES

Season -

Career 10 vs. Presbyterian (11/10/17)

FIELD GOALS MADE

Season ·

Career 2 vs. Presbyterian (11/10/17)

FIELD GOALS ATTEMPTED

Season

Career 5 vs. Presbyterian (11/10/17)

3-PT. FIELD GOALS MADE

Season -

Career -

3-PT. FIELD GOALS ATTEMPTED

Season ·

Career 1 vs. Presbyterian (11/10/17)

FREE THROWS MADE

Season -Career -

FREE THROWS ATTEMPTED

Season -

Career -

- Was trending toward cracking the rotation during the preseason but had to undergo an arthroscopic procedure on his left knee on Oct. 5 and is currently rehabbing
- Appeared in two games last season and was granted a redshirt
- Has great touch for a player his size and is comfortable shooting from the perimeter
- Kent and three of his fellow Blair Academy seniors signed Division I NLIs; the school has produced several high-profile basketball alums, including Luol Deng, Charlie Villanueva and Royal Ivey, who played for Barnes at Texas before embarking on a career in the NBA

ST MIN EG-EGA PCT 3EG-EGA PCT ET-ETA PCT OFF DEF TOT PE A T/O RIK STI PTS

- Kent is the first Delaware native ever to suit up for the Vols
- Enjoys photography as a hobby

2018-19 GAME-BY-GAME STATS

OPPONENT

OPPONENT	DATE	JL	LIIIA	FG-FGA	 316-16	M FCI	FIFTIM	FCI	OFF	JEF 101	FF	Α	1/0	DLK	SIL PIS
Lenoir-Rhyne	11/06/18						INJ								
Louisiana	11/09/18						INJ								
Georgia Tech	11/13/18						INJ								
vs. Louisville	11/21/18						INJ								
vs. #2 Kansas	11/23/18						INJ								
Eastern Kentucky	11/28/18						INJ								
Texas A&M-CC	12/2/18						INJ								
vs. #1 Gonzaga	12/9/18						INJ								
at Memphis	12/15/18						INJ								
Samford	12/19/18						INJ								
Wake Forest	12/22/18						INJ								
Tennessee Tech	12/29/18						INJ								
Georgia	1/5/19						INJ								
at Missouri	1/8/19						INJ								
at Florida	1/12/19						INJ								
Arkansas	1/15/19						INJ								
Alabama	1/19/19						INJ								
at Vanderbilt	1/23/19						INJ								
West Virginia	1/26/19						INJ								
at South Carolina	1/29/19						INJ								
at Texas A&M	2/2/19						INJ								
Missouri	2/5/19						INJ								
Florida	2/9/19						INJ								
South Carolina	2/13/19						INJ								
at Kentucky	2/16/19														
Vanderbilt	2/19/19														
at LSU	2/23/19														
at Ole Miss	2/27/19														
Kentucky	3/2/19														
Mississippi State	3/5/19														
at Auburn	3/9/19														

	Last Season	This Season	Career
Scored 5+ Points	-	-	-
Scored 10+ Points	-	-	-
Had 5+ Rebounds	-	-	-
Had 10+ Rebounds	-	-	-
Had Multiple Blocks	-	-	-
Led the Vols in Blocks	-	-	-
Had Multiple Assists	-	-	-
Made Multiple 3-Pointers	-	-	-
Had a Positive Assist/TO Ratio	-	-	-
Had Multiple Dunks	-	-	-



CAREER STATS

	GP-GS	Min	Avg	FG-A	Pct	3FG-A	Pct	FT-A	Pct	Off-Def-Rebs	Avg	PF-FO	Ast	то	Blk	Stl	Pts	Avg
2017-18	2-0	13	6.5	2-6	.333	0-1	.000	0-0	.000	1-2-3	1.5	1-0	0	0	0	0	4	2.0
2018-10																		

TOTAL

35 YVES PONS



SO Guard/Forward | 6-6 | 209 | Recreation and Sport Management Fuveau, France | INSEP Academy



SEASON/CAREER BESTS

POINTS

Season 10 vs. Eastern Kentucky (11/28/18)

Career Same

REBOUNDS

Season 9 vs. Samford (12/19/18)

Career Same

ASSISTS

Season 4 vs. Samford (12/19/18)

Career Same

BLOCKS

Season 3 vs. Lenoir-Rhyne (11/6/18)

Career Same

STEALS

Season 1 (8x), last at Florida (1/12/19)

Career 2 vs. Mercer (11/29/17)

MINUTES

Season 32 vs. Samford (12/19/18)

Career Same

FIELD GOALS MADE

Season 4 vs. Eastern Kentucky (11/28/18)

Career Same

FIELD GOALS ATTEMPTED

Season 7 vs. Gonzaga (12/9/18)

Career Same

3-PT. FIELD GOALS MADE

Season 2 vs. Eastern Kentucky (11/28/18)

Career Same

3-PT. FIELD GOALS ATTEMPTED

Season 3 (3x), last at Florida (1/12/19)

Career Same

FREE THROWS MADE

Season 2 vs. Tennessee (12/29/18)

Career Same

FREE THROWS ATTEMPTED

Season 3 (3x), last vs. Tennessee Tech (12/29/18)

Career Same

@AIRPONS

Name Pronounced: EEV PAHNS

- Arguably the most athletically gifted player on Tennessee's roster; Impressive physical specimen never took part in an organized weightlifting or strength training program before enrolling at UT
- 14 of his 29 field goals this season have been dunks
- Stepped up with 7 points, 6 rebounds and 1 block in UT's win vs. No. 1 Gonzaga (12/9) in his third career start
- Dropped a career-high 10 points on 4-of-5 shooting to go along with five boards and a pair of blocks in his first career start vs. Eastern Kentucky (11/28)
- Earned a spot on SportCenter's Top 10 plays (No. 4) after an incredible two-handed block vs. EKU's Nick Mayo
- One of four left-handers on the team (along with D.J. Burns, John Fulkerson and Jalen Johnson)
- Completed a practicum with UT's Fan Experience Department during the fall semester
- Was born in Port-au-Prince, Haiti, and moved to France after being adopted at an early age (4-years-old)
- Attended the INSEP (National Institute of Sport and Physical Education) Academy in Paris; other notable INSEP basketball alums include Boris Diaw, Tony Parker and Ronny Turiaf
- He is UT's first-ever men's basketball player from France and just the eighth international player in program history

2018-19 GAME-BY-GAME STATS

OPPONENT	DATE	St	MIN	FG-FGA	PCT	3FG-FGA	PCT	FT-FTA	PCT	OFF	DEF	TOT	PF	Α	T/O	BLK	STL	PTS
Lenoir-Rhyne	11/06/18		21	3-4	.750	0-0	.000	1-3	.333	3	2	5	2	1	1	3	1	7
Louisiana	11/09/18		18	2-3	.667	0-1	.000	0-0	.000	1	6	7	4	1	0	1	1	4
Georgia Tech	11/13/18		10	0-1	.000	0-1	.000	0-0	.000	0	0	0	3	0	0	0	1	0
vs. Louisville	11/21/18		12	1-2	.500	0-1	.000	0-2	.000	1	3	4	1	1	0	0	1	2
vs. #2 Kansas	11/23/18		12	1-2	.500	0-1	.000	0-0	.000	0	1	1	0	0	0	0	0	2
Eastern Kentucky	11/28/18	g	22	4-5	.800	2-3	.667	0-3	.000	3	2	5	1	1	1	2	0	10
Texas A&M-CC	12/2/18	g	16	1-2	.500	0-1	.000	0-0	.000	0	0	0	1	0	5	0	1	2
vs. #1 Gonzaga	12/9/18	g	25	3-7	.429	1-3	.333	0-0	.000	2	4	6	2	1	1	1	1	7
at Memphis	12/15/18	g	11	3-5	.600	1-3	.333	0-0	.000	0	1	1	4	1	1	0	0	7
Samford	12/19/18	g	32	2-4	.500	0-1	.000	0-0	.000	2	7	9	3	4	1	1	1	4
Wake Forest	12/22/18	g	22	0-1	.000	0-0	.000	0-0	.000	0	1	1	3	2	1	0	0	0
Tennessee Tech	12/29/18	g	24	3-3	1.000	0-0	.000	2-3	.667	1	3	4	3	1	1	1	1	8
Georgia	1/5/19	g	20	0-1	.000	0-0	.000	0-0	.000	0	0	0	2	1	1	2	0	0
at Missouri	1/8/19	g	9	1-2	.500	1-1	1.000	0-0	.000	0	0	0	1	0	1	0	0	3
at Florida	1/12/19	g	10	1-3	.333	1-3	.333	0-0	.000	0	1	1	1	1	0	0	1	3
Arkansas	1/15/19	g	21	0-2	.000	0-2	.000	1-2	.500	1	1	2	0	0	0	0	0	1
Alabama	1/19/19	g	14	2-2	1.000	0-0	.000	0-0	.000	2	1	3	1	0	1	1	0	4
at Vanderbilt	1/23/19	g	14	0-1	.000	0-1	.000	0-0	.000	0	2	2	1	0	2	0	0	0
West Virginia	1/26/19		10	0-0	.000	0-0	.000	0-0	.000	0	0	0	2	0	0	0	0	0
at South Carolina	1/29/19		10	0-2	.000	0-1	.000	0-0	.000	0	0	0	0	0	1	0	0	0
at Texas A&M	2/2/19		5	0-0	.000	0-0	.000	0-0	.000	0	0	0	1	0	0	0	0	0
Missouri	2/5/19		7	2-2	1.000	0-0	.000	2-2	1.000	0	1	1	0	2	0	1	0	6
Florida	2/9/19							INJ										
South Carolina	2/13/19		3	0-0	.000	0-0	.000	0-0	.000	0	0	0	0	0	0	0	0	0
at Kentucky	2/16/19																	
Vanderbilt	2/19/19																	
at LSU	2/23/19																	
at Ole Miss	2/27/19																	
Kentucky	3/2/19																	
Mississippi State	3/5/19																	
at Auburn	3/9/19																	

	Last Season	This Season	Career
Scored 5+ Points	-	6	6
Scored 10+ Points	-	1	1
Had 5+ Rebounds	-	5	5
Had Multiple Blocks	-	3	3
Led the Vols in Blocks	-	1	1
Made Multiple 3-Pointers	-	1	1
Had Multiple Steals	1	-	1
Led the Vols in Steals	2	1	3
Had a Positive Assist/TO Ratio	3	6	9
Had Multiple Dunks	1	4	5



	GP-GS	Min	Avg	FG-A	Pct	3FG-A	Pct	FT-A	Pct	Off-Def-Rebs	Avg	PF-FO	Ast	TO	Blk	Stl	Pts	Avg
2017-18	24-0	124	5.2	7-14	.500	2-3	.667	1-2	.500	4-11-15	0.6	17-0	5	5	2	3	17	0.7
2018-19	23-13	348	15.1	29-54	.537	6-23	.261	6-15	.400	16-36-52	2.3	36-0	17	18	13	9	70	3.0
TOTAL	47-13	472	10.0	36-68	529	8-26	308	7-17	412	20-47-67	1.4	53-0	22	23	15	12	87	1.9

ADMIRAL SCHOFIELD



SR Guard | 6-6 | 241 | Africana Studies Zion, Illinois | Zion-Benton Township High School



POINTS

Season 30 vs. Gonzaga (12/9/18)

Career Same

REBOUNDS

Season 11 (2x), last vs. Alabama (1/19/19)

Career 13 vs. Furman (12/20/17)

Season 7 vs. Louisiana (11/9/18) Career 9 vs. Wright State (3/15/18)

BLOCKS

Season 3 vs. Tennessee Tech (12/29/18)

Career Same

STEALS

Season 4 (2x), last vs. Samford (12/19/18) Career 4 (3x), last vs. Samford (12/19/18)

Season 38 vs. Samford (12/19/18)

Career Same

FIELD GOALS MADE

Season 12 vs. Gonzaga (12/9/18)

Career Same

FIELD GOALS ATTEMPTED

Season 22 (2x), last vs. Gonzaga (12/9/18)

Career Same

3-PT. FIELD GOALS MADE

Season 6 vs. Gonzaga (12/9/18)

Career Same

3-PT. FIELD GOALS ATTEMPTED

Season 10 vs. Gonzaga (12/9/18) Career 11 vs. Presbyterian (12/6/16)

FREE THROWS MADE

Season 9 at Memphis (12/15/18) Career 13 vs. Auburn (1/2/18)

FREE THROWS ATTEMPTED

Season 9 at Memphis (12/15/18) Career 13 vs. Auburn (1/2/18)

@ADMIRALELITE15

- Ranks fifth in the SEC in scoring (16.7 ppg) and field-goal percentage (.488); Leads team with 45 3-pointers
- As a high-volume shooter, he's shot 50 percent or better from the floor 14 times this season, including vs. Gonzaga, at Memphis and eight SEC games
- All-SEC honoree has scored 20 points in 15 games during his career, including seven times this season
- His 14 straight points against Arkansas (1/15) tied for fifth all time in UT history in consecutive points scored; finished with 17 points on 7-of-11 shooting and three 3-pointers
- Named Oscar Robertson National Player of the Week after dominant performance to defeat No. 1 Gonzaga (12/9); dropped a career-high 30 points and six 3-pointers, including the game-winner with 24 seconds left
- · Went through the 2018 NBA Draft evaluation process (without hiring an agent) and took part in workouts for several NBA teams in April and May; he announced on May 29 that he planned to return to Tennessee for his senior season
- Stands alongside Lamonté Turner as the two Vols who spend the most time in the gym working on their game
- · His older brother, O'Brien Schofield, played college football at Wisconsin before playing seven seasons in the NFL

2018-19 GAME-BY-GAME STATS

OPPONENT	DATE	St	MIN	FG-FGA	PCT	3FG-FGA	PCT	FT-FTA	PCT	OFF	DEF	TOT	PF	Α	T/O	BLK	STL	PTS
Lenoir-Rhyne	11/06/18	g	30	6-12	.500	1-4	.250	0-0	.000	1	8	9	2	4	0	0	1	13
Louisiana	11/09/18	g	35	7-16	.438	1-4	.250	0-0	.000	0	7	7	2	7	4	0	0	15
Georgia Tech	11/13/18	g	36	3-13	.231	1-4	.250	1-4	.250	1	6	7	3	4	3	1	0	8
vs. Louisville	11/21/18	g	36	7-15	.467	4-8	.500	2-2	1.000	0	6	6	1	4	3	1	0	20
vs. #2 Kansas	11/23/18	g	31	9-22	.409	2-8	.250	1-3	.333	3	3	6	4	2	1	0	0	21
Eastern Kentucky	11/28/18	g	26	8-9	.889	2-2	1.000	2-3	.667	1	3	4	3	1	2	0	0	20
Texas A&M-CC	12/2/18	g	32	6-13	.462	2-6	.333	2-3	.667	0	3	3	0	2	0	0	4	16
vs. #1 Gonzaga	12/9/18	g	30	12-22	.545	6-10	.600	0-0	.000	4	2	6	4	1	2	0	1	30
at Memphis	12/15/18	g	36	8-12	.667	4-8	.500	9-9	1.000	2	9	11	1	2	5	1	1	29
Samford	12/19/18	g	38	8-13	.615	2-3	.667	0-0	.000	0	7	7	0	2	1	0	4	18
Wake Forest	12/22/18	g	29	6-14	.429	0-3	.000	0-0	.000	0	3	3	3	3	1	0	0	12
Tennessee Tech	12/29/18	g	29	7-8	.875	2-2	1.000	0-0	.000	1	2	3	0	1	1	3	1	16
Georgia	1/5/19	g	26	6-11	.545	3-4	.750	3-3	1.000	2	4	6	3	3	2	0	0	18
at Missouri	1/8/19	g	31	6-11	.545	1-3	.333	3-5	.600	1	8	9	3	4	5	0	2	16
at Florida	1/12/19	g	25	6-11	.545	2-5	.400	0-0	.000	0	8	8	4	2	2	1	0	14
Arkansas	1/15/19	g	24	7-11	.636	3-4	.750	0-0	.000	2	3	5	2	2	4	0	0	17
Alabama	1/19/19	g	34	4-17	.235	1-4	.250	3-3	1.000	2	9	11	3	4	1	0	2	12
at Vanderbilt	1/23/19	g	30	2-9	.222	0-6	.000	2-4	.500	0	4	4	4	0	1	0	2	6
West Virginia	1/26/19	g	31	5-16	.313	1-5	.200	3-4	.750	2	8	10	1	2	5	1	1	14
at South Carolina	1/29/19	g	36	9-17	.529	1-5	.200	5-5	1.000	2	7	9	3	4	2	2	1	24
at Texas A&M	2/2/19	g	24	7-14	.500	0-2	.000	0-0	.000	1	2	3	3	1	1	1	0	14
Missouri	2/5/19	g	32	5-10	.500	3-5	.600	0-0	.000	0	1	1	2	1	0	1	2	13
Florida	2/9/19	g	33	6-11	.545	1-2	.500	1-1	1.000	1	5	6	2	2	1	0	1	14
South Carolina	2/13/19	g	34	9-19	.474	2-4	.500	1-1	1.000	1	9	10	2	1	1	0	0	21
at Kentucky	2/16/19																	
Vanderbilt	2/19/19																	
at LSU	2/23/19																	
at Ole Miss	2/27/19																	
Kentucky	3/2/19																	
Mississippi State	3/5/19																	
at Auburn	3/9/19																	

PRODUCTION TRACKER

	Last Season	This Season	Career
Scored 10+ Points	31	22	76
Scored 15+ Points	13	14	39
Scored 20+ Points	7	7	15
Led the Vols in Scoring	7	7	17
Had 10+ Rebounds	4	4	10
Led the Vols in Rebounds	17	7	31
Had a Double-Double	4	4	9
Had Multiple Blocks	3	2	7
Led the Vols in Blocks	6	2	11
Made Multiple 3-Pointers	24	13	46
Made 3+ 3-Pointers	6	6	14
Had Multiple Dunks	2	5	8



	GP-GS	Min	Avg	FG-A	Pct	3FG-A	Pct	FT-A	Pct	Off-Def-Rebs	Avg	PF-FO	Ast	TO	Blk	Stl	Pts	Avg
2015-16	32-22	598	18.7	92-207	.444	25-83	.301	35-39	.897	43-86-129	4.0	88-2	29	22	10	12	244	7.6
2016-17	28-1	533	19.0	78-172	.453	21-54	.389	53-68	.779	26-98-124	4.4	65-2	21	32	5	9	230	8.2
2017-18	35-34	982	28.1	177-396	.447	64-162	.395	68-90	.756	56-168-224	6.4	102-5	52	63	15	34	486	13.9
2018-19	24-24	748	31.2	159-326	.488	45-111	.405	38-50	.760	27-127-154	6.4	55-0	59	48	12	23	401	16.7
ΤΟΤΔΙ	119-81	2861	24.0	506-110	1 460	155-410	378	194-247	785	152-479-631	5 3	310-9	161	165	42	78	1361	11 4

1 LAMONTÉ TURNER



RS-JR Guard | 6-2 | 195 | Communication Studies Florence, Alabama | IMG Academy (Fla.)



SEASON/CAREER BESTS

POINTS

Season 23 vs. West Virginia (1/26/19) Career 25 (2x), last at South Carolina (1/20/18)

REBOUNDS

Season 5 (2x), last vs. Eastern Kentucky (11/28/18) Career 9 vs. North Carolina (12/17/17))

ASSISTS

Season 7 at Texas A&M (2/2/19) Career 9 vs. Wright State (3/15/18)

BLOCKS

Season 1 vs. West Virginia (1/26/19) Career 1 (9x), last vs. West Virginia (1/26/19)

STEALS

Season 3 at Texas A&M (2/2/19) Career 4 vs. Mississippi State (3/9/18)

MINUTES

Season 33 (3x), last at Texas A&M (2/2/19) Career 33 (5x), last at Texas A&M (2/2/19)

FIELD GOALS MADE

Season 8 (2x), last at Texas A&M (2/2/19) Career 8 (3x), last at Texas A&M (2/2/19)

FIELD GOALS ATTEMPTED

Season 13 (2x), last at Texas A&M (2/2/19) Career 15 at Ole Miss (1/17/17)

3-PT. FIELD GOALS MADE

Season 3 (5x), last at Texas A&M (2/2/19) Career 7 vs. Presbyterian (12/6/16)

3-PT. FIELD GOALS ATTEMPTED

Season 9 vs. Kansas (11/23/18) Career 11 vs. Presbyterian (12/6/16)

FREE THROWS MADE

Season 6 vs. Arkansas (1/15/19) Career 13 vs. Auburn (1/2/18)

FREE THROWS ATTEMPTED

Season 6 (2x), last vs. West Virginia (1/26/19) Career 13 vs. Auburn (1/2/18)

@LTURN1

First name pronounced: luh-MAHN-tay

- 56 percent of his career field goals have been made from beyond the 3-point line; has made multiple threes in 11 games this season
- Averaging 13.8 ppg on 60-percent shooting, 4.7 apg and 1.3 spg in his six starts this season
- As the team's most dangerous 3-point shooter, he's hit multiple threes in nine of the last 11 games while shooting 48 percent (25-of-52) from deep during that stretch
- One of four Vols on the team shooting above 80 percent from the free-throw line (.829)
- Posted a season-high 23 points on 8-of-10 shooting from the floor in start against West Virginia (1/26)
- Led the Vols in scoring against Arkansas (1/15) with 21 points behind 6-of-8 shooting and three 3-pointers
- Part of a 10-man team of collegians who traveled to compete in the Czech Republic and Spain through Athletes in Action last summer
- SEC Co-Sixth Man of the Year led the Vols in 3-pointers made (70) and 3-point shooting percentage (.395) while finishing as the team's third-leading scorer (10.9 ppg)
- Stands alongside Admiral Schofield as the two Vols who spend the most time in the gym working on their game

2018-19 GAME-BY-GAME STATS

OPPONENT	DATE	St	MIN	FG-FGA	PCT	3FG-FGA	PCT	FT-FTA	PCT	OFF	DEF	TOT	PF	Α	T/O	BLK	STL	PTS
Lenoir-Rhyne	11/06/18							INJ										
Louisiana	11/09/18							INJ										
Georgia Tech	11/13/18							INJ										
vs. Louisville	11/21/18		25	4-10	.400	3-8	.375	2-4	.500	0	5	5	4	4	1	0	2	13
vs. #2 Kansas	11/23/18		27	3-13	.231	2-9	.222	2-2	1.000	0	3	3	3	3	0	0	1	10
Eastern Kentucky	11/28/18		19	2-11	.182	0-8	.000	3-4	.750	0	5	5	3	5	2	0	2	7
Texas A&M-CC	12/2/18							INJ										
vs. #1 Gonzaga	12/9/18							INJ										
at Memphis	12/15/18							INJ										
Samford	12/19/18							INJ										
Wake Forest	12/22/18							INJ										
Tennessee Tech	12/29/18							INJ										
Georgia	1/5/19		15	2-5	.400	0-3	.000	2-2	1.000	0	1	1	4	2	0	0	1	6
at Missouri	1/8/19		29	3-5	.600	3-4	.750	0-0	.000	0	2	2	5	1	2	0	0	9
at Florida	1/12/19		29	4-8	.500	2-6	.333	2-3	.667	0	1	1	3	1	3	0	0	12
Arkansas	1/15/19		19	6-8	.750	3-4	.750	6-6	1.000	0	2	2	3	2	2	0	1	21
Alabama	1/19/19		24	1-4	.250	0-2	.000	4-4	1.000	0	0	0	4	1	2	0	1	6
at Vanderbilt	1/23/19		33	2-8	.250	2-5	.400	2-2	1.000	0	2	2	4	5	0	0	0	8
West Virginia	1/26/19	g	33	8-10	.800	3-5	.600	4-6	.667	1	1	2	1	5	1	1	2	23
at South Carolina	1/29/19	g	32	5-8	.625	3-6	.500	0-0	.000	0	1	1	3	3	1	0	2	13
at Texas A&M	2/2/19	g	33	8-13	.615	3-6	.500	0-0	.000	0	2	2	2	7	1	0	3	19
Missouri	2/5/19	g	28	3-6	.500	1-2	.500	2-2	1.000	0	1	1	2	6	0	0	0	9
Florida	2/9/19	g	33	3-7	.429	3-6	.500	0-0	.000	0	3	3	2	3	4	1	0	9
South Carolina	2/13/19	g	34	4-8	.500	2-6	.333	0-0	.000	2	2	4	2	4	3	0	1	10
at Kentucky	2/16/19																	
Vanderbilt	2/19/19																	
at LSU	2/23/19																	
at Ole Miss	2/27/19																	
Kentucky	3/2/19																	
Mississippi State	3/5/19																	
at Auburn	3/9/19																	

PRODUCTION TRACKER

	Last Season	This Season	Career
Scored 15+ Points	10	3	17
Scored 20+ Points	4	2	7
Led the Vols in Scoring	10	2	15
Had 5+ Assists	3	5	13
Led the Vols in Assists	4	1	16
Had Multiple Steals	4	5	13
Had 3+ Steals	1	1	4
Led the Vols in Steals	8	4	17
Made Multiple 3-Pointers	20	11	41
Made 4+ 3-Pointers	6	-	8
Had a Positive Assist/TO Ratio	18	10	46



	GP-GS	Min	Avg	FG-A	Pct	3FG-A	Pct	FT-A	Pct	Off-Def-Rebs	Avg	PF-FO	Ast	TO	Blk	Stl	Pts	Avg
2015-16								REDSHIR	T.									
2016-17	32-6	663	20.7	76-214	.355	41-125	.328	70-91	.769	10-71-81	2.5	67-0	86	55	6	19	263	8.2
2017-18	35-0	885	25.3	118-296	.399	70-177	.395	75-85	.882	19-92-111	3.2	70-2	78	43	2	24	381	10.9
2018-19	15-6	413	27.5	58-124	.468	30-80	.375	29-35	.829	3-31-34	2.3	45-1	52	22	2	16	175	11.7
TOTAL	82-12	1961	23.9	252-634	1 397	141-382	.369	174-211	825	32-194-226	2.8	182-3	216	120	10	59	819	10.0

15 DERRICK WALKER JR.



SO Forward | 6-8 | 236 | Communication Studies Kansas City, Missouri | Sunrise Christian Academy



SEASON/CAREER BESTS

POINTS

Season 5 (2x), last vs. Georgia (1/5/19) Career 10 at South Carolina (1/20/18)

REBOUNDS

Season 4 vs. Texas A&M-CC (12/2/18) Career 7 (2x), last at Ole Miss (2/24/18)

ASSISTS

Season 1 (6x), last vs. West Virginia (1/26/19) Career 2 (2x), last vs. LSU (1/31/18)

BLOCKS

Season 1 (2x), last vs. Tennessee Tech (12/29/18) Career 2 at Alabama (2/10/18)

STEALS

Season 2 vs. West Virginia (1/26/19) Career Same

MINUTES

Season 14 (2x), last vs. Texas A&M-CC (12/2/18) Career 25 at South Carolina (1/20/18)

FIELD GOALS MADE

Season 2 (2x), last vs. Georgia (1/5/19) Career 5 at South Carolina (1/20/18)

FIELD GOALS ATTEMPTED

Season 3 (2x), last vs. Georgia (1/5/19) Career 5 (2x), last at Ole Miss (2/24/18)

3-PT. FIELD GOALS MADE

Season -Career -

3-PT. FIELD GOALS ATTEMPTED

Season -Career -

FREE THROWS MADE

Season 1 (5x), last at South Carolina (1/29/19) Career 3 vs. Vanderbilt (1/23/18)

FREE THROWS ATTEMPTED

Season 5 at South Carolina (1/29/19) Career Same

@DERRIC_K

- Shooting .706 (24-of-34) during SEC play for his career
- Had a big 3-point play to shift the momentum towards UT's favor on the road at South Carolina (1/29); finished with three points, three rebounds and a steal in 13 minutes of action
- Tallied a career-high two steals and an assist in win over West Virginia (1/26/19)
- Recorded five points, two rebounds and an assist in win over Georgia (1/5)
- Scored a season-high five points in UT's win over Samford (12/19)
- Had three points, four rebounds and a block in 14 minutes of action vs. Texas A&M-CC (12/2)
- While defense and rebounding were his main areas of focus, he shot .679 (19-of 28) during SEC play last year
- Is a member of the 2018-19 VOLeaders Academy, taking part in a year-long specialized leadership curriculum
 Played his AALI ball for Makan Flite on the Nike EVRI, given the summer of 2016, helping that squad win
- Played his AAU ball for MoKan Elite on the Nike EYBL circuit during the summer of 2016, helping that squad win the prestigious Nike Peach Jam championship in July; was teammates with Michael Porter Jr. (Denver Nuggets) and Trae Young (Atlanta Hawks)
- Became the first Missouri native ever to letter for the Vols on the hardwood

2018-19 GAME-BY-GAME STATS

OPPONENT	DATE	St	MIN	FG-FGA	PCT	3FG-FGA	PCT	FT-FTA	PCT	OFF	DEF	TOT	PF	Α	T/O	BLK	STL	PTS
Lenoir-Rhyne	11/06/18		14	1-3	.333	0-0	.000	0-3	.000	0	3	3	2	1	1	0	0	2
Louisiana	11/09/18		2	0-1	.000	0-0	.000	0-0	.000	1	0	1	0	0	0	0	0	0
Georgia Tech	11/13/18							DNP										
vs. Louisville	11/21/18		1	0-0	.000	0-0	.000	0-0	.000	0	0	0	0	0	0	0	0	0
vs. #2 Kansas	11/23/18		4	0-1	.000	0-0	.000	0-1	.000	0	2	2	1	0	1	0	0	0
Eastern Kentucky	11/28/18		7	0-0	.000	0-0	.000	0-0	.000	0	2	2	0	0	2	0	0	0
Texas A&M-CC	12/2/18		14	1-2	.500	0-0	.000	1-4	.250	1	3	4	1	0	0	1	0	3
vs. #1 Gonzaga	12/9/18		4	0-1	.000	0-0	.000	0-0	.000	0	0	0	0	0	0	0	0	0
at Memphis	12/15/18		3	0-0	.000	0-0	.000	0-0	.000	0	0	0	0	1	0	0	1	0
Samford	12/19/18		6	2-2	1.000	0-0	.000	1-2	.500	0	1	1	3	0	0	0	0	5
Wake Forest	12/22/18		6	0-0	.000	0-0	.000	0-0	.000	0	2	2	0	0	0	0	0	0
Tennessee Tech	12/29/18		13	0-1	.000	0-0	.000	0-0	.000	1	2	3	1	1	1	1	0	0
Georgia	1/5/19		10	2-3	.667	0-0	.000	1-2	.500	1	1	2	3	1	0	0	0	5
at Missouri	1/8/19		5	0-0	.000	0-0	.000	0-0	.000	0	0	0	1	0	0	0	0	0
at Florida	1/12/19		4	0-0	.000	0-0	.000	0-0	.000	0	0	0	0	1	0	0	0	0
Arkansas	1/15/19		3	1-1	1.000	0-0	.000	1-2	.500	1	1	2	0	0	0	0	0	3
Alabama	1/19/19							DNP										
at Vanderbilt	1/23/19		1	1-1	1.000	0-0	.000	0-0	.000	0	0	0	0	0	0	0	0	2
West Virginia	1/26/19		9	0-0	.000	0-0	.000	0-0	.000	0	0	0	3	1	0	0	2	0
at South Carolina	1/29/19		13	1-1	1.000	0-0	.000	1-5	.200	2	1	3	2	0	0	0	1	3
at Texas A&M	2/2/19		2	0-0	.000	0-0	.000	0-0	.000	0	0	0	0	0	0	0	0	0
Missouri	2/5/19							DNP										
Florida	2/9/19		4	0-0	.000	0-0	.000	0-0	.000	0	0	0	0	0	0	0	0	0
South Carolina	2/13/19							DNP										
at Kentucky	2/16/19																	
Vanderbilt	2/19/19																	
at LSU	2/23/19																	
at Ole Miss	2/27/19																	
Kentucky	3/2/19																	
Mississippi State	3/5/19																	
at Auburn	3/9/19																	

	Last Season	This Season	Career
Scored 5+ Points	6	2	8
Scored 10+ Points	1	-	1
Led the Vols in Scoring	-	-	-
Had 5+ Rebounds	5	-	5
Had 10+ Rebounds	-	-	-
Led the Vols in Rebounds	3	-	3
Had Multiple Assists	-	-	-
Had Multiple Steals	-	1	1
Had Multiple Blocks	1	-	1
Led the Vols in Blocks	2	-	2
Had Multiple Dunks	-	-	-



	GP-GS	Min	Avg	FG-A	Pct	3FG-A	Pct	FT-A	Pct	Off-Def-Rebs	Avg	PF-FO	Ast	то	Blk	Stl	Pts	Avg
2017-18	34-0	299	8.8	28-47	.596	0-0	.000	10-25	.400	29-46-75	2.2	43-0	9	21	7	3	66	1.9
2018-19	20-0	125	6.3	9-17	.529	0-0	.000	5-19	.263	7-18-25	1.3	17-0	6	5	2	4	23	1.2
TOTAL	54-0	424	7.9	37-64	.578	0-0	.000	15-44	.341	36-64-100	1.9	60-0	15	26	9	7	89	1.6

GRANT WILLIAMS



JR Forward | 6-7 | 236 | Supply Chain Management Charlotte, North Carolina | Providence Day School



POINTS

Season 43 at Vanderbilt (1/23/19)

Career Same

REBOUNDS

Season 12 vs. Gonzaga (12/9/18) Career 14 at LSU (3/1/17)

ASSISTS

Season 7 (2x), last vs. South Carolina (2/13/19)

Career Same

BLOCKS

Season 4 at Vanderbilt (1/23/19) Career 6 at Texas A&M (12/29/16)

Season 4 at South Carolina (1/29/19) Career 4 (2x), at South Carolina (1/29/19)

MINUTES

Season 38 at Vanderbilt (1/23/19)

Career Same

FIELD GOALS MADE

Season 11 vs. Louisiana (11/9/18) Career 12 at Vanderbilt (1/9/18)

FIELD GOALS ATTEMPTED

Season 15 (3x), last at Vanderbilt (1/23/19) Career 20 at Vanderbilt (1/9/18)

3-PT. FIELD GOALS MADE

Season 3 vs. Louisiana (11/9/18)

Career Same

3-PT. FIELD GOALS ATTEMPTED

Season 4 vs. Louisiana (11/9/18) Career 4 (3x), last vs. Louisiana (11/9/18)

FREE THROWS MADE

Season 23 at Vanderbilt (1/23/19)

Career Same

FREE THROWS ATTEMPTED

Season 23 at Vanderbilt (1/23/19)

Career Same

@GRWILL2

- His 43 points at Vanderbilt (1/23) were the most by a Vol since all-time leading scorer Allan Houston also dropped 43 against LSU on Feb. 10, 1990. Williams' effort also tied for the fifth-most points in a single game in school history.
- His 23-of-23 performance at the free-throw line at Vandy (1/23) was the most free throws made without a miss by a player in Division I in the last 60 years (24-of-24 by Oklahoma State's Arlen Clark vs. Colorado, 3/7/1959)
- Ranks in the top 10 of the SEC in scoring (1st/19.4 ppg), field-goal percentage (2nd/.579), rebounding (6th/7.4 rpg), free-throw percentage (6th/.832) and assists (T-10th/3.5)
- No junior in Division I has made (437) or attempted (580) more career free throws than Williams; 32 percent (149 of 466) of his scoring this season has come at the charity stripe
- According to Basketball Reference, he ranks eighth in the country in offensive rating (132.8) and ninth in player efficiency rating (31.8)
- Ranks in the top 10 of UT's all-time career lists for blocks (5th/143) and offensive rebounds (10th/223)
- Joined Naismith Memorial Basketball Hall of Famer Bernard King as the only Vols ever to earn SEC Play of the Year distinction as underclassmen

2018-19 GAME-BY-GAME STATS

OPPONENT	DATE	St	MIN	FG-FGA	PCT	3FG-FGA	PCT	FT-FTA	PCT	OFF	DEF	TOT	PF	Α	T/O	BLK	STL	PTS
Lenoir-Rhyne	11/06/18	f	29	5-9	.556	1-2	.500	2-2	1.000	0	7	7	2	5	1	2	2	13
Louisiana	11/09/18	f	34	11-15	.733	3-4	.750	6-7	.857	3	7	10	3	3	3	0	2	31
Georgia Tech	11/13/18	f	31	6-10	.600	0-1	.000	10-16	.625	3	5	8	4	3	4	0	0	22
vs. Louisville	11/21/18	f	34	9-15	.600	0-0	.000	6-9	.667	4	5	9	2	4	2	3	0	24
vs. #2 Kansas	11/23/18	f	34	6-13	.462	1-2	.500	5-6	.833	2	6	8	5	6	5	1	2	18
Eastern Kentucky	11/28/18	f	28	6-10	.600	0-1	.000	9-9	1.000	3	8	11	2	5	2	3	0	21
Texas A&M-CC	12/2/18	f	29	5-9	.556	0-1	.000	4-4	1.000	1	8	9	0	4	2	2	1	14
vs. #1 Gonzaga	12/9/18	f	34	6-13	.462	1-2	.500	3-3	1.000	4	8	12	5	7	1	1	0	16
at Memphis	12/15/18	f	33	6-11	.545	1-2	.500	6-8	.750	0	4	4	4	5	2	2	0	19
Samford	12/19/18	f	27	5-9	.556	0-0	.000	6-9	.667	1	4	5	2	2	0	2	1	16
Wake Forest	12/22/18	f	36	7-14	.500	0-2	.000	8-9	.889	2	8	10	2	2	1	3	2	22
Tennessee Tech	12/29/18	f	25	10-11	.909	0-0	.000	5-6	.833	1	6	7	2	2	2	2	3	25
Georgia	1/5/19	f	24	4-5	.800	1-1	1.000	9-11	.818	1	7	8	2	5	2	1	2	18
at Missouri	1/8/19	f	22	1-8	.125	0-2	.000	2-2	1.000	0	1	1	5	1	0	0	0	4
at Florida	1/12/19	f	36	8-11	.727	1-1	1.000	3-4	.750	4	5	9	3	4	3	2	2	20
Arkansas	1/15/19	f	33	2-7	.286	0-1	.000	14-14	1.000	2	5	7	2	4	3	1	0	18
Alabama	1/19/19	f	34	8-17	.471	0-1	.000	5-7	.714	2	0	2	5	0	2	1	1	21
at Vanderbilt	1/23/19	f	38	10-15	.667	0-2	.000	23-23	1.000	1	7	8	3	2	3	4	1	43
West Virginia	1/26/19	f	32	5-8	.625	0-1	.000	9-12	.750	2	1	3	1	4	4	1	3	19
at South Carolina	1/29/19	f	34	9-15	.600	0-2	.000	5-8	.625	2	7	9	3	0	2	0	4	23
at Texas A&M	2/2/19	f	36	9-12	.750	0-1	.000	4-4	1.000	3	7	10	2	4	2	2	1	22
Missouri	2/5/19	f	28	5-10	.500	0-1	.000	3-3	1.000	1	5	6	3	2	4	2	0	13
Florida	2/9/19	f	33	7-11	.636	0-0	.000	2-3	.667	3	3	6	4	3	1	0	0	16
South Carolina	2/13/19	f	34	4-8	.500	0-0	.000	0-0	.000	3	6	9	1	7	1	3	1	8
at Kentucky	2/16/19																	
Vanderbilt	2/19/19																	
at LSU	2/23/19																	
at Ole Miss	2/27/19																	
Kentucky	3/2/19																	
Mississippi State	3/5/19																	
at Auburn	3/9/19																	

PRODUCTION TRACKER

	Last Season	This Season	Career
Scored 10+ Points	29	22	71
Scored 15+ Points	17	19	48
Scored 20+ Points	8	11	22
Led the Vols in Scoring	12	12	33
Had 5+ Rebounds	24	20	65
Had 10+ Rebounds	3	5	13
Led the Vols in Rebounds	9	13	34
Had Multiple Assists	20	21	51
Had Multiple Steals	4	9	20
Had Multiple Blocks	14	13	13
Led the Vols in Blocks	16	10	44
Had a Double-Double	1	5	10



	GP-GS	Min	Avg	FG-A	Pct	3FG-A	Pct	FT-A	Pct	Off-Def-Rebs	Avg	PF-FO	Ast	TO	Blk	Stl	Pts	Avg
2016-17	32-29	814	25.4	132-262	.504	12-32	.375	126-189	.667	94-95-189	5.9	105-6	36	62	61	26	402	12.6
2017-18	35-35	1008	28.8	183-387	.473	3-25	.120	162-212	.764	81-130-211	6.0	116-6	66	74	44	21	531	15.2
2018-19	24-24	758	31.6	154-266	.579	9-30	.300	149-179	.832	48-130-178	7.4	67-4	84	52	38	28	466	19.4
TOTAL	91-88	2580	28.4	469-915	.513	24-87	.276	437-580	.753	223-355-578	6.4	288-16	186	188	143	75	1399	15.4

12 BRAD WOODSON



SR Guard | 6-1 | 177 | Kinesiology Murfreesboro, Tennessee | Riverdale High School



SEASON/CAREER BESTS

POINTS

Season 3 vs. Texas A&M-CC (12/2) Career 5 vs. Presbyterian (12/6/16)

REBOUNDS

Season 1 vs. Lenoir-Rhyne (11/6/18) Career 3 at South Carolina (2/24/16)

ASSISTS

Season 1 (2x), last vs. Texas A&M-CC (12/2) Career 1 (6x), last vs. Texas A&M-CC (12/2)

BLOCKS

Season -

Career 1 vs. Missouri (2/18/17)

STEALS

Season 1 vs. Eastern Kentucky (11/28/18) Career 1(3x), last vs. Eastern Kentucky (11/28/18)

MINUTES

Season 3 (2x), last vs. Texas A&M-CC (12/2) Career 18 at South Carolina (2/24/16)

FIELD GOALS MADE

Season 1 vs. Texas A&M-CC (12/2) Career 1 (5x), last vs. Texas A&M-CC (12/2/18)

FIELD GOALS ATTEMPTED

Season 1 vs. Texas A&M-CC (12/2) Career 5 at South Carolina (2/24/16)

3-PT. FIELD GOALS MADE

Season 1 vs. Texas A&M-CC (12/2) Career 1 (3x), last Texas A&M-CC (12/2)

3-PT. FIELD GOALS ATTEMPTED

Season 1 vs. Texas A&M-CC (12/2) Career 5 at South Carolina (2/24/16)

FREE THROWS MADE

Season 2 vs. Georgia (1/5/19) Career 2 (3x), last vs. Presbyterian (12/6/16)

FREE THROWS ATTEMPTED

Season 2 vs. Georgia (1/5/19) Career 2 (3x), last vs. Georgia (1/5/19)

@BWOODSON_12

- Has appeared in 18 career games
- Knocked down a 3-pointer and recorded an assist in win vs. Texas A&M-CC (12/2)
- Recorded an assist and a steal while also drawing a charge in win vs. Eastern Kentucky (11/28)
- Knows how to play every position on the court (assignments, responsibilities, etc.)
- Was a 1,000-point scorer at Riverdale High School, where his father, Kevin, was the varsity head coach
- Also played third base for Riverdale's varsity baseball team, which won district, region and substate championships when he was a junior in 2014 (32 total wins)
- Had perfect attendance from kindergarten through high school
- Volunteers as a middle school mentor and Sunday school teacher at his church in Knoxville
- Big fan of the Chicago Cubs
- One of four walk-ons on the team, along with senior Lucas Campbell, redshirt sophomore Jacob Fleschman and freshman Brock Jancek

2018-19 GAME-BY-GAME STATS

OPPONENT	DATE	St	MIN	FG-FGA	PCT	3FG-FGA	PCT	FT-FTA	PCT	OFF	DEF	TOT	PF	Α	T/O	BLK	STL	PTS
Lenoir-Rhyne	11/06/18		3	0-0	.000	0-0	.000	0-0	.000	0	1	1	1	0	0	0	0	0
Louisiana	11/09/18							DNP										
Georgia Tech	11/13/18							DNP										
vs. Louisville	11/21/18							DNP										
vs. #2 Kansas	11/23/18							DNP										
Eastern Kentucky	11/28/18		1	0-0	.000	0-0	.000	0-0	.000	0	0	0	0	1	0	0	1	0
Texas A&M-CC	12/2/18		3	1-1	1.000	1-1	1.000	0-0	.000	0	0	0	0	1	0	0	0	3
vs. #1 Gonzaga	12/9/18							DNP										
at Memphis	12/15/18							DNP										
Samford	12/19/18							DNP										
Wake Forest	12/22/18							DNP										
Tennessee Tech	12/29/18							INJ										
Georgia	1/5/19		2	0-1	.000	0-1	.000	2-2	1.000	0	0	0	0	0	0	0	0	2
at Missouri	1/8/19							DNP										
at Florida	1/12/19							DNP										
Arkansas	1/15/19							DNP										
Alabama	1/19/19							DNP										
at Vanderbilt	1/23/19							DNP										
West Virginia	1/26/19							DNP										
at South Carolina	1/29/19							DNP										
at Texas A&M	2/2/19							DNP										
Missouri	2/5/19							DNP										
Florida	2/9/19							DNP										
South Carolina	2/13/19							DNP										
at Kentucky	2/16/19																	
Vanderbilt	2/19/19																	
at LSU	2/23/19																	
at Ole Miss	2/27/19																	
Kentucky	3/2/19																	
Mississippi State	3/5/19																	
at Auburn	3/9/19																	



	GP-GS	Min	Avg	FG-A	Pct	3FG-A	Pct	FT-A	Pct	Off-Def-Rebs	Avg	PF-FO	Ast	TO	Blk	Stl	Pts	Avg
2015-16	10-0	63	6.3	2-14	.143	1-9	.111	2-2	1.000	3-5-8	8.0	6-0	3	2	0	1	7	0.7
2016-17	4-0	11	2.8	2-7	.286	1-4	.250	2-2	1.000	0-0-0	0.0	1-0	1	0	1	1	7	1.8
2017-18	2-0	6	3.0	0-2	.000	0-2	.000	0-0	.000	0-0-0	0.0	1-0	0	0	0	0	0	0.0
2018-19	4-0	9	2.3	1-2	.500	1-2	.500	2-2	1.000	0-1-1	0.3	1-0	2	0	0	1	5	1.3
TOTAL	20-0	89	4.5	5-25	.200	3-17	.176	6-6	1.000	3-6-9	0.5	9-0	6	2	1	3	19	1.0

THE LAST TIME...

LAST TIME A TENNESSEE PLAYER...

- **Scored 40 Points:** 43 by Grant Williams at Vanderbilt (1/23/19)
- Scored 35 Points: 43 by Grant Williams at Vanderbilt (1/23/19)
- Scored 30 Points: 43 by Grant Williams at Vanderbilt (1/23/19)
- Scored 25 Points: 43 by Grant Williams at Vanderbilt (1/23/19)
- Scored 30 Or More Points In Back-To-Back Games: Chris Lofton with 34 vs. Memphis (12/6/06) and 32 vs. Western Kentucky (12/16/06)
- Scored 25 or More Points in Back-To-Back Games:
 Admiral Schofield with 30 vs. #1 Gonzaga (12/9/18) and 29 at Memphis (12/15/18)
- Scored 20 or More Points in Five Consecutive Games:
 Seven Games: Kevin Punter Jr. with 24 vs. Gardner-Webb (11/22/15), 26 vs. Army West Point (11/24/15), 24 vs. George Washington (12/27/15), 23 vs. Nebraska (11/28/15), 27 at Butler (12/12/15), 24 vs. Florida Atlantic (12/16/15) and 23 vs. Gonzaga (12/19/15)
- **Grabbed 20 Rebounds:** 20 by Jeronne Maymon vs. Memphis (11/22/11)
- **Grabbed 15 Rebounds:** 17 by Kyle Alexander at Missouri (1/8/19)
- **Grabbed 10 Offensive Rebounds:** 10 by Jeronne Maymon vs. NC State (12/18/13)
- **Made 15 Field Goals:** 15 (15-19) by Dyron Nix vs. Tennessee Tech (11/25/88)
- Made 10 Field Goals: 10 (10-15) by Grant Williams at Vanderbilt (1/23/19)
- Attempted 25 Field Goals: 27 (14-27) by Allan Houston vs. LSU (2/10/90)
- Attempted 20 Field Goals: 22 (12-22) by Admiral Schofield vs. Gonzaga (12/9/18)
- **Made 8 3-pointers:** 8 (8-11) by Jordan McRae at Georgia (3/2/13)
- **Made 7 3-pointers:** 7 (7-11) by Lamonté Turner vs. Presbyterian (12/6/16)
- Made 6 3-pointers: 6 (6-10) by Admiral Schofield vs. Gonzaga (12/9/18)
- **Attempted 15 3-pointers:** 15 (6-15) by Chris Lofton at Vanderbilt (2/26/08)
- **Attempted 10 3-pointers:** 10 (6-10) by Admiral Schofield vs. Gonzaga (12/9/18)
- Made 15 Free Throws: 23 (23-23) by Grant Williams at Vanderbilt (1/23/19)
- Made 10 Free Throws: 23 (23-23) by Grant Williams at Vanderbilt (1/23/19)
- Attempted 20 Free Throws: 23 (23-23) by Grant Williams at Vanderbilt (1/23/19)
- Attempted 15 Free Throws: 23 (23-23) by Grant Williams at Vanderbilt (1/23/19)
- Had 15 Assists: 15 by Fred Jenkins vs. Georgia (2/28/87) Had 10 Assists: 10 by Jordan Bone at Texas A&M (2/2/19)
- Had 6 Steals: 6 by Josh Richardson vs. Butler (12/14/14) Had 5 Steals: 5 by Devon Baulkman vs. Vanderbilt (3/10/16)
- Had 5 Blocks: 5 by Kyle Alexander vs. Alabama (1/19/19)
- **Played Every Minute Of A Game:** 40 minutes by Kevin Punter Jr. at Mississippi State (1/16/16)
- Converted A 4-Point Play: Jalen Johnson vs. South Carolina (2/13/19)

- Hit A Shot At The Buzzer To Send A Game To Overtime:
 - Robert Hubbs III hit a driving layup as time expired to tie the game 67-67. Tennessee won 76-73 in overtime at Vanderbilt (2/11/15).
- Hit A Shot In The Closing Seconds To Send A Game To Overtime: Lamonté Turner made a 3-pointer vs. Purdue with 5.1 seconds left in regulation, tying the game at 63. Tennessee went on to win, 78-75, in overtime (11/22/17)
- Hit A Shot At The Buzzer To Win A Game: Brian Williams grabbed an offensive rebound off a Tobias Harris missed 3-pointer and sank a four-footer just off the right block at the buzzer to give Tennessee a 59-57 win at Georgia (1/18/11)
- Hit A Closing-Seconds Shot To Win A Game: Lamonté Turner made a go-ahead 3-pointer with 26 seconds left to play in UT's 61-59 victory at Kentucky (2/6/18)
- Scored 20 or more points in a first half: Jordan McRae (20 of his 24) vs. South Carolina (2/8/14)
- Scored 20 or more points in a second half: Grant Williams (25 of his 43) at Vanderbilt (1/23/19)
- Had A Triple-Double: Tyler Smith (12 points, 10 rebounds, 10 assists) vs. UNC Asheville (12/3/08)

 The only triple-double in Tennessee basketball history

LAST TIME TENNESSEE...

- Scored 110 Points: 124 vs. UNC Asheville (11/17/09) Scored 105 Points: 106 vs. Arkansas (1/15/19) Scored 100 Points: 106 vs. Arkansas (1/15/19)
- **Allowed 100 Points:** 105 vs. Texas (12/23/06, OT)
- Scored 60 Points in a Half: 62 (2nd half) vs. East Carolina (11/20/09)
- **Did Not Score 20+ Points in a Half:** 18 (1st half) vs. Vanderbilt (2/22/17)
- Grabbed 55 Rebounds: 58 vs. UT Martin (11/18/08) Grabbed 50 Rebounds: 50 vs. Eastern Kentucky (11/28/18)
- Made 40 Field Goals: 40 (40-62) at Texas A&M (2/2/19)
- Attempted 90 Field Goals: 91 (38-91) vs. LSU (2/10/90) Attempted 80 Field Goals: 80 (29-80) vs. Purdue (11/22/17) Attempted 70 Field Goals: 72 (29-72) vs. Gonzaga (12/9/18)
- **Made 15 3-pointers:** 16 (16-33) vs. Presbyterian (12/6/16) **Made 10 3-pointers:** 11 (11-18) vs. Arkansas (1/15/19)
- **Attempted 35 3-pointers:** 39 (13-39) vs. Chattanooga (1/2/12) **Attempted 30 3-pointers:** 30 (12-30) at lowa State (1/27/18)
- **Made 45 Free Throws:** 45 (45-60) vs. George Washington (12/28/00)
- **Made 40 Free Throws:** 45 (45-60) vs. George Washington (12/28/00)
- **Attempted 55 Free Throws:** 60 (45-60) vs. George Washington (12/28/00)
- Had 30 Assists: 30 vs. Tusculum (1/4/14) Had 25 Assists: 28 at Texas A&M (2/2/19) Had 20 Steals: 21 vs. North Carolina A&T (12/23/09)

Had 15 Steals: 15 at Vanderbilt (2/22/11) **Had 12 Blocks:** 12 vs. Tennessee Tech (12/29/18)

Never trailed in a game: at Texas A&M (2/2/19)

- Faced a 25-Point Deficit: Trailed 78-50 in second half at Alabama (2/10/18); lost 78-50
- Faced a 20-Point Deficit: Trailed 78-50 in second half at Alabama (2/10/18); lost 78-50
- Faced a 15-Point Deficit: Trailed 33-16 in first half vs. Kentucky (3/11/18); lost 77-72
- Overcame a 20-Point Deficit To Win: Trailed 13-34 in first half, won 84-77 vs. Kentucky (2/2/16)
- Overcame a 15-Point Deficit To Win: Trailed 40-24 in second half vs. Alabama (3/4/17); won 59-54
- **Overcame a 10-Point Deficit To Win:** Trailed 19-7 in first half vs. West Virginia (1/26/19); won 83-66
- Overcame a 15-Point Halftime Deficit To Win: Trailed 35-50 at halftime, won 111-105 in overtime vs. Texas (12/23/06)
- Overcame a 10-Point Halftime Deficit To Win: Trailed 45-35 at halftime, won 92-84 at Vanderbilt (1/9/18)
- **Did Not Make A 3-Pointer:** 0 (0-8) vs. Duke (11/21/11) Active 3-point streak: 258 games
- Played a Half Without a Committing a Turnover: Second half vs. George Washington (11/27/15)
- Had Six Players Score In Double Figures in Same Game: Robert Hubbs III (16), Lamonté Turner (15), Jordan Bowden (14), Kyle Alexander (13), Grant Williams (13), Shembari Phillips (11) vs. Appalachian State (11/15/16)
- Had Seven Players Score In Double Figures in Same Game: Vincent Yarbrough (18), Charles Hathaway (12), Harris Walker (12), Marcus Haislip (12), Isiah Victor (11), Tony Harris (11), Terrence Woods (11) vs. East Tennessee State (11/19/00)
- Had Two Players Record Double-Doubles in Same Game: Jordan Bone (18 pts, 10 assts) and Grant Williams (22 pts, 10 rebs) at Texas A&M (2/2/19)
- Tennessee Did Not Have A Player Score in Double Figures: at Georgetown (11/30/12)
- Opponent Did Not Have A Player Score in Double Figures: vs. Lenoir-Rhyne (11/6/18)
- Had Three Players Score 20+ Points in Same Game: Jordan McRae (21), Josh Richardson (20) and Jarnell Stokes (20) vs. Virginia (12/30/13)
- Had Two Players Score 25+ Points in Same Game: Armani Moore (29) and Kevin Punter Jr. (26) vs. Army West Point (11/24/15)
- Tennessee Player Made SportCenter's Top 10 Plays:

 Jordan Bowden at Vanderbilt (1/23/19). One-handed alley-oop dunk off an under-basket out of bounds play;

 No. 3 play
- **Tennessee Player was Called for a Technical Foul:** Admiral Schofield at Texas A&M (2/2/19)
- **Tennessee Player was Ejected:** Yemi Makanjuola (type-2 flagrant foul) at Vanderbilt (1/24/12)
- **Tennessee Head Coach was Called for a Technical Foul:** Rick Barnes at Missouri (1/8/19)
- **Tennessee Head Coach was Ejected:** Bruce Pearl vs. College of Charleston (12/31/10)
- **Opposing Player was Ejected:** Trayvon Reed of Auburn (technical foul and a type-1 flagrant foul, 1/31/15)
- **Opposing Head Coach was Ejected:** Mark Fox of Georgia (2/4/12)

TENNESSEE BASKETBALL

RECORD & RESULTS

Record:	Overall	Home	Away	Neutral
All Games	23-1	15-0	6-0	2-1
Conference	11-0	6-0	5-0	0-0
Non-Conference	12-1	9-0	1-0	2-1

Date	Time	Opponent	Score A	ttendance	Hig	jh Points	High Rebounds	High Assists
Nov. 6	7 p.m.	Lenoir-Rhyne (SEC Network)	W, 86-41	16,156	18	Jordan Bone	9 Admiral Schofield	6 Jordan Bowden
Nov. 9	7 p.m.	Louisiana (SEC Network+)	W, 87-65	16,864	31	Grant Williams	10 Grant Williams	8 Jordan Bone
Nov. 13	Noon	Georgia Tech (ESPN2)	W, 66-53	16,219	22	Grant Williams	11 Jordan Bowden	4 Admiral Schofield
Nov. 21	5 p.m.	1-vs. Louisville (ESPN2)	W, 92-81	4,981	24	Grant Williams	9 Grant Williams	6 Jordan Bone
Nov. 23	9:50 p.m.	1-vs. #2 Kansas (ESPN2)	L, 87-81 (OT	5,491	21	Admiral Schofield	8 Grant Williams	6 Grant Williams
Nov. 28	6:30 p.m.	Eastern Kentucky (SEC Network)	W, 95-67	15,036	21	Grant Williams	11 Grant Williams	7 Jordan Bone
Dec. 2	Noon	Texas A&M-Corpus Christi (SEC Network	W, 79-51	14,730	16	Admiral Schofield	10 Admiral Schofield	10 Jordan Bone
Dec. 9	3 p.m.	2-vs. #1 Gonzaga (SEC Network)	W, 76-73	10,172	30	Admiral Schofield	12 Grant Williams	9 Jordan Bone
Dec. 15	Noon	at Memphis (ESPN2)	W, 102-92	18,528	29	Admiral Schofield	11 Admiral Schofield	6 Jordan Bowden
Dec. 19	7 p.m.	Samford (SEC Network+)	W, 83-70	15,794	24	Jordan Bone	9 Yves Pons	11 Jordan Bone
Dec. 22	Noon	Wake Forest (ESPN2)	W, 83-64	19,846	22	Grant Williams	10 Grant Williams	5 Jordan Bone
Dec. 29	1 p.m.	Tennessee Tech (SEC Network+)	W, 93-56	21,165	25	Grant Williams	7 Grant Williams	10 Jordan Bone
Jan. 5	3:30 p.m.	Georgia* (SEC Network)	W, 96-50	21,678	20	Jordan Bowden	14 Kyle Alexander	5 Jordan Bone
								5 Grant Williams
Jan. 8	7 p.m.	at Missouri* (ESPN2)	W, 87-63	10,165	20	Jordan Bowden	17 Kyle Alexander	5 Jordan Bone
Jan. 12	6 p.m.	at Florida* (ESPN)	W, 78-67	19,923	20	Grant Williams	9 Grant Williams	5 Jordan Bone
Jan. 15	7 p.m.	Arkansas* (ESPN2)	W, 106-87	19,282	21	Lamonté Turner	7 Grant Williams	8 Jordan Bone
Jan. 19	2 p.m.	Alabama* (ESPN2)	W, 71-68	21,957	21	Grant Williams	11 Admiral Schofield	7 Jordan Bone
Jan. 23	7 p.m.	at Vanderbilt* (ESPN2)	W, 88-83 (0	OT) 14,316	43	Grant Williams	8 Grant Williams	7 Jordan Bone
Jan. 26	4 p.m.	3-West Virginia (ESPN)	W, 83-66	22,149	23	Lamonté Turner	10 Admiral Schofield	5 Jordan Bone 5 Lamonté Turner
Jan. 29	6:30 p.m.	at South Carolina* (SEC Network)	W, 92-70	18,000	24	Admiral Schofield	9 Admiral Schofield 9 Grant Williams	9 Jordan Bone
Feb. 2	8 p.m.	at Texas A&M* (ESPN)	W, 93-76	10,234	22	Grant Williams	10 Grant Williams	10 Jordan Bone
Feb. 5	9 p.m.	Missouri* (ESPN2)	W, 72-60	17,264		Admiral Schofield Grant Williams	8 Kyle Alexxander	7 Jordan Bone
Feb. 9	4 p.m.	Florida* (ESPN)	W, 73-61	22,261	16	Grant Williams	6 Admiral Schofield 6 Grant Williams	5 Jordan Bone
Feb. 13	6:30 p.m.	South Carolina* (SEC Network)	W, 85-73	19,407	21	Admiral Schofield	10 Admiral Schofield	7 Grant Williams
Feb. 16	8 p.m.	at #5 Kentucky* (ESPN)						
Feb. 19	7 p.m.	Vanderbilt* (ESPN)						
Feb. 23	Noon	at LSU* (ESPN)						
Feb. 27	7 p.m.	at Ole Miss* (SEC Network)						
March 2	2 p.m.	Kentucky* (CBS)						
March 5	9 p.m.	Mississippi State*						
March 9	Noon	at Auburn* (ESPN/ESPN2)						
March 13-17	7	4-SEC Tournament						

¹⁻NIT Season Tip-Off (Barclays Center; Brooklyn, N.Y.) 2-Jerry Colangelo Classic (Talking Stick Resort Arena; Phoenix, Ariz.) 3-SEC/Big 12 Challenge 4-SEC Tournament (Bridgestone Arena; Nashville, Tenn.)

^{*} Southeastern Conference Game Rankings listed are Associated Press All Times Eastern

TENNESSEE BASKETBALL

GAME-BY-GAME COMPARISON

									Rebounds								Pts. at
	Date	Result	FG-A	Pct	3FG-A	Pct	FT-A	Pct	O-D-Total	PF	Pts	Α	TO	Blk	Stl	Min	Half
Lenoir-Rhyne			14-67	.209	7-35	.200	6-11	.545	16-24-40	20	41	7	17	1	7	200	30
at #6 Tennessee	Nov. 6	W, 86-41	34-60	.567	5-14	.357	13-21	.619	9-40-49	16	86	23	11	10	9	200	50
Louisiana			25-63	.397	8-25	.320	7-14	.500	13-20-33	16	65	11	12	1	7	200	31
at #6 Tennessee	Nov. 9	W, 87-65	34-63		9-21	.429	10-12	.833	11-29-40	15	87	27	11	4	3	200	48
Georgia Tech			16-58	.276	3-19	.158	18-21	.857	11-26-37	30	53	5	14	2	6	200	28
#5 Tennessee	Nov. 13	W, 66-53	19-48	.396	4-12	.333	24-38	.632	11-33-44	19	66	12	13	4	6	200	33
vs. Louisville			26-59	.441	11-28	.393	18-24	.750	9-23-32	21	81	15	14	3	7	200	40
#5 Tennessee	Nov. 21	W, 92-81	34-63	.540	8-22	.364	16-25	.640	10-28-38	19	92	22	10	8	5	200	45
vs. #2 Kansas			30-60		5-17	.294	22-34	.647	11-32-43	18	87	13	16	2	6	225	31
#5 Tennessee	Nov. 23	L, 87-81 OT	31-75	.413	7-27	.259	12-17	.706	13-27-40	25	81	19	14	4	5	225	33
Eastern Kentucky		14/ 05 67	21-59	.356	8-29	.276	17-25	.680	11-21-32	23	67	11	20	0	13	200	28
at #6 Tennessee	Nov. 28	W, 95-67	35-69	.507	7-28 9-25	.360	18-25 4-6	.720 .667	18-32-50 8-22-30	20 19	95 51	24 10	16 14	5	5 6	200	49 19
Texas A&M-Corpus C at #6 Tennessee		W, 79-51	19-59 26-49	.522	9-25 7-17	.412	20-25		8-22-30 4-32-36	7	79	20	13	6	10	200	19 34
vs. #1 Gonzaga	Dec. 2	VV, 79-31	27-59	.458	7-17	.389	12-19	.632	11-30-41	17	73	14	11	2	4	200	33
#7 Tennessee	Dec. 9	W. 76-73	29-72	.403	12-29	.414	6-10	.600	16-23-39	16	76	22	7	4	2	200	34
at Memphis	DCC. J	VV, 70 75	33-77	.429	10-29	.345	16-22	.727	18-16-34	35	92	21	9	10	2	200	35
#3 Tennessee	Dec. 15	W, 102-92	27-52	.519	9-24	.375	39-46		11-31-42	22	102	21	18	9	2	200	50
Samford	2001.10	,	23-63	.365	7-23	.304	17-22	.773	16-23-39	17	70	13	12	2	7	200	32
at #3 Tennessee	Dec. 19	W, 83-70	33-57	.579	5-14	.357	12-20	.600	7-29-36	17	83	22	9	4	7	200	41
Wake Forest		,	22-54	.407	5-23	.217	15-22	.682	9-19-28	18	64	13	8	2	4	200	30
at #3 Tennessee	Dec. 22	W, 83-64	32-60	.533	3-13	.231	16-21	.762	9-25-34	21	83	17	5	4	3	200	42
Tennessee Tech			21-57	.368	6-19	.316	5-20	.250	13-14-27	15	53	11	17	1	8	200	33
at #3 Tennessee	Dec. 29	W, 93-56	37-58	.638	4-8	.500	18-22	.818	9-29-38	16	96	25	13	12	10	200	51
Georgia			17-53	.321	1-20	.050	15-27	.556	9-21-30	21	50	8	14	2	6	200	24
at #3 Tennessee	Jan. 5	W, 96-50	34-64	.531	6-18	.333	22-26	.846	11-34-45	23	96	25	9	7	5	200	53
at Missouri			21-57	.368	8-22	.364	13-20	.650	13-16-29	19	63	12	15	3	3	200	31
#3 Tennessee	Jan. 8	W, 87-63	31-58	.534	7-19	.368	18-21	.857	11-27-38	19	87	12	11	6	5	200	42
at Florida			19-54	.352	12-32	.375	17-21	.810	9-19-28	16	67	11	12	1	4	200	38
#3 Tennessee	Jan. 12	W, 78-67	29-55	.527	9-23	.391	11-14	.786	10-26-36	19	78	15	13	3	7	200	35
Arkansas		14/ 100 07	32-67	.478	10-26	.385	13-22	.591	16-17-33	28	87	16	19	1	9	200	34
at #3 Tennessee	Jan. 15	W, 106-87	30-57	.526	11-18	.611	35-39	.897	12-22-34	17	106	19 13	17 13	3 4	<u>9</u> 3	200	55
Alabama at #3 Tennessee	lan 10	W 71 CO	25-59 28-64	.424	10-26 3-12	.385	8-18 12-16	.444 .750	12-29-41	20 18	68 71	15 16	9	4 7	5 6	200 200	32
at Wanderbilt	Jan. 19	W, 71-68	30-60		10-21	.250 .476	13-21	.619	11-25-36 7-26-33	29	83	17	15	3	5	225	44 37
#1 Tennessee	Jan. 23	W, 88-83 O		.466	5-20	.250	29-32	.906	5-25-30	20	88	16	8	7	5	225	38
West Virginia	Juli. 23	vv, 00 05 O	24-55	.436	8-21	.381	10-18	.556	11-26-37	25	66	14	24	5	9	200	21
at #1 Tennessee	Jan. 26	W, 83-66	29-61	.475	6-16	.375	19-26	.731	11-22-33	19	83	19	16	5	10	200	31
at South Carolina		,	23-57	.404	7-22	.318	17-29	.586	14-17-31	19	70	7	14	3	4	200	38
#1 Tennessee	Jan. 29	W, 92-70	36-64	.563	7-19	.368	13-20	.650	13-26-39	20	92	17	10	4	8	200	47
at Texas A&M			29-66	.439	12-27	.444	6-12	.500	13-16-29	8	76	16	10	2	3	200	39
#1 Tennessee	Feb. 2	W, 93-76	40-62	.645	9-20	.450	4-4	1.000	6-27-33	14	93	28	8	5	5	200	46
Missouri			23-65	.354	8-27	.296	6-8	.750	14-22-36	13	60	11	9	2	2	200	31
at #1 Tennessee	Feb. 5	W, 72-60	26-53	.491	5-15	.333	15-19	.789	6-28-34	11	72	19	8	9	5	200	37
Florida			21-59		8-26	.308	11-16	.688	15-18-33	19	61	11	12	5	6	200	30
at #1 Tennessee	Feb. 9	W, 73-61	28-53		6-14	.429	11-16	.688	8-23-31	16	73	17	13	4	2	200	36
South Carolina			26-63		14-23	.609	7-12	.583	12-21-33	9	73	17	10	5	6	200	36
at #1 Tennessee	Feb. 13	W, 85-73	34-69	.493	9-20	.450	8-8	1.000	13-27-40	10	85	22	10	7	5	200	49
at #5 Kentucky	F-L 10																
#1 Tennessee	Feb. 16																
Vanderbilt at Tennessee	Feb. 19																
at LSU	reb. 19																
Tennessee	Feb. 23																
at Ole Miss	1 CD. 25																
Tennessee	Feb. 27																
Kentucky	1 00. 27																
at Tennessee	March 2																
Mississippi State																	
at Tennessee	March 5																
at Auburn																	
Tennessee	March 9																

Rankings listed are Associated Press

GAME-BY-GAME POINTS, REBOUNDS & ASSISTS

	Kyle Alexander	Jordan Bone	Jordan Bowden	D.J. Burns	Lucas Campbell	John Fulkerson	Brock Jancek	Jalen Johnson	Zach Kent	Yves Pons	Admiral Schofield	Lamonté Turner	Derrick Walker	Grant Williams	Brad Woodson
Lenoir-Rhyne	16-5-1	18-6-3	11-2-6	DNP	0-1-0	6-5-2	0-0-0	INJ	INJ	7-5-1	13-9-4	INJ	2-3-1	13-7-5	0-1-0
Louisiana	10-5-1	10-2-8	10-2-4	DNP	DNP	5-2-3	DNP	2-2-0	INJ	4-7-1	15-7-7	INJ	0-1-0	31-10-3	DNP
Georgia Tech	12-9-1	15-1-1	5-11-2	DNP	DNP	1-6-1	DNP	3-1-0	INJ	0-0-0	8-7-4	INJ	DNP	22-8-3	DNP
vs. Louisville	7-6-1	11-2-6	4-2-2	DNP	DNP	11-1-0	DNP	DNP	INJ	2-4-1	20-6-4	13-5-4	0-0-0	24-9-4	DNP
vs. #2 Kansas	10-7-0	16-6-5	4-4-1	DNP	DNP	0-2-2	DNP	DNP	INJ	2-1-0	21-6-2	10-3-3	0-2-0	18-8-6	DNP
Eastern Kentucky	7-7-1	14-2-7	7-1-1	DNP	0-0-0	2-8-2	0-0-0	4-3-0	INJ	10-5-1	20-4-1	7-5-5	0-2-0	21-11-5	0-0-1
Texas A&M-Corpus Chri	sti 12-10-1	7-2-10	14-4-1	DNP	0-0-1	2-2-0	0-0-0	6-0-0	INJ	2-0-0	16-3-2	INJ	3-4-0	14-9-4	3-0-1
vs. #1 Gonzaga	6-7-1	5-2-9	11-1-4	DNP	DNP	5-5-0	DNP	0-0-0	INJ	7-6-1	30-6-1	INJ	0-0-0	16-12-7	DNP
at Memphis	10-9-1	17-1-3	12-5-6	DNP	DNP	5-6-2	DNP	3-0-0	INJ	7-1-1	29-11-2	INJ	0-0-1	19-4-5	DNP
Samford	10-5-0	24-1-11	6-3-3	DNP	DNP	INJ	DNP	0-3-0	INJ	4-9-4	18-7-2	INJ	5-1-0	16-5-2	DNP
Wake Forest	19-8-0	18-4-5	6-3-2	DNP	0-0-0	0-1-1	DNP	6-1-2	INJ	0-1-2	12-3-3	INJ	0-2-0	22-10-2	DNP
Tennessee Tech	8-5-1	16-0-10	5-6-6	DNP	3-1-0	15-4-1	0-1-0	0-2-1	INJ	8-4-1	16-3-1	INJ	0-3-1	25-7-2	INJ
Georgia	12-14-2	11-2-5	20-3-2	DNP	2-1-0	0-0-2	0-1-0	2-2-2	INJ	0-0-1	18-6-3	6-1-2	5-2-1	18-8-5	2-0-0
at Missouri	14-17-1	17-5-5	20-1-0	DNP	DNP	4-1-0	DNP	DNP	INJ	3-0-0	16-9-4	9-2-1	0-0-0	4-1-1	DNP
at Florida	2-5-0	8-5-5	17-2-1	DNP	DNP	2-1-0	DNP	DNP	INJ	3-1-1	14-8-2	12-1-1	0-0-1	20-9-4	DNP
Arkansas	12-5-0	8-2-8	19-1-1	DNP	DNP	7-4-2	0-0-0	0-0-0	INJ	1-2-0	17-5-2	21-2-2	3-2-0	18-7-4	DNP
Alabama	6-9-0	10-2-7	12-4-4	DNP	DNP	0-2-0	DNP	DNP	INJ	4-3-0	12-11-4	6-0-1	DNP	21-2-0	DNP
at Vanderbilt	6-5-0	14-2-7	9-4-2	DNP	DNP	0-0-0	DNP	DNP	INJ	0-2-0	6-4-0	8-2-5	2-0-0	43-8-2	DNP
West Virginia	2-4-0	9-5-5	15-1-2	DNP	DNP	1-2-0	DNP	0-0-0	INJ	0-0-0	14-10-2	23-2-5	0-0-1	19-3-4	DNP
at South Carolina	2-3-1	19-5-9	INJ	DNP	DNP	6-3-0	DNP	2-1-0	INJ	0-0-0	24-9-4	13-1-3	3-3-0	23-9-0	DNP
at Texas A&M	4-8-2	18-5-10	16-2-4	DNP	DNP	0-2-0	DNP	0-0-0	INJ	0-0-0	14-3-1	19-2-7	0-0-0	22-10-4	DNP
Missouri	6-8-1	11-4-7	12-6-0	DNP	DNP	2-2-0	DNP	0-0-0	INJ	6-1-2	13-1-1	9-1-6	DNP	13-6-2	DNP
Florida	6-3-0	10-5-5	13-5-2	DNP	DNP	5-0-0	DNP	0-0-2	INJ	INJ	14-6-2	9-3-3	0-0-0	16-6-3	DNP
South Carolina	10-3-1	10-5-6	16-4-1	DNP	DNP	6-3-1	DNP	4-1-1	INJ	0-0-0	21-10-1	10-4-4	DNP	8-9-7	DNP

at #5 Kentucky

Vanderbilt

at LSU

at Ole Miss

Kentucky

Mississippi State

at Auburn

Rankings listed are Associated Press

	_	_	_	_	_	OPPONENT	1	2	3	4	5
OPPONENT	1	2	3	4	5	at Texas A&M	Bone	Turner	Schofield	Williams	Alexander
Lenoir-Rhyne	Bone	Bowden	Schofield	Williams	Alexander	Missouri	Bone	Turner	Schofield	Williams	Alexander
Louisiana	Bone	Bowden	Schofield	Williams	Alexander	Florida	Bone	Turner	Schofield	Williams	Alexander
Georgia Tech	Bone	Bowden	Schofield	Williams	Alexander	South Carolina	Bone	Turner	Schofield	Williams	Alexander
vs. Louisville	Bone	Bowden	Schofield	Williams	Alexander	at #5 Kentucky	200		000	***************************************	,
vs. #2 Kansas	Bone	Bowden	Schofield	Williams	Alexander	Vanderbilt					
Eastern Kentucky	Bone	Pons	Schofield	Williams	Alexander	at LSU					
Texas A&M-CC	Bone	Pons	Schofield	Williams	Alexander	at Ole Miss					
vs. #1 Gonzaga	Bone	Pons	Schofield	Williams	Alexander	Kentucky					
at Memphis	Bone	Pons	Schofield	Williams	Alexander	Mississippi State					
Samford	Bone	Pons	Schofield	Williams	Alexander	at Auburn					
Wake Forest	Bone	Pons	Schofield	Williams	Alexander	at Aubum					
Tennessee Tech	Bone	Pons	Schofield	Williams	Alexander						
Georgia	Bone	Pons	Schofield	Williams	Alexander						
at Missouri	Bone	Pons	Schofield	Williams	Alexander						
at Florida	Bone	Pons	Schofield	Williams	Alexander						
Arkansas	Bone	Pons	Schofield	Williams	Alexander						
Alabama	Bone	Pons	Schofield	Williams	Alexander						
at Vanderbilt	Bone	Pons	Schofield	Williams	Alexander						
West Virginia	Bone	Turner	Schofield	Williams	Alexander						
at South Carolina	Bone	Turner	Schofield	Williams	Alexander						

TENNESSEE BASKETBALL

HIGHS & LOWS

Individual Category	Tennessee	Opponent
Points	43 by Grant Williams at Vanderbilt (1/23/19)	31 by Kyvon Davenport, Memphis (12/15/18)
Points (Half)	25 (2nd Half) by Grant Williams at Vanderbilt (1/23/19) 25 (2nd Half) by Admiral Schofield vs. Gonzaga (12/9/18)	26 by Kyvon Davenport (2nd Half), Memphis (12/15/18)
Field Goals Made	12 by Admiral Schofield vs. Gonzaga (12/9/18)	12 by Kyvon Davenport, Memphis (12/15/18)
Field Goals Attempted	22 by Admiral Schofield twice, last vs. Gonzaga (12/9/18)	18 multiple times, last by Javon Pickett, Missouri (2/5/19)
Field Goal Percentage (min. 5 made)	.909 (10-11) by Grant Williams vs. Tennessee Tech (12/29/18)	.750 (8-12) by Brandon Clarke, Gonzaga (12/9/18)
3-Pointers Made	6 by Admiral Schofield vs. Gonzaga (12/9/18)	7 by Isaiah Joe, Arkansas (1/15/19)
3-Pointers Attempted	10 by Admiral Schofield vs. Gonzaga (12/9/18)	13 by Isaiah Joe, Arkansas (1/15/19)
3-Point Percentage (min. 2 made)	1.000 (4-4) by Jordan Bone at Texas A&M (2/2/19)	1.000 (4-4) by Brandon Mahan, Texas A&M (2/2/19)
Free Throws Made	23 by Grant Williams at Vanderbilt (1/23/19)	12 by Chris Silva, South Carolina (1/29/19)
Free Throws Attempted	23 by Grant Williams at Vanderbilt (1/23/19)	16 by Chris Silva, South Carolina (1/29/19)
Free Throw Percentage (min. 3 made)	1.000 (23-23) by Grant Williams at Vanderbilt (1/23/19)	1.000 (10-10) by Nick Mayo, Eastern Kentucky (11/28/18)
Offensive Rebounds	7 by Kyle Alexander at Missouri (1/8/19)	8 multiple times, last by Chris Silva, South Carolina (1/29/19)
Defensive Rebounds	11 by Kyle Alexander vs. Georgia (1/5/19)	12 by Chris Silva, South Carolina (2/13/19)
Total Rebounds	17 by Kyle Alexander at Missouri (1/8/19)	15 by Chris Silva, South Carolina (2/13/19)
Assists	11 by Jordan Bone vs. Samford (12/19/18)	9 twice, last by Josh Perkins, Gonzaga (12/9/18)
-	• • • • • • • • • • • • • • • • • • • •	
Blocks	5 by Kyle Alexander vs. Alabama (1/19/19)	3 by Kevarrius Hayes, Florida (2/9/19)
Steals	4 multiple times, last by Grant Williams at South Carolina (1/29/19)	
Minutes Played	40 by Jordan Bone vs. Kansas (11/23/18)	43 by Lagerald Vick, Kansas (11/23/18)
Team Category	Tennessee	Opponent
Points	106 vs. Arkansas (1/15/19)	92 by Memphis (12/15/18)
Low	66 vs. Georgia Tech (11/13/18)	41 by Lenoir-Rhyne (11/6/18)
Points (Half)	55 (1st Half) vs. vs. Arkansas (1/15/19)	57 (2nd Half) by Memphis (12/15/18)
Low	27 (2nd Half) vs. Alabama (1/19/19)	11 (2nd Half) by Lenoir-Rhyne (11/6/18)
Field Goals Made	40 at Texas A&M (2/2/19)	33 by Memphis (12/15/18)
Low	19 vs. Georgia Tech (11/13/18)	14 by Lenoir-Rhyne (11/6/18)
Field Goals Attempted	75 vs. Kansas (11/23/18)	77 by Memphis (12/15/18)
Low	48 vs. Georgia Tech (11/13/18)	53 by Georgia (1/5/19)
Field Goal Percentage	.645 (40-62) at Texas A&M (2/2/19)	.500 (30-60) by Kansas (11/23/18) and Vanderbilt (1/23/19)
Low 3-Pointers Made	.396 (19-48) vs. Georgia Tech (11/13/18)	.209 (14-67) by Lenoir-Rhyne (11/6/18)
Low	12 vs. Gonzaga (12/9/18) 3 vs. Wake Forest (12/22/18) and vs. Alabama (1/19/19)	14 by South Carolina (2/13/19) 1 by by Georgia (1/5/19)
3-Pointers Attempted	29 vs. Gonzaga (12/9/18)	35 by Lenoir-Rhyne (11/6/18)
Low	8 vs. Tennessee Tech (12/29/18)	17 by Kansas (11/23/18)
3-Point Percentage	.611 (11-18) vs. Arkansas (1/15/19)	.609 (14-23) by South Carolina (2/13/19)
Low	.250 multiple times, last (5-20) at Vanderbilt (1/23/19)	.050 (1-20) by Georgia (1/5/19)
Free Throws Made	39 at Memphis (12/15/18)	22 by Kansas (11/23/18)
Low	6 vs. Gonzaga (12/9/18)	4 by Texas A&M-Corpus Christi (12/2/18)
Free Throws Attempted	46 at Memphis (12/15/18)	34 by Kansas (11/23/18)
Low	10 vs. Gonzaga (12/9/18)	6 by Texas A&M-Corpus Christi (12/2/18)
Free Throw Percentage	1.000 (8-8) vs. South Carolina (2/13/19)	.857 (18-21) by Georgia Tech (11/13/18)
Low	.600 (12-20) vs. Samford (12/19/18)	.250 (5-20) by Tennessee Tech (12/29/18)
Personal Fouls	25 vs. Kansas (11/23/18)	35 by Memphis (12/15/18)
Low	7 vs. Texas A&M-Corpus Christi (12/2/18)	8 by Texas A&M (2/2/19)
Total Rebounds Low	50 vs. Eastern Kentucky (11/28/18)	43 by Kansas (11/23/18)
Offensive Rebounds	30 at Vanderbilt (1/23/19) 18 vs. Eastern Kentucky (11/28/18)	27 by Tennessee Tech (12/29/18) 18 by Memphis (12/15/18)
Low	4 vs. Texas A&M-Corpus Christi (12/2/18)	8 by Texas A&M-Corpus Christi (12/2/18)
Assists	28 at Texas A&M (2/2/19)	21 by Memphis (12/15/18)
Low	12 multiple times, last at Missouri (1/8/19)	5 by Georgia Tech (11/13/18)
Turnovers	18 at Memphis (12/15/18)	24 by West Virginia (1/26/19)
Low	5 vs. Wake Forest (12/22/18)	8 by Wake Forest (12/22/18)
Blocks	12 vs. Tennessee Tech (12/29/18)	5 multiple times, last by South Carolina (2/13/19)
Low	3 at Florida (1/12/19) and vs. Arkansas (1/15/19)	0 by Eastern Kentucky (11/28/18)
Steals	10 multiple times, last vs. West Virginia (1/26/19)	13 by Eastern Kentucky (11/28/18)
Low	2 vs. Gonzaga (12/9/18) and vs. Florida (2/9/19)	2 by Missouri (2/5/19)
Dunks	12 vs. Tennessee Tech (12/29/18)	
Low	N/A	

SUPERLATIVES

	Games	Totals	Average
Home	15	279,808	18,654
Away	6	71,932	11,989
Neutral	3	20,644	6,881
Total	24	397,654	16,569
TENNESS	EE'S RECORD W	HEN	

TENNESSEE'S RECORD WHEN
Leading at halftime
Leading with 10:00 remaining 21-1 Trailing with 10:00 remaining 2-0 Tied with 10:00 remaining 0-0
Leading with 5:00 remaining
In Overtime0-1
Tennessee out-rebounds opponent
Tennessee commits more turnovers
Tennessee shoots 50 percent or better16-0 Opponent shoots 50 percent or better11-1
Tennessee shoots less than 50 percent7-1 Opponent shoots less than 50 percent22-0
Tennessee shoots better than opponent21-0 Opponent shoots better than Tennessee2-1 Same shooting percentage0-0
Tennessee has more free-throw attempts11-0 Opponent has more free-throw attempts10-1 Same amount of free-throw attempts2-0
Tennessee bench outscores opponent bench10-0 Opponent bench outscores Tennessee bench12-1 Benches score the same1-0
Tennessee scores less than 50 0-0 Tennessee scores between 50-59 0-0 Tennessee scores between 60-69 1-0 Tennessee scores between 70-79 6-0 Tennessee scores between 80-89 8-1 Tennessee scores between 90-99 6-0 Tennessee scores 100 or more 2-0
Opponent scores less than 50
In November 5-1 In December 6-0 In January 8-0 In February 4-0 In March 0-0
On Monday 0-0 On Tuesday 6-0 On Wednesday 5-0 On Thursday 0-0 On Friday 1-1 On Saturday 9-0 On Sunday 2-0

Starting	Lineups (listed in order of positions, 1-5)
W-L	
4-1	Bone, Bowden, Schofield, Williams, Alexander
13-0	Bone, Pons, Schofield, Williams, Alexander
6-0	Bone, Turner, Schofield, Williams, Alexander

Margin of Victory/Defeat

	1	2	3	4	5	6	7	8	9	10	11-15	16-19	20-24	25+
Wins	-	-	2	-	1	-	-	-	1	1	5	4	4	5
Losses	-	-	-	-	-	1	-	-	-	-	-	-	-	-

Most First Ha	lf Poin	ts	Most Second	Half P	oints
Tennessee	55	vs. Arkansas (1/15/19)	Tennessee	52	at
Opponents	40	Louisville (11/21/18)	Opponents	57	М

Fewest First Half Points

vs. West Virginia (1/26/19) Tennessee 31 Opponents 24 Georgia (1/5/19)

Largest Halftime Lead

29 vs. Georgia (1/5/19) Tennessee Opponents 3 Florida (1/12/19)

17

3

3

5

4

2

14

12

4

3

t Memphis, vs. West Virginia Memphis (12/15/18)

Fewest Second Half Points

vs. Alabama (1/19/19) Tennessee 27 Opponents 11 Lenoir-Rhyne (11/6/18)

Largest Margin of Victory

46 vs. Georgia (1/5/19) Tennessee Opponents 6 Kansas (11/23/18)

Jump Balls Controlled

Tennessee

Opponents 8 **How Scored First Points** 3-Pointer 7 6

Jump Shot Lay-up Free Throw Dunk Hook/Over Shoulder Tip-in

Scored UT's First Points Admiral Schofield 8 Kyle Alexander 5

Grant Williams Jordan Bone Yves Pons

First Off UT Bench[^]

John Fulkerson Jordan Bowden Yves Pons Lamonté Turner

^ includes multiple subs

Dunks	Sea	Car
Kyle Alexander	24	57
Yves Pons	14	17
Admiral Schofield	13	37
Grant Williams	13	39
Jordan Bowden	12	24
John Fulkerson	8	13
Jordan Bone	3	5
Derrick Walker	2	7
Lamonté Turner	2	3
Jalen Johnson	1	3

Points Leader* Sea Car Grant Williams 12 33 Admiral Schofield 7 17

9

2 6

> 1 1

> > 5

4

1

1

Jordan Bone

Yves Pons

Jordan Bowden

Lamonté Turner 2 Reb. Leader* Sea Car Grant Williams 13 35 Admiral Schofield 7 Kyle Alexander 4 21 Jordan Bowden 1 7

Lamonté Turner John Fulkerson Jordan Bone Derrick Walker

Assists Leader* Sea Car Jordan Bone 18 48 Jordan Bowden 3 10 Grant Williams 3 11 Admiral Schofield 1 7 Lamonté Turner 1 17 John Fulkerson 2

Steals Leader* Sea Car Grant Williams 10 22 Admiral Schofield 9 28 John Fulkerson 5 14 Lamonté Turner 4 19 Jordan Bowden 3 28 Jordan Bone 2 13 Kyle Alexander 1 10 Jalen Johnson 2 Yves Pons 3 1 Derrick Walker 1

Brad Woodson

Blocks Leader* Sea Car Kyle Alexander 12 54 Grant Williams 10 44

John Fulkerson 3 8 Admiral Schofield 2 11 Jordan Bone 1 5 Jordan Bowden 1 Yves Pons 1 Derrick Walker 2 Lamonté Turner -Brad Woodson

10+ Points Sea Car Grant Williams 22 71 Admiral Schofield 22 74 Jordan Bone 19 35 15 Jordan Bowden 39 Kyle Alexander 12 19 Lamonté Turner 8 38 John Fulkerson 4 2 Yves Pons 1 1 Derrick Walker

20+ Points Sea Car Grant Williams 11 22 Admiral Schofield 7 Jordan Bowden 2 4 Lamonté Turner 2 7 Jordan Bone 3 1

30+ Points Sea Car Grant Williams 2 5 Admiral Schofield 1

40+ Points Sea Car Grant Williams 1 1

10+ Rebounds Sea Car Grant Williams 5 13 Admiral Schofield 4 10 Kyle Alexander 3 8 Jordan Bowden 1 1 John Fulkerson 1

10+ Assists Sea Car Jordan Bone 4 4

Double-Doubles Sea Car Grant Williams 5 10

Admiral Schofield 4 9 Kyle Alexander 3 5 Jordan Bone 3 John Fulkerson

Charges Drawn Sea Ca Grant Williams 6 24 Kyle Alexander 5 20 Admiral Schofield 5 30 Yves Pons 2 2 Brad Woodson 1 1 Lamonté Turner -6 John Fulkerson

Floor Burns

(Diving Efforts) Sea Car Kyle Alexander 18 69 Grant Williams 15 46 Admiral Schofield 12 43 Jordan Bone 9 17 Jordan Bowden 8 24 John Fulkerson 7 20 Derrick Walker 15 Yves Pons 6 Lamonté Turner 4 14 Brad Woodson

Free Throws in Final Four Minutes[^]

Grant Williams 17-17 Brad Woodson 2-2 Jordan Bone 19-20 Lamonté Turner 5-6 Admiral Schofield 3-5 Jordan Bowden 2-4 John Fulkerson 1-2 Kyle Alexander 1-8 Derrick Walker 0-1

* Includes all ties ^ also includes all of OT

Official Basketball Box Score -- Game Totals -- Final Statistics Lenoir-Rhyne vs Tennessee 11/6/18 7:01 p.m. at Knoxville, Tenn. (Thompson-Boling Arena)



Total 3-Ptr Rebounds Fig-FcAFGAFCA I-TLA Off Def Total Fig-FcAFGAFCA I-TLA Mason Hawks Djibril Diallo Cory Thomas R.J. Gunn Davion Bradford Khaileel Dailey Deontae Weaver Deontae Weav Jalen Johnson Darius Simmoi Filip Leskovar Tyson McClain Luke Baqby Cody Davis Manny Wembi Nick Bridges Team

0 0+ 0 25 0 0+ Team 14-67 7-35 6-11 16 24 40 20 7 200 FG % 1st Half: 10-35 28.6% 2nd half: 4-32 12.5% Game: 14-67 20.9% 3FG % 1st Half: 3-20 35.0% 2nd half: 0-15 0.0% Game: 7-35 20.0% FT % 1st Half: 3-4 75.0% 2nd half: 3-7 42.9% Game: 6-11 54.5%

Te	Tennessee 86 • 1-0														
			Total	3-Ptr			boun								
	Player		FG-FGA	FG-FGA	FT-FTA	Off	Def	Tot	PF	TP	A	TO	Blk	Stl	Min
02	Williams, Grant	f	5-9	1-2	2-2	0	7	7	2	13	5	1	2	2	29
11	Alexander, Kyle	f	5-8	0-1	6-8	2	3	5	1	16	1	4	4	1	24
00	Bone, Jordan	g	8-12	0-2	2-2	0	6	6	0	18	3	1	0	2	26
05	Schofield, Admiral	9	6-12	1-4	0-0	1	8	9	2	13	4	0	0	1	30
23	Bowden, Jordan	g	3-8	3-5	2-2	1	- 1	2	4	11	6	0	1	0	29
04	Fleschman, Jacob		0-0	0-0	0-0	0	0	0	1	0	0	1	0	0	2
10	Fulkerson, John		3-3	0-0	0-1	1	- 4	5	1	6	2	2	0	2	18
12	Woodson, Brad		0-0	0-0	0-0	0	1	1	1	0	0	0	0	0	3
15	Walker, Derrick		1-3	0-0	0-3	0	3	3	2	2	1	1	0	0	14
24	Campbell, Lucas		0-0	0-0	0-0	0	1	1	0	0	0	0	0	0	2
34	Jancek, Brock		0-1	0-0	0-0	0	0	0	0	0	0	0	0	0	2
35	Pons, Yves		3-4	0-0	1-3	3	2	5	2	7	1	1	3	1	21
	Team					1	- 4	- 5							
	Totals		34-60	5-14	13-21	9	40	49	16	86	23	11	10	9	200
3FG	% 1st Half: 18-30 60.0% % 1st Half: 3-9 33.3% % 1st Half: 11-13 84.6%	2nd 2nd	half: 2	i-30 53.3 i-5 40.0 i-8 25.0	1% Gan	ne:	5-14	35	.7% .7% .9%						Deadbal Debound 1

Officials: Byron Jarrett, Brian Shey, Stephen Orkus, Jr. Technical fouls: Lenoir-Rhyne-None. Tennessee-None. Attendance: 16156



Last FG - LR 2nd-01:22, UT 2nd-02:50. Largest lead - LR by 1 1st-18:08, UT by 47 2nd-05:16. LR led for 00:24. UT led for 38:14. Game was tied for 01:22.

- All five of Tennessee's starters scored in double digits, as the Vols rolled to a 86-41 season-opening victory over Lenoir-Rhyne in front of a crowd of 16,156 at Thompson-Boling Arena on Nov. 6, 2018.
- Dolling Areta Gi (1704), 2016.

 The sixth-ranked Vols built a 20-point halftime lead before opening the second half on a 19-0 run over the first 8:47 of play to put the game away. In the second half, Tennessee held Lenoir-Rhyne to 11 points on 4-of-32 (12.5 percent) shooting during the period.
- Jordan Bone led Tennessee (1-0) in scoring with 18 points on 8-of-12 shooting to go along with six boards and three assists, followed by a career-high 16 points from Kyle Alexander Alexander also added five rebounds and four blocks.
- · Grant Williams and Admiral Schofield both chipped in 13 points. Williams finished with seven rebounds, five assists, two blocks and two steals. Schofield tallied a game-high nine boards and four assists. **Jordan Bowden** recorded 11 points and a game-high six assists.

 • After starting the game 6-for-10 from 3-point range, the Bears finished the game 1-of-
- 25 from beyond the arc. Overall, the Bears finished 4-for-32 (12.5 percent) from the field
- Vols sophomore Yves Pons set career-highs for points (7), rebounds (5) and blocks (3)

Official Basketball Box Score -- Game Totals -- Final Statistics Louisiana vs Tennessee 11/09/18 7:02 p.m. at Knoxville, Tenn. (Thompson-Boling Arena)



**	Player		FG-FGA	FG-FGA	FT-FTA	Off	Def	Tot	PF	TP	Α	TO	Blk	Stl	Min
11	Davis, Jerekius	f	1-2	0-1	0-0	0	1	1	3	2	1	0	0	0	12
23	Gant, JaKeenan	f	8-15	1-5	1-2	1	5	6	5	18	0	2	1	3	29
00	Russell, Cedric	g	3-6	3-6	0-0	0	1	1	0	9	0	1	0	0	29
01	Marquetti, Malik	9	3-13	2-6	0-0	3	6	9	1	8	1	1	0	1	38
35	Stroman, Marcus	9	4-11	1-2	2-3	1	3	4	3	11	9	3	0	2	34
03	Hayes, Jeremy		2-7	1-4	0-2	0	0	0	0	5	0	1	0	1	16
05	Wesley, Trajan		0-1	0-1	2-2	0	0	0	0	2	0	1	0	0	11
15	Hardy, P.J.		0-1	0-0	0-0	0	1	1	0	0	0	0	0	0	6
55	Miller, Justin		4-7	0-0	2-5	3	1	4	4	10	0	3	0	0	25
	Team					5	2	7							
	Totals		25-63	8-25	7-14	13	20	33	16	65	11	12	1	7	200
3FG FT	% 1st Half: 3-10 30.0%	2no	t half: 5- t half: 5-	9-33 36.4 -15 33.3 -10 50.0	3% Gan	ne:	8-25 7-14	32 50	1.7% 1.0% 1.0%						Deadball lebounds 3

Te	nnessee 87 • 2-0														
			Total	3-Ptr		Rel	ooun	nds							
**	Player		FG-FGA	FG-FGA	FT-FTA	Off	Def	Tot	PF	TP	Α	TO	Blk	Stl	Min
02	Williams, Grant	f	11-15	3-4	6-7	3	7	10	3	31	3	3	0	2	34
11	Alexander, Kyle	f	4-6	0-0	2-2	3	2	5	0	10	1	0	3	0	30
00	Bone, Jordan	9	4-13	2-7	0-0	0	2	2	3	10	8	3	0	0	28
05	Schofield, Admiral	9	7-16	1-4	0-0	0	7	7	2	15	7	4	0	0	35
23	Bowden, Jordan	g	3-6	3-5	1-1	0	2	2	1	10	4	1	0	0	31
10	Fulkerson, John		2-2	0-0	1-2	1	1	2	1	5	3	0	0	0	18
13	Johnson, Jalen		1-1	0-0	0-0	1	1	2	1	2	0	0	0	0	4
15	Walker, Derrick		0-1	0-0	0-0	1	0	1	0	0	0	0	0	0	2
35	Pons, Yves		2-3	0-1	0-0	1	6	7	4	4	1	0	1	1	18
	Team					1	1	2							
_	Totals		34-63	9-21	10-12	11	29	40	15	87	27	11	4	3	200
3FC	6 % 1st Half: 20-36 55.6% 6 % 1st Half: 5-11 45.5% 6 % 1st Half: 3-4 75.0%	2nc	half: 4	-27 51.9 -10 40.0 -8 87.5	0% Gan	ne: 3 ne: 1	9-21	42	.0% .9% .3%						Deadball lebounds 0

Officials: Anthony Jordan, Wil Howard, Owen Shortt Technical fouls: Louisiana-None. Tennessee-None.

Louisiana 65 • 1-1

Fast	2nd	Off	In		Total	2nd	1st	Score by periods
e Break	Chance	T/O	Paint	Points	65	34	31	Louisiana
2	13	12	36	UT	87	39	48	Tennessee
	13 - 4 time			LA UT	87	39	:34.	Tennessee

- Grant Williams recorded his fourth career 30-point game, leading No. 6 Tennessee to a 87-65 victory over Louisiana at Thompson-Boling Arena on Nov. 9, 2018. in front of a crowd of 16.864
- Williams finished with 31 points on 11-for-15 shooting, while also collecting 10 rebounds to give him his sixth career double-double.
- Tennessee (2-0) took a 17-point lead into halftime and was never seriously threatened. the rest of the night. To open the second half, Louisiana (1-1) hit five of its first seven shots to gradually cut the Vols' lead to 13 points, but the Cajuns never got closer than that margin for the remainder of the game.
- For the second straight game, all five of Tennessee's starters scored in double figures In addition to Williams' 31, Admiral Schofield had 15 while Jordan Bone, Jordan Bowden and Kyle Alexander had 10 apiece.

 Bone tied a career-high with eight assists. Williams' 10 rebounds led the Vols on the
- boards, while Schofield and Yves Pons added seven rebounds each.

 Louisiana came out hot, hitting five of its first six shots to take an early 13-10 lead. On the next possession, a 3-pointer from Bone jumpstarted a 20-2 Tennessee run.
- Tennessee finished the game with 27 assists, the most since also dishing out 27 against Ole Miss last season on Feb. 3, 2018.

Official Basketball Box Score -- Game Totals -- Final Statistics Georgia Tech vs Tennessee 11/13/18 9:11 p.m. at Knoxville, Tenn. (Thompson-Boling Arena)

**	Player		FG-FGA	FG-FGA	FT-FTA	Off	Def	Tot	PF	TP	Α	TO	Blk	Stl	Min
03	Cole, Evan	f	0-2	0-1	0-0	0	3	3	2	0	0	0	0	0	12
34	Gueye, Abdoulaye	f	3-8	0-0	1-2	1	3	4	2	7	0	0	1	1	18
02		9	1-4	0-2	0-1	0	1	1	3	2	1	0	0	0	22
10	Alvarado, Jose	q	3-11	2-6	0-0	0	1	1	5	8	1	1	0	0	30
13	Haywood II, Curtis	q	1-5	0-4	0-0	0	3	3	1	2	0	1	0	0	15
00	Devoe, Michael		0-6	0-2	0-0	0	2	2	1	0	0	6	0	0	21
01	Banks III, James		1-2	0-0	3-4	2	5	7	5		0	1	1	0	16
04	Alston, Brandon		4-8	0-1	8-8	1	3	4	2	16	1	1	0	2	
05	Wright, Moses		2-6	1-2	2-2	2	1	3	2	7	1	2	0	3	23
12	Moore, Khalid		1-5	0-1	2-2	0	1	1	1	4	1	0	0	0	10
24	Ogbonda, Sylvester		0-1	0-0	2-2	1	1	2	3	2	0	1	0	0	8
35	Sjolund, Kristian		0-0	0-0	0-0	0	0	0	3	0	0	0	0	0	1
	Team					4	2	6				1			
	Totals		16-58	3-19	18-21	11	26	37	30	53	5	14	2	6	200
				-27 25.9 -6 16.7			16-58 3-19		7.6% 5.8%						Deadball ebounds
F	'% 1st Half: 5-6 83.3% 2	nd	half: 13	-15 86.7	% Gan	ne:	18-2	1 85	.7%						1

Tennessee 66 • 3-0

			Total	3-Ptr		Rel	ooun	ds							
**	Player		FG-FGA	FG-FGA	FT-FTA	Off	Def	Tot	PF	TP	Α	TO	Blk	Stl	Min
02	Williams, Grant	f	6-10	0-1	10-16	3	5	8	4	22	3	4	0	0	31
11	Alexander, Kyle	f	3-4	1-1	5-6	4	5	9	4	12	1	0	1	0	32
00	Bone, Jordan	q	5-11	0-2	5-8	0	1	1	0	15	1	3	0	2	34
05	Schofield, Admiral	g	3-13	1-4	1-4	1	6	7	3	8	4	3	1	0	36
23	Bowden, Jordan	9	1-6	1-2	2-2	1	10	11	3	5	2	1	0	1	37
10	Fulkerson, John		0-2	0-0	1-2	2	4	6	1	1	1	0	2	2	16
13	Johnson, Jalen		1-1	1-1	0-0	0	1	1	1	3	0	1	0	0	4
35	Pons, Yves		0-1	0-1	0-0	0	0	0	3	0	0	0	0	1	10
	Team					0	1	1				1			
	Totals		19-48	4-12	24-38	11	33	44	19	66	12	13	4	6	200
			half: 10 half: 1	-27 37.0 -6 16.7	% Gan		19-48 4-12	33	3.6%						Deadball ebounds

Officials: Doug Shows, Joe Lindsay, Lee Cassell Technical fouls: Georgia Tech-None. Tennessee-None.

e by periods	1st	2nd	Total		In	Off	2nd	Fast
eorgia Tech	25	28	53	Points	Paint	T/0	Chance 11	Break
l'ennessee	33	33	66	GT UT	20 22	6	10	4

- No. 5 Tennessee capped off its season-opening, three-game homestand with a hard-fought 66-53 win over Georgia Tech at Thompson-Boling Arena on Nov. 13, 2018, in front of a crowd of 16,219.
- · Grant Williams led the way for the Vols offensively, scoring 22 points on 6-for-10
- shooting. The junior also grabbed eight rebounds.

 Tennessee's defense was stout the entire night, as Georgia Tech (1-1) finished just 28 percent from the field on 16-for-58 shooting. The Yellow Jackets were limited to 3-of-19
- (16 percent) from beyond the 3-point line.

 Tennessee (3-0) had three players score in double-digits on the night. In addition to Williams' 22, **Jordan Bone** finished with 15 points, while **Kyle Alexander** posted 12 points and nine rebounds. Jordan Bowden finished with a career-high 11 rebounds to go along
- with five points.

 Tennessee held the Yellow Jackets without a field goal for nearly eight minutes to begin the second half, allowing the first basket at the 12:12 mark. During that stretch, Georgia Tech was 0-for-11 from the field while the Vols built their lead to 12.
- Guard Brandon Alston led the Yellow Jackets offensively with 1 points

Official Basketball Box Score -- Game Totals -- Final Statistics Louisville vs Tennessee 11/21/18 5:01 p.m. at Brooklyn, N.Y. (Barclays Center)

Louisville 81 • 3-1



	Player	FG-FGA	FG-FGA	FT-FTA	Off	Def	Tot	PF	TP	A	TO	Blk	Stl	М
.3	KING, V.J.	2-9	0-3	5-6	0	3	3	0	9	2	1	0	0	2
4	SUTTON, Dwayne 1	4-8	4-6	0-0	2	3	5	5	12	1	0	0	1	2
13	ENOCH, Steven	0-2	0-0	0-0	1	1	2	4	0	0	2	0	0	1
	CUNNINGHAM, Christen of	3-6	1-1	1-2	0	1	1	0	8	1	0	0	2	2
12	PERRY, Darius	2-3	1-2	3-4	0	1	1	3	8	8	1	0	3	3
10	AGAU, Akoy	4-6	0-0	3-3	2	3	5	4	11	0	0	0	0	1
14	FORE, Khwan	0-1	0-1	1-2	0	1	1	0	1	0	0	0	1	

Team Totals FG % 1st Half: 14-31 45.2% 2nd half: 12-28 42.9% Game: 26-59 44.1% 3FG % 1st Half: 7-17 41.2% 2nd half: 4-11 36.4% Game: 11-28 39.3% FT % 1st Half: 5-7 71.4% 2nd half: 13-17 76.5% Game: 18-24 75.0% Tennessee 92 • 4-0

			Total	3-Ptr		Re	bour	ıds .							
	Player		FG-FGA	FG-FGA	FT-FTA	Off	Def	Tot	PF	TP	A	TO	Blk	StI	Min
02	Williams, Grant	f	9-15	0-0	6-9	4	5	9	2	24	4	2	3	0	34
11	Alexander, Kyle	f	3-3	0-0	1-2	2	4	6	3	7	1	3	3	0	29
00	Bone, Jordan	9	4-11	1-4	2-2	0	2	2	2	11	6	1	1	1	29
05	Schofield, Admiral	9	7-15	4-8	2-2	0	6	6	1	20	4	3	1	0	36
23	Bowden, Jordan	q	2-3	0-1	0-0	0	2	2	3	4	2	0	0	1	23
01	Turner, Lamonte		4-10	3-8	2-4	0	5	5	4	13	4	1	0	2	25
10	Fulkerson, John		4-4	0-0	3-4	0	1	1	3	11	0	0	0	0	11
15	Walker, Derrick		0-0	0-0	0-0	0	0	0	0	0	0	0	0	0	1
35	Pons, Yves		1-2	0-1	0-2	1	3	4	1	2	1	0	0	1	12
	Team					3	0	3							
	Totals		34-63	8-22	16-25	10	28	38	19	92	22	10	8	5	200
			half: 16			ne:	34-63 8-22		.0%						Deadball

3FG % 1st Half: 3-8 37.5% 2nd half: 5-14 35.7% Game: 8-22 36.4% FT % 1st Half: 6-10 60.0% 2nd half: 10-15 66.7% Game: 16-25 64.0% Officials: Joe Lindsay, Jeff Clark, Rob Riley Technical fouls: Louisville-TEAM. Tennessee-None.

Score by periods	1st	2nd	Total		In	Off	2nd	Fast	
Louisville	40	41	81	Points	Paint	T/O	Chance	Break	Benc
Tennessee	45	47	92	LOU	28 44	23	10	8	44 26
Last FG - LOU 2nd-01:19, UT					So	ore tied	- 7 times		
Largest lead - LOU by 4 1st-					Les	id chan	ged - 11 !	times.	

- A 24-13 run during the final nine minutes of play lifted No. 5 Tennessee to a hardfought 92-81 victory over Louisville in the NIT Season Tip-Off at the Barclays Center on Nov. 21, 2018.
- Grant Williams finished with 24 points, nine rebounds, four assists and three blocks. It marked the first time in the junior's career that he's scored 20 or more points in three consecutive games
- Five Vols reached double-digit scoring in the game. Admiral Schofield recorded 20 points and six rebounds, including 11 points in the second half to fuel the Vols' offense. Lamonté Turner made his season debut and chipped in 13 points.
- Williams and Schofield both reached a significant milestone in the first half, eclipsing the 1,000-point mark for their collegiate careers. They became the 49th and 50th players, respectively, to achieve the feat at Tennessee. Jordan Bone and John Fulkerson both added 11 points each. Bone tallied six assists,
- a block and a steal in the outing, while Fulkerson was a perfect 4-for-4 from the field off the bench for UT.

 UT shot 54 percent (34-of-63) from the floor during the game and dropped 44 points in paint compared to 28 by Louisville. The Big Orange stepped up on defense during crunch time and was able to convert 14 turnovers into 23 points. The Vols also recorded eight blocks and five steals.
- With his 665th career head coaching victory, Tennessee's Rick Barnes moved past the legendary John Wooden on the all-time Division I wins list.

Official Basketball Box Score -- Game Totals -- Final Statistics Tennessee vs Kansas 11/23/18 9:50 p.m. at Brooklyn, N.Y. (Barclays Center)

		Total	3-Ptr		Reb	ounds					
**	Player	FG-FGA	FG-FGA	FT-FTA	Off E	Def Tot	PF TP	Α	TO E	Blk S	tl Min
00	Bone, Jordan *	6-10	2-3	2-2	2	4 6	1 16	5	1	1	1 40-
02	Williams, Grant *	6-13	1-2	5-6	2	6 8	5 18	6	5	1	2 34
05	Schofield, Admiral *	9-22	2-8	1-3	3	3 6	4 21	2	1	0	0 31
11	Alexander, Kyle *	4-7	0-1	2-3	3	4 7	4 10	0	1	1	1 34
23	Bowden, Jordan *	2-6	0-3	0-0	1	3 4	3 4	1	2	1	0 35
01	Turner, Lamonte	3-13	2-9	2-2	0	3 3	3 10	3	0	0	1 27
10	Fulkerson, John	0-1	0-0	0-0	1	1 2	4 0	2	3	0	0 8
15	Walker, Derrick	0-1	0-0	0-1	0	2 2	1 0	0	1	0	0 4
35	Pons, Yves	1-2	0-1	0-0	0	1 1	0 2	0	0	0	0 12
	Team				1	0 1					
	Totals	31-75	7-27	12-17	13	27 40	25 81	19	14	4	5 225
			-31 41.9		5-11					1.3%	Deadball
			-10 30.0		1-4	25.09				5.9%	Rebounds
F	66.7% 2n 196 196 196 196 196 196 196 196 196 196	d half: 7	-8 87.5	% OT:	1-3	33.39	6 Game:	12-	17 7	0.6%	2

K	ansas 87 • 5-0														
			Total	3-Ptr			bour								
**	Player		FG-FGA	FG-FGA	FT-FTA	Off	Def	Tot	PF	TP	Α	TO	Blk	Stl	Min
01	LAWSON, Dedric	×	9-16	0-2	6-11	5	8	13	3	24	5	2	0	1	41
05	GRIMES, Quentin	*	1-4	0-2	3-6	0	4	4	0	5	0	2	0	1	21
11	DOTSON, Devon	*	5-8	1-1	6-7	1	3	4	2	17	2	2	0	0	40
24	VICK, Lagerald	×	6-12	3-7	0-0	1	1	2	2	15	4	2	0	1	43
35		*	4-6	0-0	1-2	1	3	4	5	9	0	4	1	1	17
02			3-10	1-4	2-2	0	1	1	1	9	2	1	0	0	32
13	LAWSON, K.J.		2-4	0-1	4-6	1	5	6	4	8	0	1	0	2	19
33			0-0	0-0	0-0	0	1	1	1	0	0	2	0	0	4
44	LIGHTFOOT, Mitch		0-0	0-0	0-0	0	3	3	0	0	0	0	1	0	8
	Team					2	3	5							
	Totals		30-60	5-17	22-34	11	32	43	18	87	13	16	2	6	225

FG % 1st Half: 13-27 48.1% 2nd half: 13-25 52.0% OT: 4-8 50.0% Game: 30-60 50.0% Deadball 3RG % 1st Half: 2-9 22.2% 2nd half: 3-7 42.9% OT: 0-1 0.0% Game: 5-17 29.4% Rabound FT % 1st Half: 3-8 37.5% 2nd half: 9-13 69.2% OT: 10-13 76.9% Game: 2-34 64.7% 4,2

Score by periods | 1st | 2nd | OT | Total | | 33 | 36 | 12 | 81 | | 31 | 38 | 18 | 87

• In a battle of top-five teams, No. 5 Tennessee dropped a heartbreaker to second-ranked Kansas in overtime, 87-81, in the NIT Season Tip-Off championship game at the Barclays Center on Nov. 23, 2018.

- The Big Orange fought the whole game, but an 18-12 advantage in overtime pushed the Jayhawks to the win. Admiral Schofield, who scored nine in overtime, finished with a team-high 21 points to go along with six rebounds.
- Grant Williams, who fouled out with 1:24 left in regulation, added 18 points, eight Prebounds, a career-high-tying six assists and two steals. Kansas' **Dedric Lawson** won Most Outstanding Player of the tournament after leading the Jayhawks 24 points, 13 rebounds and five assists in the championship.
- Tennessee point guard **Jordan Bone** chipped in 16 points on 6-of-10 shooting along with is rebounds and five assists. **Lamonté Turner** and **Kyle Alexander** were the other Vols to score in double-digits, with 10 points each.
- Williams and Bone both were named to the All-Tournament Team.
- With the game tied at 69-69 with 1:24 left, both teams' defense stepped up and held the other without a basket, forcing overtime. Kansas had two looks at the basket during the final 30 seconds but missed both attempts, including one as time expired.
- KU opened overtime on a 5-0 run. An offensive rebound by Schofield got the Vols on the board to end the run, but it wasn't enough to halt Kansas' offense. The Jayhawks hit four of their final six shots to put the game away.

Official Basketball Box Score -- Game Totals -- Final Statistics Eastern Kentucky vs Tennessee 11/28/18 6:31 p.m. at Knoxville, Tenn. (Thompson-Boling Arena)



Eastern Kentucky 67 • 3-4

			Total	3-Ptr			bour								
	Player		FG-FGA	FG-FGA	FT-FTA	Off	Def	Tot	PF	TP	Α	TO	Blk	Stl	Min
10	Mayo, Nick	f	6-15	1-5	10-10	3	6	9	3	23	3	3	0	2	32
21	Anderson, Lachlan	f	2-6	1-4	0-1	1	4	5	3	5	0	3	0	0	30
00	Weaver, Dujuanta	g	3-10	3-9	0-0	0	0	0	2	9	1	2	0	2	24
03	Broughton, Peyton	9	1-5	1-5	0-0	0	0	0	2	3	0	0	0	1	18
22	Robinson, Kelvin	9	1-3	0-0	0-0	0	1	1	3	2	2	4	0	1	21
01	Hobbs, Jacquess		2-6	0-0	0-0	0	1	1	3	4	2	3	0	1	23
02	Oakley, Jordan		0-0	0-0	0-0	0	1	1	1	0	0	2	0	0	8
11	Brown, Jomaru		4-10	1-3	5-10	0	6	6	4	14	3	3	0	6	26
12	King, Tre		1-1	0-0	0-0	0	0	0	2	2	0	0	0	0	11
14	King, Houston		1-3	1-3	2-4	2	1	3	0	5	0	0	0	0	6
23	Carmical, Cameron		0-0	0-0	0-0	0	0	0	0	0	0	0	0	0	1
	Team					5	- 1	6							
	Totals		21-59	8-29	17-25	11	21	32	23	67	11	20	0	13	200

FG % 1st Half: 10-34 29.4% 2nd half: 11-25 44.0% Game: 21-59 35.6% 3FG % 1st Half: 4-16 25.0% 2nd half: 4-13 30.8% Game: 8-29 27.6% FT % 1st Half: 4-7 57.1% 2nd half: 13-18 72.2% Game: 17-25 68.0%

Tennessee 95 • 5-1 Player

Williams, Grant

Avander, Kyle Williams, Grant
Alexander, Kyle
Bone, Jordan
Schofield, Admiral
Pons, Yves
Turner, Lamonte
Fleschman, Jacob
Fulkerson, John
Woodson, Brad
Johnson, Jalen
Walker, Derrick
Bowden, Jordan
Camphall Lurae 35-69 7-28 18-25 18 32 50 20 95 24 16 5 5 200 FG % 1st Half: 18-37 48.6% 2nd half: 17-32 53.1% Game: 35-69 50.7% 3FG % 1st Half: 5-17 29.4% 2nd half: 2-11 18.2% Game: 7-28 25.0% FT % 1st Half: 8-14 57.1% 2nd half: 10-11 90.9% Game: 18-25 72.0% Deadball Rebounds

Officials: Patrick Evans, Owen Shortt, Garrick Shannon Technical fouls: Eastern Kentucky-None. Tennessee-None.

 Score by periods
 1st
 2nd
 Total

 Eastern Kentucky
 28
 39
 67

 Tennessee
 49
 46
 95
 Last FG = EKU 2nd-00:01, UT 2nd-00:09. Largest lead = EKU by 2 1st-17:20, UT by 32 2nd-06:42. EKU led for 00:23. UT led for 37:29. Game was tied for 02:08. In Off 2nd Fast
Points Paint T/O Chance Break Bench
EKU 20 9 10 4 25
UT 48 25 18 14 23

No. 6 Tennessee's starting five combined for 72 points, fueling the Volunteers to a 95-67 victory over the Eastern Kentucky Colonels on Nov. 28, 2018, at Thompson-Boling Arena. Four Vols scored in double figures, headlined by a double-double from junior forward Grant Williams. The Charlotte, North Carolina, native posted 21 points, 11 rebounds and five assists and was a perfect 9-for-9 from the free-throw line. The performance marked Williams' seventh career double-double

- Senior guard Admiral Schofield poured in 20 points on 8-of-9 shooting from the field, while junior point guard Jordan Bone added 14 points and seven assists for the Big Orange, Sophomore wing Yves Pons posted a career-high 10 points in his first collegiate
- Start to round out UT's double-digit scorers.

 EKU's **Nick Mayo** paced all scorers with 23 points on the night while also leading the Colonels with nine boards. The senior forward went 10-for-10 from the charity stripe.
- Tennessee pulled down a season-high 50 rebounds, including a season-best 18 boards on the offensive end. The Vols outscored the Colonels 48-20 in the paint, and UT had 25 points off of 20 EKU turnovers.

 • The contest marked the 500th game the Tennessee's men's basketball team has played
- inside Thompson-Boling Arena. The win brought the Vols' all-time record in TBA to 371-

Official Basketball Box Score -- Game Totals -- Final Statistics Texas A&M-CC vs Tennessee 12/02/18 12:02 p.m. at Knoxville, Tenn. (Thompson-Boling Arena) Texas A&M-CC 51 • 4-4



			Total	3-Ptr		Rel	ooun	ds							
	Player		FG-FGA	FG-FGA	FT-FTA	Off	Def	Tot	PF	TP	Α	то	Blk	StI	Mi
02	Williams, Grant	f	5-9	0-1	4-4	1	8	9	0	14	4	2	2	1	2
11	Alexander, Kyle	f	4-4	0-0	4-5	0	10	10	2	12	1	3	2	0	2
00	Bone, Jordan	g	1-6	1-3	4-4	0	2	2	1	7	10	1	0	2	3
25	Schofield, Admiral	g	6-13	2-6	2-3	0	3	3	0	16	2	0	0	4	3
35	Pons, Yves	9	1-2	0-1	0-0	0	0	0	1	2	0	5	0	1	1
34	Fleschman, Jacob		0-0	0-0	0-0	0	0	0	0	0	0	0	0	0	
0	Fulkerson, John		1-2	0-0	0-0	1	1	2	1	2	0	1	1	0	
12	Woodson, Brad		1-1	1-1	0-0	0	0	0	0	3	1	0	0	0	
13	Johnson, Jalen		2-3	2-3	0-0	0	0	0	0	6	0	0	0	0	1
15	Walker, Derrick		1-2	0-0	1-4	1	3	4	1	3	0	0	1	0	1
23	Bowden, Jordan		4-6	1-2	5-5	1	3	4	1	14	1	1	0	2	2
24	Campbell, Lucas		0-1	0-0	0-0	0	0	0	0	0	1	0	0	0	
34	Jancek, Brock		0-0	0-0	0-0	0	0	0	0	0	0	0	0	0	
	Team					0	2	2							
	Totals		26-49	7-17	20-25	4	32	36	7	79	20	13	6	10	20

FG % 1st Half: 3FG % 1st Half: FT % 1st Half:	3-9	33.3%	2n	d half:	4-8	50.0%	Game: Game: Game:	7-17	41.2%				Dead Rebox 2,
Officials: Brian SI Technical fouls: T Attendance: 147	exas Al					one.							
Score by period			1st	2nd	Total	_			In	off	2nd	Fast	
Texas A&M-CC			19	32	51			Points		T/O	Chance 5	Break 2	Ben 19
Tennessee			34	45	79	1		IIT	32	15	6	13	28
Last FG - AMCC 2nd Largest lead - AMCC AMCC led for 09:18	C by 7 1s	st-12:36,	UT b	y 30 2r							- 1 time. ged - 1 ti		

- No. 6 Tennessee cruised to a 79-51 win over Texas A&M-Corpus Christi behind a balanced offensive attack Dec. 2, 2018, at Thompson-Boling Arena.

 • Admiral Schofield led the way with 16 points to go along with a career-high-tying four
- steals. Grant Williams chipped in 14 points, nine rebounds, four assists and two blocks Fellow junior Jordan Bowden also scored 14 points off the bench to go with four rebounds
- and a pair of steals.

 Kyle Alexander rounded out the double-digit scoring for the Vols, recording 12 points, 10 rebounds and two blocks for the third double-double of his career. Point guard Jordan
- Bone finished with a career-high IO assists, seven points and two steals.

 The Vols had the hot hand in the second half, connecting on 60 percent (15-of-25) of their field-goal attempts. UT shot 53 percent for the game, marking the fifth game this
- then included activities of almost a superscription of the season the Big Orange has eclipsed 50-percent shooting.

 Tennessee's defense also had another strong performance, tallying a season-high 10 steals to go along with six blocks while forcing 14 turnovers.

 The Islanders got an early jump in the game, taking a 15-8 lead behind a trio of
- 3-pointers. Tennessee heated up on both ends of the floor, however, closing the half on a 26-4 run over the final 12:36 in the frame to take a 34-19 lead into break.

 Guard Myles Smith was the only Islander to score in double figures, as he totaled 16
- points on 5-of-9 shooting.

Official Basketball Box Score -- Game Totals -- Final Statistics Tennessee vs Gonzaga 12/09/18 1:00 p.m. at Phoenix, Ariz. (TSRA Arena)

Tennessee 76 • 7-1



			lotal	3-Ptr		Ret	oun	nas .							
**	Player		FG-FGA	FG-FGA	FT-FTA	Off	Def	Tot	PF	TP	Α	то	Blk	Stl	Min
00	Bone, Jordan	×	2-13	1-6	0-0	1	1	2	0	5	9	3	0	0	36
02	Williams, Grant	×	6-13	1-2	3-3	4	8	12	5	16	7	1	1	0	34
05	Schofield, Admiral	×	12-22	6-10	0-0	4	2	6	4	30	1	2	0	1	30
11	Alexander, Kyle	×	1-3	0-0	0-1	3	3	6	4	2	0	0	0	0	20
35	Pons, Yves	×	3-7	1-3	0-0	2	4	6	2	7	1	1	1	1	25
10	Fulkerson, John		1-2	0-0	3-6	2	3	5	0	5	0	0	2	0	14
13	Johnson, Jalen		0-1	0-1	0-0	0	0	0	1	0	0	0	0	0	7
15	Walker, Derrick		0-1	0-0	0-0	0	0	0	0	0	0	0	0	0	4
23	Bowden, Jordan		4-10	3-7	0-0	0	1	1	0	11	4	0	0	0	30
	Team					0	1	1							
	Totals		29-72	12-29	6-10	16	23	39	16	76	22	7	4	2	200
3FC	i % 1st Half: 12-35 34.3% i % 1st Half: 4-12 33.3% i % 1st Half: 6-7 85.7%	2no		-37 45.9 -17 47.1 -3 0.0	% Gan	ne: 2 ne: 1 ne: 6	2-29	9 41	.3% .4% .0%						Deadball ebounds 1
-	nana 72 a 0-1														

F	T % 1st Half: 6-7	85.7%	2no	half: 0	-3 0.0	0% Gan	ne: (6-10	60	.0%						1
Go	nzaga 73 • 9-1															
				Total	3-Ptr		Reb	ooun	ds							
**	Player				FG-FGA	FT-FTA	Off	Def	Tot	PF	TP	Α	TO	Blk	Stl	
13	Perkins, Josh		×	0-6	0-1	0-0	1	2	3	3	0	9	1	0	0	37
15	Clarke, Brandon		*	8-12	0-0	5-9	6	3	9	3	21	1	0	2	3	
21	Hachimura,Rui		*	8-18	1-3	4-6	0	8	8	4	21	2	4	0	0	34
23	Norvell Jr., Zach		×	5-13	3-9	0-0	0	3	3	2	13	1	1	0	1	30
24	Kispert, Corey		×	4-6	3-4	2-2	2	7	9	2	13	1	2	0	0	37
03	Petrusev, Filip			2-4	0-1	1-2	1	3	4	2	5	0	2	0	0	16
04	Foster Jr., Greg			0-0	0-0	0-0	0	1	1	0	0	0	0	0	0	5
22	Jones, Jeremy			0-0	0-0	0-0	0	2	2	1	0	0	1	0	0	11
	Team						1	1	2							
	Totals			27-59	7-18	12-19	11	30	41	17	73	14	11	2	4	200
3F0	G % 1st Half: 13-28 G % 1st Half: 4-7 T % 1st Half: 3-7	46.4% 57.1% 42.9%	2no	half: 3	-31 45.2 -11 27.3 -12 75.0	3% Gan	ne: 2 ne: 1	7-18	38	.8% 1.9% 1.2%						Deadball Rebounds 5

Officials: Bo Boroski, D.J. Carstensen, Rob Riley Technical fouls: Tennessee-None, Gonzaga-None,

ttendance: 10172									
core by periods	1st	2nd	Total		In	Off	2nd	Fast	
ennessee	34	42	76	Points	Paint 20	T/O	Chance 14	Break	B
ionzaga	33	40	73	GON	20 32	16 3	14	2	
ionzaga ist FG - UT 2nd-00:24, GC iroest lead - UT by 9 1st-1	N 2nd-04:16.				32	3		ž i. mes.	

- A finish for the ages ended in Tennessee's favor, as the seventh-ranked Vols rallied to beat top-ranked and previously unbeaten Gonzaga, 76-73, in the Jerry Colangelo Classic at Talking Stick Resort Arena on Dec. 9, 2018.
- Tennessee's Admiral Schofield, who finished with a career-high 30 points, buried a pair
- of 3-pointers from NBA range as part of an 11-5 run over the final 3.17 of play. The senior wing scored all 11 points during the run, knocking down three of his career-high six treys.

 Tennessee handed the Bulldogs their first loss of the season in the nail-biter, marking UT's fifth all-time win against the nation's No. 1 team. Tennessee' defense stepped up to
- hold one of the nation's best offenses to no field goals during the final 4:16 of the game.

 The Volunteers took a one-point lead into halftime, but the Zags jumped ahead within the first minute of the second half and held on to the their lead until 1:20 left on the clock. Gonzaga pulled ahead by as many as nine points before UT started chipping away
- at the lead.

 After scoring just five points in the first half, Schofield erupted after halftime to score 25 points on 10-of-17 shooting with five threes. None were bigger than a deep ball that banked off the glass with 1.20 remaining to give the Vols a two-point lead. His swish from beyond the arc on the following possession broke a 73-73 deadlock and ultimately stood as the difference in the game.
- The Zags had two looks during the final 24 seconds to tie the game but both were off line, including an attempt by **Rui Hachimura**, who finished with 21 points and eight rebounds for Gonzaga.
- Grant Williams posted another double-double with 16 points and 12 rebounds to go along with seven assists. **Jordan Bowden** was the other Vol to finish with double-digit scoring, tallying 11 points behind three treys in the second half.

Official Basketball Box Score -- Game Totals -- Final Statistics Tennessee vs Memphis 12/15/18 11:00 a.m. at Memphis, Tenn. (FedEx Forum)



	Player	FG-FGA	FG-FGA	FT-FTA	Off D	ef Tot	PF	TP	Α	TO	Blk	Stl	Min
02	Williams, Grant r	6-11	1-2	6-8	0	4 4	4	19	5	2	2	0	33
11	Alexander, Kyle r	3-6	1-2	3-5	3	6 9	4	10	1	1	4	0	26
00	Bone, Jordan g	3-8	0-3	11-12	1	0 1	3	17	3	5	0	0	30
05	Schofield, Admiral g	8-12	4-8	9-9	2	9 11	1	29	2	5	1	1	36
35	Pons, Yves g	3-5	1-3	0-0	0	1 1	4	7	1	1	0	0	11
10	Fulkerson, John	1-2	0-0	3-4	3	3 6	2	5	2	1	2	1	20
13	Johnson, Jalen	1-2	1-2	0-0	0	0 0	1	3	0	0	0	1	7
15	Walker, Derrick	0-0	0-0	0-0	0	0 0	0	0	1	0	0	1	3
23	Bowden, Jordan	2-6	1-4	7-8	1	4 5	3	12	6	2	0	0	34
	Team				1	4 5				1			
_	Totals	27-52	9-24	39-46	11 3	1 42	22	102	21	18	9	4	200
3FG	% 1st Half: 6-14 42.9% 2nd		-23 52.2 -10 30.0 -29 86.2	1% Gan	ne: 27- ne: 9- ne: 39-	24 37	1.9% 7.5% 4.8%						Deadba ebouni 4

	mphis 92 • 5-4		Total	3-Ptr		Reb	ooun	ds							
	Player		FG-FGA	FG-FGA	FT-FTA	Off	Def	Tot	PF	TP	Α	то	Blk	Stl	Min
04	Raynere Thornton	f	3-7	2-3	1-1	3	3	6	4	9	0	1	0	2	17
10	Mike Parks	f	4-6	0-0	0-0	3	0	2	4	8	0	0	0	0	18
01	Tyler Harris	9	3-12	1-9	3-3	0	2		5	10	3	1	0	0	31
02	Alex Lomax	g	2-8	0-1	3-4	0	2	2	5	7	3	2	0	1	23
03	Jeremiah Martin	9	2-13	1-6	3-5	2	4	6	3	8	6	1	0	4	36
00	Kyvon Davenport		12-17	4-5	3-5	8	3	11	3	31	2	1	2	0	26
05	Kareem Brewton		4-6	1-2	0-0	1	0	1	4	9	2	1	0	1	15
11	Antwann Jones		3-7	1-3	2-2	0	1	1	3	9	5	2	0	2	21
12	Victor Enoh		0-0	0-0	1-2	1	1	2	2	1	0	0	0	0	9
14	Isaiah Maurice		0-1	0-0	0-0	0	0	0	2	0	0	0	0	0	4
	Team					0	0	0							
	Totals		33-77	10-29	16-22	18	16	34	35	92	21	9	2	10	200
3FG	% 1st Half: 10-37 27.0% % 1st Half: 2-14 14.3% % 1st Half: 13-16 81.3%	2nd	half: 8	1-40 57.5 -15 53.3 1-6 50.0	% Gan	ne: 3 ne: 1 ne: 1	0-29	34	.9% .5% .7%						Deadba ebouni 1,1

Officials: Owen Shortt, Byron Jarrett, Doug Sirmons Technical fouls: Tennessee-Bone, Jordan. Memphis-Alex Lomax; Jeremiah

Attendance: 18528 2018-19 Men's Basketball. Round: 0. Memphis vs Tennessee. Played at

######################################	core by periods	1st	2nd	Total	In	Off	2nd	Fast	
temphis 35 57 92 MEM 42 14 15 15	ennessee	50	52	102			Chance	Break	Be
ast FG - UT 2nd-03:20. MEM 2nd-00:01. Score tied - 1 time.	1emphis	35	57	92			15	15	5
roest lead - UT by 18 1st-03:51, MEM by 1 1st-19:31. Lead changed - 2 times.									

- A double-double by Admiral Schofield fueled No. 3 Tennessee to a tough, 102-92 win over in-state rival Memphis on the road in FedExForum on Dec. 15, 2018.

 Schofield finished with 29 points on 8-of-12 shooting to go along with 11 rebounds,
- while helping the Vols' eclipse the 100-point margin for the first time since putting up 103
- against Appalachian State on Nov. 15, 2016.

 Four other players chipped in double-digit scoring performances. **Grant Williams** had 19 points, five assists and four rebounds, while **Jordan Bone** dropped 17 points behind 11-of-12 shooting from the charity stripe. Jordan Bowden finished with 12 points, and Kyle Alexander just missed a double-double with 10 points, nine rebounds and four blocks.

 It was a physical game from start to finish, with a total of 57 fouls called on both teams
- The Vols were able to capitalize at the stripe, knocking down 39 of their 46 attempts. The last time UT made 30 free throws in a game was last season vs. Auburn (1/2/18) when the Big Orange made exactly 30. In the second half alone, Tennessee was 25-of-29
- The second half was a high-scoring affair for both teams. The Vols scored 52 points, which is the most they've put up in a half this season. The Tigers, meanwhile, went off
- Despite Memphis refusing to go quietly, the game was never closer than seven points during the entire period. The Tigers' **Kyvon Davenport** posted an impressive performance with 31 points and 11 rebounds. At one point in the second half, he scored 18 consecutive points for the Tigers to keep Memphis in the game.

Official Basketball Box Score -- Game Totals -- Final Statistics Samford vs Tennessee 12/19/18 7:02 p.m. at Knoxville, Tenn. (Thompson-Boling Arena)





3 d	miora 70 • 10-3														
			Total	3-Ptr		Ret	ooun	ds							
	Player		FG-FGA	FG-FGA	FT-FTA	Off	Def	Tot	PF	TP	Α	TO	Blk	Stl	Min
21	Allen,Robert	f	2-8	1-3	0-1	2	9	11	4	5	2	4	2	0	34
32	Guerrero,Ruben	с	5-10	0-0	6-9	4	4	8	5	16	0	0	0	0	25
00	Austin, Brandon	q	3-11	2-7	0-0	0	2	2	3	8	0	0	0	1	27
13	Sharkey, Josh	9	2-10	0-3	6-7	5	5	10	3	10	7	7	0	3	38
34	Gordon, Myron	9	3-9	1-3	5-5	1	1	2	0	12	1	0	0	1	26
01	Nolan, Kevion		5-7	3-5	0-0	0	0	0	0	13	2	1	0	2	16
15	Thomas, Deandre		1-2	0-0	0-0	0	0	0	0	2	1	0	0	0	13
15	Lakic,Stefan		0-3	0-2	0-0	0	0	0	0	0	0	0	0	0	6
22	Dye,Logan		2-3	0-0	0-0	0	1	1	2	4	0	0	0	0	15
	Team					4	1	5							
	Totals		23-63	7-23	17-22	16	23	39	17	70	13	12	2	7	200
3FC	6 % 1st Half: 12-28 42.9% 6 % 1st Half: 4-12 33.3% 6 % 1st Half: 4-8 50.0%	2no	i half: 11 i half: 3- i half: 13	11 27.3	3% Gan	ne: 2 ne: ne: 1	7-23	30	.5% 1.4% 1.3%						Deadba ebouni 0

Te	nnessee 83 • 9-1													
		Total	3-Ptr		Rel	boun	ds							
**	Player	FG-FGA	FG-FGA	FT-FTA	Off	Def	Tot	PF	TP	Α	TO	Blk	Stl	Min
02	Williams, Grant f	5-9	0-0	6-9	1	4	5	2	16	2	0	2	1	27
11	Alexander, Kyle f	3-5	0-0	4-7	1	4	5	3	10	0	3	1	0	25
35	Pons, Yves f	2-4	0-1	0-0	2	7	9	3	4	4	1	1	1	32
00	Bone, Jordan g	11-16	2-4	0-0	1	0	1	1	24	11	2	0	0	37
05	Schofield, Admiral g	8-13	2-3	0-0	0	7	7	0	18	2	1	0	4	38
13	Johnson, Jalen	0-1	0-1	0-0	1	2	3	1	0	0	0	0	0	12
15	Walker, Derrick	2-2	0-0	1-2	0	1	1	3	5	0	0	0	0	6
23	Bowden, Jordan	2-7	1-5	1-2	0	3	3	4	6	3	2	0	1	23
	Team				1	1	2							

33-57 5-14 12-20 7 29 36 17 83 22 9 4 7 200 FG % 1st Half: 16-29 55.2% 2nd half: 17-28 60.7% Game: 33-57 57.9% 3FG % 1st Half: 5-8 62.5% 2nd half: 0-6 0.0% Game: 5-14 35.7% FT% 1st Half: 4-6 66.7% 2nd half: 8-14 57.1% Game: 12-20 60.0% Officials: Pat Adams, Patrick Evans, Lee Cassell Technical fouls: Samford-None. Tennessee-None. Attendance: 15794

In Off 2nd Fast
Points Paint T/O Chance Break Bench
SAM 22 14 12 5 19
UT 52 13 11 6 11 Last FG - SAM 2nd-00:13, UT 2nd-02:01. Largest lead - SAM by 7 1st-06:14, UT by 20 2nd-03:44. SAM led for 07:09. UT led for 31:06. Game was tied for 01:45.

· Jordan Bone recorded the first double-double of his career to lead No. 3 Tennessee to

an 83-70 win over Samford in Thompson-Bolling Arena on Dec. 19, 2018.

The junior finished the game with a career-high 24 points and 11 assists. It marked the first time since Nov. 16, 2011, that a Tennessee player has had 11 or more assists in a game. Tennesses attacked the post all night long, as a season-high 52 points in the paint paced the Vols to a 13-point victory over Samford. UT outscored the Bulldogs by 30 points in the paint as the Vols shot a season-high 57.9 percent from the field.

Yves Pons led the way on the boards for Tennessee, grabbing a career-high nine rebounds to go along with four points and four assists.

• Admiral Schofield totaled 18 points, seven rebounds and two assists while Grant Williams added 16 points, five boards and two assists.

 A runner at the first-half buzzer gave Bone 16 points in the first 20 minutes, one point shy of his career-high for points in a half. It helped Tennessee take a 41-32 edge into

With a blocked shot late in the second half, **Kyle Alexander** moved into the top five on

Tennessee's all-time blocks list with 140 career swats

Tennessee registered 22 assists on 33 made baskets as a team against Samford—a 66 percent assist rate.

Official Basketball Box Score -- Game Totals -- Final Statistics Wake Forest vs Tennessee 12/22/18 12:02 p.m. at Knoxville, Tenn. (Thompson-Boling Arena)

FG % 1st Half: 10-27 37.0% 2nd half: 12-27 44.4% Game: 22-54 40.7% 3FG % 1st Half: 3-12 25.0% 2nd half: 2-11 18.2% Game: 5-23 21.7% FT % 1st Half: 7-10 70.0% 2nd half: 81.2 66.7% Game: 15-22 68.7%

		Total	3-Ptr		Rel	ooun	ds							
**	Player	FG-FGA	FG-FGA	FT-FTA	Off	Def	Tot	PF	TP	A	TO	Blk	StI	Mit
10	Hoard, Jaylen r	3-9	0-2	1-1	2	3	5	1	7	1	3	1	0	2!
35	Smart, Ikenna r	0-0	0-0	0-0	1	2	3	5	0	0	0	0	0	13
00	Childress, Brandon g	4-11	3-9	3-5	1	2	3	3	14	5	1	0	2	36
04	Johnson, Torry g	2-5	0-1	2-2	0	0	0	1	6	3	1	0	0	26
23	Brown, Chaundee g	7-16	2-6	3-4	3	3	6	1	19	1	1	0	1	3!
01	Mucius, Isaiah	3-6	0-2	2-4	0	3	3	0	8	2	1	0	0	24
02	Wright, Jr., Sharone	2-4	0-2	2-3	0	1	1	2	6	1	0	0	0	13
20	Wynn, Michael	0-0	0-0	0-0	0	1	1	1	0	0	0	0	0	
30	Sarr, Olivier	1-3	0-1	2-3	1	2	3	4	4	0	1	1	1	2!
	Team				1	2	3							
	Totals	22-54	5-23	15-22	9	19	28	18	64	13	8	2	4	200

ıe	nnessee 83 • 10-1														
			Total	3-Ptr			oun	ds .							
**	Player		FG-FGA	FG-FGA	FT-FTA	Off	Def	Tot	PF	TP	A	TO	Blk	StI	Mit
02	Williams, Grant	f	7-14	0-2	8-9	2	8	10	2	22	2	1	3	2	36
11	Alexander, Kyle	f	9-10	0-0	1-4	4	4	8	2	19	0	1	1	1	30
00	Bone, Jordan	g	8-15	1-4	1-2	1	3	4	3	18	5	1	0	0	34
05	Schofield, Admiral	9	6-14	0-3	0-0	0	3	3	3	12	3	1	0	0	29
35	Pons, Yves	g	0-1	0-0	0-0	0	1	1	3	0	2	1	0	0	2
10	Fulkerson, John		0-2	0-0	0-0	1	0	1	3	0	1	0	0	0	
13	Johnson, Jalen		2-3	2-3	0-0	0	1	1	1	6	2	0	0	0	
15	Walker, Derrick		0-0	0-0	0-0	0	2	2	0		0	0	0	0	- 6
23	Bowden, Jordan		0-1	0-1	6-6	0	3	3	4	6	2	0	0	0	24
24	Campbell, Lucas		0-0	0-0	0-0	0	0	0	0	0	0	0	0	0	- 3
	Team					1	0	1							
	Totals		32-60	3-13	16-21	9	25	34	21	83	17	5	4	3	200
3F0	G % 1st Half: 15-31 48.4% G % 1st Half: 3-10 30.0% T % 1st Half: 9-9 100.0	2nd	half: 0	-29 58.6 -3 0.0 -12 58.3	1% Gar		2-60 3-13 6-21	23	.3% .1% .2%						ebou 5

Officials: Doug Shows, Anthony Jordan, Jerry Heater Technical fouls: Wake Forest-Sarr, Olivier. Tennessee-None Attendance: 19846

1st	2nd	Total		In	Off	2nd	Fast	
30	34	64						Benc
42	41	83	WF	42	10	10	10	18 12
	30		30 34 64	30 34 64 Points	30 34 64 Points Paint WF 30	30 34 64 Points Paint T/O WF 30 9	30 34 64 Points Paint T/O Chance WF 30 9 8	30 34 64 Points Paint T/O Chance Break WF 30 9 8 6

• In front of a season-high 19,846, **Grant Williams** recorded his fourth double-double of the season to guide No. 3 Tennessee to an 83-64 win over Wake Forest in Thompson-Boling Arena on Dec. 22, 2018.

 Williams finished the night with a game-high 22 points and 10 rebounds, with 17 of his points coming in the first half. It was Williams third 20-point,10-rebound game of the season. The junior added three blocks and has now recorded multiple blocks in five of his last six games

• Admiral Schofield, Kyle Alexander and Jordan Bone all joined in the scoring act, as all four finished in double figures. The Vols quartet finished the night with 71 points, outscoring the Demon Deacons entire team by seven points.

Taking a 12-point advantage into the second half, Tennessee quickly stretched the lead to 17 points, scoring on five of the first six possessions. Schofield provided eight points on 4-of-6 shooting in the first six minutes of the half, while Alexander added six points

on 3-of-3 shooting.

• Alexander made his first seven baskets of the game and finished the night with a career-high 19 points on 9-of-10 shooting to go along with eight rebounds.

 Just six minutes into the second half. Tennessee had extended its lead to 20 points and does as findinges into the sectoral range, remeasive made extended its lead to 20 points and led by as much as 27 in the contest.
 Chaundee Brown led the Demon Deacons with 19 points.
 Freshman Jaylen Hoard, Wake's econd-leading scorer, was held to less than 10 points.

for the first time. Hoard, was projected to be a first-round pick in the 2019 NBA Draft.

Official Basketball Box Score -- Game Totals -- Final Statistics Tennessee Tech vs Tennessee 12/29/18 1:02 p.m. at Knoxville, Tenn. (Thompson-Boling Arena)



Te	nnessee Tech 53 • 4-	9													
			Total	3-Ptr		Re	bour	ıds							
**	Player		FG-FGA	FG-FGA	FT-FTA	Off	Def	Tot	PF	TP	A	TO	Blk	StI	Min
22	Alexander, Courtney	f	3-9	0-1	1-5	5	5	10	1	7	1	3	0	0	31
25	Martin, Malik	f	3-13	0-4	0-0	2	0	2	1	6	0	3	0	1	21
11	Henry, Micaiah	c	3-5	0-0	0-8	2	0	2	2	6	0	2	0	1	28
04	Clay, Jr.	9	6-9	1-1	3-4	1	0	1	2	16	5	4	0	3	32
20	Vick, Hunter	q	3-9	3-6	0-0	0	3	3	3	9	4	2	0	1	32
01	Smith, Maverick		0-0	0-0	0-0	0	1	1	0	0	0	0	0	0	1
02	Sherfield, Jared		0-3	0-1	0-0	1	2	3	1	0	0	0	0	0	18
15	Thompson, Tyler		0-0	0-0	1-3	0	0	0	0	1	0	0	0	0	1
24	Golday, Garrett		3-7	2-4	0-0	0	2	2	4	8	0	2	0	1	21
54	Crosland, Cade		0-2	0-2	0-0	0	0	0	1	0	1	1	1	1	15
	Team					2	1	3							
	Totals		21-57	6-19	5-20	13	14	27	15	53	11	17	1	8	200

FG % 1st Half: 14-30 46.7% 2nd half: 7-27 25.9% Game: 21-57 36.8% 3FG % 1st Half: 4-10 40.0% 2nd half: 2-9 22.2% Game: 6-19 31.6% FT % 1st Half: 1-3 33.3% 2nd half: 4-17 23.5% Game: 5-20 25.0%

Player Williams, Grant Alexander, Kyle Bone, Jordan Schofield, Admiral Pons, Yves Fleschman, Jacob Fulkerson, John Johnson, Jalen Walker, Derrick Bowden, Jordan Campbell, Lucas G-FGA F 10-11 4-5 6-11 7-8 3-3 0-2 6-7 0-0 0-1 0-6 1-3 0-1 FG-FGA 0-0 1-2 2-2 0-0 0-1 0-0 0-0 0-0 0-1 1-2 0-0 0-0 3-3 0-0 2-3 0-0 3-4 0-0 0-0 5-6 0-0 37-58

4-8 18-22 FG % 1st Half: 23-31 74.2% 2nd half: 14-27 51.9% Game: 37-58 63.8% FT % 1st Half: 2-3 66.7% 2nd half: 2-5 40.0% Game: 48 50.0% FT % 1st Half: 3-4 75.0% 2nd half: 15-18 83.3% Game: 18-22 81.8%

Officials: Don Daily, Byron Jarrett, Garrick Shannon Technical fouls: Tennessee Tech-None. Tennessee-None. 1st 2nd Total 33 20 53 51 45 96 Score by periods | In Off 2nd Fast | Points | Paint T/O Chance Break Bench | TTU 28 10 2 2 9 | UT 62 24 12 25 23

No. 3 Tennessee led its pre-conference finale wire-to-wire, defeating Tennessee Tech, 96-53, on Dec. 29, 2018, in front of a season-high 21,165 fans.

The Vols powered their way past the Golden Eagles, dunking the ball a season-high 12 times and blocking a season-high 12 shots en route to the 43-point victory. It marked the fifth time this season that Tennessee defeated an opponent by 20-plus points at Thompson-Boling Arena.

 National Player of the Year candidate Grant Williams finished with a game-high 25 points, converting on 10-of-11 attempts from the field. Three other Vols joined Williams in double figures, including point guard **Jordan Bone**, who recorded his second doubledouble in three games, posting 16 points and a game-high 10 assists.

Tennessee finished the day shooting a season-high 6338 percent from the field. For most of the game, the Vols were shooting better than 70 percent, including a 74.4 percent mark in the first half.

 Kingsport, Tennessee, native John Fulkerson ended the game with a career-high 15 boints, with eight coming via dunk. The redshirt sophomore shot 6-of-7 from the field, adding four rebounds, two rebounds and a pair of steals. Williams, Fulkerson and Admiral Schofield (16 points) combined for 56 points in the game, shooting 88.5 percent on 23of-26 shooting.

Tennessee finished with a season-high 12 blocked shots and also a dozen slam dunks (from five different players).

ball Box Score -- Game Totals -- Final Statistics Georgia vs Tennessee 01/05/19 3:32 p.m. at Knoxville, Tenn. (Thompson-Boling Arena)



Ge	orgia 50 • 8-5, 0-1 SEC														
			. Total	3-Ptr		Re	ooun	ds .							
**	Player		FG-FGA	FG-FGA		Off	Def	Tot	PF	TP	Α	TO	Blk	Stl	
20	Hammonds, Rayshaun	f	0-4	0-2	0-0	0	1	1	4	0	2	1	0	1	16
33	Claxton, Nicolas	f	3-5	0-2	0-1	2	3	5	4	6	1	2	2	0	24
34	Ogbeide, Derek	f	6-9	0-0	5-7	2	4	6	4	17	1	2	0	0	24
00		q	1-4	0-2	3-4	0	2	2	1	5	2	1	Ō	1	18
01	Hightower, Teshaun	g	1-6	0-4	1-4	0	0	0	0	3	0	2	0	0	17
02	Harris, Jordan		1-3	0-1	0-0	0	0	0	1	2	Ö	1	Ö	1	10
04	Crump, Tyree		1-8	0-4	4-4	1	2		2	6	1	1	0	1	23
05	Toppin, Jojo		0-2	0-0	0-0	0	0	0	1	0	0	0	0	1	8
11	Harrison, Christian		1-1	0-0	0-1	0	1	1	1	2				1	10
13	Wilridge, E'Torrion		0-4	0-1	0-0	0	2	2	0	0	1	0	0	0	18
14	Fagan, Tye		1-2	0-0	0-0	Ö	1	1	1	2				0	10
24	O'Neill, Connor		0-0	0-0	0-0	0	0	0	0	0	0	0	0	0	2
25	Ngumezi, Amanze		1-3	1-3	0-2	0	0	0	1	3	0	0	0	0	7
32	Edwards, Mike		0-1	0-1	0-1	0	1	1	0	0	Ö	1	Ö	0	6
43	Sargiunas, Ignas		1-1	0-0	2-3	0	2	2	1	4	0	2	0	0	7
	Team					4	2	- 6				_ 1			
	Totals		17-53	1-20	15-27	9	21	30	21	50	8	14	2	6	200
3FC	6 % 1st Half: 0-8 0.0% 2	no	half: 1	26 30.8 12 8.3	1% Gan		7-53 1-20	5	.1%						Deadball ebounds

••	nnessee 96 • 12-1	, 1-0 3	Total	3-Ptr		Dah	oun	de							
	Player		IFG-FGA	FG-FGA	FT-FTA	Off	Def	Tot	PF	TP	Α	то	Blk	Stl	Min
02	Williams, Grant	f	4-5	1-1	9-11	1	7	8	2	18	5	2	- 1	2	24
11	Alexander, Kyle	f	6-8	0-0	0-1	3	11	14	1	12	2	0	1	0	29
35	Pons, Yves	f	0-1	0-0	0-0	0	0	0	2	0	1	1	2	0	20
00	Bone, Jordan	9	4-10	1-4	2-2	1	1	2	1	11	5	1	0	1	28
15	Schofield, Admiral	9	6-11	3-4	3-3	2	4	6	3	18	3	2	0	0	26
01	Turner, Lamonte		2-5	0-3	2-2	0	1	1	4	6	2	0	0	1	15
34	Fleschman, Jacob		0-0	0-0	0-0		0	0	0	0	0	1	0	0	2
10	Fulkerson, John		0-1	0-0	0-0	0	0	0	4	0	2	0	1	0	6
12	Woodson, Brad		0-1	0-1	2-2	0	0		0	2	0	0	0	0	
13	Johnson, Jalen		1-4	0-1	0-0	1	1	2	2	2	2	1	0	0	11
15	Walker, Derrick		2-3	0-0	1-2	1	1	2	3	5	1	0	0	0	10
23	Bowden, Jordan		8-13	1-4	3-3	1	2	3	1	20	2	1	1	0	23
24	Campbell, Lucas		1-2	0-0	0-0	0	1	1	0	2	0	0	0	1	2
34	Jancek, Brock		0-0	0-0	0-0	0	1	1	0	0	0	0	1	0	2
	Team					1	4	5							
_	Totals		34-64	6-18	22-26	11	34	45	23	96	25	9	- 7	- 5	200

Officials: Joe Lindsay, Wil Howard, Rob Rorke Technical fouls: Georgia-None. Tennessee-None. Attendance: 21678





- In front of a sold out Thompson-Boling Arena crowd, No. 3 Tennessee dominated its Southeastern Conference opener from the opening whistle, blitzing Georgia in a 96-50 win on Jan. 5, 2019.
- Led by a combined 56 points from Jordan Bowden (20), Grant Williams (18) and Admiral Schofield (18), Tennessee led Georgia by as many as 49 points en route to a 46-point victory Saturday afternoon. The 46-point scoring margin tied the second largest
- margin of victory over an SEC opponent in Tennessee program history.

 Kyle Alexander finished with a career-high 14 rebounds as he notched his second double-double of the season, finishing with 12 points in the game. Alexander grabbed eight rebounds in the first half to pace him to his new career high.
- After taking a 29-point lead into halftime, Tennessee continued to build on its lead, as a Williams 3-pointer from the left wing pushed the lead over the 30-point barrier.

 The Vols continued to clamp down defensively as they limited the Bulldogs to just
- 30.8 percent shooting in the second half and allowing just one 3-pointer on 12 attempts.
- Georgia finished 1-0f-20 in the game from beyond the arc.

 Williams was fouled eight times in the first half, attempting 11 free throws in total. The Charlotte, North Carolina, native converted nine of his attempts, leading the team with 15 points in the first half.
- Tennessee registered 25 assists in the win; its 10th game of the season with 20 or more assists

Official Basketball Box Score -- Game Totals -- Final Statistics Tennessee vs Mizzou 01/08/19 6:00 p.m. at Columbia, Mo. (Mizzou Arena)

Tennessee 87 • 13-1 (2-0)



										3					
15	Pons, Yves	*	1-2	1-1	0-0	0	0	0	1		0	1	0	0	9
	Turner, Lamonte		3-5	3-4	0-0	0	2	2		9	1	2	0	0	29
)	Fulkerson, John		2-2	0-0	0-0	0	1	1	3	4	0	0	1	0	11
5	Walker, Derrick		0-0	0-0	0-0	0	0	0	1	0	0	0	0	0	5
3	Bowden, Jordan		7-12	0-4	6-6	0	1	1	0	20	0	1	1	1	26
	Team					2	0	2	1						
	Totals		31-58	7-19	18-21	11	27	38	19	87	12	11	6	5	200
	% 1st Half: 11-12 91.7%		i half: 7	-9 77.8		ne: 1									
	zzou 63 • 9-4 (0-1)	2110	, maii. ,	, ,,,,	no Gui			. 0.	1.770						
		2110.	Total	3-Ptr	no Gui		oun		1.770						
1i:				3-Ptr		Reb	oun	ıds		ТР	А	то	Blk	Sti	Min
1i:	zzou 63 • 9-4 (0-1)		Total	3-Ptr		Reb	oun	ds Tot	PF 3	7	0	TO 2	Blk 0	Sti	Min 22
1i:	zzou 63 • 9-4 (0-1)		Total FG-FGA	3-Ptr FG-FGA	FT-FTA	Reb	oun Def	ds Tot	PF 3		0			Stl 1	
4 4 3	Player PICKETT, Javon	*	Total FG-FGA 3-8	3-Ptr FG-FGA 1-3	FT-FTA 0-2	Reb Off	oun Def	ds Tot	PF 3	7 8 12	0	2	0	1 0 1	22
4 3	Player PICKETT, Javon SMITH, Mark	×	Total FG-FGA 3-8 3-8	3-Ptr FG-FGA 1-3 2-3	FT-FTA 0-2 0-0	Reb Off	Def 2 4	ds Tot 3 5 4	PF 3	7 8 12 3	0	2	0	1	22 25
4 4 3 5	Player PICKETT, Javon SMITH, Mark GEIST, Jordan TILMON, Jeremiah PURYEAR, Kevin	×	Total FG-FGA 3-8 3-8 3-10 1-4 4-9	3-Ptr FG-FGA 1-3 2-3 2-8 0-0 1-2	FT-FTA 0-2 0-0 4-4 1-2 0-1	Ret Off 1 1 2 0 3	Def 2 4 2 1	ds Tot 3 5 4 1	PF 3 3 0 5 2	7 8 12 3	0 2 5 1	1 1 3 2	0 0 0 1	1 0 1 0	22 25 29 9 22
4 3 5 3	Player PICKETT, Javon SMITH, Mark GEIST, Jordan TILMON, Jeremiah PURYEAR, Kevin WATSON, Torrence	×	Total FG-FGA 3-8 3-8 3-10 1-4	3-Ptr FG-FGA 1-3 2-3 2-8 0-0	FT-FTA 0-2 0-0 4-4 1-2 0-1 1-2	Ret Off 1 1 2 0 3 1	Def 2 4 2	ds Tot 3 5 4	PF 3 3	7 8 12 3 9	0 2 5 1 1	2 1 1 3 2 1	0 0 0	1 0 1	22 25 29 9 22 26
4i: 4 3 5 3 4 0	Player PICKETT, Javon SMITH, Mark GEIST, Jordan TILMON, Jeremiah PURYEAR, Kevin WATSON, Torrence PINSON, Xavier	×	Total FG-FGA 3-8 3-8 3-10 1-4 4-9 0-2 3-7	3-Ptr FG-FGA 1-3 2-3 2-8 0-0 1-2 0-1 1-2	FT-FTA 0-2 0-0 4-4 1-2 0-1 1-2 7-8	Ret Off 1 1 2 0 3 1 2	Def 2 4 2 1 2 0	3 5 4 1 5	PF 3 3 0 5 2	7 8 12 3 9 1	0 2 5 1 1 1 0	2 1 1 3 2 1 0	0 0 0 1 0 0	1 0 1 0 0 0	22 25 29 9 22 26 20
	Player PICKETT, Javon SMITH, Mark GEIST, Jordan TILMON, Jeremiah PURYEAR, Kevin WATSON, Torrence	×	Total FG-FGA 3-8 3-8 3-10 1-4 4-9 0-2	3-Ptr FG-FGA 1-3 2-3 2-8 0-0 1-2 0-1	FT-FTA 0-2 0-0 4-4 1-2 0-1 1-2	Ret Off 1 1 2 0 3 1	Def 2 4 2 1 2	ds Tot 3 5 4 1	PF 3 3 0 5 2 2 1 1 1	7 8 12 3 9	0 2 5 1 1 1 0	2 1 1 3 2 1	0 0 0 1 0	1 0 1 0 0	22 25 29 9 22 26

 00
 SUGSS, Ronnie
 0-0
 0-0
 0-0
 0
 0
 0
 0
 0
 0
 0
 0
 0
 0
 0
 0
 0
 0
 0
 0
 0
 0
 0
 0
 0
 0
 0
 0
 0
 0
 0
 0
 0
 0
 0
 0
 0
 0
 0
 0
 0
 0
 0
 0
 0
 0
 0
 0
 0
 0
 0
 0
 0
 0
 0
 0
 0
 0
 0
 0
 0
 0
 0
 0
 0
 0
 0
 0
 0
 0
 0
 0
 0
 0
 0
 0
 0
 0
 0
 0
 0
 0
 0
 0
 0
 0
 0
 0
 0
 0
 0
 0
 0
 0
 0
 0
 0
 0
 0
 0
 0
 0
 0
 0
 0
 FG % 1st Half: 10-28 35.7% 2nd half: 11-29 37.9% Game: 21-57 36.8% 3FG % 1st Half: 5-14 35.7% 2nd half: 3-8 37.5% Game: 32-20 36.4% FT% 1st Half: 6-9 66.7% 2nd half: 7-11 63.6% Game: 3-20 65.0% Game: 3-20 65.0% Cand half: 7-11 63.6% Game: 3-20 65.0% Cand half: 7-12 63.6% Game: 3-20 63.6% Game: 3-20 65.0% Cand half: 7-12 63.6% Game: 3-20 63.6% Cand half: 7-12 63.6% Game: 3-20 65.0% Cand half: 7-12 63.6% Game: 3-20 63.6% Cand half: 7-12 63.6% Game: 3-20 63.6% Cand half: 7-12 63.6% Game: 3-20 63.6% Cand half: 7-12 63.6% Cand half:

Officials: Doug Shows, Vladimir Voyard-Tadal, Lee Cassell Technical fouls: Tennessee-TEAM Mizzou-TILMON Jeremiah

ore by periods	1st	2nd	Total		In	Off	2nd	Fast
ennessee	42	45	87	Points	Paint	T/O	Chance	
Mizzou	31	32	63	MIZ	40 24	12	12 17	12

- · No. 3 Tennessee rebounded from a slow start to cruise to an 87-63 win at Missouri The Vols extended their winning streak to nine games with the victory, UT's 87 points
- were the most the Tigers had allowed this season.
- After going down by nine early on, Tennessee rallied to the 24-point win on the road. Kyle Alexander posted another strong performance in the paint, recording 14 points, a career-high 17 rebounds and three blocks for his third double-double of the season--and second in a row.
- Jordan Bowden dropped a game-high 20 points on 7-of-12 shooting in 26 minutes of play. **Jordan Bone** added 17 points, five rebounds and five assists. **Admiral Schofield** posted an all-around performance with 16 points, nine rebounds, four assists and two steals
- For the sixth consecutive game, Tennessee scored 80 points and shot better than 50 percent (31-of-58) from the floor to find the win column.
 Mizzou had all the momentum to begin the game, taking a 27-18 lead behind five
- 3-pointers. However, the rowdy crowd wouldn't rattle Tennessee, who answered with a
- After a 10-of-19 shooting start for MU, the Big Orange settled in on defense and didn't allow a basket during the final 7:04 of the half. UT knocked down eight of its final 12 shots and ended the period on a 24-4 run to lead 42-31 going into halftime.

Tennessee vs Florida 1/12/19 6:00 p.m. at Gainesville, Fla. (Exactech Arena)

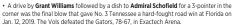


**	Player	FG-FGA	FG-FGA	FT-FTA	Off	Def	Tot	PF	TP	A	TO	Blk	Stl	Mir
02	Williams, Grant r	8-11	1-1	3-4	4	5	9	3	20	4	3	2	2	36
11	Alexander, Kyle f	1-2	0-0	0-0	3	2	5	4	2	0	0	0	1	21
00	Bone, Jordan g	3-8	2-5	0-0	1	4	5	2	8	5	2	0	1	37
05	Schofield, Admiral g	6-11	2-5	0-0	0	8	8	4	14	2	2	1	0	25
35	Pons, Yves g	1-3	1-3	0-0	0	1	1	1	3	1	0	0	1	10
01	Turner, Lamonte	4-8	2-6	2-3	0	1	1	3	12	1	3	0	0	29
10	Fulkerson, John	1-1	0-0	0-0	1	0	1	2	2	0	0	0	0	9
15	Walker, Derrick	0-0	0-0	0-0	0	0	0	0	0	1	0	0	0	4
23	Bowden, Jordan	5-11	1-3	6-7	1	1	2	0	17	1	2	0	2	29
	Team				0	4	4				1			
	Totals	29-55	9-23	11-14	10	26	36	19	78	15	13	3	7	200
3FC	% 1st Half: 6-11 54.5% 2nd	d half: 15 d half: 3 d half: 10	-12 25.0	9% Gar	ne:	29-55 9-23 11-14	39	.1%						Deadb ebour 0

Florida 67 • 9-6, 1-2 SEC RG-FGA FG-FGA F1-FIA C 2-3 0-0 4-7 1-10 0-3 0-0 1-7 0-4 0-0 6-9 5-6 1-1 4-10 4-9 4-4 0-0 0-0 0-0 2-4 1-2 0-0 1-3 1-3 4-4 2-4 1-3 0-0 0-4 0-2 4-5 Hayes, Kevarrius Nembhard, Andrew Nembhard, Anorew Hudson, Jalen Allen, KeVaughn Locke, Noah Okauru, Mike Johnson, Keyontae Bassett, Dontay Ballard, Deaundrae Stone, Keith

19-54 12-32 17-21 FG % 1st Half: 12-29 41.4% 2nd half: 7-25 28.0% Game: 19-54 35.2% 3FG % 1st Half: 9-22 40.9% 2nd half: 3-10 30.0% Game: 12-32 37.5% FT % 1st Half: 5-7 17.4% 2nd half: 12-14 85.7% Game: 17-21 81.0%





- After being a close game throughout, the Vols ended the last 44 seconds of the game on a 9-0 run to clinch the 11-point victory. Late in the game, Tennessee was able to thwart the Gators' offense. Florida was held without a field goal over the last 3:35 of the game and scored just four points in the final six minutes of play.
- · Williams finished with a game-high 20 points while also leading Tennessee with nine
- After a 3-pointer by Florida's KeVaughn Allen made it a 41-35 Gators lead at the 19:08
- mark, Tennessee responded with a 15-4 run, which was capped by a one-handed slam from Williams that forced Florida to call a timeout with 14-04 left.

 The Allen three was one of just seven made baskets for Florida in the second half, as Tennessee held them to 28 percent shooting. For the game, the Florida offense shot just 35.2 percent from the field.
- 53.2 percent norm clean.
 After having just three points at the midway point, Jordan Bowden helped put Tennessee in front in the second half, scoring 12 consecutive points for the Vols over a 1:49 stretch in the second half. His effort put the team back in front for good with 5:36 to play in the game, as he broke loose on a fast break and threw it down with a right-hand jam.

 Bowden finished the game with 17 points, going 6-of-7 from the free-throw line, and led Tennessee with two steals. Jordan Bone tallied a team-high five assists and added
- eight points and five rebounds.

Official Basketball Box Score -- Game Totals -- Final Statistics Arkansas vs Tennessee 01/15/19 7:02 p.m. at Knoxville, Tenn. (Thompson-Boling Arena)



			Total	3-Ptr		Rel	oun	ds							
	Player		FG-FGA	FG-FGA	FT-FTA	Off	Def	Tot	PF	TP	Α	то	Blk	Stl	Min
02	Bailey, Adrio	f	3-9	0-0	1-2	1	1	2	5	7	0	5	0	0	25
10	Gafford, Daniel	f	4-6	0-0	2-4	3	4	7	5	10	0	2	0	2	20
01	Joe, Isaiah	q	7-15	7-13	2-2	2	2	4	1	23	0	0	0	2	30
05	Harris, Jalen	9	3-7	0-1	0-2	1	2	3	1	6	5	4	0	1	28
13	Jones, Mason	q	7-16	2-8	2-3	2	5	7	2	18	6	3	0	1	33
00	Sills, Desi		1-1	0-0	0-0	0	0	0	1	2	1	0	0	0	10
11	Embery-Simpson, K.		1-5	1-4	0-0	0	0	0	3	3	3	1	0	1	20
22	Osabuohien, Gabe		0-0	0-0	5-7	0	1	1	5	5	0	2	0	0	10
24	Henderson, Ethan		1-1	0-0	0-0	1	0	1	0	2	0	0	0	2	4
35	Chaney, Reggie		5-7	0-0	1-2	5	1	6	4	11	1	1	1	0	20
	Team					1	1	2	1			1			
	Totals		32-67	10-26	13-22	16	17	33	28	87	16	19	1	9	200
3FC	% 1st Half: 4-13 30.8%	2nc		-35 57.1 -13 46.2 -11 63.6	% Gan	ne: 3 ne: 1 ne: 1	0-26	38	7.8% 8.5% 9.1%						Deadball sebounds 6

			Total	3-Ptr		Rel	oun	ds							
	Player		FG-FGA	FG-FGA	FT-FTA	Off	Def	Tot	PF	TP	Α	TO	Blk	Stl	Min
2	Williams, Grant	f	2-7	0-1	14-14	2	5	7	2	18	4	3	1	0	33
	Alexander, Kyle	f	4-6	0-0	4-5	3	2	5	4	12	0	3	0	2	26
	Bone, Jordan	g	2-10	0-1	4-4	1	1	2	1	8	8	2	0	2	30
	Schofield, Admiral	9	7-11	3-4	0-0	2	3	5	2	17	2	4	0	0	2
	Pons, Yves	g	0-2	0-2	1-2	1	1	2	0	1	0	0	0	0	2
	Turner, Lamonte		6-8	3-4	6-6	0	2	2	3	21	2	2	0	1	1
	Fulkerson, John		2-4	0-0	3-4	1	3	4	2	7	2	2	2	3	1
	Johnson, Jalen		0-0	0-0	0-0	0	0	0	0	0	0	0	0	0	- 3
	Walker, Derrick		1-1	0-0	1-2	1	1	2	0	3	0	0	0	0	
	Bowden, Jordan		6-7	5-6	2-2	0	1	1	3	19	1	1	0	1	2
	Jancek, Brock		0-1	0-0	0-0	0	0	0	0	0	0	0	0	0	
	Team					1	3	4							
Т	Totals		30-57	11-18	35-39	12	22	34	17	106	19	17	3	9	20

3FG % 1st Half: 5-8 62.5% 2nd half: 6-10 60.0% Game: 11-18 61.1% FT % 1st Half: 20-23 87.0% 2nd half: 15-16 93.8% Game: 35-39 89.7% Officials: Joe Lindsay, Chuck Jones, Bart Lenox Technical fouls: Arkansas-TEAM. Tennessee-None. Attendance: 19282

Score by periods

- · Behind a 31-point contribution from the bench in the first half, No. 3 Tennessee jumped on the Arkansas Razorbacks early, guiding the Vols to a 106-87 win in Thompson-Boling Arena on Jan. 15, 2019.
- The Vols' 106 points scored against the Razorbacks marked the most against a conference opponent since Feb. 9, 2000, when they defeated Georgia, 110-83. It was also the first time since Feb. 5, 2008 (104-82 over Florida), that Tennessee scored than 100
- points against an SEC foe.

 UT had a double-digit lead for 34 minutes in the game as it took advantage of its opportunities at the free-throw line to help extend the lead to as much as 30 points. Tennessee knocked down 35-of-39 shots at the charity stripe on the night.
- Jordan Bowden and Lamonté Turner teamed up for 40 points off the bench, leading the team to a season-high 50 points from non-starters. Bowden was perfect from the field until his final shot of the game, finishing the night 6-of-7 from the field and 5-of-6 from behind the 3-point arc
- Turner had a season and team-high 21 in the game, finishing the night 6-of-8 from the field, including a trio of 3-pointers.
- After being held without a point in the first half, Admiral Schofield exploded to open the second half. The senior netted the Vols' first 14 points in the half to help extend the lead to 27 points with 14:06 to play in the game. That stretch tied Schofield for fifth all-time in consecutive points scored by a Vol.
- Arkansas entered the game as the SEC's No. 2 team in assist-to-turnover ratio (1.32). The Vols were able to hold Arkansas to only 16 assists while forcing 19 turnovers

Official Basketball Box Score -- Game Totals -- Final Statistics Alabama vs Tennessee 01/19/19 2:05 p.m. at Knoxville, Tenn. (Thompson-Boling Arer

3-Ptr FG-FGA FT-FTA 0-0 2-2 0-2 0-0 3-6 1-2 0-2 0-2 0-1 1-4 1-3 0-0 0-2 2-3 0-0 0-0 6-10 2-5 0-0 0-0 00 Hall, Donta
14 Mack, Tevin
15 Lewis Jr., Kira
16 Jones, Herbert
17 Jones, Herbert
18 Jones, Riley
19 Johnson Jr, Alex
19 Johnson Jr, Alex
19 Petty, John
10 Smith, Galin
10 Team 0-4 4-10 1-5 1-3 1-4 0-4 0-0 11-18 0-1 Team Totals 25-59 10-26 8-18 12 29 41 20 68 13 13 4 3 200 FG % 1st Half: 12-31 38.7% 2nd half: 13-28 46.4% Game: 25-59 42.4% 3FG % 1st Half: 4-11 36.4% 2nd half: 6-15 40.0% Game: 10-26 38.5% FT% 1st Half: 4-5 80.0% 2nd half: 4-13 30.8% Game: 8-18 44.4%

Tennessee 71 • 16-1, 5-0 SEC Player
Williams, Grant
Alexander, Kyle
Bone, Jordan
Schofield, Admiral
Pons, Yves
Turner, Lamonte
Fulkerson, John
Bowden, Jordan
Team Total 3-Ptr | FG-FGA FT-FTA | PF TP
5 21
0 6
1 10
3 12
1 4
4 6
2 0
2 12 Team Totals 28-64 3-12 12-16 11 25 36 18 71 16 FG % 1st Half: 18-30 60.0% 2nd half: 10-34 29.4% Game: 28-64 43.8% 3FG % 1st Half: 2-5 40.0% 2nd half: 1-7 14.3% Game: 3-12 25.0% FT % 1st Half: 6-8 75.0% 2nd half: 6-8 75.0% Game: 12-16 75.0%

Officials: Steven Anderson, Jason Baker, Brian Shey Technical fouls: Alabama-None. Tennessee-None. Attendance: 21977

Score by periods	1st	2nd	Total		In	Off	2nd	Fa
Nabama	32	36	68	Points	Paint	T/O	Chance	Bre
[ennessee	44	27	71	UA UT	30 40	13	10	- 1

Last FG - UA 2nd-03:16, UT 2nd-00:46. Largest lead - UA by 3 2nd-09:27, UT by 15 1st-01:03. UA led for 07:02. UT led for 29:58. Game was tied for 03:00.

ast eak Bench 2 35 18

 In front of an above-capacity crowd of 21,957, No. 3 Tennessee edged the Alabama Crimson Tide, 71-68, on Jan. 19, 2019, to remain undefeated in SEC play.

With the Vols up 69-68 with 3.2 seconds left, Alabama's John Petty was called for a

travel at the elbow to give the ball back to Tennessee. Lamonté Turner--fouled on the ensuing inbounds play-drilled both of his attempts at the line to give UT a three-point edge with 2.5 seconds left in the game.

A half-court heave from Alabama's **Kira Lewis Jr.** was long at the buzzer, giving Tennessee its 11th win inside of Thompson-Boling Arena this season. National Player of

the Year candidate **Grant Williams** led the way with 21 points, including nine in the second half. The junior, who fouled out with 12 seconds left in the game, has now scored 20 or more points in eight games this season.

 Admiral Schofield ended the game with a double-double of 12 points and 11 rebounds With just under three minutes on the clock, Tennessee turned to the senior wing as he got his defender in the air before knocking down a running jumper from just inside the elbow. His jumper tied the game at 65-65 with 2:51 left to play.

- On the next possession, the Vols went to Schofield again. He laid it up with 2:12 on the
- clock to put Tennessee ahead for good at 67-65.

 With Tennessee up one and Alabama with the ball with 1:31 on the clock, the Tide got the ball to Petty in the right corner. Williams sprinted to the corner, leapt as high as he could
- und blocked Petty's shot to keep Tennessee in front.

 Tennessee senior **Kyle Alexander** moved into second place on UT's all-time blocks list, as his five blocks gave him 153 for his career.
- Petty finished with a game-high 30 points to lead the Crimson Tide.

Official Basketball Box Score -- Game Totals -- Final Statistics Tennessee vs Vanderbilt 01/23/19 6:00 p.m. at Nashville, Tenn. (Memorial Gym)



Tennessee 88 • 17-1, 6-0 SEC

**	Player		FG-FGA	FG-FGA	FT-FTA	Off	Def	Tot	PF	TP	Α	TO	Blk	Stl	Min
02	Williams, Grant	f	10-15	0-2	23-23	1	7	8	3	43	2	3	4	1	38
05	Schofield, Admiral	f	2-9	0-6	2-4	0	4	4	4	6	0	1	0	2	30
11	Alexander, Kyle	f	3-3	0-0	0-0	1	4	5	1	6	0	2	3	0	35
00	Bone, Jordan	g	5-10	2-3	2-3	1	1	2	2	14	7	0	0	1	36
35	Pons, Yves	g	0-1	0-1	0-0	0	2	2	1	0	0	2	0	0	14
01	Turner, Lamonte		2-8	2-5	2-2	0	2	2	4	8	5	0	0	0	33
10	Fulkerson, John		0-0	0-0	0-0	0	0	0	2	0	0	0	0	0	7
15	Walker, Derrick		1-1	0-0	0-0	0	0	0	0	2	0	0	0	0	1
23	Bowden, Jordan		4-11	1-3	0-0	0	4	4	3	9	2	0	0	1	31
	Team					2	1	3							
	Totals		27-58	5-20	29-32	5	25	30	20	88	16	8	7	5	225
			half: 12			2-5		0.09		ame:			46.69		Deadball
				1-7 0.0		0-1		0.09		ame:			25.09		lebounds
FI	6 1st Half: 7-8 87.5%	2nc	half: 14	-16 87.5	% OT:	8-8		100.	0 0	Same:	29-	32 !	90.69	6	2
Va	nderbilt 83 • 9-9, 0-6	SE	c												
			T-4-1	2 04-		D - I									

10 Player
11 WETZELL, Yanni
13 SHITTU, Simisola
13 MOYER, Matthew
14 NESMITH, Aaron
10 LEE, Saben
17 TOYE, Joe
18 ROWN, Clevon
18 BROWN, Clevon
19 NAM Math -FGA FT-FTA Off Def Tot PF 30-60 10-21 13-21 7 26 33 29 83 17 15 3 5 225

FG % 1st Half: 14-25 56.0% 2nd half: 14-27 51.9% OT: 2-8 25.0% Game: 30-60 50.0% Deadball 3FG % 1st Half: 3-6 50.0% 2nd half: 6-9 66.7% OT: 1-6 16.7% Game: 10-21 47.6% Rebound FT % 1st Half: 6-9 66.7% 2nd half: 5-8 62.5% OT: 2-4 50.0% Game: 13-21 61.9% 6.1

Officials: Terry Oglesby, Pat Adams, Terry Wymer Technical fouls: Tennessee-Schofield, Admiral. Vanderbilt-RYAN, Matt.

Score by periods	1st	2nd	ОТ	Total		In	Off	2nd	Fast	
Tennessee	38	38	12	88	Points	Paint	T/O	Chance	Break	Benc
Vanderbilt	37	39	7	83	UT VU	42 34	16 11	8 5	2	19 22
ast FG - UT OT-00:31, VU OT-02 argest lead - UT by 13 1st-15:01 IT led for 30:37, VII led for 07:37	VU by							l - 9 times iged - 8 ti		

- National Player of the Year candidate Grant Williams posted one of the most dominant performances in program history to lift No. 1 Tennessee to an 88-83 victory in overtime against Vanderbilt in Memorial Gym on Jan. 23, 2019.
- gama: Valuerbuik internoonal sylin value 25, 2019.

 Tennessee trailed by five, 76-71, with 1:22 emaining in regulation.

 Williams finished with a career-high 43 points and also tallied eight rebounds, four blocks, two assists and a key steal to carry the Vols to their 13th-consecutive win. It was the most points scored in a game by a Vol since all-time leading scorer Allan Houston also dropped 43 against LSU on Feb. 10, 1990. Williams' effort also tied for the fifth-most points in a single game in school history.

 • The junior forward was 10-of-15 from the field and a program-record 23-of-23 from the
- free-throw line. That mark broke the Tennessee records for most free throws in a game and consecutive free throws in a single game, surpassing **Bill Justus'** 22 total makes and 18 consecutive free throw makes vs. Ohio on March 17, 1969.
- Tennessee rallied late in the second half, going on a 6-0 run during the final 1:22 of play. A jumper in the lane by **Admiral Schofield** with 38 seconds left tied things up at 76-76. UT got the final shot off with just under 3.3 seconds left in regulation, but it was blocked to send the game to overtime.
- Williams was 8-of-10 from the field and 19-of-19 from the free-throw line for 38 points in the second half and overtime. He had 10 of UT's 12 points in overtime to outso
- The other two overtime points came from a pair of free throws by **Jordan Bone** with five seconds remaining to put the game away. The Nashville native finished with 14 points and seven assists in the victory

West Virginia 66 • 9-11, 1-6 Rig 12

Official Basketball Box Score -- Game Totals -- Final Statistics West Virginia vs Tennessee 01/26/19 4:05 p.m. at Knoxville, Tenn. (Thompson-Boling Arena)



	st virginia 00 v 5-11, 1	•	Total	3-Ptr		Dal	bour	rle							
	Player	1		FG-FGA	FT-FTA				PF	TP	Ι Δ	TΩ	Blk	SH	Min
12	Gordon, Andrew	ſ	0-2	0-0	0-0	0	2	2	2	0	0	1	0	1	8
21	Harris, Wesley	r	1-5	0-2	5-6	1	4	5	5	7	1	1	0	1	27
23	Ahmad, Esa	r	6-8	1-2	3-6	3	4	7	3	16	2	3	2	1	36
10	Haley, Jermaine	9	1-3	0-0	0-0	0	2	2	1	2	2	5	0	0	15
14	Harler, Chase	9	3-6	3-6	0-0	0	0	0	0	9	1	2	0	2	24
00	Doomes, Trey		0-0	0-0	0-0	0	1	1	0	0	0	0	0	0	2
01	Culver, Derek		7-11	0-0	1-4	1	5	6	3	15	0	3	1	0	24
02	Knapper, Brandon		1-3	0-1	1-2	0	1	1	1	3	1	3	0	1	9
03	Bolden, James		1-6	1-3	0-0	1	0	1	2		0	2	0	1	11
05	McCabe, Jordan		2-3	2-3	0-0	0	0	0	2	6	4	2	0	2	16
11	Matthews Jr., Emmitt		1-1	0-0	0-0	1	1	2	1	2	1	1	0	0	9
15	West, Lamont		1-7	1-4	0-0	0	1	1	3	3	1	1	1	0	11
31	Routt, Logan		0-0	0-0	0-0	1	1	2	2	0	1	0	1	0	8
	Team					3	4	7							
	Totals		24-55	8-21	10-18	11	26	37	25	66	14	24	5	9	200
3FG	% 1st Half: 5-12 41.7% 2	nd	half: 16 half: 3 half: 10	-9 33.3	% Gan	ne: 2 ne: ne: 1	8-21	38	.6% .1% .6%						Deadball sebounds 6

Tennessee 83 • 18-1, 6-0 SEC 1-3 4-9 8-10 5-16 0-1 0-2 0-0 6-12 0-0 0-0 0-1 3-5 1-5 0-0 0-0 0-0 2-4 0-0 1-1 4-6 3-4 1-2 0-0 0-0 1-1 0-0 2 9 26 10 Team 29-61 6-16 19-26 11 22 33 19 83 19 16 5 10 200 FG % 1st Half: 10-29 34.5% 2nd half: 19-32 59.4% Game: 29-61 47.5% 3FG % 1st Half: 3-9 33.3% 2nd half: 3-7 42.9% Game: 6-16 37.5% FT % 1st Half: 8-10 80.0% 2nd half: 11-16 68.8% Game: 19-26 73.1%

Officials: Doug Sirmons, Byron Jarrett, Steven Anderson Technical fouls: West Virginia-None. Tennessee-None. Attendance: 22149 2019 SEC/Big 12 Challenge

Score by periods 1st 2nd Total In Off 2nd Fast Paint T/O Chance Break Bench 26 18 9 11 32 40 20 9 12 16 21 45 **66** 31 52 **83**

- In front of a season-high crowd of 22,149, No. 1 Tennessee pulled away from the West Virginia Mountaineers, 83-66, on Jan. 23, 2019, to extend its winning streak to 14 games, tying the second-longest mark in program history.

 In his first start since the final game of the 2016-17 season, Lamonté Turner led the
- Vols with a season-high 25 points on 8-of-10 shooting. Admiral Schofield recorded his third double-double of the season, finishing with a team-high 10 rebounds to go along with 14 points.
- In total, Tennessee had four players score in double figures, with Grant Williams posting 19 points and **Jordan Bowden** tallying 15 off the bench. Those four players combined for 71 of the team's 83 points Saturday afternoon in Thompson-Boling Arena.

 • After taking an 11-point lead into halftime, Tennessee played nearly the entire second
- half with a double-digit lead.
- The Vols continued to pressure the Mountaineers in the second half, forcing them to turn the ball over 14 times in the final 20 minutes of play. In all, West Virginia turned the ball over 24 times, the most turnovers by any Tennessee opponent this season.
- During the first half. Tennessee held West Virginia scoreless from 11:05 remaining in builing the first hair, Termessee met west viriging accorates from first femalining in the half all the way until the fi-34 mark. Over the course of that span, the Vols forced the Mountaineers to miss 13 consecutive field goals.
 Tennessee improved to 4-1 all-time in the SEC/Big 12 Challenge following its win over
- West Virginia, and has now won three consecutive games in the event

Official Basketball Box Score -- Game Totals -- Final Statistics Tennessee vs South Carolina 01/29/19 6:30 p.m. at Columbia. S.C. (Colonial Life Arena)



			Iotai	3-Ptr			ooun								
**	Player		FG-FGA	FG-FGA	FT-FTA	Off	Def	Tot	PF	TP	Α	то	Blk	Stl	Min
02	Williams, Grant	7	9-15	0-2	5-8	2	7	9	3	23	0	2	0	4	34
11	Alexander, Kyle		1-3	0-0	0-0	2	1	3	5	2	1	0	0	0	10
00	Bone, Jordan		7-13	3-5	2-2	0	5	5	0	19	9	3	1	0	36
01	Turner, Lamonte	,	5-8	3-6	0-0	0	1	1	3	13	3	1	0	2	32
05	Schofield, Admiral	,	9-17	1-5	5-5	2	7	9	3	24	4	2	2	1	36
10	Fulkerson, John	1	3-4	0-0	0-0	2	1	3	2	6	0	1	1	0	15
13	Johnson, Jalen	1	1-1	0-0	0-0	0	1	1	2	2	0	0	0	0	14
15	Walker, Derrick		1-1	0-0	1-5	2	1	3	2	3	0	0	0	1	13
35	Pons, Yves	1	0-2	0-1	0-0	0	0	0	0	0	0	1	0	0	10
	Team	ı				3	2	5							
	Totals	П	36-64	7-19	13-20	13	26	39	20	92	17	10	4	8	200
3FG	6 % 1st Half: 4-9 44.4% 2	nd		-31 54.8 -10 30.0	1% Gan	ne: 1	7-19	36	.3%						Deadball ebounds 4.1

South Carolina 70 • 10-10, 5-2 SEC

Tennessee 92 • 19-1, 7-0 SEC

**	Player	FG-FGA	FG-FGA	FT-FTA	Off D	ef Tot	PF	TP	Α	TO	Blk	Stl	Min
21	KOTSAR, Maik f	4-7	0-1	0-2	2	2 4	4	8	1	0	0	2	26
24	BRYANT, Keyshawn r	0-3	0-1	0-0	0	1 1	3	0	0	1	0	0	10
30	SILVA, Chris r	7-13	2-3	12-16	8	2 10	4	28	0	3	2	0	35
00	LAWSON, A.J. g	4-13	1-5	0-2		4 5	3	9	1	2	0	0	36
04	CAMPBELL, Tre g	4-8	3-4	3-3	0	3 3	0	14	2	0	1	1	31
02	GRAVETT, Hassani	2-8	0-4	0-0	1	2 3	2	4	3	5	0	0	30
13	HAASE, Felipe	1-2	0-1	1-4		0 0	1	3	0	3	0	0	16
20	FRINK, Alanzo	0-0	0-0	1-2		0 0	2	1	0	0	0	0	4
23	HINSON, Evan	1-3	1-3	0-0	0	2 2	0	3	0	0	0	1	12
	Team				2	1 3							
	Totals	23-57	7-22	17-29	14 1	7 31	19	70	7	14	3	4	200
		half: 10			ne: 23		1.4%						Deadball
			17 52 9		ne: 7-		.8%					м	ebounds 5.1

Score by periods	1st	2nd	Total		In	Off	2nd	Fast	
Tennessee	47	45	92	Points	Paint	T/O	Chance	Break	Ben
South Carolina	38	32	70	UT SC	42 22	21	21	10	11

- Despite a push from the Gamecocks in the second half to make it a one-possession game, No. 17 ennessee pulled away in the second half for a 92-70 victory on Jan. 29, 2019, at South Carolina's Colonial Life Arena.

 • The victory marked the 15th consecutive win for the Vols, matching a program record
- that has stood for more than a century (Feb. 20, 1915, until Jan. 20, 1917).
- Tennessee's defense stepped up big in the final nine minutes of the game, holding the Gamecocks to just seven points and 1-of-10 shooting from the field down the stretch. During that span, UT was able to use a 19-6 run to secure the 22-point victory.
- burning tinks bain, or was balled to use a 19-0 tink to section the text per control of the text of the offense was firing on all cylinders Tuesday, connecting on 56 percent (36-of-64) of its shots from the field. Tennessee's 92 points were the most allowed by the Gamecocks in a game this season.
- The duo of Admiral Schofield and Grant Williams posted a dominant performance, finishing with 24 and 23 points, respectively. Schofield added nine rebounds, four assists, two blocks and a steal, while Williams finished with nine rebounds and four steals. The pair helped UT hold a scoring advantage in the paint (42 to 22) and an edge on the boards (39 to 31).
- Dodats (25 co.), Jordan Bone had an impressive game at the point, dropping 19 points and dishing out nine assists to fuel the offense. Lamonté Turner chipped in 13 points behind three 3-pointers, three assists and two steals.

Official Basketball Box Score -- Game Totals -- Final Statistics Tennessee vs Texas A&M 02/02/19 7:00 p.m. at College Station, Texas (Reed Arena)



**	Player		FG-FGA	FG-FGA	FT-FTA	Off	Def	Tot	PF	TP	Α	то	Blk	Stl	Min
00	Bone, Jordan	×	7-7	4-4	0-0	0	5	5	2	18	10	2	0	0	34
01	Turner, Lamonte	×	8-13	3-6	0-0	0	2	2	2	19	7	1	0	3	33
02	Williams, Grant	×	9-12	0-1	4-4	3	7	10	2	22	4	2	2	1	36
05	Schofield, Admiral	×	7-14	0-2	0-0	1	2	3	3	14	1	1	1	0	24
11	Alexander, Kyle	×	2-2	0-0	0-0	2	6	8	3	4	2	0	1	0	27
10	Fulkerson, John		0-1	0-0	0-0	0	2	2	1	0	0	1	0	0	5
13	Johnson, Jalen		0-0	0-0	0-0	0	0	0	0	0	0	1	0	0	3
15	Walker, Derrick		0-0	0-0	0-0	0	0	0	0	0	0	0	0	0	2
23	Bowden, Jordan		7-13	2-7	0-0	0	2	2	0	16	4	0	1	1	31
35	Pons, Yves		0-0	0-0	0-0	0	0	0	1	0	0	0	0	0	5
	Team					0	1	1							
	Totals		40-62	9-20	4-4	6	27	33	14	93	28	8	5	5	200
3FC	% 1st Half: 4-10 40.0%	2nc		-32 62.5 -10 50.0 -2 100	1% Gan	ne:	40-62 9-20 4-4	45	.5% .0% 00.0						Deadball tebounds 0

Texas A&M 76 • 8-12, 1-7 SEC Total 3-Ptr FG-FGA FG-FGA FT-FTA 5-14 2-7 2-3 4-14 2-5 1-3 6-14 4-10 2-5 2-6 0-0 0-0 5-9 0-0 0-0 3-5 0-1 1-1 4-4 4-4 0-0 Rebounds
-FTA Off Def Tot
-3 3 3 6
-3 1 2 3
-5 1 4 5
-0 3 3 6
-1 0 2 2
-1 0 0 0 0 PF TP A TO BIK StI
0 14 1 3 1 1
0 11 8 2 0 1
1 3 4 1 1 0 0
13 3 2 1 1
2 10 2 1 0 0
2 7 1 1 0 0
1 12 0 0 0 0 29-66 12-27 6-12 13

FG % 1st Half: 16-35 45.7% 2nd half: 13-31 41.9% Game: 29-66 43.9% 3FG % 1st Half: 6-15 40.0% 2nd half: 6-12 50.0% Game: 12-27 44.4% FT% 1st Half: 1-2 50.0% 2nd half: 5-10 50.0% Game: 6-12 50.0 Patrick Evans, Gerald Williams, Josue Nieves fouls: Tennessee-Schofield, Admiral. Texas A&M-Me

Score by periods	1st	2nd	Total		In	Off	2nd
Tennessee	46	47	93	Points	Paint	T/0	Chance
Texas A&M	39	37	76	UT TAMU	48 34	18 10	23
Last FG - UT 2nd-00:38, TAI Largest lead - UT by 19 1st- UT led for 39:16. TAMU led 1	12:10, TAMU	None.					l - 1 time.

With a 93-76 victory at Texas A&M on Feb. 2, 2019, No. 1 Tennessee set the program record for consecutive wins at 16 games.
The Vols had one of their best offensive performances of the season, shooting a blazing-

hot 65 percent from the field, including a 74 percent (31-of-42) mark on two-point field-goal attempts. Tennessee also assisted on a season-high 28 baskets in the game.

• Jordan Bone had another impressive outing at the point, dropping 18 points on 7-of-7

- shooting from the floor with 10 assists. He became just the third Vol ever to have three points/assists double-doubles in a season, joining **Tyrone Beaman** (1982-83) and **Rodney**
- Grant Williams also finished with a double-double, posting a game-high 22 points, 10 rebounds, four assists and two blocks. It was his fifth of the season and marked the first game since March 21, 2014, that two Vols had a double-double in the same game.

 Lamonté Turner had 19 points and seven assists in the win, while Jordan Bowden
- dropped 16 points. Admiral Schofield ended with 14 points and shot better than 50 percent from the field for the 12th time this year.
- During the final 7:24 in the game, the Vols pulled away from the Aggies with a 15-4 en route to the most points allowed by Texas A&M at home on the year.
- Tennessee jumped out to an early 28-9 lead after hitting 12 of its first 14 shots.
- Tennessee shot a 67-percent clip (20-of-30) from the floor to help it take a 46-39
- The win gave Tennessee 20 wins by Feb. 2, marking the earliest the Vols have ever hit that milestone in a season.

Official Basketball Box Score -- Game Totals -- Final Statistics
Mizzou vs Tennessee
02/05/19 9:06 p.m. at Knoxville, Tenn. (Thompson-Boling Arena)



MI.	220u 00 • 11-10, 2-7 3	EC													
			Total	3-Ptr		Ret	oun	ds							
**	Player		FG-FGA	FG-FGA	FT-FTA	Off	Def	Tot	PF	TP	A	TO	Blk	Stl	Min
23	Tilmon, Jeremiah	f	4-10	0-0	0-0	3	2	5	2	8	2	1	1	1	27
24	Puryear, Kevin	f	3-5	0-1	2-2	2	4	6	3	8	0	0	0	0	18
01	Pinson, Xavier	9	4-9	2-4	0-0	3	5	8	2	10	0	1	0	0	32
04	Pickett, Javon	9	5-18	2-7	0-0	0	3	3	4	12	2	2	0	0	32
15	Geist, Jordan	9	4-8	3-5	0-0	1	2	3	1	11	5	1	0	0	30
00	Watson, Torrence		1-7	1-7	0-0	0	0	0	0	3	1	1	0	0	20
02	Santos, K.J.		1-4	0-0	0-0	0	0	0	0	2	0	0	0	0	7
03	Suggs, Ronnie		0-0	0-0	0-0	0	1	1	0	0	0	1	0	0	5
05	Smith, Mitchell		1-4	0-3	2-4	3	2	5	1	4	0	1	0	1	19
14	Nikko, Reed		0-0	0-0	2-2	0	0	0	0	2	1	1	1	0	10
	Team					2	3	5							
	Totals		23-65	8-27	6-8	14	22	36	13	60	11	9	2	2	200
3FC	6 % 1st Half: 13-34 38.2% 6 % 1st Half: 4-12 33.3% 6 % 1st Half: 1-2 50.0%	2nc		-31 32.3 -15 26.7 -6 83.3	% Gan		3-65 8-27 6-8	29	.4% .6%						Deadball lebounds 2

	6 % 1st Half: 4-12 33.3% F % 1st Half: 1-2 50.0%			-15 26.7 -6 83.3			8-27 6-8		.6%						lebounds 2
Te	Tennessee 72 • 21-1, 9-0 SEC														
			Total	3-Ptr			ooun								
**	Player		FG-FGA	FG-FGA	FT-FTA	Off	Def	Tot	PF	TP	A	TO	Blk	Stl	Min
02	Williams, Grant	f	5-10	0-1	3-3	1	5	6	3	13	2	4	2	0	28
11	Alexander, Kyle	f	3-5	0-0	0-2	2	6	8	0	6	1	1	4	1	30
00	Bone, Jordan	9	5-13	1-4	0-2	0	4	4	3	11	7	3	0	1	34
01	Turner, Lamonte	g	3-6	1-2	2-2	0	1	1	2	9	6	0	0	0	28
05	Schofield, Admiral	g	5-10	3-5	0-0	0	1	1	2	13	1	0	1	2	32
10	Fulkerson, John		0-1	0-0	2-2	1	1	2	1	2	0	0	0	0	10
13	Johnson, Jalen		0-1	0-1	0-0	0	0	0	0	0	0	0	1	0	2
23	Bowden, Jordan		3-5	0-2	6-6	1	5	6	0	12	0	0	0	1	29
35	Pons, Yves		2-2	0-0	2-2	0	1	1	0	6	2	0	1	0	7
	Team					1	4	5							
	Totals		26-53	5-15	15-19	6	28	34	11	72	19	8	9	5	200
	6 % 1st Half: 13-25 52.0% 6 % 1st Half: 2-7 28.6%			-28 46.4 -8 37.5		ne: 2	6-53 5-15		.1%						Deadball lebounds

23 Bowden, Jordan		3-5	0-2	6-6	1	5	6	0	12	0	0	0 :	1 29
35 Pons, Yves		2-2	0-0	2-2	0	1	1	0	6	2	0	1 (7
Team					1	4	5						1
Totals		26-53	5-15	15-19	6	28	34	11	72	19	8	9 !	200
FG % 1st Half: 13-25 S2.09 3FG % 1st Half: 2-7 28.69 FT % 1st Half: 9-9 100.0 Officials: Don Daily, Steven And Technical fouls: Mizzou-None. T Attendance: 17264	2nd	d half: (3-8 37. 5-10 60.	5% Gar	ne: 2 ne: ne: 1	5-15	33	1.3% 1.3% 1.9%					Deadba Rebouni 3
Score by periods	1st	2nd 1	otal					In	Of	rr	2nd	Fast	
Mizzou	31	29	60			Point	2	Paint	T/		hance	Break	Bench
Tennessee	37	35	72			MIZ		26 30	11		10 6	2 10	11 20
Last FG - MIZ 2nd-01:06, UT 2nd-0 Largest lead - MIZ by 4 1st-12:51, MIZ led for 04:49. UT led for 32:27	UT by										4 times d - 4 ti		

- Holding Missouri to just 35 percent shooting from the field, No. 1 Tennessee topped the Tigers for the second time this season, 72-60, on Feb. 5, 2019, to extend its winning streak to a program-best 17 games.
- to a programmest ry gaines.

 The Vols remained the only undefeated team in SEC play (9-0) and pushed their conference regular-season winning streak to 13, which ties a program record set in 1979-80. The win also was the 21st consecutive victory inside of Thompson-Boling Arena,
- making it the fifth-longest home win streak in school history.

 Four Tennessee players finished in double figures with **Grant Williams** and **Admiral Schofield** leading the way with a game-high 13 points apiece. **Jordan Bowden** had 12 points, while Jordan Bone (11 points) and Lamonté Turner (nine points) helped close out
- the game in the second half.

 Nine of Bone's 11 points came in the second half as the SEC assists leader added a game high seven assists and four boards.
- Kyle Alexander led the Vols with eight rebounds and four blocks to go along with

Trailing by six at halftime, the Tigers came out in the second half and cut the Tennessee lead to two possessions. It wouldn't last for long, as the Vols went on an 11-0 burst to push

- their lead to 50-35 with 14:58 left in the game.

 Tennessee continued its staunch defensive effort in the second half, holding Missouri to just 32 percent shooting from the field and 27 percent from behind the arc. Despite their shooting woes, the Tigers trailed by only eight with less than seven minutes remaining.
- It was the first game back on Rocky Top for former UT coach Cuonzo Martin.

cial Basketball Box Score -- Game Totals -- Final Statistics Thorida vs Tennessee 02/09/19 4:02 p.m. at Knoxville, Tenn. (Thompson-Boling Arena)



		Total	3-Ptr		Rel	oour	ıds							
**	Player	FG-FGA	FG-FGA	FT-FTA	Off	Def	Tot	PF	TP	Α	то	Blk	Stl	Min
11	Johnson, Keyontae r	3-9	0-3	1-2	4	0	4	2	7	3	1	1	1	19
13	Hayes, Kevarrius c	1-3	0-0	5-6	4	5	9	2	7	2	4	3	2	30
02	Nembhard, Andrew g	1-7	0-0	0-1	0	2	2	1	2	5	0	1	3	38
05	Allen, KeVaughn g	4-12	3-5	0-0	1	6	7	4	11	0	2	0	0	28
10	Locke, Noah g	6-10	5-8	0-2	0	2	2	2	17	1	1	0	0	26
00	Okauru, Mike	0-2	0-2	0-0	1	0	1	0	0	0	0	0	0	8
03	Hudson, Jalen	5-12	0-5	5-5	1	0	1	3	15	0	1	0	0	24
15	Stokes, Isaiah	0-0	0-0	0-0	0	0	0	0	0	0	0	0	0	2
21	Bassett, Dontay	1-2	0-1	0-0	0	2	2	4	2	0	1	0	0	14
24	Ballard, Deaundrae	0-2	0-2	0-0	2	0	2	1	0	0	1	0	0	11
	Team				2	1	3				1			
	Totals	21-59	8-26	11-16	15	18	33	19	61	11	12	5	6	200

FG % 1st Half: 9-30 30.0% 2nd half: 12-29 41.4% Game: 21-59 35.6% 3FG % 1st Half: 4-15 26.7% 2nd half: 4-11 36.4% Game: 8-26 30.8% FT % 1st Half: 8-10 80.0% 2nd half: 3-6 50.0% Game: 11-16 68.8%

Player

Dilliams, Grant

Alexander, Kyle

Bone, Jordan

Turner, Lamonte

Schofield, Admiral

Fulkerson, John

Thospy, Jalen FG-FGA FG-FGA FT-FTA
7-11 0-0 2-3
2-5 0-0 2-4
5-11 0-3 0-0
3-7 3-6 0-0
6-11 1-2 1-1
1-2 0-0 3-4
0-0 0-0 0-0
0-0 0-0 0-0
4-6 2-3 3-4 OFF DET TOT PF TP A TO BILL STI 3 3 6 4 16 3 1 0 0 1 2 3 3 6 0 2 2 0 1 4 5 1 10 5 4 0 0 0 3 3 2 9 3 4 1 0 1 5 6 2 14 2 1 0 1 0 0 0 0 2 5 0 0 1 0 0 0 0 0 0 0 0 0 0 1 0 0 0 0 0 0 0 0 1 0 0 0 0 0 0 0 0 1 0 0 0 0 0 0 0 0 0 1 0 0 0 0 0 0 0 0 0 1 0 0 0 0 0 0 0 0 0 1 0 0 0 0 0 0 0 0 0 0 1 0 0 0 0 0 0 0 0 0 0 1 0 0 0 0 0 0 0 0 0 0 1 0 0 0 0 0 0 0 0 0 0 13 Johnson, Jalen 15 Walker, Derrick 23 Bowden, Jordan Team 2 200 28-53 6-14 11-16

FG % 1st Half: 12-26 46.2% 2nd half: 16-27 59.3% Game: 28-53 52.8% 3FG % 1st Half: 2-8 25.0% 2nd half: 4-6 66.7% Game: 6-14 42.9% FT % 1st Half: 10-13 68.8% Game: 11-16 68.8%



- In front of a season-high crowd of 22,261, No. 1 Tennessee's high-flying second half helped the Vols top the Florida Gators, 73-61, on Feb. 9, 2019.
- · Tennessee pushed its win streak to 18 games, the longest streak in Rick Barnes' 32-year head coaching career.

 • Tennessee had four players score in double figures, with **Grant Williams'** team-high 16
- points leading the way to go along with a team-high six rebounds. **Admiral Schofield**, who also grabbed six boards, finished with 14 points.

 The Vols pushed the lead to as many as 19 points when **Jordan Bowden** knocked down a left wing 3-pointer. The junior, who was fouled in the act of shooting, converted the
- and-one opportunity to make it 69-50 with 5:14 left on the clock.
- The Vols took that 36-30 edge into the locker room with Schofield and Williams leading the way with eight points each.
 Coming out of the halftime break, the game remained within two scores before a pair of 3-pointers from Lamonté Turner pushed the Tennessee lead back to double digits
- With the victory, the Vols improved to 10-0 in SEC play, their best start since the
- And the Big Orange's streak in regular-season SEC games extended to a program-
- record of 14 games

ficial Basketball Box Score -- Game Totals -- Final Statistics South Carolina vs Tennessee 02/13/19 6:31 p.m. at Knoxville, Tenn. (Thompson-Boling Arena)



South Carolina 73 • 12-12, 7-4 SEC

			Total	3-Ptr		Re	bour	nds							
**	Player		FG-FGA	FG-FGA	FT-FTA	Off	Def	Tot	PF	TP	A	TO	Blk	Stl	Min
21	Kotsar, Maik	f	2-4	0-0	0-0	1	2	3	2	4	0	0	1	2	23
24	Bryant, Keyshawn	f	2-7	0-1	1-2	1	1	2	0	5	0	0	0	0	17
30	Silva, Chris	f	6-13	2-3	3-4	3	12	15	3	17	1	3	2	1	39
00	Lawson, A.J.	9	3-8	2-5	1-2	1	1	2	1	9	6	3	2	0	35
04	Campbell, Tre	9	7-12	5-5	0-0	1	2	3	0	19	4	2	0	1	29
02	Gravett, Hassani		5-11	4-6	1-2	0	2	2	2	15	4	1	0	2	31
13	Haase, Felipe		1-5	1-3	1-2	2	0	2	1	4	2	0	0	0	23
20	Frink, Alanzo		0-3	0-0	0-0	1	0	1	0	0	0	1	0	0	3
	Team					2	1	3							
	Totals		26-63	14-23	7-12	12	21	33	9	73	17	10	5	6	200
3F0	6 % 1st Half: 14-33 42.4% 6 % 1st Half: 7-11 63.6% F % 1st Half: 1-2 50.0%	2nd		-30 40.0 -12 58.3 -10 60.0	% Gan	ne:	14-2	3 60	.3% 1.9% 1.3%						Deadbal sebound 3

Te	nnessee 85 • 23-1, 11	-0	SEC												
			Total	3-Ptr		Re	boun	ıds							
	Player		FG-FGA	FG-FGA	FT-FTA	Off	Def	Tot	PF	TP	A	TO	Blk	Stl	Min
02	Williams, Grant	r	4-8	0-0	0-0	3	6	9	1	8	7	1	3	1	34
11	Alexander, Kyle	f	5-11	0-0	0-0	2	1	3	3	10	1	0	2	1	20
00	Bone, Jordan	9	3-7	0-3	4-4	0	5	5	0	10	6	4	0	0	31
01	Turner, Lamonte	g	4-8	2-6	0-0	2	2	4	2	10	4	3	0	1	34
05	Schofield, Admiral	g	9-19	2-4	1-1	1	9	10	2	21	1	1	0	0	34
10	Fulkerson, John		2-2	0-0	2-2	1	2	3	1	6	1	0	2	1	9
13	Johnson, Jalen		1-1	1-1	1-1	1	0	1	0	4	1	0	0	0	7
23	Bowden, Jordan		6-13	4-6	0-0	2	2	4	1	16	1	1	0	1	28
35	Pons, Yves		0-0	0-0	0-0	0	0	0	0	0	0	0	0	0	3
	Team					1	0	1							
	Totals		34-69	9-20	8-8	13	27	40	10	85	22	10	7	5	200
3FG	6 % 1st Half: 19-36 52.8% 6 % 1st Half: 6-11 54.5% 7 % 1st Half: 5-5 100.0	2nd	half: 3	-33 45.5 -9 33.3 -3 100	1% Gar	ne:	9-20 8-8	45	.3% i.0% 00.0						Deadball sebound 1

Officials: Terry Oglesby, Don Daily, Byron Jarrett Technical fouls: South Carolina-None. Tennessee-None

36 37 **73** 49 36 **85** Last FG - SC 2nd-00:39, UT 2nd-02:47. Largest lead - SC by 3 1st-13:07, UT by 19 2nd-12:04. SC led for 01:56. UT led for 34:58. Game was tied for 02:40.

In Off 2nd Fast
Paint T/O Chance Break Bench
16 11 17 8 19
38 10 20 9 26

Fueled by five double-figure scorers, No. 1 Tennessee continued its winning ways on Feb. 13, 2019, defeating the South Carolina Gamecocks, 85-73, in Thompson-Boling Arena.

The victory marked the ninth time in SEC play that the Vols have won by double digits and the second time they have done so against South Carolina.

- National Player of the Year candidate Admiral Schofield led the way with a game-high 21-points while grabbing a team-high 10 boards for his fourth double-double of the season

 • Tennessee extended its winning streak to a record 19 games while pushing its win streak in SEC regular-season games to 15. UT's now has its best start in SEC play, starting 11-0 to best the 1976-77 team's 10-0 conference start.
- The Vols had a balanced offense throughout the game, as every player who played more than three minutes scored and had at least one assist. National Player of the Year candidate Grant Williams led the team with seven assists to go along with eight points and nine rebounds
- After taking a 13-point lead into the second half, the Vols maintained their doubledigit lead throughout the rest of the game. Tennessee started out the second half on fire from the field, knocking down five of its first six shots to build the lead out to 62-46
- After being up by as many as 18 points in the first 20 half, UT took a 49-36 lead into halftime.
- Schofield scored 16 of his 21 points in the second half, scoring eight of the team's final 10 points in the game to put away the Gamecocks.
 Tennessee dished out 22 assists (on 34 made baskets) as a team against South Carolina,
- surpassing 20 assists for the 12th time on the season.

2018-19 Tennessee Basketball Tennessee Combined Team Statistics (as of Feb 13, 2019) All games



RECORD:	OVERALL	HOME	AWAY	NEUTRAL
ALL GAMES	23-1	15-0	6-0	2-1
CONFERENCE	11-0	6-0	5-0	0-0
NON-CONFERENCE	12-1	9-0	1-0	2-1

					Total		3-Poir	nt	F-Thro	W		Rebou	ınds									
##	Player	gp-gs	min	avg	fg-fga	fg%	3fg-fga	3fg%	ft-fta	ft%	off	def	tot	avg	pf	dq	a	to	blk	stl	pts	avg
02	Williams, Grant	24-24	758	31.6	154-266	.579	9-30	.300	149-179	.832	48	130	178	7.4	67	4	84	52	38	28	466	19.4
05	Schofield, Admiral	24-24	748	31.2	159-326	.488	45-111	.405	38-50	.760	27	127	154	6.4	55	0	59	48	12	23	401	16.7
00	Bone, Jordan	24-24	777	32.4	119-259	.459	26-85	.306	52-63	.825	12	64	76	3.2	30	0	157	50	4	16	316	13.2
01	Turner, Lamonte	15-6	413	27.5	58-124	.468	30-80	.375	29-35	.829	3	31	34	2.3	45	1	52	22	2	16	175	11.7
23	Bowden, Jordan	23-5	633	27.5	87-182	.478	34-86	.395	56-62	.903	15	62	77	3.3	45	0	57	21	5	18	264	11.5
11	Alexander, Kyle	24-24	609	25.4	83-129	.643	2-6	.333	37-58	.638	61	105	166	6.9	59	2	16	32	46	11	205	8.5
10	Fulkerson, John	23-0	275	12.0	30-50	.600	0-0	.000	25-37	.676	24	38	62	2.7	47	0	19	15	17	13	85	3.7
35	Pons, Yves	23-13	348	15.1	29-54	.537	6-23	.261	6-15	.400	16	36	52	2.3	36	0	17	18	13	9	70	3.0
13	Johnson, Jalen	17-0	123	7.2	11-22	.500	8-15	.533	2-3	.667	5	11	16	0.9	14	0	8	3	1	1	32	1.9
12	Woodson, Brad	4-0	9	2.3	1-2	.500	1-2	.500	2-2	1.000	0	1	1	0.3	1	0	2	0	0	1	5	1.3
15	Walker, Derrick	20-0	125	6.3	9-17	.529	0-0	.000	5-19	.263	7	18	25	1.3	17	0	6	5	2	4	23	1.2
24	Campbell, Lucas	6-0	11	1.8	2-6	.333	1-2	.500	0-0	.000	0	3	3	0.5	0	0	1	0	0	1	5	0.8
04	Fleschman, Jacob	5-0	12	2.4	1-4	.250	1-3	.333	0-0	.000	0	1	1	0.2	2	0	1	3	0	0	3	0.6
34	Jancek, Brock	6-0	9	1.5	0-3	.000	0-0	.000	0-0	.000	0	2	2	0.3	0	0	0	0	1	0	0	0.0
	Team										27	41	68		1			3				
	Total	24	4850		743-1444	.515	163-443	.368	401-523	.767	245	670	915	38.1	419	7	479	272	141	141	2050	85.4
	Opponents	24	4850		567-1450	.391	194-583	.333	293-464	.631	291	518	809	33.7	475	-	297	331	55	145	1621	67.5

TEAM STATISTICS	UT	OPP
SCORING	2050	1621
Points per game	85.4	67.5
Scoring margin	+17.9	-
FIELD ĞOALŠ-ATT	743-1444	567-1450
Field goal pct	.515	.391
3 POINT FG-ATT	163-443	194-583
3-point FG pct	.368	.333
3-pt FG made per game	6.8	8.1
FREE THROWS-ATT	401-523	293-464
Free throw pct	.767	.631
F-Throws made per game	16.7	12.2
REBOUNDS	915	809
Rebounds per game	38.1	33.7
Rebounding margin	+4.4	-
ASSISTS	479	297
Assists per game	20.0	12.4
TURNOVERS	272	331
Turnovers per game	11.3	13.8
Turnover margin	+2.5	-
Assist/turnover ratio	1.8	0.9
STEALS	141	145
Steals per game	5.9	6.0
BLOCKS	141	55
Blocks per game	5.9	2.3
ATTENDANČE	279808	102810
Home games-Avg/Game	15-18654	6-13694
Neutral site-Avg/Game	-	3-6881

Score by Periods	1st	2nd	OT	Totals
Tennessee	1023	1003	24	2050
Opponents	758	838	25	1621

	ъ.	•		•	
_	Date	Opponent		Score	Att.
	11/6/18	LENOIR-RHYNE	W	86-41	16156
	11/09/18	LOUISIANA	W	87-65	16864
	11/13/18	GEORGIA TECH	W	66-53	16219
1	11/21/18	vs Louisville	W	92-81	4981
1	11/23/18	vs Kansas	Lot	81-87	5491
	11/28/18	EASTERN KENTUCKY	W	95-67	15036
	12/02/18	TEXAS A&M-CC	W	79-51	14730
2	12/09/18	vs Gonzaga	W	76-73	10172
	12/15/18	at Memphis	W	102-92	18528
	12/19/18	SAMFORD	W	83-70	15794
	12/22/18	WAKE FOREST	W	83-64	19846
	12/29/18	TENNESSEE TECH	W	96-53	21165
*	01/05/19	GEORGIA	W	96-50	21678
*	01/08/19	at Missouri	W	87-63	10165
*	1/12/19	at Florida	W	78-67	10923
*	01/15/19	ARKANSAS	W	106-87	19282
*	01/19/19	ALABAMA	W	71-68	21957
*	01/23/19	at Vanderbilt	Wot	88-83	14316
3	01/26/19	WEST VIRGINIA	W	83-66	22149
*	01/29/19	at South Carolina	W	92-70	18000
*	02/02/19	at Texas A&M	W	93-76	10234
*	02/05/19	MISSOURI	W	72-60	17264
*	02/09/19	FLORIDA	W	73-61	22261
*	02/13/19	SOUTH CAROLINA	W	85-73	19407

^{1 =} NIT Season Tip-Off (Brooklyn, N.Y.) 2 = Jerry Colangelo Classic (Phoenix, Ariz.) 3 = SEC/Big 12 Challenge * = Conference game

2018-19 Tennessee Basketball Tennessee Combined Team Statistics (as of Feb 13, 2019) Conference games only



RECORD:	OVERALL	HOME	AWAY	NEUTRAL
ALL GAMES	11-0	6-0	5-0	0-0
CONFERENCE	11-0	6-0	5-0	0-0
NON-CONFERENCE	0-0	0-0	0-0	0-0

					Total		3-Poir	nt	F-Thro	w		Rebou	nds									
##	Player	gp-gs	min	avg	fg-fga	fg%	3fg-fga	3fg%	ft-fta	ft%	off	def	tot	avg	pf	dq	a	to	blk	stl	pts	avg
02	Williams, Grant	11-11	352	32.0	67-119	.563	2-12	.167	70-79	.886	22	53	75	6.8	33	2	32	23	16	12	206	18.7
23	Bowden, Jordan	10-0	276	27.6	55-98	.561	18-41	.439	26-29	.897	8	24	32	3.2	11	0	17	8	3	10	154	15.4
05	Schofield, Admiral	11-11	329	29.9	67-141	.475	17-44	.386	18-22	.818	12	60	72	6.5	31	0	24	20	5	10	169	15.4
00	Bone, Jordan	11-11	362	32.9	51-109	.468	15-38	.395	19-24	.792	6	36	42	3.8	13	0	74	22	2	7	136	12.4
01	Turner, Lamonte	11-5	309	28.1	41-80	.513	22-50	.440	18-19	.947	2	17	19	1.7	34	1	35	18	1	9	122	11.1
11	Alexander, Kyle	11-11	278	25.3	36-58	.621	0-1	.000	8-14	.571	28	52	80	7.3	24	1	8	10	21	6	80	7.3
10	Fulkerson, John	11-0	107	9.7	11-20	.550	0-0	.000	10-12	.833	6	12	18	1.6	22	0	5	5	8	5	32	2.9
24	Campbell, Lucas	1-0	2	2.0	1-2	.500	0-0	.000	0-0	.000	0	1	1	1.0	0	0	0	0	0	1	2	2.0
12	Woodson, Brad	1-0	2	2.0	0-1	.000	0-1	.000	2-2	1.000	0	0	0	0.0	0	0	0	0	0	0	2	2.0
35	Pons, Yves	10-6	113	11.3	6-15	.400	2-8	.250	3-4	.750	3	6	9	0.9	7	0	4	6	4	1	17	1.7
15	Walker, Derrick	8-0	42	5.3	5-6	.833	0-0	.000	3-9	.333	4	3	7	0.9	6	0	2	0	0	1	13	1.6
13	Johnson, Jalen	7-0	48	6.9	3-7	.429	1-3	.333	1-1	1.000	2	2	4	0.6	5	0	5	2	1	0	8	1.1
04	Fleschman, Jacob	1-0	2	2.0	0-0	.000	0-0	.000	0-0	.000	0	0	0	0.0	0	0	0	1	0	0	0	0.0
34	Jancek, Brock	2-0	3	1.5	0-1	.000	0-0	.000	0-0	.000	0	1	1	0.5	0	0	0	0	1	0	0	0.0
	Team										13	23	36		1			1				
	Total	11	2225		343-657	.522	77-198	.389	178-215	.828	106	290	396	36.0	187	4	206	116	62	62	941	85.5
	Opponents	11	2225		266-660	.403	100-272	.368	126-206	.612	134	222	356	32.4	201	-	139	143	31	51	758	68.9

TEAM STATISTICS	UT	OPP
SCORING	941	758
Points per game	85.5	68.9
Scoring margin	+16.6	-
FIELD GOALS-ATT	343-657	266-660
Field goal pct	.522	.403
3 POINT FG-ATT	77-198	100-272
3-point FG pct	.389	.368
3-pt FG made per game	7.0	9.1
FREE THROWS-ATT	178-215	126-206
Free throw pct	.828	.612
F-Throws made per game	16.2	11.5
REBOUNDS	396	356
Rebounds per game	36.0	32.4
Rebounding margin	+3.6	-
ASSISTS	206	139
Assists per game	18.7	12.6
TURNOVERS	116	143
Turnovers per game	10.5	13.0
Turnover margin	+2.5	-
Assist/turnover ratio	1.8	1.0
STEALS	62	51
Steals per game	5.6	4.6
BLOCKS	62	31
Blocks per game	5.6	2.8
ATTENDANČE	121849	63638
Home games-Avg/Game	6-20308	5-12728
Neutral site-Avg/Game	-	0-0

Score by Periods	1st	2nd	OT	Totals
Tennessee	482	447	12	941
Opponents	370	381	7	758

	Date	Opponent		Score	Att.
*	01/05/19	GEORGIA	W	96-50	21678
*	01/08/19	at Missouri	W	87-63	10165
*	1/12/19	at Florida	W	78-67	10923
*	01/15/19	ARKANSAS	W	106-87	19282
*	01/19/19	ALABAMA	W	71-68	21957
*	01/23/19	at Vanderbilt	Wot	88-83	14316
*	01/29/19	at South Carolina	W	92-70	18000
*	02/02/19	at Texas A&M	W	93-76	10234
*	02/05/19	MISSOURI	W	72-60	17264
*	02/09/19	FLORIDA	W	73-61	22261
*	02/13/19	SOUTH CAROLINA	W	85-73	19407

^{1 =} NIT Season Tip-Off (Brooklyn, N.Y.) 2 = Jerry Colangelo Classic (Phoenix, Ariz.) 3 = SEC/Big 12 Challenge * = Conference game

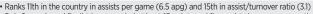




JORDAN BONE

Ir • G • G-3 • 180 • Nashville Tenn /The Ensworth School

-		14401141					
		PPG		SPG	FG%	3FG%	FT%
18-19	24/24	13.2	6.5	0.7	.459	.306	.825
Career	82/74	9.0	4.2	0.7	.413	.332	.810
Caree	r Highs	Pts: 24	Reb: 8	Ast	:11 5	itl: 3	Min: 40



• Bob Cousy Award finalist has recorded at least 15 points and five assists in a game seven times this season

• His career assist/turnover ratio stands at 2.75 (program record is 2.20 by Jon Higgins)

• Joined Tyrone Beaman (1982-83) and Rodney Woods (1974-75) as only the third Vol ever to have three points/ assists double-doubles in a season

• Was the third Vol ever to record 20 points and 11 assists in a game (24 points and 11 assists vs. Samford, 12/19/18)

Rick Barnes has pointed to Bone as the Vol who improved the most this offseason



2018 Co-SEC Sixth Man of the Year

LAMONTÉ TURNER luh-MON-tay RS-Jr. • G • 6-2 • 195 • Florence, Ala./IMG Academy (Fla.)

	GP/GS	PPG	RPG	APG	FG%	3FG%	FT%
18-19	15/6	11.7	2.3	3.5	.468	.375	.829
Career	82/12	10.0	2.8	2.6	.397	.369	.825
Caree	r Highs	Pts: 25	Reb: 9	Ast	:9 \$	Stl: 4	Min: 33

 \bullet Averaging 13.8 ppg on 60-percent shooting, 4.7 apg and 1.3 spg in his six starts this season • One of four Vols on the team shooting above 80 percent from the free-throw line (.829)

• 56 percent of his career field goals have been made from beyond the 3-point line; has made multiple trevs in 11 games

• Posted a season-high 23 points on 8-of-10 shooting from the floor in start against West Virginia (1/26)

• SEC Co-Sixth Man of the Year led the Vols in threes made (70) and 3-point shooting percentage (.395) last year

• Splits his time between the point guard and two-guard positions





	VIT WIL 6-7 • 236		_	/Provide	nce Day S	School	
	GP/GS	PPG	RPG	APG	BPG	FG%	FT%
18-19	24/24	19.4	7.4	3.5	1.6	.579	.832
Career	91/88	15.4	6.4	2.0	1.6	.513	.753

Career Highs Pts: 43 Reb: 14 Blk: 6 Asst: 7 Min: 38

FG% 3FG%

• His 43 points at Vanderbilt (1/23/19) were the most by a Vol since all-time leading scorer Allan Houston also dropped 43 against LSU on Feb. 10, 1990

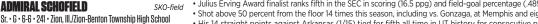
· His 23-of-23 performance at the free-throw line at Vandy (1/23) was the most free throws made without a miss by a player in Division I in the last 60 years (24-of-24 by Oklahoma State's Arlen Clark vs. Colorado, 3/7/1959)

• No junior in Division I has made (437) or attempted (580) more career free throws than Williams

Ranks in the top 10 of UT's all-time career lists for blocks (5th/143) and offensive rebounds (10th/223)

• No player has won back-to-back SEC Player of the Year award since Corliss Williamson in 1994 and 1995

 $\bullet \ \, \text{Julius Erving Award finalist ranks fifth in the SEC in scoring (16.5 ppg) and field-goal percentage (.489) } \\$



• Shot above 50 percent from the floor 14 times this season, including vs. Gonzaga, at Memphis and eight SEC games His 14 straight points against Arkansas (1/15) tied for fifth all time in UT history for consecutive points scored

• Named Oscar Robertson National Player of the Week after dominant performance to defeat No. 1 Gonzaga

(12/9); dropped a career-high 30 points and six 3-pointers, including the game-winner with 24 seconds left • Went through the 2018 NBA Draft evaluation process without hiring an agent and worked out for several teams

His older brother, O'Brien Schofield, played college football at Wisconsin before playing seven seasons in the NFL



2018 All-SEC Second Tea

Career 119/81 11.4

JOHN FULKERSON

GP/GS PPG RPG APG

HO-90'	.6-0-1.	197 ' KI	ilyspuli,	ieiiii./iii	ie ciiiisi	griinni (i	N.U.)
	GP/GS	PPG	RPG	APG	SPG	FG%	FT%
18-19	23/0	3.7	2.7	0.8	0.6	.600	.676
Caroor	63/7	2 0	2.5	0.7	0.6	577	684

Career Highs Pts: 30 Reb: 13 Asst: 9 Blk: 3 Min: 36

Career Highs Pts: 15 Reb: 10 Asst: 5 Stl: 3 Min: 37

- Dropped a career-high 15 points, four rebounds, two blocks and two steals vs. Tennessee Tech (12/29)
- Contributing off the bench at the forward position; has scored five points in 10 games this year
- Described by associate head coach Rob Lanier as the team's "X-Factor" this season.
- Had seven points, four rebounds, three steals, two assists and two blocks and a steal UT's win vs. Arkansas (1/15) • Appeared in each of UT's first 10 games as a true freshman, but suffered a dislocated right elbow and fractured right wrist against Lipscomb (12/15/16), which sidelined him for the remainder of the 2016-17 season
- One of four left-handers on the team (along with D.J. Burns, Jalen Johnson and Yves Pons)



KYLE ALEXANDER

Sr. • F • 6-11 • 215 • Milton, Ontario, Canada/Orangeville Prep

			,	,		,	
	GP/GS	PPG	RPG	BPG	SPG	FG%	FT%
8-19	24/24	8.5	6.9	1.9	0.5	.643	.638
areer	122/92	4.5	4.8	1.4	0.3	.591	.629

Career Highs Pts: 19 Reb: 17 Blk: 6 Stl: 2 Min: 36

- According to KenPom, his effective shooting percentage of .653 ranks 24th in the nation among Division I players
- Scored in double digits in 12 games this year; had eight 10-point games in first three seasons combined
- Shot at least a 50 percent clip from the field in 12 of the last 16 games, including six over 75 percent • Ranks second in UT's career blocked shots list (167) and seventh in offensive rebounds (252)
- Dominated the paint at Missouri (1/8) with 14 points, a career-high 17 rebounds and three blocks
- · A "VOLScholar," he received his Communications degree in May and is now taking graduate-level courses
- · His older sister, Kayla Alexander, starred at Syracuse and now plays for the WNBA's Indiana Fever





JALEN JOHNSON

RS-So. • G • 6-6 • 187 • Durham, N.C./Wesleyan Christian Academy GP/GS PPG RPG APG FG% 3FG% FT% Career 30/0 0.9 0.4 .524

Career Highs Pts: 6 Reb: 3 Asst: 2 Blk: 1

- · Knocked down a 3-pointer in seven games this season; 8 of his 11 baskets have come from beyond the arc
- Matched his career high in scoring with six points on a pair of threes in UT's win vs. Texas A&M-CC (12/2)
- Appeared in 15 games off the bench last year, including eight SEC matchups, after redshirting the 2016-17 season Accurate shooter along the perimeter who also boasts elite athleticism and jumping ability
- Helped lead Wesleyan Christian Academy to two North Carolina state championships during his prep career
- One of four left-handers on the team (along with D.J. Burns, John Fulkerson and Yves Pons)
- Both his parents were Division I track athletes (mother, Nikki Berry, at UNC; father, Brian Johnson, at ECU)



Career 54/0 0.3 .578 Career Highs Pts: 10 Reb: 7 Asst: 2 Blk: 2 Min: 25

• Converted a big 3-point play to shift the momentum towards UT's favor on the road at South Carolina (1/29)

• Is a member of the 2018-19 VOLeaders Academy, taking part in a year-long specialized leadership curriculum • Played his AAU ball for MoKan Elite on the Nike EYBL circuit during the summer of 2016, helping that squad

win the prestigious Nike Peach Jam championship in July; was teammates with Michael Porter Jr. (Denver Nuggets) and Trae Young (Atlanta Hawks)

• Became the first Missouri native ever to letter for the Vols on the hardwood







JORDAN BOWDEN RAI I-din

GP/GS PPG RPG APG FG% 3FG% FT% .411 .368

Career Highs Pts: 21 Reb: 11 Asst: 7 Stl: 3

Jr. • G • 6-5 • 193 • Knoxville, Tenn./22 Feet Academy (S.C.) Career 88/68

D.J. BURNS

Fr. • F • 6-9 • 272 • Rock Hill, S.C./York Preparatory Academy

	GP/GS	PPG	RPG	APG	BPG	FG%	FT%
18-19	0/0	0.0	0.0	0.0	0.0		

Career Highs Pts: - Reb: -Asst: - Blk: -Min: -

- 2019 SEC Sixth Man of the Year candidate ranks third in the league in field-goal percentage (.561), third in free-throw percentage (.897) and 10th in scoring (15.4 ppg) during SEC play
- Knocked down at least three 3-pointers in five games this season; Second on the team in made threes with 34
- Became the first Vol in the last 35 years to score 20 points in back-to-back games to begin SEC play while coming off the bench (20 vs. Georgia, 1/5/19, & 20 at Missouri, 1/8/19)
- Joined teammates Lamonté Turner and Admiral Schofield as one of three Vols to make at least 50 3-pointers last season (51); they became the first UT trio to accomplish that feat since the 1999-2000 season



- Born on Oct. 13, 2000, he is tied as the sixth-youngest men's basketball player in Division I this season
- Was only 17-years-old when he enrolled.
- One of four left-handers on the team (along with John Fulkerson, Jalen Johnson and Yves Pons)

· Has great touch for a player his size and is comfortable shooting from the perimeter

• Originally a member of the Class of 2019, he reclassified to the Class of 2018 and graduated one year early from York Preparatory Academy (and still scored more than 1,000 career points)

· Was competing for a spot in the rotation during the preseason but had to undergo an arthroscopic procedure

• Was just the third South Carolina native ever to sign with the Vols

Appeared in two games last season and was granted a redshirt

• Kent is the first Delaware native ever to suit up for the Vols

on his left knee on Oct. 5 and is currently rehabbing





ZACH KENT

YVES PONS

RS-Fr. • F • 6-11 • 225 • Magnolia, Del./Blair Academy (N.J.)

	GP/GS	PPG	APG	SPG	FG%	3FG%	FI%
18-19	2/0	2.0	0.0	0.0	.333	.000	.000
Career	2/0	2.0	0.0	0.0	.333	.000	.000
_							

Career Highs Pts: 4 Reb: 2 Asst: - Stl: - Min: 10

EEV PAHNS

So. • G/F • 6-6 • 209 • Fuveau, France/INSEP Academy

			RPG	BPG	FG%	3FG%	FT%
18-19	23/13	3.0	2.3	0.6	.537	.261	.400
Career	47/13	1.9	1.4	0.3	.529	.308	.412
Caree	r Highs	Pts: 10	Reb: 9	Blk:	3 5	Stl: 2	Min: 32

- 14 of his 29 field goals this season have been dunks
- Earned a spot on SportCenter's Top 10 plays (No. 4) after an incredible two-handed block vs. EKU's Nick Mayo
- Arguably the most athletically gifted player on Tennessee's roster
- · Impressive physical specimen never took part in organized weightlifting or strength training before enrolling at UT • Was born in Port-au-Prince, Haiti, and moved to France after being adopted at an early age (4-years-old)
- · Attended the INSEP (National Institute of Sport and Physical Education) Academy in Paris; other notable INSEP basketball alums include Boris Diaw, Tony Parker and Ronny Turiaf



