11 SEC CHAMPIONSHIPS | 26 ALL-AMERICANS | 13 SEC PLAYERS OF THE YEAR | 46 NBA DRAFT PICKS

THE MATCHUP

#8 TENNESSEE VOLUNTEERS 3

4 | 15-3 SEC



Head Coach: Rick Barnes Record at Tennessee: 85-48 (.639) / 4th year Career Record: 689-362 (.656) / 32nd year

vs. Kentucky: 6-6

#4 KENTUCKY WILDCATS ²

27-5 | 15-3 SEC

Head Coach: John Calipari

Record at Kentucky: 302-69 (.814) / 10th year **Career Record:** 705-207 (.773) / 27th year

vs. Tennessee: 16-10

GAME 33 | SEC TOURNAMENT SEMIFINALS - March 16, 2019 | ~3:30 p.m. ET | Bridgestone Arena (19,395)



BROADGAST INFORMATION

TV | ESPN

Karl Ravech, PxP Dick Vitale, analyst Laura Rutledge, reporter

VIDEO STREAM

WatchESPN and ESPN app

RADIO | Vol Network

Bob Kesling, PxP Bert Bertelkamp, analyst Tim Berry, engineer

SATELLITE RADIO | SiriusXM

Sirius: 138 | XM: 190



UKATHLETICS.COM

PROBABLE STARTERS

Tennessee			Ht.	Wt.	Wt. Yr.	Hometown	PPG	RPG	Other
G	0	Jordan Bone	6-3	180	Jr.	Nashville, Tenn.	13.4	3.2	6.2 apg
G	1	Lamonté Turner	6-2	195	RS-Jr.	Florence, Ala.	10.1	2.7	3.9 apg
G	5	Admiral Schofield	6-6	241	Sr.	Zion, III.	16.4	6.3	.412 3FG%
F	2	Grant Williams	6-7	236	Jr.	Charlotte, N.C.	19.2	7.6	3.2 apg
F	11	Kyle Alexander	6-11	215	Sr.	Milton, Ontario	7.8	6.7	.635 FG%
Ken	tucky		Ht.	Wt.	Yr.	Hometown	PPG	RPG	Other
G	_								
_	2	Ashton Hagans	6-3	192	Fr.	Cartersville, Ga.	7.6	2.4	4.3 apg
G	14	Ashton Hagans Tyler Herro	6-3 6-5	192 195	Fr. Fr.	Cartersville, Ga. Milwaukee, Wis.	7.6 14.4	2.4 4.6	4.3 apg .372 3FG%
-	_	•							
G	14	Tyler Herro	6-5	195	Fr.	Milwaukee, Wis.	14.4	4.6	.372 3FG%

109 YEARS | 178 MILES | 227 MEETINGS

THE SERIES

- Tennessee trails the all-time series with Kentucky, 155-72, dating to 1910
- The Wildcats have a 12-4 edge when the teams meet in the SEC Tournament.

A WIN WOULD...

- Give Tennessee its second SEC Tournament Championship Game appearance in as many years. The Vols have not won the tournament since 1979.
- Give Tennessee 29 wins this season, the second-most victories in program history.
- Signal the most victories by a Rick Barnes-coached team since his 2007-08 Texas squad finished 31-7.
- Make the Vols 4-2 against rival Kentucky over the last two seasons.

STORYLINES

- This is the second straight year that the Vols have faced Kentucky at the SEC Tournament. Last year in St. Louis, they met in the championship game.
- Two of Tennessee's four losses this season have come in overtime, and all four were away from home against opponents who are currently ranked in the AP Top 25.
- For the first time in program history, Tennessee has spent the entire season ranked in the top 10 of the AP Top 25.
- The Vols will finish this season with no more than six losses.
- Tennessee's final average home attendance of 19,034 ranks fourth nationally.
- Tennessee is 54-13 (.806) since the start of last season.
- Starting point guard **Jordan Bone** is a Nashville native. In his last four games, he has 25 assists and just four turnovers (6.3 assist/turnover ratio).

POSTSEASON HONORS

Rick Barnes

• USBWA District IV Coach of the Year

Jordan Bone

- All-SEC (2nd AP; 2nd Coaches)
- USBWA All-District IV Team

Admiral Schofield

- All-SEC (2nd AP; Coaches)
- USBWA All-District IV Team

Grant Williams

- All-American (Sporting News)
- All-American (2nd NBCsports.com)
- SEC Player of the Year (AP, Coaches)
- All-SEC (AP, Coaches)
- USBWA District IV Player of the Year
- SEC Community Service Team

2018-19 SCHEDULE

RECORD	28-4
SEC	
NON-CONFERENCE	12-1
HOME	18-0
AWAY	7-3
NEUTRAL	3-1

DATE	OPPONENT (TV)	TIME/RESULT
N6	Lenoir-Rhyne (SECN)	W, 86-41
N9	Louisiana (SECN+)	W, 87-65
N13	Georgia Tech (ESPN2)	W, 66-53
N21	1-vs. Louisville (ESPN2)	W, 92-81
N23	1-vs. #2 Kansas	(OT) L, 87-81
N28	Eastern Kentucky (SECN)	W, 95-67
D2	Texas A&M-Corpus Christi (SECN) W, 79-51
D9	2-vs. #1 Gonzaga (ESPN)	W, 76-73
D15	at Memphis (ESPN2)	W, 102-92
D19	Samford (SECN+)	W, 83-70
D22	Wake Forest (ESPN2)	W, 83-64
D29	Tennessee Tech (SECN+)	W, 93-56
J5	Georgia* (SECN)	W, 96-50
J8	at Missouri* (ESPN2)	W, 87-63
J12	at Florida* (ESPN)	W, 78-67
J15	Arkansas* (ESPN2)	W, 106-87
J19	Alabama* (ESPN2)	W, 71-68
J23	at Vanderbilt* (ESPN2)	(OT) W, 88-83
J26	3-West Virginia (ESPN)	W, 83-66
J29	at South Carolina* (SECN)	W, 92-70
F2	at Texas A&M* (ESPN)	W, 93-76
F5	Missouri* (ESPN2)	W, 72-60
F9	Florida* (ESPN)	W, 73-61
F13	South Carolina* (SECN)	W, 85-73
F16	at #5 Kentucky* (ESPN)	L, 86-69
F19	Vanderbilt* (ESPN)	W, 58-46
F23	at #13 LSU* (ESPN)	(OT) L, 82-80
F27	at Ole Miss* (SECN)	W, 73-71
M2	#4 Kentucky* (CBS)	W, 71-52
M5	Mississippi State* (SECN)	W, 71-54
M9	at Auburn* (ESPN)	L, 84-80
M15	4-vs. Mississippi State (SEC	CN) W, 83-76
M16	4-vs. #4 Kentucky (ESPN)	~3:30 p.m.

Schedule Key

1-NIT Season Tip-Off (Brooklyn, N.Y.) 2-Jerry Colangelo Classic (Phoenix, Ariz.) 3-SEC/Big 12 Challenge

4-SEC Tournament (Nashville, Tenn.)

*SEC Game; SECN - SEC Network

All Times Eastern; Opponent Rankings are AP



Are you viewing these game notes on a wifi-enabled mobile device? If so, click on any game's score above to view the video highlights from that contest.

SCHEDULE NOTE

Tennessee strung together a program-record 19-game win streak from Nov. 28 through Feb. 13. When it ended, with a loss at fifth-ranked Kentucky on Feb. 16, it was the longest active win streak in Division I.

OUICK FACTS

THE BASICS

Location: Knoxville, Tenn. Founded: 1794 Conference: Southeastern Enrollment: 28,894 Colors: Orange & White Nickname: Volunteers Mascot: Smokey Band: Pride of the Southland

Interim University President: Randy Boyd Interim Knoxville Chancellor: Wayne Davis Faculty Representative: Dr. Donald Bruce Director of Athletics: Phillip Fulmer Athletic Department Phone: 865-974-1220 Ticket Office Phone: 1-800-332-VOLS (8657)

COURT FACTS

THOMPSON-BOLING ARENA

Capacity: 21,678 Record in Arena: 385-129 (.749), 32nd season Record on Current Court: 54-11 (.831), 4th season Largest Crowd: 25,610 vs. Kentucky (1/21/89) Largest Crowd at Current Capacity: 22,326 vs. Gonzaga (1/7/09)

MEDIA INFORMATION

CREDENTIALS

Outlets interested in obtaining credentials to cover Tennessee basketball home games must apply for credentials via Sports Systems:

www.sportssystems.com/clients/seccredentials/

Applications for single-game credentials should be submitted at least one week in advance of the game(s) one plans to cover.

COVERING PRACTICE

Only select Tennessee basketball practices are open to the media. Contact Assistant AD Tom Satkowiak (tomsid@tennessee.edu) for dates and times. See Page 279 of the Tennessee Media Guide for specific coverage guidelines.

WEEKLY PRESS CONFERENCES

During SEC play, Rick Barnes hosts weekly media press conferences in the Ray and Lucy Hand Digital Studio. Lunch for attendees is provided in the Media Relations office.

SEC COACHES TELECONFERENCE

This year's SEC coaches teleconferences are scheduled to occur Jan. 3, 14 and 24 (Thursday); Feb. 4 and 18; March 4 and 11. The postseason call takes place March 18. All SEC teleconferences can be listened to online at SECsports.com shortly after conclusion.

Order of Appearance (All Times Eastern)

oraci or Appeare	ance (An innes Eustein)
11:00 a.m.	Bryce Drew, Vanderbilt
11:07 a.m.	Michael White, Florida
11:14 a.m.	Frank Martin, South Carolina
11:21 a.m.	Tom Crean, Georgia
11:28 a.m.	Will Wade, LSU
11:35 a.m.	John Calipari, Kentucky
11:42 a.m.	Rick Barnes, Tennessee
11:49 a.m.	Mike Anderson, Arkansas
11:56 a.m.	Avery Johnson, Alabama
12:03 p.m.	Bruce Pearl, Auburn
12:10 pm.	Kermit Davis, Ole Miss
12:17 p.m.	Ben Howland, Mississippi State
12:24 p.m.	Cuonzo Martin, Missouri
12:31 p.m.	Billy Kennedy, Texas A&M



TENNESSEE ROSTER

No.	Name	Pos.	Ht.	Wt.	CI.	Hometown (Previous School)
11	Kyle Alexander	F	6-11	215	Sr.	Milton, Ontario (Orangeville Prep)
0	Jordan Bone	G	6-3	180	Jr.	Nashville, Tenn. (The Ensworth School)
23	Jordan Bowden	G	6-5	193	Jr.	Knoxville, Tenn. (22 Feet Academy [S.C.])
32	D.J. Burns	F	6-9	272	Fr.	Rock Hill, S.C. (York Preparatory Academy)
24^	Lucas Campbell	G	6-4	185	Sr.	Knoxville, Tenn. (Christian Academy of Knoxville)
4^	Jacob Fleschman	G	6-3	170	RS-So.	Austin, Texas (Westlake High School)
10	John Fulkerson	F	6-9	197	RS-So.	Kingsport, Tenn. (The Christ School [N.C.])
34^	Brock Jancek	F	6-8	212	Fr.	Knoxville, Tenn. (Knoxville Catholic HS)
13	Jalen Johnson	G	6-6	187	RS-So.	Durham, N.C. (Wesleyan Christian Academy)
33	Zach Kent	F	6-11	225	RS-Fr.	Magnolia, Del. (Blair Academy [N.J.])
35	Yves Pons	G/F	6-6	209	So.	Fuveau, France (INSEP Academy)
5	Admiral Schofield	G	6-6	241	Sr.	Zion, III. (Zion-Benton Township HS)
1	Lamonté Turner	G	6-2	195	RS-Jr.	Florence, Ala. (IMG Academy [Fla.])
15	Derrick Walker	F	6-8	236	So.	Kansas City, Mo. (Sunrise Christian Academy)
2	Grant Williams	F	6-7	236	Jr.	Charlotte, N.C. (Providence Day School)
12^	Brad Woodson	G	6-1	177	Sr.	Murfreesboro, Tenn. (Riverdale HS)

[^]walk-on

STAFF

Head Coach: Rick Barnes

Record at Tennessee: 85-48 (4th Year) Overall Record: 689-362 (32nd Year) Associate Head Coach: Rob Lanier

Assistant Coach: Desmond Oliver Assistant Coach: Michael Schwartz

Strength & Conditioning Coach: Garrett Medenwald

Athletic Trainer: Chad Newman

Director of Player Development/Video Coord.: Bryan Lentz Director of Basketball Operations: Mary-Carter Eggert Director of Student-Athlete Development: Aubin Goporo

Assistant to the Head Coach: Kyle Condon Graduate Managers: Dylan Brewster and Luke Schapker

PRONUNCIATION GUIDE

Jordan Bowden	BAU-din (like old FSU coach)
Aubin Goporo	Aw-bin guh-POR-oh
Brock Jancek	JAN-sik
Rob Lanier	luh-NEER
Garrett Medenwald	MAY-dihn-wald
Yves Pons	EEV POHNS
Lamonté Turner	luh-MAHN-tay

TENNESSEE BASKETBALL MEDIA RELATIONS



TOM SATKOWIAK Assistant AD for Communications Cell: 865-696-2897

Email: TomSID@tennessee.edu Twitter: @TomSatkowiak



JOSH LIVELY Media Relations Graduate Assistant Cell: 865-235-9728 Email: jlively3@vols.utk.edu Twitter: @Josh_Lively1

SOCIAL















BY THE NUMBERS

6

There are only six active NCAA head coaches who have more career Division I wins to their credit than **Rick Barnes** (689).

14

Tennessee has won 14 games this season by 15 or more points, including seven games in SEC regular-season play.

27%

Of the 603 personal fouls committed by Tennessee opponents, 160—or 27 percent—have been committed against **Grant Williams** (5.2 fdpg).

NOTEWORTHY

JUST A JUNIOR, GRANT WILLIAMS JOINS ELITE SEC COMPANY

- Grant Williams has joined a prestigious group of players in SEC history by being named SEC Player of the Year in back-to-back seasons.
- Williams, who also was named the SEC POY by the league coaches last year, is the first player to repeat since Arkansas' Corliss Williamson in 1994 and 1995.
- In total, only nine players have accomplished the achievement since the award was first started in 1965, including VFLs Bernard King and Dale Ellis and other all-time greats such as Williamson, Pete Maravich and Shaq.
- Tennessee has now tied LSU for the most players by a team (3) to earn the achievement in back-to-back seasons in SEC history. See chart below.
- And if Williams were to return next season, he would have a chance to join an even more exclusive and elite group of players during his senior campaign. King (1975-77) and Maravich (1968-70) are the only players to ever win the award in three consecutive seasons

YEARS	PLAYER	TEAM
2018-19	Grant Williams	Tennessee
1994-95	Corliss Williamson	Arkansas
1991-92	Shaquille O'Neal	LSU
1989-90	Chris Jackson	LSU
1985-86	Kenny Walker	Kentucky
1982-83	Dale Ellis	Tennessee
1978-89	Reggie King	Alabama
<u>1975-77</u>	Bernard King	Tennessee
1968-70	Pete Maravich	LSU
1965-66	Clyde Lee	Vanderbilt

WILLIAMS IS TENNESSEE'S 16th FIRST-TEAM ALL-AMERICAN

- Junior Grant Williams is the 16th player in Tennessee basketball history to earn first-team All-America honors—and just the second in the last 39 years.
- The Vols had 14 first-team All-America selections between Bernie Mehen in 1940 and Dale Ellis in 1983.
 Since then, Chris Lofton (2008) was UT's only first-teamer until Williams joined the club this year.
- Williams is the fifth player to earn first-team All-America laurels under head coach Rick Barnes, joining Chris Mihm, T.J. Ford, Kevin Durant and D.J. Augustin.

GRANT'S 'AND-1's' ARE AUTOMATIC

 This season, National Player of the Year candidate Grant Williams has successfully converted on 30 of 32 "and-1" attempts (.938). If he's fouled on a made basket, the resulting free throw is almost automatic.

WILLIAMS THRIVES AT DRAWING CONTACT

- One of Grant Williams' greatest strengths is his ability to draw contact and get to the free-throw line.
- 32 percent of his points this season (195 of 614) have come at the free-throw line.
- In his career, Williams has attempted 635 free throws, which ranks 20th among active Division I players. He shoots 76 percent from the line (483 for 635).
- No junior in all of Division I has attempted or made more career free throws than Williams.

BONE RANKS AMONG UT'S BEST

- As a sophomore last year, point guard Jordan Bone posted the second-best single-season assist/turnover ratio in program history (2.818).
- The Nashville native's career assist/turnover ratio would rank as the **best** in program history (see chart below). He has 388 career assists to just 140 turnovers.

RANK	PLAYER, YEARS	A/T RATIO
Active	Jordan Bone, 2016-present	2.77
1	Jon Higgins, 1999-2003	2.20
2	Dane Bradshaw, 2003-07	2.144
3	Bobby Maze, 2008-10	2.142
4	C.J. Watson, 2002-06	1.820
5	Shane Williams, 1994-96	1.819

Minimum: 2.0 assists per game and 40 games played

BONE'S ROLE, MINUTES WAY UP

- Through 32 games, junior point guard Jordan Bone has played the equivalent of 11.6 more games than he did a season ago (40 mins = one game).
- Last season, Bone played 737 minutes through 32 games (737/40 = **18.4** total games played).
- This year, Bone has logged a team-high 1,039 minutes in 32 games (1,039/40 = 30.0 total games played).
- The Nashville native has 198 assists this year; he totaled 190 assists in his first two seasons combined.

ADMIRAL EARNS FIRST-TEAM SALUTE

- Senior wing Admiral Schofield earned first-team All-SEC status from the league's head coaches after landing on the second team a season ago.
- Schofield's scoring average has increased every year during his career, and he now averages 16.4 ppg to rank fifth among all SEC players. He also ranks fifth in the SEC in field-goal percentage (.484).

TENNESSEE'S WINS TOTAL AMONG PROGRAM'S BEST

 Tennessee has recorded 28 wins for the third time in program history. This is the first time the Vols have won at least 25 games in back-to-back seasons.

RECORD	SEASON	SEASON RESULT
31-5	2007-08	NCAA Sweet Sixteen
28-3	2018-19	TBD
28-9	2009-10	NCAA Elite Eight
26-9	2017-18	NCAA Second Round
26-7	1999-2000	NCAA Sweet Sixteen

SHOT DISCREPANCY SEEN IN LOSSES

- One can make the argument that Tennessee "settles" for 3-pointers and jump shots too often in its losses this season
- In their four losses, the Vols average 25.5 3-point attempts and just 16.8 free-throw attempts per game
- In UT's 28 *wins*, it averages 18.1 3-point attempts and 20.6 free throw attempts per game
- In the four losses, Tennessee has attempted 67 total free throws, while its opponents have attempted 122.




SPECIALTY STAT TRACKER

Opponent	In Paint	Off TOs	2nd Chance	Bench
Lenoir-Rhyne	46	22	14	15
Louisiana	36	19	13	11
Georgia Tech	22	6	10	4
vs. Louisville	44	23	10	26
vs. #2 Kansas	40	16	9	12
Eastern Kentucky	48	25	18	23
Texas A&M-CC	32	15	6	28
vs. #1 Gonzaga	20	16	14	16
at Memphis	28	15	13	20
Samford	52	13	11	11
Wake Forest	42	10	10	12
Tennessee Tech	62	24	12	23
Georgia	48	25	14	37
at Missouri	40	22	12	33
at Florida	34	12	12	31
Arkansas	32	35	15	50
Alabama	40	13	10	18
at Vanderbilt	42	16	8	19
West Virginia	40	20	8	16
at South Carolina	42	21	21	11
at Texas A&M	48	18	5	16
Missouri	30	10	6	20
Florida	36	17	10	18
South Carolina	38	10	20	26
at Kentucky	20	18	14	9
Vanderbilt	24	10	12	8
at Ole Miss	22	9	11	8
Kentucky	36	9	6	12
Mississippi St.	32	18	17	24
at Auburn	28	5	16	16
vs. Mississippi St.	48	9	23	12
Total +/-	+340	+173	+52	-34
Season Highs	62	35	21	50

FAST BREAK

The Volunteers under head coach **Rick Barnes** are a perfect 4-0 at home against bitter rival Kentucky, defeating the Wildcats in Thompson-Boling Arena in 2016, 2017, 2018 and 2019.

THE OPPONENT



KENTUCKY STAT LEADERS

SCORING	G-GS	Pts.	PPG
PJ Washington	32-32	471	14.7
Tyler Herro	32-32	460	14.4
REBOUNDING	G-GS	Rebs.	RPG
PJ Washington	32-32	244	7.6
Reid Travis	27-23	186	6.9
ASSISTS	G-GS	Asts.	APG
Ashton Hagans	32-25	136	4.3
Tyler Herro	32-32	73	2.3
BLOCKS	G-GS	Blks.	BPG
Nick Richards	32-3	45	1.4
PJ Washington	32-32	39	1.2
STEALS	G-GS	Stls.	SPG
Ashton Hagans	32-25	57	1.8

ABOUT KENTUCKY

Tyler Herro

- John Calipari's squad has been playing the best basketball of any team in the country as of late, winning 17 of its last 19 games. In non-conference play, UK logged ranked wins over North Carolina, Louisville and Kansas. Kentucky dropped its first matchup of the SEC slate but responded by winning its next nine.
- Sophomore forward **PJ Washington** (14.7 ppg, 7.6 rpg, 1.2 bpg) has inserted himself into the National Player of the Year conversation with his impressive play. As the team's leading scorer and rebounder, Washington has scored at least 20 points in 10 games and has recorded eight double-doubles.
- SEC Freshman of the Year Keldon Johnson (13.4 ppg, 5.8 rpg, 1.7 apg) gave the Vols fits in the first matchup with 19 points. He is one of several talented freshmen on the team. The backcourt duo of Ashton Hagans (7.6 ppg, 4.4 apg, 2.4 rpg, 1.8 spg) and Tyler Herro (14.4 ppg, 4.2 rpg, 2.3 apg, 1.1 spg) leads Kentucky in assists and steals per game and has been crucial in the maturation of the team.
- In a freshman class that featured multiple guards, UK needed some depth in the frontcourt and landed graduate transfer forward and All-Pac 12 performer Reid Travis (11.1 ppg, 6.9 rpg, .520 FG%) from Stanford. Travis also brings much-needed experience to the Wildcats, who also returned several pieces from last season's SEC Tournament Championship squad.

SEC TOURNAMENT HISTORY

- Tennessee is 68-54 (.557) in 59 all-time SEC Tournament appearances.
- The Vols own the third-best SEC Tournament winning percentage among league schools, trailing only Kentucky (.842) and Alabama (.559).
- Since the tournament was renewed in 1979, the Vols are 33-39 (.458).
- Tennessee has won the SEC Tournament four times, tying Florida for third-most among league schools.
 The Vols won the event in 1936, 1941, 1943 and 1979.
- UT has reached the championship game 11 times (tied for third-most among league schools), most recently last season in St. Louis.
- Tennessee has been the No. 3 seed only once previously, and the Vols fell to sixth-seeded Ole Miss, 81-72, in the 1981 tournament in Birmingham.
- This is the 10th time Nashville has hosted the SEC Tournament. UT is 12-9 in the tournament when it takes place in "The Music City."
- Tennessee's SEC Tournament record at Bridgestone Arena is 8-7.

BARNES IN LEAGUE TOURNEYS

- **Rick Barnes** is 36-30 (.545) in conference tournament games as a head coach.
- He led Providence to the Big East Tournament championship in 1994.

MEMORABLE VOL PERFORMANCES IN THE SEC TOURNAMENT

- Wayne Chism scored 23, JaJuan Smith added 19 and Tyler Smith put in 13, but it was Chris Lofton's 25-footer with 12.0 seconds remaining that lifted the Vols to an 89-87 win over South Carolina in the 2008 SEC Tournament in Atlanta on March 14, 2008.
- Carlus Groves went 9-for-10 from the floor, scoring 22 points, to lift Tennessee to an 87-70 upset win over No. 18 Mississippi State in the quarterfinals of the 1991 SEC Tournament in Nashville.
- It took Tony White 45 minutes to put 30 on Florida, including five points in overtime, as the Vols beat the Gators, 80-74, in the first round of the 1984 SEC Tournament in Nashville
- Tennessee topped Kentucky, the third time UT beat the Wildcats that year, in the championship game of the 1979 SEC Tournament in Birmingham, Ala. The Vols prevailed 75-69 in overtime on March 3, 1979.

BARNES A SEMIFINALIST FOR NAISMITH COACH OF THE YEAR

- For the second consecutive year, **Rick Barnes** is one a semifinalist for the Werner Ladder Naismith Trophy for Men's College Coach of the Year.
- One year removed from leading Tennessee to the SEC Championship and a 26-9 overall record, Barnes this season has guided the Volunteers to a 27-4 mark. That impressive record includes a school-record 19-game winning streak and multiple victories over top-five opponents.
- The Vols spent four weeks atop the Associated Press Top 25 rankings, and for the first time in program history, Tennessee spent the entire season ranked among the top 10.
- Four finalists will be announced on March 20.
- Barnes on March 15 also was named a finalist for the Jim Phelan National Coach of the Year Award, which will be selected on April 5.

WATCH LISTS & IN-SEASON HONORS



Jordan Bone

In-Season Honors

- All-SEC Second Team (Coaches)
- SEC Co-Player of the Week (Feb. 4)
- NIT Season Tip-Off All-Tournament Team



Admiral Schofield

In-Season Honors

- All-SEC First Team (Coaches)
- Oscar Robertson National Player of the Week (Dec. 11)
- NBC Sports National Player of the Week (Dec. 10)
- SEC Co-Player of the Week (Dec. 10)
- NCAA March Madness Player of the Week (Dec. 10)
- SEC Player of the Week (Dec. 17)

Watch Lists

- Citizen Naismith Trophy Men's Player of the Year
- Julius Erving Small Forward of the Year Award



Grant Williams

In-Season Honors

- Sporting News First-Team All-American
- SEC Player of the Year (Coaches)
- All-SEC First Team (Coaches)
- SEC Player of the Week (March 4)
- USBWA Oscar Robertson Player of the Week (Jan. 29)
- CBS Sports Player of the Week (Jan. 29)
- NCAA March Madness Player of the Week (Jan. 28)
- Naismith Trophy Player of the Week (Jan. 28)
- SEC Player of the Week (Jan. 28)
- SEC Co-Player of the Week (Nov. 26)
- NIT Season Tip-Off All-Tournament Team
- The Sporting News Midseason All-America Team
- Sports Illustrated Midseason All-America Team

Watch Lists

- Citizen Naismith Trophy Men's Player of the Year
- Wooden Award Midseason Watch List
- NABC Division I Player of the Year
- Karl Malone Power Forward of the Year Award
- Lute Olson Award Midseason Watch List
- USBWA Oscar Robertson Trophy

PONS' SUFFERS FACIAL FRACTURE

- Sophomore swingman Yves Pons suffered a facial fracture in practice on Feb. 7 and underwent corrective surgery on Feb. 8. He missed the Florida game on Feb.
 9 before returning with a custom facemask.
- Pons is averaging 13.0 minutes per game this year and is shooting a healthy .525 from the field.
- 15 of his 32 made field goals this season are dunks.
- The most athletically gifted player on Tennessee's roster, Pons can guard all five positions.
- Tennessee is 13-0 when Pons is in the starting lineup.

FRESHMEN SCORING FREEZE

- No freshman has scored a point for Tennessee this season.
- True freshman D.J. Burns (who should technically be a high school senior) is redshirting, and redshirt freshman Zach Kent is working his way back from preseason surgery.
- The last Tennessee team to go an entire season with a single point scored by a freshman was the 1972-73 squad. Ironically, that was the first year that freshman were eligible to compete on the varsity team.

SECOND TIME'S A CHARM

- Over the last two seasons, Rick Barnes and his staff have guided the Volunteers to a 10-0 record in regular-season rematch games (SEC Tournament games not included).
- Tennessee was 5-0 when facing SEC foes for a second time last season, and the Vols went 5-0 again this year (wins over Missouri, Florida, South Carolina, Vanderbilt and Kentucky).

THE DOUBLE-DOUBLE CLUB

- Four different players on Tennessee's roster have combined to record 17 double-doubles this season.
- Grant Williams leads the way with seven, followed by Admiral Schofield with four. Kyle Alexander and Jordan Bone each have three. Each of Bone's three double-doubles were of the points/assists variety.

DOUBLE-DIGIT DEFICITS RARE

 Only two teams this season have managed to build a double-digit lead on the Vols.

DEFICIT	GAME	RESULT
24	at Kentucky (13:23, 2nd Half)	L, 86-69
12	vs. West Virginia (11:05, 1st Half)	W, 83-66
9	at Missouri (10:49, 1st Half)	W, 87-63
9	vs. #1 Gonzaga (6:15, 2nd Half)	W, 76-73
9	vs. #2 Kansas (16:05, 2nd Half)	L, 87-81 OT

TENNESSEE'S HISTORY IN THE POLLS

- This is the 104th week in program history that Tennessee has been ranked in the top 10 of the AP poll.
- The Vols are riding a streak of 34 straight weeks in the AP top 25. That is the second-longest streak in program history (see chart below).

MOST CONSECUTIVE WEEKS RANKED IN AP TOP 25

35	From March 1, 1999 - Feb. 19, 2001
34	From Dec. 4, 2017 - Present
32	From March 5, 2007 - Jan. 12, 2009
26	Preseason 2009-10 - Dec. 20, 2010
20	Preseason 1975-76 - Dec. 7, 1976
15	Dec. 8, 1970 - March 16, 1971

250 WEEKS IN THE TOP 25 RANKINGS

 During his 32 seasons as a head coach, Rick Barnes has guided his teams to a total of 250 weeks in the Associated Press Top 25 rankings. That includes 117 total weeks in the top 10.

SCHOOL	WEEKS IN TOP 25	WEEKS IN TOP 10
George Mason	0	0
Providence	2	0
Clemson	34	14
Texas	180	84
Tennessee	34	19
TOTAL	250	117

DOUBLE-DIGIT CONFERENCE WINS

- Tennessee finished with double-digit margins of victory in 12 of its 15 SEC wins this season.
- UT's SEC scoring margin was +11.7 ppg.

ON PACE...

- Tennessee's 1.67 assist/turnover ratio would stand as a single-season program record.
- The Vols' 82.3 points per game would rank fourth all-time in program history.
- UT's .732 free-throw percentage would rank second all-time in program history.
- **Jordan Bone's** 198 assists this season rank third on Tennessee's all-time single-season list.
- Grant Williams has broken Tennessee's singleseason record for free throws made by a junior.
 Williams has 195. Allan Houston previously held the record with 189 as a junior in 1991-92.

NATIONAL POLLS

ASSOCIATED PRESS POLL

Updat	ted: March 11		
Rank	School	Record	Points
1	Gonzaga (41)	29-2	1,572
2 3 4	Virginia (23)	28-2	1,559
3	North Carolina	26-5	1,474
	Kentucky	26-5	1,373
5	Duke	26-5	1,298
5 6 7	Michigan State	25-6	1,226
	Texas Tech	26-5	1,211
8	Tennessee	27-4	1,200
9	LSU	26-5	1,089
10	Michigan	26-5	1,041
11	Houston	29-2	963
12	Florida State	25-6	856
13	Purdue	23-8	831
14	Nevada	28-3	684
15	Kansas State	24-7	680
16	Virginia Tech	23-7	625
17	Kansas	23-8	602
18	Buffalo	28-3	539
19	Wisconsin	22-9	466
20	Wofford	28-4	387
21	Maryland	22-9	319
22	Auburn	22-9	268
23	Marquette	23-8	109
24	Cincinnati	25-6	108
25	Villanova	22-9	80

Receiving Votes: UCF 62, VCU 53, Mississippi State 37, Utah State 34, New Mexico State 16, Louisville 11, Murray State 11, Iowa State 8, Temple 4, Clemson 3, Liberty 1.

USA TODAY COACHES' POLL

Undated: March 11

	leu. Marcii II		
Rank	School	Record	Points
1	Gonzaga (28)	29-2	796
2	Virginia (4)	28-2	772
3	North Carolina	26-5	735
3 4 5 6 7	Kentucky	26-5	684
5	Duke	26-5	632
6	Texas Tech	26-5	610
	Michigan State	25-6	590
8	Tennessee	27-4	557
9	LSU	26-5	515
10	Houston	29-2	496
11	Michigan	26-5	494
12	Purdue	23-8	471
13	Florida State	25-6	426
14	Kansas State	24-7	406
15	Virginia Tech	23-7	304
16	Buffalo	28-3	289
17	Nevada	28-3	277
18	Kansas	23-8	267
19	Wisconsin	22-9	246
20	Wofford	28-4	191
21	Maryland	22-9	136
22	Marquette	23-8	105
23	Cincinnati	25-6	104
24	Auburn	22-9	76
25	Villanova	22-9	65

Receiving Votes: UCF 27, Mississippi State 26, VCU 21, Utah State 19, Hofstra 13, Washington 11, Arizona State 11, Murray State 10, Iowa State 8, Louisville 3, Seton Hall 3, Liberty 2, Baylor 1, UC Irvine 1

TRACKING TENNESSEE

	AP	Coaches
Pre	6	6
11/12	5	no poll
11/19	5	5
11/26	6	7
12/3	7	7
12/10	3	4
12/17	3	4
12/24	3	3
12/31	3	3
1/7	3	3
1/14	3	3
1/21	1	1
1/28	1	1
2/4	1	1
2/11	1	1
2/18	5	5
2/25	7	7
3/4	5	T-4
3/11	8	8
Final		

Ratings Tracker (through March 15)

ESPN.com BPI 6 KenPom.com 7 NCAA NET Rankings 6 Sagarin 7

Tennessee's "Best" NET Wins: Gonzaga 1, Kentucky 5, Mississippi State 20

2018-19 SEC STANDINGS (through March 13)

	SEC	Pct.	Н	Α	ALL	Pct.	Н	Α	N	Streak
LSU*	16-2	.889	7-2	9-0	26-5	.839	15-2	9-1	2-2	W5
Kentucky	15-3	.833	8-1	7-2	26-5	.839	17-1	8-2	1-2	W2
Tennessee	15-3	.833	9-0	6-3	27-4	.871	18-0	7-3	2-1	L1
South Carolina	11-7	.611	7-2	4-5	16-15	.516	11-6	4-8	1-1	W2
Auburn	11-7	.611	7-2	4-5	22-9	.710	15-2	5-6	2-1	W4
Mississippi State	10-8	.556	6-3	4-5	22-9	.710	14-3	5-5	3-1	W1
Ole Miss	10-8	.556	5-4	5-4	20-11	.645	11-5	6-5	3-1	W1
Florida	9-9	.500	4-5	5-4	17-14	.548	9-6	5-6	3-2	L3
Arkansas	8-10	.444	5-4	3-6	17-14	.548	13-6	4-7	1-1	W3
Alabama	8-10	.444	5-4	3-6	17-14	.548	10-5	4-8	3-1	L3
Texas A&M	6-12	.333	3-6	3-6	13-17	.433	9-8	4-7	0-2	L2
Missouri	5-13	.278	3-6	2-7	14-16	.467	9-7	2-8	3-1	L1
Georgia	2-16	.111	1-8	1-8	11-19	.355	8-9	2-9	1-2	L2
Vanderbilt	0-18	.000	0-9	0-9	9-22	.429	8-10	1-11	0-1	L19
* SEC Champion										



TEAM NOTES

JACKSON HONORED AS SEC LEGEND

- Former All-SEC performer Mike Jackson has been selected as Tennessee's Allstate SEC Basketball Legend and is representing the Volunteers at the SEC Tournament in his hometown of Nashville.
- Jackson starred in the Tennessee frontcourt for head coach Ray Mears from 1973-77. He was a co-captain and starter—as well as the third-leading scorer, behind the legendary duo of Bernard King and Ernie Grunfeld—on the Vols' 1977 SEC Championship Team.
- Jackson was a second-team All-SEC selection during that senior campaign, and he finished his four-year career as the program's eighth all-time leading scorer with 1243 points
- This honor for Jackson makes for what is believed to be a "first" in SEC history, as each member of Tennessee's 1976-77 starting five has now been selected as an SEC Legend. Reggie Johnson was Tennessee's Legend in 1999, Grunfeld was honored in 2001, King in 2008 and Johnny Darden in 2015.

TENNESSEE'S FIELD-GOAL PERCENTAGE THROUGH THE ROOF

- During last season's SEC title run, Tennessee shot better than 50 percent from the field in nine games.
- This season, the Vols have shot better than 50 percent in 18 games—including seven regular-season SEC games.
- The Vols lead the SEC and rank sixth in the country in field-goal percentage (.499).
- Tennessee's top shooting performance this season came at Texas A&M on Feb. 2, when the Big Orange shot .645 (40-62).

TENNESSEE RANKS AMONG NATION'S BEST, STATISTICALLY

- Tennessee ranks third in the country in assist/turnover ratio (1.67) and fourth in assists per game (18.6 apg).
 The Vols rank sixth in field-goal percentage (.499) and blocks per game (5.5 bpg) while ranking eighth in scoring margin (14.5 ppg).
- The Big Orange also rank prominently nationally in free-throw percentage (18th, .761) and scoring offense (18th, 82.3 ppg).

ROAD WARRIORS

- Dating to the start of last season, Tennessee has won 23 total games away from home.
- That includes victories this year over Louisville, Gonzaga and Mississippi State (at neutral sites) as well as wins at Memphis, Missouri, Florida, Vanderbilt, South Carolina, Texas A&M and Ole Miss.

THE VOLS MAKE FOR A HOT TICKET

- Tennessee's 10 true road games this season have drawn an average of 13,884 fans, which comes out to an average capacity of 96.3 percent.
- Games at Memphis, Florida, Vandy, South Carolina, Kentucky, LSU, Ole Miss and Auburn were at or above capacity.

WINDICATORS

- Tennessee under Rick Barnes is 38-4 when holding its opponent below a .390 field-goal percentage.
- Tennessee under Rick Barnes is 35-3 when it takes a double-digit lead into halftime.
- Tennessee is 18-0 this season when it shoots 50 percent or better as a team.
- The Vols are 17-1 this season when Jordan Bowden scores 10 or more points.
- UT is 16-3 during Kyle Alexander's career when he scores 10 or more points.
- The Vols are 10-1 during **John Fulkerson's** career when he grabs five or more rebounds.
- Tennessee is 7-1 during **Lamonté Turner's** career when he makes four or more 3-pointers.
- Tennessee has won the last nine games in which **Grant Williams** has logged a double-double.

VOLS SIGN TALENTED TRIO

- In November, Tennessee signed three prospects who will enroll as freshmen next summer.
- Five-star point guard and McDonald's All-American Josiah James highlights a signing crop that also includes Knoxville native Drew Pember (6-9 forward) and Buffalo, New York, native Davonte Gaines (6-7 wing).
- James is a national top-20 prospect according to Rivals (No. 14), 247sports (No. 14) and ESPN (No. 20).
 He is the highest-rated prospect to sign with UT since current Los Angeles Clippers forward Tobias Harris signed with the Vols in November of 2009.
- James is the eighth Tennessee signee ever to earn McDonald's All-America honors and the first of Rick Barnes' four-year tenure on Rocky Top.

"QUOTES"

COMMENTS THAT TELL A STORY

"They're old and they beat people up. That's what they do."

- Frank Martin, South Carolina Head Coach
- "There are no off-nights when it comes to size, strength, and physicality. As long as Williams and Schofield are on the court together, Tennessee's opponents will have to contend with two physically superior players relentlessly beating the hell out of them."
- Mark Titus, The Ringer

"Once a three-star recruit rated the No. 191 prospect in his class, (Grant Williams) has become the most functionally complete player in Division I."

- Mike DeCourcy, The Sporting News

"(Jordan Bone) is the best point guard in our league. Why? Because he is leading the No.1 team in the country. He is a solid defensive point guard. He doesn't turn the ball over. He takes great shots. He shoots at a high percentage."

- Mike White, Florida Head Coach

"We may not play a better player than Grant Williams this year."

- Bill Self, Kansas Head Coach

"Grant is our star. I'm just his sidekick. When I need to step up, I'm ready to step up."

- Admiral Schofield

"I'm not scared of coming back to the locker room and looking my teammates in the eye if I miss."

 - Lamonté Turner, 2018 SEC Sixth Man of the Year (on why he isn't afraid of taking big shots)

"It's amazing and a blessing. We've been trying to get the Tennessee basketball culture back to where it used to be. It's the opportunity of a lifetime and you just have to seize every moment."

- Jordan Bone, Nashville native

"Barnes has made a career out of basketball fixer-uppers, either rehabbing old beauties in need of a facelift or constructing dream homes out of shacks. From Providence to Clemson to Texas to Tennessee, he has never taken a move-in ready job, preferring instead to strip a program down to its studs and figure out its weak points."

- Dana O'Neil, The Athletic

FROM LOSING SEASON TO #1

- Tennessee's four-week reign atop the national rankings this year marked the 26th time in AP poll history that a team ascended to No. 1 within three seasons of posting a losing record. The Vols were 15-19 in 2015-16 and 19-19 in 2016-17.
- Before UT this year, the last programs to do experience such a turnaround were Indiana and Michigan, both in 2012-13.
- Only 10 players in SEC history have experienced a losing season and a No. 1 AP ranking in their career, and seven of the 10 were Vols: Kyle Alexander, Lucas Campbell, Admiral Schofield and Brad Woodson from this year's team; and Chris Lofton, JaJuan Smith and Jordan Howell from the 2007-08 squad.
- The other three SEC players were members of Alabama's 2002-03 team.

TENNESSEE TIES ITS SECOND-LARGEST SEC MARGIN OF VICTORY

- In this year's SEC opener on Jan. 5, Tennessee posted a convincing win over Georgia, defeating the Dawgs by 46 points, 96-50.
- The Vols scored more points in the first half (53) than UGA scored in the entire game (50).

MARGIN	SCORE	GAME (DATE)
+47	102-55	vs. Ole Miss (1/8/66
+46	96-50	vs. Georgia (1/5/19)
+46	96-50	vs. Ole Miss (2/8/65)
+43	116-73	vs. Florida (1/11/79)
+42	88-46	vs. Ole Miss (2/3/68)

MUSIC CITY LINE DANCE

- Grant Williams enjoyed a record-setting night at the free-throw line on Jan. 23 to lead the Vols to an overtime road win at Vanderbilt's Memorial Gym.
- Williams was a perfect 23-of-23 at the line, setting an SEC record for most free-throw makes without a miss in a single game.
- It was the second-most makes ever in a single game by an SEC player and the third-most makes ever in an SEC intraconference game.
- It also was the most makes without a mess in a single game by a Division I player in 60 years (since Oklahoma State's Arlen Clark went 24-of-24 on March 7, 1959.
- Williams drew an incredible 14 fouls in the win, and he attempted and made more free throws than Vanderbilt's entire team (13 of 21).

FUTURE FOES

- Tennessee this season announced upcoming homeand-home series with Cincinnati and Wisconsin. Both series will begin next season, when the Vols travel to Cincinnati and host the Badgers.
- The Vols also are set to join Florida State, Purdue and VCU at the 2019 Emerald Coast Classic in Niceville, Florida, during Thanksgiving Weekend.
- Tennessee also will host in-state foe Memphis next season for the second of three games under the current series contract.

VOLS ENJOYED BEST-EVER SEC START

 Tennessee's 11-0 start to SEC play was its best start in program history.

BRAGGING RIGHTS

- Tennessee has won its most recent regular-season meeting against 11 of 13 SEC opponents.
- Auburn and LSU are the only teams to hand the Vols a loss in their last regular-season clash.

LANIER GIVES VOLS ADDITIONAL HEAD COACHING EXPERIENCE

- Rick Barnes isn't the only person on Tennessee's bench with Division I head coaching experience.
- Associate head coach Rob Lanier was the head coach at Siena from 2001-05.
- During that span, the Saints posted a 58-70 mark, and advanced to one NCAA Tournament and one NIT.
- Under Lanier, Siena also won the 2002 Metro Atlantic Athletic Conference Tournament Championship.

VOLS LOGGED SIGNATURE WIN OVER TOP-RANKED GONZAGA

- Admiral Schofield exploded for a career-high 30 points—with 25 coming in the second half—to lift Tennessee past No. 1-ranked Gonzaga in Phoenix on Dec. 9. Schofield also drained a career-high six 3-pointers.
- Tennessee held the high-powered Bulldogs to 73 points. On the season, Gonzaga ranks third in the country with a scoring offense of 94.1 points per game.
- Schofield became just the second Vol ever to score 30 or more points against the nation's top-ranked team.
- **Grant Williams** flirted with a triple-double, finishing with 16 points, 12 rebounds and seven assists before fouling out with 2:30 left to play.
- The win was Rick Barnes' first head coachign victory over the nation's top-ranked team, and it marked Tennessee's fifth all-time win over the nation's No. 1 team. All-American Carl Widseth scored 32 in a triumph over No. 1 Kentucky on Jan. 23, 1954).
- **Jordan Bone** dished out nine assists (that led directly to 25 points) and also scored five points on his own.
- The Bulldogs were led by Rui Hachimura (21 points, eight rebounds) and Brandon Clarke (21 points, nine rebounds).
- This season marked the first time in program history that Tennessee played multiple opponents ranked in the top five of the Associate Press poll before the start of conference play. Tennessee fell in overtime to No. 2 Kansas in New York City on Nov. 23 before upsetting top-ranked and previously unbeaten Gonzaga.
- Following the win, Tennessee was named the NABC Division I National Team of the Week, and Schofield was named the Oscar Robertson National POW.

NEW THROWBACK UNIFORMS

- When the Vols took the court in Brooklyn for the NIT Season Tip-Off, they debuted a brand new throwback uniform that resembled those worn by Tennessee teams in the 1980s and 90s.
- Some notable VFLs who wore similar unis—which feature the arc'd words "Tennessee Volunteers" in orange lettering above and below the jersey numbers—include all-time leading scorer Allan Houston (1989-93) and third-leading scorer Tony White (1983-87).
- The Vols are 13-0 this season in their throwback threads, with wins over Louisville, Wake Forest, Georgia, Arkansas, Alabama, West Virginia, Missouri, Florida, South Carolina, Vanderbilt, Kentucky and Mississippi State (twice).
- In that uniform, Tennessee averages 80.3 points per game and owns a +15.8 scoring margin.
- The full uniform is shown in the photo on the bottom-right of this page.

TEAM STAT RANKINGS (SEC & NCAA)

Category Stat	SEC	NCAA	SEC*
	3EC		
Scoring Offense 82.3		18	80.2 2
Scoring Defense 67.6	4	74	68.5 3
Scoring Margin +14.7	1	8	+11.7 1
FG Pct. .499	1	6	.492 1
FG Pct. Defense .393	1	12	.401 2
3FG Pct. .352	7	132	.352 5
3FG Pct. Defense .333	4	121	.355 10
Free Throw Pct. .763	2	18	.801 1
Rebounds Per Game 37.9	5	53	36.4 4
Rebound Defense 34.1	7	-	33.5 T-3
Rebound Margin +3.8	5	59	+2.9 4
Off. Rebs Per Game 10.3	12	155	9.9 12
Def. Rebs Per Game 27.6	1	36	26.5 2
Assists Per Game 18.5	1	4	16.8 1
Assist/Turnover 1.65	1	3	1.57 1
Turnovers Per Game 11.2	1	42	10.7 1
Turnover Margin +2.0	4	66	+1.7 5
Blocks Per Game 5.4	1	6	4.9 2
Steals Per Game 6.0	10	208	5.9 9
Fouls Per Game 17.5	6	155	
SEC thru March 12 NCAA thru March	ch 10	* Conferen	ce games <u>only</u>

GAMES STARTED

	Streak	2018-19	Career	SEC
Kyle Alexander	32	32	100	66
Jordan Bone	37	32	82	53
Jordan Bowden	-	5	68	36
D.J. Burns	-	-	-	-
John Fulkerson	-	-	7	-
Zach Kent	-	-	-	-
Jalen Johnson	-	-	-	-
Yves Pons	-	13	13	6
Admiral Schofield	61	32	89	53
Lamonté Turner	13	13	19	15
Derrick Walker	-	-	-	-
Grant Williams	96	32	96	58

NON-CONFERENCE BREAKDOWN

Team	Record	'18 RPI	'19 NET	Result
Lenoir-Rhyne (DI	1) 21-10	N/A	N/A	W, 86-41
Louisiana	19-12	65	195	W, 87-65
Georgia Tech	14-17	165	117	W, 66-53
vs. Louisville	19-12	42	22	W, 92-81
vs. #2 Kansas	23-8	3	20	L, 87-81
Eastern Kentucky	13-18	270	264	W, 95-67
Texas A&M-CC	14-17	326	257	W, 79-51
vs. #1 Gonzaga	29-2	22	1	W, 76-73
at Memphis	19-12	108	53	W, 102-92
Samford	17-16	296	162	W, 83-70
Wake Forest	11-19	162	184	W, 83-64
Tennessee Tech	8-23	160	331	W, 93-56
West Virginia	12-19	24	110	W, 83-66
			thro	ugh March 10



HIGH-POWERED OFFENSE









OFFENSIVE NOTES

BUCKET-GETTERS

THIRD IN OFF. EFFICIENCY

Tennessee offense is one of the most efficient in America this season. According to KenPom, the Volunteers rank **third** nationally and first in the SEC in adjusted offensive efficiency (122.7).

FLOOR GENERAL

Jordan Bone this year became the first Tennessee player to record three points/assists double-doubles in the same season since **Tyrone Beaman** in 1982-83. **Rodney Woods** had four in 1974-75.

AND A FLOOR "ADMIRAL"

Admiral Schofield had back-to-back games with 25 or more points in pre-conference play. He dropped 30 in the win over top-ranked Gonzaga and followed that with a 29-point effort at Memphis.

85+

In **Rick Barnes'** first three seasons at Tennessee, the Vols reached the 85-point mark 16 times in 101 games. This season, Tennessee has scored 85 or more <u>13</u> times (along with three 83-point games).

DIRTY DOZEN

Five different Vols combined to account for a dozen slam dunks during Tennessee's dismantling of Tennessee Tech on Dec. 29. It was a team high during the Barnes era. **John Fulkerson** had four.

TENNESSEE AIMING FOR AII-TIME BEST ASSIST/TURNOVER RATIO

- Tennessee ranks third in the nation with a 1.67 assist/ turnover ratio. That is on track to be the best mark since that stat has been tracked (first recorded in 1977-98)
- The program record for assist/turnover ratio in a season is 1.343, set in 2007-08.

RANK	TEAM	A/T
1	Gonzaga	1.79
2	Belmont	1.71
3	Tennessee	1.67
4	Southern Miss	1.64
5	Virginia	1.61

LEADING THE LEAGUE

- Tennesee leads the SEC in the following offensive statistical categories:
- Scoring offense (82.3 ppg)
- Scoring margin (+14.5 ppg)
- Field-goal percentage (.499)
- Assists per game (18.6 apg)
- Assist/turnover ratio (1.67)
- Fewest turnovers per game (11.2 tpg)

SCHOFIELD, WILLIAMS AMONG SEC'S TOP ACTIVE SCORERS

- Junior forward Grant Williams is the SEC's third-leading active scorer (1,547), and senior wing Admiral Schofield (1,486) ranks seventh in scoring among active SEC players.
- They became the 49th and 50th Vols to score 1,000 points during their time on Rocky Top. They both joined the 1,000-point club during the win over Louisville on Nov. 21.

ALEXANDER ELEVATES HIS OFFENSE

- Senior forward Kyle Alexander scored in double figures eight times during his first three seasons as a Vol. This season, he has recorded 13 games of 10 or more points
- The Canadian big man is shooting .635 from the field and averaging a career-best 7.8 points per game.

HIGH-SCORING EFFORT AT CAROLINA

 Tennessee's 92-70 win at South Carolina on Jan. 29 stands as the most points allowed by the defensiveminded Gamecocks since Georgia scored 97 against them on Jan. 22, 2014.

PICK YOUR POISON

- Tennessee's roster features five different players who have multiple 20-point games during their careers.
- Grant Williams owns a team-high 25 20-point games, while Admiral Schofield follows with 16 such performances.
- Lamonté Turner has scored 20 or more points seven times, Jordan Bowden and Jordan Bone each have done it four times

BALANCED SCORING EACH HALF

- Tennessee's scoring output has been balanced in each half this season.
- The Vols score 40.7 points in the first half of games (1,303 total points).
- Tennessee's second-half scoring average stands at 40.6 points (1,299 total points).
- The Vols have been to overtime three this season, averaging 11.0 points in the extra period (33 points).

BONE DRIVING VOLS' OFFENSE

- Point guard Jordan Bone—touted by Rick Barnes as the team's most improved player prior to the season is the sparkplug of Tennessee's offense.
- In addition to averaging a career-best 13.4 points, Bone leads the Vols with 6.2 assists per game (first in the SEC) and a 3.09 assist/turnover ratio (second in the SEC).
- Bone's 198 assists have directly led to 457 points.
 Coupled with his 429 points scored, he is responsible for 33.6 percent of the team's scoring (886 of 2,635).

VOLUNTEERS BOAST ONE OF AMERICA'S TOP-SCORING DUOS

Tennessee's imposing duo of Grant Williams (19.2 ppg) and Admiral Schofield (16.4 ppg)—the first- and fifth-leading scorers in the SEC, respectively—make up one of the highest-scoring tandems among major-conference teams (plus top-10 Gonzaga and Nevada).

TEAM	PLAYERS	PPG
Duke	RJ Barrett/Z. Williamson	41.5
Nevada	J. Carolina/Caleb Martin	37.3
Gonzaga	R. Hachimura/B. Clarke	37.2
Tennessee	G. Williams/A. Schofield	35.6
Purdue	C. Edwards/R. Cline	35.2



DEFENSE DEFENDS CHAMPIONSHIPS





DEFENSIVE NOTES

LEADING THE LEAGUE

- Tennesee leads the SEC in the following defensive statistical categories:
- Field-goal percentage defense (.395)
- Blocks per game (5.5)

VOLS CLIMBING BLOCKS LIST

- Senior forward Kyle Alexander ranks second in Tennessee history with 178 career blocks.
- He is the fifth-leading shot blocker among active SEC players.
- Junior forward **Grant Williams** is fourth on UT's career blocks list (eighth among active SEC players).

PLAYER, YEARS	CAREER BLOCKS
C.J. Black, 1996-2000	212
Kyle Alexander, 2015-presen	it 178
Wayne Chism, 2006-10	152
Grant Williams	151
Doug Roth, 1985-89	146
Dyron Nix, 1985-1989	142
Isiah Victor, 1997-2001	140
Charles Hathaway, 1996-2001	l 133
Vincent Yarbrough, 1998-200)2 131
Armani Moore, 2012-16	131
	C.J. Black, 1996-2000 Kyle Alexander, 2015-presen Wayne Chism, 2006-10 Grant Williams Doug Roth, 1985-89 Dyron Nix, 1985-1989 Isiah Victor, 1997-2001 Charles Hathaway, 1996-200 Vincent Yarbrough, 1998-200

BLOCK PARTY

- The Volunteers rank fifth in the country with 5.5 blocked shots per game.
- Tennessee has blocked eight or more shots in five games this season, with a high of 12 in the win over Tennessee Tech on Dec. 29.

TAKING CHARGE

- Tennessee has drawn 25 charges through 32 games this season.
- Grant Williams has drawn a team-high nine charges, while and Admiral Schofield has seven and Kyle Alexander has five.
- Schofield is UT's active career leader with 32 charges drawn. Williams, just a junior, has 27.

VOLS PUT CLAMPS ON THE ZAGS

- Tennessee put the clamps on then-top-ranked Gonzaga during the final four minutes of the Vols' 76-73 win in Phoenix on Dec. 9.
- The Vols held the Zags without a field goal for the final 4:15 of the second half. Gonzaga's only points during that game-ending span were five free throws.
- The Bulldogs made multiple attempts to get the ball in the hands of hot-shooting guard Zach Norvell Jr. in the game's final minutes, but he couldn't shake Vols junior Jordan Bowden, who prevented Norvell from getting a touch down the stretch.

VOLS STIFLE ONE OF THE SEC'S MOST POSTENT OFFENSIVE THREATS

- Entering Mississippi State's matchup with the Vols on March 5, three-time All-SEC performer **Quinndary** Weatherspoon led the SEC in scoring (19.8 ppg) during conference play and had scored 20 or more points in eight of his last 11 games.
- Tennessee's defense shut down the Bulldogs' star player, holding Weatherspoon to a season-low seven points and forcing him into a season-high eight turnovers. He was shooting 51 percent from the field coming into the game, but UT held him to 3-of-12 from the floor.
- Along with shutting down Weatherspoon, the Vols also kept Lamar Peters, the team's second-leading scorer (11.6 ppg), in check by allowing just six points on 2-of-10 shooting for the junior guard.
- As a team, Tennessee held MSU to a season-low 54 points during the 71-54 win on Senior Night.

PONS VERY EFFECTIVE AGAINST ONE OF NATION'S ELITE SCORERS

- Kansas guard Lagerald Vick is one of the nation's most dangerous offensive players. He scored 15 points on 6-of-12 shooting when the Vols faced the Jayhawks at the NIT Season Tip-Off on Nov. 23.
- However, when Vick was guarded by Vols sophomore Yves Pons (10:33 of game action), he was 1-for-3 from the floor (0-of-2 from 3FG) for five points and one turnover.

TENNESSEE NEUTRALIZED HOARD

- Wake Forest freshman Jaylen Hoard is projected to be a first-round pick in June's NBA Draft.
- When the Vols defeated the Demon Deacons, 83-64, on Dec. 22 in Knoxville, Hoard was limited to seven points on 3-of-9 shooting in 25 minutes of action. He also finished with one assist and three turnovers.

HAMMONDS COMPLETELY STIFLED

- Georgia forward Rayshaun Hammonds entered the Jan. 5 showdown vs. Tennessee as UGA's top scorer, averaging 15.0 points and 6.9 rebounds per game.
- He played just 16 minutes against the Vols (foul trouble) and finished the game with zero points, one rebound and a turnover.

RELENTLESS FOR 40

DEFENSIVE HIGHLIGHTS FROM THIS SEASON

Opponents' Points Total Vanderbilt 48 Feb. 19 in Knoxville Georgia 50 Jan. 5 in Knoxville A&M-Corpus Christi 51 Dec. 2 in Knoxville Opponents' FG Pct.

Georgia Tech .276 Dec. 13 in Knoxville Georgia .321 Jan. 5 in Knoxville Vanderbilt .321 Feb. 19 in Knoxville

(Opponents' 3FG	Pct.	
	Georgia	.050	Jan. 5 in Knoxville
	Georgia Tech	.158	Nov. 13 in Knoxville
	Wake Forest	.217	Dec. 22 in Knoxville

Opponents' Turno	vers	
West Virginia	24	Jan. 26 in Knoxville
Eastern Kentucky	20	Nov. 28 in Knoxville

Jan. 15 in Knoxville

Blocks	
Tennessee Tech 12	Dec. 29 in Knoxville

19

Arkansas

Missouri	9	Feb. 5 in Knoxville
Memphis	9	Dec. 15 in Memphis
Steals		

Mississippi St.	12	March 5 in Knoxville
Mississippi State	10	March 15 in Nashville
West Virginia	10	Jan. 26 in Knoxville

NOTE: Tennessee opened the season against Division II Lenoir-Rhyne. Statistics from that game are not included above.

Quinndary Weatherspoon, Miss. State | March 5

Came in averaging: 18.8 ppg, 5.1 rpg

vs. Tennessee: 7 points, 2 rebs, 8 turnovers (39 mins)

Jaylen Hoard, Wake Forest | Dec. 22

Came in averaging: 15.6 ppg, 7.4 rpg

vs. Tennessee: 7 points, 5 rebs, 3 turnovers (25 mins)

Rayshaun Hammonds, Georgia | Jan. 5

Came in averaging: 15.0 ppg, 6.9 rpg

vs. Tennessee: O points, 1 reb, 1 turnover (16 mins)

Naz Reid, LSU Feb. 23

Came in averaging: 13.8 ppg, .490 FG% vs. Tennessee: 1 point, 0-for-9 FGs (28 mins)

THOMPSON-BOLING ARENA



CAPACITY: 21,678 | OVERALL RECORD IN 32 YEARS AT THOMPSON-BOLING ARENA: 385-129

FACILITIES NOTES

15-YEAR STREAK OF TOP-20 ATTENDANCE

- Tennessee finished fourth nationally in average regularseason home attendance this year, drawing an average of 19,034 fans to 18 games at Thompson-Boling Arena.
- This season's average home attendance of 19,034 was Tennessee's highest since the 2009-10 campaign, during which it drew an average of 19,168 fans per game at Thompson-Boling Arena.
- This is Tennessee's 10th all-time national top-five finish in average home attendance.
- The Vols have ranked among the top 20 in men's college basketball attendance for 15 consecutive years.

2018-19 AVERAGE HOME ATTENDANCE LEADERS

1. Syracuse	21,992	Creighton	17,110
2. Kentucky	21,533	7. Kansas	16,232
3. North Carolina	19,579	8. Indiana	16,230
4. Tennessee	19,034	Louisville	15,748
5. Wisconsin	17,161	10. Nebraska	15,639

VOL FANS WERE EAGER TO PACK TBA

- · Two of Tennessee's home games this season sold out before the end of October: West Virginia (Jan. 26) and Kentucky (March 2)
- UT's home games against Georgia (Jan. 5), Alabama (Jan. 19) and Florida (Feb. 9) also each sold out before the start of SEC play.
- The five home sellouts tied a single-season record for Thompson-Boling Arena.
- · Last season, three of the Vols' home games were sellouts: North Carolina (Dec. 17), Kentucky (Jan. 6) and Georgia (March 3)

HOME HOOPS DURING THE BARNES ERA

- The Volunteers own a 54-11 record at Thompson-Boling Arena under the direction of head coach Rick Barnes.
- With Barnes on the bench, Tennessee is 26-9 at home against SEC opposition.
- The Vols' current 26-game home win streak is longest of the Barnes era (and the longest active hom win streak in the nation).
- Barnes has led the Vols to a 4-3 home record against AP top-25 opponents.

AVERAGE HOME ATTENDANCE DURING THE BARNES ERA

Season	Average	NCAA Rank
2015-16	14,233	17th
2016-17	13,637	20th
2017-18	16,210	8th
2018-19	19,034	4th

HOME SWEET HOME

- Tennessee went a perfect 18-0 at Thompson-Boling Arena this season, marking UT's first unbeaten home season since 2007-08.
- Tennessee's 26-game home win streak, stretching back to least season, is tied with Buffalo as the longest active home streak in Division I.

20,000 STRONG

- · Since Rick Barnes was named head coach prior to the 2015-16 campaign. Tennessee has played in front of 11 home crowds of 20,000 or larger. That includes eight games this season.
- Tennessee has played in front of 61 home crowds larger than 20,000 over the last 13 seasons.

COMMITMENT TO BASKETBALL

- Prior to the 2007-08 season, UT added a basketball-only practice facility, Pratt Pavilion, which houses two full-size gyms as well as an athletic training room, weight room and film-study room.
- · Construction of Pratt Pavilion also marked the beginning of the "first phase" of renovations to Thompson-Boling Arena. This \$19 million phase included the addition of 32 luxury suites located in the north balcony, a loge area just below the suites that includes 166 side court seats. new seats for the entire arena, a \$3 million center-hung scoreboard and concourse refurbishments, such as graphics and other amenities.
- In the "second phase" of Thompson-Boling Arena renovations, the athletics department overhauled the men's and women's basketball offices during the 2010-11 campaign, creating a new and impressive "front door" for both programs.
- · New to Thompson-Boling Arena for the 2013-14 season was a 360-degree LED ribbon board that runs along the bottom of the upper deck.
- In March of 2014, Thompson-Boling Arena became the third college basketball arena to install an LED lighting system, which features fixtures that are smaller, brighter, and up to 85 percent more efficient than conventional arena metal halide lights.
- · The weight room in Pratt Pavilion was renovated and expanded to 4,350 square feet in the summer of 2016. Additions include a full-court-length stretch of synthetic turf, a custom rubber floor, a 40-foot, steel-reinforced throwing wall, six Keiser Functional Trainers, four TRUEStretch Cages, three custom, 10foot Power Lift pulley units (ideal for taller student-athletes), seven sets of 90-pound PowerBlocks and a zoned, high-powered stereo system.
- In September 2018, work concluded on a \$5 million locker-room renovation at Thompson-Boling Arena. In addition to the beautifully revamped spaces for the men's and women's teams, the Larry Pratt Basketball Locker Room Complex also includes an athletic training facility featuring world-class hydrotherapy systems.

LARGEST VENUES & LEGENDS IN THE RAFTERS

LARGEST COLLEGE ARENAS

1. The Carrier Dome (Syracuse)	35,446
2. Rupp Arena (Kentucky)	23,500
3. KFC Yum! Center (Louisville)	22,090
4. Dean Smith Center (North Carolina)	21,750
5. Thompson Boling Arena (Tennessee)	21,678
6. Bud Walton Arena (Arkansas)	19,368
7. Marriott Center (BYU)	19,000
8. Value City Arena (Ohio State)	18,809
T9. Thomas and Mack Center (UNLV)	18,000
T9. Colonial Life Arena (South Carolina)	18,000

LEGENDS IN THE RAFTERS

RETIRED NUMBERS

Name	No.	Retired on	
Ray Mears (coach)	*	March 1, 2006	
John Ward (broadcaster)	*	March 1, 2006	
Bernard King	53	Feb. 13, 2007	
Ernie Grunfeld	22	March 2, 2008	
Allan Houston	20	March 6, 2011	
RETIRED JERSEYS			
Dale Ellis	14	March 1, 2014	

* Honored with a personalized banner bearing the "Power T" logo

VOLS WELL REPRESENTED IN THE NBA

- Multiple Tennessee alums will have a presence in the NBA during the 2018-19 season—highlighted by Philadelphia 76ers forward Tobias Harris (2010-11) and Miami Heat guard Josh Richardson (2011-15)
- Harris is in the midst on his eighth NBA season. He
 was the leading scorer for the Los Angeles Clippers
 this season before being traded to Philly on Feb. 6. He
 is averaging a career-best 20.9 points per game this
 season.
- Richardson is in his fourth NBA season—all with Miami. In his first three years in the league, the 25-year-old has appeared in 186 games and averaged 10.3 points, 3.0 rebounds and 2.4 assists. He also shoots at a .376 clip from 3-point range. His averages for points, rebounds and assists have improved every year as a pro, and he earned 81 starting assignments last season.
- Guard Jordan McRae signed a two-way deal with the Washington Wizards this past offseason. McRae won a championship with the Cleveland Cavaliers in 2016.

GRUNFELD, HOUSTON REPPING UT IN NBA FRONT OFFICE ROLES

- A pair of Tennessee alums continue lengthy tenures as NBA front-office executives in 2018-19.
- Washington Wizards President **Ernie Grunfeld** (1973-77) enters his 16th season as the team's top executive.
- And New York Knicks Assistant GM Allan Houston (1989-93) continues to play a key insider's role with that franchise. Houston also serves as GM of the Knicks' NBA G League affiliate, the Westchester Knicks.

THREE VOLS ACTIVE IN NBA G LEAGUE

- Tennessee has three alums currently active in the NBA G League.
- Those players are **Devon Baulkman** (Westchester Knicks), **Scotty Hopson** (Oklahoma City Blue) and **Jarnell Stokes** (Sioux Falls SkyForce).
- Hopson in early December took a break from G-League action and helped the United States qualify for the 2019 FIBA World Cup as a member of USA Basketball's World Cup Qualifying Team.

BURNS AMONG YOUNGEST IN NCAA

- True freshman forward D.J. Burns was 17 years old when he enrolled at Tennessee this past summer. He is redshirting this season.
- Born Oct. 13, 2000, he is tied as the seventh-youngest men's basketball player in Division I this season.

PLAYER	SCHOOL	BIRTHDATE
Everett Perrot	Pepperdine	April 12, 2001
Kira Lewis Jr.	Alabama	April 6, 2001
Zoar Nedd	Hawaii	Dec. 29, 2000
Talen Horton-Tucker	Iowa State	Nov. 25, 2000
Charles Bassey	Western Kentucky	Oct. 28, 2000
Aiden Krause	UC Irvine	Oct. 25, 2000
D.J. Burns	Tennessee	Oct. 13, 2000
Bryce Wills	Stanford	Oct. 13, 2000
Isaiah Wilkins	Virginia Tech	Sept. 29, 2000
Joey Baker	Duke	Sept. 13, 2000
Jared Butler	Baylor	Aug. 25, 2000

list compiled by Zach Greenwell of WKU Athletic Communications

COMPREHENSIVE EXCELLENCE

- The Tennessee's men's basketball team entered the season with its highest AP preseason ranking ever at No. 6, but the now-eighth-ranked hoops squad isn't the only team enjoying success on Rocky Top this year.
- Eleven UT teams are currently ranked in the 2018-19 top 25 of their respective sports—four ranked in the top 10.
- Those teams include men's basketball (7th, AP), soccer (7th, United Soccer Coaches), softball (4th, NFCA), women's swimming (9th, CSCAA), men's swimming (11th, CSCAA), women's tennis (16th, ITA), volleyball (19th, AVCA), men's golf (20th, GCAA), women's track (20th, USTFCCCA), baseball (21st, USA Today) and men's tennis (22nd, ITA).

QUICK LOOK BACK AT 2017-18

- Tennessee was tied as the fifth-youngest team in the nation last season (in terms of class/eligibility), and the Volunteers were picked in the preseason to finish 13th in the SEC race.
- In Rick Barnes' third season, the Vols exceeded expectations by winning an SEC regular-season championship, earning a No. 3 seed in the NCAA Tournament and landing at No. 10 in the year-end RPI.
- Tennessee finished the season with a 26-9 record (third-most wins in program history) and Barnes was runner-up for the Naismith National Coach of the Year Award.





LAST THREE GAMES

					Tota	I	3-Poi	nt	F-Thro	ow	Rebounds		Rebounds									
##	Player	gp-gs	min	avg	fg-fga	fg%	3fg-fga	3fg%	ft-fta	ft%	off	def	tot	avg	pf	dq	а	to	blk	stl	pts	avg
02	Williams, Grant	3-3	82	27.3	20-37	.541	0-4	.000	15-16	.938	11	12	23	7.7	10	1	6	7	5	3	55	18.3
05	Schofield, Admiral	3-3	89	29.7	20-34	.588	8-10	.800	3-6	.500	3	11	14	4.7	8	1	3	5	2	0	51	17.0
23	Bowden, Jordan	3-0	85	28.3	13-30	.433	6-16	.375	6-8	.750	4	13	17	5.7	5	0	3	3	2	2	38	12.7
00	Bone, Jordan	3-3	98	32.7	11-30	.367	3-14	.214	11-15	.733	2	9	11	3.7	3	0	22	4	0	3	36	12.0
11	Alexander, Kyle	3-3	77	25.7	13-20	.650	0-0	.000	0-1	.000	14	13	27	9.0	9	0	1	2	6	3	26	8.7
01	Turner, Lamonte	3-3	95	31.7	6-22	.273	1-12	.083	1-2	.500	2	7	9	3.0	4	0	17	8	1	7	14	4.7
12	Woodson, Brad	1-0	3	3.0	1-2	.500	1-1	1.000	0-0	.000	0	0	0	0.0	0	0	0	0	0	0	3	3.0
13	Johnson, Jalen	3-0	15	5.0	2-4	.500	1-3	.333	0-0	.000	1	0	1	0.3	1	0	0	2	0	1	5	1.7
10	Fulkerson, John	3-0	31	10.3	2-4	.500	0-0	.000	0-0	.000	4	3	7	2.3	3	0	0	3	2	4	4	1.3
15	Walker, Derrick	2-0	10	5.0	1-1	1.000	0-0	.000	0-0	.000	0	2	2	1.0	1	0	0	0	0	2	2	1.0
35	Pons, Yves	2-0	12	6.0	0-1	.000	0-0	.000	0-0	.000	0	1	1	0.5	0	0	0	0	0	0	0	0.0
24	Campbell, Lucas	1-0	3	3.0	0-3	.000	0-2	.000	0-0	.000	0	0	0	0.0	1	0	0	1	0	0	0	0.0
	Team										5	6	11					2				
	Total	3	600		89-188	.473	20-62	.323	36-48	.750	46	77	123	41.0	45	2	52	37	18	25	234	78.0



CAREER RECORDS

Overall Record: 689-362 Conference Games (regular season): 312-220 Non-Conference Games: 315-84

Conference Tournament: 36-30 NCAA Tournament: 21-23 Overtime Games: 31-38 One-Point Games: 17-24 vs. AP Top 25: 101-171

VS. CURRENT SEC HEAD COACHES

COACH	All	Tenn	Tex	Clem	Prov	GMU
Anderson, Mike	4-7	2-4	2-3	-	-	-
Calipari, John	7-6	5-4	2-2	-	-	-
Crean, Tom	1-0	1-0	-	-	-	-
Davis, Kermit	1-0	1-0	-	-	-	-
Drew, Bryce	5-1	5-1	-	-	-	-
Howland, Ben	9-2	6-1	3-1	-	-	-
Johnson, Avery	2-2	2-2	-	-	-	-
Kennedy, Billy	4-1	2-1	2-0	-	-	-
Martin, Cuonzo	4-1	3-1	1-0	-	-	-
Martin, Frank	8-7	5-3	3-4	-	-	-
Pearl, Bruce	4-5	3-3	1-2	-	-	-
Wade, Will	1-1	1-1	-	-	-	-
White, Mike	4-1	4-1	-	-	-	-
TOTAL	54-34	40-22	14-12			

vs. BARNES...

Anderson, Mike	was 3-2 at Missouri; 4-2 at Arkansas
Calipari, John	was 1-2 at Memphis; 4-5 at Kentucky
Crean, Tom	is 0-1 at Georgia
Davis, Kermit	is 0-1 at Ole Miss
Drew, Bryce	is 1-5 at Vanderbilt
Howland, Ben	was 1-3 at UCLA; 1-6 at Miss. State
Johnson, Avery	is 2-2 at Alabama
Kennedy, Billy	is 1-4 at Texas A&M
Martin, Cuonzo	is 1-3 at Missouri; was 0-1 at Cal
Martin, Frank	was 4-3 at K-State; 3-5 at SC
Pearl, Bruce	was 2-1 at Tennessee, 3-3 at Auburn
Wade, Will	is 1-1 at LSU
White, Mike	is 1-4 at Florida

► COACH BARNES: CAREER BREAKDOWN Overall

Conference

Finish

Postseason

Ranking

RPI

Year

School

1987-88	George Mason	20-10	.667	9-5	.643	T-2nd		-/-	103
Totals	One Season	20-10	.667	9-5	.643				
1988-89	Providence	18-11	.621	7-9	.438	T-6th	NCAA Tournament First Round	-/-	29
1989-90	Providence	17-12	.586	8-8	.500	T-6th	NCAA Tournament First Round	-/-	36
1990-91	Providence	19-13	.594	7-9	.438	T-7th	NIT Quarterfinals	-/-	53
1991-92	Providence	14-17	.452	6-12	.333	9th		-/-	119
1992-93	Providence	20-13	.606	9-9	.500	T-4th	NIT Semifinals	-/-	41
1993-94	Providence	20-10	.667	10-8	.556	T-4th	NCAA Tournament First Round	-/-	23
Totals	Six Seasons	108-76	.587	47-55	.461				50.2
1994-95	Clemson	15-13	.536	5-11	.313	T-6th	NIT First Round	-/-	33
1995-96	Clemson	18-11	.621	7-9	.438	6th	NCAA Tournament First Round	-/-	44
1996-97	Clemson	23-10	.697	9-7	.563	4th	NCAA Tournament Sweet Sixteen	14/8	39
1997-98	Clemson	18-14	.563	7-9	.438	T-4th	NCAA Tournament First Round	-/-	25
Totals	Four Seasons	74-48	.607	28-36	.438				35.3
1998-99	Texas	19-13	.594	13-3	.813	1st	NCAA Tournament First Round	-/-	45
1999-00	Texas	24-9	.727	13-3	.813	2nd	NCAA Tournament Second Round	15/21	8
2000-01	Texas	25-9	.735	12-4	.750	T-2nd	NCAA Tournament First Round	18/-	13
2001-02	Texas	22-12	.647	10-6	.625	T-3rd	NCAA Tournament Sweet Sixteen	-/T18	15
2002-03	Texas	26-7	.788	13-3	.813	2nd	NCAA Tournament Final Four	5/3	5
2003-04	Texas	25-8	.758	12-4	.750	T-2nd	NCAA Tournament Sweet Sixteen	12/10	9
2004-05	Texas	20-11	.645	9-7	.563	T-5th	NCAA Tournament First Round	-/-	38
2005-06	Texas	30-7	.811	13-3	.813	T-1st	NCAA Tournament Elite Eight	9/9	10
2006-07	Texas	25-10	.714	12-4	.750	3rd	NCAA Tournament Second Round	11/16	26
2007-08	Texas	31-7	.816	13-3	.813	T-1st	NCAA Tournament Elite Eight	7/5	6
2008-09	Texas	23-12	.657	9-7	.563	T-4th	NCAA Tournament Second Round	-/23	38
2009-10	Texas	24-10	.706	9-7	.563	T-6th	NCAA Tournament First Round	-/-	35
2010-11	Texas	28-8	.778	13-3	.813	2nd	NCAA Tournament Third Round	8/16	11
2011-12	Texas	20-14	.588	9-9	.500	6th	NCAA Tournament Second Round	-/-	57
2012-13	Texas	16-18	.471	7-11	.389	7th	CBI Opening Round	-/-	121
2013-14	Texas	24-11	.686	11-7	.611	T-3rd	NCAA Tournament Third Round	-/-	41
2014-15	Texas	20-14	.588	8-10	.444	T-6th	NCAA Tournament Second Round	-/-	51
Totals	17 Seasons	402-180	.691	186-94	.664				31.1
2015-16	Tennessee	15-19	.441	6-12	.333	12th		-/-	142
2016-17	Tennessee	16-16	.500	8-10	.444			-/-	80
2017-18	Tennessee	26-9	.743	13-5	.722	T-1st	NCAA Tournament Second Round	13/16	10
2018-19	Tennessee	28-4	.875	15-3	.833	T-2nd			
Totals	4 Seasons	85-48	.639	42-30	.583				77.3
OVERALL	32 Seasons	689-362	.656	312-220	.586				42.6

20 -	WIN SEASONS - AI	LL ACTIVE COACHES	
RANK	COACH	20-WIN SEASONS	
1	Mike Krzyzewski	35	
2	Jim Boeheim	32	
3	Roy Williams	29	
4	Bob Huggins	28	
5	John Calipari	27	
6	Bill Self	22	
7	Rick Barnes	21	
8	Tubby Smith	20	

through March 10

through March 10

	ISION I WINS - AC	TIVE HEAD COACHE	S
RANK	COACH	SCHOOL	WINS
1	Mike Krzyzewski	Duke	1,126
2	Jim Boeheim	Syracuse	947
3	Roy Williams	North Carolina	868
4	Bob Huggins	West Virginia	785
5	Cliff Ellis	Coastal Carolina	762
6	John Calipari	Kentucky	704
7	Rick Barnes	Tennessee	689
_	DILL C. IC	17	C77
8	Bill Self	Kansas	677
9	Dana Altman	Oregon Oregon	639
9	Dana Altman	Oregon	639
9 10	Dana Altman Lon Kruger	Oregon Oklahoma	639 638
9 10 11	Dana Altman Lon Kruger Jim Larranaga	Oregon Oklahoma Miami (Fla.)	639 638 617

■ NCAA TOURNAMENTS - ACTIVE SEC COACHES

COACH	SCHOOL	BERTHS
Rick Barnes	Tennessee	23
John Calipari	Kentucky	17
Ben Howland	Mississippi State	10
Tom Crean	Georgia	9
Mike Anderson	Arkansas	9
Bruce Pearl	Auburn	9
Frank Martin	South Carolina	5
Billy Kennedy	Texas A&M	4
Bryce Drew	Vanderbilt	3
Cuonzo Martin	Missouri	3
Kermit Davis	Ole Miss	3 3 5
Will Wade	LSU	2
Michael White	Florida	2
Avery Johnson	Alabama	1
	Rick Barnes John Calipari Ben Howland Tom Crean Mike Anderson Bruce Pearl Frank Martin Billy Kennedy Bryce Drew Cuonzo Martin Kermit Davis Will Wade Michael White	Rick Barnes John Calipari Ben Howland Ben Howland Mississippi State Tom Crean Georgia Mike Anderson Bruce Pearl Frank Martin Billy Kennedy Bryce Drew Cuonzo Martin Kermit Davis Will Wade Michael White Wentucky Kennessee Kentucky Misssippi State Arkansas Arkansas Arkansas Arkansas Bruce Pearl Auburn Frank Martin South Carolina Missouri Vanderbilt Cuonzo Martin Missouri Kermit Davis Mill Wade LSU Michael White Florida

through 2017-18 season

■ NCAA TOURNAMENT WINS - ACTIVE SEC COACHES

RANK	COACH	SCHOOL	WINS
1	John Calipari	Kentucky	43
2	Rick Barnes	Tennessee	22
3	Ben Howland	Mississippi State	19
T-4	Tom Crean	Georgia	11
T-4	Bruce Pearl	Auburn	11
6	Frank Martin	South Carolina	10
7	Mike Anderson	Arkansas	9
8	Billy Kennedy	Texas A&M	5
9	Michael White	Florida	4
10	Cuonzo Martin	Missouri	3
11	Kermit Davis	Ole Miss	2
12	Will Wade	LSU	1
13	Avery Johnson	Alabama	1
14	Bryce Drew	Vanderbilt	0
through	2017 10 coason		

through 2017-18 season

BARNES RECEIVES EXTENSION, RAISE

- Tennessee Director of Athletics Phillip Fulmer and Rick Barnes agreed on a new contract in September that will keep Barnes at the helm of the Volunteers' program through the 2023-24 season and placed him among the 10 highest-paid coaches in the nation.
- Barnes also requested, and was granted, an increased salary pool for his assistants and staff.

BARNES 22nd ON DIVISION I WINS LIST

- With Tennessee's 92-81 win over Louisville in New York City on Nov. 21, 2018, Rick Barnes passed legendary UCLA head coach John Wooden on the all-time Division I wins list.
- It was Barnes's 665th career victory, which ranked 26th all-time.
- Barnes currently ranks 22nd on the list with 689 wins.
- He is now chasing Phog Allen and Don Haskins, each of whom totaled 719 career wins and are tied for 20th.

POSTSEASON RUN COULD PUT BARNES IN ELITE COMPANY

- Rick Barnes has the opportunity to join an elite club this season. If Tennessee were to make the Sweet Sixteen, Barnes would become the 11th head coach to lead at least three different teams to a Round of 16 appearance (Clemson, Texas, Tennessee).
- Barnes is one of five coaches who could potentially lead their third school to the Round of 16 this season, joining Mike Anderson (Arkansas), Cliff Ellis (Coastal Carolina), Mark Gottfried (Cal State Northridge) and Bruce Pearl (Auburn).
- The 10 coaches who have led at least three different schools to the Round of 16 are: Lon Kruger (has done it with four schools), Gene Bartow, John Calipari, Frank McGuire, Ralph Miller, Rick Pitino, Bill Self, Eddie Sutton, Tubby Smith and Bruce Weber.

UNDER BARNES, VOLS ARE 47-12 AS A RANKED TEAM

 Tennessee has played 59 games as a ranked team (AP poll) under head coach **Rick Barnes**, and the Vols are 47-12 (.797) in those contests.

BARNES IS ONE OF SIX

- Rick Barnes led Texas to the No. 1 ranking for two weeks in January 2010. His Volunteers were ranked No. 1 for four weeks this season.
- He is one of six coaches ever to lead multiple schools to a No. 1 ranking: John Calipari, Frank McGuire, Rick Pitino, Eddie Sutton and Roy Williams.



Keep up with the Vols on Twitter:

@kylejamal4 - Kyle Alexander, Forward
@jordanbone23 - Jordan Bone, Guard
@jordybow3 - Jordan Bowden, Guard
@beastboyburns - D.J. Burns, Forward
@lucascampbell11 - Lucas Campbell, Guard
@jfleschman4 - Jacob Fleschman, Guard
@fulkerson_john - John Fulkerson, Forward
@brockjancek - Brock Jancek, Forward
@the_jalen_ - Jalen Johnson, Guard
@airpons - Yves Pons, Guard/Forward
@admiralelite15 - Admiral Schofield, Guard
@lturn1 - Lamonté Turner, Guard
@derric_k - Derrick Walker, Forward
@grwill2 - Grant Williams, Forward
@bwoodson_12 - Brad Woodson, Guard



FOLLOW THE BEAT

Here is a list of reporters who regularly cover the Tennessee basketball beat and tweet about the Vols:

@charlie_burris - Charlie Burris, Orange & White Report
@vincesports - Vince Ferrara, The Sports Animal
@tylerivens - Tyler Ivens, WNML Radio
@genehenley3 - Gene Henley, Chattanooga Times Free Press
@volquest_rob - Rob Lewis, VolQuest.com
@jimmyhyams - Jimmy Hyams, The Sports Animal
@stevemegargee - Steve Megargee, Associated Press
@troy_provost - Troy Provost-Heron, Maryville Daily Times
@grantramey - Grant Ramey, GoVols247.com
@wesrucker247 - Wes Rucker, GoVols247.com
@davidubben - David Ubben, The Athletic
@blake_vonhagen - Blake Von Hagen, The Daily Beacon
@bymikewilson - Mike Wilson, Knoxville News Sentinel



BARNES vs. THE SEC

vs. Southeastern Conference: 100-58

OPPONENT	All	Tenn	Tex	Clem	Prov	GMU
Alabama	2-3	2-2	-	-	0-1	-
Arkansas	5-5	2-4	3-1	-	-	-
Auburn	3-3	3-3	-	-	-	-
Florida	4-1	4-1	-	-	-	-
Georgia	3-6	2-4	1-1	0-1	-	-
Kentucky	6-6	5-4	0-1	1-1	-	-
LSU	3-6	2-3	1-3	-	-	-
Ole Miss	4-2	3-2	-	-	-	-
Mississippi State	9-1	6-1	3-0	-	-	-
Missouri	15-9	4-2	10-7	1-0	-	-
South Carolina	10-3	5-3	-	4-0	1-0	-
Tennessee	2-2	-	2-2	-	-	-
Texas A&M	27-8	2-1	23-7	2-0	-	-
Vanderbilt	7-3	6-3	1-0	-	-	-

ON THE BENCH



ROB LANIER

Associate Head Coach • St. Bonaventure, 1990

- Fourth season at Tennessee; 10th year working alongside Rick Barnes; this is his 28th season as a Division I coach (was head coach at Siena from 2001-05).
- · Also has experience working as an assistant under Dave Leitao at Virginia (2006-07) and Billy Donovan at Florida (2007-11)
- · Has played a role in signing eight McDonald's All-Americans, and 11 players that he either signed or coached have gone on to become NBA Draft Picks.
- A native of Buffalo, New York, he was a close friend of fellow Vols' staffer Desmond Oliver growing up.



DESMOND OLIVER

Assistant Coach • Dominican College, 1992

- Fourth season at Tennessee; before joining the Vols, he spent five seasons as an assistant coach at Charlotte.
- This is his 23rd season in the Division I coaching ranks; he has experience in the Atlantic 10, Big 12, Ivy League and Metro Atlantic Athletic Conference.
- Also boasts five years of previous SEC coaching experience at Georgia from 2004-09.
- A native of Buffalo, New York, he was a close friend of fellow Vols' staffer Rob Lanier growing up.



MICHAEL SCHWARTZ

Assistant Coach • Texas, 1999

- Third season at Tennessee; played two years under Barnes at Texas and was a member of the 1999 Big 12 Championship team (then became a GA on Texas' staff).
- Spent the 2015-16 season as an assistant coach and recruiting coordinator at Tulsa, helping the Golden Hurricane advance to the NCAA Tournament.
- Prior to that, he spent four seasons as the lead assistant under Rodney Terry (another Barnes pupil) at Fresno State, including one year as associate head coach.
- No stranger to the Southeast and East Coast, Schwartz spent six years on staff at Miami (Fla.) in the ACC.



GARRETT MEDENWALD

Strength & Conditioning Coach • Wisconsin-Whitewater, 2013

- Fourth season at Tennessee; he had three previous years of experience working alongside head coach Rick Barnes at Texas from 2012-15.
- As a football running back at UW-Whitewater, he helped lead the Warhawks to back-to-back national championships in 2010 and 2011.
 An elite powerlifter, Medenwald was a national qualifier in Olympic weightlifting and was a coach and co-founder of the UW-Whitewater Olympic Lifting Club.
- Native of Green Bay, Wisconsin (lifelong Green Bay Packers fan).



CHAD NEWMAN

Athletic Trainer • Tennessee, 1994

- 23rd season with the Tennessee basketball program.
- Under his care, the Vols have advanced to postseason play 14 times, including 10 NCAA Tournament berths and five Sweet Sixteen appearances.
- 2009 Tennessee Athletic Trainer's Society (TATS) Athletic Trainer of the Year.
- Native of Chattanooga, Tennessee



BRYAN LENTZ

Director of Player Development/ Video Coordinator • Lenoir-Rhyne, 2000

- First season at Tennessee; is a North Carolina native.
- Had four previous years of experience as a member of Rick Barnes' basketball staff at Texas.
- His father, John Lentz, was a legendary head coach at Lenoir-Rhyne and was Barnes' roommate during college.
- Spent the 2014-18 seasons as an assistant coach at Appalachian State University in Boone, N.C.



MARY-CARTER EGGERT

Director of Basketball Operations • Tennessee, 2011

- A two-time Tennessee graduate, Eggert is in her fourth season working in a basketball operations role.
- One of only three women currently holding the role of director of basketball operations with a men's program at a "power five" conference school.
- Spent three years on UT's media relations staff, working closely with the Tennessee football program from 2012 to 2014.
- Native of Richmond, Virginia



AUBIN GOPORO

Director of Student-Athlete Development • Florida Tech, 1996

- A native of the Central African Republic, Goporo is in his second season as a part of the basketball staff
- · Coordinates community outreach and service efforts and also serves as a student-athlete mentor for personal and professional development.
- Served as the Director of Student-Athlete Development last season at the University of Louisiana at Lafayette.
- Spent 15 years at the helm of the boys basketball program at Florida Air Academy in Melbourne, Florida.



KYLE CONDON

Assistant to the Head Coach • Tennessee, 2013

- Is in his 10th overall season working with the basketball program at his alma mater (his fourth year in a full-time role).
- · Was a student manager with the Volunteers for four years and then rose to a graduate position, which he occupied for two years.
- Boasts nine games of NCAA Tournament experience as a manager or administrative staffer.
- The native of Springfield, Virgina, is a two-time Tennessee graduate.



11 KYLE ALEXANDER



SR Forward | 6-11 | 215 | Post-Graduate Studies (second degree) Milton, Ontario, Canada | Orangeville Prep

KYLEJAMAL4

- Scored in double digits in 13 games this year; had eight 10-point games in first three seasons combined
- Shot at least a 50 percent clip from the field in 22 games this season, including 11 over 75 percent
- · His 100 career starts are the most among active Vols and makes him one of 12 Vols to ever achieve that mark; his 130 games played are also a team-high
- Ranks second in UT's career blocked shots list (178) and sixth in offensive rebounds (273)
- Recorded at least three blocks in 11 games this season; sixth-leading shot blocker among active SEC players
- Posted all-around performance against MSU (3/15) with 16 points, 9 rbeounds, 3 steals and 2 blocks
- Dominated the paint at Missouri (1/8) with 14 points, a career-high 17 rebounds and three blocks; He's the first Vol since Jarnell Stokes (18 vs. Mercer, 3/23/14) to record at least 15 rebounds in a game
- Recorded the fourth double-double of his career with 12 points and a then-career-high 14 boards vs. Georgia (1/5)
- Earned his bachelor's degree (Communications) in May; now graduate-level courses in pursuit of a master's degree
- His oldest sister, 6-4 center Kayla Alexander, played collegiately at Syracuse from 2009-13 and is the school's all-time leading scorer (2,024) and shot-blocker (350); she now plays for the WNBA's Indiana Fever

SEASON/CAREER BESTS

Season 19 vs. Wake Forest (12/22/18)

Career Same

REBOUNDS

Season 17 at Missouri (1/8/19)

Career Same

ASSISTS

Season 2 (2x), last at Texas A&M (2/2/19) Career 3 at Wake Forest (12/23/17)

BLOCKS

Season 5 vs. Alabama (1/19/19) Career 6 at TCU (1/30/16)

Season 3 vs. Mississippi State (3/15/19)

Career Same

MINUTES

Season 35 at Vanderbilt (1/23/19)

Career Same

FIELD GOALS MADE

Season 9 vs. Wake Forest (12/22/18)

Career Same

FIELD GOALS ATTEMPTED

Season 11 (2x), last vs. Mississippi State (3/15/19)

3-PT. FIELD GOALS MADE

Season 1 (3x), last at LSU (2/23/19) Career 1 (5x), last at Memphis (2/23/19)

3-PT. FIELD GOALS ATTEMPTED

Season 2 at Memphis (12/15/18)

Career Same

FREE THROWS MADE

Season 6 vs. Lenoir-Rhyne (11/6/18)

Career Same

FREE THROWS ATTEMPTED

Season 8 vs. Lenoir-Rhyne (11/6/18)

Career 8 (2x), last vs. Lenoir-Rhyne (11/6/18)

2018-19 GAME-BY-GAME STATS

OPPONENT	DATE	St	MIN	FG-FGA	PCT	3FG-FGA	PCT	FT-FTA	PCT	OFF	DEF	TOT	PF	Α	T/O	BLK	STL	PTS
Lenoir-Rhyne	11/06/18	f	24	5-8	.625	0-1	.000	6-8	.750	2	3	5	1	1	4	4	1	16
Louisiana	11/09/18	f	30	4-6	.667	0-0	.000	2-2	1.000	3	2	5	0	1	0	3	0	10
Georgia Tech	11/13/18	f	32	3-4	.750	1-1	1.000	5-6	.833	4	5	9	4	1	0	1	0	12
vs. Louisville	11/21/18	f	29	3-3	1.000	0-0	.000	1-2	.500	2	4	6	3	1	3	3	0	7
vs. #2 Kansas	11/23/18	f	34	4-7	.571	0-1	.000	2-3	.667	3	4	7	4	0	1	1	1	10
Eastern Kentucky	11/28/18	f	21	3-7	.429	0-0	.000	1-1	1.000	4	3	7	2	1	2	0	1	7
Texas A&M-CC	12/2/18	f	26	4-4	1.000	0-0	.000	4-5	.800	0	10	10	2	1	3	2	0	12
vs. #1 Gonzaga	12/9/18	f	20	1-3	.333	0-0	.000	0-1	.000	3	3	6	4	0	0	0	0	2
at Memphis	12/15/18	f	26	3-6	.500	1-2	.500	3-5	.600	3	6	9	4	1	1	4	0	10
Samford	12/19/18	f	25	3-5	.600	0-0	.000	4-7	.571	1	4	5	3	0	3	1	0	10
Wake Forest	12/22/18	f	30	9-10	.900	0-0	.000	1-4	.250	4	4	8	2	0	1	1	1	19
Tennessee Tech	12/29/18	f	22	4-5	.800	0-0	.000	0-0	.000	1	4	5	1	1	3	3	1	8
Georgia	1/5/19	f	29	6-8	.750	0-0	.000	0-1	.000	3	11	14	1	2	0	1	0	12
at Missouri	1/8/19	f	32	6-8	.750	0-0	.000	2-2	1.000	7	10	17	0	1	2	3	1	14
at Florida	1/12/19	f	21	1-2	.500	0-0	.000	0-0	.000	3	2	5	4	0	0	0	1	2
Arkansas	1/15/19	f	26	4-6	.667	0-0	.000	4-5	.800	3	2	5	4	0	3	0	2	12
Alabama	1/19/19	f	29	3-5	.600	0-1	.000	0-0	.000	2	7	9	0	0	0	5	0	6
at Vanderbilt	1/23/19	f	35	3-3	1.000	0-0	.000	0-0	.000	1	4	5	1	0	2	3	0	6
West Virginia	1/26/19	f	12	1-3	.333	0-0	.000	0-0	.000	3	1	4	5	0	1	2	0	2
at South Carolina	1/29/19	f	10	1-3	.333	0-0	.000	0-0	.000	2	1	3	5	1	0	0	0	2
at Texas A&M	2/2/19	f	27	2-2	1.000	0-0	.000	0-0	.000	2	6	8	3	2	0	1	0	4
Missouri	2/5/19	f	30	3-5	.600	0-0	.000	0-2	.000	2	6	8	0	1	1	4	1	6
Florida	2/9/19	f	19	2-5	.400	0-0	.000	2-4	.500	1	2	3	3	0	2	2	0	6
South Carolina	2/13/19	f	20	5-11	.455	0-0	.000	0-0	.000	2	1	3	3	1	0	2	1	10
at #5 Kentucky	2/16/19	f	18	1-3	.333	0-0	.000	2-2	1.000	2	1	3	5	0	0	0	0	4
Vanderbilt	2/19/19	f	19	0-1	.000	0-0	.000	3-4	.750	1	2	3	1	0	0	1	0	3
at #13 LSU	2/23/19	f	27	3-3	1.000	1-1	1.000	0-0	.000	2	4	6	2	0	1	3	1	7
at Ole Miss	2/27/19	f	11	1-3	.333	0-0	.000	1-2	.500	0	4	4	0	0	0	0	0	3
#4 Kentucky	3/2/19	f	12	0-0	.000	0-0	.000	0-1	.000	2	4	6	5	1	1	1	0	0
Mississippi State	3/5/19	f	25	3-5	.600	0-0	.000	0-0	.000	3	7	10	2	0	1	4	0	6
at Auburn	3/9/19	f	24	2-4	.500	0-0	.000	0-0	.000	4	4	8	3	0	1	0	0	4
vs. Mississippi State		f	28	8-11	.727	0-0	.000	0-1	.000	7	2	9	4	1	0	2	3	16
vs. #4 Kentucky	3/16/19																	

PRODUCTION TRACKER

	Last Season	This Season	Career
Scored 5+ Points	17	22	54
Scored 10+ Points	7	13	21
Had 5+ Rebounds	17	25	62
Had 10+ Rebounds	5	4	10
Led the Vols in Rebounds	7	6	22
Had a Double-Double	2	3	5
Had Multiple Blocks	17	16	49
Had 4+ Blocks	3	5	11
Led the Vols in Blocks	22	15	57
Had Multiple Steals	6	2	10
Had Multiple Dunks	5	10	16



	GP-GS	Min	Avg	FG-A	Pct	3FG-A	Pct	FT-A	Pct	Off-Def-Rebs	Avg	PF-FO	Ast	TO	Blk	Stl	Pts	Avg
2015-16	32-11	391	12.2	16-37	.432	0-0	.000	21-32	.656	49-52-101	3.2	55-0	2	14	31	5	53	1.7
2016-17	32-23	447	14.0	41-88	.466	1-6	.167	22-44	.500	57-72-129	4.0	53-0	6	15	33	6	105	3.3
2017-18	34-34	690	20.3	77-113	.681	1-1	1.000	37-52	.712	85-104-189	5.6	83-3	11	25	57	19	192	5.6
2018-19	32-32	773	24.2	101-159	.635	3-7	.429	43-68	.632	82-133-215	6.7	81-4	18	36	57	15	248	7.8
ΤΟΤΔΙ	130-100	2301	17 7	235-397	592	5-14	357	123-196	628	273-361-634	49	272-7	37	90	178	45	598	46

O JORDAN BONE



JR Guard | 6-3 | 180 | Recreation and Sport Management Nashville, Tennessee | The Ensworth School

@JORDANBONE23

- His 198 assists this season ranks as the third most all time in a single season; Tied for 8th on the career list (388)
- Second Team All-SEC selection ranks 20th in the country and leads the SEC in assists per game (6.2 apg) and 11th/2nd in assist/turnover ratio (3.1) on the season; Also ranks seventh in field-goal percentage (.472)
- His career assist/turnover ratio stands at 2.77 (program record is 2.20 by Jon Higgins)
- Lifted the Vols over Kentucky (3/2) with a career-high 27 points on 11-of-15 shooting and five 3-pointers
- Became just the third Vol ever to record at least 20 points and 11 assists in a game, joining All-American Allan Houston (1990) and All-SEC First Team honoree Tony Harris (2000)
- Named SEC co-Player of the Week after 18.5 points, 9.5 assists and 5.0 rebounds per game while shooting 70 percent from the floor and 78 percent from beyond the arc in UT's two road wins at South Carolina and Texas A&M
- According to Rick Barnes, Bone's speed is "elite" and is on par with that of former Barnes pupil and National Player of the Year T.J. Ford
- His oldest brother, Josh Bone, lettered for the Vols from 2009-11, was a contributor on Tennessee's 2010 Elite Eight team and now serves as the video coordinator at Tennessee State; Both were on UT's No. 1-ranked teams

SEASON/CAREER BESTS

POINTS

Season 27 vs. Kentucky (3/2/19)

Career Same

REBOUNDS

Season 6 (2x), last vs. Kansas (11/23/18) Career 8 at Mississippi State (2/4/17)

ASSISTS

Season 11 vs. Samford (12/19/18) Career Same

BLOCKS

Season 1(4x), last at South Carolina (1/29/19) Career 1(6x), last at South Carolina (1/29/19)

STEALS

Season 3 at LSU (2/23/19) Career 3 (4x) last at LSU (2/23/19)

MINUTES

Season 40 vs. Kansas (11/23/18) Career Same

FIELD GOALS MADE

Season 11 (2x), last vs. Kentucky (3/2/19)

FIELD GOALS ATTEMPTED

Season 16 vs. Samford (12/19/18) Career 16 (2x), last vs. Samford (12/19/18)

3-PT. FIELD GOALS MADE

Season 5 vs. Kentucky (3/2/19) Career Same

3-PT. FIELD GOALS ATTEMPTED

Season 8 at Auburn (3/9/19) Career Same

FREE THROWS MADE

Season 11 at Memphis (12/15/18) Career Same

FREE THROWS ATTEMPTED

Season 12 at Memphis (12/15/18) Career Same

2018-19 GAME-BY-GAME STATS

OPPONENT	DATE	St	MIN	FG-FGA	PCT	3FG-FGA	PCT	FT-FTA	PCT	OFF	DEF	TOT	PF	Α	T/O	BLK	STL	PTS
Lenoir-Rhyne	11/06/18	g	26	8-12	.667	0-2	.000	2-2	1.000	0	6	6	0	3	1	0	2	18
Louisiana	11/09/18	g	28	4-13	.308	2-7	.286	0-0	.000	0	2	2	3	8	3	0	0	10
Georgia Tech	11/13/18	g	34	5-11	.455	0-2	.000	5-8	.625	0	1	1	0	1	3	0	2	15
vs. Louisville	11/21/18	g	29	4-11	.364	1-4	.250	2-2	1.000	0	2	2	2	6	1	1	1	11
vs. #2 Kansas	11/23/18	g	40	6-10	.600	2-3	.667	2-2	1.000	2	4	6	1	5	1	1	1	16
Eastern Kentucky	11/28/18	g	29	6-15	.400	0-6	.000	2-3	.667	0	2	2	3	7	2	0	0	14
Texas A&M-CC	12/2/18	g	33	1-6	.167	1-3	.333	4-4	1.000	0	2	2	1	10	1	0	2	7
vs. #1 Gonzaga	12/9/18	g	36	2-13	.154	1-6	.167	0-0	.000	1	1	2	0	9	3	0	0	5
at Memphis	12/15/18	g	30	3-8	.375	0-3	.000	11-12	.917	1	0	1	3	3	5	0	0	17
Samford	12/19/18	g	37	11-16	.688	2-4	.500	0-0	.000	1	0	1	1	11	2	0	0	24
Wake Forest	12/22/18	g	34	8-15	.533	1-4	.250	1-2	.500	1	3	4	3	5	1	0	0	18
Tennessee Tech	12/29/18	g	26	6-11	.545	1-2	.500	3-3	1.000	0	0	0	0	10	1	0	0	16
Georgia	1/5/19	g	28	4-10	.400	1-4	.250	2-2	1.000	1	1	2	1	5	1	0	1	11
at Missouri	1/8/19	g	35	5-10	.500	2-5	.400	5-6	.833	1	4	5	0	5	0	1	1	17
at Florida	1/12/19	g	37	3-8	.375	2-5	.400	0-0	.000	1	4	5	2	5	2	0	1	8
Arkansas	1/15/19	g	30	2-10	.200	0-1	.000	4-4	1.000	1	1	2	1	8	2	0	2	8
Alabama	1/19/19	g	31	5-10	.500	0-1	.000	0-1	.000	0	2	2	1	7	1	0	0	10
at Vanderbilt	1/23/19	g	36	5-10	.500	2-3	.667	2-3	.667	1	1	2	2	7	0	0	1	14
West Virginia	1/26/19	g	33	4-9	.444	0-1	.000	1-1	1.000	0	5	5	0	5	4	0	1	9
at South Carolina	1/29/19	g	36	7-13	.538	3-5	.600	2-2	1.000	0	5	5	0	9	3	1	0	19
at Texas A&M	2/2/19	g	34	7-7	1.000	4-4	1.000	0-0	.000	0	5	5	2	10	2	0	0	18
Missouri	2/5/19	g	34	5-13	.385	1-4	.250	0-2	.000	0	4	4	3	7	3	0	1	11
Florida	2/9/19	g	30	5-11	.455	0-3	.000	0-0	.000	1	4	5	1	5	4	0	0	10
South Carolina	2/13/19	g	31	3-7	.429	0-3	.000	4-4	1.000	0	5	5	0	6	4	0	0	10
at #5 Kentucky	2/16/19	g	34	8-13	.615	3-4	.750	0-0	.000	0	1	1	4	6	3	0	0	19
Vanderbilt	2/19/19	g	32	4-7	.571	1-4	.250	0-0	.000	0	3	3	0	6	2	0	0	9
at #13 LSU	2/23/19	g	31	5-10	.500	3-5	.600	0-0	.000	1	2	3	4	0	3	0	3	13
at Ole Miss	2/27/19	g	32	4-9	.444	0-2	.000	1-1	1.000	0	5	5	1	4	2	0	0	9
#4 Kentucky	3/2/19	g	35	11-15	.733	5-5	1.000	0-0	.000	0	3	3	2	3	0	0	2	27
Mississippi State	3/5/19	g	30	1-7	.143	0-4	.000	3-5	.600	1	3	4	2	6	2	0	2	5
at Auburn	3/9/19	g	37	7-15	.467	2-8	.250	1-2	.500	1	2	3	0	7	1	0	0	17
vs. Mississippi Stat	e 3/15/19	g	31	3-8	.375	1-2	.500	7-8	.875	0	4	4	1	9	1	0	1	14
vs. #4 Kentucky	3/16/19																	

PRODUCTION TRACKER

	Last Season	This Season	Career
Scored 10+ Points	11	24	40
Scored 15+ Points	4	13	20
Scored 20+ Points	1	2	5
Led the Vols in Scoring	3	4	11
Had 5+ Assists	8	26	40
Had 10+ Assists	0	4	4
Led the Vols in Assists	20	25	53
Had Multiple Steals	6	7	17
Led the Vols in Steals	6	4	14
Made Multiple 3-Pointers	9	12	24
Had a Positive Assist/TO Ratio	29	30	73



	GP-GS	Min	Avg	FG-A	Pct	3FG-A	Pct	FT-A	Pct	Off-Def-Rebs	Avg	PF-FO	Ast	TO	Blk	Stl	Pts	Avg
2016-17	23-17	450	19.6	61-164	.372	14-46	.304	30-39	.769	6-33-39	1.7	29-0	66	32	0	12	166	7.2
2017-18	35-33	810	23.1	92-235	.391	27-71	.380	46-56	.821	8-64-72	2.1	40-0	124	44	2	26	257	7.3
2018-19	32-32	1039	32.5	162-343	.472	41-119	.345	64-79	.810	15-87-102	3.2	44-0	198	64	4	24	429	13.4
TOTAL	90-82	2299	25.5	315-742	.425	82-236	.347	140-174	.805	29-184-213	2.4	113-0	388	140	6	62	852	9.5

23 JORDAN BOWDEN



JR Guard | 6-5 | 193 | Africana Studies Knoxville, Tennessee | 22 Feet Academy (S.C.)



SEASON/CAREER BESTS

POINTS

Season 20 (2x), last at Missouri (1/8/19) Career 21 (2x), last vs. Furman (12/20/17)

REBOUNDS

Season 11 vs. Georgia Tech (11/13/18) Career Same

ASSISTS

Season 6 (3x), last vs. Tennessee Tech (12/29/18) Career 7 vs. Georgia (3/3/18)

BLOCKS

Season 1 (6x), last at Auburn (3/9/19) Career 2 (2x), last vs. Ole Miss (2/3/18)

STEALS

Season 2 (5x), last vs. Kentucky (3/2/19) Career 3 (8x), last vs. Loyola-Chicago (3/17/18)

MINUTES

Season 37 vs. Georgia Tech (11/13/18) Career 37 (2x), last vs. Georgia Tech (11/13/18)

FIELD GOALS MADE

Season 8 vs. Georgia (1/5/19) Career Same

FIELD GOALS ATTEMPTED

Season 13 (3x), last vs. South Carolina (2/13/19) Career 16 at Ole Miss (1/17/17)

3-PT. FIELD GOALS MADE

Season 5 vs. Arkansas (1/15/19) Career 5 (4x), last vs. Arkansas (1/15/19)

3-PT. FIELD GOALS ATTEMPTED

Season 7 (2x), last at Texas A&M (2/2/19) Career 10 (2x), last vs. South Carolina (2/13/18)

FREE THROWS MADE

Season 7 at Memphis (12/15/18) Career 8 vs. Lipscomb (12/9/17)

FREE THROWS ATTEMPTED

Season 8 at Memphis (12/15/18) Career 9 (3x), last vs. Furman (12/20/17)

@JORDYBOW3

- Averaged 12.1 ppg, 3.3 rpg and 1.5 apg during SEC play while shooting 48 percent from the field
- Tennessee is 17-1 this season when he has scored at least 10 points
- Knocked down at least three 3-pointers in six games this season; Second on the team in made threes with 41
- Scored in double digits off the bench in each of the last three games and 16 times this season
- Became the first Vol in the last 35 years to score 20 points in back-to-back games to begin SEC play while coming off the bench (20 vs. Georgia, 1/5/19, & 20 at Missouri, 1/8/19)
- Dropped 16 points behind four 3-pointers in win over South Carolina (2/13) at home
- Played excellent defense and knocked down three 3-pointers in the second half to help lift the Vols to a win over No. 1 Gonzaga (12/9); finished with 11 points and four assists
- Joined teammates Lamonté Turner and Admiral Schofield as one of three Vols to make at least 50 3-pointers last season (51); they became the first UT trio to accomplish that feat since the 1999-2000 season
- Constantly smiling and joking, he is one of the funniest players on the team

2018-19 GAME-BY-GAME STATS

OPPONENT	DATE	St	MIN	FG-FGA	PCT	3FG-FGA	PCT	FT-FTA	PCT	OFF	DEF	TOT	PF	Α	T/O	BLK	STL	PTS
Lenoir-Rhyne	11/06/18	g	29	3-8	.375	3-5	.600	2-2	1.000	1	1	2	4	6	0	1	0	11
Louisiana	11/09/18	g	31	3-6	.500	3-5	.600	1-1	1.000	0	2	2	1	4	1	0	0	10
Georgia Tech	11/13/18	g	37	1-6	.167	1-2	.500	2-2	1.000	1	10	11	3	2	1	0	1	5
vs. Louisville	11/21/18	g	23	2-3	.667	0-1	.000	0-0	.000	0	2	2	3	2	0	0	1	4
vs. #2 Kansas	11/23/18	g	35	2-6	.333	0-3	.000	0-0	.000	1	3	4	3	1	2	1	0	4
Eastern Kentucky	11/28/18		20	3-7	.429	1-5	.200	0-0	.000	0	1	1	2	1	2	0	0	7
Texas A&M-CC	12/2/18		24	4-6	.667	1-2	.500	5-5	1.00	1	3	4	1	1	1	0	2	14
vs. #1 Gonzaga	12/9/18		30	4-10	.400	3-7	.429	0-0	.000	0	1	1	0	4	0	0	0	11
at Memphis	12/15/18		34	2-6	.333	1-4	.250	7-8	.875	1	4	5	3	6	2	0	0	12
Samford	12/19/18		23	2-7	.286	1-5	.200	1-2	.500	0	3	3	4	3	2	0	1	6
Wake Forest	12/22/18		24	0-1	.000	0-1	.000	6-6	1.000	0	3	3	4	2	0	0	0	6
Tennessee Tech	12/29/18		21	0-6	.000	0-1	.000	5-6	.833	2	4	6	3	6	1	0	2	5
Georgia	1/5/19		23	8-13	.615	1-4	.250	3-3	1.000	1	2	3	1	2	1	1	0	20
at Missouri	1/8/19		26	7-12	.583	0-4	.000	6-6	1.000	0	1	1	0	0	1	1	1	20
at Florida	1/12/19		29	5-11	.455	1-3	.333	6-7	.857	1	1	2	0	1	2	0	2	17
Arkansas	1/15/19		24	6-7	.857	5-6	.833	2-2	1.000	0	1	1	3	1	1	0	1	19
Alabama	1/19/19		27	5-7	.714	2-3	.667	0-1	.000	2	2	4	2	4	1	0	1	12
at Vanderbilt	1/23/19		31	4-11	.363	1-3	.333	0-0	.000	0	4	4	3	2	0	0	1	9
West Virginia	1/26/19		26	6-12	.500	2-4	.500	1-1	1.000	0	1	1	3	2	1	0	1	15
at South Carolina	1/29/19							INJ										
at Texas A&M	2/2/19		31	7-13	.538	2-7	.286	0-0	.000	0	2	2	0	4	0	1	1	16
Missouri	2/5/19		29	3-5	.600	0-2	.000	6-6	1.000	1	5	6	0	0	0	0	1	12
Florida	2/9/19		28	4-6	.667	2-3	.667	3-4	.750	1	4	5	1	2	1	0	1	13
South Carolina	2/13/19		28	6-13	.461	4-6	.667	0-0	.000	2	2	4	1	1	1	0	1	16
at #5 Kentucky	2/16/19		27	1-7	.143	0-4	.000	1-2	.500	1	0	1	3	0	1	0	1	3
Vanderbilt	2/19/19		27	1-6	.167	0-2	.000	2-3	.667	0	2	2	1	2	1	0	2	4
at #13 LSU	2/23/19		24	1-4	.250	0-1	.000	2-2	1.000	0	5	5	4	1	1	0	0	4
at Ole Miss	2/27/19		29	2-7	.286	0-4	.000	0-0	.000	0	2	2	2	2	1	0	1	4
#4 Kentucky	3/2/19		28	4-9	.444	1-3	.333	0-0	.000	0	2	2	2	1	1	0	2	9
Mississippi State	3/5/19		25	4-12	.333	1-5	.200	3-4	.750	3	3	6	1	1	0	0	1	12
at Auburn	3/9/19		31	6-10	.600	3-7	.429	1-2	.500	0	6	6	2	1	2	1	1	16
vs. Mississippi Stat	e 3/15/19		29	3-8	.375	2-4	.500	2-2	1.000	1	4	5	2	1	1	1	0	10
vs. #4 Kentucky	3/16/19																	

PRODUCTION TRACKER

	Last Season	This Season	Career
Scored 10+ Points	15	18	43
Scored 20+ Points	1	2	4
Had 5+ Assists	2	4	6
Led the Vols in Assists	4	2	9
Had Multiple Steals	10	5	23
Had 3+ Steals	5	-	8
Led the Vols in Steals	15	4	28
Had Multiple Blocks	2	-	2
Made Multiple 3-Pointers	14	11	36
Made 4+ 3-Pointers	4	2	8
Had a Positive Assist/TO Ratio	20	18	50



	GP-GS	Min	Avg	FG-A	Pct	3FG-A	Pct	FT-A	Pct	Off-Def-Rebs	Avg	PF-FO	Ast	TO	Blk	Stl	Pts	Avg
2016-17	30-28	683	22.8	75-202	.371	35-111	.315	53-63	.841	24-63-87	2.9	62-1	40	22	5	27	238	7.9
2017-18	35-35	978	27.9	98-249	.394	51-129	.395	73-99	.737	32-93-125	3.6	86-3	66	39	11	39	320	9.1
2018-19	31-5	853	27.5	109-245	.445	41-116	.353	67-77	.870	20-86-106	3.4	62-0	66	29	7	26	326	10.5
TOTAL	96-68	2514	26.2	282-69	6 .405	127-356	.357	193-239	.808	76-242-318	3.3	210-4	172	90	23	92	884	9.2

32 D.J. BURNS



FR Forward | 6-9 | 272 | Journalism & Electronic Media Rock Hill, South Carolina | York Preparatory Academy

BEASTBOYBURNS

- Played five minutes against Tusculum (10/31), recording two points, two boards and a block
- Dropped 23 pounds during the summer and early fall after enrolling in June
- Born on Oct. 13,2000, he is tied as the sixth-youngest men's basketball player in Division I this season
- Was only 17-years-old when he enrolled
- One of four left-handers on the team (along with John Fulkerson, Jalen Johnson and Yves Pons)
- Originally a member of the Class of 2019, he reclassified to the Class of 2018 and graduated one year early from York Preparatory Academy (and still scored more than 1,000 career points)

ST MIN EG-EGA PCT 3EG-EGA PCT ET-ETA PCT OFF DEF TOT PE A T/O RIK STI PTS

• Was just the third South Carolina native ever to sign with the Vols

SEASON/CAREER BESTS

POINTS

Season -

Career -

REBOUNDS

Season -

Career -

ASSISTS

Season -Career -

BLOCKS

Season -Career -

STEALS

Season -Career -

MINUTES

Season -Career -

FIELD GOALS MADE

Season -Career -

FIELD GOALS ATTEMPTED

Season -Career -

3-PT. FIELD GOALS MADE

Season -

Career -

3-PT. FIELD GOALS ATTEMPTED

Season -

Career -

FREE THROWS MADE

Season -Career -

FREE THROWS ATTEMPTED

Season -

Career -

2018-19 GAME-BY-GAME STATS

OPPONENT

OPPONENT	DATE	Sτ	MIN	FG-FG/	A PCI	3FG-F	JA P	CI FI-I	IA P	CI	וט דוט	 PF	Α	1/0	BLK	21F LI2
Lenoir-Rhyne	11/06/18							DN	P							
Louisiana	11/09/18							DN	P							
Georgia Tech	11/13/18							DN	Р							
vs. Louisville	11/21/18							DN	Р							
vs. #2 Kansas	11/23/18							DN	P							
Eastern Kentucky	11/28/18							DN	Р							
Texas A&M-CC	12/2/18							DN	Р							
vs. #1 Gonzaga	12/9/18							DN	P							
at Memphis	12/15/18							DN	Р							
Samford	12/19/18							DN	Р							
Wake Forest	12/22/18							DN	P							
Tennessee Tech	12/29/18							DN	Р							
Georgia	1/5/19							DN	Р							
at Missouri	1/8/19							DN	Р							
at Florida	1/12/19							DN	Р							
Arkansas	1/15/19							DN	Р							
Alabama	1/19/19							DN	Р							
at Vanderbilt	1/23/19							DN	Р							
West Virginia	1/26/19							DN	Р							
at South Carolina	1/29/19							DN	Р							
at Texas A&M	2/2/19							DN	Р							
Missouri	2/5/19							DN	Р							
Florida	2/9/19							DN	Р							
South Carolina	2/13/19							DN	Р							
at #5 Kentucky	2/16/19							DN	Р							
Vanderbilt	2/19/19							DN	Р							
at #13 LSU	2/23/19							DN	Р							
at Ole Miss	2/27/19							DN	Р							
#4 Kentucky	3/2/19							DN	Р							
Mississippi State	3/5/19							DN	Р							
at Auburn	3/9/19							DN	P							
vs. Mississippi Stat	e 3/15/19							DN	P							
vs. #4 Kentucky	3/16/19															

PRODUCTION TRACKER

	This Season
Scored 5+ Points	-
Scored 10+ Points	-
Had 5+ Rebounds	-
Had 10+ Rebounds	-
Had Multiple Blocks	-
Led the Vols in Blocks	-
Had 3+ Assists	-
Had Multiple Steals	-
Had a Positive Assist/TO Ratio	-
Had Multiple Dunks	-



CAREER STATS

GP-GS Min Avg FG-A Pct 3FG-A Pct FT-A Pct Off-Def-Rebs Avg PF-FO Ast TO Blk Stl Pts Avg

2018-19

TOTAL

24 LUCAS CAMPBELL



SR Guard | 6-4 | 185 | Supply Chain Management Knoxville, Tennessee | Christian Academy of Knoxville



SEASON/CAREER BESTS

POINTS

Season 3 vs. Tennessee Tech (12/29/18) Career 3 (3x), last vs. Tennessee Tech (12/29/18)

REBOUNDS

Season 1 (3x), last vs. Georgia (1/5/19) Career 1 (5x), last vs. Georgia (1/5/19)

ASSISTS

Season 1 vs. Texas A&M-CC (12/2/18) Career 2 vs. Presbyterian (11/10/17)

BLOCKS

Season -Career -

STEALS

Season 1 vs. Georgia (1/5/19) Career Same

MINUTES

Season 4 vs. Tennessee Tech (12/29/18) Career 4 (2x), last vs. Tennessee Tech (12/29/18)

FIELD GOALS MADE

Season 1 (2x), last vs. Georgia (1/5/19) Career 1 (4x), last vs. Georgia (1/5/19)

FIELD GOALS ATTEMPTED

Season 3 (2x), last vs. Mississippi State (3/5/19) Career 3 (3x), last vs. Mississippi State (3/5/19)

3-PT. FIELD GOALS MADE

Season 1 vs. Tennessee Tech (12/29/18) Career 1 (2x), last vs. Tennessee Tech (12/29/18)

3-PT. FIELD GOALS ATTEMPTED

Season 2 (2x), last vs. Mississippi State (3/5/19) Career 2 (3x), last vs. Mississippi State (3/5/19)

FREE THROWS MADE

Season -

Career 2 (2x), last vs. Missouri (2/18/17)

FREE THROWS ATTEMPTED

Season

Career 3 (2x), last vs. Missouri (2/18/17)

@LUCASCAMPBELL11

- Acts as an extension of the coaching staff on the practice floor
- Finished with two points, a rebound and a steal in UT's win over Georgia (1/5)
- Knocked down his first basket of the season with a 3-pointer in win vs. Tennessee Tech (12/29); also had a rebound
- Made an appearance in the first half of UT's win over Wake Forest (12/22)
- Saw action in UT's win vs. Texas A&M-CC (12/2), recording one assist in the game
- Has appeared in 16 career games
- Enrolled at Tennessee in the fall of 2015 and was a member of the track and field team before joining the basketball team as a walk-on on Oct. 7, 2016
- Knoxville native was an AAU teammate of current Vols forward John Fulkerson
- As a senior in high school, he earned District 4-AA MVP honors in basketball, and he was the bronze medalist in the long jump at the Class A-AA state track & field championships
- One of four walk-ons on the team, along with senior Brad Woodson and redshirt sophomore Jacob Fleschman and true freshman Brock Jancek

2018-19 GAME-BY-GAME STATS

OPPONENT	DATE	St	MIN	FG-FGA	PCT	3FG-FGA	PCT	FT-FTA	PCT	OFF	DEF	TOT	PF	Α	T/O	BLK	STL	PTS
Lenoir-Rhyne	11/06/18		2	0-0	.000	0-0	.000	0-0	.000	0	1	1	0	0	0	0	0	0
Louisiana	11/09/18							DNP										
Georgia Tech	11/13/18							DNP										
vs. Louisville	11/21/18							DNP										
vs. #2 Kansas	11/23/18							DNP										
Eastern Kentucky	11/28/18		1	0-0	.000	0-0	.000	0-0	.000	0	0	0	0	0	0	0	0	0
Texas A&M-CC	12/2/18		1	0-1	.000	0-0	.000	0-0	.000	0	0	0	0	1	0	0	0	0
vs. #1 Gonzaga	12/9/18							DNP										
at Memphis	12/15/18							DNP										
Samford	12/19/18							DNP										
Wake Forest	12/22/18		1	0-0	.000	0-0	.000	0-0	.000	0	0	0	0	0	0	0	0	0
Tennessee Tech	12/29/18		4	1-3	.333	1-2	.500	0-0	.000	0	1	1	0	0	0	0	0	3
Georgia	1/5/19		2	1-2	.500	0-0	.000	0-0	.000	0	1	1	0	0	0	0	1	2
at Missouri	1/8/19							DNP										
at Florida	1/12/19							DNP										
Arkansas	1/15/19							DNP										
Alabama	1/19/19							DNP										
at Vanderbilt	1/23/19							DNP										
West Virginia	1/26/19							DNP										
at South Carolina	1/29/19							DNP										
at Texas A&M	2/2/19							DNP										
Missouri	2/5/19							DNP										
Florida	2/9/19							DNP										
South Carolina	2/13/19							DNP										
at #5 Kentucky	2/16/19							DNP										
Vanderbilt	2/19/19							DNP										
at #13 LSU	2/23/19							DNP										
at Ole Miss	2/27/19							DNP										
#4 Kentucky	3/2/19							DNP										
Mississippi State	3/5/19		3	0-3	.000	0-2	.000	0-0	.000	0	0	0	1	0	1	0	0	0
at Auburn	3/9/19							DNP										
vs. Mississippi Stat								DNP										
vs. #4 Kentucky	3/16/19																	

LUGAS CAMPBELL'S LIST OF: TENNESSEE'S SIX MOST POTENT WEAPONS 1) The collective lower-body strength of our bigs 2) How hard we play 3) The amount of turnovers we force/turning defense into offense 4) The speed of our point guard, Jordan Bone 5) Our help defense and how we swarm to the ball 6) Lamonté Turner's "clutch factor"

	GP-GS	Min	Avg	FG-A	Pct	3FG-A	Pct	FT-A	Pct	Off-Def-Rebs	Avg	PF-FO	Ast	TO	Blk	Stl	Pts	Avg
2015-16	4-0	8	2.0	1-3	.333	1-2	.500	0-0	.000	0-1-1	0.3	1-0	0	1	0	0	3	0.8
2016-17	3-0	5	1.7	0-0	.000	0-0	.000	4-6	.667	0-0-0	0.0	0-0	0	0	0	0	4	1.3
2017-18	2-0	5	2.5	1-1	1.000	1-1	1.000	0-0	.000	0-1-1	0.5	0-0	2	0	0	0	3	1.5
2018-19	7-0	14	2.0	2-9	.222	1-4	.250	0-0	.000	0-3-3	0.4	1-0	1	1	0	1	5	0.7
TOTAL	16-0	32	2.0	4-13	.308	3-7	.429	4-6	.667	0-5-5	0.3	2-0	3	2	0	1	15	0.9

4 JACOB FLESCHMAN



SO Guard | 6-3 | 170 | Supply Chain Management Austin, Texas | Westlake High School



SEASON/CAREER BESTS

POINTS

Season 3 vs. Eastern Kentucky (11/28/18)

Career Same

REBOUNDS

Season 1 vs. Tennessee Tech (12/29/18) Career Same

ASSISTS

Season 1 vs. Tennessee Tech (12/29/18)

Career Same

BLOCKS

Season -Career -

STEALS

Season -Career -

MINUTES

Season 4 vs. Tennessee Tech (12/29/18)

Career Same

FIELD GOALS MADE

Season 1 vs. Eastern Kentucky (11/28/18)

Career Same

FIELD GOALS ATTEMPTED

Season 2 (2x), last vs. Tennessee Tech (12/29/18)

Career Same

3-PT. FIELD GOALS MADE

Season 1 vs. Eastern Kentucky (11/28/18)

Career Same

3-PT. FIELD GOALS ATTEMPTED

Season 2 (2x), last vs. Tennessee Tech (12/29/18)

Career Same

FREE THROWS MADE

Season -Career -

FREE THROWS ATTEMPTED

Season -

Career -

@JFLESCHMAN4

- Record his first assist and rebound in win vs. Tennessee Tech (12/29)
- Knocked down his first career 3-pointer and basket in the final seconds of UT's win over Eastern Kentucky (11/28)
- Converted the rare four-point play after knocking down a three and drawing the foul in UT's exhibition against Tusculum (10/31)
- After redshirting his first year in the program (2016-17), he has appeared in seven career games
- Is an extremely accurate shooter
- Known to his teammates by his nickname, "Black" or "Blackjack" (given to him by Kevin Durant)
- Ranked among the top five in free-throw percentage in all of Central Texas as both a junior and senior
- His high school has produced several high-profile athletes, including NFL quarterbacks Drew Brees and Nick Foles and MLB pitcher Huston Street
- One of four walk-ons on the team, along with seniors Lucas Campbell and Brad Woodson and true freshman Brock Jancek

2018-19 GAME-BY-GAME STATS

OPPONENT	DATE	St	MIN	FG-FGA	PCT	3FG-FGA	PCT	FT-FTA	PCT	OFF	DEF	TOT	PF	Α	T/O	BLK	STL	PTS
Lenoir-Rhyne	11/06/18		2	0-0	.000	0-0	.000	0-0	.000	0	0	0	1	0	1	0	0	0
Louisiana	11/09/18							DNP										
Georgia Tech	11/13/18							DNP										
vs. Louisville	11/21/18							DNP										
vs. #2 Kansas	11/23/18							DNP										
Eastern Kentucky	11/28/18		2	1-2	.500	1-2	.500	0-0	.000	0	0	0	0	0	1	0	0	3
Texas A&M-CC	12/2/18		2	0-0	.000	0-0	.000	0-0	.000	0	0	0	0	0	0	0	0	0
vs. #1 Gonzaga	12/9/18							DNP										
at Memphis	12/15/18							DNP										
Samford	12/19/18							DNP										
Wake Forest	12/22/18							DNP										
Tennessee Tech	12/29/18		4	0-2	.000	0-1	.000	0-0	.000	0	1	1	1	1	0	0	0	0
Georgia	1/5/19		2	0-0	.000	0-0	.000	0-0	.000	0	0	0	0	0	1	0	0	0
at Missouri	1/8/19							DNP										
at Florida	1/12/19							DNP										
Arkansas	1/15/19							DNP										
Alabama	1/19/19							DNP										
at Vanderbilt	1/23/19							DNP										
West Virginia	1/26/19							DNP										
at South Carolina	1/29/19							DNP										
at Texas A&M	2/2/19							DNP										
Missouri	2/5/19							DNP										
Florida	2/9/19							DNP										
South Carolina	2/13/19							DNP										
at #5 Kentucky	2/16/19							DNP										
Vanderbilt	2/19/19							DNP										
at #13 LSU	2/23/19							DNP										
at Ole Miss	2/27/19							DNP										
#4 Kentucky	3/2/19							DNP										
Mississippi State	3/5/19							DNP										
at Auburn	3/9/19							DNP										
vs. Mississippi Stat								DNP										
vs. #4 Kentucky	3/16/19																	



	GP-GS	Min	Avg	FG-A	Pct	3FG-A	Pct	FT-A	Pct	Off-Def-Rebs	Avg	PF-FO	Ast	TO	Blk	Stl	Pts	Avg
2016-17								REDSHII	RT									
2017-18	2-0	5	2.5	0-0	.000	0-0	.000	0-0	.000	0-0-0	0.0	0-0	0	0	0	0	0	0.0
2018-19	5-0	12	2.4	1-4	.250	1-3	.333	0-0	.000	0-1-1	0.2	2-0	1	3	0	0	3	0.6
TOTAL	7-0	17	2.4	1-4	.250	1-3	.333	0-0	.000	0-1-1	0.1	2-0	1	3	0	0	3	0.4

10 JOHN FULKERSON



RS-SO Forward | 6-9 | 197 | Recreation and Sport Management Kingsport, Tennessee | The Christ School (N.C.)



SEASON/CAREER BESTS

POINTS

Season 15 vs. Tennessee Tech (12/29/18) Career Same

career same

REBOUNDS Season 8 vs. Eastern Kentucky (11/28/18) Career 10 vs. Oregon (11/22/16)

ASSISTS

Season 3 vs. Louisiana (11/9/18) Career 5 vs. Presbyterian (11/10/17)

BLOCKS

Season 2 (6x), last vs. South Carolina (2/13/19) Career 5 vs. Oregon (11/22/16)

STEALS

Season 3 (2x), last vs. Mississippi State (3/5/19) Career 3 (3x), last vs. Mississippi State (3/5/19)

MINUTES

Season 20 at Memphis (12/15/18) Career 37 vs. Oregon (11/22/16)

FIELD GOALS MADE

Season 6 vs. Tennessee Tech (12/29/18) Career Same

FIELD GOALS ATTEMPTED

Season 7 vs. Tennessee Tech (12/29/18) Career 9 vs. Georgia Tech (12/3/16)

3-PT. FIELD GOALS MADE

Season -Career -

3-PT. FIELD GOALS ATTEMPTED

Season -Career -

FREE THROWS MADE

Season 3 (6x), last vs. Florida (2/9/19) Career 8 vs. Oregon (11/22/16)

FREE THROWS ATTEMPTED

Season 6 vs. Gonzaga (12/9/18) Career 12 vs. Oregon (11/22/16)

@FULKERSON_JOHN

- Described by associate head coach Rob Lanier as the team's "X-Factor" this season
- Tallied with six points and three rebounds in 19 minutes of action UT's win at Ole Miss (2/27)
- Had two highlight-reel dunks to go along with six points in win vs. South Carolina (2/13)
- Filled the box score with seven points, four rebounds, three steals, two assists and two blocks and a steal UT's win vs. Arkansas (1/15)
- Dropped a career-high 15 points, four rebounds, two blocks and two steals vs. Tennessee Tech (12/29)
- Recorded five points, five rebounds and two blocks in 14 minutes of action in UT's win over No. 1 Gonzaga (12/9)
- Brings a high level of energy off the bench, though he does has seven career starts under his belt
- Appeared in each of UT's first 10 games as a true freshman, but suffered a dislocated right elbow and fractured right wrist against Lipscomb (12/15/16), which sidelined him for the remainder of the 2016-17 season
- One of four left-handers on the team (along with D.J. Burns, Jalen Johnson and Yves Pons)
- Blocked 113 shots as a senior at The Christ School, breaking current Milwaukee Bucks center Marshall Plumlee's single-season school record

2018-19 GAME-BY-GAME STATS

OPPONENT	DATE	St	MIN	FG-FGA	PCT	3FG-FGA	PCT	FT-FTA	PCT	OFF	DEF	TOT	PF	Α	T/O	BLK	STL	PTS
Lenoir-Rhyne	11/06/18		18	3-3	1.000	0-0	.000	0-1	.000	1	4	5	1	2	2	0	2	6
Louisiana	11/09/18		18	2-2	1.000	0-0	.000	1-2	.500	1	1	2	1	3	0	0	0	5
Georgia Tech	11/13/18		16	0-2	.000	0-0	.000	1-2	.500	2	4	6	1	1	0	2	2	1
vs. Louisville	11/21/18		11	4-4	1.000	0-0	.000	3-4	.750	0	1	1	3	0	0	0	0	11
vs. #2 Kansas	11/23/18		8	0-1	.000	0-0	.000	0-0	.000	1	1	2	4	2	3	0	0	0
Eastern Kentucky	11/28/18		14	1-2	.500	0-0	.000	0-0	.000	5	3	8	3	2	0	0	1	2
Texas A&M-CC	12/2/18		9	1-2	.500	0-0	.000	0-0	.000	1	1	2	1	0	1	1	0	2
vs. #1 Gonzaga	12/9/18		14	1-2	.500	0-0	.000	3-6	.500	2	3	5	0	0	0	2	0	5
at Memphis	12/15/18		20	1-2	.500	0-0	.000	3-4	.750	3	3	6	2	2	1	2	1	5
Samford	12/19/18							INJ										
Wake Forest	12/22/18		9	0-2	.000	0-0	.000	0-0	.000	1	0	1	3	1	0	0	0	0
Tennessee Tech	12/29/18		19	6-7	.857	0-0	.000	3-4	.750	1	3	4	3	1	3	2	2	15
Georgia	1/5/19		6	0-1	.000	0-0	.000	0-0	.000	0	0	0	4	2	0	1	0	0
at Missouri	1/8/19		11	2-2	1.000	0-0	.000	0-0	.000	0	1	1	3	0	0	1	0	4
at Florida	1/12/19		9	1-1	1.000	0-0	.000	0-0	.000	1	0	1	2	0	0	0	0	2
Arkansas	1/15/19		17	2-4	.500	0-0	.000	3-4	.750	1	3	4	2	2	2	2	3	7
Alabama	1/19/19		7	0-2	.000	0-0	.000	0-0	.000	0	2	2	2	0	1	0	1	0
at Vanderbilt	1/23/19		7	0-0	.000	0-0	.000	0-0	.000	0	0	0	2	0	0	0	0	0
West Virginia	1/26/19		12	0-1	.000	0-0	.000	1-2	.500	0	2	2	3	0	0	0	0	1
at South Carolina	1/29/19		15	3-4	.750	0-0	.000	0-0	.000	2	1	3	2	0	1	1	0	6
at Texas A&M	2/2/19		5	0-1	.000	0-0	.000	0-0	.000	0	2	2	1	0	1	0	0	0
Missouri	2/5/19		10	0-1	.000	0-0	.000	2-2	1.000	1	1	2	1	0	0	0	0	2
Florida	2/9/19		11	1-2	.500	0-0	.000	3-4	.750	0	0	0	2	0	0	1	0	5
South Carolina	2/13/19		9	2-2	1.000	0-0	.000	2-2	1.000	1	2	3	1	1	0	2	1	6
at #5 Kentucky	2/16/19		9	1-1	1.000	0-0	.000	1-2	.500	0	2	2	1	0	0	1	0	3
Vanderbilt	2/19/19		13	1-2	.500	0-0	.000	0-0	.000	1	2	3	2	0	0	1	0	2
at #13 LSU	2/23/19		16	1-2	.500	0-0	.000	0-0	.000	1	3	4	0	1	0	0	0	2
at Ole Miss	2/27/19		19	2-4	.500	0-0	.000	2-2	1.000	2	1	3	2	1	1	0	0	6
#4 Kentucky	3/2/19		16	0-1	.000	0-0	.000	0-0	.000	1	1	2	2	1	0	1	0	0
Mississippi State	3/5/19		14	1-1	1.000	0-0	.000	0-0	.000	2	1	3	2	0	1	1	3	2
at Auburn	3/9/19		7	0-1	.000	0-0	.000	0-0	.000	0	1	1	1	0	1	0	0	0
vs. Mississippi State	3/15/19		10	1-2	.500	0-0	.000	0-0	.000	2	1	3	0	0	1	1	1	2
vs. #4 Kentucky	3/16/19																	

PRODUCTION TRACKER

	Last Season	This Season	Career
Scored 5+ Points	2	11	17
Scored 10+ Points	-	2	4
Led the Vols in Scoring	-	-	-
Had 5+ Rebounds	2	5	11
Had 10+ Rebounds	-	-	1
Led the Vols in Rebounds	-	-	3
Had Multiple Assists	3	7	13
Had Multiple Steals	3	5	12
Had Multiple Blocks	1	6	9
Led the Vols in Blocks	3	5	10
Had a Positive Assist/TO Ratio	5	8	18




	GP-GS	Min	Avg	FG-A	Pct	3FG-A	Pct	FT-A	Pct	Off-Def-Rebs	Avg	PF-FO	Ast	то	Blk	Stl	Pts	Avg
2016-17	10-6	160	16.0	17-30	.567	0-0	.000	13-20	.650	14-32-46	4.6	23-0	10	8	9	11	47	4.7
2017-18	30-1	279	9.3	18-42	.429	0-0	.000	16-22	.727	18-31-49	1.6	36-0	16	22	9	16	52	1.7
2018-19	31-0	379	12.2	37-64	.578	0-0	.000	28-41	.683	33-50-83	2.7	57-0	22	19	22	17	102	3.3
TOTAL	71-7	818	11.5	72-136	.529	0-0	.000	57-83	.687	65-113-178	2.5	116-0	48	49	40	44	201	2.8

34 BROCK JANCEK



FR Forward | 6-8 | 212 | Engineering Knoxville, Tennessee | Knoxville Catholic High School



@BROCKJANCEK

- Appeared in six games this season
- Recorded a rebound and a block in win over Georgia (1/5)
- Graduated from Knoxville Catholic High School, where he earned TSWA All-State honors as a senior after averaging 21.0 points and eight rebounds per game
- His father was the Tennessee football program's defensive coordinator from 2013-15 and now holds the same title at Colorado State
- His older brother, Zac, is a senior quarterback on the Tennessee football team; he also has a younger brother who plays quarterback
- One of four walk-ons on the team, along with seniors Lucas Campbell and Brad Woodson and redshirt sophomore Jacob Fleschman

ST MIN EG-EGA PCT 3EG-EGA PCT ET-ETA PCT OFF DEF TOT PE A T/O RIK STI PTS

SEASON/CAREER BESTS

POINTS

Season -

Career -

REBOUNDS

Season 1 (2x), last vs. Georgia (1/5/19) Career Same

ASSISTS

Season -

Career -

BLOCKS

Season 1 vs. Georgia (1/5/19) Career Same

STEALS

Season -Career -

MINUTES

Season 2 (3x), last vs. Georgia (1/5/19)

Career Same

FIELD GOALS MADE

Season -Career -

FIELD GOALS ATTEMPTED Season 1 (3x), last vs. Arkansas (1/15/19)

Career Same

3-PT. FIELD GOALS MADE

Season -

3-PT. FIELD GOALS ATTEMPTED

Season -

Career -

FREE THROWS MADE

Career -

FREE THROWS ATTEMPTED

Season -

Career -

2018-19 GAME-BY-GAME STATS

OPPONENT

OPPONENT	DAIL	Sτ	MIN	FG-FGA	PCI	3FG-FGA	PCI	FI-FIA	PCI	OFF	DEF	101	PF	Α	1/0	RLK	SIL	PIS
Lenoir-Rhyne	11/06/18		2	0-1	.000	0-0	.000	0-0	.000	0	0	0	0	0	0	0	0	0
Louisiana	11/09/18							DNP										
Georgia Tech	11/13/18							DNP										
vs. Louisville	11/21/18							DNP										
vs. #2 Kansas	11/23/18							DNP										
Eastern Kentucky	11/28/18		1	0-0	.000	0-0	.000	0-0	.000	0	0	0	0	0	0	0	0	0
Texas A&M-CC	12/2/18		1	0-0	.000	0-0	.000	0-0	.000	0	0	0	0	0	0	0	0	0
vs. #1 Gonzaga	12/9/18							DNP										
at Memphis	12/15/18							DNP										
Samford	12/19/18							DNP										
Wake Forest	12/22/18							DNP										
Tennessee Tech	12/29/18		2	0-1	.000	0-0	.000	0-0	.000	0	1	1	0	0	0	0	0	0
Georgia	1/5/19		2	0-0	.000	0-0	.000	0-0	.000	0	1	1	0	0	0	1	0	0
at Missouri	1/8/19							DNP										
at Florida	1/12/19							DNP										
Arkansas	1/15/19		1	0-1	.000	0-0	.000	0-0	.000	0	0	0	0	0	0	0	0	0
Alabama	1/19/19							DNP										
at Vanderbilt	1/23/19							DNP										
West Virginia	1/26/19							DNP										
at South Carolina	1/29/19							DNP										
at Texas A&M	2/2/19							DNP										
Missouri	2/5/19							DNP										
Florida	2/9/19							DNP										
South Carolina	2/13/19							DNP										
at #5 Kentucky	2/16/19							DNP										
Vanderbilt	2/19/19							DNP										
at #13 LSU	2/23/19							DNP										
at Ole Miss	2/27/19							DNP										
#4 Kentucky	3/2/19							DNP										
Mississippi State	3/5/19							DNP										
at Auburn	3/9/19							DNP										_
vs. Mississippi State	e 3/15/19							DNP										
vs. #4 Kentucky	3/16/19																	



	GP-GS	Min	Avg	FG-A	Pct	3FG-A	Pct	FT-A	Pct	Off-Def-Rebs	Avg	PF-FO	Ast	то	Blk	Stl	Pts	Avg
2018-19	6-0	9	1.5	0-3	.000	0-0	.000	0-0	.000	0-2-2	0.3	0-0	0	0	1	0	0	0.0
TOTAL	6-0	9	15	0-3	000	0-0	000	0-0	000	0-2-2	0.3	0-0	0	0	1	0		0.0

13 Jalen Johnson



RS-SO Guard | 6-6 | 187 | Communication Studies Durham, North Carolina | Wesleyan Christian Academy



- Knocked down a 3-pointer in eight games this season; 9 of his 14 baskets have come from beyond the arc this season
- Converted a four-point play in UT's victory over South Carolina (2/13) at home
- Gave the Vols solid minutes off the bench in win at South Carolina (1/29); had two points and a rebound in 14 minutes of play
- Posted six points on two 3-pointers and recorded a pair of assists vs. Wake Forest (12/22)
- Matched his career high in scoring with six points on a pair of threes in UT's win vs. Texas A&M-CC (12/2)
- Posted a solid performance off the bench in win vs. EKU (11/28), with four points and a career-high three rebounds
- Saw four minutes of action in UT's win vs. Louisiana (11/9) after missing the opener due to an injury
- Appeared in 13 games off the bench, including eight SEC matchups, after redshirting during the 2016-17 season
- Accurate shooter along the perimeter who also boasts elite athleticism and jumping ability
- Helped lead Wesleyan Christian Academy to two North Carolina state championships during his prep career
- One of four left-handers on the team (along with D.J. Burns, John Fulkerson and Yves Pons)
- Both his parents were Division I track athletes (mother, Nikki Berry, at UNC; father, Brian Johnson, at ECU)

SEASON/CAREER BESTS

POINTS

Season 6 vs. Wake Forest (12/22/18) Career 6 (3x), last vs. Wake Forest (12/22/18)

REBOUNDS

Season 3 (2x), last vs. Samford (12/19/18) Career Same

ASSISTS

Season 2 (3x), last vs. Florida (2/9/19) Career 2 (4x), last vs. Florida (2/9/19)

BLOCKS

Season 1 vs. Missouri (2/5/19) Career 1 (3x), last vs. Missouri (2/5/19)

STEALS

Season 1(2x), last vs. Mississippi State (3/5/19) Career 1(4x), last vs. Mississippi State (3/5/19)

MINUTES

Season 14 at South Carolina (1/29/19) Career 17 at Alabama (2/10/18)

FIELD GOALS MADE

Season 2 (2x), last vs. Wake Forest (12/22/18) Career 2 (3x), last vs. Wake Forest (12/22/18)

FIELD GOALS ATTEMPTED

Season 4 (2x), last vs. Mississippi State (3/5/19) Career Same

3-PT. FIELD GOALS MADE

Season 2 (2x), last vs. Wake Forest (12/22/18) Career 2 (3x), last vs. Wake Forest (12/22/18)

3-PT. FIELD GOALS ATTEMPTED

Season 3 (2x), last vs. Mississippi State (3/5/19) Career 3 (3x), last vs. Mississippi State (3/5/19)

FREE THROWS MADE

Season 1 (2x), last vs. South Carolina (2/13/19) Career 1 (3x), last vs. South Carolina (2/13/19)

FREE THROWS ATTEMPTED

Season 2 (2x), last vs. Eastern Kentucky (11/28/18) Career Same

2018-19 GAME-BY-GAME STATS

OPPONENT	DATE	St	MIN	FG-FGA	PCT	3FG-FGA	PCT	FT-FTA	PCT	OFF	DEF	TOT	PF	Α	T/O	BLK	STL	PTS
Lenoir-Rhyne	11/06/18							INJ										
Louisiana	11/09/18		4	1-1	1.000	0-0	.000	0-0	.000	1	1	2	1	0	0	0	0	2
Georgia Tech	11/13/18		4	1-1	1.000	1-1	1.000	0-0	.000	0	1	1	1	0	1	0	0	3
vs. Louisville	11/21/18							DNP										
vs. #2 Kansas	11/23/18							DNP										
Eastern Kentucky	11/28/18		9	1-1	1.000	1-1	1.000	1-2	.500	1	2	3	1	0	0	0	0	4
Texas A&M-CC	12/2/18		10	2-3	.667	2-3	.667	0-0	.000	0	0	0	0	0	0	0	0	6
vs. #1 Gonzaga	12/9/18		7	0-1	.000	0-1	.000	0-0	.000	0	0	0	1	0	0	0	0	0
at Memphis	12/15/18		7	1-2	.500	1-2	.500	0-0	.000	0	0	0	1	0	0	0	1	3
Samford	12/19/18		12	0-1	.000	0-1	.000	0-0	.000	1	2	3	1	0	0	0	0	0
Wake Forest	12/22/18		9	2-3	.667	2-3	.667	0-0	.000	0	1	1	1	2	0	0	0	6
Tennessee Tech	12/29/18		11	0-0	.000	0-0	.000	0-0	.000	0	2	2	2	1	0	0	0	0
Georgia	1/5/19		11	1-4	.250	0-1	.000	0-0	.000	1	1	2	2	2	1	0	0	2
at Missouri	1/8/19							DNP										
at Florida	1/12/19							DNP										
Arkansas	1/15/19		2	0-0	.000	0-0	.000	0-0	.000	0	0	0	0	0	0	0	0	0
Alabama	1/19/19							DNP										
at Vanderbilt	1/23/19							DNP										
West Virginia	1/26/19		2	0-2	.000	0-0	.000	0-0	.000	0	0	0	0	0	0	0	0	0
at South Carolina	1/29/19		14	1-1	1.000	0-0	.000	0-0	.000	0	1	1	2	0	0	0	0	2
at Texas A&M	2/2/19		3	0-0	.000	0-0	.000	0-0	.000	0	0	0	0	0	1	0	0	0
Missouri	2/5/19		2	0-1	.000	0-1	.000	0-0	.000	0	0	0	0	0	0	1	0	0
Florida	2/9/19		9	0-0	.000	0-0	.000	0-0	.000	0	0	0	1	2	0	0	0	0
South Carolina	2/13/19		7	1-1	1.000	1-1	1.000	1-1	1.000	1	0	1	0	1	0	0	0	4
at #5 Kentucky	2/16/19		2	0-1	.000	0-1	.000	0-0	.000	0	0	0	0	0	0	0	0	0
Vanderbilt	2/19/19		4	1-1	1.000	0-0	.000	0-0	.000	1	1	2	0	0	1	0	0	2
at #13 LSU	2/23/19							DNP										
at Ole Miss	2/27/19		2	0-0	.000	0-0	.000	0-0	.000	0	0	0	0	0	0	0	0	0
#4 Kentucky	3/2/19							DNP										
Mississippi State	3/5/19		7	2-4	.500	1-3	.333	0-0	.000	1	0	1	0	0	0	0	1	5
at Auburn	3/9/19		4	0-0	.000	0-0	.000	0-0	.000	0	0	0	1	0	1	0	0	0
vs. Mississippi Stat	e 3/15/19		4	0-0	.000	0-0	.000	0-0	.000	0	0	0	0	0	1	0	0	0
vs. #4 Kentucky	3/16/19																	

PRODUCTION TRACKER

	Last Season	This Season	Career
Scored 5+ Points	1	3	4
Scored 10+ Points	-	-	-
Had Multiple Assists	1	3	4
Led the Vols in Assists	-	-	-
Had Multiple Steals	-	-	-
Had 3+ Steals	-	-	-
Led the Vols in Steals	1	1	2
Had Multiple Blocks	-	-	-
Made Multiple 3-Pointers	1	2	3
Had a Positive Assist/TO Ratio	2	5	7
Had Multiple Dunks	-	-	-



	GP-GS	Min	Avg	FG-A	Pct	3FG-A	Pct	FT-A	Pct	Off-Def-Rebs	Avg	PF-FO	Ast	то	Blk	Stl	Pts	Avg
2016-17									REDSHI	RT								
2017-18	13-0	66	5.1	6-11	.545	3-6	.500	1-2	.500	3-7-10	8.0	0-0	5	2	2	2	16	1.2
2018-19	23-0	146	6.3	14-28	.500	9-19	.474	2-3	.667	7-12-19	8.0	15-0	8	6	1	2	39	1.7
TOTAL	36-0	212	5.9	20-39	.513	12-25	.480	3-5	.600	10-19-29	0.8	15-0	13	8	3	4	55	1.5

33 ZACH KENT



RS-FR Forward | 6-11 | 225 | Communication Studies Magnolia, Delaware | Blair Academy (N.J.)



SEASON/CAREER BESTS

POINTS

Season -

Career 4 vs. Presbyterian (11/10/17)

REBOUNDS

Season

Career 2 vs. Presbyterian (11/10/17)

ASSISTS

Season -

Career -

BLOCKS

Season -Career -

STEALS

Season -Career -

MINUTES

Season

Career 10 vs. Presbyterian (11/10/17)

FIELD GOALS MADE

Career 2 vs. Presbyterian (11/10/17)

FIELD GOALS ATTEMPTED

Career 5 vs. Presbyterian (11/10/17)

3-PT. FIELD GOALS MADE

Season -

Career -

3-PT. FIELD GOALS ATTEMPTED

Season -

Career 1 vs. Presbyterian (11/10/17)

FREE THROWS MADE

Career -

FREE THROWS ATTEMPTED

Season -

Career -

- Was trending toward cracking the rotation during the preseason but had to undergo an arthroscopic procedure on his left knee on Oct. 5 and is currently rehabbing
- Appeared in two games last season and was granted a redshirt
- Has great touch for a player his size and is comfortable shooting from the perimeter
- Kent and three of his fellow Blair Academy seniors signed Division I NLIs; the school has produced several high-profile basketball alums, including Luol Deng, Charlie Villanueva and Royal Ivey, who played for Barnes at Texas before embarking on a career in the NBA
- Kent is the first Delaware native ever to suit up for the Vols
- Enjoys photography as a hobby

2018-19 GAME-BY-GAME STATS

OPPONENT	DATE	St	MIN	FG-FGA	PCT	3FG-FGA	PCT	FT-FTA	PCT	OFF D	EF TOT	PF	Α	T/O	BLK	STL	PTS
Lenoir-Rhyne	11/06/18							INJ									
Louisiana	11/09/18							INJ									
Georgia Tech	11/13/18							INJ									
vs. Louisville	11/21/18							INJ									
vs. #2 Kansas	11/23/18							INJ									
Eastern Kentucky	11/28/18							INJ									
Texas A&M-CC	12/2/18							INJ									
vs. #1 Gonzaga	12/9/18							INJ									
at Memphis	12/15/18							INJ									
Samford	12/19/18							INJ									
Wake Forest	12/22/18							INJ									
Tennessee Tech	12/29/18							INJ									
Georgia	1/5/19							INJ									
at Missouri	1/8/19							INJ									
at Florida	1/12/19							INJ									
Arkansas	1/15/19							INJ									
Alabama	1/19/19							INJ									
at Vanderbilt	1/23/19							INJ									
West Virginia	1/26/19							INJ									
at South Carolina	1/29/19							INJ									
at Texas A&M	2/2/19							DNP									
Missouri	2/5/19							DNP									
Florida	2/9/19							DNP									
South Carolina	2/13/19							DNP									
at #5 Kentucky	2/16/19							DNP									
Vanderbilt	2/19/19							DNP									
at #13 LSU	2/23/19							DNP									
at Ole Miss	2/27/19							DNP									
#4 Kentucky	3/2/19							DNP									
Mississippi State	3/5/19							DNP									
at Auburn	3/9/19							DNP									
vs. Mississippi Stat	e 3/15/19							DNP									
vs. #4 Kentucky	3/16/19																

	Last Season	This Season	Career
Scored 5+ Points	-	-	-
Scored 10+ Points	-	-	-
Had 5+ Rebounds	-	-	-
Had 10+ Rebounds	-	-	-
Had Multiple Blocks	-	-	-
Led the Vols in Blocks	-	-	-
Had Multiple Assists	-	-	-
Made Multiple 3-Pointers	-	-	-
Had a Positive Assist/TO Ratio) -	-	-
Had Multiple Dunks	-	-	-



CAREER STATS

	GP-GS	Min	Avg	FG-A	Pct	3FG-A	Pct	FT-A	Pct	Off-Def-Rebs	Avg	PF-FO	Ast	то	Blk	Stl	Pts	Avg
2017-18	2-0	13	6.5	2-6	.333	0-1	.000	0-0	.000	1-2-3	1.5	1-0	0	0	0	0	4	2.0
2018-10																		

TOTAL

35 YVES PONS



SO Guard/Forward | 6-6 | 209 | Recreation and Sport Management Fuveau, France | INSEP Academy



SEASON/CAREER BESTS

POINTS

Season 10 vs. Eastern Kentucky (11/28/18)

Career Same

REBOUNDS

Season 9 vs. Samford (12/19/18)

Career Same

ASSISTS

Season 4 vs. Samford (12/19/18)

Career Same

BLOCKS

Season 3 vs. Lenoir-Rhyne (11/6/18)

Career Same

STEALS

Season 1 (8x), last at Florida (1/12/19)

Career 2 vs. Mercer (11/29/17)

MINUTES

Season 32 vs. Samford (12/19/18)

Career Same

FIELD GOALS MADE

Season 4 vs. Eastern Kentucky (11/28/18)

Career Same

FIELD GOALS ATTEMPTED

Season 7 vs. Gonzaga (12/9/18)

Career Same

3-PT. FIELD GOALS MADE

Season 2 vs. Eastern Kentucky (11/28/18)

Career Same

3-PT. FIELD GOALS ATTEMPTED

Season 3 (3x), last at Florida (1/12/19)

Career Same

FREE THROWS MADE

Season 2 vs. Tennessee (12/29/18)

Career Same

FREE THROWS ATTEMPTED

Season 3 (3x), last vs. Tennessee Tech (12/29/18)

Career Same

@AIRPONS

Name Pronounced: EEV PAHNS

- Arguably the most athletically gifted player on Tennessee's roster; Impressive physical specimen never took part in an organized weightlifting or strength training program before enrolling at UT
- 15 of his 32 field goals this season have been dunks
- Stepped up with 7 points, 6 rebounds and 1 block in UT's win vs. No. 1 Gonzaga (12/9) in his third career start
- Dropped a career-high 10 points on 4-of-5 shooting to go along with five boards and a pair of blocks in his first career start vs. Eastern Kentucky (11/28)
- Earned a spot on SportCenter's Top 10 plays (No. 4) after an incredible two-handed block vs. EKU's Nick Mayo
- One of four left-handers on the team (along with D.J. Burns, John Fulkerson and Jalen Johnson)
- Completed a practicum with UT's Fan Experience Department during the fall semester
- Was born in Port-au-Prince, Haiti, and moved to France after being adopted at an early age (4-years-old)
- Attended the INSEP (National Institute of Sport and Physical Education) Academy in Paris; other notable INSEP basketball alums include Boris Diaw, Tony Parker and Ronny Turiaf
- He is UT's first-ever men's basketball player from France and just the eighth international player in program history

2018-19 GAME-BY-GAME STATS

OPPONENT	DATE	St	MIN	FG-FGA	PCT	3FG-FGA	PCT	FT-FTA	PCT	OFF	DEF	TOT	PF	Α	T/O	BLK	STL	PTS
Lenoir-Rhyne	11/06/18		21	3-4	.750	0-0	.000	1-3	.333	3	2	5	2	1	1	3	1	7
Louisiana	11/09/18		18	2-3	.667	0-1	.000	0-0	.000	1	6	7	4	1	0	1	1	4
Georgia Tech	11/13/18		10	0-1	.000	0-1	.000	0-0	.000	0	0	0	3	0	0	0	1	0
vs. Louisville	11/21/18		12	1-2	.500	0-1	.000	0-2	.000	1	3	4	1	1	0	0	1	2
vs. #2 Kansas	11/23/18		12	1-2	.500	0-1	.000	0-0	.000	0	1	1	0	0	0	0	0	2
Eastern Kentucky	11/28/18	g	22	4-5	.800	2-3	.667	0-3	.000	3	2	5	1	1	1	2	0	10
Texas A&M-CC	12/2/18	g	16	1-2	.500	0-1	.000	0-0	.000	0	0	0	1	0	5	0	1	2
vs. #1 Gonzaga	12/9/18	g	25	3-7	.429	1-3	.333	0-0	.000	2	4	6	2	1	1	1	1	7
at Memphis	12/15/18	g	11	3-5	.600	1-3	.333	0-0	.000	0	1	1	4	1	1	0	0	7
Samford	12/19/18	g	32	2-4	.500	0-1	.000	0-0	.000	2	7	9	3	4	1	1	1	4
Wake Forest	12/22/18	g	22	0-1	.000	0-0	.000	0-0	.000	0	1	1	3	2	1	0	0	0
Tennessee Tech	12/29/18	g	24	3-3	1.000	0-0	.000	2-3	.667	1	3	4	3	1	1	1	1	8
Georgia	1/5/19	g	20	0-1	.000	0-0	.000	0-0	.000	0	0	0	2	1	1	2	0	0
at Missouri	1/8/19	g	9	1-2	.500	1-1	1.000	0-0	.000	0	0	0	1	0	1	0	0	3
at Florida	1/12/19	g	10	1-3	.333	1-3	.333	0-0	.000	0	1	1	1	1	0	0	1	3
Arkansas	1/15/19	g	21	0-2	.000	0-2	.000	1-2	.500	1	1	2	0	0	0	0	0	1
Alabama	1/19/19	g	14	2-2	1.000	0-0	.000	0-0	.000	2	1	3	1	0	1	1	0	4
at Vanderbilt	1/23/19	g	14	0-1	.000	0-1	.000	0-0	.000	0	2	2	1	0	2	0	0	0
West Virginia	1/26/19		10	0-0	.000	0-0	.000	0-0	.000	0	0	0	2	0	0	0	0	0
at South Carolina	1/29/19		10	0-2	.000	0-1	.000	0-0	.000	0	0	0	0	0	1	0	0	0
at Texas A&M	2/2/19		5	0-0	.000	0-0	.000	0-0	.000	0	0	0	1	0	0	0	0	0
Missouri	2/5/19		7	2-2	1.000	0-0	.000	2-2	1.000	0	1	1	0	2	0	1	0	6
Florida	2/9/19							INJ										
South Carolina	2/13/19		3	0-0	.000	0-0	.000	0-0	.000	0	0	0	0	0	0	0	0	0
at #5 Kentucky	2/16/19		6	1-1	1.000	1-1	1.000	0-0	.000	0	0	0	0	0	0	0	0	3
Vanderbilt	2/19/19		9	0-2	.000	0-1	.000	0-0	.000	0	3	3	2	0	0	1	0	0
at #13 LSU	2/23/19		6	1-1	1.000	0-0	.000	0-0	.000	1	0	1	1	0	1	0	0	2
at Ole Miss	2/27/19		2	1-1	1.000	0-0	.000	0-0	.000	0	0	0	1	0	1	0	0	2
#4 Kentucky	3/2/19		6	0-1	.000	0-0	.000	0-0	.000	0	3	3	1	0	0	0	0	0
Mississippi State	3/5/19		2	0-0	.000	0-0	.000	0-0	.000	0	1	1	0	0	0	0	0	0
at Auburn	3/9/19							DNP										
vs. Mississippi Stat			10	0-1	.000	0-0	.000	0-0	.000	0	0	0	0	0	0	0	0	0
vs. #4 Kentucky	3/16/19																	

Last Season	This Season	Career
-	6	6
-	1	1
-	5	5
-	3	3
-	1	1
-	1	1
1	-	1
2	1	3
3	6	9
1	4	5
	- - - - - 1 2	- 3 - 1 - 1 1 - 2



	GP-GS	Min	Avg	FG-A	Pct	3FG-A	Pct	FT-A	Pct	Off-Def-Rebs	Avg	PF-FO	Ast	то	Blk	Stl	Pts	Avg
2017-18	24-0	124	5.2	7-14	.500	2-3	.667	1-2	.500	4-11-15	0.6	17-0	5	5	2	3	17	0.7
2018-19	30-13	389	13.0	32-61	.525	7-25	.280	6-15	.400	17-43-60	2.0	41-0	17	20	14	9	77	2.6
TOTAL	54-13	513	9.5	39-75	.520	9-28	.321	7-17	.412	21-54-75	1.4	58-0	22	25	16	12	94	1.7

ADMIRAL SCHOFIELD



SR Guard | 6-6 | 241 | Africana Studies Zion, Illinois | Zion-Benton Township High School



SEASON/CAREER BESTS

POINTS

Season 30 vs. Gonzaga (12/9/18)

Career Same

REBOUNDS

Season 11 (2x), last vs. Alabama (1/19/19)

Career 13 vs. Furman (12/20/17)

Season 7 vs. Louisiana (11/9/18) Career 9 vs. Wright State (3/15/18)

BLOCKS

Season 3 vs. Tennessee Tech (12/29/18)

Career Same

STEALS

Season 4 (2x), last vs. Samford (12/19/18) Career 4 (3x), last vs. Samford (12/19/18)

Season 39 at LSU (2/23/19)

Career Same

FIELD GOALS MADE

Season 12 vs. Gonzaga (12/9/18)

Career Same

FIELD GOALS ATTEMPTED

Season 22 (3x), last at LSU (2/23/19)

Career Same

3-PT. FIELD GOALS MADE

Season 6 vs. Gonzaga (12/9/18)

Career Same

3-PT. FIELD GOALS ATTEMPTED

Season 10 vs. Gonzaga (12/9/18)

Career 11 vs. Presbyterian (12/6/16)

FREE THROWS MADE

Season 9 at Memphis (12/15/18) Career 13 vs. Auburn (1/2/18)

FREE THROWS ATTEMPTED

Season 9 at Memphis (12/15/18) Career 13 vs. Auburn (1/2/18)

First Team All-SEC (Coaches) | Second Team All-SEC (AP) | Julius Erving Small Forward of the Year Finalist (Top 5) ADMIRALELITE15

- Ranks fifth in the SEC in scoring (16.4 ppg) and field-goal percentage (.484); Leads team with 61 3-pointers
- As a high-volume shooter, he's shot 50 percent or better from the floor 18 times this season, including vs. Gonzaga, at Memphis and 12 SEC games
- All-SEC honoree has scored 20 points in 17 games during his career, including nine times this season
- Averaging 20.4 points, 6.8 rebounds and 43-percent shooting per game against ranked opponents this season
- His 14 straight points against Arkansas (1/15) tied for fifth all time in UT history in consecutive points scored; finished with 17 points on 7-of-11 shooting and three 3-pointers
- Named Oscar Robertson National Player of the Week after dominant performance to defeat No. 1 Gonzaga (12/9); dropped a career-high 30 points and six 3-pointers, including the game-winner with 24 seconds left
- Went through the 2018 NBA Draft evaluation process (without hiring an agent) and took part in workouts for several NBA teams in April and May; he announced on May 29 that he planned to return to Tennessee for his senior season
- Stands alongside Lamonté Turner as the two Vols who spend the most time in the gym working on their game
- · His older brother, O'Brien Schofield, played college football at Wisconsin before playing seven seasons in the NFL

2018-19 GAME-BY-GAME STATS

OPPONENT	DATE	St	MIN	FG-FGA	PCT	3FG-FGA	PCT	FT-FTA	PCT	OFF	DEF	TOT	PF	Α	T/O	BLK	STL	PTS
Lenoir-Rhyne	11/06/18	g	30	6-12	.500	1-4	.250	0-0	.000	1	8	9	2	4	0	0	1	13
Louisiana	11/09/18	g	35	7-16	.438	1-4	.250	0-0	.000	0	7	7	2	7	4	0	0	15
Georgia Tech	11/13/18	g	36	3-13	.231	1-4	.250	1-4	.250	1	6	7	3	4	3	1	0	8
vs. Louisville	11/21/18	g	36	7-15	.467	4-8	.500	2-2	1.000	0	6	6	1	4	3	1	0	20
vs. #2 Kansas	11/23/18	g	31	9-22	.409	2-8	.250	1-3	.333	3	3	6	4	2	1	0	0	21
Eastern Kentucky	11/28/18	g	26	8-9	.889	2-2	1.000	2-3	.667	1	3	4	3	1	2	0	0	20
Texas A&M-CC	12/2/18	g	32	6-13	.462	2-6	.333	2-3	.667	0	3	3	0	2	0	0	4	16
vs. #1 Gonzaga	12/9/18	g	30	12-22	.545	6-10	.600	0-0	.000	4	2	6	4	1	2	0	1	30
at Memphis	12/15/18	g	36	8-12	.667	4-8	.500	9-9	1.000	2	9	11	1	2	5	1	1	29
Samford	12/19/18	g	38	8-13	.615	2-3	.667	0-0	.000	0	7	7	0	2	1	0	4	18
Wake Forest	12/22/18	g	29	6-14	.429	0-3	.000	0-0	.000	0	3	3	3	3	1	0	0	12
Tennessee Tech	12/29/18	g	29	7-8	.875	2-2	1.000	0-0	.000	1	2	3	0	1	1	3	1	16
Georgia	1/5/19	g	26	6-11	.545	3-4	.750	3-3	1.000	2	4	6	3	3	2	0	0	18
at Missouri	1/8/19	g	31	6-11	.545	1-3	.333	3-5	.600	1	8	9	3	4	5	0	2	16
at Florida	1/12/19	g	25	6-11	.545	2-5	.400	0-0	.000	0	8	8	4	2	2	1	0	14
Arkansas	1/15/19	g	24	7-11	.636	3-4	.750	0-0	.000	2	3	5	2	2	4	0	0	17
Alabama	1/19/19	g	34	4-17	.235	1-4	.250	3-3	1.000	2	9	11	3	4	1	0	2	12
at Vanderbilt	1/23/19	g	30	2-9	.222	0-6	.000	2-4	.500	0	4	4	4	0	1	0	2	6
West Virginia	1/26/19	g	31	5-16	.313	1-5	.200	3-4	.750	2	8	10	1	2	5	1	1	14
at South Carolina	1/29/19	g	36	9-17	.529	1-5	.200	5-5	1.000	2	7	9	3	4	2	2	1	24
at Texas A&M	2/2/19	g	24	7-14	.500	0-2	.000	0-0	.000	1	2	3	3	1	1	1	0	14
Missouri	2/5/19	g	32	5-10	.500	3-5	.600	0-0	.000	0	1	1	2	1	0	1	2	13
Florida	2/9/19	g	33	6-11	.545	1-2	.500	1-1	1.000	1	5	6	2	2	1	0	1	14
South Carolina	2/13/19	g	34	9-19	.474	2-4	.500	1-1	1.000	1	9	10	2	1	1	0	0	21
at #5 Kentucky	2/16/19	g	31	7-18	.389	1-6	.167	2-3	.667	2	4	6	5	0	1	0	0	17
Vanderbilt	2/19/19	g	30	5-12	.417	2-5	.400	0-0	.000	0	5	5	2	0	5	0	3	12
at #13 LSU	2/23/19	g	39	11-22	.500	3-7	.429	2-2	1.000	2	7	9	4	1	2	0	0	27
at Ole Miss	2/27/19	g	33	4-7	.571	2-3	.667	1-3	.333	1	5	6	3	1	2	1	1	11
#4 Kentucky	3/2/19	g	35	3-13	.231	0-6	.000	1-2	.500	1	6	7	3	1	0	2	1	7
Mississippi State	3/5/19	g	33	7-13	.538	3-4	.750	1-2	.500	0	4	4	1	1	3	1	0	18
at Auburn	3/9/19	g	25	4-9	.444	3-4	.750	2-2	1.000	2	1	3	5	0	2	0	0	13
vs. Mississippi State		g	31	9-12	.750	2-2	1.000	0-2	.000	1	6	7	2	2	0	1	0	20
vs. #4 Kentucky	3/16/19																	

PRODUCTION TRACKER

	Last Season	This Season	Career
Scored 10+ Points	31	29	83
Scored 15+ Points	13	18	43
Scored 20+ Points	7	9	17
Led the Vols in Scoring	7	10	20
Had 10+ Rebounds	4	4	10
Led the Vols in Rebounds	17	10	34
Had a Double-Double	4	4	9
Had Multiple Blocks	3	3	8
Led the Vols in Blocks	6	3	12
Made Multiple 3-Pointers	24	19	52
Made 3+ 3-Pointers	6	9	17
Had Multiple Dunks	2	5	8



	GP-GS	Min	Avg	FG-A	Pct	3FG-A	Pct	FT-A	Pct	Off-Def-Rebs	Avg	PF-FO	Ast	TO	Blk	Stl	Pts	Avg
2015-16	32-22	598	18.7	92-207	.444	25-83	.301	35-39	.897	43-86-129	4.0	88-2	29	22	10	12	244	7.6
2016-17	28-1	533	19.0	78-172	.453	21-54	.389	53-68	.779	26-98-124	4.4	65-2	21	32	5	9	230	8.2
2017-18	35-34	982	28.1	177-396	.447	64-162	.395	68-90	.756	56-168-224	6.4	102-5	52	63	15	34	486	13.9
2018-19	32-32	1005	31.4	209-432	.484	61-148	.412	47-66	.712	36-165-201	6.3	80-2	65	63	17	28	526	16.4
TOTAL	127-89	3118	24.6	556-120	7.461	171-447	.383	203-263	.772	161-517-678	5.3	335-11	167	180	47	83	1486	11.7

LAMONTÉ TURNER



RS-JR Guard | 6-2 | 195 | Communication Studies Florence, Alabama | IMG Academy (Fla.)



POINTS

Season 23 vs. West Virginia (1/26/19) Career 25 (2x), last at South Carolina (1/20/18)

REBOUNDS

Season 6 at Auburn (3/9/19) Career 9 vs. North Carolina (12/17/17))

Season 8 vs. Mississippi State (3/15/19) Career 9 vs. Wright State (3/15/18)

BLOCKS

Season 1 (2x), last Mississippi State (3/15/19) Career 1 (10x), last vs. Mississippi State (3/15/19)

STEALS

Season 4 vs. Mississippi State (3/15/19) Career 4 (2x), last Mississippi State (3/15/19)

MINUTES

Season 39 at LSU (2/23/19) Career Same

FIELD GOALS MADE

Season 8 (3x), last at Ole Miss (2/27/19) Career 8 (4x), last at Ole Miss (2/27/19)

FIELD GOALS ATTEMPTED

Season 13 (2x), last at Texas A&M (2/2/19) Career 15 at Ole Miss (1/17/17)

3-PT. FIELD GOALS MADE

Season 3 (8x), last vs. Vanderbilt (2/19/19) Career 7 vs. Presbyterian (12/6/16)

3-PT. FIELD GOALS ATTEMPTED

Season 9 (2x) last vs. Vanderbilt (2/19/19) Career 11 vs. Presbyterian (12/6/16)

FREE THROWS MADE

Season 6 vs. Arkansas (1/15/19) Career 13 vs. Auburn (1/2/18)

FREE THROWS ATTEMPTED

Season 6 (2x), last vs. West Virginia (1/26/19) Career 13 vs. Auburn (1/2/18)

@LTURN1

First name pronounced: luh-MAHN-tay

- 54 percent of his career field goals have been 3-pointers; has made multiple threes in 12 games this season
- Ranked third in the SEC in assist/turnover ratio (2.5) and ninth in assists per game (3.9) during league play
- One of five Vols on the team shooting above 75 percent from the free-throw line (.775)
- Dropped 17 points, including nine straight in the second half, to help lead the Vols to a win at Ole Miss (2/27)
- Posted a season-high 23 points on 8-of-10 shooting from the floor in start against West Virginia (1/26)
- Led the Vols in scoring against Arkansas (1/15) with 21 points behind 6-of-8 shooting and three 3-pointers
- · Part of a 10-man team of collegians who traveled to compete in the Czech Republic and Spain through Athletes in Action last summer
- 2018 SEC Co-Sixth Man of the Year led the Vols in 3-pointers made (70) and 3-point shooting percentage (.395) while finishing as the team's third-leading scorer (10.9 ppg)
- Stands alongside Admiral Schofield as the two Vols who spend the most time in the gym working on their game
- Joined teammates Jordan Bowden and Admiral Schofield as one of three Vols to make at least 50 3-pointers on the season (70); they became the first UT trio to accomplish that feat since the 1999-2000 season

2018-19 GAME-BY-GAME STATS

OPPONENT	DATE	St	MIN	FG-FGA	PCT	3FG-FGA	PCT	FT-FTA	PCT	OFF	DEF	TOT	PF	Α	T/O	BLK	STL	PTS
Lenoir-Rhyne	11/06/18							INJ										
Louisiana	11/09/18							INJ										
Georgia Tech	11/13/18							INJ										
vs. Louisville	11/21/18		25	4-10	.400	3-8	.375	2-4	.500	0	5	5	4	4	1	0	2	13
vs. #2 Kansas	11/23/18		27	3-13	.231	2-9	.222	2-2	1.000	0	3	3	3	3	0	0	1	10
Eastern Kentucky	11/28/18		19	2-11	.182	0-8	.000	3-4	.750	0	5	5	3	5	2	0	2	7
Texas A&M-CC	12/2/18							INJ										
vs. #1 Gonzaga	12/9/18							INJ										
at Memphis	12/15/18							INJ										
Samford	12/19/18							INJ										
Wake Forest	12/22/18							INJ										
Tennessee Tech	12/29/18							INJ										
Georgia	1/5/19		15	2-5	.400	0-3	.000	2-2	1.000	0	1	1	4	2	0	0	1	6
at Missouri	1/8/19		29	3-5	.600	3-4	.750	0-0	.000	0	2	2	5	1	2	0	0	9
at Florida	1/12/19		29	4-8	.500	2-6	.333	2-3	.667	0	1	1	3	1	3	0	0	12
Arkansas	1/15/19		19	6-8	.750	3-4	.750	6-6	1.000	0	2	2	3	2	2	0	1	21
Alabama	1/19/19		24	1-4	.250	0-2	.000	4-4	1.000	0	0	0	4	1	2	0	1	6
at Vanderbilt	1/23/19		33	2-8	.250	2-5	.400	2-2	1.000	0	2	2	4	5	0	0	0	8
West Virginia	1/26/19	g	33	8-10	.800	3-5	.600	4-6	.667	1	1	2	1	5	1	1	2	23
at South Carolina	1/29/19	g	32	5-8	.625	3-6	.500	0-0	.000	0	1	1	3	3	1	0	2	13
at Texas A&M	2/2/19	g	33	8-13	.615	3-6	.500	0-0	.000	0	2	2	2	7	1	0	3	19
Missouri	2/5/19	g	28	3-6	.500	1-2	.500	2-2	1.000	0	1	1	2	6	0	0	0	9
Florida	2/9/19	g	33	3-7	.429	3-6	.500	0-0	.000	0	3	3	2	3	4	1	0	9
South Carolina	2/13/19	g	34	4-8	.500	2-6	.333	0-0	.000	2	2	4	2	4	3	0	1	10
at #5 Kentucky	2/16/19	g	36	2-11	.181	0-7	.000	0-0	.000	1	2	3	4	3	1	0	1	4
Vanderbilt	2/19/19	g	33	4-12	.333	3-9	.333	1-1	1.000	1	4	5	1	4	1	0	1	12
at #13 LSU	2/23/19	g	39	3-11	.273	1-7	.143	0-2	.000	0	4	4	1	3	1	0	0	7
at Ole Miss	2/27/19	g	34	8-12	.750	1-4	.250	0-0	.000	0	4	4	2	4	1	0	2	17
#4 Kentucky	3/2/19	g	30	2-10	.200	0-4	.000	0-0	.000	0	2	2	2	6	1	0	2	4
Mississippi State	3/5/19	g	29	2-5	.400	0-3	.000	0-0	.000	0	1	1	1	6	4	0	1	4
at Auburn	3/9/19	g	35	2-10	.200	1-8	.125	0-0	.000	1	5	6	3	3	1	0	2	5
vs. Mississippi Stat	e 3/15/19	g	31	2-7	.286	0-1	.000	1-2	.500	1	1	2	0	8	3	1	4	5
vs. #4 Kentucky	3/16/19																	

PRODUCTION TRACKER

	Last Season	This Season	Career
Scored 15+ Points	10	4	18
Scored 20+ Points	4	2	7
Led the Vols in Scoring	10	2	15
Had 5+ Assists	3	8	16
Led the Vols in Assists	4	5	20
Had Multiple Steals	4	9	17
Had 3+ Steals	1	2	5
Led the Vols in Steals	8	7	20
Made Multiple 3-Pointers	20	12	42
Made 4+ 3-Pointers	6	-	8
Had a Positive Assist/TO Ratio	18	18	54



	GP-GS	Min	Avg	FG-A	Pct	3FG-A	Pct	FT-A	Pct	Off-Def-Rebs	Avg	PF-FO	Ast	TO	Blk	Stl	Pts	Avg
2015-16								REDSHIR	T									
2016-17	32-6	663	20.7	76-214	.355	41-125	.328	70-91	.769	10-71-81	2.5	67-0	86	55	6	19	263	8.2
2017-18	35-0	885	25.3	118-296	.399	70-177	.395	75-85	.882	19-92-111	3.2	70-2	78	43	2	24	381	10.9
2018-19	23-14	680	29.6	83-202	.411	36-123	.293	31-40	.775	7-54-61	2.7	59-1	89	35	3	29	233	10.1
TOTAL	90-20	2228	24.8	277-712	389	147-425	346	176-216	815	36-217-253	2.8	196-3	253	133	11	72	877	9.7

15 DERRICK WALKER JR.



SO Forward | 6-8 | 236 | Communication Studies Kansas City, Missouri | Sunrise Christian Academy



SEASON/CAREER BESTS

POINTS

Season 5 (2x), last vs. Georgia (1/5/19) Career 10 at South Carolina (1/20/18)

REBOUNDS

Season 4 vs. Texas A&M-CC (12/2/18) Career 7 (2x), last at Ole Miss (2/24/18)

ASSISTS

Season 1 (7x), last at LSU (2/23/19) Career 2 (2x), last vs. LSU (1/31/18)

BLOCKS

Season 1 (2x), last vs. Tennessee Tech (12/29/18) Career 2 at Alabama (2/10/18)

STEALS

Season 2 (2x), last vs. Mississippi State (3/5/19) Career Same

MINUTES

Season 14 (2x), last vs. Texas A&M-CC (12/2/18) Career 25 at South Carolina (1/20/18)

FIELD GOALS MADE

Season 2 (2x), last vs. Georgia (1/5/19) Career 5 at South Carolina (1/20/18)

FIELD GOALS ATTEMPTED

Season 3 (2x), last vs. Georgia (1/5/19) Career 5 (2x), last at Ole Miss (2/24/18)

3-PT. FIELD GOALS MADE

Season -Career -

3-PT. FIELD GOALS ATTEMPTED

Season -Career -

FREE THROWS MADE

Season 1 (5x), last at South Carolina (1/29/19) Career 3 vs. Vanderbilt (1/23/18)

FREE THROWS ATTEMPTED

Season 5 at South Carolina (1/29/19) Career Same

@DERRIC_K

- Shooting .714 (25-of-35) during SEC play for his career
- Finished with two points, two steals and an assist against Mississippi State (3/5)
- Had a big 3-point play to shift the momentum towards UT's favor on the road at South Carolina (1/29); finished with three points, three rebounds and a steal in 13 minutes of action
- Tallied a career-high two steals and an assist in win over West Virginia (1/26/19)
- Recorded five points, two rebounds and an assist in win over Georgia (1/5)
- Had three points, four rebounds and a block in 14 minutes of action vs. Texas A&M-CC (12/2)
- While defense and rebounding were his main areas of focus, he shot .679 (19-of 28) during SEC play last year
- Is a member of the 2018-19 VOLeaders Academy, taking part in a year-long specialized leadership curriculum
- Played his AAU ball for MoKan Elite on the Nike EYBL circuit during the summer of 2016, helping that squad win the prestigious Nike Peach Jam championship in July; was teammates with Michael Porter Jr. (Denver Nuggets) and Trae Young (Atlanta Hawks)
- Became the first Missouri native ever to letter for the Vols on the hardwood

2018-19 GAME-BY-GAME STATS

OPPONENT	DATE	St	MIN	FG-FGA	PCT	3FG-FGA	PCT	FT-FTA	PCT	OFF	DEF	TOT	PF	Α	T/O	BLK	STL	PTS
Lenoir-Rhyne	11/06/18		14	1-3	.333	0-0	.000	0-3	.000	0	3	3	2	1	1	0	0	2
Louisiana	11/09/18		2	0-1	.000	0-0	.000	0-0	.000	1	0	1	0	0	0	0	0	0
Georgia Tech	11/13/18							DNP										
vs. Louisville	11/21/18		1	0-0	.000	0-0	.000	0-0	.000	0	0	0	0	0	0	0	0	0
vs. #2 Kansas	11/23/18		4	0-1	.000	0-0	.000	0-1	.000	0	2	2	1	0	1	0	0	0
Eastern Kentucky	11/28/18		7	0-0	.000	0-0	.000	0-0	.000	0	2	2	0	0	2	0	0	0
Texas A&M-CC	12/2/18		14	1-2	.500	0-0	.000	1-4	.250	1	3	4	1	0	0	1	0	3
vs. #1 Gonzaga	12/9/18		4	0-1	.000	0-0	.000	0-0	.000	0	0	0	0	0	0	0	0	0
at Memphis	12/15/18		3	0-0	.000	0-0	.000	0-0	.000	0	0	0	0	1	0	0	1	0
Samford	12/19/18		6	2-2	1.000	0-0	.000	1-2	.500	0	1	1	3	0	0	0	0	5
Wake Forest	12/22/18		6	0-0	.000	0-0	.000	0-0	.000	0	2	2	0	0	0	0	0	0
Tennessee Tech	12/29/18		13	0-1	.000	0-0	.000	0-0	.000	1	2	3	1	1	1	1	0	0
Georgia	1/5/19		10	2-3	.667	0-0	.000	1-2	.500	1	1	2	3	1	0	0	0	5
at Missouri	1/8/19		5	0-0	.000	0-0	.000	0-0	.000	0	0	0	1	0	0	0	0	0
at Florida	1/12/19		4	0-0	.000	0-0	.000	0-0	.000	0	0	0	0	1	0	0	0	0
Arkansas	1/15/19		3	1-1	1.000	0-0	.000	1-2	.500	1	1	2	0	0	0	0	0	3
Alabama	1/19/19							DNP										
at Vanderbilt	1/23/19		1	1-1	1.000	0-0	.000	0-0	.000	0	0	0	0	0	0	0	0	2
West Virginia	1/26/19		9	0-0	.000	0-0	.000	0-0	.000	0	0	0	3	1	0	0	2	0
at South Carolina	1/29/19		13	1-1	1.000	0-0	.000	1-5	.200	2	1	3	2	0	0	0	1	3
at Texas A&M	2/2/19		2	0-0	.000	0-0	.000	0-0	.000	0	0	0	0	0	0	0	0	0
Missouri	2/5/19							DNP										
Florida	2/9/19		4	0-0	.000	0-0	.000	0-0	.000	0	0	0	0	0	0	0	0	0
South Carolina	2/13/19							DNP										
at #5 Kentucky	2/16/19		2	0-0	.000	0-0	.000	0-0	.000	0	0	0	0	0	0	0	0	0
Vanderbilt	2/19/19		1	0-0	.000	0-0	.000	0-0	.000	0	1	1	0	0	0	0	0	0
at #13 LSU	2/23/19		3	0-0	.000	0-0	.000	0-0	.000	0	0	0	2	1	0	0	0	0
at Ole Miss	2/27/19		2	0-0	.000	0-0	.000	0-0	.000	0	0	0	1	0	0	0	0	0
#4 Kentucky	3/2/19		6	0-0	.000	0-0	.000	0-0	.000	0	2	2	2	0	0	1	0	0
Mississippi State	3/5/19		6	1-1	1.000	0-0	.000	0-0	.000	0	1	1	1	0	0	0	2	2
at Auburn	3/9/19		4	0-0	.000	0-0	.000	0-0	.000	0	1	1	0	0	0	0	0	0
vs. Mississippi Stat	e 3/15/19							DNP										
vs. #4 Kentucky	3/16/19																	

	Last Season	This Season	Career
Scored 5+ Points	6	2	8
Scored 10+ Points	1	-	1
Led the Vols in Scoring	-	-	-
Had 5+ Rebounds	5	-	5
Had 10+ Rebounds	-	-	-
Led the Vols in Rebounds	3	-	3
Had Multiple Assists	-	-	-
Had Multiple Steals	-	2	2
Had Multiple Blocks	1	-	1
Led the Vols in Blocks	2	-	2
Had Multiple Dunks	-	-	-



	GP-GS	Min	Avg	FG-A	Pct	3FG-A	Pct	FT-A	Pct	Off-Def-Rebs	Avg	PF-FO	Ast	то	Blk	Stl	Pts	Avg
2017-18	34-0	299	8.8	28-47	.596	0-0	.000	10-25	.400	29-46-75	2.2	43-0	9	21	7	3	66	1.9
2018-19	27-0	149	5.5	10-18	.556	0-0	.000	5-19	.263	7-23-30	1.1	23-0	7	5	3	6	25	0.9
TOTAL	61-0	448	7.3	38-65	.585	0-0	.000	15-44	.341	36-69-105	1.7	66-0	16	26	10	9	91	1.5

GRANT WILLIAMS



JR Forward | 6-7 | 236 | Supply Chain Management Charlotte, North Carolina | Providence Day School

SEC Player of the Year (AP, Coaches) | Sporting News First Team All-American | First Team All-SEC (AP, Coaches) | Karl Malone Power Forward of the Year Finalist (Top 5) | Wooden Award National Ballot GRWILL2

- First player to win SEC Player of the Year in back-to-back seasons since 1995; Only 10 players have ever achieved the feat, including VFLs Bernard King and Dale Ellis and all-time greats like Pete Maravich, Shaguille O'Neal, and Corliss Williamson
- His 43 points at Vanderbilt (1/23) were the most by a Vol since all-time leading scorer Allan Houston also dropped 43 against LSU on Feb. 10, 1990. Williams' effort also tied for the fifth-most points in a single game in school history.
- His 23-of-23 performance at the free-throw line at Vandy (1/23) was the most free throws made without a miss by a player in Division I in the last 60 years (24-of-24 by Oklahoma State's Arlen Clark vs. Colorado, 3/7/1959)
- Ranks in the top 10 of the SEC in scoring (1st/19.2 ppg), field-goal percentage (2nd/.564), free-throw percentage (3rd/.833) and rebounding (5th/7.6 rpg)
- No junior in Division I has made (483) or attempted (635) more career free throws than Williams; 32 percent (195 of 614) of his scoring this season has come at the charity stripe
- Ranks in the top 10 of UT's all-time career lists for blocks (4th/151), free-throw attempts (4th/635), free throws made (5th/483) and offensive rebounds (8th/248)

2018-19 GAME-BY-GAME STATS

OPPONENT	DATE	St	MIN	FG-FGA	PCT	3FG-FGA	PCT	FT-FTA	PCT	OFF	DEF	TOT	PF	Α	T/O	BLK	STL	PTS
Lenoir-Rhyne	11/06/18	f	29	5-9	.556	1-2	.500	2-2	1.000	0	7	7	2	5	1	2	2	13
Louisiana	11/09/18	f	34	11-15	.733	3-4	.750	6-7	.857	3	7	10	3	3	3	0	2	31
Georgia Tech	11/13/18	f	31	6-10	.600	0-1	.000	10-16	.625	3	5	8	4	3	4	0	0	22
vs. Louisville	11/21/18	f	34	9-15	.600	0-0	.000	6-9	.667	4	5	9	2	4	2	3	0	24
vs. #2 Kansas	11/23/18	f	34	6-13	.462	1-2	.500	5-6	.833	2	6	8	5	6	5	1	2	18
Eastern Kentucky	11/28/18	f	28	6-10	.600	0-1	.000	9-9	1.000	3	8	11	2	5	2	3	0	21
Texas A&M-CC	12/2/18	f	29	5-9	.556	0-1	.000	4-4	1.000	1	8	9	0	4	2	2	1	14
vs. #1 Gonzaga	12/9/18	f	34	6-13	.462	1-2	.500	3-3	1.000	4	8	12	5	7	1	1	0	16
at Memphis	12/15/18	f	33	6-11	.545	1-2	.500	6-8	.750	0	4	4	4	5	2	2	0	19
Samford	12/19/18	f	27	5-9	.556	0-0	.000	6-9	.667	1	4	5	2	2	0	2	1	16
Wake Forest	12/22/18	f	36	7-14	.500	0-2	.000	8-9	.889	2	8	10	2	2	1	3	2	22
Tennessee Tech	12/29/18	f	25	10-11	.909	0-0	.000	5-6	.833	1	6	7	2	2	2	2	3	25
Georgia	1/5/19	f	24	4-5	.800	1-1	1.000	9-11	.818	1	7	8	2	5	2	1	2	18
at Missouri	1/8/19	f	22	1-8	.125	0-2	.000	2-2	1.000	0	1	1	5	1	0	0	0	4
at Florida	1/12/19	f	36	8-11	.727	1-1	1.000	3-4	.750	4	5	9	3	4	3	2	2	20
Arkansas	1/15/19	f	33	2-7	.286	0-1	.000	14-14	1.000	2	5	7	2	4	3	1	0	18
Alabama	1/19/19	f	34	8-17	.471	0-1	.000	5-7	.714	2	0	2	5	0	2	1	1	21
at Vanderbilt	1/23/19	f	38	10-15	.667	0-2	.000	23-23	1.000	1	7	8	3	2	3	4	1	43
West Virginia	1/26/19	f	32	5-8	.625	0-1	.000	9-12	.750	2	1	3	1	4	4	1	3	19
at South Carolina	1/29/19	f	34	9-15	.600	0-2	.000	5-8	.625	2	7	9	3	0	2	0	4	23
at Texas A&M	2/2/19	f	36	9-12	.750	0-1	.000	4-4	1.000	3	7	10	2	4	2	2	1	22
Missouri	2/5/19	f	28	5-10	.500	0-1	.000	3-3	1.000	1	5	6	3	2	4	2	0	13
Florida	2/9/19	f	33	7-11	.636	0-0	.000	2-3	.667	3	3	6	4	3	1	0	0	16
South Carolina	2/13/19	f	34	4-8	.500	0-0	.000	0-0	.000	3	6	9	1	7	1	3	1	8
at #5 Kentucky	2/16/19	f	35	3-4	.750	2-2	1.000	8-9	.889	3	5	8	3	2	3	0	2	16
Vanderbilt	2/19/19	f	32	7-13	.538	0-0	.000	0-1	.000	4	7	11	2	1	1	1	0	14
at #13 LSU	2/23/19	f	40	5-14	.357	0-1	.000	8-10	.800	4	5	9	4	3	5	0	0	18
at Ole Miss	2/27/19	f	36	7-13	.538	0-0	.000	7-8	.875	1	5	6	2	4	1	2	3	21
#4 Kentucky	3/2/19	f	32	7-13	.538	2-4	.500	8-11	.727	2	5	7	3	2	2	0	1	24
Mississippi State	3/5/19	f	23	4-8	.500	0-1	.000	6-6	1.000	4	6	10	2	3	3	2	2	14
at Auburn	3/9/19	f	33	8-12	.750	0-1	.000	9-10	.900	6	3	9	3	3	2	2	0	25
vs. Mississippi Stat	e 3/15/19	f	26	8-17	.471	0-2	.000	0-0	.000	1	3	4	5	0	2	1	1	16
vs. #4 Kentucky	3/16/19																	



POINTS

Season 43 at Vanderbilt (1/23/19)

Career Same

REBOUNDS

Season 12 vs. Gonzaga (12/9/18) Career 14 at LSU (3/1/17)

Season 7 (2x), last vs. South Carolina (2/13/19)

Career Same

BLOCKS

Season 4 at Vanderbilt (1/23/19) Career 6 at Texas A&M (12/29/16)

Season 4 at South Carolina (1/29/19) Career 4 (2x), at South Carolina (1/29/19)

MINUTES

Season 40 at LSU (2/23/19)

Career Same

FIELD GOALS MADE

Season 11 vs. Louisiana (11/9/18) Career 12 at Vanderbilt (1/9/18)

FIELD GOALS ATTEMPTED

Season 15 (3x), last at Vanderbilt (1/23/19) Career 20 at Vanderbilt (1/9/18)

3-PT. FIELD GOALS MADE

Season 3 vs. Louisiana (11/9/18) Career Same

3-PT. FIELD GOALS ATTEMPTED

Season 4 vs. Louisiana (11/9/18) Career 4 (3x), last vs. Louisiana (11/9/18)

FREE THROWS MADE

Season 23 at Vanderbilt (1/23/19) Career Same

FREE THROWS ATTEMPTED

Season 23 at Vanderbilt (1/23/19)

Career Same

PRODUCTION TRACKER

	Last Season	This Season	Career
Scored 10+ Points	29	30	79
Scored 15+ Points	17	25	54
Scored 20+ Points	8	14	25
Led the Vols in Scoring	12	15	36
Had 5+ Rebounds	24	27	72
Had 10+ Rebounds	3	7	15
Led the Vols in Rebounds	9	20	41
Had Multiple Assists	20	28	58
Had Multiple Steals	4	12	23
Had Multiple Blocks	14	16	46
Led the Vols in Blocks	16	13	47
Had a Double-Double	1	7	12



	GP-GS	Min	Avg	FG-A	Pct	3FG-A	Pct	FT-A	Pct	Off-Def-Rebs	Avg	PF-FO	Ast	TO	Blk	Stl	Pts	Avg
2016-17	32-29	814	25.4	132-262	.504	12-32	.375	126-189	.667	94-95-189	5.9	105-6	36	62	61	26	402	12.6
2017-18	35-35	1008	28.8	183-387	.473	3-25	.120	162-212	.764	81-130-211	6.0	116-6	66	74	44	21	531	15.2
2018-19	32-32	1015	31.7	203-360	.564	13-41	.317	195-234	.833	73-169-242	7.6	91-5	102	71	46	37	614	19.2
TOTAL	99-96	2837	28.7	518-100	9.513	28-98	.286	483-635	.761	248-394-642	6.5	312-17	204	207	151	84	1547	15.6

12 BRAD WOODSON



SR Guard | 6-1 | 177 | Kinesiology Murfreesboro, Tennessee | Riverdale High School



SEASON/CAREER BESTS

POINTS

Season 3 (2x), last vs. Mississippi State (3/5/19) Career 5 vs. Presbyterian (12/6/16)

REBOUNDS

Season 1 vs. Lenoir-Rhyne (11/6/18) Career 3 at South Carolina (2/24/16)

ASSISTS

Season 1 (2x), last vs. Texas A&M-CC (12/2) Career 1 (6x), last vs. Texas A&M-CC (12/2)

BLOCKS

Season

Career 1 vs. Missouri (2/18/17)

STEALS

Season 1 vs. Eastern Kentucky (11/28/18) Career 1(3x), last vs. Eastern Kentucky (11/28/18)

MINUTES

Season 3 (2x), last vs. Texas A&M-CC (12/2) Career 18 at South Carolina (2/24/16)

FIELD GOALS MADE

Season 1(2x), last vs. Mississippi State (3/5/19) Season 3 (6x), last vs. Mississippi State (3/5/19)

FIELD GOALS ATTEMPTED

Season 2 vs. Mississippi State (3/5/19) Career 5 at South Carolina (2/24/16)

3-PT. FIELD GOALS MADE

Season 1(2x), last vs. Mississippi State (3/5/19) Season 1(4x), last vs. Mississippi State (3/5/19)

3-PT. FIELD GOALS ATTEMPTED

Season 1(3x), last vs. Mississippi State (3/5/19) Career 5 at South Carolina (2/24/16)

FREE THROWS MADE

Season 2 vs. Georgia (1/5/19)

Career 2 (3x), last vs. Presbyterian (12/6/16)

FREE THROWS ATTEMPTED

Season 2 vs. Georgia (1/5/19) Career 2 (3x), last vs. Georgia (1/5/19)

@BWOODSON_12

- Has appeared in 21 career games
- Saw three minutes of action and hit a 3-pointer in win over Mississippi State (3/5) for Senior Night
- Knocked down a 3-pointer and recorded an assist in win vs. Texas A&M-CC (12/2)
- Recorded an assist and a steal while also drawing a charge in win vs. Eastern Kentucky (11/28)
- Knows how to play every position on the court (assignments, responsibilities, etc.)
- Was a 1,000-point scorer at Riverdale High School, where his father, Kevin, was the varsity head coach
- Also played third base for Riverdale's varsity baseball team, which won district, region and substate championships when he was a junior in 2014 (32 total wins)
- Had perfect attendance from kindergarten through high school
- Volunteers as a middle school mentor and Sunday school teacher at his church in Knoxville
- Big fan of the Chicago Cubs
- One of four walk-ons on the team, along with senior Lucas Campbell, redshirt sophomore Jacob Fleschman and freshman Brock Jancek

2018-19 GAME-BY-GAME STATS

OPPONENT	DATE	St	MIN	FG-FGA	PCT	3FG-FGA	PCT	FT-FTA	PCT	OFF	DEF	TOT	PF	Α	T/O	BLK	STL	PTS
Lenoir-Rhyne	11/06/18		3	0-0	.000	0-0	.000	0-0	.000	0	1	1	1	0	0	0	0	0
Louisiana	11/09/18							DNP										
Georgia Tech	11/13/18							DNP										
vs. Louisville	11/21/18							DNP										
vs. #2 Kansas	11/23/18							DNP										
Eastern Kentucky	11/28/18		1	0-0	.000	0-0	.000	0-0	.000	0	0	0	0	1	0	0	1	0
Texas A&M-CC	12/2/18		3	1-1	1.000	1-1	1.000	0-0	.000	0	0	0	0	1	0	0	0	3
vs. #1 Gonzaga	12/9/18							DNP										
at Memphis	12/15/18							DNP										
Samford	12/19/18							DNP										
Wake Forest	12/22/18							DNP										
Tennessee Tech	12/29/18							INJ										
Georgia	1/5/19		2	0-1	.000	0-1	.000	2-2	1.000	0	0	0	0	0	0	0	0	2
at Missouri	1/8/19							DNP										
at Florida	1/12/19							DNP										
Arkansas	1/15/19							DNP										
Alabama	1/19/19							DNP										
at Vanderbilt	1/23/19							DNP										
West Virginia	1/26/19							DNP										
at South Carolina	1/29/19							DNP										
at Texas A&M	2/2/19							DNP										
Missouri	2/5/19							DNP										
Florida	2/9/19							DNP										
South Carolina	2/13/19							DNP										
at #5 Kentucky	2/16/19							DNP										
Vanderbilt	2/19/19							DNP										
at #13 LSU	2/23/19							DNP										
at Ole Miss	2/27/19							DNP										
#4 Kentucky	3/2/19							DNP										
Mississippi State	3/5/19		3	1-2	.500	1-1	1.000	0-0	.000	0	0	0	0	0	0	0	0	3
at Auburn	3/9/19							DNP										
vs. Mississippi Stat	e 3/15/19							DNP										
vs. #4 Kentucky	3/16/19																	



	GP-GS	Min	Avg	FG-A	Pct	3FG-A	Pct	FT-A	Pct	Off-Def-Rebs	Avg	PF-FO	Ast	TO	Blk	Stl	Pts	Avg
2015-16	10-0	63	6.3	2-14	.143	1-9	.111	2-2	1.000	3-5-8	8.0	6-0	3	2	0	1	7	0.7
2016-17	4-0	11	2.8	2-7	.286	1-4	.250	2-2	1.000	0-0-0	0.0	1-0	1	0	1	1	7	1.8
2017-18	2-0	6	3.0	0-2	.000	0-2	.000	0-0	.000	0-0-0	0.0	1-0	0	0	0	0	0	0.0
2018-19	5-0	12	2.4	2-4	.500	2-3	.667	2-2	1.000	0-1-1	0.2	1-0	2	0	0	1	8	1.6
TOTAL	21-0	92	4.4	6-27	.222	4-18	.222	6-6	1.000	3-6-9	0.4	9-0	6	2	1	3	22	1.0

THE LAST TIME...

LAST TIME A TENNESSEE PLAYER...

Scored 40 Points: 43 by Grant Williams at Vanderbilt (1/23/19)

Scored 35 Points: 43 by Grant Williams at Vanderbilt (1/23/19)

Scored 30 Points: 43 by Grant Williams at Vanderbilt (1/23/19)

Scored 25 Points: 25 by Grant Williams at Auburn (3/9/19)

Scored 30 Or More Points In Back-To-Back Games: Chris Lofton with 34 vs. Memphis (12/6/06) and 32 vs.

Western Kentucky (12/16/06)
Scored 25 or More Points in Back-To-Back Games:

Scored 25 or More Points in Back-To-Back Games: Admiral Schofield with 30 vs. #1 Gonzaga (12/9/18) and 29 at Memphis (12/15/18)

Scored 20 or More Points in Five Consecutive Games: Seven Games: Kevin Punter Jr. with 24 vs. Gardner-Webb (11/22/15), 26 vs. Army West Point (11/24/15), 24 vs. George Washington (12/27/15), 23 vs. Nebraska (11/28/15), 27 at Butler (12/12/15), 24 vs. Florida Atlantic (12/16/15) and 23 vs. Gonzaga (12/19/15)

Grabbed 20 Rebounds: 20 by Jeronne Maymon vs. Memphis (11/22/11)

Grabbed 15 Rebounds: 17 by Kyle Alexander at Missouri (1/8/19)

Grabbed 10 Offensive Rebounds: 10 by Jeronne Maymon vs. NC State (12/18/13)

Made 15 Field Goals: 15 (15-19) by Dyron Nix vs. Tennessee Tech (11/25/88)

Made 10 Field Goals: 11 (11-15) by Jordan Bone vs. Kentucky (3/2/19)

Attempted 25 Field Goals: 27 (14-27) by Allan Houston vs. LSU (2/10/90)

Attempted 20 Field Goals: 22 (11-22) by Admiral Schofield at LSU (2/23/19)

Made 8 3-pointers: 8 (8-11) by Jordan McRae at Georgia (3/2/13)

Made 7 3-pointers: 7 (7-11) by Lamonté Turner vs. Presbyterian (12/6/16)

Made 6 3-pointers: 6 (6-10) by Admiral Schofield vs. Gonzaga (12/9/18)

Attempted 15 3-pointers: 15 (6-15) by Chris Lofton at Vanderbilt (2/26/08)

Attempted 10 3-pointers: 10 (6-10) by Admiral Schofield vs. Gonzaga (12/9/18)

Made 15 Free Throws: 23 (23-23) by Grant Williams at Vanderbilt (1/23/19)

Made 10 Free Throws: 23 (23-23) by Grant Williams at Vanderbilt (1/23/19)

Attempted 20 Free Throws: 23 (23-23) by Grant Williams at Vanderbilt (1/23/19)

Attempted 15 Free Throws: 23 (23-23) by Grant Williams at Vanderbilt (1/23/19)

Had 15 Assists: 15 by Fred Jenkins vs. Georgia (2/28/87) **Had 10 Assists:** 10 by Jordan Bone at Texas A&M (2/2/19)

Had 6 Steals: 6 by Josh Richardson vs. Butler (12/14/14) Had 5 Steals: 5 by Devon Baulkman vs. Vanderbilt (3/10/16)

Had 5 Blocks: 5 by Kyle Alexander vs. Alabama (1/19/19)

Played Every Minute Of A Game: 40 minutes by Kevin Punter Jr. at Mississippi State (1/16/16)

Converted A 4-Point Play: Lamonté Turner vs. Vanderbilt (2/19/19)

Hit A Shot At The Buzzer To Send A Game To Overtime:

Robert Hubbs III hit a driving layup as time expired to tie the game 67-67. Tennessee won 76-73 in overtime at Vanderbilt (2/11/15).

Hit A Shot In The Closing Seconds To Send A Game To Overtime: Grant Williams made a driving layup with 33 seconds left in regulation, tying the game at 71. Tennessee went on to lose, 82-80, in overtime (2/23/19)

Hit A Shot At The Buzzer To Win A Game: Brian Williams grabbed an offensive rebound off a Tobias Harris missed 3-pointer and sank a four-footer just off the right block at the buzzer to give Tennessee a 59-57 win at Georgia (1/18/11)

Hit A Closing-Seconds Shot To Win A Game: Grant Williams made a go-ahead driving layup with 3 seconds left to play in UT's 73-71 victory at Ole Miss (2/27/19)

Scored 20 or more points in a first half: Jordan McRae (20 of his 24) vs. South Carolina (2/8/14)

Scored 20 or more points in a second half: Grant Williams (25 of his 43) at Vanderbilt (1/23/19)

Had A Triple-Double: Tyler Smith (12 points, 10 rebounds, 10 assists) vs. UNC Asheville (12/3/08)

The only triple-double in Tennessee basketball history

LAST TIME TENNESSEE...

Scored 110 Points: 124 vs. UNC Asheville (11/17/09) **Scored 105 Points:** 106 vs. Arkansas (1/15/19) **Scored 100 Points:** 106 vs. Arkansas (1/15/19)

Allowed 100 Points: 105 vs. Texas (12/23/06, OT)

Scored 60 Points in a Half: 62 (2nd half) vs. East Carolina (11/20/09)

Did Not Score 20+ Points in a Half: 18 (1st half) vs. Vanderbilt (2/22/17)

Grabbed 55 Rebounds: 58 vs. UT Martin (11/18/08) **Grabbed 50 Rebounds:** 50 vs. Eastern Kentucky (11/28/18)

Made 40 Field Goals: 40 (40-62) at Texas A&M (2/2/19)

Attempted 90 Field Goals: 91 (38-91) vs. LSU (2/10/90) Attempted 80 Field Goals: 80 (29-80) vs. Purdue (11/22/17) Attempted 70 Field Goals: 72 (29-72) vs. Gonzaga (12/9/18)

Made 15 3-pointers: 16 (16-33) vs. Presbyterian (12/6/16) **Made 10 3-pointers:** 11 (11-18) vs. Arkansas (1/15/19)

Attempted 35 3-pointers: 39 (13-39) vs. Chattanooga (1/2/12) **Attempted 30 3-pointers:** 30 (12-30) at lowa State (1/27/18)

Made 45 Free Throws: 45 (45-60) vs. George Washington (12/28/00)

Made 40 Free Throws: 45 (45-60) vs. George Washington (12/28/00)

Attempted 55 Free Throws: 60 (45-60) vs. George Washington (12/28/00)

Had 30 Assists: 30 vs. Tusculum (1/4/14) Had 25 Assists: 28 at Texas A&M (2/2/19) Had 20 Steals: 21 vs. North Carolina A&T (12/23/09) Had 15 Steals: 15 at Vanderbilt (2/22/11) Had 12 Blocks: 12 vs. Tennessee Tech (12/29/18)

Never trailed in a game: at Texas A&M (2/2/19)

Faced a 25-Point Deficit: Trailed 78-50 in second half at Alabama (2/10/18); lost 78-50

Faced a 20-Point Deficit: Trailed 60-36 in second half at Kentucky (2/16/19); lost 86-69

Faced a 15-Point Deficit: Trailed 60-36 in second half at Kentucky (2/16/19); lost 86-69

Overcame a 20-Point Deficit To Win: Trailed 13-34 in first half, won 84-77 vs. Kentucky (2/2/16)

Overcame a 15-Point Deficit To Win: Trailed 40-24 in second half vs. Alabama (3/4/17); won 59-54

Overcame a 10-Point Deficit To Win: Trailed 19-7 in first half vs. West Virginia (1/26/19); won 83-66

Overcame a 15-Point Halftime Deficit To Win: Trailed 35-50 at halftime, won 111-105 in overtime vs. Texas (12/23/06)

Overcame a 10-Point Halftime Deficit To Win: Trailed 45-35 at halftime, won 92-84 at Vanderbilt (1/9/18)

Did Not Make A 3-Pointer: 0 (0-8) vs. Duke (11/21/11) *Active 3-point streak:* 266 games

Played a Half Without a Committing a Turnover: Second half vs. George Washington (11/27/15)

Had Six Players Score In Double Figures in Same Game: Robert Hubbs III (16), Lamonté Turner (15), Jordan Bowden (14), Kyle Alexander (13), Grant Williams (13), Shembari Phillips (11) vs. Appalachian State (11/15/16)

Had Seven Players Score In Double Figures in Same Game: Vincent Yarbrough (18), Charles Hathaway (12), Harris Walker (12), Marcus Haislip (12), Isiah Victor (11), Tony Harris (11), Terrence Woods (11) vs. East Tennessee State (11/19/00)

Had Two Players Record Double-Doubles in Same Game: Jordan Bone (18 pts, 10 assts) and Grant Williams (22 pts, 10 rebs) at Texas A&M (2/2/19)

Tennessee Did Not Have A Player Score in Double Figures: at Georgetown (11/30/12)

Opponent Did Not Have A Player Score in Double Figures: vs. Lenoir-Rhyne (11/6/18)

Had Three Players Score 20+ Points in Same Game: Jordan McRae (21), Josh Richardson (20) and Jarnell Stokes (20) vs. Virginia (12/30/13)

Had Two Players Score 25+ Points in Same Game: Armani Moore (29) and Kevin Punter Jr. (26) vs. Army West Point (11/24/15)

Tennessee Player Made SportCenter's Top 10 Plays:

Admiral Schofield vs. Mississippi State (3/15/19). Vicious, driving, one-handed jam over a defender with no regard for the defender or his family

Tennessee Player was Called for a Technical Foul: Admiral Schofield nd Kyle Alexander vs. Mississippi State (simultaneous; 3/15/19)

Tennessee Player was Ejected: Yemi Makanjuola (type-2 flagrant foul) at Vanderbilt (1/24/12)

Tennessee Head Coach was Called for a Technical Foul: Rick Barnes at Missouri (1/8/19)

Tennessee Head Coach was Ejected: Bruce Pearl vs. College of Charleston (12/31/10)

Opposing Player was Ejected: Trayvon Reed of Auburn (technical foul and a type-1 flagrant foul, 1/31/15)
Opposing Head Coach was Ejected: Mark Fox of Georgia (2/4/12)

RECORD & RESULTS

Record:	Overall	Home	Away	Neutral
All Games	28-4	18-0	7-3	3-1
Conference	15-3	9-0	6-3	0-0
Non-Conference	12-1	9-0	1-0	2-1

Date	Time	Opponent	Score At	tendance	High Points	High Rebounds	High Assists
Nov. 6	7 p.m.	Lenoir-Rhyne (SEC Network)	W, 86-41	16,156	18 Jordan Bone	9 Admiral Schofield	6 Jordan Bowden
Nov. 9	7 p.m.	Louisiana (SEC Network+)	W, 87-65	16,864	31 Grant Williams	10 Grant Williams	8 Jordan Bone
Nov. 13	Noon	Georgia Tech (ESPN2)	W, 66-53	16,219	22 Grant Williams	11 Jordan Bowden	4 Admiral Schofield
Nov. 21	5 p.m.	1-vs. Louisville (ESPN2)	W, 92-81	4,981	24 Grant Williams	9 Grant Williams	6 Jordan Bone
Nov. 23	9:50 p.m.	1-vs. #2 Kansas (ESPN2)	L, 87-81 (OT)	5,491	21 Admiral Schofield	8 Grant Williams	6 Grant Williams
Nov. 28	6:30 p.m.	Eastern Kentucky (SEC Network)	W, 95-67	15,036	21 Grant Williams	11 Grant Williams	7 Jordan Bone
Dec. 2	Noon	Texas A&M-Corpus Christi (SEC Network)	W, 79-51	14,730	16 Admiral Schofield	10 Admiral Schofield	10 Jordan Bone
Dec. 9	3 p.m.	2-vs. #1 Gonzaga (SEC Network)	W, 76-73	10,172	30 Admiral Schofield	12 Grant Williams	9 Jordan Bone
Dec. 15	Noon	at Memphis (ESPN2)	W, 102-92	18,528	29 Admiral Schofield	11 Admiral Schofield	6 Jordan Bowden
Dec. 19	7 p.m.	Samford (SEC Network+)	W, 83-70	15,794	24 Jordan Bone	9 Yves Pons	11 Jordan Bone
Dec. 22	Noon	Wake Forest (ESPN2)	W, 83-64	19,846	22 Grant Williams	10 Grant Williams	5 Jordan Bone
Dec. 29	1 p.m.	Tennessee Tech (SEC Network+)	W. 93-56	21,165	25 Grant Williams	7 Grant Williams	10 Jordan Bone
Jan. 5	3:30 p.m.	Georgia* (SEC Network)	W, 96-50	21,678	20 Jordan Bowden	14 Kyle Alexander	5 Jordan Bone
	·					•	5 Grant Williams
Jan. 8	7 p.m.	at Missouri* (ESPN2)	W, 87-63	10,165	20 Jordan Bowden	17 Kyle Alexander	5 Jordan Bone
Jan. 12	6 p.m.	at Florida* (ESPN)	W, 78-67	19,923	20 Grant Williams	9 Grant Williams	5 Jordan Bone
Jan. 15	7 p.m.	Arkansas* (ESPN2)	W, 106-87	19,282	21 Lamonté Turner	7 Grant Williams	8 Jordan Bone
Jan. 19	2 p.m.	Alabama* (ESPN2)	W, 71-68	21,957	21 Grant Williams	11 Admiral Schofield	7 Jordan Bone
Jan. 23	7 p.m.	at Vanderbilt* (ESPN2)	W, 88-83 (O	T) 14,316	43 Grant Williams	8 Grant Williams	7 Jordan Bone
Jan. 26	4 p.m.	3-West Virginia (ESPN)	W, 83-66	22,149	23 Lamonté Turner	10 Admiral Schofield	5 Jordan Bone
							5 Lamonté Turner
Jan. 29	6:30 p.m.	at South Carolina* (SEC Network)	W, 92-70	18,000	24 Admiral Schofield	9 Admiral Schofield	9 Jordan Bone
						9 Grant Williams	
Feb. 2	8 p.m.	at Texas A&M* (ESPN)	W, 93-76	10,234	22 Grant Williams	10 Grant Williams	10 Jordan Bone
Feb. 5	9 p.m.	Missouri* (ESPN2)	W, 72-60	17,264	13 Admiral Schofield	8 Kyle Alexxander	7 Jordan Bone
					13 Grant Williams		
Feb. 9	4 p.m.	Florida* (ESPN)	W, 73-61	22,261	16 Grant Williams	6 Admiral Schofield	5 Jordan Bone
						6 Grant Williams	
Feb. 13	6:30 p.m.	South Carolina* (SEC Network)	W, 85-73	19,407	21 Admiral Schofield	10 Admiral Schofield	7 Grant Williams
Feb. 16	8 p.m.	at #5 Kentucky* (ESPN)	L, 86-69	24,467	19 Jordan Bone	8 Grant Williams	6 Jordan Bone
Feb. 19	7 p.m.	Vanderbilt* (ESPN)	W, 58-46	20,523	14 Grant Williams	11 Grant Williams	6 Jordan Bone
Feb. 23	Noon	at #13 LSU* (ESPN)	L, 82-80 (OT	13,581	27 Admiral Schofield	9 Admiral Schofield9 Grant Williams	3 Lamonté Turner3 Grant Williams
Feb. 27	7 p.m.	at Ole Miss* (SEC Network)	W, 73-71	9,500	21 Grant Williams	6 Admiral Schofield	4 Jordan Bone
						6 Grant Williams	4 Lamonte Turner
							4 Grant Williams
March 2	2 p.m.	#4 Kentucky* (CBS)	W, 71-52	21,729	27 Jordan Bone	7 Admiral Scofield 7 Grant Williams	6 Lamonté Turner
March 5	9 p.m.	Mississippi State* (SEC Network)	W, 71-54	20,555	18 Admiral Schofield	10 Kyle Alexander	6 Jordan Bone
	•					10 Grant Williams	6 Lamonté Turner
March 9	Noon	at Auburn* (ESPN)	L, 84-80	9,121	25 Grant Williams	9 Grant Williams	7 Jordan Bone
March 15	9:30 p.m.	4-vs. Mississippi State (SEC Network)	W, 83-76	19,575	20 Admiral Schofield	9 Kyle Alexander	9 Jordan Bone
March 16	2:30 p.m.	4-vs. #4 Kentucky (ESPN)					

¹⁻NIT Season Tip-Off (Barclays Center; Brooklyn, N.Y.) 2-Jerry Colangelo Classic (Talking Stick Resort Arena; Phoenix, Ariz.) 3-SEC/Big 12 Challenge 4-SEC Tournament (Bridgestone Arena; Nashville, Tenn.)

^{*} Southeastern Conference Game Rankings listed are Associated Press All Times Eastern

GAME-BY-GAME COMPARISON

									Rebounds								Pts. at
	Date	Result	FG-A	Pct	3FG-A		FT-A	Pct	O-D-Total	PF	Pts	Α	TO	Blk	Stl	Min	Half
Lenoir-Rhyne			14-67	.209	7-35	.200	6-11	.545	16-24-40	20	41	7	17	1	7	200	30
at #6 Tennessee	Nov. 6	W, 86-41	34-60		5-14	.357	13-21	.619	9-40-49	16	86	23	11	10	9	200	50
Louisiana			25-63	.397	8-25	.320	7-14	.500	13-20-33	16	65	11	12	1	7	200	31
at #6 Tennessee	Nov. 9	W, 87-65	34-63	.540	9-21	.429	10-12	.833	11-29-40	15	87	27	11	4	3	200	48
Georgia Tech	Na. 17	W CC F7	16-58	.276	3-19	.158	18-21	.857	11-26-37	30	53	5	14	2	6	200	28
#5 Tennessee	Nov. 13	W, 66-53	19-48	.396	4-12	.333	24-38	.632	11-33-44	19	66	12	13	4	6 7	200	33 40
vs. Louisville #5 Tennessee	Nov. 21	W. 92-81	26-59 34-63	.441 .540	11-28 8-22	.364	18-24 16-25	.750 .640	9-23-32 10-28-38	21 19	81 92	15 22	14 10	8	5	200	45
vs. #2 Kansas	INOV. ZI	VV, 32-01	30-60		5-17	.294	22-34	.647	11-32-43	18	87	13	16	2	6	225	31
#5 Tennessee	Nov. 23	L. 87-81 OT	31-75	.413	7-27	.259	12-17	.706	13-27-40	25	81	19	14	4	5	225	33
Eastern Kentucky	1404. 23	L, 07 01 01	21-59	.356	8-29	.276	17-25	.680	11-21-32	23	67	11	20	0	13	200	28
at #6 Tennessee	Nov. 28	W, 95-67	35-69	.507	7-28	.250	18-25	.720	18-32-50	20	95	24	16	5	5	200	49
Texas A&M-Corpus Ch		.,,	19-59	.322	9-25	.360	4-6	.667	8-22-30	19	51	10	14	1	6	200	19
at #6 Tennessee	Dec. 2	W, 79-51	26-49	.531	7-17	.412	20-25	.800	4-32-36	7	79	20	13	6	10	200	34
vs. #1 Gonzaga			27-59	.458	7-18	.389	12-19	.632	11-30-41	17	73	14	11	2	4	200	33
#7 Tennessee	Dec. 9	W, 76-73	29-72	.403	12-29	.414	6-10	.600	16-23-39	16	76	22	7	4	2	200	34
at Memphis			33-77	.429	10-29	.345	16-22	.727	18-16-34	35	92	21	9	10	2	200	35
#3 Tennessee	Dec. 15	W, 102-92	27-52	.519	9-24	.375	39-46	.848	11-31-42	22	102	21	18	9	2	200	50
Samford			23-63	.365	7-23	.304	17-22	.773	16-23-39	17	70	13	12	2	7	200	32
at #3 Tennessee	Dec. 19	W, 83-70	33-57	.579	5-14	.357	12-20	.600	7-29-36	17	83	22	9	4	7	200	41
Wake Forest			22-54	.407	5-23	.217	15-22	.682	9-19-28	18	64	13	8	2	4	200	30
at #3 Tennessee	Dec. 22	W, 83-64	32-60	.533	3-13	.231	16-21	.762	9-25-34	21	83	17	5	4	3	200	42
Tennessee Tech	D 20	W 07 FC	21-57	.368	6-19	.316	5-20	.250	13-14-27	15	53	11	17	1	8	200	33
at #3 Tennessee	Dec. 29	W, 93-56	37-58 17-53	.638	4-8 1-20	.500	18-22 15-27	.818 .556	9-29-38 9-21-30	16 21	96 50	25 8	13 14	12 2	10 6	200	51 24
Georgia at #3 Tennessee	Jan. 5	W. 96-50	34-64		6-18	.333	22-26	.846	11-34-45	23	96	25	9	7	5	200	53
at Missouri	Jan. J	vv, 30-30	21-57	.368	8-22	.364	13-20	.650	13-16-29	19	63	12	15	3	3	200	31
#3 Tennessee	Jan. 8	W. 87-63	31-58	.534	7-19	.368	18-21	.857	11-27-38	19	87	12	11	6	5	200	42
at Florida	5011. O	11, 07 00	19-54	.352	12-32	.375	17-21	.810	9-19-28	16	67	11	12	1	4	200	38
#3 Tennessee	Jan. 12	W. 78-67	29-55	.527	9-23	.391	11-14	.786	10-26-36	19	78	15	13	3	7	200	35
Arkansas			32-67	.478	10-26	.385	13-22	.591	16-17-33	28	87	16	19	1	9	200	34
at #3 Tennessee	Jan. 15	W, 106-87	30-57	.526	11-18	.611	35-39	.897	12-22-34	17	106	19	17	3	9	200	55
Alabama			25-59	.424	10-26	.385	8-18	.444	12-29-41	20	68	13	13	4	3	200	32
at #3 Tennessee	Jan. 19	W, 71-68	28-64	.438	3-12	.250	12-16	.750	11-25-36	18	71	16	9	7	6	200	44
at Vanderbilt			30-60	.500	10-21	.476	13-21	.619	7-26-33	29	83	17	15	3	5	225	37
#1 Tennessee	Jan. 23	W, 88-83 O	T 27-58	.466	5-20	.250	29-32	.906	5-25-30	20	88	16	8	7	5	225	38
West Virginia			24-55	.436	8-21	.381	10-18	.556	11-26-37	25	66	14	24	5	9	200	21
at #1 Tennessee	Jan. 26	W, 83-66	29-61	.475	6-16	.375	19-26	.731	11-22-33	19	83	19	16	5	10	200	31
at South Carolina		14/ 00 70	23-57	.404	7-22	.318	17-29	.586	14-17-31	19	70	7	14	3	4	200	38
#1 Tennessee	Jan. 29	W, 92-70	36-64		7-19	.368	13-20	.650	13-26-39	20	92	17	10	4	8	200	47
at Texas A&M	F-1- 2	W 07.70	29-66		12-27	.444	6-12	.500	13-16-29	8	76	16	10	2	3	200	39
#1 Tennessee	Feb. 2	W, 93-76	40-62 23-65	.645 .354	9-20 8-27	.450	4-4 6-8	1.000 .750	6-27-33 14-22-36	14 13	93 60	28 11	8	5 2	5	200	46 31
Missouri at #1 Tennessee	Feb. 5	W, 72-60	26-53		5-15	.333	15-19	.789	6-28-34	11	72	19	8	9	5	200	37
Florida	reu. J	VV, 72-00	21-59	.356	8-26	.308	11-16	.688	15-18-33	19	61	11	12	5	6	200	30
at #1 Tennessee	Feb. 9	W, 73-61	28-53		6-14	.429	11-16	.688	8-23-31	16	73	17	13	4	2	200	36
South Carolina	1 00. 5	11, 70 01	26-63		14-23	.609	7-12	.583	12-21-33	9	73	17	10	5	6	200	36
at #1 Tennessee	Feb. 13	W, 85-73	34-69		9-20	.450	8-8	1.000	13-27-40	10	85	22	10	7	5	200	49
at #5 Kentucky		,		.547	5-13	.385	23-33	.697	12-27-39	15	86	14	11	6	6	200	37
#1 Tennessee	Feb. 16	L, 86-69	24-59	.407	7-25	.280	14-18	.778	9-17-26	25	69	11	9	1	4	200	31
Vanderbilt			18-56	.321	7-23	.304	3-6	.500	8-25-33	15	46	11	12	1	6	200	27
at #5 Tennessee	Feb. 19	W, 58-46	23-56		6-21	.286	6-9	.667	9-31-40	11	58	13	11	4	6	200	36
at #13 LSU			25-65		8-25	.320	24-31	.774	13-24-37	17	82	8	7	1	7	200	31
#5 Tennessee	Feb. 23	L, 82-80 OT			8-22	.364	12-16	.750	13-30-42	22	80	10	14	3	4	200	36
at Ole Miss			24-58		9-23	.391	14-15	.933	7-25-32	17	71	14	10	2	5	200	39
#7 Tennessee	Feb. 27	W, 73-71	29-56		3-13	.231	12-16	.750	4-28-32	14	73	16	9	3	7	200	34
#4 Kentucky	Mari L O) A / 71 50	14-44	.318	5-19	.263	19-29	.655	9-30-39	16	52	11	17	5	3	200	24
at #7 Tennessee	March 2	W, 71-52	27-62	.435	8-22	.364	9-14	.643	8-28-36	22	71	15	5	5	8	200	37
Mississippi State	Mensk F	\\/ 71 [4	19-57	.333	4-16	.250	12-22	.545	16-24-40	14	54	8	17	1	9	200	25
at #5 Tennessee	March 5	W, 71-54	26-61	.426	6-23	.261	13-17	.765	15-29-44	13	71	17	15	8	12	200	31
at Auburn	March 0	1 04.00	26-56		13-34	.382	19-24 17-16	.792	7-20-27 15-24-70	16 10	84	16 14	5 17	3	11 z	200	35 41
#5 Tennessee	March 9	L, 84-80	29-61 28-62	.475	9-28 9-25	.321	13-16 11-20	.813 .550	15-24-39 15-20-35	18 19	80 76	14 11	13 11	3 4	3 6	200	41 28
vs. Mississippi State #8 Tennessee	March 1E	W, 83-76	34-66		9-25 5-11	.455	10-15	.667	16-24-40	18 14	83	21	9	7	10	200	28 34
vs. #4 Kentucky	כו ווטומויו	vv, 03-70	34-00	.515	J-11	.455	10-15	.00/	10-24-40	14	03	21	9	1	10	200	34
vs. ma Nelliucky																	

#8 Tennessee March 16

Rankings listed are Associated Press

GAME-BY-GAME POINTS, REBOUNDS & ASSISTS

Al	exander	Jordan Bone	Jordan Bowden	D.J. Burns	Lucas Campbell	John Fulkerson	Brock Jancek	Jalen Johnson	Zach Kent	Yves Pons	Admiral Schofield	Lamonté Turner	Derrick Walker	Grant Williams	Brad Woodson
Lenoir-Rhyne	16-5-1	18-6-3	11-2-6	DNP	0-1-0	6-5-2	0-0-0	INJ	INJ	7-5-1	13-9-4	INJ	2-3-1	13-7-5	0-1-0
Louisiana 1	10-5-1	10-2-8	10-2-4	DNP	DNP	5-2-3	DNP	2-2-0	INJ	4-7-1	15-7-7	INJ	0-1-0	31-10-3	DNP
Georgia Tech	12-9-1	15-1-1	5-11-2	DNP	DNP	1-6-1	DNP	3-1-0	INJ	0-0-0	8-7-4	INJ	DNP	22-8-3	DNP
vs. Louisville	7-6-1	11-2-6	4-2-2	DNP	DNP	11-1-0	DNP	DNP	INJ	2-4-1	20-6-4	13-5-4	0-0-0	24-9-4	DNP
vs. #2 Kansas 1	10-7-0	16-6-5	4-4-1	DNP	DNP	0-2-2	DNP	DNP	INJ	2-1-0	21-6-2	10-3-3	0-2-0	18-8-6	DNP
Eastern Kentucky	7-7-1	14-2-7	7-1-1	DNP	0-0-0	2-8-2	0-0-0	4-3-0	INJ	10-5-1	20-4-1	7-5-5	0-2-0	21-11-5	0-0-1
Texas A&M-Corpus Christi	12-10-1	7-2-10	14-4-1	DNP	0-0-1	2-2-0	0-0-0	6-0-0	INJ	2-0-0	16-3-2	INJ	3-4-0	14-9-4	3-0-1
vs. #1 Gonzaga	6-7-1	5-2-9	11-1-4	DNP	DNP	5-5-0	DNP	0-0-0	INJ	7-6-1	30-6-1	INJ	0-0-0	16-12-7	DNP
at Memphis 1	10-9-1	17-1-3	12-5-6	DNP	DNP	5-6-2	DNP	3-0-0	INJ	7-1-1	29-11-2	INJ	0-0-1	19-4-5	DNP
Samford 1	0-5-0	24-1-11	6-3-3	DNP	DNP	INJ	DNP	0-3-0	INJ	4-9-4	18-7-2	INJ	5-1-0	16-5-2	DNP
Wake Forest 1	9-8-0	18-4-5	6-3-2	DNP	0-0-0	0-1-1	DNP	6-1-2	INJ	0-1-2	12-3-3	INJ	0-2-0	22-10-2	DNP
Tennessee Tech	8-5-1	16-0-10	5-6-6	DNP	3-1-0	15-4-1	0-1-0	0-2-1	INJ	8-4-1	16-3-1	INJ	0-3-1	25-7-2	INJ
Georgia 1:	2-14-2	11-2-5	20-3-2	DNP	2-1-0	0-0-2	0-1-0	2-2-2	INJ	0-0-1	18-6-3	6-1-2	5-2-1	18-8-5	2-0-0
at Missouri 1	14-17-1	17-5-5	20-1-0	DNP	DNP	4-1-0	DNP	DNP	INJ	3-0-0	16-9-4	9-2-1	0-0-0	4-1-1	DNP
at Florida	2-5-0	8-5-5	17-2-1	DNP	DNP	2-1-0	DNP	DNP	INJ	3-1-1	14-8-2	12-1-1	0-0-1	20-9-4	DNP
Arkansas 1	12-5-0	8-2-8	19-1-1	DNP	DNP	7-4-2	0-0-0	0-0-0	INJ	1-2-0	17-5-2	21-2-2	3-2-0	18-7-4	DNP
Alabama	6-9-0	10-2-7	12-4-4	DNP	DNP	0-2-0	DNP	DNP	INJ	4-3-0	12-11-4	6-0-1	DNP	21-2-0	DNP
at Vanderbilt	6-5-0	14-2-7	9-4-2	DNP	DNP	0-0-0	DNP	DNP	INJ	0-2-0	6-4-0	8-2-5	2-0-0	43-8-2	DNP
West Virginia	2-4-0	9-5-5	15-1-2	DNP	DNP	1-2-0	DNP	0-0-0	INJ	0-0-0	14-10-2	23-2-5	0-0-1	19-3-4	DNP
at South Carolina	2-3-1	19-5-9	INJ	DNP	DNP	6-3-0	DNP	2-1-0	INJ	0-0-0	24-9-4	13-1-3	3-3-0	23-9-0	DNP
at Texas A&M	4-8-2	18-5-10	16-2-4	DNP	DNP	0-2-0	DNP	0-0-0	DNP	0-0-0	14-3-1	19-2-7	0-0-0	22-10-4	DNP
Missouri	6-8-1	11-4-7	12-6-0	DNP	DNP	2-2-0	DNP	0-0-0	DNP	6-1-2	13-1-1	9-1-6	DNP	13-6-2	DNP
Florida	6-3-0	10-5-5	13-5-2	DNP	DNP	5-0-0	DNP	0-0-2	DNP	INJ	14-6-2	9-3-3	0-0-0	16-6-3	DNP
South Carolina 1	10-3-1	10-5-6	16-4-1	DNP	DNP	6-3-1	DNP	4-1-1	DNP	0-0-0	21-10-1	10-4-4	DNP	8-9-7	DNP
at #5 Kentucky	4-3-0	19-1-6	3-1-0	DNP	DNP	3-2-0	DNP	0-0-0	DNP	3-0-0	17-6-0	4-3-3	0-0-0	16-8-2	DNP
Vanderbilt :	3-3-0	9-3-6	4-2-2	DNP	DNP	2-3-0	DNP	2-2-0	DNP	0-3-0	12-5-0	12-5-4	0-1-0	14-11-1	DNP
at #13 LSU	7-6-0	13-3-0	4-5-1	DNP	DNP	2-4-1	DNP	ILLNESS	DNP	2-1-0	27-9-1	7-4-3	0-0-1	18-9-3	DNP
at Ole Miss	3-4-0	9-5-4	4-2-2	DNP	DNP	6-3-1	DNP	0-0-0	DNP	2-0-0	11-6-1	17-4-4	0-0-0	21-6-4	DNP
#4 Kentucky	0-6-1	27-3-3	9-2-1	DNP	DNP	0-2-1	DNP	DNP	DNP	0-3-0	7-7-1	4-2-6	0-2-0	24-7-2	DNP
Mississippi State 6	5-10-0	5-4-6	12-6-1	DNP	0-0-0	2-3-0	DNP	5-1-0	DNP	0-1-0	18-4-1	4-1-6	2-1-0	14-10-3	3-0-0
at Auburn	4-8-0	17-3-7	16-6-1	DNP	DNP	0-1-0	DNP	0-0-0	DNP	DNP	13-3-0	5-6-3	0-1-0	25-9-3	DNP
vs. Mississippi State 1 vs. #4 Kentucky	16-9-1	14-4-9	10-5-1	DNP	DNP	2-3-0	DNP	0-0-0	DNP	0-0-0	20-7-2	5-2-8	DNP	16-4-0	DNP

Rankings listed are Associated Press

GAME-BY-GA	IME ST	ARTERS									
ODDONENT		•	-		_	OPPONENT	1	2	3	4	5
OPPONENT	1	2	3	4	5	at Texas A&M	Bone	Turner	Schofield	Williams	Alexand
Lenoir-Rhyne	Bone	Bowden	Schofield	Williams	Alexander	Missouri	Bone	Turner	Schofield	Williams	Alexand
Louisiana	Bone	Bowden	Schofield	Williams	Alexander	Florida	Bone	Turner	Schofield	Williams	Alexand
Georgia Tech	Bone	Bowden	Schofield	Williams	Alexander	South Carolina	Bone	Turner	Schofield	Williams	Alexand
vs. Louisville	Bone	Bowden	Schofield	Williams	Alexander	at #5 Kentucky	Bone	Turner	Schofield	Williams	Alexand
vs. #2 Kansas	Bone	Bowden	Schofield	Williams	Alexander	Vanderbilt	Bone	Turner	Schofield	Williams	Alexand
Eastern Kentucky	Bone	Pons	Schofield	Williams	Alexander	at #13 LSU	Bone	Turner	Schofield	Williams	Alexand
Texas A&M-CC	Bone	Pons	Schofield	Williams	Alexander	at Ole Miss	Bone	Turner	Schofield	Williams	Alexand
vs. #1 Gonzaga	Bone	Pons	Schofield	Williams	Alexander	#4 Kentucky	Bone	Turner	Schofield	Williams	Alexand
at Memphis	Bone	Pons	Schofield	Williams	Alexander	Mississippi State	Bone	Turner	Schofield	Williams	Alexand
Samford	Bone	Pons	Schofield	Williams	Alexander	at Auburn	Bone	Turner	Schofield	Williams	Alexand
Wake Forest	Bone	Pons	Schofield	Williams	Alexander	vs. Mississippi State		Turner	Schofield	Williams	Alexand
Tennessee Tech	Bone	Pons	Schofield	Williams	Alexander	vs. #4 Kentucky	Done	Turrier	Schoneid	Williams	Alexand
Georgia	Bone	Pons	Schofield	Williams	Alexander	VS. #4 Neritucky					
at Missouri	Bone	Pons	Schofield	Williams	Alexander						
at Florida	Bone	Pons	Schofield	Williams	Alexander						
Arkansas	Bone	Pons	Schofield	Williams	Alexander						
Alabama	Bone	Pons	Schofield	Williams	Alexander						
at Vanderbilt	Bone	Pons	Schofield	Williams	Alexander						
West Virginia	Bone	Turner	Schofield	Williams	Alexander						
at South Carolina	Bone	Turner	Schofield	Williams	Alexander						

TENNESSEE BASKETBALL

HIGHS & LOWS

Individual Category	Tennessee	Opponent
Points	43 by Grant Williams at Vanderbilt (1/23/19)	31 by Kyvon Davenport, Memphis (12/15/18)
Points (Half)	25 (2nd Half) by Grant Williams at Vanderbilt (1/23/19) 25 (2nd Half) by Admiral Schofield vs. Gonzaga (12/9/18)	26 by Kyvon Davenport (2nd Half), Memphis (12/15/18)
Field Goals Made	12 by Admiral Schofield vs. Gonzaga (12/9/18)	12 by Kyvon Davenport, Memphis (12/15/18)
Field Goals Attempted	22 by Admiral Schofield 3x, last at LSU (2/23/19)	22 by Javonte Smart, LSU (2/23/19)
Field Goal Percentage (min. 5 made)	.909 (10-11) by Grant Williams vs. Tennessee Tech (12/29/18)	.750 (9-12) by PJ Washington, Kentucky (2/16/19)
3-Pointers Made	6 by Admiral Schofield vs. Gonzaga (12/9/18)	7 by Isaiah Joe, Arkansas (1/15/19)
3-Pointers Attempted	10 by Admiral Schofield vs. Gonzaga (12/9/18)	13 by Isaiah Joe, Arkansas (1/15/19)
3-Point Percentage (min. 2 made)	1.000 (5-5) by Jordan Bone vs. Kentucky (3/2/19)	1.000 (5-5) by Aric Holman, Mississippi State (3/15/19)
Free Throws Made	23 by Grant Williams at Vanderbilt (1/23/19)	12 by Chris Silva, South Carolina (1/29/19)
Free Throws Attempted	23 by Grant Williams at Vanderbilt (1/23/19)	16 by Chris Silva, South Carolina (1/29/19)
Free Throw Percentage (min. 3 made)	1.000 (23-23) by Grant Williams at Vanderbilt (1/23/19)	1.000 (10-10) by Nick Mayo, Eastern Kentucky (11/28/18)
Offensive Rebounds	7 by Kyle Alexander at Missouri (1/8/19) and vs. Miss. State (3/15/19)	
Defensive Rebounds	11 by Kyle Alexander vs. Georgia (1/5/19)	12 by Chris Silva, South Carolina (2/13/19)
Total Rebounds	17 by Kyle Alexander vs. Georgia (1/3/19)	15 by Chris Silva, South Carolina (2/13/19)
Assists	11 by Jordan Bone vs. Samford (12/19/18)	9 twice, last by Josh Perkins, Gonzaga (12/9/18)
Blocks	5 by Kyle Alexander vs. Alabama (1/19/19)	3 by K. Hayes, Florida (2/9/19) and N. Richards, Kentucky (3/2/19)
Steals	4 multiple times, last by Lamonté Turner vs. Miss. State (3/15/19)	
Minutes Played	40 by Jordan Bone vs. Kansas (11/23/18)	45 by Skylar Mays, LSU (2/23/19)
Team Category	Tennessee	Opponent
Points	106 vs. Arkansas (1/15/19)	92 by Memphis (12/15/18)
Low	58 vs. Vanderbilt (2/19/19)	41 by Lenoir-Rhyne (11/6/18)
Points (Half)	55 (1st Half) vs. vs. Arkansas (1/15/19)	57 (2nd Half) by Memphis (12/15/18)
Low	22 (2nd Half) vs. Vanderbilt (2/19/19)	11 (2nd Half) by Lenoir-Rhyne (11/6/18)
Field Goals Made	40 at Texas A&M (2/2/19)	33 by Memphis (12/15/18)
Low	19 vs. Georgia Tech (11/13/18)	14 by Lenoir-Rhyne (11/6/18) and Kentucky (3/2/19)
Field Goals Attempted	75 vs. Kansas (11/23/18)	77 by Memphis (12/15/18)
Low	48 vs. Georgia Tech (11/13/18)	53 by Georgia (1/5/19) and by Kentucky (2/16/19)
Field Goal Percentage	.645 (40-62) at Texas A&M (2/2/19)	.547 (29-53) at Kentucky (2/16/19)
Low	.396 (19-48) vs. Georgia Tech (11/13/18)	.209 (14-67) by Lenoir-Rhyne (11/6/18)
3-Pointers Made	12 vs. Gonzaga (12/9/18)	14 by South Carolina (2/13/19)
Low 3-Pointers Attempted	3 multiple times, last at Ole Miss (2/27/19) 29 vs. Gonzaga (12/9/18)	1 by by Georgia (1/5/19) 35 by Lenoir-Rhyne (11/6/18)
Low	8 vs. Tennessee Tech (12/29/18)	13 by Kentucky (2/16/19)
3-Point Percentage	.611 (11-18) vs. Arkansas (1/15/19)	.609 (14-23) by South Carolina (2/13/19)
Low	.231 (3-13) AT Ole Miss (2/27/19)	.050 (1-20) by Georgia (1/5/19)
Free Throws Made	39 at Memphis (12/15/18)	24 by LSU (2/23/19)
Low	6 vs. Gonzaga (12/9/18) and vs. Vanderbilt (2/19/19)	3 by Vanderbilt (2/19/19)
Free Throws Attempted	46 at Memphis (12/15/18)	34 by Kansas (11/23/18)
Low	4 at Texas A&M (2/19/19)	6 by A&M-Corpus Christi (12/2/18) and Vanderbilt (2/19/19)
Free Throw Percentage	1.000 (8-8) vs. South Carolina (2/13/19)	.857 (18-21) by Georgia Tech (11/13/18)
Low	.600 (12-20) vs. Samford (12/19/18)	.250 (5-20) by Tennessee Tech (12/29/18)
Personal Fouls	25 vs. Kansas (11/23/18) and at Kentucky (2/16/19)	35 by Memphis (12/15/18)
Low	7 vs. Texas A&M-Corpus Christi (12/2/18)	8 by Texas A&M (2/2/19)
Total Rebounds	50 vs. Eastern Kentucky (11/28/18)	43 by Kansas (11/23/18)
Low	26 at Kentucky (2/16/19)	27 by Tennessee Tech (12/29/18) and Auburn (3/9/19)
Offensive Rebounds	18 vs. Eastern Kentucky (11/28/18)	18 by Memphis (12/15/18)
Low	4 vs. Texas A&M-Corpus Christi (12/2/18) and at Ole Miss (2/27/19)	
Assists	28 at Texas A&M (2/2/19) 10 at LSU (2/23/19)	21 by Memphis (12/15/18) 5 by Georgia Tech (11/13/18)
Turnovers	18 at Memphis (12/15/18)	24 by West Virginia (1/26/19)
Low	5 vs. Wake Forest (12/22/18) and vs. Kentucky (3/2/19)	5 by Auburn (3/9/19)
Blocks	12 vs. Tennessee Tech (12/29/18)	6 by Kentucky (2/16/19)
Low	1 at Kentucky (2/16/19)	0 by Eastern Kentucky (11/28/18)
Steals	12 vs. Mississippi State (3/5/19)	13 by Eastern Kentucky (11/28/18)
Low	2 vs. Gonzaga (12/9/18) and vs. Florida (2/9/19)	2 by Missouri (2/5/19)
Dunks	12 vs. Tennessee Tech (12/29/18)	
Low	N/A	

SUPERLATIVES

	_		_
Ť	Games	Totals	Average
Home	18	342,615	19,034
Away	10	128,601	12,860
Neutral	4	40,219	10,055
Total	32	536,705	16,772

TENNESSEE'S RECORD WHEN
Leading at halftime 26-3 Trailing at halftime 2-1 Tied at halftime 0-0
Leading with 10:00 remaining 25-3 Trailing with 10:00 remaining 3-1 Tied with 10:00 remaining 0-0
Leading with 5:00 remaining 24-1 Trailing with 5:00 remaining 4-3 Tied with 5:00 remaining 0-0
In Overtime1-2
Tennessee out-rebounds opponent
Tennessee commits more turnovers
Tennessee shoots 50 percent or better18-0 Opponent shoots 50 percent or better12
Tennessee shoots less than 50 percent10-4 Opponent shoots less than 50 percent27-2
Tennessee shoots better than opponent
Tennessee has more free-throw attempts13-0 Opponent has more free-throw attempts13-4 Same amount of free-throw attempts2-0
Tennessee bench outscores opponent bench12-0 Opponent bench outscores Tennessee bench14-3 Benches score the same2-1
Tennessee scores less than 50 0-0 Tennessee scores between 50-59 1-0 Tennessee scores between 60-69 1-1 Tennessee scores between 70-79 9-0 Tennessee scores between 80-89 9-3 Tennessee scores between 90-99 6-0 Tennessee scores 100 or more 2-0
Opponent scores less than 50
In November 5-1 In December 6-0 In January 8-0 In February 6-2 In March 3-1
On Monday 0-0 On Tuesday 8-0 On Wednesday 6-0 On Thursday 0-0 On Friday 2-1 On Saturday 10-3 On Sunday 2-0

age 034	13-0 11-3	Bone Bone
860 055 ,772	Margin (of Victor
	Wins Losses	1 :
.26-3 2-1 0-0 .25-3 3-1 0-0 24-1 4-3 0-0 1-2 19-2 8-2 1-0	Tennesse Oppone Fewest I Tennesse Oppone	rits 40 First Half ee 31 nts 24 Halftime ee 29
3-2 .24-2 1-0	Jump Ba Tennesso Oppone	
18-0 1-2 10-4 27-2 26-2 2-2 0-0	Jump Sh 3-Pointe Lay-up Free Thr Dunk	r
13-0 13-4 2-0 12-0 14-3 2-1	Scored I Admiral Grant W Jordan E Kyle Ale Yves Poi	Bone xander
0-0 1-0 1-1 9-0 9-3 6-0 2-0	First Off Jordan E John Ful Yves Por Lamonte	lkerson ns
2-06-09-07-03-41-00-05-16-08-06-23-1	Dunks Kyle Ale Grant W Yves Por	illiams ns Schofield Bowden Ikerson Bone Walker É Turner
0-0 8-0 6-0 0-0		

Starting Lineups (listed i W-L	n order of positions, 1-5)		
	Schofield, Williams, Alexand	der	
, ,	hofield, Williams, Alexander		
11-3 Bone, Turner, S	chofield, Williams, Alexande	r	
Margin of Victory/Defeat			
1 2 3	4 5 6 7 8	9 10 11-15 16-	19 20-24 25+
Wins - 1 2	- 1 - 1 -	1 1 6 6	5 4 5
Losses - 1 -	1 - 1	1	
Most First Half Points		Most Second Half Points	
	Arkansas (1/15/19)		1emphis, vs. West Virginia
Opponents 40 Loui	isville (11/21/18)	Opponents 57 Mer	mphis (12/15/18)
Fewest First Half Points		Fewest Second Half Points	
	/VU (1/26/19), at Kentucky (2/16/19)		Vanderbilt (2/19/19)
	gia (1/5/19) and Kentucky (3/2/19)		oir-Rhyne (11/6/18)
Largest Halftime Lead	2 4/5/10	Largest Margin of Victory	C : (1/5/10)
	Georgia (1/5/19)		Georgia (1/5/19)
Opponents 6 Ken	tucky (2/16/19)	Opponents 17 Ken	tucky (1/16/19)
Jump Balls Controlled	Points Leader* Sea Car	Blocks Leader* Sea Car	Double-Doubles Sea Car
Tennessee 22	Grant Williams 15 36	Kyle Alexander 16 58	Grant Williams 7 12
Opponents 11	Admiral Schofield 10 20	Grant Williams 13 47	Admiral Schofield 4 9
- Prince of the second	Jordan Bone 4 11	John Fulkerson 5 10	Kyle Alexander 3 5
How Scored First Points	Jordan Bowden 2 6	Admiral Schofield 3 12	Jordan Bone 3 3
Jump Shot 10	Lamonté Turner 2 15	Yves Pons 2 2	John Fulkerson - 1
3-Pointer 8	Dah Laadau* Caa Cau	Jordan Bone 1 1	Charman Braum Can Ca
Lay-up 7 Free Throw 4	Reb. Leader* Sea Car Grant Williams 20 42	Jordan Bowden 1 5 Derrick Walker - 2	Charges Drawn Sea Ca Grant Williams 9 27
Dunk 3	Admiral Schofield 10 35	Lamonté Turner - 1	Kyle Alexander 5 20
Hook/Over Shoulder -	Kyle Alexander 6 23	Brad Woodson - 1	Admiral Schofield 7 32
Tip-in -	Jordan Bowden 1 7		Yves Pons 3 3
	Yves Pons 1 1	10+ Points Sea Car	Brad Woodson 1 1
Scored UT's First Points	Lamonté Turner - 5	Grant Williams 30 79	Lamonté Turner - 6
Admiral Schofield 9	John Fulkerson - 4	Admiral Schofield 29 81	John Fulkerson - 1
Grant Williams 8 Jordan Bone 7	Jordan Bone - 1 Derrick Walker - 1	Jordan Bone 24 40 Jordan Bowden 18 42	Floor Burns
Kyle Alexander 5	Deffick Walker - 1	Kyle Alexander 13 20	(Diving Efforts) Sea Car
Yves Pons 2	Assists Leader* Sea Car	Lamonté Turner 10 40	Kyle Alexander 26 77
Lamonté Turner 1	Jordan Bone 24 54	John Fulkerson 2 4	Grant Williams 20 51
	Grant Williams 5 13	Yves Pons 1 1	Admiral Schofield 16 47
First Off UT Bench [^]	Lamonté Turner 5 21	Derrick Walker - 1	Jordan Bowden 12 28
Jordan Bowden 18	Jordan Bowden 3 10		Jordan Bone 10 18
John Fulkerson 16 Yves Pons 4	Admiral Schofield 1 7 John Fulkerson - 2	20+ Points Sea Car Grant Williams 14 25	John Fulkerson 9 22 Derrick Walker 8 16
Lamonté Turner 3	John Fulkerson - 2	Admiral Schofield 9 16	Yves Pons 6 7
Editionic famer 5	Steals Leader* Sea Car	Jordan Bone 2 4	Lamonté Turner 6 16
^ includes multiple subs	Grant Williams 12 24	Jordan Bowden 2 4	Brad Woodson - 1
•	Admiral Schofield 10 29	Lamonté Turner 2 7	
Dunks Sea Car	Lamonté Turner 7 22		Free Throws in
Kyle Alexander 30 63	John Fulkerson 6 15	30+ Points Sea Car	Final Four Minutes
Grant Williams 19 45 Yves Pons 15 18	Jordan Bone 4 15 Jordan Bowden 4 29	Grant Williams 2 5 Admiral Schofield 1 1	Brad Woodson 2-2 Jordan Bone 28-30
Admiral Schofield 15 39	Kyle Alexander 1 10	Autiliai Scholleid T	Grant Williams 28-30
Jordan Bowden 13 25	Jalen Johnson 1 2	40+ Points Sea Car	Lamonté Turner 6-8
John Fulkerson 12 17	Yves Pons 1 3	Grant Williams 1 1	Admiral Schofield 4-7
Jordan Bone 4 6	Derrick Walker 1 1		Jordan Bowden 4-7
Darrial Mallery 2 7	Drad Wandson 1	10 Debeunde Con Con	John Fullrargen 2 A

2 7

2 3

3

Brad Woodson

10+ Rebounds Sea Car

Grant Williams 7 15

Admiral Schofield 4 10

Kyle Alexander 4 9

1

1

Sea Car

4 4

Jordan Bowden 1

John Fulkerson

10+ Assists

Jordan Bone

Official Basketball Box Score -- Game Totals -- Final Statistics Lenoir-Rhyne vs Tennessee 11/6/18 7:01 p.m. at Knoxville, Tenn. (Thompson-Boling Arena)



Player Bertrand Awana Mason Hawks Djibril Diallo Cory Thomas R.J. Gunn Davion Bradford Khalleel Dailey Deontae Weaver Jalen Johnson Deontae Weav Jalen Johnson Darius Simmoi Filip Leskovar Tyson McClain Luke Baqby Cody Davis Manny Wembi Nick Bridges Team

0 1 0 0+ 0 25 0 0+ Team Totals 14-67 7-35 6-11 16 24 40 20 41 7 200 FG % 1st Half: 10-35 28.6% 2nd half: 4-32 12.5% Game: 14-67 20.9% 3FG % 1st Half: 7-20 35.0% 2nd half: 0-15 0.0% Game: 7-35 20.0% FT % 1st Half: 3-4 75.0% 2nd half: 3-7 42.9% Game: 6-11 54.5%

Te	nnessee 86 • 1-0														
			Total	3-Ptr			boun								
	Player		FG-FGA	FG-FGA	FT-FTA	Off	Def	Tot	PF	TP	A	TO	Blk	Stl	Min
02	Williams, Grant	f	5-9	1-2	2-2	0	7	7	2	13	5	1	2	2	29
11	Alexander, Kyle	f	5-8	0-1	6-8	2	3	5	1	16	1	4	4	1	24
00	Bone, Jordan	g	8-12	0-2	2-2	0	6	6	0	18	3	1	0	2	26
05	Schofield, Admiral	9	6-12	1-4	0-0	1	8	9	2	13	4	0	0	1	30
23	Bowden, Jordan	g	3-8	3-5	2-2	1	- 1	2	4	11	6	0	1	0	29
04	Fleschman, Jacob		0-0	0-0	0-0	0	0	0	1	0	0	1	0	0	2
10	Fulkerson, John		3-3	0-0	0-1	1	- 4	5	1	6	2	2	0	2	18
12	Woodson, Brad		0-0	0-0	0-0	0	1	1	1	0	0	0	0	0	3
15	Walker, Derrick		1-3	0-0	0-3	0	3	3	2	2	1	1	0	0	14
24	Campbell, Lucas		0-0	0-0	0-0	0	1	1	0	0	0	0	0	0	2
34	Jancek, Brock		0-1	0-0	0-0	0	0	0	0	0	0	0	0	0	2
35	Pons, Yves		3-4	0-0	1-3	3	2	5	2	7	1	1	3	1	21
	Team					1	- 4	- 5							
	Totals		34-60	5-14	13-21	9	40	49	16	86	23	11	10	9	200
3FG	% 1st Half: 18-30 60.0% % 1st Half: 3-9 33.3% % 1st Half: 11-13 84.6%	2nd 2nd	half: 2	i-30 53.3 i-5 40.0 i-8 25.0	1% Gan	ne:	5-14	35	.7% .7% .9%						Deadbal Debound 1

Officials: Byron Jarrett, Brian Shey, Stephen Orkus, Jr. Technical fouls: Lenoir-Rhyne-None. Tennessee-None. Attendance: 16156



Last FG - LR 2nd-01:22, UT 2nd-02:50. Largest lead - LR by 1 1st-18:08, UT by 47 2nd-05:16. LR led for 00:24. UT led for 38:14. Game was tied for 01:22.

- All five of Tennessee's starters scored in double digits, as the Vols rolled to a 86-41 season-opening victory over Lenoir-Rhyne in front of a crowd of 16,156 at Thompson-Boling Arena on Nov. 6, 2018.
- Dolling Areta Gi (1704), 2016.

 The sixth-ranked Vols built a 20-point halftime lead before opening the second half on a 19-0 run over the first 8:47 of play to put the game away. In the second half, Tennessee held Lenoir-Rhyne to 11 points on 4-of-32 (12.5 percent) shooting during the period.
- Jordan Bone led Tennessee (1-0) in scoring with 18 points on 8-of-12 shooting to go along with six boards and three assists, followed by a career-high 16 points from Kyle Alexander Alexander also added five rebounds and four blocks.
- · Grant Williams and Admiral Schofield both chipped in 13 points. Williams finished with seven rebounds, five assists, two blocks and two steals. Schofield tallied a game-high nine boards and four assists. **Jordan Bowden** recorded 11 points and a game-high six assists.

 • After starting the game 6-for-10 from 3-point range, the Bears finished the game 1-of-
- 25 from beyond the arc. Overall, the Bears finished 4-for-32 (12.5 percent) from the field
- Vols sophomore Yves Pons set career-highs for points (7), rebounds (5) and blocks (3)

Official Basketball Box Score -- Game Totals -- Final Statistics Louisiana vs Tennessee 11/09/18 7:02 p.m. at Knoxville, Tenn. (Thompson-Boling Arena)

Total 3-Ptr



**	Player		FG-FGA	FG-FGA	FT-FTA	Off	Def	Tot	PF	TP	Α	TO	Blk	Stl	Min
11	Davis, Jerekius	f	1-2	0-1	0-0	0	1	1	3	2	1	0	0	0	12
23	Gant, JaKeenan	f	8-15	1-5	1-2	1	5	6	5	18	0	2	1	3	29
00	Russell, Cedric	g	3-6	3-6	0-0	0	1	1	0	9	0	1	0	0	29
01	Marquetti, Malik	9	3-13	2-6	0-0	3	6	9		8	1	1	0	1	38
35	Stroman, Marcus	9	4-11	1-2	2-3	1	3	4	3	11	9	3	0	2	34
03	Hayes, Jeremy		2-7	1-4	0-2	0	0	0	0	5	0	1	0	1	16
05	Wesley, Trajan		0-1	0-1	2-2	0	0	0	0	2	0	1	0	0	11
15	Hardy, P.J.		0-1	0-0	0-0	0	1	1	0	0	0	0	0	0	6
55	Miller, Justin		4-7	0-0	2-5	3	1	4	4	10	0	3	0	0	25
	Team					5	2	7							
	Totals		25-63	8-25	7-14	13	20	33	16	65	11	12	1	7	200
3FG FT	6 % 1st Half: 13-30 43.3% 6 % 1st Half: 3-10 30.0% 7 % 1st Half: 2-4 50.0%	2no	i half: 12 i half: 5 i half: 5	15 33.3	1% Gan	ne:	8-25		.7% !.0% !.0%						Deadball lebounds 3
	miessee 67 ¥ 2-0					_									

Te	nnessee 87 • 2-0														
			Total	3-Ptr		Rel	ooun	nds							
**	Player		FG-FGA	FG-FGA	FT-FTA	Off	Def	Tot	PF	TP	Α	TO	Blk	Stl	Min
02	Williams, Grant	f	11-15	3-4	6-7	3	7	10	3	31	3	3	0	2	34
11	Alexander, Kyle	f	4-6	0-0	2-2	3	2	5	0	10	1	0	3	0	30
00	Bone, Jordan	9	4-13	2-7	0-0	0	2	2	3	10	8	3	0	0	28
05	Schofield, Admiral	9	7-16	1-4	0-0	0	7	7	2	15	7	4	0	0	35
23	Bowden, Jordan	g	3-6	3-5	1-1	0	2	2	1	10	4	1	0	0	31
10	Fulkerson, John		2-2	0-0	1-2	1	1	2	1	5	3	0	0	0	18
13	Johnson, Jalen		1-1	0-0	0-0	1	1	2	1	2	0	0	0	0	4
15	Walker, Derrick		0-1	0-0	0-0	1	0	1	0	0	0	0	0	0	2
35	Pons, Yves		2-3	0-1	0-0	1	6	7	4	4	1	0	1	1	18
	Team					1	1	2							
_	Totals		34-63	9-21	10-12	11	29	40	15	87	27	11	4	3	200
3FC	6 % 1st Half: 20-36 55.6% 6 % 1st Half: 5-11 45.5% 6 % 1st Half: 3-4 75.0%	2nc	half: 4	-27 51.9 -10 40.0 -8 87.5	0% Gan	ne: 3 ne: 1	9-21	42	.0% .9% .3%						Deadball lebounds 0

Officials: Anthony Jordan, Wil Howard, Owen Shortt Technical fouls: Louisiana-None. Tennessee-None.

Louisiana 65 • 1-1

Fast	2nd	Off	In		Total	2nd	1st	Score by periods
e Break	Chance	T/O	Paint	Points	65	34	31	Louisiana
2	13	12	36	UT	87	39	48	Tennessee
	13 - 4 time			LA UT	87	39	:34.	Tennessee

- Grant Williams recorded his fourth career 30-point game, leading No. 6 Tennessee to a 87-65 victory over Louisiana at Thompson-Boling Arena on Nov. 9, 2018. in front of a crowd of 16.864
- Williams finished with 31 points on 11-for-15 shooting, while also collecting 10 rebounds to give him his sixth career double-double.
- Tennessee (2-0) took a 17-point lead into halftime and was never seriously threatened the rest of the night. To open the second half, Louisiana (1-1) hit five of its first seven shots to gradually cut the Vols' lead to 13 points, but the Cajuns never got closer than that margin for the remainder of the game.
- For the second straight game, all five of Tennessee's starters scored in double figures In addition to Williams' 31, Admiral Schofield had 15 while Jordan Bone, Jordan Bowden and Kyle Alexander had 10 apiece.

 Bone tied a career-high with eight assists. Williams' 10 rebounds led the Vols on the
- boards, while Schofield and Yves Pons added seven rebounds each.

 Louisiana came out hot, hitting five of its first six shots to take an early 13-10 lead. On the next possession, a 3-pointer from Bone jumpstarted a 20-2 Tennessee run.
- Tennessee finished the game with 27 assists, the most since also dishing out 27 against Ole Miss last season on Feb. 3, 2018.

Official Basketball Box Score -- Game Totals -- Final Statistics Georgia Tech vs Tennessee 11/13/18 9:11 p.m. at Knoxville, Tenn. (Thompson-Boling Arena)



**	Player		FG-FGA	FG-FGA	FT-FTA	Off	Def	Tot	PF	TP	A	TO	Blk	Stl	Min
03	Cole, Evan	f	0-2	0-1	0-0	0	3	3	2	0	0	0	0	0	12
34	Gueye, Abdoulaye	f	3-8	0-0	1-2	1	3	4	2	7	0	0	1	1	18
02	Phillips, Shembari	9	1-4	0-2	0-1	0	1	1	3	2	1	0	0	0	22
10	Alvarado, Jose	q	3-11	2-6	0-0	0	1	1	5	8	1	1	0	0	30
13	Haywood II, Curtis	g	1-5	0-4	0-0	0	3	3	1	2	0	1	0	0	15
00	Devoe, Michael		0-6	0-2	0-0	0	2	2	1	0	0	6	0	0	21
01	Banks III, James		1-2	0-0	3-4	2	5	7	5	5	0	1	1	0	16
04	Alston, Brandon		4-8	0-1	8-8	1	3	4	2	16	1	1	0	2	24
05	Wright, Moses		2-6	1-2	2-2	2	1	3	2	7	1	2	0	3	23
12	Moore, Khalid		1-5	0-1	2-2	0	1	1	1	4	1	0	0	0	10
24	Ogbonda, Sylvester		0-1	0-0	2-2	1	1	2	3	2	0	1	0	0	8
35	Sjolund, Kristian		0-0	0-0	0-0	0	0	0	3	0	0	0	0	0	1
	Team					4	2	6				1			
	Totals		16-58	3-19	18-21	11	26	37	30	53	5	14	2	6	200
FG				27 25.9		ne: 1		27	.6%						Deadball
				-6 16.7		ne:			.8%					R	ebounds
FT	% 1st Half: 5-6 83.3%	2nd	half: 13	-15 86.7	°% Gan	ne: 1	8-21	. 85	.7%						1
Ter	nessee 66 • 3-0														
			Total	3-Ptr			oun								
**	Player		FG-FGA	FG-FGA	FT-FTA	Off	Def	Tot	PF	TP	A	TO	Blk	Stl	Min
02	Williams, Grant	f	6-10	0-1	10-16	3	5	8	4	22	3	4	0	0	31
11	Alexander, Kyle	1	3-4	1-1	5-6	4	5	9	4	12	1	0	1	0	32
nn	Bone, Jordan	a	5-11	0-2	5-8	0	1	- 1	0	15	1	3	0	2	34

00 Bone, Jordan 9
05 Schofield, Admiral 9
23 Bowden, Jordan 9
10 Fulkerson, John 13 Johnson, Jalen 35 Pons, Yves
 9
 5-11
 0-2
 5-8
 0
 1
 1
 0
 15
 1
 3
 0
 2
 3
 1
 1
 4
 1
 6
 7
 3
 4
 3
 1
 0
 36
 9
 1-6
 1-2
 2
 2
 1
 10
 11
 3
 5
 2
 1
 0
 1
 3
 5
 2
 1
 0
 1
 3
 0
 1
 3
 0
 1
 3
 0
 1
 3
 0
 1
 3
 0
 1
 3
 0
 1
 3
 0
 1
 3
 0
 1
 3
 0
 1
 3
 0
 1
 3
 0
 1
 3
 0
 1
 3
 0
 1
 0
 0
 0
 1
 1
 3
 0
 1
 0
 0
 0
 1
 1
 0
 0
 0
 0
 0
 1
 1
 0
 19-48 4-12 24-38 11 33 44 19 66 12 13 4 6 200 FG % 1st Half: 9-21 42.9% 2nd half: 10-27 37.0% Game: 19-48 39.6% 3FG % 1st Half: 3-6 50.0% 2nd half: 1-6 16.7% Game: 4-12 33.3% ET % 154 Half: 13-8 65.7% 2nd half: 1-6 10.7% Game: 4-12 33.3% Game: 4-12 35.3%

Officials: Doug Shows, Joe Lindsay, Lee Cassell Technical fouls: Georgia Tech-None. Tennessee-None. Attendance: 16219

by periods	1st	2nd	Total	Points	In	Off	_2nd	Fast	Re
gia Tech	25	28	53	GT	Paint 20	T/0	Chance 11	Break	Be
nessee	33	33	66	UT	22	6	10	4	-
st FG - GT 2nd-00:35, UT 2 roest lead - GT by 2 1st-19							- 1 time. ged - 1 ti		

- No. 5 Tennessee capped off its season-opening, three-game homestand with a hard-fought 66-53 win over Georgia Tech at Thompson-Boling Arena on Nov. 13, 2018, in front of a crowd of 16,219.
- · Grant Williams led the way for the Vols offensively, scoring 22 points on 6-for-10
- shooting. The junior also grabbed eight rebounds.

 Tennessee's defense was stout the entire night, as Georgia Tech (1-1) finished just 28 percent from the field on 16-for-58 shooting. The Yellow Jackets were limited to 3-of-19
- (16 percent) from beyond the 3-point line.

 Tennessee (3-0) had three players score in double-digits on the night. In addition to Williams' 22, **Jordan Bone** finished with 15 points, while **Kyle Alexander** posted 12 points and nine rebounds. Jordan Bowden finished with a career-high 11 rebounds to go along
- with five points.

 Tennessee held the Yellow Jackets without a field goal for nearly eight minutes to begin the second half, allowing the first basket at the 12:12 mark. During that stretch, Georgia Tech was 0-for-11 from the field while the Vols built their lead to 12.
- Guard Brandon Alston led the Yellow Jackets offensively with 1 points

Official Basketball Box Score -- Game Totals -- Final Statistics Louisville vs Tennessee 11/21/18 5:01 p.m. at Brooklyn, N.Y. (Barclays Center)



Louisville 81 • 3-1 Total 3-Ptr Rebounds

**	Player	FG-FGA	FG-FGA	FI-FIA	Off	Det	100	PF	IP	A	10	BIK	Sti	Min
13	KING, V.J.	r 2-9	0-3	5-6	0	3	3	0	9	2	1	0	0	27
24	SUTTON, Dwayne	r 4-8	4-6	0-0	2	3	5	5	12	1	0	0	1	25
23	ENOCH, Steven	0-2	0-0	0-0	1	1	2	4	0	0	2	0	0	13
01	CUNNINGHAM, Christen		1-1	1-2	0	1	1	0	8	1	0	0	2	22
02	PERRY, Darius	2-3	1-2	3-4	0	1	1	3	8	8	1	0	3	31
00	AGAU, Akoy	4-6	0-0	3-3	2	3	5	4	11	0	0	0	0	16
04	FORE, Khwan	0-1	0-1	1-2	0	1	1	0	1	0	0	0	1	7
05	WILLIAMS, Malik	1-3	0-0	1-2	2	1	3	4	3	1	1	1	0	12
30	McMAHON, Ryan	2-6	2-6	0-0	0	0	0	0	6	2	1	1	0	21
33	NWORA, Jordan	8-15	3-9	4-5	1	9	10	0	23	0	8	1	0	26
	Team				1	0	1	1						
	Totals	26-59	11-28	18-24	9	23	32	21	81	15	14	3	7	200
FC	6 % 1st Half: 14-31 45.2% 2	nd half: 13	2-28 42.5	9% Gar	ne:	26-59	9 44	.1%						Deadball

	6 % 1st Half: 7-17 Γ % 1st Half: 5-7	41.2% 71.4%			-11 36.4 3-17 76.5		ne: 1			.0%					R	2,1
Te	nnessee 92 • 4	-0														
				Total	3-Ptr		Reb	ound	is .							
**	Player			FG-FGA	FG-FGA	FT-FTA	Off	Def :	Tot	PF	TP	A	TO	Blk	StI	Min
02	Williams, Grant		f	9-15	0-0	6-9	4	5	9	2	24	4	2	3	0	34
11	Alexander, Kyle		f	3-3	0-0	1-2	2	4	6	3	7	1	3	3	0	29
00	Bone, Jordan		9	4-11	1-4	2-2	0	2	2	2	11	6	1	1	1	29
05	Schofield, Admir	ral	9	7-15	4-8	2-2	0	6	6	1	20	4	3	1	0	36
23	Bowden, Jordan		g	2-3	0-1	0-0	0	2	2	3	4	2	0	0	1	23
01	Turner, Lamonte	9		4-10	3-8	2-4	0	5	5	4	13	4	1	0	2	25
10	Fulkerson, John			4-4	0-0	3-4	0	1	1	3	11	0	0	0	0	11

Team Totals FG % 1st Half: 18-32 56.3% 2nd half: 16-31 51.6% Game: 34-63 54.0% 3FG % 1st Half: 3-8 37.5% 2nd half: 5-14 35.7% Game: 8-22 36.4% FT % 1st Half: 6-10 60.0% 2nd half: 10-15 66.7% Game: 16-25 64.0%

Score by periods	1st	2nd	Total		In	Off	2nd	Fast	
Louisville	40	41	81	Points	Paint	T/O	Chance	Break	Bend 44
Tennessee	45	47	92	UT	28	23	10	8	26

- A 24-13 run during the final nine minutes of play lifted No. 5 Tennessee to a hardfought 92-81 victory over Louisville in the NIT Season Tip-Off at the Barclays Center on Nov. 21, 2018.
- Grant Williams finished with 24 points, nine rebounds, four assists and three blocks. It marked the first time in the junior's career that he's scored 20 or more points in three consecutive games.
- Consecutive gains.

 Five Vols reached double-digit scoring in the game. Admiral Schofield recorded 20 points and six rebounds, including 11 points in the second half to fuel the Vols' offense.

 Lamonté Turner made his season debut and chipped in 13 points.
- Williams and Schofield both reached a significant milestone in the first half, eclipsing the 1,000-point mark for their collegiate careers. They became the 49th and 50th players, respectively, to achieve the feat at Tennessee. Jordan Bone and John Fulkerson both added 11 points each. Bone tallied six assists,
- a block and a steal in the outing, while Fulkerson was a perfect 4-for-4 from the field off the bench for UT.

 UT shot 54 percent (34-of-63) from the floor during the game and dropped 44 points in paint compared to 28 by Louisville. The Big Orange stepped up on defense during crunch time and was able to convert 14 turnovers into 23 points. The Vols also recorded eight blocks and five steals.
- With his 665th career head coaching victory, Tennessee's Rick Barnes moved past the legendary John Wooden on the all-time Division I wins list.

Official Basketball Box Score -- Game Totals -- Final Statistics Tennessee vs Kansas 11/23/18 9:50 p.m. at Brooklyn, N.Y. (Barclays Center)



		Total	3-Ptr		Reb	ounds					
	Player	FG-FGA	FG-FGA	FT-FTA	Off E	Def Tot	PF TP	Α	TO E	Blk S	tl Min
00	Bone, Jordan *	6-10	2-3	2-2	2	4 6	1 16	5	1	1	1 40-
02	Williams, Grant *	6-13	1-2	5-6	2	6 8	5 18	6	5	1	2 34
05	Schofield, Admiral *	9-22	2-8	1-3	3	3 6	4 21	2	1	0	0 31
11	Alexander, Kyle *	4-7	0-1	2-3	3	4 7	4 10	0	1	1	1 34
23	Bowden, Jordan *	2-6	0-3	0-0	1	3 4	3 4	1	2	1	0 35
01	Turner, Lamonte	3-13	2-9	2-2	0	3 3	3 10	3	0	0	1 27
10	Fulkerson, John	0-1	0-0	0-0	1	1 2	4 0	2	3	0	0 8
15	Walker, Derrick	0-1	0-0	0-1	0	2 2	1 0	0	1	0	0 4
35	Pons, Yves	1-2	0-1	0-0	0	1 1	0 2	0	0	0	0 12
	Team				1	0 1					
	Totals	31-75	7-27	12-17	13	27 40	25 81	19	14	4	5 225
			-31 41.9		5-11					1.3%	Deadball
			-10 30.0		1-4	25.09				5.9%	Rebounds
F	66.7% 2n 196 196 196 196 196 196 196 196 196 196	d half: 7	-8 87.5	% OT:	1-3	33.39	6 Game:	12-	17 7	0.6%	2

Nd	115d5 67 • 5-U														
			Total	3-Ptr			bour								
**	Player		FG-FGA	FG-FGA	FT-FTA	Off	Def	Tot	PF	TP	Α	TO	Blk	Stl	Min
01	LAWSON, Dedric	×	9-16	0-2	6-11	5	8	13	3	24	5	2	0	1	43
05	GRIMES, Quentin	×	1-4	0-2	3-6	0	4	4	0	5	0	2	0	1	2:
11	DOTSON, Devon	×	5-8	1-1	6-7	1	3	4	2	17	2	2	0	0	40
24	VICK, Lagerald	×	6-12	3-7	0-0	1	1	2	2	15	4	2	0	1	43
35	AZUBUIKE, Udoka	×	4-6	0-0	1-2	1	3	4	5	9	0	4	1	1	17
02	MOORE, Charlie		3-10	1-4	2-2	0	1	1	1	9	2	1	0	0	32
13	LAWSON, K.J.		2-4	0-1	4-6	1	5	6	4	8	0	1	0	2	19
33	McCORMACK, David		0-0	0-0	0-0	0	1	1	1	0	0	2	0	0	4
44	LIGHTFOOT, Mitch		0-0	0-0	0-0	0	3	3	0	0	0	0	1	0	8
	Team					2	3	5							
	Totals		30-60	5-17	22-34	11	32	43	18	87	13	16	2	6	225

FG % 1st Half: 13-27 48.1% 2nd half: 13-25 52.0% 07: 4-8 50.0% Game: 30-60 50.0% Deadball 3FG % 1st Half: 2-9 22.2% 2nd half: 3-7 42.9% 07: 0-1 0.0% Game: 5-17 29.4% Rebound FF % 1st Half: 3-8 37.5% 2nd half: 9-13 69.2% 07: 10-13 76.9% Game: 22-34 64.7% 4.2

Officials: Joe Lindsay, Genry Pollard, Wally Rutecki Technical fouls: Tennessee-None. Kansas-None. Attendance: 3491 2018 NIT Season Tip-Off Tournament - Championship 2018 NIT Season Tip-Off Tournament - Championship Act

Score by periods | 1st | 2nd | OT | Total | | 33 | 36 | 12 | 81 | | 31 | 38 | 18 | 87



- In a battle of top-five teams, No. 5 Tennessee dropped a heartbreaker to second-ranked Kansas in overtime, 87-81, in the NIT Season Tip-Off championship game at the Barclays Center on Nov. 23, 2018.
- The Big Orange fought the whole game, but an 18-12 advantage in overtime pushed the Jayhawks to the win. Admiral Schofield, who scored nine in overtime, finished with a team-high 21 points to go along with six rebounds.
- Grant Williams, who fouled out with 1:24 left in regulation, added 18 points, eight Prebounds, a career-high-tying six assists and two steals. Kansas' **Dedric Lawson** won Most Outstanding Player of the tournament after leading the Jayhawks 24 points, 13 rebounds and five assists in the championship.
- Tennessee point guard **Jordan Bone** chipped in 16 points on 6-of-10 shooting along with is rebounds and five assists. **Lamonté Turner** and **Kyle Alexander** were the other Vols to score in double-digits, with 10 points each.
- Williams and Bone both were named to the All-Tournament Team.
- With the game tied at 69-69 with 1:24 left, both teams' defense stepped up and held the other without a basket, forcing overtime. Kansas had two looks at the basket during the final 30 seconds but missed both attempts, including one as time expired.
- KU opened overtime on a 5-0 run. An offensive rebound by Schofield got the Vols on the board to end the run, but it wasn't enough to halt Kansas' offense. The Jayhawks hit four of their final six shots to put the game away.

Official Basketball Box Score -- Game Totals -- Final Statistics Eastern Kentucky vs Tennessee 11/28/18 6:31 p.m. at Knoxville, Tenn. (Thompson-Boling Arena)



Eastern Kentucky 67 • 3-4

			Total	3-Ptr			boun								
	Player		FG-FGA	FG-FGA	FT-FTA	Off	Def	Tot	PF	TP	Α	TO	Blk	Stl	Min
10	Mayo, Nick	f	6-15	1-5	10-10	3	6	9	3	23	3	3	0	2	32
21	Anderson, Lachlan	f	2-6	1-4	0-1	1	- 4	5	3	5	0	3	0	0	30
00	Weaver, Dujuanta	g	3-10	3-9	0-0	0	0	0	2	9	1	2	0	2	24
03	Broughton, Peyton	9	1-5	1-5	0-0	0	0	0	2	3	0	0	0	1	18
22	Robinson, Kelvin	g	1-3	0-0	0-0	0	1	1	3	2	2	- 4	0	1	21
01	Hobbs, Jacquess		2-6	0-0	0-0	0	1	1	3	4	2	3	0	1	23
02	Oakley, Jordan		0-0	0-0	0-0	0	1	1	1	0	0	2	0	0	8
11	Brown, Jomaru		4-10	1-3	5-10	0	6	6	4	14	3	3	0	6	26
12	King, Tre		1-1	0-0	0-0	0	0	0	2	2	0	0	0	0	11
14	King, Houston		1-3	1-3	2-4	2	1	3	0	5	0	0	0	0	6
23	Carmical, Cameron		0-0	0-0	0-0	0	0	0	0	0	0	0	0	0	1
	Team					5	- 1	6							
	Totals		21-59	8-29	17-25	11	21	32	23	67	11	20	0	13	200
FG	6 % 1st Half: 10-34 29.4%	2nc	half: 11	-25 44.0	1% Gan	ne: :	21-59	35	.6%						Deadbal
				13 30.8			8-29		.6%					F	lebound
E	Γ % 1st Half: 4-7 57.1%	2nc	half: 13	-18 72.2	1% Gan	ne:	17-25	68	.0%						3

Tei	nnessee 95 • 5-1													
		Tota				oun								
	Player	FG-F0	GA FG-FGA	FT-FTA	Off	Def	Tot	PF	TP	Α	TO	Blk	Stl	Min
02	Williams, Grant	r 6-10	0-1	9-9	3	8	11	2	21	5	2	3	0	28
11	Alexander, Kyle	3-7	0-0	1-1	4	3	7	2	7	1	2	0	1	21
00	Bone, Jordan	6-1	0-6	2-3	0	2	2	3	14	7	2	0	0	29
05	Schofield, Admiral	8-9		2-3	1	3	4	3	20	1	2	0	0	26
35	Pons, Yves	4-5		0-3	3	2	5	1	10	1	1	2	0	22
01	Turner, Lamonte	2-1:	0-8	3-4	0	5	5	3	7	5	2	0	2	19
04	Fleschman, Jacob	1-2	1-2	0-0	0	0	0	0	3	0	1	0	0	2
10	Fulkerson, John	1-2	0-0	0-0	5	3	8	3	2	2	0	0	1	14
12	Woodson, Brad	0-0	0-0	0-0	0	0	0	0	0	1	0	0	1	1
13	Johnson, Jalen	1-1	1-1	1-2	1	2	3	1	4	0	0	0	0	9
15	Walker, Derrick	0-0		0-0	0	2	2	0	0	0	2	0	0	7
23	Bowden, Jordan	3-7		0-0	0	1	1	2	7	1	2	0	0	20
24	Campbell, Lucas	0-0	0-0	0-0	0	0	0	0	0	0	0	0	0	1
34	Jancek, Brock	0-0	0-0	0-0	0	0	0	0	0	0	0	0	0	1
	Team				1	1	2							
	Totals	35-6	9 7-28	18-25	18	32	50	20	95	24	16	5	5	200
		nd half: nd half:	17-32 53. 2-11 18.			5-69 7-28		.7%						Deadba

Officials: Patrick Evans, Owen Shortt, Garrick Shannon Technical fouls: Eastern Kentucky-None. Tennessee-None.

 Score by periods
 1st 2nd
 Total

 Eastern Kentucky
 28 39 67

 Tennessee
 49 46 95

Williams' seventh career double-double

Last FG - EKU 2nd-00:01, UT 2nd-00:09. Largest lead - EKU by 2 1st-17:20, UT by 32 2nd-06:42. EKU led for 00:23. UT led for 37:29. Game was tied for 02:08.

No. 6 Tennessee's starting five combined for 72 points, fueling the Volunteers to a 95-67 victory over the Eastern Kentucky Colonels on Nov. 28, 2018, at Thompson-Boling Arena Four Vols scored in double figures, headlined by a double-double from junior forward Grant Williams. The Charlotte, North Carolina, native posted 21 points, 11 rebounds and five assists and was a perfect 9-for-9 from the free-throw line. The performance marked

- Senior guard Admiral Schofield poured in 20 points on 8-of-9 shooting from the field, while junior point guard Jordan Bone added 14 points and seven assists for the Big Orange, Sophomore wing Yves Pons posted a career-high 10 points in his first collegiate
- Start to round out UT's double-digit scorers.

 EKU's **Nick Mayo** paced all scorers with 23 points on the night while also leading the Colonels with nine boards. The senior forward went 10-for-10 from the charity stripe.
- Tennessee pulled down a season-high 50 rebounds, including a season-best 18 boards on the offensive end. The Vols outscored the Colonels 48-20 in the paint, and UT had 25 points off of 20 EKU turnovers.

 • The contest marked the 500th game the Tennessee's men's basketball team has played
- inside Thompson-Boling Arena. The win brought the Vols' all-time record in TBA to 371-

Official Basketball Box Score -- Game Totals -- Final Statistics Texas A&M-CC vs Tennessee 12/02/18 12:02 p.m. at Knoxville, Tenn. (Thompson-Boling Arena) Texas A&M-CC 51 • 4-4



			Total	3-Ptr		Rel	ooun	ds							
	Player		FG-FGA	FG-FGA	FT-FTA	Off	Def	Tot	PF	TP	Α	то	Blk	StI	Mi
02	Williams, Grant	f	5-9	0-1	4-4	1	8	9	0	14	4	2	2	1	2
11	Alexander, Kyle	f	4-4	0-0	4-5	0	10	10	2	12	1	3	2	0	2
00	Bone, Jordan	g	1-6	1-3	4-4	0	2	2	1	7	10	1	0	2	3
25	Schofield, Admiral	g	6-13	2-6	2-3	0	3	3	0	16	2	0	0	4	3
35	Pons, Yves	9	1-2	0-1	0-0	0	0	0	1	2	0	5	0	1	1
34	Fleschman, Jacob		0-0	0-0	0-0	0	0	0	0	0	0	0	0	0	
0	Fulkerson, John		1-2	0-0	0-0	1	1	2	1	2	0	1	1	0	
12	Woodson, Brad		1-1	1-1	0-0	0	0	0	0	3	1	0	0	0	
13	Johnson, Jalen		2-3	2-3	0-0	0	0	0	0	6	0	0	0	0	1
15	Walker, Derrick		1-2	0-0	1-4	1	3	4	1	3	0	0	1	0	1
23	Bowden, Jordan		4-6	1-2	5-5	1	3	4	1	14	1	1	0	2	2
24	Campbell, Lucas		0-1	0-0	0-0	0	0	0	0	0	1	0	0	0	
34	Jancek, Brock		0-0	0-0	0-0	0	0	0	0	0	0	0	0	0	
	Team					0	2	2							
	Totals		26-49	7-17	20-25	4	32	36	7	79	20	13	6	10	20

FG % 1st Half: 3FG % 1st Half: FT % 1st Half:	3-9	33.3%	2n	d half:	4-8	50.0%	Game: Game: Game:	7-17	41.2%				Dead Rebox 2,
Officials: Brian SI Technical fouls: T Attendance: 147	exas Al					one.							
Score by period			1st	2nd	Total	_			In	off	2nd	Fast	
Texas A&M-CC			19	32	51			Points		T/O	Chance 5	Break 2	Ben 19
Tennessee			34	45	79	1		IIT	32	15	6	13	28
Last FG - AMCC 2nd Largest lead - AMCC AMCC led for 09:18	C by 7 1s	st-12:36,	UT b	y 30 2r							- 1 time. ged - 1 ti		

- No. 6 Tennessee cruised to a 79-51 win over Texas A&M-Corpus Christi behind a balanced offensive attack Dec. 2, 2018, at Thompson-Boling Arena.

 • Admiral Schofield led the way with 16 points to go along with a career-high-tying four
- steals. Grant Williams chipped in 14 points, nine rebounds, four assists and two blocks Fellow junior Jordan Bowden also scored 14 points off the bench to go with four rebounds
- Kyle Alexander rounded out the double-digit scoring for the Vols, recording 12 points, 10 rebounds and two blocks for the third double-double of his career. Point guard Jordan
- Bone finished with a career-high IO assists, seven points and two steals.

 The Vols had the hot hand in the second half, connecting on 60 percent (15-of-25) of their field-goal attempts. UT shot 53 percent for the game, marking the fifth game this
- season the Big Orange has eclipsed 50-percent shooting.

 Tennessee's defense also had another strong performance, tallying a season-high 10 steals to go along with six blocks while forcing 14 turnovers.

 The Islanders got an early jump in the game, taking a 15-8 lead behind a trio of
- 3-pointers. Tennessee heated up on both ends of the floor, however, closing the half on a 26-4 run over the final 12:36 in the frame to take a 34-19 lead into break.

 Guard Myles Smith was the only Islander to score in double figures, as he totaled 16
- points on 5-of-9 shooting.

Official Basketball Box Score -- Game Totals -- Final Statistics Tennessee vs Gonzaga 12/09/18 1:00 p.m. at Phoenix, Ariz. (TSRA Arena)

Tennessee 76 • 7-1



			lotal	3-Ptr		Ret	oun	nas .							
**	Player		FG-FGA	FG-FGA	FT-FTA	Off	Def	Tot	PF	TP	Α	то	Blk	Stl	Min
00	Bone, Jordan	×	2-13	1-6	0-0	1	1	2	0	5	9	3	0	0	36
02	Williams, Grant	×	6-13	1-2	3-3	4	8	12	5	16	7	1	1	0	34
05	Schofield, Admiral	×	12-22	6-10	0-0	4	2	6	4	30	1	2	0	1	30
11	Alexander, Kyle	×	1-3	0-0	0-1	3	3	6	4	2	0	0	0	0	20
35	Pons, Yves	×	3-7	1-3	0-0	2	4	6	2	7	1	1	1	1	25
10	Fulkerson, John		1-2	0-0	3-6	2	3	5	0	5	0	0	2	0	14
13	Johnson, Jalen		0-1	0-1	0-0	0	0	0	1	0	0	0	0	0	7
15	Walker, Derrick		0-1	0-0	0-0	0	0	0	0	0	0	0	0	0	4
23	Bowden, Jordan		4-10	3-7	0-0	0	1	1	0	11	4	0	0	0	30
	Team					0	1	1							
	Totals		29-72	12-29	6-10	16	23	39	16	76	22	7	4	2	200
3FC	i % 1st Half: 12-35 34.3% i % 1st Half: 4-12 33.3% i % 1st Half: 6-7 85.7%	2no		-37 45.9 -17 47.1 -3 0.0	% Gan	ne: 2 ne: 1 ne: 6	2-29	9 41	.3% .4% .0%						Deadball ebounds 1
-	nana 72 a 0-1														

F	T % 1st Half: 6-7	85.7%	2nd	half: 0	-3 0.0	0% Gan	ne: (6-10	60	.0%						1
Go	nzaga 73 • 9-1															
				Total	3-Ptr		Reb	ooun	ds							
**	Player				FG-FGA	FT-FTA	Off	Def	Tot	PF	TP	Α	TO	Blk	Stl	
13	Perkins, Josh		×	0-6	0-1	0-0	1	2	3	3	0	9	1	0	0	37
15	Clarke, Brandon		*	8-12	0-0	5-9	6	3	9	3	21	1	0	2	3	
21	Hachimura,Rui		*	8-18	1-3	4-6	0	8	8	4	21	2	4	0	0	34
23	Norvell Jr., Zach		×	5-13	3-9	0-0	0	3	3	2	13	1	1	0	1	30
24	Kispert, Corey		×	4-6	3-4	2-2	2	7	9	2	13	1	2	0	0	37
03	Petrusev, Filip			2-4	0-1	1-2	1	3	4	2	5	0	2	0	0	16
04	Foster Jr., Greg			0-0	0-0	0-0	0	1	1	0	0	0	0	0	0	5
22	Jones, Jeremy			0-0	0-0	0-0	0	2	2	1	0	0	1	0	0	11
	Team						1	1	2							
	Totals			27-59	7-18	12-19	11	30	41	17	73	14	11	2	4	200
3F0	G % 1st Half: 13-28 G % 1st Half: 4-7 T % 1st Half: 3-7	46.4% 57.1% 42.9%	2no	half: 3	-31 45.2 -11 27.3 -12 75.0	3% Gan	ne: 2 ne: 1	7-18	38	.8% 1.9% 1.2%						Deadball Rebounds 5

Officials: Bo Boroski, D.J. Carstensen, Rob Riley Technical fouls: Tennessee-None, Gonzaga-None,

ttendance: 10172									
core by periods	1st	2nd	Total		In	Off	2nd	Fast	
ennessee	34	42	76	Points	Paint 20	T/O	Chance 14	Break	B
ionzaga	33	40	73	GON	20 32	16 3	14	2	
ionzaga ist FG - UT 2nd-00:24, GC iroest lead - UT by 9 1st-1	N 2nd-04:16.				32	3		ž i. mes.	

- A finish for the ages ended in Tennessee's favor, as the seventh-ranked Vols rallied to beat top-ranked and previously unbeaten Gonzaga, 76-73, in the Jerry Colangelo Classic at Talking Stick Resort Arena on Dec. 9, 2018.
- Tennessee's Admiral Schofield, who finished with a career-high 30 points, buried a pair
- of 3-pointers from NBA range as part of an 11-5 run over the final 3.17 of play. The senior wing scored all 11 points during the run, knocking down three of his career-high six treys.

 Tennessee handed the Bulldogs their first loss of the season in the nail-biter, marking
- UT's fifth all-time win against the nation's No. I team. Tennessee' defense stepped up to hold one of the nation's best offenses to no field goals during the final 4:16 of the game.

 The Volunteers took a one-point lead into halftime, but the Zags jumped ahead within the first minute of the second half and held on to the their lead until 1:20 left on the clock. Gonzaga pulled ahead by as many as nine points before UT started chipping away
- at the lead.

 After scoring just five points in the first half, Schofield erupted after halftime to score 25 points on 10-of-17 shooting with five threes. None were bigger than a deep ball that banked off the glass with 1.20 remaining to give the Vols a two-point lead. His swish from beyond the arc on the following possession broke a 73-73 deadlock and ultimately stood as the difference in the game.
- The Zags had two looks during the final 24 seconds to tie the game but both were off line, including an attempt by **Rui Hachimura**, who finished with 21 points and eight rebounds for Gonzaga.
- Grant Williams posted another double-double with 16 points and 12 rebounds to go along with seven assists. **Jordan Bowden** was the other Vol to finish with double-digit scoring, tallying 11 points behind three treys in the second half.

Official Basketball Box Score -- Game Totals -- Final Statistics Tennessee vs Memphis 12/15/18 11:00 a.m. at Memphis, Tenn. (FedEx Forum)



	Player	FG-FGA	FG-FGA	FT-FTA	Off	Def	Tot	PF	TP	Α	TO	Blk	Stl	Min
02	Williams, Grant r	6-11	1-2	6-8	0	4	4	4	19	5	2	2	0	33
1	Alexander, Kyle r	3-6	1-2	3-5	3	6	9	4	10	1	1	4	0	26
0	Bone, Jordan g	3-8	0-3	11-12	1	0	1	3	17	3	5	0	0	30
15	Schofield, Admiral g	8-12	4-8	9-9	2	9	11	1	29	2	5	1	1	36
5	Pons, Yves g	3-5	1-3	0-0	0	1	1	4	7	1	1	0	0	11
10	Fulkerson, John	1-2	0-0	3-4	3	3	6	2	5	2	1	2	1	20
13	Johnson, Jalen	1-2	1-2	0-0	0	0	0	1	3	0	0	0	1	7
15	Walker, Derrick	0-0	0-0	0-0	0	0	0	0	0	1	0	0	1	3
23	Bowden, Jordan	2-6	1-4	7-8	1	4	5	3	12	6	2	0	0	34
	Team				1	4	5				1			
	Totals	27-52	9-24	39-46	11	31	42	22	102	21	18	9	4	200
		i half: 12 i half: 3			ne: 2			.9%						Deadball lebounds

	'% 1st Half: 14-17 82.4% : mphis 92 • 5-4	2nc	half: 25	-29 86.2	2% Gan	ne: 3	19-46	84	.8%						4
···e	inpins 92 • 5-4		Total	3-Ptr		Reb	oound	1s							
	Player		FG-FGA	FG-FGA	FT-FTA	Off	Def 1	Tot	PF	TP	Α	то	Blk	Stl	Mi
04	Raynere Thornton	f	3-7	2-3	1-1	3	3	6	4	9	0	1	0	2	1
10	Mike Parks	f	4-6	0-0	0-0	3	0	3	4	8	0	0	0	0	1
01	Tyler Harris	q	3-12	1-9	3-3	0	2	2	5	10	3	1	0	0	3
02	Alex Lomax	g	2-8	0-1	3-4	0	2	2	5	7	3	2	0	1	2
03	Jeremiah Martin	9	2-13	1-6	3-5	2	4	6	3	8	6	1	0	4	3
00	Kyvon Davenport		12-17	4-5	3-5	8	3	11	3	31	2	1	2	0	2
05	Kareem Brewton		4-6	1-2	0-0	1	0	1	4	9	2	1	0	1	1
11	Antwann Jones		3-7	1-3	2-2	0	1	1	3	9	5	2	0	2	2
12	Victor Enoh		0-0	0-0	1-2	1	1	2	2	1	0	0	0	0	
14	Isaiah Maurice		0-1	0-0	0-0	0	0	0	2	0	0	0	0	0	
	Team					0	0	0							
	Totals		33-77	10-29	16-22	18	16	34	35	92	21	9	2	10	20
3FG	% 1st Half: 2-14 14.3%	2nc		-40 57.5 -15 53.3	8% Gan		3-77 0-29	34	.9%						Dead lebou

Officials: Owen Shortt,Byron Jarrett,Doug Sirmons Technical fouls: Tennessee-Bone, Jordan. Memphis-Alex Lomax; Jeremiah

Attendance: 18528 2018-19 Men's Basketball. Round: 0. Memphis vs Tennessee. Played at

core by periods	1st	2nd	Total		In	Off	2nd	Fast	
ennessee	50	52	102	Points	Paint	T/O	Chance		Be
Memphis	35	57	92	UT MEM	28 42	15 14	15	14 15	5
ast FG - UT 2nd-03:20, MEN argest lead - UT by 18 1st-0			10:31				- 1 time. ged - 2 ti		

- A double-double by Admiral Schofield fueled No. 3 Tennessee to a tough, 102-92 win over in-state rival Memphis on the road in FedExForum on Dec. 15, 2018.

 Schofield finished with 29 points on 8-of-12 shooting to go along with 11 rebounds,
- while helping the Vols' eclipse the 100-point margin for the first time since putting up 103
- against Appalachian State on Nov. 15, 2016.

 Four other players chipped in double-digit scoring performances. **Grant Williams** had 19 points, five assists and four rebounds, while **Jordan Bone** dropped 17 points behind 11-of-12 shooting from the charity stripe. **Jordan Bowden** finished with 12 points, and **Kyle Alexander** just missed a double-double with 10 points, nine rebounds and four blocks.

 • It was a physical game from start to finish, with a total of 57 fouls called on both teams.
- The Vols were able to capitalize at the stripe, knocking down 39 of their 46 attempts. The last time UT made 30 free throws in a game was last season vs. Auburn (1/2/18) when the Big Orange made exactly 30. In the second half alone, Tennessee was 25-of-29
- The second half was a high-scoring affair for both teams. The Vols scored 52 points, which is the most they've put up in a half this season. The Tigers, meanwhile, went off
- Despite Memphis refusing to go quietly, the game was never closer than seven points during the entire period. The Tigers' **Kyvon Davenport** posted an impressive performance with 31 points and 11 rebounds. At one point in the second half, he scored 18 consecutive points for the Tigers to keep Memphis in the game.

Official Basketball Box Score -- Game Totals -- Final Statistics Samford vs Tennessee 12/19/18 7:02 p.m. at Knoxville, Tenn. (Thompson-Boling Arena)





34	miora 70 • 10-3														
			Total	3-Ptr		Reb	oun	ds							
**	Player		FG-FGA	FG-FGA	FT-FTA	Off	Def	Tot	PF	TP	Α	TO	Blk	Stl	Min
21	Allen,Robert	f	2-8	1-3	0-1	2	9	11	4	5	2	4	2	0	34
32	Guerrero,Ruben	c	5-10	0-0	6-9	4	4	8	5	16	0	0	0	0	25
00	Austin, Brandon	q	3-11	2-7	0-0	0	2	2	3	8	0	0	0	1	27
03	Sharkey, Josh	9	2-10	0-3	6-7	5	5	10	3	10	7	7	0	3	38
04		g				1	1				1			1	26
04 Gordon, Myron 9 3-9 1-3 5-5 1 1 2 0 12 1 0 0 1 01 Nolan, Kevion 5-7 3-5 0-0 0 0 0 0 13 2 1 0 2															16
05	Thomas,Deandre		1-2	0-0	0-0	0	0	0	0	2	1	0	0	0	13
15	Lakic,Stefan		0-3	0-2	0-0	0	0	0	0	0	0	0	0	0	6
22	Dye,Logan		2-3	0-0	0-0	0	1	1	2	4	0	0	0	0	15
	Team					4	1	5							
	Totals		23-63	7-23	17-22	16	23	39	17	70	13	12	2	7	200
3FC	% 1st Half: 12-28 42.9% % 1st Half: 4-12 33.3% % 1st Half: 4-8 50.0%	2no	i half: 11 i half: 3 i half: 13	11 27.3	3% Gan	ne: 2 ne: 1	7-23	30	.5% 1.4% 1.3%						Deadball ebounds 0

			Total	3-Ptr		Rel	boun	ds .							
	Player		FG-FGA	FG-FGA	FT-FTA	Off	Def	Tot	PF	TP	Α	TO	Blk	Stl	Min
12	Williams, Grant	f	5-9	0-0	6-9	1	4	5	2	16	2	0	2	1	27
11	Alexander, Kyle	f	3-5	0-0	4-7	1	4	5	3	10	0	3	1	0	25
35	Pons, Yves	f	2-4	0-1	0-0	2	7	9	3	4	4	1	1	1	32
00	Bone, Jordan	q	11-16	2-4	0-0	1	0	1	1	24	11	2	0	0	37
05	Schofield, Admiral	g	8-13	2-3	0-0	0	7	7	0	18	2	1	0	4	38
13	Johnson, Jalen		0-1	0-1	0-0	1	2	3	1	0	0	0	0	0	12
15	Walker, Derrick		2-2	0-0	1-2	0	1	1	3	5	0	0	0	0	6
23	Bowden, Jordan		2-7	1-5	1-2	0	3	3	4	6	3	2	0	1	23
	Team					1	1	2							
	Totals		33-57	5-14	12-20	7	29	36	17	83	22	9	4	7	200

FG % 1st Half: 16-29 53-2% 2nd half: 17-28 60.7% Game: 33-37 57.5% FT % 1st Half: 5-8 62.5% 2nd half: 0-6 0.0% Game: 5-14 35.7% FT % 1st Half: 4-6 66.7% 2nd half: 8-14 57.1% Game: 12-20 60.0% Officials: Pat Adams, Patrick Evans, Lee Cassell Technical fouls: Samford-None. Tennessee-None.

In Off 2nd Fast
Points Paint T/O Chance Break Bench
SAM 22 14 12 5 19
UT 52 13 11 6 11 Last FG - SAM 2nd-00:13, UT 2nd-02:01. Largest lead - SAM by 7 1st-06:14, UT by 20 2nd-03:44. SAM led for 07:09. UT led for 31:06. Game was tied for 01:45.

- · Jordan Bone recorded the first double-double of his career to lead No. 3 Tennessee to
- an 83-70 win over Samford in Thompson-Bolling Arena on Dec. 19, 2018.

 The junior finished the game with a career-high 24 points and 11 assists. It marked the first time since Nov. 16, 2011, that a Tennessee player has had 11 or more assists in a game. Tennesses attacked the post all night long, as a season-high 52 points in the paint paced the Vols to a 13-point victory over Samford. UT outscored the Bulldogs by 30 points in the paint as the Vols shot a season-high 57.9 percent from the field.
- Yves Pons led the way on the boards for Tennessee, grabbing a career-high nine
- rebounds to go along with four points and four assists.

 Admiral Schofield totaled 18 points, seven rebounds and two assists while Grant Williams added 16 points, five boards and two assists. A runner at the first-half buzzer gave Bone 16 points in the first 20 minutes, one point
- shy of his career-high for points in a half. It helped Tennessee take a 41-32 edge into
- With a blocked shot late in the second half, **Kyle Alexander** moved into the top five on Tennessee's all-time blocks list with 140 career swats
- Tennessee registered 22 assists on 33 made baskets as a team against Samford—a 66 percent assist rate.

Official Basketball Box Score -- Game Totals -- Final Statistics Wake Forest vs Tennessee 12/22/18 12:02 p.m. at Knoxville, Tenn. (Thompson-Boling Arena)

FG % 1st Half: 10-27 37.0% 2nd half: 12-27 44.4% Game: 22-54 40.7% 3FG % 1st Half: 3-12 25.0% 2nd half: 2-11 18.2% Game: 5-23 21.7% FT % 1st Half: 7-10 70.0% 2nd half: 81.2 66.7% Game: 15-22 68.7%

		Total	3-Ptr		Re	boun	ds							
**	Player	FG-FGA	FG-FGA	FT-FTA	Off	Def	Tot	PF	TP	A	TO	Blk	Stl	Min
10	Hoard, Jaylen r	3-9	0-2	1-1	2	3	5	1	7	1	3	1	0	25
35	Smart, Ikenna r	0-0	0-0	0-0	1	2	3	5	0	0	0	0	0	13
00	Childress, Brandon g	4-11	3-9	3-5	1	2	3	3	14	5	1	0	2	36
04	Johnson, Torry g	2-5	0-1	2-2	0	0	0	1	6	3	1	0	0	26
23	Brown, Chaundee	7-16	2-6	3-4	3	3	6	1	19	1	1	0	1	35
01	Mucius, Isaiah	3-6	0-2	2-4	0	3	3	0	8	2	1	0	0	24
02	Wright, Jr., Sharone	2-4	0-2	2-3	0	1	1	2	6	1	0	0	0	13
20	Wynn, Michael	0-0	0-0	0-0	0	1	1	1	0	0	0	0	0	3
30	Sarr, Olivier	1-3	0-1	2-3	1	2	3	4	4	0	1	1	1	25
	Team				1	2	3							
	Totals	22-54	5-23	15-22	9	19	28	18	64	13	8	2	4	200

16	ennessee 83 • 10-1														
			Total	3-Ptr		Ret	oun	ds							
**	Player		FG-FGA	FG-FGA	FT-FTA	Off	Def	Tot	PF	TP	A	TO	Blk	StI	Min
02	Williams, Grant	f	7-14	0-2	8-9	2	8	10	2	22	2	1	3	2	36
11	Alexander, Kyle	f	9-10	0-0	1-4	4	4	8	2	19	0	1	1	1	30
00	Bone, Jordan	g	8-15	1-4	1-2	1	3	4	3	18	5	1	0	0	34
05	Schofield, Admiral	9	6-14	0-3	0-0	0	3	3	3	12	3	1	0	0	29
35	Pons, Yves	g	0-1	0-0	0-0	0	1	1	3	0	2	1	0	0	22
10	Fulkerson, John		0-2	0-0	0-0	1	0	1	3	0	1	0	0	0	9
13	Johnson, Jalen		2-3	2-3	0-0	0	1	1	1	6	2	0	0	0	9
15	Walker, Derrick		0-0	0-0	0-0	0	2	2	0	0	0	0	0	0	6
23	Bowden, Jordan		0-1	0-1	6-6	0	3	3	4	6	2	0	0	0	24
24	Campbell, Lucas		0-0	0-0	0-0	0	0	0	0	0	0	0	0	0	- 1
_	Team					1	0	1							
	Totals		32-60	3-13	16-21	9	25	34	21	83	17	5	4	3	200
3F	G % 1st Half: 15-31 48.4% G % 1st Half: 3-10 30.0% T % 1st Half: 9-9 100.0	2nd	half: 0	-29 58.6 -3 0.0 -12 58.3	1% Gan		2-60 3-13 6-21	23	1.3% 1.1% i.2%						Deadb ebour 5

Officials: Doug Shows, Anthony Jordan, Jerry Heater Technical fouls: Wake Forest-Sarr, Olivier. Tennessee-None.

core by periods	1st	2nd	Total		In	Off	2nd	Fast
Vake Forest	30	34	64	Points	Paint	T/O	Chance	Break
Tennessee	42	41	83	WF UT	30 42	10	8 10	10

Largest lead - WF by 3 1st-19:26, UT by 27 2nd-08:15. WF led for 00:25. UT led for 33:24. Game was tied for 06:11.

• In front of a season-high 19,846, **Grant Williams** recorded his fourth double-double of the season to guide No. 3 Tennessee to an 83-64 win over Wake Forest in Thompson-Boling Arena on Dec. 22, 2018.

- Williams finished the night with a game-high 22 points and 10 rebounds, with 17 of his points coming in the first half. It was Williams third 20-point,10-rebound game of the season. The junior added three blocks and has now recorded multiple blocks in five of
- Admiral Schofield, Kyle Alexander and Jordan Bone all joined in the scoring act, as all four finished in double figures. The Vols quartet finished the night with 71 points, outscoring the Demon Deacons entire team by seven points.
- Taking a 12-point advantage into the second half, Tennessee quickly stretched the lead to 17 points, scoring on five of the first six possessions. Schofield provided eight points on 4-of-6 shooting in the first six minutes of the half, while Alexander added six points
- on 3-of-3 shooting.

 Alexander made his first seven baskets of the game and finished the night with a career-high 19 points on 9-of-10 shooting to go along with eight rebounds.
- Just six minutes into the second half. Tennessee had extended its lead to 20 points and does as familiates into the sectoral range, remeasive made extended its lead to 20 points and led by as much as 27 in the contest.
 Chaundee Brown led the Demon Deacons with 19 points.
 Freshman Jaylen Hoard, Wake's econd-leading scorer, was held to less than 10 points.
- for the first time. Hoard, was projected to be a first-round pick in the 2019 NBA Draft.

Official Basketball Box Score -- Game Totals -- Final Statistics



12/29/18 1:02 p.m. at Knox		Tenn. (Th	ompson-Boling Arena)
Tennessee Tech 53 • 4-9	Total	3.Phr	Rehounds

		Total	3-Ptr		Re	boun	ds .							
**	Player	FG-FGA	FG-FGA	FT-FTA	Off	Def	Tot	PF	TP	A	TO	Blk	Stl	Mi
22	Alexander, Courtney	3-9	0-1	1-5	5		10	1	7	1	3	0	0	3
25	Martin, Malik	3-13	0-4	0-0	2	0	2	1	6	0	3	0	1	2
11	Henry, Micaiah	3-5	0-0	0-8	2	0	2	2	6	0	2	0	1	2
04	Clay, Jr.		1-1	3-4	1	0	1	2	16	5	4	0	3	3.
20	Vick, Hunter	3-9	3-6	0-0	0	3	3	3	9	4	2	0	1	3.
01	Smith, Maverick	0-0	0-0	0-0	0	1	1	0	0	0	0	0	0	
02	Sherfield, Jared	0-3	0-1	0-0	1	2	3	1	0	0	0	0	0	1
15	Thompson, Tyler	0-0	0-0	1-3	0	0	0	0	1	0	0	0	0	
24	Golday, Garrett	3-7	2-4	0-0	0	2	2	4	8	0	2	0	1	2
54	Crosland, Cade	0-2	0-2	0-0	0	0	0	1	0	1	1	1	1	1
	Team				2	1	3							
	Totals	21-57	6-19	5-20	13	14	27	15	53	11	17	1	8	20
3FG	6 % 1st Half: 4-10 40.0% 2	d half:	-27 25.9 2-9 22.2 -17 23.5	2% Gar	ne:	21-57 6-19 5-20	31	.8% .6% .0%						Dead! ebou 8

		Total	3-Ptr		Re	bour	ıds							
**	Player	FG-FGA	FG-FGA	FT-FTA	Off	Def	Tot	PF	TP	A	TO	Blk	Stl	Min
02	Williams, Grant	10-11	0-0	5-6	1	6	7	2	25	2	2	2	3	25
11	Alexander, Kyle		0-0	0-0	1	4	5	1	8	1	3	3	1	22
00	Bone, Jordan	6-11	1-2	3-3	0	0	0	0	16	10	1	0	0	26
05	Schofield, Admiral	7-8	2-2	0-0	1	2	3	0	16	1	1	3	1	29
35	Pons, Yves		0-0	2-3	1	3	4	3	8	1	1	1	1	24
04	Fleschman, Jacob	0-2	0-1	0-0	0	1	1	1	0	1	0	0	0	4
10	Fulkerson, John	6-7	0-0	3-4	1	3	4	3	15	1	3	2	2	19
13	Johnson, Jalen	0-0	0-0	0-0	0	2	2	2	0	1	0	0	0	11
15	Walker, Derrick	0-1	0-0	0-0	1	2	3	1	0	1	1	1	0	13
23	Bowden, Jordan	0-6	0-1	5-6	2	4	6	3	5	6	1	0	2	21
24	Campbell, Lucas	1-3	1-2	0-0	0	1	1	0	3	0	0	0	0	4
34	Jancek, Brock	0-1	0-0	0-0	0	1	1	0	0	0	0	0	0	2
	Team				1	0	1							
	Totals	37-58	4-8	18-22	9	29	38	16	96	25	13	12	10	200
FG			-27 51.9		ne: :	37-58	63	.8%						Deadball
			-5 40.0			4-8		0.0%					F	tebounds
FT	% 1st Half: 3-4 75.0% 2r	d half: 15	-18 83.3	1% Gar	ne:	18-22	2 81	.8%						2,1

Officials: Don Daily, Byron Jarrett, Garrick Shannon Technical fouls: Tennessee Tech-None, Tennessee-None,

Score by periods	1st	2nd	Total		In	Off	2nd	Fa
Tennessee Tech	33	20	53	Points	Paint	T/O	Chance	Bre
Tennessee	51	45	96	UT	28 62	10 24	12	ź
ast FG - TTU 2nd-01:31, UT 2 argest lead - TTU None, UT by ITU led for 00:00. UT led for 3	44 2nd-0		tied for 00				I - 0 times iged - 0 ti	

No. 3 Tennessee led its pre-conference finale wire-to-wire, defeating Tennessee Tech, 96-53, on Dec. 29, 2018, in front of a season-high 21,165 fans.

The Vols powered their way past the Golden Eagles, dunking the ball a season-high 12 times and blocking a season-high 12 shots en route to the 43-point victory. It marked the fifth time this season that Tennessee defeated an opponent by 20-plus points at Thompson-Boling Arena.

National Player of the Year candidate **Grant Williams** finished with a game-high 25 points, converting on 10-of-11 attempts from the field. Three other Vols joined Williams in double figures, including point guard **Jordan Bone**, who recorded his second doubledouble in three games, posting 16 points and a game-high 10 assists.

Tennessee finished the day shooting a season-high 6338 percent from the field. For most of the game, the Vols were shooting better than 70 percent, including a 74.4 percent mark in the first half.

 Kingsport, Tennessee, native John Fulkerson ended the game with a career-high 15 boints, with eight coming via dunk. The redshirt sophomore shot 6-of-7 from the field, adding four rebounds, two rebounds and a pair of steals. Williams, Fulkerson and Admiral Schofield (16 points) combined for 56 points in the game, shooting 88.5 percent on 23of-26 shooting.

Tennessee finished with a season-high 12 blocked shots and also a dozen slam dunks (from five different players).

all Box Score -- Game Totals -- Final Statistics Georgia vs Tennessee 01/05/19 3:32 p.m. at Knoxville, Tenn. (Thompson-Boling Arena)



Ge	orgia 50 • 8-5, 0-1 SEC														
			. Total	3-Ptr		Re	ooun	ds .							
**	Player		FG-FGA	FG-FGA		Off	Def	Tot	PF	TP	Α	TO	Blk	Stl	
20	Hammonds, Rayshaun	f	0-4	0-2	0-0	0	1	1	4	0	2	1	0	1	16
33	Claxton, Nicolas	f	3-5	0-2	0-1	2	3	5	4	6	1	2	2	0	24
34	Ogbeide, Derek	f	6-9	0-0	5-7	2	4	6	4	17	1	2	0	0	24
00		q	1-4	0-2	3-4	0	2	2	1	5	2	1	Ō	1	18
01	Hightower, Teshaun	g	1-6	0-4	1-4	0	0	0	0	3	0	2	0	0	17
02	Harris, Jordan		1-3	0-1	0-0	0	0	0	1	2	Ö	1	Ö	1	10
04	Crump, Tyree		1-8	0-4	4-4	1	2		2	6	1	1	0	1	23
05	Toppin, Jojo		0-2	0-0	0-0	0	0	0	1	0	0	0	0	1	8
11	Harrison, Christian		1-1	0-0	0-1	0	1	1	1	2				1	10
13	Wilridge, E'Torrion		0-4	0-1	0-0	0	2	2	0	0	1	0	0	0	18
14	Fagan, Tye		1-2	0-0	0-0	Ö	1	1	1	2				0	10
24	O'Neill, Connor		0-0	0-0	0-0	0	0	0	0	0	0	0	0	0	2
25	Ngumezi, Amanze		1-3	1-3	0-2	0	0	0	1	3	0	0	0	0	7
32	Edwards, Mike		0-1	0-1	0-1	0	1	1	0	0	Ö	1	Ö	0	6
43	Sargiunas, Ignas		1-1	0-0	2-3	0	2	2	1	4	0	2	0	0	7
	Team					4	2	- 6				_ 1			
	Totals		17-53	1-20	15-27	9	21	30	21	50	8	14	2	6	200
3FC	6 % 1st Half: 0-8 0.0% 2	no	half: 1	26 30.8 12 8.3	1% Gan		7-53 1-20	5	.1%						Deadball ebounds

••	nnessee 96 • 12-1	, 1-0 3	Total	3-Ptr		Dah	oun	de							
	Player		IFG-FGA	FG-FGA	FT-FTA	Off	Def	Tot	PF	TP	Α	TO	Blk	Stl	Min
02	Williams, Grant	f	4-5	1-1	9-11	1	7	8	2	18	5	2	- 1	2	24
11	Alexander, Kyle	f	6-8	0-0	0-1	3	11	14	1	12	2	0	1	0	29
35	Pons, Yves	f	0-1	0-0	0-0	0	0	0	2	0	1	1	2	0	20
00	Bone, Jordan	9	4-10	1-4	2-2	1	1	2	1	11	5	1	0	1	28
15	Schofield, Admiral	9	6-11	3-4	3-3	2	4	6	3	18	3	2	0	0	26
01	Turner, Lamonte		2-5	0-3	2-2	0	1	1	4	6	2	0	0	1	15
34	Fleschman, Jacob		0-0	0-0	0-0		0	0	0	0	0	1	0	0	2
10	Fulkerson, John		0-1	0-0	0-0	0	0	0	4	0	2	0	1	0	6
12	Woodson, Brad		0-1	0-1	2-2	0	0		0	2	0	0	0	0	
13	Johnson, Jalen		1-4	0-1	0-0	1	1	2	2	2	2	1	0	0	11
15	Walker, Derrick		2-3	0-0	1-2	1	1	2	3	5	1	0	0	0	10
23	Bowden, Jordan		8-13	1-4	3-3	1	2	3	1	20	2	1	1	0	23
24	Campbell, Lucas		1-2	0-0	0-0	0	1	1	0	2	0	0	0	1	2
34	Jancek, Brock		0-0	0-0	0-0	0	1	1	0	0	0	0	1	0	2
	Team					1	4	5							
_	Totals		34-64	6-18	22-26	11	34	45	23	96	25	9	- 7	- 5	200

Officials: Joe Lindsay, Wil Howard, Rob Rorke Technical fouls: Georgia-None. Tennessee-None. Attendance: 21678





- In front of a sold out Thompson-Boling Arena crowd, No. 3 Tennessee dominated its Southeastern Conference opener from the opening whistle, blitzing Georgia in a 96-50 win on Jan. 5, 2019.
- Led by a combined 56 points from Jordan Bowden (20), Grant Williams (18) and Admiral Schofield (18), Tennessee led Georgia by as many as 49 points en route to a 46-point victory Saturday afternoon. The 46-point scoring margin tied the second largest
- margin of victory over an SEC opponent in Tennessee program history.

 Kyle Alexander finished with a career-high 14 rebounds as he notched his second double-double of the season, finishing with 12 points in the game. Alexander grabbed eight rebounds in the first half to pace him to his new career high.
- After taking a 29-point lead into halftime, Tennessee continued to build on its lead, as a Williams 3-pointer from the left wing pushed the lead over the 30-point barrier.

 The Vols continued to clamp down defensively as they limited the Bulldogs to just
- 30.8 percent shooting in the second half and allowing just one 3-pointer on 12 attempts.
- Georgia finished 1-0f-20 in the game from beyond the arc.

 Williams was fouled eight times in the first half, attempting 11 free throws in total. The Charlotte, North Carolina, native converted nine of his attempts, leading the team with 15 points in the first half.
- Tennessee registered 25 assists in the win; its 10th game of the season with 20 or more assists

Official Basketball Box Score -- Game Totals -- Final Statistics Tennessee vs Mizzou 01/08/19 6:00 p.m. at Columbia, Mo. (Mizzou Arena)

Tennessee 87 • 13-1 (2-0)



	nnessee 87 • 13-1 (2-0	"													
			Total	3-Ptr			ooun								
**	Player		FG-FGA	FG-FGA	FT-FTA	Off	Def		PF	TP		TO	Blk	Stl	Min
00	Bone, Jordan	×	5-10	2-5	5-6	1	4	5	0	17	5	0	1	1	35
02	Williams, Grant	×	1-8	0-2	2-2	0	1	1	5	4	1	0	0	0	22
05	Schofield, Admiral	×	6-11	1-3	3-5	1	8	9	3	16	4	5	0	2	31
11	Alexander, Kyle	×	6-8	0-0	2-2	7	10	17	0	14	1	2	3	1	32
35	Pons, Yves	×	1-2	1-1	0-0	0	0	0	1	3	0	1	0	0	9
01	Turner, Lamonte		3-5	3-4	0-0	0	2	2	5	9	1	2	0	0	29
10	Fulkerson, John		2-2	0-0	0-0	0	1	1	3	4	0	0	1	0	11
15	Walker, Derrick		0-0	0-0	0-0	0	0	0	1	0	0	0	0	0	5
23	Bowden, Jordan		7-12	0-4	6-6	0	1	1	0	20	0	1	1	1	26
	Team					2	0	2	1						
	Totals	_	31-58	7-19	18-21	11	27	38	19	87	12	11	6	5	200
FI	Г % 1st Half: 11-12 91.7%			-8 25.0 -9 77.8		ne:			.8%						
Mi	zzou 63 • 9-4 (0-1)		Total		1% Gan	ne: 1			.7%						ebounds 1
			Total	3-Ptr		Rel	ooun	ıds .		то	Δ.	TO	RIL		1
	Player	_	FG-FGA	3-Ptr FG-FGA	FT-FTA	Rel Off	ooun Def	ds Tot	PF	TP 7	A		Blk	Sti	1 Min
##	Player PICKETT, Javon		FG-FGA 3-8	3-Ptr FG-FGA 1-3	FT-FTA 0-2	Rel Off	ooun Def	ds Tot	PF 3	7	0	2	0	Stl	1 Min 22
## 04 13	Player PICKETT, Javon SMITH, Mark	×	FG-FGA 3-8 3-8	3-Ptr FG-FGA 1-3 2-3	FT-FTA 0-2 0-0	Ret Off	Def 2 4	ds Tot 3	PF 3 3	7	0	2	0	Sti	Min 22 25
04 13 15	Player PICKETT, Javon SMITH, Mark GEIST, Jordan		7-8-8-8-8-3-8-3-10	3-Ptr FG-FGA 1-3 2-3 2-8	6-2 0-0 4-4	Ret Off 1 1 2	Def 2 4 2	ds Tot 3 5	PF 3 3	7 8 12	0 2 5	1 1	0	Sti 1 0	Min 22 25 29
04 13 15 23	Player PICKETT, Javon SMITH, Mark GEIST, Jordan TILMON, Jeremiah	x x	3-8 3-8 3-10 1-4	3-Ptr FG-FGA 1-3 2-3 2-8 0-0	FT-FTA 0-2 0-0 4-4 1-2	Ret Off 1 1 2	Def 2 4 2	ds Tot 3 5 4	PF 3 3 0 5	7 8 12 3	0 2 5	2 1 1 3	0 0 0	Sti 1 0 1 0 0	Min 22 25 29 9
04 13 15 23 24	Player PICKETT, Javon SMITH, Mark GEIST, Jordan TILMON, Jeremiah PURYEAR, Kevin	× ×	3-8 3-8 3-10 1-4 4-9	3-Ptr FG-FGA 1-3 2-3 2-8 0-0 1-2	FT-FTA 0-2 0-0 4-4 1-2 0-1	Ret Off 1 1 2 0 3	Def 2 4 2 1	ds Tot 3 5 4	PF 3 3 0 5 5 2	7 8 12 3	0 2 5 1	2 1 1 3 2	0 0 0 1	Sti 1 0 1 0	Min 22 25 29 9 22
04 13 15	Player PICKETT, Javon SMITH, Mark GEIST, Jordan TILMON, Jeremiah	× ×	3-8 3-8 3-10 1-4	3-Ptr FG-FGA 1-3 2-3 2-8 0-0	FT-FTA 0-2 0-0 4-4 1-2	Ret Off 1 1 2	Def 2 4 2	ds Tot 3 5 4	PF 3 3 0 5	7 8 12 3	0 2 5	2 1 1 3	0 0 0	Sti 1 0 1 0 0	Min 22 25 29 9

23	TILMON, Jeremiah	*	1-4	0-0	1-2	0	1	1	- 5	3	1	3	1	0	9
24	PURYEAR, Kevin		4-9	1-2	0-1	3	2	5	2	9	1	2	0	0	22
00	WATSON, Torrence		0-2	0-1	1-2	1	0	1	2	1	1	1	0	0	26
01	PINSON, Xavier		3-7	1-2	7-8	2	0	2	1	14	0	0	0	0	20
02	SANTOS, K.J.		3-7	1-3	0-0	0	3	3	1	7	1	1	0	0	26
03	SUGGS, Ronnie		0-0	0-0	0-0	0	0	0	0	0	0	0	0	0	1
05	SMITH, Mitchell		0-1	0-0	0-0	0	0	0	0	0	1	0	1	0	5
14	NIKKO, Reed		1-1	0-0	0-1	0	0	0	2	2	0	3	1	1	15
	Team					3	2	5				1			
_	Totals		21-57	8-22	13-20	13	16	29	19	63	12	15	3	3	200
3FC	% 1st Half: 5-14 35	.7% 2nd	i half: 11 i half: 3 i half: 7	-8 37.5	5% Gan	ne: 2 ne: 3 ne: 1	8-22	36	.4%						Deadbal lebound 3,2

Officials: Doug Shows, Vladimir Voyard-Tadal, Lee Cassell Technical fouls: Tennessee-TFAM, Mizzou-TII MON, Jeremish

int T/O Chance Break
0 22 12 12 14 12 17 0
Score tied - 3 times.

- · No. 3 Tennessee rebounded from a slow start to cruise to an 87-63 win at Missouri The Vols extended their winning streak to nine games with the victory, UT's 87 points
- were the most the Tigers had allowed this season.
- After going down by nine early on, Tennessee rallied to the 24-point win on the road. Kyle Alexander posted another strong performance in the paint, recording 14 points, a career-high 17 rebounds and three blocks for his third double-double of the season--and second in a row.
- Jordan Bowden dropped a game-high 20 points on 7-of-12 shooting in 26 minutes of play. **Jordan Bone** added 17 points, five rebounds and five assists. **Admiral Schofield** posted an all-around performance with 16 points, nine rebounds, four assists and two steals
- For the sixth consecutive game, Tennessee scored 80 points and shot better than 50 percent (31-of-58) from the floor to find the win column.
 Mizzou had all the momentum to begin the game, taking a 27-18 lead behind five
- 3-pointers. However, the rowdy crowd wouldn't rattle Tennessee, who answered with a
- After a 10-of-19 shooting start for MU, the Big Orange settled in on defense and didn't allow a basket during the final 7:04 of the half. UT knocked down eight of its final 12 shots and ended the period on a 24-4 run to lead 42-31 going into halftime.

Tennessee vs Florida 1/12/19 6:00 p.m. at Gainesville, Fla. (Exactech Arena)



**	Player	FG-FGA	FG-FGA	FT-FTA	Off	Def	Tot	PF	TP	A	TO	Blk	Stl	Mir
02	Williams, Grant f	8-11	1-1	3-4	4	5	9	3	20	4	3	2	2	36
11	Alexander, Kyle f	1-2	0-0	0-0	3	2	5	4	2	0	0	0	1	21
00	Bone, Jordan g	3-8	2-5	0-0	1	4	- 5	2	8	5	2	0	1	37
05	Schofield, Admiral g	6-11	2-5	0-0	0	8	8	4	14	2	2	1	0	25
35	Pons, Yves g	1-3	1-3	0-0	0	1	1	1	3	1	0	0	1	10
01	Turner, Lamonte	4-8	2-6	2-3	0	1	1	3	12	1	3	0	0	29
10	Fulkerson, John	1-1	0-0	0-0	1	0	1	2	2	0	0	0	0	9
15	Walker, Derrick	0-0	0-0	0-0	0	0	0	0	0	1	0	0	0	4
23	Bowden, Jordan	5-11	1-3	6-7	1	1	2	0	17	1	2	0	2	29
	Team				0	4	4				1			
	Totals	29-55	9-23	11-14	10	26	36	19	78	15	13	3	7	200
3FC	% 1st Half: 6-11 54.5% 2n	d half: 15 d half: 3 d half: 10	-12 25.0	9% Gar	ne:	29-55 9-23 11-14	39	.1%						Deadb ebour 0

			Total	3-Ptr		Re	boun	ds							
	Player		FG-FGA	FG-FGA	FT-FTA	Off	Def	Tot	PF	TP	Α	TO	Blk	Stl	Min
13	Hayes, Kevarrius	с	2-3	0-0	4-7	3	4	7	3	8	1	2	0	0	18
02	Nembhard, Andrew	g	1-10	0-3	0-0	1	0	1	1	2	5	3	0	0	34
03	Hudson, Jalen	g	1-7	0-4	0-0	0	0	0	1	2	3	0	0	1	20
05	Allen, KeVaughn	9	6-9	5-6	1-1	0	1	1	2	18	1	3	0	1	29
10	Locke, Noah	g	4-10	4-9	4-4	0	0	0	1	16	0	1	0	0	30
00	Okauru, Mike	ì	0-0	0-0	0-0	0	0	0	1	0	0	0	0	0	3
11	Johnson, Keyontae		2-4	1-2	0-0	1	4	5	3	5	0	2	0	0	14
21	Bassett, Dontay		1-3	1-3	4-4	1	2	3	3	7	1	1	1	1	22
24	Ballard, Deaundrae		2-4	1-3	0-0	0	3	3	0	5	0	0	0	0	11
25	Stone, Keith		0-4	0-2	4-5	0	3	3	1	4	0	0	0	1	19
	Team					3	2	5							
	Totals	Т	19-54	12-32	17-21	9	19	28	16	67	11	12	1	4	200
				25 28.0			19-54		.2%						Deadball
				10 30.0			12-32		.5%					R	ebound:
FI	'% 1st Half: 5-7 71.4% 2	nc	half: 12	-14 85.7	% Gan	ne:	17-21	81	.0%						4

Officials: Pat Adams, Keith Kimble, K.B. Burdett Jr Technical fouls: Tennessee-None. Florida-None. Attendance: 10923 Flagrant 1 charged to UT #10 (11:13 1st)





 A drive by Grant Williams followed by a dish to Admiral Schofield for a 3-pointer in the Corner was the final blow that gave No. 3 Tennessee a hard-fought road win at Florida on Jan. 12, 2019. The Vols defeated the Gators, 78-67, in Exactech Arena.

- After being a close game throughout, the Vols ended the last 44 seconds of the game on a 9-0 run to clinch the 11-point victory. Late in the game, Tennessee was able to thwart the Gators' offense. Florida was held without a field goal over the last 3:35 of the game and scored just four points in the final six minutes of play.
- · Williams finished with a game-high 20 points while also leading Tennessee with nine
- After a 3-pointer by Florida's KeVaughn Allen made it a 41-35 Gators lead at the 19:08 mark, Tennessee responded with a 15-4 run, which was capped by a one-handed slam from Williams that forced Florida to call a timeout with 14:04 left.

 • The Allen three was one of just seven made baskets for Florida in the second half, as
- Tennessee held them to 28 percent shooting. For the game, the Florida offense shot just 35.2 percent from the field.
- 53.2 percent norm clean.
 After having just three points at the midway point, Jordan Bowden helped put Tennessee in front in the second half, scoring 12 consecutive points for the Vols over a 1:49 stretch in the second half. His effort put the team back in front for good with 5:36 to play in the game, as he broke loose on a fast break and threw it down with a right-hand jam.

 Bowden finished the game with 17 points, going 6-of-7 from the free-throw line, and led Tennessee with two steals. Jordan Bone tallied a team-high five assists and added
- eight points and five rebounds.

Official Basketball Box Score -- Game Totals -- Final Statistics Arkansas vs Tennessee 01/15/19 7:02 p.m. at Knoxville, Tenn. (Thompson-Boling Arena)



			Total	3-Ptr		Rel	our	ds							
••	Player		FG-FGA	FG-FGA	FT-FTA	Off	Def	Tot	PF	TP	Α	TO	Blk	Stl	Min
02	Bailey, Adrio	f	3-9	0-0	1-2	1	1	2	5	7	0	5	0	0	25
10	Gafford, Daniel	f	4-6	0-0	2-4	3	4	7	5	10	0	2	0	2	20
01	Joe, Isaiah	9	7-15	7-13	2-2	2	2	4	1	23	0	0	0	2	30
05	Harris, Jalen	9	3-7	0-1	0-2	1	2	3	1	6	5	4	0	1	28
13	Jones, Mason	g	7-16	2-8	2-3	2	5	7	2	18	6	3	0	1	33
00	Sills, Desi		1-1	0-0	0-0	0	0	0	1	2	1	0	0	0	10
11	Embery-Simpson, K.		1-5	1-4	0-0	0	0	0	3	3	3	1	0	1	20
22	Osabuohien, Gabe		0-0	0-0	5-7	0	1	1	5	5	0	2	0	0	10
24	Henderson, Ethan		1-1	0-0	0-0	1	0	1	0	2	0	0	0	2	4
35	Chaney, Reggie		5-7	0-0	1-2	5	1	6	4	11	1	1	1	0	20
	Team					1	1	2	1			1			
	Totals		32-67	10-26	13-22	16	17	33	28	87	16	19	1	9	200
				-35 57.1 -13 46.2		ne: 3	0-26		1.8%						Deadba

Tennessee 106 • 15-1, 4-0 SEC Total 3-Ptr Rebounds														
		Total	3-Ptr											
 Player 		FG-FGA	FG-FGA	FT-FTA	Off	Def	Tot	PF	TP	A	TO	Blk	Stl	Min
2 Williams, Grant	- 1	2-7	0-1	14-14	2	- 5	7	2	18	4	3	1	0	33
Alexander, Kyle	f	4-6	0-0	4-5	3	2	5	4	12	0	3	0	2	26
Bone, Jordan	g	2-10	0-1	4-4	1	1	2	1	8	8	2	0	2	30
Schofield, Admiral	g	7-11	3-4	0-0	2	3	5	2	17	2	4	0	0	24
s Pons, Yves	9	0-2	0-2	1-2	1	1	2	0	1	0	0	0	0	21
1 Turner, Lamonte		6-8	3-4	6-6	0	2	2	3	21	2	2	0	1	19
Fulkerson, John		2-4	0-0	3-4	1	3	4	2	7	2	2	2	3	17
3 Johnson, Jalen		0-0	0-0	0-0	0	0	0	0	0	0	0	0	0	2
s Walker, Derrick		1-1	0-0	1-2	1	1	2	0	3	0	0	0	0	3
Bowden, Jordan		6-7	5-6	2-2	0	1	1	3	19	1	1	0	1	24
4 Jancek, Brock		0-1	0-0	0-0	0	0	0	0	0	0	0	0	0	1
Team					1	3	4							
Totals		30-57	11-18	35-39	12	22	34	17	106	19	17	3	9	200

3FG % 1st Half: 5-8 62.5% 2nd half: 6-10 60.0% Game: 11-18 61.1% FT % 1st Half: 20-23 87.0% 2nd half: 15-16 93.8% Game: 35-39 89.7% Official Techn

Score by periods	1st	2nd	Total		In	Off	2nd	Fa
Arkansas	34	53	87	Points	Paint 42	T/O	Chance 19	Brea
Tennessee	55	51	106	AR UT	42 32	35	19	11

- · Behind a 31-point contribution from the bench in the first half, No. 3 Tennessee jumped on the Arkansas Razorbacks early, guiding the Vols to a 106-87 win in Thompson-Boling Arena on Jan. 15, 2019.
- The Vols' 106 points scored against the Razorbacks marked the most against a conference opponent since Feb. 9, 2000, when they defeated Georgia, 110-83. It was also the first time since Feb. 5, 2008 (104-82 over Florida), that Tennessee scored than 100
- points against an SEC foe.

 UT had a double-digit lead for 34 minutes in the game as it took advantage of its opportunities at the free-throw line to help extend the lead to as much as 30 points. Tennessee knocked down 35-of-39 shots at the charity stripe on the night.
- Jordan Bowden and Lamonté Turner teamed up for 40 points off the bench, leading the team to a season-high 50 points from non-starters. Bowden was perfect from the field until his final shot of the game, finishing the night 6-of-7 from the field and 5-of-6 from behind the 3-point arc
- Turner had a season and team-high 21 in the game, finishing the night 6-of-8 from the field, including a trio of 3-pointers.
- After being held without a point in the first half, Admiral Schofield exploded to open the second half. The senior netted the Vols' first 14 points in the half to help extend the lead to 27 points with 14:06 to play in the game. That stretch tied Schofield for fifth all-time in consecutive points scored by a Vol.
- Arkansas entered the game as the SEC's No. 2 team in assist-to-turnover ratio (1.32). The Vols were able to hold Arkansas to only 16 assists while forcing 19 turnovers

Official Basketball Box Score -- Game Totals -- Final Statistics Alabama vs Tennessee 01/19/19 2:05 p.m. at Knoxville, Tenn. (Thompson-Boling Arena)



3 200

3-Ptr FG-FGA FT-FTA 0-0 2-2 0-2 0-0 3-6 1-2 0-2 0-2 0-1 1-4 1-3 0-0 0-2 2-3 0-0 0-0 6-10 2-5 0-0 0-0 Hall, Donta Mack, Tevin Lewis Jr., Kira Jones, Herbert Ingram, Dazon Norris, Riley Reese, Alex Johnson Jr, Avery 7-10 0-4 4-10 1-5 1-3 1-4 0-4 0-0 11-18 0-1 Team Totals

FG % 1st Half: 12-31 38.7% 2nd half: 13-28 46.4% Game: 25-59 42.4% 3FG % 1st Half: 4-11 36.4% 2nd half: 6-15 40.0% Game: 10-26 38.5% FT % 1st Half: 4-5 80.0% 2nd half: 4-13 30.8% Game: 8-18 44.4%

25-59 10-26 8-18 12 29 41 20 68 13 13 4

Tennessee 71 • 16-1, 5-0 SEC

			Total	3-Ptr		Ret	ooun	ds							
**	Player		FG-FGA	FG-FGA	FT-FTA	Off	Def	Tot	PF	TP	A	TO	Blk	StI	Min
02	Williams, Grant	r	8-17	0-1	5-7	2	0	2	5	21	0	2	1	1	34
11	Alexander, Kyle	f	3-5	0-1	0-0	2	7	9	0	6	0	0	5	0	29
00	Bone, Jordan	g	5-10	0-1	0-1	0	2	2	1	10	7	1	0	0	31
05	Schofield, Admiral	g	4-17	1-4	3-3	2	9	11	3	12	4	1	0	2	34
35	Pons, Yves	g	2-2	0-0	0-0	2	1	3	1	4	0	1	1	0	14
01	Turner, Lamonte		1-4	0-2	4-4	0	0	0	4	6	1	2	0	1	24
10	Fulkerson, John		0-2	0-0	0-0	0	2	2	2	0	0	1	0	1	7
23	Bowden, Jordan		5-7	2-3	0-1	2	2	4	2	12	4	1	0	1	27
	Team					1	2	3							
	Totals		28-64	3-12	12-16	11	25	36	18	71	16	9	7	6	200
3F0	6 % 1st Half: 2-5 40.0%	2nd		-34 29.4 -7 14.3 -8 75.0	1% Gan	ne: 2 ne: :	3-12	25	1.8% i.0% i.0%						Deadb Sebour 0,1

Officials: Steven Anderson, Jason Baker, Brian Shey Technical fouls: Alabama-None. Tennessee-None. Attendance: 21957

Score by periods	1st	2nd	Total		In	Off	
Alabama	32	36	68	Points	Paint	T/O	a
Tennessee	44	27	71	UA UT	30 40	13	

Last FG - UA 2nd-03:16, UT 2nd-00:46. Largest lead - UA by 3 2nd-09:27, UT by 15 1st-01:03. UA led for 07:02. UT led for 29:58. Game was tied for 03:00.

In front of an above-capacity crowd of 21,957, No. 3 Tennessee edged the Alabama Crimson Tide, 71-68, on Jan. 19, 2019, to remain undefeated in SEC play.

With the Vols up 69-68 with 3.2 seconds left, Alabama's John Petty was called for a

travel at the elbow to give the ball back to Tennessee. Lamonté Turner--fouled on the ensuing inbounds play--drilled both of his attempts at the line to give UT a three-point

edge with 2.5 seconds left in the game.

• A half-court heave from Alabama's **Kira Lewis Jr.** was long at the buzzer, giving Tennessee its 11th win inside of Thompson-Boling Arena this season. National Player of the Year candidate **Grant Williams** led the way with 21 points, including nine in the second half. The junior, who fouled out with 12 seconds left in the game, has now scored 20 or more points in eight games this season.

 Admiral Schofield ended the game with a double-double of 12 points and 11 rebounds With just under three minutes on the clock, Tennessee turned to the senior wing as he got his defender in the air before knocking down a running jumper from just inside the elbow. His jumper tied the game at 65-65 with 2:51 left to play.

- On the next possession, the Vols went to Schofield again. He laid it up with 2:12 on the
- clock to put Tennessee ahead for good at 67-65.

 With Tennessee up one and Alabama with the ball with 1:31 on the clock, the Tide got the ball to Petty in the right corner. Williams sprinted to the corner, leapt as high as he could
- und blocked Petty's shot to keep Tennessee in front.

 Tennessee senior **Kyle Alexander** moved into second place on UT's all-time blocks list, as his five blocks gave him 153 for his career.
- Petty finished with a game-high 30 points to lead the Crimson Tide.

Official Basketball Box Score -- Game Totals -- Final Statistics Tennessee vs Vanderbilt 01/23/19 6:00 p.m. at Nashville, Tenn. (Memorial Gym)



Tennessee 88 • 17-1, 6-0 SEC

			i otai	3-Ptr		Kei	oour	ıas							
**	Player		FG-FGA	FG-FGA	FT-FTA	Off	Def	Tot	PF	TP	Α	то	Blk	Stl	Min
02	Williams, Grant	f	10-15	0-2	23-23	1	7	8	3	43	2	3	4	1	38
05	Schofield, Admiral	f	2-9	0-6	2-4	0	4	4	4	6	0	1	0	2	30
11	Alexander, Kyle	f	3-3	0-0	0-0	1	4	5	1	6	0	2	3	0	35
00	Bone, Jordan	g	5-10	2-3	2-3	1	1	2	2	14	7	0	0	1	36
35	Pons, Yves	9	0-1	0-1	0-0	0	2	2	1	0	0	2	0	0	14
01	Turner, Lamonte		2-8	2-5	2-2	0	2	2	4	8	5	0	0	0	33
10	Fulkerson, John		0-0	0-0	0-0	0	0	0	2	0	0	0	0	0	7
15	Walker, Derrick		1-1	0-0	0-0	0	0	0	0	2	0	0	0	0	1
23	Bowden, Jordan		4-11	1-3	0-0	0	4	4	3	9	2	0	0	1	31
	Team					2	1	3							
	Totals		27-58	5-20	29-32	5	25	30	20	88	16	8	7	5	225
			half: 12			2-5		0.09		Same:			46.69		Deadball
				1-7 0.0		0-1		0.09		Same:			25.09		lebound:
F	Γ % 1st Half: 7-8 87.5%	2nc	half: 14	-16 87.5	% OT:	8-8		100.	0 0	Same:	29-	32	90.69	6	2
V-	ndorbilt 92 a 0-0 0-6	CE	_												

Player

1 WETZELL, Yanni
11 SHITTU, Simisola
13 MOYER, Matthew
24 NESMITH, Aaron
02 TOYE, Joe
03 EVANS, Maxwell
15 BROWN, Clevon 30-60 10-21 13-21 7 26 33 29 83 17 15 3

FG % 1st Half: 14-25 56.0% 2nd half: 14-27 51.9% OT: 2-8 25.0% Game: 30-60 50.0% Deadball 3FG % 1st Half: 3-6 50.0% 2nd half: 6-9 66.7% OT: 1-6 16.7% Game: 10-21 47.6% Rebound FT % 1st Half: 6-9 66.7% 2nd half: 5-8 62.5% OT: 2-4 50.0% Game: 13-21 61.9% 6.1

Officials: Terry Oglesby, Pat Adams, Terry Wymer Technical fouls: Tennessee-Schofield, Admiral. Vanderbilt-RYAN, Matt. Ter Var

- National Player of the Year candidate Grant Williams posted one of the most dominant performances in program history to lift No. 1 Tennessee to an 88-83 victory in overtime against Vanderbilt in Memorial Gym on Jan. 23, 2019.
- gama: Valenthic internetional sylin state. 25, 2019.

 Tennessee trailed by five, 76-71, with 1:22 emaining in regulation.

 Williams finished with a career-high 43 points and also tallied eight rebounds, four blocks, two assists and a key steal to carry the Vols to their 13th-consecutive win. It was the most points scored in a game by a Vol since all-time leading scorer Allan Houston also dropped 43 against LSU on Feb. 10, 1990. Williams' effort also tied for the fifth-most points in a single game in school history.

 • The junior forward was 10-of-15 from the field and a program-record 23-of-23 from the
- free-throw line. That mark broke the Tennessee records for most free throws in a game and consecutive free throws in a single game, surpassing **Bill Justus'** 22 total makes and 18 consecutive free throw makes vs. Ohio on March 17, 1969.
- Tennessee rallied late in the second half, going on a 6-0 run during the final 1:22 of play. A jumper in the lane by **Admiral Schofield** with 38 seconds left tied things up at 76-76. UT got the final shot off with just under 3.3 seconds left in regulation, but it was blocked to send the game to overtime.
- Williams was 8-of-10 from the field and 19-of-19 from the free-throw line for 38 points in the second half and overtime. He had 10 of UT's 12 points in overtime to outso
- The other two overtime points came from a pair of free throws by **Jordan Bone** with five seconds remaining to put the game away. The Nashville native finished with 14 points and seven assists in the victory

Official Basketball Box Score -- Game Totals -- Final Statistics West Virginia vs Tennessee 01/26/19 4:05 p.m. at Knoxville, Tenn. (Thompson-Boling Arena) West Virginia 66 • 9-11, 1-6 Big 12

Player
Gordon, Andrew
Harris, Wesley
Ahmad, Esan
Haley, Jermaine
Harler, Chase
Doomes, Trey
Culver, Derek
Knapper, Brandon
Bolden, James
McCabe, Jordan
Matthews Jr., Fmm
West, Lamont
Routt, Logan
Team 1-5 6-8 1-3 3-6 0-0 7-11 1-3 1-6 2-3 1-1 1-7 0-0 5-6 3-6 0-0 0-0 1-4 1-2 0-0 0-0 0-0 0-0 1-2 0-0 3-6 0-0 0-1 1-3 2-3 0-0 1-4 0-0 2 24 0 2 0 24 1 9 1 11 2 16 0 9 0 11 0 8 Team 24-55 8-21 10-18 11 26 37 25 66 14 24 5 9 200 FG % 1st Half: 8-28 28.6% 2nd half: 16-27 59.3% Game: 24-55 43.6% 5FG % 1st Half: 5-12 41.7% 2nd half: 3-9 33.3% Game: 8-21 38.1% FT % 1st Half: 0-2 0.0% 2nd half: 10-16 62.5% Game: 10-18 55.6% Deadball Rebound

Tennessee 83 • 18-1, 6-0 SEC ee Player

Williams, Grant

Alexander, Kyle

Bone, Jordan

Turner, Lamonte

Schofield, Admiral

Ivilkerson, John

Johnson, Jalen

Walker, Derrick

Bons, Yves TP A TO Bik 5
19 4 4 1
2 0 1 2
9 5 4 0
23 5 1 1
14 2 5 1
1 0 0 0
0 0 0 0
0 1 0 0
0 1 0 0
0 0 0 0
0 0 0 0 5-8 1-3 4-9 8-10 5-16 0-1 0-2 0-0 6-12 0-0 0-1 0-0 0-1 3-5 1-5 0-0 0-0 2-4 0-0 0-0 1-1 4-6 3-4 1-2 0-0 0-0 1-1 0-0 2 9 26 10 Team 29-61 6-16 19-26 11 22 33 19 83 19 16 5 10 200 FG % 1st Half: 10-29 34.5% 2nd half: 19-32 59.4% Game: 29-61 47.5% 3FG % 1st Half: 3-9 33.3% 2nd half: 3-7 42.9% Game: 6-16 37.5% FT % 1st Half: 8-10 80.0% 2nd half: 11-16 68.8% Game: 19-26 73.1%

Officials: Doug Sirmons, Byron Jarrett, Steven Anderson Technical fouls: West Virginia-None. Tennessee-None. Attendance: 22149 2019 SEC/Big 12 Challenge

Score by periods 1st 2nd Total 21 45 **66** 31 52 **83** In Off 2nd Fast Paint T/O Chance Break Bench 26 18 9 11 32 40 20 9 12 16

In front of a season-high crowd of 22,149, No. 1 Tennessee pulled away from the West

- Virginia Mountaineers, 83-66, on Jan. 23, 2019, to extend its winning streak to 14 games, tying the second-longest mark in program history.

 In his first start since the final game of the 2016-17 season, Lamonté Turner led the Vols with a season-high 25 points on 8-of-10 shooting. Admiral Schofield recorded his third double-double of the season, finishing with a team-high 10 rebounds to go along with 14 points.
- In total, Tennessee had four players score in double figures, with Grant Williams posting 19 points and **Jordan Bowden** tallying 15 off the bench. Those four players combined for 71 of the team's 83 points Saturday afternoon in Thompson-Boling Arena.

 • After taking an 11-point lead into halftime, Tennessee played nearly the entire second
- half with a double-digit lead.
- The Vols continued to pressure the Mountaineers in the second half, forcing them to turn the ball over 14 times in the final 20 minutes of play. In all, West Virginia turned the ball over 24 times, the most turnovers by any Tennessee opponent this season.
- During the first half. Tennessee held West Virginia scoreless from 11:05 remaining in builing the first hair, Termessee met west viriging accorates from first femalining in the half all the way until the fi-34 mark. Over the course of that span, the Vols forced the Mountaineers to miss 13 consecutive field goals.
 Tennessee improved to 4-1 all-time in the SEC/Big 12 Challenge following its win over
- West Virginia, and has now won three consecutive games in the event

Official Basketball Box Score -- Game Totals -- Final Statistics Tennessee vs South Carolina 01/29/19 6:30 p.m. at Columbia, S.C. (Colonial Life Arena)



0-1 0-0 0 0 0 0 0 0 1 0 3 2 5 7-19 13-20 13 26 39 20 92 17 10 4 8 200 36-64 FG % 1st Half: 19-33 57.6% 2nd half: 17-31 54.8% Game: 36-64 56.3% 3FG % 1st Half: 4-9 44.4% 2nd half: 3-10 30.0% Game: 7-19 36.8% FT % 1st Half: 5-8 62.5% 2nd half: 8-12 66.7% Game: 13-20 65.0%

South Carolina 70 • 10-10, 5-2 SEC

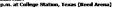
			Total	3-Ptr		Ret	ooun	ıds .							
**	Player	1	FG-FGA	FG-FGA	FT-FTA	Off	Def	Tot	PF	TP	Α	TO	Blk	StI	Min
21	KOTSAR, Maik	r	4-7	0-1	0-2	2	2	4	4	8	1	0	0	2	26
24	BRYANT, Keyshawn	d	0-3	0-1	0-0	0	1	1	3	0	0	1	0	0	10
30	SILVA, Chris	٠	7-13	2-3	12-16	8	2	10	4	28	0	3	2	0	35
00		۰	4-13	1-5	0-2	1	4	5	3	9	1	2	0	0	36
04		ı	4-8	3-4	3-3	0	3	3	0	14	2	0	1	1	31
02	GRAVETT, Hassani	ı	2-8	0-4	0-0	1	2	3	2	4	3	5	0	0	30
13	HAASE, Felipe	1	1-2	0-1	1-4	0	0	0	1	3	0	3	0	0	16
20	FRINK, Alanzo	ı	0-0	0-0	1-2	0	0	0	2	1	0	0	0	0	4
23	HINSON, Evan	1	1-3	1-3	0-0	0	2	2	0	3	0	0	0	1	12
	Team	П				2	1	3							
	Totals	٦	23-57	7-22	17-29	14	17	31	19	70	7	14	3	4	200
3FG	6 % 1st Half: 4-11 36.4% 2	nd	half: 3	-26 38.5 -11 27.3 -17 52.9	% Gan	ne: 2 ne: ne: 1	7-22	31	.4% .8%						Deadball ebounds 5,1

Score by periods	1st	2nd	Total		In	Off	2nd	Fast	
Tennessee	47	45	92	Points	Paint	T/O	Chance	Break	Bend
South Carolina	38	32	70	UT SC	42 22	21	21	10	11

- Despite a push from the Gamecocks in the second half to make it a one-possession game, No. 17 ennessee pulled away in the second half for a 92-70 victory on Jan. 29, 2019, at South Carolina's Colonial Life Arena.

 • The victory marked the 15th consecutive win for the Vols, matching a program record
- that has stood for more than a century (Feb. 20, 1915, until Jan. 20, 1917).
- Tennessee's defense stepped up big in the final nine minutes of the game, holding the Gamecocks to just seven points and 1-of-10 shooting from the field down the stretch. During that span, UT was able to use a 19-6 run to secure the 22-point victory.
- burning tinks bain, or was balled to use a 19-0 tink to section the text per control of the text of the offense was firing on all cylinders Tuesday, connecting on 56 percent (36-of-64) of its shots from the field. Tennessee's 92 points were the most allowed by the Gamecocks in a game this season.
- The duo of Admiral Schofield and Grant Williams posted a dominant performance. finishing with 24 and 25 points, respectively. Schofield added nine rebounds, four assists, two blocks and a steal, while Williams finished with nine rebounds and four steals. The pair helped UT hold a scoring advantage in the paint (42 to 22) and an edge on the boards (39 to 31).
- boalds (35 (36)).
 Jordan Bone had an impressive game at the point, dropping 19 points and dishing out nine assists to fuel the offense. Lamonté Turner chipped in 13 points behind three 3-pointers, three assists and two steals.

Official Basketball Box Score — Game Totals — Final S Termessee vs Texas A&H 02/02/19 7:00 p.m. at College Station, Texas (Reed A





Tescas AAM 76 = 8-12, 1-7 SEC FG-FGA 5-14 4-14 6-14 2-6 5-9 3-5 4-4

FG % 1st Half: 16-35 45.7% 2nd half: 13-31 41.9% Game: 29-66 43.9% 376 % 1st Half: 6-15 40.0% 2nd half: 6-12 50.0% Game: 12-27 44.4% FT % 1st Half: 1-2 50.0% 2nd half: 5-10 50.0% Game: 6-12 50.0%

1et 2nd Total 46 47 93 39 37 76 Last FG - UT 2nd-00:38, TANU 2nd-04:08, Largest lead - UT by 19 1st-12:10, TAMU None. IT lad for 39:16. TAMU led for 00:00. Genes was tied for 00:44



Dendbell Rebounds

With a 93-76 victory at Texas A&M on Feb. 2, 2019, No. 1 Tennessee set the program record for consecutive wins at 16 games.
The Vols had one of their best offensive performances of the season, shooting a blazing-

hot 65 percent from the field, including a 74 percent (31-of-42) mark on two-point field-goal attempts. Tennessee also assisted on a season-high 28 baskets in the game.

• Jordan Bone had another impressive outing at the point, dropping 18 points on 7-of-7

shooting from the floor with 10 assists. He became just the third Vol ever to have three points/assists double-doubles in a season, joining **Tyrone Beaman** (1982-83) and **Rodney**

Grant Williams also finished with a double-double, posting a game-high 22 points, 10 rebounds, four assists and two blocks. It was his fifth of the season and marked the first game since March 21, 2014, that two Vols had a double-double in the same game.

Lamonté Turner had 19 points and seven assists in the win, while Jordan Bowden

dropped 16 points. Admiral Schofield ended with 14 points and shot better than 50

percent from the field for the 12th time this year.

During the final 7:24 in the game, the Vols pulled away from the Aggies with a 15-4 en route to the most points allowed by Texas A&M at home on the year.

Tennessee jumped out to an early 28-9 lead after hitting 12 of its first 14 shots.

Tennessee shot a 67-percent clip (20-of-30) from the floor to help it take a 46-39

The win gave Tennessee 20 wins by Feb. 2, marking the earliest the Vols have ever hit that milestone in a season.

Official Basketball Box Score -- Game Totals -- Final Statistics Mizzou vs Tennessee 02/05/19 9:06 p.m. at Knoxville, Tenn. (Thompson-Boling Arena)



FG % 1st Half: 13-34 38.2% 2nd half: 10-31 32.3% Game: 23-65 35.4% 3FG % 1st Half: 4-12 33.3% 2nd half: 4-15 26.7% Game: 8-27 29.6% FT % 1st Half: 4-2 50.0% 2nd half: 4-15 83.3% Game: 8-8 75.0% Game: 8-8 75

•••	nessee 72 • 21-1, 9-0		Total	3-Ptr		Dal	houn	de							
	Player				FT-FTA				PF	TP	A	то	Blk	Stl	Min
02	Williams, Grant	f	5-10	0-1	3-3	1	5	6	3	13	2	4	2	0	28
11	Alexander, Kyle	f	3-5	0-0	0-2	2	6	8	0	6	1	1	4	1	30
00	Bone, Jordan	g	5-13	1-4	0-2	0	4	4	3	11	7	3	0	1	34
01	Turner, Lamonte	g	3-6	1-2	2-2	0	1	1	2	9	6	0	0	0	28
05	Schofield, Admiral	g	5-10	3-5	0-0	0	1	1	2	13	1	0	1	2	32
10	Fulkerson, John		0-1	0-0	2-2	1	1	2	1	2	0	0	0	0	10
13	Johnson, Jalen		0-1	0-1	0-0	0	0	0	0	0	0	0	1	0	2
23	Bowden, Jordan		3-5	0-2	6-6	1	5	6	0	12	0	0	0	1	29
35	Pons, Yves		2-2	0-0	2-2	0	1	1	0	6	2	0	1	0	7
	Team					1	4	5							
	Totals		26-53	5-15	15-19	6	28	34	11	72	19	8	9	5	200
3FG	% 1st Half: 13-25 52.0% % 1st Half: 2-7 28.6% % 1st Half: 9-9 100.0	2nd	half: 3	-28 46.4 -8 37.5 10 60.0	% Gan	ne: 2 ne: ne: 1	5-15	33	.1% .3% .9%						Deadball ebounds 3

Score by periods	1st	2nd	Total		In	Off	2nd	Fas
Mizzou	31	29	60	Points	Paint	T/O	Chance	Bre
Tennessee	37	35	72	MIZ	26 30	8	10	10

 Holding Missouri to just 35 percent shooting from the field, No. 1 Tennessee topped the Tigers for the second time this season, 72-60, on Feb. 5, 2019, to extend its winning streak

- To a program-best 17 games.

 The Vols remained the only undefeated team in SEC play (9-0) and pushed their conference regular-season winning streak to 13, which ties a program record set in 1979-80. The win also was the 21st consecutive victory inside of Thompson-Boling Arena,
- making it the fifth-longest home win streak in school history.

 Four Tennessee players finished in double figures with **Grant Williams** and **Admiral Schofield** leading the way with a game-high 13 points apiece. **Jordan Bowden** had 12 points, while Jordan Bone (11 points) and Lamonté Turner (nine points) helped close out
- the game in the second half.

 Nine of Bone's 11 points came in the second half as the SEC assists leader added a game high seven assists and four boards.
- Kyle Alexander led the Vols with eight rebounds and four blocks to go along with

Trailing by six at halftime, the Tigers came out in the second half and cut the Tennessee lead to two possessions. It wouldn't last for long, as the Vols went on an 11-0 burst to push

- their lead to 50-35 with 14:58 left in the game.

 Tennessee continued its staunch defensive effort in the second half, holding Missouri to just 32 percent shooting from the field and 27 percent from behind the arc. Despite their shooting woes, the Tigers trailed by only eight with less than seven minutes remaining.
- It was the first game back on Rocky Top for former UT coach Cuonzo Martin.

ial Basketball Box Score -- Game Totals -- Final Statistics Thorida vs Tennessee 02/09/19 4:02 p.m. at Knoxville, Tenn. (Thompson-Boling Arena)

FG % 1st Half: 9-30 30.0% 2nd half: 12-29 41.4% Game: 21-59 35.6% 3FG % 1st Half: 4-15 26.7% 2nd half: 4-11 36.4% Game: 8-26 30.8% FT % 1st Half: 8-10 80.0% 2nd half: 3-6 50.0% Game: 11-16 68.8%

		Total	3-Ptr		Rel	ooun	ds							
**	Player	FG-FGA	FG-FGA	FT-FTA	Off	Def	Tot	PF	TP	Α	TO	Blk	Stl	Min
11	Johnson, Keyontae r	3-9	0-3	1-2	4	0	4	2	7	3	1	1	1	19
13	Hayes, Kevarrius c	1-3	0-0	5-6	4	5	9	2	7	2	4	3	2	30
02	Nembhard, Andrew g	1-7	0-0	0-1	0	2	2	1	2	5	0	1	3	38
05	Allen, KeVaughn g	4-12	3-5	0-0	1	6	7	4	11	0	2	0	0	28
10	Locke, Noah g	6-10	5-8	0-2	0	2	2	2	17	1	1	0	0	26
00	Okauru, Mike	0-2	0-2	0-0	1	0	1	0	0	0	0	0	0	8
03	Hudson, Jalen	5-12	0-5	5-5	1	0	1	3	15	0	1	0	0	24
15	Stokes, Isaiah	0-0	0-0	0-0	0	0	0	0	0	0	0	0	0	2
21	Bassett, Dontay	1-2	0-1	0-0	0	2	2	4	2	0	1	0	0	14
24	Ballard, Deaundrae	0-2	0-2	0-0	2	0	2	1	0	0	1	0	0	11
	Team				2	1	3				1			
	Totals	21-59	8-26	11-16	15	18	33	19	61	11	12	5	6	200

			Total	3-Ptr		Re	bour	ıds							
	Player		FG-FGA	FG-FGA	FT-FTA	Off	Def	Tot	PF	TP	A	то	Blk	StI	Min
02	Williams, Grant	r	7-11	0-0	2-3	3	3	6	4	16	3	1	0	0	33
11	Alexander, Kyle	f	2-5	0-0	2-4	1	2	3	3	6	0	2	2	0	19
00	Bone, Jordan	g	5-11	0-3	0-0	1	4	5	1	10	5	4	0	0	30
01	Turner, Lamonte	g	3-7	3-6	0-0	0	3	3	2	9	3	4	1	0	33
05	Schofield, Admiral	g	6-11	1-2	1-1	1	5	6	2	14	2	1	0	1	33
10	Fulkerson, John		1-2	0-0	3-4	0	0	0	2	5	0	0	1	0	11
13	Johnson, Jalen		0-0	0-0	0-0	0	0	0	1	0	2	0	0	0	9
15	Walker, Derrick		0-0	0-0	0-0	0	0	0	0	0	0	0	0	0	4
23	Bowden, Jordan		4-6	2-3	3-4	1	4	5	1	13	2	1	0	1	28
	Team					1	2	3							
	Totals		28-53	6-14	11-16	8	23	31	16	73	17	13	4	2	200
50	0/ 1-4 H-95, 12 26, 46 20/	٠	half- 16	27 50 2	10/ Can		10 51	F 7	00/						

FG % 1st Half: 12-26 46.2% 2nd half: 16-27 59.3% Game: 28-53 52.8% 3FG % 1st Half: 2-8 25.0% 2nd half: 4-6 66.7% Game: 6-14 42.9% FT % 1st Half: 10-13 76.9% 2nd half: 1-3 33.3% Game: 11-16 68.8%

Officials: Joe Lindsay, Jason Baker, Via Technical fouls: Florida-None. Tenness Attendance: 22261



- In front of a season-high crowd of 22,261, No. 1 Tennessee's high-flying second half helped the Vols top the Florida Gators, 73-61, on Feb. 9, 2019.
- · Tennessee pushed its win streak to 18 games, the longest streak in Rick Barnes' 32-year head coaching career.

 • Tennessee had four players score in double figures, with **Grant Williams'** team-high 16
- points leading the way to go along with a team-high six rebounds. **Admiral Schofield**, who also grabbed six boards, finished with 14 points.

 The Vols pushed the lead to as many as 19 points when **Jordan Bowden** knocked down a left wing 3-pointer. The junior, who was fouled in the act of shooting, converted the
- and-one opportunity to make it 69-50 with 5:14 left on the clock. The Vols took that 36-30 edge into the locker room with Schofield and Williams leading the way with eight points each.
 Coming out of the halftime break, the game remained within two scores before a pair
- of 3-pointers from Lamonté Turner pushed the Tennessee lead back to double digits
- With the victory, the Vols improved to 10-0 in SEC play, their best start since the
- And the Big Orange's streak in regular-season SEC games extended to a programrecord of 14 games

ficial Basketball Box Score -- Game Totals -- Final Statistics South Carolina vs Tennessee 02/13/19 6:31 p.m. at Knoxville, Tenn. (Thompson-Boling Arena)



South Carolina 73 • 12-12, 7-4 SEC

			Total	3-Ptr		Re	bour	nds							
**	Player		FG-FGA	FG-FGA	FT-FTA	Off	Def	Tot	PF	TP	A	TO	Blk	Stl	Min
21	Kotsar, Maik	f	2-4	0-0	0-0	1	2	3	2	4	0	0	1	2	23
24	Bryant, Keyshawn	f	2-7	0-1	1-2	1	1	2	0	5	0	0	0	0	17
30	Silva, Chris	f	6-13	2-3	3-4	3	12	15	3	17	1	3	2	1	39
00	Lawson, A.J.	9	3-8	2-5	1-2	1	1	2	1	9	6	3	2	0	35
04	Campbell, Tre	9	7-12	5-5	0-0	1	2	3	0	19	4	2	0	1	29
02	Gravett, Hassani		5-11	4-6	1-2	0	2	2	2	15	4	1	0	2	31
13	Haase, Felipe		1-5	1-3	1-2	2	0	2	1	4	2	0	0	0	23
20	Frink, Alanzo		0-3	0-0	0-0	1	0	1	0	0	0	1	0	0	3
	Team					2	1	3							
	Totals		26-63	14-23	7-12	12	21	33	9	73	17	10	5	6	200
3F0	6 % 1st Half: 14-33 42.4% 6 % 1st Half: 7-11 63.6% F % 1st Half: 1-2 50.0%	2nd		-30 40.0 -12 58.3 -10 60.0	% Gan	ne:	14-2	3 60	.3% 1.9% 1.3%						Deadbal sebound 3

Te	nnessee 85 • 23-1, 11	-0	SEC												
			Total	3-Ptr		Rel	boun	ıds							
	Player		FG-FGA	FG-FGA	FT-FTA	Off	Def	Tot	PF	TP	A	TO	Blk	StI	Min
02	Williams, Grant	r	4-8	0-0	0-0	3	6	9	1	8	7	1	3	1	34
11	Alexander, Kyle	f	5-11	0-0	0-0	2	1	3	3	10	1	0	2	1	20
00	Bone, Jordan	9	3-7	0-3	4-4	0	5	5	0	10	6	4	0	0	31
01	Turner, Lamonte	9	4-8	2-6	0-0	2	2	4	2	10	4	3	0	1	34
05	Schofield, Admiral	9	9-19	2-4	1-1	1	9	10	2	21	1	1	0	0	34
10	Fulkerson, John		2-2	0-0	2-2	1	2	3	1	6	1	0	2	1	9
13	Johnson, Jalen		1-1	1-1	1-1	1	0	1	0	4	1	0	0	0	7
23	Bowden, Jordan		6-13	4-6	0-0	2	2	4	1	16		1	0	1	28
35	Pons, Yves		0-0	0-0	0-0	0	0	0	0	0	0	0	0	0	3
	Team					1	0	1							
	Totals		34-69	9-20	8-8	13	27	40	10	85	22	10	7	5	200
3FG		2nd	half: 3	-33 45.5 -9 33.3 -3 100	1% Gan	ne:	9-20 8-8	45	.3% i.0% 00.0						Deadball sebound 1

Officials: Terry Oglesby, Don Daily, Byron Jarrett Technical fouls: South Carolina-None. Tennessee-None

36 37 **73** 49 36 **85** Last FG - SC 2nd-00:39, UT 2nd-02:47. Largest lead - SC by 3 1st-13:07, UT by 19 2nd-12:04. SC led for 01:56. UT led for 34:58. Game was tied for 02:40. In Off 2nd Fast
Paint T/O Chance Break Bench
16 11 17 8 19
38 10 20 9 26

Fueled by five double-figure scorers, No. 1 Tennessee continued its winning ways on Feb. 13, 2019, defeating the South Carolina Gamecocks, 85-73, in Thompson-Boling Arena.

The victory marked the ninth time in SEC play that the Vols have won by double digits and the second time they have done so against South Carolina.

National Player of the Year candidate Admiral Schofield led the way with a game-high 21-points while grabbing a team-high 10 boards for his fourth double-double of the season

• Tennessee extended its winning streak to a record 19 games while pushing its win streak in SEC regular-season games to 15. UT's now has its best start in SEC play, starting 11-0 to

best the 1976-77 team's 10-0 conference start. The Vols had a balanced offense throughout the game, as every player who played more than three minutes scored and had at least one assist. National Player of the Year candidate Grant Williams led the team with seven assists to go along with eight points and nine rebounds

- After taking a 13-point lead into the second half, the Vols maintained their doubledigit lead throughout the rest of the game. Tennessee started out the second half on fire from the field, knocking down five of its first six shots to build the lead out to 62-46
- at the 15:16 mark.

 After being up by as many as 18 points in the first 20 half, UT took a 49-36 lead into halftime.
- Schofield scored 16 of his 21 points in the second half, scoring eight of the team's final 10 points in the game to put away the Gamecocks.
 Tennessee dished out 22 assists (on 34 made baskets) as a team against South Carolina,
- surpassing 20 assists for the 12th time on the season.

Official Basketball Box Score -- Game Totals -- Final Statistics Tennessee vs Kentucky 02/16/19 8:00 p.m. at Lexington, Ky. (Rupp Arena)



Tennessee 69 a 23-2 11-1 A Off Def Tot FFFRO 07 Ded Tod | FF FD | A TO BM; S91 | Mn.

59 | 3 5 8 3 16 2 3 36 2 33 2 35

22 2 1 3 3 4 4 0 0 0 0 0 10 18

23 4 4 6 5 17 0 0 1 0 1 3 5

23 2 4 6 5 17 3 0 1 0 0 1 0 1 3

24 3 2 2 4 6 5 17 3 0 1 0 0 1 0 1 3

25 0 0 0 0 0 0 0 0 0 0 0 0 0 0 0

00 0 0 0 0 0 0 0 0 0 0 0 0 0 0 1

12 1 0 1 1 3 3 0 1 0 0 1 0 1 2

12 1 0 1 3 3 0 1 0 0 1 0 1 2

14 18 3 17 26 25 69 11 9 1 4 200 2-2 0-0 3-4 0-7 1-6 0-0 0-1 0-0 0-4 1-1 Team Totals 24-59 7-25 14-18 FG % 1st Half: 14-30 46.7% 2nd half: 10-29 34.5% Game: 24-59 40.7%

Ke	ntucky 86 • 21-4, 10-	2	Total	3-Ptr		Reb	ooun	ds							
	Player		FG-FGA	FG-FGA	FT-FTA	Off	Def	Tot	PF	TP	A	то	Blk	Stl	Min
22	Travis, Reid	f	2-4	0-0	7-10	3	5	8	3	11	1	2	2	0	33
25	Washington, PJ	f	9-12	1-2	4-7	2	3	5	2	23	1	1	2	2	31
02	Hagans, Ashton	q	3-6	0-1	3-5	0	2	2	1	9	7	1	0	2	36
03	Johnson, Keldon	9	8-14	3-6	0-0	1	3	4	1	19	1	2	0	1	33
14	Herro, Tyler	q	3-11	1-3	8-9	2	11	13	0	15	3	1	0	1	32
04	Richards, Nick		1-1	0-0	1-2	2	0	2	4	3	0	1	1	0	6
05	Quickley, Immanuel		0-0	0-0	0-0	0	0	0	2	0	1	2	0	0	12
13	Baker, Jemarl		0-2	0-1	0-0	0	0	0	0	0	0	0	1	0	8
23	Montgomery, EJ		3-3	0-0	0-0	1	3	4	2	6	0	0	0	0	9
	Team					1	0	1				1			
	Totals		29-53	5-13	23-33	12	27	39	15	86	14	11	6	6	200
3FG	% 1st Half: 16-27 59.3% % 1st Half: 4-9 44.4% % 1st Half: 1-4 25.0%	2nd		-26 50.0 -4 25.0 -29 75.9	1% Gan	ne: 2	5-13	38	.7% .5%						Deadball tebound: 3

ials: Doug Sirmons, Lee Cassell, Ron Groover nical fouls: Tennessee-None. Kentucky-None.

- After the best run in program history, Tennessee's 19-game win streak came to an end on Feb. 16, 2019, with an 86-69 loss against No. 5 Kentucky in Rupp Arena.
- The Wildcats opened the second half with a 14-0 run and never looked back, handing
- the Vols their first loss in conference play.

 Jordan Bone was the leading scorer for UT, finishing with 19 points and six assists.

 Admiral Schofield added 17 points and six rebounds. Grant Williams was Tennessee's
- other double-digit scorer with 16 points, eight rebounds, two assists and two steals. Kentucky was on fire in the first 3:24 of the second half, building a 20-point lead. Tennessee used a 13-0 run to cut the deficit to 11 points, but the swing in momentum was
- too much for UT to overcome. Kentucky sophomore P.J. Washington led all scorers with 23 points on 9-of-12 shooting.
- Neithors sophismic P.J. Washington led an societs with 25 joints of the Wildcats.
 Tennessee struggled out of the gate, shooting 3-of-10 from the floor compared to Kentucky's 7-of-12. Overall for the period, the Wildcats outshot the Vols 59 percent to 47 percent. Despite the slow start, UT was able to keep the game within striking distance with several timely shots
- Kentucky found plenty of success on the glass in the opening half, out-rebounding the Big Orange, 17-11. Washington was a force in the paint for UK, posting 13 points of 6-of-7 shooting to go along with three boards and two blocks. Johnson also had 13 points in the half behind a trio of 3-pointers.

 • Williams hit a pair of clutch threes earlier in the half to counter the Wildcats' momentum.
- He, along with Bone and Schofield, led the Vols in scoring with eight points each, as Kentucky hit seven of its final eight shots to take a 37-31 lead into halftime

Official Basketball Box Score -- Game Totals -- Final Statistics Vanderbilt vs Tennessee 02/19/19 7:01 p.m. at Knoxville, Tenn. (Thompson-Boling Arena)

Vanderbilt 46 • 9-17, 0-13 SEC



			Total	3-Ptr		Reb	oun	ıds							
**	Player		FG-FGA	FG-FGA	FT-FTA	Off	Def	Tot	PF	TP	A	TO	Blk	Stl	Min
11	Shittu, Simisola	f	4-14	0-0	1-2	1	5	6	1	9	1	3	0	0	35
15	Brown, Clevon	f	1-2	0-0	0-0	2	1	3	3	2	0	0	0	0	18
32	Ryan, Matt	f	2-9	2-8	0-0	0	2	2	2	6	2	0	0	1	36
00	Lee, Saben	g	3-8	1-3	1-2	1	8	9	3	8	5	2	0	0	39
24	Nesmith, Aaron	g	5-14	3-8	0-0	1	4	5	2	13	3	2	0	1	35
01	Wetzell, Yanni		1-3	0-0	0-0	1	0	1	3	2	0	2	1	4	18
02	Toye, Joe		0-1	0-1	0-0	0	1	1	1	0	0	2	0	0	9
03	Evans, Maxwell		0-0	0-0	0-0	0	0	0	0	0	0	1	0	0	1
13	Moyer, Matthew		2-5	1-3	1-2	1	1	2	0	6	0	0	0	0	9
	Team					1	3	4							
	Totals		18-56	7-23	3-6	8	25	33	15	46	11	12	1	6	200
3FC FT	6 % 1st Half: 10-22 45.5% 6 % 1st Half: 5-12 41.7% 7 % 1st Half: 2-4 50.0%	2nd 2nd	half: 2- half: 1	34 23.5 11 18.2 -2 50.0	% Gan		8-56 7-23 3-6	30	1.1% 1.4% 1.0%						eadball ebounds 2
Te	nnessee 58 • 24-2, 12	-1	SEC												

	FT % 1st Half: 2-4 50.0%	2nd	half: 1	-2 50.0	1% Gan	ne:	3-6	50	.0%						2
т	ennessee 58 • 24-2, 12	-1:	SEC												
			Total	3-Ptr			bour								
	Player		FG-FGA	FG-FGA	FT-FTA	Off	Def	Tot	PF	TP	Α	TO	Blk	StI	Min
02	Williams, Grant	f	7-13	0-0	0-1	4	7	11	2	14	1	1	1	0	32
11		f	0-1	0-0	3-4	1	2	3	1	3	0	0	1	0	19
00	Bone, Jordan	9	4-7	1-4	0-0	0	3	3	0	9	6	2	0	0	32
0		9	4-12	3-9	1-1	1	4	5	1	12	4	1	0	1	33
03		9	5-12	2-5	0-0	0	5	5	2	12	0	5	0	3	30
10			1-2	0-0	0-0	1	2	3	2	2	0	0	1	0	13
13			1-1	0-0	0-0	1	1	2	0	2	0	1	0	0	4
15			0-0	0-0	0-0	0	1	1	0	0	0	0	0	0	1
23	Bowden, Jordan		1-6	0-2	2-3	0	2	2	1	4	2	1	0	2	27
35	Pons, Yves		0-2	0-1	0-0	0	3	3	2	0	0	0	1	0	9
_	Team					1	1	2							
	Totals		23-56	6-21	6-9	9	31	40	11	58	13	11	4	6	200
3	G % 1st Half: 14-32 43.8% G % 1st Half: 4-11 36.4% FT % 1st Half: 4-5 80.0%	2nd	half: 2-	-24 37.5 -10 20.0 -4 50.0	1% Gan		23-56 6-21 6-9	28	.1% .6% .7%						Deadball ebounds 2

Score by periods	1st	2nd	Total		In	Off	2nd	Fast	
Vanderbilt	27	19	46	Points	Paint 20	T/O	Chance 4	Break 2	Benc
l'ennessee	36	22	58	VU	20	10	12	3	8

- No. 5 Tennessee extended its winning streak in Thompson-Boling Arena to 24 games by
- defeating the Vanderbilt Commodores, 58-46, on Feb. 19, 2019.

 The Vols held the Commodores to their lowest scoring output of the season, limiting them to just 32 percent shooting from the field. Clevon Brown was the only Vanderbilt player to shoot better than 50 percent from the field, and he finished with just two points • After holding a nine-point edge at half, Tennessee continued to harass Vanderbilt
- defensively. UT limited the Commodores to just 23.5 percent shooting (8-of-34) in the second half. The Vols' defensive effort helped them to their 14th double-digit home victory of the season and their 10th double-digit win in conference play.

 • Offensively, National Player of the Year candidate **Grant Williams** led the way with
- his sixth double-double of the season, posting a game-high 14 points and 11 rebounds.
- Eight of his II boards came in the second half, including a key offensive rebound with 1:51 on the clock, helping Tennessee salt away the victory.
 The win helped Tennessee secure the season sweep over Vanderbilt. The Big Orange had previously completed home-and-home sweeps over Missouri, Florida and South
- Carolina.

 National Player of the Year candidate **Admiral Schofield** helped close out the victory, as 10 of his 12 points came in the second half, including a pair of 3-pointers.
- Reigning Co-SEC Player of the Year Lamonte Turner finished with 12 points, five rebounds and four assists, while Bob Cousy Award candidate **Jordan Bone** posted a team-high six assists to go along with nine points.

Official Basketball Box Score -- Game Totals -- Final Statistics Tennessee vs LSU 02/23/19 11:00 am at Baton Rouge, Louisiana (Maravich Center)



ssee 80 • 24-3 (12-2) Player Williams, Grant Alexander, Kyle Bone, Jordan Turner, Lamonte Schofield, Admiral Total 3-Ptr | Technology | Total 3-Ptr | Total 3-Ptr | Total 5-Ptr | Tot os Schofield, Admir 10 Fulkerson, John 15 Walker, Derrick 23 Bowden, Jordan

	Team						- 1		2	0	- 2							
	Totals				30-67	8-22	2	12-16	13	30	43	22	80	10	14	3	4	225
3FG		5-32 2-8 4-5	46.9% 25.0% 80.0%	2nd		-11 5	0.7 4.5 0.0	% OT:	0-3	3	0.09 0.09 100.	6 6	iame: iame: iame:	8-2	22	14.89 36.49 75.09	% F	Deadbai tebound 4,1
LS	J 82 • 22-5	(12	-2)															
					Total	3-Pt	r		Re	bour	ids							
**	Player				FG-FGA	FG-FG	iΑ	FT-FTA	Off	Def	Tot	PF	TP	Α	TO	Blk	Stl	Min
00	Naz Reid			f	0-9	0-2	П	1-2	3	4	7	3	1	0	0	0	0	28
11	K. Bigby-Wi	illiam	S	f	5-8	0-0		0-0	6	4	10	4	10	1	0	0	0	33
01	Javonte Sm	art		g	9-22	2-6	П	9-10	0	5	5	2	29	5	4	0	3	44
04	Skylar Mays			9	5-14	3-9		10-12	0	3	3	0	23	2	2	1	1	45
14	Marlon Tayl			9	0-2	0-2		2-4	0	1	1	0	2	0	0	0	1	31
12	Marshall Gr				1-2	1-1		0-0	0	0	0	0	3	0	0	0	0	7
22	Darius Days				3-5	2-4		1-1	1	3	4	5	9	0	1	0	2	21
24	Emmitt Will	iams			2-3	0-1		1-2	2	3	5	3	5	0	0	0	0	16
	Team								1	1	2							
	Totals				25-65	8-25	5	24-31	13	24	37	17	82	8	7	1	7	225
FG	% 1st Half: 9	9-28	32.1%	2nd	half: 1	3-28 4	6.4	% OT:	3-9	9 3	3.39	6 (Same:	25-	65	38.59	%	Deadbal
		4-16	25.0%				0.0				0.09		Same:	8-2		32.09		tebound
FI	% 1st Half: 9	9-11	81.8%	2nc	half: 10	0-14 7	1.4	% OT:	5-1	5 8	3.39	6 (Same:	24-	31	77.49	6	3

... ~ znd half: 10-14
Officials: Anthony Jordan, Olandis Poole, Bart Lenox
Technical fouls: Tennessee-None. LSU-None.
Attendance: 13581
Hard sell-root

Ter LSI

core by periods	1st	2nd	OT	Total		In	Off	2nd	Fa
ennessee	36	35	9	80	Points	Paint	T/0	Chance	Bro
SU	31	40	11	82	UT LSU	22 30	17	11	- 5

Last R5 - U1 01-06:16, LSD 01-06:06. Largest lead - UT by 9 2nd-17:47, LSU by 2 1st-10:57. UT led for 31:52. LSU led for 04:13. Game was tied for 08:55.

- No. 5 Tennessee suffered an 82-80 overtime loss on the road against No. 13 LSU at Pete Maravich Assembly Center on Feb. 23, 2019.
- . The Tigers were fueled by a raucous, sold-out crowd and the absence of SEC Player of the Year candidate **Tremont Waters**, who was out due to illness.

 Javonte Smart stepped up big for LSU, dropping a career-high 29 points to go along with five rebounds, five assists and three steals. **Skylar Mays** chipped in 23 points as well.
- Admiral Schofield was the leading scorer for UT with 27 points and nine rebounds. Grant
 Williams added 18 points, nine rebounds and three assists. Jordan Bone, also battling
 illness, had 13 points to round out the Vols' double-digit scorers.
- After going down by nine, LSU rattled off a 7-0 run to make it a one-possession game
- with 4:03 remaining.

 A 3-pointer by Mays tied things up at 69-69 with 1:20 left. Mays then drew a blocking foul with 45 seconds remaining and converted both free throws to give LSU its first lead in the period. The Vols responded with a Williams layup with 33 seconds left.
- The Tigers then drove to the basket with nine seconds left, but Kyle Alexander blocked the shot out of bounds. The Tigers had four seconds on the shot clock and were forced to take a quick three that missed the mark. The Vols had a chance to get a shot up before the end of regulation but turned the ball over.
- Williams converted an and-one to give UT a two-point lead. However, the Tigers got two offensive rebounds before finally tipping a shot back in to tie things up. Tennessee took a quick shot that was off the mark and then inadvertently fouled the Tigers. Smart went to the free-throw line and converted both free throws with 0.6 seconds left to seal the game

Official Basketball Box Score -- Game Totals -- Final Statistics Tennessee vs Ole Miss 2-27-19 6 p.m. CT at Oxford, Miss. (The Pavilion at Ole Miss)



Tennessee 73 • 25-3, 13-2 SEC

		Total	3-Ptr			our								
**	Player	FG-FGA	FG-FGA	FT-FTA	Off	Def	Tot	PF	TP	Α	TO	Blk	Stl	Min
02	Williams, Grant r	7-13	0-0	7-8	1	5	6	2	21	4	1	2	3	36
11	Alexander, Kyle r	1-3	0-0	1-2	0	4	4	0	3	0	0	0	0	11
00	Bone, Jordan g	4-9	0-2	1-1	0	5	5	1	9	4	2	0	0	32
01	Turner, Lamonte g	8-12	1-4	0-0	0	4	4	2	17	4	1	0	2	34
05	Schofield, Admiral g	4-7	2-3	1-3	1	5	6	3	11	1	2	1	1	33
10	Fulkerson, John	2-4	0-0	2-2	2	1	3	2	6	1	1	0	0	19
13	Johnson, Jalen	0-0	0-0	0-0	0	0	0	0	0	0	0	0	0	2
15	Walker, Derrick	0-0	0-0	0-0	0	0	0	1	0	0	0	0	0	29
23	Bowden, Jordan	2-7	0-4	0-0	0	2	2	2	4	2	1	0	1	29
35	Pons, Yves	1-1	0-0	0-0	0	0	0	1	2	0	1	0	0	2
	Team				0	2	2							
	Totals	29-56	3-13	12-16	4	28	32	14	73	16	9	3	7	200
3FG	6 % 1st Half: 1-7 14.3% 2nd	half: 2	-26 57.7 -6 33.3	3% Gan	ne: 2 ne: 1	3-13	23	.8% 1.1% i.0%						Deadball tebounds

Ole	e Miss 71 • 19-9, 9-6 S	EC													
			Total	3-Ptr			ooun								
**	Player		FG-FGA	FG-FGA	FT-FTA	Off	Def	Tot	PF	TP	A	TO	Blk	Stl	Min
00	Hinson,Blake	f	4-9	2-7	4-4	0	3	3	4	14	0	0	0	0	21
12	Stevens, Bruce	f	4-12	0-3	2-2	2		10	1	10	3	2	0	0	31
02	Shuler, Devontae	q	3-6	2-2	0-0	1	2	3	1	8	2	2	0	0	31
03	Davis,Terence	9	6-15	3-8	1-1	1	2	3	0	16		2	1	1	37
04	Tyree,Breein	q	5-10	2-3	4-5	0	2	2	1	16	5	3	0	0	34
13	Olejniczak, Dominik		1-2	0-0	0-0	0	0	0	3	2	0	0	1	1	9
14	Buffen, KJ		1-4	0-0	3-3	3	1	4	5	5	1	1	0	3	22
20	Davis, D.C.		0-0	0-0	0-0	0	2	2	2	0	0	0	0	0	15
	Team					0	5	5							
	Totals		24-58	9-23	14-15	7	25	32	17	71	14	10	2	5	200
3FC	6 % 1st Half: 14-33 42.4% 6 % 1st Half: 5-11 45.5% F % 1st Half: 6-6 100.0	2nd		-25 40.0 -12 33.3 -9 88.9	3% Gan		4-58 9-23 4-15	39	.4% .1% .3%						Deadball ebounds 0,1

Officials: Pat Adams, Jerry Heater, Owen Shortt Technical fouls: Tennessee-None. Ole Miss-TEAM.

core by periods	1st	2nd	Total		In	Off	2nd
Tennessee	34	39	73	Points	Paint	T/O	Chance
Ole Miss	39	32	71	UT	36 18	12	6

Last FG - UT 2nd-00:03, OM 2nd-02:40. Largest lead - UT by 8 1st-16:23, OM by 7 2nd-19:43. UT led for 24:01. OM led for 13:32. Game was tied for 02:27.

 A runner with three seconds left by National Player of the Year candidate Grant Williams lifted No. 7 Tennessee to a 73-71 victory over Ole Miss at The Pavilion.

- Inted No. / Tennessee to a /s-/I victory over Ole Miss at The Pavilion.

 Ole Miss had an opportunity to respond, but fellow honors candidate Admiral Schofield stepped up and took a charge to give Tennessee possession with one second left. The Vols inbounded the ball to run the clock out and clinch a double-bye for the SEC Tournament.

 Williams led all scorers with 27 points on 7-of-13 shooting to go along with six rebounds, four assists, three steals and two blocks. Lamonté Turner helped spark Tennessee's offense in the second half, scoring 13 of his 17 points in the period on 6-of-7 shooting.

 It was UT's defense that ended up being the difference in the game, holding the Rebels without 5 field coal during the field 240 in the name (A) between the case of the obstacled the second half, scored of the other the control of the control o
- without a field goal during the final 2:40 in the game. Ole Miss was just 2-of-9 shooting from the field in the last nine minutes.

 UM's high scoring duo of **Terence Davis** and **Breein Tyree** both dropped 16 points to
- lead the Rebels on offense.
- After Ole Miss hit the first shot of the second half. Tennessee responded with a 14-0. The transfer of the second of
- 2:40 left. Tyree drilled a 3-pointer to give the Rebels a 69-67 lead. With less than a minute 2-botes, Tyres dimines a spontant organization and forced a last-second shot that bounced off the rim, but Ole Miss got the offensive rebound and made the Vols foul.

 Hinson knocked down both free throws to make it a 3-point game with 33 seconds
- In the second self on the clock.

 If the second self on the clock is a specific second self on the clock.

 If the second self on the clock.

Official Basketball Box Score -- Game Totals -- Final Statistics Kentucky vs Tennessee 03/02/19 2:13 p.m. at Knoxville, Tenn. (Thompson-Boling Arena)



Kentucky 52 • 24-5, 13-3 SEC

	**	Player		FG-FGA	FG-FGA	FT-FTA	Off	Def	Tot	PF	TP	Α	TO	Blk	StI	Min
ľ	04	Richards, Nick	f	1-4	0-0	6-9	4	3	7	4	8	1	1	3	0	26
	25	Washington, PJ	f	2-6	0-2	9-13	0	3	3	2	13	2	4	1	1	30
	02	Hagans, Ashton	9	2-6	1-1	0-1	1	4	5	2	5	3	2	0	1	36
	03	Johnson, Keldon	g	2-9	1-5	2-4	2	5	7	3	7	1	3	0	0	31
	14	Herro, Tyler	g	2-11	0-5	2-2	0	6	6	1	6	3	5	0	0	35
	05	Quickley, Immanuel		3-5	2-4	0-0	0	4	4	0	8	0	0	0	0	20
	13	Baker, Jemarl		1-2	1-2	0-0	0	0	0	0	3	1	0	0	0	5
	23	Montgomery, EJ		1-1	0-0	0-0	0	5	5	4	2	0	1	1	1	17
		Team					2	0	2				1		- 1	
ľ		Totals		14-44	5-19	19-29	9	30	39	16	52	11	17	5	3	200
	3FG	% 1st Half: 6-26 23.1% % 1st Half: 2-9 22.2% % 1st Half: 10-16 62.5%	2nd	half: 3	18 44.4 10 30.0 13 69.2	1% Gan	ne: 1	5-19	26	.8% i.3% i.5%						eboun 3,1

T	ennessee 71 • 26-3, 14-	-2	SEC												
			Total	3-Ptr		Re	boun	ds .							
**	Player		FG-FGA	FG-FGA	FT-FTA	Off	Def	Tot	PF	TP	Α	TO	Blk	StI	Min
02	Williams, Grant	f	7-13	2-4	8-11	2	5	7	3	24	2	2	0	1	32
11		f	0-0	0-0	0-1	2	4	6	5	0	1	1	1	0	12
00	Bone, Jordan	9	11-15	5-5	0-0	0	3	3	2	27	3	0	0	2	35
01	Turner, Lamonte	9	2-10	0-4	0-0	0	2	2	2	4	6	1	0	2	30
05	Schofield, Admiral	9	3-13	0-6	1-2	1	6	7	3	7	1	0	2	1	35
10	Fulkerson, John		0-1	0-0	0-0	1	1	2	2	0	1	0	1	0	16
15	Walker, Derrick		0-0	0-0	0-0	0	2	2	2	0	0	0	1	0	6
23	Bowden, Jordan		4-9	1-3	0-0	0	2	2	2	9	1	1	0	2	28
35	Pons, Yves		0-1	0-0	0-0	0	3	3	1	0	0	0	0	0	6
	Team					2	0	2							
	Totals		27-62	8-22	9-14	8	28	36	22	71	15	5	5	8	200
38	G % 1st Half: 4-11 36.4%	2nd	half: 4	i-30 50.0 -11 36.4 i-0 0.0	% Gan	ne:	27-62 8-22 9-14	36	1.5% i.4% l.3%						Deadba eboun 1

Officials: Don Daily, Joe Lindsay, Byron Jarrett Technical fouls: Kentucky-TEAM. Tennessee-None.

lost by 22 points to Florida.

ods	1st	2nd	Total		In	Off	2nd	Fast	
	24	28	52	Points	Paint	T/O	Chance	Break	Ber
	37	34	71	UK UT	10 28	18	13	4	1.

 In front of the sellout Thompson-Boling Arena crowd, No. 7 Tennessee powered past No. 4 Kentucky, 71-52, on March 2, 2019, to move into a two-way tie for first place in the SEC.

It was the largest loss for the Wildcats in conference play since Feb. 4, 2017, when they

The Backed by a career-high performance from Bob Cousy Award candidate **Jordan Bone**, the Vols maintained a perfect home record against the Wildcats in the **Rick Barnes** era while extending their home winning streak to 25 games.

- Bone scored a career-high 27 points on 11-of-15 shooting while knocking down all five of his attempts from behind the arc. He eclipsed his previous high on the final Tennessee shot of the game, hitting a 3-pointer falling away into the student section with 12 seconds left on the clock.
- National Player of the Year candidate Grant Williams added 24 points to go along with a game-high seven rebounds. Combined, Williams and Bone tallied 51 points, shooting 18-of-28 (64.3 percent) from the field.
- Tennessee held the Wildcats to a season-low 52 points and 31.8 percent shooting from the field while limiting them to just 10 points in the paint, outscoring Kentucky by 18
- Within the first four minutes of the second half, Tennessee stretched its 13-point halftime lead to 20 points, getting to the rim on four of its first five field goals. The 10-4 run was capped by a fastbreak up-and-under finish from **Lamonté Turner** to push it to a 47-27 edge with 16:17 left in the game.
- Turner finished with a team-high six assists, with five coming in the final 20 minutes of the game.

Official Basketball Box Score -- Game Totals -- Final Statistics Mississippi State vs Tennessee 03/05/19 9:06 p.m. at Knoxville, Tenn. (Thompson-Boling Arena)



Bench 15 24

Mississippi State 54 • 21-9, 9-8 SEC

	Player		FG-FGA	FG-FGA	FT-FTA	Off	Def	Tot	PF	TP	Α	то	Blk	Stl	Min
01	Perry, Reggie	f	3-10	0-1	4-4	7	5	12	2	10	0	3	0	1	29
24	Ado, Abdul	f	1-1	0-0	0-0	1	1	2	3	2	1	1	0	0	24
02	Peters, Lamar	9	2-10	0-4	2-3	1	1	2	2	6	1	1	0	0	19
11	Weatherspoon, Q.	9	3-12	1-5	0-2	1	1	2	3	7	3	8	0	4	39
23	Carter, Tyson	9	5-11	2-4	2-3	0	7	7	1	14	3	2	0	3	33
12	Woodard, II, Robert		4-8	1-2	1-6	3	4	7	2	10	0	1	0	1	30
22	Feazell, KeyShawn		0-0	0-0	0-0	0	1	1	0	0	0	1	0	0	2
35	Holman, Aric		1-5	0-0	3-4	3	4	7	1	5	0	0	1	0	24
	Team					0	0	0							
	Totals		19-57	4-16	12-22	16	24	40	14	54	8	17	1	9	200
FG	% 1st Half: 10-29 34.5%	2nc	half: 9	28 32.1	% Gan	ne:	19-5	7 33	1.3%					- 1	Deadbal
	% 1st Half: 3-8 37.5%			-8 12.5	% Gan	ne:	4-16	25	.0%						ebound
FI	% 1st Half: 2-6 33.3%	2nc	half: 10	-16 62.5	% Gan	ne:	12-2	2 54	1.5%						3
то	nnessee 71 • 27-3, 15	- 2	CEC												

		Total	3-Ptr		Re	boun	ds .							
••	Player	FG-FGA	FG-FGA	FT-FTA	Off	Def	Tot	PF	TP	A	TO	Blk	Stl	Mir
02	Williams, Grant r	4-8	0-1	6-6	4	6	10	2	14	3	3	2	2	23
11	Alexander, Kyle r	3-5	0-0	0-0	3	7	10	2	6	0	1	4	0	25
00	Bone, Jordan g	1-7	0-4	3-5	1	3	4	2	5	6	2	0	2	30
01	Turner, Lamonte g	2-5	0-3	0-0	0	1	1	1	4	6	4	0	1	29
05	Schofield, Admiral g	7-13	3-4	1-2	0	4	4	1	18	1	3	1	0	33
10	Fulkerson, John	1-1	0-0	0-0	2	1	3	2	2	0	1	1	3	14
12	Woodson, Brad	1-2	1-1	0-0	0	0	0	0	3	0	0	0	0	- 3
13	Johnson, Jalen	2-4	1-3	0-0	1	0	1	0	5	0	0	0	1	- 7
15	Walker, Derrick	1-1	0-0	0-0	0	1	1	1	2	0	0	0	2	- 6
23	Bowden, Jordan	4-12	1-5	3-4	3	3	6	1	12	1	0	0	1	25
24	Campbell, Lucas	0-3	0-2	0-0	0	0	0	1	0	0	1	0	0	3
35	Pons, Yves	0-0	0-0	0-0	0	1	1	0	0	0	0	0	0	- 2
	Team				1	2	3							
	Totals	26-61	6-23	13-17	15	29	44	13	71	17	15	8	12	200
EC	6 % 1st Half: 13-30 43.3% 2nd	d half: 13	-31 41.9	M. Gan		26-61	42	606						Deadb

FG % 1st Half: 3-30 43.3% 2nd half: 3-10 30.0% Game: 20-61 42.6% FT % 1st Half: 3-13 23.1% 2nd half: 3-10 30.0% Game: 6-23 26.1% FT % 1st Half: 2-5 40.0% 2nd half: 11-12 91.7% Game: 13-17 76.5% Officials: Michael Stephens, Ted Valentine, Gerry Pollard Technical fouls: Mississippi State-None. Tennessee-None. Attendance: 20555

	1st	2nd	Total
25 2	2	9	54
23 29 34	40 71	74	

- No. 5 Tennessee used a fast second-half start to power past Mississippi State on Senior Night at Thompson-Boling Arena, 71-54, on March 5, 2019.

 Leading by six points at halftime, Tennessee used a 17-4 run to open the second half
- and create a comfortable, 19-point lead, capped by a **Jalen Johnson** 3-pointer from the left wing. The Bulldogs never drew closer than 14 points after the Vols' initial second-half burst, and Tennessee's lead expanded to as many as 24 points.
- Mississippi State's 54-point total was its lowest scoring output of the season, and the Bulldogs' 33 percent shooting performance was their second-lowest of the season.

 • For the Vols, the win capped off a perfect 18-0 home campaign for during 2018-19
- Playing in his final home game, senior Admiral Schofield led all scorers with 18 points Grant Williams had 14 points and 10 rebounds, while Jordan Bowden had 12 to round out Tennessee's double-figure scorers. Senior Kyle Alexander grabbed 10 rebounds, scored six points and blocked four shots in his final performance on Rocky Top.
- Tennesses's defensive effort of holding Mississippi State to Just 54 points--coupled with limiting Kentucky to 52 three days prior--marked the first time that the Vols have won back-to-back SEC games while holding the opponent to less than 60 points since the 2013-14 season.
- Tennessee also recorded a season-high in steals, registering 12 takeaways in the win.
 At halftime, the Vols led, 31-25, thanks to a Lamonté Turner layup at the buzzer.
 Schofield led all scorers with 11 points at the break, while Alexander grabbed seven rebounds in the opening frame.

Official Basketball Box Score -- Game Totals -- Final Statistics Tennessee vs Auburn 03/09/19 11:00 am at Auburn, Ala. (Auburn Arena)



			Total	3-Ptr		Ret	ooun	ds .							
	Player		FG-FGA	FG-FGA	FT-FTA	Off	Def	Tot	PF	TP	A	TO	Blk	Stl	Min
02	Williams, Grant	r	8-12	0-1	9-10	6	3	9	3	25	3	2	2	0	33
11	Alexander, Kyle	f	2-4	0-0	0-0	4	4	8	3	4	0	1	0	0	24
00	Bone, Jordan	g	7-15	2-8	1-2	1	2	3	0	17	7	1	0	0	37
01	Turner, Lamonte	g	2-10	1-8	0-0	1	5	6	3	5	3	1	0	2	35
05	Schofield, Admiral	g	4-9	3-4	2-2	2	1	3	5	13	0	2	0	0	25
10	Fulkerson, John		0-1	0-0	0-0	0	1	1	1	0	0	1	0	0	7
13	Johnson, Jalen		0-0	0-0	0-0	0	0	0	1	0	0	1	0	0	4
15	Walker, Derrick		0-0	0-0	0-0	0	1	1	0	0	0	0	0	0	4
23	Bowden, Jordan		6-10	3-7	1-2	0	6	6	2	16	1	2	1	1	31
	Team					1	1	2				2			
	Totals		29-61	9-28	13-16	15	24	39	18	80	14	13	3	3	200
3F0	6 % 1st Half: 5-14 35.7%	2n	half: 12 half: 4- half: 11	14 28.6	% Gan	ne: 2 ne: 1	9-28	32	.5% .1% .3%						Deadba eboun 0,1
۸.,	burn 94 a 22-0 11-7 6	E													

			Total	3-Ptr			ooun								
**	Player		FG-FGA	FG-FGA	FT-FTA	Off	Def	Tot	PF	TP	Α	TO	Blk	Stl	Min
00	SPENCER, Horace	f	0-1	0-0	2-2	3	2	5	3	2	0	0	2	0	19
05	OKEKE, Chuma	f	9-14	3-5	1-1	1	4	5	2	22	1	2	1	4	36
01	HARPER, Jared	9	5-13	2-7	4-4	1	2	3	3	16	8	2	0	1	31
02	BROWN, Bryce	g	4-10	4-9	4-5	0	3	3	1	16	2	1	0	2	33
04	DUNBAR, Malik	g	1-3	1-2	2-4	0	3	3	0	5	2	0	0	2	20
03	PURIFOY, Danjel		0-2	0-2	0-0	0	1	1	0	0	0	0	0	0	4
10	DOUGHTY, Samir		2-5	2-5	3-4	1	3	4	2	9	2	0	0	1	20
12	MCCORMICK, J'Von		3-4	0-1	1-2	0	0	0	2	7	1	0	0	1	15
24	MCLEMORE, Anfernee		2-4	1-3	2-2	0	2	2	3	7	0	0	0	0	22
	Team					1	0	1							
	Totals		26-56	13-34	19-24	7	20	27	16	84	16	5	3	11	200
3FG	% 1st Half: 6-18 33.3%	2nc	half: 13 half: 7- half: 16	16 43.8	1% Gan	ne: 2 ne: 1 ne: 1	3-34	38	.2%						Deadball ebounds

Officials: Joe Lindsay, Steven Anderson, Owen Shortt Technical fouls: Tennessee-None. Auburn-None. Attendance: 9121

	39 I	80
5 .	49	84
	5	5 49



Largest lead - UT by 11 1st-05:56, AU by 6 2nd-02:46. UT led for 28:28. AU led for 08:46. Game was tied for 02:46.

- Fifth-ranked Tennessee dropped its regular-season finale on March 9, 2019, at Auburn,
- The Vols fought hard and tried to claw back into the game, but the Tigers had an answer every time. The key stat to the game was Tennessee's 13 turnovers that led to 19 points for Auburn.

 • National Player of the Year candidate **Grant Williams** led all players with 25 points on
- 8-of-12 shooting to go along with nine rebounds, three assists and two blocks. Point guard Jordan Bone added 17 points and seven assists, while Jordan Bowden had a solid day off the bench with 16 points and six rebounds. Admiral Schofield rounded out the doubledigit scorers for UT with 13 points.
- Chuma Okeke paced the Tigers in scoring with 22 points, while Jared Harper and Bryce
 Brown finished with 16 points apiece. The trio combined to knock down nine of AU's 13
 3-pointers in the game.
- Auburn opened the second half on a 7-0 run to pull ahead of UT, 42-41. Tennessee regained the lead, but a 13-3 swing midway through the half by the Tigers shifted the momentum in their favor.
- UT never trailed by more than two possessions in the second period, but Auburn had the hot hand in the frame, shooting 54 percent from the field to stifle a comeback. The final blow was a 3-pointer by **Samir Doughty** with 1:13 left after Williams had blocked a shot in the paint to send the ball out beyond the arc. It capped off four straight threes by the Tigers
- . The Vols led by as many as 11 in the first half, but Auburn cut it to six at the break

Official Basketball Box Score -- Game Totals -- Final Statistics Mississippi State vs Tennessee 03/15/19 8:30 p.m. at Nashville, Tenn. (Bridgestone Arena)



Mississippi State 76 • 23-10; 10-8 SEC

			lotai	3-PU		Ke	oour	ius							
**	Player		FG-FGA	FG-FGA	FT-FTA	Off	Def	Tot	PF	TP	Α	TO	Blk	StI	Min
01	Perry,Reggie	f	6-10	1-1	2-4	7	5	12	3	15	0	1	0	0	30
24	Ado, Abdul	f	1-2	0-0	0-0	0	4	4	0	2	1	1	2	0	25
02	Peters,Lamar	9	6-16	3-9	0-0	2	1	3	5	15	5	3	1	4	34
11	Weatherspoon,Q	9	6-13	0-4	5-7	0	1	1	2	17	2	6	0	1	35
23	Carter,Tyson	9	2-9	0-5	2-3	0	1	1	3	6	1	0	0	0	32
12	II,Robert Woodard		0-3	0-1	1-4	3	4	7	3	1	1	0	0	1	20
35	Holman,Aric		7-9	5-5	1-2	3	3	6	2	20	1	0	1	0	24
	Team					0	1	1							
	Totals		28-62	9-25	11-20	15	20	35	18	76	11	11	4	6	200
3FC	6 % 1st Half: 12-29 41.4% 6 % 1st Half: 2-11 18.2% Γ % 1st Half: 2-6 33.3%	2nc		-33 48.5 -14 50.0 -14 64.3	1% Gan	ne: 2 ne:	9-25	36	.2% .0% .0%						Deadball ebound: 4

ıe	nnessee 83 • 28-4; 15	-3	SEC												
			Total	3-Ptr			boun								
**	Player		FG-FGA	FG-FGA	FT-FTA	Off	Def	Tot	PF	TP	Α	TO	Blk	Stl	Min
02	Williams, Grant	f	8-17	0-2	0-0	1	3	4	5	16	0	2	1	1	26
11	Alexander, Kyle	f	8-11	0-0	0-1	7	2	9	4	16	1	0	2	3	28
00	Bone, Jordan	9	3-8	1-2	7-8	0	4	4	1	14	9	1	0	1	31
01	Turner, Lamonte	9	2-7	0-1	1-2	1	1	2	0	5	8	3	1	4	31
05	Schofield, Admiral	9	9-12	2-2	0-2	1	6	7	2	20	2	0	1	0	31
10	Fulkerson, John		1-2	0-0	0-0	2	1	3	0	2	0	1	1	1	10
13	Johnson, Jalen		0-0	0-0	0-0	0	0	0	0	0	0	1	0	0	4
23	Bowden, Jordan		3-8	2-4	2-2	1	4	5	2	10	1	1	1	0	29
35	Pons, Yves		0-1	0-0	0-0	0	0	0	0	0	0	0	0	0	10
	Team					3	3	6							
_	Totals		34-66	5-11	10-15	16	24	40	14	83	21	9	7	10	200

FG % 1st Half: 16-34 47.1% 2nd half: 18-32 56.3% Game: 34-66 51.5% FV % 1st Half: 2-6 33.3% 2nd half: 3-5 60.0% Game: 5-11 45.5% FT % 1st Half: 0-0 0.0% 2nd half: 10-15 66.7% Game: 10-15 66.7%

Score by periods Mississippi State Tennessee



- A second-half run vaulted No. 8 Tennessee to an 83-76 victory over Mississippi State in
- A second-nair run vauired No. 8 i ennessee to an 8-2-7 w ructory over mississippi state in the quarterfinians of the SEC Tournament on March 15, 2019, at Bridgestone Area.
 All-SEC wing Admiral Schoffled finished with a game-high 20 points Friday on 9-of-12 shooting from the floor. Senior Kyle Alexander also posted a dominant performance, dropping 16 points on 8-of-11 shooting, with nine rebounds, three steals and two blocks.
 SEC Player of the Year Grant Williams chipped in 16 points, and All-SEC point guard Jordan Bone narrowly missed a double-double with 14 points and nine assists. Junior guard Lamonte Turner was also effective at getting open shots for his teammates, dishing guita eight assists to no with fine; steals: Eallow liping resident Benuden control out. IT's out eight assists to go with four steals. Fellow junior Jordan Bowden rounded out UT's
- double-digit scorers with 10 points.

 Mississippi State had four players score in double figures, with **Aric Holman's** 20 points on five 3-pointers leading the way.
- on the 3-pointers reading the way.

 Similar to the first half, both teams traded buckets to begin the second half. However, a
 10-0 run by Tennessee made it a 13-point game with 9:33 to play. The run was highlighted
 by a one-handed slam by Schofield over a Mississippi State player that brought the crowd to its feet and gave the Vols all the momentum.
- The game was never closer than seven points after the swing in UT's favor. Tennessee sealed the victory by knocking down seven of its final nine shots. For the game, UT shot 52 percent (34-of-66) from the floor.
- The first half went back and forth as both teams traded baskets. The Bulldogs held
- an early lead, but the Vols responded with a 9-0 run to pull ahead with 10 minutes left.

 Tennessee maintained at least a two-possession game for the remainder of the period to head into the break up, 34-28.

2018-19 Tennessee Basketball Tennessee Combined Team Statistics (as of Mar 15, 2019) All games



RECORD:	OVERALL	HOME	AWAY	NEUTRAL
ALL GAMES	28-4	18-0	7-3	3-1
CONFERENCE	15-3	9-0	6-3	0-0
NON-CONFERENCE	13-1	9-0	1-0	3-1

					Total		3-Poir	nt	F-Thro	w		Rebou	ınds									
##	Player	gp-gs	min	avg	fg-fga	fg%	3fg-fga	3fg%	ft-fta	ft%	off	def	tot	avg	pf	dq	а	to	blk	stl	pts	avg
02	Williams, Grant	32-32	1015	31.7	203-360	.564	13-41	.317	195-234	.833	73	169	242	7.6	91	5	102	71	46	37	614	19.2
05	Schofield, Admiral	32-32	1005	31.4	209-432	.484	61-148	.412	47-66	.712	36	165	201	6.3	80	2	65	63	17	28	526	16.4
00	Bone, Jordan	32-32	1039	32.5	162-343	.472	41-119	.345	64-79	.810	15	87	102	3.2	44	0	198	64	4	24	429	13.4
23	Bowden, Jordan	31-5	853	27.5	109-245	.445	41-116	.353	67-77	.870	20	86	106	3.4	62	0	66	29	7	26	326	10.5
01	Turner, Lamonte	23-14	680	29.6	83-202	.411	36-123	.293	31-40	.775	7	54	61	2.7	59	1	89	35	3	29	233	10.1
11	Alexander, Kyle	32-32	773	24.2	101-159	.635	3-7	.429	43-68	.632	82	133	215	6.7	81	4	18	36	57	15	248	7.8
10	Fulkerson, John	31-0	379	12.2	37-64	.578	0-0	.000	28-41	.683	33	50	83	2.7	57	0	22	19	22	17	102	3.3
35	Pons, Yves	30-13	389	13.0	32-61	.525	7-25	.280	6-15	.400	17	43	60	2.0	41	0	17	20	14	9	77	2.6
13	Johnson, Jalen	23-0	146	6.3	14-28	.500	9-19	.474	2-3	.667	7	12	19	8.0	15	0	8	6	1	2	39	1.7
12	Woodson, Brad	5-0	12	2.4	2-4	.500	2-3	.667	2-2	1.000	0	1	1	0.2	1	0	2	0	0	1	8	1.6
15	Walker, Derrick	27-0	149	5.5	10-18	.556	0-0	.000	5-19	.263	7	23	30	1.1	23	0	7	5	3	6	25	0.9
24	Campbell, Lucas	7-0	14	2.0	2-9	.222	1-4	.250	0-0	.000	0	3	3	0.4	1	0	1	1	0	1	5	0.7
04	Fleschman, Jacob	5-0	12	2.4	1-4	.250	1-3	.333	0-0	.000	0	1	1	0.2	2	0	1	3	0	0	3	0.6
34	Jancek, Brock	6-0	9	1.5	0-3	.000	0-0	.000	0-0	.000	0	2	2	0.3	0	0	0	0	1	0	0	0.0
	Team										37	52	89		1			5				
	Total	0	6475		965-1932	.499	215-608	.354	490-644	.761	334	881	1215	0.0	558	12	596	357	175	195	2635	0.0
	Opponents	0	6475		750-1901	.395	254-761	.334	418-644	.649	378	713	1091	0.0	603	-	390	421	78	198	2172	0.0

TEAM STATISTICS	UT	OPP		Date	Opponent		Score	Att.
SCORING	2635	2172	_	11/06/18	LENOIR-RHYNE	W	86-41	16156
Points per game	82.3	67.9		11/09/18	LOUISIANA	W	87-65	16864
Scoring margin	+14.5	-		11/13/18	GEORGIA TECH	W	66-53	16219
FIELD GOALS-ATT	965-1932	750-1901	1	11/21/18	vs Louisville	W	92-81	4981
Field goal pct	.499	.395	1	11/23/18	vs Kansas	Lot	81-87	5491
3 POINT FG-ATT	215-608	254-761		11/28/18	EASTERN KENTUCKY	W	95-67	15036
3-point FG pct	.354	.334		12/02/18	TEXAS A&M-CC	W	79-51	14730
3-pt FG made per game	6.7	7.9	2	12/09/18	vs Gonzaga	W	76-73	10172
FREE THROWS-ATT	490-644	418-644		12/15/18	at Memphis	W	102-92	18528
Free throw pct	.761	.649		12/19/18	SAMFÖRD	W	83-70	15794
F-Throws made per game	15.3	13.1		12/22/18	WAKE FOREST	W	83-64	19846
REBOUNDS	1215	1091		12/29/18	TENNESSEE TECH	W	96-53	21165
Rebounds per game	38.0	34.1	*	01/05/19	GEORGIA	W	96-50	21678
Rebounding margin	+3.9	-	*	01/08/19	at Missouri	W	87-63	10165
ASSISTS	596	390	*	01/12/19	at Florida	W	78-67	10923
Assists per game	18.6	12.2	*	01/15/19	ARKANSAS	W	106-87	19282
TURNOVERS	357	421	*	01/19/19	ALABAMA	W	71-68	21957
Turnovers per game	11.2	13.2	*	01/23/19	at Vanderbilt	Wot	88-83	14316
Turnover margin	+2.0	-	3	01/26/19	WEST VIRGINIA	W	83-66	22149
Assist/turnover ratio	1.7	0.9	*	01/29/19	at South Carolina	W	92-70	18000
STEALS	195	198	*	02/02/19	at Texas A&M	W	93-76	10234
Steals per game	6.1	6.2	*	02/05/19	MISSOURI	W	72-60	17264
BLOCKS	175	78	*	02/09/19	FLORIDA	W	73-61	22261
Blocks per game	5.5	2.4	*	02/13/19	SOUTH CAROLINA	W	85-73	19407
ATTENDANCE	342615	179054	*	02/16/19	at Kentucky	L	69-86	24467
Home games-Avg/Game	18-19034	10-13884	*	02/19/19	VANDERBILT	W	58-46	20523
Neutral site-Avg/Game	-	4-10055	*	02/23/19	at LSU	Lot	80-82	13581
			*	02/27/19	at Ole Miss	W	73-71	9500
Score by Periods 1st		<u>otals</u>	*	03/02/19	KENTUCKY	W	71-52	21729
		2635	*	03/05/19	MISSISSIPPI STATE	W	71-54	20555
Opponents 1004	1 1132 36 2	2172	*	03/09/19	at Auburn	L	80-84	9121
				03/15/19	vs Mississippi State	W	83-76	19575

^{1 =} NIT Season Tip-Off (Brooklyn, N.Y.) 2 = Jerry Colangelo Classic (Phoenix, Ariz.) 3 = SEC/Big 12 Challenge * = Conference game

2018-19 Tennessee Basketball Tennessee Combined Team Statistics (as of Mar 09, 2019) Conference games only



RECORD:	OVERALL	HOME	AWAY	NEUTRAL
ALL GAMES	15-3	9-0	6-3	0-0
CONFERENCE	15-3	9-0	6-3	0-0
NON-CONFERENCE	0-0	0-0	0-0	0-0

					Total		3-Poir	nt	F-Thro	W		Rebou	ınds									
##	Player	gp-gs	min	avg	fg-fga	fg%	3fg-fga	3fg%	ft-fta	ft%	off	def	tot	avg	pf	dq	a	to	blk	stl	pts	avg
02	Williams, Grant	18-18	583	32.4	108-196	.551	6-21	.286	116-134	.866	46	89	135	7.5	52	2	50	40	23	20	338	18.8
05	Schofield, Admiral	18-18	555	30.8	108-235	.460	31-79	.392	27-36	.750	20	92	112	6.2	54	2	28	35	9	15	274	15.2
00	Bone, Jordan	18-18	593	32.9	91-185	.492	29-70	.414	24-32	.750	9	55	64	3.6	26	0	106	35	2	14	235	13.1
23	Bowden, Jordan	17-0	467	27.5	74-153	.484	23-67	.343	35-42	.833	12	44	56	3.3	26	0	25	15	4	18	206	12.1
01	Turner, Lamonte	18-12	545	30.3	64-151	.424	28-92	.304	19-22	.864	5	39	44	2.4	48	1	64	28	1	18	175	9.7
11	Alexander, Kyle	18-18	414	23.0	46-77	.597	1-2	.500	14-23	.609	42	78	120	6.7	42	3	9	14	30	7	107	5.9
10	Fulkerson, John	18-0	201	11.2	17-32	.531	0-0	.000	13-16	.813	13	23	36	2.0	32	0	8	8	12	8	47	2.6
12	Woodson, Brad	2-0	5	2.5	1-3	.333	1-2	.500	2-2	1.000	0	0	0	0.0	0	0	0	0	0	0	5	2.5
35	Pons, Yves	16-6	144	9.0	9-21	.429	3-10	.300	3-4	.750	4	13	17	1.1	12	0	4	8	5	1	24	1.5
13	Johnson, Jalen	12-0	67	5.6	6-13	.462	2-7	.286	1-1	1.000	4	3	7	0.6	6	0	5	4	1	1	15	1.3
15	Walker, Derrick	15-0	66	4.4	6-7	.857	0-0	.000	3-9	.333	4	8	12	8.0	12	0	3	0	1	3	15	1.0
24	Campbell, Lucas	2-0	5	2.5	1-5	.200	0-2	.000	0-0	.000	0	1	1	0.5	1	0	0	1	0	1	2	1.0
04	Fleschman, Jacob	1-0	2	2.0	0-0	.000	0-0	.000	0-0	.000	0	0	0	0.0	0	0	0	1	0	0	0	0.0
34	Jancek, Brock	2-0	3	1.5	0-1	.000	0-0	.000	0-0	.000	0	1	1	0.5	0	0	0	0	1	0	0	0.0
_	Team										20	31	51		1			3				
	Total	18	3650		531-1079	.492	124-352	.352	257-321	.801	179	477	656	36.4	312	8	302	192	89	106	1443	80.2
	Opponents	18	3650		421-1049	.401	151-425	.355	240-366	.656	206	397	603	33.5	311	-	221	222	50	98	1233	68.5

TEAM STATISTICS	UT	OPP
SCORING	1443	1233
Points per game	80.2	68.5
Scoring margin	+11.7	-
FIELD ĞOALS-ATT	531-1079	421-1049
Field goal pct	.492	.401
3 POINT FG-ATT	124-352	151-425
3-point FG pct	.352	.355
3-pt FG made per game	6.9	8.4
FREE THROWS-ATT	257-321	240-366
Free throw pct	.801	.656
F-Throws made per game	14.3	13.3
REBOUNDS	656	603
Rebounds per game	36.4	33.5
Rebounding margin	+2.9	-
ASSISTS	302	221
Assists per game	16.8	12.3
TURNOVERS	192	222
Turnovers per game	10.7	12.3
Turnover margin	+1.7	-
Assist/turnover ratio	1.6	1.0
STEALS	106	98
Steals per game	5.9	5.4
BLOCKS	89	50
Blocks per game	4.9	2.8
ATTENDANCE	184656	120307
Home games-Avg/Game	9-20517	9-13367
Neutral site-Avg/Game	-	0-0

Score by Periods	1st	2nd	OT	Totals
Tennessee	728	694	21	1443
Opponents	588	627	18	1233

	Date	Opponent		Score	Att.
*	01/05/19	GEORGIA	W	96-50	21678
*	01/08/19	at Missouri	W	87-63	10165
*	01/12/19	at Florida	W	78-67	10923
*	01/15/19	ARKANSAS	W	106-87	19282
*	01/19/19	ALABAMA	W	71-68	21957
*	01/23/19	at Vanderbilt	Wot	88-83	14316
*	01/29/19	at South Carolina	W	92-70	18000
*	02/02/19	at Texas A&M	W	93-76	10234
*	02/05/19	MISSOURI	W	72-60	17264
*	02/09/19	FLORIDA	W	73-61	22261
*	02/13/19	SOUTH CAROLINA	W	85-73	19407
*	02/16/19	at Kentucky	L	69-86	24467
*	02/19/19	VANDERBILT	W	58-46	20523
*	02/23/19	at LSU	Lot	80-82	13581
*	02/27/19	at Ole Miss	W	73-71	9500
*	03/02/19	KENTUCKY	W	71-52	21729
*	03/05/19	MISSISSIPPI STATE	W	71-54	20555
*	03/09/19	at Auburn	L	80-84	9121

^{1 =} NIT Season Tip-Off (Brooklyn, N.Y.) 2 = Jerry Colangelo Classic (Phoenix, Ariz.) 3 = SEC/Big 12 Challenge * = Conference game







Ir • G • G-3 • 180 • Nashville, Tenn /The Ensworth School

		.00			, ב.		0000.	
	GP/	/GS	PPG	APG	RPG	FG%	3FG%	FT%
18-19	32	/32	13.4	6.2	3.2	.472	.345	.810
Caree	r 90,	/82	9.5	4.3	2.4	.425	.347	.805

Career Highs Pts: 27 Reb: 8 Ast: 11 Stl: 3 Min: 40

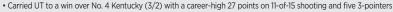
Ranks 11th in the country in assist/turnover ratio (3.1) and 20th in assists per game (6.2 apg)
His 108 assists this spacen ranks as the third most all time in a single spacen; Tied for 8th on the

on the career list (388)

• All-SEC candidate has recorded at least 15 points and five assists in a game nine times this season

• His career assist/turnover ratio stands at 2.77 (program record is 2.20 by Jon Higgins)

• Joined Tyrone Beaman (1982-83) and Rodney Woods (1974-75) as only the third Vol ever to have three points/ assists double-doubles in a season







LAMONTÉ TURNER luh-MON-tay RS-Jr. • G • 6-2 • 195 • Florence, Ala./IMG Academy (Fla.)

	GP/GS	PPG	RPG	APG	FG%	3FG%	FT%
18-19	23/14	10.1	2.7	3.9	.411	.293	.775
Career	90/20	9.7	2.8	2.8	.389	.346	.815

Career Highs Pts: 25 Reb: 9 Ast: 9 Stl: 4 Min: 39

• Ranked third in the SEC in assist/turnover ratio (2.5) and ninth in assists per game (3.9) during league play

• One of five Vols on the team shooting above 75 percent from the free-throw line (.775)

• 53 percent of his career field goals have been 3-pointers; has made multiple threes in 12 games this season

• Dropped 17 points, including nine straight in the second half, to help lead the Vols to a win at Ole Miss (2/27) • Posted a season-high 23 points on 8-of-10 shooting from the floor in start against West Virginia (1/26)

• SEC Co-Sixth Man of the Year led the Vols in threes made (70) and 3-point shooting percentage (.395) last year

• Splits his time between the point guard and two-guard positions





UNA	ui mir	LIAN	O.				
Jr. • F •	6-7 • 236	 Charlo 	itte, N.C.	/Provider	nce Day S	School	
	GP/GS	PPG	RPG	APG	BPG	FG%	FT%
18-19	32/32	19.2	7.6	3.2	1.4	.564	.833
Caree	99/96	15.6	6.5	2.1	1.5	.513	.761

Career Highs Pts: 43 Reb: 14 Blk: 6 Asst: 7 Min: 38

• First player to win back-to-back SEC Player of the Year award since Corliss Williamson in 1994 and 1995

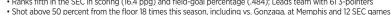
• His 43 points at Vanderbilt (1/23/19) were the most by a Vol since all-time leading scorer Allan Houston also dropped 43 against LSU on Feb. 10, 1990

• His 23-of-23 performance at the free-throw line at Vandy (1/23) was the most free throws made without a miss by a player in Division I in the last 60 years (24-of-24 by Oklahoma State's Arlen Clark vs. Colorado, 3/7/1959)

No junior in Division I has made (483) or attempted (635) more career free throws than Williams

• Ranks in the top 5 of UT's all-time career lists for blocks (4th/151) and free throws made (5th/483)

• Ranks fifth in the SEC in scoring (16.4 ppg) and field-goal percentage (.484); Leads team with 61 3-pointers SKO-field



• His 14 straight points against Arkansas (1/15) tied for fifth all time in UT history for consecutive points scored • Named Oscar Robertson National Player of the Week after dominant performance to defeat No. 1 Gonzaga

(12/9); dropped a career-high 30 points and six 3-pointers, including the game-winner with 24 seconds left

• Went through the 2018 NBA Draft evaluation process without hiring an agent and worked out for several teams His older brother, O'Brien Schofield, played college football at Wisconsin before playing seven seasons in the NFL

Career Highs Pts: 30 Reb: 13 Asst: 9 Blk: 3 Min: 36

Sr. • G • 6-6 • 241 • Zion, III./Zion-Benton Township High School

GP/GS PPG RPG APG FG% 3FG%

383

.461







JOHN FULKERSON

Career 127/89

ADMIRAL SCHOFIELD

11.7

CDANT WILLIAMS

ทง-งบ.	no-ou. * r * u-o * 107 * Killyaputt, tellit./ tite utiliai outiout (N.u.)									
	GP/GS	PPG	RPG	APG	SPG	FG%	FT%			
18-19	31/0	3.3	2.7	0.7	0.5	.578	.683			
Career	71/7	2.8	2.5	0.7	0.6	.529	.687			

Career Highs Pts: 15 Reb: 10 Asst: 5 Stl: 3 Min: 37

- Dropped a career-high 15 points, four rebounds, two blocks and two steals vs. Tennessee Tech (12/29)
- Contributing off the bench at the forward position; has scored five points in 11 games this year
- Described by associate head coach Rob Lanier as the team's "X-Factor" this season.
- Had seven points, four rebounds, three steals, two assists and two blocks and a steal UT's win vs. Arkansas (1/15) • Appeared in each of UT's first 10 games as a true freshman, but suffered a dislocated right elbow and fractured
- right wrist against Lipscomb (12/15/16), which sidelined him for the remainder of the 2016-17 season
- One of four left-handers on the team (along with D.J. Burns, Jalen Johnson and Yves Pons)







KYLE ALEXANDER

Sr. • F • 6-11 • 215 • Milton, Ontario, Canada/Orangeville Prep

			,	,			
	GP/GS	PPG	RPG	BPG	SPG	FG%	FT%
3-19	32/32	7.8	6.7	1.8	0.5	.635	.632
areer	130/100	4.6	4.9	1.4	0.3	.592	.628

Career Highs Pts: 19 Reb: 17 Blk: 6 Stl: 2 Min: 36

- Scored in double digits in 13 games this year; had eight 10-point games in first three seasons combined
- Shot at least a 50 percent clip from the field in 22 games this season, including 11 over 75 percent
- Ranks second in UT's career blocked shots list (178) and sixth in offensive rebounds (273) • Recorded at least three blocks in 11 games this season; sixth-leading shot blocker among active SEC players
- Dominated the paint at Missouri (1/8) with 14 points, a career-high 17 rebounds and three blocks
- · A "VOLScholar," he received his Communications degree in May and is now taking graduate-level courses
- · His older sister, Kayla Alexander, starred at Syracuse and now plays for the WNBA's Indiana Fever





JALEN JOHNSON

RS-So. • G • 6-6 • 187 • Durham, N.C./Wesleyan Christian Academy GP/GS PPG RPG APG FG% 3FG% FT% Career 36/0 0.8 0.4

Career Highs Pts: 6 Reb: 3 Asst: 2 Blk: 1

· Knocked down a 3-pointer in eight games this season; 9 of his 14 baskets have come from beyond the arc

• Matched his career high in scoring with six points on a pair of threes in UT's win vs. Texas A&M-CC (12/2)

• Appeared in 15 games off the bench last year, including eight SEC matchups, after redshirting the 2016-17 season Accurate shooter along the perimeter who also boasts elite athleticism and jumping ability

• Helped lead Wesleyan Christian Academy to two North Carolina state championships during his prep career

• One of four left-handers on the team (along with D.J. Burns, John Fulkerson and Yves Pons)

• Both his parents were Division I track athletes (mother, Nikki Berry, at UNC; father, Brian Johnson, at ECU)



DERRICK WALKER

So. • F • 6-8 • 236 • Kansas City, Mo./Sunrise Christian Academy

	GP/GS	PPG	RPG	APG	BPG	FG%	FT%
18-19	27/0	0.9	1.1	0.3	0.1	.556	.263
Career	61/0	1.5	1.7	0.3	0.2	.585	.341

Career Highs Pts: 10 Reb: 7 Asst: 2 Blk: 2 Min: 25

· Shooting .714 (25-of-35) during SEC play for his career

• Converted a big 3-point play to shift the momentum towards UT's favor on the road at South Carolina (1/29)

• Is a member of the 2018-19 VOLeaders Academy, taking part in a year-long specialized leadership curriculum

• Played his AAU ball for MoKan Elite on the Nike EYBL circuit during the summer of 2016, helping that squad win the prestigious Nike Peach Jam championship in July; was teammates with Michael Porter Jr. (Denver Nuggets) and Trae Young (Atlanta Hawks)

· Became the first Missouri native ever to letter for the Vols on the hardwood





JORDAN BOWDEN

Jr. • G • 6-5 • 193 • Knoxville, Tenn./22 Feet Academy (S.C.) GP/GS PPG RPG APG FG% 3FG% FT% Career 96/68 9.2 3.3 1.8 .405 .357

Career Highs Pts: 21 Reb: 11 Asst: 7 Stl: 3





D.J. BURNS

Fr. • F • 6-9 • 272 • Rock Hill, S.C./York Preparatory Academy GP/GS PPG RPG APG BPG FG% FT% 0.0

Career Highs Pts: - Reb: - Asst: - Blk: -

- Averaged 12.1 ppg, 3.3 rpg and 1.5 apg during SEC play while shooting 48 percent from the field
- Knocked down at least three 3-pointers in six games this season; Second on the team in made threes with 41
- Scored in double digits off the bench in each of the last three games and 16 times this season
- Became the first Vol in the last 35 years to score 20 points in back-to-back games to begin SEC play while coming off the bench (20 vs. Georgia, 1/5/19, & 20 at Missouri, 1/8/19)

• Joined teammates Lamonté Turner and Admiral Schofield as one of three Vols to make at least 50 3-pointers last season (51); they became the first UT trio to accomplish that feat since the 1999-2000 season



- Born on Oct. 13, 2000, he is tied as the sixth-youngest men's basketball player in Division I this season
- Was only 17-years-old when he enrolled.
- One of four left-handers on the team (along with John Fulkerson, Jalen Johnson and Yves Pons)
- Originally a member of the Class of 2019, he reclassified to the Class of 2018 and graduated one year early from York Preparatory Academy (and still scored more than 1,000 career points)
- Was just the third South Carolina native ever to sign with the Vols



ZACH KENT

RS-Fr. • F • 6-11 • 225 • Magnolia, Del./Blair Academy (N.J.)

	GP/GS	PPG	APG	SPG	FG%	3FG%	FT%
18-19	0/0	0.0	0.0	0.0			
Career	2/0	2.0	0.0	0.0	.333	.000	.000
Career Highs Pts:			Reb: 2	Ass	t: - 9	Stl: -	Min: 10

YVES PONS

EEV PAHNS

RAI I-din

	GP/GS	PPG	RPG	BPG	FG%	3FG%	FT%
18-19	30/13	2.6	2.0	0.5	.525	.280	.400
Career	54/13	1.7	1.4	0.3	.520	.321	.412
_		.					70

- · Was competing for a spot in the rotation during the preseason but had to undergo an arthroscopic procedure on his left knee on Oct 5
- Appeared in two games last season and was granted a redshirt
- · Has great touch for a player his size and is comfortable shooting from the perimeter
- Kent is the first Delaware native ever to suit up for the Vols



- 15 of his 32 field goals this season have been dunks
- Earned a spot on SportCenter's Top 10 plays (No. 4) after an incredible two-handed block vs. EKU's Nick Mayo
- Arguably the most athletically gifted player on Tennessee's roster · Impressive physical specimen never took part in organized weightlifting or strength training before enrolling at UT
- Was born in Port-au-Prince, Haiti, and moved to France after being adopted at an early age (4-years-old) · Attended the INSEP (National Institute of Sport and Physical Education) Academy in Paris; other notable INSEP basketball alums include Boris Diaw, Tony Parker and Ronny Turiaf

