

# **WOFFORD MEN'S BASKETBALL**

MBB Contact: Phil Marcello // Marcellopr@Wofford.Edu // 864-597-4092 // @WoffordTerriers

#### **2018-19 SCHEDULE**

Overall: 29-4 SoCon: 18-0 SoCon Tournament: 3-0

#### **NOVEMBER**

1404	LIVID	, - 11	l .	
Tue.	6		#8 North Carolina	L, 78-67
Sat.	10		at High Point	W, 68-60
Tue.	13		Carver	W, 94-35
Fri.	16	Λ	at Stanford	Cancelled
Sun.	18	Λ	at Oklahoma	L, 64-75
Wed.	21	Λ	Coppin State	W, 99-65
Fri.	23	Λ	Mars HIII	W, 97-46
Mon.	26		at South Carolina	W, 81-61

#### **DECEMBER**

Wed.	1	*	ETSU	W, 79-62
Tue.	4		at #2 Kansas	L, 47-72
Thu.	6		Kentucky Christian	W, 112-58
Sun.	9		Coastal Carolina	W, 82-71
Sat.	15		UNC Asheville	W, 92-49
Wed.	19		at #17 Mississippi State	L, 87-98
Sat.	29	*	at Western Carolina	W, 74-54

#### ΙΔΝΙΙΔΕΥ

JUIA	JAN			
Thu.	3	*	The Citadel	W, 112-81
Sat.	5	*	Mercer	W, 78-74
Thu.	10	*	at UNCG	W, 72-43
Sat.	12	*	at VMI	W, 90-76
Sat.	19	*	Furman	W, 59-54
Thu.	24	*	Samford	W, 107-106 (OT)
Sat.	26	*	Chattanooga	W, 80-69
Thu.	31	*	at Mercer	W, 76-87

### **FEBRUARY**

Sat.	2	*	at The Citadel	W, 99-61
Thu.	7	*	at ETSU	W, 78-76 (OT)
Sat.	9	*	Western Carolina	W, 83-56
Thu.	14	*	VMI	W, 95-84
Sat.	16	*	UNCG	W, 80-50
Sat.	23	*	at Furman	W, 72-64
Thu.	28	*	at Chattanooga	W, 80-54

### MARCH

Sat.	2	*	at Samford	W, 85-64
Sat.	9	&	#8 VMI	W, 99-72
Sun.	10	&	#4 ETSU	W, 81-72
Mon.	11	&	#2 UNCG	W, 70-58
Thu.	21	%	#10 Seton Hall	9:40 p.m.
Sat.	23	%	#2 Kentucky/#15 /	Abilene Christian

- ^ Battle 4 Atlantis
- \* Southern Conference Game
- & Southern Conference Tournament (Asheville, N.C.)

% - NCAA Tournament Game







#### **SOCIAL HUB**

@WOFFORDMBB // @WOFFORDMBB //
WOFFORD MEN'S BASKETBALL
#TERRIERSDANCE
#CONQUERANDPREVAIL

## 2019 NCAA TOURNAMENT • First and Second Rounds

## NO. 20 WOFFORD TERRIERS (29-4, 18-0 SoCon)



vs. SETON HALL PIRATES (20-13, 9-9 Big East)

MARCH 21 AND 23, 2019

VYSTAR VETERANS ARENA

JACKSONVILLE, FLORIDA





First and Second Rounds
March 21 & 23

VyStar Veterans Memorial Arena
Hosted by Jacksonville University

## **TOURNAMENT STORYLINES**

### THE NCAA TOURNAMENT

• Wofford makes its return to the NCAA Tournament for the first time since 2015. The Terriers are 0-4 all-time in the big dance, falling to fifth-seeded Arkansas 56-53 in their most recent appearance. Redshirt senior Cameron Jackson is the lone Terrier with NCAA Tournament experience (Wofford, 2015).

#### THIRD TIME'S THE CHARM

• Wofford will play its opening game of the tournament in Jacksonville for the third time, being placed there in 2010 and 2015. In 2010, the Terriers were tied with Wisconsin with 1:17 to play, but the Badgers ended up prevailing by four (53-49). Against Arkansas, Wofford led for over 20 minutes, but a late charge from the Razorbacks did in the Terriers, rattling out two 3-pointers in the final possession.

### ONE FOR THE HISTORY BOOKS

• The 2018-19 campaign has been a record one for Wofford, setting new program marks in wins (29), wins in a regular season (26), wins in a row (20) and wins in the Southern Conference, going 18-0 in the regular season and 21-0 against SoCon foes on the season (tournament included). The perfect conference season was the SoCon's first since Stephen Curry's Davidson squad ran the table in 2007-08, and the No. 7 seed is the conference's highest since 1979. Wofford also claimed its first AP Top 25 ranking in program history, being ranked No. 24 on February 25, and have been boosted to No. 20 since. Senior guard Fletcher Magee sits just three 3-pointers shy of breaking Travis Bader's (Oakland) <u>all-time</u> record for made 3-pointers, draining 502 thus far in his four seasons as a Terrier.

## **TERRIERS** IN THE **TOURNAMENT**

All-time: 0-4

**SoCon Titles:** 2010, 2011, 2014, 2015, 2019 **Seeding history:** #13, #14, #15, #12, #7 **Last Game:** Arkansas 56, Wofford 53 (3/19/15)

## TV/RADIO

Watch: CB

CBS: Ian Eagle, Jim Spanarkel, Jamie Erdahl Radio: iHeart Radio Greenville/Spartanburg Announcers: Jim Noble (PxP), Thom Henson (color)

## WOFFORD PROJECTED STARTERS



5 STORM MURPHY 6-0 · So. · G Middleton, Wisc.

8.0 ppg/3.2 apg



3 FLETCHER MAGEE 6-4 · Sr. · G Orlando, Fla.

20.5 ppg/2.6 rpg



10 NATHAN HOOVER 6-4 · Jr. · G Memphis, Tenn.

13.3 ppg/2.5 rpg



33 CAM JACKSON 6-8 · Sr. · F Winchester, Va..

14.6 ppg/7.5 rpg

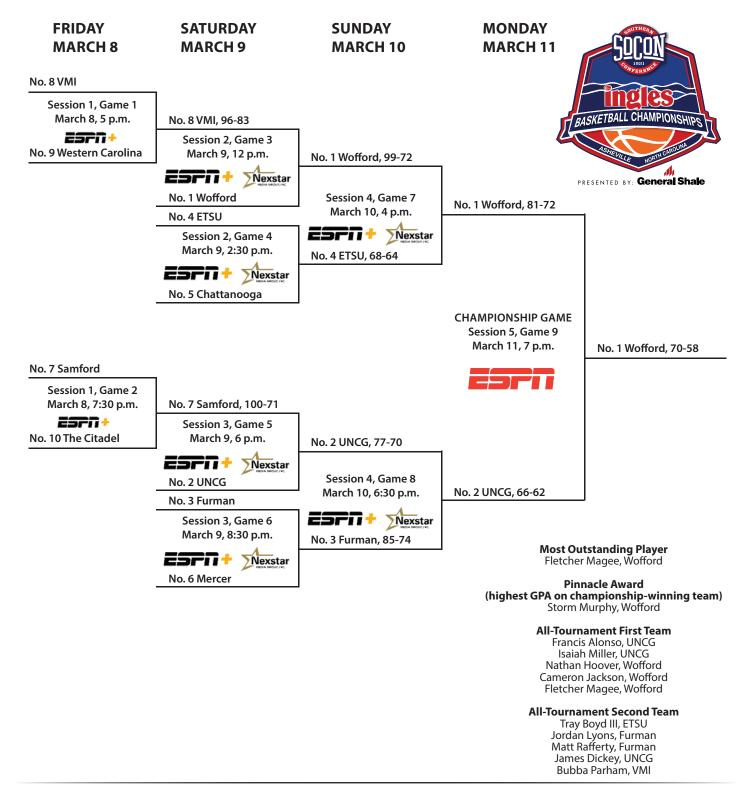



ALUMA 6-9 • So. • F Berlin, Md. 6.9 ppg/6.8 rpg

## **2019 Southern Conference Tournament**

# 2019 Ingles Southern Conference Men's Basketball Championship presented by General Shale

March 8-11 • U.S. Cellular Center • Asheville, N.C.





Front Row (left to right): Fletcher Magee, Ryan Larson, Tray Hollowell, Storm Murphy, Nathan Hoover, Donovan Theme-Love, Messiah Jones, Drew Cottrell Back Row (left to right): Assistant Coach Kevin Giltner, Head Coach Mike Young, Associate Head Coach Jay McCauley, Athletic Trainer Alyss Hart, Alex Michael, Isaiah Bigelow, Cameron Jackson, Michael Manning Jr., Matthew Pegram, Chevez Goodwin, Keve Aluma, Trevor Stumpe, Assistant Coach Will Murphy, Athletic Performance Coach David Land, Manager Clarke Allen, Manager Will Stigall, Manager Gordon Rogers.

### **ABOUT WOFFORD**

#### **THE BASICS**

Location: Spartanburg, S.C.

Founded: 1854

Conference: Southern Conference Affiliation: NCAA Division I

Enrollment: 1,650 Colors: Black & Old Gold Nickname: Terriers

#### **COURT FACTS: Richardson Indoor Stadium**

Opened: November 10, 2017

Capacity: 3,400 Largest Crowd: 3,400

## **MEDIA INFORMATION**

### CREDENTIALS

Requests for working media credentials should be made to the Associate Athletic Director of Media Reations, Wofford College, 429 N. Church Street, Spartanburg, SC 29303. Requests should be made one week in advance. Requests are screened with care to insure a working press area. Children, spouses, pets and cheering are not allowed in compliance with the working code of the Basketball Writers Association of America.

#### **INTERVIEWS**

All interviews with members of the team during the season must be arranged through the Athletic Media Relations Office. Please call ahead and allow 24 hours to set up interviews with players. Arrangements will be made for telephone and in-person interviews at a time that is mutually agreeable to the reporter/broadcaster and the student-athlete. The best time to reach Coach Young is in the mornings. Any television crews wishing to tape an interview with Coach Young may do so daily before practice.

#### POST-GAME INTERVIEWS

The Wofford locker room in Richarson Indoor Stadium is CLOSED to the media after each game. Requested student-athletes will be brought out into the media room on the first floor for interviews. The athletic training room is also CLOSED to the media. Cook Young will meet with the media following each game in the media room following his postgame radio interview.

## **ROSTER**

#	NAME	POS.	HT.	YR. HOMETOWN / PREVIOUS SCHOOL
1	Chevez Goodwin	F	6-9	So. Blythewood, S.C. / College of Charleston
2	Michael Manning Jr.	F/C	6-9	So. Memphis, Tenn. / Lausanne Collegiate School
3	Fletcher Magee	G	6-4	Sr. Orlando, Fla. / The First Academy (Fla.)
4	Isaiah Bigelow	G	6-7	Fr. Greensboro, N.C. / Ben L. Smith
5	Storm Murphy	G	6-0	So. Middleton, Wisc. / Middleton
10	Nathan Hoover	G	6-4	Jr. Memphis, Tenn. / Arlington
11	Ryan Larson	G	6-1	Fr. St. Paul, Minn / Cretin Durham Hall
12	Alex Michael	F	6-6	Fr. Greensboro, N.C. / Greensboro Day School
14	Drew Cottrell	G	6-4	Fr. Flowery Branch, Ga. / Lakeview Academy (Fla.)
15	Trevor Stumpe	G	6-5	Jr. Plainfield, III. / Plainfield North
21	Tray Hollowell	G	6-3	So. Hopkinsville, Ky. / University Heights Academy
24	Keve Aluma	F	6-9	So. Berlin, Md. / Stephen Decatur
25	Messiah Jones	F	6-6	Fr. Chicago, III. / Simeon (III.)
31	Donovan Theme-Love	G	6-1	Jr. Providence, R.I. / New Hampton School (N.H.)
33	Cameron Jackson	F	6-8	Sr. Winchester, Va. / John Handley
50	Matthew Pegram	C	6-11	Sr. Mt. Pleasant, S.C. / Wando

# **STAFF**

Head Coach Associate Head Coach Assistant Coach

Assistant Coach Athletic Trainer

Athletic Performance Coach Student Managers

Will Stigall (4th) and Clarke Allen (4th)

Mike Young, 17th season

Jay McAuley, 2nd season

Kevin Giltner, 6th season

Will Murphy, 2nd season

Alyss Hart, 10th season

David Land, 1st season

# **PRONUNCIATION GUIDE**

#1 Chevez Goodwin (SHUH-vez)

#14 Drew Cottrell (KOT-rell)

#15 Trevor Stumpe (Stump)

#24 Keve Aluma (KEV-ay A-loom-UH)

#50 Matthew Pegram (PEG-rum)



# **MIKE YOUNG**

HEAD COACH • 17<sup>TH</sup> SEASON AT WOFFORD 30<sup>TH</sup> SEASON OVERALL EMORY & HENRY '86

In his 17th season as head coach and 30th season on the Wofford men's basketball staff, Mike Young has built the Wofford College men's basketball program into a Southern Conference powerhouse and NCAA Tournament fixture.

Young boasts a record of 298-243 (.551), including 175-24 (.581) in Southern Conference play. Young's 293 wins rank second in Southern Conference history and first in school history after passing Richard Johnson in the 2016-17 season. Young, current Director of Athletics Richard Johnson (236), and the late Gene Alexander (283) are the only coaches in Wofford history to record over 200 wins.

Young guided the 2018-19 Terriers to a program-record 29 wins (29-4) and was named SoCon Coach of the Year for the fourth time after Wofford completed the first undefeated season (18-0) in conference play since 2007-08 (Davidson). Young, who is a semifinalist for the 2019 Werner Ladder Naismith Men's College Coach of the Year award, was named the 2019 Sporting News Coach of the Year. On February 25, Young garnered Wofford's first ever Associated Press Top 25 ranking (24), having since moved up to No. 20. Wofford, whose only four losses were to teams that were all ranked in the AP Top 25 this season (North Carolina, Oklahoma, Kansas, Mississippi State), has not dropped a game since December 19, winning its last 20 contests and capping off the regular season with the program's fifth SoCon title, earning its fifth automatic bid to the NCAA Tournament in the last 10 seasons.

A four-time SoCon Coach of the Year (2010, 2014, 2015), Young has also received national recognition as the Hugh Durham National Mid-Major Coach of the Year by Collegelnsider.com (2009-10) and is a finalist for this year's award. Additionally, Young is a finalist for the Jim Phelan National Coach of the Year award and is also a finalist for the U.S. Basketball Writers Association Henry Iba Award for National Coach of the Year. During his distinguished tenure, Young has seen many Terriers go on to play professionally. He has coached Olympian Mike Lenzly, All-American Noah Dahlman, Academic All-American Brad Loesing and 20 All-SoCon selections.

Under Young's leadership, the Terriers' resume includes impressive non-conference

wins over the likes of Auburn, Cincinnati, Clemson, Georgia, Georgia Tech, North Carolina, North Carolina State, Purdue, South Carolina, Virginia Tech, Xavier and Wake Forest. Young believes in playing the best competition. A recent Wofford non-conference schedule was ranked as the most difficult in the nation by the RPI and Sagarin Ratings.

The success Young has achieved on the court has complemented his emphasis on academics. Young's program has a 100-percent graduation rate for student-athletes who have completed their eligibility at Wofford.

One of the defining characteristics of Young's program is the family atmosphere, evidenced by current assistant coach Kevin Giltner. Former Director of Basketball Operations, Drew Gibson, and former assistant coach, Tim Johnson, were also former Wofford student-athletes who spent time on Young's staff before going on to coach at other institutions. Young has seen a total of six players remain in the program, after their playing days, as members of his staff.

The 2017-18 season was one for the books. Wofford picked up its first signature win in new Jerry Richardson Indoor Stadium with a 63-60 victory over Georgia Tech on a buzzer beater from Fletcher Magee. It was the Terriers' first win over an ACC school since Wofford downed N.C. State on the road on Dec. 14, 2014. The win is also the first at home in program history over one of the ACC's current 15 teams.

On Dec. 20, Wofford went into the Dean E. Smith Center and upset No. 5 North Carolina, the defending national champions. It was Wofford's first win over a team in the AP Top 25 in program history. The Terriers finished the season with a 21-13 record, surpassing the 20-win mark for the fifth time under Young. Fletcher Magee was named the Malcolm U. Pitt Player of the Year (Media) and was a First Team All-SoCon selection, while Cameron Jackson earned Second Team honors and Storm Murphy was placed on the All-Freshman team, Wofford's sixth All-Freshman team member in the last seven seasons.

Magee was a finalist for the Lou Henson Award (presented to the nation's top mid-major player) and the Jerry West Award (presented to the nation's best shooting guard) and was on the mid-season watch list for The Lute Olson Award (presented to the nation's top player). He was tabbed as the SoCon Player of the Week four times and the Player of the Month three times. Magee was an AP All-America Honorable Men-

VOLING V.C. OPPONIENTS
YOUNG VS. OPPONENTS
Alabama0-1
Allen
Arkaneae 0-2
Auburn 1-2 Austin Peay 0-2
Kall State I-11
Bethune-Cookman         1-0           Bluefield         1-0           Bob Jones         1-0
1-2     Brigham Young (BYU)
('arver 1_0)
California 0-1
California     0.1       Claforna Michigan     0.1       Charleston Southern     3-1       Charleston Southern     0.1       Charleston Southern     14-15
Charlotte
Cincinnati
The Citadel 27-8 Clemson 0-7
Coastal Carolina
Colorado
Columbia         0-1           Coppin State         1-0
Cornell0-1
Davidson         6-18           Dayton         0-2           Duke         0-1
Duke0-1 East Carolina0-2
East Tennessee State 9-6
Elon         9-8           Emmanuel         2-0
Emory & Henry         2-0           Erskine         2-0
Fairleigh Dickinson
Florida National 1-0
1-0   1-0
George Mason 1-0 Georgetown 0-1
1-0   1-0
Georgia Tech
Hampton
Hiwassee1-0
High Point       4-2         Illinois       0-1
Iona
Jacksonville State 2-0
Acksonville State
Kansas
Kent State 0-2 Kentucky Christian 2-0
King2-0
Louisiana State0-1
Lees-Nickae         2-0           Louisiana State         0-1           Lynchburg         1-0           Mars Hill         2-0           Maryland Eastern Shore         1-0
Miami (Fla.)
Miami (Fla.)       0-3         Michigan       0-2         Michigan State       0-1
Milligan         1-0           Minnesota         0-3
Misouri
Navy1-1
Ohio
N.C. State
Notre Dame         0-1           North Carolina         1-2
North Florida
Pittsburgh         0-2           Prairie View A&M         1-0
Presbyterian2-0
Purdúe 1-1 Richmond 0-1
Saint Louis
Saint Louis         0-1           Sam Houston State         1-0           Samford         16-3
Santa Clara1-0
Seattle 1-0 South Carolina 2-7
South Dakota 1-0 Southern University 1-0
Stanford         0-1           Tennessee         0-2
Tennessee Wesleyan 1-0
1-0   Texas   1-0   Texas   0-1   Texas   0-1   Texas   0-1   Texas Christian   0-1   Texas Pan-American   1-0   Texas Southern   1-0
Texas Pan-American
1exas 1ech0-1
Toccoa Falls 5-0 Tulane 1-1
LIMKC 0.1
UNC Asheville
Union
USC Upstate         1-0           Vanderbilt         0-2
Vermont
Virginia
Virginia Intermont 1-0 Virginia-Wise 4-0
VMI 12-0 l
Virginia 0-1 Virginia Tech 1-0
Wake Forest
Washington & Lee 1-0 Webber International 1-0
1-9
Western Carolina 20.14
William & Mary
William & Mary. 0-2 Winthrop 2-0

tion selection and named NABC First Team All-District. He led the country in total threes made (148) and his output was second for single season threes in SoCon history (behind NCAA leader Steph Curry) and fifth in NCAA history for threes in a single season.

With Southern Conference Tournament Championships in 2010, 2011, 2014 and 2015, Wofford was one of 43 programs nationally to have reached the NCAA Tournament at least four times in the six-year span from 2010-15. The Terriers were also one of just four programs to win their conference tournament in four of those six seasons. Young's teams totaled five postseason appearances and four 20-win campaigns in that span.

Those six seasons saw Wofford emerge as a dominant program in the Southern Conference. The 2014-15 campaign was the best yet. The Terriers went 28-7 overall, 16-2 SoCon, en route to an outright Southern Conference Regular Season Championship, fourth SoCon Tournament Championship and fourth NCAA Tournament appearance. New program records for wins and conference wins were set, with a schedule that ranked 26th in the country in non-conference strength. The non-conference slate saw the Terriers make trips to Stanford, as well as three 2015 NCAA Sweet 16 teams in West Virginia, Duke and NC State. Wofford took a 55-54 win over the Wolfpack on December 14, which was NC State's first loss in their historic home since the 1999 NIT. The Terriers won eight straight games en route to the SoCon Tournament title, including victories in 14 of their last 15 games.

Young was named SoCon Coach of the Year for a third time and saw senior Karl Cochran named SoCon Player of the Year. Senior Lee Skinner was also an all-conference selection and named SoCon Tournament Most Outstanding Player. Wofford earned its highest seed in school history in the 2015 NCAA Tournament, going to Jacksonville, Florida as the No. 12 seed in the West Region to take on No. 5 seed Arkansas. The Terriers

led 28-27 at the half, outrebounded Arkansas 37-35 and led for over half the game before the Razorbacks edged out the Terriers, 56-53.

Prior to assuming the head coaching reins at Wofford, Young was an assistant coach to current athletics director Richard Johnson. His impact as a head coach was seen immediately. In his first season in charge, Young led the Terriers to their best record in eight seasons on the Division I level and a third-place finish in the SoCon South Division after Wofford was predicted to finish sixth.

In 2013-14, the team was 20-13 overall and 11-5 in the Southern Conference to finish third overall. Following a non-conference slate, the Terriers won nine straight games in January and February. A key road win at Elon in the final week of the regular season secured a bye for the SoCont Tournament. The team secured victories over The Citadel, Georgia Southern, and Western Carolina to take the title and earn an automatic bid to the NCAA Tournament. In Milwaukee, the No. 15 seed Terriers lost 57-40 to No. 2 seed Michigan.

Following the campaign, Young was named SoCon Coach of the Year for the second time. Karl Cochran and Lee Skinner earned All-Southern Conference honors, while Cochran was named Most Outstanding Performer at the SoCon Tournament. Eric Garcia was named to the All-Freshman squad.

The Terriers opened the 2010-11 campaign with achallenging slate of non-conference opponents and were 5-8 at the end of December. Once into conference play, the team quickly won five-of-six games to get over .500. To end the regular season, Wofford won five straight

games to earn a share of the Southern Conference South Division title with the College of Charleston.

In the SoCon Tournament, the Terriers defeated Appalachian State and Western Carolina for a second-straight appearance in the finals. In the title game, Wofford faced College of Charleston, who had won both regular season meetings over the Terriers. The

third time was all Wofford in a 77-67 win to cut down the nets in Chattanooga. Noah Dahlman earned Most Outstanding Player honors for the second straight season.

Wofford, seeded 14, faced No. 3 seed BYU in the second round of the NCAA Tournament in Denver. The Terriers kept the game close, but were unable to stop NCAA Player of the Year Jimmer Fredette. Following the season, Noah Dahlman, Tim Johnson and Cameron Rundles earned All-Conference honors.

In 2009-10, the Terriers began the season 4-6, but then proceeded to finish by winning 22 of 24, including a 13-game winning streak which matched the longest in school history. Also included were wins over SEC-foes South Carolina and Georgia. After securing the South Division Championship with a 15-3 conference mark, Wofford entered the SoCon Tournament as the top seed for the first time. After defeating UNC Greensboro and Western Carolina, the team earned a spot in the finals. In a game dominated by the Terrier defense, Wofford won 56-51 over Appalachian State to take the first Southern Conference Championship and the league's bid to the NCAA Tournament.

In the Jacksonville Regional, Wofford was a 13 seed and faced four-seed Wisconsin. The Terriers kept it a one possession game until the final seconds in a 53-49 loss.

Young's time at Wofford has spanned four decades and covered the Terriers moving from NCAA Division II to Division I Independent in 1995-96 and to the Southern Conference in 1997-98. He was promoted to associate head coach in August 1998. Young has been on the Wofford bench for 832 contests over the past 29 seasons.

ford after serving as a graduate assistant for one year under Oliver Purnell at Radford University. A 1986 graduate of Emory & Henry College, he was a four-year letterman in basketball for coach Bob Johnson and the team captain his junior and senior seasons. He credits Johnson

A native of Radford, Va., Young came to Wof-

junior and senior seasons. He credits Johnson for having a major influence on his playing and coaching careers.

Upon his graduation, Young became a full-time assistant coach for two years at Emory & Henry before moving on to Radford. Another mentor in his coaching philosophies is Fletcher Arritt, longtime coach of Fork Union (Va.) Military Academy. Young played one season for him before attending Emory and Henry. In the summer of 2015, Young was inducted into the Emory & Henry College Sports Hall of Fame, as well as the Radford High School Hall of Fame. Young and his wife, Margaret, were married on Aug. 13, 1994 in her hometown of Camden, S.C. She is a 1992 Wofford graduate and a partner with PricewaterhouseCoopers LLP. The couple has a daughter, Cooper, and a son, Davis.

YEAR	SCHOOL	RECORD	SoCon	SoCon Finish	SoCon Tourney	POSTSEASON
2002-03	Wofford	14-15	8-8	T-3rd (South)	Quarterfinals	
2003-04	Wofford	9-20	4-12	5th (South)	Quarterfinals	
2004-05	Wofford	14-14	7-9	5th (South)	First Round	
2005-06	Wofford	11-18	6-9	5th (South)	First Round	
2006-07	Wofford	10-20	5-13	5th (South)	First Round	
2007-08	Wofford	16-16	8-12	4th (South)	Quarterfinals	
2008-09	Wofford	16-14	12-8	4th (South)	First Round	
2009-10	Wofford	26-9	15-3	1st (South)	Champion	NCAA
2010-11	Wofford	21-13	14-4	T-1st (South)	Champion	NCAA
2011-12	Wofford	19-14	12-6	T-2nd (South)	Quarterfinals	CBI
2012-13	Wofford	13-19	7-11	T-3rd (South)	First Round	
2013-14	Wofford	20-13	11-5	T-3rd	Champion	NCAA
2014-15	Wofford	28-7	16-2	1st	Champion	NCAA
2015-16	Wofford	15-17	11-7	T-3rd	First Round	
2016-17	Wofford	16-17	10-8	T-4th	Semifinals	
2017-18	Wofford	21-13	11-7	T-4th	Semifinals	CIT
2018-19	Wofford	29-4	18-0	1st	Champion	NCAA
CAREER TOTAL:	298-243	(551)	SoCon Total:	175-124 (.	585)	

## **WOFFORD QUICK FACTS**

GENERAL INFORMATION	
Location	Spartanburg, S.C.
Founded	1854
Enrollment	1,650
President	Dr. Nayef Samhat
Athletics Director	Richard Johnson
Nickname	Terriers
Colors	Black & Old Gold
Conference	Southern Conference
BASKETBALL HISTORY	
First Season	1921-22
NCAA Tournament Appearances	4
Last NCAA Appearances	2014-15
COACHING STAFF	
Head Coach (Year)	Mike Young (17)
Alma Mater	Emory & Henry, 1986
Record at Wofford	269-239 (.529)
Associate Head Coach (Year)	Jay McAuley (2)
Assistant Coach (Year)	Kevin Giltner (6)
Assistant Coach (Year)	Will Murphy (1)
2017-18 REVIEW	
Overall Record	21-13
Conference Record (Finish)	11-7, T4th
SoCon Tournament	Semfinals, L to UNCG
Postseason	L, Central Michigan
2018-19 PREVIEW	
Starters Returning/Lost	4/1
Letterwinners Returning/Lost	6/3
Returning Redshirts	1
Newcomers6	(5 Freshmen, 1 Redshirt)
MEDIA RELATIONS	
Associate AD/Athletics Communic	cationsBrent Williamson
Asst. Communications Director (N	IBB)Phil Marcello
E-mail	Marcellopr@wofford.edu
Office Phone	864-597-4092
	429 North Church St.

.....Spartanburg, S.C. 29303

# **ROSTER BREAKDOWN**



Roster by Position
--------------------

Position	Name
Guards (9)	Isaiah Bigelow
	Drew Cottrell
	Tray Hollowell
	Nathan Hoover
	Ryan Larson
	Fletcher Magee
	Storm Murphy
	Trevor Stumpe
	Donovan Theme-Love
Forwards (5)	Keve Aluma
	Chevez Goodwin
	Cameron Jackson
	Messiah Jones
	Alex Michael
	Michael Manning Jr.
	Matthew Pegram
	O

## Terriers by State

Georgia	1
Tennessee	
South Carolina	2
Florida	
Illinois	2
Kentucky	
Maryland	
Minnessota	
North Carolina	2
Rhode Island	
Virginia	
Wisconsin	

## Roster by Class

<u>Class</u> Name
Seniors (3) Cameron Jackson
Fletcher Magee
Matthew Pegram
Juniors (3)Nathan Hoover
Trevor Stumpe
Donovan Theme-Love
Sophomore (5) Keve Aluma
Chevez Goodwin
Tray Hollowell
Michael Manning Jr.
Storm Murphy
Freshman (5) Isaiah Bigelow
Ryan Larson
Alex Michael
Drew Cottrell
Messiah Jones

## STATISTICAL COMPARISON









			®	
#7 WOFFO	RD #	10 SETON HALL	#2 KENTUCKY	<b>#15 ABILENE CHRISTIAN</b>
Average	Category	Average	Average	Average
83.0	Points Per Game	75.0	76.7	74.5
+17.4	Scoring Margin	+2.6	+11.3	+11.4
49.3	Field Goal %	44.2	47.8	47.4
364-874	3 Point FG-ATT	835-1890	878-1835	246-637
41.6	3 Point %	32.5	36.4	38.6
381-545	Free Throws-ATT	474-671	199-574	452-632
.699	Free Throw %	70.6	74.0	71.5
35.5	Rebounds Per Game	35.8	38.4	33.1
+6.5	Rebound Margin	-0.1	+9.0	+1.7
15.4	Assists Per Game	13.6	13.8	15.6
10.9	Turnovers Per Game	12.5	12.6	12.0
+3.0	Turnover Margin	+1.6	-0.1	1.3
6.9	Steals Per Game	7.0	6.0	8.7
3.0	Blocks Per Game	3.9	5.1	2.7

## **SCOUTING THE OPPONENT(s)**

## STRENGTHS OF SETON HALL

- » The Pirates went 20-13 overall this season, going 9-9 in the Big East. Seton Hall has won four of its last five games, knocking off sixth-seeded Georgetown and second-seeded Marquette before falling to Villanova in the Big East Championship game 74-72 on Saturday.
- » Creating turnovers is one faced of the game the Pirates pride themselves on, creating 12.1 turnovers per game. Seton Hall forces 14.2 turnovers a game and 7.0 steals per game.

## POWERED BY POWELL

- » Junior guard Myles Powell is a driving force on both ends of the floor for Seton Hall. Powell ranks 13th in the nation in points per game, scoring just under 23 per contest. Powell averages a team-high 35.9 minutes per game, leading the team in made 3-pointers (103) and steals (67), grabbing the second-most assists (96) and third most rebounds (133).
- » Nationally, Powell ranks 20th in field goals made (242), 25th in total steals (67), 26th in made free throws (170), 27th in made 3-pointers and 35th in steals per game (2.03).
- » Myles Cale (10.3) and Quincy McKnight (9.5) are the team's next two leading scorers, starting all but one game between the two of them.

## NO COMMON FOES

- » Neither Wofford nor Seton Hall played a common opponent this season.
- » In his 17 years as a head coach at Wofford, Mike Young just one current Big East team, falling to Georgetown 74-59 in 2010.

#### 2018-19 Seton Hall Men's Basketball Seton Hall Combined Team Statistics (as of Mar 17, 2019)

									-													
	RECOR					ERA 0-13			11-4			<b>WAY</b> 3-8	•		NEU	TR/	AL_	_				
	CONFE	RENC				9-9			7-2			2-7			0	-0						
	NON-C	ONFE	RENC	Έ		11-4			4-2			1-1			6	-1						
# Player		qp-qs	min	avq	Total fg-fga	fa%	3-Poir 3fq-fqa	nt 3fa%	F-Thro ft-fta	w ft%	off	Rebou def	inds tot	avq	pf	dq	9	to	blk	stl	pts	а
3 POWELL, My		33-33	1186		242-539		103-284		170-201	.846	26	107	133	4.0	75	0	96	98	6	67	757	22
2 CALE, Myles		33-33	997		122-297	.411	53-139	.381	42-64	.656	20	118	138	4.2	67	2	39	42		27	339	10
0 McKNIGHT,		33-32			115-252	.456	18-64	.281	64-101	.634	13	71	84	2.5	98	4	131	84	7	53	312	
1 NZEI. Michae		33-29			119-197	604	0-0	.000	64-93	688	68	106	174	5.3	86	5	33		13	6	302	
3 MAMUKELAS					104-239	.435	27-91	.297	59-96	.615	73	185	258	7.8	85	2	52		41		294	
5 THOMPSON		26-0	278	10.7	50-124	.403	7-29	.241	17-23	.739	25	36	61	2.3	38	0	4	21	13	8	124	
4 RHODEN, Ja		33-0	428		36-106	340	13-57	228	20-33	606	34	50	84	2.5	42	1	11	11	7		105	
2 NELSON, An		33-0		10.6		.333	5-18	.278	16-23	.696	4	28	32	1.0	29	0	61	26	2	11	77	
5 GILL. Roman		26-3	284	10.9	27-47	.574	0-0	.000	5-14	.357	22	50	72	2.8	52	1	1	19	34	7	59	
3 REYNOLDS.		30-1	255	8.5	17-62	274	5-31	161	24-28	857	11	20	31	1.0	36	0	19	9	1	16	63	
BRODIE, Dar		9-1	54	6.0	3-10	300	0-0	.000	2-6	333	3	8	11	1.0	9	0	0	2	2	0	8	
O AVENT, Asia		3-0	6	2.0	0-2	.000	0-0	.000	0-0	.000	0	1	1	0.3	2	0	0	0	0	0	0	
	1	3-0	0	2.0	0-2	.000	0-1	.000	0-0	.000	52	52		0.5	2	U	U	-	U	U	U	
Team							001 211	001	100 000	=00			104		010			14				-
Total		33	6678		863-1959		231-714		483-682	.708	351			35.8		15	447	408				7
Opponents		33	6675		819-1920	.427	257-765	.336	462-625	.739	345	845	1190	36.1	607	12	438	467	146	192	2359	1
EAM STATISTI	CS		HA		OF			_	Date		ppone								Scor			Αı
SCORING				440	235 71				11/06/18		AGNE						W		89-4			165
Points per game Scoring margin				2.5	/1	.5			11/14/18		Nebra						L		57-8			571
FIELD GOALS-A	т		863-1		819-192	20			11/17/18 11/22/18		AINT I						L		64-6 82-7			785 126
Field goal pct				441	.42				11/22/18		Gran Haw		iyon				W		82-1 64-5			208
3 POINT FG-ATT			231-	714	257-76				11/25/18		Mian						w		83-8			158
3-point FG pct				324	.33	86			12/01/18		DUISV						Ë		65-7			350
3-pt FG made p				7.0	7				12/04/18	N	EW H	AMPS	HIRE				W		77-5	7	6	38
FREE THROWS-	ATT		483-		462-62				12/08/18		KEN		Y				Wo		84-8			)24
Free throw pct				708	.73				12/15/18		UTGE						W		72-6			)48
F-Throws made	per game			4.6	14				12/19/18		ACRE		ART				W		90-7			110
REBOUNDS Rebounds per g	amo.			183 15.8	119 36				12/22/18		Mary						W		78-7			255
Rebounding ma				0.2	30	. 1		:	12/29/18 01/02/19		T. JOH Xavie		NY)				W		76-7 80-7			)48 )22
ASSISTS	9""			447	43	88			01/02/19		DePa						L		00- <i>1</i> 74-7			106
Assists per gam	Э			3.5	13				01/00/19		JTLE						W		76-7			764
TURNOVERŠ				408	46	7			01/12/19		Marg						ï.		66-7			118
Turnovers per g	ame		1	2.4	14	.2			01/15/19		Provi						Ĺ		63-7			136
Turnover margir				1.8		-			01/19/19	DI	EPAU	L					L		93-9		9	902
Assist/turnover i	atio			1.1	0			•	01/27/19	at	Villan	ova					L		52-8			344
STEALS				231	19			•	01/30/19		ROVIE		E				W		65-6			785
Steals per game				7.0	5			•	02/02/19		Butle						L		68-7			910
BLOCKS				129 3.9	14 4			•	02/09/19		REIGH						W		63-5			968
Blocks per game ATTENDANCE	:		127		22059			•	02/13/19		EORG		ΝN				W		90-7			782
Home games-A	n/Game		15-8		11-1327			•	02/17/19		Creig						W		81-7			703
Neutral site-Avg			10-0	-	7-1066				02/20/19 02/23/19		AVIER St. Jo		NIVO				L		69-7 70-7			791 352
reductal site-reg	Ourillo				1-1000	, ,			03/02/19		Georg								70-7 71-7			375
Score by Period:	15	st 2nd	d O	T 01	2 Totals				03/06/19		ARQL						Lo W		71-7 73-6			908
Seton Hall	113				5 2440				03/09/19		LLAN		•				w		79-7			311
Opponents		3 121			1 2359				03/14/19		Geor		n				w		73-5			981
									03/15/19		Marq						w		81-7			981
									03/16/19		Villar						Ë		72-7			981

## **SCOUTING THE OPPONENT(s)**

## WOFFORD VS. THE WILDCATS

- » If the Terriers are victorious on Thursday, they will get either No. 2 seed Kentucky Wildcats or No. 15 seed Abilene Christian Wildcats in the second round on Saturday.
- » Kentucky was an impressive 27-6 on the year, going 15-3 in the SEC.
- » Abilene Christian posted the exact same record as Kentucky, going 14-4 in the Southland conference.

## KENTUCKY'S COMMON OPPONENTS

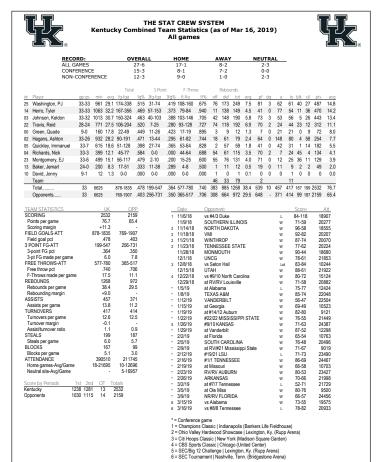
- » Wofford and Kentucky both matched up against six common teams in 2018-19 in: Kansas, Mississippi State, North Carolina, South Carolina, UNCG and VMI.
- » Against Southern Conference opponents, the two teams were a combined 8-0, with Kentucky downing UNCG and VMI once.
- » Against the SEC, Wofford was 1-1 this year, topping South Carolina 81-61 but falling at Mississippi State 98-87.
- » The Wildcats went 3-0 against the Bulldogs and South Carolina this season.
- » Kentucky also picked up wins over North Carolina (80-72) and Kansas (71-63), both of whom downed Wofford in 2018-19.
- » The Wildcats matched up with Seton Hall in December, with the Pirates walking away victorious 84-83.

## THE CORE FOUR

- » Four Kentucky players are scoring more than 11 points per game in 2018-19, led by P.J. Washington's 14.8. Tyler Herro is totaling 14.2 points per game, while Keldon Johnson and Reid Travis check in a 13.4 and 11.1, respectively.
- » Nationally, Kentucky ranks in the top 10 in rebounding margin (5th-9.0), made free throws (7th) and total blocks (9th-167).

### MID-MAJOR'S IN THE DANCE

- » Abilene Christian made some noise in the mid-major world, cracking the College Insider Mid-Major Top 25 on March 11, checking in at No. 25.
- » Like Seton Hall, Abilene Christian and Wofford did not play any common teams this season.
- » Similar to the Pirates, creating turnovers is a recipe to the Wildcats' success this season, ranking 7th in the country with a turnover margin of 4.6 and 12th in total steals (288). Abilene Christian can stroke it from downtown as well, shooting 38.6 percent from beyond the arc.
- » The Wildcats' offense is led by senior forward Jaren Lewis, who has scored 13.5 points per game while grabbing a team-high 6.2 rebounds per contest.
- » Junior guard Payten Ricks is averaging over 11 points per contest while Jaylen Franklin has dished out 163 assists.



ž				А	CU Wild		8-19 AC	ed Te		istics				2019	9)							
	RECORD				0	VERAL	L		ЮМЕ			WAY			NEU							
	ALL GAN					27-6 14-4			13-2 7-2			11-4 7-2				-0 -0						
	NON-CC		NCE			13-2			6-0			4-2				-0						
++	Player	qp-qs	min	avq	Total fg-fga	fa%	3-Poin 3fq-fqa	t 3fa%	F-Thro ft-fta	w ft%	off	Rebou def	inds tot	avo	pf	da	a	to	blk	stl	pts	avo
11	Lewis, Jaren	33-33			171-370	462	13-40	325	97-131	740	75	128	203	6.2	65	0	90	57	20	53	452	13.7
21	Friday, Jalone	23-23			113-239	.473	29-77	.377	46-59	.780	25	82	107	4.7	71	3	22			16	301	13.1
15	Ricks, Payten	33-33			122-286	427	80-196	408	62-74	838	6	87	93	2.8	73	0	65	45	1		386	11.7
00	Franklin, Jaylen	33-33			127-235	.540	8-18	.444	75-125	.600	15	111	126	3.8	87	4	163	69	7	59	337	10.2
13	Maxwell, B.J.	24-19	642	26.8	79-161	.491	34-84	.405	29-34	.853	37	76	113	4.7	64	3	40	20	9	26	221	9.2
15	Farquhar, Hayden	33-4		14.0		.503	32-82	.390	22-34	.647	35	52	87	2.6	70	0	26	24	8	22	216	6.5
32	Pleasant, Joe	33-2	485	14.7	68-123	.553	4-14	.286	51-78	.654	34	53	87	2.6	56	1	9	35	5	10	191	5.8
34	Daniels, Damien	33-5	484	14.7	40-108	.370	15-50	.300	20-24	.833	12	38	50	1.5	44	0	60	30	1	18	115	3.5
14	Lenox, Trey	33-8	500	15.2	25-60	.417	16-36	.444	10-10	1.000	6	34	40	1.2	46	1	22	19	1	14	76	2.3
12	Gayman, Clay	30-1	153	5.1	22-48	.458	8-19	.421	11-18	.611	14	16	30	1.0	12	0	8	17	3	7	63	2.1
34	Kohl, Kolton	30-4	129	4.3	18-36	.500	0-0	.000	23-35	.657	22	25	47	1.6	17	0	5	11	13	4	59	2.0
22	Cobb, Chase	17-0	44	2.6	5-8	.625	3-6	.500	2-4	.500	- 1	3	4	0.2	4	0	0	3	0	2	15	0.9
11	Cameron, Tobias	22-0	82	3.7	7-17	.412	3-11	.273	2-3	.667	7	11	18	0.8	6	0	5	8	0	2	19	0.9
33	Hiepler, Paul	15-0	26	1.7	2-6	.333	1-4	.250	2-3	.667	- 1	2	3	0.2	4	0	- 1	- 1	0	-1	7	0.5
_	Team				880_1858						35	50	85					12				
	Total Opponents	33	6650 6650		723,1681		246-637 187-564		452-632 449-624	.715 720	325 287	749		33.1	619 598	12	516 343	397 548		288 I		74.5 63.1
Po So FIE Fi	ORING bints per game coring margin LD GOALS-ATT eld goal pct		7 +1 880-1	474	206 63 723-168 .43	31			11/06/18 11/09/18 11/15/18 11/22/18 11/23/18	Al at vs at	Denv Elon Pacifi	SAS S er c		IST			W W W		07-1 94-7 67-6 72-5 73-7	3 1 6	1:	500 209 804 100 602
3- 3- FRI	OINT FG-ATT point FG pct pt FG made per game EE THROWS-ATT ee throw pct		452-	386 7.5 632 715	187-56 .33 5 449-62	32 .7 24			11/24/18 11/27/18 12/01/18 12/04/18 12/08/18	H( at C/	OWAF		YNE				W L W		60-4 90-5 62-7 83-6 93-5	3 7 8	11	254 027 044 048 018
REI Rei AS	Throws made per game BOUNDS abounds per game abounding margin SISTS		10 3 +	13.7 093 13.1 -1.7 516	13 103 31 34	36 .4 -			12/15/18 12-21-18 12/29/18 01/02/19 1/5/19	at M Ni at	South CMUF EW OI Sam	RRY RLEA Houst	Missou				W W W L		48-8 70-6 88-4 68-5 68-7	8 0 8 1		169 672 685 525 771
TUI Tu Tu As	ssists per game RNOVERS irnovers per game irnover margin ssist/turnover ratio		1	15.6 397 12.0 -4.6 1.3		.6 .6		*	1/9/19 01/12/19 01/16/19 01/19/19 01/23/19	at Ho No at	DUST DRTH SFA	ON B	APTIS TERN				W W W		73-7 75-7 75-6 78-6 60-6	2 8 9	1 1 3	782 563 169 199 027
St BLO BI AT	EALS eals per game DCKS ocks per game FENDANCE		181	288 8.7 90 2.7 882	2 2714	.6 91 .8 15		:	01/26/19 01/30/19 2/6/19 02/09/19 02/13/19	At at S/	M-Co Lama	r Univ	S CHE				W W W La	2	79-5 78-7 75-6 85-9 64-4	1 4 0	1: 2: 2:	669 301 438 397 313
Ne Sco	ome games-Avg/Game eutral site-Avg/Game re by Periods 1 J Wildcats 114	st_2ni			15-148 3-168 2 Totals 9 2458	50		:	02/16/19 02/23/19 02/27/19 3/2/19 03/05/19	S( at	OUTH A&M- Centr	nate V EAST Corpu al Ark	ERN is Chri	isti			W L W W		68-4 66-7 73-6 67-5 72-5	5 4 5	1:	739 399 191 825 235
		33 106							03/09/18	IN	CARN	IATE	WOR	)			w		81-5 69-6	2	1	501 100

\* - Southland game

# WOFFORD BY THE NUMBERS (National Rankings)

1st

» With the longest winning streak in the nation, takings its last 20 games

1st

» With the longest, roadwinning streak, going 9-0 in its last 9 contests

2nd

» Wofford's ranks in the nation in 3-point field goal percentage, shooting 41.6

2nd

» With a scoring margin of 17.4 through 33 games

4th

» The Terriers' rank in made 3-pointers, knocking down 364 as a team

6th

» Most 3-pointers per game, averaging an even 11.0 11th

» In field goal percentage, shooting 49.3 percent from the floor

12th

» In scoring offense, averaging 83.0 points per game

17th

» With a rebounding margin of +6.5

17th

» With an assistto-turnoverratio of 1.40

39th

» In total assists, dishing out 507 on the season.

## **INDIVIDUALS BY THE NUMBERS (Nationally)**

1st

» Total 3-point field goals made by Fletcher Magee, knocking down 151 thus far

1st

» Magee's rank with an average of 4.58 threes per contest

6th

» Magee's free-throw percentage ranking (90.7)

9th

» Nathan Hoover's 3-point field goal percentage (45.7)

**23rd** 

» Magee's 42.8 percentage from beyond the arc

**24th** 

» Magee's total points this season (677), averaging 20.5 per contest

**33rd** 

» Best field goal percentage in the nation by senior forward Cam Jackson (58.1)

39th

» Magee's points per game average (20.5) **56th** 

 In field goals made by Magee, hitting 214 on the season

## CONFERENCE CONQUERERS

» Finishing the season 18-0, Wofford traveled to Asheville and completed the season sweep of VMI, ETSU and UNCG to earn its fifth Southern Conference Championship in the last 10 seasons, improving to 21-0 against SoCon foes in the 2018-19 campaign.

### Wofford rolls over VMI 99-72, advances to SoCon semifinals

» ASHEVILLE, N.C. – The No. 22 Wofford Terriers dominated eighth-seeded VMI 99-72 on Saturday afternoon, advancing to the Southern Conference semifinals on Sunday.

Nathan Hoover, who scored 14 points in the second half, led the Terriers with 17 points as six players scored in double figures for the first time since December 6, 2016 (UVA Wise). Cameron Jackson, who led the team with eight rebounds, scored 11 while dishing two assists. As a team, Wofford shot 56.3 percent from the floor, dishing out 20 assists while totaling six blocks and six steals.

### Magee, Jackson power Terriers past Bucs

» ASHEVILLE, N.C. – Seniors Fletcher Magee and Cameron Jackson combined for 46 points and 10 rebounds as the No. 22 Wofford Terriers defeated fourth-seeded ETSU 81-72 on Sunday afternoon to advance to the Southern Conference championship Monday night.

With the win, Wofford ties the program record for wins in a season (28), improving to 28-4 overall and matching the 2014-15 team that went 28-7. Magee totaled 26 points, going 10-of-14 from the field and 6-of-7 from 3-point range, while Jackson scored 20 points on 9-of-12 from the floor. As a team, the Terriers shot 59.3 percent from the floor and 55.6 percent from 3-point range, outrebounding the Bucs 36-33 and dishing out 15 assists.

### Hoover's second half lifts Wofford to fifth SoCon Championship

» ASHEVILLE, N.C. – Nathan Hoover scored 20 points in the second half, as the No. 20 Wofford Terriers topped the second-seeded UNCG Spartans 70-58 on Monday night, coming from behind to claim the program's fifth Southern Conference Championship and earning an automatic bid to the 2019 NCAA Tournament.

The SoCon championship is the program's fifth title in 10 seasons and first since 2015. With the win, Wofford improves to 29-4 overall, having won 20-straight contests while setting the program record for wins in a season, eclipsing the 2014-15 squad's 28-7 mark.

Wofford out-rebounded UNCG 35-30 and were 21-of-24 from the free-throw line, hitting 20-of-22 attempts in the second half to take the contest by 12. All 20 of Hoover's points came in the second half while guard Fletcher Magee also finished the game with 20 points, going 8-of-9 from the line and knocking down four 3-pointers. Fellow senior Cameron Jackson totaled 15 points and seven rebounds, keeping Wofford in the game with 13 first-half points.

## PLAYER OF THE YEAR

» Fletcher Magee, who was named the Malcolm U. Pitt Player of the Year last season, is one of only two Terriers to earn the award (Karl Cochran, 2011-12), and is the first two-time winner

in program history. The senior joins Cochran and Noah Dahlman (2009-10) as the only players in Wofford history to be named player of the year by the league's coaches. In conference games, Magee led all scorers with an average of 22.9 points per game in 18 contests, shooting 47.6% from the floor and 46.8% from 3-point range.

## **COACH** OF THE YEAR

- » Mike Young was named Southern Conference Coach of the Year by both the coaches and media. This is the 4th time Young has been voted coach of the year by his contemporaries (09-10, 13-14, 14-15), and 3rd time being named the Anton Foy Coach of the Year (media 09-10, 14-15).
- » Since then, Young has been named the Sporting News National Coach of the Year, a semifinalist for the Werner Ladder Naismith Coach of the Year award and a finalist for both the Jim Phelan and Hugh Durham National Coach of the Year awards as well as a Skip Prosser Man of the Year finalist.

## ALL-CONFERENCE HONORS

» After being named Second Team All-SoCon as a junior, Cameron Jackson garnered All-SoCon First Team honors this season. Jackson ranks fourth in the conference in field goal percentage (56.2) and steals (31), tying for fifth in blocks (21) and third in assist to turnover ratio (1.9). Jackson, who was named SoCon Player of the Month for the month of December, reached double figures in 14-of-18 matchups, recording three double-doubles.

## MAGEE MAKING HISTORY

- » Fletcher Magee was named the U.S. Basketball Writers Association Oscar Robertson National Player of the Week (3/5) after averaging 27 points per game, propelling the Terriers to a perfect 18-0 finish in Southern Conference play.
- » The Orlando, Florida, native shot almost 62 percent from the field (61.9%), going 13-for-21 (58.1%) from 3-point range



as the SoCon's all-time 3-point field goal leader now sits just three 3-pointers shy of breaking Travis Bader's (Oakland) NCAA Division I record for made 3-pointers (504).

» Magee is the <u>active career leader</u> in made 3-point field goals (#2 - Chris Clemons - Campbell) and is 3rd among active players for career free throw (91.1) percentage (#1 - Markus Howard - Marquette, 91.3).

	Career 3-poin	t field goals
Made	Name Name	School/Year
504	Travis Bader	Oakland, '14
502	Fletcher Magee	Wofford, '19
457	J.J. Redick	Duke, '06
450	David Holston	Chicago St., 09
435	Keydren Clark	Saint Peter's, '06
434	Damon Lynn	NJIT, '17
431	Chris Lofton	Tennessee, '08
431	Kevin Foster	Santa Clara, '13
416	Akeem Richmond	East Carolina, '14
414	Stephen Curry	Davidson, '09

## **TERRIERS IN THE TOP 25**

- » After garnering the program's first AP Top 25 ranking (No. 24 Feb. 25), Wofford moved up to No. 20 overall (3/11) and 13 in the NET rankings.
- » The Terriers are the smallest school to be ranked in the AP Top 25 (1,650) since VMI was in the Top 25 in 1977.
- » In addition to being ranked No. 22 in USA Today's Coaches Poll, the Terriers are checking in at No. 20 in the Kenpom rankings and in Andy Katz's (NCAA.com) Power 36.
- » The Terriers are ranked No. 2 in College Insider's Mid-Major Top 25 Poll, and Mid-Major Madness' Top 25.

## WOFFORD'S WINNING WAYS

- » Wofford's 20-game win streak is first all-time in program history, topping the 2009-10 squad that won 13 games in a row before falling to Wisconsin in the NCAA Tournament.
- » As a team, Wofford has grabbed 34.3 rebounds per game and averaged 15.5 assists per game in its last 20 games, hitting a program-record 20 three-pointers against The Citadel (2/2).
- » The Terriers have a +3.2 turnover margin in its last 20 games, averaging 6.5 steals per contest.

## BATTLE OF THE BOARDS

- » Rebounding has been a major key to Wofford's success this season, going 26-1 in games in which it outrebounds its opponents.
- » The Terriers are outrebounding opponents by 6.5 rebounds per contest on the season (17th in D1 as of 3/19) and outrebounded conference foes by an average of 5.5 boards per game.
- » The two-headed attack of Jackson (7.5) and Aluma (6.8) pace the Wofford lineup that averages 35.1 rebounds per game, while Goodwin and Matt Pegram are grabbing 4.5 and 3.8 rebounds per game, respectively.

## **SENIOR SUPERLATIVES**

- » Seniors Fletcher Magee, Cam Jackson and Matt Pegram have combined for 4,409 points, 240 starts and 1,442 rebounds during their time at Wofford.
- » This season, the trio has totaled 1,301 points and 440 rebounds.

## TOP TIER TERRIERS


- » Wofford's starting lineup was ranked the No. 1 offense in terms of points per possession (1.35) when Fletcher Magee, Cameron Jackson, Nathan Hoover, Storm Murphy and Keve Aluma are on the floor together (Stathouseanalytics Jan. 14).
- » Through Sunday, Wofford ranks in the top 20 in the nation in I scoring margin, scoring offense (83.0), 3-point field goal percentage, made 3-pointers in three-pointers per game (11.0).

## TERRIERS IN THE (SOCON) TOURNAMENT

» Wofford has claimed five SoCon championships (2010, 2011, 2014, 2015, 2019), going a perfect 5-0 when reaching the finals. » Wofford has had 24 All-Tournament honors, with active players Magee (Second Team 2016, First Team 2017, MOP 2019), Hoover (Second Team 2018, First Team 2019) and Jackson (Second Team 2018, First Team 2019) totaling six between them.

## THE 1,000-POINT CLUB

- » Fletcher Magee, Cameron Jackson and Nathan Hoover (below) have all scored more than 1,000 career-points in a Terrier uniform, joining Lee Skinner, Spencer Collins, Karl Cochran as the only teammates in Wofford history to accomplish that feat.
- » Redshirt senior Cameron Jackson scored his 1,000th point against Kansas becoming just the 49th player in Terrier history to do so.
- » Against Chattanooga on February 28, Hoover totaled 11 points on 4-for-8 shooting, eclipsing the 1,000-point mark.
- » Currently, Magee sits just 37 points back (2,484) of the Wofford's program record set by George Lyons (2,521 NAIA).
- » Jackson has scored 1,374 points in his career and Hoover has racked up 1,068 career points in his three seasons.



## A DEEP BENCH

- » Wofford consistently plays 11-12 players in each game, seeing freshman Ryan Larson step in for a pair of starts while sophomore's Chevez Goodwin and Tray Hollowell earned more minutes throughout the season.
- » The depth of the Terriers was bolstered by the January return of Trevor Stumpe (10.8 ppg in 2017-18) and February return of Matt Pegram (missed 6 games due to ankle injury).

## **STORM UNDER CONTROL**

- » Sophomore point guard Storm Murphy is the key that makes the car go for Wofford, starting 31 of 33 games.
- » Murphy is the team's assists leader with 103, boasting an impressive assist-to-turnover ratio of 2.58, ranking him 35th in the nation in that category.
- » Murphy hit a pair of game-winners this season, helping the Terriers to their 18-0 SoCon regular season. The sophomore drained a 3-pointer in the last minute to help defeat Furman 59-54 (January 19), and hit a step-back jumper as time expired to top Samford in overtime just five days later (January 24).



## JACK(SON) OF ALL TRADES

» Senior forward Cameron Jackson (above) leads Wofford in rebounding, blocks (34) and steals (51), ranking second behind Murphy in assists, dishing out 90 this season.

3.	Cam Jackson	2014-present	124
2.	James Blair	1979-83	133
1.	Stephon Blanding	1987-90	137
NO.	NAME	YEARS	BLOCKS

- » As a junior, Jackson's 45 blocked shots were the second-most in Terrier history.
- » Jackson is currently 6th all-time at Wofford in career steals with 167.
- » The redshirt senior has played a Wofford record 136 games in his career.

## SENIOR SHARPSHOOTER

- » In 2017-18, Magee knocked down the fifh-most 3-pointers in a season in NCAA history (148).
- » Magee has already surpassed that mark during his senior campaign, draining 151 thus far.

	Most 3-Point Field	d Goals in	a Season
GP	Name	No.	School/Year
36	Stephen Curry	162	Davidson, '09
28	Darrin Fitzgerald	158	Butler, '87
34	Akeem Richmond	155	East Carolina, '14
39	Freddie Banks	152	UNLV, "87
33	Fletcher Magee	151	Wofford, '19
34	Fletcher Magee	148	Wofford, '18
32	David Holston	147	Chicago St., 09
33	Travis Bader	147	Oakland, '14
37	Buddy Hield	147	Oklahoma, '16
37	Randy Rutherford	146	Oklahoma St., '95

## **SUCCESS BREEDS SUCCESS**

» Only four schools since 1970 have won the Southern Conference football and men's basketball championship. Wofford has two of those four.

2018-19 - Wofford

2015-16 - Chattanooga

2009-10 - Wofford

1999-00 - Appalachian State

## A DECADE OF DOMINANCE

- » Since 2010, only six schools have won five or more conference tournament championships.
- 6- New Mexico State Western Athletic
- 5 Iona Metro Atlantic
- 5 Kansas Big 12
- 5 Kentucky Southeastern
- 5 South Dakota State Summit League
- 5 Wofford Southern

## **HOOVER'S HEROICS**

- » Junior guard Nathan Hoover has scored 20 or more points five times this season, lifting the Terriers to wins in all five.
- » The two most notable outbursts were the Memphis native's career-high 30 points at South Carolina (Nov. 26) and 20 second-half points in the SoCon Championship (March 11).

#### **HISTORIC START**

- » Wofford's historic season continues to grow, smashing the 2014-15 team that previously owned the program's best start to a season since joining the Division I ranks, beginning 13-4 (4-0 SoCon) before falling to The Citadel.
- » The Terriers were ranked 13th in the NCAA Evaluation Tool (NET, 3/15), the highest ranking in Wofford history.
- »The 2014-15 squad had the 47th-ranked RPI during its run, previously the highest in the history of the program.
- » Wofford is currently 1 of 6 teams in Division I with 29 or more wins.

#### LOU HENSON WATCH LIST

- » After being named to the 2018-19 Lou Henson Watch list in November, senior duo of Magee and Cameron Jackson were both named to the updated, Mid-Season Watch List on January 9.
- » The Lou Henson Award is given to the nation's top mid-major player in Division I college basketball.
- » Magee was a member of the 2017-18 Lou Henson All- America Team.
- » Magee is the SoCon's <u>active career leader</u> in points, points per game, 3PFG, 3PFG% and free throw %, while Jackson is the active FG% leader.

#### MIKE YOUNG COACHING TREE

Mike Boynton Head coach, Oklahoma State Dustin Kerns Head coach, Presbyterian Mark Prosser Head coach, WCU Jimmy Allen Head coach, Army West Point Bobby Perez '18 Assistant, Emory and Henry Tim Johnson '11 Assistant, James Madison Kevin Giltner '12 Assistant, Wofford Drew Gibson '08 Assistant, Augusta Shane Nichols '08 Assistant, Murray State Darris Nichols Assistant, Florida Paul Harrison Assistant, Bucknell Head coach, Dickinson State Josh Vaughan Matt Allen '94 Head Women's Coach, Wilson

### **UNDEFEATED SOCON SEASONS SINCE 1946**

1947-48 – North Carolina State 12-0

1953-54 – George Washington 10-0

1956-57 – West Virginia 12-0

1957-58 – West Virginia 12-0

1998-99 - College of Charleston 16-0

2004-05 - Davidson 16-0

2007-08 – Davidson 20-0

2018-19 – Wofford 18-0

#### A BANNER WEEK

- » Fletcher Magee was named the So-Con's Player of the Week after averaging 31 points in two victories for the Terriers (2/12).
- » Magee scored a season-high 32 points against ETSU on Thursday, totaling 11 of the team's 14 points in overtime while knocking down eight threes, grabbing two rebounds and one steal as the Terriers topped the Bucs 78-76.
- » Magee followed up that performance with a 30-point night against Western Carolina on Saturday, going 11-for-15 from the floor and 8-for-11 from 3-point range en route to passing J.J. Redick to move into second all-time with 460 career 3-pointers (NCAA DI).
- » Magee also moved into 10th place all-time in the SoCon for career scoring, totaling 2,306 points in his four seasons.

#### **STRENGTH OF SCHEDULE**

- » Wofford ran the gauntlet of non-conference play finishing 8-4 overall, with all four losses being to teams that have been ranked in the AP Top 25 in North Carolina (5), Kansas (15), Mississippi State and Oklahoma.
- » The NCAA Evaluation Tool, or NET, which replaced the RPI (Ratings Percentage Index), takes into account strength of schedule, location of games, game results, efficiency and more.

### **HOOVER'S HISTORIC NIGHT**

- » Scoring 11 points against Chattanooga (2/28), junior guard Nathan Hoover eclipsed the 1,000-career point mark at Wofford.
- » A native of Memphis, Tennessee, Hoover became the 50th Terrier in the history of the program to score 1,000 or more points, joining teammates Cameron Jackson and Fletcher Magee.
- » The trio joins Lee Skinner, Spencer Collins and Karl Cochran as the only teammates to have scored 1,000 or more points.

#### STEP ASIDE, STEPHEN

- » Magee was named AP All-American » In the 78-74 win over Mercer (Jan. 5), Magee hit five threes, moving into first place alltime in Southern Conference history for career 3-pointers, passing for Davidson and current Golden State Warrior Stephen Curry (414).
- » Magee eclipsed Curry's mark in 43 less attempts (961 vs. 1,004) and at a higher percentage (43.2 vs. 41.2).
- » Scoring 24 against The Citadel and 20 against Mercer, Magee was named the College Sports Madness Mid-Major Southern Conference Player of the Week (January 7), shooting 48 percent from the field (11-for-23).

#### JUMP SHOT JANUARY

- » Magee was named the SoCon's Player of the Month for the month of January, averaging 21.5 points in Wofford's perfect 8-0 month.
- » Magee, who shot 41.1 percent beyond the arc, drained 37 three-pointers, hitting five or more threes in 5-of-8 games, including seven in a season-high 31-point effort to help lift Wofford past Samford in overtime (Jan. 24).
- » The Orlando, Florida, native shot 44.4 percent from the floor, going 25-of-27 from the free-throw line (92.6%).
- » Magee was named College Sports Madness' SoCon Player of the Week for the second time this month on January 28, averaging after scoring 31 and 24 points, respectively, in wins over Samford and Chattanooga.

#### **MOVING ON UP**

- » Fletcher Magee's 2,484 points ranks him 5th among active players (NCAA DI).
- » Magee moved up to second place on Wofford's career scoring list after scoring 32 points at ETSU (2/7) and is the program's all-time leader in points in the Division I era.
- » Magee scored the 2,000th point of his career against Coastal Carolina (12/9), becoming the sixth Terrier to accomplish such a feat.
- » Magee holds the Wofford record for points in a season (751), career 3-pointers and career 3-point percentage (45.1) entering 2018-19.

#### A DOMINANT DECEMBER

- » Wofford senior Cameron Jackson was named the Southern Conference Athlete of the Month after leading Wofford to a 5-2 record in the month of December.
- » The Winchester, Virginia, native averaged 17.1 points per game and 7.9 rebounds per game in just 21.2 minutes per contest.
- » Jackson scored double figures in every game, totaling 20 or more points three times, including a season-high 24 points against Coastal Carolina.
- » For the month, Jackson shot 59 percent from the field (46-for-78), going 3-for-5 from 3-point range.

#### **CAREER NIGHTS**

- » Keve Aluma recorded the first double-double of his career against Samford (Jan. 24), grabbing a career-high 12 rebounds.
- » Aluma matched his career-high of 14 points on against The Citadel (Jan. 3), while Tray Hollowell posted a career-high 14 points earlier in the season against UNC Asheville (Dec. 15).
- » Chevez Goodwin had the best night of his career against Kentucky Christian, scoring 16 points and grabbing 13.
- » The Terriers have had some other big individual games recently, led by Nathan Hoover's 30-point outburst at South Carolina (Nov. 26). The junior guard smashed his previous career high of 23 points and five threes, draining nine in the win.

### FROM DISTANCE

- » In 2018-19, Magee, Hoover (84 3PFG), Murphy (47) and Hollowell (41) have all served as threats from downtown, opening up the inside for Jackson and company.
- » Entering the weekend, Fletcher Magee and Chloe Wanink (Wofford women's basketball) lead the nation for active career 3-pointers for two players from the same school with 649.
- » Led by Magee, Wofford ranked 14th in the nation in made 3-pointers last season, going 357-845.
- » Magee's148 three-pointers as a junior were the most in Wofford history and the fifthmost all-time in NCAA Division I history.
- » Magee's 139 threes this season are tied for 16th-most in a single season.

#### YOUNG'S SIGNATURE MOMENTS

- » Young's 294 wins at a SoCon school are second only to Davidson's Bob McKillop (447) and pace the rest of the current league's coaches, as Mercer's Bob Hoffman ranks second with 204 wins.
- » Head coach Mike Young added another signature win on November 26, defeating South Carolina 81-61 on the road. The win was Young's second over the Gamecocks and first since 2009.
- » Young has guided Wofford to four NCAA Tournaments 2010, 2011, 2014, 2015.
- » Young was named the Hugh Durham National Coach of the Year in 2009-2010 and the SoCon Coach of the Year 2009-10, 2013-14 and 2014-15.
- » Wofford hosted the ACC's Georgia Tech last season, defeating the Yellow Jackets 63-60 after a Fletcher Magee 3-pointer game the Terriers a lead with seconds left, lifting Wofford to victory.

#### **PRESEASON ACCOLADES**

- » Senior guard Fletcher Magee was named the SoCon's Preseason Player of the Year. Magee was named the media's player of the year in 2017-18 after being named SoCon Player of the Month three times.
- » Big man Cameron Jackson joins Magee on the preseason All-SoCon team. Jackson was named All-SoCon Second Team as a junior.
- » As a team, Wofford was selected to finish second behind reigning-champion UNCG in both the coaches' and media polls.
- » In addition to being named preseason player of the year for the SoCon, Magee was named to the 2018-19 Jerry West Watch List which honors the top shooting guard in Division I men's basketball. Magee was a finalist for the award as a junior.
- » Magee was named the "Best Shooter in College Basketball," by college hoops insider Jeff Goodman (Oct. 18).

#### 2,000 POINT CLUB

- » Magee scored the 2,000th point of his career against Coastal Carolina (12/9), becoming the sixth Terrier to accomplish such a feat.
- » Against UNC Asheville, Magee moved into fifth place all-time in Wofford scoring history, totaling 2,014 points, passing Noah Dahlman.

#### 2017-18 Superlatives

- » Magee was named AP All-American Honorable Mention in 2017-18 as well as being named to the Lou Henson All America Team as a junior.
- » After Wofford's upset win at North Carolina last season, Cameron Jackson was named the Lute Olson National Player of the Week after scoring 18 points, pulling down nine rebounds and blocking a career-high six shots.
- » Jackson and guard Nathan Hoover were named the SoCon Tournament Second-Team after leading Wofford to the semifinals.
- » Point guard Storm Murphy was named to the Southern Conference's All-Freshman team after leading Wofford with 4.0 assists per game last season.

#### YOUNG'S ALUMNI

- » At Wofford, Young has coached 21 allconference players, including reigning SoCon Media Player of the Year in Fletcher Magee.
- » Current Assistant Kevin Giltner played for coach Young and was a part of the 2010 and 2011 SoCon Championship teams.

### **FACES FROM DIFFERENT PLACES**

- » Wofford's 16 players on the roster are from 12 different states.
- » Matthew Pegram (Mt. Pleasant, S.C.) and transfer Chevez Goodwin (Blythewood, S.C.) are the only Terriers from the state of South Carolina.
- » Thirteen different Terriers have scored this year for Wofford.
- » Ryan Larson has stepped in nicely during his freshman campaign, starting two games and averaging 16 minutes a game off of the bench.
- » Seven of Larson's 17 field goals have been 3-pointers.

### JERRY RICHARDSON INDOOR STADIUM

- » Wofford opened the Jerry Richardson Indoor Stadium on Friday, Nov. 10 2017, welcoming the Final Four participant South Carolina Gamecocks. South Carolina emerged victorious, 73-52.
- » The Terriers rebounded just two days later, downing Washington & Lee 103-66, to pick up the program's first win in the arena.
- » The arena was privately funded by Wofford alumnus, Jerry Richardson, owner of the Carolina Panthers. Richardson and Wofford share a special relationship and this building is Richardson's third on campus. The Panthers host training camp at Wofford every summer.

## 2018-19 COMBINED STATS

## **Wofford Basketball** Wofford Combined Team Statistics (as of Mar 14, 2019) All games

HOME

AWAY

**NEUTRAL** 

**OVERALL** 

**RECORD:** 

	RECO					ERA	<u>LL</u>		OME			WAY			NEU.		AL_	_				
	ALL GA		_			29-4			15-1			11-3				-0						
	CONFE NON-C			`F		18-0 11-4			9-0 6-1			9-0 2-3				-0 -0						
	NON-C	JOINI L	ILINC	·L		11-4			0-1			2-5			J	U						
					Total		3-Poir	nt	F-Thro	W		Rebou	ınds									
##	Player	gp-gs	min	avg	fg-fga	fg%	3fg-fga	3fg%	ft-fta	ft%	off	def	tot	avg	pf	dq	а	to	blk	stl	pts	avg
03	Fletcher Magee	33-33	1030	31.2	214-482		151-353	.428	98-108	.907	13	74	87	2.6	45	0	54	46	3	25	677	20.5
33	Cameron Jackson	33-33	764	23.2	190-327	.581	7-18	.389	95-155	.613	87	161	248	7.5	93	1	90	69	34	51	482	14.6
10	Nathan Hoover	33-33	932	28.2	142-315	.451	84-184	.457	70-78	.897	9	72	81	2.5	46	0	35	23	1	21	438	13.3
05	Storm Murphy	32-31			91-179	.508	47-97	.485	27-32	.844	4	51	55	1.7	55	0	103	40	1		256	8.0
24	Keve Aluma	33-32	864	26.2	90-134	.672	0-1	.000	47-85	.553	84	140	224	6.8	74	3	32	34	28	23	227	6.9
21	Tray Hollowell	33-0	419	12.7	63-153	.412	41-99	.414	2-5	.400	11	45	56	1.7	23	0	38	25	0	19	169	5.1
50	Matt Pegram	28-1	389	13.9	64-129	.496	7-29	.241	7-11	.636	29	76	105	3.8	67	2	24	19	14	6	142	5.1
01	Chevez Goodwin	33-0				.578	0-0	.000	11-34	.324	72	75	147	4.5	70	3	8	23	11	8	145	4.4
11	Ryan Larson	33-2	483	14.6	39-86	.453	13-40	.325	15-19	.789	5	38	43	1.3	33	0	77	42	0	28	106	3.2
15	Stumpe, Trevor	8-0	99	12.4	8-24	.333	2-12	.167	2-4	.500	4	5	9	1.1	16	0	8	4	2	3	20	2.5
31	Donovan Theme-Love	28-0	252	9.0	17-47	.362	11-33	.333	5-7	.714	3	37	40	1.4	20	0	32	12	0	14	50	1.8
02	Michael Manning Jr.	16-0	61	3.8	7-14	.500	0-0	.000	2-6	.333	4	8	12	0.8	4	0	2	0	4	1	16	1.0
12	Alex Michael	13-0	37	2.8	4-6	.667	0-1	.000	0-0	.000	1	4	5	0.4	3	0	2	2	0	4	8	0.6
14	Drew Cottrell	14-0	53	3.8	1-10	.100	1-7	.143	0-1	.000	0	5	5	0.4	9	0	2	4	1	1	3	0.2
_	Team										24	29	53					16				
	Total	33	6651		997-2022		364-874		381-545	.699	350			35.5	558	9	507	359			2739	83.0
	Opponents	33	6647		772-1810	.427	236-733	.322	385-550	.700	253	703	956	29.0	512	-	376	459	84	180	2165	65.6
	A.A. O.T. A.T. O.T. O.O.			·0.5	0.5														_			
	AM STATISTICS ORING			/OF <b>739</b>	OF <b>21</b> 6			_	Date		ppone		01.11.1						Sco			Att.
	oints per game			739 33.0	65				11/06/18 11/10/18		ORTH : High		OLINA	١			L		67-7 68-6			400 342
_	coring margin			17.4	00	-			11/13/18		ARVE						W		94-3			412
	ELD ĞOALS-ATT		997-2		772-181	10			11/18/18		Oklah						L		64-7			432
	eld goal pct			493	.42				11/21/18	С	OPPIN	NST.					W		99-6			480
	OINT FG-ATT		364-		236-73				11/23/18		ARS I						W		97-4			435
	point FG pct pt FG made per game			416 I1.0	.32	.2			11/26/18		South	n Caro	lina				W		81-6			561
	EE THROWS-ATT		381-		385-55			*	12/01/18 12/04/18		TSU :Kans	00					W L		79-6 47-7			014 300
	ree throw pct			699	.70				12/04/18		Y. CHI		AN				W		112-			406
F-	Throws made per game		1	11.5	11	.7			12/09/18		OAST						W		82-7			473
	BOUNDS			170	95				12/15/18	U	NC AS	SHEVI	LLE				W		92-4			555
	ebounds per game			35.5	29	.0			12/19/18		Missi						L		87-9			443
	ebounding margin SISTS			-6.5 507	37	- 76		*	12/29/18 01/03/19		: West						W		74-5 112-			043 400
	ssists per game			15.4	11			*	01/05/19		ERCE	_	L				W		1 12- 78-7			400 681
	RNOVERS			359	45			*	1/10/19		UNC		nsboro	)			W		72-4			974
T	urnovers per game			10.9	13	.9		*	01/12/19		VMI						W		90-7			700
	urnover margin			-3.0		-		*	01/19/19		URMA						W		59-5			400
	ssist/turnover ratio EALS			1.4 227	0 18	.8		*	01/24/19		AMFO						Wo		07-1			010
	teals per game			6.9		.5		*	01/26/19 01/31/19		HATT. Merce		)GA				W		80-6 76-6			400 517
	OCKS			99		34		*	02/02/19		The C		ı				W		99-6			224
	locks per game			3.0		.5		*	2/7/19		ETSL		•				Wo		78-7			911
ΑT	TENDANCE			880	7091			*	02/09/19	W	/ESTE	RN C	ARO.				W		83-5			400
	ome games-Avg/Game		16-2	368	14-460			*	02/14/19	V	MI			_			W		95-8			014
N	eutral site-Avg/Game			-	3-213	33		*	02/16/19		NC G		SBOR	O			W		80-5			400
Scr	ore by Periods 1	st 2n	d O	Τ Τα	otals			*	02/23/19		Furm		10				W		72-6			508
		16 139			2739			*	02/28/19 3/2/19		Chatt Samf		ja				W		80-5 85-6			909 655
		95 114			2165				03/09/19		Sann SVMI	oiu					W		99-7		'	000
• •									03/10/19		ETSI	J					W		81-7			Ö
									03/11/19		UNC		nsboro	)			W		70-5		6	400
									01													
								^ -	Conferen	ce gam	ie											

<sup>2019</sup> NCAA MEN'S BASKETBALL TOURNAMENT - WOFFORD BASKETBALL

# WOFFORD'S RECORD WHEN...

OVERALL	CONF. 21-0	OVR. 29-4
Leading at halftime	17-0	26-2
Trailing at halftime	3-0	2-2
Tied at halftime		
Shoot higher FG Pct. than opp. Shoot lower/equal FG Pct. Shoot 40 pct. or higher Shoot lower than 40 pct. Opp. shoot 40 pct. or higher Opp. shoot lower than 40 pct.	19-0 2-0 18-0 3-0 10-0 11-0	22-0 7-4 29-0 0-4 14-4 15-0
Shoot higher 3FG Pct. than opp. Shoot lower/equal 3FG Pct. Shoot 30 pct. 3FG or higher Shoot lower 3FG than 30 pct. Opp. shoot 30 pct. 3FG or higher Opp. shoot lower 3FG than 30 pct.	15-0 6-0 18-0 2-0 13-0 8-0	22-1 7-3 25-1 3-2 19-4 10-0
Score fewer than 60 points	1-0	1-1
Score 60-69 points		1-2
Score 70-79 points	8-0	8-0
Scored 80-plus points	12-0	19-1
Games decided by 1-5 points	4-0	4-0
Games decided by 6-10 points	3-0	4-0
Games decided by 11-20 points	6-0	8-3
Games decided by 20+ points	8-0	13-1
Opp. Score fewer than 60 points	7-0	11-0
Opp. Score 60-69 points	6-0	9-0
Opp. Score 70-79 points	5-0	6-3
Opp. Scored 80-plus points	3-0	3-1
Overtime games	2-0	2-0
More rebounds than opp.	18-0	26-1
Fewer/equal rebounds	3-0	3-3
40 or more rebounds	4-0	6-1
Less than 40 rebounds	17-0	23-3
Fewer turnovers than opp.	12-0	19-1
More/equal turnovers	9-0	10-3
More pts in paint than opp.	9-0	16-1
Fewer/equal pts in paint	12-0	13-3
More 2nd-chance pts than opp.	17-0	25-1
Fewer/equal 2nd-chance pts	4-0	4-3
More bench pts than opp.	10-0	15-0
Fewer/equal bench pts	11-0	14-4
Playing in November Playing in December Playing in January Playing in February Playing in March	2-0 8-0 7-0 4-0	5-2 5-2 8-0 7-0 4-0
Monday Games Tuesday Games Wednesday Games Thursday Games Friday Games Saturday Games Sunday Games	  6-0  13-0	1-0 1-2 1-1 6-0 1-0 15-0 2-1
Home	9-0	15-1
Away	9-0	11-3
Neutral	3-0	3-0

# **STARTING LINEUPS**

	1	2	3	4	5	RECORD
<b>»</b>	Murphy	Magee	Hoover	Aluma	Jackson	26-4
<b>»</b>	Larson	Magee	Hoover	Aluma	Jackson	2-0
<b>»</b>	Murphy	Magee	Hoover	Pegram	Jackson	1-0

# 2019 Postseaton/Last 5 games

			Wo	ffor	d Con	nbin			l Bask Statis			of I	Mar	14,	20	19)	)					
	RECO	RD:			0\	/ERAI	LL	н	оме		A	NAY			NEU	TRA	ıL.					
	ALL GOODE CONFE	RENC		Œ		3-0 0-0 3-0			0-0 0-0 0-0			0-0 0-0 0-0			0	-0 -0 -0		-				
					Tota		3-Poi	int	F-Thro	W		Rebou	ınds									
++	Player	gp-gs	min	avg	fg-fga	fg%	3fg-fga	3fg%	ft-fta	ft%	off	def	tot	avg	pf	dq	а			stl	pts	а
03	Fletcher Magee	3-3	92	30.7	18-40	.450	12-28	.429	9-12	.750	0	6	6	2.0	3	0	5	4	0	2	57	19
10	Nathan Hoover	3-3		31.3	14-29	.483	9-17	.529	10-11	.909	1	10	-11	3.7	3	0	2	2	0	3	47	15
33	Cameron Jackson	3-3		23.0	19-29	.655	0-0	.000	8-15	.533	6	16	22	7.3	9	0	11	10	1	3	46	15
01	Chevez Goodwin	3-0			12-13	.923	0-0	.000	0-2	.000	6	5	-11	3.7	6	0	0	- 1	2	1	24	8
05	Storm Murphy	3-3		29.0	7-16	.438	5-10	.500	5-6	.833	0	7	7	2.3	7	0	11	5	0	2	24	8
24	Keve Aluma	3-3		25.7	10-12	.833	0-0	.000	2-6	.333	3	15	18	6.0	6	0	2	6	6	3	22	7
15	Stumpe, Trevor	1-0		10.0	3-4	.750	0-1	.000	0-0	.000	1	0	- 1	1.0	3	0	1	0	0	0	6	6
21	Tray Hollowell	3-0	24	8.0	3-6	.500	2-3	.667	0-0	.000	0	- 1	- 1	0.3	4	0	4	2	0	2	8	2
50	Matt Pegram	3-0		10.3	3-10	.300	0-5	.000	1-2	.500	2	9	11	3.7	5	0	2	- 1	1	0	7	2
02	Michael Manning Jr.	1-0		3.0	1-2	.500	0-0	.000	0-0	.000	0	0	0	0.0	0	0	0	0	0	0	2	2
31	Donovan Theme-Love	3-0		10.0	2-6	.333	1-4	.250	0-0	.000	0	7	7	2.3	4	0	0	3	0	1	5	_ 1
11	Ryan Larson	3-0		10.3	1-4	.250	0-2	.000	0-0	.000	0	5	5	1.7	- 1	0	4	4	0	2	2	0
12	Michael, Alex	1-0	2	2.0	0-0	.000	0-0	.000	0-0	.000	1	- 1	2	2.0	1	0	1	0	0	0	0	C
14	Cottrell,Drew	1-0	2	2.0	0-2	.000	0-2	.000	0-0	.000	0	0	0	0.0	- 1	0	0	0	0	0	0	0
	Team										6	7	13					4				
	Total	3	600		93-173	.538	29-72	.403	35-54	.648	26	89	115	38.3	53	0	43	42	10	19	250	83
SC	AM STATISTICS ORING bints per game coring margin		8	250 33.3 16.0	2 67	02			Date 03/09/19 03/10/19 03/11/19	VS VS	VMI ETSU	,	nsboro				W	9	99-72 31-72 70-58			Att. 0 0 400
F	ELD GOALS-ATT ield goal pct			538		00			Conference			01001	100010									
3	POINT FG-ATT -point FG pct		- 7	1-72 403		92																
FR	-pt FG made per game EE THROWS-ATT ree throw pct		35	9.7 i-54 648	41-																	
	ree trirow pct -Throws made per game			11.7	13																	
	BOUNDS			115		94																
	ebounds per game			8.3	31	1.3																
R	ebounding margin		+	7.0		-																
	SISTS			43		33																
	ssists per game IRNOVERS		1	4.3	11	1.0 37																
	urnovers per game		1	42		2.3																
	urnover margin			-1.7	1.2	-																
Α	ssist/turnover ratio			1.0	(	).9																
	EALS			19		23																
	teals per game			6.3	7	7.7																
	OCKS			10		8																
ΔT	locks per game TENDANCE			3.3	64																	
A1	ome games-Avg/Game leutral site-Avg/Game			0-0		1-0																
N Sc	ore by Periods 1	st 2n		tals																		
So:	ore by Periods 1	st 2nd 12 13 98 10	8	tals 250 202																		

			Woff	ord Cor	nbin						of I	Mar	14,	20:	19)	)					
				01	/ERA	LL				A	WAY	,		NEU.	TRA	\L	_				
	CO	NFERENC			5-0 2-0 3-0			0-0			2-0			ō	-0						
Ħ																а					
															-						
											-				-				-		
																- "					
													100								
						0 0															
14		3-0	о.	2.0 0-2	.000	U-2	.000	0-0	.000				0.0	3	U	U		U	U	U	U
-		-	1000	450.007	F40	£4.407	405	F7 00	007				27.4	00	^	74		45	24	445	00
															U						
FR FF FF RE RI AS AS AS STU TU TU TU AS STU SU	eld goal pct VOINT F6-ATT point FG pct pt FG made per gare ET HROWS-ATT ree throw pct -Throws made per g BOUNDS SISTS SisTS sists per game ebounding margin SisTS Turnover per game emover per game emover per game emover per game emover margin sistelturnover ratio EALS teals per game OCKS		.51: 54-12 .42: 10: 57-8 .688 11: 18: 37: +4: 7: 14: 15: 11: +1: 1: 3: 6: 6: 11:	22	01 221 115 5.2 885 606 8.0 664 8.8 - - 552 0.4 664 8.8 - - 0.0 8.0 8.0 9.0 9.0 9.0 9.0 9.0 9.0 9.0 9.0 9.0 9			03/11/19	VS	UNC		nsboro								6	
Hi No Vo	TENDANCE ome games-Avg/Ga eutral site-Avg/Gam ore by Periods fford	1st 2n 184 23	0- d Total	0 109 0 2-22 - 3-21	64 82																

## **SOCON STATION**

## **ALL-CONFERENCE HONORS**



<u>Player of the Year</u> Fletcher Magee, Sr., G, Wofford

Freshman of the Year

Kevin Easley, G, Chattanooga

**Defensive Player of the Year** 

Isaiah Miller, So., G, UNCG

Coach of the Year Mike Young, Wofford

First team

Matt Rafferty, Furman Francis Alonso, UNCG Isaiah Miller, UNCG Cameron Jackson, Wofford

Fletcher Magee, Wofford

**Second team** 

Lew Stallworth, The Citadel Jeromy Rodriguez, ETSU Ross Cummings, Mercer Josh Sharkey, Samford Bubba Parham, VMI

Third team

Patrick Good, ETSU Bo Hodges, ETSU Jordan Lyons, Furman Kevin Easley, Chattanooga Carlos Dotson, Western Carolina

All-freshman team

Daivien Williamson, ETSU Noah Gurley, Furman Robert Allen, Samford Kevin Easley, Chattanooga Kameron Gibson, Western Carolina **SoCon Sports Media Association (SCSMA)** 

Malcolm U. Pitt Player of the Year Fletcher Magee, Sr., G, Wofford

Freshman of the Year

Kevin Easley, G, Chattanooga

Anton Foy Coach of the Year Mike Young, Wofford

First team

Jeromy Rodriguez, ETSU Matt Rafferty, Furman Francis Alonso, UNCG Cameron Jackson, Wofford Fletcher Magee, Wofford

**Second team** 

Lew Stallworth, The Citadel Ross Cummings, Mercer Isaiah Miller, UNCG Josh Sharkey, Samford Bubba Parham, VMI

**Third team** 

Zane Najdawi, The Citadel Bo Hodges, ETSU Jordan Lyons, Furman James Dickey, UNCG Carlos Dotson, Western Carolina

**All-freshman team** 

Daivien Williamson, ETSU Noah Gurley, Furman Robert Allen, Samford Kevin Easley, Chattanooga Kameron Gibson, Western Carolina

SPARTANBURG, S.C. – The Southern Conference announced its 2018-19 men's basketball all-conference teams on Wednesday, as Wofford senior guard Fletcher Magee was named the SoCon player of the year and Mike Young was named coach of the year by both the coaches and media.

In addition to being named player of the year, Magee and fellow senior Cameron Jackson were both named first team All-SoCon by the coaches and the SoCon Sports Media Association (SCSMA).

Magee, who was named the Malcolm U. Pitt Player of the Year by the SCSMA last season, is one of only two Terriers to earn the award (Karl Cochran, 2011-12), becoming the first two-time winner in program history. The senior joins Cochran and Noah Dahlman (2009-10) as the only players in Wofford history to be named player of the year by the league's coaches. In conference games, Magee led all scorers with an average of 22.9 points per game in 18 contests, shooting a red hot 47.6 percent from the floor and 46.8 percent from 3-point range. The Orlando, Florida, native scored 18-plus points in 16 games, scoring 30 or more four times, including a season-high 36 in the regular-season finale at Samford. With 490 career 3-pointers, Magee is just 15 threes shy of breaking the NCAA Division I record for made 3-pointers (Travis Bader, Oakland), knocking down five or more threes in 13-of-18 contests and draining seven or more five times.

"Fletcher has another outstanding season for our team and is incredibly deserving of this recognition," said Wofford head coach Mike Young. "I have never had a young man as committed to becoming a great player as Fletch, and I have had many hard workers. It has been a privilege and a joy to coach him."

Magee was named SoCon Player of the Month for both January and February, being named SoCon Player of the Week once in February (2/11) and once in March (3/3). The shooting guard lead the team in minutes played (32.1 mpg), grabbing 42 rebounds, dishing out 34 assists and totaling 11 steals to help lift Wofford to its perfect 18-0 SoCon season. Magee, who paces the SoCon in free-throw percentage (93.4), made 3-pointers (94) and 3-point field goal percentage (46.8), currently leads the nation in 3-point field goals per game (4.63) and 3-point field goals made (139), ranking second with a free throw percentage of 92.7. Magee, who was the freshman of the year in 2015-16, has now been named first team All-SoCon by both the coaches and media for the third straight year.

Young, who is also a finalist for the Werner Ladder Naismith Men's College Coach of the Year award, has guided Wofford to a 26-4 overall record thus far this season, going undefeated in Southern Conference play (18-0) and garnering the program's first ever Associated Press Top 25 ranking as the Terriers were ranked No. 24 in the AP Poll on February 25. Wofford, whose only four losses were to teams that have all been ranked in the AP Top 25 this season (North Carolina, Oklahoma, Kansas, Mississippi State), has not dropped a game since December 19, capping off the regular season with three straight road wins and a No. 22 overall ranking in the AP Poll.

This marks the fourth time that Young has been voted coach of the year by his contemporaries (2009-10, 2013-14, 2014-15), and the third time he has been named the Anton Foy Coach of the Year by the SCSMA (2009-10, 2014-15). In his 17 years at the helm of the program, Young has amassed a record of 295-243, going 175-124 in the Southern Conference, second only to Davidson's Bob McKillop for wins at a SoCon school and is the active leader in that category.

"It is nice to be recognized by your peers for a successful season," said Young. "I share this recognition with a heavy emphasis on our team, without whom, this would not be possible, and

## **SOCON STATION**

## **RANKINGS**



School

our coaching staff. Jay McAuley, Kevin Giltner, Will Murphy and David Land are amazing men and their contributions are undeniable."

Jackson has been a force all season for the Terriers, averaging 14.2 points per game and 7.2 rebounds per game in SoCon contests, en route to All-SoCon first team honors. Jackson, who was named second team All-SoCon last season, ranks fourth in the conference in field goal percentage (56.2) and steals (31), tying for fifth in blocks (21) and third in assist to turnover ratio (1.9). Jackson, who was named SoCon Player of the Month for the month of December, reached double figures in 14-of-18 matchups, recording three double-doubles. The forward, who totaled 130 rebounds in conference play, grabbed eight or more boards in 10 games, including a season-high 13 against Chattanooga (Jan. 26).

The Winchester, Virginia, native who leads Wofford in both blocks (33) and steals (48), ranks third all-time at Wofford with 123 career blocks and sixth with 164 steals. Jackson recently tied Cochran and Lee Skinner for most games played in a Terrier uniform (133), and his 57.4 field-goal percentage for the season ranks him 35th in Division I. For the season, Jackson has started all 30 games, averaging 14.5 points and 7.5 rebounds per game, totaling six double-doubles including a 15 point, 10 rebound performance at No. 2 Kansas (Dec. 4).

#### 2018-19 Final Regular-Season Standings

Team	SoCon	Pct.	Overall	Pct.
Wofford	18-0	1.000	26-4	.867
UNCG	15-3	.833	26-5	.839
Furman	13-5	.722	24-6	.800
ETSU	13-5	.722	23-8	.742
Chattanooga	7-11	.389	12-19	.387
Samford	6-12	.333	16-15	.516
Mercer	6-12	.333	11-19	.367
The Citadel	4-14	.222	12-17	.414
VMI	4-14	.222	10-20	.333
Western Carolina	4-12	.222	7-24	.226

### 2018-19 Preseason Southern Conference Coaches Poll

Team (1st-place votes)	Total
1. UNCG (6)	78
2. Wofford (4)	74
3. ETSU	67
4. Furman	57
5. Mercer	48
6. The Citadel	38
7. Chattanooga	30
8. Samford	26
9. Western Carolina	20
10. VMI	12

#### 2018-19 Preseason Southern Conference Media Poll Team (1st-place votes) Total

realif (13t-place votes)	iotai
1. UNCG (16)	231
2. Wofford (6)	214
3. ETSU (2)	198
4. Furman	169
5. Mercer	136
6. Chattanooga	103
7. The Citadel	96
8. Samford	69
9. Western Carolina	59
10. VMI	45

## 2018-19 Preseason All-Southern Conference Team

Zane Najdawi, Sr., F, The Citadel Tray Boyd III, Jr., G, ETSU Bo Hodges, So., G/F, ETSU Jeromy Rodriguez, R-Jr., F, ETSU Matt Rafferty, Sr., F, Furman Ross Cummings, Jr., G, Mercer Francis Alonso, Sr., G, UNCG James Dickey, Jr., F, UNCG Bubba Parham, So., G, VMI Cameron Jackson, Sr., F, Wofford Fletcher Magee, Sr., G, Wofford

## 2018-19 Preseason Player of the Year (Coaches)

Diavor

Fletcher Magee, Sr., G, Wofford

Dtc

#### **Southern Conference Career Scoring List**

	Pts.	Player	School
1.	2,635	Stephen Curry	Davidson 2006-09
2.	2,574	Skip Henderson	Marshall, 1983-88
3.	2,571	Andrew Goudelock	Col. of Charleston 2007-11
4.	2,538	Frank Selvy	Furman, 1951-54
5.	2,483	John Gerdy	Davidson, 1975-79
6.	2,427	Fletcher Magee	Wofford, 2015-pres.
<b>6.</b> 7.	<b>2,427</b> 2,423	<b>Fletcher Magee</b> Gary Elmore	<b>Wofford, 2015-pres.</b> VMI, 1975-79
	•	•	
7.	2,423	Gary Elmore	VMI, 1975-79
7. 8.	2,423 2,332	Gary Elmore John Taft	VMI, 1975-79 Marshall, 1987-91

#### Career 3-pointers made (SoCon)

No. Player School

- 1. 490 Fletcher Magee, Wofford 2015-pres.
- 2. 414 Stephen Curry, Davidson 2006-09
- 3. 396 Andrew Goudelock, College of Charleston 2007-11

### 2018-19 Southern Conference Men's Basketball Players of the Week

Josh Sharkey, Samford	Nov. 13
Jordan Lyons, Furmar	Nov. 20
Lew Stallworth, The Citade	Nov. 27
Lew Stallworth, The Citade	Dec. 4
Jeromy Rodriguez, ETSU	Dec. 11
Matt Rafferty, Furmar	Dec. 18
Francis Alonso, UNCO	Dec. 24
Jeromy Rodriguez, ETSU	Dec. 31
Matt Rafferty, Furmar	Jan. 8
Ross Cummings, Merce	Jan. 15
Kevin Easley, Chattanooga	Jan. 21
Patrick Good, ETSU	Jan. 28
Onno Stegar, Western Carolina	Feb. 5
Fletcher Magee, Wofford	Feb. 11
Matt Rafferty, Furmar	Feb. 18
Ross Cummings, Merce	Feb. 26
Fletcher Magee, Wofford	March 3

### 2018-19 Southern Conference Men's Basketball Player of the Month

November	Matt Rafferty, Sr., G, FUR
December	Cameron Jackson, Sr., F, WOF
January	Fletcher Magee, Sr., G, WOF
February	Fletcher Magee, Sr., G, WOF

# **2018-19 Stats Against Conference Opponents**

## **Wofford Basketball** Wofford Combined Team Statistics (as of Mar 14, 2019)

		RECO ALL G	AMES				<b>ERA</b>	LL		<b>OME</b> 9-0			<b>WAY</b> 9-0	7			-0	<u>\L</u>	_				
		CONFE NON-C			`F		18-0 3-0			9-0 0-0			9-0 0-0				-0 -0						
		NON	JOINI L	ILINC	· L		5 0			0 0			0 0			J	U						
						Total		3-Poir	nt	F-Thro	W		Rebou	ınds									
##	Player		gp-gs	min	avg	fg-fga	fg%	3fg-fga	3fg%	ft-fta	ft%	off	def	tot	avg	pf	dq	а	to	blk	stl	pts	avg
03	Fletcher Mag	ee	21-21	670	31.9	149-315	.473	106-229	.463	66-73	.904	7	41	48	2.3	29	0	39	31	0	13	470	22.4
33	Cameron Jac	kson	21-21	494	23.5	114-198	.576	3-9	.333	70-117	.598	50	102	152	7.2	62	0	69	40	22	34	301	14.3
10	Nathan Hoov	er	21-21	610	29.0	91-196	.464	50-110	.455	41-47	.872	2	46	48	2.3	27	0	25	12	1	14	273	13.0
05	Storm Murphy	y	21-21	547	26.0	56-106	.528	29-56	.518	18-21	.857	2	31	33	1.6	41	0	61	25	1	13	159	7.6
24	Keve Aluma		21-20	551	26.2	60-88	.682	0-0	.000	33-57	.579	54	97	151	7.2	46	1	23	25	24	16	153	7.3
50	Matt Pegram		16-1	221	13.8	37-74	.500	3-20	.150	3-6	.500	12	42	54	3.4	36	0	16	11	6	2	80	5.0
21	Tray Hollowe	II	21-0	251	12.0	36-81	.444	24-51	.471	2-4	.500	6	28	34	1.6	14	0	15	15	0	7	98	4.7
01	Chevez Good	dwin	21-0	287	13.7	43-75	.573	0-0	.000	5-17	.294	48	50	98	4.7	51	3	4	15	9	5	91	4.3
11	Ryan Larson		21-0	298	14.2	23-54	.426	6-24	.250	9-11	.818	3	21	24	1.1	17	0	42	26	0	17	61	2.9
15	Stumpe, Treve	or	8-0	99	12.4	8-24	.333	2-12	.167	2-4	.500	4	5	9	1.1	16	0	8	4	2	3	20	2.5
31	Donovan The	me-Love	19-0	170	8.9	11-27	.407	8-22	.364	5-6	.833	0	25	25	1.3	15	0	19	9	0	11	35	1.8
02	Michael Manr	ning Jr.	9-0	22	2.4	3-5	.600	0-0	.000	0-0	.000	0	1	1	0.1	2	0	2	0	2	0	6	0.7
12	Alex Michael		8-0	14	1.8	1-2	.500	0-1	.000	0-0	.000	1	3	4	0.5	1	0	2	1	0	1	2	0.3
14	Drew Cottrell		8-0	16	2.0	0-2	.000	0-2	.000	0-1	.000	0	1	1	0.1	4	0	1	1	1	1	0	0.0
	Team											20	21	41					13				
	Total		21	4250		632-1247	.507	231-536	.431	254-364	.698	209	514	723	34.4	361	4	326	228	68	137	1749	83.3
	Opponents		21	4250		501-1160	.432	155-479	.324	240-341	.704	173	430	603	28.7	336	-	241	286	46	111	1397	66.5
	EAM STATISTI	<u>CS</u>			/OF	OP 430			_	Date		ppone	ent							Sco			Att.
	CORING				749 33.3	139 66			*	12/01/18		TSU	_					W		79-6			014
	Points per game Scoring margin	;			16.8	00	.5		*	12/29/18		West						W		74-5			043
	ELD GOALS-A	TT		632-1		501-116	60			01/03/19 01/05/19		HE CI ERCE		L				W		112-1 78-7			400 681
	Field goal pct				507	.43				1/10/19		UNC		shore	)			W		72-4			974
	POINT FĠ-ATT	-		231-	536	155-47	79			01/12/19		VMI	0.00.	100010				W		90-7			700
3	3-point FG pct				431	.32				01/19/19	Fl	URMA	N					W		59-5	4		400
	3-pt FG made p				1.0	7			*	01/24/19	S	AMFO	RD					Wo	t 1	07-1	06	2	010
	REE THROWS-	-ATT		254-		240-34				01/26/19		HATT		)GA				W		80-6			400
	Free throw pct				698	.70				01/31/19		Merce						W		76-6			517
	F-Throws made EBOUNDS	per game			2.1 723	11 60				02/02/19		The (		l				W		99-6			224
	Rebounds per g	ame			34.4	28				2/7/19 02/09/19		ETSU ESTE		۸PA				Wo W		78-7 83-5			911 400
	Rebounding ma				-5.7	20				02/03/13		MI	.KIV C	ANO.				W		95-8			014
	SSISTS	3			326	24	11			02/16/19		NC GF	REEN	SBOR	20			W		80-5			400
F	Assists per gam	е			5.5	11	.5			02/23/19		Furm						W		72-6			508
	JRNOVERS				228	28			*	02/28/19	at	Chatt	anoog	ja				W		80-5	54	2	909
	Turnovers per g				0.9	13	.6			3/2/19		Samf	ord					W		85-6		1	655
	Furnover margir			+	-2.8	0	-			03/09/19		VMI						W		99-7			0
	Assist/turnover r FEALS	allo			1.4 137	11	.8 1			03/10/19		ETSI			_			W		81-7		^	0
	Steals per game	2			6.5		.3			03/11/19	VS	UNC	Gree	nsbor	)			W		70-5	δ	б	400
	_OCKS	•			68		.6 I6		* _	Conferen	co nam	10											
	Blocks per game	е			3.2		.2			Odinordii	oc gam	10											
Α	TTENDANCE				719	2784																	
	Home games-A	•		9-2	858	9-238																	
١	Neutral site-Avg	/Game			-	3-213	33																
W	ore by Periods offord opponents	8	1st 2n 09 91 62 71	2 2	8 ′	otals 1749 1397																	

# **Wofford's SoCon Rankings**

28.7 29.2 32.1 33.9 34.1 35.3 36.2 36.8 38.8 40.7 862 905 996 1051 1023 1060 1122 1142 1164 1180

						ALL STATISTICS 2019 (All games)				
SCORING OFFENSE	e	W-L	Pts #	wa/G		SCORING DEFENSE	G	Dtc	Avg/G	
The Citadel		12-17	2482	85.6	1.	Wofford	30	1963	65.4	
Wofford	30		2489	83.0	2	Furman	30	1966	65.5	
3. ETSU	31		2473	79.8	3.	UNC Greensboro	31	2086	67.3	
4. Furman	30		2345	78.2	4.	ETSU	31	2124	68.5	
s. Samford		16-15	2413	77.8		Mercer	30	2161	72.0	
6. UNC Greensboro	31		2384	76.9	6.	Chattanooga	31	2308	74.5	
7. VMI		10-20	2265	75.5		Samford	31	2339	75.5	
s. Mercer		11-19	2174	72.5	8.	Western Carolina	31	2467	79.6	
9. Western Carolina		7-24	2221	71.6	9.	VMI	30	2435	81.2	
o. Chattanooga		12-19	2204	71.1	10.	The Citadel	29	2484	85.7	
SCORING MARGIN	G	Offense	Defense	e Margin		FREE THROW PCT	G	FTM	FTA	Pci
ı. Wofford	30	83.0	65.4	+17.5	1.	The Citadel	29	383	518	.73
2. Furman	30	78.2	65.5	+12.6	2.	VMI	30	391	539	.72
3. ETSU	31	79.8	68.5	+11.3	3.	Samford	31	454	627	.72
4. UNC Greensboro	31	76.9	67.3	3 +9.6	4.	Furman	30	337	471	.71
s. Samford	31	77.8	75.5	+2.4	5.	Wofford	30	346	491	.70
s. Mercer	30	72.5	72.0	+0.4	6.	UNC Greensboro	31	394	566	.69
7. The Citadel	29	85.6	85.7	7 -0.1	7.	Chattanooga	31	302	440	.68
. Chattanooga	31	71.1	74.5	-3.4	8.	Mercer	30	432	630	.68
e. VMI	30	75.5	81.2	2 -5.7	9.	Western Carolina	31	406	606	.67
. Western Carolina	31	71.6	79.6	-7.9	10.	ETSU	31	384	577	.66
FIELD GOAL PERCENTAGE	G	FGM	FGA	Pct.		FIELD GOAL PCT DEFENSE		FGM	FGA	Pct
. ETSU	31	921	1882	.489		Furman	30	735	1776	.41
Wofford	30	904	1849	.489		Samford	31	821	1962	.41
3. Furman	30		1789	.475	3.	ETSU	31	747	1756	.42
Samford	31	860	1833	.469		Wofford	30	702	1635	.42
. UNC Greensboro	31	873	1895	.461		UNC Greensboro	31	736	1696	.43
s. Western Carolina	31	763	1677	.455		Mercer	30	749	1712	.43
7. The Citadel	29	871	1938	.449		Chattanooga	31	836	1836	.45
. Mercer	30		1691	.449		The Citadel	29	875	1913	.45
Chattanooga	31	811	1830	.443		VMI	30	875	1849	.47
. VMI	30	787	1850	.425	10.	Western Carolina	31	876	1825	.48
3-POINT FG PCT	G		3FGA	Pct.		3-POINT FG PCT DEFENSE		3FGM	3FGA	Pct
i. Wofford	30	335	802	.418		Furman	30	220	697	.31
2. Western Carolina	31	289	776	.372		Wofford	30	215	661	.32
s. Samford	31	239	642	.372		Western Carolina	31	226	691	.32
. Furman	30	308	849	.363		Mercer	30	274	794	.34
. ETSU	31	247	684	.361		UNC Greensboro	31	233	659	.35
. Chattanooga	31	280	776	.361	6.	Samford	31	305	860	.35
. VMI	30	300	841	.357	7.	Chattanooga	31	236	658	.35
. The Citadel	29	357	1031	.346	8.	ETSU	31	265	721	.36
Mercer	30	224	647	.346	9.	The Citadel	29	335	909	.36
. UNC Greensboro	31	244	710	.344	10.	VMI	30	271	727	.37
REBOUNDING OFFENSE		Z44 Rehound			10.	PEROLINDING DEFENSE			/2/	

Avg/G 40.3 37.2 36.9 36.1 35.5 35.2 34.8 34.7 34.4 34.3

REBOUNDING DEFENSE

1. Wofford

2. ETSU

3. Western Carolina

4. UNC Greensboro

5. Furman

6. Mercer

7. Chattanooga

8. Samford

9. VMI

10. The Citadel

			NFERE	ENCE	BASK	ETB/	Conference ALL STATISTICS 2019 (All games)					
REBOUNDING MARGIN	G.	Team Av	g. Opp.	Avg.	Margin		BLOCKED SHOTS	G	No.	Avg/G		
1. ETSU	31	1249 40	.3 905	29.2	+11.1		Furman	30	126			
2. Wofford	30	1055 35	.2 862	28.7	+6.4	2.	Samford	31	122			
3. Western Carolina	31	1100 35	.5 996	32.1	+3.4		UNC Greensboro	31	122			
4. Furman		1083 36					ETSU	31	120			
<ol><li>UNC Greensboro</li></ol>		1079 34					The Citadel	29	108			
<ol><li>Samford</li></ol>		1154 37					Wofford	30	89			
7. Mercer		1031 34					Mercer	30	80			
8. Chattanooga		1062 34					Chattanooga	31 30	77 56	2.5		
9. The Citadel		1070 36					VMI Western Carolina	31	50			
10. VMI	30	1042 34	.7 1164	38.8	-4.1	10.	western Carolina	31	50	1.6		
ASSISTS	G	No.	Avg/G				STEALS	G	No.	Avg/G		
<ol> <li>Furman</li> </ol>	30	477	15.9			1.	UNC Greensboro	31	278			
2. ETSU	31	492	15.9				Furman	30	265			
<ol> <li>The Citadel</li> </ol>	29	452	15.6				ETSU	31	230			
<ol> <li>Wofford</li> </ol>	30	464	15.5				Samford	31	223			
5. VMI	30	416	13.9			5.	Wofford	30	208			
6. Samford	31		13.8				VMI	30	208			
7. UNC Greensboro	31		13.2				The Citadel	29	196			
8. Chattanooga	31 30	405 382	13.1 12.7				Mercer	30 31	197 134			
Mercer     Western Carolina	31		12.7			9.	Western Carolina	31	134			
10. Western Carolina	31	3/8	12.2				Chattanooga	31	134	4.3		
TURNOVER MARGIN		Team Av				_	ASSIST/TURNOVER RATI					Ratio
<ol> <li>UNC Greensboro</li> </ol>	31				+5.3		Wofford	30	464		10.6	1.5
2. Wofford	30	317 10			+3.5		Furman		477		12.5	1.3
3. Furman	30	375 12		14.5			The Citadel	29	452		12.7	1.2
Mercer     The Citadel	30 29			14.3	+1.2		UNC Greensboro VMI		409 416		11.8	1.1
6. VMI	30			13.7			ETSU		416		14.3	1.1
7. ETSU		443 14		14.5			Chattanooga		492		12.6	1.0
8. Samford	31			13.3			Mercer		382		13.1	1.0
9. Chattanooga	31			11.2			Samford			13.8 440		1.0
10. Western Carolina		570 18			-7.7		Western Carolina			12.2 570		0.7
	_							_				
OFFENSIVE REBOUNDS     T. FTSU	<b>G</b>	No. 405	Avg/G 13.1			1.	DEFENSIVE REBOUNDS Samford	<b>G</b>	No. 849	27.4		
2. UNC Greensboro	31	351	11.3				ETSU	31	844	27.2		
3. Wofford	30	324	10.8				The Citadel	29	765			
4. The Citadel	29	305	10.5			4.	Furman	30	782	26.1		
5. Furman	30	301	10.0			5.	Western Carolina	31	804	25.9		
6. Mercer	30	299	10.0			6.	VMI	30	773	25.8		
7. Samford	31		9.8			7.	Chattanooga	31	788			
<ol> <li>Western Carolina</li> </ol>	31	296	9.5				Mercer	30	732			
9. VMI	30	269	9.0				Wofford	30	731			
10. Chattanooga	31	274	8.8			10.	UNC Greensboro	31	728	23.5		
DEFENSIVE REB PCT.	G	D-Reb C	DD. OR	D-Reb	9%		OFFENSIVE REB PCT.	G	O-Reb	Opp. DR	O-Reb%	
1. ETSU	31	844	248	.7	73	1.	ETSU	31	405	657	.381	
2. Wofford	30	731	228	.7	62	2.	Wofford	30	324	634	.338	
3. Western Carolina	31	804	274		46	3.	UNC Greensboro	31	351		.321	
<ol> <li>Chattanooga</li> </ol>	31	788	295		28		Furman	30	301		.298	
5. VMI	30	773	293		25		Mercer	30	299		.292	
6. Furman	30	782	314		14		Western Carolina	31	296		.291	
<ol> <li>UNC Greensboro</li> </ol>	31	728	310		01		Samford	31	305		.286	
8. Samford	31	849	381		90		The Citadel	29	305		.268	
9. The Citadel	29	765	348		87		Chattanooga	31	274		.249	
10. Mercer	30	732	336	.6	85	10.	VMI	30	269	871	.236	•

## **SoCon Rankings Continued**

REBOUNDING OFFENSE

1. ETSU
2. Samford
3. The Citadel
4. Furman
5. Western Carolina
6. Wofford
7. UNC Greensboro
8. VMI
9. Mercer
10. Chattanooga

## **WOFFORD During ITS WIN STREAK**

		Ti		FERE	NCE B	outhern ASKETE f Mar 06	ALL	ST	ATISTIC						
Team	Co	onference	Pct.	PF	PA	Overall	Pct.		PF PA	Cur	rent un	beater	stre	ak	
Wofford		18-0	1.000	83.3	66.4	26-4	.867	83	.0 65.4	Wof	ford 17				
UNC Greensboro		15-3	.833	75.1	69.8	26-5	.839	76	9 67.3	UNC	Greensb	oro 4			
Furman		13-5	.722	76.3	66.7	24-6	.800	78	2 65.5	VMI	3				
ETSU		13-5	.722	79.6	72.2	23-8	.742	79	.8 68.5	Furn	nan 2				
Chattanooga		7-11	.389	70.1	76.5	12-19	.387	71	1 74.5	ETS	J 1				
Samford		6-12	.333	78.6	80.4	16-15	.516	77.	.8 75.5						
Mercer		6-12	.333	70.9	75.3	11-19	.367	72	.5 72.0						
The Citadel		4-14	.222	76.2	86.1	12-17	.414	85	.6 85.7						
VMI		4-14	.222	74.1	84.9	10-20	.333	75.	.5 81.2						
Western Carolina		4-14	.222	74.9	80.9	7-24	.226	71	6 79.6						
TEAM SUMMARIES	G	PF-PA	Av	g score	Margin	FG-FGA	Pe	ct.	3FG-FGA	Pct.	FT-FTA	Pct.	RebF	RebA	Margi
Chattanooga	31	2204-2308	71	.1-74.5	-3.4	811-1830	.44	43	280-776	.361	302-440	.686	1062	1122	-1.
ETSU	31	2473-2124	79	.8-68.5	+11.3	921-1882	.48	39	247-684	.361	384-577	.666	1249	905	+11.
Furman	30	2345-1966	78	.2-65.5	+12.6	850-1789	.47	75	308-849	.363	337-471	.715	1083	1023	+2.0
Mercer	30	2174-2161	72	.5-72.0	+0.4	759-1691	44	19	224-647	.346	432-630	.686	1031	1060	-1.0
Samford	31	2413-2339	77	.8-75.5	+2.4	860-1833	.46	59	239-642	.372	454-627	.724	1154	1142	+0.4
The Citadel	29	2482-2484	85	.6-85.7	-0.1	871-1938	.44	19 3	357-1031	.346	383-518	.739	1070	1180	-3.8
UNC Greensboro	31	2384-2086	76	.9-67.3	+9.6	873-1895	.46	51	244-710	.344	394-566	.696	1079	1051	+0.9
VMI	30	2265-2435	75	.5-81.2	-5.7	787-1850	.42	25	300-841	.357	391-539	.725	1042	1164	-4.
Western Carolina	31	2221-2467	71	.6-79.6	-7.9	763-1677	.45	55	289-776	.372	406-606	.670	1100	996	+3.
Wofford	30	2489-1963	83	.0-65.4	+17.5	904-1849	.48	39	335-802	.418	346-491	.705	1055	862	+6.4
ATTENDANCE		Hon	ne Ave	erage		Away Ave	erage		Neutra	I Ave	rage	т	otal /	verag	<u>je</u>
Chattanooga		14-4363	38	3117	15-	45634	3042		2-	)	0	31-89	272	288	0
ETSU		15-6643	34	4429	14-	56194	4014		2-401	1 2	2006	31-126	539	408	5
Furman		15-2882	25	1922	15-	50867	3391		0-0	)	0	30-79	592	265	6
Mercer		15-3537	72	2358	14-	44668	3191		1-250	1 2	2504	30-82	544	275	1
Samford		17-1993	33	1173	14-	49370	3526		0-0	)	0	31-69	303	223	6
The Citadel		15-1607	79	1072	14-	48955	3497		0-0	)	0	29-65	034	224	3
UNC Greensboro		15-4176	54	2784	15-	63091	4206		1-17	2	172	31-105	027	338	8
VMI		15-1483	33	989	15-	57623	3842		0-0	)	0	30-72	456	241	.5
Western Carolina		12-1879	94	1566	17-	58808	3459		2-	)	0	31-77	502	250	13
Wofford		16-3788	30	2368	14-	56087	4006		0-1	)	0	30-93	967	313	2
Totals		149-32355	52	2171	147-5	31297	3614		8-668	7	836	304-861	536	283	4
Totals		149-32355	02	21/1	147-5	3129/	3014		8-668	,	036	304-861	o3b	283	4

RECO					ERA	LL	н	IOME			WAY	,		NEU.		\L	_				
ALL GA		_			20-0 17-0			8-0			9-0 9-0			3·	-0						
CONFE NON-C			F		3-0			8-0 0-0			9-0 0-0			3							
11011	.0		_					0 0						-	Ŭ						
				Total		3-Poin		F-Thro			Rebou	arroad									
Player	gp-gs	min 636	31.8	fg-fga 142-299	fg%	3fg-fga 101-217	3fg% 465	ft-fta 61-68	ft% 897	off 7	def	tot	avg	pf 28	dq 0	38	29	blk 0	stl	pts 446	av
Fletcher Magee Cameron Jackson	20-20			111-191	.581	3-9	.333	64-108	.593	45	38 99	45 144	7.2	58	0	66	36	21	12	289	22.
	20-20		29.0	89-189	.471	3-9 48-105		38-43	.884	45	43		2.3	26	0	24				264	13.
Nathan Hoover	20-20		26.3		.519	48-105 29-56	.457	16-19	.842	2	30	45 32		37	0	58	12	1	13		
Storm Murphy			26.0			0-0	.518	33-56					1.6		1	20	24	22	13	153	7.
Keve Aluma	20-19			56-84	.667		.000		.589	52	89	141	7.1	45			24		16	145	7.
Matt Pegram	15-1		13.5	32-67	.478	3-18	.167	3-6	.500	11	37	48	3.2	32	0	14	9	5	2	70	4.
Tray Hollowell	20-0		11.8	33-74	.446	24-48	.500	2-4	.500	4	28	32	1.6	13	0	14	15	0	6	92	4.
Chevez Goodwin	20-0		14.0	43-74	.581	0-0	.000	5-17	.294	48	49	97	4.9	49	3	4	13	9	4	91	4.
Ryan Larson	20-0		13.9	22-52	.423	6-24	.250	7-9	.778	3	19	22	1.1	16	0	40	23	0	17	57	2.
Stumpe,Trevor	8-0		12.4	8-24	.333	2-12	.167	2-4	.500	4	5	9	1.1	16	0	8	4	2	3	20	2.
Donovan Theme-Love	19-0	170	8.9	11-27	.407	8-22	.364	5-6	.833	0	25	25	1.3	15	0	19	9	0	11	35	1.
Michael Manning Jr.	9-0	22	2.4	3-5	.600	0-0	.000	0-0	.000	0	1	1	0.1	2	0	2	0	2	0	6	0.
Alex Michael	8-0	14	1.8	1-2	.500	0-1	.000	0-0	.000	1	3	4	0.5	1	0	2	1	0	1	2	0.
Drew Cottrell	8-0	16	2.0	0-2	.000	0-2	.000	0-1	.000	0	- 1	1	0.1	4	0	- 1	- 1	-1	1	0	0.
Team										20	21	41			_		13				
Total Opponents	20	4050 4050		605-1194 480-1105		224-514 146-459		236-341 229-319	.692	199 165	488 415	687 580	34.3 29.0	342 319	4	310 230	213 277			1670 1335	83. 66.
CORING Points per game Scoring margin IELD COMLS-ATT Field goal pct POINT FG-ATT Spoint FG pct Spi FG made per game REET HIROWS-ATT Free throw pct Feet brow pct Feet brow pct REEDOWS-ST Rebounds per game EDOUNDS Rebounds per game REWOWS-RES Res		224- 1 236- 1 1 1 1 1 1 1 1 1 1 1 1 1 1 1 1 1 1 1	507 514 436 11.2	133 66 480-111 43 146-44 33 7 229-33 11 55 29 23 11 27 13 0 10 5 5	.8805 .64 .69 .88 .3 .39 .88 .5 .50 .008 .5 .77 .98 .85 .33 .33 .2			12/29/18 01/03/19 01/03/19 1/10/19 1/10/19 01/12/19 01/12/19 01/24/19 01/24/19 01/26/19 02/02/19 27/19 02/02/19 02/16/19 02/23/19 02/23/19 03/09/19 03/10/19 03/11/19 Conference	Times at the state of the state	HE CI'ERCE UNC VMI JRMA AMFO HATT, Meror The C ETSL ESTE WI Chatt Samf VMI ETSL UNC	Greer N RD ANOC er Citade J RN C REEN an anoog ord	DGA I ARO. SBOR	:0			W W W W W W W W W W W W W W W W W W W	t 1	74-5 112-4 78-7 72-4 90-7 59-5 07-1 80-6 78-7 83-5 95-8 80-5 72-6 80-5 80-5 80-5 77-0-5	31 4 3 6 4 0 6 9 7 1 6 6 4 4 4 4 4 4 4 2 2 2 2 2 2 2 2 2 2 2	3 2 2 3 3 2 1 1 5 3 2 2 3 2 1 1 5 2 1 1 1 1 1 1 2 1 1 1 1 1 1 1 1	043 400 681 974 700 400 010 400 517 224 901 400 508 909 655 0 0 400

		Wof	Wofford Basketball Wofford Team Game-by-Game (as of Mar 14, 2019) All games																	
						TEAM	STATI	STICS												
				Total	- 1	3-Point	ers	Free thr	DWS		Rebou	ınds	- 1							
Opponent	Date	Score		fg-fga	pct	3fg-fga	pct	ft-fta	pct	off	def	tot	avg	pf	а	t/o	blk	stl	pts	avo
NORTH CAROLINA	11/06/18	67-78	L	24-63	.381	9-35	.257	10-11	.909	9	18	27	27.0	15	8	9	2	5	67	67.0
at High Point	11/10/18	68-60	W	26-55	.473	12-25	.480	4-8	.500	12	19	31	29.0	13	11	12	4	6	68	67.5
CARVER	11/13/18	94-35	W	38-72	.528	12-26	.462	6-13	.462	10	27	37	31.7	9	21	7	5	12	94	76.3
at Oklahoma	11/18/18	64-75	L	24-64	.375	10-32	.313	6-13	.462	10	28	38	33.2	24	12	9	2	4	64	73.2
COPPIN ST.	11/21/18	99-65	W	36-69	.522	14-27	.519	13-16	.813	10	34	44	35.4	14	23	11	1	6	99	78.4
MARS HILL	11/23/18	97-46	W	35-66	.530	11-28	.393	16-18	.889	12	24	36	35.5	12	18	11	3	20	97	81.5
at South Carolina	11/26/18	81-61	W	31-65	.477	13-29	.448	6-12	.500	10	33	43	36.6	23	17	17	1	7	81	81.4
ETSU	12/01/18	79-62	W	27-53	.509	7-22	.318	18-23	.783	10	26	36	36.5	19	16	15	4	7	79	81.1
at Kansas	12/04/18	47-72	L	17-65	.262	5-26	.192	8-10	.800	19	26	45	37.4	14	5	18	3	1	47	77.3
KY. CHRISTIAN	12/06/18	112-58	W	45-81	.556	15-36	.417	7-15	.467	19	36	55	39.2	12	27	7	3	11	112	80.8
COASTAL CARO.	12/09/18	82-71	w	25-59	424	6-28	214	26-34	.765	13	21	34	38.7	18	10	7	1	5	82	80.9
UNC ASHEVILLE	12/15/18		w	33-59	.559	13-24	.542	13-17	.765	11	24	35	38.4	18	17	9	5	10	92	81.8
at Mississippi State	12/19/18	87-98	1	31-57	544	13-22	.591	12-14	.100	6	16	22	37.2	25	12	14	1	3	87	82.2
at Western Caro.	12/29/18	74-54	W	29-63	.460	5-19	.263	11-15	.733	14	25	39	37.3	23	13	8	3	8	74	81.6
THE CITADEI	01/03/19	112-81	W	43-64	672	15-26	.577	11-13	.733	5	26	31	36.9	16	24	9	3	6	112	83.7
MERCER	01/05/19	78-74	W	29-52	.558	10-24	.417	10-14	.714	8	18	26	36.2	16	17	16	3	6	78	83.3
at UNC Greenshoro	1/10/19	72-43	W	25-52	481	10-24	476	12-17	.706	13	28	41	36.5	15	9	13	3	1	72	82.6
at VMI	01/12/19	90-76	W	35-69	.507	6-23	.261	14-23	.609	12	19	31	36.2	16	17	9	1	11	90	83.1
FURMAN	01/12/19	59-54	W	21-54	389	8-25	.320	9-17	.529	12	23	35	36.1	15	11	12	3	4	59	81.8
SAMFORD	01/19/19		Wot	41-74	.554	17-36	.320	8-10	.800	12	14	26	35.6	20	22	12	3	8	107	83.1
CHATTANOOGA	01/24/19	80-69	W	31-68	456	9-21	429	9-11	.818	13	29	42	35.9	14	15	7	4	3	80	82.9
at Mercer	01/26/19	76-67	W	22-54	.407	11-24	.429	21-31	.677	14	25	39	36.0	21	10	8	3	6	76	82.6
at The Citadel	02/02/19	99-61	W	33-56	.589	20-33	.606	13-18	.722	6	23	29			23		2		99	83.3
		78-76		27-54	.500	11-26	.423	13-16	.619	7	25	32	35.7 35.6	20 17	14	13	5	5 7	78	83.1
at ETSU	2/7/19	83-56	Wot	30-57	.526	10-23	435	13-21		8	25	35						11	83	
WESTERN CARO.			W						.650	-			35.6	16	13	10	6			83.1
VMI	02/14/19	95-84	W	32-61	.525	15-29	.517	16-23	.696	6	23	29	35.3	17	17	12	2	6	95	83.5
UNC GREENSBORO	02/16/19	80-50	W	27-59	.458	14-27	.519	12-17	.706	12	20	32	35.2	15	18	8	3	9	80	83.4
at Furman	02/23/19	72-64	W	28-60	.467	9-30	.300	7-8	.875	9	24	33	35.1	15	13	8	5	5	72	83.0
at Chattanooga	02/28/19	80-54	W	27-58	.466	11-25	.440	15-21	.714	11	25	36	35.1	13	17	8	2	8	80	82.9
at Samford	3/2/19	85-64	W	32-66	.485	14-30	.467	7-8	.875	11	25	36	35.2	20	14	9	3	7	85	83.0
vs VMI	03/09/19	99-72	W	40-71	.563	12-31	.387	7-12	.583	10	34	44	35.5	16	20	11	6	6	99	83.5
vs ETSU	03/10/19	81-72	W	32-54	.593	10-18	.556	7-18	.389	10	26	36	35.5	18	15	17	2	7	81	83.4
vs UNC Greensboro	03/11/19	70-58	W	21-48	.438	7-23	.304	21-24	.875	6	29	35	35.5	19	8	14	2	6	70	83.0
Wofford		2739		997-2022	.493	364-874	.416	381-545	.699	350		1170				359			2739	83.0
Opponents		2165		772-1810	.427	236-733	.322	385-550	.700	253	703	956	29.0	512	376	459	84	180	2165	65.6
Games played: 33 Points/game: 83.0 FG Pct: 49.3							Ass	oounds/ga sists/game novers/ga	15.4											
3FG Pct: 41.6							Ass	ist/turnove	er ratio:	1.4										
FT Pct: 69.9								als/game: cks/game:												

	Wofford Seaso	n Sched			s & Le mes	aders (as of Mar 1	4, 2019)
RECORD:	OVERALL	номе		AW	ΔΥ	NEUTRAL	
ALL GAMES	29-4	15-1		11		3-0	
CONFERENCE		9-0		9-		0-0	
NON-CONFER	RENCE 11-4	6-1		2-	3	3-0	
Date	Opponent		Score		Att.	High Points	High Rebounds
11/06/18	NORTH CAROLINA		67-78	L	3400	(21)Fletcher Magee	(9)Cameron Jackson
11/10/18	at High Point	W	68-60			(19)Fletcher Magee	(11)Cameron Jackson
11/13/18	CARVER	w	94-35			(18)Fletcher Magee	(9)Cameron Jackson
11/18/18	at Oklahoma		64-75	1		(19)Fletcher Magee	(9)Keve Aluma
11/21/18	COPPIN ST.	w	99-65	L		(20)Cameron Jackson	(10)Keve Aluma
11/23/18	MARS HILL	W	97-46			(18)Fletcher Magee	(10)Cameron Jackson
11,23,10	I S S O THEE	VV	J/ 40		1433	(18)Cameron Jackson	(10)Cameron Jackson
11/26/18	at South Carolina	w	81-61		10561	(30)Nathan Hoover	(8)Keve Aluma
11/20/18	at South Carolina	W	01-01		10201	(30)Naulali Hoover	(8)Fletcher Magee
12/01/18	*ETSU	W	79-62		2014	(24)Fletcher Magee	(10)Keve Aluma
12/04/18	at Kansas	**	47-72	1		(15)Cameron Jackson	(10)Cameron Jackson
12/04/18	KY, CHRISTIAN	W		-		(27)Fletcher Magee	(13)Chevez Goodwin
12/00/18	COASTAL CARO.	W	82-71			(24)Cameron Jackson	(9)Cameron Jackson
	UNC ASHEVILLE	W				(19)Nathan Hoover	(7)Keve Aluma
12/15/18	UNC ASHEVILLE	VV	92-49		1333	(19)Natriali noover	
12/10/10	- Missississi Chaha		87-98	1	6443	(24)Flatabas Massa	(7)Cameron Jackson
12/19/18	at Mississippi State			L		(24)Fletcher Magee	(6)Cameron Jackson
12/29/18	*at Western Caro.	W	74-54			(20)Cameron Jackson	(7)Cameron Jackson
01/03/19	*THE CITADEL	W				(24)Fletcher Magee	(9)Keve Aluma
01/05/19	*MERCER	W	78-74			(20)Fletcher Magee	(7)Keve Aluma
1/10/19	*at UNC Greensboro	W	72-43			(23)Fletcher Magee	(10)Chevez Goodwin
01/12/19	*at VMI	W	90-76			(25)Nathan Hoover	(10)Cameron Jackson
01/19/19	*FURMAN	W	59-54			(22)Fletcher Magee	(9)Keve Aluma
01/24/19	*SAMFORD		107-106			(31)Fletcher Magee	(12)Keve Aluma
01/26/19	*CHATTANOOGA	W	80-69			(24)Fletcher Magee	(13)Cameron Jackson
01/31/19	*at Mercer	W	76-67		2517	(23)Fletcher Magee	(9)Keve Aluma
02/02/19	*at The Citadel	W	99-61		1224	(20)Fletcher Magee	(6)Keve Aluma
2/7/19	*at ETSU	Wot	78-76		5911	(32)Fletcher Magee	(8)Cameron Jackson
							(8)Chevez Goodwin
02/09/19	*WESTERN CARO.	W	83-56		3400	(30)Fletcher Magee	(10)Keve Aluma
02/14/19	*VMI	W	95-84			(19)Storm Murphy	(10)Chevez Goodwin
02/16/19	*UNC GREENSBORO	W	80-50			(26)Fletcher Magee	(10)Keve Aluma
02/23/19	*at Furman	W	72-64			(23)Fletcher Magee	(9)Cameron Jackson
02/28/19	*at Chattanooga	W	80-54			(18)Fletcher Magee	(10)Cameron Jackson
3/2/19	*at Samford	w	85-64			(36)Fletcher Magee	(10)Chevez Goodwin
03/09/19	vs VMI	w	99-72		1033	(17)Nathan Hoover	(8)Cameron Jackson
03/10/19	vs FTSU	w				(26)Fletcher Magee	(7)Keve Aluma
, -0, -5		"	31 ,2			(==). Ictorici i laget	(7)Cameron Jackson
03/11/19	vs UNC Greensboro	W	70-58		6400	(20)Nathan Hoover	(7)Cameron Jackson
55,11,15	13 SINC GIECHSBOID	vv	, 0 50		0400	(20)Fletcher Magee	(, ) carrier on sackson
* - Conferen	ce game						
	ummary Games Attend	Avg/Ga	ime				
Home	16 37880	2:	368				
Away	14 64519		508				
Neutral							
	3 6400 33 108799		133 297				

## **WOFFORD CATEGORY LEADER**

	v	Voffor	d Category	ord Basketball Leaders (as of Mar 14, 201 All games	19)		
Points	G	Pts	Pts/G	Scoring Average	G	Pts	A
Fletcher Magee	33	677	20.5	Fletcher Magee	33	677	
Cameron Jackson	33	482	14.6	Cameron Jackson	33	482	
Nathan Hoover	33	438	13.3	Nathan Hoover	33	438	
Storm Murphy	32	256	8.0	Storm Murphy	32	256	
Keve Aluma	33	227	6.9	Keve Aluma	33	227	
Trav Hollowell	33	169	5.1	Trav Hollowell	33	169	
Chevez Goodwin	33	145	4.4	Matt Pegram	28	142	
Matt Pegram	28	142	5.1	Chevez Goodwin	33	145	
Rvan Larson	33	106	3.2	Rvan Larson	33	106	
Donovan Theme-Love	28	50	1.8	Stumpe,Trevor	8	20	
Stumpe, Trevor	8	20	2.5	Donovan Theme-Love	28	50	
Michael Manning Jr.	16	16	1.0	Michael Manning Jr.	16	16	
FG Percentage	FG	Att	Pct	Field Goal Attempts	G	Att	,
Keve Aluma	90	134	.672	Fletcher Magee	33	482	_ ′
Alex Michael	4	6	.667	Cameron Jackson	33	327	
Cameron Jackson	190	327	.581	Nathan Hoover	33	315	
Chevez Goodwin	67	116	.578		33	179	
	91	179	.578	Storm Murphy	32		
Storm Murphy	7	1/9	.508	Tray Hollowell	33	153	
Michael Manning Jr.	64		.500	Eld Code Mode	_		
Matt Pegram		129		Field Goals Made	G		Ма
Ryan Larson	39	86	.453	Fletcher Magee	33	214	
Nathan Hoover	142	315	.451	Cameron Jackson	33	190	
Fletcher Magee	214	482	.444	Nathan Hoover	33	142	
Tray Hollowell	63	153	.412	Storm Murphy	32	91	
Donovan Theme-Love	17	47	.362	Keve Aluma	33	90	
3-Point Percentage	3FG	Att	Pct	3-Point FG Attempts	G	Att	,
Storm Murphy	47	97	.485	Fletcher Magee	33	353	
Nathan Hoover	84	184	.457	Nathan Hoover	33	184	
Fletcher Magee	151	353	.428	Tray Hollowell	33	99	
Tray Hollowell	41	99	.414	Storm Murphy	32	97	
Cameron Jackson	7	18	.389	Ryan Larson	33	40	
Donovan Theme-Love	11	33	.333				
Ryan Larson	13	40	.325	3-Point FG Made	G	Made	Ma
Matt Pegram	7	29	.241	Fletcher Magee	33	151	
Stumpe,Trevor	2	12	.167	Nathan Hoover	33	84	
Drew Cottrell	1	7	.143	Storm Murphy	32	47	
Alex Michael	0	1	.000	Tray Hollowell	33	41	
Keve Aluma	0	1	.000	Ryan Larson	33	13	
Free Throw Percent	FG	Att	Pct	Free Throw Attempts	G	Att	,
Fletcher Magee	98	108	.907	Cameron Jackson	33	155	
Nathan Hoover	70	78	.897	Fletcher Magee	33	108	
Storm Murphy	27	32	.844	Keve Aluma	33	85	
Ryan Larson	15	19	.789	Nathan Hoover	33	78	
Donovan Theme-Love	5	7	.714	Chevez Goodwin	33	34	
Matt Pegram	7	11	.636				
Cameron Jackson	95	155	.613	Free Throws Made	G		Ma
Keve Aluma	47	85	.553	Fletcher Magee	33	98	
Stumpe, Trevor	2	4	.500	Cameron Jackson	33	95	

Reb 248 224 147 105 87  Reb 248 224 147 105 87  No. 87  No. 161	Reb/G 7.5 6.8 4.5 3.8 2.6 Avg/G 7.5 6.8 4.5 3.8 2.6 Avg/G 2.6 2.6 2.6 2.5 2.2 1.0 0.4 Avg/G 4.9	Assists Storm Murphy Cameron Jackson Ryan Larson Fletcher Magee Tray Hollowell  Steals Cameron Jackson Ryan Larson Fletcher Magee Keve Aluma Storm Murphy  Blocked Shots Cameron Jackson Keve Aluma Matt Pegram Chevez Goodwin Michael Manning Jr.  Minutes	G 32 33 33 33 33 33 33 33 32 G G 33 33 33 32	No. 103 90 77 54 38 No. 51 28 25 23 23 No. 34 28 14 11 4	3.2 2.3 1.6 1.2 Stl/G 0.8 0.7 0.7 0.7 0.8 0.8 0.7 0.7
224 147 105 87 <b>Reb</b> 248 224 147 105 87 <b>No.</b> 87 84 72 29 13 <b>No.</b>	6.8 4.5 3.8 2.6  Avg/G 7.5 6.8 4.5 3.8 2.6  Avg/G 2.6  Avg/G 2.5 2.2 1.0 0.4  Avg/G	Cameron Jackson Ryan Larson Fletcher Magee Tray Hollowell  Steals Cameron Jackson Ryan Larson Fletcher Magee Keve Aluma Storm Murphy  Blocked Shots Cameron Jackson Keve Aluma Matt Pegram Chevez Goodwin Michael Manning Jr.	33 33 33 33 33 33 33 32 <b>G</b> 33 33 32 6	90 77 54 38 <b>No.</b> 51 28 25 23 23 <b>No.</b> 34 28 14 11 4	2.7 2.3 1.6 1.2 <b>Stl/G</b> 1.5 0.8 0.7 0.7 0.7
147 105 87 <b>Reb</b> 248 224 147 105 87 <b>No.</b> 87 84 72 29 13 <b>No.</b>	4.5 3.8 2.6 Avg/G 7.5 6.8 4.5 3.8 2.6 Avg/G 2.5 2.2 1.0 0.4 Avg/G	Ryan Larson Fletcher Magee Tray Hollowell  Steals Cameron Jackson Ryan Larson Fletcher Magee Keve Aluma Storm Murphy  Blocked Shots Cameron Jackson Keve Aluma Matt Pegram Chevez Goodwin Michael Manning Jr.	33 33 33 33 33 33 33 32 <b>G</b> 33 33 32 6	77 54 38  No. 51 28 25 23 23 No. 34 28 14 11 4	2.3 1.6 1.2 Stl/G 1.5 0.8 0.7 0.7 0.7 Blk/G 0.8 0.5 0.3
105 87 <b>Reb</b> 248 224 147 105 87 <b>No.</b> 87 84 72 29 13 <b>No.</b> 161	3.8 2.6 Avg/G 7.5 6.8 4.5 3.8 2.6 Avg/G 2.5 2.2 1.0 0.4 Avg/G	Fletcher Magee Tray Hollowell  Steals Cameron Jackson Ryan Larson Fletcher Magee Keve Aluma Storm Murphy  Blocked Shots Cameron Jackson Keve Aluma Matt Pegram Chevez Goodwin Michael Manning Jr.	33 33 33 33 33 33 32 <b>6</b> 33 33 28 33 16	54 38 No. 51 28 25 23 23 No. 34 28 14 11 4	1.6 1.2 Stl/G 1.5 0.8 0.7 0.7 0.7 1.0 0.8 0.5 0.3
87  Reb 248 224 147 105 87  No. 87 84 72 29 13 No. 161	2.6  Avg/G  7.5 6.8 4.5 3.8 2.6  Avg/G  2.5 2.2 1.0 0.4  Avg/G	Tray Hollowell  Steals  Cameron Jackson Ryan Larson Fletcher Magee Keve Aluma Storm Murphy  Blocked Shots  Cameron Jackson Keve Aluma Matt Pegram Chevez Goodwin Michael Manning Jr.	33 33 33 33 32 <b>G</b> 33 33 28 33 16	38  No. 51 28 25 23 23  No. 34 28 14 11 4	1.2 Stl/G 1.5 0.8 0.7 0.7 Blk/G 1.0 0.8 0.5 0.3 0.3
Reb  248 224 147 105 87  No.  87  44 72 29 13  No. 161	Avg/G  7.5 6.8 4.5 3.8 2.6  Avg/G  2.6 2.5 2.2 1.0 0.4  Avg/G	Steals Cameron Jackson Ryan Larson Fletcher Magee Keve Aluma Storm Murphy  Blocked Shots Cameron Jackson Keve Aluma Matt Pegram Chevez Goodwin Michael Manning Jr.	G 33 33 33 32 <b>G</b> 33 33 28 33 16	No. 51 28 25 23 23 No. 34 28 14 11 4	Stl/G  1.5 0.8 0.8 0.7 0.7  Blk/G  0.5 0.5 0.3
248 224 147 105 87 <b>No.</b> 87 84 72 29 13 <b>No.</b>	7.5 6.8 4.5 3.8 2.6 <b>Avg/G</b> 2.6 2.5 2.2 1.0 0.4 <b>Avg/G</b>	Cameron Jackson Ryan Larson Fletcher Magee Keve Aluma Storm Murphy  Blocked Shots Cameron Jackson Keve Aluma Matt Pegram Chevez Goodwin Michael Manning Jr.	33 33 33 33 32 <b>G</b> 33 33 28 33 16	51 28 25 23 23 <b>No.</b> 34 28 14 11 4	1.5 0.8 0.7 0.7 0.7 <b>Bik/G</b> 1.0 0.8 0.5
224 147 105 87 <b>No.</b> 87 84 72 29 13 <b>No.</b>	6.8 4.5 3.8 2.6 <b>Avg/G</b> 2.6 2.5 2.2 1.0 0.4 <b>Avg/G</b>	Ryan Larson Fletcher Magee Keve Aluma Storm Murphy  Blocked Shots Cameron Jackson Keve Aluma Matt Pegram Chevez Goodwin Michael Manning Jr.	33 33 32 <b>G</b> 33 33 28 33 16	28 25 23 23 <b>No.</b> 34 28 14 11 4	0.8 0.7 0.7 0.7 <b>Blk/G</b> 0.8 0.5 0.3
147 105 87 <b>No.</b> 87 84 72 29 13 <b>No.</b>	4.5 3.8 2.6 Avg/G 2.6 2.5 2.2 1.0 0.4 Avg/G	Fletcher Magee Keve Aluma Storm Murphy  Blocked Shots Cameron Jackson Keve Aluma Matt Pegram Chevez Goodwin Michael Manning Jr.	33 33 32 <b>G</b> 33 33 28 33 16	25 23 23 <b>No.</b> 34 28 14 11 4	0.8 0.7 0.7 <b>Bik/G</b> 1.0 0.8 0.5 0.3
105 87 <b>No.</b> 87 84 72 29 13 <b>No.</b>	3.8 2.6 Avg/G 2.6 2.5 2.2 1.0 0.4 Avg/G	Keve Aluma Storm Murphy  Blocked Shots Cameron Jackson Keve Aluma Matt Pegram Chevez Goodwin Michael Manning Jr.	33 32 <b>G</b> 33 33 28 33 16	23 23 <b>No.</b> 34 28 14 11 4	0.7 0.7 <b>Bik/G</b> 1.0 0.8 0.5 0.3
87 87 84 72 29 13 <b>No.</b>	2.6 Avg/G 2.6 2.5 2.2 1.0 0.4 Avg/G	Storm Murphy  Blocked Shots  Cameron Jackson Keve Aluma Matt Pegram Chevez Goodwin Michael Manning Jr.	32 <b>G</b> 33 33 28 33 16	23 No. 34 28 14 11 4	0.7 Blk/G 1.0 0.8 0.5 0.3 0.3
No. 87 84 72 29 13 <b>No.</b>	2.6 Avg/G 2.6 2.5 2.2 1.0 0.4 Avg/G	Blocked Shots Cameron Jackson Keve Aluma Matt Pegram Chevez Goodwin Michael Manning Jr.	33 33 28 33 16	No. 34 28 14 11 4	Blk/G 0.8 0.5 0.3
87 84 72 29 13 <b>No.</b>	2.6 2.5 2.2 1.0 0.4 Avg/G	Cameron Jackson Keve Aluma Matt Pegram Chevez Goodwin Michael Manning Jr.	33 33 28 33 16	34 28 14 11 4	1.0 0.8 0.5 0.3
87 84 72 29 13 <b>No.</b>	2.6 2.5 2.2 1.0 0.4 Avg/G	Cameron Jackson Keve Aluma Matt Pegram Chevez Goodwin Michael Manning Jr.	33 28 33 16	28 14 11 4	1.0 0.8 0.5 0.3
72 29 13 <b>No.</b>	2.2 1.0 0.4 Avg/G	Matt Pegram Chevez Goodwin Michael Manning Jr.	28 33 16	14 11 4	0.5 0.3 0.3
29 13 <b>No.</b> 161	1.0 0.4 <b>Avg/G</b>	Chevez Goodwin Michael Manning Jr.	33 16	11 4	0.3
13 <b>No.</b> 161	0.4 <b>Avg/G</b>	Chevez Goodwin Michael Manning Jr.	16	4	0.3
13 <b>No.</b> 161	0.4 <b>Avg/G</b>	Michael Manning Jr.	16	4	0.3
161		Minutes	_		
161			G	No.	Min/G
		Fletcher Magee	33	1030	31.2
140	4.2	Nathan Hoover	33	932	28.2
76	2.7	Keve Aluma	33	864	26.2
75	2.3	Storm Murphy	32	820	25.6
74	2.2	Cameron Jackson	33	764	23.2
No	Por/G	Turnovers	G	No	TO/G
					2.1
					1.4
					1.3
					1.3
55	1.7	Keve Aluma	33	34	1.0
No					
1					
	No. 93 74 70 67	No. Per/G 93 2.8 74 2.2 70 2.1 67 2.4 55 1.7 No.	No.         Per/G         Turnovers           93         2.8         Cameron Jackson           74         2.2         Fletcher Magee           70         2.1         Ryan Larson           67         2.4         Storm Murphy           55         1.7         Keve Aluma           No.         3         3           3         3         2	No.         Per/G         Turnovers         G           93         2.8         Cameron Jackson         33           74         2.2         Fletcher Magee         33           70         2.1         Ryan Larson         33           67         2.4         Storm Murphy         32           55         1.7         Keve Aluma         33           No.           3         3         3           2         4         4	No.         Per/G         Turnovers         G         No.           93         2.8         Cameron Jackson         33         69           74         2.2         Fletcher Magee         33         46           70         2.1         Ryan Larson         33         42           56         7         2.4         Storm Murphy         32         40           55         1.7         Keve Aluma         33         34           No.           3         3         3           3         3         2

WOFFORD GAME HIGHS WOFFORD GAME LOWS

#### Wofford Basketball Wofford Team High/Low Analysis (as of Mar 14, 2019) All games

		Wofford	I - TEAM GAME HIGHS
POINTS	112		THE CITADEL (01/03/19)
	112		KY. CHRISTIAN (12/06/18)
	107		SAMFORD (01/24/19)
	99		vs VMI (03/09/19)
	99		at The Citadel (02/02/19)
	99		COPPIN ST. (11/21/18)
FIELD GOALS MADE	45		KY. CHRISTIAN (12/06/18)
	43		THE CITADEL (01/03/19)
FIELD GOAL ATTEMPTS	81		KY. CHRISTIAN (12/06/18)
	74		SAMFORD (01/24/19)
FIELD GOAL PERCENTAGE	.672		THE CITADEL (01/03/19)
	.593	(32-54)	vs ETSU (03/10/19)
3 PT FIELD GOALS MADE	20		at The Citadel (02/02/19)
	17		SAMFORD (01/24/19)
3 PT FG ATTEMPTS	36		SAMFORD (01/24/19)
	36		KY. CHRISTIAN (12/06/18)
3 PT FG PERCENTAGE	.606		at The Citadel (02/02/19)
	.591	(13-22)	at Mississippi State (12/19/18)
FREE THROWS MADE	26		COASTAL CARO. (12/09/18)
	21		vs UNC Greensboro (03/11/19)
	21		at Mercer (01/31/19)
FREE THROW ATTEMPTS	34		COASTAL CARO. (12/09/18)
	31	(	at Mercer (01/31/19)
FREE THROW PERCENTAGE	.909	(10-11)	
DEDOUNDS	.889	(16-18)	MARS HILL (11/23/18)
REBOUNDS	55		KY. CHRISTIAN (12/06/18)
ACCICTO	45		at Kansas (12/04/18)
ASSISTS	27		KY. CHRISTIAN (12/06/18)
STEALS	24 20		THE CITADEL (01/03/19)
STEALS	12		MARS HILL (11/23/18)
BLOCKED SHOTS	6		CARVER (11/13/18) vs VMI (03/09/19)
BLOCKED SHOTS	6		WESTERN CARO. (02/09/19)
TURNOVERS	18		at Kansas (12/04/18)
TORNOVERS	17		vs ETSU (03/10/19)
	17		at South Carolina (11/26/18)
FOULS	25		at Mississippi State (12/19/18)
10020	24		at Oklahoma (11/18/18)
	1		ac omanoma (11/10/10/

#### Wofford Basketball Wofford High/Low Analysis (as of Mar 14, 2019) All games

#### Wofford - GAME LOWS

		WOI	TOTO - GAME LOWS
POINTS	47		at Kansas (12/04/18)
	59		FURMAN (01/19/19)
	64		at Oklahoma (11/18/18)
	67		NORTH CAROLINA (11/06/18)
	68		at High Point (11/10/18)
FIELD GOALS MADE	17		at Kansas (12/04/18)
	21		FURMAN (01/19/19)
	21		vs UNC Greensboro (03/11/19)
FIELD GOAL ATTEMPTS	48		vs UNC Greensboro (03/11/19)
	52		MERCER (01/05/19)
	52		at UNC Greensboro (1/10/19)
FIELD GOAL PERCENTAGE	.262		at Kansas (12/04/18)
	.375	(24-64)	
3 PT FIELD GOALS MADE	5		at Kansas (12/04/18)
	. 5		at Western Caro. (12/29/18)
3 PT FG ATTEMPTS	18		vs ETSU (03/10/19)
	19	/=·	at Western Caro. (12/29/18)
3 PT FG PERCENTAGE	.192	(5-26)	
EDEE TUDOWS MADE	.214	(6-28)	
FREE THROWS MADE	4		at High Point (11/10/18) CARVER (11/13/18)
	6		at Oklahoma (11/18/18)
	6		at South Carolina (11/26/18)
FREE THROW ATTEMPTS	8		at High Point (11/10/18)
FREE HIROW ATTEMPTS	8		at Furman (02/23/19)
	8		at Samford (3/2/19)
FREE THROW PERCENTAGE	.389	(7-18)	vs ETSU (03/10/19)
THEE THROW I ENGLITH OF	.462	(6-13)	
	.462	(6-13)	at Oklahoma (11/18/18)
REBOUNDS	22	(,	at Mississippi State (12/19/18)
	26		MERCER (01/05/19)
	26		SAMFORD (01/24/19)
ASSISTS	5		at Kansas (12/04/18)
	8		NORTH CAROLINA (11/06/18)
	8		vs UNC Greensboro (03/11/19)
STEALS	1		at Kansas (12/04/18)
	1		at UNC Greensboro (1/10/19)
BLOCKED SHOTS	1		COPPIN ST. (11/21/18)
	1		at South Carolina (11/26/18)
	1		COASTAL CARO. (12/09/18)
	1		at Mississippi State (12/19/18)

## **OPPONENT GAME HIGHS**

## **OPPONENT GAME LOWS**

#### Wofford Basketball Wofford High/Low Analysis (as of Mar 14, 2019) All games

		Oppo	nent - GAME HIGHS
POINTS	106		SAMFORD (01/24/19)
	98		at Mississippi State (12/19/18)
	84		VMI (02/14/19)
	81		THE CITADEL (01/03/19)
	78		NORTH CAROLINA (11/06/18)
FIELD GOALS MADE	38		SAMFORD (01/24/19)
	34		VMI (02/14/19)
FIELD GOAL ATTEMPTS	69		at ETSU (2/7/19)
	66		vs VMI (03/09/19)
FIELD GOAL PERCENTAGE	.667	(38-57)	SAMFORD (01/24/19)
	.576	(34-59)	VMI (02/14/19)
3 PT FIELD GOALS MADE	14		at Mississippi State (12/19/18)
	12		CHATTANOOGA (01/26/19)
3 PT FG ATTEMPTS	32		THE CITADEL (01/03/19)
	31		KY. CHRISTIAN (12/06/18)
3 PT FG PERCENTAGE	.733		SAMFORD (01/24/19)
	.526	(10-19)	COASTAL CARO. (12/09/18)
FREE THROWS MADE	28		at Mississippi State (12/19/18)
	19		SAMFORD (01/24/19)
	19		MERCER (01/05/19)
	19		at Oklahoma (11/18/18)
FREE THROW ATTEMPTS	36		at Mississippi State (12/19/18)
	30		at Oklahoma (11/18/18)
FREE THROW PERCENTAGE	.950		SAMFORD (01/24/19)
	.864	(19-22)	MERCER (01/05/19)
REBOUNDS	45		at Oklahoma (11/18/18)
ACCICIC	44		at ETSU (2/7/19)
ASSISTS	21		SAMFORD (01/24/19)
CTEALC	21		NORTH CAROLINA (11/06/18)
STEALS	9		vs ETSU (03/10/19)
	9		at Mississippi State (12/19/18)
	9		UNC ASHEVILLE (12/15/18)
	9		at Kansas (12/04/18)
BLOCKED SHOTS	9		at High Point (11/10/18) at Mississippi State (12/19/18)
DLUCKED SHUTS	7		vs ETSU (03/10/19)
TURNOVERS	25		CARVER (11/13/18)
TURNUVERS	23		MARS HILL (11/23/18)
FOULS	25		COASTAL CARO. (12/09/18)
10013	20		VMI (02/14/19)
	20		VI'II (UZ/14/17)

#### Wofford Basketball Wofford High/Low Analysis (as of Mar 14, 2019) All games

		Oppo	onent - GAME LOWS
POINTS	35		CARVER (11/13/18)
	43		at UNC Greensboro (1/10/19)
	46		MARS HILL (11/23/18)
	49		UNC ASHEVILLE (12/15/18)
	50		UNC GREENSBORO (02/16/19)
FIELD GOALS MADE	13		CARVER (11/13/18)
	16		UNC ASHEVILLE (12/15/18)
FIELD GOAL ATTEMPTS	43		at Western Caro. (12/29/18)
	44		UNC ASHEVILLE (12/15/18)
FIELD GOAL PERCENTAGE	.271		CARVER (11/13/18)
	.327	(17-52)	at UNC Greensboro (1/10/19)
3 PT FIELD GOALS MADE	1		at Samford (3/2/19)
	3		at Kansas (12/04/18)
	3		vs UNC Greensboro (03/11/19)
3 PT FG ATTEMPTS	12		UNC ASHEVILLE (12/15/18)
	13		at High Point (11/10/18)
	13		UNC GREENSBORO (02/16/19)
3 PT FG PERCENTAGE	.043	(1-23)	at Samford (3/2/19)
	.130	(3-23)	at Kansas (12/04/18)
FREE THROWS MADE	4		CARVER (11/13/18)
	5		MARS HILL (11/23/18)
	5		KY. CHRISTIAN (12/06/18)
	5		at UNC Greensboro (1/10/19)
FREE THROW ATTEMPTS	7		KY. CHRISTIAN (12/06/18)
	8		CARVER (11/13/18)
	8		at Chattanooga (02/28/19)
FREE THROW PERCENTAGE	.417	(5-12)	at UNC Greensboro (1/10/19)
	.500	(4-8)	CARVER (11/13/18)
	.500	(5-10)	MARS HILL (11/23/18)
	.500	(11-22)	ETSU (12/01/18)
REBOUNDS	15		MERCÈR (01/05/19)
	19		KY. CHRISTIAN (12/06/18)
ASSISTS	4		at UNC Greensboro (1/10/19)
	7		CARVER (11/13/18)
STEALS	2		COASTAL CARO. (12/09/18)
	3		at South Carolina (11/26/18)
	3		KY. CHRISTIAN (12/06/18)
	3		at Western Caro. (12/29/18)
	3		at Mercer (01/31/19)
	3		at Furman (02/23/19)
BLOCKED SHOTS	0		at Oklahoma (11/18/18)
	0		MARS HILL (11/23/18)
	0		WESTERN CARO. (02/09/19)
	0		vs VMI (03/09/19)
TURNOVERS	7		at Oklahoma (11/18/18)
	7		at Kansas (12/04/18)
FOULS	11		at Kansas (12/04/18)
	12		at High Point (11/10/18)

## Game 1 Wofford vs. North Carolina November 6, 2018

W	offord 72 • 13-4, 5-0														
			Total	3-Ptr	i		ound	- 1		ú					
o o	Player				FT-FTA		Def T		PF	TP		TO		Stl	Min
24	Keve Aluma	f	1-2	0-0	1-3	3	5	8	2	3	0	1	0	1	21
33	Cameron Jackson	f	5-6	0-1	2-3	1	3	4	2	12	3	2	2	0	23
03		g	7-15	3-8	6-7	1	0	1	1	23	2	1	0	0	30
05	Storm Murphy	g	0-3	0-0	0-0	0	4	4	1	0	1	3	0	0	25
10	Nathan Hoover	g	5-12	4-7	0-0	0	1	1	1	14	1	1	0	0	31
01	Chevez Goodwin		2-4	0-0	1-2	3		10	2	5	0	1	0	0	17
02	Michael Manning Jr.		0-0	0-0	0-0	0	0	0	0	0	0	0	1	0	14
11			0 0			1				2	1				
12	Michael, Alex		0-0	0-0	0-0	0	0	0	0	0	0	0	0	0	1
14	Cottrell, Drew		0-0 2-5	0-0 2-3	0-0	0	0	0	0	6	0	0	0	0	15
21	Tray Hollowell Donovan Theme-Love		0-0	0-0	0-0	0	0	0	0	0	0	0	0	0	4
31 50	Matt Pegram		3-5	1-2	0-0	0	3	3	2	7	1	0	0	0	17
50			3-5	1-2	0-0	3	3	6	2		1	2	U	U	1/
	Team Totals		25 52	10.21	12-17				15	72	9	13	3	1	200
3FC	6 % 1st Half: 14-29 48.3% 6 % 1st Half: 5-12 41.7% 7 % 1st Half: 3-5 60.0% IC Greensboro 43 • 14	2nd 2nd	half: 9	-9 55.6	5% Gan	ne: 2 ne: 1 ne: 1	0-21	47. 70.							Deadba ebound 3,1
3FC	G % 1st Half: 5-12 41.7% Γ % 1st Half: 3-5 60.0% IC Greensboro 43 ● 14 Player	2nd 2nd	half: 5 half: 9 <b>3-1</b> Total FG-FGA	-9 55.6 -12 75.0 3-Ptr FG-FGA	5% Gan 1% Gan	ne: 1 ne: 1 Reb	0-21 2-17 ound Def T	47. 70. Is	.6% .6%	TP		TO		StI	ebound 3,1 Min
3F0 F1 UN	3 % 1st Half: 5-12 41.7% 1 % 1st Half: 3-5 60.0% IC Greensboro 43 ● 14 Player Kyrin Galloway	2nd 2nd 1-3,	half: 5 half: 9 3-1 Total FG-FGA 2-5	3-Ptr FG-FGA	FT-FTA	Reb	0-21 2-17 ound <u>Def T</u> 3	47. 70. s	.6% .6%	5	0	1	3	Stl 1	ebound 3,1 Min 27
3F0 F1 UN ## 14 21	3 % 1st Half: 5-12 41.7% 1 % 1st Half: 3-5 60.0% 4C Greensboro 43 ● 14 Player Kyrin Galloway James Dickey	2nd 2nd	3-1 Total FG-FGA 2-5 1-3	3-Ptr FG-FGA 0-3 0-0	5% Gan 0% Gan FT-FTA 1-1 1-4	Reb Off I	0-21 2-17 ound Oef T 3	47. 70. s ot 3	.6% .6% PF 3	5 3	0	1	3 1	Stl 1	Min 27
## 14 21 02	3 % 1st Half: 5-12 41.7% T % 1st Half: 3-5 60.0% IC Greensboro 43 ● 14 Player Kyrin Galloway James Dickey Malik Massey	2nd 2nd 1-3,	3-1 Total FG-FGA 2-5 1-3 0-1	3-Ptr FG-FGA 0-3 0-0 0-1	FT-FTA 1-1 1-4 2-2	Reb Off I	0-21 2-17 ound Oef T 3 3	47. 70. s ot 3 6	6% 6% PF 3 3	5 3 2	0 0	1 3 0	3 1 0	Stl 1 1 0	Min 27 20 13
## 14 21 02 10	3 % 1st Half: 5-12 41.7% Γ % 1st Half: 3-5 60.0% IC Greensboro 43 ● 14 Player Kyrin Galloway James Dickey Malik Massey Francis Alonso	2nd 2nd 1-3, f f g	3-1 Total FG-FGA 2-5 1-3 0-1 3-14	3-Ptr FG-FGA 0-3 0-0 0-1 2-6	FT-FTA 1-1 1-4 2-2 0-0	Reb Off I 0 3 0	0-21 2-17 ound Def T 3 3 1	47. 70. s ot 3 6 1 2	PF 3 3 0 3	5 3 2 8	0 0 0	1 3 0 2	3 1 0 0	Stl 1 1 0 1	Min 27 20 13 26
## 14 21 02 10	3% 1st Half: 5-12 41.7% 1% 1st Half: 3-5 60.0% IC Greensboro 43 • 14 Player Kyrin Galloway James Dickey Malik Massey Francis Alonso Demetrius Troy	2nd 2nd 1-3, f f g	3-1 Total FG-FGA 2-5 1-3 0-1 3-14 2-5	3-Ptr FG-FGA 0-3 0-0 0-1 2-6 1-3	FT-FTA  1-1  1-4  2-2  0-0  1-2	Reb Off I 0 3 0 0	0-21 2-17 ound Oef T 3 3 1 2	47. 70. s ot 3 6 1 2	PF 3 3 0 3 0	5 3 2 8 6	0 0 0 0 2	1 3 0 2 2	3 1 0 0	Stl 1 1 0 1 1 1	Min 27 20 13 26 35
## 14 21 02 10 11 01	3 % 1st Half: 5-12 41.7%;	2nd 2nd 1-3, f f g g	3-1 Total FG-FGA 2-5 1-3 0-1 3-14 2-5 5-13	3-Ptr FG-FGA 0-3 0-0 0-1 2-6 1-3 0-2	FT-FTA  1-1  1-4  2-2  0-0  1-2  0-1	Reb Off I 0 3 0 0	0-21 2-17 ound Def T 3 3 1 2 1 2	47. 70. s ot 3 6 1 2 1	PF 3 3 0 3 0 2	5 3 2 8 6 10	0 0 0 0 2 1	1 3 0 2 2 0	3 1 0 0 0	Stl 1 1 0 1 1 1 1 1	Min 27 20 13 26 35 29
## 14 21 02 10 11 01 04	3 % 1st Half: 5-12 41.7% "F0 1st Half: 3-5 60.0% IC Greensboro 43 • 14 Player Kyrin Galloway James Dickey Malik Massey Francis Alonso Demetrius Troy Isaiah Miller Mohammed Abdulsalam	2nd 2nd 1-3, f f g g	## A Half: 5   ## A Half: 5   ## A Half: 9   ## A Half: 5   ## A Half: 9   ## A H	3-Ptr FG-FGA 0-3 0-0 0-1 2-6 1-3 0-2 0-0	FT-FTA 1-1 1-4 2-2 0-0 1-2 0-1 0-0	Reb Off I 0 3 0 0 0	0-21 2-17 ound Def T 3 3 1 2 1 2	s ot 3 6 1 2 1 2 1	PF 3 3 0 3 0 2 1	5 3 2 8 6 10 0	0 0 0 0 2 1	1 3 0 2 2 0 0	3 1 0 0 0 0	Stl 1 1 0 1 1 1 0 0	Min 27 20 13 26 35 29
## 14 21 02 10 11 01 04 13	3 % 1st Half: 3-5 42 41.7% 7 % 1st Half: 3-5 60.0% IC Greensboro 43 • 14 Player Kyrin Galloway James Dickey Malik Massey Francis Alonso Demetrius Troy Isaiah Miller Mohammed Abdulsalam Angelo Allegri	2nd 2nd 1-3, f f g g	3-1 Total FG-FGA 2-5 1-3 0-1 3-14 2-5 5-13 0-0 1-3	-9 55.6 -12 75.0 3-Ptr FG-FGA 0-3 0-0 0-1 2-6 1-3 0-2 0-0 1-3	FT-FTA 1-1 1-4 2-2 0-0 1-2 0-1 0-0 0-0	Reb Off I 0 3 0 0 0 1	0-21 2-17 ound Def T 3 3 1 2 1 2 0 1	47. 70. s s ot 3 6 1 2 1 2 1	PF 3 3 0 3 0 2 1 3	5 3 2 8 6 10 0 3	0 0 0 0 2 1 0	1 3 0 2 2 0 0	3 1 0 0 0 0 0	Stl 1 1 1 0 1 1 1 0 0 0	Min 27 20 13 26 35 29 7
## 14 21 00 11 00 13 35	3 % 1st Half: 5-12 41.7%	2nd 2nd 1-3, f f g g	3-1 Total FG-FGA 2-5 1-3 0-1 3-14 2-5 5-13 0-0 1-3 2-6	3-Ptr FG-FGA 0-3 0-0 0-1 2-6 1-3 0-0 1-3 0-0	FT-FTA 1-1 1-4 2-2 0-0 1-2 0-1 0-0 0-2	Reb Off I 0 3 0 0 0 1	0-21 2-17 ound Def T 3 3 1 2 1 2 0 1 2	47. 70. s ot 3 6 1 2 1 2 1 4	PF 3 3 0 3 0 2 1 3 1	5 3 2 8 6 10 0 3 4	0 0 0 0 2 1 0 0	1 3 0 2 2 0 0 0	3 1 0 0 0 0 0 1	Stil 1 1 0 1 1 1 0 0 0 0	Min 27 20 13 26 35 29 7 8 17
## 14 21 02 10 11 01 04 13	3 % 1st Half: 3-5 12 41.7% 7 % 1st Half: 3-5 60.0% IC Greensboro 43 • 14 Player Kyrin Galloway James Dickey Malik Massey Francis Alonso Demetrius Troy Isaiah Miller Mohammed Abdulsalam Angelo Allegri Eric Hamilton Kaleb Hunter	2nd 2nd 1-3, f f g g	3-1 Total FG-FGA 2-5 1-3 0-1 3-14 2-5 5-13 0-0 1-3	-9 55.6 -12 75.0 3-Ptr FG-FGA 0-3 0-0 0-1 2-6 1-3 0-2 0-0 1-3	FT-FTA 1-1 1-4 2-2 0-0 1-2 0-1 0-0 0-0	Reb Off I 0 3 0 0 0 0 1 0 2	0-21 2-17 ound Def T 3 3 1 2 1 2 0 1 2	47. 70. s ot 3 6 1 2 1 2 1 4 1	PF 3 3 0 3 0 2 1 3	5 3 2 8 6 10 0 3	0 0 0 0 2 1 0	1 3 0 2 2 0 0	3 1 0 0 0 0 0	Stl 1 1 1 0 1 1 1 0 0 0	Min 27 20 13 26 35 29 7
## 14 21 00 11 00 13 35	3 % 1st Half: 5-12 41.7%;	2nd 2nd 1-3, f f g g	3-1 Total FG-FGA 2-5 1-3 0-1 2-5 5-13 0-0 1-3 2-6 1-2	3-Ptr FG-FGA 0-3 0-0 0-1 2-6 1-3 0-2 0-0 1-3 0-2	5% Gan FT-FTA 1-1 1-4 2-2 0-0 1-2 0-1 0-0 0-2 0-0	Reb Off I 0 3 0 0 0 0 1 0 2 1	0-21 2-17 ound Def T 3 3 1 2 1 2 0 1 2 0	47.70. s ot 3 6 1 2 1 1 4 1 2	PF 3 3 0 3 0 2 1 3 1 1	5 3 2 8 6 10 0 3 4 2	0 0 0 0 2 1 0 0 0	1 3 0 2 2 0 0 0 0	3 1 0 0 0 0 0 1 0	Stil 1 1 0 1 1 1 0 0 0 0 0 0	Min 27 20 13 26 35 29 7 8 17
## 14 21 02 10 11 01 04 13 35 44	3 % 1st Half: 5-12 41.7%	2no 2no 1-3, f f g g	3-1 Total FG-FGA 2-5 1-3 0-1 3-14 2-5 5-13 0-0 1-3 2-6 1-2	-9 55.6 12 75.0 3-Ptr FG-FGA 0-3 0-0 1-3 0-2 0-0 1-3 0-0 1-3 0-0	6% Gan FT-FTA 1-1 1-4 2-2 0-0 1-2 0-1 0-0 0-2 0-0	Reb Off I 0 3 0 0 0 0 1 0 2 1 1	ound Def T 3 3 1 2 1 2 0 1 1 2 0 1 1 2	47. 70. s ot 3 6 1 2 1 2 1 4 1 2	6% 6% 7 7 8 9 9 9 9 9 9 9 9 9 9 9 9 1 1 1 1 1 1 1	5 3 2 8 6 10 0 3 4	0 0 0 0 2 1 0 0	1 3 0 2 2 0 0 0	3 1 0 0 0 0 0 1	Stl 1 1 1 0 0 0 0 0 0 0 5	Min 27 20 13 26 35 29 7 8 17 18 200
## 14 21 02 10 11 01 04 13 35 44	3 % 1st Half: 3-5 42 41.7% 7 % 1st Half: 3-5 60.0% IC Greensboro 43 • 14 Player Kyrin Galloway James Dickey Malik Massey Francis Alonso Demetrius Troy Isaiah Miller Mohammed Abdulsalam Angelo Allegri Eric Hamilton Kaleb Hunter Team Totals 3 % 1st Half: 6-26 23.1%	2no 2no 1-3, f f g g	## display of the content of the con	-9 55.6 12 75.0 3-Ptr FG-FGA 0-3 0-0 0-1 2-6 1-3 0-2 0-0 1-3 0-0 0-1	5% Gan  FT-FTA  1-1  1-4  2-2  0-0  1-2  0-0  0-0  0-2  0-0  5-12	Reb Off I 0 3 0 0 0 0 1 1 1 8	ound Oper T 3 3 1 2 1 2 0 1 1 2 0 1 1 2 7-52	47. 70. s ot 3 6 1 2 1 2 1 4 1 2 2 4 1 2 2 3	6% 6% 7 7 8 9 9 9 9 9 9 9 9 9 9 9 9 9 1 1 1 1 1 1	5 3 2 8 6 10 0 3 4 2	0 0 0 0 2 1 0 0 0	1 3 0 2 2 0 0 0 0	3 1 0 0 0 0 0 1 0	Stl 1 1 1 1 1 1 1 0 0 0 0 0 0 5 1	Min 27 20 13 26 35 29 7 8 17 18 200 Deadba
## 14 21 02 10 11 01 04 13 35 44	3 % 1st Half: 5-12 41.7%	2na 2na f f f g g g	d half: 59 d half: 59 d half: 99 d half: 11	-9 55.6 12 75.0 3-Ptr FG-FGA 0-3 0-0 0-1 2-6 1-3 0-2 0-0 1-3 0-0 0-1 4-19	5% Gan  FT-FTA  1-1  1-4  2-2  0-0  1-2  0-1  0-0  0-2  0-0  5-12  3% Gan  9% Gan	Reb Off I 0 3 0 0 0 0 1 0 2 1 1	0-21 2-17 ound Oper T 3 3 1 2 1 2 0 1 2 0 1 2 0 1 2 7-52	47. 70. s ot 3 6 1 2 1 2 1 4 1 2 2 4 1 2 2 3	6% 6% PFF 3 3 0 3 0 2 1 3 1 1 1 7 7% 1%	5 3 2 8 6 10 0 3 4 2	0 0 0 0 2 1 0 0 0	1 3 0 2 2 0 0 0 0	3 1 0 0 0 0 0 1 0	Stl 1 1 1 1 1 1 1 0 0 0 0 0 0 5 1	Min 27 20 13 26 35 29 7 8 17 18 200 Deadba
## 14 21 02 10 11 01 04 13 35 44 FC 3FC F	3 % 1st Half: 5-12 41.7%	2no	d half: 59 d half: 59 d half: 99 d half: 59 d half: 170 d half: 17	-9 55.6 3-Ptr FG-FGA 0-3 0-0 0-1 2-6 1-3 0-2 0-0 1-3 0-0 0-1 4-19 -26 42.2 -10 10.6 -8 50.0	5% Gan  FT-FTA  1-1  1-4  2-2  0-0  1-2  0-1  0-0  0-2  0-0  5-12  3% Gan  9% Gan	Reb Off I 0 3 0 0 0 0 1 1 0 2 1 1 1 8 ne: 1 1 8	0-21 2-17 ound Oper T 3 3 1 2 1 2 0 1 2 0 1 2 0 1 2 7-52	47. 70. s ot 3 6 1 2 1 1 4 1 2 2 4 1 2 2 2 1 3 2 2 1	6% 6% PFF 3 3 0 3 0 2 1 3 1 1 1 7 7% 1%	5 3 2 8 6 10 0 3 4 2	0 0 0 0 2 1 0 0 0	1 3 0 2 2 0 0 0 0	3 1 0 0 0 0 0 1 0	Stl 1 1 1 1 1 1 1 0 0 0 0 0 0 5 1	Min 27 20 13 26 35 29 7 8 17 18 200 Deadbae
## 14 21 00 11 00 13 35 44 FC 3FC FI	3 % 1st Half: 5-12 41.7% 'Pol 1st Half: 3-5 60.0% IC Greensboro 43 • 14  Player  Kyrin Galloway James Dickey Malik Massey Francis Alonso Demetrius Troy Isaiah Miller Mohammed Abdulsalam Angelo Allegri Eric Hamilton Kaleb Hunter Team Totals 3% 1st Half: 6-26 23.1% 3% 1st Half: 3-9 33.3%	2nd 2nd 1-3, f f f g g g	d half: 5   f half: 9   FG-FGA     2-5   1-3   0-1     3-14   2-5   5-13   0-0     1-3   2-6   1-2     17-52   d half: 11   d half: 1-4     on, Jeremy	3-Ptr FG-FGA 0-3 0-0 0-1 2-6 1-3 0-2 0-0 1-3 0-0 0-1 4-19 -26 42.3 (Mosier	5% Gan  FT-FTA  1-1  1-4  2-2  0-1  0-0  0-2  0-0  5-12  5-12  Gan  Gan	Reb Off I 0 3 0 0 0 0 1 1 0 2 1 1 1 8 ne: 1 1 8	0-21 2-17 ound Oper T 3 3 1 2 1 2 0 1 2 0 1 2 0 1 2 7-52	47. 70. s ot 3 6 1 2 1 1 4 1 2 2 4 1 2 2 2 1 3 2 2 1	6% 6% PFF 3 3 0 3 0 2 1 3 1 1 1 7 7% 1%	5 3 2 8 6 10 0 3 4 2	0 0 0 0 2 1 0 0 0	1 3 0 2 2 0 0 0 0	3 1 0 0 0 0 0 1 0	Stl 1 1 1 1 1 1 1 0 0 0 0 0 0 5 1	Min 27 20 13 26 35 29 7 8 17 18 200 Deadbae
3FC F1 14 21 02 10 11 01 04 13 35 44 FC Office Catte	3 % 1st Half: 5-12 41.7% 7 % 1st Half: 3-5 60.0% IC Greensboro 43 • 14 Player Kyrin Galloway James Dickey Malik Massey Francis Alonso Demetrius Troy Isaiah Miller Mohammed Abdulsalam Angelo Allegri Eric Hamilton Kaleb Hunter Team Totals 5 % 1st Half: 6-26 23.1% 8 1st Half: 3-9 33.33% 7 % 1st Half: 1-4 25.0% 6 ist st Half: 1-4 25.0% cials: Bruce Benedict, Coy Garnhical fouls: Wofford-None. Unindance: 2974	2nd 2nd 1-3, f f f g g g	half: 5   5   half: 5   5   half: 5   5   half: 1   1   half: 1   half: 1   half: 4	3-Ptr FG-FGA 0-3 0-0 0-1 2-6 1-3 0-2 0-0 1-3 0-0 0-1 4-19 -26 42.3 (Mosier	5% Gan  FT-FTA  1-1  1-4  2-2  0-1  0-0  0-2  0-0  5-12  5-12  Gan  Gan	Reb Off I 0 3 0 0 0 0 0 1 1 1 1 8 me: 1 4 me: 5	0-21 2-17 ound Def T 3 3 1 2 0 1 2 0 1 2 0 1 1 2 0 1 1 2 0 1 1 2 0 1 1 1 2 0 1 1 1 1	47. 70. s s ot 3 6 1 2 1 1 2 1 1 2 2 4 32. 21. 41.	6% 6% 7 3 3 0 3 0 2 1 3 1 1 1 7 7%	5 3 2 8 6 10 0 3 4 2	0 0 0 0 0 2 1 0 0 0 1	1 3 0 2 2 0 0 0 0 1	3 1 0 0 0 0 0 0 1 1	Sti 1 1 0 1 1 1 1 0 0 0 0 0 0 5   I R	Min 27 20 13 266 35 29 7 8 17 18 200 20eadbaaebounu 4,1
## 14 21 10 10 11 13 35 44 FC 3FC FI Atte	3 % 1st Half: 5-12 41.7%	f f g g g T	## A Park	-9 55.6 -12 75.0 3-Ptr FG-FGA 0-3 0-0 0-1 2-6 1-3 0-0 0-1 4-19 -26 4-19 -26 4-19 -8 50.0 Mosier Mosier	5% Gan  FT-FTA  1-1  1-4  2-2  0-1  0-0  0-2  0-0  5-12  5-12  Gan  Gan	Reb Off I 0 3 0 0 0 0 0 1 1 0 2 1 1 1 8 ne: 1 1 ne: 5	0-21 2-17 ound Oper T 3 3 1 2 1 2 0 1 2 0 1 2 0 1 2 7-52	47. 70. s s ot 3 6 1 2 1 1 2 1 1 2 2 4 32. 21. 41.	6% 6% 7 3 3 0 3 0 2 1 1 1 7 7%	5 3 2 8 6 10 0 3 4 2	0 0 0 0 0 2 1 0 0 0 1	1 3 0 2 2 0 0 0 0 0 1	3 1 0 0 0 0 0 0 1 1	Stl 1 1 1 0 0 0 0 0 5 [ R	Min 27 20 13 26 35 29 7 8 17 18 200 Deadbae

## Game 3 Wofford vs. Carver November 13, 2018

E														
ru	rman 54 • 15-4													
			Total	3-Ptr			ounds							
##	Player			FG-FGA					TP		TO		Stl	Min
04	Noah Gurley	f	2-8	1-5	1-2	2	2 4	2	6	2	2	1	0	24
32	Matt Rafferty	f	8-14	2-3	5-6	5	3 8	2	23	2	3	0	2	35
45	Clay Mounce	f	0-8	0-3	0-0	2	1 3		0	2	0	1	2	33
10	Alex Hunter	g	2-5	1-3	0-0	0	2 2		5	0	1	0	0	33
23	Jordan Lyons	g	4-14	1-9	1-1	0	4 4		10	4	1	0	0	35
00	Tre Clark		0-2	0-1	0-0	1	3 4		0	0	2	1	0	13
05	Andrew Brown		4-6	2-3	0-1	0	4 4		10	2	1	0	1	24
20	Jalen Slawson		0-0	0-0	0-0	0	0 0	1	0	0	0	0	0	3
	Team Totals		20-57	7-27	7-10	11 2	1 2 20 31	16	54	12	11	3	-	200
3FG	6 % 1st Half: 11-30 36.7% 6 % 1st Half: 6-14 42.9% 7 % 1st Half: 2-2 100.0	2nd	half: 9-		% Gan	ne: 20 ne: 7		5.1% 5.9%	·					eadball bounds 4,4
w.	offord 59 • 15-4		Total	3-Ptr	FT-FTA		ounds Def Tot	PF	тр	Δ	то	Blk	StI	Min
24	Keve Aluma	f	2-4	0-0	1-3	2	7 9	4	5	2	1	1	0	29
33	Cameron Jackson	f	3-7	0-1	1-4	2	3 5		7	2	2	2	1	22
03	Fletcher Magee	q	8-17	4-11	2-2	0	1 1		22	1	4	0	1	38
05	Storm Murphy	q	2-6	2-5	0-0	0	3 3	1	6	3	2	0	0	32
10	Nathan Hoover	q	2-9	1-6	2-2	0	4 4	2	7	1	1	0	0	32
01	Chevez Goodwin		1-3	0-0	1-2	3	3 6	0	3	0	1	0	0	10
11	Ryan Larson		0-2	0-0	0-0	0	0 0	1	0	0	1	0	2	8
21	Tray Hollowell		1-4	1-2	0-0	1	1 2		3	0	0	0	0	13
50	Matt Pegram		2-2	0-0	2-4	3	1 4	3	6	2	0	0	0	16
	Team					1	0 1							
	Totals		21-54	8-25	9-17	12 2	23 35	15	59	11	12	3	4	200
	6 % 1st Half: 10-26 38.5% 6 % 1st Half: 5-12 41.7%	2nd	half: 3-		.% Gan	ne: 8		3.9% 2.0%						eadball bounds 5,2
3FG	Γ % 1st Half: 3-8 37.5%	2na	half: 6	-9 66.7	% Gan	ne: 9	-1/ 54	2.570						
3FG FT Offic Tech Atte		gelm offor	an,Franki d-None.	e Bordeau	ix		-1/ 34	2.5 70						
3FG FT Office Tech Atte 2018	f % 1st Half: 3-8 37.5% cials: Rick Shoulders,Keith Fo nnical fouls: Furman-None. W Indance: 3400 8-19 Men's Basketball. Round ore by periods	gelm offor	an,Franki d-None. Furman v:	e Bordeau	ix	t.	Points	In Paint	Of T/6		2nd	Fa Bre		Bench

## Game 2 Wofford at High Point November 10, 2018

01/12/19 1:00 pm at L	exin	aton. V												
•		g.co, c.	•											
Wofford 90 • 14-4/6-0														
		Total	3-Ptr			oun								
## Player				FT-FTA				PF	TP		TO			Mir
24 Keve Aluma	f	3-4	0-0	3-5	5	1	6	2	9	2	1	1	2	2
33 Cameron Jackson	f	9-14	0-0	5-10	4	6	10	3	23	4	2	0	3	20
03 Fletcher Magee	g	1-9	1-7	2-3	0	2	2	3	5	1	1	0	1	32
05 Storm Murphy	g	3-5	1-2	0-0	0	0	0	1	7	3	2	0	2	2
10 Nathan Hoover	g	10-19	3-9	2-3	0	2	2	3	25	0	0	0	1	3
01 Chevez Goodwin		3-4	0-0	0-0	2	1	3	1	6	1	1	0	0	9
11 Ryan Larson		2-2	0-0	2-2	0	1	1	2	6	2	1	0	1	14
12 Alex Michael		0-0	0-0	0-0	0	0	0	0	0	0	0	0	0	
21 Tray Hollowell		2-7	1-3	0-0	0	3	3	0	5	1	0	0	1	20
31 Donovan Theme-Love	2	0-0	0-0	0-0	0	1	1	0	0	2	0	0	0	4
50 Matt Pegram		2-5	0-2	0-0	0	2	2	1	4	1	1	0	0	12
Team					1	0	1							
Totals		35-69	6-23	14-23	12	19	31	16	90	17	9	1	11	200
VMI 76 • 6-11/0-5								.9%						3
, , ,		Total	3-Ptr	FT-FT^		oun	ds		трІ	٨	TO	RIL	CHI	
** Player		FG-FGA	FG-FGA	FT-FTA	Off	Def	ds Tot	PF	TP 10		TO 2			Mir
## Player 15 Lewis,Myles	f	FG-FGA 5-8	FG-FGA 0-1	0-1	Off 1	Def 4	ds Tot	PF 3	10	3	2	0	0	Mii 18
** Player  15 Lewis,Myles  34 Stephens,Jake	c	FG-FGA 5-8 4-5	FG-FGA 0-1 3-4		Off 1 2	Def 4 3	ds Tot 5	PF 3 2	10 11	3 2	2 5	0	0	Mii 18 26
## Player  15 Lewis,Myles  34 Stephens,Jake  02 Gilkeson,Garrett	c g	FG-FGA 5-8	FG-FGA 0-1 3-4 3-5	0-1 0-0	Off 1 2 1	Def 4 3 6	ds Tot 5 5 7	PF 3 2 1	10 11 17	3	2	0 0	0 0 2	Mii 18 26 34
Player 15 Lewis,Myles 34 Stephens,Jake 05 Gilkeson,Garrett 03 Parham,Bubba	c g	FG-FGA 5-8 4-5 5-10	FG-FGA 0-1 3-4	0-1 0-0 4-4	Off 1 2	Def 4 3	ds Tot 5 5 7	PF 3 2	10 11	3 2 3	2 5 3 4	0 0 0	0	Mir 18 26 34
## Player  15 Lewis,Myles  34 Stephens,Jake  Gilkeson,Garrett  03 Parham,Bubba  12 Bond,Ta'Vonne	c g	5-8 4-5 5-10 2-7 0-1	FG-FGA 0-1 3-4 3-5 2-6 0-0	0-1 0-0 4-4 4-6	Off 1 2 1	Def 4 3 6 2 2	ds Tot 5 5 7 2	PF 3 2 1 3	10 11 17 10 0	3 2 3 4	2 5 3 4 2	0 0 0 0	0 2 0 1	Mii 18 26 34 34 21
** Player  Lewis,Myles  Stephens,Jake Gilkeson,Garrett Parham,Bubba Bond,Ta'Vonne Fahl,Tragen	c g	5-8 4-5 5-10 2-7	FG-FGA 0-1 3-4 3-5 2-6	0-1 0-0 4-4 4-6 0-0	Off 1 2 1 0	Def 4 3 6 2	ds Tot 5 5 7	PF 3 2 1 3 1	10 11 17 10	3 2 3 4 0	2 5 3 4	0 0 0	0 0 2 0	Mii 18 26 34 34 2:
** Player  15 Lewis,Myles  34 Stephens,Jake  05 Gilkeson,Garrett  07 Parham,Bubba  10 Bond,Ta'Vonne  11 Fahl,Tragen  12 Parham,Greg	c g	FG-FGA 5-8 4-5 5-10 2-7 0-1 1-1	FG-FGA 0-1 3-4 3-5 2-6 0-0 0-0	0-1 0-0 4-4 4-6 0-0 0-0	Off 1 2 1 0 0	Def 4 3 6 2 2	ds Tot 5 5 7 2 2	PF 3 2 1 3 1 0	10 11 17 10 0 2	3 2 3 4 0	2 5 3 4 2 0	0 0 0 0 0	0 0 2 0 1	Min 18 26 34 34 2:
## Player  15 Lewis,Myles  34 Stephens,Jake  03 Gilkeson,Garrett  03 Parham,Bubba  12 Bond,Ta'Vonne  10 Fahl,Tragen  10 Fahl,Tragen  11 Arnold,Connor	c g	FG-FGA 5-8 4-5 5-10 2-7 0-1 1-1 3-6	FG-FGA 0-1 3-4 3-5 2-6 0-0 0-0 1-3	0-1 0-0 4-4 4-6 0-0 0-0 3-3	Off 1 2 1 0 0 0	Def 4 3 6 2 2 0 2	ds Tot 5 5 7 2 2 0 3	PF 3 2 1 3 1 0 1	10 11 17 10 0 2 10	3 2 3 4 0 0	2 5 3 4 2 0 3	0 0 0 0 0	0 0 2 0 1 0 3	Mir 18 26 34 34 2:
## Player  15 Lewis,Myles  34 Stephens,Jake  03 Gilkeson,Garrett  03 Parham,Bubba  12 Bond, Ta'Vonne  01 Fahl,Tragen  05 Parham,Greg  1 Arnold,Connor	c g	FG-FGA 5-8 4-5 5-10 2-7 0-1 1-1 3-6 1-1	FG-FGA 0-1 3-4 3-5 2-6 0-0 0-0 1-3 1-1	0-1 0-0 4-4 4-6 0-0 0-0 3-3 0-0	Off 1 2 1 0 0 0 1	Def 4 3 6 2 2 0 2	ds Tot 5 5 7 2 2 0 3	PF 3 2 1 3 1 0 1 0 0	10 11 17 10 0 2 10 3	3 2 3 4 0 0 0	2 5 3 4 2 0 3 0	0 0 0 0 0 0	0 0 2 0 1 0 3	Min 18 26 34 34 2: 24 10
Player  15 Lewis,Myles  34 Stephens,Jake  26 Gilkeson,Garrett  37 Parham,Bubba  18 Bond,Ta'Vonne  18 Fahl,Tragen  38 Parham,Greg  49 Arnold,Connor  50 Creammer,Tyler	c g	FG-FGA 5-8 4-5 5-10 2-7 0-1 1-1 3-6 1-1 2-2	FG-FGA 0-1 3-4 3-5 2-6 0-0 0-0 1-3 1-1 0-0	0-1 0-0 4-4 4-6 0-0 0-0 3-3 0-0 0-0	Off 1 2 1 0 0 0 1 0	Def 4 3 6 2 2 0 2 1 2	ds Tot 5 5 7 2 2 0 3 1	PF 3 2 1 3 1 0 1 0 3	10 11 17 10 0 2 10 3 4	3 2 3 4 0 0 0 0	2 5 3 4 2 0 3 0 1	0 0 0 0 0 0 0 0	0 0 2 0 1 0 3 0	Min 18 26 34 34 2: 24 10
Player  Lewis,Myles  Lewis,Myles  Lewis,Myles  Lewis,Myles  Stephens,Jake  Gilkeson,Garrett  Parham,Bubba  Fahl,Tragen  Fahl,Tragen  Armold,Connor  Creammer,Tyler  Patel,Sarij  Patel,Sarij	c g	FG-FGA 5-8 4-5 5-10 2-7 0-1 1-1 3-6 1-1 2-2	FG-FGA 0-1 3-4 3-5 2-6 0-0 0-0 1-3 1-1 0-0 1-7	0-1 0-0 4-4 4-6 0-0 0-0 3-3 0-0 0-0	Off 1 2 1 0 0 1 0 1 1 1 1	Def 4 3 6 2 2 0 2 1 2 3	ds Tot 5 7 2 2 0 3 1 3 4	PF 3 2 1 3 1 0 1 0 3	10 11 17 10 0 2 10 3 4 9	3 2 3 4 0 0 0 0	2 5 3 4 2 0 3 0 1 2	0 0 0 0 0 0 0 0	0 0 2 0 1 0 3 0 1	Mil 1 2 3 3 3 2 2 2 2 2 2 2 2 2 2 2 2 2 2 2
Player   15	6 2nc 6 2nc 6 2nc 6 2nc	FG-FGA 5-8 4-5 5-10 2-7 0-1 1-1 3-6 1-1 2-2 4-11 27-52 d half: 14 d half: 6 diago,Antoi	FG-FGA 0-1 3-4 3-5 2-6 0-0 0-0 1-3 1-1 0-0 1-7 11-27 -28 50.0 12 33.3 -8 75.0	0-1 0-0 4-4 4-6 0-0 0-0 3-3 0-0 0-0 0-0 11-14 0% Gan 0% Gan	Off 1 2 1 0 0 1 0 1 1 1 1	Def 4 3 6 2 2 0 2 1 2 3 3 28 7-52 1-27	ds Tot 5 5 7 2 2 0 3 1 3 4 4 4 36	PF 3 2 1 3 1 0 0 1 1 0 3 1 1 15 .9% .7%	10 11 17 10 0 2 10 3 4 9	3 2 3 4 0 0 0 0 0	2 5 3 4 2 0 3 0 1 2	0 0 0 0 0 0 0 0	0 0 2 0 1 0 3 0 1 0	Mir 18 26 34 21 22 24 20 20 20 20 20 20 20 20 20 20 20 20 20
## Player  15 Lewis,Myles  34 Stephens,Jake  36 Gilkeson,Garrett  32 Bond,Ta'Vonne  32 Bond,Ta'Vonne  33 Farham,Greg  34 Armold,Connor  35 Creammer,Tyler  36 W 1st Haif: 13-24 54.29  376 W 1st Haif: 13-68.33  Officials: Austin Reeves,Nelson  Technical fous: Wefford-None.  Attendance: 700	6 2nd 6 2nd 6 2nd 7 Santi	FG-FGA 5-8 4-5 5-10 2-7 0-1 1-1 3-6 1-1 2-2 4-11 27-52 d half: 4-d half: 4-d half: 4-d half: 4-d half: 4-d half: 4-d half: 6-iago,Antoione.	FG-FGA 0-1 3-4 3-5 2-6 0-0 0-0 1-3 1-1 0-0 1-7 11-27 -28 50.0 -12 33.3 -8 75.0 ne Dawki	0-1 0-0 4-4 4-6 0-0 0-0 3-3 0-0 0-0 0-0 11-14 0% Gan 0% Gan	Off 1 2 1 0 0 0 1 1 1 1 1 8	Def 4 3 6 2 2 0 2 1 2 3 3 28 7-52 1-27	ds Tot 5 5 7 2 2 0 3 1 3 4 4 4 36	PF 3 2 1 3 1 0 1 0 3 1 1 15 	10 11 17 10 0 2 10 3 4 9	3 2 3 4 0 0 0 0 0 1	2 5 3 4 2 0 3 0 1 2	0 0 0 0 0 0 0 0 0 1 0	0 0 2 0 1 0 3 0 1 0	Miii 18 20 34 34 21 10 29 200 Deadtt
## Player  15 Lewis,Myles  34 Stephens,Jake  36 Gilkeson,Garrett  37 Parham,Bubba  18 Bond,Ta'Vonne  38 Farham,Greq  39 Arnold,Connor  30 Parham,Greq  31 Patel,Sarju  Team  Totals  F6 % 1st Half: 13-24 54.29  3F6 % 1st Half: 7-15 46.7%  5F % 1st Half: 7-15 46.7%  5F % 1st Half: 7-15 -6.7%  3F6 % 1st Half: 7-1	g g g g g % 2nc 6 2nc Santi VMI-N	FG-FGA 5-8 4-5 5-10 2-7 0-1 1-1 3-6 1-1 2-2 4-11 27-52 d half: 14 d half: 4- d half: 6- diago,Antolone.	FG-FGA 0-1 3-4 3-5 2-6 0-0 0-0 1-3 1-1 0-0 1-7 11-27 -28 50.0 12 33.3 -8 75.0 ne Dawki	0-1 0-0 4-4 4-6 0-0 0-0 3-3 0-0 0-0 0-0 11-14 0% Gan 9% Gan	Off 1 2 1 0 0 0 1 1 1 1 1 8	Def 4 3 6 2 2 0 2 1 2 3 3 28 7-52 1-14	ds Tot 5 7 2 2 0 3 1 3 4 4 4 36	PF 3 2 1 3 1 0 0 1 0 3 1 1 15 9% 6%	10 11 17 10 0 2 10 3 4 9	3 2 3 4 0 0 0 0 0 0 1	2 5 3 4 2 0 3 0 1 2 22 22	0 0 0 0 0 0 0 0 0 1 0	0 0 2 0 1 0 3 0 1 0	Min 18 26 34 34 22 24 2 20 29 200 Deadble below 1
## Player  15 Lewis,Myles  34 Stephens,Jake  36 Gilkeson,Garrett  32 Bond,Ta'Vonne  32 Bond,Ta'Vonne  33 Farham,Greg  34 Armold,Connor  35 Creammer,Tyler  36 W 1st Haif: 13-24 54.29  376 W 1st Haif: 13-68.33  Officials: Austin Reeves,Nelson  Technical fous: Wefford-None.  Attendance: 700	6 2nd 6 2nd 6 2nd 7 Santi	FG-FGA 5-8 4-5 5-10 2-7 0-1 1-1 3-6 1-1 2-2 4-11 27-52 d half: 14 d half: 4- d half: 4- d half: 5- diago,Antoione.	FG-FGA 0-1 3-4 3-5 2-6 0-0 0-0 1-3 1-1 0-0 1-7 11-27 -28 50.0 -12 33.3 -8 75.0 ne Dawki	0-1 0-0 4-4 4-6 0-0 0-0 3-3 0-0 0-0 0-0 11-14 0% Gan 9% Gan	Off 1 2 1 0 0 0 1 1 1 1 1 8	Def 4 3 6 2 2 0 2 1 2 3 3 28 7-52 1-27 1-14	ds Tot 5 7 2 2 0 3 1 3 4 4 4 36	PF 3 2 1 3 1 0 0 1 0 3 1 1 15 -9% -6%	10 11 17 10 0 2 10 3 4 9	3 2 3 4 0 0 0 0 0 0 1 13	2 5 3 4 2 0 3 0 1 2 22	0 0 0 0 0 0 0 0 0 0 1 0	0 0 2 0 1 0 3 0 1 0 7	Mii 14 20 3-3 3-2 20 20 20 20 20 20 20 20 20 20 20 20 20

## Game 4 Wofford at Oklahoma November 18, 2018

Samford vs Wofford 01/24/19 7:00 pm at													
Samford 106 • 12-9													
		Total	3-Ptr		Reb	ound:	s .						
## Player		FG-FGA	FG-FGA	FT-FTA	Off [	Def T	ot P	F TP	Α	TO	Blk	Stl	Min
21 Robert Allen	f	5-7	3-3	6-6	0	8	8	3 19	1	3	1	0	41
32 Ruben Guerrero	С	8-10	0-0	0-0	2	5	7	16	1	2	2	0	39
00 Brandon Austin	q	11-15	6-8	3-3	0	1	1	2 31	2	1	0	1	40
03 Josh Sharkey	q	8-14	0-1	3-4	2	2	4	3 19	16	8	0	3	43
04 Myron Gordon	g	3-7	1-2	7-7	0	2	2	2 14	1	1	0	0	38
05 Deandre Thomas		1-2	1-1	0-0	0	0	0	1 3	0	0	0	1	14
15 Stefan Lakic		0-0	0-0	0-0	0	0	0	1 0	0	1	0	0	4
22 Logan Dye		2-2	0-0	0-0	0	0	0	0 4	0	1	0	0	6
Team					0	Ō	Ō						
Totals		38-57	11-15	19-20	4	18 2	22 1	2 106	21	17	3	5	225
Wofford 107 • 16-4, 8-0													
wonona 107 € 10-4, 8-0		Total	3-Ptr		Reb	ound	s						
•		Total FG-FGA		FT-FTA		ound: Def T		F TP	ΙA	то	Blk	StI	Min
** Player	f	FG-FGA	FG-FGA		Off [	Def T	ot P			TO 1		Stl 3	Min 37
## Player 24 Keve Aluma	f	FG-FGA 6-9	FG-FGA 0-0	FT-FTA 0-0 3-4	Off E	0ef T 7 1	ot P	2 12	1	1	Blk 1	3	Min 37 32
** Player 24 Keve Aluma 33 Cameron Jackson	f	FG-FGA 6-9 7-11	FG-FGA	0-0	Off [	7 1 3	ot P	2 12 4 19	1 9	1	1		37 32
** Player 24 Keve Aluma 33 Cameron Jackson 03 Fletcher Magee	f g	FG-FGA 6-9	FG-FGA 0-0 2-2	0-0 3-4	Off 0	0ef T 7 1	ot P	2 12	1	1	1	3	37
Player Keve Aluma Cameron Jackson Fletcher Magee Storm Murphy	f g g	FG-FGA 6-9 7-11 11-24	FG-FGA 0-0 2-2 7-19	0-0 3-4 2-2	Off 0 5 5 0	7 1 3 1	ot P	2 12 4 19 3 31	1 9 5	2 2	1 1 0	3 2 0	37 32 40
Player  Keve Aluma  Cameron Jackson  Fletcher Magee  Storm Murphy  Nathan Hoover	f g	FG-FGA 6-9 7-11 11-24 4-4	FG-FGA 0-0 2-2 7-19 3-3	0-0 3-4 2-2 0-1	Off 0 5 5 0 0	7 1 3 1 0	ot P	2 12 4 19 3 31 2 11	1 9 5 2	1 2 2 3	1 1 0 0	3 2 0 1	37 32 40 33
Player  Keve Aluma  Cameron Jackson  Fletcher Magee  Storm Murphy  Nathan Hoover  Chevez Goodwin	f g g	FG-FGA 6-9 7-11 11-24 4-4 8-14	FG-FGA 0-0 2-2 7-19 3-3 4-7	0-0 3-4 2-2 0-1 3-3	5 5 0 0	7 1 3 1 0 1	ot P	2 12 4 19 3 31 2 11 4 23	1 9 5 2 0	1 2 2 3 0	1 0 0 0	3 2 0 1 0	37 32 40 33 33
Player  Keve Aluma  Cameron Jackson  Fletcher Magee  Storm Murphy  Nathan Hoover  Chevez Goodwin  Ryan Larson	f g g	FG-FGA 6-9 7-11 11-24 4-4 8-14 1-1	FG-FGA 0-0 2-2 7-19 3-3 4-7 0-0	0-0 3-4 2-2 0-1 3-3 0-0	Off 0 5 0 0 0 2	7 1 3 1 0 1	ot P 12 8 1 0 1 3	2 12 4 19 3 31 2 11 4 23 2 2	1 9 5 2 0 2	1 2 2 3 0 1	1 0 0 0 1	3 2 0 1 0	37 32 40 33 33 8
Player  Keve Aluma Cameron Jackson Fletcher Magee Storm Murphy Nathan Hoover Chevez Goodwin Ryan Larson Tray Hollowell	f g g	FG-FGA 6-9 7-11 11-24 4-4 8-14 1-1 0-3	FG-FGA 0-0 2-2 7-19 3-3 4-7 0-0 0-3	0-0 3-4 2-2 0-1 3-3 0-0 0-0	5 5 0 0 0 2	7 1 3 1 0 1 1 0	ot P 12 8 1 0 1 3 0	2 12 4 19 3 31 2 11 4 23 2 2	1 9 5 2 0 2	1 2 2 3 0 1	1 0 0 0 1	3 2 0 1 0 0	37 32 40 33 33 8 12
Player  Keve Aluma  Cameron Jackson  Fletcher Magee  Storm Murphy  Nathan Hoover  Chevez Goodwin  Ryan Larson  Tray Hollowell  Donovan Theme-Love	f g g	FG-FGA 6-9 7-11 11-24 4-4 8-14 1-1 0-3 1-2	FG-FGA 0-0 2-2 7-19 3-3 4-7 0-0 0-3 1-1	0-0 3-4 2-2 0-1 3-3 0-0 0-0	Off 0 5 5 0 0 0 2 0	7 1 3 1 0 1 1 0 0 0	ot P 12 8 1 0 1 3 0 0 0 0	2 12 4 19 3 31 2 11 4 23 2 2 0 0	1 9 5 2 0 2 0	1 2 2 3 0 1 1	1 0 0 0 1 0	3 2 0 1 0 0 0	37 32 40 33 33 8 12 4
Reve Aluma	f g g	FG-FGA 6-9 7-11 11-24 4-4 8-14 1-1 0-3 1-2 1-1 2-5	FG-FGA 0-0 2-2 7-19 3-3 4-7 0-0 0-3 1-1 0-0 0-1	0-0 3-4 2-2 0-1 3-3 0-0 0-0 0-0 0-0	Off I	0 1 1 0 0 0 1 0 0 0 1 0 0 0 0 1 0 0 0 0	ot P 12 8 1 0 1 3 0 0 1 1 0 0 1 0	2 12 4 19 3 31 2 11 4 23 2 2 0 0 0 3 2 2 1 4	1 9 5 2 0 2 0 1 0 2	1 2 2 3 0 1 1 2 0	1 0 0 0 1 0 0 0	3 2 0 1 0 0 0 1 1	37 32 40 33 33 8 12 4 13
## Player  24 Keve Aluma  33 Cameron Jackson  33 Fletcher Magee  55 Storm Murphy  10 Nathan Hoover  11 Chevez Goodwin  11 Ryan Larson  11 Tray Hollowell  31 Donovan Theme-Love  50 Matt Pegram  Team  Totals  FG % 1st Half: 18-31 58.1%  56 % 1st Half: 6-13 46.2%	f g g g	FG-FGA 6-9 7-11 11-24 4-4 8-14 1-1 0-3 1-2 1-1 2-5 41-74 I half: 18	FG-FGA 0-0 2-2 7-19 3-3 4-7 0-0 0-3 1-1 0-0 0-1 17-36 50.0 19 47.4	0-0 3-4 2-2 0-1 3-3 0-0 0-0 0-0 0-0 0-0 0-0	Off I 5 5 0 0 0 0 2 0 0 0 0 0 12 5-7 2-4	Def T 7 1 3 1 0 1 1 0 0 0 0 1 0 1 0 1 0 1 1 0 1 0	ot P 2	2 12 4 19 3 31 2 11 4 23 2 2 0 0 0 3 2 2 1 4	1 9 5 2 0 2 0 1 0 2 2	1 2 2 3 0 1 1 2 0 0	1 0 0 0 1 0 0 0 0 0 3	3 2 0 1 0 0 0 0 1 1 1 0	37 32 40 33 33 8 12 4 13 13
Player  Keve Aluma Cameron Jackson Fletcher Magee Storm Murphy Nathan Hoover Chevez Goodwin Ryan Larson Tray Hollowell Donovan Theme-Love Matt Pegram Team Totals  FG % 1st Half: 18-31 58.1%	f g g g g	FG-FGA 6-9 7-11 11-24 4-4 8-14 1-1 0-3 1-2 1-1 2-5 41-74 I half: 18 half: 9 half: 5 ago,Jeren rd-None.	FG-FGA 0-0 2-2 7-19 3-3 4-7 0-0 0-3 1-1 0-0 0-1 17-36 19 47.4 -6 83.3 ny Mosier	0-0 3-4 2-2 0-1 3-3 0-0 0-0 0-0 0-0 0-0 0-0 0-0 0-0	Off I 5 5 0 0 0 2 0 0 0 0 0 12 5-7 2-4 2-3	Def T 7 1 3 1 0 1 1 0 0 0 0 1 0 1 0 1 0 1 1 0 1 0	ot P 2 8 1 0 1 3 0 0 0 1 0 0 1 0 0 1 0 0 1 0 0 1 0 0 1 0 0 1 0 0 1 0 0 1 0 0 1 0 0 1 0 0 0 1 0 0 0 1 0 0 0 1 0 0 0 1 0 0 0 0 1 0 0 0 0 0 1 0	2 12 4 19 3 31 2 11 4 23 2 2 0 0 0 3 2 2 1 4 0 107 Game:	1 9 5 2 0 2 0 1 0 2 2	1 2 2 3 0 1 1 2 0 0	1 0 0 0 1 0 0 0 0 0	3 2 0 1 0 0 0 0 1 1 1 0	37 32 40 33 33 8 12 4 13 13
## Player  24 Keve Aluma 33 Cameron Jackson 51 Fletcher Magee 55 Storm Murphy 10 Nathan Hoover 11 Chevez Goodwin 11 Ryan Larson 12 Tray Hollowell 13 Donovan Theme-Love 14 Matt Pegram 15 Team 16 Team 17 Totals 18 FG % 1st Half: 18-31 58.1% 18 G % 1st Half: 6-13 46.2% 17 % 1st Half: 1-1 10.00  17 Gidsis: Jonathan Wall, Nelson S 17 Technical folus: Samford-None. W  Attendance: 2010 2018-19 Men's Basketball. Round:  Score by Periods 1	g g g g g 2ncc 2ncc 2ncc 2ncc 2ncc 2ncc	FG-FGA 6-9 7-11 11-24 4-4 8-14 1-1 0-3 1-2 1-1 2-5 41-74 Half: 18 Half: 9- half: 9- half: 9- half: 9- sago,Jeren rd-None. Samford v 2nd OT	FG-FGA  0-0 2-2 7-19 3-3 4-7 0-0 0-3 1-1 0-0 0-1 17-36 19 47.4 6-6 83.3 ny Mosier  Vs Wofforce  Total	0-0 3-4 2-2 0-1 3-3 0-0 0-0 0-0 0-0 0-0 8-10 % OT: % OT:	Off I 5 5 0 0 0 0 2 0 0 0 0 0 12 5-7 2-4 2-3	Def T 7 1 3 1 0 1 1 0 0 0 1 0 1 4 2 71. 50. 66.	ot P  2    3	2 12 4 19 3 31 2 11 4 23 2 2 0 0 0 3 2 2 1 4 0 107 Game: Game:	1 9 5 2 0 2 0 1 0 2 2 2 2 41-17-8-1	1 2 2 3 0 1 1 2 0 0 0 12 74 5 36 4 8 2 2 nd	1 1 0 0 0 0 1 0 0 0 0 0 0 3 3 55.4% 77.2%	3 2 0 1 0 0 0 1 1 1 0 8	37 32 40 33 33 8 12 4 13 13
## Player  24 Keve Aluma 33 Cameron Jackson 35 Fletcher Magee 05 Storm Murphy 10 Nathan Hoover 11 Ryan Larson 12 Tray Hollowell 31 Donovan Theme-Love 50 Matt Pegram 10 Totals 15 F6 % 1st Half: 18-31 58.1% 3F6 % 1st Half: 6-13 46.2% 15 F7 % 1st Half: 6-13 46.2% 15 F7 % 1st Half: 6-19 46.2% 16 The Market	g g g g g	FG-FGA 6-9 7-11 11-24 4-4 8-14 1-1 0-3 1-2 1-1 2-5 41-74 Half: 18 half: 9-half: 5 ago, Jeren rd-None. Samford v	FG-FGA 0-0 2-2 7-19 3-3 4-7 0-0 0-3 1-1 0-0 0-1 17-36 19 47.4 -6 83.3 ny Mosier ss Wofforc Total 106	0-0 3-4 2-2 0-1 3-3 0-0 0-0 0-0 0-0 0-0 8-10 % OT: % OT:	Off I 5 5 0 0 0 0 0 0 0 12 5-7 2-4 2-3	Def T 7 1 3 1 0 1 1 0 0 0 0 1 0 1 0 1 0 1 1 0 1 0	ot P  2   8   8   1   0   1   1   3   3   0   0   0   1   1   3   3   0   0   0   1   1   0   0   26   2   4 %   0 %   7 %   6   7 %	2 12 4 19 3 31 2 11 4 23 2 2 0 0 0 3 2 2 1 4 0 107 Game: Game:	1 9 5 2 0 2 0 1 0 2 2 2 2 41-17-8-1	1 2 2 3 0 1 1 2 0 0 0 12 74 5 36 4 8 2 2 nd	1 1 0 0 0 0 1 0 0 0 0 0 3 3 55.4%	3 2 0 1 0 0 0 1 1 0 8 8 st taak	37 32 40 33 33 8 12 4 13 13

## Game 5 Wofford vs. Coppin State November 21, 2018

Ch	attanooga 69 • 10-12, 5	5-4	ı												
			Total	3-Ptr		Reb	ooun	ds							
	Player	F	G-FGA	FG-FGA	FT-FTA	Off	Def	Tot	PF	TP	Α	ТО	Blk	Stl	Min
15	Ramon Vila	f	2-6	0-0	0-0	1	4	5	2	4	1	3	0	0	28
34	Kevin Easley	f	5-11	2-5	2-2	2	6	8	1	14	2	0	1	1	28
01	Jonathan Scott	g	2-3	2-3	0-0	0	0	0	0	6	0	1	0	0	23
02	Jerry Johnson	g	7-10	3-5	2-2	1	3	4	1	19	1	2	0	1	28
03		g	4-11	3-7	0-0	0	7	7	1	11	2	2	0	2	29
04	Maurice Commander		0-2	0-2	0-0	0	0	0	0	0	3	0	0	0	17
05	Donovann Toatley		3-7	1-3	2-3	0	0	0	2	9	1	2	0	0	22
21	Duane Moss		0-1	0-1	0-0	0	0	0	1	0	0	0	0	0	3
22	Keigan Kerby		1-5	1-2	0-0	0	1	1	4	3	0	0	0	1	10
33	Thomas Smallwood		1-3	0-1	1-2	1	1	2	2	3	0	1	0	0	12
	Team Totals	4	25-59	12-29	7-9	5	22	0 27	14	69	10	11	1	5	200
	Γ % 1st Half: 0-1 0.0% 2	nu i	half: 7	-8 87.5	70 Gail	ne:	7-9	//	.8%						2,2
Wd	offord 80 • 17-4, 9-0	iiu i			70 Gail				.8%						2,2
	offord 80 • 17-4, 9-0		Total	3-Ptr		Reb	ooun	ds .		трІ	Λ	TO	RIL	SH	,
	offord 80 • 17-4, 9-0	F	Total G-FGA	3-Ptr FG-FGA	FT-FTA	Reb	oun Def	ds Tot	.8% PF 4	TP			Blk 0	StI	Min
## 24 33	offord 80 ● 17-4, 9-0  Player  Keve Aluma		Total	3-Ptr		Reb	ooun	ds .	PF 4	13	1	TO 2 1	Blk 0	Stl 0	,
##	Player Keve Aluma Cameron Jackson	f f	Total G-FGA 6-8	3-Ptr FG-FGA 0-0	FT-FTA 1-3	Ret Off	ooun Def 2	ds Tot	PF			2	0	0	Min 23
## 24 33	Player Keve Aluma Cameron Jackson Fletcher Magee	F	Total G-FGA 6-8 6-13	3-Ptr FG-FGA 0-0 0-0	FT-FTA 1-3 4-4	Reb Off 3	Def 2	ds Tot 5	PF 4 3	13 16	1	2	0	0	Min 23 28
## 24 33 03	Player Keve Aluma Cameron Jackson Fletcher Magee Storm Murphy	f f	Total FG-FGA 6-8 6-13 8-18	3-Ptr FG-FGA 0-0 0-0 6-13	FT-FTA 1-3 4-4 2-2	Ret Off 3 2	Def 2 11 4	ds Tot 5 13	PF 4 3 1	13 16 24	1 2 2	2 1 1	0 3 0	0	Min 23 28 35
## 24 33 03 05	Player Keve Aluma Cameron Jackson Fletcher Magee Storm Murphy	f f g	Total FG-FGA 6-8 6-13 8-18 0-4	3-Ptr FG-FGA 0-0 0-0 6-13 0-3	FT-FTA 1-3 4-4 2-2 0-0	Ret Off 3 2 0	Def 2 11 4 1	ds Tot 5 13 4	PF 4 3 1 1	13 16 24 0	1 2 2 3	2 1 1 0	0 3 0 0	0 0 0	Min 23 28 35 25
## 24 33 03 05 10	Player Keve Aluma Cameron Jackson Fletcher Magee Storm Murphy Nathan Hoover	f f g	Total FG-FGA 6-8 6-13 8-18 0-4 2-8	3-Ptr FG-FGA 0-0 0-0 6-13 0-3 1-2 0-0 0-0	FT-FTA 1-3 4-4 2-2 0-0 2-2	Ret Off 3 2 0 0	Def 2 11 4 1 1 2 3	ds Tot 5 13 4 1 1 6 4	PF 4 3 1 1 0	13 16 24 0 7	1 2 2 3 0 0 4	2 1 1 0 0 2 0	0 3 0 0	0 0 0 1	Min 23 28 35 25 28 17 15
## 24 33 03 05 10 01	offord 80 • 17-4, 9-0  Player  Keve Aluma Cameron Jackson Fletcher Magee Storm Murphy Nathan Hoover Chevez Goodwin Ryan Larson Tray Hollowell	f f g	Total -G-FGA 6-8 6-13 8-18 0-4 2-8 3-5 0-0 2-5	3-Ptr FG-FGA 0-0 0-0 6-13 0-3 1-2 0-0 0-0 2-3	FT-FTA 1-3 4-4 2-2 0-0 2-2 0-0 0-0 0-0	Ret Off 3 2 0 0 0 4 1	Def 2 11 4 1 1 2 3	ds Tot 5 13 4 1 1 6 4	PF 4 3 1 1 0 2 0 0 0	13 16 24 0 7 6 0	1 2 2 3 0 0 4 2	2 1 1 0 0 2 0	0 3 0 0 0 1 0	0 0 0 1 1 1 0	Min 23 28 35 25 28 17 15 13
## 24 33 03 05 10 01 11 21 31	Player Keve Aluma Cameron Jackson Fletcher Magee Storm Murphy Nathan Hoover Chevez Goodwin Ryan Larson Tray Hollowell Donovan Theme-Love	f f g	Total 6-8 6-13 8-18 0-4 2-8 3-5 0-0 2-5 0-0	3-Ptr FG-FGA 0-0 0-0 6-13 0-3 1-2 0-0 0-0 2-3 0-0	FT-FTA 1-3 4-4 2-2 0-0 2-2 0-0 0-0 0-0	Ret Off 3 2 0 0 0 4 1 0	Def 2 11 4 1 1 2 3 1	ds Tot 5 13 4 1 1 6 4 1 0	PF 4 3 1 1 0 2 0 0 0 0 0	13 16 24 0 7 6 0 6	1 2 2 3 0 0 4 2	2 1 1 0 0 2 0 0	0 3 0 0 0 1 0 0	0 0 0 1 1 1 0 0	Min 23 28 35 25 28 17 15 13 4
## 24 33 03 05 10 01 11 21 31	offord 80 • 17-4, 9-0  Player  Keve Aluma Cameron Jackson Fletcher Magee Storm Murphy Nathan Hoover Chevez Goodwin Ryan Larson Tray Hollowell Donovan Theme-Love Matt Pegram	f f g	Total -G-FGA 6-8 6-13 8-18 0-4 2-8 3-5 0-0 2-5	3-Ptr FG-FGA 0-0 0-0 6-13 0-3 1-2 0-0 0-0 2-3	FT-FTA 1-3 4-4 2-2 0-0 2-2 0-0 0-0 0-0	Ret Off 3 2 0 0 0 4 1 0 0 3	Def 2 11 4 1 1 2 3 1 0 4	ds Tot 5 13 4 1 1 6 4 1 0 7	PF 4 3 1 1 0 2 0 0 0	13 16 24 0 7 6 0	1 2 2 3 0 0 4 2	2 1 1 0 0 2 0	0 3 0 0 0 1 0	0 0 0 1 1 1 0	Min 23 28 35 25 28 17 15 13
## 24 33 03 05 10 01 11 21 31	pflord 80 • 17-4, 9-0  Player  Keve Aluma Cameron Jackson Fletcher Magee Storm Murphy Nathan Hoover Chevez Goodwin Ryan Larson Tray Hollowell Donovan Theme-Love Matt Pegram Team	F f f g g	Total 6-8 6-13 8-18 0-4 2-8 3-5 0-0 2-5 0-0 4-7	3-Ptr FG-FGA 0-0 0-0 6-13 0-3 1-2 0-0 0-0 2-3 0-0	1-3 4-4 2-2 0-0 2-2 0-0 0-0 0-0 0-0	Ret Off 3 2 0 0 0 4 1 0 0 3 0	Def 2 11 4 1 1 2 3 1 0 4	ds Tot 5 13 4 1 1 6 4 1 0 7	PF 4 3 1 1 0 2 0 0 0 0 3	13 16 24 0 7 6 0 6 0 8	1 2 2 3 0 0 4 2 0 1	2 1 1 0 0 2 0 0 0	0 3 0 0 0 1 0 0 0	0 0 1 1 1 0 0	Min 23 28 35 25 28 17 15 13 4
24 33 03 05 10 01 11 21 31 50	Player Keve Aluma Cameron Jackson Fletcher Magee Storm Murphy Nathan Hoover Chevez Goodwin Ryan Larson Tray Hollowell Donovan Theme-Love Matt Pegram Team Totals	F f f g g g g	Total  FG-FGA  6-8  6-13  8-18  0-4  2-8  3-5  0-0  2-5  0-0  4-7  31-68	3-Ptr FG-FGA 0-0 0-0 6-13 0-3 1-2 0-0 0-0 2-3 0-0 0-0	FT-FTA 1-3 4-4 2-2 0-0 2-2 0-0 0-0 0-0 0-0 0-0	Reb Off 3 2 0 0 0 4 1 0 0 3 0 13	Def 2 11 4 1 1 2 3 1 0 4 0 29	ds Tot 5 13 4 1 1 6 4 1 0 7 0	PF 4 3 1 1 0 2 0 0 0 3 3	13 16 24 0 7 6 0 6	1 2 2 3 0 0 4 2	2 1 1 0 0 2 0 0	0 3 0 0 0 1 0 0	0 0 0 1 1 1 0 0	Min 23 28 35 25 28 17 15 13 4
24 33 03 05 10 01 11 21 31 50 FG	Player Keve Aluma Cameron Jackson Fletcher Magee Storm Murphy Nathan Hoover Chevez Goodwin Ryan Larson Tray Hollowell Donovan Theme-Love Matt Pegram Team Team Totals 9% 1st Half: 13-33 39.4% 2 9% 1st Half: 41-33 0.8% 2 5 % 1st Half: 41-33 0.8% 2 6 % 1st Half: 41-3	f f f g g g	Total 6-8 6-13 8-18 0-4 2-8 3-5 0-0 2-5 0-0 4-7 31-68 half: 18 half: 5 half: 7	3-Ptr FG-FGA 0-0 0-0 6-13 0-3 1-2 0-0 0-0 2-3 0-0	FT-FTA 1-3 4-4 2-2 0-0 2-2 0-0 0-0 0-0 0-0 9-11 % Gan % Gan	Ret Off 3 2 0 0 0 4 1 0 0 3 0	Doound Def 2 11 4 1 1 2 3 1 0 4 0 29 81-68 9-21	ds Tot 5 13 4 1 1 6 4 1 0 7 0 42	PF 4 3 1 1 0 2 0 0 0 3 3	13 16 24 0 7 6 0 6 0 8	1 2 2 3 0 0 4 2 0 1	2 1 1 0 0 2 0 0 0	0 3 0 0 0 1 0 0 0	0 0 0 1 1 1 0 0 0	Min 23 28 35 25 28 17 15 13 4
24 33 03 05 10 01 11 21 31 50 FG Tech	Player Keve Aluma Cameron Jackson Fletcher Magee Storm Murphy Nathan Hoover Chevez Goodwin Ryan Larson Tray Hollowell Donovan Theme-Love Matt Pegram Totals % 1st Half: 13-33 39.4% 2 % 1st Half: 4-13 30.8% 2 5 si st Half: 4-13 30.8% 2	f f f g g g g	Total  -G-FGA  6-8  6-13  8-18  0-4  2-8  3-5  0-0  2-5  0-0  4-7  31-68  half: 18 half: 5 half: 7  Ford  fford-No	3-Ptr FG-FGA 0-0 0-0 6-13 0-3 1-2 0-0 2-3 0-0 0-0 9-21 -35 51.4 -8 62.5 -8 87.5	1-3 4-4 2-2 0-0 2-2 0-0 0-0 0-0 0-0 0-0 9-11 % Gan Gan	Rete Off 3 2 0 0 0 4 1 0 0 3 3 0 13 nee: 3 nee: 5 nee: 5 1	Documents Def 2 11 4 1 1 2 3 1 0 4 0 29 81-68 9-21	ds Tot 5 13 4 1 1 6 4 1 0 7 0 42	PF 4 3 1 1 0 0 0 0 0 3 3 14 .6% .9%	13 16 24 0 7 6 0 6 0 8	1 2 2 3 0 0 4 2 0 1	2 1 1 0 0 2 0 0 0	0 3 0 0 0 1 0 0	0 0 0 1 1 1 0 0 0	Min 23 28 35 25 28 17 15 13 4 12 200 Deadbal
24 33 03 05 10 01 11 21 31 50 FG 3FG Tech	Player Keve Aluma Cameron Jackson Fletcher Magee Storm Murphy Nathan Hoover Chevez Goodwin Ryan Larson Tray Hollowell Donovan Theme-Love Matt Pegram Team Team Team Team Team Team Team Te	f f f g g g g g g sind h lind	Total  G-FGA  6-8  6-13  8-18  0-4  2-8  3-5  0-0  2-5  0-0  4-7  31-68  half: 5  half: 5  half: 7  Ford  fford-No  hattanoo	3-Ptr FG-FGA 0-0 0-0 0-0 6-13 0-3 1-2 0-0 0-0 2-3 0-0 0-0 9-21 -35 51.4 -8 62.5 -8 87.5 oga vs Wo	1-3 4-4 2-2 0-0 2-2 0-0 0-0 0-0 0-0 0-0 9-11 % Gan Gan	Rete Off 3 2 0 0 0 4 1 0 0 3 3 0 13 nee: 3 nee: 5 nee: 5 1	Doound Def 2 11 4 1 1 2 3 3 1 0 4 0 29 81-68 9-21 9-11	ds Tot 5 13 4 1 1 6 4 1 0 7 0 42 81	PF 4 3 1 1 0 0 2 0 0 0 3 3 14 6% 99% 88%	13 16 24 0 7 6 0 6 0 8 8 80	1 2 2 3 0 0 4 2 0 1	2 1 1 0 0 2 0 0 0 1 7	0 3 0 0 0 1 0 0 0 0	0 0 0 1 1 1 0 0 0 0	Min 23 28 35 25 28 17 15 13 4 12 200 Deadbal ebound 2
## 24 33 03 05 10 01 11 21 31 50 FG 3FG FT Coffid Attee	Player Keve Aluma Cameron Jackson Fletcher Magee Storm Murphy Nathan Hoover Chevez Goodwin Ryan Larson Tray Hollowell Donovan Theme-Love Matt Pegram Totals 3% 1st Half: 13-33 39.4% 2 9% 1st Half: 4-13 30.8% 2 1% 1st Half: 4-13 30.8% 2 1% 1st Half: 6-7% 2 16als: James Emih, Karl Hess, Childiac 16db: Chattanooga-Nore. Indiance: 3400 8-19 Men's Basketball. Round: 0	f f f g g g g g g g l l l l l l l l l l	Total 6-8 6-13 8-18 8-18 0-4 2-8 3-5 0-0 2-5 0-0 4-7 31-68 half: 18 half: 5 7 7 Ford fford-Not hattanoc	3-Ptr FG-FGA 0-0 0-0 6-13 0-3 1-2 0-0 0-0 2-3 0-0 0-0 9-21 -35 51.4 -8 62.5 -8 87.5	1-3 4-4 2-2 0-0 2-2 0-0 0-0 0-0 0-0 0-0 9-11 % Gan Gan	Rete Off 3 2 0 0 0 4 1 0 0 3 3 0 13 nee: 3 nee: 5 nee: 5 1	Documents Def 2 11 4 1 1 2 3 1 0 4 0 29 81-68 9-21	ds Tot 5 13 4 1 1 6 4 1 0 7 0 42 81	PF 4 3 1 1 0 2 0 0 0 3 3 14 .6% .8%	13 16 24 0 7 6 0 6 0 8	1 2 2 3 0 0 4 2 0 1	2 1 1 0 0 2 0 0 0 1	0 3 0 0 0 1 0 0 0 0	0 0 0 1 1 1 0 0 0 0	Min 23 28 35 25 28 17 15 13 4 12 200 Deadbal

## Game 7 Wofford at South Carolina November 26, 2018

-	offord vs The Citadel /02/19 1:05 p.m. at	Chai	leston,	S.C. (N	1cAliste	er Fie	eld I	Ηοι	use)						
w	offord 99 • 19-4, 11-	0 So													
			Total	3-Ptr			oun		r.						
##	Player				FT-FTA		Def			TP	Α	TO			Min
24	Keve Aluma	f	3-4	0-0	1-2	3	3	6	2	7	0	2	0	2	26
33		f	3-4	0-0	2-4	1	2	3	4	8	3	0	0	1	15
03	Fletcher Magee Storm Murphy	9	4-8 4-6	4-7 4-4	8-8 0-0	0	1	1	1 2	20 12	1	3	0	1	26 23
10	Nathan Hoover	g q	4-8	4-7	0-0	0	0	0	1	12	2	2	0	0	23
01	Chevez Goodwin	9	2-3	0-0	1-2	0	5	5	4	5	0	0	0	0	19
02	Michael Manning Jr.		1-2	0-0	0-0	ŏ	ő	ő	ó	2	1	ŏ	ő	ŏ	4
11			2-3	1-2	0-0	0	2	2	1	5	8	0	0	0	13
12	Alex Michael		0-0	0-0	0-0	0	0	0	0	0	0	0	0	0	3
14	Drew Cottrell		0-0	0-0	0-0	0	0	0	0	0	0	1	1	1	3
15	Trevor Stumpe		3-6	1-3	0-0	1	1	2	3	7	0	0	1	0	17
21	Tray Hollowell		4-6	4-5	1-2	0	1	1	0	13	2	0	0	0	14
31	Donovan Theme-Love		3-6	2-5	0-0	0	5	5	2	8	3	0	0	0	14
	Team Totals		22 57	20-33	12.10	6	23	29	20	99	23	9	2	5	200
	T % 1st Half: 5-6 83.3% e Citadel 61 • 10-12				7% Gar	ne: 1			2.2%						4,1
			Total	3-Ptr	ı		oun		l	1				1	
##	Player				FT-FTA		Def	10t 4		TP	Α.	TO			Min
33	Hayden Brown	f	1-4 4-7	0-1 0-1	0-0 5-6	3	1	9	5	2	0	3	0	2	18 30
35 03	Zane Najdawi Matt Frierson	f	3-8	3-8	0-0	0	1	1	1	13	1	1	0	0	31
12	Connor Kern	g q	2-6	1-3	4-4	0	2	2	0	9	0	0	0	1	29
13	Lew Stallworth	q	10-15	0-1	2-4	ő	3	3	4	22	5	6	Ö	ō	31
04	Robert Guyton		0-0	0-0	0-0	0	0	0	0	0	0	0	0	0	1
11	Kaiden Rice		0-4	0-3	0-0	1	0	1	0	0	0	0	0	0	14
15	Jerry Higgins, III		0-1	0-1	0-0	0	0	0	1	0	0	1	0	0	7
23	Kaelon Harris		0-0	0-0	0-0	0	0	0	0	0	0	0	0	0	2
24	Tyler Burgess		0-3 1-2	0-3 1-1	0-0	0	0	0	0	0	0	0	0	0	5 10
32	Alex Reed Derek Webster, Jr.		1-2	0-0	1-3	2	2	4	2	3	1	2	0	0	22
32	Team		1-2	0-0	1-3	5	1	3		3	1	1	U	U	22
_	Totals		22-52	5-22	12-17	10	18	28	17	61	9	15	1	4	200
3F0 F	3 % 1st Half: 9-27 33.3% 3 % 1st Half: 2-12 16.7% T % 1st Half: 6-6 100.0 cials: Frankie Bordeaux, Mic	2nd	half: 6	10 30.0 11 54.5	0% Gar 5% Gar	ne: 2 ne: ! ne: 1	5-22	22	2.7%						Deadball ebounds 1
Tech Atte L7: L2:	hnical fouls: Wofford-None. endance: 1224 31, H2 - Bench warning on h 24, H2 - Technical foul on ho 55, H2 - Technical foul on ho 7, H2 - Bench warning on vi	The Ci ome to ome bo ome bo	tadel-TEA eam ench ench, hea	M 2. d coach e											
	ore by periods	1st		otal					In	Of		2nd		st	
Sco	fford	45		99			Point		Paint 22	T/4		hano 11		eak B	Bench 40
	Citadel	26	35 (	51			CIT		32	10		2		7	6
Wo	Citadei														

## Game 6 Wofford vs. Mars Hill November 23, 2018

Official Basketball Box Scor Wofford vs Mercer 01/31/19 7:00 p.m. at Haw					Stat	isti	cs						
Wofford 76 • (18-4, 10-0)													
(20 , 20 0,	Total	3-Ptr		Rel	hound	ds							
## Player	IFG-FGA	FG-FGA	FT-FTA	Off	Def	Tot	PF	TP	l A	то	RIL	StI	Min
24 Keve Aluma f	0-4	0-0	6-9	5	4	9	4	6	0	2	1	0	25
33 Cameron Jackson f	5-11	0-0	2-4	1	5	6	3	12	1	0	1	2	16
03 Fletcher Magee g	7-14	5-9	4-4	1	3	4	1	23	2	1	0	1	35
05 Storm Murphy 9	2-4	1-1	2-2	0	1	1	4	7	2	0	0	1	27
10 Nathan Hoover g	5-9	5-8	3-3	0	2	2	1	18	3	0	0	0	32
01 Chevez Goodwin	1-2	0-0	1-4	4	1	5	5	3	0	0	1	0	15
11 Ryan Larson	1-4	0-2	0-0	1	1	2	0	2	1	1	0	1	13
15 Stumpe,Trevor	0-5	0-4	1-2	0	2	2	2	1	1	1	0	1	24
21 Tray Hollowell	1-1	0-0	0-0	0	3	3	0	2	0	2	0	0	8
31 Donovan Theme-Love	0-0	0-0	2-3	0	1	1	1	2	0	0	0	0	5
Team				2	2	4				_1_	_	_	
Totals	22-54	11-24	21-31	14	25	39	21	76	10	8	3	6	200
3FG % 1st Half: 7-16 43.8% 2n	d half: 11 d half: 4 d half: 10	-8 50.0 -12 83.3	)% Gan	ne: :	22-54 11-24 21-31	45 67	.8%						Deadball ebounds 7
	Total	3-Ptr			bound								
## Player	FG-FGA	FG-FGA	FT-FTA	Off	Def :	Tot	PF	TP	Α	TO	Blk	Stl	Min
01 Cory Kilby f	5-8	2-5	4-4	1	1	2	2	16	0	2	0	0	29
00 Djordje Dimitrijevic 9	4-12	1-5	3-7	0	4	4	4	12	2	3	0	1	30
02 Jaylen Stowe g	2-4	0-1	0-0	0	1	1	3	4	0	2	0	1	23
20 Ross Cummings g	3-10	2-7	3-5	0	0	0	0	11	4	3	0	1	36
22 Ethan Stair 9	5-9	2-4	2-2	1	4	5	5	14	1	0	0	0	33
03 Marcus Cohen	1-1	0-0	1-3	0	1	1	2	3	5	2	0	0	18
11 Fardaws Aimag	3-6	0-0	1-3	6	7	13	3	7	1	0	0	0	26
30 Luke Hamilton 55 Victor Bafutto	0-1	0-1	0-0	0	0	1	0	0	0	0	0	0	4
Team	0-0	0-0	0-0	1	2	3	U	U	U	U	U	U	1
Totals	23-51	7-23	14-24	10		30	19	67	13	13	2	3	200
						30	15	07	13	13	2	اد	200
3FG % 1st Half: 5-13 38.5% 2n	d half: 2 d half: 10 y Greene		0% Gan 8% Gan	ne:	23-51 7-23 14-24	30	.1% .4% .3%						Deadball ebounds 3,1
Attendance: 2517 Mercer coach awarded tech 4:25 Wofford coach award tech 7:01			-										
Score by periods         1st           Wofford         40           Mercer         37	36	76 57			Point WOF MER	s	In Paint 26 35	0 T/ 1	о с 5	2nd hance 20 14	Fa Bre 1	ak 2	Bench 10 10
Last FG - WOF 2nd-02:49, MER 2nd-01:5 Largest lead - WOF by 15 1st-03:06, MEF WOF led for 36:32. MER led for 01:32. Gi	by 2 1st-1	9:40. ed for 01:5	6.						ied - : nange				

## Game 8 Wofford vs. ETSU December 1, 2018

	fford vs ETSU 7/19 7:00pm at Freed	lom	Hall (J	ohnson	City, T	enn.	.)								
Wo	offord 78 • 20-4, 12-0	So	Con												
			Total	3-Ptr			ound								
##	Player				FT-FTA				PF	TP	Α		Blk		Min
24	Keve Aluma	f	1-2	0-0	0-0	1	5	6	5	2	2	2	3	1	36
33	Cameron Jackson	f	7-12	0-2	6-12	2	6	8	3	20	4	4	1	2	33
03	Fletcher Magee	g	9-20	7-15	7-9	1	1	2	1	32	1	1	0	1	40-
05	Storm Murphy	g	5-7	2-4	0-0	0	2	2	1	12	1	3	0	1	39
10	Nathan Hoover	g	2-5	2-4	0-0	0	5	5	0	6	2	0	0	0	38
01	Chevez Goodwin		0-2	0-0	0-0	3	5	8	4	0	1	1	1	0	14
11	Ryan Larson		1-1	0-0	0-0	0	0	0	2	2	2	2	0	1	6
	Stumpe,Trevor		0-1	0-0	0-0	0	0	0	1	0	1	0	0	0	7
21	Tray Hollowell		2-4	0-1	0-0	0	1	1	0	4	0	0	0	0	7
31	Donovan Theme-Love Team		0-0	0-0	0-0	0	0	0	0	0	0	0	0	1	5
	Totals		27-54	11-26	13-21	7	25	32	17	78	14	13	- 5	7	225
3FG FT	5 % 1st Half: 14-30 46.7% 5 % 1st Half: 6-12 50.0% 6 % 1st Half: 3-5 60.0% SU 76 ● 19-6, 9-3 Soc	2nd 2nd		-19 52.6 -10 30.0 -7 57.1	0% OT:	3-5 2-4 6-9 Reb	50	0.0% 0.0% 5.7%	G G	ame: ame: ame:	27- 11-	54 5 26 4	- 50.09 12.39	6 6 F	Deadball lebound: 3,1
3FG FT <b>ET</b> :	6 % 1st Half: 14-30 46.7% % 1st Half: 6-12 50.0% 6 1st Half: 3-5 60.0% SU 76 ● 19-6, 9-3 SOC	2nd 2nd Con	half: 3- half: 4 Total FG-FGA	-10 30.0 -7 57.1 3-Ptr FG-FGA	O% OT:	2-4 6-9 Reb	50 66 ound	0.0% 0.0% 5.7% ds	G G G	ame: ame: ame:	27- 11- 13-	54 5 26 4 21 6	50.09 12.39 51.99	6 F	Deadball Rebound 3,1
3FG FT <b>ET</b> :	% 1st Half: 14-30 46.7% % 1st Half: 6-12 50.0% % 1st Half: 3-5 60.0% SU 76 ● 19-6, 9-3 SoC Player Jeromy Rodriguez	2nd 2nd Con	Total FG-FGA	3-Ptr FG-FGA	0% OT: L% OT: FT-FTA 5-9	2-4 6-9 Reb Off I	ound	0.0% 0.0% 5.7% ds Tot	9 G G G F F G	ame: ame: ame: TP	27- 11- 13-	54 5 26 4 21 6	50.09 12.39 51.99 Blk 0	% F	Deadball Rebound 3,1 Min 40-
3FG FT <b>ET</b> :	% 1st Half: 14-30 46.7% % 1st Half: 6-12 50.0% % 1st Half: 3-5 60.0% SU 76 ● 19-6, 9-3 SOO Player Jeromy Rodriguez Mladen Armus	2nd 2nd Con	Total FG-FGA 5-16 6-13	3-Ptr FG-FGA 0-0	0% OT: 1% OT: FT-FTA 5-9 0-1	2-4 6-9 Reb Off I 13 4	ound Def 4	0.0% 0.0% 5.7% ds Tot 17	9 G 9 G 9 F	ame: ame: ame: TP	27- 11- 13- A 2	54 5 26 4 21 6	50.09 12.39 51.99 Blk 0 2	Stl 1	Min 40-
3FG FT <b>ET</b> : ## 11 33 03	% 1st Half: 14-30 46.7% % 1st Half: 6-12 50.0% % 1st Half: 3-5 60.0% SU 76 ● 19-6, 9-3 SOO Player  Jeromy Rodriguez  Mladen Armus  Bo Hodges	2nd 2nd <b>Con</b> f f	Total FG-FGA 5-16 6-13 6-13	3-Ptr FG-FGA 0-0 0-0 1-3	FT-FTA 5-9 0-1 2-3	2-4 6-9 Reb Off I 13 4	50 66 50 50 50 50 50 50 50 50 50 50 50 50 50	0.0% 0.0% 5.7% ds Tot 17 10	PF 4 4 3	ame: ame: TP 15 12	27- 11- 13- A 2 1 5	TO 1 2 1	50.09 12.39 51.99 Blk 0 2	Stl 1 1	Min 40-34
3FG FT <b>ET</b> : ## 11 33 03 04	% 1st Half: 14-30 46.7% % 1st Half: 6-12 50.0% 50.0% 5U 76 • 19-6, 9-3 Sot Player Player Bernus Bo Hodges Daivien Williamson	2nd 2nd Con	Total FG-FGA 5-16 6-13 6-13 2-3	3-Ptr FG-FGA 0-0 0-0 1-3 1-1	FT-FTA 5-9 0-1 2-3 1-1	2-4 6-9 Reb Off I 13 4 0	50 66 00und Def 1	0.0% 0.0% 5.7% ds Tot 17 10 6	PF 4 4 3 0	TP 15 12 15 6	27- 11- 13- A 2 1 5 4	TO 1 2 1 0	50.09 12.39 51.99 Blk 0 2 0	Stl 1 1 1 1	Min 40-34 40 22
3FG FT <b>ET</b> : ## 11 33 03 04 10	% 1st Half: 14-30 46.7% % 1st Half: 6-12 50.0% No 1st Half: 3-5 60.0% SU 76 • 19-6, 9-3 SOC Player Jeromy Rodriguez Mladen Armus Bo Hodges Daivien Williamson Patrick Good	2nd 2nd <b>Con</b> f f	Total FG-FGA 5-16 6-13 6-13 2-3 6-13	3-Ptr FG-FGA 0-0 0-0 1-3 1-1 6-11	FT-FTA 5-9 0-1 2-3 1-1 0-0	2-4 6-9 Reb Off I 13 4 0 0	50 66 60 00 00 00 00 00 00 00 00 00 00 00	0.0% 0.0% 5.7% ds Tot 17 10 6 1	PF 4 4 3 0 1	TP 15 12 15 6 18	27- 11- 13- A 2 1 5 4 3	TO 1 2 1 0 0	50.09 12.39 51.99 Blk 0 2 0 0	Stl 1 1 1 1 2	Min 40- 34 40 22 36
## 11 33 03 04 10	% 1st Half: 14-30 46.7% % 1st Half: 6-12 50.0% St Half: 3-5 60.0% SU 76 • 19-6, 9-3 SOO Player  Jeromy Rodriguez Mladen Armus Bo Hodges Daivien Williamson Patrick Good Tray Boyd III	2nd 2nd Con	Total FG-FGA 5-16 6-13 6-13 2-3 6-13 2-5	3-Ptr FG-FGA 0-0 0-0 1-3 1-1 6-11 1-4	FT-FTA 5-9 0-1 2-3 1-1 0-0 0-1	2-4 6-9 Reb Off I 13 4 0 0 0	50 66 50 50 50 50 50 50 50 50 50 50 50 50 50	0.0% 0.0% 5.7% ds Tot 17 10 6 1 4 0	PF 4 4 3 0 1 2	TP 15 12 15 6 18 5	27- 11- 13- A 2 1 5 4 3 0	TO 1 2 1 0 0 3	Blk 0 2 0 0	Stl 1 1 1 2 0	Min 40- 34 40 22 36 17
## 11 33 03 04 10 01	\$\ \text{ist Half: 14-30} \\ 46.7\\\\\\\\\\\\\\\\\\\\\\\\\\\\\\\\\\\\	2nd 2nd Con	Total FG-FGA 5-16 6-13 6-13 2-3 6-13 2-5 2-6	3-Ptr FG-FGA 0-0 0-0 1-3 1-1 6-11 1-4 1-4	0% OT: 0% OT: FT-FTA 5-9 0-1 2-3 1-1 0-0 0-1 0-0	2-4 6-9 Reb Off I 13 4 0 0 0 0 2	50 66 0 0 0 0 0 6 6 1 4 0 4	0.0% 0.0% 55.7% ds Tot 17 10 6 1 4 0 6	PF 4 4 3 0 1 2 1	TP 15 12 15 6 18 5 5	27- 11- 13- A 2 1 5 4 3 0 3	TO 1 2 1 0 0 3 0	BIK 0 2 0 0 0 0	Stl 1 1 1 1 2 0 2	Min 40- 34 40 22 36 17 30
## ## 111 133 103 104 110 115 121	% 1st Half: 14-30 46.7% % 1st Half: 3-5 50.0% St Half: 3-5 60.0% SU 76 • 19-6, 9-3 SOC Player  Jeromy Rodriguez Mladen Armus Bo Hodges Daivien Williamson Patrick God Tray Boyd III Isaiah Tisdale Kevon Tucker	2nd 2nd Con	Total FG-FGA 5-16 6-13 2-3 6-13 2-5 2-6 0-0	3-Ptr FG-FGA 0-0 1-3 1-1 6-11 1-4 1-4 0-0	OM OT: PT-FTA 5-9 0-1 2-3 1-1 0-0 0-1 0-0 0-0	2-4 6-9 Reb Off I 13 4 0 0 0 0 0	50 66 00 00 4 6 6 6 1 4 0 4	0.0% 0.0% 5.7% ds Tot 17 10 6 1 4 0 6	PF 4 4 3 0 1 2 1 0	TP 15 12 15 6 18 5 0	27- 11- 13- A 2 1 5 4 3 0	TO 1 2 1 0 0 3 0 1	50.09 12.39 51.99 Blk 0 2 0 0 0 0	Stl 1 1 1 2 0 2 0	Min 40- 34 40 22 36 17 30 3
## 11 33 03 04 10 01 15 21	\$\ \text{ist Half: 14-30} \\ 46.7\\\\\\\\\\\\\\\\\\\\\\\\\\\\\\\\\\\\	2nd 2nd Con	Total FG-FGA 5-16 6-13 6-13 2-3 6-13 2-5 2-6	3-Ptr FG-FGA 0-0 0-0 1-3 1-1 6-11 1-4 1-4	0% OT: 0% OT: FT-FTA 5-9 0-1 2-3 1-1 0-0 0-1 0-0	2-4 6-9 Reb Off I 13 4 0 0 0 0 2	500 666 666 666 666 666 666 666 666 666	0.0% 0.0% 55.7% dis Tot 17 10 6 1 4 0 6 0 0	PF 4 4 3 0 1 2 1	TP 15 12 15 6 18 5 5	27- 11- 13- A 2 1 5 4 3 0 3	TO 1 2 1 0 0 3 0	BIK 0 2 0 0 0 0	Stl 1 1 1 1 2 0 2	Min 40- 34 40 22 36 17 30
## 11 33 03 04 10 01 15 21	s% 1st Half: 14-30 46.7% % 1st Half: 6-12 50.0% 50.0% SU 76 • 19-6, 9-3 SOC Player Rodriguez Miaden Armus Bo Hodges Daivien Williamson Patrick Good Tray Boyd III Isaiah Tisdale Kevon Tucker Lucas N'Guessan	2nd 2nd Con	Total FG-FGA 5-16 6-13 2-3 6-13 2-5 2-6 0-0	3-Ptr FG-FGA 0-0 1-3 1-1 6-11 1-4 1-4 0-0	OM OT: PT-FTA 5-9 0-1 2-3 1-1 0-0 0-1 0-0 0-0	2-4 6-9 Reb Off I 13 4 0 0 0 0 0 0 0	500 666 666 666 666 666 666 666 666 666	0.0% 5.7% 5.7% 10 6 1 4 0 6 0	PF 4 4 3 0 1 2 1 0	TP 15 12 15 6 18 5 0	27- 11- 13- A 2 1 5 4 3 0	TO 1 2 1 0 0 0 3 0 1 1	50.09 12.39 51.99 Blk 0 2 0 0 0 0	Stl 1 1 1 2 0 2 0	Min 40- 34 40 22 36 17 30 3
## 11 33 03 04 10 001 15 21 25 FG FT Office Teach	% 1st Half: 14-30 46.7% % 1st Half: 3-5 50.0% SU 76 • 19-6, 9-3 SOC Player  Jeromy Rodriguez Mladen Armus Bo Hodges Daivien Williamson Patrick Good Tray Boyd III Isaiah Tisdale Kevon Tucker Lucas N'Guessan Team Totals % 1st Half: 15-32 46.9% % 1st Half: 3-4 75.0% slats Half: 3-4 75.0% slats Half: 3-4 75.0% slats Half: 3-4 175.0% slats Half: 3	2nccon  f f g g g g 2nccon, K	Total FG-FGA 5-16 6-13 6-13 2-3 6-13 2-5 2-6 0-0 29-69 I half: 10 I half: 2 I half: 4 I half: 4	3-Ptr FG-FGA 0-0 0-0 1-3 1-1 6-11 1-4 0-0 0-0	0% OT: 1% OT: FT-FTA 5-9 0-1 2-3 1-1 0-0 0-1 0-0 0-0 0-0 0-0 0-0	2-4 6-9 Reb Off I 13 4 0 0 0 0 0 0 0	50 666 50 50 50 50 50 50 50 50 50 50 50 50 50	0.0% 0.0% 55.7% dis Tot 17 10 6 1 4 0 6 0 0	PF 4 4 3 0 1 2 1 0 0 2 1 7 G G G	TP 15 12 15 6 18 5 0 0	27- 11- 13- A 2 1 5 4 3 0 0 0 18 29- 10-	TO 1 2 1 0 0 0 1 1 1 1 1 1 1 0 69 4 23 4	Blk 0 2 0 0 0 0 0 0 2 12.09 13.59	Stl 1 1 1 1 2 0 0 0 0 8 8 6 6 F 6 F	Min 40- 34 40 22 36 17 30 3
## 11 33 04 10 001 15 22 FG 3FG FT Office	96. 1st Half: 14-30 46.7% 96. 1st Half: 3-5 50.0% 96. 1st Half: 3-5 50.0% SU 76 • 19-6, 9-3 SOC Player Jeromy Rodriguez Mladen Armus Bo Hodges Daivien Williamson Patrick Good Tray Boyd III Isaiah Tisdale Kevon Tucker Lucas N'Guessan Team Totals 96. 1st Half: 15-32 46.9% 96. 1st Half: 3-4 75.0% 96. 1st Half: 3-4 75.0% slats Half: 3-4 75.0% slats Evan Berg, John Hampt inical fouls: Wofford-None. Endance: 5911	2nd 2nd Con f f g g g 2nd 2nd 2nd 2nd 2nd 2nd 2nd 2nd 2nd 2nd	Total FG-FGA 5-16 6-13 6-13 2-3 6-13 2-6 0-0 0-0 29-69 l half: 10 lhalf: 4 lhalf: 2 arl Hess None.	3-Ptr FG-FGA 0-0 0-0 1-3 1-1 6-11 1-4 0-0 0-0 10-23 1-28 35.7 -9 44.4 -7 28.6	9% OT: 1% OT: 5-9 0-1 2-3 1-1 0-0 0-1 0-0 0-0 0-0 0-0 0-0 0-0 0-0	2-4 6-9 Reb Off I 13 4 0 0 0 0 0 2 0 0 0 19 4-9 1-3	50 666 50 50 50 50 50 50 50 50 50 50 50 50 50	0.0% 0.0% 0.0% 5.7% ds Tot 17 10 6 1 4 0 6 0 0 0 44 4	PF 4 4 4 3 0 1 2 1 0 0 2 G G G G G G G G G G G G G G G G G	TP 15 12 15 6 18 5 0 0 0 76 ame: ame: ame:	27- 11- 13- 13- 5 4 3 0 0 0 0 18 29- 10- 8-1	TO 1 2 1 0 0 3 0 1 1 1 1 1 0 69 4 23 4 5 5 5	BIK 0 2 0 0 0 0 0 0 0 2 142.09	Stl 1 1 1 1 2 0 0 0 8 6 6 6 6 6 6	Min 40- 34 40 22 36 17 30 3 3 225
## 11 33 03 04 10 001 15 21 25 FG 3FG FT Office Chartee	% 1st Half: 14-30 46.7% % 1st Half: 3-5 50.0% St Half: 3-5 40.0% St Half: 3-1 45.5% % 1st Half: 3-1 45.5% % 1st Half: 3-1 45.5% % 1st Half: 3-1 75.0% List: Evan Brough John Hampt Linical Fouls: Worldrod-None. Endance: 5911	2nccon  f f g g g g 2nccon, K	Total FG-FGA 5-16 6-13 6-13 2-3 6-13 2-5 2-6 0-0 29-69 I half: 10 I half: 2 I half: 4 I half: 4	30.0-7 57.1 3-Ptr FG-FGA 0-0 0-0 1-3 1-1 1-4 0-0 0-0 10-23 3-28 35.7 9-9 44.6-7 28.6	9% OT: 1% OT: 5-9 0-1 2-3 1-1 0-0 0-1 0-0 0-0 0-0 0-0 0-0 0-0 0-0	2-4 6-9 Reb Off I 13 4 0 0 0 0 2 0 0 0 19 4-9 1-3 3-4	50 666 50 50 50 50 50 50 50 50 50 50 50 50 50	0.0% 0.0%	PF 4 4 3 0 1 2 1 0 0 2 1 7 G G G	TP 15 12 15 6 18 5 5 0 0 0 76 aame:	27- 11- 13- 13- 15- 4 3 0 0 0 188- 10- 8-1	TO 1 2 1 0 0 0 3 0 1 1 1 1 1 1 1 1 5 5 5 5 5 5 5 5 5 5 5	Blk 0 2 0 0 0 0 0 0 0 0 0 0 0 0 0 0 0 0 0	Stl 1 1 1 1 2 0 0 0 0 8 66 6 F 66	Min 40- 34 40 22 36 17 30 3 3 225

### Game 9 Wofford at Kansas December 4, 2018

#### Official Basketball Box Score -- Game Totals -- Final Statistics Wofford vs Kansas 12/04/18 7 p.m. at Lawrence, Kan. (Allen Fieldhouse) Total ## Player FG-FGA FG-FGA FT-FTA Off Def Tot PF | FG-FGA | FG-FGA | FT-FTA | Off Def Tot | PF | F1-70 | Off Def Tot | PF | F2-70 | F3-70 | F4-70 | F4-0 3 0 6 0 1 2 0 0 3 0 0 0 0 1 2 0 0 0 0 2 2 0 0 0 1 17 1 1 19 4 16 Matt Pegram Team Totals 1 200 FG % 1st Half: 10-29 34.5% 2nd half: 7-36 19.4% Game: 17-65 26.2% 3FG % 1st Half: 2-9 22.2% 2nd half: 3-17 17.6% Game: 5-26 19.2% FT % 1st Half: 4-5 80.0% 2nd half: 4-5 80.0% Game: 8-10 80.0% Kansas 72 • 7-0 Total Rebounds FG-FGA FG-FGA FT-FTA Off Def Tot PF ## Player ### Player 10 Lawson, Dedric 15 Azubuike, Udoka 16 Garrett, Marcus 16 Grimes, Quentin 17 Dotson, Devon 18 Moore, Charlie 17 Teahan, Chris 18 Lawson, K.J. 19 Luinstra, Garrett 19 Vick, Lagerald 18 McCormack, David 19 Lightfoot, Mitch Team Tot PF TP 8 2 20 4 0 0 7 1 7 3 1 14 3 3 16 0 1 4 0 0 0 2 2 5 0 1 0 2 0 0 3 0 6 2 0 0 A TO Blk Stl Min 1 1 3 2 35 0 0 0 0 0 4 3 0 1 2 30 1 0 0 0 32 3 2 0 3 30 0 0 1 0 16 0 0 0 0 2 3 1 0 1 0 11 0 0 0 0 2 0 1 1 0 12 0 0 0 0 0 5 0 1 0 0 6 10-17 0-1 2-6 6-10 6-9 2-8 0-0 2-4 0-0 0-3 3-5 0-0 0-0 0-0 2-3 1-2 3-3 0-0 0-0 1-2 0-0 0-0 0-0 2 6 2 2 0 7 0 3 0 3 0 0 0 0 1 1 0 0 0 2 0 3 0-4 0-0 1-4 1-4 1-3 0-5 0-0 0-1 0-0 0-2 0-0 0-0 31-63 3-23 7-10 6 30 36 11 9 200 FG % 1st Half: 13-29 44.8% 2nd half: 18-34 52.9% Game: 31-63 49.2% 3FG % 1st Half: 1-10 10.0% 2nd half: 2-13 15.4% Game: 3-23 13.0% FT % 1st Half: 2-3 66.7% 2nd half: 5-7 71.4% Game: 7-10 70.0% Officials: Keith Kimble, Jeb Hartness, John Gaffney Technical fouls: Wofford-None. Kansas-None. Attendance: 16300 Score by periods | 1st | 2nd | Total | | 26 | 21 | 47 | | 29 | 43 | 72 | In Off 2nd Fast Paint T/O Chance Break Bench 16 5 12 3 14 46 25 7 17 15 Kansas Last FG - WOF 2nd-01:56, KU 2nd-01:05. Largest lead - WOF by 3 1st-19:08, KU by 29 2nd-03:07. WOF led for 04:59. KU led for 32:36. Game was tied for 02:25. Score tied - 2 times. Lead changed - 7 times.

### Game 11 Wofford vs. Coastal Carolina December 9, 2018

	71 • 5-5														
			Total	3-Ptr		Reb	oun	ds							
## Player		F	G-FGA	FG-FGA	FT-FTA	Off	Def	Tot	PF	TP	Α	TO	Blk	StI	Min
11 Amidou Barr	nba f	Т	1-2	0-0	1-2	0	2	2	1	3	0	1	1	0	12
40 Zach Cuthbe	ertson f	١.	4-10	1-2	5-6	1	3	4	4	14	1	3	1	0	30
04 Ajay Sander	'S g		2-8	1-6	1-2	1	0	1	2	6	0	1	2	1	36
10 Tyrell Gumb	s-Frater q		1-1	1-1	0-0	0	1	1	1	3	1	2	0	0	13
14 Trevion Brow	wn q		8-16	5-5	3-4	1	2	3	4	24	5	2	0	0	34
01 David Pierce			0-1	0-0	0-0	0	2	2	3	0	0	0	0	0	11
02 Josh Peterso	on		0-0	0-0	0-0	0	0	0	1	0	0	0	0	0	4
13 David Kralj			3-8	2-5	2-2	0	0	0	2	10	1	1	0	0	16
30 Josh Colema	an		1-3	0-0	2-2	3	8	11	4	4	0	1	1	0	19
33 Tommy Burt	on		3-5	0-0	1-2	2	3	5	3	7	1	0	1	1	25
Team						0	0	0				1			
Totals		2	23-54	10-19	15-20	8	21	29	25	71	9	12	6	2	200
Wofford 82 ● 8	3-3		Total	3-Ptr	ı		oun		ı		ı				
## Player		F			FT-FTA		_			TP		TO			Min
24 Keve Aluma	f		4-5	0-0	0-1	4	4	8	3	8	0	0	0	1	29
33 Cameron Jac			9-14	0-1	6-8	4	5	9	4	24	1	1	0	0	21
оз Fletcher Мас			5-14	3-11	5-5	0	2	2	2	18	3	1	0	0	33
05 Storm Murpl	hy q		3-5	2-4	5-6	0	3	3	1	13	3	2	Ω	- 1	33
				- :			-				- 1				
10 Nathan Hoo	vér g	Н	2-9	1-6	10-10	1	2	3	1	15	1	0	0	1	30
01 Chevez Goo	ver g dwin		1-1	0-0	0-2	1	0	1	2	2	0	0	0	1	13
01 Chevez Good 11 Ryan Larson	ver g dwin		1-1 0-2	0-0 0-2	0-2 0-0	1 1 0	0	1 2	2	2	0	0 0 1	0 1 0	1 0 0	13 10
01 Chevez Good 11 Ryan Larson 21 Tray Hollow	ver g dwin I ell		1-1 0-2 0-6	0-0 0-2 0-3	0-2 0-0 0-1	1 1 0 1	0 2 0	1 2 1	2 1 1	0	0 0 1	0 0 1 0	0 1 0 0	1 0 0	13 10 11
Chevez Good Ryan Larson Tray Hollowe Donovan Th	vér g dwin I ell eme-Love		1-1 0-2 0-6 0-2	0-0 0-2 0-3 0-1	0-2 0-0 0-1 0-1	1 1 0 1 2	0 2 0 1	1 2 1 3	2 1 1 0	2 0 0	0 0 1 1	0 0 1 0 0	0 1 0 0	1 0 0 0	13 10 11 4
01 Chevez Good 11 Ryan Larson 21 Tray Hollowe 31 Donovan Th 50 Matt Pegram	vér g dwin I ell eme-Love		1-1 0-2 0-6	0-0 0-2 0-3	0-2 0-0 0-1	1 0 1 2 0	0 2 0 1 2	1 2 1 3 2	2 1 1	0	0 0 1	0 0 1 0 0	0 1 0 0	1 0 0	13 10 11
01 Chevez Good 11 Ryan Larson 21 Tray Hollowe 31 Donovan Th 50 Matt Pegram Team	vér g dwin I ell eme-Love		1-1 0-2 0-6 0-2 1-1	0-0 0-2 0-3 0-1 0-0	0-2 0-0 0-1 0-1 0-0	1 0 1 2 0 0	0 2 0 1 2 0	1 2 1 3 2 0	1 1 0 3	2 0 0 0 2	0 0 1 1 0	0 0 1 0 0 0	0 1 0 0 0	1 0 0 0 0 2	13 10 11 4 16
01 Chevez Gooi 11 Ryan Larson 21 Tray Hollowe 31 Donovan Th 50 Matt Pegram Team Totals	ver g dwin l ell eme-Love	2	1-1 0-2 0-6 0-2 1-1	0-0 0-2 0-3 0-1 0-0	0-2 0-0 0-1 0-1 0-0	1 0 1 2 0 0	0 2 0 1 2 0	1 2 1 3 2 0	2 1 1 0 3	2 0 0 0 2	0 0 1 1	0 0 1 0 0	0 1 0 0	1 0 0 0 0 2	13 10 11 4 16
01 Chevez Gooi 11 Ryan Larson 21 Tray Hollowe 31 Donovan Th 31 Matt Pegram Team Totals FG % 1st Half: 13	ver g dwin l ell eme-Love	2 d h	1-1 0-2 0-6 0-2 1-1 25-59	0-0 0-2 0-3 0-1 0-0 6-28	0-2 0-0 0-1 0-1 0-0 26-34	1 0 1 2 0 0 13	0 2 0 1 2 0 21	1 2 1 3 2 0 34	2 1 1 0 3	2 0 0 0 2	0 0 1 1 0	0 0 1 0 0 0	0 1 0 0 0	1 0 0 0 0 2	13 10 11 4 16 200
01 Chevez Gooi 11 Ryan Larson 21 Tray Hollowe 31 Donovan Th 50 Matt Pegram Team Totals FG % 1st Half: 13 3FG % 1st Half: 14	ver g dwin l ell eme-Love 1 3-34 38.2% 2n -17 23.5% 2n	2 d h	1-1 0-2 0-6 0-2 1-1 25-59 nalf: 12 nalf: 2-	0-0 0-2 0-3 0-1 0-0 6-28	0-2 0-0 0-1 0-1 0-0 26-34	1 0 1 2 0 0 13	0 2 0 1 2 0 21 25-59	1 2 1 3 2 0 34	2 1 1 0 3 18	2 0 0 0 2	0 0 1 1 0	0 0 1 0 0 0	0 1 0 0 0	1 0 0 0 0 2	13 10 11 4 16
Oli Chevez Gooi In Ryan Larson Tray Hollowe In Donovan The Matt Pegram Team Totals FG % 1st Half: 13 3FG % 1st Half: 4 FT % 1st Half: 5	ver g dwin lell eme-Love 1 3-34 38.2% 2n -17 23.5% 2n -10 50.0% 2n	2 d h	1-1 0-2 0-6 0-2 1-1 25-59 nalf: 12 nalf: 2-	0-0 0-2 0-3 0-1 0-0 6-28 -25 48.0 11 18.2 -24 87.5	0-2 0-0 0-1 0-1 0-0 26-34	1 0 1 2 0 0 13	0 2 0 1 2 0 21 25-59	1 2 1 3 2 0 34	2 1 1 0 3 18	2 0 0 0 2	0 0 1 1 0	0 0 1 0 0 0	0 1 0 0 0	1 0 0 0 0 2	13 10 11 4 16 200 Deadball ebounds
01 Chevez Gooi 11 Ryan Larson 21 Tray Hollowe 12 Donovan Th 15 Matt Pegram Team Totals FG % 1st Half: 13 FG % 1st Half: 4 FT % 1st Half: 5	ver g dwin lell eme-Love 1 3-34 38.2% 2n -17 23.5% 2n -10 50.0% 2n	2 d h d h d h	1-1 0-2 0-6 0-2 1-1 25-59 nalf: 12 nalf: 2- nalf: 21 uce Benu	0-0 0-2 0-3 0-1 0-0 6-28 -25 48.0 11 18.2 -24 87.5	0-2 0-0 0-1 0-1 0-0 26-34	1 0 1 2 0 0 13	0 2 0 1 2 0 21 25-59	1 2 1 3 2 0 34	2 1 1 0 3 18	2 0 0 0 2	0 0 1 1 0	0 0 1 0 0 0	0 1 0 0 0	1 0 0 0 0 2	13 10 11 4 16 200 Deadball ebounds
Oli Chevez Gooi In Ryan Larson Tray Hollowe Donovan Th Matt Pegram Team Totals FG % 1st Half: 13 FG % 1st Half: 4 FT % 1st Half: 5 Officials: Jeremy Mo Technical fouls: Coa	ver g dwin lell eme-Love 1 3-34 38.2% 2n -17 23.5% 2n -10 50.0% 2n	2 d h d h d h	1-1 0-2 0-6 0-2 1-1 25-59 nalf: 12 nalf: 2- nalf: 21 uce Benu	0-0 0-2 0-3 0-1 0-0 6-28 -25 48.0 11 18.2 -24 87.5	0-2 0-0 0-1 0-1 0-0 26-34	1 0 1 2 0 0 13	0 2 0 1 2 0 21 25-59	1 2 1 3 2 0 34	2 1 1 0 3 18	2 0 0 0 2	0 0 1 1 0	0 0 1 0 0 0	0 1 0 0 0	1 0 0 0 0 2	13 10 11 4 16 200 Deadball ebounds
01 Chevez Gooi 11 Ryan Larson 21 Tray Hollowe 12 Donovan Th 15 Matt Pegram Team Totals FG % 1st Half: 13 FG % 1st Half: 4 FT % 1st Half: 5	ver g dwin l ell eme-Love n 3-34 38.2% 2n -17 23.5% 2n -10 50.0% 2n ssier,Billy Dunlap, stal CaroNone.	2 d h d h d h d h	1-1 0-2 0-6 0-2 1-1 25-59 nalf: 12 nalf: 2- nalf: 21 uce Benufford-No	0-0 0-2 0-3 0-1 0-0 6-28 -25 48.0 11 18.2 -24 87.5	0-2 0-0 0-1 0-1 0-0 26-34 % Gan % Gan	1 0 1 2 0 0 13	0 2 0 1 2 0 21 25-59 5-28 6-34	1 2 1 3 2 0 34	2 1 1 0 3 18	2 0 0 0 2	0 0 1 1 0	0 0 1 0 0 0	0 1 0 0 0	1 0 0 0 0 2	13 10 11 4 16 200 Deadball ebounds
11 Chevez Gooi 11 Ryan Larson 12 Tray Hollow 13 Donovan Th 15 Matt Pegram 16 Team 17 Totals 17 FG % 1st Half: 12 17 % 1st Half: 15 18 % 18 % 18 % 18 % 18 % 18 % 18 % 18 %	ver g dwin l ell eme-Love n 1-23-34 38.2% 2n -17 23.5% 2n -10 50.0% 2n sisier,Billy Dunlap, stal CaroNone.	d h d h d h Wo	1-1 0-2 0-6 0-2 1-1 25-59 palf: 12 palf: 2- palf: 21 uce Benufford-No	0-0 0-2 0-3 0-1 0-0 6-28 -25 48.0 11 18.2 -24 87.5 edict one.	0-2 0-0 0-1 0-1 0-0 26-34 % Gan % Gan	1 0 1 2 0 0 13	0 2 0 1 2 0 21 25-59 5-28 6-34	1 2 1 3 2 0 34	2 1 1 0 3 18 .4% .4%	2 0 0 0 0 2 82	0 0 1 1 1 0 10	0 0 1 0 0 0 2 7	0 1 0 0 0 0 0 1	1 0 0 0 0 0 2 5	13 10 11 4 16 200 Deadball ebounds
Chevez Gooi Ryan Larson Tray Hollow Donovan Th Matt Pegram Totals FG % 1st Half: 1 3FG % 1st Half: 1 3FG % 1st Half: 5 Officials: Jeremy Mo Technical Touls: Coa Attendance: 1473 Culls-19 Men's Bask	ver g dwin l l ell eme-Love n 3-34 38.2% 2n -17 23.5% 2n -10 50.0% 2n sister,Billy Dunlap, stal CaroNone.	2 d h h d h d h Wo	1-1 0-2 0-6 0-2 1-1 25-59 half: 12 half: 2- half: 21 uce Bennifford-No	0-0 0-2 0-3 0-1 0-0 6-28 -25 48.0 111 18.2 -24 87.5 edict	0-2 0-0 0-1 0-1 0-0 26-34 % Gan % Gan	1 0 1 2 0 0 13	0 2 0 1 2 0 21 55-59 5-28 66-34	1 2 1 3 2 0 34 42 21 76	2 1 1 0 3 18 .4% .4% .5%	2 0 0 0 0 2 82	0 0 1 1 0	0 0 1 0 0 0 0 2 7	0 1 0 0 0 0 0	1 0 0 0 0 0 2 5 R	13 10 11 4 16 200 Deadball ebounds 5,1
11 Chevez Gooi 11 Ryan Larson 12 Tray Hollow 13 Donovan Th 15 Matt Pegram 16 Team 17 Totals 17 FG % 1st Half: 12 17 % 1st Half: 15 18 % 18 % 18 % 18 % 18 % 18 % 18 % 18 %	ver g dwin l ell eme-Love n 1-23-34 38.2% 2n -17 23.5% 2n -10 50.0% 2n sisier,Billy Dunlap, stal CaroNone.	d h d h Bru	1-1 0-2 0-6 0-2 1-1 25-59 half: 12 half: 2- half: 21 uce Bennifford-No pastal Co	0-0 0-2 0-3 0-1 0-0 6-28 -25 48.0 11 18.2 -24 87.5 edict one.	0-2 0-0 0-1 0-1 0-0 26-34 % Gan % Gan	1 0 1 2 0 0 13	0 2 0 1 2 0 21 25-59 5-28 6-34	1 2 1 3 2 0 34 42 21 76	2 1 1 0 3 18 .4% .4%	2 0 0 0 0 2 82	0 0 1 1 0 10	0 0 1 0 0 0 2 7	0 1 0 0 0 0 0	1 0 0 0 0 0 2 5 R	13 10 11 4 16 200 Deadball ebounds

## Game 10 Wofford vs. Kentucky Christian December 6, 2018

ĸ.	. Christian 58 • 0-5														
,	. Christian 50 v o 5		Total	3-Ptr		Reb	ound	İs							
**	Player		FG-FGA	FG-FGA	FT-FTA	Off	Def 1	Tot	PF	TP	Α	то	Blk	StI	Min
03	Austin Robinson	*	6-15	2-6	1-1	0	2	2	4	15	0	1	0	1	24
10	Kyle Browning	*	5-7	2-2	0-0	0	1	1	0	12	5	1	0	2	39
11	Nicholas Smith	*	2-5	1-2	2-2	0	0	0	3	7	0	4	0	0	15
15	Owens Crawford	*	1-7	0-4	0-0	0	3	3	1	2	2	2	0	0	34
23	Cole Gilliland	*	2-7	1-3	0-0	2	5	7	2	5	0	2	0	0	23
04	Michael Cooper		1-4	1-3	0-0	0	2	2	1	3	0	3	0	0	15
22	Ethan Liest		3-6	1-1	0-0	1	2	3	1	7	0	0	1	0	14
24	Connor Maddox		1-10	0-8	2-4	0	0	0	0	4	0	1	0	0	17
30	Travis Weaver		1-3	1-2	0-0	0	1	1	1	3	1	0	2	0	19
	Team		22.61	0.21		0	0	0	12	-	_	1.4	-	_	200
	Totals		22-64	9-31	5-7	3	16	19	13	58	8	14	3	3	200
	Γ% 1st Half: 2-2 100.0 offord 112 • 7-3	, ZIIC	half: 3	-5 60.0	9% Gan		5-7 ounc		.4%						3,1
**	Player				FT-FTA		Def 1		PF	TP	۸	то	BIL	Stil	Min
24	Keve Aluma	f	2-3	0-0	0-0	1	1	2	1	4	1	0	0	1	17
33	Cameron Jackson	f	5-6	0-0	1-2	2	6	8	1	11	1	1	1	3	15
03	Fletcher Magee	q	9-14	8-12	1-4	1	5	6	Ō	27	1	ō	1	0	22
10	Nathan Hoover	q	6-14	3-10	3-3	1	4	5	2	18	0	0	Ō	0	17
11	Ryan Larson	q	3-7	1-3	0-0	1	2	3	2	7	9	3	ő	1	21
01	Chevez Goodwin		7-11	0-0	2-4	8		13	0	16	2	1	0	1	23
02	Michael Manning Jr.		2-2	0-0	0-2	1	2	3	0	4	0	0	1	0	10
05	Storm Murphy		3-6	1-2	0-0	0	1	1	1	7	4	0	0	2	15
14	Drew Cottrell		1-4	1-3	0-0	0	2	2	3	3	0	0	0	0	9
21	Tray Hollowell		2-6	1-5	0-0	1	2	3	0	5	2	0	0	2	17
31	Donovan Theme-Love		0-1	0-1	0-0	0	2	7	0	0	6	0	0	1	17
50	Matt Pegram Team		5-7	0-0	0-0	0	0	0	2	10	1	1	U	U	17
_	Totals		45-81	15-36	7-15	19			12 1	112	27	7	3	11	200
3FC F Offic Tecl	6 % 1st Half: 24-40 60.0% 6 % 1st Half: 7-16 43.8% Γ % 1st Half: 4-5 80.0% cials: Michael Carlan, Davis Nunical fouls: Ky. Christian-A	5 2nd 5 2nd Maxwel	half: 8- half: 3- l,Gary M	-10 30.0 axwell	1% Gan 1% Gan	ne: 1	5-81 5-36 7-15	41.	.7%					R	eadbal ebound 8,2
201 Scc	endance: 1406 8-19 Men's Basketball. Rour ore by periods	1st	2nd To	otal	fford. Pla	yed a			In	Off		2nd	Fa		
	Christian	30		8			Points KCU	5	Paint 16	T/C		hance 3	8		Bench 17
Wo	fford	59	53   1	12			WOF		54	25		31	2	В	45
arq	FG - KCU 2nd-04:12, WOF 2nd est lead - KCU None, WOF by 5 led for 00:00, WOF led for 39:	4 2nd-	00:39.	00.F	-					ore tie					

## Game 12 Wofford vs. UNC Asheville December 15, 2019

Official Basketball Box S				ls Fi										
UNC Asheville vs Wofford 12/15/18 7:00 pm at	d													
UNC Asheville 49 • 1-9														
		Total	3-Ptr			boun								
## Player			FG-FGA			Def		PF	TP	Α		Blk		Min
22 Coty Jude	f	4-9	2-4	0-0	0	3	3	3	10	0	1	0	0	24
34 Jeremy Peck	f	1-3	0-0	0-0	1	0	1	5	2	0	2	0	1	14
1 Cress Worthy	g	3-6	1-2	5-8	0	1	1	4	12	2	3	1	2	34
3 Tajion Jones	g	1-4	0-1	0-0	1	0	1	0	2	1	3	0	0	20
20 DeVon Baker	g	4-16	0-2	3-4	1	1	2	1	11	3	3	0	2	35
Donovan Gilmore Stephen Edoka		1-1 0-0	0-0	2-2 0-0	0	3	3	1	4	0	0	0	2	17 7
11 Jalen Seegars		0-0	0-0	2-2	0	0	0	1	2	0	2	0	0	8
14 Luke Lawson		1-2	1-2	0-0	1	4	5	0	3	1	2	0	0	17
30 Deacon Heath		1-1	0-0	0-0	1	0	1	1	2	1	0	0	0	23
33 Cameron Woodyard		0-0	0-0	1-2	ō	1	1	0	1	ņ	0	0	ő	1
Team			ا ت	1 -	ő	2	2	ŭ	-	J	1	J	٦	-
Totals		16-44	4-12	13-18	5	15	20	17	49	8	18	1	9	200
FG % 1st Half: 9-27 33.3% 3FG % 1st Half: 2-7 28.6% FT % 1st Half: 2-2 100.0	2nd		-17 41.2 -5 40.0 -16 68.8	% Gan	ne:	16-44 4-12 13-18	33	.4% .3% .2%					R	Deadball ebounds 4,2
		Total	3-Ptr		Rel	boun	ds							
## Player		FG-FGA	FG-FGA	FT-FTA	Off	Def '	Tot	PF	TP	Α	TO	Blk	Stl	Min
24 Keve Aluma	f	2-3	0-0	2-2	2	5	7	1	6	0	0	1	0	21
33 Cameron Jackson	f	6-8	0-0	6-8	2	5	7	1	18	0	2	3	2	24
3 Fletcher Magee	g	4-11	2-7	2-2	1	1	2	2	12	3	1	1	1	26
5 Storm Murphy	g	3-4	2-3	1-1	0	0	0	1	9	4	1	0	1	21
10 Nathan Hoover	g	7-10	4-5	1-2	0	3	3	3	19	2	0	0	0	23
1 Chevez Goodwin		0-2	0-0	1-2	2	0	2	2	1	2	0	0	1	12
Michael Manning Jr.		0-1	0-0	0-0	1	2	3	1	0	0	0	0	0	6
11 Ryan Larson 12 Alex Michael		2-3 0-0	1-1 0-0	0-0	0	1	1	2	5	3	1	0	4	15 4
12 Alex Michael 14 Drew Cottrell		0-0	0-0	0-0	0	0	0	1	0	1	0	0	0	6
21 Tray Hollowell		5-7	4-6	0-0	0	1	1	1	14	0	4	0	1	17
Donovan Theme-Love		2-5	0-2	0-0	1	3	4	2	4	1	0	0	0	13
50 Matt Pegram		2-5	0-0	0-0	1	2	3	0	4	1	0	0	0	12
Team					1	0	1				_	Ť	-	
Totals		33-59	13-24	13-17	11	24	35	18	92	17	9	5	10	200
FG % 1st Half: 18-30 60.0% 3FG % 1st Half: 9-13 69.2% FT % 1st Half: 7-10 70.0% Officials: Chris King,Ryan Christia	2nd 2nd n,Fra	nkie Bor	-11 36.4 i-7 85.7 deaux	% Gan	ne: :	33-59 13-24 13-17	54	.9% .2% .5%						Deadball ebounds 2
Technical fouls: UNC Asheville-No Attendance: 1555 2018-19 Men's Basketball. Round	: 0.	UNC Ashe	ville vs W	offord. Pla	ayed	at .								
	Lst		otal			Point		In Paint	Of T/		2nd hance		st ak	Bench
	22		19 92			UNCA	A.	24	2		2		2	12
Wofford	52	40   9	92			WOF		32	3	3	16	1	6	28
ast FG - UNCA 2nd-01:38, WOF 2nd	-01-1	1						c.	coro ti	od - i	0 time			

## Game 13 Wofford at Mississippi Statee December 19, 2019

340	offord 87 • 9-4														
			Tota	3-Ptr		Dol	hound	de							
	Player			A FG-FGA	FT-FTA				DF	TP	Λ	то	Blk	SH	Mir
24	Keve Aluma	f	2-3		1-1	1	2	3	5	5	1	2	0	0	11
33		f	9-16		1-2	1	5	6	4	20	2	5	1	1	2
	Fletcher Magee	a	7-13		6-6	0	4	4	2	24	2	2	0	0	3
	Storm Murphy	g a	3-5		0-0	0	1	1	2	8	3	1	0	1	2
	Nathan Hoover	q	5-12		2-2	1	0	1	3	15	1	0	0	1	3
	Chevez Goodwin	g	1-2		0-1	1	0	1	1	2	0	2		0	1
	Ryan Larson		0-1		2-2	0	2	2	3	2	2	1	0	0	1
	Tray Hollowell		3-4		0-0	0	0	0	0	9	1	0	0	0	1
50			1-1	0-0	0-0	1	1	2	5	2	0	1	0	0	1
20	Team		1-1	0-0	0-0	1	1	2	J	- 4	U	1	J	J	1.
	Totals		31-5	7 13-22	12-14			22	25	87	12	14	1	3	20
3FG	6 % 1st Half: 16-26 61.59 6 % 1st Half: 9-12 75.09 7 % 1st Half: 9-10 90.09	% 2nd	d half:	15-31 48.4 4-10 40.0 3-4 75.0	0% Gan		13-22 12-14	59.	.1%						
3FG FT	% 1st Half: 9-12 75.09	% 2nd	d half:	4-10 40.0 3-4 75.0	0% Gan	ne: 1 ne: 1	13-22	59. 85.	.1%						ebou
3FG FT Mis	6 % 1st Half: 9-12 75.09 7 % 1st Half: 9-10 90.09	% 2nd	half: half: Tota	4-10 40.0 3-4 75.0	0% Gar 0% Gar	ne: 1 ne: 1	13-22 12-14 boun	59 85 ds	.1%	тр	A	то	Blk	R	lebou 1
3FG FT	6 % 1st Half: 9-12 75.09 6 % 1st Half: 9-10 90.09 ssissippi State 98 •	% 2nd	half: half: Tota	4-10 40.0 3-4 75.0	0% Gar 0% Gar	ne: 1 ne: 1	13-22 12-14 boun	59 85 ds	.1% .7%	3	A 0	<u>то</u>	Blk 2	R	ebou 1
3FG FT Mis	6 % 1st Half: 9-12 75.0% 6 % 1st Half: 9-10 90.0% SSISSIPPI State 98 ●  Player	% 2nd % 2nd <b>10-1</b>	t half: t half: Tota	4-10 40.0 3-4 75.0 3-Ptr	0% Gan 0% Gan	ne: 1 ne: 1 Rel	13-22 12-14 bound Def 2 8	59. 85. ds Tot 6	.1% .7% PF			2	2 4	Stl 1	Mi 2
3FG FT Mis ## 24 35	6 % 1st Half: 9-12 75.0% 1st Half: 9-10 90.0% 5sissippi State 98 • Player Abdul Ado	% 2nd % 2nd <b>10-1</b>	Tota	4-10 40.1 3-4 75.1 3-Ptr A FG-FGA 0-0 3-4 3-4	FT-FTA 3-4 4-4 1-4	Ret Off 4 0 0	13-22 12-14 50und Def 2 8 2	59. 85. ds Tot 6 8	.1% .7% PF 3 2	3 19 12	0 1 0	2 3 1	2 4 2	Stl 1 0 2	Mi 2
3FG FT Mis 24 35 00	i % 1st Half: 9-12 75.0° % 1st Half: 9-10 90.0° ssissippi State 98 ●  Player Abdul Ado Aric Holman	% 2nd % 2nd <b>10-1</b> f	Tota FG-FG 0-1 6-7	4-10 40.1 3-4 75.1 3-Ptr A FG-FGA 0-0 3-4 3-4	70% Gar 70% Gar 71% Gar	Ret Off 4	13-22 12-14 bound Def 2 8	59. 85. ds Tot 6	.1% .7% PF 3 2 0 2	3 19	0	2	2 4	Stl 1	Mi 2
3FG FT Mis 24 35 00 02	9% 1st Half: 9-12 75.0° 7% 1st Half: 9-10 90.0° ssissippi State 98 ●  Player Abdul Ado Aric Holman Nick Weatherspoon	% 2nd % 2nd 10-1	Tota FG-FG 0-1 6-7 4-7 6-8 2-10	4-10 40.1 3-4 75.0 3-Ptr A FG-FGA 0-0 3-4 3-4 5-7 0-5	FT-FTA 3-4 4-4 1-4 2-5 14-15	Ret Off 4 0 0 0	13-22 12-14 500und Def 2 8 2 0 4	59. 85. ds Tot 6 8 2 0 6	.1% .7% PF 3 2 0 2 3	3 19 12 19 18	0 1 0 8 2	2 3 1 5	2 4 2 0	Stl 1 0 2 2 1	Mi 2: 3: 3:
3FG FT Mis 24 35 00 02 11	9% 1st Half: 9-12 75.06 % 1st Half: 9-10 90.06 ssissippi State 98 ● Player Abdul Ado Aric Holman Nick Weatherspoon Lamar Peters Q Weatherspoon Reggie Perry	% 2nd % 2nd 10-1	Tota FG-FG 0-1 6-7 4-7 6-8 2-10 5-7	4-10 40.1 3-4 75.0 3-Ptr A FG-FGA 0-0 3-4 3-4 5-7 0-5 0-1	FT-FTA 3-4 4-4 1-4 2-5 14-15 2-2	Ret Off 4 0 0 0 2 1	13-22 12-14 bound Def 2 8 2 0 4 1	59. 85. ds Tot 6 8 2 0 6 2	PF 3 2 0 2 3 3 3	3 19 12 19 18 12	0 1 0 8 2	2 3 1 5 1	2 4 2 0 0	Stl 1 0 2 2 1 1 1	Mi 2: 3: 3: 3: 3: 2:
3FG FT Mis 24 35 00 02 11 01 12	9% 1st Half: 9-12 75.0° % Ist Half: 9-10 90.0° ssissispip State 98 ● Player Abdul Ado Aric Holman Nick Weatherspoon Lamar Peters Q Weatherspoon Reggie Perry Robert Woodard II	% 2nd % 2nd 10-1	Tota FG-FG 0-1 6-7 4-7 6-8 2-10 5-7 3-4	4-10 40.1 3-4 75.0 1 3-Ptr 6A FG-FGA 0-0 3-4 3-4 5-7 0-5 0-1 1-2	FT-FTA 3-4 4-4 1-4 2-5 14-15 2-2 0-0	Ret Off 4 0 0 0 2 1 1	Def 2 8 2 0 4 1	59. 85. ds Tot 6 8 2 0 6 2 1	.1% .7% PF 3 2 0 2 3 3 0	3 19 12 19 18 12 7	0 1 0 8 2 1	2 3 1 5 1 0 0	2 4 2 0 0 1	Stl 1 0 2 2 1 1 1 1	Mi 2: 3: 3: 3:
3FG FT Mis 24 35 00 02 11 01 12	% 1st Half: 9-12 75.0% % 1st Half: 9-10 90.0% ssissippi State 98 ● Player Abdul Ado Aric Holman Nick Weatherspoon Lamar Peters Q Weatherspoon Reggie Perry Robert Woodard II Tyson Carter	% 2nd % 2nd 10-1	Tota FG-FG 0-1 6-7 4-7 6-8 2-10 5-7	4-10 40.1 3-4 75.0 1 3-Ptr 6A FG-FGA 0-0 3-4 3-4 5-7 0-5 0-1 1-2	FT-FTA 3-4 4-4 1-4 2-5 14-15 2-2	Ret Off 4 0 0 0 2 1 1 0 0	Def 2 8 2 0 4 1 0	59. 85. ds Tot 6 8 2 0 6 2 1	PF 3 2 0 2 3 3 3	3 19 12 19 18 12	0 1 0 8 2	2 3 1 5 1	2 4 2 0 0	Stl 1 0 2 2 1 1 1	Mi 2: 3: 3: 3:
3FG FT Mis 24 35 00 02 11 01 12	% ist half: 9-12 75/0 90.0 % ist half: 9-10 90.0 % ist half: 9-10 90.0 % ssissippi State 98 ●  Player Abdul Ado Aric Holman Nick Weatherspoon Lamar Peters Q Weatherspoon Reggie Perry Robert Woodard II Tyson Carter Team	% 2nd % 2nd 10-1	Tota FG-FG 0-1 6-7 4-7 6-8 2-10 5-7 3-4 2-5	4-10 40.1 3-4 75.1 3-Ptr 6A FG-FGA 0-0 3-4 3-4 5-7 0-5 0-1 1-2 2-4	Gar FT-FTA 3-4 4-4 1-4 2-5 14-15 2-2 0-0 2-2	Ret Off 4 0 0 0 2 1 1 0 0	Def 2 8 2 0 4 1 0 4	5985 ds Tot 682 062 104	PF 3 2 0 2 3 3 0 1	3 19 12 19 18 12 7 8	0 1 0 8 2 1 0	2 3 1 5 1 0 0	2 4 2 0 0 1 0	Stl 1 0 2 2 1 1 1 1 1 1	Mii 2! 32 33 34 24
3FG FT Mis 24 35 00 02 11 01 12	% 1st Half: 9-12 75.0% % 1st Half: 9-10 90.0% ssissippi State 98 ● Player Abdul Ado Aric Holman Nick Weatherspoon Lamar Peters Q Weatherspoon Reggie Perry Robert Woodard II Tyson Carter	% 2nd % 2nd 10-1	Tota FG-FG 0-1 6-7 4-7 6-8 2-10 5-7 3-4 2-5	4-10 40.1 3-4 75.0 1 3-Ptr 6A FG-FGA 0-0 3-4 3-4 5-7 0-5 0-1 1-2	Gar FT-FTA 3-4 4-4 1-4 2-5 14-15 2-2 0-0 2-2	Ret Off 4 0 0 0 2 1 1 0 0	Def 2 8 2 0 4 1 0	59. 85. ds Tot 6 8 2 0 6 2 1	PF 3 2 0 2 3 3 0 1	3 19 12 19 18 12 7 8	0 1 0 8 2 1	2 3 1 5 1 0 0	2 4 2 0 0 1	Stl 1 0 2 2 1 1 1 1	Mii 2: 2: 3: 3: 3: 2: 2: 2: 2: 3: 3: 3: 3: 3: 3: 3: 3: 3: 3: 3: 3: 3:
3FG FT Mis 24 35 00 02 11 01 12 23 FG FT Office Tech	% ist half: 9-12 75/0 90.0 % ist half: 9-10 90.0 % ist half: 9-10 90.0 % ssissippi State 98 ●  Player Abdul Ado Aric Holman Nick Weatherspoon Lamar Peters Q Weatherspoon Reggie Perry Robert Woodard II Tyson Carter Team	% 2nd % 2nd 10-1 f f g g g g	Tota FG-FG 0-1 6-7 4-7 6-8 2-10 5-7 3-4 2-5 28-4 d half: d half:	4-10 40.1 3-4 75.1 3-Ptr A FG-FGA 0-0 3-4 5-7 0-5 1-2 2-4 9 14-27 15-23 65.8 8-13 61.1 9-24 79.2 ntter Allen	0% Gar FT-FTA 3-4 4-4 1-4 2-5 14-15 2-2 0-0 2-2 28-36 Gar Sw. Gar Sw. Gar Sw. Gar Sw. Gar	Ret 1 0 0 0 0 2 1 1 0 0 8 8 ne: 2 2 ne: 1 1	Def 2 8 2 0 4 1 0 4	59 85 ds Tot 6 8 2 0 6 2 1 0 4 29	PF 3 2 0 2 3 3 0 1 144 .1% .9%	3 19 12 19 18 12 7 8	0 1 0 8 2 1 0	2 3 1 5 1 0 0	2 4 2 0 0 1 0	Stl 1 0 2 2 1 1 1 1 1 9	Mir 25 32 30 34 24 6
## 24 35 00 02 11 12 23 FG FT Office Technology	% ist Half: 9-12 75.0%  **sissippi State 98 ●  *Player  Abdul Ado  Aric Holman  Nick Weatherspoon  Lamar Peters  Q Weatherspoon  Reggie Perry  Robert Woodard II  Tyson Carter  Team  Tyson Carter  Team  **sissippi 13-26 50.0%  **si thalf: 6-14 27.50%  **si thalf: 6-14 27.50%  **si thalf: 6-14 27.50%  **si thalf: 6-14 27.50%  **si thalf: 6-14 40%  **sissippi State 14 27.50%  **sissippi State 98.0%  **sissipp	f f g g g g g g G 2ncm Missisi	Tota FG-FG 0-1 6-7 4-7 6-8 2-10 5-7 3-4 2-5 28-4 d half: d half: d half: drage, Husippi St	4-10 40.1 3-4 75.1 3-Ptr A FG-FGA 0-0 3-4 3-4 5-7 0-5 0-1 1-2 2-4 9 14-27 8-13 61.1 19-24 79.  nter Allen ate-None.	0% Gar FT-FTA 3-4 4-4 1-4 2-5 14-15 2-2 0-0 2-2 28-36 Gar Sw. Gar Sw. Gar Sw. Gar Sw. Gar	Ret 1 0 0 0 0 2 1 1 0 0 8 8 ne: 2 2 ne: 1 1	DOUND DOUND DE 1 2 8 2 0 4 1 0 0 4 21 28 21 28 21	59 85 ds Tot 6 8 2 0 6 2 1 0 4 29	PF 3 2 0 2 3 3 0 1 14 1.1% .8%	3 19 12 19 18 12 7 8	0 1 0 8 2 1 0 1	2 3 1 5 1 0 0 0	2 4 2 0 0 1 0 0	Stl 1 0 2 2 1 1 1 1 9 RR	Mii 2: 2: 3: 3: 3: 2: 2: 2: 2: 2: 2: 2: 2: 2: 2: 2: 2: 2:
## 24 35 00 02 11 12 23 FG FT Office FT Action	% is thalf: 9-12 75.0%  % is thalf: 9-12 75.0%  ssissippi State 98 ●  Player  Abdul Ado  Aric Holman  Nick Weatherspoon  Lamar Peters  Q Weatherspoon  Reggie Perry  Robert Woodard II  Tyson Carter  Team  Totals  % is thalf: 13-26 50.0%  % is thalf: 9-12 75.0%  sit hild: 9-12 75.0%  slatishing: 9-12 75.0%  slatishing: 9-12 75.0%	% 2nd % 2nd 10-1 f f g g g g	Tota FG-FG 0-1 6-7 4-7 6-8 2-10 5-7 3-4 2-5 28-4 d half: d half:	4-10 40.1 3-4 75.1 3-Ptr A FG-FGA 0-0 3-4 5-7 0-5 1-2 2-4 9 14-27 15-23 65.8 8-13 61.1 9-24 79.2 ntter Allen	0% Gar FT-FTA 3-4 4-4 1-4 2-5 14-15 2-2 0-0 2-2 28-36 Gar Sw. Gar Sw. Gar Sw. Gar Sw. Gar	Ret 1 0 0 0 0 2 1 1 0 0 8 8 ne: 2 2 ne: 1 1	DOUND DOUND DE 1 2 8 2 0 4 1 0 0 4 21 28 21 28 21	59, 85, 85, 85, 85, 85, 85, 85, 85, 85, 85	PF 3 2 0 2 3 3 0 1 144 .1% .9%	3 19 12 19 18 12 7 8	0 1 0 8 2 1 0 1	2 3 1 5 1 0 0 0	2 4 2 0 0 1 0 0	Stl 1 0 2 2 1 1 1 1 1 9 ER	Min 25 29 32 30 34 24 (1200 Deadth ebour

## Game 15 Wofford vs. The Citadel January 3, 2019

			Total	3-Ptr		Reb	oun	ds							
**	Player		FG-FGA	FG-FGA	FT-FTA	Off	Def	Tot	PF	TP	A	то	Blk	Stl	Min
11	Kaiden Rice	f	3-7	1-5	0-0	0	2	2	1	7	1	2	0	0	30
25	Alex Reed	f	5-9	2-4	4-4	4	1	5	3	16	2	1	0	1	21
35	Zane Najdawi	f	6-14	3-7	3-4	2	3	5	3	18	2	4	0	1	30
03	Matt Frierson	q	1-4	1-4	3-3	0	1	1	0	6	1	1	0	0	32
13	Lew Stallworth	9	6-10	0-0	2-2	0	3	3	2	14	5	1	0	1	31
02	Quayson Williams		0-2	0-2	2-3	0	1	1	2	2	1	3	0	0	15
04	Robert Guyton		0-2	0-1	0-0	1	0	1	0	0	0	0	0	0	1
15	Jerry Higgins, III		0-0	0-0	1-2	0	0	0	0	1	1	0	0	0	8
23	Kaelon Harris		1-3	0-2	0-0	0	1	1	2	2	0	0	1	1	10
24	Tyler Burgess		4-8	4-7	1-1	0	2	2	0	13	0	2	0	0	12
32	Derek Webster, Jr.		1-2	0-0	0-0	0	2	2	2	2	1	0	0	0	10
	Team					0	0	0							
	Totals		27-61	11-32	16-19	7	16	23	15	81	14	14	1	4	200
	7 % 1st Half: 9-10 90.0% offord 112 ● 11-4	2nd		-9 77.8	8% Gar	ne: 1			.2%						3
			Total	3-Ptr	ı		oun			_					
##	Player				FT-FTA				PF	TP	Α	TO		Stl	Min
	Keve Aluma	f	5-6	0-0	4-5	2	7	9	2	14	1	2	0	0	28
24															
24 33	Cameron Jackson	f	6-11	0-0	2-2	1	7	8	2	14	4	0	1	2	26
24 33 03	Cameron Jackson Fletcher Magee	f g	7-10	6-9	4-4	0	2	2	2	24	2	0	1	2	32
24 33 03 05	Cameron Jackson Fletcher Magee Storm Murphy	f g g	7-10 5-8	6-9 4-6	4-4 0-0	0	2	2	2	24 14	4	0 0 3	1 0 0	1 0	32 25
24 33 03 05 10	Cameron Jackson Fletcher Magee Storm Murphy Nathan Hoover	f g	7-10 5-8 10-13	6-9 4-6 2-4	4-4 0-0 0-0	0 1 0	2 2 3	3	2 3 1	24 14 22	4	0 0 3 1	1 0 0	2 1 0 2	32 25 27
24 33 03 05 10	Cameron Jackson Fletcher Magee Storm Murphy Nathan Hoover Chevez Goodwin	f g g	7-10 5-8 10-13 3-3	6-9 4-6 2-4 0-0	4-4 0-0 0-0 1-2	0 1 0 1	2 2 3 0	2 3 3	2 3 1	24 14 22 7	2 4 4 0	0 0 3 1	1 0 0 0	2 1 0 2	32 25 27 11
24 33 03 05 10 01	Cameron Jackson Fletcher Magee Storm Murphy Nathan Hoover Chevez Goodwin Michael Manning, Jr.	f g g	7-10 5-8 10-13 3-3 0-0	6-9 4-6 2-4 0-0 0-0	4-4 0-0 0-0 1-2 0-0	0 1 0 1 0	2 2 3 0 0	2 3 3 1 0	2 3 1 1 0	24 14 22 7 0	2 4 4 0 1	0 0 3 1 1	1 0 0 0 0	2 1 0 2 0	32 25 27 11 3
24 33 03 05 10 01 02 11	Cameron Jackson Fletcher Magee Storm Murphy Nathan Hoover Chevez Goodwin Michael Manning, Jr. Ryan Larson	f g g	7-10 5-8 10-13 3-3 0-0 2-3	6-9 4-6 2-4 0-0 0-0 1-2	4-4 0-0 0-0 1-2 0-0 0-0	0 1 0 1 0 0	2 2 3 0 0	2 3 3 1 0	2 3 1 1 0	24 14 22 7 0 5	2 4 4 0 1 2	0 0 3 1 1 0	1 0 0 0 0 1	2 1 0 2 0 0 0	32 25 27 11 3
24 33 03 05 10 01 02 11	Cameron Jackson Fletcher Magee Storm Murphy Nathan Hoover Chevez Goodwin Michael Manning, Jr. Ryan Larson Alex Michael	f g g	7-10 5-8 10-13 3-3 0-0 2-3 0-0	6-9 4-6 2-4 0-0 0-0 1-2 0-0	4-4 0-0 0-0 1-2 0-0 0-0 0-0	0 1 0 1 0 0 0	2 3 0 0 1	2 3 3 1 0 1 0	2 3 1 1 0 1 0	24 14 22 7 0 5 0	2 4 4 0 1 2	0 0 3 1 1 0 1 0	1 0 0 0 0 1 0	2 0 2 0 0 0	32 25 27 11 3 15
24 33 03 05 10 01 02 11 12	Cameron Jackson Fletcher Magee Storm Murphy Nathan Hoover Chevez Goodwin Michael Manning, Jr. Ryan Larson Alex Michael Drew Cottrell	f g g	7-10 5-8 10-13 3-3 0-0 2-3	6-9 4-6 2-4 0-0 0-0 1-2	4-4 0-0 0-0 1-2 0-0 0-0	0 1 0 1 0 0	2 2 3 0 0	2 3 3 1 0	2 3 1 1 0	24 14 22 7 0 5 0	2 4 4 0 1 2	0 0 3 1 1 0	1 0 0 0 0 1 0 0	2 1 0 2 0 0 0	32 25 27 11 3
24 33 03 05 10 01 02 11 12 14 21	Cameron Jackson Fletcher Magee Storm Murphy Nathan Hoover Chevez Goodwin Michael Manning, Jr. Ryan Larson Alex Michael	f g g	7-10 5-8 10-13 3-3 0-0 2-3 0-0 0-0	6-9 4-6 2-4 0-0 0-0 1-2 0-0 0-0	4-4 0-0 0-0 1-2 0-0 0-0 0-0	0 1 0 1 0 0 0	2 2 3 0 0 1 0	2 3 3 1 0 1 0 0	2 3 1 1 0 1 0	24 14 22 7 0 5 0	2 4 4 0 1 2 1	0 0 3 1 1 0 1 0	1 0 0 0 0 1 0	2 1 0 2 0 0 0 1	32 25 27 11 3 15 2
24 33 03 05 10 01 02 11 11 12 14 21	Cameron Jackson Fletcher Magee Storm Murphy Nathan Hoover Chevez Goodwin Michael Manning, Jr. Ryan Larson Alex Michael Drew Cottrell Tray Hollowell	f g g	7-10 5-8 10-13 3-3 0-0 2-3 0-0 0-0 2-4	6-9 4-6 2-4 0-0 0-0 1-2 0-0 0-0 2-4	4-4 0-0 0-0 1-2 0-0 0-0 0-0 0-0	0 1 0 1 0 0 0 0	2 2 3 0 0 1 0 0	2 3 3 1 0 1 0 0	2 3 1 1 0 1 0 1	24 14 22 7 0 5 0 0 6	2 4 4 0 1 2 1 0	0 0 3 1 1 0 1 0 0	1 0 0 0 0 1 0 0	2 1 0 2 0 0 0 1 0	32 25 27 11 3 15 2
24 33 03 05 10 01 02 11 11 12 14 21	Cameron Jackson Fletcher Magee Storm Murphy Nathan Hoover Chevez Goodwin Michael Manning, Jr. Ryan Larson Alex Michael Drew Cottrell Tray Hollowell Donovan Theme-Love	f g g	7-10 5-8 10-13 3-3 0-0 2-3 0-0 0-0 2-4 0-1	6-9 4-6 2-4 0-0 0-0 1-2 0-0 0-0 2-4 0-0	4-4 0-0 0-0 1-2 0-0 0-0 0-0 0-0 0-0	0 1 0 1 0 0 0 0	2 2 3 0 0 1 0 0 1 1	2 3 3 1 0 1 0 0 1	2 3 1 0 1 0 1 0 0	24 14 22 7 0 5 0 0 6	2 4 4 0 1 2 1 0 1 2	0 0 3 1 1 0 1 0 0 0	1 0 0 0 0 1 0 0 0 0	2 1 0 2 0 0 0 0 1 0 0	32 25 27 11 3 15 2 9
24 33 03 05 10 01 02 11 12 14 21 31	Cameron Jackson Fletcher Magee Storm Murphy Nathan Hoover Chevez Goodwin Michael Manning, Jr. Ryan Larson Alex Michael Drew Cottrell Tray Hollowell Donovan Theme-Love Matt Pegram	f g g	7-10 5-8 10-13 3-3 0-0 2-3 0-0 0-0 2-4 0-1 3-5	6-9 4-6 2-4 0-0 0-0 1-2 0-0 0-0 2-4 0-0	4-4 0-0 0-0 1-2 0-0 0-0 0-0 0-0 0-0 0-0	0 1 0 1 0 0 0 0 0 0	2 2 3 0 0 1 0 0 1 1 1 2	2 3 1 0 1 0 1 1 2	2 3 1 0 1 0 1 0 0	24 14 22 7 0 5 0 0 6	2 4 4 0 1 2 1 0 1 2 2	0 0 3 1 1 0 1 0 0 0	1 0 0 0 0 1 0 0 0 0	2 1 0 2 0 0 0 0 1 0 0	32 25 27 11 3 15 2 9
24 33 03 05 10 01 02 11 12 14 21 31 50 FG	Cameron Jackson Fletcher Magee Storm Murphy Nathan Hoover Chevez Goodwin Michael Manning Jr. Ryan Larson Alex Michael Drew Cottrell Tray Hollowell Donovan Theme-Love Matt Pegram Team Totals % 1st Half: 5-11 45.5% % 1st Half: 4-4 100.0 Jakis: Archibald Whaley, Land	f g g g g 2nc 2nc 2nc 2nc non Br.	7-10 5-8 10-13 3-3 0-0 2-3 0-0 0-0 2-4 0-1 3-5 43-64 4 half: 24 d half: 12 d half: 7	6-9 4-6 2-4 0-0 0-0 1-2 0-0 0-1 2-4 0-0 0-1 15-26 -33 72.:	4-4 0-0 0-0 1-2 0-0 0-0 0-0 0-0 0-0 0-0 11-13	0 1 0 1 0 0 0 0 0 0	2 3 0 0 1 0 0 1 1 2 0 26	2 3 3 1 0 1 0 0 1 1 2 0 31 67 57	2 3 1 1 0 1 0 1 0 3 16 7.2%	24 14 22 7 0 5 0 0 6	2 4 4 0 1 2 1 0 1 2 2	0 0 3 1 1 0 1 0 0 1 0 0	1 0 0 0 0 1 0 0 0 0 0	2 1 0 2 0 0 0 0 0 0 0 0 0	32 25 27 11 3 15 2 9 8
24 33 03 05 10 01 02 11 12 14 21 31 50 FG 3FG FG Teich	Cameron Jackson Fletcher Magee Storm Murphy Nathan Hoover Chevez Goodwin Michael Manning, Jr. Ryan Larson Alex Michael Drew Cottrell Tray Hollowell Donovan Theme-Love Matt Pegram Totals % 1st Half: 19-31 61.3% % 1st Half: 5-11 45.5% % 1st Half: 5-11 45.5% % 1st Half: 5-11 45.9% % 1st Half: 19-31 60.3% % 1st Half: 19-	f g g g g g g 2nc 2nc 2nc 2nc 2nc d: 0.	7-10 5-8 10-13 3-3 0-0 2-3 0-0 0-0 2-4 0-1 3-5 43-64 d half: 24 d half: 10 d half: 7 andes,Chrifford-Non	6-9 4-6 2-4 0-0 0-0 1-2 0-0 0-0 2-4 0-0 0-1 15-26 -33 72.: -15 66.: -9 77.8 is Ford e.	4-4 0-0 0-0 1-2 0-0 0-0 0-0 0-0 0-0 0-0 11-13 7% Gar 8% Gar	0 1 0 0 0 0 0 0 0 0 5 5 nne: 4 4 nne: 1 1	2 2 3 0 0 1 0 0 1 1 2 0 26 3-64 5-26 1-13	2 3 3 1 0 1 0 0 1 1 2 0 31 67 57	2 3 1 1 0 1 0 0 0 3 3 16 7.2%	24 14 22 7 0 5 0 0 6 0 6	2 4 4 0 0 1 2 1 0 1 2 2 2	0 0 3 1 1 0 1 0 0 0 1 0 0	1 0 0 0 0 0 1 0 0 0 0 0 1 3	2 1 0 2 0 0 0 0 1 0 0 0 0 6 RR	32 25 27 11 3 15 2 2 9 8 12
24 33 03 05 10 01 02 11 12 14 21 31 50 FG 3FG FI Officic Factor	Cameron Jackson Fletcher Magee Storm Murphy Nathan Hoover Chevez Goodwin Michael Manning Jr. Ryan Larson Alex Michael Drew Cottrell Tray Hollowell Donovan Theme-Love Matt Pegram Team Totals % 1st Half: 19-31 61.3% % 1st Half: 5-11 45.5% % 1st Half: 4-4 100.0 Jails: Archibald Whaley, Land Jails: Archibald Whaley, Land Jails: Archibald Whaley, Land Ondance: 3400	2nc 2nc 2nc 2nc 2nc e. Wo	7-10 5-8 10-13 3-3 0-0 2-3 0-0 0-0 2-4 0-1 3-5 43-64 d half: 24 d half: 17 andes,Chrifford-Non The Citad	6-9 4-6 2-4 0-0 0-0 1-2 0-0 0-0 2-4 0-0 0-1 15-26 33 72.: -15 66.: -9 77.8 is Ford e.	4-4 0-0 0-0 1-2 0-0 0-0 0-0 0-0 0-0 0-0 11-13 7% Gar 8% Gar	0 1 0 0 0 0 0 0 0 0 5 5 nne: 4 4 nne: 1 1	2 2 3 0 0 1 0 0 1 1 2 0 26 3-64 5-26 1-13	2 3 3 1 0 0 1 1 2 0 31 57 84	2 3 1 1 0 1 0 1 0 3 16 7.2%	24 14 22 7 0 5 0 0 6 0 6	2 4 4 0 1 2 1 0 1 2 2 2	0 0 3 1 1 0 1 0 0 1 0 0	1 0 0 0 0 0 0 0 0 0 0 0 1 0 0 0 0 1 1 3 3	2 1 0 2 0 0 0 0 0 0 0 0 0 0 0 0 0 0 0 0	32 25 27 11 3 15 2 2 9 8 12

## Game 14 Wofford at Western Carolina December 29, 2018

Wofford vs Western Car		e Gai	ne rota	als Fi	nai	Stat	ISTI	cs						
12/29/18 12:00 pm at														
Wofford 74 • 23-4														
		Total	3-Ptr			boun								
## Player		FG-FGA	FG-FGA	FT-FTA		Def		PF	TP		TO			Min
24 Keve Aluma	f	2-3	0-0	0-0	2	4	6	3	4	1	1	1	1	25
33 Cameron Jackson	f	8-11	1-1	3-4	3	4	7	4	20	0	0	1	1	16
03 Fletcher Magee	g	4-15	3-10	3-3	1	0	1	1	14	2	1	0	0	30
os Storm Murphy	g	2-4	0-1	1-2	1	3	4	2	5	2	0	0	0	21
10 Nathan Hoover	g	1-7	0-1	3-4	0	3	3	1	5	1	2	0	1	23
01 Chevez Goodwin		2-6	0-0	0-0	2	2	4	5	4	0	1	0	0	15
02 Michael Manning Jr.		0-0	0-0	0-0	0	1	1	0	7	0	0	0	2	3
11 Ryan Larson		3-4 0-2	0-0	1-2 0-0	1	0	1	0	0	2	U T	0	0	19 14
21 Tray Hollowell 31 Donovan Theme-Love		0-2	0-2	0-0	0	2	2	3	0	4	1	0	2	13
50 Matt Pegram		7-10	1-3	0-0	1	5	6	1	15	0	0	1	1	21
Team		7-10	1-3	0-0	3	0	3	1	13	U	1	1	1	21
Totals		29-63	5-19	11-15	14	25	39	23	74	13	8	3	8	200
Western Caro. 54 • 7-2	1													
	1	Total	3-Ptr			boun								
## Player		FG-FGA	FG-FGA	FT-FTA	Off	Def	Tot	PF	TP		TO			Min
## Player 04 Carlos Dotson	f	FG-FGA 7-13	FG-FGA 0-1	3-5	Off 1	Def 6	Tot 7	3	17	1	5	1	2	36
## Player 04 Carlos Dotson 03 Onno Steger	f	FG-FGA 7-13 3-8	FG-FGA 0-1 2-6	3-5 5-6	Off 1 2	Def 6 6	Tot 7 8	3	17 13	1 2	5	1	2	36 36
## Player 04 Carlos Dotson 03 Onno Steger 04 Matt Halvorsen	f f g	7-13 3-8 1-6	FG-FGA 0-1 2-6 1-6	3-5 5-6 2-2	Off 1 2 0	Def 6 6 2	7 8 2	3 3 2	17 13 5	1 2 2	5 2 1	1 0 0	2 0 1	36 36 40
Player O4 Carlos Dotson Onno Steger O2 Matt Halvorsen Kameron Gibson	f f g	7-13 3-8 1-6 1-6	FG-FGA 0-1 2-6 1-6 0-3	3-5 5-6 2-2 1-4	Off 1 2 0 1	6 6 2 0	7 8 2 1	3 3 2 5	17 13 5 3	1 2 2 4	5 2 1 2	1 0 0	2 0 1	36 36 40 28
Player Onno Steger Matt Halvorsen Kameron Gibson Josh Cottrell	f f g	FG-FGA 7-13 3-8 1-6 1-6 3-4	FG-FGA 0-1 2-6 1-6 0-3 3-4	3-5 5-6 2-2 1-4 0-0	Off 1 2 0 1	6 6 2 0	Tot 7 8 2 1 0	3 3 2 5 1	17 13 5 3 9	1 2 2 4 0	5 2 1 2 2	1 0 0 0	2 0 1 0	36 36 40 28 19
Player Carlos Dotson Onno Steger Matt Halvorsen Kameron Gibson Josh Cottrell Jason McMillan	f f g	FG-FGA 7-13 3-8 1-6 1-6 3-4 0-2	FG-FGA 0-1 2-6 1-6 0-3 3-4 0-2	3-5 5-6 2-2 1-4 0-0 0-0	Off 1 2 0 1 0 0	Def 6 6 2 0 0 1	7 8 2 1 0	3 2 5 1 0	17 13 5 3 9	1 2 2 4 0	5 2 1 2 2 1	1 0 0 0 0	2 0 1 0 0	36 36 40 28 19 6
Player  4 Carlos Dotson  5 Onno Steger  Matt Halvorsen  4 Kameron Gibson  5 Josh Cottrell  Jason McMillan  Marc Gosselin	f f g	FG-FGA 7-13 3-8 1-6 1-6 3-4 0-2 2-4	FG-FGA 0-1 2-6 1-6 0-3 3-4 0-2 0-1	3-5 5-6 2-2 1-4 0-0 0-0 3-4	Off 1 2 0 1 0 0 0	Def 6 6 2 0 0 1 3	7 8 2 1 0 1 3	3 2 5 1 0 4	17 13 5 3 9 0 7	1 2 2 4 0 1	5 2 1 2 2 1 3	1 0 0 0 0 0	2 0 1 0 0 0	36 36 40 28 19 6 32
Player Onno Steger Mtt Halvorsen Kameron Gibson Josh Cottrell Sason McMillan Marc Gosselin Adam Sledd	f f g	FG-FGA 7-13 3-8 1-6 1-6 3-4 0-2	FG-FGA 0-1 2-6 1-6 0-3 3-4 0-2	3-5 5-6 2-2 1-4 0-0 0-0	Off 1 2 0 1 0 0 0 0	Def 6 6 2 0 0 1 3 2	Tot 7 8 2 1 0 1 3 2	3 2 5 1 0	17 13 5 3 9	1 2 2 4 0	5 2 1 2 2 1 3 1	1 0 0 0 0	2 0 1 0 0	36 36 40 28 19 6
Player  A Carlos Dotson  Onno Steger  Matt Halvorsen  Kameron Gibson  Josh Cottrell  Jason McMillan  Marc Gosselin	f f g	FG-FGA 7-13 3-8 1-6 1-6 3-4 0-2 2-4	FG-FGA 0-1 2-6 1-6 0-3 3-4 0-2 0-1	3-5 5-6 2-2 1-4 0-0 0-0 3-4	Off 1 2 0 1 0 0 0	Def 6 6 2 0 0 1 3	7 8 2 1 0 1 3	3 2 5 1 0 4	17 13 5 3 9 0 7	1 2 2 4 0 1 0	5 2 1 2 2 1 3	1 0 0 0 0 0	2 0 1 0 0 0	36 36 40 28 19 6 32
Player  A Carlos Dotson  Onno Steger  Matt Halvorsen  Kameron Gibson  Jason McMillan  Marc Gosselin  Adam Sledd  Team  Totals	f f g g	FG-FGA 7-13 3-8 1-6 1-6 3-4 0-2 2-4 0-0	FG-FGA 0-1 2-6 1-6 0-3 3-4 0-2 0-1 0-0	3-5 5-6 2-2 1-4 0-0 0-0 3-4 0-0	Off 1 2 0 1 0 0 0 0 1 5	Def 6 6 2 0 0 1 3 2 3 23	Tot 7 8 2 1 0 1 3 2 4 28	3 3 2 5 1 0 4 0	17 13 5 3 9 0 7	1 2 2 4 0 1 0	5 2 1 2 2 1 3 1	1 0 0 0 0 0 1	2 0 1 0 0 0 0	36 36 40 28 19 6 32 3
## Player  04 Carlos Dotson  33 Onno Steger  05 Matt Halvorsen  14 Kameron Gibson  15 Josh Cottrell  03 Jason McMillan  12 Marc Gosselin  4 Adam Sledd  Team  Totals  F6 % 1st Half: 8-21 38.1%	f f g g	FG-FGA 7-13 3-8 1-6 1-6 3-4 0-2 2-4 0-0	FG-FGA 0-1 2-6 1-6 0-3 3-4 0-2 0-1 0-0	3-5 5-6 2-2 1-4 0-0 0-0 3-4 0-0 14-21	Off 1 2 0 1 0 0 0 0 1 5	Def 6 6 2 0 0 1 3 2 3	Tot 7 8 2 1 0 1 3 2 4 28	3 3 2 5 1 0 4 0	17 13 5 3 9 0 7	1 2 2 4 0 1 0	5 2 1 2 2 1 3 1	1 0 0 0 0 0 1	2 0 1 0 0 0 0 0	36 36 40 28 19 6 32 3
## Player  04 Carlos Dotson  33 Onno Steger  05 Matt Halvorsen  14 Kameron Gibson  15 Josh Cottrell  03 Jason McMillan  12 Marc Gosselin  4 Adam Sledd  Team  Totals  FG % 1st Half: 8-21 38.1%	f f g g g	FG-FGA 7-13 3-8 1-6 1-6 3-4 0-2 2-4 0-0 17-43 d half: 99 d half: 2	FG-FGA 0-1 2-6 1-6 0-3 3-4 0-2 0-1 0-0 6-23	3-5 5-6 2-2 1-4 0-0 0-0 3-4 0-0 14-21	Off 1 2 0 1 0 0 0 0 1 5	Def 6 6 2 0 0 1 3 2 3 23 17-43	Tot 7 8 2 1 0 1 3 2 4 28 39 26	3 3 2 5 1 0 4 0	17 13 5 3 9 0 7	1 2 2 4 0 1 0	5 2 1 2 2 1 3 1	1 0 0 0 0 0 1	2 0 1 0 0 0 0 0	36 36 40 28 19 6 32 3
## Player    04   Carlos Dotson	f f g g g	FG-FGA 7-13 3-8 1-6 1-6 3-4 0-2 2-4 0-0 17-43 d half: 9-d half: 9-	FG-FGA 0-1 2-6 1-6 0-3 3-4 0-2 0-1 0-0 6-23 -22 40.9 -9 22.2 -13 69.2	3-5 5-6 2-2 1-4 0-0 0-0 3-4 0-0 14-21	Off 1 2 0 1 0 0 0 0 1 5	Def 6 6 2 0 0 1 3 2 3 23 17-43 6-23	Tot 7 8 2 1 0 1 3 2 4 28 39 26	3 3 2 5 1 0 4 0	17 13 5 3 9 0 7	1 2 2 4 0 1 0	5 2 1 2 2 1 3 1	1 0 0 0 0 0 1	2 0 1 0 0 0 0 0	36 36 40 28 19 6 32 3 200 Deadball
## Player  04 Carlos Dotson  33 Onno Steger  05 Matt Halvorsen  14 Kameron Gibson  15 Josh Cottrell  10 Jason McMillan  12 Marc Gosselin  4 Adam Sledd  Team  Totals  F6 % 1st Half: 8-21 38.1%  3F6 % 1st Half: 4-14 28.6%  FT % 1st Half: 5-8 62.5%  Officials: Rick Shoulders, Antoine	f f g g g 2ncc2nccDawl	FG-FGA 7-13 3-8 1-6 1-6 3-4 0-2 2-4 0-0 17-43 d half: 9-6 d half:	FG-FGA 0-1 2-6 1-6 0-3 3-4 0-2 0-1 0-0 6-23 -22 40.9 -9 22.2 13 69.2	3-5 5-6 2-2 1-4 0-0 0-0 3-4 0-0 14-21	Off 1 2 0 1 0 0 0 0 1 5	Def 6 6 2 0 0 1 3 2 3 23 17-43 6-23	Tot 7 8 2 1 0 1 3 2 4 28 39 26	3 3 2 5 1 0 4 0	17 13 5 3 9 0 7	1 2 2 4 0 1 0	5 2 1 2 2 1 3 1	1 0 0 0 0 0 1	2 0 1 0 0 0 0 0	36 36 40 28 19 6 32 3 200 Deadball
## Player  04 Carlos Dotson  33 Onno Steger  05 Matt Halvorsen  14 Kameron Gibson  15 Josh Cottrell  10 Jason McMillan  12 Marc Gosselin  4 Adam Sledd  Team  Totals  F6 % 1st Half: 8-21 38.1%  3F6 % 1st Half: 4-14 28.6%  FT % 1st Half: 5-8 62.5%  Officials: Rick Shoulders, Antoine Technical fouls: Wofford-None. W	f f g g g g 2ncc2nccDawl	FG-FGA 7-13 3-8 1-6 1-6 3-4 0-2 2-4 0-0 17-43 d half: 9-d half: 9-	FG-FGA 0-1 2-6 1-6 0-3 3-4 0-2 0-1 0-0 6-23	3-5 5-6 2-2 1-4 0-0 0-0 3-4 0-0 14-21 9% Gar 2% Gar	Off 1 2 0 1 0 0 0 0 1 5 5 nee: 1 nee: 1	Def 6 6 2 0 0 1 3 2 3 23 17-43 6-23 14-21	Tot 7 8 2 1 0 1 3 2 4 28 39 26	3 3 2 5 1 0 4 0	17 13 5 3 9 0 7	1 2 2 4 0 1 0	5 2 1 2 2 1 3 1	1 0 0 0 0 0 1	2 0 1 0 0 0 0 0	36 36 40 28 19 6 32 3 200 Deadball
04 Carlos Dotson 03 Onno Steger 29 Matt Halvorsen 14 Kameron Gibson 15 Josh Cottrell 10 Jason McMillan 12 Marc Gosselin 4 Adam Sledd Team Totals FG % 1st Half: 8-21 38.1% 3FG % 1st Half: 4-14 28.6%	f f g g g g 2ncc2nccDawl	FG-FGA 7-13 3-8 1-6 1-6 3-4 0-2 2-4 0-0 17-43 d half: 9-d half: 9-	FG-FGA 0-1 2-6 1-6 0-3 3-4 0-2 0-1 0-0 6-23	3-5 5-6 2-2 1-4 0-0 0-0 3-4 0-0 14-21 9% Gar 2% Gar	Off 1 2 0 1 0 0 0 0 1 5 5 nee: 1 nee: 1	Def 6 6 2 0 0 1 3 2 3 23 17-43 6-23 14-21	Tot 7 8 2 1 0 1 3 2 4 28 39 26	3 3 2 5 1 0 4 0	17 13 5 3 9 0 7	1 2 2 4 0 1 0	5 2 1 2 2 1 3 1	1 0 0 0 0 0 1	2 0 1 0 0 0 0 0	36 36 40 28 19 6 32 3 200 Deadball
## Player  04 Carlos Dotson  33 Onno Steger  05 Matt Halvorsen  14 Kameron Gibson  15 Josh Cottrell  10 Jason McMillan  12 Marc Gosselin  44 Adam Sledd  Team  Totals  F6 % 1st Half: 8-21 38.1%  3F6 % 1st Half: 4-14 28.6%  F7 % 1st Half: 5-8 62.5%  Officials: Rick Shoulders, Antoine Technical fouls: Wofford-None. Wattendance: 1043  2018-19 Men's Basketball. Round	f f g g g g 2ncc 2ncc Dawl Westeld: 0.	FG-FGA 7-13 3-8 1-6 1-6 3-4 0-2 2-4 0-0 17-43 d half: 9-d half: 9-	FG-FGA 0-1 2-6 1-6 0-3 3-4 0-2 0-1 0-0 6-23	3-5 5-6 2-2 1-4 0-0 0-0 3-4 0-0 14-21 9% Gar 2% Gar	Off 1 2 0 1 0 0 0 0 1 5 5 nee: 1 nee: 1	Def 6 6 2 0 0 1 3 2 3 23 17-43 6-23 14-21	Tot 7 8 2 1 0 1 3 2 4 28 39 26	3 3 2 5 1 0 4 0	17 13 5 3 9 0 7	1 2 2 4 0 1 0 0	5 2 1 2 2 1 3 1	1 0 0 0 0 0 0 1 0	2 0 1 0 0 0 0 0	36 36 40 28 19 6 32 3 200 Deadball
## Player  04 Carlos Dotson  33 Onno Steger  05 Matt Halvorsen  14 Kameron Gibson  15 Josh Cottrell  10 Jason McMillan  12 Marc Gosselin  44 Adam Sledd  Team  Totals  F6 % 1st Half: 8-21 38.1%  3F6 % 1st Half: 4-14 28.6%  F7 % 1st Half: 5-8 62.5%  Officials: Rick Shoulders, Antoine Technical fouls: Wofford-None. Wattendance: 1043  2018-19 Men's Basketball. Round	f f g g g g 2ncc 2ncc Dawl Westeld: 0.	FG-FGA 7-13 3-8 1-6 1-6 3-4 0-2 2-4 0-0 17-43 d half: 9-d half: 9-	FG-FGA 0-1 2-6 1-6 0-3 3-4 0-2 0-1 0-0 6-23 -22 40.9 -9 22.2 -13 69.2 Mathis stone.	3-5 5-6 2-2 1-4 0-0 0-0 3-4 0-0 14-21 9% Gar 2% Gar	Off 1 2 0 1 0 0 0 0 1 5 5 nee: 1 nee: 1	Def 6 6 6 2 0 0 1 3 2 3 23 17-43 6-23 14-21 at .	Tot 7 8 2 1 0 1 3 2 4 28 39 26 66	3 3 2 5 1 0 4 0 18 18 5 5% 1.1% 7.7%	17 13 5 3 9 0 7 0 54	1 2 2 4 0 1 0 0	5 2 1 2 2 1 3 1 1 1 18	1 0 0 0 0 0 0 0 1 0	2 0 1 0 0 0 0 0 0 0	36 36 40 28 19 6 32 3 200 Deadball ebounds 3
## Player  04 Carlos Dotson  33 Onno Steger  29 Matt Halvorsen  14 Kameron Gibson  15 Josh Cottrell  30 Jason McMillan  12 Marc Gosselin  44 Adam Sledd  Team  Totals  FG % 1st Half: 8-21 38.1%  376 % 1st Half: 8-21 42.8.6%  FT % 1st Half: 5-8 62.6%  Officials: Rick Shoulders, Antoine Fechnical fouls: Wofford-None. Wittendance: 1043  2018-19 Men's Basketball. Round  Score by periods  Wofford	f f g g g g 2ncc 2ncc 2ncc 2ncc Lawl Vester dd: 0	FG-FGA 7-13 3-8 1-6 1-6 3-4 0-2 2-4 0-1 17-43 d half: 9-9 d half: 9-9 d half: 9-9 d half: 9-9 Western (CaroP	FG-FGA 0-1 2-6 1-6 0-3 3-4 0-2 0-1 0-0 6-23 40.9 6-23 Mathis Jone. Caro. vs W	3-5 5-6 2-2 1-4 0-0 0-0 3-4 0-0 14-21 9% Gar 2% Gar	Off 1 2 0 1 0 0 0 0 1 5 5 nee: 1 nee: 1	Def 6 6 2 0 0 1 3 2 3 23 17-43 6-23 14-21 at .	Tot 7 8 2 1 0 1 3 2 4 28 39 26 66	3 3 2 5 1 0 4 0 18 18 5.5% 1.1% 1.7%	17 13 5 3 9 0 7 0 54	1 2 2 4 0 1 0 0	5 2 1 2 2 1 3 1 1 1 18	1 0 0 0 0 0 0 1 0	2 0 1 0 0 0 0 0 0 0	36 36 40 28 19 6 32 3 200 Deadball ebounds 3
## Player    104	2nc	FG-FGA 7-13 3-8 1-6 3-4 0-2 2-4 0-0 17-43 1 half: 9-1 2 half: 9-1 2 half: 9-1 2 half: 9-1 2 half: 9-1 3 half: 9-1 3 half: 9-1 4 half: 9-1 5 half: 9-1	FG-FGA 0-1 2-6 1-6 0-3 3-4 0-2 0-1 0-0 6-23 22 40.9 22.2 13 69.2 Mathis None. Caro. vs W	3-5 5-6 2-2 1-4 0-0 0-0 3-4 0-0 14-21 9% Gar 2% Gar	Off 1 2 0 1 0 0 0 0 1 5 5 nee: 1 nee: 1	Def 6 6 6 2 0 0 1 3 2 3 23 17-43 6-23 14-21 at .	Tot 7 8 2 1 0 1 3 2 4 28 39 26 66	3 3 2 5 1 0 4 0 18 .5% .1% .7%	17 13 5 3 9 0 7 0 54	1 2 2 4 0 1 0 0	5 2 1 2 2 1 3 1 1 1 18	1 0 0 0 0 0 0 1 0	2 0 1 0 0 0 0 0 0 0 0	36 36 40 28 19 6 32 3 200 Deadball ebounds 3

## Game 16 Wofford vs. Mercer January 5, 2019

01/05/19 7:00 pm at														
Mercer 74 • 5-10		T 1	2.01		D . I									
Diaman		Total	3-Ptr	FT-FTA		ooun	,	PF	TP		то	Blk	CFI	M:
## Player		1-1	0-0	2-2	011	0	0	5	4	0	1	0		Min 18
01 Cory Kilby 02 Javlen Stowe	f	3-11	0-0	0-0	1	5	6	2	6	1	1	0	2	36
	g	2-3	0-1	2-4	0	1	1	1	6	3	5	0	2	26
03 Marcus Cohen 20 Ross Cummings	g	5-7	4-5	7-7	0	3	3	1	21	2	3	0	0	40
22 Ethan Stair	9	5-7	2-4	4-5	1	3	4	4	16	1	2	0	2	37
00 Djordje Dimitrijevic	g	8-14	1-5	4-4	0	1	1	1	21	2	3	0	1	29
15 CJ Williamson		0-0	0-0	0-0	0	0	0	1	0	0	0	0	0	2
30 Luke Hamilton		0-0	0-0	0-0	0	0	0	1	0	0	0	0	0	2
55 Victor Bafutto		0-0	0-0	0-0	0	0	0	0	0	0	1	1	0	10
Team		0 2	0.0	0.0	0	0	0	U	۰	0			0	10
Totals		24-45	7-15	19-22	2	13	15	16	74	9	16	1	7	200
woπora /8 • 12-4		Total	2 D+r		Dol		de							
		Total FG-FGA	3-Ptr FG-FGA	FT-FTA		ooun Def	,	PF	TP	А	то	Blk	Stl	Min
## Player	f			FT-FTA 0-0		Def 3	Tot 7	0	TP 6	1	1	1	1	Min 35
## Player 24 Keve Aluma 33 Cameron Jackson	f	FG-FGA 3-4 6-9	0-0 0-0	0-0 4-8	Off 4 4	Def 3 2	Tot 7 6	0	6 16	1 5	1	1 2	1	35 27
## Player 24 Keve Aluma 33 Cameron Jackson 03 Fletcher Magee		3-4 6-9 6-17	0-0 0-0 5-14	0-0 4-8 3-3	Off 4 4 0	Def 3 2 3	Tot 7 6 3	0 2 2	6 16 20	1 5 1	1 4 2	1 2 0	1 2 0	35 27 35
** Player  24 Keve Aluma  33 Cameron Jackson  3 Fletcher Magee  05 Storm Murphy	f	3-4 6-9 6-17 4-6	0-0 0-0 5-14 2-4	0-0 4-8 3-3 0-0	Off 4 4 0 0	Def 3 2 3 1	Tot 7 6 3	0 2 2 3	6 16 20 10	1 5 1 6	1 4 2 0	1 2 0	1 2 0 1	35 27 35 26
## Player  24 Keve Aluma  33 Cameron Jackson  3 Fletcher Magee  05 Storm Murphy  10 Nathan Hoover	f g	3-4 6-9 6-17 4-6 4-8	FG-FGA 0-0 0-0 5-14 2-4 1-4	0-0 4-8 3-3 0-0 3-3	Off 4 4 0 0	Def 3 2 3 1 1	Tot 7 6 3 1	0 2 2 3 2	6 16 20 10 12	1 5 1 6 2	1 4 2 0 1	1 2 0 0	1 2 0 1	35 27 35 26 26
** Player 24 Keve Aluma 33 Cameron Jackson 03 Fletcher Magee 05 Storm Murphy 01 Nathan Hoover 01 Chevez Goodwin	f g g	FG-FGA 3-4 6-9 6-17 4-6 4-8 0-0	FG-FGA 0-0 0-0 5-14 2-4 1-4 0-0	0-0 4-8 3-3 0-0 3-3 0-0	Off 4 4 0 0 0	Def 3 2 3 1 1	Tot 7 6 3 1 1	0 2 2 3 2 2	6 16 20 10 12 0	1 5 1 6 2	1 4 2 0 1	1 2 0 0 0	1 2 0 1 1	35 27 35 26 26 5
** Player  24 Keve Aluma  33 Cameron Jackson  35 Fletcher Magee  55 Storm Murphy  10 Nathan Hoover  11 Chevez Goodwin  12 Ryan Larson	f g g	FG-FGA 3-4 6-9 6-17 4-6 4-8 0-0 1-1	FG-FGA 0-0 0-0 5-14 2-4 1-4 0-0 0-0	0-0 4-8 3-3 0-0 3-3 0-0 0-0	Off 4 4 0 0 0 0	Def 3 2 3 1 1 1 2	Tot 7 6 3 1 1 1	0 2 2 3 2 2 2	6 16 20 10 12 0 2	1 5 1 6 2 0 1	1 4 2 0 1 0 4	1 2 0 0 0 0	1 2 0 1 1 0 0	35 27 35 26 26 5
## Player  24 Keve Aluma  33 Cameron Jackson  33 Fletcher Magee  55 Storm Murphy  10 Nathan Hoover  11 Chevez Goodwin  12 Ryan Larson  21 Tray Hollowell	f g g	FG-FGA 3-4 6-9 6-17 4-6 4-8 0-0 1-1 4-4	FG-FGA 0-0 0-0 5-14 2-4 1-4 0-0 0-0 2-2	0-0 4-8 3-3 0-0 3-3 0-0 0-0 0-0	Off 4 4 0 0 0 0 0	Def 3 2 3 1 1 1 2 2	Tot 7 6 3 1 1 1 2 2	0 2 2 3 2 2 2 1	6 16 20 10 12 0 2 10	1 5 1 6 2 0 1	1 4 2 0 1 0 4 1	1 2 0 0 0 0 0	1 2 0 1 1 0 0	35 27 35 26 26 5 14
## Player 24 Keve Aluma 33 Cameron Jackson 03 Fletcher Magee 05 Storm Murphy 10 Nathan Hoover 11 Chevez Goodwin 11 Ryan Larson 11 Tray Hollowell 31 Donovan Theme-Love	f g g	FG-FGA 3-4 6-9 6-17 4-6 4-8 0-0 1-1 4-4 0-0	FG-FGA 0-0 0-0 5-14 2-4 1-4 0-0 0-0 2-2 0-0	0-0 4-8 3-3 0-0 3-3 0-0 0-0 0-0	Off 4 4 0 0 0 0 0 0 0	Def 3 2 3 1 1 1 2 2	Tot 7 6 3 1 1 1 2 2	0 2 2 3 2 2 2 1 0	6 16 20 10 12 0 2 10 0	1 5 1 6 2 0 1 0	1 4 2 0 1 0 4 1	1 2 0 0 0 0 0 0	1 2 0 1 1 0 0 1 0	35 27 35 26 26 5 14 14 5
Player  24 Keve Aluma  33 Cameron Jackson  35 Fletcher Magee  55 Storm Murphy  10 Nathan Hoover  11 Ryan Larson  12 Tray Hollowell  12 Donovan Theme-Love  50 Matt Pegram	f g g	FG-FGA 3-4 6-9 6-17 4-6 4-8 0-0 1-1 4-4	FG-FGA 0-0 0-0 5-14 2-4 1-4 0-0 0-0 2-2	0-0 4-8 3-3 0-0 3-3 0-0 0-0 0-0	Off 4 4 0 0 0 0 0 0 0	Def 3 2 3 1 1 2 2 0 3	Tot 7 6 3 1 1 1 2 2 0 3	0 2 2 3 2 2 2 1	6 16 20 10 12 0 2 10	1 5 1 6 2 0 1	1 4 2 0 1 0 4 1	1 2 0 0 0 0 0	1 2 0 1 1 0 0	35 27 35 26 26 5 14
## Player  24 Keve Aluma  33 Cameron Jackson  35 Fletcher Magee  55 Storm Murphy  10 Nathan Hoover  11 Ryan Larson  21 Tray Hollowell  31 Donovan Theme-Love  50 Matt Pegram  Team	f g g	FG-FGA 3-4 6-9 6-17 4-6 4-8 0-0 1-1 4-4 0-0 1-3	FG-FGA 0-0 0-0 5-14 2-4 1-4 0-0 0-0 2-2 0-0 0-0	0-0 4-8 3-3 0-0 3-3 0-0 0-0 0-0 0-0	Off 4 4 0 0 0 0 0 0 0 0 0 0	Def 3 2 3 1 1 1 2 2 0 3 0	Tot 7 6 3 1 1 2 2 0 3 0	0 2 2 3 2 2 2 1 0 2	6 16 20 10 12 0 2 10 0 2	1 5 1 6 2 0 1 0 0	1 4 2 0 1 0 4 1 1 2	1 2 0 0 0 0 0 0	1 2 0 1 1 0 0 1 0	35 27 35 26 26 5 14 14 5
## Player  24 Keve Aluma  33 Cameron Jackson  35 Fletcher Magee  55 Storm Murphy  10 Nathan Hoover  11 Ryan Larson  21 Tray Hollowell  31 Donovan Theme-Love  Matt Pegram  Totals	f g g	FG-FGA 3-4 6-9 6-17 4-6 4-8 0-0 1-1 4-4 0-0 1-3	FG-FGA 0-0 0-0 5-14 2-4 1-4 0-0 0-0 2-2 0-0 0-0	0-0 4-8 3-3 0-0 3-3 0-0 0-0 0-0 0-0 0-0	Off 4 4 0 0 0 0 0 0 0 0 0 0 8	Def 3 2 3 1 1 1 2 2 0 3 0 18	Tot 7 6 3 1 1 1 2 2 0 3 0 26	0 2 2 3 2 2 2 1 0 2	6 16 20 10 12 0 2 10 0 2	1 5 1 6 2 0 1 0	1 4 2 0 1 0 4 1	1 2 0 0 0 0 0 0	1 2 0 1 1 0 0 0 1 0 0	35 27 35 26 26 5 14 14 5 13
## Player  24 Keve Aluma  33 Cameron Jackson  35 Fletcher Magee  5 Storm Murphy  10 Nathan Hoover  11 Ryan Larson  21 Tray Hollowell  11 Donovan Theme-Love  50 Matt Pegram  Team  Totals  FG % 1st Half: 16-29 55.2%	f g g g	FG-FGA 3-4 6-9 6-17 4-6 4-8 0-0 1-1 4-4 0-0 1-3	FG-FGA 0-0 0-0 5-14 2-4 1-4 0-0 0-0 2-2 0-0 0-0 10-24	0-0 4-8 3-3 0-0 3-3 0-0 0-0 0-0 0-0 0-0 10-14	Off 4 4 0 0 0 0 0 0 0 0 0 0 8 ne: 2	Def 3 2 3 1 1 1 2 2 0 3 0 18	Tot 7 6 3 1 1 1 2 2 0 3 0 26 55	0 2 2 3 2 2 2 1 0 2	6 16 20 10 12 0 2 10 0 2	1 5 1 6 2 0 1 0 0	1 4 2 0 1 0 4 1 1 2	1 2 0 0 0 0 0 0	1 2 0 1 1 0 0 0 1 0 0	35 27 35 26 26 5 14 14 5 13
## Player  24 Keve Aluma 33 Cameron Jackson 03 Fletcher Magee 05 Storm Murphy 10 Nathan Hoover 01 Chevez Goodwin 11 Ryan Larson 21 Tray Hollowell 13 Donovan Theme-Love 05 Matt Pegram 10 Totals 16 W 1st Half: 16-29 55.2% 16 W 1st Half: 6-14 42.9%	f g g g g 2nco 2nco 2nco 2nco 2nco 2nco 2nco 2nco	FG-FGA 3-4 6-9 6-17 4-6 4-8 0-0 1-1 4-4 0-0 1-3	FG-FGA 0-0 0-0 5-14 2-4 1-4 0-0 0-0 2-2 0-0 0-0 10-24 10-24 10-24	0-0 4-8 3-3 0-0 3-3 0-0 0-0 0-0 0-0 0-0 10-14 6% Gan	Off 4 4 0 0 0 0 0 0 0 0 0 0 8	Def 3 2 3 1 1 2 2 0 3 0 18	Tot 7 6 3 1 1 1 2 2 0 3 0 26 55 41	0 2 2 3 2 2 2 1 0 2	6 16 20 10 12 0 2 10 0 2	1 5 1 6 2 0 1 0 0	1 4 2 0 1 0 4 1 1 2	1 2 0 0 0 0 0 0	1 2 0 1 1 0 0 0 1 0 0	35 27 35 26 26 5 14 14 5 13
## Player  24 Keve Aluma 33 Cameron Jackson 03 Fletcher Magee 05 Storm Murphy 10 Nathan Hoover 01 Chevez Goodwin 11 Ryan Larson 21 Tray Hollowell 13 Donovan Theme-Love 05 Matt Pegram 10 Totals 15 FG % 1st Half: 16-29 55.2% 16 % 1st Half: 6-14 42.9% 17 FT % 1st Half: 1-1 100.0	f g g g g 2no	FG-FGA 3-4 6-9 6-17 4-6 4-8 0-0 1-1 4-4 0-0 1-3 29-52 d half: 13 d half: 4-4 d half: 9-4	FG-FGA 0-0 0-0 5-14 2-4 1-4 0-0 0-0 2-2 0-0 0-0 10-24	0-0 4-8 3-3 0-0 3-3 0-0 0-0 0-0 0-0 0-0 10-14 6% Gan	Off 4 4 0 0 0 0 0 0 0 0 0 8 8 ne: 2	Def 3 2 3 1 1 2 2 0 3 0 18	Tot 7 6 3 1 1 1 2 2 0 3 0 26 55 41	0 2 2 3 2 2 2 1 0 2	6 16 20 10 12 0 2 10 0 2	1 5 1 6 2 0 1 0 0	1 4 2 0 1 0 4 1 1 2	1 2 0 0 0 0 0 0	1 2 0 1 1 0 0 0 1 0 0	35 27 35 26 26 5 14 14 5 13
24 Keve Aluma 33 Cameron Jackson 36 Fletcher Magee 05 Storm Murphy 10 Nathan Hoover 11 Ryan Larson 21 Tray Hollowell 31 Donovan Theme-Love 50 Matt Pegram Team Totals FG % 1st Half: 16-29 55.2% 376 % 1st Half: 6-14 42.9% FT % 1st Half: 1-1 000 Officials: Chris King, Billy Dunlap	g g g 2nd	FG-FGA 3-4 6-9 6-17 4-6 4-8 0-0 1-1 4-4 0-0 1-3 29-52 d half: 13 d half: 9-	FG-FGA 0-0 0-0 5-14 2-4 1-4 0-0 0-0 2-2 0-0 0-0 10-24	0-0 4-8 3-3 0-0 3-3 0-0 0-0 0-0 0-0 0-0 10-14 6% Gan	Off 4 4 0 0 0 0 0 0 0 0 0 8 8 ne: 2	Def 3 2 3 1 1 2 2 0 3 0 18	Tot 7 6 3 1 1 1 2 2 0 3 0 26 55 41	0 2 2 3 2 2 2 1 0 2	6 16 20 10 12 0 2 10 0 2	1 5 1 6 2 0 1 0 0	1 4 2 0 1 0 4 1 1 2	1 2 0 0 0 0 0 0	1 2 0 1 1 0 0 0 1 0 0	35 27 35 26 26 5 14 14 5 13
** Player  24 Keve Aluma  33 Cameron Jackson  35 Fletcher Magee  55 Storm Murphy  10 Nathan Hoover  11 Ryan Larson  21 Tray Hollowell  31 Donovan Theme-Love  50 Matt Pegram  Team  Totals  FG % 1st Half: 16-29 55.2%  3FG % 1st Half: 6-14 42.9%  FT % 1st Half: 6-14	g g g 2nd	FG-FGA 3-4 6-9 6-17 4-6 4-8 0-0 1-1 4-4 0-0 1-3 29-52 d half: 13 d half: 9-	FG-FGA 0-0 0-0 5-14 2-4 1-4 0-0 0-0 2-2 0-0 0-0 10-24	0-0 4-8 3-3 0-0 3-3 0-0 0-0 0-0 0-0 0-0 10-14 6% Gan	Off 4 4 0 0 0 0 0 0 0 0 0 8 8 ne: 2	Def 3 2 3 1 1 2 2 0 3 0 18	Tot 7 6 3 1 1 1 2 2 0 3 0 26 55 41	0 2 2 3 2 2 2 1 0 2	6 16 20 10 12 0 2 10 0 2	1 5 1 6 2 0 1 0 0	1 4 2 0 1 0 4 1 1 2	1 2 0 0 0 0 0 0	1 2 0 1 1 0 0 0 1 0 0	35 27 35 26 26 5 14 14 5 13
## Player  24 Keve Aluma  33 Cameron Jackson  35 Fletcher Magee  55 Storm Murphy  10 Nathan Hoover  11 Cyan Larson  21 Tray Hollowell  11 Donovan Theme-Love  50 Matt Pegram  Team  Totals  FG % 1st Half: 16-29 55.2%  3FG % 1st Half: 16-14 42.9%  FT % 1st Half: 1-1 10  Officials: Chris King, Billy Dunlap  Technical fouls: Mercer-TEAM. W	f g g g g g 2nco 2nco 2nco 2nco 2nco 2nco 2nco 2nco	FG-FGA 3-4 6-9 6-17 4-6 4-8 0-0 1-1 4-4 0-0 1-3 29-52 d half: 13 d half: 4 d half: 9 Hess d-TEAM.	FG-FGA 0-0 0-0 5-14 2-4 1-4 0-0 0-0 2-2 0-0 0-0 10-24 -23 56.5 -10 40.0 -13 69.2	0-0 4-8 3-3 0-0 3-3 0-0 0-0 0-0 0-0 0-0 10-14 5% Gan 6% Gan	Off 4 4 0 0 0 0 0 0 0 0 0 0 0 0 0 0 0 0 0	Def 3 2 3 1 1 2 2 0 3 0 18	Tot 7 6 3 1 1 1 2 2 0 3 0 26 55 41	0 2 2 3 2 2 2 1 0 2	6 16 20 10 12 0 2 10 0 2	1 5 1 6 2 0 1 0 0	1 4 2 0 1 0 4 1 1 2	1 2 0 0 0 0 0 0	1 2 0 1 1 0 0 0 1 0 0	35 27 35 26 26 5 14 14 5 13
## Player  24 Keve Aluma  33 Cameron Jackson  35 Fletcher Magee  55 Storm Murphy  10 Nathan Hoover  11 Cyan Larson  21 Tray Hollowell  11 Donovan Theme-Love  50 Matt Pegram  Team  Totals  FG % 1st Half: 16-29 55.2%  3FG % 1st Half: 614 42.9%  FF % 1st Half: 1-1 0.00  Officials: Chris King, Billy Dunlap  Technical fouls: Mercer-TEAM. W  Attendance: 2681  2018-19 Men's Basketball. Roun	g g g g o 2ncco, Karl loforid: 0.	FG-FGA 3-4 6-9 6-17 4-6 4-8 0-0 1-1 4-4 0-0 1-3 29-52 d half: 13 d half: 4-4 d half: 9- Hess d-TEAM.	FG-FGA 0-0 0-0 5-14 2-4 1-4 0-0 0-0 2-2 0-0 0-0 10-24 1-23 56.5 10 40.0 13 69.2	0-0 4-8 3-3 0-0 3-3 0-0 0-0 0-0 0-0 0-0 10-14 5% Gan 6% Gan	Off 4 4 0 0 0 0 0 0 0 0 0 0 0 0 0 0 0 0 0	Def 3 2 3 1 1 2 2 0 3 0 18	Tot 7 6 3 1 1 1 2 2 0 3 0 26 55 41	0 2 2 3 2 2 2 1 0 2	6 16 20 10 12 0 2 10 0 2	1 5 1 6 2 0 1 0 0	1 4 2 0 1 0 4 1 1 2	1 2 0 0 0 0 0 0	1 2 0 1 1 0 0 0 1 0 0	35 27 35 26 26 5 14 14 5 13
## Player  24 Keve Aluma  33 Cameron Jackson  35 Fletcher Magee  55 Storm Murphy  10 Nathan Hoover  11 Cyan Larson  21 Tray Hollowell  31 Donovan Theme-Love  50 Matt Pegram  Totals  FG % 1st Half: 16-29 55.2%  366 % 1st Half: 6-14 42.9%	f g g g g g 2nco 2nco 2nco 2nco 2nco 2nco 2nco 2nco	FG-FGA 3-4 6-9 6-17 4-6 4-8 0-0 1-1 4-4 0-0 1-3 29-52 d half: 13 d half: 13 d half: 9 Hess d-TEAM. Mercer vs	FG-FGA 0-0 0-0 5-14 2-4 1-4 0-0 0-0 2-2 0-0 0-0 10-24 -23 56.5 -10 40.0 -13 69.2	0-0 4-8 3-3 0-0 3-3 0-0 0-0 0-0 0-0 0-0 10-14 5% Gan 6% Gan	Off 4 4 0 0 0 0 0 0 0 0 0 0 0 0 0 0 0 0 0	Def 3 2 3 1 1 2 2 0 3 0 18	Tot 7 6 3 1 1 1 2 2 0 3 0 26 55 41	0 2 2 3 2 2 2 1 0 2	6 16 20 10 12 0 2 10 0 2	1 5 1 6 2 0 1 0 0	1 4 2 0 1 0 4 1 1 2	1 2 0 0 0 0 0 0	1 2 0 1 1 0 0 0 1 0 0	35 27 35 26 26 5 14 14 5 13

## Game 17 Wofford at UNCG Janury 10, 2019

w	offord 72 • 13-4, 5-0													
•••		Total	3-Ptr		Reb	oun	ds							
	Player	FG-FGA	FG-FGA	FT-FTA	Off	Def	Tot	PF	TP	Α	то	RIk	Stl	Min
24	Keve Aluma f		0-0	1-3	3	5	8	2		0	1	0	1	21
33	Cameron Jackson f		0-1	2-3	1	3	4	2	12	3	2	2	0	23
03	Fletcher Magee	7-15	3-8	6-7	1	0	1	1	23	2	1	0	0	30
05	Storm Murphy g		0-0	0-0	0	4	4	1	0	1	3	0	0	25
10	Nathan Hoover		4-7	0-0	0	1	1	1	14	1	1	0	0	31
01	Chevez Goodwin	2-4	0-0	1-2	3		10	2	5	0	1	0	0	17
02	Michael Manning Jr.	0-0	0-0	0-0	0	ó	0	0	0	0	Ô	1	0	1
11	Ryan Larson	0-0	0-0	2-2	1	0	1	3	2	1	1	0	0	14
12	Michael, Alex	0-0	0-0	0-0	0	0	0	0	0	0	0	0	0	1
14	Cottrell, Drew	0-0	0-0	0-0	0	0	0	0	0	0	0	0	0	1
21	Trav Hollowell	2-5	2-3	0-0	1	2	3	1	6	0	1	0	0	15
31	Donovan Theme-Love	0-0	0-0	0-0	0	0	0	0	0	0	0	0	0	4
50	Matt Pegram	3-5	1-2	0-0	0	3	3	2	7	1	0	0	0	17
50	Team	3=3	1-2	0-0	3	3	6		- 1	1	2	U	U	1/
	Totals	25 52	10-21	12 17	13		41	15	72	9	13	3	1	200
3F0 F	6 % 1st Half: 5-12 41.7% 2n	d half: 9	5-9 55.6 -12 75.0	5% Gan	ne: 2 ne: 1 ne: 1	0-21 2-17	47 70	.6%						Deadball Rebounds 3,1
3FC F UN	6 % 1st Half: 5-12 41.7% 2n ↑ % 1st Half: 3-5 60.0% 2n IC Greensboro 43 • 14-3	d half: ! d half: 9 , <b>3-1</b> . Total	5-9 55.6 -12 75.0 3-Ptr	5% Gar 0% Gar	ne: 1 ne: 1	0-21 2-17 ooun	47 70	.6% .6%	трІ	^	TO	RIL	R	tebounds 3,1
3F0 F <b>UN</b>	6 % 1st Half: 5-12 41.7% 2n f % 1st Half: 3-5 60.0% 2n IC Greensboro 43 ● 14-3 Player	d half: ! d half: 9 , <b>3-1</b> Total FG-FGA	3-Ptr FG-FGA	5% Gar 1% Gar FT-FTA	ne: 1 ne: 1 Ret	0-21 2-17 ound	47 70 ds Tot	.6% .6%	TP 5		TO 1		StI	Min
3F0 F UN ##	3 % 1st Half: 5-12 41.7% 2n 7 % 1st Half: 3-5 60.0% 2n IC Greensboro 43 • 14-3 Player Kyrin Galloway f	d half: 9 d half: 9 d half: 9 Total FG-FGA 2-5	3-Ptr FG-FGA	FT-FTA	Ret	0-21 2-17 oound Def	47 70 ds Tot 3	2.6% 2.6% PF 3	5	0	1	3	Stl 1	Min 27
3F0 F UN ## 14 21	3 % 1st Half: 5-12 41.7% 2n 7 % 1st Half: 3-5 60.0% 2n IC Greensboro 43 • 14-3 Player Kyrin Galloway f James Dickey f	d half: 9 d half	3-Ptr FG-FGA 0-3 0-0	FT-FTA 1-1 1-4	Ret Off 0	0-21 2-17 oound Def 3	47 70 ds Tot 3 6	PF 3	5 3	0	1	3	Stl 1	Min 27 20
3F0 F UN ## 14 21 02	9% 1st Half: 5-12 41.7% 2n 7% 1st Half: 3-5 60.0% 2n IC Greensboro 43 ● 14-3 Player Kyrin Galloway r James Dickey r Malik Massey g	d half: 9 d half: 9 7-1 Total FG-FGA 2-5 1-3 0-1	3-Ptr FG-FGA 0-3 0-0 0-1	FT-FTA	Ret	0-21 2-17 oound Def 3 3	47 70 ds Tot 3 6	PF 3 3 0	5 3 2	0	1 3 0	3 1 0	Stl 1 1 0	Min 27
3F0 F UN 14 21 02 10	3 % 1st Half: 5-12 41.7% 2n f % 1st Half: 3-5 60.0% 2n IC Greensboro 43 • 14-3 Player Kyrin Galloway f James Dickey f Malik Massey g Francis Alonso	d half: 9 d half: 9 7-1 Total FG-FGA 2-5 1-3 0-1 3-14	3-Ptr FG-FGA 0-3 0-0 0-1 2-6	FT-FTA 1-1 1-4 2-2 0-0	Ret Off 0 3 0 0	0-21 2-17 oound Def 3 3 1	47 70 ds Tot 3 6 1 2	PF 3 3 0 3	5 3 2 8	0 0 0	1 3 0 2	3 1 0 0	Stl 1 1 0 1 1	Min 27 20 13 26
3F0 F UN ## 14 21 02	9% 1st Half: 5-12 41.7% 2n 7% 1st Half: 3-5 60.0% 2n IC Greensboro 43 ● 14-3 Player Kyrin Galloway r James Dickey r Malik Massey g	d half: 9  , 3-1  Total  FG-FGA  2-5  1-3  0-1  3-14	3-Ptr FG-FGA 0-3 0-0 0-1	FT-FTA 1-1 1-4 2-2	Ret Off 0 3 0	0-21 2-17 oound Def 3 3	47 70 ds Tot 3 6	PF 3 3 0	5 3 2	0	1 3 0	3 1 0	Stl 1 1 0	Min 27 20 13
## 14 21 02 10 11 01	3 % 1st Half: 5-12 41.7% 2n fr % 1st Half: 3-5 60.0% 2n IC Greensboro 43 • 14-3 Player Kyrin Galloway falike Dickey falike Massey Francis Alonso Demetrius Troy gasah Miller	d half: 9  , 3-1  Total  FG-FGA  2-5  1-3  0-1  3-14  2-5	3-Ptr FG-FGA 0-3 0-0 0-1 2-6 1-3	FT-FTA 1-1 1-4 2-2 0-0 1-2	Ret Off 0 3 0 0 0 0	0-21 2-17 oound Def 3 3 1 2	47770 ds Tot 3 6 1 2 1 2	PF 3 3 0 3 0 2	5 3 2 8 6 10	0 0 0 0 2	1 3 0 2 2	3 1 0 0	Stl 1 1 0 1 1 1 1	Min 27 20 13 26 35 29
## 14 21 02 10 11 01 04	3 % 1st Half: 5-12 41.7% 27 ft St Half: 3-5 60.0% 27 ft St Half: 3-5 60.0% 27 ft St Half: 3-5	d half: 9  , 3-1  Total  FG-FGA  2-5  1-3  0-1  3-14  2-5  5-13  0-0	3-Ptr FG-FGA 0-3 0-0 0-1 2-6 1-3 0-2	FT-FTA 1-1 1-4 2-2 0-0 1-2 0-1	Ret Off 0 3 0 0 0 0 0	0-21 2-17 bound Def 3 3 1 2 1 2	47 70 ds Tot 3 6 1 2	PF 3 3 0 3 0	5 3 2 8 6 10 0	0 0 0 0 2 1	1 3 0 2 2 0	3 1 0 0 0	Stl 1 1 0 1 1 1 1 1	Min 27 20 13 26 35 29 7
## 14 21 02 10 11 01	3 % 1st Half: 5-12 41.7% 2n fr % 1st Half: 3-5 60.0% 2n IC Greensboro 43 • 14-3 Player Kyrin Galloway falike Dickey falike Massey Francis Alonso Demetrius Troy gasah Miller	d half: 9  , 3-1  Total  FG-FGA  2-5  1-3  0-1  3-14  2-5  5-13	3-Ptr FG-FGA 0-3 0-0 0-1 2-6 1-3 0-2 0-0	FT-FTA 1-1 1-4 2-2 0-0 1-2 0-1 0-0	Ret Off 0 3 0 0 0 0 1	0-21 2-17 bound Def 3 3 1 2 1 2	47 70 ds Tot 3 6 1 2 1 2	PF 3 3 0 3 0 2	5 3 2 8 6 10	0 0 0 0 2 1	1 3 0 2 2 0 0	3 1 0 0 0 0	Stl 1 1 0 1 1 1 0 0	Min 27 20 13 26 35 29
## 14 21 02 10 11 04 13 35	3 % 1st Half: 5-12 41.7% 2n f	d half: 9  , 3-1  Total  FG-FGA  2-5  1-3  0-1  3-14  2-5  5-13  0-0  1-3	3-Ptr FG-FGA 0-3 0-0 0-1 2-6 1-3 0-2 0-0 1-3	FT-FTA  1-1 1-4 2-2 0-0 1-2 0-1 0-0 0-0	Ret Off 0 3 0 0 0 0 1 0 0	0-21 2-17 0ound Def 3 3 1 2 1 2 0	47 70 ds Tot 3 6 1 2 1 2 1	PF 3 3 0 3 0 2 1 3	5 3 2 8 6 10 0 3	0 0 0 0 2 1 0	1 3 0 2 2 0 0	3 1 0 0 0 0 0	Stl 1 1 1 0 1 1 1 0 0 0	Min 27 20 13 26 35 29 7 8
## 14 21 02 10 11 04 13 35	3 % 1st Half: 5-12 41.7% 27 ft 1st Half: 3-5 60.0% 27 ft 1st Half: 3-5 60.0% 27 ft 1st Half: 3-5 ft 1st Half	d half: 9  , 3-1  Total FG-FGA  2-5  1-3  0-1  3-14  2-5  5-13  0-0  1-3  2-6	3-Ptr FG-FGA 0-3 0-0 0-1 2-6 1-3 0-0 1-3 0-0	6% Gar 6% Gar FT-FTA 1-1 1-4 2-2 0-0 1-2 0-1 0-0 0-0 0-2	Ret Off 0 3 0 0 0 0 1 0 2	0-21 2-17 bound Def 3 3 1 2 1 2 0 1 2	47 70 ds Tot 3 6 1 2 1 2 1 4	PF 3 3 0 3 0 2 1 3	5 3 2 8 6 10 0 3 4	0 0 0 0 2 1 0 0	1 3 0 2 2 0 0 0	3 1 0 0 0 0 0 0	Stl 1 1 0 1 1 1 0 0 0 0	Min 27 20 13 26 35 29 7 8 17
## 14 21 02 10 11 04 13 35	3 % 1st Half: 5-12 41.7% 2n 7 % 1st Half: 3-5 60.0% 2n 7 % 1st Half: 3-5 60.0% 2n 1c Greensboro 43 • 14-3 Player Kyrin Galloway r James Dickey f Malik Massey f Francis Alonso g Demetrius Troy Isaiah Miller Mohammed Abdulsalam Angelo Allegri Eric Hamilton Kaleb Hunter	d half: 9  , 3-1  Total FG-FGA  2-5  1-3  0-1  3-14  2-5  5-13  0-0  1-3  2-6	3-Ptr FG-FGA 0-3 0-0 0-1 2-6 1-3 0-0 1-3 0-0	6% Gar 6% Gar FT-FTA 1-1 1-4 2-2 0-0 1-2 0-1 0-0 0-0 0-2	Ret Off 0 3 0 0 0 0 1 0 2 1	0-21 2-17 00Unit Def 3 3 3 1 2 1 2 0 1 2 0 1	47 70 ds Tot 3 6 1 2 1 2 1 1 4 1	PF 3 3 0 3 0 2 1 3 1 1	5 3 2 8 6 10 0 3 4	0 0 0 0 2 1 0 0	1 3 0 2 2 0 0 0	3 1 0 0 0 0 0 0	Stl 1 1 0 1 1 1 0 0 0 0	Min 27 20 13 26 35 29 7 8 17 18
3F( F UN 14 21 02 10 11 01 04 13 35 44	3 % 1st Half: 5-12 41.7% 27 ft St Half: 3-5 60.0% 27 ft St Half: 3-5 60	d half: 9 d half: 9 y 3-1 Total FG-FGA 2-5 1-3 0-1 3-14 2-5 5-13 0-0 1-3 2-6 1-2 17-52	3-Ptr FG-FGA 0-3 0-0 0-1 2-6 1-3 0-2 0-0 1-3 0-0 1-3 4-19	5% Gar FT-FTA 1-1 1-4 2-2 0-0 1-2 0-1 0-0 0-2 0-0	Ret 1 Ret 0 0 0 0 0 0 0 1 1 0 2 1 1 8	0-21 2-17 sound Def 3 3 1 2 1 2 0 1 2 0 1 1	4770 ds Tot 3 6 1 2 1 2 1 1 4 1 2 24	PF 3 3 0 3 0 2 1 3 1	5 3 2 8 6 10 0 3 4 2	0 0 0 0 2 1 0 0 0	1 3 0 2 2 0 0 0 0	3 1 0 0 0 0 0 1	Stl 1 1 1 1 1 1 1 1 0 0 0 0 0 0 5	Min 27 20 13 26 35 29 7 8 17 18
## 14 21 02 10 11 01 04 13 35 44	3 % 1st Half: 5-12 41.7% 27 ft St Half: 3-5 60.0% 27 ft Half: 3-5 6	d half: 9 d half: 9 , 3-1 Total FG-FGA 2-5 1-3 0-1 3-14 2-5 5-13 0-0 1-3 2-6 1-2 d half: 1: d half: 1: d half: 1:	3-Ptr FG-FGA 0-3 0-0 0-1 2-6 1-3 0-0 0-1 1-3 0-0 0-1 4-19 4-19	FT-FTA  1-1  1-4  2-2  0-0  1-2  0-1  0-0  0-2  0-0  5-12  3% Gar	Retb Off 0 3 3 0 0 0 0 1 1 8 8 ne: 1 1 ne: 4	0-21 2-17 00und Def 3 3 3 1 2 1 2 0 1 1 2 0 1 1 7-52 4-19	4770 ds Tot 3 6 1 2 1 1 4 1 2 24 32 21	PF 3 3 0 3 0 2 1 3 1 1 1 177%11%	5 3 2 8 6 10 0 3 4 2	0 0 0 0 2 1 0 0 0	1 3 0 2 2 0 0 0 0	3 1 0 0 0 0 0 1	Stl 1 1 1 1 1 1 1 0 0 0 0 0 0 5 1	Min 27 20 13 26 35 29 7 8 17 18 200 Deadball Lebounds
## 14 21 02 10 11 01 04 13 35 44	3 % 1st Half: 5-12 41.7% 27 ft St Half: 3-5 60.0% 27 ft Half: 3-5 6	d half: 9 d half: 9 , 3-1 Total FG-FGA 2-5 1-3 0-1 3-14 2-5 5-13 0-0 1-3 2-6 1-2 d half: 1: d half: 1: d half: 1:	3-Ptr FG-FGA 0-3 0-0 0-1 2-6 1-3 0-0 0-1 4-19	FT-FTA  1-1  1-4  2-2  0-0  1-2  0-1  0-0  0-2  0-0  5-12  3% Gar	Ret 1 Ret 0 Off 0 0 0 0 0 0 1 1 0 0 2 1 1 1 8 me: 1 1	0-21 2-17 00und Def 3 3 3 1 2 1 2 0 1 1 2 0 1 1 7-52 4-19	4770 ds Tot 3 6 1 2 1 1 4 1 2 24 32 21	PF 3 3 0 3 0 2 1 3 1 1 1 177%11%	5 3 2 8 6 10 0 3 4 2	0 0 0 0 2 1 0 0 0	1 3 0 2 2 0 0 0 0	3 1 0 0 0 0 0 1	Stl 1 1 1 1 1 1 1 0 0 0 0 0 0 5 1	Min 27 20 13 26 35 29 7 8 17 18 200 Deadball
## 14 21 02 10 11 04 13 35 44 FC 3FC F	3 % 1st Half: 5-12 41.7% 27 ft St Half: 3-5 60.0% 27 ft St Half: 6-26 23.1% 27 ft St Half: 6-26 23.1% 27 ft St Half: 6-26 23.3% 27 ft St Half: 1-4 23.0% 27 ft St Half:	d half: 9  , 3-1  Total  FG-FGA  2-5  1-3  0-1  3-14  2-5  5-13  0-0  1-3  2-6  1-2  17-52  d half: 1  d half: 1  d half: 4	3-Ptr   FG-FGA   0-3   0-0   0-1   2-6   1-3   0-0   0-1   4-19   1-26   42.3-10   1-8   50.6-8   50.6-12   1-8   50.6-12   1-8   50.6-12   1-8   50.6-12   1-10   10.6-12   1-10   10.6-12   1-10   10.6-12   1-10   10.6-12   1-10   10.6-12   1-10   10.6-12   1-10   10.6-12   1-10   10.6-12   1-10   10.6-12   1-10   10.6-12   1-10   10.6-12   1-10   10.6-12   1-10   10.6-12   1-10   10.6-12   1-10   10.6-12   1-10   10.6-12   1-10   10.6-12   10.6-12   1-10   1-10   1-10   1-10   1-10   1-10   1-	FT-FTA  1-1  1-4  2-2  0-0  1-2  0-1  0-0  0-2  0-0  5-12  3% Gar	Retb Off 0 3 3 0 0 0 0 1 1 8 8 ne: 1 1 ne: 4	0-21 2-17 00und Def 3 3 3 1 2 1 2 0 1 1 2 0 1 1 7-52 4-19	4770 ds Tot 3 6 1 2 1 1 4 1 2 24 32 21	PF 3 3 0 3 0 2 1 3 1 1 1 177%11%	5 3 2 8 6 10 0 3 4 2	0 0 0 0 2 1 0 0 0	1 3 0 2 2 0 0 0 0	3 1 0 0 0 0 0 1	Stl 1 1 1 1 1 1 1 0 0 0 0 0 0 5 1	Min 27 20 13 26 35 29 7 8 17 18 200 Deadball Lebounds
## 14 21 02 10 11 04 13 35 44 FC 3FC F	3 % 1st Half: 5-12 41.7% 27 ft St Half: 3-5 60.0% 27 ft Half: 3-5 6	d half: 9  , 3-1  Total  FG-FGA  2-5  1-3  0-1  3-14  2-5  5-13  0-0  1-3  2-6  1-2  17-52  d half: 1 d half: 2  on, Jerem	3-Ptr FG-FGA 0-3 0-0 0-1 2-6 1-3 0-0 1-3 0-0 1-3 0-0 1-3 0-0 0-1 4-19 4-19 4-19 4-19 4-19 4-19 4-19 4-	9% Gar 9% Gar 1-1 1-4 2-2 0-1 1-2 0-1 0-0 0-0 0-2 0-0 5-12 3% Gar 9% Gar	Retb Off 0 3 3 0 0 0 0 1 1 8 8 ne: 1 1 ne: 4	0-21 2-17 00und Def 3 3 3 1 2 1 2 0 1 1 2 0 1 1 7-52 4-19	4770 ds Tot 3 6 1 2 1 1 4 1 2 24 32 21	PF 3 3 0 3 0 2 1 3 1 1 1 177%11%	5 3 2 8 6 10 0 3 4 2	0 0 0 0 2 1 0 0 0	1 3 0 2 2 0 0 0 0	3 1 0 0 0 0 0 1	Stl 1 1 1 1 1 1 1 0 0 0 0 0 0 5 1	Min 27 20 13 26 35 29 7 8 17 18 200 Deadball Lebounds
## 14 21 02 10 11 04 13 35 FC FC Office Tech	3 % 1st Half: 5-12 41.7% 2  Fo last Half: 3-5 60.0% 2  IC Greensboro 43 ● 14-3  Player  Kyrin Galloway r  James Dickey f  Malik Massey f  Malik Massey g  Francis Alonso g  Demetrius Troy g  Isaiah Miller  Mohammed Abdulsalam  Angelo Allegri  Eric Hamilton  Kaleb Hunter  Team  Totals  5 % 1st Half: 6-26 23.1% 2n  7 % 1st Half: 1-4 25.0% 2n  7 % 1st Half: 1-4 25.0% 25.08  Lais: Bruce Benedict, Coy Gammalis: Bruce Benedict, Coy Gammalis 25.00 26.000	d half: 9  , 3-1  Total  FG-FGA  2-5  1-3  0-1  3-14  2-5  5-13  0-0  1-3  2-6  1-2  17-52  d half: 1 d half: 2  on, Jerem	3-Ptr FG-FGA 0-3 0-0 0-1 2-6 1-3 0-0 1-3 0-0 1-3 0-0 1-3 0-0 0-1 4-19 4-19 4-19 4-19 4-19 4-19 4-19 4-	9% Gar 9% Gar 1-1 1-4 2-2 0-1 1-2 0-1 0-0 0-0 0-2 0-0 5-12 3% Gar 9% Gar	Retb Off 0 3 3 0 0 0 0 1 1 8 8 ne: 1 1 ne: 4	0-21 2-17 00und Def 3 3 3 1 2 1 2 0 1 1 2 0 1 1 7-52 4-19	4770 ds Tot 3 6 1 2 1 1 4 1 2 24 32 21	PF 3 3 0 3 0 2 1 3 1 1 1 177%11%	5 3 2 8 6 10 0 3 4 2	0 0 0 0 2 1 0 0 0	1 3 0 2 2 0 0 0 0	3 1 0 0 0 0 0 1	Stl 1 1 1 1 1 1 1 0 0 0 0 0 0 5 1	Min 27 20 13 26 35 29 7 8 17 18 200 Deadball Lebounds
## 14 21 02 10 11 01 04 13 35 44 FC 3FC F	3 % 1st Half: 5-12 41.7% 2n f % 1st Half: 3-5 60.0% 2n f % 1st Half: 3-5 60.0% 2n f % 1st Half: 3-5 60.0% 2n f % 1st Half: 3-6 60.0% 2n f % 1st Half: 3-9 33.3% 2n f % 1st Half: 3-9 33.3% 2n f % 1st Half: 3-9 61.5% 20 62 mincled foliation.	d half: 9 d half: 9 , 3-1 Total FG-FGA 2-5 1-3 0-1 3-14 2-5 5-13 0-0 1-3 2-6 1-2 17-52 d half: 1 d half: 1 d half: 5 on, Jerem Greensbor	3-Ptr FG-FGA 0-3 0-0 0-1 2-6 1-3 0-0 0-1 4-19 1-26 42.2 0-0 1-3 0-0 0-1 4-19 y Mosier 0-TEAM 2.	9% Gar 9% Gar 1-1 1-4 2-2 0-1 1-2 0-1 0-0 0-0 0-2 0-0 5-12 3% Gar 9% Gar	Retb Off 0 3 3 0 0 0 0 1 1 8 8 ne: 1 1 ne: 4	0-21 2-17 00und Def 3 3 3 1 2 1 2 0 1 1 2 0 1 1 7-52 4-19	4770 ds Tot 3 6 1 2 1 1 4 1 2 24 32 21	PF 3 3 0 0 2 1 1 3 1 1 1 1 7 7 %	5 3 2 8 6 10 0 3 4 2	0 0 0 0 2 1 0 0 0 1	1 3 0 2 2 0 0 0 0 0 1	3 1 0 0 0 0 0 0 1 0 1	Stl 1 1 0 0 1 1 1 1 0 0 0 0 0 5 ER	Min 27 20 13 26 35 29 7 8 17 18 200 Deadball Lebounds
## 14 21 10 2 10 11 01 04 13 35 44 FC 3FC F	3 % 1st Half: 5-12 41.7% 2n   7 % 1st Half: 3-5 60.0% 2n   7 % 1st Half: 3-5 60.0% 2n   1c Greensboro 43 • 14-3    Player   Kyrin Galloway	d half: 9 d half: 1 d half: 1 d half: 1 d half: 2 d half: 1 d half: 1 d half: 2 d half: 1 d half: 2 d half: 1 d half: 1 d half: 2 d half: 2 d half: 1 d half: 1 d half: 1 d half: 1 d half: 2 d half: 2 d half: 1 d half: 1 d half: 2 d half: 1 d half: 1 d half: 1 d half: 1 d half: 2 d half	3-Ptr FG-FGA 0-3 0-0 0-1 2-6 1-3 0-0 1-3 0-0 1-3 0-0 1-3 0-0 0-1 4-19 4-19 4-19 4-19 4-19 4-19 4-19 4-	9% Gar 9% Gar 1-1 1-4 2-2 0-1 1-2 0-1 0-0 0-0 0-2 0-0 5-12 3% Gar 9% Gar	Retb Off 0 3 3 0 0 0 0 1 1 8 8 ne: 1 1 ne: 4	0-21 2-17 00und Def 3 3 3 1 2 1 2 0 1 1 2 0 1 1 7-52 4-19	47 70 ds Tot 3 6 1 2 1 1 4 1 2 24 3 3 2 4 4 1 4 1 4 1 4 1 4 1	PF 3 3 0 3 0 2 1 3 1 1 1 177%11%	5 3 2 8 6 10 0 3 4 2	0 0 0 0 2 1 0 0 0 1	1 3 0 2 2 0 0 0 0	3 1 0 0 0 0 0 0 1 0 1	Stl 1 1 1 1 1 1 1 1 1 1 1 1 1 1 1 1 1 1 1	Min 27 20 13 26 35 29 7 8 17 18 200 Deadball Lebounds

## Game 19 Wofford vs. Furman January 19, 2019

01/19/19 7:00 pm at													
Furman 54 • 15-4													
		Total	3-Ptr		Reb	ounds							
## Player		FG-FGA	FG-FGA	FT-FTA	Off [	Def Tot	PF	TP	А	TO	Blk	Stil	Min
04 Noah Gurlev	f	2-8	1-5	1-2	2	2 4	2	6	2	2	1	0	24
32 Matt Rafferty	f	8-14	2-3	5-6	5	3 8	2	23	2	3	0	2	35
45 Clay Mounce	f	0-8	0-3	0-0	2	1 3	3	0	2	0	1	2	33
10 Alex Hunter	g	2-5	1-3	0-0	0	2 2	2	5	0	1	0	0	33
23 Jordan Lyons	g	4-14	1-9	1-1	0	4 4	1	10	4	1	0	0	35
00 Tre Clark		0-2	0-1	0-0	1	3 4	2	0	0	2	1	0	13
os Andrew Brown		4-6	2-3	0-1	0	4 4	3	10	2	1	0	1	24
20 Jalen Slawson		0-0	0-0	0-0	0	0 0	1	0	0	0	0	0	3
Team					1	1 2				1			
Totals		20-57	7-27	7-10	11	20 31	16	54	12	11	3	5	200
3FG % 1st Half: 6-14 42.9% FT % 1st Half: 2-2 100.0 Wofford 59 • 15-4		I half: 1- I half: 5	-8 62.5		ne: 7	-10 70	5.9% ).0%					R	ebound 4,4
		Total	3-Ptr	I		ounds	l						
## Player				FT-FTA		Def Tot		TP		TO			Min
24 Keve Aluma	f	2-4	0-0 0-1	1-3	2	7 9	4	5 7	2	1 2	2	0	29
33 Cameron Jackson 03 Fletcher Magee	f	3-7 8-17	4-11	1-4 2-2	0	1 1	0	22	1	4	0	1	22 38
os Storm Murphy	g	2-6	2-5	0-0	0	3 3	1	6	3	2	0	0	32
			1-6	2-2		4 4	2	7					32
10 Nathan Hoover										- 1	Λ	ΩI	
	g	2-9 1-3			0				1	1	0	0	
01 Chevez Goodwin	g	1-3 0-2	0-0 0-0	1-2 0-0	3	3 6	0	3	0	1 1	0	0	10
01 Chevez Goodwin 11 Ryan Larson	g	1-3	0-0	1-2	3	3 6	0	3	0	1	0		10
01 Chevez Goodwin 11 Ryan Larson 21 Tray Hollowell	g	1-3 0-2	0-0	1-2 0-0	3	3 6	0	3	0	1	0	0	10
01 Chevez Goodwin 11 Ryan Larson 21 Tray Hollowell	g	1-3 0-2 1-4	0-0 0-0 1-2 0-0	1-2 0-0 0-0	3 0 1	3 6 0 0 1 2	0 1 0	3 0 3 6	0 0 0 2	1 1 0 0	0 0 0 0	0 2 0	10 8 13
01 Chevez Goodwin 11 Ryan Larson 21 Tray Hollowell 50 Matt Pegram	g	1-3 0-2 1-4	0-0 0-0 1-2	1-2 0-0 0-0	3 0 1 3	3 6 0 0 1 2 1 4	0 1 0 3	3 0 3 6	0	1 1 0 0	0 0	0 2 0	10 8 13 16
11 Ryan Larson 21 Tray Hollowell 50 Matt Pegram Team Totals FG % 1st Half: 10-26 38.5% 3FG % 1st Half: 5-12 41.7% FT % 1st Half: 3-8 37.5% Officials: Rick Shoulders,Keith F	6 2nd 6 2nd 6 2nd	1-3 0-2 1-4 2-2 21-54 I half: 11 I half: 3- I half: 6	0-0 0-0 1-2 0-0 8-25 -28 39.3 -13 23.1 -9 66.7	1-2 0-0 0-0 2-4 9-17 3% Gan 1% Gan 7% Gan	3 0 1 3 1 12 ne: 2:	3 6 0 0 1 2 1 4 0 1 23 35 1-54 38	0 1 0 3 15 3.9%	3 0 3 6	0 0 0 2	1 1 0 0	0 0 0 0	0 2 0 0	10 8 13 16
11 Ryan Larson 12 Tray Hollowell 15 Matt Pegram Team Totals 16 % 1st Half: 10-26 38.5% 3FG % 1st Half: 5-12 41.7% 17 % 1st Half: 3-8 37.5% Officials: Rick Shoulders, Keith Fechnical fouls: Furman-None. Natendance: 340.2018-19 Men's Basketball. Rour	6 2nd 6 2nd 6 2nd Fogelm Woffor	1-3 0-2 1-4 2-2 21-54 I half: 11 I half: 3-1 I half: 6 an,Franki d-None.	0-0 0-0 1-2 0-0 8-25 -28 39.3 -13 23.1 -9 66.7	1-2 0-0 0-0 2-4 9-17 8% Gan 9% Gan	3 0 1 3 1 12 ne: 2:	3 6 0 0 1 2 1 4 0 1 23 35 1-54 38 1-25 32	0 1 0 3 15 3.9%	3 0 3 6	0 0 0 0 2 111	1 1 0 0	0 0 0 0 0	0 2 0 0 0	10 8 13 16 200 Deadbal ebound 5,2
11 Ryan Larson 12 Tray Hollowell 15 Matt Pegram Team Totals 16 % 1st Half: 10-26 38.5% 376 % 1st Half: 3-12 41.7% FT % 1st Half: 3-8 37.5% Officials: Rick Shoulders,Keith F Technical fouls: Furman-None. 4thendance: 3400	6 2nd 6 2nd 6 2nd 6 2nd Woffor md: 0.	1-3 0-2 1-4 2-2 21-54 i half: 11 half: 3 half: 6 an,Franki d-None.	0-0 0-0 1-2 0-0 8-25 -28 39.3 -13 23.1 -9 66.7 e Bordeau	1-2 0-0 0-0 2-4 9-17 8% Gan 9% Gan	3 0 1 3 1 12 ne: 2: ne: 8 ne: 9	3 6 0 0 1 2 1 4 0 1 23 35 1-54 38 1-25 32 1-17 52	0 1 0 3 15 3.9% 2.0% 2.9%	3 0 3 6 59	0 0 0 0 2 111	1 1 0 0 12	0 0 0 0 0	0 2 0 0 0	10 8 13 16 200 Deadbal ebound 5,2
01 Chevez Goodwin 11 Ryan Larson 21 Tray Hollowell 50 Matt Pegram Totals FG % 1st Half: 10-26 38.5% 3FG % 1st Half: 5-12 41.7%	6 2nd 6 2nd 6 2nd Woffor nd: 0.	1-3 0-2 1-4 2-2 21-54   half: 11   half: 3-1   half: 6-6   half: 6-6   half: 6-7   half: 6-7   half: 6-7   half: 7-7   half: 11-7   half: 12-7   half: 12-7   half: 13-7   half: 14-7   hal	0-0 0-0 1-2 0-0 8-25 -28 39.3 -13 23.1 -9 66.7 e Bordeau	1-2 0-0 0-0 2-4 9-17 8% Gan 9% Gan	3 0 1 3 1 12 ne: 2: ne: 8 ne: 9	3 6 0 0 1 2 1 4 0 1 23 35 1-54 38 1-25 32 1-17 52	0 1 0 3 15 3.9% 2.0% 2.9%	3 0 3 6 59	0 0 0 2 11	1 1 0 0	0 0 0 0 0	0 2 0 0 0	10 8 13 16 200 Deadbal ebound 5,2

## Game 18 Wofford at VMI January 12, 2019

01/	12/19 1:00 pm at Le														
Wo	fford 90 • 14-4/6-0														
			Total	3-Ptr			oun							1	
##	Player			FG-FGA					PF	TP		TO			Min
24	Keve Aluma	f	3-4	0-0	3-5	5	1	6	2	9	2	1	1	2	25
33	Cameron Jackson	f	9-14	0-0	5-10	4	6	10	3	23	4	2	0	3	20
03	Fletcher Magee	g	1-9	1-7	2-3	0	2	2	3	5	1	1	0	1	32
05	Storm Murphy	g	3-5	1-2	0-0	0	0	0	1	7	3	2	0	2	27
10	Nathan Hoover	g	10-19	3-9	2-3	0	2	2	3	25	0	0	0	1	36
01	Chevez Goodwin		3-4	0-0	0-0	2	1	3	1	6	1	1	0	0	9
11	Ryan Larson		2-2	0-0	2-2	0	1	1	2	6	2	1	0	1	14
12	Alex Michael		0-0	0-0	0-0	0	0	0	0	0	0	0	0	0	1
21	Tray Hollowell		2-7	1-3	0-0	0	3	3	0	5	1	0	0	1	20
31	Donovan Theme-Love		0-0	0-0	0-0	0	1	1	0	0	2	0	0	0	4
50	Matt Pegram		2-5	0-2	0-0	0	2	2	1	4	1	1	0	0	12
	Team Totals		35-69	6-23	14-23	12	19	1 31	16	90		9	1	11	200
	% 1st Half: 5-8 62.5% I 76 • 6-11/0-5	2nc	l half: 9-		)% Gan	ne: 1			.9%					R	3
VM	I 76 • 6-11/0-5	2nc	Total	3-Ptr		Reb	oun	ds		-nl		T0	DII.		
VM	I 76 • 6-11/0-5		Total FG-FGA	3-Ptr FG-FGA	FT-FTA	Reb Off I	oun	ds Tot	PF	TP		TO 2		Stl	Min
<b>VM</b> ## 15	I 76 • 6-11/0-5  Player Lewis,Myles	f	Total FG-FGA 5-8	3-Ptr FG-FGA 0-1	FT-FTA 0-1	Reb Off I	oun Def 4	ds Tot	PF 3	10	3	2	0	Stl 0	Min
## 15 34	I 76 • 6-11/0-5  Player Lewis,Myles Stephens,Jake	f c	Total FG-FGA 5-8 4-5	3-Ptr FG-FGA 0-1 3-4	FT-FTA 0-1 0-0	Reb Off I	Def 4 3	ds Tot 5	PF 3 2	10 11	3	2	0	Stl 0 0	Min 18 26
## 15 34 02	I 76 • 6-11/0-5  Player  Lewis,Myles Stephens,Jake Gilkeson,Garrett	f c g	Total FG-FGA 5-8 4-5 5-10	3-Ptr FG-FGA 0-1 3-4 3-5	FT-FTA 0-1 0-0 4-4	Reb Off I 1 2	Def 4 3 6	ds Tot 5 5 7	PF 3 2	10 11 17	3 2 3	2 5 3	0 0	Stl 0 0 2	Min 18 26 34
## 15 34 02 03	I 76 ● 6-11/0-5  Player  Lewis,Myles Stephens,Jake Gilkeson,Garrett Parham,Bubba	f c g	Total FG-FGA 5-8 4-5 5-10 2-7	3-Ptr FG-FGA 0-1 3-4 3-5 2-6	FT-FTA 0-1 0-0 4-4 4-6	Reb Off 1 2 1 0	Def 4 3 6 2	ds Tot 5 5 7	PF 3 2 1 3	10 11 17 10	3 2 3 4	2 5 3 4	0 0 0	Sti 0 0 2 0	Min 18 26 34 34
## 15 34 02	I 76 • 6-11/0-5  Player  Lewis, Myles Stephens, Jake Gilkeson, Garrett Parham, Bubba Bond, Ta'Vonne	f c g	Total FG-FGA 5-8 4-5 5-10 2-7 0-1	3-Ptr FG-FGA 0-1 3-4 3-5 2-6 0-0	FT-FTA 0-1 0-0 4-4 4-6 0-0	Reb Off 1 2 1 0	Def 4 3 6 2	ds Tot 5 5 7 2	PF 3 2 1 3 1	10 11 17 10 0	3 2 3 4 0	2 5 3 4 2	0 0 0 0	Stl 0 0 2 0 1	Min 18 26 34 34 21
## 15 34 02 03 12 01	I 76 • 6-11/0-5  Player  Lewis, Myles  Stephens, Jake  Gilkeson, Garrett  Parham, Bubba  Bond, Ta'Vonne  Fahl, Tragen	f c g	Total FG-FGA 5-8 4-5 5-10 2-7 0-1 1-1	3-Ptr FG-FGA 0-1 3-4 3-5 2-6 0-0 0-0	FT-FTA 0-1 0-0 4-4 4-6 0-0 0-0	Reb Off 1 2 1 0 0	Def 4 3 6 2 2	ds Tot 5 5 7 2 2	PF 3 2 1 3 1 0	10 11 17 10 0 2	3 2 3 4 0	2 5 3 4 2 0	0 0 0 0 0	Stl 0 0 2 0 1 0	Min 18 26 34 34 21 2
## 15 34 02 03 12 01	I 76 • 6-11/0-5  Player Lewis,Myles Stephens,Jake Gilkeson,Garrett Parham,Bubba Bond,Ta'Vonne Fahl,Tragen Parham,Greg	f c g	Total FG-FGA 5-8 4-5 5-10 2-7 0-1	3-Ptr FG-FGA 0-1 3-4 3-5 2-6 0-0	FT-FTA 0-1 0-0 4-4 4-6 0-0	Reb Off 1 2 1 0	Def 4 3 6 2	ds Tot 5 5 7 2	PF 3 2 1 3 1	10 11 17 10 0	3 2 3 4 0	2 5 3 4 2	0 0 0 0	Stl 0 0 2 0 1	Min 18 26 34 34 21 2
## 15 34 02 03 12 01 05	I 76 • 6-11/0-5  Player Lewis,Myles Stephens,Jake Gilkeson,Garrett Parham,Bubba Bond,Ta'Vonne Fahl,Tragen Parham,Greg Arnold,Connor	f c g	Total FG-FGA 5-8 4-5 5-10 2-7 0-1 1-1 3-6	3-Ptr FG-FGA 0-1 3-4 3-5 2-6 0-0 0-0 1-3	FT-FTA 0-1 0-0 4-4 4-6 0-0 0-0 3-3	Reb Off 1 2 1 0 0 0	00un Def 4 3 6 2 2 0 2	ds Tot 5 7 2 2 0 3	PF 3 2 1 3 1 0 1	10 11 17 10 0 2 10	3 2 3 4 0 0	2 5 3 4 2 0 3	0 0 0 0 0	Stl 0 0 2 0 1 0 3	Min 18 26 34 34 21 2
## 15 34 02 03 12 01 05 21 25	I 76 • 6-11/0-5  Player  Lewis, Myles Stephens, Jake Gilkeson, Garrett Parham, Bubba Bond, Ta'Vonne Fahl, Tragen Parham, Greg Arnold, Connor Creammer, Tyler	f c g	Total FG-FGA 5-8 4-5 5-10 2-7 0-1 1-1 3-6 1-1	3-Ptr FG-FGA 0-1 3-4 3-5 2-6 0-0 0-0 1-3 1-1	FT-FTA 0-1 0-0 4-4 4-6 0-0 0-0 3-3 0-0	Reb Off 1 2 1 0 0 0 1	Def 4 3 6 2 2 0 2	ds Tot 5 7 2 2 0 3	PF 3 2 1 3 1 0 1 0 0	10 11 17 10 0 2 10 3	3 2 3 4 0 0 0	2 5 3 4 2 0 3	0 0 0 0 0 0	Stl 0 0 2 0 1 0 3	Min 18 26 34 34 21 2 24 2
## 15 34 02 03 12 01 05 21 25	I 76 • 6-11/0-5  Player Lewis, Myles Stephens, Jake Gilkeson, Garrett Parham, Bubba Bond, Ta'Vonne Fahl, Tragen Parham, Greg Arnold, Connor Creammer, Tyler	f c g	Total FG-FGA 5-8 4-5 5-10 2-7 0-1 1-1 3-6 1-1 2-2	3-Ptr FG-FGA 0-1 3-4 3-5 2-6 0-0 0-0 1-3 1-1 0-0	FT-FTA 0-1 0-0 4-4 4-6 0-0 0-0 3-3 0-0 0-0	Reb Off 1 2 1 0 0 0 1	Def 4 3 6 2 2 0 2	ds Tot 5 7 2 2 0 3 1	PF 3 2 1 3 1 0 1 0 3	10 11 17 10 0 2 10 3 4	3 2 3 4 0 0 0 0	2 5 3 4 2 0 3 0 1	0 0 0 0 0 0 0 0	Stl 0 0 2 0 1 0 3 0 1	Min 18 26 34 34 21 2 24 2 10
## 15 34 02 03 12 01 05 21 25	I 76 • 6-11/0-5  Player Lewis, Myles Stephens, Jake Gilkeson, Garrett Parham, Bubba Bond, Ta'Vonne Fahl, Tragen Parham, Greg Arnold, Connor Creammer, Tyler Patel, Sarju	f c g	Total FG-FGA 5-8 4-5 5-10 2-7 0-1 1-1 3-6 1-1 2-2 4-11	3-Ptr FG-FGA 0-1 3-4 3-5 2-6 0-0 0-0 1-3 1-1 0-0	FT-FTA 0-1 0-0 4-4 4-6 0-0 0-0 3-3 0-0 0-0 0-0	Reb Off I 2 1 0 0 0 1 0 1	Def 4 3 6 2 2 0 2 1 2	ds Tot 5 7 2 2 0 3 1 3 4	PF 3 2 1 3 1 0 1 0 3	10 11 17 10 0 2 10 3 4 9	3 2 3 4 0 0 0 0	2 5 3 4 2 0 3 0 1	0 0 0 0 0 0 0 0	Stl 0 0 2 0 1 0 3 0 1	Min 18 26 34 34 21 2 24 2 10 29
## 15 34 02 03 12 01 05 21 25 31	I 76 • 6-11/0-5  Player Lewis,Myles Stephens,Jake Gilkeson,Garrett Parham,Bubba Bond,Ta'Vonne Fahl,Tragen Parham,Greg Arnold,Connor Creammer,Tyler Patel,Sarju Team	f c g g g	Total FG-FGA 5-8 4-5 5-10 2-7 0-1 1-1 3-6 1-1 2-2 4-11	3-Ptr FG-FGA 0-1 3-4 3-5 2-6 0-0 0-0 1-3 1-1 0-0 1-7	FT-FTA 0-1 0-0 4-4 4-6 0-0 0-0 3-3 0-0 0-0 0-0	Reb Off 1 2 1 0 0 0 1 1 1 1	Def 4 3 6 2 2 0 2 1 2 3 3 28	ds Tot 5 5 7 2 2 0 3 1 3 4 4 4	PF 3 2 1 3 1 0 1 0 3 1 1 15	10 11 17 10 0 2 10 3 4 9	3 2 3 4 0 0 0 0	2 5 3 4 2 0 3 0 1 2	0 0 0 0 0 0 0 0	Stl 0 0 2 0 1 0 3 0 1 0 7	Min 18 26 34 34 21 2 24 2 10 29
## 15 34 02 03 12 01 05 21 25 31	I 76 • 6-11/0-5  Player Lewis, Myles Stephens, Jake Gilkeson, Garrett Parham, Bubba Bond, Ta'Vonne Fahl, Tragen Parham, Greg Arnold, Connor Creammer, Tyler Patel, Sarju Team Totals % 1st Half: 13-24 % 1st Half: 7-15 46.7%	f c g g g g	Total FG-FGA 5-8 4-5 5-10 2-7 0-1 1-1 3-6 1-1 2-2 4-11  27-52	3-Ptr FG-FGA 0-1 3-4 3-5 2-6 0-0 1-3 1-1 0-0 1-7 11-27	FT-FTA  0-1 0-0 4-4 4-6 0-0 0-0 3-3 0-0 0-0 11-14 0% Gar	Reb Off 1 2 1 0 0 0 0 1 1 1 1 1 8	Def 4 3 6 2 2 0 2 1 2 3 3 28 7-52 1-27	ds Tot 5 7 2 2 0 3 1 3 4 4 4 36	PF 3 2 1 3 1 0 0 1 1 0 3 1 1 15 .9% .7%	10 11 17 10 0 2 10 3 4 9	3 2 3 4 0 0 0 0	2 5 3 4 2 0 3 0 1 2	0 0 0 0 0 0 0 0	Stl 0 0 2 0 1 0 3 0 1 0 7	Min 18 26 34 34 21 2 24 2 10 29
## 15 34 02 03 12 01 05 21 25 31	I 76 • 6-11/0-5  Player Lewis, Myles Stephens, Jake Gilkeson, Garrett Parham, Bubba Bond, Ta'Vonne Fahl, Tragen Parham, Greg Arnold, Connor Creammer, Tyler Patel, Sarju Team Totals % 1st Half: 13-24 54.2%	f c g g g g	Total FG-FGA 5-8 4-5 5-10 2-7 0-1 1-1 3-6 1-1 2-2 4-11  27-52	3-Ptr FG-FGA 0-1 3-4 3-5 2-6 0-0 0-0 1-3 1-1 0-0 1-7	FT-FTA  0-1 0-0 4-4 4-6 0-0 0-0 3-3 0-0 0-0 11-14 0% Gar	Reb Off 1 2 1 0 0 0 1 1 1 1 1 8	Def 4 3 6 2 2 0 2 1 2 3 3 28 7-52 1-27	ds Tot 5 7 2 2 0 3 1 3 4 4 4 36	PF 3 2 1 3 1 0 0 1 1 0 3 1 1 15 .9% .7%	10 11 17 10 0 2 10 3 4 9	3 2 3 4 0 0 0 0	2 5 3 4 2 0 3 0 1 2	0 0 0 0 0 0 0 0	Stl 0 0 2 0 1 0 3 0 1 0 7	Min 18 26 34 34 21 2 24 2 10 29 200 Deadba
## 15 34 02 03 12 01 05 21 25 31 FG 3FG FT	I 76 • 6-11/0-5  Player Lewis, Myles Stephens, Jake Gilkeson, Garrett Parham, Bubba Bond, Ta'Vonne Fahl, Tragen Parham, Greg Arnold, Connor Creammer, Tyler Patel, Sarju Team Totals % 1st Half: 13-24 % 1st Half: 7-15 46.7%	f c g g g g 2na	Total FG-FGA 5-8 4-5 5-10 2-7 0-1 1-1 3-6 1-1 2-2 4-11 27-52 Il half: 14 il half: 4-6 l half: 6-6	3-Ptr FG-FGA 0-1 3-4 3-5 2-6 0-0 0-0 1-3 1-1 0-0 1-7 11-27 11-27 1-28 50.0 1-2 33.3 1-8 75.0	FT-FTA 0-1 0-0 4-4 4-6 0-0 0-0 3-3 0-0 0-0 0-0 11-14 % Gara % Gara	Reb Off 1 2 1 0 0 0 0 1 1 1 1 1 8	Def 4 3 6 2 2 0 2 1 2 3 3 28 7-52 1-27	ds Tot 5 7 2 2 0 3 1 3 4 4 4 36	PF 3 2 1 3 1 0 0 1 1 0 3 1 1 15 .9% .7%	10 11 17 10 0 2 10 3 4 9	3 2 3 4 0 0 0 0	2 5 3 4 2 0 3 0 1 2	0 0 0 0 0 0 0 0	Stl 0 0 2 0 1 0 3 0 1 0 7	Min 18 26 34 34 21 2 24 2 10 29
## 15 34 02 03 12 01 05 21 25 31 FG 3FG FT Office	I 76 • 6-11/0-5  Player Lewis, Myles Stephens, Jake Gilkeson, Garrett Parham, Bubba Bond, Ta'Vonne Fahl, Tragen Parham, Greg Arnold, Connor Creammer, Tyler Patel, Sarju Team Totals % 1st Half: 13-24 % 1st Half: 7-15 % 1st Half: 5-6 8 3.3% lals: Austin Reeves, Nelson in incal fools: Wofford-None. V	f c g g g g 2ncc2ncc2nccSanti	Total FG-FGA 5-8 4-5 5-10 2-7 0-1 1-1 3-6 1-1 2-2 4-11  27-52 i half: 14 i half: 6 ago,Antoi	3-Ptr FG-FGA 0-1 3-4 3-5 2-6 0-0 0-0 1-3 1-1 0-0 1-7 11-27 11-27 1-28 50.0 1-2 33.3 1-8 75.0	FT-FTA 0-1 0-0 4-4 4-6 0-0 0-0 3-3 0-0 0-0 0-0 11-14 % Gara % Gara	Reb Off 1 2 1 0 0 0 0 1 1 1 1 1 8	Def 4 3 6 2 2 0 2 1 2 3 3 28 7-52 1-27	ds Tot 5 7 2 2 0 3 1 3 4 4 4 36	PF 3 2 1 3 1 0 0 1 1 0 3 1 1 15 .9% .7%	10 11 17 10 0 2 10 3 4 9	3 2 3 4 0 0 0 0	2 5 3 4 2 0 3 0 1 2	0 0 0 0 0 0 0 0	Stl 0 0 2 0 1 0 3 0 1 0 7	Min 18 26 34 34 21 2 24 2 10 29
## 15 34 02 03 12 01 05 21 25 31  FG FT Office	I 76 • 6-11/0-5  Player Lewis,Myles Stephens,Jake Gilkeson,Garrett Parham,Bubba Bond,Ta'Vonne Fahl,Tragen Parham,Greq Arnold,Connor Creammer,Tyler Patel,Sarju Team Totals  % 1st Half: 13-24 54.2% % 1st Half: 13-56 83.3% ials: Austin Reeves,Nelson	f c g g g g 2ncc2ncc2nccSanti	Total FG-FGA 5-8 4-5 5-10 2-7 0-1 1-1 3-6 1-1 2-2 4-11  27-52 i half: 14 i half: 6 ago,Antoi	3-Ptr FG-FGA 0-1 3-4 3-5 2-6 0-0 0-0 1-3 1-1 0-0 1-7 11-27 11-27 1-28 50.0 1-2 33.3 1-8 75.0	FT-FTA 0-1 0-0 4-4 4-6 0-0 0-0 3-3 0-0 0-0 0-0 11-14 % Gara % Gara	Reb Off 1 2 1 0 0 0 0 1 1 1 1 1 8	Def 4 3 6 2 2 0 2 1 2 3 3 28 7-52 1-27	ds Tot 5 7 2 2 0 3 1 3 4 4 4 36	PF 3 2 1 3 1 0 0 1 1 0 3 1 1 15 .9% .7%	10 11 17 10 0 2 10 3 4 9	3 2 3 4 0 0 0 0	2 5 3 4 2 0 3 0 1 2	0 0 0 0 0 0 0 0	Stl 0 0 2 0 1 0 3 0 1 0 7	Min 18 26 34 34 21 2 24 2 10 29
## 15 34 02 03 12 01 05 21 25 31 FG 3FG FT Office	I 76 • 6-11/0-5  Player Lewis,Myles Stephens,Jake Gilkeson,Garrett Parham,Bubba Bond,Ta'Vonne Fahl,Tragen Parham,Greq Arnold,Connor Creammer,Tyler Patel,Sarju Team Totals  % 1st Half: 13-24 54.2% % 1st Half: 7-15 46.7% % 1st Half: 5-6 83.3% ials: Austin Reeves,Nelson - inicial fouls: Wofford-None. Vindance: 700  re by periods	f c g g g g 2nc 2nc 2nc Santi	Total FG-FGA 5-8 4-5 5-10 2-7 0-1 1-1 3-6 1-1 2-2 4-11 27-52 4 half: 14 half: 4 half: 6 ago,Antoione.	3-Ptr FG-FGA 0-1 3-4 3-5 2-6 0-0 0-0 1-3 1-1 0-0 1-7 11-27 -28 50.0 1-233.3 -8 75.0 ne Dawkin	FT-FTA 0-1 0-0 4-4 4-6 0-0 0-0 3-3 0-0 0-0 0-0 11-14 % Gara % Gara	Reb Off   1 2 1 1 0 0 0 1 1 1 1 1 1 1 8 ne: 2 2 ne: 1	Def 4 3 6 2 2 0 2 1 2 3 3 28 7-5221-14	ds Tot 5 7 2 2 0 3 1 3 4 4 4 36 7 8	PF 3 2 1 3 1 0 0 1 1 0 0 3 1 1 15 .9% .6%	10 11 17 10 0 2 10 3 4 9	3 2 3 4 0 0 0 0 0 1	2 5 3 4 2 0 3 0 1 2 2 22	0 0 0 0 0 0 0 0 0 1 0	Stl 0 0 2 0 1 0 3 0 1 0 7 R	Min 18 26 34 34 21 2 24 2 10 29 200 Deadbacebount 1
## 15 34 02 03 12 01 05 21 25 31 FG 3FG FT Office Techne	I 76 • 6-11/0-5  Player Lewis,Myles Stephens,Jake Gilkeson,Garrett Parham,Bubba Bond,Ta'Vonne Fahl,Tragen Parham,Greg Arnold,Connor Creammer,Tyler Patel,Sarju Team Totals % 1st Half: 13-24 % 1st Half: 7-15 % 1st Half: 5-6 % 1st Half: 7-15 % 1st Half: 7-16 % 1st Half: 7-16 % 1st Half: 7-16 % 1st Half: 7-17 % 1st Half: 7-18 % 1st Half: 7-19 % 1st	f c g g g g 2ncc 2ncc 2ncc 2ncc MI-No	Total FG-FGA 5-8 4-5 5-10 2-7 0-1 1-1 3-6 1-1 2-2 4-11 27-52 4 half: 14 half: 4 half: 6 ago,Antoione.	3-Ptr FG-FGA 0-1 3-4 3-5 2-6 0-0 1-3 1-1 0-0 1-7 11-27 -28 50.0 1-23 33.3 -8 75.0	FT-FTA 0-1 0-0 4-4 4-6 0-0 0-0 3-3 0-0 0-0 0-0 11-14 % Gara % Gara	Reb Off 1 2 1 1 0 0 0 0 1 1 1 1 1 1 8	Def 4 3 6 2 2 0 2 1 2 3 3 28 7-52 1-27	ds Tot 5 5 7 2 2 0 3 1 3 4 4 4 36	PF 3 2 1 3 1 0 0 1 1 0 3 1 1 1 5 .9% .7% .6%	10 11 17 10 0 2 10 3 4 9	3 2 3 4 0 0 0 0 0 0 1	2 5 3 4 2 0 3 0 1 2	0 0 0 0 0 0 0 0 0 1 0	Stl 0 0 2 0 1 0 3 0 1 0 7 R	Min 18 26 34 34 21 2 24 2 10 29

## Game 20 Wofford vs. Samford January 24, 2019

,	/24/19 7:00 pm at															
Sa	mford 106 • 12-9															
				otal	3-Ptr			ound								
##	Player					FT-FTA	_			PF	TP			Blk		_
21	Robert Allen	f	5	5-7	3-3	6-6	0	8	8	3	19	1	3	1	0	41
32		С	8-	-10	0-0	0-0	2	5	7	0	16	1	2	2	0	39
00	Brandon Austin	g		-15	6-8	3-3	0	1	1	2	31	2	1	0	1	40
03		g		-14	0-1	3-4	2	2	4	3	19	16	8	0	3	43
04	Myron Gordon	g	3	3-7	1-2	7-7	0	2	2	2	14	1	1	0	0	38
05	Deandre Thomas			2	1-1	0-0	0		0	1	3	0	0	0	1	14
15	Stefan Lakic			)-0	0-0	0-0	0	0	0	1	0	0	1	0	0	4
22	Logan Dye		2	2-2	0-0	0-0	0	0	0	0	4	0	1	0	0	6
	Team						0	0	0							
	Totals		38	3-57	11-15	19-20	4	18 2	22	12	106	21	17	3	5	225
Wc	offord 107 • 16-4, 8-	0														
			To	otal	3-Ptr		Reb	ound	s							
##	Player					FT-FTA				PF	ТР	А	TO	Blk	Stl	Min
##	Player Keve Aluma	f	FG			FT-FTA		Def T		PF 2	TP	A 1	TO 1	Blk 1	Stl	Min 37
	Keve Aluma	f	FG-	-FGA	FG-FGA		Off I	Def T	ot		_		1 2			_
24	Keve Aluma Cameron Jackson		FG-	-FGA 5-9	FG-FGA 0-0	0-0	Off I	Def T	ot 12	2	12	1	1	1	3	37
24 33	Keve Aluma Cameron Jackson	f	FG 6	-FGA 5-9 -11	FG-FGA 0-0 2-2	0-0 3-4	Off 1	7 1 3	ot 12 8 1	2 4	12 19 31 11	1 9	1 2	1	3 2 0 1	37 32 40 33
24 33 03	Keve Aluma Cameron Jackson Fletcher Magee	f g	FG- 7- 11 4	-FGA 5-9 -11 -24	FG-FGA 0-0 2-2 7-19	0-0 3-4 2-2	Off 1 5 5 0 0	Def T 7 1 3 1	ot 12 8 1 0	2 4 3 2 4	12 19 31 11 23	1 9 5 2 0	1 2 2	1 1 0	3 2 0 1	37 32 40 33
24 33 03 05	Keve Aluma Cameron Jackson Fletcher Magee Storm Murphy Nathan Hoover	f g g	FG- 7- 11 4 8-	-FGA 5-9 -11 -24 I-4	FG-FGA 0-0 2-2 7-19 3-3	0-0 3-4 2-2 0-1	Off 1 5 5 0	7 1 3 1 0	ot 12 8 1 0 1	2 4 3 2	12 19 31 11	1 9 5 2	1 2 2 3	1 1 0 0	3 2 0 1 0	37 32 40 33
24 33 03 05 10	Keve Aluma Cameron Jackson Fletcher Magee Storm Murphy Nathan Hoover Chevez Goodwin Ryan Larson	f g g	FG- 7- 111 4 8-	-FGA 5-9 -11 -24 1-4 -14	FG-FGA 0-0 2-2 7-19 3-3 4-7 0-0 0-3	0-0 3-4 2-2 0-1 3-3 0-0 0-0	Off I 5 5 0 0 0 0 2 0	Def T 7 1 3 1 0 1 1 1 0 0	ot 12 8 1 0 1 3	2 4 3 2 4 2 0	12 19 31 11 23 2 0	1 9 5 2 0 2	1 2 2 3 0 1	1 0 0 0 1	3 2 0 1 0 0	37 32 40 33 33 8 12
24 33 03 05 10	Keve Aluma Cameron Jackson Fletcher Magee Storm Murphy Nathan Hoover Chevez Goodwin Ryan Larson	f g g	FG- 7- 111 4 8-	-FGA 5-9 -11 -24 -4 -14	FG-FGA 0-0 2-2 7-19 3-3 4-7 0-0	0-0 3-4 2-2 0-1 3-3 0-0	Off I 5 5 0 0 0 2	Def T 7 1 3 1 0 1 1 1 0 0	ot 12 8 1 0 1 3 0	2 4 3 2 4 2	12 19 31 11 23 2 0 3	1 9 5 2 0 2	1 2 2 3 0 1	1 0 0 0 1	3 2 0 1 0	37 32 40 33 33 8
24 33 03 05 10 01	Keve Aluma Cameron Jackson Fletcher Magee Storm Murphy Nathan Hoover Chevez Goodwin Ryan Larson	f g g	FG-67-111 48-11 00 11 11	-FGA 5-9 -11 -24 -4 -14 -1 -1 -3 -2	FG-FGA 0-0 2-2 7-19 3-3 4-7 0-0 0-3	0-0 3-4 2-2 0-1 3-3 0-0 0-0	Off I 5 5 0 0 0 0 2 0	Def T 7 1 3 1 0 1 1 1 0 0	ot 12 8 1 0 1 3 0 0	2 4 3 2 4 2 0	12 19 31 11 23 2 0 3 2	1 9 5 2 0 2	1 2 2 3 0 1	1 0 0 0 1	3 2 0 1 0 0 0 1 1	37 32 40 33 33 8 12
24 33 03 05 10 01 11	Keve Aluma Cameron Jackson Fletcher Magee Storm Murphy Nathan Hoover Chevez Goodwin Ryan Larson Tray Hollowell Donovan Theme-Love Matt Pegram	f g g	FG-67-111 48-11 00 11 11	-FGA 5-9 -11 -24 -4 -14 -1 -1 )-3	FG-FGA 0-0 2-2 7-19 3-3 4-7 0-0 0-3 1-1	0-0 3-4 2-2 0-1 3-3 0-0 0-0	Off 1 5 5 5 0 0 0 0 2 0 0 0 0 0 0 0	Def T 7 1 3 1 0 1 1 0 0 0 1	ot 12 8 1 0 1 3 0 0 0 1 1	2 4 3 2 4 2 0 0	12 19 31 11 23 2 0 3	1 9 5 2 0 2 0	1 2 2 3 0 1 1 2	1 0 0 0 1 0	3 2 0 1 0 0 0	37 32 40 33 33 8 12 4
24 33 03 05 10 01 11 21	Keve Aluma Cameron Jackson Fletcher Magee Storm Murphy Nathan Hoover Chevez Goodwin Ryan Larson Tray Hollowell Donovan Theme-Love Matt Pegram Team	f g g	FG- 6- 7- 11 4- 8- 1- 0- 1- 1- 1- 2-	-FGA 5-9 -11 24 -4 -14 1 )-3 2 1	FG-FGA 0-0 2-2 7-19 3-3 4-7 0-0 0-3 1-1 0-0 0-1	0-0 3-4 2-2 0-1 3-3 0-0 0-0 0-0 0-0	Off 1 5 5 0 0 0 0 0 0 0 0 0 0 0 0 0 0 0 0 0	Def T 7 1 3 1 0 1 1 0 0 0 0 1 0 0 0 1 0 0	ot 12 8 1 0 1 3 0 0 0 1 0	2 4 3 2 4 2 0 0 2 1	12 19 31 11 23 2 0 3 2 4	1 9 5 2 0 2 0 1 0 2	1 2 2 3 0 1 1 2 0	1 0 0 0 1 0 0 0	3 2 0 1 0 0 0 1 1 0	37 32 40 33 33 8 12 4 13
24 33 03 05 10 01 11 21	Keve Aluma Cameron Jackson Fletcher Magee Storm Murphy Nathan Hoover Chevez Goodwin Ryan Larson Tray Hollowell Donovan Theme-Love Matt Pegram	f g g	FG- 6- 7- 11 4- 8- 1- 0- 1- 1- 1- 2-	-FGA 5-9 -11 24 -4 -14 1 )-3 2 1	FG-FGA 0-0 2-2 7-19 3-3 4-7 0-0 0-3 1-1 0-0	0-0 3-4 2-2 0-1 3-3 0-0 0-0 0-0 0-0	Off 1 5 5 0 0 0 0 0 0 0 0 0 0 0 0 0 0 0 0 0	Def T 7 1 3 1 0 1 1 0 0 0 0 1 0 0 0 1 0 0 0 0 1 0	ot 12 8 1 0 1 3 0 0 0 1 0	2 4 3 2 4 2 0 0	12 19 31 11 23 2 0 3 2 4	1 9 5 2 0 2 0 1 0 2	1 2 2 3 0 1 1 2 0	1 0 0 0 1 0 0	3 2 0 1 0 0 0 1 1	37 32 40 33 33 8 12 4 13
24 33 03 05 10 01 11 221 331 50 FG	Keve Aluma Cameron Jackson Fletcher Magee Storm Murphy Nathan Hoover Chevez Goodwin Ryan Larson Tray Hollowell Donovan Theme-Love Matt Pegram Team Totals % 1st Half: 18-31 58.1% % 1st Half: 6-13 46.2% % 1st Half: 6-13 46.2% % 1st Half: 1-1 100.0%	9 9 2no	FG-66 7-111 4 8-1 0 0 1 1 1 2 2 4 4 1 d hald	-FGA i-9 -11 -24 i-4 -14 -1 i-3 -2 -1 2-5 -74 lf: 18 lf: 9- lf: 5	FG-FGA 0-0 2-2 7-19 3-3 4-7 0-0 0-3 1-1 0-0 0-1 17-36 -36 50.0 19 47.4 -6 83.3	0-0 3-4 2-2 0-1 3-3 0-0 0-0 0-0 0-0 0-0 0-0 8-10 0% OT: 19% OT: 19% OT: 19% OT:	Off 1 5 5 0 0 0 0 0 0 0 0 0 0 0 0 0 0 0 0 0	Def T 7 1 3 1 0 1 1 1 0 0 0 1 1 0 1 1 2 71 50 50	ot 12 8 1 0 1 3 0 0 0 1 0	2 4 3 2 4 2 0 0 2 1	12 19 31 11 23 2 0 3 2 4	1 9 5 2 0 2 0 1 0 2	1 2 2 3 0 1 1 1 2 0 0	1 0 0 0 1 0 0 0 0 3 55.4%	3 2 0 1 0 0 0 0 1 1 0 0 8	37 32 40 33 33 8 12 4 13
24 33 03 05 10 01 11 21 31 50 FG 3FG FT Office	Keve Aluma Cameron Jackson Fletcher Magee Storm Murphy Nathan Hoover Chevez Goodwin Ryan Larson Tray Hollowell Donovan Theme-Love Matt Pegram Team Totals 5 % 1st Half: 18-31 58.1% 5 % 1st Half: 6-13 46.2%	f f g g g g g g s 2nn c	FG 6 7-111 4 8-1 0 1 1 2 2 4 1 4 d hald hald hald hald hald hald hald ha	-FGA 	FG-FGA 0-0 2-2 7-19 3-3 4-7 0-0 0-3 1-1 0-0 0-1 17-36 -36 50.0 19 47.4 -6 83.3 ny Mosier	0-0 3-4 2-2 0-1 3-3 0-0 0-0 0-0 0-0 0-0 0-0 8-10 0% OT: 1% OT:	Off I  5  0  0  0  2  0  0  0  12  5-7  2-4  2-3	Def T 7 1 3 1 0 1 1 1 0 0 0 1 1 0 1 1 2 71 50 0	ot 12 8 1 0 1 3 0 0 0 1 0 0 1 0 0 0 0 0 0 0 0 0	2 4 3 2 4 2 0 0 2 1	12 19 31 11 23 2 0 3 2 4	1 9 5 2 0 2 0 1 0 2	1 2 2 3 0 1 1 1 2 0 0	1 0 0 0 1 0 0 0 0 3 55.4%	3 2 0 1 0 0 0 0 1 1 0 0 8	37 32 40 33 33 8 12 4 13 13
24 33 03 05 10 01 11 21 31 50 FG 3FG FT Atte	Keve Aluma Cameron Jackson Fletcher Magee Storm Murphy Nathan Hoover Chevez Goodwin Ryan Larson Tray Hollowell Donovan Theme-Love Matt Pegram Totals 96 1st Half: 18-31 58.1% 96 1st Half: 6-13 46.2% 96 1st Half: 1-1 100.0	f f g g g g g g s 2nn c	FG 6 7-111 4 8-1 0 11 1 2 4 4 1 d hald d hald d hald d hald siago, ord-N Sarm	FGA 5-9 -11 -24 -14 -1 -1 -1 -2 -1 -5 -74 ff: 18 ff: 9- ff: 5 Jeren Jone.	FG-FGA 0-0 2-2 7-19 3-3 4-7 0-0 0-3 1-1 0-0 0-1 17-36 50.0 19 47.4 -6 83.3 ny Mosier	0-0 3-4 2-2 0-1 3-3 0-0 0-0 0-0 0-0 0-0 8-10 0% OT: 9% OT: 9% OT:	Off I  5  0  0  0  2  0  0  0  12  5-7  2-4  2-3	Def T 7 1 3 1 0 1 1 1 0 0 0 1 1 0 1 1 2 71 50 0	ot 12 8 1 0 1 3 0 0 0 1 0 0 1 0 0 0 0 0 0 0 0 0	2 4 3 2 4 2 0 0 2 1	12 19 31 11 23 2 0 3 2 4	1 9 5 2 0 2 0 1 0 2 2 22 41-17-18-11	1 2 2 3 0 1 1 1 2 0 0	1 0 0 0 1 0 0 0 0 3 55.4%	3 2 0 1 0 0 0 1 1 0 0 8 6 6 F	37 32 40 33 33 8 12 4 13 13
24 33 03 05 10 01 11 21 31 50 FG SFG VAtte	Keve Aluma Cameron Jackson Fletcher Magee Storm Murphy Nathan Hoover Chevez Goodwin Ryan Larson Tray Hollowell Donovan Theme-Love Matt Pegram Totals 9% 1st Half: 18-31 58.1% 9% 1st Half: 6-13 46.2% F% 1st Half: 6-13 46.2% F% 1st Half: 1-1 100.0 Lials: Jonathan Wall, Nelson nical fouls: Samford-None. ndlance: 2010	f f g g g g g Santto	FG 6 7-111 4 8-1 0 11 1 2 4 4 1 d hald d hald d hald d hald siago, ord-N Sarm	FGA 5-9 -11 -24 -4 -14 -1 3-2 -1 2-5 -74 If: 18 If: 9- If: 5 Iford v	FG-FGA 0-0 2-2 7-19 3-3 4-7 0-0 0-3 1-1 0-0 0-1 17-36 -36 50.0 19 47.4 -6 83.3 ny Mosier	0-0 3-4 2-2 0-1 3-3 0-0 0-0 0-0 0-0 0-0 0-0 0-0 8-10 0-0 0-0 0-0 0-0 0-0 0-0 0-0 0-0 0-0	Off I 5 5 0 0 0 0 2 0 0 0 0 0 12 5-7 2-4 2-3	Def T 7 1 3 1 0 1 1 1 0 0 0 1 1 0 1 1 2 71 50 0	ot 12 8 1 0 1 3 0 0 0 1 0 0 0 1 0 0 0 0 0 0 0 0	2 4 3 2 4 2 0 0 2 1	12 19 31 11 23 2 0 3 2 4 107 107	1 9 5 2 0 2 0 1 0 2 2 41-: 17-: 8-1	1 2 2 3 0 1 1 1 2 0 0	1 1 0 0 0 0 1 0 0 0 0 0 3 3 555.4%	3 2 0 1 0 0 0 0 1 1 0 0 8 6 6 F 6 6 6 6 6 6 6 6 6 6 6 6 6 6 6 6	37 32 40 33 33 8 12 4 13 13

## Game 21 Wofford vs. Chattanooga January 26, 2019

01	attanooga vs Wofford /26/19 7:00 pm at														
	attanooga 69 • 10-12,	<b>-</b>	4												
C	attanooga 05 • 10-12,	, ,-	Total	3-Ptr		Reb	ounc	ds							
	Player		FG-FGA	FG-FGA	FT-FTA	Off	Def "	Tot	PF	TP	Α	TO	Blk	Stl	Min
15	Ramon Vila	f	2-6	0-0	0-0	1	4	5	2	4	1	3	0	0	28
34	Kevin Easlev	f	5-11	2-5	2-2	2	6	8	1	14	2	0	1	1	28
01	Jonathan Scott	q	2-3	2-3	0-0	0	0	0	0	6	0	1	0	0	23
02	Jerry Johnson	g	7-10	3-5	2-2	1	3	4	1	19	1	2	0	1	28
03	David Jean-Baptiste	g	4-11	3-7	0-0	0	7	7	1	11	2	2	0	2	29
04	Maurice Commander		0-2	0-2	0-0	0	0	0	0	0	3	0	0	0	17
05	Donovann Toatley		3-7	1-3	2-3	0	0	0	2	9	1	2	0	0	22
21	Duane Moss		0-1	0-1	0-0	0	0	0	1	0	0	0	0	0	3
22	Keigan Kerby		1-5	1-2	0-0	0	1	1	4	3	0	0	0	1	10
33	Thomas Smallwood		1-3	0-1	1-2	1	1	2	2	3	0	1	0	0	12
	Team					0	0	0							
	Totals		25-59	12-29	7-9	5	22	27	14	69	10	11	1	5	200
	Γ % 1st Half: 0-1 0.0% offord 80 ● 17-4, 9-0	2nc	l half: 7	-8 87.5	i% Gan	ne:	7-9	77.	8%						2,2
			Total	3-Ptr			ounc								
	Player		FG-FGA	FG-FGA		Off	Def "	Tot	PF	TP		то		Stl	Min
## 24	Keve Aluma	f	FG-FGA 6-8	FG-FGA 0-0	1-3	Off 3	Def <sup>2</sup>	Tot 5	4	13	1	2	0	0	23
## 24 33	Keve Aluma Cameron Jackson	f	FG-FGA 6-8 6-13	FG-FGA 0-0 0-0	1-3 4-4	Off 3 2	Def 2 11	Tot 5 13	4	13 16	1	2	0	0	23 28
## 24 33 03	Keve Aluma Cameron Jackson Fletcher Magee	f g	FG-FGA 6-8 6-13 8-18	FG-FGA 0-0 0-0 6-13	1-3 4-4 2-2	Off 3 2 0	Def 2 11 4	5 13 4	4 3 1	13 16 24	1 2 2	2 1 1	0 3 0	0	23 28 35
## 24 33 03 05	Keve Aluma Cameron Jackson Fletcher Magee Storm Murphy	f g	FG-FGA 6-8 6-13 8-18 0-4	FG-FGA 0-0 0-0 6-13 0-3	1-3 4-4 2-2 0-0	Off 3 2 0	Def 2 11 4 1	5 13 4 1	4 3 1 1	13 16 24 0	1 2 2 3	2 1 1 0	0 3 0 0	0 0 0	23 28 35 25
## 24 33 03 05 10	Keve Aluma Cameron Jackson Fletcher Magee Storm Murphy Nathan Hoover	f g	FG-FGA 6-8 6-13 8-18 0-4 2-8	FG-FGA 0-0 0-0 6-13 0-3 1-2	1-3 4-4 2-2 0-0 2-2	Off 3 2 0 0	Def 2 11 4 1	Tot 5 13 4 1	4 3 1 1 0	13 16 24 0 7	1 2 2 3 0	2 1 1 0 0	0 3 0 0	0 0 0 1	23 28 35 25 28
## 24 33 03 05 10	Keve Aluma Cameron Jackson Fletcher Magee Storm Murphy Nathan Hoover Chevez Goodwin	f g	FG-FGA 6-8 6-13 8-18 0-4 2-8 3-5	FG-FGA 0-0 0-0 6-13 0-3 1-2 0-0	1-3 4-4 2-2 0-0 2-2 0-0	Off 3 2 0 0 0 4	Def 2 11 4 1 1 2	Tot 5 13 4 1 1 6	4 3 1 1 0 2	13 16 24 0 7 6	1 2 2 3 0	2 1 1 0 0 2	0 3 0 0 0	0 0 0 1 1	23 28 35 25 28 17
24 33 03 05 10 01	Keve Aluma Cameron Jackson Fletcher Magee Storm Murphy Nathan Hoover Chevez Goodwin Ryan Larson	f g	FG-FGA 6-8 6-13 8-18 0-4 2-8 3-5 0-0	FG-FGA 0-0 0-0 6-13 0-3 1-2 0-0 0-0	1-3 4-4 2-2 0-0 2-2 0-0 0-0	Off 3 2 0 0 0 4 1	Def 2 11 4 1 1 2 3	Tot 5 13 4 1 1 6 4	4 3 1 1 0 2	13 16 24 0 7 6	1 2 2 3 0 0 4	2 1 1 0 0 2	0 3 0 0 0 1	0 0 0 1 1 1	23 28 35 25 28 17 15
24 33 03 05 10 01 11 21	Keve Aluma Cameron Jackson Fletcher Magee Storm Murphy Nathan Hoover Chevez Goodwin Ryan Larson Tray Hollowell	f g	FG-FGA 6-8 6-13 8-18 0-4 2-8 3-5 0-0 2-5	FG-FGA 0-0 0-0 6-13 0-3 1-2 0-0 0-0 2-3	1-3 4-4 2-2 0-0 2-2 0-0 0-0	Off 3 2 0 0 0 4 1	Def 2 11 4 1 1 2 3	Tot 5 13 4 1 1 6 4 1	4 3 1 1 0 2 0	13 16 24 0 7 6 0 6	1 2 2 3 0 0 4 2	2 1 1 0 0 2 0 0	0 3 0 0 0 1 0	0 0 0 1 1 1 0	23 28 35 25 28 17 15
24 33 03 05 10 01 11 21	Keve Aluma Cameron Jackson Fletcher Magee Storm Murphy Nathan Hoover Chevez Goodwin Ryan Larson Tray Hollowell Donovan Theme-Love	f g	FG-FGA 6-8 6-13 8-18 0-4 2-8 3-5 0-0 2-5 0-0	FG-FGA 0-0 0-0 6-13 0-3 1-2 0-0 0-0 2-3 0-0	1-3 4-4 2-2 0-0 2-2 0-0 0-0 0-0	Off 3 2 0 0 0 4 1 0	Def 2 11 4 1 1 2 3 1	Tot 5 13 4 1 1 6 4 1 0	4 3 1 1 0 2 0 0	13 16 24 0 7 6 0 6	1 2 2 3 0 0 4 2	2 1 1 0 0 2 0 0	0 3 0 0 0 1 0 0	0 0 0 1 1 1 0 0	23 28 35 25 28 17 15 13 4
24 33 03 05 10 01 11 21	Keve Aluma Cameron Jackson Fletcher Magee Storm Murphy Nathan Hoover Chevez Goodwin Ryan Larson Tray Hollowell Donovan Theme-Love Matt Pegram	f g	FG-FGA 6-8 6-13 8-18 0-4 2-8 3-5 0-0 2-5	FG-FGA 0-0 0-0 6-13 0-3 1-2 0-0 0-0 2-3	1-3 4-4 2-2 0-0 2-2 0-0 0-0	Off 3 2 0 0 0 4 1 0 0 3	Def 2 11 4 1 1 2 3 1 0 4	Tot 5 13 4 1 1 6 4 1 0 7	4 3 1 1 0 2 0	13 16 24 0 7 6 0 6	1 2 2 3 0 0 4 2	2 1 1 0 0 2 0 0	0 3 0 0 0 1 0	0 0 0 1 1 1 0	23 28 35 25 28 17 15
24 33 03 05 10 01 11 21	Keve Aluma Cameron Jackson Fletcher Magee Storm Murphy Nathan Hoover Chevez Goodwin Ryan Larson Tray Hollowell Donovan Theme-Love	f g	FG-FGA 6-8 6-13 8-18 0-4 2-8 3-5 0-0 2-5 0-0	FG-FGA 0-0 0-0 6-13 0-3 1-2 0-0 0-0 2-3 0-0	1-3 4-4 2-2 0-0 2-2 0-0 0-0 0-0	Off 3 2 0 0 0 4 1 0	Def 2 11 4 1 1 2 3 1 0 4	Tot 5 13 4 1 1 6 4 1 0	4 3 1 1 0 2 0 0 0 3	13 16 24 0 7 6 0 6	1 2 2 3 0 0 4 2 0 1	2 1 1 0 0 2 0 0	0 3 0 0 0 1 0 0	0 0 0 1 1 1 0 0	23 28 35 25 28 17 15 13 4
24 33 03 05 10 01 11 21 31 50 FI	Keve Aluma Cameron Jackson Fletcher Magee Storm Murphy Nathan Hoover Chevez Goodwin Ryan Larson Tray Hollowell Donovan Theme-Love Matt Pegram Team Team Team 10 1st Half: 13-33 39.4% % 1st Half: 4-13 30.8% % 1st Half: 4-13 30.8% 16 1st Half: 2-3 66.7% Lalsi: James Smith, Karl Hess,C.	f g g g g	FG-FGA 6-8 6-13 8-18 0-4 2-8 3-5 0-0 2-5 0-0 4-7 31-68 half: 18 half: 5 half: 5	FG-FGA 0-0 0-0 6-13 0-3 1-2 0-0 0-0 2-3 0-0 0-0 9-21 -35 51.4 -8 62.5 -8 87.5	1-3 4-4 2-2 0-0 2-2 0-0 0-0 0-0 0-0 9-11 % Gan	Off 3 2 0 0 0 4 1 0 0 3	Def 2 11 4 1 1 2 3 1 0 4 0 29	Tot 5 13 4 1 1 6 4 1 0 7 0 42 45 42	4 3 1 1 0 2 0 0 0 3 14 6% 9%	13 16 24 0 7 6 0 6 0 8	1 2 2 3 0 0 4 2 0 1	2 1 1 0 0 2 0 0 0 1	0 3 0 0 0 1 0 0 0	0 0 0 1 1 1 1 0 0 0	23 28 35 25 28 17 15 13 4
24 33 03 05 10 01 11 21 31 50 FC 3FC FT Offfice Attee 201:	Keve Aluma Cameron Jackson Fletcher Magee Storm Murphy Nathan Hoover Chevez Goodwin Ryan Larson Tray Hollowell Donovan Theme-Love Matt Pegram Team Totals % 1st Half: 13-33 39.4% % 1st Half: 4-13 30.8% % 1st Half: 2-3 66.7% Chical fouls: Chattanooga-None Indiane: 3400 8-19 Men's Basketball. Round:	f g g g g 2nd 2nd 2nd 2nd 2nd 2nd 2nd 2nd 2nd 2nd	FG-FGA 6-8 6-13 8-18 0-4 2-8 3-5 0-0 2-5 0-0 4-7 31-68 Half: 5 half: 7 Ford (offord-No	FG-FGA 0-0 0-0 6-13 0-3 1-2 0-0 0-0 2-3 0-0 0-0 9-21 -35 51.4 -8 62.5 -8 87.5 one.	1-3 4-4 2-2 0-0 2-2 0-0 0-0 0-0 0-0 9-11 % Gan	Off 3 2 0 0 0 0 4 1 0 0 3 0 13 ne: 3 9 ne: 9 9 ne: 9 9	Def 2 2 11 4 1 1 2 3 1 0 4 0 29 1-68 3-21 9-11	Tot 5 13 4 1 1 6 4 1 0 7 0 42 45 42	4 3 1 1 0 2 0 0 0 0 3 3 1 14 6% 8%	13 16 24 0 7 6 0 6 0 8	1 2 2 3 0 0 4 2 0 1	2 1 1 0 0 0 2 0 0 0 1	0 3 0 0 0 1 0 0 0 0 0	0 0 0 1 1 1 1 0 0 0 0	23 28 35 25 28 17 15 13 4 12
24 33 03 05 10 01 11 21 31 50 FG 3FG FI Offfice Atte 201:	Keve Aluma Cameron Jackson Fletcher Magee Storm Murphy Nathan Hoover Chevez Goodwin Ryan Larson Tray Hollowell Donovan Theme-Love Matt Pegram Team Totals 5 % 1st Half: 4-13 30.8% % 1st Half: 4-13 30.8% % 1st Half: 4-13 30.8% so ist Half: 6-10.8 to inclinate flows: Chataneoga-Nondance: 3400 s. 19 Men's Basketball. Round:	f g g g g 2nd 2nd 2nd 2nd 2nd 2nd 2nd 2nd 2nd 2nd	FG-FGA 6-8 6-13 8-18 0-4 2-8 3-5 0-0 2-5 0-0 4-7 31-68 Half: 18 Half: 5 Half: 7 Ford forford-No	FG-FGA 0-0 0-0 6-13 0-3 1-2 0-0 0-0 2-3 0-0 0-0 9-21 -35 51.4 -8 62.5 -8 87.5	1-3 4-4 2-2 0-0 2-2 0-0 0-0 0-0 0-0 9-11 % Gan	Off 3 2 0 0 0 0 4 1 0 0 3 0 13 ne: 3 9 ne: 9 9 ne: 9 9	Def 2 2 111 4 1 1 2 2 3 1 0 4 0 29 1-68 3-21 3-11	Tot 5 13 4 1 1 6 4 1 1 0 7 0 42 45. 42. 81.	4 3 1 1 0 2 0 0 0 0 3 3 1 14 6% 9% 8%	13 16 24 0 7 6 0 6 0 8 80	1 2 2 3 0 0 4 2 0 1	2 1 1 0 0 0 2 0 0 0 1 1	0 3 0 0 0 0 1 0 0 0 0	0 0 0 1 1 1 0 0 0 0	23 28 35 25 28 17 15 13 4 12 200 Deadbal
24 33 03 05 10 01 11 21 31 50 FG Tech Atte	Keve Aluma Cameron Jackson Fletcher Magee Storm Murphy Nathan Hoover Chevez Goodwin Ryan Larson Tray Hollowell Donovan Theme-Love Matt Pegram Team Team Team Team 10 sist Half: 13-33 39.4% % 1st Half: 4-13 30.8% % 1st Half: 4-13 30.8% control of the sist Half: 4-13 61.7% aliasi: James Smith, Karl Hess, Cinical fouls: Chattanooga-Nonundance: 3400 8-19 Men's Basketball. Round: stre by periods 1	f g g g g 2nd 2nd 2nd 2nd 2nd 2nd 2nd 2nd 2nd 2nd	FG-FGA 6-8 6-18 8-18 0-4 2-8 3-5 0-0 2-5 0-0 4-7 31-68 I half: 18 I half: 18 I half: 5 I half: 7	FG-FGA 0-0 0-0 6-13 0-3 1-2 0-0 0-0 2-3 0-0 0-0 9-21 -35 51.4 -8 62.5 -8 87.5 one.	1-3 4-4 2-2 0-0 2-2 0-0 0-0 0-0 0-0 9-11 % Gan	Off 3 2 0 0 0 0 4 1 0 0 3 0 13 ne: 3 9 ne: 9 9 ne: 9 9	Def 2 2 11 4 1 1 2 3 1 0 4 0 29 1-68 3-21 9-11	Tot 5 13 4 1 1 6 4 1 1 0 7 0 42 45. 42. 81.	4 3 1 1 0 2 0 0 0 0 3 3 1 14 6% 8%	13 16 24 0 7 6 0 6 0 8	1 2 2 3 0 0 4 2 0 1	2 1 1 0 0 0 2 0 0 0 1	0 3 0 0 0 1 0 0 0 0 0	0 0 0 1 1 1 0 0 0 0 0 3 If R	23 28 35 25 28 17 15 13 4 12

## Game 23 Wofford at The Citadel February 2, 3019

u-ee1 00 - 10 6			•			eld I								
Nofford 99 • 19-4, 11-	) So	Total	3-Ptr		D-L	ound								
													- 1	
# Player			FG-FGA		Off I			PF	TP	Α	TO		StI	Min
4 Keve Aluma	f	3-4	0-0	1-2	3	3	6	2	7	0	2	0	2	26
3 Cameron Jackson	f	3-4	0-0	2-4	1	2	3	4	8	3	0	0	1	15
3 Fletcher Magee	9	4-8	4-7	8-8	0	1	1	1	20	1	3	0	1	26
5 Storm Murphy	9	4-6	4-4	0-0	0	1	1	2	12	3	0	0	0	23
0 Nathan Hoover	9	4-8	4-7	0-0	0	0	0	1	12	2	2	0	0	23
1 Chevez Goodwin 12 Michael Manning 1r.		2-3 1-2	0-0	1-2 0-0	0	5	5	4	5	0	0	0	0	19
		2-3	1-2	0-0	0	2	2	1	5	8	0	0	0	13
1 Ryan Larson 2 Alex Michael		0-0	0-0	0-0						0		0	0	
2 Alex Michael 4 Drew Cottrell		0-0	0-0	0-0	0	0	0	0	0	0	0	1	1	3
5 Trevor Stumpe		3-6	1-3	0-0	1	1	2	3	7	0	0	1	ō	17
1 Tray Hollowell		4-6	4-5	1-2	0	1	1	0	13	2	0	0	0	14
Donovan Theme-Love		3-6	2-5	0-0	0	5	5	2	8	3	0	0	0	14
Team		3.0		"	1	2	3	-	٥	3	1	U	۷	4-7
Totals		33-56	20-33	13-18	6	23	29	20	99	23	9	2	5	200
The Citadel 61 • 10-12,	2-9	Total	3-Ptr	l		ound							1	
# Player			FG-FGA					PF	TP	Α		Blk		Min
3 Hayden Brown	f	1-4	0-1	0-0	3	1	4	5	2	0	3	0	2	18
5 Zane Najdawi	f	4-7	0-1	5-6	1	8	9	3	13	2	1	1	1	30
3 Matt Frierson	9	3-8 2-6	3-8	0-0 4-4	0	2	1	1	9	1	1	0	0	31 29
			1-3	4-4		2	2		9	0	U	U		
2 Connor Kern	9		0.1	2.4	0	- 2			221			0		
2 Connor Kern 3 Lew Stallworth	9	10-15	0-1	2-4	0	3	3	4	22	5	6	0	0	31
2 Connor Kern 3 Lew Stallworth 4 Robert Guyton			0-0	0-0	0	0	0	0	0	5 0 0	0	ō	0	31 1 14
2 Connor Kern 3 Lew Stallworth 4 Robert Guyton 1 Kaiden Rice		10-15 0-0 0-4	0-0 0-3	0-0 0-0	0	0	0	0	0	0	0	0	0	1 14
2 Connor Kern 3 Lew Stallworth 4 Robert Guyton		10-15 0-0	0-0	0-0	0	0	0	0	0	0	0	ō	0	1
2 Connor Kern 3 Lew Stallworth Robert Guyton 1 Kaiden Rice 5 Jerry Higgins, III		10-15 0-0 0-4 0-1	0-0 0-3 0-1	0-0 0-0 0-0	0 1 0	0	0 1 0	0 0 1	0	0	0 0 1	0	0 0 0	1 14 7
2. Connor Kern 3. Lew Stallworth 4. Robert Guyton 1. Kaiden Rice 5. Jerry Higgins, III 6. Kaelon Harris 6. Tyler Burgess 6. Alex Reed		10-15 0-0 0-4 0-1 0-0 0-3 1-2	0-0 0-3 0-1 0-0 0-3 1-1	0-0 0-0 0-0 0-0 0-0 0-0	0 1 0 0 0	0 0 0 0 0 0	0 1 0 0 0	0 0 1 0 0	0 0 0 0 0	0 0 0 0 0	0 0 1 0 0	0 0 0 0 0	0 0 0 0 0	1 14 7 2 5
2.2 Connor Kern 3.4 Robert Guyton 5.1 Kaiden Rice 5. Jerry Higgins, III 5.3 Kaelon Harris 6.4 Tyler Burgess 5.4 lex Reed 5.2 Derek Webster, Jr.		10-15 0-0 0-4 0-1 0-0 0-3	0-0 0-3 0-1 0-0 0-3	0-0 0-0 0-0 0-0 0-0	0 1 0 0 0 1 2	0 0 0 0 0	0 1 0 0 0 1 4	0 0 1 0	0 0 0 0	0 0 0	0 0 1 0	0 0 0 0	0 0 0 0	1 14 7 2 5
2. Connor Kern 3. Lew Stallworth 4. Robert Guyton 1. Kaiden Rice 5. Jerry Higglins, III 3. Kaelon Harris 4. Tyler Burgess 4. Alex Reed 4. Derek Webster, Jr. Team		10-15 0-0 0-4 0-1 0-0 0-3 1-2 1-2	0-0 0-3 0-1 0-0 0-3 1-1 0-0	0-0 0-0 0-0 0-0 0-0 0-0 1-3	0 1 0 0 0 1 2 2	0 0 0 0 0 0 0 2	0 1 0 0 0 1 4 3	0 0 1 0 0 1 2	0 0 0 0 0 3 3	0 0 0 0 0 0	0 0 1 0 0 0 2	0 0 0 0 0 0	0 0 0 0 0 0	1 14 7 2 5 10 22
2.2 Connor Kern 3.4 Robert Guyton 5.1 Kaiden Rice 5. Jerry Higgins, III 5.3 Kaelon Harris 6.4 Tyler Burgess 5.4 lex Reed 5.2 Derek Webster, Jr.		10-15 0-0 0-4 0-1 0-0 0-3 1-2	0-0 0-3 0-1 0-0 0-3 1-1	0-0 0-0 0-0 0-0 0-0 0-0	0 1 0 0 0 1 2	0 0 0 0 0 0	0 1 0 0 0 1 4	0 0 1 0 0 1 2	0 0 0 0 0	0 0 0 0 0	0 0 1 0 0	0 0 0 0 0	0 0 0 0 0	1 14 7 2 5 10 22
2. Connor Kern 3. Lew Stallworth 4. Robert Guyton 1. Kaiden Rice 5. Jerry Higglins, III 3. Kaelon Harris 4. Tyler Burgess 4. Alex Reed 4. Derek Webster, Jr. Team	2nc 2nc	10-15 0-0 0-4 0-1 0-0 0-3 1-2 1-2 22-52	0-0 0-3 0-1 0-0 0-3 1-1 0-0 5-22	0-0 0-0 0-0 0-0 0-0 0-0 1-3 12-17	0 1 0 0 0 1 2 2	0 0 0 0 0 0 2 1 18 2-52	0 1 0 0 0 1 4 3 28	0 0 1 0 0 1 2 17 .3%	0 0 0 0 0 3 3	0 0 0 0 0 0	0 0 1 0 0 0 2	0 0 0 0 0 0	0 0 0 0 0 0 0	1 14 7 2 5 10 22
22 Connor Kern 3 Lew Stallworth 48 Robert Guyton 14 Kaiden Rice 55 Jerry Higgins, III 54 Tyler Burgess 54 Tyler Rurgess 55 Alex Reed 50 Derek Webster, Jr. Team Totals 67 % 1st Half: 9-27 33.3% 676 % 1st Half: 2-12 16.7%	2nd 2nd 2nd 2nd aael R the Ci	10-15 0-0 0-4 0-1 0-0 0-3 1-2 1-2 1-2 22-52 I half: 13 I half: 3 I half: 6 eese, Austadel-TEA	0-0 0-3 0-1 0-0 0-3 1-1 0-0 5-22 5-25 52.0 10 30.0 11 54.5 tin Reeve	0-0 0-0 0-0 0-0 0-0 0-0 1-3 12-17 12-17 9% Gar 5% Gar	0 1 0 0 0 1 2 2 10	0 0 0 0 0 0 2 1 18 2-52	0 1 0 0 0 1 4 3 28	0 0 1 0 0 1 2 17 .3%	0 0 0 0 0 3 3	0 0 0 0 0 0	0 0 1 0 0 0 2	0 0 0 0 0 0	0 0 0 0 0 0 0	1 14 7 2 5 10 22 200 Deadball ebounds
2 Connor Kern 3 Lew Stallworth 48 Robert Guyton 15 Aiden Rich 51 Jerry Higgins, III 53 Kaelon Harris 54 Tyler Burgess 54 Tyler Burgess 55 Alex Reed 52 Derek Webster, Jr. Team 76 % 1st Half: 9-27 33.3% 956 % 1st Half: 2-12 16.7% 77 % 1st Half: 6-6 10.0.0 973/97 % 1974	2nd 2nd 2nd 2nd azel R the Ci bome to me bo iting to	10-15 0-0 0-4 0-1 0-0 0-3 1-2 1-2 22-52 I half: 13 I half: 3 I half: 3 I half: 3 I half: 3 I half: 3 I half: 4 E eese, Austadel-TEA	0-0 0-3 0-1 0-0 0-3 1-1 0-0 5-22 5-25 52.0 11 54.5 tin Reeve M 2.	0-0 0-0 0-0 0-0 0-0 0-0 1-3 12-17 12-17 9% Gar 5% Gar	0 1 0 0 1 2 2 10 ne: 2 ne: 1	0 0 0 0 0 0 2 1 18 2-52 5-22 2-17	0 1 0 0 0 1 4 3 28 42 222 70	0 0 1 0 0 1 2 17 .3% .7% .6%	0 0 0 0 0 0 3 3 3	0 0 0 0 0 0 0 0 1	0 0 1 0 0 0 2 1 15	0 0 0 0 0 0 0 0 0	0 0 0 0 0 0 0 0 0 0 0 0 0 0 0 0 0 0 0	1 14 7 2 5 10 22 200 Deadball ebounds
22 Connor Kern 33 Lew Stallworth 48 Robert Guyton 48 Robert Guyton 49 Robert Guyton 50 Jerry Higgins, IIII 51 Kaiden Rice 51 Jerry Higgins, IIII 52 Alex Reed 53 Lex Reed 54 Tyler Burgess 54 Alex Reed 55 Alex Reed 56 Sist Half: 9-27 56 Sist Half: 9-27 56 Sist Half: 9-12 56 Sist Half: 9-12 56 Sist Half: 9-16 57 Sist Half: 9-17 57 Sist Half: 9-17 58 Sist H	2nd 2nd 2nd 2nd 2nd 2nd 2nd 2nd 2nd 2nd	10-15 0-0 0-4 0-1 0-0 0-3 1-2 1-2 22-52 8 half: 13 8 half: 3 1 half: 3 1 half: 6 eese, Austadel-TEA earm enrich, hear exem benot	0-0 0-3 0-1 0-0 0-3 1-1 0-0 5-22 -25 52.0 10 30.0 11 54.5 tin Reeve	0-0 0-0 0-0 0-0 0-0 0-0 1-3 12-17 12-17 9% Gar 5% Gar	0 1 0 0 0 1 2 2 10 ne: 2 1 ne: 5	0 0 0 0 0 0 2 1 18 2-52	0 1 0 0 0 1 4 3 28 42 222 70	0 0 1 0 0 1 2 17 .3% .7%	0 0 0 0 0 0 3 3 3	9 9	0 0 1 0 0 0 2 1 15	0 0 0 0 0 0 0 0 0	0 0 0 0 0 0 0 0 0 0 0 0 R	1 14 7 2 5 10 22 200 Deadball ebounds

## Game 22 Wofford at Mercer January 31, 2019

Wofford 76 • (18-4, 10-	0)	Total	3-Ptr		D - I	ounc								
## Plaver	- 1			FT-FTA		Def 1		PF	TP	۸	то	DIL	CHI	М
	f	0-4	0-0	6-9	5	4	9	4	6	0	2	1	0	2
24 Keve Aluma 33 Cameron Jackson	f	5-11	0-0	2-4	1	5	6	3	12	1	0	1	2	1
03 Fletcher Magee	1 a	7-14	5-9	4-4	1	3	4	1	23	2	1	0	1	3
05 Storm Murphy	q	2-4	1-1	2-2	0	1	1	4	7	2	0	0	1	-
10 Nathan Hoover	q	5-9	5-8	3-3	0	2	2	1	18	3	0	0	0	3
01 Chevez Goodwin	g	1-2	0-0	1-4	4	1	5	5	3	0	0	1	0	1
11 Ryan Larson		1-4	0-2	0-0	1	1	2	0	2	1	1	Ô	1	1
15 Stumpe,Trevor		0-5	0-4	1-2	0	2	2	2	1	1	1	0	1	-
21 Tray Hollowell		1-1	0-0	0-0	0	3	3	0	2	0	2	0	0	-
31 Donovan Theme-Love		0-0	0-0	2-3	ő	1	1	1	2	0	0	Ö	0	
Team					2	2	4	_		-	1	-	-	
Totals		22-54	11-24	21-31	14	25	39	21	76	10	8	3	6	20
FT % 1st Half: 11-19 57.9% Mercer 67 • (8-14, 3-7)	2nd	half: 4 half: 10	-8 50.0 -12 83.3			1-24 1-31							R	
Mercer 67 ● (8-14, 3-7)		half: 10 Total FG-FGA	-12 83.3 3-Ptr FG-FGA	FT-FTA	Ret	1-31 oound Def 1	67. is Γot	7% PF	ТР		то		Stl	ebo 7
Mercer 67 ● (8-14, 3-7)  ## Player  10 Cory Kilby	f	Total FG-FGA 5-8	3-Ptr FG-FGA 2-5	FT-FTA 4-4	Ret Off	1-31 oound Def 1	fot 2	7% PF 2	16	0	2	0	Stl 0	M
Mercer 67 ● (8-14, 3-7)  ** Player  10 Cory Kilby  10 Djordje Dimitrijevic	f g	Total FG-FGA 5-8 4-12	3-Ptr FG-FGA 2-5 1-5	FT-FTA 4-4 3-7	Ret Off 1	1-31 bound Def 1 1 4	67. is Γot 2 4	7% PF 2 4	16 12	0	2	0	Stl 0 1	N.
Mercer 67 ● (8-14, 3-7)  ** Player  1 Cory Kilby  0 Djordje Dimitrijevic  2 Jaylen Stowe	f g	Total FG-FGA 5-8 4-12 2-4	3-Ptr FG-FGA 2-5 1-5 0-1	FT-FTA 4-4 3-7 0-0	Ret Off 1 0 0	21-31 Dound Def 1 1 4	67. is Γot 2 4	PF 2 4 3	16 12 4	0 2 0	2 3 2	0 0	Stl 0 1	N
Mercer 67 ● (8-14, 3-7)  ** Player  10 Cory Kilby  10 Djordje Dimitrijevic  21 Jaylen Stowe  22 Ross Cummings	f g g	Total FG-FGA 5-8 4-12 2-4 3-10	3-Ptr FG-FGA 2-5 1-5 0-1 2-7	FT-FTA 4-4 3-7 0-0 3-5	Ret Off 1 0 0 0	00und Def 1 4 1 0	67. Is Γot 2 4 1 0	PF 2 4 3 0	16 12 4 11	0 2 0 4	2 3 2 3	0 0 0	Stl 0 1 1	N.
Mercer 67 ● (8-14, 3-7)  ## Player  Or Cory Kilby Djordje Dimitrijevic Jaylen Stowe Jaylen Stowe Ethan Stair	f g	Total FG-FGA 5-8 4-12 2-4 3-10 5-9	3-Ptr FG-FGA 2-5 1-5 0-1 2-7 2-4	FT-FTA 4-4 3-7 0-0 3-5 2-2	Ret Off 1 0 0 0 1	Def 1 4 1 0 4	67. Is Fot 2 4 1 0 5	PF 2 4 3 0 5	16 12 4 11 14	0 2 0 4 1	2 3 2 3 0	0 0 0 0	Stl 0 1 1 1	M
Mercer 67 ● (8-14, 3-7)  ## Player  1 Cory Kilby  Djordje Dimitrijevic  2 Jaylen Stowe  Ross Cummings  Ethan Stair  3 Marcus Cohen	f g g	Total FG-FGA 5-8 4-12 2-4 3-10 5-9 1-1	3-Ptr FG-FGA 2-5 1-5 0-1 2-7 2-4 0-0	FT-FTA 4-4 3-7 0-0 3-5 2-2 1-3	Ret Off 1 0 0 0 1 0	Def 1 4 1 0 4 1	67. Is Fot 2 4 1 0 5	PF 2 4 3 0 5 2	16 12 4 11 14 3	0 2 0 4 1 5	2 3 2 3 0 2	0 0 0 0 0	Stl 0 1 1 1 0 0	M 2 3 3 3 3 3 3 3 3 3 3 3 3 3 3 3 3 3 3
Mercer 67 ● (8-14, 3-7)  ## Player  Or Cory Kilby Djordje Dimitrijevic Jaylen Stowe Jaylen Stowe Ethan Stair	f g g	Total FG-FGA 5-8 4-12 2-4 3-10 5-9	3-Ptr FG-FGA 2-5 1-5 0-1 2-7 2-4	FT-FTA 4-4 3-7 0-0 3-5 2-2	Ret Off 1 0 0 0 1	Def 1 4 1 0 4 1	67. Is Fot 2 4 1 0 5	PF 2 4 3 0 5	16 12 4 11 14	0 2 0 4 1	2 3 2 3 0	0 0 0 0	Stl 0 1 1 1	M
Mercer 67 • (8-14, 3-7)  ## Player  10 Cory Kilby  10 Djordje Dimitrijevic  20 Jaylen Stowe  20 Ross Cummings  21 Ethan Stair  22 Ethan Stair  3 Marcus Cohen  11 Fardaws Almaq	f g g	Total FG-FGA 5-8 4-12 2-4 3-10 5-9 1-1 3-6	3-Ptr FG-FGA 2-5 1-5 0-1 2-7 2-4 0-0 0-0	FT-FTA 4-4 3-7 0-0 3-5 2-2 1-3 1-3	Ret Off 1 0 0 1 0 6	Def 1 4 1 0 4 1 7	67. Is Fot 2 4 1 0 5 1	PF 2 4 3 0 5 2 3	16 12 4 11 14 3 7	0 2 0 4 1 5	2 3 2 3 0 2 0	0 0 0 0 0 0	Stl 0 1 1 1 0 0 0 0	M
Mercer 67 ● (8-14, 3-7)  ## Player  Ory Kilby  Djordje Dimitrijevic  Jaylen Stowe  Ross Cummings  Han Stair  Marcus Cohen  Fardaws Aimaq  Luke Hamilton	f g g	Total FG-FGA 5-8 4-12 2-4 3-10 5-9 1-1 3-6 0-1	3-Ptr FG-FGA 2-5 1-5 0-1 2-7 2-4 0-0 0-0 0-1	FT-FTA 4-4 3-7 0-0 3-5 2-2 1-3 1-3 0-0	Ret Off 1 0 0 0 1 0 6 1	Def 1 4 1 0 4 1 7	67. dis Fot 2 4 1 0 5 1 13 1	PF 2 4 3 0 5 2 3 0	16 12 4 11 14 3 7	0 2 0 4 1 5 1	2 3 2 3 0 2 0	0 0 0 0 0 0 2	Sti 0 1 1 1 0 0 0 0 0 0	M
Mercer 67 ● (8-14, 3-7)  ## Player  10 Cory Kilby Djordje Dimitrijevic Jaylen Stowe Ross Cummings Ethan Stair Marcus Cohen Fardaws Aimaq Luke Hamilton Victor Bafutto	f g g	Total FG-FGA 5-8 4-12 2-4 3-10 5-9 1-1 3-6 0-1	3-Ptr FG-FGA 2-5 1-5 0-1 2-7 2-4 0-0 0-0 0-1	FT-FTA 4-4 3-7 0-0 3-5 2-2 1-3 1-3 0-0	Ret Off 1 0 0 1 0 6 1 0 1	Def 1 4 1 0 4 1 7 0 0 2	67. ds Fot 2 4 1 0 5 1 13 1	PF 2 4 3 0 5 2 3 0	16 12 4 11 14 3 7 0	0 2 0 4 1 5 1	2 3 2 3 0 2 0	0 0 0 0 0 0 2	Sti 0 1 1 1 0 0 0 0 0 0	M
Mercer 67 • (8-14, 3-7)  *** Player  10 Cory Kilby  10 Djordje Dimitrijevic  12 Jaylen Stowe  20 Ross Cummings  21 Ethan Stair  22 Ethan Stair  23 Marcus Cohen  24 Fardawa Aimaq  25 Luke Hamilton  25 Victor Bafutto  Team	f g g g g	Total FG-FGA 5-8 4-12 2-4 3-10 5-9 1-1 3-6 0-1 0-0	3-Ptr FG-FGA 2-5 1-5 0-1 2-7 2-4 0-0 0-0 0-1 0-0 7-23 23 39.1 10 20.6	FT-FTA 4-4 3-7 0-0 3-5 2-2 1-3 1-3 0-0 0-0 14-24 % Gan	Ret Off 1 0 0 0 1 0 6 1 1 0 1 1 1 1 1 1 1 1 1 1	Def 1 1 4 1 0 4 1 7 0 0 2 20	67. ds Fot 2 4 1 0 5 1 13 1 0 3 30 45 30	7%  PF 2 4 3 0 5 2 3 0 0 19 1% 4%	16 12 4 11 14 3 7 0	0 2 0 4 1 5 1 0	2 3 2 3 0 2 0 1 0	0 0 0 0 0 0 2 0	Stl 0 1 1 1 0 0 0 0 0 0 0 3	20 Dearebo
Mercer 67 ● (8-14, 3-7)  ## Player  10 Cory Kilby  20 Djordje Dimitrijevic  20 Jaylen Stowe  20 Ross Cummings  22 Ethan Stair  31 Marcus Cohen  11 Fardaws Aimaq  30 Luke Hamilton  55 Victor Bafutto Team  Totals  FG % 1st Half: 14-28 50.0%  FF % 1st Half: 4-7 57.1%  Officials: Tim Gattis, John Dim, Technical fouls: Wofford-Camero Attendance: 251.7  Mercer coach award et he 7:01  Score by periods	f g g g g g	Total FG-FGA 5-8 4-12 2-4 3-10 5-9 1-1 3-6 0-1 0-0 23-51 half: 9- half: 10 Greene cson. Mer	3-Ptr FG-FGA 2-5 1-5 0-1 2-7 2-4 0-0 0-1 0-0 7-23 23 39.1 10 20.6 17 58.8	FT-FTA 4-4 3-7 0-0 3-5 2-2 1-3 0-0 0-0 14-24 1996 Gan 3% Gan	Ret Off 1 0 0 0 1 0 6 1 1 0 1 1 1 1 1 1 1 1 1 1	Det 1 1 1 1 1 1 1 1 1 1 1 1 1 1 1 1 1 1 1	67. ds fot 2 4 1 0 5 1 13 1 0 3 30 45. 30. 58.	7%  PF 2 4 3 0 5 2 3 0 0 19 1% 4%	16 12 4 11 14 3 7 0 0	0 2 0 4 1 5 1 0 0	2 3 2 3 0 2 0 1 0	0 0 0 0 0 0 0 0 0 0 2 0 0	Stl 0 1 1 1 1 0 0 0 0 0 0 0 3 ER	M 2 3 3 3 3 3 3 3 3 3 3 3 3 3 3 3 3 3 3

## Game 24 Wofford at ETSU February 7, 2019

2//	1/19 7:00pm at Freed	10m	maii (J	onnson	city, I	enn.	.)								
	,														
Wo	fford 78 • 20-4, 12-0	) So	Con												
			Total	3-Ptr		Reb	ound	ds .							
##	Player		FG-FGA	FG-FGA	FT-FTA	Off I	Def 1	Tot	PF	TP	Α	TO	Blk	Stl	Min
24	Keve Aluma	f	1-2	0-0	0-0	1	5	6	5	2	2	2	3	1	36
33	Cameron Jackson	f	7-12	0-2	6-12	2	6	8	3	20	4	4	1	2	33
03	Fletcher Magee	g	9-20	7-15	7-9	1	1	2	1	32	1	1	0	1	40-
05	Storm Murphy	g	5-7	2-4	0-0	0	2	2	1	12	1	3	0	1	39
10	Nathan Hoover	g	2-5	2-4	0-0	0	5	5	0	6	2	0	0	0	38
01	Chevez Goodwin		0-2	0-0	0-0	3	5	8	4	0	1	1	1	0	14
11	Ryan Larson		1-1	0-0	0-0	0	0	0	2	2	2	2	0	1	6
15	Stumpe,Trevor		0-1	0-0	0-0	0	0	0	1	0	1	0	0	0	7
	Tray Hollowell		2-4	0-1	0-0	0	1	1	0	4	0	0	0	0	7
	Donovan Theme-Love		0-0	0-0	0-0	0	0	0	0	0	0	0	0	1	5
	Team					0	0	0							
	Totals		27-54	11-26	13-21	7	25	32	17	78	14	13	5	7	225
3FG FT	% 1st Half: 14-30 46.7% % 1st Half: 6-12 50.0% % 1st Half: 3-5 60.0% <b>6U 76 • 19-6, 9-3 Sot</b>	2nd 2nd	d half: 10 d half: 3 d half: 4		% OT:	3-5 2-4 6-9	50	0.0% 0.0% 5.7%	Ğ	ame: ame: ame:	27- 11-	54 5 26 4	50.09 12.39	6 I	Deadbal ebound 3,1
3FG FT ETS	% 1st Half: 6-12 50.0% % 1st Half: 3-5 60.0% SU 76 ● 19-6, 9-3 So	2nd 2nd	d half: 3 d half: 4	-10 30.0 I-7 57.1 3-Ptr	0% OT: .% OT:	2-4 6-9 Reb	50 66 ound	0.0% 5.7% ds	G G	ame: ame:	27- 11- 13-	54 5 26 4 21 6	50.09 12.39 51.99	6 F	ebound 3,1
3FG FT ETS	% 1st Half: 6-12 50.0% % 1st Half: 3-5 60.0% <b>5U 76 • 19-6, 9-3 Soc</b>	2nd 2nd Con	t half: 3 t half: 4 Total FG-FGA	-10 30.0 I-7 57.1 3-Ptr FG-FGA	% OT: % OT:	2-4 6-9 Reb	50 66 ound	0.0% 5.7% ds Tot	G G PF	ame: ame:	27- 11- 13-	54 5 26 4 21 6	50.0% 12.3% 51.9% Blk	% F % %	ebound 3,1 Min
3FG FT <b>ETS</b> ##	% 1st Half: 6-12 50.0% % 1st Half: 3-5 60.0% <b>6U 76 ● 19-6, 9-3 Soo</b> Player Jeromy Rodriguez	2nd 2nd Con	thalf: 3-dhalf: 4 Total FG-FGA 5-16	-10 30.0 I-7 57.1 3-Ptr FG-FGA 0-0	% OT: % OT: FT-FTA 5-9	2-4 6-9 Reb Off 1	ound	0.0% 5.7% ds Tot 17	PF 4	TP	27- 11- 13-	54 5 26 4 21 6	50.0% 12.3% 51.9% Blk 0	% R	Min 40-
3FG FT ETS ## 11 33	% 1st Half: 6-12 50.0% % 1st Half: 3-5 60.0% SU 76 ● 19-6, 9-3 Soo Player Jeromy Rodriguez Mladen Armus	2nd 2nd Con	Total FG-FGA 5-16 6-13	3-Ptr FG-FGA 0-0 0-0	% OT: % OT: FT-FTA 5-9 0-1	2-4 6-9 Reb Off 1 13 4	ound Ound 4	0.0% 5.7% ds Tot 17	PF 4 4	TP 15 12	27- 11- 13- A 2	TO 1 2	60.09 12.39 51.99 Blk 0 2	% F % Stl 1	Min 40- 34
3FG FT ETS ## 11 33 03	% 1st Half: 6-12 50.0% % 1st Half: 3-5 60.0% SU 76 ● 19-6, 9-3 Sou Player Jeromy Rodriguez Mladen Armus Bo Hodges	2nd 2nd Con	Total FG-FGA 5-16 6-13 6-13	3-Ptr FG-FGA 0-0 0-0 1-3	FT-FTA 5-9 0-1 2-3	2-4 6-9 Reb Off 1 13 4	50 66 ound Def 1 4 6 6	is Fot 17 10 6	PF 4 4 3	TP 15 12 15	27- 11- 13- A 2 1 5	TO 1 2 1	50.09 12.39 51.99 Blk 0 2	% F % Stl 1 1	Min 40- 34 40
## 11 33 03 04	% 1st Half: 6-12 50.0% % 1st Half: 3-5 60.0% StJ 76 ● 19-6, 9-3 Sof Player Jeromy Rodriguez Mladen Armus Bo Hodges Daivien Williamson	2nd 2nd Con f f g	Total FG-FGA 5-16 6-13 6-13 2-3	3-Ptr FG-FGA 0-0 0-0 1-3 1-1	FT-FTA 5-9 0-1 2-3 1-1	2-4 6-9 Reb Off I 13 4 0	50 66 0und Def 1 4 6 6	0.0% 5.7% ds Tot 17 10 6	PF 4 4 3 0	TP 15 12 15 6	27- 11- 13- A 2 1 5 4	TO 1 2 1 0	60.09 12.39 51.99 Blk 0 2 0	% F % Stl 1 1 1	Min 40- 34 40 22
## 11 33 03 04 10	% 1st Half: 6-12 50.0% % 1st Half: 3-5 60.0% SEU 76 • 19-6, 9-3 Sou Player Jaromy Rodriguez Mladen Armus Bo Hodges Daivien Williamson Patrick Good	2nd 2nd Con	Total FG-FGA 5-16 6-13 6-13 6-13 6-13	3-Ptr FG-FGA 0-0 0-0 1-3 1-1 6-11	FT-FTA 5-9 0-1 2-3 1-1 0-0	2-4 6-9 Reb Off I 13 4 0 0	50 66 50 50 50 50 50 50 60 60 60 61 4	0.0% 5.7% ds Tot 17 10 6 1	PF 4 4 3 0 1	TP 15 12 15 6 18	27- 11- 13- A 2 1 5 4 3	TO 1 2 1 0 0	80.09 12.39 51.99 Blk 0 2 0 0	Stl 1 1 1 2	Min 40- 34 40 22 36
## 11 33 03 04 10 01	% 1st Half: 6-12 50.0%  1st Half: 3-5 60.0%  SU 76 • 19-6, 9-3 Sot  Player  Jeromy Rodriguez  Mladen Armus  Bo Hodges  Daivien Williamson  Patrick Good  Tray Boyd III	2nd 2nd Con f f g	Total FG-FGA 5-16 6-13 6-13 2-3 6-13 2-5	3-Ptr FG-FGA 0-0 0-0 1-3 1-1 6-11 1-4	FT-FTA 5-9 0-1 2-3 1-1 0-0 0-1	2-4 6-9 Reb Off 1 13 4 0 0 0	50 66 0 und Def 1 4 6 6 1 4	0.0% 5.7% fot 17 10 6 1 4	PF 4 4 3 0 1 2	TP 15 12 15 6 18 5	27- 11- 13- A 2 1 5 4 3 0	TO 1 2 1 0 0 3	Blk 0 2 0 0 0	Stl 1 1 1 2 0	Min 40- 34 40 22 36 17
## 11 33 03 04 10 01 15	% 1st Half: 6-12 50.0%  1st Half: 3-5 60.0%  SU 76 ● 19-6, 9-3 Sot  Player  Jeromy Rodriguez  Mladen Armus  Bo Hodges  Daivien Williamson  Patrick Good  Tray Boyd III  Isaiah Tisdale	2nd 2nd Con f f g	Total  FG-FGA  5-16  6-13  6-13  2-3  6-13  2-5  2-6	3-Ptr FG-FGA 0-0 0-0 1-3 1-1 6-11 1-4 1-4	07: 07: FT-FTA 5-9 0-1 2-3 1-1 0-0 0-1 0-0	2-4 6-9 Reb Off 1 13 4 0 0 0 0	50 66 0 und Def 1 4 6 6 1 4 0 4	0.0% 5.7% ds Tot 17 10 6 1 4 0 6	PF 4 4 3 0 1 2 1	TP 15 12 15 6 18 5	27-11-13-1 13-1 13-1 14-13-1 15-14-13-1	TO 1 2 1 0 0 3 0	Blk 0 0 0 0 0	Stl 1 1 1 1 2 0 2	Min 40- 34 40 22 36 17 30
## 11 33 03 04 10 01 15 21	% 1st Half: 6-12 50.0% % 1st Half: 3-5 60.0% StJ 76 • 19-6, 9-3 Sot Player Jeromy Rodriguez Miladen Armus Bo Hodges Daivien Williamson Patrick Good Tray Boyd III Isalah Tisdale Kevon Tucker	2nd 2nd Con f f g	Total FG-FGA 5-16 6-13 6-13 2-3 6-13 2-5 2-6 0-0	3-Ptr FG-FGA 0-0 0-0 1-3 1-1 6-11 1-4 1-4 0-0	% OT: % OT: FT-FTA 5-9 0-1 2-3 1-1 0-0 0-1 0-0	2-4 6-9 Reb Off I 13 4 0 0 0 0 0	50 66 0 und Def 1 4 6 6 1 4 0 4	0.0% 5.7% ds Tot 17 10 6 1 4 0 6	PF 4 4 3 0 1 2 1 0	TP 15 12 15 6 18 5 0	27- 11- 13- 13- 15- 4 3 0 3 0	TO 1 2 1 0 0 0 1	Blk 0 2 0 0 0 0 0 0	Stl 1 1 1 1 2 0 2 0	Min 40- 34 40 22 36 17 30 3
## 11 33 03 04 10 01 15 21 25	% 1st Half: 6-12 50.0%  1st Half: 3-5 60.0%  SU 76 ● 19-6, 9-3 Sot  Player  Jeromy Rodriguez  Mladen Armus  Bo Hodges  Daivien Williamson  Patrick Good  Tray Boyd III  Isaiah Tisdale	2nd 2nd Con f f g	Total  FG-FGA  5-16  6-13  6-13  2-3  6-13  2-5  2-6	3-Ptr FG-FGA 0-0 0-0 1-3 1-1 6-11 1-4 1-4	07: 07: FT-FTA 5-9 0-1 2-3 1-1 0-0 0-1 0-0	2-4 6-9 Reb Off 1 13 4 0 0 0 0	50 66 0 und Def 1 4 6 6 1 4 0 4	0.0% 5.7% ds Tot 17 10 6 1 4 0 6	PF 4 4 3 0 1 2 1	TP 15 12 15 6 18 5	27-11-13-1 13-1 13-1 14-13-1 15-14-13-1	TO 1 2 1 0 0 3 0	Blk 0 0 0 0 0	Stl 1 1 1 1 2 0 2	Min 40- 34 40 22 36 17 30

## Game 25 Wofford vs. Western Carolina February 9, 2019

		/09/19 7:00 pm at	_													
14   Player	We	estern Caro. 56 ● 6-2	0	Total	3-Ptr		Reh	noun	nds							
A Carlos Dottson		Player				FT-FTA				PF	TP	A	TO	Blk	StI	Min
15 D.J. Myers	14		f													
32   Matt Halvorsen   9   3-8   3-6   3-3   0   4   4   5   7   2   4   0   0   32	05	D.1. Myers	f	0-0	0-0		0	0	0	3	2	0	1	0	0	10
12 Matt Halfvorsen	33												4			32
4 Kameron Gibson 9 5-15 5-10 0-0 0 1 1 1 0 15 1 1 0 1 37 2 2 Marc Gosselin 0-2 0-0 0-0 0 1 1 1 0 0 1 3 0 0 0 1 1 1 0 0 1 37 2 5 2 6 1 1 1 0 0 1 1 0 0 1 1 1 0 1 1 1 0 1 1 1 0 1 1 0 1 1 0 1 1 0 1 1 0 1 1 0 1 1 0 1 1 0 1 1 0 1	02	Matt Halvorsen	а	3-8	3-6	3-3	0	4	4	2	12	4	3	0	1	36
1-2	14	Kameron Gibson		5-15	5-10	0-0	0	1	1	0	15	1	1	0	1	37
Marcus Thomas	12	Marc Gosselin		0-2	0-0	0-0	0	1	1	1	0	0	1	0	0	4
15 Yalim Olcay	15	Josh Cottrell		1-2	1-2	0-0	0	0	0	0	3	0	0	0	0	11
1-1	21	Marcus Thomas		0-5	0-3	0-0	1	3	4	1	0	3	3	0	1	29
Team	35			0-0	0-0	0-0	0	0	0	0		0	0	0		
Totals	44			1-1	0-0	0-0				1	2	0		0	0	9
FG % 1st Half: 9-26 34.6% 2nd half: 9-28 32.1% Game: 18-54 33.3% Rebounds FF % 1st Half: 5-12 41.7% 2nd half: 5-15 37.3% Game: 10-27 37.0% Same: 10-27 37.0%																
## A 10 Bit Half: 5-12 41.7% 2 Ind half: 5-15 33.3% 6 ame: 10-27 37.0% 33.3%   Rebounds 3.3		Totals		18-54	10-27	10-12	6	18	24	16	56	11	18	0	4	200
44   Keve Aluma		•	,			ET_ETA				DF	тр		TO	RIL	C+I	l <sub>Min</sub>
13 Gameron Jackson     r     3-6     0-0     9-14     4     5     9     3     15     4     4     3     5     26       13 Fletcher Magee     g     11-15     8-11     0-0     0     1     0     0     0     2     2     1     0     0     15       15 Storm Murphy     g     1-3     0-1     0-0     0     0     0     0     2     2     1     0     0     0     15       10 Chevez Goodwin     1-3     0-0     0-0     0     0     4     4     0     1     0     0     0     1     2     0     0     0     0     1     0     0     0     0     0     2     2     1     0     0     0     1     0 <td< td=""><td></td><td></td><td></td><td></td><td></td><td></td><td></td><td></td><td></td><td></td><td></td><td></td><td></td><td></td><td></td><td></td></td<>																
13   Fletcher Magee	_															
15     Storm Murphy     9     1-3     0-1     0-0     0     0     0     2     2     1     0     0     0     15       0     Nathan Hoover     9     4-8     2-5     0-0     0     4     1     1     0     0     0     1     1     2     0     0     0     10     20       12     Michael Manning Jr.     1-1     0-0     0-0     0     0     0     2     2     0     0     0     0     1       1     Ryan Larson     4-8     0-1     0-0     0     0     1     0     8     2     2     0     0     0     3     2       2     Alex Michael     1-1     0-0     0-0     0     0     0     0     0     0     2     0     0     0     0     3     2     0     0     0     3     3       5     Trevor Stumpe     0-5     0-3     0-0     1     1     2     0     0     1	24				0-0	9-14		5	9	3	15	4				
0 Nathan Hoover 9 4-8 2-5 0-0 0 4 4 0 10 0 0 1 0 20 1 Chevez Goodwin 1-3 0-0 0-0 1 1 2 5 2 0 0 0 0 12 2 Michael Manning Jr. 1-1 0-0 0-0 0 1 1 1 2 5 2 0 0 0 0 0 13 1 Ryan Larson 4-8 0-1 0-0 0 1 1 1 0 8 2 2 0 0 0 0 0 3 2 Alex Michael 1-1 0-0 0-0 0 1 1 1 0 8 2 2 0 0 0 0 0 3 3 4 Drew Cottrell 0-0 0-0 0 1 1 1 0 0 1 0 0 0 3 3 4 Drew Cottrell 0-0 0-0 0 1 1 1 0 0 1 0 0 0 3 3 5 Trevor Stumpe 0-5 0-3 0-0 1 1 1 0 0 1 0 0 0 0 3 5 Trevor Stumpe 0-5 0-3 0-0 1 1 2 2 0 0 1 1 1 1 1 1 1 1 1 1 1 1 1	24 33	Cameron Jackson	f	3-6			4						4	3	5	26
10 Chevez Goodwin 1-3 0-0 0-0 1 1 2 5 2 0 0 0 0 0 12 2 2 0 0 0 0 0 12 2 2 0 0 0 0	24 33 03	Cameron Jackson Fletcher Magee	f g	3-6 11-15	8-11	0-0	4	1	1	0	30	1	4	3	5	26 26
1. Ryan Larson	24 33 03 05	Cameron Jackson Fletcher Magee Storm Murphy	f g g	3-6 11-15 1-3	8-11 0-1	0-0	4 0 0	1	1	0	30 2	1	4 1 0	3 0 0	5 0 0	26 26 15
2 Alex Michael	24 33 03 05	Cameron Jackson Fletcher Magee Storm Murphy Nathan Hoover	f g g	3-6 11-15 1-3 4-8	8-11 0-1 2-5	0-0 0-0 0-0	4 0 0 0	1 0 4	1 0 4	0 2 0	30 2 10	1 1 0	4 1 0 0	3 0 0	5 0 0	26 26 15 20
4. Drew Cottrell 0-0 0-0 0-1 0 1 1 0 0 1 0 0 0 3 5 Trevor Stumpe 0-5 0-3 0-0 1 1 1 2 2 0 0 1 1 1 1 1 1 1 1 1 1 1 1	24 33 03 05 10	Cameron Jackson Fletcher Magee Storm Murphy Nathan Hoover Chevez Goodwin	f g g	3-6 11-15 1-3 4-8 1-3	8-11 0-1 2-5 0-0	0-0 0-0 0-0 0-0	4 0 0 0 1	1 0 4 1	1 0 4 2 0	0 2 0 5	30 2 10 2 2	1 1 0 0	4 1 0 0 0	3 0 0 1	5 0 0 0 0	26 26 15 20 12 3
S Trevor Stumpe	24 33 03 05 10 01 02	Cameron Jackson Fletcher Magee Storm Murphy Nathan Hoover Chevez Goodwin Michael Manning Jr. Ryan Larson	f g g	3-6 11-15 1-3 4-8 1-3 1-1 4-8	8-11 0-1 2-5 0-0 0-0 0-1	0-0 0-0 0-0 0-0 0-0	4 0 0 0 1 0	1 0 4 1 0	1 0 4 2 0 1	0 2 0 5 2	30 2 10 2 2 8	1 1 0 0 0	4 1 0 0 0 0 0	3 0 0 1 0 0	5 0 0 0 0 0 3	26 26 15 20 12 3 25
1. Tray Hollowell 1-4 0-2 0-0 0 2 2 0 2 0 2 0 0 17 1 1 0 000 3 0 0 2 14 Team Team Totals 10-57 15-29 51.7% 2nd half: 15-28 53.6% 6ame: 30-57 52.6% 8nd 18-18-18-18-18-18-18-18-18-18-18-18-18-1	24 33 03 05 10 01 02 11	Cameron Jackson Fletcher Magee Storm Murphy Nathan Hoover Chevez Goodwin Michael Manning Jr. Ryan Larson Alex Michael	f g g	3-6 11-15 1-3 4-8 1-3 1-1 4-8 1-1	8-11 0-1 2-5 0-0 0-0 0-1 0-0	0-0 0-0 0-0 0-0 0-0 0-0 0-0	4 0 0 0 1 0 0	1 0 4 1 0 1	1 0 4 2 0 1	0 2 0 5 2 0	30 2 10 2 2 8 2	1 0 0 0 2 0	4 1 0 0 0 0 0 2	3 0 0 1 0 0 0	5 0 0 0 0 0 0 0	26 26 15 20 12 3 25
12 Donovan Theme-Love Team     0-0     0-0     0-0     0-1     1     0     0     3     0     0     1     4       Totals     30-57     10-23     13-20     8     27     35     16     83     13     10     6     11     200       F6% 1st Half: 5-29     51.7%     2nd half: 5-1     45.7%     36     36me: 30-57     52.6%     36me: 30-57     52.6%     86bounds       Rebounds     8	24 33 33 35 10 01 02 11 12	Cameron Jackson Fletcher Magee Storm Murphy Nathan Hoover Chevez Goodwin Michael Manning Jr. Ryan Larson Alex Michael Drew Cottrell	f g g	3-6 11-15 1-3 4-8 1-3 1-1 4-8 1-1 0-0	8-11 0-1 2-5 0-0 0-0 0-1 0-0 0-0	0-0 0-0 0-0 0-0 0-0 0-0 0-0 0-0	4 0 0 0 1 0 0 0	1 0 4 1 0 1 0	1 0 4 2 0 1 0	0 2 0 5 2 0 0	30 2 10 2 2 8 2	1 1 0 0 0 2 0	4 1 0 0 0 0 0 2 0	3 0 0 1 0 0 0 0	5 0 0 0 0 0 3 0	26 26 15 20 12 3 25 3
Team   30-57   10-23   13-20   8   27   35   16   83   13   10   6   11   200   15   15   15   15   15   15   15	24 33 03 05 10 01 02 11 12 14	Cameron Jackson Fletcher Magee Storm Murphy Nathan Hoover Chevez Goodwin Michael Manning Jr. Ryan Larson Alex Michael Drew Cottrell Trevor Stumpe	f g g	3-6 11-15 1-3 4-8 1-3 1-1 4-8 1-1 0-0 0-5	8-11 0-1 2-5 0-0 0-0 0-1 0-0 0-0 0-3	0-0 0-0 0-0 0-0 0-0 0-0 0-0 0-1 0-0	4 0 0 0 1 0 0 0 0	1 0 4 1 0 1 0	1 0 4 2 0 1 0 1 2	0 2 0 5 2 0 0 0	30 2 10 2 2 8 2 0	1 1 0 0 0 2 0 1	4 1 0 0 0 0 0 2 0 0	3 0 0 1 0 0 0 0	5 0 0 0 0 0 3 0 0	26 26 15 20 12 3 25 3
Totals   30-57   10-23   13-20   8 27 35   16 83   13 10 6 11   200   F6 % 1st Half: 15-29 51.7% 2nd half: 15-28 53.6%   Same: 30-57 52.6%   Rebounds   R	24 33 03 05 10 01 02 11 12 14 15	Cameron Jackson Fletcher Magee Storm Murphy Nathan Hoover Chevez Goodwin Michael Manning Jr. Ryan Larson Alex Michael Drew Cottrell Trevor Stumpe Tray Hollowell	f g g	3-6 11-15 1-3 4-8 1-3 1-1 4-8 1-1 0-0 0-5 1-4	8-11 0-1 2-5 0-0 0-0 0-1 0-0 0-0 0-3 0-2	0-0 0-0 0-0 0-0 0-0 0-0 0-0 0-1 0-0 0-0	4 0 0 0 1 0 0 0 0 0	1 0 4 1 0 1 0 1 1 2	1 0 4 2 0 1 0 1 2 2	0 2 0 5 2 0 0 0 0 2	30 2 10 2 2 8 2 0 0 2	1 1 0 0 0 2 0 1 0	4 1 0 0 0 0 2 0 0 1 2	3 0 0 1 0 0 0 0 0	5 0 0 0 0 0 3 0 1	26 26 15 20 12 3 25 3 11
FG % 1st Half: 15-29 51.7% 2nd half: 15-28 53.6% Game: 30-57 52.6% Deadball FFG % 1st Half: 5-12 41.7% 2nd half: 5-11 45.5% Game: 10-23 43.5% Rebounds	24 33 03 05 10 01 02 11 12 14	Cameron Jackson Fletcher Magee Storm Murphy Nathan Hoover Chevez Goodwin Michael Manning Jr. Ryan Larson Alex Michael Drew Cottrell Trevor Stumpe Tray Hollowell Donovan Theme-Love	f g g	3-6 11-15 1-3 4-8 1-3 1-1 4-8 1-1 0-0 0-5 1-4	8-11 0-1 2-5 0-0 0-0 0-1 0-0 0-0 0-3 0-2	0-0 0-0 0-0 0-0 0-0 0-0 0-0 0-1 0-0 0-0	4 0 0 0 1 0 0 0 0 1 0 0	1 0 4 1 0 1 0 1 1 2	1 0 4 2 0 1 0 1 2 2	0 2 0 5 2 0 0 0 0 2	30 2 10 2 2 8 2 0 0 2	1 1 0 0 0 2 0 1 0	4 1 0 0 0 0 2 0 0 1 2	3 0 0 1 0 0 0 0 0	5 0 0 0 0 0 3 0 1	26 26 15 20 12 3 25 3 11
FT % 1st Half: 9-11 81.8% 2nd half: 4-9 44.4% Game: 13-20 65.0%	24 33 03 05 10 01 02 11	Cameron Jackson Fletcher Magee Storm Murphy Nathan Hoover Chevez Goodwin Michael Manning Jr. Ryan Larson Alex Michael	f g g	3-6 11-15 1-3 4-8 1-3 1-1 4-8 1-1	8-11 0-1 2-5 0-0 0-0 0-1 0-0	0-0 0-0 0-0 0-0 0-0 0-0 0-0	4 0 0 0 1 0 0	1 0 4 1 0 1	1 0 4 2 0 1	0 2 0 5 2 0	30 2 10 2 2 8 2	1 0 0 0 2 0	4 1 0 0 0 0 0 2	3 0 0 1 0 0 0	5 0 0 0 0 0 0 0	26 26 15 20 12 3 25
Vofford 44 39 83 WCU 16 9 6 9 5	24 33 33 33 35 10 31 31 31 31 31 31 31 31 31 31 31 31 31	Cameron Jackson Fletcher Magee Storm Murphy Nathan Hoover Chevez Goodwin Michael Manning Jr. Ryan Larson Alex Michael Drew Cottrell Trevor Stumpe Tray Hollowell Donovan Theme-Love Team Totals 3 % 1st Half: 15-29 51.7% 3 % 1st Half: 5-12 41.7%	g g g g g	3-6 11-15 1-3 4-8 1-3 1-1 0-0 0-5 1-4 0-0 30-57 d half: 15 d half: 5 d half: 5 d half: 5 Western (	8-11 0-1 2-5 0-0 0-0 0-1 0-0 0-3 0-2 0-0 10-23 i-28 53.6 11 45.5 i-9 44.2 awkins Wofford-	0-0 0-0 0-0 0-0 0-0 0-0 0-0 0-1 0-0 0-0	4 0 0 0 1 0 0 0 0 0 1 0 0 0 0 8 ne: 1 ne: 1	1 0 4 1 0 1 1 2 1 2 27 0-57 0-23 3-20	1 0 4 2 0 1 0 1 2 2 1 2 3 5 3 4 3 3 6 5 5 5 5 5 5 5 5 5 5 5 5 5 5 5 5 5	0 2 0 5 2 0 0 0 2 0 0	30 2 10 2 2 8 2 0 0 2 0 0 8 3 8 8 3 8 9 9 9 9 9 9 9 9 9 9 9 9 9 9	1 1 0 0 0 2 0 1 0 0 3	4 1 0 0 0 0 2 0 0 1 2 0	3 0 0 1 0 0 0 0 0 0 0 0 0 0	5 0 0 0 0 0 0 3 0 0 1 0 2 11 IF R	26 26 15 20 12 3 25 3 11 17 14

## Game 27 Wofford vs. UNCG February 16, 2019

	16/19 7:00 pm at														
JN	C Greensboro 50 • 2	2-5	Tata!	3-Ptr		D. 1	oun								
	Player		Total	3-Ptr FG-FGA	FT-FTA				PF	TP	A	то	Blk	Stl	Min
#	Kyrin Galloway		5-8	2-4	5-5	011	5	5	2	17	0	1	2	1	28
4	James Dickey	f	2-7	0-0	0-0	4	5	9	3	4	0	1	0	0	24
1	Isaiah Miller		3-7	0-0	1-2	2	1	3	2	7	2	2	0	3	27
.0	Francis Alonso	9	1-7	0-4	2-2	0	1	1	2	4	5	0	0	0	26
1	Demetrius Trov	g	2-7	1-2	0-0	1	2	3	0	5	3	4	0	1	27
12	Malik Massev	9	2-5	1-2	0-1	0	0	0	1	5	0	2	0	0	20
3	Angelo Allegri		1-1	0-0	0-0	0	1	1	2	2	0	1	0	0	11
5	Eric Hamilton		2-5	0-0	2-2	2	2	4	2	6	0	2	0	0	18
4	Kaleb Hunter		0-3	0-1	0-0	ō	1	1	1	ő	ő	3	ő	0	19
	Team				1	1	Ô	1				1			
	Totals		18-50	4-13	10-12	10	18	28	15	50	10	17	2	5	200
FT	% 1st Half: 3-9 33.3% % 1st Half: 3-4 75.0% offord 80 • 23-4, 15-	2no	d half: 7	1-4 25.0 7-8 87.5		ne: 4	0-12	83	.8% .3%					к	ebounds 3,5
			Total	3-Ptr			oun								
ő	Player			FG-FGA		Off			PF	TP		TO		Stl	Min
3	Cameron Jackson	f	5-10	0-0	2-5	1	3	4	2	12	4	0	0	1	24
0	Matt Pegram	С	2-3	0-0	0-0	1	2	3	2	4	1	1	Ω	0	17
						_									
	Fletcher Magee	g	8-14	7-11	3-3	1	1	2	1	26	2	2	ō	0	29
15	Storm Murphy	g	2-5	1-2	4-4	0	2	2	1	26 9	2 4	2 1	0	0	26
0	Storm Murphy Nathan Hoover		2-5 4-10	1-2 2-6	4-4 3-3	0	2	2 2 1	1 1 2	26 9 13	2 4 1	2 1 0	0	0 2 1	26 28
0	Storm Murphy Nathan Hoover Chevez Goodwin	g	2-5 4-10 0-3	1-2 2-6 0-0	4-4 3-3 0-0	0 0 3	1 2	2 2 1 5	1 1 2 3	26 9 13 0	2 4 1 0	2 1 0 1	0 0 0 1	0 2 1 0	26 28 13
0 0 11	Storm Murphy Nathan Hoover Chevez Goodwin Michael Manning Jr.	g	2-5 4-10 0-3 0-0	1-2 2-6 0-0 0-0	4-4 3-3 0-0 0-0	0 0 3 0	2 1 2 0	2 2 1 5	1 1 2 3 0	26 9 13 0	2 4 1 0 0	2 1 0 1	0 0 0 1	0 2 1 0	26 28 13
0 0 11 12	Storm Murphy Nathan Hoover Chevez Goodwin Michael Manning Jr. Ryan Larson	g	2-5 4-10 0-3 0-0 3-3	1-2 2-6 0-0 0-0 3-3	4-4 3-3 0-0 0-0 0-0	0 0 3 0	2 1 2 0	2 1 5 0	1 1 2 3 0	26 9 13 0 0 9	2 4 1 0 0	2 1 0 1 0 2	0 0 0 1 0	0 2 1 0 0 3	26 28 13 1
15 .0 11 12 .1	Storm Murphy Nathan Hoover Chevez Goodwin Michael Manning Jr. Ryan Larson Alex Michael	g	2-5 4-10 0-3 0-0 3-3 0-1	1-2 2-6 0-0 0-0 3-3 0-1	4-4 3-3 0-0 0-0 0-0 0-0	0 0 3 0 0	2 1 2 0 0	2 2 1 5 0 0	1 1 2 3 0 1	26 9 13 0 0 9	2 4 1 0 0 1	2 1 0 1 0 2 0	0 0 0 1 0 0	0 2 1 0 0 3	26 28 13 1 14
15 .0 .1 .1 .1 .2	Storm Murphy Nathan Hoover Chevez Goodwin Michael Manning Jr. Ryan Larson Alex Michael Drew Cottrell	g	2-5 4-10 0-3 0-0 3-3 0-1 0-0	1-2 2-6 0-0 0-0 3-3 0-1 0-0	4-4 3-3 0-0 0-0 0-0 0-0 0-0	0 0 3 0 0 0	2 1 2 0 0 1	2 1 5 0 0 1	1 1 2 3 0 1 0	26 9 13 0 0 9 0	2 4 1 0 0 1 0	2 1 0 1 0 2 0	0 0 0 1 0 0 0	0 2 1 0 0 3 0	26 28 13 1 14 1
.0 .0 .1 .1 .2 .4	Storm Murphy Nathan Hoover Chevez Goodwin Michael Manning Jr. Ryan Larson Alex Michael Drew Cottrell Trevor Stumpe	g	2-5 4-10 0-3 0-0 3-3 0-1 0-0 0-0	1-2 2-6 0-0 0-0 3-3 0-1 0-0 0-0	4-4 3-3 0-0 0-0 0-0 0-0 0-0 0-0	0 0 3 0 0 0	2 1 2 0 0 1 0 0	2 1 5 0 0 1 0	1 1 2 3 0 1 0 0	26 9 13 0 0 9 0	2 4 1 0 0 1 0 0	2 1 0 1 0 2 0 0	0 0 0 1 0 0 0	0 2 1 0 0 3 0 0	26 28 13 1 14 1 1
15 .0 .0 .1 .1 .2 .4 .5	Storm Murphy Nathan Hoover Chevez Goodwin Michael Manning Jr. Ryan Larson Alex Michael Drew Cottrell Trevor Stumpe Tray Hollowell	g	2-5 4-10 0-3 0-0 3-3 0-1 0-0	1-2 2-6 0-0 0-0 3-3 0-1 0-0	4-4 3-3 0-0 0-0 0-0 0-0 0-0	0 0 3 0 0 0	2 1 2 0 0 1	2 1 5 0 0 1 0 0 2	1 1 2 3 0 1 0	26 9 13 0 0 9 0	2 4 1 0 0 1 0	2 1 0 1 0 2 0	0 0 0 1 0 0 0	0 2 1 0 0 3 0	26 28 13 1 14 1
15 0 11 12 1 1 2 4 5	Storm Murphy Nathan Hoover Chevez Goodwin Michael Manning Jr. Ryan Larson Alex Michael Drew Cottrell Trevor Stumpe	g	2-5 4-10 0-3 0-0 3-3 0-1 0-0 0-0 1-2	1-2 2-6 0-0 0-0 3-3 0-1 0-0 0-0 1-1	4-4 3-3 0-0 0-0 0-0 0-0 0-0 0-0 0-0	0 0 3 0 0 0 0 0	2 1 2 0 0 1 0 0	2 1 5 0 0 1 0	1 1 2 3 0 1 0 0 0 2	26 9 13 0 0 9 0 0 0 3	2 4 1 0 0 1 0 0 0 1	2 1 0 1 0 2 0 0 0	0 0 0 1 0 0 0 0	0 2 1 0 0 3 0 0 0	26 28 13 1 14 1 1 1 1
15 0 11 12 1 1 2 4 5	Storm Murphy Nathan Hoover Chevez Goodwin Michael Manning Jr. Ryan Larson Alex Michael Drew Cottrell Trevor Stumpe Tray Hollowell Keve Aluma	g	2-5 4-10 0-3 0-0 3-3 0-1 0-0 0-0 1-2 2-5	1-2 2-6 0-0 0-0 3-3 0-1 0-0 0-0 1-1 0-0	4-4 3-3 0-0 0-0 0-0 0-0 0-0 0-0 0-0 0-0	0 0 3 0 0 0 0 0 0	2 1 2 0 0 1 0 0 1 5	2 1 5 0 0 1 0 2 10	1 1 2 3 0 1 0 0 0 0 2	26 9 13 0 0 9 0 0 0 3 4	2 4 1 0 0 1 0 0 1 0 0	2 1 0 1 0 2 0 0 0 0	0 0 0 1 0 0 0 0 0	0 2 1 0 0 3 0 0 0	26 28 13 1 14 1 1 1 1 11 23
05 10 01 02 11 12 14 15	Storm Murphy Nathan Hoover Chevez Goodwin Michael Manning Jr. Ryan Larson Alex Michael Drew Cottrell Trevor Stumpe Tray Hollowell Keve Aluma Donovan Theme-Love	g	2-5 4-10 0-3 0-0 3-3 0-1 0-0 0-0 1-2 2-5	1-2 2-6 0-0 0-0 3-3 0-1 0-0 0-0 1-1 0-0	4-4 3-3 0-0 0-0 0-0 0-0 0-0 0-0 0-0 0-0	0 0 3 0 0 0 0 0 1 5	2 1 2 0 0 1 0 0 1 5 2	2 1 5 0 0 1 0 2 10 2	1 1 2 3 0 1 0 0 0 2 0	26 9 13 0 0 9 0 0 0 3 4	2 4 1 0 0 1 0 0 1 2 2	2 1 0 1 0 2 0 0 0 0 0	0 0 0 1 0 0 0 0 0	0 2 1 0 0 3 0 0 0	26 28 13 1 14 1 1 1 1 1 11 23 11
BFG	Storm Murphy Nathan Hoover Chevez Goodwin Michael Manning Jr. Ryan Larson Alex Michael Drew Cottrell Trevor Stumpe Tray Hollowell Keve Aluma Donovan Theme-Love Team	9 g	2-5 4-10 0-3 0-0 3-3 0-1 0-0 0-0 1-2 2-5 0-3 27-59	1-2 2-6 0-0 0-0 3-3 0-1 0-0 0-0 1-1 0-0 0-3 14-27	4-4 3-3 0-0 0-0 0-0 0-0 0-0 0-0 0-0 0-2 0-0	0 0 3 0 0 0 0 0 0 1 5 0	2 1 2 0 0 1 0 0 1 5 2 0 20 20	2 2 1 5 0 0 1 0 0 2 10 2 0 32 32 5 5 5 7	1 1 2 3 0 1 0 0 0 2 0 1 1 15	26 9 13 0 0 9 0 0 0 3 4 0	2 4 1 0 0 1 0 0 1 2 2	2 1 0 1 0 2 0 0 0 0 0 0	0 0 0 1 0 0 0 0 0	0 2 1 0 0 3 0 0 0 1 0 1	26 28 13 1 14 1 1 1 1 1 11 23 11
05 10 01 02 11 12 14 15 21 24 31 FG FG ech	Storm Murphy Nathan Hoover Chevez Goodwin Michael Manning Jr. Ryan Larson Alex Michael Drew Cottrell Trevor Stumpe Tray Hollowell Keve Aluma Donovan Theme-Love Team Totals % 1st Half: 11-29 37.9% % 1st Half: 5-11 45.5%	g g g g g g s 2nc	2-5 4-10 0-0 3-3 0-1 0-0 0-0 1-2 2-5 0-3 27-59 d half: 16 d half: 9 d half: 3	1-2 2-6 0-0 0-0 3-3 0-1 0-0 0-0 1-1 0-0 0-3 14-27 5-30 53.3 16 56.3 3-6 50.0	4-4 3-3 0-0 0-0 0-0 0-0 0-0 0-0 0-0 0-2 0-0 12-17 3% Gar 3% Gar	0 0 0 3 0 0 0 0 0 0 1 5 0 0 1 1 1 1 1 1 1 1 1 1	2 1 2 0 0 1 0 0 1 5 2 0 20 7-59 4-27 2-17	2 2 1 5 0 0 1 1 0 0 2 10 2 0 32 0 45 7 70 0	1 1 2 3 0 1 0 0 0 2 0 1 1 15	26 9 13 0 0 9 0 0 0 3 4 0	2 4 1 0 0 1 0 0 1 2 2	2 1 0 1 0 2 0 0 0 0 0 0	0 0 0 1 0 0 0 0 0	0 2 1 0 0 3 0 0 0 1 0 1	26 28 13 1 14 1 1 1 1 1 1 1 23 11 200 Deadball
15 0 11 12 12 14 15 17 18 18 19 19 19 19 19 19 19 19 19 19 19 19 19	Storm Murphy Nathan Hoover Chevez Goodwin Michael Manning Jr. Ryan Larson Alex Michael Drew Cottrell Trevor Stumpe Tray Hollowell Keve Aluma Donovan Theme-Love Team Totals % 1st Half: 11-29 37.9% % 1st Half: 5-11 45.5% % 1st Half: 9-11 81.8% alist: Karl Hess,Billy Dunlap, nical fouls: UNC Greensborndance: 3400	g g g g g g s 2nc	2-5 4-10 0-3 0-0 3-3 0-1 0-0 0-0 1-2 2-5 0-3 27-59 d half: 16 d half: 9 d half: 3 Christian e. Wofforc	1-2 2-6 0-0 0-0 3-3 0-1 0-0 0-0 1-1 0-0 0-3 14-27 5-30 53.3 16 56.3 3-6 50.0	4-4 3-3 0-0 0-0 0-0 0-0 0-0 0-0 0-0 0-2 0-0 12-17 3% Gar 3% Gar	0 0 0 3 0 0 0 0 0 0 1 5 0 0 1 1 1 1 1 1 1 1 1 1	2 1 2 0 0 1 0 0 1 5 2 0 20 27-59 4-27 2-17	2 2 1 5 0 0 1 0 2 10 2 0 32 7 7 70	1 1 2 3 0 1 0 0 0 2 0 1 1 15 .8% .9% .6%	26 9 13 0 0 0 0 0 0 3 4 0 0	2 4 1 0 0 0 1 2 2 18	2 1 0 1 0 2 0 0 0 0 0 0 1 8	0 0 0 0 0 0 0 0 0 0 0 0 0 0 0 0 0 0 0	0 2 1 0 0 3 0 0 0 1 0 1 PR	26 28 13 1 14 1 1 1 1 1 1 1 1 23 11 200 Deadball ebounds 2,1
15 10 11 12 11 12 14 15 11 14 11 15 11 16 17 17 18 18 18 18 18 18 18 18 18 18 18 18 18	Storm Murphy Nathan Hoover Chevez Goodwin Michael Manning Jr. Ryan Larson Alex Michael Drew Cottrell Trevor Stumpe Tray Hollowell Keve Aluma Donovan Theme-Love Team Totals % 1st Half: 11-29 37.9% % 1st Half: 5-11 45.5% % 1st Half: 9-11 81.8% ials: Karl Heas, Billy Dunlap, mical fouls: UNC Greensbor 3-19 Men's Basketball. Rour	g g g g g g g g g g g g g g g g g g g	2-5 4-10 0-3 0-0 3-3 0-1 0-0 1-0 1-2 2-5 0-3 27-59 d half: 16 d half: 9 d half: 9 d half: 9 d half: 9 UNC Gree	1-2 2-6 0-0 0-0 3-3 0-1 0-0 0-0 1-1 0-0 0-3 14-27 5-30 5-33 5-16 56.3 6-50.0 d-None.	4-4 3-3 0-0 0-0 0-0 0-0 0-0 0-0 0-0 0-2 0-0 12-17 3% Gar 3% Gar	0 0 0 3 0 0 0 0 0 0 1 5 0 0 1 1 1 1 1 1 1 1 1 1	2 1 2 0 0 1 0 0 1 5 2 0 20 7-59 4-27 2-17	2 2 1 5 0 0 0 1 0 0 2 1 0 2 0 3 2 0 45 5 7 7 7 0 5 ts	1 1 2 3 0 1 0 0 0 0 2 0 1 1 15 .8% .9% .6%	26 9 13 0 0 0 0 0 0 3 4 0 0	2 4 1 0 0 0 1 2 2 18	2 1 0 1 0 2 0 0 0 0 0 0 1 8	0 0 0 0 0 0 0 0 0 0 0 3	0 2 1 0 0 3 0 0 0 1 1 0 1 R	26 28 13 1 14 1 1 1 1 1 1 1 23 11 200 Deadball

## Game 26 Wofford vs. VMI February 14, 2019

02/14/19 7:00 pm at														
VMI 84 • 7-18														
		Total	3-Ptr			oun								
## Player			FG-FGA		Off	Def '		PF	TP		TO		Stl	Min
15 Lewis,Myles	f	10-16	0-1	2-4	1	1	2	1	22	1	3	1	2	31
34 Stephens,Jake	С	1-3	0-2	0-2	0	6	6	5	2	2	2	0	0	23
2 Gilkeson,Garrett	g	1-2	0-1	0-0	1	0	1	4	2	3	1	0	2	29
3 Parham,Bubba	g	10-17	7-14	3-4	0	4	4	0	30	2	4	0	0	35
1 Patel,Sarju	g	6-10	1-3	1-1	1	3	4	0	14	0	1	0	1	23
5 Parham,Greg		4-6	1-2	0-0	1	2	3	1	9	3	1	0	0	23
12 Bond,Ta'Vonne		1-2	0-0	0-0	0	1	1	4	2	0	0	0	0	6
21 Arnold,Connor		0-2	0-1	0-0	0	1	1	1	0	1	1	0	0	4
24 Will Miller		0-0	0-0	0-0	0	0	0	3	0	1	0	0	0	10
25 Creammer,Tyler		1-1	0-0	1-2	1	3	4	1	3	1	1	0	0	16
Team					0	0	0							
Totals		34-59	9-24	7-13	5	21	26	20	84	14	14	1	5	200
Wofford 95 • 22-4, 14-0														
	,	Total	3_Dtr		Dah	oun	ic.							
,	,	Total FG-FGA	3-Ptr FG-FGA	FT-FTA		oun		PF	тр	Α	то	Blk	Stl	Min
** Player	f			FT-FTA			Tot	PF 0	TP 8	A 0	TO 0	Blk 1	Stl 0	Min 19
## Player 24 Keve Aluma		FG-FGA	FG-FGA		Off	Def '	Tot 2		8	0			0	19
** Player 24 Keve Aluma 25 Cameron Jackson	f	FG-FGA 3-5 3-7	FG-FGA 0-0	2-2	Off 1	Def	Γot 2 4	0	8 9		0	1		
Player 24 Keve Aluma 33 Cameron Jackson 34 Fletcher Magee	f	FG-FGA 3-5	FG-FGA 0-0 0-0	2-2 3-6	Off 1 0	Def 1 4	Tot 2	0	8	0	0	1	0	19 20
Player  Keve Aluma Cameron Jackson Fletcher Magee Storm Murphy	f f	FG-FGA 3-5 3-7 6-14	FG-FGA 0-0 0-0 5-11	2-2 3-6 1-1	Off 1 0 0	Def 1 4 3	Tot 2 4 3	0 4 3	8 9 18	0 1 1	0 1 2	1 1 0	0 2 0	19 20 30
Player  Keve Aluma Cameron Jackson Fletcher Magee Storm Murphy Nathan Hoover	f f g	3-5 3-7 6-14 7-10	FG-FGA 0-0 0-0 5-11 3-5	2-2 3-6 1-1 2-2	Off 1 0 0 0	Def 1 4 3 2 0	Tot 2 4 3 2	0 4 3 1	8 9 18 19	0 1 1 4	0 1 2 2	1 0 0	0 2 0	19 20 30 28
Player  24 Keve Aluma  33 Cameron Jackson  35 Fletcher Magee  35 Storm Murphy  10 Nathan Hoover  11 Chevez Goodwin	f f g	3-5 3-7 6-14 7-10 2-6	FG-FGA 0-0 0-0 5-11 3-5 1-4	2-2 3-6 1-1 2-2 4-5	Off 1 0 0 0 0	Def 1 4 3 2 0	Tot 2 4 3 2 0	0 4 3 1 3	8 9 18 19 9	0 1 1 4 2	0 1 2 2 1	1 0 0 0	0 2 0 0	19 20 30 28 25
Player  Keve Aluma  Cameron Jackson  Fletcher Magee  Storm Murphy  Nathan Hoover  Chevez Goodwin  Ryan Larson	f f g	FG-FGA 3-5 3-7 6-14 7-10 2-6 3-5	FG-FGA 0-0 0-0 5-11 3-5 1-4 0-0	2-2 3-6 1-1 2-2 4-5 0-1	Off 1 0 0 0 0 0 4	Def 1 4 3 2 0 6	Tot 2 4 3 2 0	0 4 3 1 3	8 9 18 19 9 6	0 1 1 4 2 0	0 1 2 2 1 0	1 0 0 0 0	0 2 0 0 1	19 20 30 28 25 15
Player  Keve Aluma Revention Jackson Fletcher Magee Storm Murphy Nathan Hoover Chevez Goodwin Ryan Larson Tevention Tevention	f f g	FG-FGA 3-5 3-7 6-14 7-10 2-6 3-5 2-3	FG-FGA 0-0 0-0 5-11 3-5 1-4 0-0 1-1	2-2 3-6 1-1 2-2 4-5 0-1 0-1	Off 1 0 0 0 0 4 0	Def 1 4 3 2 0 6	Tot 2 4 3 2 0 10	0 4 3 1 3 3 0	8 9 18 19 9 6 5	0 1 1 4 2 0 3	0 1 2 2 1 0 0	1 0 0 0 0	0 2 0 0 1 0	19 20 30 28 25 15
Player  Keve Aluma  Ameron Jackson  Fletcher Magee  Storm Murphy  Nathan Hoover  Chevez Goodwin  Ryan Larson  Trevor Stumpe  Tray Hollowell	f f g	FG-FGA 3-5 3-7 6-14 7-10 2-6 3-5 2-3 2-3	FG-FGA 0-0 0-0 5-11 3-5 1-4 0-0 1-1 1-1	2-2 3-6 1-1 2-2 4-5 0-1 0-1 1-2	0 0 0 0 0 4 0 0 0	Def 1 4 3 2 0 6 0	Tot 2 4 3 2 0 10 0	0 4 3 1 3 3 0 3	8 9 18 19 9 6 5 6	0 1 1 4 2 0 3 5	0 1 2 2 1 0 0	1 0 0 0 0 0	0 2 0 0 1 0 1	19 20 30 28 25 15 12 24
Player  Keve Aluma Cameron Jackson Flicther Magee Storm Murphy Nathan Hoover Chevez Goodwin Ryan Larson Tray Hollowell Tray Hollowell	f f g	FG-FGA 3-5 3-7 6-14 7-10 2-6 3-5 2-3 2-3 3-6	FG-FGA 0-0 0-0 5-11 3-5 1-4 0-0 1-1 1-1 3-5	2-2 3-6 1-1 2-2 4-5 0-1 0-1 1-2 0-0	0 0 0 0 4 0 0 0 0 0	Def 1 4 3 2 0 6 0 1 4	Tot 2 4 3 2 0 10 0 1 4	0 4 3 1 3 3 0 3 0	8 9 18 19 9 6 5 6	0 1 1 4 2 0 3 5	0 1 2 2 1 0 0 2 1	1 0 0 0 0 0 0	0 2 0 0 1 0 1 1	19 20 30 28 25 15 12 24 15
Player  Keve Aluma  Cameron Jackson  Fletcher Magee  Storm Murphy  Nathan Hoover  Ryan Larson  Trevor Stumpe  Tray Hollowell  Donovan Theme-Love	f f g	FG-FGA 3-5 3-7 6-14 7-10 2-6 3-5 2-3 2-3 3-6	FG-FGA 0-0 0-0 5-11 3-5 1-4 0-0 1-1 1-1 3-5	2-2 3-6 1-1 2-2 4-5 0-1 0-1 1-2 0-0	Off 1 0 0 0 0 4 0 0 0	Def 1 4 3 2 0 6 0 1 4 2 0	Tot 2 4 3 2 0 10 0 1 4 2	0 4 3 1 3 3 0 3 0	8 9 18 19 9 6 5 6	0 1 1 4 2 0 3 5 0 1	0 1 2 2 1 0 0 2 1 2	1 0 0 0 0 0 0	0 2 0 0 1 0 1 1	19 20 30 28 25 15 12 24 15
## Player  Keve Aluma  Cameron Jackson  Fletcher Magee  Chevez Goodwin  Ryan Larson  Trevor Stumpe  Tray Hollowell  Donovan Theme-Love  Team  Totals  FG % 1st Half: 18-34 52.9%	f f f g g g g	FG-FGA 3-5 3-7 6-14 7-10 2-6 3-5 2-3 3-6 1-2 32-61 d half: 14 d half: 6-6	FG-FGA 0-0 0-0 5-11 3-5 1-4 0-0 1-1 1-1 3-5 1-2 15-29	2-2 3-6 1-1 2-2 4-5 0-1 0-1 1-2 0-0 3-3	Off 1 0 0 0 0 4 0 0 0 0 1	Def 1 4 3 2 0 6 0 1 4 2 0 23 22-61 5-29	Tot 2 4 3 2 0 10 0 1 4 2 1 29 52 51	0 4 3 1 3 0 3 0 0 17	8 9 18 19 9 6 5 6 9	0 1 1 4 2 0 3 5 0 1	0 1 2 2 1 0 0 2 1 2	1 0 0 0 0 0 0 0	0 2 0 0 1 1 0 1	19 20 30 28 25 15 12 24 15
## Player  24 Keve Aluma  33 Cameron Jackson  5 Fletcher Magee  5 Storm Murphy  10 Nathan Hoover  10 Chevez Goodwin  11 Ryan Larson  15 Trevor Stumpe  21 Tray Hollowell  31 Donovan Theme-Love  Team  Totals  FG % 1st Half: 18-34 52.9%  376 % 1st Half: 9-17 52.9%	f f g g g g	FG-FGA 3-5 3-7 6-14 7-10 2-6 3-5 2-3 3-6 1-2 32-61 d half: 14 d half: 6-6 d half: 8-6 n,Jose Caone.	FG-FGA 0-0 0-0 5-11 3-5 1-4 0-0 1-1 1-1 3-5 1-2 15-29 1-27 51.9 1-17 2.7	2-2 3-6 1-1 2-2 4-5 0-1 0-1 1-2 0-0 3-3 16-23 9% Gan	Off 1 0 0 0 0 4 0 0 0 0 1 6	Def 1 4 3 2 0 6 0 1 4 2 0 23 22-61 5-29	Tot 2 4 3 2 0 10 0 1 4 2 1 29 52 51	0 4 3 1 3 0 3 0 0 17	8 9 18 19 9 6 5 6 9	0 1 1 4 2 0 3 5 0 1	0 1 2 2 1 0 0 2 1 2	1 0 0 0 0 0 0 0	0 2 0 0 1 1 0 1	19 20 30 28 25 15 12 24 15 12
## Player  24 Keve Aluma 33 Cameron Jackson 35 Fletcher Magee 55 Storm Murphy 10 Nathan Hoover 11 Ryan Larson 15 Trevor Stumpe 21 Tray Hollowell 21 Tray Hollowell 21 Donovan Theme-Love Team Totals 75 % 1st Half: 18-34 52.9% 3FG % 1st Half: 9-17 52.9% FT % 1st Half: 9-17 52.9% FT % 1st Half: 9-17 66.7%  Officials: James Smith, Joey Rich Fichicial fouls: VMI-None. Woffi	f f g g g g 2no 2no 2no 2no 2no 2no 4. O. 1st	FG-FGA 3-5 3-7 6-14 7-10 2-6 3-5 2-3 2-3 3-6 1-2 32-61 d half: 14 d half: 6-6 d half: 6-8 m, Jose Caone.	FG-FGA 0-0 0-0 5-11 3-5 1-4 0-0 1-1 1-1 3-5 1-2 15-29 1-7 51.9 1-1 72.7 rrion	2-2 3-6 1-1 2-2 4-5 0-1 0-1 1-2 0-0 3-3 16-23 9% Gan	Off 1 0 0 0 0 4 0 0 0 0 1 6	Def 1 4 3 2 0 6 0 1 4 2 0 23 2-61 5-29 6-23	70t 2 4 3 2 0 10 0 1 4 2 1 29 52 51 69	0 4 3 1 3 3 0 0 0 17 17 55% 66%	8 9 18 19 9 6 5 6 9 6 95	0 1 1 4 2 0 3 5 0 1	0 1 2 2 1 0 0 2 1 2 1 1 12	1 1 0 0 0 0 0 0 0 0 0 0	0 2 0 0 1 1 0 1 1 1 6 R	19 20 30 28 25 15 12 24 15 12 200 Deadball ebounds 6,1
## Player  24 Keve Aluma 33 Cameron Jackson 35 Fletcher Magee 55 Storm Murphy 10 Nathan Hoover 11 Ryan Larson 15 Trevor Stumpe 11 Tray Hollowell 10 Donovan Theme-Love 17 Teay Hollowell 11 Donovan Theme-Love 18 Wist Half: 18-34 52.9% 18 G % 1st Half: 9-17 52.9% 19 St Half: 18-36 56.7% 19 St Half: 18-12 66.7% 19 St Half: 18-14 67.8% 19 St Half: 18-14 18-14 18-14 18-14 18-15 18-	f f f g g g g 2nc 2nc 2nc 2nc 4t d: 0.	FG-FGA 3-5 3-7 6-14 7-10 2-6 3-5 2-3 2-3 3-6 1-2 32-61 d half: 14 d half: 6 d half: 8 n, Jose Ca one.  VMI vs W.	FG-FGA 0-0 0-0 5-11 3-5 1-4 0-0 1-1 1-1 3-5 1-2 15-29 1-27 51.9 1-17 2.7 17 17 17 17 17 17 17 17 17 17 17 17 17	2-2 3-6 1-1 2-2 4-5 0-1 0-1 1-2 0-0 3-3 16-23 9% Gan	Off 1 0 0 0 0 4 0 0 0 0 1 6	Def 1 4 3 2 0 6 0 1 4 2 0 23 22-61 5-29	70t 2 4 3 2 0 10 0 1 4 2 1 29 52 51 69	0 4 3 1 3 3 0 3 0 0 0	8 9 18 19 9 6 5 6 9 6 9 5	0 1 1 4 2 0 3 5 0 1	0 1 2 2 1 0 0 2 1 2 1 1 2 1	1 1 0 0 0 0 0 0 0 0 0 0 2	0 2 0 0 1 1 0 1 1 1 6 R	19 20 30 28 25 15 12 24 15 12

## Game 28 Wofford at Furman February 23, 2019

Wofford vs Furman 02/23/19 4:00pm at Gi	een	ville, S.	C. ( I IIII		кгеп									
Wofford 72 • 24-4, 16-	0 60	Can	•			•								
Wolloid 72 • 24-4, 10-	0 30	Total	3-Ptr		Reb	oound	s							
## Player		FG-FGA	FG-FGA	FT-FTA	Off	Def T	ot	PF	TP	Α	TO	Blk	Stl	Min
24 Keve Aluma	f	4-5	0-0	3-4	4	3	7	2	11	2	1	3	1	30
33 Cameron Jackson	f	7-9	0-0	4-4	2	7	9	2	18	4	3	0	2	28
3 Fletcher Magee	g	9-18	5-13	0-0	0	4	4	3	23	3	1	0	0	31
5 Storm Murphy	g	2-5	1-3	0-0	0	0	0	0	5	3	0	0	1	29
10 Nathan Hoover	g	2-5	2-5	0-0	1	3	4	1	6	1	0	0	0	30
1 Chevez Goodwin		2-6	0-0	0-0	2	2	4	1	4	0	0	0	0	11
11 Ryan Larson		0-3	0-2	0-0	0	0	0	1	0	0	1	0	1	11
21 Tray Hollowell		0-3	0-3	0-0	0	0	0	0	0	0	0	0	0	10
31 Donovan Theme-Love		1-3	1-3	0-0	0	0	0	1	3	0	0	0	0	9
50 Matt Pegram		1-3	0-1	0-0	0	2	2	4	2	0	0	2	0	11
Team		00.00	0.00		0	3	3				2	_	_	
Totals		28-60	9-30	7-8	9	24 3	33  :	15	/2	13	8	5	5	200
3FG % 1st Half: 5-19 26.3% FT % 1st Half: 0-1 0.0%		i half: 4- i half: 7				9-30 7-8	30.0 87.5						R	ebounds 0
			-7 100	J.U Gan	ne:	/-8	87.5	5%						Ü
Furman 64 • 22-6, 11-5	5 So	Con		J.U Gan				5%						ŭ
,	5 So	Con Total	3-Ptr		Reb	oound	s		то	^	TO	עום	CHI	Min
** Player		Total FG-FGA	3-Ptr FG-FGA	FT-FTA	Reb Off	ound Def T	s	PF	TP		TO 0		Stl	_
## Player D2 Jalen Williams	f	Total FG-FGA 0-0	3-Ptr FG-FGA 0-0	FT-FTA	Reb Off	oound Def T	s ot	PF 0	0	0	0	0	0	1
## Player D2 Jalen Williams D3 Matt Rafferty	f	Total FG-FGA 0-0 9-17	3-Ptr FG-FGA	FT-FTA 0-0 5-8	Reb Off 0	Def T	s ot 0 7	PF 0 1	0 24	0	0	0	0	1 38
Jalen Williams Matt Rafferty Andrew Brown	f f g	Total FG-FGA 0-0	3-Ptr FG-FGA 0-0 1-2	FT-FTA	Reb Off	oound Def T	s ot	PF 0	0	0	0	0	0	1
Player Discrete Player Discret	f f g	Total FG-FGA 0-0 9-17 0-2	3-Ptr FG-FGA 0-0 1-2 0-1	FT-FTA 0-0 5-8 0-0	Ret Off 0 1	Def T 0 6	s ot 0 7	PF 0 1	0 24 0	0 2 1	0 1 2	0 2 0	0 2 0	1 38 23
Player Diagram Villiams Andrew Brown Alex Hunter	f f g	Total FG-FGA 0-0 9-17 0-2 2-4	3-Ptr FG-FGA 0-0 1-2 0-1 1-3	FT-FTA 0-0 5-8 0-0 0-0	Ret Off 0 1 1	Def T 0 6 2	s ot 0 7 3	PF 0 1 1	0 24 0 5	0 2 1 3	0 1 2 0	0 2 0 0	0 2 0 0	1 38 23 36
Player 2 Jalen Williams 32 Matt Rafferty 05 Andrew Brown 10 Alex Hunter 13 Brady Schuck 10 Tre Clark	f f g	Total FG-FGA 0-0 9-17 0-2 2-4 0-0	3-Ptr FG-FGA 0-0 1-2 0-1 1-3 0-0	FT-FTA 0-0 5-8 0-0 0-0 0-0	Reb Off 0 1 1 1 0	0 6 2 2	ot 0 7 3 3 0	PF 0 1 1 0	0 24 0 5	0 2 1 3 0	0 1 2 0 0	0 2 0 0	0 2 0 0	1 38 23 36 1
Player Description Player Description Player Description Description Player Description Description Player Description Descrip	f f g	Total FG-FGA 0-0 9-17 0-2 2-4 0-0 0-0	3-Ptr FG-FGA 0-0 1-2 0-1 1-3 0-0 0-0	FT-FTA 0-0 5-8 0-0 0-0 0-0	Ret Off 0 1 1 1 0 0	0 6 2 2 0 0	s ot 0 7 3 3 0	PF 0 1 1 0 1	0 24 0 5 0	0 2 1 3 0	0 1 2 0 0	0 2 0 0 0	0 2 0 0 0	1 38 23 36 1 2
Player  22 Jalen Williams  32 Matt Rafferty  35 Andrew Brown  36 Alex Hunter  37 Brady Schuck  38 Tre Clark  30 Mike Bothwell  40 Noah Gurley	f f g	Total FG-FGA 0-0 9-17 0-2 2-4 0-0 0-0 0-2	3-Ptr FG-FGA 0-0 1-2 0-1 1-3 0-0 0-0	FT-FTA 0-0 5-8 0-0 0-0 0-0 0-0 0-0	Ret Off 0 1 1 1 0 0	0 6 2 2 0 0 1	s ot 0 7 3 3 0 0	PF 0 1 1 0 1 0 0 0	0 24 0 5 0 0	0 2 1 3 0 0	0 1 2 0 0 0	0 2 0 0 0 0	0 2 0 0 0 0	1 38 23 36 1 2
Player  22 Jalen Williams  23 Matt Rafferty  25 Andrew Brown  26 Andrew Brown  27 Alex Hunter  28 Tardy Schuck  29 Tre Clark  20 Mike Bothwell  20 Jalen Slawson	f f g	Total FG-FGA 0-0 9-17 0-2 2-4 0-0 0-0 0-2 2-7	3-Ptr FG-FGA 0-0 1-2 0-1 1-3 0-0 0-0 0-0	FT-FTA 0-0 5-8 0-0 0-0 0-0 0-0 1-2	Ret Off 0 1 1 1 0 0 0	Def T 0 6 2 2 0 0 1 0 0	s 0 7 3 3 0 0 1 1 1 7	PF 0 1 1 0 1 0 0 4	0 24 0 5 0 0 0	0 2 1 3 0 0 0	0 1 2 0 0 0 0	0 2 0 0 0 0 0	0 2 0 0 0 0	1 38 23 36 1 2 4
Player  22 Jalen Williams  23 Matt Rafferty  25 Andrew Brown  26 Alex Hunter  27 Brady Schuck  28 Ter Clark  29 Mike Bothwell  20 Noah Gurley  20 Jalen Slawson  23 Jordan Lyons  35 Clay Mounce	f f g	Total FG-FGA 0-0 9-17 0-2 2-4 0-0 0-0 0-2 2-7 1-2	3-Ptr FG-FGA 0-0 1-2 0-1 1-3 0-0 0-0 0-0 0-3 0-1	FT-FTA 0-0 5-8 0-0 0-0 0-0 0-0 0-0 1-2 0-0	Ret Off 0 1 1 1 0 0 0 1 1 1 1 0	Def T 0 6 2 2 0 0 1 0 6 5	s ot 0 7 3 3 0 0 1 1 1 7 5	PF 0 1 1 0 1 0 0 4 3	0 24 0 5 0 0 0 5	0 2 1 3 0 0 0	0 1 2 0 0 0 0 0 1 0 3	0 2 0 0 0 0 0 0	0 2 0 0 0 0 0	1 38 23 36 1 2 4 22 10
Player  2 Jalen Williams  32 Matt Rafferty  5 Andrew Brown  10 Alex Hunter  13 Brady Schuck  60 Tre Clark  70 Mike Bothwell  14 Noah Gurley  15 Jordan Lyons	f f g	Total FG-FGA 0-0 9-17 0-2 2-4 0-0 0-0 0-2 2-7 1-2 6-11	3-Ptr FG-FGA 0-0 1-2 0-1 1-3 0-0 0-0 0-0 0-3 0-1 2-6	FT-FTA 0-0 5-8 0-0 0-0 0-0 0-0 1-2 0-0 2-2	Ret Off 0 1 1 1 0 0 0 1 1 1	Def T 0 6 2 2 0 0 1 0 0	s 0 7 3 3 0 0 1 1 1 7	PF 0 1 1 0 1 0 0 4 3 1	0 24 0 5 0 0 0 5 2 16	0 2 1 3 0 0 0 0	0 1 2 0 0 0 0 1 0 3	0 2 0 0 0 0 0 0	0 2 0 0 0 0 0 0	1 38 23 36 1 2 4 22 10 33
Player  2 Jalen Williams  32 Matt Rafferty  5 Andrew Brown  10 Alex Hunter  13 Brady Schuck  60 Tre Clark  70 Mike Bothwell  14 Noah Gurley  15 Jordan Lyons	f f f g g g g g g g g g g g g g g g g g	Total FG-FGA 0-0 9-17 0-2 2-4 0-0 0-2 2-7 1-2 6-11 4-7 24-52 d half: 14 d half: 5-3 d half: 3 n, James	3-Ptr FG-FGA 0-0 1-2 0-1 1-3 0-0 0-0 0-0 0-3 0-1 2-6 2-3 6-19 -27 51.9 11 45.5 -4 75.0	FT-FTA 0-0 5-8 0-0 0-0 0-0 0-0 0-0 1-2 2-2 2-2 10-14 9% Gan	Reb Off 0 1 1 1 0 0 0 1 1 1 1 0 0 6	Dound: Def T 0 6 2 2 0 0 1 0 6 5 2 24 3	s (ot 0 7 3 3 3 0 0 1 1 1 1 7 5 2 3 3 3 3 3 3 3 3 3 3 3 3 3 3 3 3 3 3	PF 0 1 1 0 0 1 0 0 4 3 1 1 1 1 1 2 2 2 % 6 5 %	0 24 0 5 0 0 0 5 2 16	0 2 1 3 0 0 0 0 0 2 2	0 1 2 0 0 0 0 1 0 3	0 2 0 0 0 0 0 0	0 2 0 0 0 0 0 0 0 1 0	1 38 23 36 1 2 4 22 10 33 30
## Player    22	f f f g g g g g g g g g g g g g g g g g	Total FG-FGA 0-0 9-17 0-2 2-4 0-0 0-0 0-2 2-7 1-2 6-11 4-7 24-52 i half: 14 i half: 3 n, James n-None.	3-Ptr FG-FGA 0-0 1-2 0-1 1-3 0-0 0-0 0-0 0-3 0-1 2-6 2-3 6-19 -27 51.9 11 45.5 -4 75.0 Smith	FT-FTA 0-0 5-8 0-0 0-0 0-0 0-0 0-0 1-2 2-2 2-2 10-14 9% Gan	Reb Off 0 1 1 1 0 0 0 1 1 1 1 0 0 6	Dound: Def T 0 6 2 0 0 1 0 6 5 2 24 3 44-52 6-19	s s ot 0 7 3 3 0 0 1 1 1 7 5 2 30 31.6 71.4	PF 0 1 1 0 1 0 0 4 3 1 1 1 1 1 2 2 % 6 % 4 %	0 24 0 5 0 0 0 5 2 16 12	0 2 1 3 0 0 0 0 0 0 2 2	0 1 2 0 0 0 0 0 1 0 3 0 1 8	0 2 0 0 0 0 0 0 0 0 0 2	0 2 0 0 0 0 0 0 0 1 0 St Reak	1 38 23 36 1 2 4 22 10 33 30 200

## Game 29 Wofford at Chattanooga February 28, 2019

#### Official Basketball Box Score -- Game Totals -- Final Statistics Wofford vs Chattanooga 02/28/19 7:00 pm at McKenzie Arena - Chattanooga, Tenn. Wofford 80 • 25-4, 17-0 SoCon , TO Blk Stl ) 1 0 1 2 1 2 2 2 2 2 0 0 1 3 0 0 0 0 2 1 0 2 0 1 0 0 0 0 0 0 0 0 0 0 0 0 0 0 0 0 0 0 1 0 | Total | 3-Ptr | Rebounds | FG-FGA | F Total Player Keve Aluma f Cameron Jackson f Fletcher Magee Storm Murphy Nathan Hoover Nathan Hoover Chevez Goodwin Michael Manning Jr. Ryan Larson Alex Michael Drew Cottrell Trevor Stumpe Tray Hollowell Donovan Theme-Love Matt Pegram 13 3 23 1 0 0 0 1 2 1 1 3 14 13 15 Matt Pegram Team Totals 2 0 2 27-58 11-25 15-21 11 25 36 13 80 17 8 200 FG % 1st Half: 15-25 60.0% 2nd half: 12-33 36.4% Game: 27-58 46.6% 3FG % 1st Half: 5-11 45.5% 2nd half: 6-14 42.9% Game: 11-25 44.0% FT % 1st Half: 6-7 85.7% 2nd half: 9-14 64.3% Game: 15-21 71.4% | T-10SoCon | Total | 3-Ptr | Rebounds | Total | 3-Ptr | FG-FGA | FG-FGA | FT-FTA | Off Def Tot | Total | Tota Chattanooga 54 • 12-18, 7-10SoCon A TO Blk Stl 1 2 1 0 0 0 0 0 0 2 3 1 0 0 2 3 1 0 0 2 0 0 0 0 0 1 6 0 0 1 0 0 0 0 2 0 0 Player Ramon Vila PF 4 1 4 0 1 1 0 2 2 2 3 10 2 6 2 10 0 4 16 4 15 Ramon Vila f 22 Keigan Kerby f Keigan Kerby f Jonathan Scott g Jerry Johnson g David Jean-Baptiste Caldwell, A.J. Maurice Commander Donovann Toatley Brown, Justin Thomas Smallwood Team 20 24 8 19 24 25 14 4 200 FG % 1st Half: 14-30 46.7% 2nd half: 8-27 29.6% 3FG % 1st Half: 3-13 23.1% 2nd half: 1-13 7.7% FT % 1st Half: 0-0 0.0% 2nd half: 6-8 75.0% Officials: Glenn Tuitt, Vladimir Voyard-Tadal, Brent Hampton Technical fouls: Wofford-None. Chattanooga-None. Attendance: 2909 Off 2nd Fast T/O Chance Break Bench 13 12 13 24 9 12 8 24 Score by periods Wofford Chattanooga Last FG - WOF 2nd-03:07, UTC 2nd-00:07. Largest lead - WOF by 32 2nd-03:07, UTC by 3 1st-15:16. WOF led for 36:12. UTC led for 01:52. Game was tied for 01:56

## Game31 Wofford vs. VMI (SoCon Tournament) March 9, 2019

	/09/19 12:00 PM at /		•					٠.,							
VM	II 72 • 11-22,4-14 Sc	Con	Total	3-Ptr		Dak	oound	da							
	Discour			FG-FGA					PF	TP		то.	Blk	اب	Min
0.0	Player														Min
15	Lewis, Myles	f	3-6	0-0	0-0	0	3	3	1	6	1	4	0	1	22
34		С	1-4	1-3	0-0	0	1	1	2	3	1	1	0	0	15
02		g	4-9	1-2	2-3	1	3	4	2	11	1	2	0	1	33
03	Parham,Bubba	g	8-20	4-14	2-3	1	5	6	0	22	4	0	0	2	32
31	Patel,Sarju	g	3-7	1-3 0-0	0-2 0-0	1	1	2	0	7	0	0	0	1	32
01			0-1 4-9	1-5	0-0	0	3	3	0	9	0	1	0		2
05	Parham, Greg			0-0	2-2	1	0	1	0	2	0	0	0	0	25
12	Bond,Ta'Vonne		0-0 0-1	0-0	2-2	0	1	1	1	2	0	1	0	0	5
21 24	Arnold,Connor Will Miller		1-1	0-0	0-0	0	3	3	3	2	0	1	0	0	14
24 25			4-8	0-0	0-0	0	3	3	3	8	0	0	0	0	18
25	Creammer,Tyler		4-0	0-2	0-0	2	2	4	٥	٥	U	U	U	ال	10
	Team Totals		28-66	8-29	8-12	6	25	31	13	72	11	10	0	6	200
	TOLAIS		20-00	0-29	0-12	0	25	21	13	/2	11	10	U	ol	200
W	offord 99 • 27-4, 18-6	) So	Con Total	3-Ptr		Reb	ounc	ds							
	Player		FG-FGA	FG-FGA	FT-FTA	Off	Def "	Tot	PF	TP	Α	то	Blk	StI	Min
24	Keve Aluma	f	5-6	0-0	2-2	1	4	5	2	12	2	3	3	1	22
33	Cameron Jackson	f													
				0-0	3-6	2	6	8	3						17
03	Fletcher Magee		4-7 4-11	0-0 2-8	3-6 1-2	2	6	8	3	11	2	1	1	0	17 25
03	Fletcher Magee Storm Murphy	g	4-7 4-11 4-7		3-6 1-2 0-0		6 3 3	3	3 1 1			1		0	17 25 25
		g g	4-11	2-8	1-2	0	3	3	1	11 11	2	1	1	0	25
03 05	Storm Murphy	g	4-11 4-7	2-8 3-5	1-2 0-0	0	3	3	1	11 11 11	2 3 4	1 1 0	0 0	0	25 25
03 05 10	Storm Murphy Nathan Hoover	g g	4-11 4-7 6-11	2-8 3-5 4-7	1-2 0-0 1-1	0 0 0 4 0	3 3 3 1 0	3 3 5 0	1 1 1 1 0	11 11 11 17 14 2	2 3 4 0 0	1 1 0 0	1 0 0 0 1	0 0 0 1 0	25 25 25 19 3
03 05 10 01	Storm Murphy Nathan Hoover Chevez Goodwin	g g	4-11 4-7 6-11 7-8	2-8 3-5 4-7 0-0	1-2 0-0 1-1 0-1	0 0 0 4	3 3 3	3 3 5 0 3	1 1 1	11 11 11 17 14 2	2 3 4 0	1 1 0 0	1 0 0 0 1 0	0 0 0 1	25 25 25 19 3 13
03 05 10 01 02	Storm Murphy Nathan Hoover Chevez Goodwin Michael Manning Jr. Ryan Larson Michael,Alex	g g	4-11 4-7 6-11 7-8 1-2 0-2 0-0	2-8 3-5 4-7 0-0 0-0 0-2 0-0	1-2 0-0 1-1 0-1 0-0 0-0	0 0 0 4 0 0	3 3 1 0 3	3 3 5 0 3 2	1 1 1 0 0	11 11 11 17 14 2 0	2 3 4 0 0 0 3 1	1 1 0 0 0 0 1	1 0 0 0 1 0 0	0 0 0 1 0 0 1	25 25 25 19 3 13
03 05 10 01 02 11 12	Storm Murphy Nathan Hoover Chevez Goodwin Michael Manning Jr. Ryan Larson Michael,Alex Cottrell,Drew	g g	4-11 4-7 6-11 7-8 1-2 0-2 0-0 0-2	2-8 3-5 4-7 0-0 0-0 0-2 0-0 0-2	1-2 0-0 1-1 0-1 0-0 0-0 0-0	0 0 0 4 0 0 1	3 3 1 0 3 1	3 3 5 0 3 2	1 1 1 0 0 1 1	11 11 11 17 14 2 0 0	2 3 4 0 0 0 3 1	1 1 0 0 0 0 0 1 0	1 0 0 0 1 0 0 0	0 0 0 1 0 0 1 0	25 25 25 19 3 13 2
03 05 10 01 02 11 12 14 15	Storm Murphy Nathan Hoover Chevez Goodwin Michael Manning Jr. Ryan Larson Michael, Alex Cottrell, Drew Stumpe, Trevor	g g	4-11 4-7 6-11 7-8 1-2 0-2 0-0 0-2 3-4	2-8 3-5 4-7 0-0 0-0 0-2 0-0 0-2 0-1	1-2 0-0 1-1 0-1 0-0 0-0 0-0 0-0	0 0 0 4 0 0 1	3 3 3 1 0 3 1 0 0	3 3 5 0 3 2 0 1	1 1 1 1 0 0 1 1 1 3	11 11 11 17 14 2 0 0 0 6	2 3 4 0 0 0 3 1 0	1 1 0 0 0 0 0 1 0 0	1 0 0 0 1 0 0 0 0	0 0 0 1 0 0 1 0 0	25 25 25 19 3 13 2 2
03 05 10 01 02 11 12 14 15	Storm Murphy Nathan Hoover Chevez Goodwin Michael Manning Jr. Ryan Larson Michael,Alex Cottrell,Drew Stumpe,Trevor Tray Hollowell	g g	4-11 4-7 6-11 7-8 1-2 0-2 0-0 0-2 3-4 3-4	2-8 3-5 4-7 0-0 0-0 0-2 0-0 0-2 0-1 2-2	1-2 0-0 1-1 0-1 0-0 0-0 0-0 0-0 0-0 0-0	0 0 0 4 0 0 1 0	3 3 3 1 0 3 1 0 0 0	3 3 5 0 3 2 0 1	1 1 1 1 0 0 1 1 1 3	11 11 11 17 14 2 0 0 0 6 8	2 3 4 0 0 0 3 1 0 1 3	1 1 0 0 0 0 0 1 0 0 0	1 0 0 0 1 0 0 0 0 0	0 0 0 1 0 0 1 0 0 0	25 25 25 19 3 13 2 2 10
03 05 10 01 02 11 12 14 15 21	Storm Murphy Nathan Hoover Chevez Goodwin Michael Manning Jr. Ryan Larson Michael, Alex Cottrell, Drew Stumpe, Trevor Tray Hollowell Donovan Theme-Love	g g	4-11 4-7 6-11 7-8 1-2 0-2 0-0 0-2 3-4 3-4 2-5	2-8 3-5 4-7 0-0 0-0 0-2 0-0 0-2 0-1 2-2 1-3	1-2 0-0 1-1 0-1 0-0 0-0 0-0 0-0 0-0 0-0	0 0 0 4 0 0 1 0 1	3 3 1 0 3 1 0 0 0 0 5	3 3 5 0 3 2 0 1 0 5	1 1 1 1 0 0 0 1 1 1 3 0	11 11 11 17 14 2 0 0 0 6 8 5	2 3 4 0 0 0 3 1 0 1 3 0	1 0 0 0 0 1 0 0 0 0 0 3	1 0 0 0 1 0 0 0 0 0 0	0 0 0 1 0 0 1 0 0 0 2	25 25 25 19 3 13 2 2 10 13 15
03 05 10 01 02 11 12 14 15 21	Storm Murphy Nathan Hoover Chevez Goodwin Michael Manning Jr. Ryan Larson Michael,Alex Cottrell,Drew Stumpe,Trevor Tray Hollowell Donovan Theme-Love Matt Pegram	g g	4-11 4-7 6-11 7-8 1-2 0-2 0-0 0-2 3-4 3-4	2-8 3-5 4-7 0-0 0-0 0-2 0-0 0-2 0-1 2-2	1-2 0-0 1-1 0-1 0-0 0-0 0-0 0-0 0-0 0-0	0 0 0 4 0 0 1 0 1 0 0	3 3 1 0 3 1 0 0 0 5 4	3 3 5 0 3 2 0 1 0 5 4	1 1 1 1 0 0 1 1 1 3	11 11 11 17 14 2 0 0 0 6 8	2 3 4 0 0 0 3 1 0 1 3	1 0 0 0 0 1 0 0 0 0 0 3 1	1 0 0 0 1 0 0 0 0 0	0 0 0 1 0 0 1 0 0 0	25 25 25 19 3 13 2 2 10
03 05 10 01 02 11 12 14 15	Storm Murphy Nathan Hoover Chevez Goodwin Michael Manning Jr. Ryan Larson Michael, Alex Cottrell, Drew Stumpe, Trevor Tray Hollowell Donovan Theme-Love Matt Pegram Team	g g	4-11 4-7 6-11 7-8 1-2 0-2 0-0 0-2 3-4 3-4 2-5 1-2	2-8 3-5 4-7 0-0 0-0 0-2 0-0 0-2 0-1 2-2 1-3 0-1	1-2 0-0 1-1 0-1 0-0 0-0 0-0 0-0 0-0 0-0 0-0	0 0 0 4 0 0 1 0 1 0 0 1	3 3 1 0 3 1 0 0 0 5 4 1	3 3 5 0 3 2 0 1 0 5 4 2	1 1 1 1 0 0 1 1 3 0 1 1	11 11 11 17 14 2 0 0 0 6 8 5 2	2 3 4 0 0 0 3 1 0 1 3 0	1 0 0 0 0 0 1 0 0 0 0 0 3 1 1	1 0 0 0 1 0 0 0 0 0 0 0 0	0 0 0 1 0 0 0 0 0 0 2 1	25 25 25 19 3 13 2 2 10 13 15 9
03 05 10 01 02 11 12 14 15 21 31 50	Storm Murphy Nathan Hoover Chevez Goodwin Michael Manning Jr. Ryan Larson Michael, Alex Cottrell, Drew Stumpe, Trevor Tray Hollowell Donovan Theme-Love Matt Pegram Team Totals	g g g	4-11 4-7 6-11 7-8 1-2 0-2 0-0 0-2 3-4 3-4 2-5 1-2	2-8 3-5 4-7 0-0 0-2 0-0 0-2 0-1 2-2 1-3 0-1	1-2 0-0 1-1 0-1 0-0 0-0 0-0 0-0 0-0 0-0 0-0	0 0 0 4 0 0 1 0 0 1 0 0 1	3 3 1 0 3 1 0 0 0 5 4 1 3	3 3 5 0 3 2 0 1 0 5 4 2	1 1 1 0 0 1 1 3 0 1 1 1	11 11 11 17 14 2 0 0 0 6 8 5	2 3 4 0 0 0 3 1 0 1 3 0	1 0 0 0 0 1 0 0 0 0 0 3 1	1 0 0 0 1 0 0 0 0 0 0	0 0 0 1 0 0 0 1 0 0 0 2 1	25 25 25 19 3 13 2 2 10 13 15 9
03 05 10 01 02 11 12 14 15 21 31 50	Storm Murphy Nathan Hoover Chevez Goodwin Michael Manning Jr. Ryan Larson Michael, Alex Cottrell, Drew Stumpe, Trevor Tray Hollowell Donovan Theme-Love Matt Pegram Team	9 9 9 2no 2no	4-11 4-7 6-11 7-8 1-2 0-2 0-0 0-2 3-4 3-4 2-5 1-2 40-71 I half: 21 I half: 6	2-8 3-5 4-7 0-0 0-2 0-0 0-2 0-1 2-2 1-3 0-1	1-2 0-0 1-1 0-1 0-0 0-0 0-0 0-0 0-0 0-0 0-0	0 0 0 4 0 0 1 0 1 0 0 1	3 3 1 0 3 1 0 0 0 5 4 1 34	3 3 5 0 3 2 0 1 0 5 4 2 44	1 1 1 0 0 1 1 3 0 1 1 1	11 11 11 17 14 2 0 0 0 6 8 5 2	2 3 4 0 0 0 3 1 0 1 3 0	1 0 0 0 0 0 1 0 0 0 0 0 3 1 1	1 0 0 0 1 0 0 0 0 0 0 0 0	0 0 0 1 0 0 0 0 0 2 1 0	25 25 25 19 3 13 2 2 10 13 15 9
03 05 10 01 02 11 12 14 15 21 31 50 FC	Storm Murphy Nathan Hoover Chevez Goodwin Michael Manning Jr. Ryan Larson Michael, Alex Cottrell, Drew Stumpe, Trevor Tray Hollowell Donovan Theme-Love Matt Pegram Team Totals % 1st Half: 19-35 54.3% 96 1st Half: 6-16 37.5%	g g g g	4-11 4-7 6-11 7-8 1-2 0-0 0-2 3-4 3-4 3-4 2-5 1-2 40-71 di half: 21 di half: 3	2-8 3-5 4-7 0-0 0-2 0-0 0-2 0-1 2-2 1-3 0-1 12-31 1-36 58.3 15 40.6 3-3 106	1-2 0-0 1-1 0-1 0-0 0-0 0-0 0-0 0-0 0-0 0-0	0 0 0 4 0 0 1 0 0 1 0 0 0 1 1 0 0	3 3 1 0 3 1 0 0 0 5 4 1 34	3 3 5 0 3 2 0 1 0 5 4 2 44	1 1 1 0 0 1 1 3 0 1 1 1 16	11 11 11 17 14 2 0 0 0 6 8 5 2	2 3 4 0 0 0 3 1 0 1 3 0	1 0 0 0 0 0 1 0 0 0 0 0 3 1 1	1 0 0 0 1 0 0 0 0 0 0 0 0	0 0 0 1 0 0 0 0 0 2 1 0	25 25 25 19 3 13 2 2 10 13 15 9
03 05 10 01 02 11 12 14 15 21 31 50 FC 3FC FC	Storm Murphy Nathan Hoover Chevez Goodwin Michael Manning Jr. Ryan Larson Michael, Alex Cottrell, Drew Stumpe, Trevor Tray Hollowell Donovan Theme-Love Matt Pegram Team Team Team ** % 1st Half: 19-35 54.3% ** % 1st Half: 6-16 37.5% ** % 1st Half: 4-9 44.4% ** lais: Bruce Benedict, Sidney mickal Food (1) Sidney ** mickal Food (1)	g g g g	4-11 4-7 6-11 7-8 1-2 0-0 0-2 3-4 2-5 1-2 40-71 d half: 21 d half: 3 en, Ryan Cone.	2-8 3-5 4-7 0-0 0-2 0-0 0-2 0-1 2-2 1-3 0-1 12-31 1-36 58.3 15 40.6 3-3 106	1-2 0-0 1-1 0-1 0-0 0-0 0-0 0-0 0-0 0-0 0-0	0 0 0 4 0 0 1 0 0 1 0 0 0 1 1 0 0	3 3 3 1 0 0 0 5 4 1 34 10-71 2-31 7-12	3 3 3 5 0 3 2 0 1 0 5 4 2 44 56 38 58	1 1 1 1 0 0 1 1 1 3 0 1 1 1 1 1 1 6 	111 111 117 14 2 0 0 0 6 8 8 5 2	2 3 4 0 0 0 3 1 1 3 0 1	1 1 0 0 0 0 0 1 0 0 0 0 0 3 1 1 1 1	1 0 0 0 0 0 0 0 0 0 0 0 0 0 0 0 0 0 0 0	0 0 0 0 1 0 0 0 0 1 0 0 0 0 2 1 0 0	25 25 25 19 3 13 2 2 10 13 15 9 200 Deadball ebounds
03 05 10 01 02 11 12 14 15 21 31 50 FC 3FC FC	Storm Murphy Nathan Hoover Chevez Goodwin Michael Manning Jr. Ryan Larson Michael, Alex Cottrell, Drew Stumpe, Trevor Tray Hollowell Donovan Theme-Love Matt Pegram Totals 5 % 1st Half: 19-35 54.3% 6 % 1st Half: 4-9 44.4% Laist: Bruce Benedict, Sidney Laist: Bruce Benedict, Sidney Laist: Bruce Benedict, Sidney Chalaist Bruce Chalaist	g g g g	4-11 4-7 6-11 7-8 1-2 0-2 3-4 2-5 1-2 40-71 d half: 21 d half: 3 en, Ryan Cone.	2-8 3-5 4-7 0-0 0-0 0-2 0-1 2-2 1-3 0-1 12-31 12-31 12-31 12-31 12-31 100 12-31	1-2 0-0 1-1 0-1 0-0 0-0 0-0 0-0 0-0 0-0 0-0	0 0 0 4 0 0 1 0 0 1 0 0 0 1 1 0 0	3 3 1 0 3 1 0 0 0 5 4 1 34 1 0-71 2-31	3 3 3 5 0 3 2 0 1 0 5 4 2 44 56 38 58	1 1 1 1 0 0 1 1 1 3 0 1 1 1 1 1 1 6 3%	11 11 11 17 14 2 0 0 0 6 8 8 5 2	2 3 4 0 0 0 3 1 1 3 0 1 20	1 1 0 0 0 0 0 1 0 0 0 0 0 3 1 1 1 1	1 0 0 0 0 1 0 0 0 0 0 0 0 0 0 0 0 0 1 6	0 0 0 0 1 0 0 0 0 1 0 0 0 0 2 1 0 0	25 25 25 19 3 13 2 2 10 13 15 9

## Game 30 Wofford at Samford March 2, 2019


				als Fi			isti	cs						
3/2/19 1 p.m. at Birming	ha	m, Ala.	(Pete	Hanna	Cen	ter)								
Wofford 85 • 26-4, 18-0 9	So	Con												
		Total	3-Ptr			boun								
## Player		FG-FGA	FG-FGA	FT-FTA	Off	Def		PF	TP		TO	Blk	Stl	Min
24 Keve Aluma	f	0-2	0-0	2-2	1	4	5	4	2	2	0	0	0	13
33 Cameron Jackson	f	4-12	0-2	0-0	3	5	8	4	8	3	0	0	0	27
03 Fletcher Magee	g	13-21	8-14	2-2	1	3	4	1	36	4	0	0	3	31
05 Storm Murphy	g	1-3	0-1	2-2	0	1	1	4	4	2	0	1	1	21
10 Nathan Hoover	g	6-11	4-7	1-2	0	0	0	0	17	0	0	0	0	29
01 Chevez Goodwin		5-8	0-0	0-0	6	4	10	2	10	0	1	2	2	27
02 Michael Manning Jr.		0-0	0-0	0-0	0	0	0	0	0	0	0	0	0	1
11 Ryan Larson		0-2	0-2	0-0	0	1	1	1	0	2	1	0	0	19
14 Cottrell,Drew		0-0	0-0	0-0	0	0	0	1	0	0	0	0	0	1 2
21 Tray Hollowell 31 Donovan Theme-Love		3-4 0-0	2-3 0-0	0-0	0	1	1	1	8	0	3	0	0	13
		0-0	0-0		0	3	3	2	0	0	2	0	0	12
50 Matt Pegram		0-3	0-1	0-0	0	2	2	2	U	U	2	U	U	12
Team Totals	-	32-66	14-30	7-8	11	25	36	20	85	14	9	3	7	200
Samford 64 • 16-15,6-12	S	Con Total	3-Ptr		Rel	boun	ds							
** Player				FT-FTA		Def	,	PF	TP	Α	то	Blk	Stl	Min
15 Stefan Lakic	f	1-6	0-3	0-0	1	4	5	0	2	0			_	
32 Ruben Guerrero	С	5-8	0-0								2	2	0	19
			0-0	2-4	1	3	4	1	12	0	4	2	1	19 28
	g	3-10	0-5	2-4 1-2				1		0				
oo Brandon Austin	g g	3-10 6-11			1	3	4 1 4		12	0 0 5	4	2	1 1 1	28 28 34
Brandon Austin Josh Sharkey		6-11 4-12	0-5 1-4 0-5	1-2 3-5 1-1	1 0 0	3 1 4 1	4 1 4 2	4 4 0	12 7 16 9	0 0 5 2	4 0 6 0	2 0 0	1 1 1	28 28
Brandon Austin Josh Sharkey Myron Gordon Kevion Nolan	g	6-11 4-12 0-3	0-5 1-4 0-5 0-2	1-2 3-5 1-1 0-0	1 0 0 1	3 1 4 1 3	4 1 4 2 3	4 4 0 2	12 7 16 9	0 0 5 2 2	4 0 6 0	2 0 0 0	1 1 1 1	28 28 34 32 17
Brandon Austin Josh Sharkey Myron Gordon Kevion Nolan Deandre Thomas	g	6-11 4-12 0-3 1-2	0-5 1-4 0-5 0-2 0-1	1-2 3-5 1-1 0-0 0-0	1 0 0 1 0	3 1 4 1 3 2	4 1 4 2 3 2	4 4 0 2 0	12 7 16 9 0 2	0 0 5 2 2	4 0 6 0 1 0	2 0 0 0 0	1 1 1 1 0	28 28 34 32 17
Brandon Austin Josh Sharkey Myron Gordon Kevion Nolan Deandre Thomas Steven Fitzgerald	g	6-11 4-12 0-3 1-2 0-0	0-5 1-4 0-5 0-2 0-1 0-0	1-2 3-5 1-1 0-0 0-0 0-0	1 0 0 1 0 0	3 1 4 1 3 2 0	4 1 4 2 3 2 0	4 4 0 2 0 0	12 7 16 9 0 2 0	0 0 5 2 2 1 0	4 0 6 0 1 0	2 0 0 0 0	1 1 1 1 0 0	28 28 34 32 17 11
Brandon Austin Josh Sharkey Myron Gordon Kevion Nolan Deandre Thomas Steven Fitzgerald Robert Allen	g	6-11 4-12 0-3 1-2 0-0 5-8	0-5 1-4 0-5 0-2 0-1 0-0 0-3	1-2 3-5 1-1 0-0 0-0 0-0 6-7	1 0 0 1 0 0 0 7	3 1 4 1 3 2 0 4	4 1 4 2 3 2 0 11	4 4 0 2 0 0 1	12 7 16 9 0 2 0 16	0 0 5 2 2 1 0	4 0 6 0 1 0 0 2	2 0 0 0 0 0 0	1 1 1 1 0 0	28 28 34 32 17 11 1
Brandon Austin Josh Sharkey Myron Gordon Kevion Nolan Deandre Thomas Steven Fitzgerald Robert Allen J.T. Mumber	g	6-11 4-12 0-3 1-2 0-0	0-5 1-4 0-5 0-2 0-1 0-0	1-2 3-5 1-1 0-0 0-0 0-0	1 0 0 1 0 0 0 7	3 1 4 1 3 2 0 4 0	4 1 4 2 3 2 0 11 0	4 4 0 2 0 0	12 7 16 9 0 2 0	0 0 5 2 2 1 0	4 0 6 0 1 0	2 0 0 0 0	1 1 1 1 0 0	28 28 34 32 17 11
00 Brandon Austin 03 Josh Sharkey 04 Myron Gordon 01 Kevion Nolan 02 Beandre Thomas 11 Steven Fitzgerald 12 Robert Allen 13 J.T. Mumber Team	g	6-11 4-12 0-3 1-2 0-0 5-8 0-0	0-5 1-4 0-5 0-2 0-1 0-0 0-3 0-0	1-2 3-5 1-1 0-0 0-0 0-0 6-7 0-0	1 0 0 1 0 0 0 7 0 4	3 1 4 1 3 2 0 4 0 1	4 1 4 2 3 2 0 11 0 5	4 4 0 2 0 0 1	12 7 16 9 0 2 0 16 0	0 0 5 2 2 1 0 1	4 0 6 0 1 0 0 2	2 0 0 0 0 0 0	1 1 1 1 0 0 0	28 28 34 32 17 11 1 29
Description   Description	g g	6-11 4-12 0-3 1-2 0-0 5-8 0-0 25-60 half: 14 half: 0-	0-5 1-4 0-5 0-2 0-1 0-0 0-3 0-0	1-2 3-5 1-1 0-0 0-0 0-0 6-7 0-0 13-19	1 0 0 1 0 0 0 7 0 4 14	3 1 4 1 3 2 0 4 0 1 23	4 1 4 2 3 2 0 11 0 5 37	4 4 0 2 0 0 1 0	12 7 16 9 0 2 0 16 0	0 0 5 2 2 1 0	4 0 6 0 1 0 0 2	2 0 0 0 0 0 0	1 1 1 1 0 0 0 0	28 28 34 32 17 11 1
Dearmon Austin	g g g 2nd 2nd 2nd	6-11 4-12 0-3 1-2 0-0 5-8 0-0 25-60 4 half: 14 half: 0-1 half: 7	0-5 1-4 0-5 0-2 0-1 0-0 0-3 0-0 1-23 -36 38.9 13 0.0 -9 77.8	1-2 3-5 1-1 0-0 0-0 0-0 6-7 0-0 13-19 9% Gan	1 0 0 1 0 0 0 7 0 4 14	3 1 4 1 3 2 0 4 0 1 23 25-60 1-23	4 1 4 2 3 2 0 11 0 5 37	4 4 0 2 0 0 1 0	12 7 16 9 0 2 0 16 0	0 0 5 2 2 1 0 1	4 0 6 0 1 0 0 2	2 0 0 0 0 0 0	1 1 1 1 0 0 0 0	28 28 34 32 17 11 1 29 1
100 Brandon Austin   103 Josh Sharkey   104 Myron Gordon   105 Kevion Nolan   105 Deandre Thomas   11 Steven Fitzgerald   12 Robert Allen   13 J.T. Mumber   16 Team   17 Team   17 Team   17 Team   17 Team   17 Team   17 Team   18 Team   18 Team   19 Team	g g 2nd 2nd 2nd on, ma.	6-11 4-12 0-3 1-2 0-0 5-8 0-0 25-60 half: 14 half: 0-1 half: 15 half: 7 Evan Berg Samford-	0-5 1-4 0-5 0-2 0-1 0-0 0-3 0-0 1-23 -36 38.9 13 0.0 -9 77.8	1-2 3-5 1-1 0-0 0-0 0-0 6-7 0-0 13-19 9% Gan	1 0 0 1 0 0 0 7 0 4 14	3 1 4 1 3 2 0 4 0 1 23 25-60 1-23 13-19	4 1 4 2 3 2 0 11 0 5 37 41 40 68	4 4 0 2 0 0 1 0 1 2 .7% .3% .4%	12 7 16 9 0 2 0 16 0	0 0 5 2 2 1 0 1 0	4 0 6 0 0 0 2 0	2 0 0 0 0 0 0 1 0	1 1 1 1 1 1 0 0 0 0	28 28 34 32 17 11 1 29 1 200 Deadball ebounds 2
Brandon Austin	g g 2nd 2nd 2nd on, ma.	6-11 4-12 0-3 1-2 0-0 5-8 0-0 25-60 half: 14 half: 0 half: 7 Evan Berg Samford-	0-5 1-4 0-5 0-2 0-1 0-0 0-3 0-0 1-23 -36 38.9 13 0.0 -9 77.8	1-2 3-5 1-1 0-0 0-0 0-0 6-7 0-0 13-19 9% Gan	1 0 0 1 0 0 0 7 0 4 14	3 1 4 1 3 2 0 4 0 1 23 25-60 1-23 13-19	4 1 4 2 3 2 0 11 0 5 37 37 41 4 4 68	4 4 0 2 0 0 1 0 12 .7% .3% .4%	12 7 16 9 0 2 0 16 0 64	0 0 5 2 2 1 0 1 0	4 0 6 0 0 0 2 0	2 0 0 0 0 0 0 1 0	1 1 1 1 1 1 0 0 0 0 0	28 28 34 32 17 11 1 29 1 200 Deadball ebound: 2
Brandon Austin	g g 2nd 2nd 2nd on, ma.	6-11 4-12 0-3 1-2 0-0 5-8 0-0 25-60 half: 14 half: 0-1 half: 0-1 half: 5-2 Samford-	0-5 1-4 0-5 0-2 0-1 0-0 0-3 0-0 1-23 -36 38.9 13 0.0 -9 77.8	1-2 3-5 1-1 0-0 0-0 0-0 6-7 0-0 13-19 9% Gan	1 0 0 1 0 0 0 7 0 4 14	3 1 4 1 3 2 0 4 0 1 23 25-60 1-23 13-19	4 1 4 2 3 2 0 11 0 5 37 37 41 4 4 68	4 4 0 2 0 0 1 0 1 2 .7% .3% .4%	12 7 16 9 0 2 0 16 0	0 0 5 2 2 1 0 1 0	4 0 6 0 0 0 2 0	2 0 0 0 0 0 0 1 0	1 1 1 1 1 1 0 0 0 0	28 28 34 32 17 11 1 29 1 200 Deadball ebounds 2

### Game 32 Wofford vs. ETSU (SoCon Tournament) March 10, 2019

TSU vs Wofford								cs		Official Basketball Box Score Game Totals Final Statistics ETSU vs Wofford 03/10/19 4:00 PM at Asheville, N.C. (U.S. Cellular Center)														
			C. (U.S.	Cellula	ır Ce	nte	r)																	
TSU 72 • 24-9, 13-5 S	oCo																							
_,		Total	3-Ptr	ı		oun							اا											
# Player			FG-FGA		_	Def		PF	TP		TO			Min										
Jeromy Rodriguez	f	1-7	0-0	2-4	1	4	5	3	4	2	2	1	1	31										
3 Mladen Armus	f	4-8	0-2	7-8	5	4	9	4	15	2	1	0	2	35										
3 Bo Hodges	g	3-9	0-2	0-0	1	4	5	1	6	2	2	3		33										
o Patrick Good	g	1-4	1-3	0-0	0	1	1	1	3	1	1	0	0	13										
5 Isaiah Tisdale	g	2-8	2-5	6-7	1	4	5	3	12	2	2	1	1	26										
1 Tray Boyd III		5-12	3-10	0-2	0	2	2	1	13	3	2	2	3	26										
4 Daivien Williamson		5-7	4-5	3-3	0	-	0	2	17	1	-	0		28										
5 Lucas N'Guessan		1-1	0-0	0-1	0	1	1 5	3	2	0	3	0	0	8										
Team Totals		22.56	10-27	18-25	5 13	20	33	18	72	13	16	7	9	200										
FG % 1st Half: 11-32 34.4% FG % 1st Half: 5-15 33.3% FT % 1st Half: 3-4 75.0%	2no	d half: 11 d half: 5- d half: 15	12 41.7	% Gan	ne: 2 ne: 1 ne: 1	0-27	37	.0%						Deadball ebounds 2										
Vofford 81 ● 28-4, 18-0	0 So	Con																						
Vofford 81 ● 28-4, 18-	0 So	Con Total	3-Ptr		Reb	oun	ds																	
	0 So	Total	3-Ptr FG-FGA	FT-FTA				PF	ТР	А	то	Blk	Stl	Min										
# Player	0 So	Total		FT-FTA 0-4		Def 5		PF 2	TP 6	A 0	TO 3	Blk 2	Stl 2	Min 27										
# Player 4 Keve Aluma		Total FG-FGA	FG-FGA		Off	Def	Tot																	
# Player  4 Keve Aluma 3 Cameron Jackson	f	Total FG-FGA 3-3	FG-FGA 0-0	0-4	Off 2	Def 5	Tot 7	2	6	0	3	2	2	27										
# Player 4 Keve Aluma 5 Cameron Jackson 6 Fletcher Magee	f	Total FG-FGA 3-3 9-12	FG-FGA 0-0 0-0	0-4 2-5	Off 2 2	Def 5 5	Tot 7 7	2	6 20	0	3 5	2	2	27 27										
# Player  4 Keve Aluma 3 Cameron Jackson 3 Fletcher Magee 5 Storm Murphy	f f g	Total FG-FGA 3-3 9-12 10-14	FG-FGA 0-0 0-0 6-7	0-4 2-5 0-1	Off 2 2 0	5 5 3	Tot 7 7 3	2 2 1	6 20 26	0 4 2	3 5 0	2 0 0	2 1 0	27 27 33										
# Player  Keve Aluma Cameron Jackson Fletcher Magee Storm Murphy Nathan Hoover	f f g	Total FG-FGA 3-3 9-12 10-14 1-3	0-0 0-0 0-0 6-7 1-2	0-4 2-5 0-1 3-4	Off 2 2 0 0	Def 5 5 3	Tot 7 7 3	2 2 1 3	6 20 26 6	0 4 2 4	3 5 0 4	2 0 0	2 1 0 2	27 27 33 26										
Player  Keve Aluma  Cameron Jackson  Fletcher Magee  Storm Murphy  Nathan Hoover  Chevez Goodwin	f f g	Total FG-FGA 3-3 9-12 10-14 1-3 3-9	FG-FGA 0-0 0-0 6-7 1-2 3-5	0-4 2-5 0-1 3-4 1-2	Off 2 2 0 0	5 5 3 3	Tot 7 7 3 3 3	2 2 1 3	6 20 26 6 10	0 4 2 4 2	3 5 0 4 1	2 0 0 0	2 1 0 2 1	27 27 33 26 32										
# Player  4 Keve Aluma 3 Cameron Jackson 3 Fletcher Magee 5 Storm Murphy 0 Nathan Hoover 1 Chevez Goodwin 1 Ryan Larson	f f g	Total FG-FGA 3-3 9-12 10-14 1-3 3-9 3-3	FG-FGA 0-0 0-0 6-7 1-2 3-5 0-0	0-4 2-5 0-1 3-4 1-2 0-0	Off 2 2 0 0 0	5 5 3 3 1	Tot 7 7 3 3 3 2 2	2 2 1 3 1	6 20 26 6 10 6	0 4 2 4 2 0	3 5 0 4 1	2 0 0 0 0	2 1 0 2 1 0 1	27 27 33 26 32 13										
# Player  4 Keve Aluma 3 Cameron Jackson 3 Fletcher Magee 5 Storm Murphy 0 Nathan Hoover 1 Chevez Goodwin 1 Ryan Larson 1 Tray Hollowell	f f g g	Total FG-FGA 3-3 9-12 10-14 1-3 3-9 3-3 1-2	FG-FGA 0-0 0-0 6-7 1-2 3-5 0-0 0-0	0-4 2-5 0-1 3-4 1-2 0-0 0-0	Off 2 2 0 0 0 1 0 0	5 5 3 3 1 2 0	Tot 7 7 3 3 3 2 2	2 2 1 3 1 3	6 20 26 6 10 6 2 0	0 4 2 4 2 0	3 5 0 4 1 1	2 0 0 0 0 0	2 1 0 2 1 0	27 27 33 26 32 13										
# Player  Keve Aluma Cameron Jackson Fletcher Magee Storm Murphy Nathan Hoover Chevez Goodwin Ryan Larson Tray Hollowell Donovan Theme-Love	f f g g	Total FG-FGA 3-3 9-12 10-14 1-3 3-9 3-3 1-2 0-2	FG-FGA 0-0 0-0 6-7 1-2 3-5 0-0 0-0 0-1	0-4 2-5 0-1 3-4 1-2 0-0 0-0	Off 2 2 0 0 0 1 0	5 5 3 3 1 2	Tot 7 7 3 3 3 2 2	2 2 1 3 1 3 1 3	6 20 26 6 10 6 2 0	0 4 2 4 2 0 1	3 5 0 4 1 1 2	2 0 0 0 0 0 0	2 1 0 2 1 0 1	27 27 33 26 32 13 14 8										
# Player  Keve Aluma Cameron Jackson Fletcher Magee Storm Murphy Nathan Hoover Chevez Goodwin Ryan Larson Tray Hollowell Donovan Theme-Love	f f g g	Total FG-FGA 3-3 9-12 10-14 1-3 3-9 3-3 1-2 0-2 0-0	FG-FGA 0-0 0-0 6-7 1-2 3-5 0-0 0-0 0-1 0-0	0-4 2-5 0-1 3-4 1-2 0-0 0-0 0-0	Off 2 2 0 0 0 1 0 0	Def 5 5 3 3 1 2 0 0 2 2	Tot 7 7 3 3 3 2 2 0 0	2 2 1 3 1 3 1 3 0	6 20 26 6 10 6 2 0	0 4 2 4 2 0 1 1 0	3 5 0 4 1 1 2 1	2 0 0 0 0 0 0 0	2 1 0 2 1 0 1 0	27 27 33 26 32 13 14 8 7										
# Player  Keve Aluma Cameron Jackson Fletcher Magee Storm Murphy Nathan Hoover Chevez Goodwin Ryan Larson Tray Hollowell Donovan Theme-Love Matt Pegram	f f g g	Total FG-FGA 3-3 9-12 10-14 1-3 3-9 3-3 1-2 0-2 0-0 2-6	FG-FGA 0-0 0-0 6-7 1-2 3-5 0-0 0-0 0-1 0-0	0-4 2-5 0-1 3-4 1-2 0-0 0-0 0-0	Off 2 2 0 0 1 0 0 2 2 2 2 2 2 2 2 2 2 2 2 2	5 5 3 3 3 1 2 0 0	Tot 7 7 3 3 3 2 2 0 0 4	2 2 1 3 1 3 1 3 0 2	6 20 26 6 10 6 2 0 0 5	0 4 2 4 2 0 1 1 0	3 5 0 4 1 1 2 1 0	2 0 0 0 0 0 0 0	2 1 0 2 1 0 1 0	27 27 33 26 32 13 14 8 7										
# Player  Keve Aluma Cameron Jackson Fletcher Magee Storm Murphy Nathan Hoover Chevez Goodwin Ryan Larson Tray Hollowell Donovan Theme-Love Matt Pegram Team Totals  F6 % 1st Half: 16-28 57.1%	f f f g g g g 2nn a 2nn	Total FG-FGA 3-3 9-12 10-14 1-3 3-9 3-3 1-2 0-2 0-0 2-6	FG-FGA 0-0 0-0 6-7 1-2 3-5 0-0 0-1 0-0 0-3 10-18	0-4 2-5 0-1 3-4 1-2 0-0 0-0 0-0 1-2 7-18	Off 2 2 0 0 0 1 0 0 2 3	Def 5 5 3 3 3 1 2 0 0 2 2 2 26 2-54 0-18	Tot 7 7 7 3 3 3 3 2 2 0 0 4 5 5 36 5 5 9 5 5 5 5 5 5 5 5 5 5 5 5 5 5 5 5	2 2 1 3 1 3 1 3 0 2	6 20 26 6 10 6 2 0 0 5	0 4 2 4 2 0 1 1 0	3 5 0 4 1 1 2 1 0	2 0 0 0 0 0 0 0	2 1 0 2 1 0 1 0 0 0	27 27 33 26 32 13 14 8 7										
4 Keve Aluma 3 Cameron Jackson 3 Cameron Jackson 5 Fletcher Magee 5 Storm Murphy 0 Nathan Hoover 1 Chevez Goodwin 1 Ryan Larson 1 Tray Hollowell 1 Donovan Theme-Love 0 Matt Pegram Team Totals FG % 1st Half: 16-28 57.1%	f f f g g g g 2nu 2nu 2nu 2nu 2nu 2nu 2nu 1nu 1nu 1nu 1nu 1nu 1nu 1nu 1nu 1nu 1	Total FG-FGA 3-3 9-12 10-14 1-3 3-9 3-3 1-2 0-2 0-0 2-6 32-54 d half: 16 d half: 6 d half: 6 d half: 6 d half: 6- duce BenedNone.	FG-FGA 0-0 0-0 6-7 1-2 3-5 0-0 0-1 0-0 0-3 10-18 10-18 1-26 13 46.2	0-4 2-5 0-1 3-4 1-2 0-0 0-0 0-0 1-2 7-18	Off 2 2 0 0 0 1 0 0 2 3 10 nee: 3	Def 5 5 3 3 3 1 2 0 0 2 2 2 26 2-54 0-18	Tot 7 7 7 3 3 3 3 2 2 0 0 4 5 5 36 5 5 9 5 5 5 5 5 5 5 5 5 5 5 5 5 5 5 5	2 2 1 3 1 3 1 3 0 2 18 .3%	6 20 26 6 10 6 2 0 0 5	0 4 2 4 2 0 1 1 0	3 5 0 4 1 1 2 1 0	2 0 0 0 0 0 0 0	2 1 0 2 1 0 1 0 0 0	27 27 33 26 32 13 14 8 7 13										
# Player  4 Keve Aluma 3 Cameron Jackson 3 Cameron Jackson 3 Fletcher Magee 5 Storm Murphy 0 Nathan Hoover 1 Chevez Goodwin 1 Ryan Larson 1 Tray Hollowell 1 Donovan Theme-Love 0 Matt Pegram Team Totals 1	f f f g g g g g g 2nn 2nn 2nn is, Br	Total FG-FGA 3-3 9-12 10-14 1-3 3-9 3-3 1-2 0-2 0-2 6 32-54 d half: 16 d half: 6-d hal	FG-FGA 0-0 0-0 6-7 1-2 3-5 0-0 0-1 0-0 0-3 10-18 1-26 61.5 8 75.6 13 46.2	0-4 2-5 0-1 3-4 1-2 0-0 0-0 0-0 1-2 7-18	Off 2 2 0 0 0 1 0 0 2 3 10 nee: 3	Def 5 5 3 3 3 1 2 0 0 2 2 2 26 2-54 0-18 7-18	Tot 7 7 3 3 3 2 2 0 0 4 5 36 59 55 38	2 2 1 3 1 3 1 3 0 2 18 .3% .6% .9%	6 20 26 6 10 6 2 0 0 5	0 4 2 4 2 0 1 1 0 1	3 5 0 4 1 1 2 1 0 0	2 0 0 0 0 0 0 0 0 0 2	2 1 0 2 1 0 0 0 7	27 27 33 26 32 13 14 8 7 13 200 Deadball ebounds										
# Player  4 Keve Aluma 3 Cameron Jackson 3 Cameron Jackson 3 Fletcher Magee 5 Storm Murphy 0 Nathan Hoover 1 Chevez Goodwin 1 Ryan Larson 1 Tray Hollowell 1 Donovan Theme-Love 0 Matt Pegram Team Totals 15 % 1st Half: 16-28 57.1% 16% 1st Half: 4-10 40.0% 17% 15 th Half: 4-10 40.0% 17% 15 th Half: 4-10 40.0% 17% 15 th Half: 4-10 40.0% 16% 1st Hal	f f f g g g g g s 2nn 2nn i 2nn i 2nn i 2nn i ETSU	Total FG-FGA 3-3 9-12 10-14 1-3 3-9 3-3 1-2 0-2 6 32-54 d half: 16d half: 6d half: 6	FG-FGA 0-0 0-0 6-7 1-2 3-5 0-0 0-1 0-0 0-3 10-18 10-18 10-18 10-18 10-18 10-18	0-4 2-5 0-1 3-4 1-2 0-0 0-0 0-0 1-2 7-18	Off 2 2 0 0 0 1 0 0 2 3 10 nee: 3	Def 5 5 3 3 3 1 2 0 0 2 2 2 26 2-54 0-18	Tot 7 7 3 3 3 2 2 0 0 4 5 3 3 6 5 9 5 5 5 3 8 8 s s s s	2 2 1 3 1 3 1 3 0 2 18 .3% .6% .9%	6 20 26 6 10 6 2 0 0 5	0 4 2 4 2 0 1 1 0 1	3 5 0 4 1 1 2 1 0 0	2 0 0 0 0 0 0 0 0 0 2	2 1 0 2 1 0 0 0 0 7	27 27 33 26 32 13 14 8 7 13										

## Game 33 Wofford vs. UNCG (SoCon Tournament) March 11, 2019

υ3	/11/19 7:02 PM at As	nev	ille, N.	(U.S.	Cellula	ır Ce	nter	r)							
UN	IC Greensboro 58 • 28	B-6,	15-3 S	oCon											
			Total	3-Ptr			ound								
00	Player		FG-FGA	FG-FGA	FT-FTA	Off I	Def 1	Γot	PF	TP	Α	TO	Blk	Stl	Min
14	Kyrin Galloway	f	2-7	0-3	3-3	1	3	4	1	7	0	0	1	0	29
21	James Dickey	f	1-4	0-0	2-2	1	6	7	5	4	2	1	0	2	25
01	Isaiah Miller	g	8-9	1-1	2-5	1	3	4	2	19	0	3	0	2	32
10	Francis Alonso	g	6-19	2-6	7-8	0	2	2	4	21	3	2	0	0	32
11	Demetrius Troy	g	1-5	0-2	0-0	0	2	2	2	2	1	4	0	3	29
02	Malik Massey		0-1	0-0	0-0	0	0	0	2	0	2	1	0	0	16
04	Mohammed Abdulsalan	n	0-0	0-0	0-1	0	1	1	0	0	0	0	0	0	5
13	Angelo Allegri		1-4	0-3	0-0	1	0	1	1	2	0	0	0	0	11
35	Eric Hamilton		1-3	0-0	1-2	1	0	1	2	3	0	0	0	0	9
44	Kaleb Hunter		0-1	0-1	0-0	0	1	1	0	0	1	0	0	1	12
	Team Totals		20-53	3-16	15-21	6	24	7 30	19	58	9	11	1	8	200
			Total	3-Ptr											
	Player		FG-FGA	FG-FGA		Off I	ound Def 1	Γot	PF	ТР		то			Min
24	Keve Aluma	f	FG-FGA 2-3	FG-FGA 0-0	0-0	Off I	Def 1	Tot 6	2	4	0	0	1	0	28
24 33	Keve Aluma Cameron Jackson	f	FG-FGA 2-3 6-10	FG-FGA 0-0 0-0	0-0 3-4	0 2	0ef T 6 5	Гоt 6 7	2	4 15	0 5	0	1	0	28 25
24 33 03	Keve Aluma Cameron Jackson Fletcher Magee	f g	FG-FGA 2-3 6-10 4-15	FG-FGA 0-0 0-0 4-13	0-0 3-4 8-9	0 2 0	Def 1 6 5 0	6 7 0	2 4 1	4 15 20	0 5 0	0 4 3	1 0 0	0 2 2	28 25 34
24 33 03 05	Keve Aluma Cameron Jackson Fletcher Magee Storm Murphy	f g	2-3 6-10 4-15 2-6	FG-FGA 0-0 0-0 4-13 1-3	0-0 3-4 8-9 2-2	0 2 0 0	Def 1 6 5 0	6 7 0 1	2 4 1 3	4 15 20 7	0 5 0 3	0 4 3 1	1 0 0 0	0 2 2 0	28 25 34 36
24 33 03 05 10	Keve Aluma Cameron Jackson Fletcher Magee Storm Murphy Nathan Hoover	f g	2-3 6-10 4-15 2-6 5-9	FG-FGA 0-0 0-0 4-13 1-3 2-5	0-0 3-4 8-9 2-2 8-8	0 2 0 0 1	0 1 4	6 7 0 1 5	2 4 1 3	4 15 20 7 20	0 5 0 3 0	0 4 3 1	1 0 0 0	0 2 2 0 1	28 25 34 36 37
24 33	Keve Aluma Cameron Jackson Fletcher Magee Storm Murphy Nathan Hoover Chevez Goodwin	f g	2-3 6-10 4-15 2-6	FG-FGA 0-0 0-0 4-13 1-3	0-0 3-4 8-9 2-2	0 2 0 0	Def 1 6 5 0	6 7 0 1	2 4 1 3	4 15 20 7	0 5 0 3	0 4 3 1	1 0 0 0	0 2 2 0	28 25 34 36
24 33 03 05 10 01 11	Keve Aluma Cameron Jackson Fletcher Magee Storm Murphy Nathan Hoover	f g	FG-FGA 2-3 6-10 4-15 2-6 5-9 2-2	FG-FGA 0-0 0-0 4-13 1-3 2-5 0-0	0-0 3-4 8-9 2-2 8-8 0-1	0 2 0 0 1	Def 1 6 5 0 1 4 3	6 7 0 1 5	2 4 1 3 1	4 15 20 7 20 4	0 5 0 3 0	0 4 3 1 1 0	1 0 0 0 0	0 2 2 0 1	28 25 34 36 37 16
24 33 03 05 10 01 11 21	Keve Aluma Cameron Jackson Fletcher Magee Storm Murphy Nathan Hoover Chevez Goodwin Ryan Larson	f g	FG-FGA 2-3 6-10 4-15 2-6 5-9 2-2 0-0	FG-FGA 0-0 0-0 4-13 1-3 2-5 0-0 0-0	0-0 3-4 8-9 2-2 8-8 0-1 0-0	0 2 0 0 1 1	Def 7 6 5 0 1 4 3	6 7 0 1 5 4	2 4 1 3 1 2 0	4 15 20 7 20 4 0	0 5 0 3 0 0	0 4 3 1 1 0 1	1 0 0 0 0 0	0 2 2 0 1 1	28 25 34 36 37 16 4
24 33 03 05 10 01 11 21 31	Keve Aluma Cameron Jackson Fletcher Magee Storm Murphy Nathan Hoover Chevez Goodwin Ryan Larson Tray Hollowell	f g	FG-FGA 2-3 6-10 4-15 2-6 5-9 2-2 0-0 0-0	FG-FGA 0-0 0-0 4-13 1-3 2-5 0-0 0-0	0-0 3-4 8-9 2-2 8-8 0-1 0-0	0 0 0 1 1 0 0 0	Def 7 6 5 0 1 4 3 0	Fot 6 7 0 1 5 4 0 1	2 4 1 3 1 2 0	4 15 20 7 20 4 0	0 5 0 3 0 0 0	0 4 3 1 1 0 1	1 0 0 0 0 1 0	0 2 2 0 1 1 0 0	28 25 34 36 37 16 4 3
24 33 03 05 10 01 11 21 31	Keve Aluma Cameron Jackson Fletcher Magee Storm Murphy Nathan Hoover Chevez Goodwin Ryan Larson Tray Hollowell Donovan Theme-Love	f g	FG-FGA  2-3  6-10  4-15  2-6  5-9  2-2  0-0  0-0  0-1	FG-FGA 0-0 0-0 4-13 1-3 2-5 0-0 0-0 0-0	0-0 3-4 8-9 2-2 8-8 0-1 0-0 0-0	Off   0   2   0   0   1   1   0   0   0   0	Def 7 6 5 0 1 4 3 0 1 2	Fot 6 7 0 1 5 4 0 1 2	2 4 1 3 1 2 0 1 3	4 15 20 7 20 4 0 0	0 5 0 3 0 0 0	0 4 3 1 1 0 1 1	1 0 0 0 0 1 0 0	0 2 2 0 1 1 0 0	28 25 34 36 37 16 4 3 8
24 33 03 05 10 01 11 21 31	Keve Aluma Cameron Jackson Fletcher Magee Storm Murphy Nathan Hoover Chevez Goodwin Ryan Larson Tray Hollowell Donovan Theme-Love Matt Pegram	f g	FG-FGA  2-3  6-10  4-15  2-6  5-9  2-2  0-0  0-0  0-1	FG-FGA 0-0 0-0 4-13 1-3 2-5 0-0 0-0 0-0	0-0 3-4 8-9 2-2 8-8 0-1 0-0 0-0	Off   0	Def 1 6 5 0 1 4 3 0 1 2 3 4	6 7 0 1 5 4 0 1 2	2 4 1 3 1 2 0 1 3 2	4 15 20 7 20 4 0 0	0 5 0 3 0 0 0	0 4 3 1 1 0 1 1 0 0	1 0 0 0 0 1 0 0	0 2 2 0 1 1 0 0 0	28 25 34 36 37 16 4 3 8
24 33 03 05 10 01 11 21 31 50 FC Office	Keve Aluma Cameron Jackson Fletcher Magee Storm Murphy Nathan Hoover Chevez Goodwin Ryan Larson Tray Hollowell Donovan Theme-Love Matt Pegram Team Totals % 1st Half: 11-25 44.0%	f g g g g	FG-FGA 2-3 6-10 4-15 2-6 5-9 2-2 0-0 0-1 0-2 21-48 d half: 10 d half: 3 d half: 20 Deremy Mo	FG-FGA 0-0 0-0 4-13 1-3 2-5 0-0 0-0 0-0 0-1 0-1 7-23 43.5 12 25.0 -22 90.9	0-0 3-4 8-9 2-2 8-8 0-1 0-0 0-0 0-0 0-0	Off   0	Def 1 6 5 0 1 4 3 0 1 2 3 4 29	Fot 6 7 0 1 5 4 0 1 2 3 6 35 43.30	2 4 1 3 1 2 0 1 3 2	4 15 20 7 20 4 0 0 0	0 5 0 3 0 0 0 0	0 4 3 1 1 0 1 1 0 3	1 0 0 0 0 1 0 0 0	0 2 2 0 1 1 0 0 0	28 25 34 36 37 16 4 3 8
24 33 03 05 10 01 11 21 31 50 FC 3FC F	Keve Aluma Cameron Jackson Fletcher Magee Storm Murphy Nathan Hoover Chevez Goodwin Ryan Larson Tray Hollowell Donovan Theme-Love Matt Pegram Team Totals 5 % 1st Half: 11-25 44.0% 5 % 1st Half: 11-25 44.0% 6 % 1st Half: 12-50.0% cials: Tim Gattis, Bruce Benechinical foolis: UNC Greensboro- indance: 6400	f g g g g	FG-FGA 2-3 6-10 4-15 2-6 5-9 2-2 0-0 0-1 0-2 21-48 d half: 10 d half: 3-d ha	FG-FGA 0-0 0-0 4-13 1-3 2-5 0-0 0-0 0-1 0-1 7-23 -23 43.5.2 -12 25.0 -22 90.9 ossier	0-0 3-4 8-9 2-2 8-8 0-1 0-0 0-0 0-0 0-0	Off I 0 2 0 0 1 1 0 0 0 2 6 ne: 2	Def 1 6 5 0 1 4 3 0 1 2 3 4 29	Fot 6 7 0 1 5 4 0 1 2 3 6 35 43.30	2 4 1 3 1 2 0 1 3 2 1 1 3 2 1 1 1 3 2 1 1 1 1 1 1 1 1	4 15 20 7 20 4 0 0 0 0 7	0 5 0 3 0 0 0 0 0 0 0	0 4 3 1 1 0 1 1 0 0 3 14	1 0 0 0 0 1 0 0 0 0 0 2	0 2 2 0 1 1 1 0 0 0 0	28 25 34 36 37 16 4 3 8 9
24 33 03 05 10 01 11 21 31 50 FC Office Atte	Keve Aluma Cameron Jackson Fletcher Magee Storm Murphy Nathan Hoover Chevez Goodwin Ryan Larson Tray Hollowell Donovan Theme-Love Matt Pegram Team Totals 96 1st Half: 11-25 44.0% 96 1st Half: 4-11 36.4% 196 1st Half: 4-12 50.0% calist: Tim Gattis, Bruce Benechical Foolis: UNC Greensboro- midance: 6400.	f g g g g	FG-FGA 2-3 6-10 4-15 2-6 5-9 2-2 0-0 0-1 0-2 21-48 d half: 10 d half: 3-3 d half: 20 Deremy Me. Wofford	FG-FGA 0-0 0-0 4-13 1-3 2-5 0-0 0-0 0-0 0-1 0-1 7-23 43.5 12 25.0 -22 90.9	0-0 3-4 8-9 2-2 8-8 0-1 0-0 0-0 0-0 0-0	0ff 1 0 2 0 0 1 1 1 0 0 0 0 0 2 6	Def 1 6 5 0 1 4 3 0 1 2 3 4 29 1 1-48 7-23 11-24	Fot 6 7 0 1 5 4 0 1 2 3 6 35 43 30 87	2 4 1 3 1 2 0 1 1 3 2 1 1 2 1 1 1 1 1 1 1 1 1 1 1 1 1	4 15 20 7 20 4 0 0 0 0 7 7	0 5 0 0 0 0 0 0 0	0 4 3 1 1 0 1 1 0 0 3 14	1 0 0 0 0 0 1 0 0 0 0 0	0 2 2 0 1 1 0 0 0 0	28 25 34 36 37 16 4 3 8 9 200 Deadbal o
24 33 03 05 10 01 11 21 31 50 FO Office Tecl Atte	Keve Aluma Cameron Jackson Fletcher Magee Storm Murphy Nathan Hoover Chevez Goodwin Ryan Larson Tray Hollowell Donovan Theme-Love Matt Pegram Team Totals 5 % 1st Half: 11-25 44.0% 5 % 1st Half: 4-11 36.4% 7 % 1st Half: 4-11 36.4% 7 % 1st Half: UNG Greensboro- inclaids: Tim Gattis, Bruce Benechinical fouls: UNG Greensboro- microci 6400 Tore by periods C Greensboro	g g g g g	FG-FGA 2-3 6-10 4-15 2-6 5-9 2-2 0-0 0-1 0-2 21-48 d half: 10 d half: 3-3 d half: 20 deremy Me e. Wofford  27  End Te 27	FG-FGA 0-0 0-0 4-13 1-3 2-5 0-0 0-0 0-1 0-1 7-23 -23 43.5 12 25.0 -22 90.9 ssier I-None.	0-0 3-4 8-9 2-2 8-8 0-1 0-0 0-0 0-0 0-0	0ff 0 2 0 0 0 1 1 0 0 0 0 2 6 ne: 2 2 ne: 2 2	Def 1 6 5 0 1 4 3 0 1 2 3 4 29: 1-48 7-23 11-24	Fot 6 7 0 1 5 4 0 1 2 3 6 35 43 30 87	2 4 1 3 1 2 0 1 1 3 2 2 1 1 9 1 9 1 9 1 9 1 9 1 9 1 9 1 9 1	4 15 20 7 20 4 0 0 0 0 7	0 5 0 0 0 0 0 0 0 0	0 4 3 1 1 0 1 1 0 0 3 14	1 0 0 0 0 0 1 0 0 0 0 0	0 2 2 0 1 1 0 0 0 0 0 6 R R	28 25 34 36 37 16 4 3 8 9 200 Deadbal ebound 0



# CHEVEZ GOODWIN

## **SOPHOMORE**

Forward • 6-9, 225 Blythewood, S.C. The Hammond School Computer Science

1

# THE GOODWIN FILE (Career/Season Highs)

**Points** 

Career 16, one time Season 16, vs. Kentucky Christian

**Field Goals** 

Career 7, one time Season 7, vs. Kentucky Christian

**Field Goal Attempts** 

Career 11, one time Season 11, vs. Kentucky Christian

**3-Point Field Goals** 

Career -Season -

3-Point Field Goal Attempts

Career 1, one time (C of C vs. Villanova)
Season --

**Free Throw** 

Career 2, five times\* (3 at C of C) Season 2, two times

Rebounds

Career 13, one time Season 13, vs. Kentucky Christian

Assists

Career 2, four times Season 2, three times

Blocks

Career 3, vs. Boise State (C of C) Season 2, at Samford (3/10/19)

Steals

Career 2, two times
Season 2, at Samford (3/10/19)

2017-18: Redshirted due to NCAA rules.

**2016-17** (College of Charleston): Appeared in all 35 games for College of Charleston his freshman season, starting three ... Averaged 2.3 points and 2.9 rebounds in 9.8 minutes per game ... Scored a season high eight points three times and contributed a season-high 20 minutes in the Cougars game at Delaware.

			Tota	al	3-Point	ters	Free th	rows		Rebou	nds	- 1							
Opponent	Date gs	min	fg-fga	pct	3fg-fga	pct	ft-fta	pct	off	def	tot	avg	pf	а	t/o	blk	stl	pts	avg
NORTH CAROLINA	11/06/18	9	2-3	.667	0-0	.000	0-0	.000	0	2	2	2.0	3	0	0	0	0	4	4.0
at High Point	11/10/18	9	0-1	.000	0-0	.000	0-0	.000	2	0	2	2.0	0	0	0	0	0	0	2.0
CARVER	11/13/18	22	1-7	.143	0-0	.000	0-2	.000	5	3	8	4.0	1	0	0	0	0	2	2.0
at Oklahoma	11/18/18	6	2-2	1.000	0-0	.000	0-1	.000	0	0	0	3.0	1	0	0	0	0	4	2.5
COPPIN ST.	11/21/18	17	5-6	.833	0-0	.000	1-2	.500	2	4	6	3.6	2	0	0	0	0	11	4.2
MARS HILL	11/23/18	14	4-4	1.000	0-0	.000	0-1	.000	2	4	6	4.0	2	0	3	1	0	8	4.8
at South Carolina	11/26/18	12	1-2	.500	0-0	.000	2-2	1.000	1	6	7	4.4	3	0	2	0	1	4	4.7
ETSU	12/01/18	8	0-1	.000	0-0	.000	0-0	.000	0	1	1	4.0	2	0	2	0	1	0	4.1
at Kansas	12/04/18	6	0-0	.000	0-0	.000	0-0	.000	0	1	1	3.7	2	0	0	0	0	0	3.7
KY. CHRISTIAN	12/06/18	23	7-11	.636	0-0	.000	2-4	.500	8	5	13	4.6	0	2	1	0	1	16	4.9
COASTAL CARO.	12/09/18	13	1-1	1.000	0-0	.000	0-2	.000	1	0	1	4.3	2	0	0	1	0	2	4.6
UNC ASHEVILLE	12/15/18	12	0-2	.000	0-0	.000	1-2	.500	2	0	2	4.1	2	2	0	0	1	1	4.3
at Mississippi State	12/19/18	18	1-2	.500	0-0	.000	0-1	.000	1	0	1	3.8	1	0	2	0	0	2	4.2
at Western Caro.	12/29/18	15	2-6	.333	0-0	.000	0-0	.000	2	2	4	3.9	5	0	1	0	0	4	4.1
THE CITADEL	01/03/19	11	3-3	1.000	0-0	.000	1-2	.500	1	0	1	3.7	1	0	1	0	0	7	4.3
MERCER	01/05/19	5	0-0	.000	0-0	.000	0-0	.000	0	1	1	3.5	2	0	0	0	0	0	4.1
at UNC Greensboro	1/10/19	17	2-4	.500	0-0	.000	1-2	.500	3	7	10	3.9	2	0	1	0	0	5	4.1
at VMI	01/12/19	9	3-4	.750	0-0	.000	0-0	.000	2	1	3	3.8	1	1	1	0	0	6	4.2
FURMAN	01/19/19	10	1-3	.333	0-0	.000	1-2	.500	3	3	6	3.9	0	0	1	0	0	3	4.2
SAMFORD	01/24/19	8	1-1	1.000	0-0	.000	0-0	.000	2	1	3	3.9	2	2	1	1	0	2	4.1
CHATTANOOGA	01/26/19	17	3-5	.600	0-0	.000	0-0	.000	4	2	6	4.0	2	0	2	1	1	6	4.1
at Mercer	01/31/19	15	1-2	.500	0-0	.000	1-4	.250	4	1	5	4.0	5	0	0	1	0	3	4.1
at The Citadel	02/02/19	19	2-3	.667	0-0	.000	1-2	.500	0	5	5	4.1	4	0	0	0	0	5	4.1
at ETSU	2/7/19	14	0-2	.000	0-0	.000	0-0	.000	3	5	8	4.3	4	1	1	1	0	0	4.0
WESTERN CARO.	02/09/19	12	1-3	.333	0-0	.000	0-0	.000	1	1	2	4.2	5	0	0	0	0	2	3.9
VMI	02/14/19	15	3-5	.600	0-0	.000	0-1	.000	4	6	10	4.4	3	0	0	0	0	6	4.0
UNC GREENSBORO	02/16/19	13	0-3	.000	0-0	.000	0-0	.000	3	2	5	4.4	3	0	1	1	0	0	3.8
at Furman	02/23/19	11	2-6	.333	0-0	.000	0-0	.000	2	2	4	4.4	1	0	0	0	0	4	3.8
at Chattanooga	02/28/19	13	2-3	.667	0-0	.000	0-2	.000	2	1	3	4.3	1	0	1	0	0	4	3.8
at Samford	3/2/19	27	5-8	.625	0-0	.000	0-0	.000	6	4	10	4.5	2	0	1	2	2	10	4.0
vs VMI	03/09/19	19	7-8	.875	0-0	.000	0-1	.000	4	1	5	4.5	1	0	0	1	0	14	4.4
vs ETSU	03/10/19	13	3-3	1.000	0-0	.000	0-0	.000	1	1	2	4.5	3	0	1	0	0	6	4.4
vs UNC Greensboro	03/11/19	16	2-2	1.000	0-0	.000	0-1	.000	1	3	4	4.5	2	0	0	1	1	4	4.4
Totals	0		67-116	.578	0-0	.000	11-34	.324	72	75	147	4.5	70	8	23	11	8	145	4.4



# MICHAEL MANNING JR.

## **SOPHOMORE**

Forward/Center • 6-9, 210 Memphis, Tenn. Lausanne Collegiate School **Biology** 

## THE MANNING FILE

(Career/Season Highs)

**Points** 

4, two times Career 4, two times Season

**Field Goals** 

2, two times Career 2, two times Season

**Field Goal Attempts** 

4, one time Career Season 4, vs. Carver

3-Point Field Goals

Career Season

3-Point Field Goal Attempts Career

Season **Free Throws** Career 2, one time

Season 2, vs. Mars Hill Rebounds

Career 3, two times Season 3, two times

**Assists** 

1, two times Career Season 1, two times

**Blocks** 

Career 1, three times Season 1, two times

Steals

1, two times Career Season 1, vs. Mars Hill

2017-18: Saw action in 12 games ... Averaged 4.4 minutes per game and went 3-7 from the field ... Scored six points and pulled down nine rebounds ... Saw four minutes of action and had two rebounds against Washington & Lee ... Played eight minutes and recorded a block in the rout of Bob Jones ... Played two minutes with a rebound at Texas Tech ... Picked up a steal in three minutes at Coastal Carolina ... Scored two points and added two rebounds against Johnson & Wales ... Finished with two points and two rebounds in four minutes against VMI ... Pulled down two rebounds at VMI ... Played four minutes against ETSU at home ... Scored two points at Furman ... Played two minutes at Western Carolina and two minutes at Chattanooga ... Saw action in the CIT game against Central Michigan.

			Tot	al	3-Poin	ters	Free th	rows		Rebou	nds	- 1							
Opponent	Date g	s min	fg-fga	pct	3fg-fga	pct	ft-fta	pct	off	def	tot	avg	pf	а	t/o	blk	stl	pts	avg
at High Point	11/10/18	0	0-0	.000	0-0	.000	0-0	.000	0	0	0	0.0	1	0	0	0	0	0	0.0
CARVER	11/13/18	12	2-4	.500	0-0	.000	0-2	.000	2	0	2	1.0	0	0	0	0	0	4	2.0
COPPIN ST.	11/21/18	5	0-1	.000	0-0	.000	0-0	.000	0	0	0	0.7	0	0	0	0	0	0	1.3
MARS HILL	11/23/18	5	0-1	.000	0-0	.000	2-2	1.000	0	3	3	1.3	0	0	0	1	1	2	1.5
at Kansas	12/04/18	1	0-0	.000	0-0	.000	0-0	.000	0	0	0	1.0	0	0	0	0	0	0	1.2
KY. CHRISTIAN	12/06/18	10	2-2	1.000	0-0	.000	0-2	.000	1	2	3	1.3	0	0	0	1	0	4	1.7
UNC ASHEVILLE	12/15/18	6	0-1	.000	0-0	.000	0-0	.000	1	2	3	1.6	1	0	0	0	0	0	1.4
at Western Caro.	12/29/18	3	0-0	.000	0-0	.000	0-0	.000	0	1	1	1.5	0	0	0	0	0	0	1.3
THE CITADEL	01/03/19	3	0-0	.000	0-0	.000	0-0	.000	0	0	0	1.3	0	1	0	1	0	0	1.1
at UNC Greensboro	1/10/19	1	0-0	.000	0-0	.000	0-0	.000	0	0	0	1.2	0	0	0	1	0	0	1.0
at The Citadel	02/02/19	4	1-2	.500	0-0	.000	0-0	.000	0	0	0	1.1	0	1	0	0	0	2	1.1
WESTERN CARO.	02/09/19	3	1-1	1.000	0-0	.000	0-0	.000	0	0	0	1.0	2	0	0	0	0	2	1.2
<b>UNC GREENSBORO</b>	02/16/19	1	0-0	.000	0-0	.000	0-0	.000	0	0	0	0.9	0	0	0	0	0	0	1.1
at Chattanooga	02/28/19	3	0-0	.000	0-0	.000	0-0	.000	0	0	0	0.9	0	0	0	0	0	0	1.0
at Samford	3/2/19	1	0-0	.000	0-0	.000	0-0	.000	0	0	0	0.8	0	0	0	0	0	0	0.9
vs VMI	03/09/19	3	1-2	.500	0-0	.000	0-0	.000	0	0	0	0.8	0	0	0	0	0	2	1.0
Totals	(	61	7-14	.500	0-0	.000	2-6	.333	4	8	12	0.8	4	2	0	4	1	16	1.0

Games played: 16 Minutes/game: 3.8 Points/game: 1.0 FG Pct: 50.0 FT Pct: 33.3

Rebounds/game: 0.8 Assists/game: 0.1 Assist/turnover ratio: 99.9 Steals/game: 0.1 Blocks/game: 0.3

						CA	REER S	STA	ΓIST	ICS										
			Total		3-Point		F-Throw	S		Rebo	unds								Scori	ng
Season	gp-gs	min/avg	fg-fga	pct	fg-fga	pct	ft-fta	pct	off	def	tot	avg	pf	fo	ast	to	blk	stl	pts	avg
2017-18	12-0	53/4.4	3-7	.429	0-0	.000	0-0	.000	3	6	9	0.8	8	0	2	0	1	1	6	0.5
2018-19	16-0	61/3.8	7-14	.500	0-0	.000	2-6	.333	4	8	12	0.8	4	0	2	0	4	1	16	1.0
TOTAL	28-0	114/4.1	10-21	.476	0-0	.000	2-6	.333	7	14	21	0.8	12	0	4	0	5	2	22	8.0



# FLETCHER MAGEE

## **SENIOR**

Guard • 6-4, 200 Orlando, Fla. The First Academy Sociology

## THE MAGEE FILE

(Career/Season Highs)

#### **Points**

Career 45, vs. Chattanooga (2/17/18) 32, at ETSU (2/7/19) Season

### **Field Goals**

Career 17, vs. Chattanooga (2/17/18) Season 11, vs. Samford (1/24/18)

#### **Field Goal Attempts**

Career 26, two times Season 24, vs. Samford (1/24/18) **3-Point Field Goals** 

## Career 11, vs. Chattanooga (2/17/18)

8, vs. Kentucky Christian Season

#### **3-Point Field Goal Attempts** Career 19, two times

Season 19, vs. Samford (1/24/18) **Free Throws** 

## Career

13, vs. Samford (2/9/17) Season 7, vs. Coppin State Rebounds

Career 8, two times 8, at South Carolina Season **Assists** 

Career 7, at C.Carolina (11/29/17) Season 5, vs. Samford (1/24/18)

#### **Blocks**

1. ten times Career Season 1, two times Steals

4, two times Career 3, at South Carolina Season

2017-18: Started in all 34 of Wofford's games ... Averaged a team high 22.1 points per game in a team high 33.6 minutes per game ... Shot 48.4% from the field (253-523), 43.9% from three (148-337) and 90.7% from the line (97-107) ... Led Wofford in scoring in 26 of 34 games and led all players in 23 games ... Scored 20+ points in 21 games, 30+ points in six games and 40+ points once ... Had 14 games with 5+ threes ... Made at least one three in all 34 game ... Had a doubledigit scoring streak of 76, the second longest streak ni the country, before it ended against Mercer on March 3rd in the quarterfinal round of the SoCon tournament ... In the season opener against South Carolina, also the opener of the Jerry Richardson Indoor Stadium, scored a game high 17 points in 37 minutes ... Went 10-14 from the field and 5-5 from three and scored 26 points with seven assists in a road win at Coastal Carolina ... Led Wofford to a 63-60 win over Georgia Tech with 36 points (12-22, 8-14 3-PT, 4-4 FT), tying his career high ...Led all players with 27 points in Wofford's win at No. 5 North Carolina, the defending national champions, in Wofford's first win over a Top 25 team in program history...Helped Wofford to a road win at Chattanooga by scoring a career high 45 points, setting a new Wofford record for points in a game in the Division I era ... In the win at Chattanooga, made 11 threes, a career high... Eleven threes is also tied for second in Southern Conference history for threes made in a game...Magee's 148 threes made on the season, which led the DI ranks, is second on the SoCon single-season chart behind only Steph Curry and is fifth in a season in NCAA Division I history ... Ended the season with a 90.7 career free throw percentage, first in the conference record books ... Named the SoCon Malcolm U. Pitt SoCon Player of the Year (media) and First Team All-SoCon.

				Total		3-Pointe	ers	Free th	rows		Rebou	nds							
Opponent	Date	gs	min	fg-fga	pct	3fg-fga	pct	ft-fta	pct	off	def	tot	avg	pf	а	t/o	blk	stl	pts avg
NORTH CAROLINA	11/06/18	*	36	7-23	.304	3-16	.188	4-4	1.000	0	0	0	0.0	0	0	3	0	0	21 21.0
at High Point	11/10/18	*	32	7-13	.538	5-8	.625	0-0	.000	1	4	5	2.5	1	0	1	0	1	19 20.0
CARVER	11/13/18	*	17	6-8	.750	5-7	.714	1-1	1.000	0	0	0	1.7	0	0	0	0	2	18 19.3
at Oklahoma	11/18/18	*	37	7-18	.389	5-13	.385	0-0	.000	1	2	3	2.0	4	1	1	1	2	19 19.3
COPPIN ST.	11/21/18	*	27	3-10	.300	3-8	.375	7-7	1.000	0	1	1	1.8	3	2	1	0	1	16 18.6
MARS HILL	11/23/18	*	25	6-14	.429	5-12	.417	1-1	1.000	0	2	2	1.8	1	1	2	0	2	18 18.5
at South Carolina	11/26/18	*	37	3-15	.200	2-11	.182	0-0	.000	0	8	8	2.7	1	2	2	0	3	8 17.0
ETSU	12/01/18	*	34	7-16	.438	5-12	.417	5-5	1.000	0	3	3	2.8	1	1	2	0	1	24 17.9
at Kansas	12/04/18	*	32	1-14	.071	0-9	.000	5-5	1.000	2	4	6	3.1	0	0	1	0	0	7 16.7
KY. CHRISTIAN	12/06/18	*	22	9-14	.643	8-12	.667	1-4	.250	1	5	6	3.4	0	1	0	1	0	27 17.7
COASTAL CARO.	12/09/18	*	33	5-14	.357	3-11	.273	5-5	1.000	0	2	2	3.3	2	3	1	0	0	18 17.7
UNC ASHEVILLE	12/15/18	*	26	4-11	.364	2-7	.286	2-2	1.000	1	1	2	3.2	2	3	1	1	1	12 17.3
at Mississippi State	12/19/18	*	36	7-13	.538	4-10	.400	6-6	1.000	0	4	4	3.2	2	2	2	0	0	24 17.8
at Western Caro.	12/29/18	*	30	4-15	.267	3-10	.300	3-3	1.000	1	0	1	3.1	1	2	1	0	0	14 17.5
THE CITADEL	01/03/19	*	32	7-10	.700	6-9	.667	4-4	1.000	0	2	2	3.0	2	2	0	0	1	24 17.9
MERCER	01/05/19	*	35	6-17	.353	5-14	.357	3-3	1.000	0	3	3	3.0	2	1	2	0	0	20 18.1
at UNC Greensboro	1/10/19	*	30	7-15	.467	3-8	.375	6-7	.857	1	0	1	2.9	1	2	1	0	0	23 18.4
at VMI	01/12/19	*	32	1-9	.111	1-7	.143	2-3	.667	0	2	2	2.8	3	1	1	0	1	5 17.6
FURMAN	01/19/19	*	38	8-17	.471	4-11	.364	2-2	1.000	0	1	1	2.7	0	1	4	0	1	22 17.8
SAMFORD	01/24/19	*	40	11-24	.458	7-19	.368	2-2	1.000	0	1	1	2.7	3	5	2	0	0	31 18.5
CHATTANOOGA	01/26/19	*	35	8-18	.444	6-13	.462	2-2	1.000	0	4	4	2.7	1	2	1	0	0	24 18.8
at Mercer	01/31/19	*	35	7-14	.500	5-9	.556	4-4	1.000	1	3	4	2.8	1	2	1	0	1	23 19.0
at The Citadel	02/02/19	*	26	4-8	.500	4-7	.571	8-8	1.000	0	1	1	2.7	1	1	3	0	1	20 19.0
at ETSU	2/7/19	*	40	9-20	.450	7-15	.467	7-9	.778	1	1	2	2.7	1	1	1	0	1	32 19.5
WESTERN CARO.	02/09/19	*	26	11-15	.733	8-11	.727	0-0	.000	0	1	1	2.6	0	1	1	0	0	30 20.0
VMI	02/14/19	*	30	6-14	.429	5-11	.455	1-1	1.000	0	3	3	2.6	3	1	2	0	0	18 19.9
UNC GREENSBORO	02/16/19	*	29	8-14	.571	7-11	.636	3-3	1.000	1	1	2	2.6	1	2	2	0	0	26 20.1
at Furman	02/23/19	*	31	9-18	.500	5-13	.385	0-0	.000	0	4	4	2.6	3	3	1	0	0	23 20.2
at Chattanooga	02/28/19	*	24	5-10	.500	5-7	.714	3-3	1.000	1	2	3	2.7	1	2	2	0	1	18 20.1
at Samford	3/2/19	*	31	13-21	.619	8-14	.571	2-2	1.000	1	3	4	2.7	1	4	0	0	3	36 20.7
vs VMI	03/09/19	*	25	4-11	.364	2-8	.250	1-2	.500	0	3	3	2.7	1	3	1	0	0	11 20.4
vs ETSU	03/10/19	*	33	10-14	.714	6-7	.857	0-1	.000	0	3	3	2.7	1	2	0	0	0	26 20.5
vs UNC Greensboro	03/11/19	*	34	4-15	.267	4-13	.308	8-9	.889	0	0	0	2.6	1	0	3	0	2	20 20.5
Totals		33	1030	214-482	.444	151-353	.428	98-108	.907	13	74	87	2.6	45	54	46	3	25	677 20.5

						CAF	REER ST	ΓΑΤΙ	STI	CS										
			Total		3-Point		F-Throw	'S		Rebo	unds								Scorir	ng
Season	gp-gs	min/avg	fg-fga	pct	fg-fga	pct	ft-fta	pct	off	def	tot	avg	pf	fo	ast	to	blk	stl	pts	avg
2015-16	32-22	921/28.8	133-282	.472	91-190	.479	86-93	.925	12	85	97	3.0	49	0	47	47	3	12	443	13.8
2016-17	33-32	1099/33.3	196-448	.438	112-265	.423	109-122	.893	10	100	110	3.3	44	0	61	55	5	24	613	18.6
2017-18	34-34	1144/33.6	253-523	.484	148-337	.439	97-107	.907	9	91	100	2.9	62	0	58	57	3	31	751	22.1
2018-19	33-33	1030/31.2	214-482	.444	151-353	.428	98-108	.907	13	74	87	2.6	45	0	54	46	3	25	677	20.5
TOTAL	132-121	4194/31.8	796-1735	.459	502-1145	.438	390-430	.907	44	350	394	3.0	200	0	220	205	14	92	2484	18.8



# ISAIAH **BIGELOW**

## **FRESHMAN**

Guard • 6-7, 185 Greensboro, N.C. Ben L. Smith Undeclared

### THE BIGELOW FILE **Points** Overall Season **Field Goals** Overall Season **Field Goal Attempts** Overall Season **3-Point Field Goals** Overall Season 3-Point Field Goal Attempts Overall Season **Free Throws** Overall Season Rebounds Overall Season **Assists** Overall Season **Blocks** Overall Season Steals Overall Season

2018-19: Redshirt

Prior to Wofford: Attended Ben L. Smith High School where he helped the Golden Eagles to a 28-4 record his senior season ... Ben L. Smith won the conference, conference tournament, and sections and earned a spot in the state semifinals ... Named First Team All-State, First Team AP All-State, District 7 Player of the Year, and Conference Player of the Year ... Averaged 18.4 points, 10.7 rebounds, and 2.4 assists per game in his senior campaign ... Finished his high school career with 983 points ... Chosen to play in the All-Star North vs. South game in which North Carolina emerged victorious, 129-108 ... Played AAU ball for Team Felton.

Personal: Born Jan. 5, 2000 ... Son of Carla Miller ... Undecided on a major.



# STORM MURPHY

## **SOPHOMORE**

Guard • 5-11 Middleton, Wisc. Middleton HS Business

5

# THE MURPHY FILE (Career/Season Highs)

**Points** 

 Career
 19, one time

 Season
 19, vs. VMI (2/14/19)

**Field Goals** 

Career 8, vs. Samford (2/7/18) Season 5, three times

**Field Goal Attempts** 

Career 12, one time Season 12, at Oklahoma

3-Point Field Goals

Career 4, one time Season 4, vs. The Citadel (1/3/19)

3-Point Field Goal Attempts

Career 8, two times
Season 8, at Oklahoma

**Free Throws** 

Career 5, vs. Samford (2/17/18) Season 2, two times

Rebounds

Career 7, one time Season 7, at Oklahoma

Assists

Career 9, vs. Central Michigan (3/16/18) Season 6, three times

Blocks

Career 1, vs. VMI (1/2/418)

Season

Steals

Career 5, vs. Central Michigan (3/16/18)
Season 2. five times

**2017-18** Played in all 34 games and started 29 games ... Averaged 6.3 points, 4.0 assists and 2.2 rebounds in 27.4 minutes per game ... Led the team with 135 assists on the year ... In the season opener against South Carolina, scored three points with a team high four assists in just 21 minutes off the bench ... Earned his first career start and had eight assists against North Florida ... At Texas Tech, led the Terriers with five assists ... Had three rebounds at UNC Asheville ... Scored seven points at Coastal Carolina ... Tallied seven points and three assists in the win over Georgia Tech ... Led all players with seven assists in the win over Furman ... Tallied eight points in a win at Samford ... Had five assists and three steals in a home win over Chattanooga ... One of five Terriers in double-figures with 10 points and six assists against Samford ... Scored 12 points with three assists and three rebounds at Western Carolina ... Led all players with four assists at Chattanooga ... Tallied a game high five assists and added four rebounds, two steals and a basket against UNCG ... At ETSU, totaled 12 points and four assists in the win ... Had eight points without a turnover against Mercer in the regular season finale ... Had a game high four steals and added four points and four rebounds in the win over Mercer in the SoCon quarterfinals ... Against UNCG in the SoCon semifinals, scored 13 points ... In the final game of the season, a CIT showdown against Central Michigan, set a new career high with nine assists ... Named to the SoCon All-Freshman team.

				Tota		3-Poin	ters	Free th	rows		Rebour	nds	- 1							
Opponent	Date	gs	min	fg-fga	pct	3fg-fga	pct	ft-fta	pct	off	def	tot	avg	pf	а		blk	stl	pts	avo
NORTH CAROLINA	11/06/18	*	31	5-8	.625	3-6	.500	2-2	1.000	0	2	2	2.0	1	6	4	0	0	15	15.0
at High Point	11/10/18	*	33	5-9	.556	2-4	.500	0-0	.000	0	1	1	1.5	0	3	3	0	1		13.5
CARVER	11/13/18	*	17	3-7	.429	1-4	.250	1-2	.500	0	1	1	1.3	1	6	1	0	2		11.7
at Oklahoma	11/18/18	*	31	4-12	.333	2-8	.250	0-0	.000	0	7	7	2.8	3	1	2	0	0	10	11.3
COPPIN ST.	11/21/18	*	22	3-5	.600	2-2	1.000	0-0	.000	0	2	2	2.6	0	5	1	0	1	8	10.€
MARS HILL	11/23/18	*	22	1-5	.200	0-2	.000	0-0	.000	2	0	2	2.5	3	5	0	0	1	2	9.2
ETSU	12/01/18	*	21	2-2	1.000	0-0	.000	2-2	1.000	0	1	1	2.3	4	3	1	0	0	6	8.7
at Kansas	12/04/18	*	23	2-7	.286	1-4	.250	0-0	.000	0	2	2	2.3	1	2	0	0	0	5	8.3
KY. CHRISTIAN	12/06/18		15	3-6	.500	1-2	.500	0-0	.000	0	1	1	2.1	1	4	0	0	2	7	8.1
COASTAL CARO.	12/09/18	*	33	3-5	.600	2-4	.500	5-6	.833	0	3	3	2.2	1	3	2	0	1	13	8.6
UNC ASHEVILLE	12/15/18	*	21	3-4	.750	2-3	.667	1-1	1.000	0	0	0	2.0	1	4	1	0	1	9	8.6
at Mississippi State	12/19/18	*	25	3-5	.600	2-2	1.000	0-0	.000	0	1	1	1.9	2	3	1	0	1	8	8.6
at Western Caro.	12/29/18	*	21	2-4	.500	0-1	.000	1-2	.500	1	3	4	2.1	2	2	0	0	0	5	8.3
THE CITADEL	01/03/19	*	25	5-8	.625	4-6	.667	0-0	.000	1	2	3	2.1	3	4	3	0	0	14	8.7
MERCER	01/05/19	*	26	4-6	.667	2-4	.500	0-0	.000	0	1	1	2.1	3	6	0	0	1	10	8.8
at UNC Greensboro	1/10/19	*	25	0-3	.000	0-0	.000	0-0	.000	0	4	4	2.2	1	1	3	0	0	0	8.3
at VMI	01/12/19	*	27	3-5	.600	1-2	.500	0-0	.000	0	0	0	2.1	1	3	2	0	2	7	8.2
FURMAN	01/19/19	*	32	2-6	.333	2-5	.400	0-0	.000	0	3	3	2.1	1	3	2	0	0	6	8.1
SAMFORD	01/24/19	*	33	4-4	1.000	3-3	1.000	0-1	.000	0	0	0	2.0	2	2	3	0	1	11	8.2
CHATTANOOGA	01/26/19	*	25	0-4	.000	0-3	.000	0-0	.000	0	1	1	2.0	1	3	0	0	1	0	7.8
at Mercer	01/31/19	*	27	2-4	.500	1-1	1.000	2-2	1.000	0	1	1	1.9	4	2	0	0	1	7	7.8
at The Citadel	02/02/19	*	23	4-6	.667	4-4	1.000	0-0	.000	0	1	1	1.9	2	3	0	0	0	12	8.0
at ETSU	2/7/19	*	39	5-7	.714	2-4	.500	0-0	.000	0	2	2	1.9	1	1	3	0	1	12	8.1
WESTERN CARO.	02/09/19	*	15	1-3	.333	0-1	.000	0-0	.000	0	0	0	1.8	2	1	0	0	0	2	7.9
VMI	02/14/19	*	28	7-10	.700	3-5	.600	2-2	1.000	0	2	2	1.8	1	4	2	0	0	19	8.3
UNC GREENSBORO	02/16/19	*	26	2-5	.400	1-2	.500	4-4	1.000	0	2	2	1.8	1	4	1	0	2	9	8.3
at Furman	02/23/19	*	29	2-5	.400	1-3	.333	0-0	.000	0	0	0	1.7	0	3	0	0	1	5	8.2
at Chattanooga	02/28/19	*	17	3-5	.600	0-1	.000	0-0	.000	0	0	0	1.7	1	3	0	0	0	6	8.1
at Samford	3/2/19	*	21	1-3	.333	0-1	.000	2-2	1.000	0	1	1	1.7	4	2	0	1	1	4	8.0
vs VMI	03/09/19	*	25	4-7	.571	3-5	.600	0-0	.000	0	3	3	1.7	1	4	0	0	0	11	8.1
vs ETSU	03/10/19	*	26	1-3	.333	1-2	.500	3-4	.750	0	3	3	1.7	3	4	4	0	2	6	8.0
vs UNC Greensboro	03/11/19	*	36	2-6	.333	1-3	.333	2-2	1.000	0	1	1	1.7	3	3	1	0	0	7	8.0
Totals		31	820	91-179	.508	47-97	.485	27-32	.844	4	51	55	1.7	55 1	03	40	1	23	256	8.0

					C	ARE	ER STA	TIS	TICS	5										
			Total		3-Point	S		Rebo	unds								Scorir	ng		
Season	gp-gs	min/avg	fg-fga	pct	fg-fga	pct	ft-fta	pct	off	def	tot	avg	pf	fo	ast	to	blk	stl	pts	avg
2017-18 2018-19 TOTAL	34-29 32-31 66-60	932/27.4 820/25.6 1752/26.5	70-160 91-179 161-339	.438 .508 .475	41-107 47-97 88-204	.383 .485 .431	32-38 27-32 59-70	.842 .844 .843	7 4 11	68 51 119	75 55 130	2.2 1.7 2.0	44 55 99	0 0 0	135 103 238	56 40 96	1 1 2	30 23 53	213 256 469	6.3 8.0 7.1



### NATHAN **HOOVER**

### **JUNIOR**

Guard • 6-4, 185 Memphis, Tenn. **Arlington HS** Undeclared

### THE HOOVER FILE (Career/Season Highs)

**Points** 

Career 30 one time Season 30, at South Carolina

**Field Goals** 

Career 10, two times 10, two times Season

**Field Goal Attempts** 

Career 15, two time Season 15, at South Carolina

3-Point Field Goals

9. one time Career Season 9, at South Carolina

**3-Point Field Goal Attempts** 

Career 12, one time 12, at South Carolina Season **Free Throws** 

Career 10, one time Season 10, vs. Coastal Carolina

Rebounds

7. two times Career Season 5, four times **Assists** 

Career

7, one time 4, vs. The Citadel (1/3/19) Season

**Blocks** 

Career 1, four times Season

Steals

Career 3, two times Season 2, two times

2017-18: Saw action in all 34 games and started 18 ... Averaged 11.0 points, 2.6 rebounds and 1.4 assists in 27.1 minutes played ... Scored nine points in the season opener against South Carolina ... At California, led all players with seven assists and added six points ... Shot 50% from both the field (7-14) and from three (4-8), and scored 18 points with five assists in the win over Bob Jones ... Led the Terriers with 16 points and shot 50% (5-10) at Texas Tech ... Followed that up with 18 points (6-11 FG), two assists and two steals at UNC Asheville .... Netted eight points in the upset win at No. 5 North Carolina ... Played 10 minutes at UNCG ... Tallied four points and three steals in the win against VMI ... Led Wofford with 21 points (6-12 FG, 5-8 3 PT FG, 4-6 FT), a new career high, and paced the Terriers past The Citadel ... Finished with seven points and five rebounds at VMI ... Scored six points against ETSU ... Against Western Carolina, scored 17 points on 6-12 shooting with two assists and two rebounds ... Scored 13 points on 50% shooting at The Citadel ... Totaled 23 points (8-12 FG, 5-8 3 PT FG, 2-2 FT) and pulled down five rebounds in the home win over Samford ... Scored 10 points and added seven rebounds at Furman ... Had 13 points and seven rebounds at Western Carolina ... Scored 16 points, pulled down five rebounds and had a game high three steals against UNCG ... Tallied 13 points in the win at ETSU ... Had 12 points and six assists against Mercer in the home finale ... Led Wofford with 22 points against Mercer in the SoCon quarterfinals ... Netted nine points against UNCG in the SoCon semifinals and was named Second-Team All Tournament for his play.

				Total	- 1	3-Point	ers	Free th	rows		Rebou	nds	- 1							
Opponent	Date	gs	min	fg-fga	pct	3fg-fga	pct	ft-fta	pct	off	def	tot	avg	pf	а	t/o	blk	stl	pts	avg
NORTH CAROLINA	11/06/18	*	33	3-12	.250	2-6	.333	4-4	1.000	0	1	1	1.0	1	0	0	0	2	12	12.0
at High Point	11/10/18	*	30	3-7	.429	2-4	.500	0-0	.000	1	1	2	1.5	0	2	0	0	0	8	10.0
CARVER	11/13/18	*	14	4-6	.667	1-3	.333	0-0	.000	0	1	1	1.3	0	1	0	0	0	9	9.7
at Oklahoma	11/18/18	*	35	3-10	.300	3-7	.429	1-2	.500	2	3	5	2.3	2	1	2	0	0	10	9.8
COPPIN ST.	11/21/18	*	23	2-9	.222	2-6	.333	2-2	1.000	0	4	4	2.6	1	1	3	0	0	8	9.4
MARS HILL	11/23/18	*	23	5-8	.625	4-6	.667	3-3	1.000	1	0	1	2.3	1	0	1	0	2	17	10.7
at South Carolina	11/26/18	*	37	9-15	.600	9-12	.750	3-3	1.000	0	4	4	2.6	4	1	2	0	1	30	13.4
ETSU	12/01/18	*	30	2-7	.286	2-5	.400	3-4	.750	0	3	3	2.6	1	1	0	0	1	9	12.9
at Kansas	12/04/18	*	24	2-7	.286	0-4	.000	0-0	.000	0	3	3	2.7	1	0	3	0	0	4	11.9
KY. CHRISTIAN	12/06/18	*	17	6-14	.429	3-10	.300	3-3	1.000	1	4	5	2.9	2	0	0	0	0	18	12.5
COASTAL CARO.	12/09/18	*	30	2-9	.222	1-6	.167	10-10	1.000	1	2	3	2.9	1	1	0	0	1	15	12.7
UNC ASHEVILLE	12/15/18	*	23	7-10	.700	4-5	.800	1-2	.500	0	3	3	2.9	3	2	0	0	0	19	13.3
at Mississippi State	12/19/18	*	33	5-12	.417	3-5	.600	2-2	1.000	1	0	1	2.8	3	1	0	0	1	15	13.4
at Western Caro.	12/29/18	*	23	1-7	.143	0-1	.000	3-4	.750	0	3	3	2.8	1	1	2	0	1	5	12.8
THE CITADEL	01/03/19	*	27	10-13	.769	2-4	.500	0-0	.000	0	3	3	2.8	1	4	1	0	2	22	13.4
MERCER	01/05/19	*	26	4-8	.500	1-4	.250	3-3	1.000	0	1	1	2.7	2	2	1	0	1	12	13.3
at UNC Greensboro	1/10/19	*	31	5-12	.417	4-7	.571	0-0	.000	0	1	1	2.6	1	1	1	0	0	14	13.4
at VMI	01/12/19	*	36	10-19	.526	3-9	.333	2-3	.667	0	2	2	2.6	3	0	0	0	1	25	14.0
FURMAN	01/19/19	*	32	2-9	.222	1-6	.167	2-2	1.000	0	4	4	2.6	2	1	1	0	0	7	13.6
SAMFORD	01/24/19	*	33	8-14	.571	4-7	.571	3-3	1.000	0	1	1	2.6	4	0	0	0	0	23	14.1
CHATTANOOGA	01/26/19	*	28	2-8	.250	1-2	.500	2-2	1.000	0	1	1	2.5	0	0	0	0	1	7	13.8
at Mercer	01/31/19	*	32	5-9	.556	5-8	.625	3-3	1.000	0	2	2	2.5	1	3	0	0	0	18	14.0
at The Citadel	02/02/19	*	23	4-8	.500	4-7	.571	0-0	.000	0	0	0	2.3	1	2	2	0	0	12	13.9
at ETSU	2/7/19	*	38	2-5	.400	2-4	.500	0-0	.000	0	5	5	2.5	0	2	0	0	0	6	13.5
WESTERN CARO.	02/09/19	*	20	4-8	.500	2-5	.400	0-0	.000	0	4	4	2.5	0	0	0	1	0	10	13.4
VMI	02/14/19	*	25	2-6	.333	1-4	.250	4-5	.800	0	0	0	2.4	3	2	1	0	1	9	13.2
UNC GREENSBORO	02/16/19	*	28	4-10	.400	2-6	.333	3-3	1.000	0	1	1	2.4	2	1	0	0	1	13	13.2
at Furman	02/23/19	*	30	2-5	.400	2-5	.400	0-0	.000	1	3	4	2.4	1	1	0	0	0	6	13.0
at Chattanooga	02/28/19	*	25	4-8	.500	1-2	.500	2-2	1.000	Ó	2	2	2.4	1	2	1	0	2	11	12.9
at Samford	3/2/19	*	29	6-11	.545	4-7	.571	1-2	.500	0	0	0	2.3	0	0	0	0	0	17	13.0
vs VMI	03/09/19	*	25	6-11	.545	4-7	.571	1-1	1.000	0	3	3	2.4	1	0	0	0	1	17	13.2
vs ETSU	03/10/19	*	32	3-9	.333	3-5	.600	1-2	.500	0	3	3	2.4	1	2	1	0	1	10	13.1
vs UNC Greensboro	03/11/19	*	37	5-9	.556	2-5	.400	8-8	1.000	1	4	5	2.5	1	0	1	0	1	20	13.3
Totals		33	932	142-315	.451	84-184	.457	70-78	.897	9	72	81	2.5	46	35	23	1	21	438	13.3

						CAF	REER ST	ATI:	STIC	ZS										
			Total		3-Point		F-Throw	'S		Rebo	unds								Scori	ng
Season	gp-gs	min/avg	fg-fga	pct	fg-fga	pct	ft-fta	pct	off	def	tot	avg	pf	fo	ast	to	blk	stl	pts	avg
2016-17	33-15	821/24.9	86-224	.384	53-150	.353	31-37	.838	21	57	78	2.4	45	0	35	32	2	6	256	7.8
2017-18	34-18	922/27.1	125-294	.425	70-173	.405	54-65	.831	16	73	89	2.6	40	0	46	37	2	22	374	11.0
2018-19	33-33	932/28.2	142-315	.451	84-184	.457	70-78	.897	9	72	81	2.5	46	0	35	23	1	21	438	13.3
TOTAL	100-66	2675/26.8	353-833	.424	207-507	.408	155-180	.861	46	202	248	2.5	131	0	116	92	5	49	1068	10.7



## RYAN LARSON

### FRESHMAN

Guard • 6-1, 175 St. Paul, Minn. Cretin Durham Hall Business

### THE LARSON FILE (Career/Season Highs)

**Points** 

11, one time Career Season 11, vs. Carver College

**Field Goals** 

Career 4, two times Season 4, two times

**Field Goal Attempts** 

7, one time Career 7, vs. Kentucky Christian Season

**3-Point Field Goals** 

Career 3, three times Season

3-Point Field Goal Attempts

4, one time Career Season 4, vs. Carver College

**Free Throws** 

Career 2. five times Season

Rebounds

Career 4, two times

Season 4, two times

Assists

Career 9, one time Season 9, vs. Kentucky Christian

**Blocks** 

Career

Season Steals

Career 4, one time Season 4, vs. UNC Asheville (12/15/19)

Prior to Wofford: Graduated from Cretin-Durham Hall High School, where he played his junior and senior seasons ... Spent his freshman and sophomore seasons at Braham High ... Won a state championship his senior season with Cretin-Durham and one in his sophomore season with Braham ... Led Cretin-Durham to a 30-2 record his senior season en route to the 4A State Championship ... His junior season, the Raiders amassed a 26-6 record and finished fifth in the state ... In his freshman and sophomore seasons at Braham, Larson helped the Bombers to 56 wins and just six losses, including a 30-2 record and a state championship his sophomore season ... Named to the All-Star team his senior season ... Named All-Tournament his senior year ... Named First Team All-State as he averaged 15 points, 10 assists, five rebounds and three steals per game while leading the state in both assists and steals his senior season ... Junior year, named All-Conference and again led the state in assists, while he surpassed 1,000 career points ... Also led the state in assists his sophomore season ... Played for Howard Pulley on the EYBL AAU circuit.

Personal: June 8, 2000 ... Son of John and Jennifer Larson ... Brother, John, plays football at the University of Minnesota Duluth ... Plans to major in business.

				Tota	al	3-Poin	ters	Free th	rows		Rebou	nds	- 1							
Opponent	Date	gs	min	fg-fga	pct	3fg-fga	pct	ft-fta	pct	off	def	tot	avg	pf	a		blk	stl	pts	avg
NORTH CAROLINA	11/06/18		10	0-2	.000	0-2	.000	0-0	.000	0	0	0	0.0	1	1	0	0	0	0	0.0
at High Point	11/10/18		8	0-1	.000	0-1	.000	0-0	.000	0	0	0	0.0	1	0	1	0	1	0	0.0
CARVER	11/13/18		12	4-5	.800	3-4	.750	0-0	.000	0	0	0	0.0	0	2	0	0	0	11	3.7
at Oklahoma	11/18/18		9	0-0	.000	0-0	.000	2-2	1.000	0	1	1	0.3	2	1	0	0	0	2	3.3
COPPIN ST.	11/21/18		18	2-3	.667	1-1	1.000	1-2	.500	1	2	3	0.8	1	4	2	0	2	6	3.8
MARS HILL	11/23/18		20	1-2	.500	1-1	1.000	0-0	.000	0	1	1	0.8	2	4	1	0	0	3	3.7
at South Carolina	11/26/18	*	30	4-4	1.000	0-0	.000	1-2	.500	0	4	4	1.3	0	8	4	0	2	9	4.4
ETSU	12/01/18		20	1-2	.500	0-0	.000	2-2	1.000	0	2	2	1.4	1	2	3	0	0	4	4.4
at Kansas	12/04/18		17	0-2	.000	0-1	.000	0-0	.000	0	2	2	1.4	1	1	2	0	1	0	3.9
KY. CHRISTIAN	12/06/18	×	21	3-7	.429	1-3	.333	0-0	.000	1	2	3	1.6	2	9	3	0	1	7	4.2
COASTAL CARO.	12/09/18		10	0-2	.000	0-2	.000	0-0	.000	0	2	2	1.6	1	0	1	0	0	0	3.8
UNC ASHEVILLE	12/15/18		15	2-3	.667	1-1	1.000	0-0	.000	0	1	1	1.6	2	3	1	0	4	5	3.9
at Mississippi State	12/19/18		15	0-1	.000	0-0	.000	2-2	1.000	0	2	2	1.6	3	2	1	0	0	2	3.8
at Western Caro.	12/29/18		19	3-4	.750	0-0	.000	1-2	.500	0	1	1	1.6	0	1	1	0	2	7	4.0
THE CITADEL	01/03/19		15	2-3	.667	1-2	.500	0-0	.000	0	1	1	1.5	1	2	1	0	0	5	4.1
MERCER	01/05/19		14	1-1	1.000	0-0	.000	0-0	.000	0	2	2	1.6	2	1	4	0	0	2	3.9
at UNC Greensboro	1/10/19		14	0-0	.000	0-0	.000	2-2	1.000	1	0	1	1.5	3	1	1	0	0	2	3.8
at VMI	01/12/19		14	2-2	1.000	0-0	.000	2-2	1.000	0	1	1	1.5	2	2	1	0	1	6	3.9
FURMAN	01/19/19		8	0-2	.000	0-0	.000	0-0	.000	0	0	0	1.4	1	0	1	0	2	0	3.7
SAMFORD	01/24/19		12	0-3	.000	0-3	.000	0-0	.000	0	0	0	1.4	0	0	1	0	0	0	3.6
CHATTANOOGA	01/26/19		15	0-0	.000	0-0	.000	0-0	.000	1	3	4	1.5	0	4	0	0	0	0	3.4
at Mercer	01/31/19		13	1-4	.250	0-2	.000	0-0	.000	1	1	2	1.5	0	1	1	0	1	2	3.3
at The Citadel	02/02/19		13	2-3	.667	1-2	.500	0-0	.000	0	2	2	1.5	1	8	0	0	0	5	3.4
at ETSU	2/7/19		6	1-1	1.000	0-0	.000	0-0	.000	0	0	0	1.5	2	2	2	0	1	2	3.3
WESTERN CARO.	02/09/19		25	4-8	.500	0-1	.000	0-0	.000	0	1	1	1.4	0	2	2	0	3	8	3.5
VMI	02/14/19		12	2-3	.667	1-1	1.000	0-1	.000	0	0	0	1.4	0	3	0	0	1	5	3.6
UNC GREENSBORO	02/16/19		14	3-3	1.000	3-3	1.000	0-0	.000	0	0	0	1.3	1	1	2	0	3	9	3.8
at Furman	02/23/19		11	0-3	.000	0-2	.000	0-0	.000	0	0	0	1.3	1	0	1	0	1	0	3.6
at Chattanooga	02/28/19		23	0-6	.000	0-4	.000	2-2	1.000	0	1	1	1.3	0	6	0	0	0	2	3.6
at Samford	3/2/19		19	0-2	.000	0-2	.000	0-0	.000	0	1	1	1.3	1	2	1	0	0	0	3.5
vs VMI	03/09/19		13	0-2	.000	0-2	.000	0-0	.000	0	3	3	1.3	0	3	1	0	1	0	3.4
vs ETSU	03/10/19		14	1-2	.500	0-0	.000	0-0	.000	0	2	2	1.3	1	1	2	0	1	2	3.3
vs UNC Greensboro	03/11/19		4	0-0	.000	0-0	.000	0-0	.000	Ö	0	0	1.3	0	0	1	0	Ö	0	3.2
Totals	00,11710	2	483	39-86	.453	13-40	.325	15-19	.789	5	38	43	1.3	33	77	42	0	28	106	3.2
. 0.00.0		-	.50	55 00	. 100	.0 10	.520	.0 10	00	U	50	,0		-00				_0	. 50	0.2



# **ALEX MICHAEL**

### **FRESHMAN**

Guard • 6-6, 205 Greensboro, N.C. Greensboro Day Undeclared

12

### THE MICHAEL FILE

(Career/Season Highs)

Points

Career

Career 4, one time Season 4 vs. Carver (11/13/19)

**Field Goals** 

Career 2, one time Season 2, vs. Carver (11/13/19)

**Field Goal Attempts** 

Career 2, one time Season 2, vs. Carver (11/13/19)

**3-Point Field Goals** 

Season
3-Point Field Goal Attempts

Career Season

Free Throws
Career
Season

Rebounds

Career 1, vs. UNC Asheville (12/15/19)

Season

Assists

Career 1, at The Citadel (2/2/19)

Season Blocks

Career Season

Steals

Career 3, one time Season 3, vs. Carver (11/13/19) **Prior to Wofford:** Played at Greensboro Day School for Hall of Fame coach Freddie Johnson where he was a co-captain ... Helped Greensboro Day to 122 wins and three state championships ... Won the Haeco Invitational four times and played in the Dick's National twice .... Played AAU with Team CP3.

**Personal**: Born March 29, 1999...Son of Shannon and Meg Michael...Father played football at Duke for Steve Spurrier... Undecided on major.

			Tota	al	3-Point	ers	Free th	rows		Rebou	nds								
Opponent	Date gs	min	fg-fga	pct	3fg-fga	pct	ft-fta	pct	off	def	tot	avg	pf	а	t/o	blk	stl	pts	avg
CARVER	11/13/18	12	2-2	1.000	0-0	.000	0-0	.000	0	0	0	0.0	1	0	0	0	3	4	4.0
COPPIN ST.	11/21/18	2	1-1	1.000	0-0	.000	0-0	.000	0	0	0	0.0	0	0	1	0	0	2	3.0
MARS HILL	11/23/18	4	0-0	.000	0-0	.000	0-0	.000	0	0	0	0.0	0	0	0	0	0	0	2.0
at Kansas	12/04/18	1	0-1	.000	0-0	.000	0-0	.000	0	0	0	0.0	0	0	0	0	0	0	1.5
UNC ASHEVILLE	12/15/18	4	0-0	.000	0-0	.000	0-0	.000	0	1	1	0.2	1	0	0	0	0	0	1.2
THE CITADEL	01/03/19	2	0-0	.000	0-0	.000	0-0	.000	0	0	0	0.2	0	1	0	0	1	0	1.0
at UNC Greensboro	1/10/19	1	0-0	.000	0-0	.000	0-0	.000	0	0	0	0.1	0	0	0	0	0	0	0.9
at VMI	01/12/19	1	0-0	.000	0-0	.000	0-0	.000	0	0	0	0.1	0	0	0	0	0	0	0.8
at The Citadel	02/02/19	3	0-0	.000	0-0	.000	0-0	.000	0	0	0	0.1	0	0	0	0	0	0	0.7
WESTERN CARO.	02/09/19	3	1-1	1.000	0-0	.000	0-0	.000	0	0	0	0.1	0	0	0	0	0	2	0.8
UNC GREENSBORO	02/16/19	1	0-1	.000	0-1	.000	0-0	.000	0	1	1	0.2	0	0	0	0	0	0	0.7
at Chattanooga	02/28/19	1	0-0	.000	0-0	.000	0-0	.000	0	1	1	0.3	0	0	1	0	0	0	0.7
vs VMI	03/09/19	2	0-0	.000	0-0	.000	0-0	.000	1	1	2	0.4	1	1	0	0	0	0	0.6
Totals	0	37	4-6	.667	0-1	.000	0-0	.000	1	4	5	0.4	3	2	2	0	4	8	0.6

- . . . .



# DREW COTTRELL

### **FRESHMAN**

Guard • 6-4, 190 Flowery Branch, Ga. Lakeview Academy Undecided

14

### THE COTTRELL FILE

(Career/Season Highs)

**Points** 

Career 3, one time Season 3, vs. Kentucky Christian

**Field Goals** 

Career 1, one time Season 1, vs. Kentucky Christian

**Field Goal Attempts** 

Career 4, one time Season 4, vs. Kentucky Christian

3-Point Field Goals

Career --Season --

**3-Point Field Goal Attempts** 

Career 1, one time Season 1, vs. Kentucky Christian

Free Throws

Career Season Rebounds

Career 2, two times Season 2, two times

**Assists** *Career* 

Career 1, two times Season

Blocks

Career 1, at The Citadel (2/2/19)

Season Steals

Career 1, at The Citadel (2/2/19) Season -- emy ... Helped Lakeview to 88 wins and four state tournament berths ... Scored over 1,300 career points and added 240 assists and 170 steals ... Finished his high school career shooting 56% from the field, 42% from three and 82% from the free throw line.

Prior to Wofford: Two-time Region Player of the Year and two-time All State selection at Lakeview Acad-

**Personal:** Born January 4, 1999 ... Son of Todd and Kim Cottrell ... Father was a quarterback at Western Carolina ... Grandfather, Steve, was head basketball coach at Western Carolina from 1977-1987 and had a 145-133 overall record ... Cousin, Josh, is a freshman on the basketball team at Western Carolina ... Undecided on major.

			То	tal	3-Poi	nters	Free th	nrows		Rebou	nds								
Opponent	Date	gs min	fg-fga	pct	3fg-fga	pct	ft-fta	pct	off	def	tot	avg	pf	а	t/o	blk	stl	pts	avg
CARVER	11/13/18	12	0-2	.000	0-0	.000	0-0	.000	0	2	2	2.0	1	0	3	0	0	0	0.0
COPPIN ST.	11/21/18	2	0-0	.000	0-0	.000	0-0	.000	0	0	0	1.0	0	0	0	0	0	0	0.0
MARS HILL	11/23/18	7	0-2	.000	0-2	.000	0-0	.000	0	0	0	0.7	0	0	0	0	0	0	0.0
at Kansas	12/04/18	1	0-0	.000	0-0	.000	0-0	.000	0	0	0	0.5	0	0	0	0	0	0	0.0
KY. CHRISTIAN	12/06/18	9	1-4	.250	1-3	.333	0-0	.000	0	2	2	8.0	3	0	0	0	0	3	0.6
UNC ASHEVILLE	12/15/18	6	0-0	.000	0-0	.000	0-0	.000	0	0	0	0.7	1	1	0	0	0	0	0.5
THE CITADEL	01/03/19	2	0-0	.000	0-0	.000	0-0	.000	0	0	0	0.6	1	0	0	0	0	0	0.4
at UNC Greensboro	1/10/19	1	0-0	.000	0-0	.000	0-0	.000	0	0	0	0.5	0	0	0	0	0	0	0.4
at The Citadel	02/02/19	3	0-0	.000	0-0	.000	0-0	.000	0	0	0	0.4	0	0	1	1	1	0	0.3
WESTERN CARO.	02/09/19	3	0-0	.000	0-0	.000	0-1	.000	0	1	1	0.5	0	1	0	0	0	0	0.3
UNC GREENSBORO	02/16/19	1	0-0	.000	0-0	.000	0-0	.000	0	0	0	0.5	0	0	0	0	0	0	0.3
at Chattanooga	02/28/19	3	0-0	.000	0-0	.000	0-0	.000	0	0	0	0.4	1	0	0	0	0	0	0.3
at Samford	3/2/19	1	0-0	.000	0-0	.000	0-0	.000	0	0	0	0.4	1	0	0	0	0	0	0.2
vs VMI	03/09/19	2	0-2	.000	0-2	.000	0-0	.000	0	0	0	0.4	1	0	0	0	0	0	0.2
Totals		0 53	1-10	.100	1-7	.143	0-1	.000	0	5	5	0.4	9	2	4	1	1	3	0.2



## TREVOR **STUMPE**

### **JUNIOR**

Guard • 6-5, 215 Plainfield, III. Plainfield North HS **Biology** 



### TREVOR // Stump

### THE STUMPE FILE

(Career/Season Highs)

**Points** 

20, vs. Furman (1/13/18) Career Season 7, at The Citadel (2/2/19)

**Field Goals** 

8, vs. Samford (1/18/18) Career Season 3, at The Citadel (2/2/19)

**Field Goal Attempts** 

14, vs. Samford (1/18/18) Career Season 6, at The Citadel (2/2/19)

3-Point Field Goals

4, two times 1, at The Citadel (2/2/19) Season **3-Point Field Goal Attempts** 

8, vs. UNCG (12/30/17) Career Season 3, vs. Western Carolina

**Free Throws** 

Career 10, vs. The Citadel (1/6/18) 1, at Mercer (1/31/19) Season

Rebounds

Career 10, vs. Mercer (2/3/18) Season 2, three times

**Assists** 

Career 7, vs. Samford (1/18/18) 5, vs. VMI (2/14/19)

Season

**Blocks** 

Career 1, three times (11/18/17) Season 1, two times

**Steals** 


4, vs. Western Carolina (1/29/18) Career 1, two times

Season

2017-18: Played in 29 contests and started 25 ... Averaged 10.8 points and 4.2 rebounds in 26.7 minutes per game ... Missed the first five games due to injury ... Finished 5-7 from the floor and 4-7 from three and set a new career high with 16 points at Coastal Carolina ... Scored eight points in the home win over Georgia Tech ... Started in the win at No. 5 North Carolina and had nine points and three assists ... Finished one rebound short of a double-double with 15 points, nine rebounds, and three assists at UNCG in the SoCon opener ... Shot 60% and tallied 177 points, five rebounds, three steals and two assists against VMI ... Scored 19 points, including 10 from the line (10-12) and had a team high four assists in a win over The Citadel ... Had 11 points in the win against Harvard ... Against Furman at home, went 7-10 from the field, 4-6 from three and 2-2 from the line to lead Wofford with 20 points ... Scored 18 points and led Wofford with seven assists in a win at Samford ... Tallied 10 points and seven rebounds in the home win over Chattanooga ... Led Wofford with 19 points as he went 6-10 from the field, 3-4 from three and 4-4 from the line at VMI ... Scored eight points against ETSU ... Shot 50% from both the floor (6-12) and from deep (3-6) and had 17 points with a team high four assists and team high four steals ... Totaled six points and seven rebounds at The Citadel ... Earned his first career double-double with 12 points and 10 rebounds at Mercer ... Was one of four Terriers in double-figures with 12 points and six rebounds against Mercer in the regular season finale.

			Tota	al	3-Poir	nters	Free th	rows		Rebou	nds								
Opponent	Date	gs min	fg-fga	pct	3fg-fga	pct	ft-fta	pct	off	def	tot	avg	pf	а	t/o	blk	stl	pts	avg
at Mercer	01/31/19	24	0-5	.000	0-4	.000	1-2	.500	0	2	2	2.0	2	1	1	0	1	1	1.0
at The Citadel	02/02/19	17	3-6	.500	1-3	.333	0-0	.000	1	1	2	2.0	3	0	0	1	0	7	4.0
at ETSU	2/7/19	7	0-1	.000	0-0	.000	0-0	.000	0	0	0	1.3	1	1	0	0	0	0	2.7
WESTERN CARO.	02/09/19	11	0-5	.000	0-3	.000	0-0	.000	1	1	2	1.5	2	0	1	1	1	0	2.0
VMI	02/14/19	24	2-3	.667	1-1	1.000	1-2	.500	0	1	1	1.4	3	5	2	0	1	6	2.8
UNC GREENSBORO	02/16/19	1	0-0	.000	0-0	.000	0-0	.000	0	0	0	1.2	0	0	0	0	0	0	2.3
at Chattanooga	02/28/19	5	0-0	.000	0-0	.000	0-0	.000	1	0	1	1.1	2	0	0	0	0	0	2.0
vs VMI	03/09/19	10	3-4	.750	0-1	.000	0-0	.000	1	0	1	1.1	3	1	0	0	0	6	2.5
Totals		0 99	8-24	333	2-12	.167	2-4	500	4	5	9	11	16	8	4	2	3	20	2.5

						CA	AREER	STAT	ΓIST	ICS										
			Total		3-Point		F-Throw	/S		Rebo	unds								Scori	ng
Season	gp-gs	min/avg	fg-fga	pct	fg-fga	pct	ft-fta	pct	off	def	tot	avg	pf	fo	ast	to	blk	stl	pts	avg
2015-16	17-0	108/6.4	16-31	.516	5-15	.333	7-7	1.000	2	7	9	0.5	16	0	6	2	0	2	44	2.6
2016-17	2-0	11/5.5	1-4	.250	1-2	.500	0-0	.000	2	1	3	1.5	2	0	3	0	0	1	3	1.5
2017-18	29-25	775/26.7	104-226	.460	47-110	.427	57-66	.864	37	84	121	4.2	79	3	62	42	3	25	312	10.8
2018-19	8-0	99/12.4	8-24	.333	2-12	.167	2-4	.500	4	5	9	1.1	16	0	8	4	2	3	20	2.5
TOTAL	56-25	993/17.7	129-285	.453	55-139	.396	66-77	.857	45	97	142	2.5	113	3	79	48	5	31	379	6.8



## TRAY **HOLLOWELL**

### **SOPHOMORE**

Guard • 6-2, 185 Hopkinsville, Ky. **University Heights Academy Undeclared** 

### Tr-Ey // Hollowell

### THE HOLLOWELL FILE

(Career/Season Highs)

**Points** 

Career 14, one time Season 14, vs. UNC Asheville

**Field Goals** 

5, one time Career Season 5, vs. Coppin State

**Field Goal Attempts** 

Career 10, two times Season 10, two times

**3-Point Field Goals** 

3, three times Career Season 3, two times **3-Point Field Goal Attempts** 

6, four times Career 6, three times Season

**Free Throws** 

Career 2, three times

Season Rebounds

Career 6, one time Season 6, vs. Coppin State

**Assists** 

5, one time Career Season 5, vs. Mars Hill

**Blocks** 

Career Season Steals

Career 6, one time Season 6, vs. Mars Hill 2017-18: Played in 29 games...averaged 3.2 points in 9.2 minutes per game...Played eight minutes in the season-opener against South Carolina...Went 5-9 from the field and scored 12 points in the first win of the season over Washington & Lee...Scored 10 points on 4-9 shooting and added two assists, two steals and two reabounds in the win against Johnson and Wales...Scored nine points against VMI...Shot 50% (3-6) and scored eight points in the win over The Citadel...Totaled five points in eight minutes against Harvard...Tallied seven points, two rebounds, two assists and a steal at Furman...  $Finished \ with \ five \ points, three \ rebounds \ and \ two \ assists \ in \ the \ win \ at \ ETSU...Saw \ action \ in \ both \ the \ SoCon \ quarter finals$ and semifinals

ana semimas			l Tota	al I	3-Poin	ters	Free th	rows		Rebou	nds	I							
Opponent	Date gs	min	fg-fga	pct	3fg-fga	pct	ft-fta	pct	off	def	tot	avg	pf	а	t/o	blk	stl	pts	avg
NORTH CAROLINA	11/06/18	8	0-1	.000	0-1	.000	0-0	.000	0	1	1	1.0	1	0	1	0	1	0	0.0
at High Point	11/10/18	9	2-6	.333	2-6	.333	0-0	.000	0	1	1	1.0	1	0	0	0	1	6	3.0
CARVER	11/13/18	14	3-8	.375	0-3	.000	0-0	.000	0	2	2	1.3	0	5	1	0	0	6	4.0
at Oklahoma	11/18/18	4	0-2	.000	0-1	.000	0-0	.000	0	1	1	1.3	2	0	1	0	0	0	3.0
COPPIN ST.	11/21/18	19	5-10	.500	3-6	.500	0-0	.000	1	5	6	2.2	0	4	0	0	1	13	5.0
MARS HILL	11/23/18	20	2-7	.286	1-4	.250	0-0	.000	1	1	2	2.2	1	5	0	0	6	5	5.0
at South Carolina	11/26/18	19	4-10	.400	2-6	.333	0-0	.000	1	0	1	2.0	2	3	1	0	0	10	5.7
ETSU	12/01/18	16	3-7	.429	0-3	.000	0-0	.000	2	0	2	2.0	1	1	0	0	1	6	5.8
at Kansas	12/04/18	19	1-5	.200	1-4	.250	0-0	.000	0	3	3	2.1	0	2	2	0	0	3	5.4
KY. CHRISTIAN	12/06/18	17	2-6	.333	1-5	.200	0-0	.000	1	2	3	2.2	0	2	0	0	2	5	5.4
COASTAL CARO.	12/09/18	11	0-6	.000	0-3	.000	0-1	.000	1	0	1	2.1	1	1	0	0	0	0	4.9
UNC ASHEVILLE	12/15/18	17	5-7	.714	4-6	.667	0-0	.000	0	1	1	2.0	1	0	4	0	1	14	5.7
at Mississippi State	12/19/18	11	3-4	.750	3-3	1.000	0-0	.000	0	0	0	1.8	0	1	0	0	0	9	5.9
at Western Caro.	12/29/18	14	0-2	.000	0-2	.000	0-0	.000	1	0	1	1.8	3	2	0	0	0	0	5.5
THE CITADEL	01/03/19	9	2-4	.500	2-4	.500	0-0	.000	0	1	1	1.7	0	1	1	0	0	6	5.5
MERCER	01/05/19	14	4-4	1.000	2-2	1.000	0-0	.000	0	2	2	1.8	1	0	1	0	1	10	5.8
at UNC Greensboro	1/10/19	15	2-5	.400	2-3	.667	0-0	.000	1	2	3	1.8	1	0	1	0	0	6	5.8
at VMI	01/12/19	20	2-7	.286	1-3	.333	0-0	.000	0	3	3	1.9	0	1	0	0	1	5	5.8
FURMAN	01/19/19	13	1-4	.250	1-2	.500	0-0	.000	1	1	2	1.9	0	0	0	0	0	3	5.6
SAMFORD	01/24/19	4	1-2	.500	1-1	1.000	0-0	.000	0	0	0	1.8	0	1	2	0	1	3	5.5
CHATTANOOGA	01/26/19	13	2-5	.400	2-3	.667	0-0	.000	0	1	1	1.8	0	2	0	0	0	6	5.5
at Mercer	01/31/19	8	1-1	1.000	0-0	.000	0-0	.000	0	3	3	1.8	0	0	2	0	0	2	5.4
at The Citadel	02/02/19	14	4-6	.667	4-5	.800	1-2	.500	0	1	1	1.8	0	2	0	0	0	13	5.7
at ETSU	2/7/19	7	2-4	.500	0-1	.000	0-0	.000	0	1	1	1.8	0	0	0	0	0	4	5.6
WESTERN CARO.	02/09/19	17	1-4	.250	0-2	.000	0-0	.000	0	2	2	1.8	0	0	2	0	0	2	5.5
VMI	02/14/19	15	3-6	.500	3-5	.600	0-0	.000	0	4	4	1.8	0	0	1	0	0	9	5.6
UNC GREENSBORO	02/16/19	11	1-2	.500	1-1	1.000	0-0	.000	1	1	2	1.9	2	1	0	0	1	3	5.5
at Furman	02/23/19	10	0-3	.000	0-3	.000	0-0	.000	0	0	0	1.8	0	0	0	0	0	0	5.3
at Chattanooga	02/28/19	14	1-5	.200	1-5	.200	1-2	.500	0	4	4	1.9	1	0	0	0	0	4	5.3
at Samford	3/2/19	13	3-4	.750	2-3	.667	0-0	.000	0	1	1	1.8	1	0	3	0	0	8	5.4
vs VMI	03/09/19	13	3-4	.750	2-2	1.000	0-0	.000	0	0	0	1.8	0	3	0	0	2	8	5.5
vs ETSU	03/10/19	8	0-2	.000	0-1	.000	0-0	.000	0	0	0	1.7	3	1	1	0	0	0	5.3
vs UNC Greensboro	03/11/19	3	0-0	.000	0-0	.000	0-0	.000	0	1	1	1.7	1	0	1	0	0	0	5.1
Totals	0	419	63-153	.412	41-99	.414	2-5	.400	11	45	56	1.7	23	38	25	0	19	169	5.1

						C	AREER	STA	TIS	TICS										
			Total		3-Point		F-Throw	S		Rebo	unds								Scorir	ng
Season	gp-gs	min/avg	fg-fga	pct	fg-fga	pct	ft-fta	pct	off	def	tot	avg	pf	fo	ast	to	blk	stl	pts	avg
2017-18 2018-19	29-0 33-0	266/9.2 419/12.7		.405 .412	21-58 41-99	.362 .414	7-8	.875 .400	1	24	25 56	0.9	16 23	0	21 38	27 25	0	6 19	92 169	3.2 5.1
TOTAL	62-0	685/11.0		.412	62-157	.395	2-5 9-13	.692	12	45 69	81	1.7	23 39	0	59	52 52	0	25	261	4.2



# **KEVE ALUMA**

### **SOPHOMORE**

Forward • 6-9 Berlin, Md. Stephen Decatur HS Undeclared

### Kev- ay // Alum-a

### THE ALUMA FILE

(Career/Season Highs)

**Points** 

Career 14, two times 14, two times Season

**Field Goals** 

6, one time Career 6, vs. Samford (1/24/18) Season

**Field Goal Attempts** 

Career 9, one time 9, vs. Samford (1/24/18) Season

**3-Point Field Goals** 

Career Season

**3-Point Field Goal Attempts** 

Career 1, two times Season 1. one time

**Free Throws** 

Career 6, one time Season 6, vs. Mars Hill

Rebounds

Career

12, one time Season 12. vs. Samford (1/24/18)

**Assists** 

Career 4, one time 4. at Oklahoma Season

**Blocks** 

Career 3, one time 3, vs. Samford (1/24/19)

Season Steals

Career 3. two times 3, two times Season

2017-18: Played in 33 games and started two ... Scored 84 points on the year and shot 56.6% ... Averaged 2.5 points per game, 3.4 rebounds per game ... Went 3-3 from the field and had nine points and four rebounds in the win over Washington & Lee ... Recorded his first double-digit rebound game as he finished with 10 rebounds and five points in the win over Bob Jones ... Scored six points (3-3 FG) and had three rebounds at Texas Tech ... Started at UNC Asheville and scored four points and had three rebounds, one block and one steal ... Pulled down four rebounds in the win over Georgia Tech...Finished with six points, seven rebounds and two steals in a win over The Citadel ... Had three points, four rebounds and two blocks against Furman in the home win ... Totaled five rebounds in the win against Chattanooga ... Had five rebounds, two points and two assists against ETSU ... Had six rebounds and two points against Western Carolina ... Totaled five points and three rebounds at The Citadel ... Scored three points and added six rebounds in a home win over Samford... At Chattanooga, scored three points and had four rebounds ... Scored two points and added a rebound against UNCG ... Tallied four points and five rebounds at ETSU ... Scored five points against Mercer ... In the SoCon quarterfinals, played 10 minutes, scored two points and had one rebound against Mercer.

NORTH CAROLINA					Tota	al	3-Point	ers	Free th	rows		Rebou	ınds	1							
at High Point					fg-fga		3fg-fga		ft-fta		off	def			pf	а	t/o	blk	stl	pts	avg
CARVER  11/13/18  11/13/18  19  4-4  1.000  0-0  0-0  0	NORTH CAROLINA	11/06/18	×	34	0-0	.000	0-0	.000	0-0	.000	4	4	8	8.0	3	0	0	1	0	0	0.0
at Oklahoma  11/18/18  * 35  2.3  667  0.0  0.00  2.6  3.33  2.7  9  6.0  3.4  0.0  1.1/21/18  * 23  2.4  1.000  0.0  0.000  0.23  667  2.8  10  68.2  1.0  1.1/21/18  * 23  2.4  1.000  0.0  0.000  0.000  0.67  867  1.3  4.63  0.0  0.0  0.0  0.0  1.1/26/18  * 30  5.6  8.33  0.0  0.000  0.04  0.000  0.67  867  1.3  4.63  0.0  0.0  0.0  1.000  2.8  8.10  6.6  5.1  1.0  0.1  1.0  1.	at High Point	11/10/18	*	31	2-4	.500	0-1	.000	1-4	.250	4	0	4	6.0	2	0	3	1	1	5	2.5
COPPIN ST. 11/21/18 * 23 2-4 .500 0-0 .000 2-3 .667 2 8 10 6.8 2 1 0 1 1 6 5.00 MARS HILL 11/23/18 * 24 4-4 1.000 0-0 .000 6-7 .857 1 3 4 6.3 0 0 0 0 0 2 14 6.5 at South Carolina 11/26/18 * 30 5-6 .833 0-0 .000 0-0 .000 0-1 .000 2 8 10 7.0 1 3 1 2 0 8 7.1 at Kansas 12/04/18 * 31 1-7 .143 0-0 .000 0-0 .000 0-1 .000 2 8 10 7.0 1 3 1 2 0 8 7.1 at Kansas 12/04/18 * 31 1-7 .143 0-0 .000 0-0 .000 0-1 .000 4 3 7 7.0 2 0 3 0 0 2 6.6 KY. CHRISTIAN 12/06/18 * 17 2-3 .667 0-0 .000 0-0 .000 0-1 .000 4 4 8 6.6 3 0 0 0 1 4 6.5 at Western Caro. 12/09/18 * 29 4-5 .800 0-0 .000 0-1 .000 4 4 8 6.6 3 0 0 0 1 1 8 6.5 at Western Caro. 12/29/18 * 21 2-3 .667 0-0 .000 0-1 .000 4 4 8 6.6 3 0 0 0 1 0 0 1 6 6 4 at Western Caro. 12/29/18 * 25 2-3 .667 0-0 .000 0-1 .000 0-1 .000 2 4 6 6.4 3 1 1 1 1 1 4 6.1 THE CITADEL 01/03/19 * 28 5-6 .833 0-0 .000 0-0 .000 4-5 .800 2 7 9 6.5 2 1 2 0 0 14 6.5 at UNC Greensboro 11/10/19 * 21 1-2 .500 0-0 .000 0-1 .000 4 3 7 7 6.6 0 1 1 1 1 0 6 6 6.4 at UNC Greensboro 11/10/19 * 25 3-4 .750 0-0 .000 1-3 .333 3 5 8 6.6 2 0 1 1 1 1 2 9 6 6.5 CHATTANOGA 01/26/19 * 37 6-9 .667 0-0 .000 1-3 .333 3 5 8 6.6 2 0 1 1 1 1 2 9 6 6.5 CHATTANOGA 01/26/19 * 37 6-9 .667 0-0 .000 0-1 .000 1 1 3 .333 3 5 8 6.6 2 0 1 1 0 1 3 6 4 at UNC Greensboro 11/10/19 * 25 3-4 .750 0-0 .000 1-3 .333 3 5 8 6.6 2 0 1 1 0 1 0 5 6.5 CHATTANOGA 01/26/19 * 23 6-8 .750 0-0 .000 0-1 .000 1 2 5 6.9 4 1 2 0 0 1 3 7.0 at Mercer 01/26/19 * 23 6-8 .750 0-0 .000 0-1 .000 1 2 5 6.9 4 1 2 0 0 1 3 7.0 at Mercer 01/26/19 * 25 3-4 .750 0-0 .000 0-1 .000 1 2 5 6.9 4 1 2 0 0 1 1 0 1 0 5 6.5 CHATTANOGA 01/26/19 * 23 6-8 .750 0-0 .000 0-1 .000 1 2 5 6.9 4 1 2 0 0 1 1 0 1 0 6 6.4 at UNC Greensboro 01/26/19 * 23 6-8 .750 0-0 .000 0-0 .000 1 1 5 6 6.9 5 2 2 3 1 1 2 0 0 1 1 7 7.0 at Mercer 01/26/19 * 25 3-3 1.000 0-0 .000 0-1 .000 1 1 5 6 6.9 5 2 2 3 1 1 2 0 0 1 1 7 7.0 at Mercer 01/26/19 * 25 3-4 .750 0-0 .000 0-0 .000 1 1 5 6 6.9 5 2 2 3 1 1 2 0 6.8 CHATTANOGA 01/26/19 * 25 3-3 1.000 0-0 .000 0-0 .000 0-1 5 7 1 7 7 0 2 2 1 1 1 1 1 1 1 1 1 1 1 1 1 1 1 1 1	CARVER	11/13/18	*	19	4-4	1.000	0-0	.000	0-0	.000	0	3	3	5.0	1	1	0	0	0	8	4.3
MARS HILL  11/23/18 * 24	at Oklahoma	11/18/18	*				0-0				2		9		3	4	0	0	1	6	4.8
at South Carolina  11/26/18  30  56  833  00  00  004  000  5  3  8  66  5  1  1  0  01  70  ETSU  12/01/18  32  44  1.000  00  000  0-1  000  0-1  000  2  8  10  70  10  3  10  10  10  10  10  10  10  10	COPPIN ST.	11/21/18	*	23	2-4	.500	0-0	.000	2-3	.667	2	8	10	6.8	2	1	0	1	1	6	5.0
ETSU 12/01/18 * 32	MARS HILL	11/23/18	*	24	4-4	1.000	0-0	.000	6-7	.857	1	3	4	6.3	0	0	0	0	2	14	6.5
at Kansas	at South Carolina	11/26/18	*	30	5-6	.833	0-0	.000	0-4	.000	5	3	8	6.6	5	1	1	0	0	10	7.0
KY. CHRISTIAN 12/06/18 * 17 2-3 .667 0-0 .000 0-0 .000 1 1 2 6.5 1 1 0 0 1 4 6.3 COASTAL CARO. 12/09/18 * 29 4-5 .800 0-0 .000 0-1 .000 4 4 8 6.6 3 0 0 0 1 8 6.5 UNC ASHEVILLE 12/15/18 * 21 2-3 .667 0-0 .000 2-2 1.000 2 5 7 6.7 1 0 0 1 0 6 6.4 at Mississippi State 12/19/18 * 19 2-3 .667 0-0 .000 1-1 1 .000 1 2 3 6.4 5 1 2 0 0 5 6.3 at Western Caro. 12/29/18 * 25 2-3 .667 0-0 .000 0-0 .000 1-1 1 .000 1 2 3 6.4 5 1 2 0 0 5 6.3 at Western Caro. 12/29/18 * 25 2-3 .667 0-0 .000 0-0 .000 2-2 4 6 6.4 3 1 1 1 1 1 4 6.1 THE CITADEL 01/03/19 * 28 5-6 .833 0-0 .000 4-5 .800 2 7 9 6.5 2 1 2 0 0 1 4 6.7 MERCER 01/05/19 * 35 3-4 .750 0-0 .000 0-0 .000 4 3 7 6.6 0 1 1 1 1 6 6.6 at UNC Greensboro 11/10/19 * 21 1-2 .500 0-0 .000 1-3 .333 3 5 8 6.6 2 0 1 1 0 1 3 6.4 at VMI 01/12/19 * 25 3-4 .750 0-0 .000 3-5 .600 5 1 6 6.6 2 2 1 1 2 9 6.6 FURMAN 01/19/19 * 29 2-4 .500 0-0 .000 1-3 .333 2 7 9 6.7 4 2 1 1 0 5 6.5 SAMFORD 01/24/19 * 37 6-9 .667 0-0 .000 0-0 .000 5 7 12 7.0 2 1 1 1 0 5 6.5 CHATTANOGGA 01/26/19 * 23 6-8 .750 0-0 .000 0-0 .000 5 7 12 7.0 2 1 1 1 3 12 6.8 CHATTANOGGA 01/26/19 * 26 3-4 .750 0-0 .000 1-3 .333 3 3 2 5 6.9 4 1 2 0 0 1 3 7.0 at Mercer 01/31/19 * 25 0-4 .000 0-0 .000 1-3 .333 3 2 5 6.9 4 1 2 0 0 1 3 7.0 at The Citadel 02/02/19 * 26 3-4 .750 0-0 .000 1-2 .500 3 3 3 6 7 0 2 0 2 0 2 7 7.0 at The Citadel 02/02/19 * 25 3-3 1.000 0-0 .000 1-2 .500 3 3 3 6 7 0 2 0 2 0 2 0 2 7 7.0 at The Citadel 02/02/19 * 25 3-3 1.000 0-0 .000 1-2 .500 3 3 7 0 7.0 at Set ETSU 27/119 * 36 1-2 .500 0-0 .000 0-2 .000 1 5 6 6.9 5 2 2 3 1 2 6.6 WESTERN CARO. 02/03/19 * 13 0-2 .000 0-0 .000 0-2 .000 1 4 5 6.9  WESTERN CARO. 02/03/19 * 13 0-2 .000 0-0 .000 2-2 .000 1 4 5 6.9  VS VMII 03/09/19 * 22 5-6 .833 0-0 .000 0-0 .000 2-2 .000 1 4 5 6.9  VS UNIC Greensboro 03/11/19 * 22 5-6 .833 0-0 .000 0-0 .000 0-2 .000 0 5 7 6.8  03/11/19 * 13 0-2 .000 0-0 .000 0-2 .000 0-0 .000	ETSU	12/01/18	*	32	4-4	1.000	0-0	.000	0-1	.000	2	8	10	7.0	1	3	1	2	0	8	7.1
COASTAL CARO. 12/09/18 * 29	at Kansas	12/04/18	*	31	1-7	.143	0-0	.000	0-0	.000	4	3	7	7.0	2	0	3	0	0	2	6.6
UNC ASHEVILLE  12/15/18  21  2-3  .667  0-0  .000  1-1  1.000  1  2  5  7  6.7  1  0  0  1  0  1  0  6  6.4  at Mississippi State  12/19/18  12/19/18  12/23  .667  0-0  .000  1-1  1.000  1  2  3  6.4  5  1  2  3  6.67  0-0  .000  1-1  1.000  1  2  3  6.6  3  1  1  1  1  1  1  1  1  1  1  1  1	KY. CHRISTIAN	12/06/18	*	17	2-3	.667	0-0	.000	0-0	.000	1	1	2	6.5	1	1	0	0	1	4	6.3
at Mississippi State 12/19/18 * 19 2-3 .667 0-0 .000 1-1 1.000 1 2 3 6.4 5 1 2 0 0 5 6.3 at Western Caro. 12/29/18 * 25 2-3 .667 0-0 .000 0-0 .000 2 4 6 6.4 3 1 1 1 1 1 4 6.1 THE CITADEL 01/03/19 * 28 5-6 .833 0-0 .000 4-5 .800 2 7 9 6.5 2 1 2 0 0 14 6.7 MERCER 01/05/19 * 35 3-4 .750 0-0 .000 0-0 .000 4-5 .800 2 7 9 6.5 2 1 2 0 0 14 6.7 MERCER 01/10/19 * 21 1-2 .500 0-0 .000 1-3 .333 3 5 8 6.6 2 0 1 0 1 3 6.4 at VMI 01/12/19 * 25 3-4 .750 0-0 .000 3-5 .600 5 1 6 6.6 2 2 1 1 2 9 6.6 FURMAN 01/19/19 * 29 2-4 .500 0-0 .000 1-3 .333 3 5 8 6.6 2 0 1 0 1 3 6.4 at VMI 01/12/19 * 29 2-4 .500 0-0 .000 1-3 .333 3 7 9 6.7 4 2 1 1 0 5 6.5 SAMFORD 01/24/19 * 37 6-9 .667 0-0 .000 1-3 .333 3 2 7 9 6.7 4 2 1 1 0 5 6.5 SAMFORD 01/24/19 * 23 6-8 .750 0-0 .000 1-3 .333 3 2 7 9 6.7 4 2 1 1 1 3 12 6.8 SAMFORD 01/24/19 * 23 6-8 .750 0-0 .000 1-3 .333 3 3 2 5 6.9 4 1 2 0 0 13 7.0 at Mercer 01/31/19 * 25 0-4 .000 0-0 .000 6-9 .667 5 4 9 7.0 4 0 2 1 1 1 3 12 6.8 SAMFORD 01/24/19 * 36 -8 .750 0-0 .000 1-3 .333 3 3 2 5 6.9 4 1 2 0 0 13 7.0 at Mercer 01/31/19 * 25 0-4 .000 0-0 .000 6-9 .667 5 4 9 7.0 4 0 2 1 0 6 7.0 at The Citadel 02/02/19 * 26 3-4 .750 0-0 .000 1-2 .5500 3 3 6 7.0 2 0 2 0 2 0 2 7 7.0 at The Citadel 02/02/19 * 36 1-2 .5500 0-0 .000 1-2 .5500 3 3 6 7.0 2 0 2 0 2 0 2 0 2 7 7.0 At The Citadel 02/02/19 * 36 1-2 .5500 0-0 .000 0-0 .000 1 5 6 6 6.9 5 2 2 3 1 2 6.8 WESTERN CARO. 02/09/19 * 25 3-3 1.000 0-0 .000 4-5 .800 2 8 10 7.0 2 2 0 2 0 2 0 2 0 2 0 2 0 2 0 2 0 2 0	COASTAL CARO.	12/09/18	*	29	4-5	.800	0-0	.000	0-1	.000	4	4	8	6.6	3	0	0	0	1	8	6.5
at Western Caro. 12/29/18 * 25 2-3 .667 0-0 .000 0-0 .000 2 4 6 6.4 3 1 1 1 1 1 4 6.1 THE CITADEL .01/03/19 * 28 5-6 .833 0-0 .000 4-5 .800 2 7 9 6.5 2 1 2 0 0 1 4 6.7 MERCER .01/05/19 * 35 3-4 .750 0-0 .000 0-0 .000 4 3 7 6.6 0 1 1 1 1 6 6.6 at UNC Greensboro .11/10/19 * 21 1-2 .500 0-0 .000 1-3 .333 3 5 8 6.6 2 0 1 0 1 3 6.4 at VMI .01/12/19 * 25 3-4 .750 0-0 .000 3-5 .600 5 1 6 6.6 2 2 1 1 2 9 6.6 FURMAN .01/19/19 * 29 2-4 .500 0-0 .000 1-3 .333 2 7 9 6.7 4 2 1 1 2 9 6.6 FURMAN .01/19/19 * 29 2-4 .500 0-0 .000 1-3 .333 2 7 9 6.7 4 2 1 1 0 5 6.5 SAMFORD .01/24/19 * 37 6-9 .667 0-0 .000 0-1 .3 .333 3 2 7 9 6.7 4 2 1 1 1 0 5 6.5 CHATTANOGA .01/26/19 * 23 6-8 .750 0-0 .000 1-3 .333 3 2 5 6.9 4 1 2 0 0 1 3 7.0 at Mercer .01/31/19 * 25 0-4 .000 0-0 .000 1-3 .333 3 3 2 5 6.9 4 1 2 0 0 1 3 7.0 at The Citadel .02/02/19 * 26 3-4 .750 0-0 .000 1-2 .500 3 3 3 6 7.0 2 0 2 0 2 0 2 7 7.0 at The Citadel .02/02/19 * 26 3-4 .750 0-0 .000 1-2 .500 3 3 3 6 7.0 2 0 2 0 2 0 2 7 7.0 at The Citadel .02/02/19 * 25 3-3 1.000 0-0 .000 1-2 .500 3 3 3 6 7.0 2 0 2 0 2 0 2 7 7.0 at The Citadel .02/02/19 * 25 3-3 1.000 0-0 .000 0-0 .000 1 5 6 6.9 5 2 2 3 1 2 6.8 WESTERN CARO02/09/19 * 25 3-3 1.000 0-0 .000 0-2 .000 1 5 6 6.9 5 2 2 3 1 0 1 0 1 0 10 6.5 WMI .02/14/19 * 19 3-5 .600 0-0 .000 0-2 .000 5 5 5 10 7.0 0 2 0 2 0 2 0 2 0 4 6.5 WESTERN CARO02/09/19 * 25 3-3 1.000 0-0 .000 0-2 .000 5 5 5 10 7.0 0 2 0 2 0 2 0 2 0 4 6.5 WESTERN GARO .02/19/19 * 13 0-2 .000 0-0 .000 0-2 .000 5 5 5 10 7.0 0 2 0 1 0 1 0 1 0 10 6.5 WWI .000 0-0 .000 0-2 .000 0-2 .000 5 5 6.0 0 1 0 1 0 1 0 1 0 1 7 7.0 at Furman .02/23/19 * 13 0-2 .000 0-0 .000 0-2 .000 0 2 5 7 6.8 2 0 3 3 1 12 7.0 ws UNC Greensboro .03/11/19 * 28 2-3 .667 0-0 .000 0-4 .000 0 2 5 7 6.8 2 0 0 1 1 0 4 6.5 ws UNC Greensboro .03/11/19 * 28 2-3 .667 0-0 .000 0-0 .000 0 0 0 0 0 0 0 0 0 0 0	UNC ASHEVILLE	12/15/18	*	21	2-3	.667	0-0	.000	2-2	1.000	2	5	7	6.7	1	0	0	1	0	6	6.4
at Western Caro. 12/29/18 * 25 2-3 .667 0-0 .000 0-0 .000 2 4 6 6.4 3 1 1 1 1 1 4 6.1 THE CITADEL 01/03/19 * 28 5-6 .833 0-0 .000 4-5 .800 2 7 9 6.5 2 1 2 0 0 1 4 6.7 MERCER 01/05/19 * 35 3-4 .750 0-0 .000 0-0 .000 4 3 7 6.6 0 1 1 1 1 6 6.6 at UNC Greensboro 11/10/19 * 21 1-2 .500 0-0 .000 1-3 .333 3 5 8 6.6 2 0 1 0 1 0 1 3 6.4 at VMI 01/12/19 * 25 3-4 .750 0-0 .000 3-5 .600 5 1 6 6.6 2 2 1 1 2 9 6.6 FURMAN 01/19/19 * 29 2-4 .500 0-0 .000 1-3 .333 2 7 9 6.7 4 2 1 1 2 9 6.6 FURMAN 01/19/19 * 29 2-4 .500 0-0 .000 1-3 .333 2 7 9 6.7 4 2 1 1 0 5 6.5 SAMFORD 01/24/19 * 37 6-9 .667 0-0 .000 0-1 .3 .333 3 2 7 9 6.7 4 2 1 1 1 0 5 6.5 CHATTANOGA 01/26/19 * 23 6-8 .750 0-0 .000 1-3 .333 3 2 5 6.9 4 1 2 0 0 1 3 7.0 at Mercer 01/31/19 * 25 0-4 .000 0-0 .000 1-3 .333 3 2 5 6.9 4 1 2 0 0 1 3 7.0 at Mercer 01/31/19 * 26 3-4 .750 0-0 .000 1-2 .500 3 3 3 6 7.0 2 0 2 0 2 7 7.0 at The Citadel 02/02/19 * 26 3-4 .750 0-0 .000 1-2 .500 3 3 3 6 7.0 2 0 2 0 2 0 2 7 7.0 at The Citadel 02/02/19 * 26 3-4 .750 0-0 .000 1-2 .500 3 3 3 6 7.0 2 0 2 0 2 0 2 7 7.0 at The Citadel 02/02/19 * 25 3-3 1.000 0-0 .000 1-2 .500 3 3 3 6 7.0 2 0 2 0 2 0 2 7 7.0 at The Citadel 02/02/19 * 25 3-3 1.000 0-0 .000 1-2 .500 3 3 3 6 7.0 2 0 2 0 2 0 2 7 7.0 at The Citadel 02/02/19 * 25 3-3 1.000 0-0 .000 0-2 .000 1 5 6 6.9 5 2 2 3 1 2 6.8 WESTERN CARO. 02/09/19 * 25 3-3 1.000 0-0 .000 0-2 .000 5 5 5 10 7.0 0 2 0 2 0 2 0 2 0 4 6.9 with Furman 02/14/19 * 19 3-5 .600 0-0 .000 0-2 .000 5 5 5 10 7.0 0 2 0 2 0 2 0 2 0 4 6.9 with Furman 02/23/19 * 13 0-2 .000 0-0 .000 0-2 .000 1 4 5 6.9 4 2 0 0 0 0 2 2 6.8 wishing 03/09/19 * 22 5-6 .833 0-0 .000 0-2 .000 0 2 5 7 6.8 2 0 3 2 2 6 7.0 at Samford 33/219 * 13 0-2 .000 0-0 .000 0-2 .000 0 2 5 7 6.8 2 0 3 2 2 6 7.0 wishing 03/09/19 * 25 5-6 .833 0-0 .000 0-2 .000 0 2 5 7 6.8 2 0 3 2 2 6 6.7 wishing 03/09/19 * 25 5-6 .833 0-0 .000 0-2 .000 0 2 5 7 6.8 2 0 3 2 2 6 6.7 wishing 03/09/19 * 25 5-6 .833 0-0 .000 0-0 .000 0 2 5 7 6.8 2 0 0 0 1 1 0 4 6.9 wishing 03/09/19 * 22 5-6 .833 0-0 .000 0-0 .000 0 2 5 7 6.8 2 0 0 0 1 1 0 4 6.9	at Mississippi State	12/19/18	*	19	2-3	.667	0-0	.000	1-1	1.000	1	2	3	6.4	5	1	2	0	0	5	6.3
MERCER         01/05/19         * 35         3.4         .750         0-0         .000         0-0         .000         4         3         7         6.6         0         1         1         1         6         6.6           at UNIG Greensboro         11/10/19         * 21         1-2         .500         0-0         .000         1-3         .333         3         5         8         6.6         2         0         1         0         1         3         6.6           FURMAN         01/19/19         * 25         3-4         .750         0-0         .000         3-5         .600         5         1         6         6.6         2         2         1         1         2         9         6.6         2         2         1         1         2         9         6.6         2         2         1         1         2         9         6.6         2         2         1         1         2         9         6.6         0         0         0.00         0         0         0         0         0         0         0         0         0         0         0         0         0         0         0		12/29/18	*	25	2-3	.667	0-0	.000	0-0	.000	2	4	6	6.4	3	1	1	1	1	4	6.1
at UNC Greensboro	THE CITADEL	01/03/19	*	28	5-6	.833	0-0	.000	4-5	.800	2	7	9	6.5	2	1	2	0	0	14	6.7
at VMI 01/12/19 * 25 3.4 .750 0.0 .000 3.5 .600 5 1 6 6.6 2 2 1 1 2 9 6.6 FURMAN 01/19/19 * 29 2.4 .500 0.0 .000 1.3 .333 2 7 9 6.7 4 2 1 1 0 5 6.5 SAMFORD 01/24/19 * 37 6.9 .667 0.0 .000 0.0 .000 5 7 12 7.0 2 1 1 1 3 12 6.8 CHATTANOGA 01/26/19 * 23 6.8 .750 0.0 .000 0.0 .000 5 7 12 7.0 2 1 1 1 3 12 6.8 CHATTANOGA 01/26/19 * 25 0.4 .000 0.0 .000 6.9 .667 5 4 9 7.0 4 0 2 1 0 6 7.0 at Mercer 01/31/19 * 25 0.4 .000 0.0 .000 1.2 .500 3 3 6 7.0 2 0 2 0 2 0 2 7 7.0 at The Citadel 02/02/19 * 26 3.4 .750 0.0 .000 1.2 .500 3 3 3 6 7.0 2 0 2 0 2 0 2 7 7.0 at ETSU 27/119 * 36 1.2 .500 0.0 .000 1.2 .500 3 3 3 6 7.0 2 0 2 0 2 0 2 7 7.0 at ETSU 27/119 * 36 1.2 .500 0.0 .000 0.0 .000 0.0 1 5 6 6.9 5 2 2 3 1 2 6.8 WESTERN CARO. 02/09/19 * 25 3.3 1.000 0.0 .000 0.0 .000 1 5 6 6.9 5 2 2 3 1 2 6.8 WESTERN CARO. 02/19/19 * 35 .600 0.0 .000 0.0 .000 1 1 1 2 6.8 0 0 0 1 1 0 10 10 6.9 VMI 02/14/19 * 19 3.5 .600 0.0 .000 0.2 .1000 1 1 1 2 6.8 0 0 0 1 1 0 8 7.0 UNC GREENSBORO 02/16/19 23 2.5 .400 0.0 .000 0.2 .000 5 5 10 7.0 0 2 0 2 0 2 0 4 6.9 at Furman 02/23/19 * 30 4.5 .800 0.0 .000 0.2 .000 5 5 10 7.0 0 2 0 2 0 2 0 4 6.9 at Furman 02/23/19 * 30 4.5 .800 0.0 .000 0.2 .1000 1 4 5 6.9 4 2 0 0 0 0 2 6.8 vs VMI 03/09/19 * 22 5 6 .833 0.0 .0 .000 2.2 1.000 1 4 5 6.9 4 2 0 0 0 0 2 6.8 vs VMI 03/09/19 * 22 5 6 .833 0.0 .0 .000 2.2 1.000 1 4 5 6.9 4 2 0 0 0 0 2 6.8 vs VMI 03/09/19 * 22 5 6 .833 0.0 .0 .000 2.2 1.000 1 4 5 6.9 4 2 0 0 0 0 2 6.8 vs VMI 03/09/19 * 22 5 6 .833 0.0 .0 .000 2.2 1.000 1 4 5 6.9 4 2 0 3 2 2 6 7.0 vs UNC Greensboro 03/11/19 * 28 2.3 .667 0.0 .000 0.4 .000 0 2 5 7 6.8 2 0 3 2 2 6 7.0 vs UNC Greensboro 03/11/19 * 28 2.3 .667 0.0 .000 0.00 0.000 0 6 6 6 6.8 2 0 0 1 1 0 4 6.9 vs UNC Greensboro 03/11/19 * 28 2.3 .667 0.0 .000 0.000 0.000 0 6 6 6 6.8 2 0 0 1 1 0 4 6.9 vs UNC Greensboro 03/11/19 * 28 2.3 .667 0.0 .000 0.000 0.000 0 6 6 6 6.8 2 0 0 1 1 0 4 6.9 vs UNC Greensboro 03/11/19 * 28 2.3 .667 0.0 .000 0.000 0.000 0 6 6 6 6.8 2 0 0 0 1 1 0 4 6.9 vs UNC Greensboro 03/11/19 * 28 2.3 .667 0.0 .000 0.000 0.000 0 6 6 6 6.	MERCER	01/05/19	*	35	3-4	.750	0-0	.000	0-0	.000	4	3	7	6.6	0	1	1	1	1	6	6.6
FURMAN 01/19/19 * 29 2.4 .500 0-0 .000 1.3 .333 2 7 9 6.7 4 2 1 1 1 0 5 6.5 SAMFORD 01/24/19 * 37 6.9 .667 0-0 .000 0-0 .000 5 7 12 7.0 2 1 1 1 3 3 12 6.5 CHATTANOOGA 01/26/19 * 23 6.8 .750 0-0 .000 1.3 .333 3 2 5 6.9 4 1 2 0 0 13 7.0 at Mercer 01/31/19 * 25 0.4 .000 0-0 .000 6-9 .667 5 4 9 7.0 4 0 2 1 0 6 7.0 at The Citadel 02/02/19 * 26 3.4 .750 0-0 .000 1.2 .500 3 3 3 6 7.0 2 0 2 0 2 0 2 7 7.0 at ETSU 27/19 * 36 1.2 .500 0-0 .000 0-0 .000 0 5 5 6 .9 5 2 2 3 1 2 6.5 WM SWESTERN CARO. 02/09/19 * 25 3.3 1.000 0-0 .000 0-1 .000 0 5 5 10 7.0 2 1 0 1 0 10 6.5 WM 02/14/19 * 19 3.5 .600 0-0 .000 0-2 .000 1 1 2 .600 0 1 1 2 .600 0 1 1 0 8 7.0 UNC GREENSBORO 02/16/19 23 2.5 .400 0-0 .000 0-2 .000 5 5 10 7.0 0 2 0 2 0 2 0 4 6.5 at Furman 02/23/19 * 30 4.5 .800 0-0 .000 0-2 .000 0 5 5 10 7.0 0 2 0 2 0 2 0 4 6.5 at Furman 02/23/19 * 30 4.5 .800 0-0 .000 0-2 .000 0 1 5 6 6.9 1 0 7.0 0 2 0 2 0 2 0 4 6.5 at Furman 02/23/19 * 30 4.5 .800 0-0 .000 0-2 .000 0 3 4 .5 .500 4 3 7 7.0 2 2 1 3 1 1 1 7.0 at Samford 3/2/19 * 13 0-2 .000 0-0 .000 0-2 .000 0 2 5 7 6.8 2 0 3 2 2 6 6.0 vs VMI 03/09/19 * 22 5.6 .833 0-0 .000 0-2 .000 0 2 5 7 6.8 2 0 3 2 2 6 7.0 cs ETSU 03/11/19 * 28 2-3 .667 0-0 .000 0-4 .000 0 2 5 7 6.8 2 0 3 2 2 6 7.0 cs ETSU 03/11/19 * 28 2-3 .667 0-0 .000 0-0 .000 0 6 6 6.8 2 0 0 1 0 0 1 0 4 6.5 cs ETSU 03/11/19 * 28 2-3 .667 0-0 .000 0-0 .000 0 6 6 6.8 2 0 0 1 0 0 1 0 4 6.5 cs ETSU	at UNC Greensboro	1/10/19	*	21	1-2	.500	0-0	.000	1-3	.333	3	5	8	6.6	2	0	1	0	1	3	6.4
SAMFORD 01/24/19 * 37 6-9 6.667 0-0 0.000 0-0 0.000 5 7 12 7.0 2 1 1 1 3 12 6.8 CHATTANOOGA 01/26/19 * 23 6-8 7.50 0-0 0.000 1-3 0.333 3 2 5 6.9 4 1 2 0 0 13 7.0 at Mercer 01/31/19 * 25 0-4 0.000 0-0 0.000 6-9 6.667 5 4 9 7.0 4 0 2 1 0 6 7.0 at The Citadel 02/02/19 * 26 3-4 7.50 0-0 0.000 1-2 5.50 3 3 6 7.0 2 0 2 0 2 7 7.0 at ETSU 27/119 * 36 1-2 5.500 0-0 0.000 0-0 0.000 1 5 6 6.9 5 2 2 3 1 2 6.8 WESTERN CARO. 02/09/19 * 25 3-3 1.000 0-0 0.000 4-5 8.800 2 8 10 7.0 2 1 0 1 0 1 0 10 6.9 WIM 02/14/19 * 19 3-5 6.600 0-0 0.000 2-2 1.000 1 1 2 6.8 0 0 0 1 1 0 8 7.0 UNC GREENSBORO 02/16/19 23 2-5 400 0-0 0.000 2-2 1.000 1 1 2 6.8 0 0 0 1 0 8 7.0 at Furman 02/23/19 * 30 4-5 8.00 0-0 0.000 3-5 6.600 1 5 6 6.9 1 0 1 0 1 7 7.0 at Chattanooga 02/28/19 * 22 2-2 1.000 0-0 0.000 3-5 6.600 1 5 6 6.9 1 0 1 0 1 7 7.0 at Samford 3/2/19 * 13 0-2 0.000 0-0 0.000 2-2 1.000 1 4 5 6.9 4 2 0 0 0 2 6.8 vs VMII 03/99/19 * 22 5-6 8.33 0-0 0.00 0.00 2-2 1.000 1 4 5 6.8 2 0 3 2 2 6 7.0 vs UNC Greensboro 03/10/19 * 27 3-3 1.000 0-0 0.000 0-2 1.000 1 4 5 6.8 2 0 3 2 2 6 7.0 vs UNC Greensboro 03/10/19 * 28 2-3 6.667 0-0 0.000 0-4 0.000 0 2 5 7 6.8 2 0 3 2 2 6 7.0 vs UNC Greensboro 03/10/19 * 28 2-3 6.667 0-0 0.000 0-4 0.000 0 6 6 6.8 2 0 0 1 1 0 4 6.9 vs UNC Greensboro 03/10/19 * 28 2-3 6.667 0-0 0.000 0-4 0.000 0 6 6 6.8 2 0 0 1 1 0 4 6.9 vs UNC Greensboro 03/10/19 * 28 2-3 6.667 0-0 0.000 0-4 0.000 0 6 6 6.8 2 0 0 1 1 0 4 6.9 vs UNC Greensboro 03/10/19 * 28 2-3 6.667 0-0 0.000 0-4 0.000 0 6 6 6.8 2 0 0 1 1 0 4 6.9 vs UNC Greensboro 03/10/19 * 28 2-3 6.667 0-0 0.000 0-0 0.000 0 6 6 6.8 2 0 0 1 1 0 4 6.9 vs UNC Greensboro 03/10/19 * 28 2-3 6.667 0-0 0.000 0-0 0.000 0 6 6 6.8 2 0 0 1 1 0 4 6.9 vs UNC Greensboro 03/10/19 * 28 2-3 6.667 0-0 0.000 0-0 0.000 0 6 6 6.8 2 0 0 0 1 1 0 4 6.9 vs UNC Greensboro 03/10/19 * 28 2-3 6.667 0-0 0.000 0-0 0.000 0 6 6 6.8 2 0 0 0 1 1 0 4 6.9 vs UNC Greensboro 03/10/19 * 28 2-3 6.667 0-0 0.000 0-0 0.000 0 6 6 6.8 2 0 0 0 1 1 0 4 6.9 vs UNC Greensboro 03/10/19 * 28 2-3 6.667 0-0 0.000 0-0 0.000 0 6 6 6.8 2 0 0 0	at VMI	01/12/19	*	25	3-4	.750	0-0	.000	3-5	.600	5	1	6	6.6	2	2	1	1	2	9	6.6
CHATTANOOGA 01/26/19 * 23 6-8 7.50 0-0 0.000 1-3 .333 3 2 5 6.9 4 1 2 0 0 13 7.0 at Mercer 01/31/19 * 25 0-4 0.000 0-0 0.000 6-9 6.67 5 4 9 7.0 4 0 2 1 0 6 7.0 at The Citadel 02/02/19 * 26 3-4 7.50 0-0 0.000 1-2 .500 3 3 6 7.0 2 0 2 0 2 7 7.0 at ETESU 27/1/19 * 36 1-2 .500 0-0 0.000 1-2 .500 3 3 6 7.0 2 0 2 0 2 7 7.0 at ETESU 27/1/19 * 36 1-2 .500 0-0 0.000 0-0 .000 1 5 6 6.9 5 2 2 3 1 2 6.8 western Caro. 02/09/19 * 25 3-3 1.000 0-0 .000 4-5 .800 2 8 10 7.0 2 1 0 1 0 10 6.9 western Caro. 02/09/19 * 25 3-5 .600 0-0 .000 2-2 1.000 1 1 2 6.8 0 0 0 1 1 0 8 7.0 UNC GREENSBORO 02/16/19 23 2-5 .400 0-0 .000 2-2 1.000 1 1 2 6.8 0 0 0 1 1 0 8 7.0 at Furman 02/23/19 * 30 4-5 .800 0-0 .000 3-4 .750 4 3 7 7.0 0 2 0 1 3 1 11 7.0 at Chattanooga 02/28/19 * 22 2-2 1.000 0-0 .000 3-5 .600 1 5 6 6.9 1 0 1 0 1 0 1 7 7.0 at Samford 37/2/19 * 13 0-2 .000 0-0 .000 2-2 1.000 1 4 5 6.9 4 2 0 0 0 0 2 6.8 ws VMII 03/09/19 * 22 5-6 .833 0-0 .000 2-2 1.000 1 4 5 6.9 4 2 0 0 0 0 2 6.8 ws ETSU 03/10/19 * 27 3-3 1.000 0-0 .000 0-4 .000 2 5 7 6.8 2 0 3 2 2 6 7.0 ws UNC Greensboro 03/11/19 * 28 2-3 .667 0-0 .000 0-4 .000 0 6 6 6.8 2 0 0 1 0 1 0 4 6.9 at Chattanoor 03/11/19 * 28 2-3 .667 0-0 .000 0-4 .000 0 6 6 6.8 2 0 0 1 0 0 0 0 0 0 0 0 0 0 0 0 0 0 0 0	FURMAN	01/19/19	*	29	2-4	.500	0-0	.000	1-3	.333	2	7	9	6.7	4	2	1	1	0	5	6.5
at Mercer 01/31/19 * 25 0.4 .000 0-0 .000 6-9 .667 5 4 9 7.0 4 0 2 1 0 6 7.0 at The Citadel 02/02/19 * 26 3.4 .750 0-0 .000 1-2 .500 3 3 3 6 7.0 2 0 2 0 2 7 7.0 at ETSU 2/7/19 * 36 1-2 .500 0-0 .000 0-0 .000 1 5 6 6.9 5 2 2 3 1 2 6.8 WESTERN CARO. 02/09/19 * 25 3.3 1.000 0-0 .000 4-5 .800 2 8 10 7.0 2 1 0 1 0 10 01 6.9 WIN CARELENSBORO 02/16/19 23 2-5 .400 0-0 .000 2-2 1.000 1 1 2 6.8 0 0 0 1 1 0 8 7.0 UNC GREENSBORO 02/16/19 23 2-5 .400 0-0 .000 0-2 .000 5 5 10 7.0 0 2 0 2 0 2 0 4 6.9 at Furman 02/23/19 * 30 4-5 .800 0-0 .000 3-4 .750 4 3 7 7.0 2 2 1 3 1 11 7.0 at Chattanooga 02/28/19 * 22 2-2 1.000 0-0 .000 3-4 .750 4 3 7 7.0 2 2 1 3 1 11 7.0 at Samford 3/2/19 * 13 0-2 .000 0-0 .000 2-2 1.000 1 4 5 6.9 4 2 0 0 0 0 2 6.8 vs VMI 03/09/19 * 22 5-6 .833 0-0 .000 2-2 1.000 1 4 5 6.9 4 2 0 0 0 0 2 6.8 vs VMI 03/09/19 * 27 3-3 1.000 0-0 .000 0-2 1.000 1 4 5 6.8 2 0 3 2 2 6 7.0 vs UNC Greensboro 03/11/19 * 28 2-3 .667 0-0 .000 0-4 .000 2 5 7 6.8 2 0 3 2 2 6 7.0 vs UNC Greensboro 03/11/19 * 28 2-3 .667 0-0 .000 0-0 .000 0 6 6 6.8 2 0 0 1 0 4 6.9	SAMFORD	01/24/19	×	37	6-9	.667	0-0	.000	0-0	.000	5	7	12	7.0	2	1	1	1	3	12	6.8
at Mercer 01/31/19 * 25 0.4 .000 0-0 .000 6-9 .667 5 4 9 7.0 4 0 2 1 0 6 7.0 at The Citadel 02/02/19 * 26 3.4 .750 0-0 .000 1-2 .500 3 3 3 6 7.0 2 0 2 0 2 7 7.0 at ETESU 27/119 * 36 1-2 .500 0-0 .000 0-0 .000 1 5 6 6.9 5 2 2 3 1 2 6.8 WESTERN CARO. 02/09/19 * 25 3.3 1.000 0-0 .000 4-5 .800 2 8 10 7.0 2 1 0 1 0 10 01 6.9 WIN CARELES ON 02/16/19 * 19 3.5 .600 0-0 .000 2-2 1.000 1 1 2 6.8 0 0 0 0 1 0 8 7.0 UNC GREENSBORO 02/16/19 23 2-5 .400 0-0 .000 0-2 .000 5 5 10 7.0 0 2 0 2 0 2 0 4 6.9 MIN GREENS ON 02/29/19 * 30 4-5 .800 0-0 .000 0-2 .000 5 5 10 7.0 0 2 0 2 0 2 0 4 6.9 MIN GREENS ON 02/29/19 * 22 2-2 1.000 0-0 .000 3-4 .750 4 3 7 7.0 2 2 1 3 1 11 7.0 at Chattanooga 02/28/19 * 22 2-2 1.000 0-0 .000 3-4 .750 4 3 7 7.0 2 2 1 3 1 11 7.0 at Samford 31/219 * 13 0-2 .000 0-0 .000 2-2 1.000 1 4 5 6.9 4 2 0 0 0 0 2 6.8 WS WIN 03/09/19 * 22 5-6 .833 0-0 .000 2-2 1.000 1 4 5 6.9 4 2 0 0 0 0 2 6.8 WS ETSU 03/10/19 * 28 2-3 .667 0-0 .000 0-4 .000 2 5 7 6.8 2 0 3 2 2 6 7.0 WS UNC Greensboro 03/11/19 * 28 2-3 .667 0-0 .000 0-4 .000 0 0 6 6 6.8 2 0 0 1 0 1 0 4 6.9	CHATTANOOGA	01/26/19	*	23	6-8	.750	0-0	.000	1-3	.333	3	2	5	6.9	4	1	2	0	0	13	7.0
at The Citadel 02/02/19 * 26 3.4 .750 0.0 .000 1.2 .500 3 3 3 6 7.0 2 0 2 0 2 0 2 7 7.0 at ETSU 2/7/19 * 36 1.2 .500 0.0 .000 0.0 .000 1 5 6 6 .9 5 2 2 3 1 2 6.8 WESTERN CARO. 02/09/19 * 25 3.3 1.000 0.0 .000 4.5 .800 2 8 10 7.0 2 1 0 1 0 10 6.8 WINCESTERN CARO. 02/09/19 * 19 3.5 .600 0.0 .000 2.2 1.000 1 1 2 6.8 WINCESTERN CARO. 02/16/19 23 2.5 .400 0.0 .000 2.2 1.000 1 1 2 6.8 WINCESTERN CARO. 02/16/19 23 2.5 .400 0.0 .000 2.2 1.000 1 1 2 6.8 0 0 0 1 0 8 7.0 WINCESTERN CARO. 02/16/19 23 2.5 .400 0.0 .000 3.4 .750 4 3 7 7.0 2 2 1 3 1 11 7.0 at Chattanooga 02/28/19 * 22 2.2 1.000 0.0 .000 3.4 .750 4 3 7 7.0 2 2 1 3 1 11 7.0 at Chattanooga 02/28/19 * 13 0.2 .000 0.0 .000 2.2 1.000 1 5 6 6.9 1 0 1 0 1 0 1 7 7.0 at Samford 31/219 * 13 0.2 .000 0.0 .000 2.2 1.000 1 4 5 6.8 2 0 3 3 1 12 7.0 WS WIN 03/09/19 * 22 5 6 .833 0.0 .000 2.2 1.000 1 4 5 6.8 2 0 3 2 2 6 7.0 WS ETSU 03/10/19 * 28 2.3 .667 0.0 .000 0.4 .000 2 5 7 6.8 2 0 3 2 2 6 7.0 WS UNC Greensboro 03/11/19 * 28 2.3 .667 0.0 .000 0.0 .000 0 6 6 6.8 2 0 0 1 0 4 6.9	at Mercer		×	25	0-4	.000	0-0	.000	6-9	.667	5	4	9	7.0	4	0	2	1	0	6	7.0
WESTERN CARO. 02/09/19 * 25 3.3 1.000 0-0 .000 4-5 .800 2 8 10 7.0 2 1 0 1 0 10 6.9 MII 02/14/19 * 19 3.5 .600 0-0 .000 2-2 1.000 1 1 2 6.8 0 0 0 1 1 0 8 7.0 UNC GREENSBORO 02/16/19 23 2-5 .400 0-0 .000 0-2 .000 5 5 10 7.0 0 2 0 2 0 4 6.9 MII 7.0 at Chattanooga 02/28/19 * 30 4-5 .800 0-0 .000 3-4 .750 4 3 7 7.0 2 2 1 3 1 11 7.0 at Chattanooga 02/28/19 * 22 2-2 1.000 0-0 .000 3-5 .600 1 5 6 6.9 1 0 1 0 1 0 1 7 7.0 at Samford 3/2/19 * 13 0-2 .000 0-0 .000 3-5 .600 1 5 6 6.9 1 0 1 0 1 0 1 7 7.0 at Samford 3/2/19 * 22 5-6 .833 0-0 .000 2-2 1.000 1 4 5 6.9 4 2 0 0 0 0 2 6.8 vs VMII 03/09/19 * 22 5-6 .833 0-0 .000 2-2 1.000 1 4 5 6.8 2 2 3 3 1 12 7.0 vs ETSU 03/10/19 * 27 3.3 1.000 0-0 .000 0-4 .000 2 5 7 6.8 2 0 3 2 2 6 7.0 vs UNC Greensboro 03/11/19 * 28 2-3 .667 0-0 .000 0-4 .000 0 6 6 6.8 2 0 0 1 0 4 6.5		02/02/19	*	26	3-4	.750	0-0	.000	1-2	.500	3	3	6	7.0	2	0	2	0	2	7	7.0
VMI 02/14/19 * 19 3-5 .600 0-0 .000 2-2 1.000 1 1 2 6.8 0 0 0 1 0 8 7.0 UNC GREENSBORO 02/16/19 23 2-5 .400 0-0 .000 3-4 .750 4 3 7 7.0 2 2 1 3 1 11 7.0 at Chattanooga 02/28/19 * 22 2-2 1.000 0-0 .000 3-5 .600 1 5 6 6.9 1 0 1 0 1 7 7.0 at Samford 3/2/19 * 13 0-2 .000 0-0 .000 3-5 .600 1 5 6 6.9 1 0 1 0 1 0 1 7 7.0 at Samford 3/2/19 * 13 0-2 .000 0-0 .000 2-2 1.000 1 4 5 6.8 2 2 3 3 1 12 7.0 vs VMI 03/09/19 * 22 5-6 .833 0-0 .000 2-2 1.000 1 4 5 6.8 2 2 3 3 1 12 7.0 vs UNC Greensboro 03/11/19 * 28 2-3 .667 0-0 .000 0-4 .000 0 6 6 6.8 2 0 0 1 0 4 6.9	at ETSU	2/7/19	×	36	1-2	.500	0-0	.000	0-0	.000	1	5	6	6.9	5	2	2	3	1	2	6.8
UNC GREENSBORO 02/16/19 23 2-5 4.00 0-0 .000 0-2 .000 5 5 10 7.0 0 2 0 2 0 4 6.9 at Furman 02/23/19 * 30 4-5 8.00 0-0 .000 3-4 .750 4 3 7 7.0 2 2 1 3 1 11 7.0 at Chattanooga 02/28/19 * 22 2-2 1.000 0-0 .000 3-5 .600 1 5 6 6.9 1 0 1 0 1 0 1 7 7.0 at Samford 3/2/19 * 13 0-2 .000 0-0 .000 2-2 1.000 1 4 5 6.8 2 0 0 0 0 2 6.8 vs VMI 03/9/19 * 22 5-6 .833 0-0 .000 2-2 1.000 1 4 5 6.8 2 2 3 3 1 12 7.0 vs UNC Greensboro 03/11/19 * 28 2-3 .667 0-0 .000 0-0 .000 0-0 .000 0 6 6 6.8 2 0 0 1 0 4 6.9 cm 3 1 0 0 0 0 0 0 0 0 0 0 0 0 0 0 0 0 0 0	WESTERN CARO.	02/09/19	*	25	3-3	1.000	0-0	.000	4-5	.800	2	8	10	7.0	2	1	0	1	0	10	6.9
UNC GREENSBORO 02/16/19 23 2-5 4.00 0-0 .000 0-2 .000 5 5 10 7.0 0 2 0 2 0 4 6.9 at Furman 02/23/19 * 30 4-5 8.00 0-0 .000 3-4 .750 4 3 7 7.0 2 2 1 3 1 11 7.0 at Chattanooga 02/28/19 * 22 2-2 1.000 0-0 .000 3-5 .600 1 5 6 6.9 1 0 1 0 1 0 1 7 7.0 at Samford 3/2/19 * 13 0-2 .000 0-0 .000 2-2 1.000 1 4 5 6.8 2 0 0 0 0 2 6.8 vs VMI 03/9/19 * 22 5-6 .833 0-0 .000 2-2 1.000 1 4 5 6.8 2 2 3 3 1 12 7.0 vs UNC Greensboro 03/11/19 * 28 2-3 .667 0-0 .000 0-0 .000 0-0 .000 0 6 6 6.8 2 0 0 1 0 4 6.9 cm 3 1 0 0 0 0 0 0 0 0 0 0 0 0 0 0 0 0 0 0			*	19	3-5	.600	0-0			1.000	1	1	2	6.8	0	0	0	1	0	8	7.0
at Furman 02/23/19 * 30 4-5 .800 0-0 .000 3-4 .750 4 3 7 7.0 2 2 1 3 1 11 7.0 at Chattanooga 02/28/19 * 22 2-2 1.000 0-0 .000 3-5 .600 1 5 6 6.9 1 0 1 0 1 0 1 7 7.0 at Samford 31/219 * 13 0-2 .000 0-0 .000 2-2 1.000 1 4 5 6.9 4 2 0 0 0 2 6.8 vs VMI 03/09/19 * 22 5-6 .833 0-0 .000 2-2 1.000 1 4 5 6.8 2 2 3 3 1 12 7.0 vs ETSU 03/10/19 * 27 3-3 1.000 0-0 .000 0-4 .000 2 5 7 6.8 2 0 3 2 2 6 7.0 vs UNC Greensboro 03/11/19 * 28 2-3 .667 0-0 .000 0-0 .000 0 6 6 6 8.8 2 0 0 1 0 4 6.9	UNC GREENSBORO			23			0-0				5	5	10	7.0	0	2	0	2	0	4	6.9
at Chattanooga 02/28/19 * 22 2-2 1.000 0-0 .000 3-5 .600 1 5 6 6.9 1 0 1 0 1 7 7.00 at Samford 3/2/19 * 13 0-2 .000 0-0 .000 2-2 1.000 1 4 5 6.9 4 2 0 0 0 2 6.8 vs VMI 03/9/19 * 22 5-6 .833 0-0 .000 0-2 2 1.000 1 4 5 6.8 2 2 3 3 1 12 7.0 vs ETSU 03/10/19 * 27 3-3 1.000 0-0 .000 0-4 .000 2 5 7 6.8 2 0 3 2 2 6 7.0 vs UNC Greensboro 03/11/19 * 28 2-3 .667 0-0 .000 0-0 .000 0 6 6 6.8 2 0 0 1 0 4 6.5			*						3-4		4	3	7	7.0	2	2	1	3	1	11	7.0
at Samford 3/2/19 * 13 0-2 .000 0-0 .000 2-2 1.000 1 4 5 6.9 4 2 0 0 0 2 6.8 vs VMI 03/09/19 * 22 5-6 .833 0-0 .000 2-2 1.000 1 4 5 6.8 2 2 3 3 1 12 7.0 vs ETSU 03/10/19 * 27 3-3 1.000 0-0 .000 0-4 .000 2 5 7 6.8 2 0 3 2 2 6 7.0 vs UNC Greensboro 03/11/19 * 28 2-3 .667 0-0 .000 0-0 .000 0 6 6 6.8 2 0 0 1 0 4 6.9			*						3-5		1		6		1	0	1	0	1	7	7.0
vs VMI 03/09/19 * 22 5-6 .833 0-0 .000 2-2 1.000 1 4 5 6.8 2 2 3 3 1 12 7.0 vs ETSU 03/10/19 * 27 3-3 1.000 0-0 .000 0-4 .000 2 5 7 6.8 2 0 3 2 2 6 7.0 vs UNC Greensboro 03/11/19 * 28 2-3 .667 0-0 .000 0-0 .000 0 6 6 6.8 2 0 0 1 0 4 6.9			*		0-2		0-0		2-2	1.000	1	4	5	6.9	4	2	0	0	0	2	6.8
vs ETSU 03/10/19 * 27 3-3 1.000 0-0 .000 0-4 .000 2 5 7 6.8 2 0 3 2 2 6 7.0 vs UNC Greensboro 03/11/19 * 28 2-3 .667 0-0 .000 0-0 .000 0 6 6 6.8 2 0 0 1 0 4 6.9	vs VMI		*		5-6	833	0-0	000	2-2	1 000	1	4	5	6.8	2	2	3	3	1	12	7.0
vs UNC Greensboro 03/11/19 * 28 2-3 .667 0-0 .000 0-0 .000 0 6 6 6.8 2 0 0 1 0 4 6.9			×								2		7			_	3	-	2		7.0
			*										6			-	-	1		-	6.9
Totals 32 864 90-134 .672 0-1 .000 47-85 .553 84 140 224 6.8 74 32 34 28 23 227 6.9			32	864		.672	0-1	.000	47-85	.553	84	140		6.8		32	34	28	23		6.9

					C	ARE	EER STA	TIS	TIC	S										
			Total		3-Point		F-Throw	S		Rebo	unds								Scori	ng
Season	gp-gs	min/avg	fg-fga	pct	fg-fga	pct	ft-fta	pct	off	def	tot	avg	pf	fo	ast	to	blk	stl	pts	avg
2017-18 2018-19 TOTAL	33-2 33-32 66-34	439/13.3 864/26.2 1303/19.7		.566 .672 .642	0-1	.000 .000 .000	24-42 47-85 71-127	.571 .553 .559	45 84 129	68 140 208	113 224 337	3.4 6.8 5.1	63 74 137	2 3 5	18 32 50	20 34 54	13 28 41	6 23 29	84 227 311	2.5 6.9 4.7



# **MESSIAH JONES**

### **FRESHMAN**

Forward • 6-6, 215 Chicago, III. Simeon Undeclared

**25** 

#### THE JONES FILE **Points** Overall Season **Field Goals** Overall Season **Field Goal Attempts** Overall Season 3-Point Field Goals Overall Season **3-Point Field Goal Attempts** Overall Season **Free Throws** Overall Season Rebounds Overall Season Assists Overall Season **Blocks** Overall

Season Steals Overall Season 2018-19: Redshirt.

**Prior to Wofford:** Four year letter-winner and three year starter at Stephen Decatur High School, playing under coach BJ Johnson...Averaged a double-double (14 points, 12 rebounds) in his junior season...Named First-Team All-Bayside Conference and All-Region in his junior campaign...In his sophomore season, was named honorable mention All-Bayside Conference and All-Region after averaging 10 rebounds per game...Stephen Decatur High School played for the state championship his junior season... played on the summer circuit with Uncommon Bulls under Duval Simmonds.

**Personal:** Son of Bruce and Bethany Copeland ... Father, Peter Aluma played for the Sacramento Kings and the Harlem Globetrotters.



# DONOVAN THEME-LOVE

### **JUNIOR**

Guard • 6-1, 190
Providence, R.I.
New Hampton School (N.H.)
Accounting

31

### THE THEME-LOVE FILE

(Career/Season Highs)

#### **Points**

Career 15, vs. Johnson & Wales (12/9/18) Season 9, at Chattanooga (2/28/19) **Field Goals** 

Career 5, vs. Johnson & Wales (12/9/18) Season 3, at Chattanooga (2/28/19)

#### **Field Goal Attempts**

Career 7, vs. Johnson & Wales (12/9/18) Season 6, one time

#### **3-Point Field Goals**

Career 5, vs. Johnson & Wales (12/9/18) Season 3, at Chattanooga (2/28/19) **3-Point Field Goal Attempts** 

Career 7, vs. Johnson & Wales (12/9/18) Season 5, at The Citadel (2/2/19)

#### **Free Throws**

Career 4, two times Season 3, vs. VMI (2/14/19)

#### Rebounds Career

Season 5, at The Citadel (2/2/19)
Assists
Career 6, two times

5, three times

Season 6, vs. Kentucky Christian

### Blocks

Career 1, at Western Carolina (1/28/17)

Season Steals

Career 3, two times Season 2, two times

2017-18 Played in all 34 games ... Scored 66 points (1.9 PPG) and had 63 assists, second on the team ... Played 19 minutes in the season opener against South Carolina ... Scored nine points and added three assists in Wofford's first win of the season over Washington & Lee ... Went 4-4 from the free throw line with two assists and a steal at California ... Led Wofford with four assists in just 10 minutes in the home win over Georgia Tech ... Scored 15 points on 5-7 shooting with three assists and two rebounds in 15 minutes against Johnson & Wales ... Had two assists against High Point ... Dished out two assists in just six minutes in the upset win over No. 5 North Carolina ... Saw 10 minutes of action in the close win over Harvard ... Had three assists in just nine minutes in the win over Furman ... At Samford, went 2-3 from the field and scored six points ... Played 10 minutes against Chattanooga ... Had two assists, one block and one steal at VMI ... Scored three points in 10 minutes against ETSU ... Played 12 minutes against Western Carolina ... Finished with two assists in nine minutes at The Citadel ... Scored three points at Mercer ... Dished out five assists and pulled down three rebounds in 16 minutes against Samford ... Totaled five rebounds and four assists at Furman ... Had five rebounds in just six minutes at Western Carolina ... Tallied three rebounds and two assists at Chattanooga ... Played nine minutes against UNCG at home ... In the road win at ETSU, went 1-1 from the field and totaled four assists in just eight minutes ... Played seven minutes against Mercer at home ... Against No. 4 Mercer in the SoCon quarterfinals, scored five points and had four rebounds and an assist ... In the semifinals against UNCG, played seven minutes with one assist and one rebound ... In the CIT game against Central Michigan, had two assists.

			Tota	al	3-Poin	ters	Free th	nrows		Rebou	nds								
Opponent	Date gs	min	fg-fga	pct	3fg-fga	pct	ft-fta	pct	off	def	tot	avg	pf	а		blk	stl	pts	avg
NORTH CAROLINA	11/06/18	3	0-1	.000	0-1	.000	0-0	.000	0	0	0	0.0	0	0	0	0	0	0	0.0
at High Point	11/10/18	9	1-3	.333	1-1	1.000	0-0	.000	0	2	2	1.0	2	2	0	0	0	3	1.5
CARVER	11/13/18	22	2-6	.333	1-3	.333	0-0	.000	0	2	2	1.3	0	2	2	0	1	5	2.7
at Oklahoma	11/18/18	4	0-1	.000	0-1	.000	0-0	.000	0	1	1	1.3	0	0	1	0	1	0	2.0
COPPIN ST.	11/21/18	6	1-1	1.000	1-1	1.000	0-0	.000	0	0	0	1.0	1	1	0	0	0	3	2.2
at Kansas	12/04/18	4	0-0	.000	0-0	.000	0-0	.000	0	1	1	1.0	0	0	0	0	0	0	1.8
KY. CHRISTIAN	12/06/18	17	0-1	.000	0-1	.000	0-0	.000	0	2	2	1.1	0	6	0	0	1	0	1.6
COASTAL CARO.	12/09/18	4	0-2	.000	0-1	.000	0-1	.000	2	1	3	1.4	0	1	0	0	0	0	1.4
UNC ASHEVILLE	12/15/18	13	2-5	.400	0-2	.000	0-0	.000	1	3	4	1.7	2	1	0	0	0	4	1.7
at Western Caro.	12/29/18	13	0-1	.000	0-1	.000	0-0	.000	0	2	2	1.7	3	4	1	0	2	0	1.5
THE CITADEL	01/03/19	8	0-1	.000	0-0	.000	0-0	.000	0	1	1	1.6	0	2	0	0	0	0	1.4
MERCER	01/05/19	5	0-0	.000	0-0	.000	0-0	.000	0	0	0	1.5	0	0	1	0	0	0	1.3
at UNC Greensboro	1/10/19	4	0-0	.000	0-0	.000	0-0	.000	0	0	0	1.4	0	0	0	0	0	0	1.2
at VMI	01/12/19	4	0-0	.000	0-0	.000	0-0	.000	0	1	1	1.4	0	2	0	0	0	0	1.1
SAMFORD	01/24/19	13	1-1	1.000	0-0	.000	0-0	.000	0	0	0	1.3	2	0	0	0	1	2	1.1
CHATTANOOGA	01/26/19	4	0-0	.000	0-0	.000	0-0	.000	0	0	0	1.2	0	0	0	0	0	0	1.1
at Mercer	01/31/19	5	0-0	.000	0-0	.000	2-3	.667	0	1	1	1.2	1	0	0	0	0	2	1.1
at The Citadel	02/02/19	14	3-6	.500	2-5	.400	0-0	.000	0	5	5	1.4	2	3	0	0	0	8	1.5
at ETSU	2/7/19	5	0-0	.000	0-0	.000	0-0	.000	0	0	0	1.3	0	0	0	0	1	0	1.4
WESTERN CARO.	02/09/19	14	0-0	.000	0-0	.000	0-0	.000	0	1	1	1.3	0	3	0	0	2	0	1.4
VMI	02/14/19	12	1-2	.500	1-2	.500	3-3	1.000	0	2	2	1.3	0	1	2	0	1	6	1.6
UNC GREENSBORO	02/16/19	11	0-3	.000	0-3	.000	0-0	.000	0	2	2	1.4	1	2	0	0	1	0	1.5
at Furman	02/23/19	9	1-3	.333	1-3	.333	0-0	.000	0	0	0	1.3	1	0	0	0	0	3	1.6
at Chattanooga	02/28/19	13	3-4	.750	3-4	.750	0-0	.000	0	2	2	1.3	1	1	0	0	1	9	1.9
at Samford	3/2/19	6	0-0	.000	0-0	.000	0-0	.000	0	1	1	1.3	0	1	2	0	1	0	1.8
vs VMI	03/09/19	15	2-5	.400	1-3	.333	0-0	.000	0	5	5	1.5	1	0	3	0	1	5	1.9
vs ETSU	03/10/19	7	0-0	.000	0-0	.000	0-0	.000	0	0	0	1.4	0	0	0	0	0	0	1.9
vs UNC Greensboro	03/11/19	8	0-1	.000	0-1	.000	0-0	.000	0	2	2	1.4	3	0	0	0	0	0	1.8
Totals	0	252	17-47	.362	11-33	.333	5-7	.714	3	37	40	1.4	20	32	12	0	14	50	1.8

						CAF	REER ST	ATI:	STIC	CS										
			Total		3-Point		F-Throw	'S		Rebo	unds								Scorin	ng
Season	gp-gs	min/avg	fg-fga	pct	fg-fga	pct	ft-fta	pct	off	def	tot	avg	pf	fo	ast	to	blk	stl	pts	avg
2016-17	22-0	219/10.0	21-43	.488	8-25	.320	9-11	.818	0	31	31	1.4	22	0	31	19	1	8	59	2.7
2017-18	34-4	418/12.3	19-59	.322	15-44	.341	13-21	.619	0	51	51	1.5	48	1	63	31	2	20	66	1.9
2018-19	28-0	252/9.0	17-47	.362	11-33	.333	5-7	.714	3	37	40	1.4	20	0	32	12	0	14	50	1.8
TOTAL	84-4	889/10.6	57-149	.383	34-102	.333	27-39	.692	3	119	122	1.5	90	1	126	62	3	42	175	2.1



# **CAMERON JACKSON**

### **SENIOR**

Forward • 6-8, 250 Winchester, Va. John Handley HS **Environmental Science** 

### THE JACKSON FILE (Career/Season Highs)

**Points** 

Career 25, vs. VMI (1/9/17) 24, vs. Coastal Carolina Season

**Field Goals** 

Career 11, two times 9, four times Season

**Field Goal Attempts** 

Career 16, two times Season 16, two times

**3-Point Field Goals** 

2, one time Career Season 2, vs. Coppin State 3-Point Field Goal Attempts

Career 2, two times

2. two times Season **Free Throws** 

Career

8, at Furman (2/25/17) Season 6, three times

Rebounds

Career 13, two times 13, vs. UTC (1/26/19) Season

**Assists** 

Career 9, one time 9, vs. Samford (1/24/18) Season

**Blocks** 

Season

Career 6, vs. N. Carolina (12/20/17) Season

3, two times

5, vs. Mars Hill

Steals Career 6, one time

2017-18: Played 31 games and started 29...Named Second Team All-Conference...Averaged 12.0 points and 5.9 rebounds in 23.2 minutes per game...Against North Florida, finished 11-14 from the floor and earned his first double-double of the season with 23 points and 10 rebounds while also adding four blocks, three steals and two assists ... Totaled 10 rebounds and four steals in the win over Georgia Tech...Shot 50% (6-12), scored 15 points and added five rebounds in the win over High Point...Scored 18 points, brought down nine rebounds and had three assists, three steals and a program record six blocks in the upset win at No. 5 North Carolina ... Was named the Lute Olson National Player of the Week and the SoCon Player of the Week after the upset ... Shot 100% (5-5) with 13 points, 13 rebounds, three assists, two blocks and two steals to earn another double-double against The Citadel at home ... Scored 20 points and tacked on five rebounds, four steals, two assists and two blocks in the home win against Furman .. Wofford with 18 points, seven rebounds and three blocks in the win at ETSU ... Led the Terriers with 17 points on 8-9 shooting in the regular season finale against Mercer ...In the SoCon quarterfinals against Mercer, earned a double-double with 18 points, 10 rebounds, three steals and two blocks...Finished with eight points, a team high eight rebounds, and a team high four assists against UNCG in the SoCon semifinals and was then named Second Team All-Tournament for his play...Scored 22 points against Central Michigan in the CIT game.

				Total		3-Poin	ters	Free th	rows		Rebou	nds								
Opponent	Date	gs	min	fg-fga	pct	3fg-fga	pct	ft-fta	pct	off	def	tot	avg	pf	а	t/o	blk	stl	pts	avg
NORTH CAROLINA	11/06/18	*	28	5-11	.455	0-2	.000	0-0	.000	4	5	9	9.0	3	0	1	0	2	10	10.0
at High Point	11/10/18	*	26	5-9	.556	0-0	.000	3-4	.750	3	8	11	10.0	2	3	4	2	1	13	11.5
CARVER	11/13/18	*	15	5-6	.833	0-0	.000	1-3	.333	2	7	9	9.7	1	3	0	3	3	11	11.3
at Oklahoma	11/18/18	*	26	5-13	.385	0-1	.000	1-2	.500	4	2	6	8.8	5	2	2	1	0	11	11.3
COPPIN ST.	11/21/18	*	22	9-11	.818	2-2	1.000	0-0	.000	1	4	5	8.0	3	5	2	0	0	20	13.0
MARS HILL	11/23/18	*	21	7-10	.700	0-0	.000	4-4	1.000	4	6	10	8.3	1	2	2	0	5	18	13.8
at South Carolina	11/26/18	*	19	5-9	.556	0-0	.000	0-1	.000	2	4	6	8.0	3	2	3	0	0	10	13.3
ETSU	12/01/18	*	20	3-7	.429	0-0	.000	6-9	.667	5	3	8	8.0	4	3	4	1	3	12	
at Kansas	12/04/18	*	25	6-16	.375	1-1	1.000	2-4	.500	8	2	10	8.2	3	0	6	1	0	15	13.3
KY. CHRISTIAN	12/06/18	*	15	5-6	.833	0-0	.000	1-2	.500	2	6	8	8.2	1	1	1	1	3	11	13.1
COASTAL CARO.	12/09/18	*	21	9-14	.643	0-1	.000	6-8	.750	4	5	9	8.3	4	1	1	0	0	24	14.1
UNC ASHEVILLE	12/15/18	*	24	6-8	.750	0-0	.000	6-8	.750	2	5	7	8.2	1	0	2	3	2	18	14.4
at Mississippi State	12/19/18	*	28	9-16	.563	1-2	.500	1-2	.500	1	5	6	8.0	4	2	5	1	1	20	14.8
at Western Caro.	12/29/18	*	16	8-11	.727	1-1	1.000	3-4	.750	3	4	7	7.9	4	0	0	1	1	20	15.2
THE CITADEL	01/03/19	*	26	6-11	.545	0-0	.000	2-2	1.000	1	7	8	7.9	2	4	0	1	2	14	15.1
MERCER	01/05/19	*	27	6-9	.667	0-0	.000	4-8	.500	4	2	6	7.8	2	5	4	2	2	16	15.2
at UNC Greensboro	1/10/19	*	23	5-6	.833	0-1	.000	2-3	.667	1	3	4	7.6	2	3	2	2	0	12	15.0
at VMI	01/12/19	*	20	9-14	.643	0-0	.000	5-10	.500	4	6	10	7.7	3	4	2	0	3	23	15.4
FURMAN	01/19/19	*	22	3-7	.429	0-1	.000	1-4	.250	2	3	5	7.6	4	2	2	2	1	7	15.0
SAMFORD	01/24/19	*	32	7-11	.636	2-2	1.000	3-4	.750	5	3	8	7.6	4	9	2	1	2	19	15.2
CHATTANOOGA	01/26/19	*	28	6-13	.462	0-0	.000	4-4	1.000	2	11	13	7.9	3	2	1	3	0	16	15.2
at Mercer	01/31/19	*	16	5-11	.455	0-0	.000	2-4	.500	1	5	6	7.8	3	1	0	1	2	12	15.1
at The Citadel	02/02/19	*	15	3-4	.750	0-0	.000	2-4	.500	1	2	3	7.6	4	3	0	0	1	8	14.8
at ETSU	2/7/19	*	33	7-12	.583	0-2	.000	6-12	.500	2	6	8	7.6	3	4	4	1	2	20	15.0
WESTERN CARO.	02/09/19	*	26	3-6	.500	0-0	.000	9-14	.643	4	5	9	7.6	3	4	4	3	5	15	15.0
VMI	02/14/19	*	20	3-7	.429	0-0	.000	3-6	.500	0	4	4	7.5	4	1	1	1	2	9	14.8
UNC GREENSBORO	02/16/19	*	24	5-10	.500	0-0	.000	2-5	.400	1	3	4	7.4	2	4	0	0	1	12	14.7
at Furman	02/23/19	*	28	7-9	.778	0-0	.000	4-4	1.000	2	7	9	7.4	2	4	3	0	2	18	14.8
at Chattanooga	02/28/19	*	22	5-9	.556	0-0	.000	4-5	.800	3	7	10	7.5	0	2	1	2	2	14	14.8
at Samford	3/2/19	*	27	4-12	.333	0-2	.000	0-0	.000	3	5	8	7.5	4	3	0	0	0	8	14.5
vs VMI	03/09/19	*	17	4-7	.571	0-0	.000	3-6	.500	2	6	8	7.5	3	2	1	1	0	11	14.4
vs ETSU	03/10/19	*	27	9-12	.750	0-0	.000	2-5	.400	2	5	7	7.5	2	4	5	0	1	20	14.6
vs UNC Greensboro	03/11/19	*	25	6-10	.600	0-0	.000	3-4	.750	2	5	7	7.5	4	5	4	0	2	15	14.6
Totals		33	764	190-327	.581	7-18	.389	95-155	.613	87	161	248	7.5	93	90	69	34	51	482	14.6

							CAREE	r sta	TISTICS							
Year	GP-GS	MIN-AVG	FG-FGA	PCT	3FG-3FGA	PCT.	FT-FTA	PCT	REB.	AVG.	Α	то	В	S	PTS	AVG
14-15	32-0	265-8.3	30-53	.566	0-0	.000	16-21	.762	52	1.6	7	11	12	11	76	2.4
15-16	7-1	100-14.3	11-22	.500	0-1	.000	6-9	.667	27	3.9	2	5	2	8	28	3.5
16-17	33-30	689-20.9	171-291	.588	1-3	.333	74-115	.643	188	5.7	49	64	31	42	417	12.6
17-18	31-29	718-23.2	158-263	.601	0-3	.000	55-90	.611	184	5.9	48	53	45	55	371	12.0
18-19	33-33	764-21.9	190-327	.581	7-18	.389	95-155	.613	248	7.5	90	69	34	51	482	14.6
TOTAL	136-91	2463-17.7	560-956	.586	8-25	.320	246-390	.631	699	5.1	196	202	124	167	1374	10.1



## MATTHEW **PEGRAM**

### **SENIOR**

Center • 6-11, 260 Mt. Pleasant, S.C. Wando HS Business Economics **50** 

## THE PEGRAM FILE (Career/Season Highs)

**Points** 

Career 18, vs. Bob Jones (11/18/17) Season 15, at Western Carolina

**Field Goals** 

Career 8, vs. Bob Jones (11/18/17) Season 7, at WCU

**Field Goal Attempts** 

Career 12, vs. Bob Jones (11/18/17)
Season 7. at WCU

**3-Point Field Goals** 

Career 2, one time Season 1, two times

**3-Point Field Goal Attempts** 

Career 3, two times
Season 3, two times

Free Throws

Career 5, one time Season 3, one time

**Rebounds** *Career* 

Career 9, one time Season 8, one time Assists

Career

Season 2, two times Blocks

3. one time

Career 2, two times
Season 2, one time

Steals
Career 3, two times
Season 1, two times

**2017-18** Played in all 34 games and started 13 ... Averaged 5.3 points and 3.1 rebounds in 14.9 minutes per game... Scored 12 points, second most on the team, and added seven rebounds in the season opener against South Carolina... Finished with eight points and five rebounds against Washington & Lee...Went 6-10 from the field and scored 13 points at California ... Scored 18 points on 8-12 shooting with six rebounds, two assists, two blocks and two steals against Bob Jones... Against North Florida, scored 10 points ... At Coastal Carolina, went 5-5 from the line and scored 14 points with seven rebounds ... Played 21 minutes in the win over Georgia Tech... Had four points and four rebounds against High Point ... Scored four points and brought down five rebounds in the upset at No. 5 North Carolina... Went 4-5 from the field and 2-2 from the line and scored 10 points in the home win over Chattanooga... One of two Terriers to score in double-digits against ETSU, finishing with 10 points, four rebounds and two assists ... Scored 14 points on 6-9 shooting and added six rebounds and three steals in a home win over Western Carolina... Pulled down five rebounds at Mercer and five at home against Samford in the next contest... At Furman, had four points and four rebounds... Scored nine points and had four rebounds at Western Carolina... Played 11 minutes at Chattanooga, five minutes at home against UNCG, six minutes at ETSU and six minutes against Mercer in the regular season finale ... Against Mercer in the SoCon quarterfinals, scored five points and pulled in three rebounds ... Played 10 minutes against UNCG in the SoCon semifinals.

			Tota	el le	3-Poin	ters	Free th	rows		Rebou	nds								
Opponent	Date gs	s min	fg-fga	pct	3fg-fga	pct	ft-fta	pct	off	def	tot	avg	pf	а	t/o	blk	stl	pts	avg
NORTH CAROLINA	11/06/18	8	2-2	1.000	1-1	1.000	0-1	.000	1	3	4	4.0	2	1	0	1	0	5	5.0
at High Point	11/10/18	13	1-2	.500	0-0	.000	0-0	.000	1	1	2	3.0	3	1	0	1	0	2	3.5
CARVER	11/13/18	14	2-7	.286	1-2	.500	3-3	1.000	1	6	7	4.3	3	1	0	2	1	8	5.0
at Oklahoma	11/18/18	13	1-3	.333	0-1	.000	0-0	.000	0	1	1	3.5	2	2	0	0	0	2	4.3
COPPIN ST.	11/21/18	13	3-8	.375	0-1	.000	0-0	.000	3	4	7	4.2	1	0	1	0	0	6	4.6
MARS HILL	11/23/18	15	5-9	.556	0-1	.000	0-0	.000	1	4	5	4.3	1	1	2	1	1	10	5.5
at South Carolina	11/26/18	16	0-4	.000	0-0	.000	0-0	.000	1	2	3	4.1	5	0	2	1	0	0	4.7
ETSU	12/01/18	19	5-7	.714	0-2	.000	0-0	.000	1	5	6	4.4	4	2	2	1	0	10	5.4
at Kansas	12/04/18	16	4-6	.667	2-3	.667	1-1	1.000	4	4	8	4.8	4	0	1	2	0	11	6.0
KY. CHRISTIAN	12/06/18	17	5-7	.714	0-0	.000	0-0	.000	3	4	7	5.0	2	1	1	0	0	10	6.4
COASTAL CARO.	12/09/18	16	1-1	1.000	0-0	.000	0-0	.000	0	2	2	4.7	3	0	0	0	2	2	6.0
UNC ASHEVILLE	12/15/18	12	2-5	.400	0-0	.000	0-0	.000	1	2	3	4.6	0	1	0	0	0	4	5.8
at Mississippi State	12/19/18	15	1-1	1.000	0-0	.000	0-0	.000	1	1	2	4.4	5	0	1	0	0	2	5.5
at Western Caro.	12/29/18	21	7-10	.700	1-3	.333	0-0	.000	1	5	6	4.5	1	0	0	1	1	15	6.2
THE CITADEL	01/03/19	12	3-5	.600	0-1	.000	0-0	.000	0	2	2	4.3	3	2	0	1	0	6	6.2
MERCER	01/05/19	13	1-3	.333	0-0	.000	0-0	.000	0	3	3	4.3	2	1	2	0	0	2	5.9
at UNC Greensboro	1/10/19	17	3-5	.600	1-2	.500	0-0	.000	0	3	3	4.2	2	1	0	0	0	7	6.0
at VMI	01/12/19	12	2-5	.400	0-2	.000	0-0	.000	0	2	2	4.1	1	1	1	0	0	4	5.9
FURMAN	01/19/19	16	2-2	1.000	0-0	.000	2-4	.500	3	1	4	4.1	3	2	0	0	0	6	5.9
SAMFORD	01/24/19	13	2-5	.400	0-1	.000	0-0	.000	0	1	1	3.9	1	2	0	0	0	4	5.8
CHATTANOOGA	01/26/19	12	4-7	.571	0-0	.000	0-0	.000	3	4	7	4.0	3	1	1	0	0	8	5.9
UNC GREENSBORO	02/16/19 *	17	2-3	.667	0-0	.000	0-0	.000	1	2	3	4.0	2	1	1	0	0	4	5.8
at Furman	02/23/19	11	1-3	.333	0-1	.000	0-0	.000	0	2	2	3.9	4	0	0	2	0	2	5.7
at Chattanooga	02/28/19	15	2-6	.333	1-2	.500	0-0	.000	1	0	1	3.8	3	1	1	0	1	5	5.6
at Samford	3/2/19	12	0-3	.000	0-1	.000	0-0	.000	0	3	3	3.8	2	0	2	0	0	0	5.4
vs VMI	03/09/19	9	1-2	.500	0-1	.000	0-0	.000	0	4	4	3.8	1	1	1	1	0	2	5.3
vs ETSU	03/10/19	13	2-6	.333	0-3	.000	1-2	.500	2	2	4	3.8	2	1	0	0	0	5	5.3
vs UNC Greensboro	03/11/19	9	0-2	.000	0-1	.000	0-0	.000	0	3	3	3.8	2	0	0	0	0	0	5.1
Totals	1	389	64-129	.496	7-29	.241	7-11	.636	29	76	105	3.8	67	24	19	14	6	142	5.1

						$C^{A}$	AREER S	TAT	IST	ICS										
			Total		3-Point		F-Throw	S		Rebo	ounds								Scorin	ng
Season	gp-gs	min/avg	fg-fga	pct	fg-fga	pct	ft-fta	pct	off	def	tot	avg	pf	fo	ast	to	blk	stl	pts	avg
2015-16	30-0	244/8.1	25-54	.463	0-0	.000	12-13	.923	13	26	39	1.3	60	3	2	12	11	2	62	2.1
2016-17	33-3	549/16.6	72-129	.558	1-2	.500	23-30	.767	36	65	101	3.1	106	4	21	31	11	11	168	5.1
2017-18	34-13	508/14.9	69-155	.445	6-15	.400	35-43	.814	34	70	104	3.1	72	1	25	30	11	15	179	5.3
2018-19	28-1	389/13.9	64-129	.496	7-29	.241	7-11	.636	29	76	105	3.8	67	2	24	19	14	6	142	5.1
TOTAL	125-17	1690/13.5	230-467	.493	14-46	.304	77-97	.794	112	237	349	2.8	305	10	72	92	47	34	551	4.4

# THE LAST TIME

A WOFFORD TEAM	
Scored 100+ points	Wofford 107, Samford 106 (1/24/19)
Scored 100+ points and lost	
Scored 90-99 points	Wofford 90, VMI 76 (1/12/19)
Scored 50 points or less	48 at Western Carolina, (2/25/16)
	Wofford 80, UNCG 50 (2/16/19)
	Wofford 112, Kentucky Christian 58 (12/6/18)
· ·	24 - Furman 76, Wofford 52, (2/10/18)
	53- Clemson 93, Wofford 40, (11/19/08)
Lost by 50+ points	53- Clemson 93, Wofford 40, (11/19/08)
Won in avertime	
	Samford 91, Wofford 89, (1/8/17)
	Western Carolina 88, Wofford 83 (SoCon Tourney), (3/5/16)
	Western Carolina 66, World'd 65 (56C6) Tourney, (5/5/10)
Trayer a rour overtime game	
A WOFFORD INDIVIDUAL	
	vs. Samford (1/24/19)
Five players score in double figures	), Cameron Jackson (19), , Keve Aluma (12), Storm Murphy (11)
Five players score in double figures	), Cameron Jackson (19), , Keve Aluma (12), Storm Murphy (11) vs. VMI, (3/10/19)
Five players score in double figures	), Cameron Jackson (19), , Keve Aluma (12), Storm Murphy (11) vs. VMI, (3/10/19) 12), Fletcher Magee (11), Storm Murphy (11), Cam Jackson (11)
Five players score in double figures	), Cameron Jackson (19), , Keve Aluma (12), Storm Murphy (11) vs. VMI, (3/10/19) 12), Fletcher Magee (11), Storm Murphy (11), Cam Jackson (11) 10) and Ryan Sawvell (13,10) vs. Western Carolina, (2/18/17)
Five players score in double figures	), Cameron Jackson (19), , Keve Aluma (12), Storm Murphy (11) vs. VMI, (3/10/19) 12), Fletcher Magee (11), Storm Murphy (11), Cam Jackson (11) .10) and Ryan Sawvell (13,10) vs. Western Carolina, (2/18/17) Fletcher Magee (32) at ETSU (2/7/19)
Five players score in double figures	), Cameron Jackson (19), , Keve Aluma (12), Storm Murphy (11)vs. VMI, (3/10/19) 12), Fletcher Magee (11), Storm Murphy (11), Cam Jackson (11) .10) and Ryan Sawvell (13,10) vs. Western Carolina, (2/18/17)Fletcher Magee (32) at ETSU (2/7/19)Fletcher Magee (36) at Samford (3/2/19)
Five players score in double figures	), Cameron Jackson (19), , Keve Aluma (12), Storm Murphy (11)vs. VMI, (3/10/19) 12), Fletcher Magee (11), Storm Murphy (11), Cam Jackson (11) .10) and Ryan Sawvell (13,10) vs. Western Carolina, (2/18/17)Fletcher Magee (32) at ETSU (2/7/19)Fletcher Magee (36) at Samford (3/2/19)Fletcher Magee (45) vs. Chattanooga (2/17/18)
Five players score in double figures	), Cameron Jackson (19), , Keve Aluma (12), Storm Murphy (11)vs. VMI, (3/10/19) 12), Fletcher Magee (11), Storm Murphy (11), Cam Jackson (11) .10) and Ryan Sawvell (13,10) vs. Western Carolina, (2/18/17)Fletcher Magee (32) at ETSU (2/7/19)Fletcher Magee (36) at Samford (3/2/19)Fletcher Magee (45) vs. Chattanooga (2/17/18)Ryan Sawvell (16) vs. Samford, (2/9/16)
Five players score in double figures	), Cameron Jackson (19), , Keve Aluma (12), Storm Murphy (11)vs. VMI, (3/10/19) 12), Fletcher Magee (11), Storm Murphy (11), Cam Jackson (11) .10) and Ryan Sawvell (13,10) vs. Western Carolina, (2/18/17)Fletcher Magee (32) at ETSU (2/7/19)Fletcher Magee (36) at Samford (3/2/19)Fletcher Magee (45) vs. Chattanooga (2/17/18)
Five players score in double figures	), Cameron Jackson (19), , Keve Aluma (12), Storm Murphy (11)vs. VMI, (3/10/19) 12), Fletcher Magee (11), Storm Murphy (11), Cam Jackson (11) .10) and Ryan Sawvell (13,10) vs. Western Carolina, (2/18/17)Fletcher Magee (32) at ETSU (2/7/19)Fletcher Magee (36) at Samford (3/2/19)Fletcher Magee (45) vs. Chattanooga (2/17/18)Ryan Sawvell (16) vs. Samford, (2/9/16)
Five players score in double figures	), Cameron Jackson (19), , Keve Aluma (12), Storm Murphy (11)vs. VMI, (3/10/19)s. VMI, (3/10/19)
Five players score in double figures	), Cameron Jackson (19), , Keve Aluma (12), Storm Murphy (11)
Five players score in double figures	), Cameron Jackson (19), , Keve Aluma (12), Storm Murphy (11)vs. VMI, (3/10/19)s. VMI, (3/10/19)
Five players score in double figures	), Cameron Jackson (19), , Keve Aluma (12), Storm Murphy (11)
Five players score in double figures	), Cameron Jackson (19), , Keve Aluma (12), Storm Murphy (11)
Five players score in double figures	), Cameron Jackson (19), , Keve Aluma (12), Storm Murphy (11)

# 2018-19 WOFFORD MEN'S BASKETBALL

### **PHOTO ROSTER**



Chevez Goodwin F•So.•6-9•210 Blythewood, S.C. College of Charleston



Michael Manning Jr. F/C • So. • 6-9 • 210 Memphis, Tenn. Lausanne Collegiate



Fletcher Magee G•Sr.•6-4•200 Orlando, Fla. The First Academy



Isaiah Bigelow G•Fr.•6-7•185 Greensboro, N.C. Ben L. Smith



Storm Murphy G • So. • 6-0 • 180 Middleton, Wisc. Middleton HS



Nathan Hoover G•Jr.•6-4•185 Memphis, Tenn. Arlington HS



Ryan Larson G • Fr. • 6-1 • 175 St. Paul, Minn. Cretin Durham



Alex Michael G•Fr.•6-6•205 Greensboro, N.C. Greensboro Day



Drew Cottrell
G•Fr.•6-4•190
Flowery Branch, Ga.
Lakeview Academy



Trevor Stumpe G • Jr. • 6-5 • 215 Plainfield, Ill. Plainfield North HS



Tray Hollowell G•So.•6-3•185 Hopkinsville, Ky. University Heights



Keve Aluma F•So.•6-9•230 Berlin, Md. Stephen Decatur



Messiah Jones F • Fr. • 6-6 • 215 Chicago, III. Simeon



Donovan Theme-Love G•Jr.•6-1•190 Providence, R.I. New Hampton School (N.H.)



Cameron Jackson F•Sr.•6-8•250 Winchester, Va. John Handley HS



Matthew Pegram C•Sr.•6-11•260 Mt. Pleasant, S.C. Wando HS



Mike Young Head Coach 17th Season



Jay McAuley Associate Head Coach Second Season



Kevin Giltner Assistant Coach Sixth Season



Will Murphy Assistant Coach Second Season