

### ON THE AIR

OI DY MOLON

TELEVISION	
National Broadcast	SEC Network
Play-by-Play	Tom Har
Analyst	Jordan Rodgers
Sideline	Cole Cubelio
RADIO	
Gamecock IMG Sports Net	work
Plav-bv-Plav	Todd Ellis

riay-by-riay	Todd Ellis
Analyst	Tommy Suggs
	Iamar Nesbit
National Radio	,
Satellite Radio	Sirius 137/XM 190

### **QUICK FACTS**

Location	Columbia, S.C.
Founded	1801
Enrollment	34,731

# **COACHING STAFF**

Head Coach	Will Muschamp
Alma Mater	
South Carolina Record	
Career Record	51-41 (Eighth year)
Tight Ends	Bobby Bentley*
Running Backs	Thomas Brown
Special Teams/Linebackers.	
Nickels/Sam Linebackers	Kyle Krantz*
Offensive Coord./WR	Bryan McClendon
Outside Linebackers	
Defensive Coord./DB	Travaris Robinson
Defensive Line	John Scott Jr.
Quarterbacks	Dan Werner*
Offensive Line	Eric Wolford
Strength & Conditioning	Jeff Dillman
Head FB Athletics Trainer.	Clint Haggard

<sup>\*</sup>Seated in the Press Box

### **COMMUNICATIONS**

Assistant AD/Communic	ations Steve Fink
Fink Email	_
Fink Office	803-777-7987
Fink Cell	803-240-5268
Fink Twitter	@SteveFink_SID
Associate Communication	s DirKent Reichert
Associate Communication	s DirMichael DeBates
Official Websitewwv	v.gamecocksonline.com
Twitter	@GamecockFB



# 2019 SOUTH CAROLINA SCHEDULE



vs NORTH CAROLINA: August 31 - 3:30 pm ET - ESPN UNC 24, SC 20 Bank of America Stadium (75,523), Charlotte, N.C. SC: 0-1; 0-0 SEC UNC tallies 15 unanswered points in the 4th quarter for a come-from-behind win.



**vs CHARLESTON SOUTHERN:** Sept. 7 - Noon ET - SECN **SC 72, CSU 10**Williams-Brice Stadium (80,250), Columbia, S.C. **SC: 1-1; 0-0 SEC**Gamecocks set school records for both rushing yards and total offense in rout of CSU.



**vs #2/2 ALABAMA CRIMSON TIDE:** Sept. 14 - 3:30 pm - CBS **ALA 47; SC 23** Williams-Brice Stadium (80,250), Columbia, S.C. **SC: 1-2; 0-1 SEC** Gamecocks roll up 459 yards including 324 through the air, but it's not enough.



**at MISSOURI TIGERS:** Sept. 21 - 4 pm - SECN Alternate MU **34; SC 14** Memorial Stadium/Faurot Field (62,621), Columbia, Mo. SC: 1-3; 0-2 SEC Tigers use two defensive scores to snap three-game losing streak to Gamecocks



vs KENTUCKY WILDCATS: Sept. 28 - 7:30 pm - SECN

Williams-Brice Stadium (80,250), Columbia, S.C.

Wildcats have won last 5 after Carolina won 13 of the previous 14 matchups.



at #3/3 GEORGIA BULLDOGS: Oct. 12 - TBA - TBA

Sanford Stadium (92,746), Athens, Ga.

Georgia has won 4-straight after Carolina won 4 of the previous 5.



vs #9/8 FLORIDA GATORS: Oct. 19 - TBA - TBA

Williams-Brice Stadium (80,250), Columbia, S.C.

Carolina has won 5 of the last 9 after winning just 4 of the first 30 vs. Gators



### at TENNESSEE VOLUNTEERS: Oct. 26 - TBA - TBA

Neyland Stadium (102,455), Knoxville, Tenn.

Muschamp is 7-0 vs. Volunteers; last 7 meetings decided by 6 points or less



### vs VANDERBILT COMMODORES: Nov. 2 - TBA - TBA

Williams-Brice Stadium (80,250), Columbia, S.C.

Gamecocks have won school-record 10-straight and 17 of the last 19 over the 'Dores



### vs APPALACHIAN STATE: Nov. 9 - TBA - TBA

Williams-Brice Stadium (80,250), Columbia, S.C.

Carolina has won 8 of the 9 games in the series that renews for the 1st time since '88.



### **at #23/21 TEXAS A&M AGGIES:** Nov. 16 - TBA - TBA

Kyle Field (102,733), College Station, Texas

Gamecocks looking for their first win ever against the Aggies, trail 5-0 in the series



### vs #1/1 CLEMSON TIGERS: Nov. 30 - TBA - TBA

Williams-Brice Stadium (80,250), Columbia, S.C.

Tigers have won last five after Carolina put together a five-game winning streak



### **KENTUCKY**

### 2-2 Overall; 0-2 SEC

Head Coach	Mark Stooops
Alma Mater	Iowa (1989)
Missouri Record	38-41 (7th year)
Career Record	38-41 (7th year)
Football Contact	Susan Lax
Email	slax0@uky.edu
Office:	859-257-8420
Cell	859-608-5019
Official Website	www.ukathletics.com

### Wildcats Schedule

Aug. 31 Sept. 7 Sept. 14 Sept. 21	vs Toledovs Eastern Michigan vs #9 Florida* at Mississippi State*	
Sept. 28	at South Carolina*	7:30 pm
Oct. 12	vs Arkansas*	TBA
Oct. 19	at Georgia*	ТВА
Oct. 26	vs Missouri*	ТВА
Nov. 9	at Tennessee*	ТВА
Nov. 16	at Vanderbilt*	ТВА
Nov. 23	vs UT-Martin	ТВА
Nov. 30	vs Louisville	ТВА
*SEC game	e	

## **Series Capsule**

Series History	SC leads 17-12-1
In Columbia	SC leads 8-5-1
In Lexington	SC leads 9-7-0
First Meeting	UK 27, SC 7(1937)
Last Meeting	UK 24, SC 10 (2018)
Last Meeting in SC	UK 23, SC 13 (2017)
Last SC Win	SC 35, UK 28 (2013)
Current Streak	.UK has won 5 straight
Muschamp vs. Kentucky.	4-3
Stoops vs. South Carolina	5-1

## **Series Superlatives**

Most Points - SC	54 (2011)
Most Points - UK	45 (2014)
Most Points - Combined	83 (2014)
	UK 45, SC 38
Fewest Points - Combined	22 (1992)
	UK 13, SC 9
Biggest Margin Victory - SC	51 (2011)
	SC 54, UK 3
Biggest Margin Victory - UK	20 (twice)
UK 27, SC 7 (1937); UK 30	, SC 10 (1999)
Longest Winning Streak - SC	10 (2000-09)
Longest Winning Streak - UK	5 (2014-18)

CAROLINA VS. KENTUCKY: This is the 31st meeting between the Gamecocks and Wildcats in a series that dates back to 1937. Carolina leads the all-time series 17-12-1, including an 8-5-1 advantage in Columbia. The teams played just three times (1937, 1978 and 1981) before Carolina joined the SEC in 1992. Since then, they have met every year. Since joining the SEC, the Gamecocks own a 16-11 record against UK, including wins in 13 of the 19 meetings in this century, but the Wildcats have won each of the last five contests, their longest winning streak in the series.

**SNELL-LESS 'CATS:** Thankfully for the Gamecocks, the Wildcats will be without the services of running back Benny Snell, who has finally used up his eligibility. Over the last three seasons, Snell was a thorn in the Gamecocks' side, rushing 76 times for 274 yards and four touchdowns against Carolina defenses. He carried the pigskin a combined 60 times in the last two meetings.

THE LAST TIME THEY MET: Benny Snell ran for 99 yards and one of Kentucky's three-consecutive first-half touchdowns before the No. 17 Wildcats held on for a 24-10 win over South Carolina on Sept. 29, 2018, in Lexington, Ky. Kentucky scored on four-straight drives to take a 24-3 lead into intermission. The two teams were close in total yards (327-321 in favor of Kentucky) and first downs (20-19 in favor of Carolina) but four Gamecock turnovers proved to be the difference.

THE LAST TIME THEY MET HERE: Benny Snell rushed for 102 yards and two TDs and the Wildcat defense held Carolina to just one score over the final 59:13 as Kentucky upended the Gamecocks 23-13 in Columbia on Sept. 16, 2017. Jake Bentley connected with Deebo Samuel on a 68-yard scoring strike on the game's first play from scrimmage, but Carolina could muster just 290 yards of offense the rest of the way. Bentley completed 24-of-36 passes for 304 yards and two scores and Samuel logged 122 yards on five catches before suffering a season-ending injury.

THE LAST CAROLINA WIN: The 13th-ranked Gamecocks opened up a 27-7 lead, but the Wildcats made it interesting with 21 fourth-quarter points before falling by a 35-28 count in Columbia on Oct. 5, 2013. Mike Davis rushed for 106 yards and two touchdowns and quarterback Connor Shaw added 312 yards of total offense, including 262 through the air on 17-of-20 passing. Damiere Byrd had one of the top days of his career, catching five passes for 94 yards, including a 62-yard TD catch on the first drive of the game.

MUSCHAMP VS. THE CATS: Head coach Will Muschamp owns a 4-3 record against Kentucky. He was a perfect 4-0 against the Wildcats as the head coach at Florida, but has dropped all three games as the Carolina head coach.

**BLUE GRASS TIES:** Gamecock assistant coach **Kyle Krantz** served as a GA on the Wildcat staff in 2011 and 2012.

## By the Numbers

	SC	UK
Record	1-3	2-2
Points/Game	32.2	27.5
Opp. Points/Game	28.8	24.5
Rushing Attempts	122	147
Yards Rushing/Game	193.0	177.2
Yards Per Rush	6.3	4.8
Opp. Rushing Attempts	155	128
Opp. Yards Rush/Game	145.0	152.2
Opp. Yards/Rush	3.7	4.8
Passes Attempted	159	139
Passes Completed	96	77
Yards Pass/Game	250.8	241.8
Opp. Passes Attempted	142	130
Opp. Passes Completed	91	83
Opp. Yards Pass/Game	290.5	245.8
Total Plays	281	286
Total Offense	1775	1676
Avg. Yards/Game	443.8	419.0
Avg. Yards/Play	6.3	5.9
Opp. Total Plays	297	258
Opp. Total Offense	1742	1592
Opp. Total Yards/Game	435.5	398.0
Opp. Total Yards/Play	5.9	6.2
3rd Down Conv.	34%	40%
Opp. 3rd Down Conv.	39%	48%
4th Down Conv.	5-8	5-7
Opp. 4th Down Conv.	3-7	1-3
Avg. Poss. Time/Game	25:29	31:24

## **Series Game-by-Game**

-,,,	1/06 9/16 0/10	L T	7-27	A
1070 0		T	. / . /	
1978 0	0/10		14-14	Н
1981 1	0/10	W	28-14	A
1992 0	9/26	L	9-13	A
1993 0	9/23	L	17-21	Н
1994 0	9/24	W	23-9	A
1995 0	9/23	L	30-35	Η
1996 1	0/12	W	25-14	A
1997 1	0/11	W	38-24	Н
1998 1	0/10	L	28-33	A
1999 1	0/09	L	10-30	Н
2000 1	0/07	W	20-17	A
2001 1	0/06	W	42-6	Н
2002 1	0/12	W	16-12	A
2003 1	0/09	W	27-21	Н
2004 1	0/16	W	12-7	A
2005 1	0/08	W	44-16	Н
2006 1	0/07	W	24-17	A
2007 1	0/04	W	38-23	Н
2008 1	0/11	W	24-17	A
2009 1	0/10	W	28-26	Н
2010 1	0/16	L	28-31	A
2011 1	0/08	W	54-3	Н
2012 0	9/29	W	38-17	A
2013 1	0/05	W	35-28	Н
2014 1	0/04	L	38-45	A
2015 0	9/12	L	22-26	Н
2016 0	9/24	L	10-17	A
2017 0	9/16	L	13-23	Н
2018 0	9/29	L	10-24	A

## **SEC Standings**

### **EASTERN DIVISION**

	SEC PCT	PF	PA	ALL	PCT	PF	PA
Florida	2-0 1.000	63	24	4-0	1.000	132	44
Georgia	1-0 1.000	30	6	4-0	1.000	171	40
Missouri	1-0 1.000	34	14	3-1	.750	153	58
Tennessee	0-1 .000	3	34	1-3	.250	104	101
Kentucky	0-2 .000	34	57	2-2	.500	110	98
S. Carolina	0-2 .000	37	81	1-3	.250	129	115
Vanderbilt	0-2 .000	44	96	0-3	.000	68	138

### WESTERN DIVISION

	SEC PCT	PF	PΑ	ALL PCT	PF	PA
Alabama	1-0 1.000	47	23	4-0 1.000	200	43
Auburn	1-0 1.000	28	20	4-0 1.000	134	63
LSU	1-0 1.000	66	38	4-0 1.000	231	93
Miss. St.	1-0 1.000	28	13	3-1 .750	128	87
Ole Miss	1-0 1.000	31	17	2-2 .500	101	89
Texas A&M	0-1 .000	20	28	2-2 .500	133	62
Arkansas	0-1 .000	17	31	2-2 .500	116	109

### Last Week in the SEC

- \*Missouri 34, South Carolina 14
- \*LSU 66, Vanderbilt 38
- \*Florida 34, Tennessee 3
- \*Auburn 28, Texas A&M 20
- \*Mississippi State 28, Kentucky 13 Alabama 49, Southern Miss 7 California 28, Ole Miss 20 San Jose State 31, Arkansas 24 Georgia 23, Notre Dame 17

### This Week in the SEC

\*Kentucky at South Carolina, 7:30 pm

\*Texas A&M vs Arkansas (Arlington), Noon Northern Illinois at Vanderbilt, Noon \*Ole Miss at Alabama, 3:30 pm Towson at Florida, 4 pm \*Mississippi State at Auburn, 7 pm

### Next Week in the SEC

Utah State at LSU, Noon
\*Auburn at Florida, 3:30 pm
Troy at Missouri, 4 pm
\*Georgia at Tennessee, 7 pm
\*Vanderbilt at Ole Miss, 7:30 pm

\*SEC Game All times Eastern



### A South Carolina win over Kentucky would...

- ◆ Snap the Wildcats winning streak over the Gamecocks at five games.
- ♦ Give the Gamecocks their 18th win in 31 games in the overall series between the two schools.
- ◆ Give the Gamecocks their first SEC win of the season after two losses.

QUICKLY: The South Carolina Gamecocks (1-3, 0-2 SEC) return home to face another SEC Eastern Division rival when the Kentucky Wildcats (2-2, 0-2 SEC) visit Williams-Brice Stadium on Saturday, Sept. 28. Game time is set for 7:39 pm ET, as the Gamecocks play under the lights for the first time this season. SEC Network has the game with Tom Hart and Jordan Rodgers in the booth and Cole Cubelic working the sidelines. This is the second of six-consecutive games against SEC Eastern Division opponents for the Gamecocks.

THE HISTORY: 2019 marks the 126th season of intercollegiate football at the University of South Carolina, dating back to 1892. It is the 113th-consecutive year in which South Carolina has competed on the gridiron. The University did not field a team in either 1893 or 1906. Carolina owns an all-time record of 609-582-44, a .511 winning percentage.

HAPPY ANNIVERSARY: The 2019 season marks the 50th anniversary of the 1969 South Carolina squad that won the Atlantic Coast Conference title with a perfect 6-0 mark under Paul Dietzel. That team was rewarded with a trip to the Peach Bowl. 2019 also marks the 25th anniversary of the 1994 South Carolina team that went 7-5 including the school's first bowl victory - a 24-21 win over West Virginia in the Carquest Bowl.

IT JUST MEANS MORE: The 2019 season marks South Carolina's 28th year in the Southeastern Conference. South Carolina and Arkansas joined the league prior to the 1992 campaign. The Gamecocks earned their lone SEC Eastern Division title in 2010. The Gamecocks are 94-123-1 (.433) all-time in SEC regular-season play, but are 39-35 (.527) in conference action since the start of the 2010 season.

ABOUT LAST WEEK: The Missouri Tigers used a pair of defensive scores en route to a 34-14 win over South Carolina last Saturday in Columbia, Mo., taking the Mayor's Cup for the first time since 2015. The turning point in the game came in the third quarter with Mizzou holding a 24-14 lead. The Gamecocks were three yards away from making it a three-point game, but Ronnell Perkins intercepted a pass and raced 100 yards for a touchdown, giving the Tigers a 31-14 advantage with the 14-point swing. The Gamecocks were limited to just 271 yards of offense in the contest.

**QUICK STRIKE:** The Gamecocks' two scoring "drives" were quick ones at Missouri. Their first touchdown came on a 1-yard run by **Rico Dowdle** after **D.J. Wonnum**'s interception return placed the ball on the one. Carolina's second TD came on the first play of the third quarter when

**Bryan Edwards** took a short pass from **Ryan Hilinski** and scooted 75 yards to paydirt. The two scoring drives came on a combined two plays and used up just 17 seconds on the clock.

EDWARDS STAYS HOT: Bryan Edwards continues to put up impressive numbers. The senior wide receiver had another big day against Missouri, hauling in six passes for 113 yards, including a career-long 75-yard touchdown reception. After being limited to just one catch for seven yards in the season opener, Edwards has hauled in 20 passes for 304 yards over the last three games, including a pair of 100-yard receiving games. With three-straight strong performances, he has moved among the SEC leaders with 5.2 receptions per game (t8th) and 77.8 receiving yards per game (8th).

CHARLTON WAS SENSATIONAL: Joseph Charlton may have had the Gamecocks' best performance against Mizzou. The senior punter boomed eight punts for 427 yards, a 53.4-yard average, with a long of 63 and three pushing the Tigers inside the 20. It was the best day of punting for a Gamecock in the four years under head coach Will Muschamp, and moved Charlton into third among the nation's punters with a 48.9-yard average this season.

ANOTHER GAME, ANOTHER SACK: Javon Kinlaw continues to play at a high level. The senior defensive tackle had another sack, his fourth sack in as many games this season among his four.

sack in as many games this season among his four tackles at Missouri. He also recovered a fumble and was credited with a pass break up and a quarterback hurry. Kinlaw leads the SEC with 4.0 sacks this season.

**AMONG THE LEADERS:** Several Gamecocks are listed in the SEC's top-10 this week:

Passing Avg/Game - Ryan Hilinski - 4th - 257.3 Receptions/Game - Bryan Edwards -t8th - 5.2 Receive Yds/Game - Bryan Edwards - 8th - 77.8 Total Offense - Ryan Hilinski - 6th - 253.7 Punt Returns - Bryan Edwards - 1st - 22.0 Scoring (Kick) - Parker White - t9th - 7.2 Kick Returns - Shi Smith - 6th - 23.1 Punting - Joseph Charlton - 2nd - 48.9 Field Goals - Parker White - t6th - 1.5 Field Goal Pct. - Parker White - 5th - 75.0 PAT Kicking Pct. - Parker White - t1st - 100.0 Tackles - Ernest Jones - t4th - 7.8 Tackles - T.J. Brunson - 9th - 7.2 Sacks - Javon Kinlaw - 1st - 1.0 Tackles for loss - Javon Kinlaw - t6th - 1.0 Tackles for loss - Aaron Sterling - t6h - 1.0 Passes Defended - Jaycee Horn - t6th - 1.0 Forced Fumbles - Jaycee Horn - t1st - 0.5 Fumbles Recovered - Javon Kinlaw - t1st - 0.5

### Offense

THE B-MAC ATTACK: The Gamecock offense has been up-and-down this season, playing very well against Charleston Southern and Alabama, but struggling in losses to North Carolina and Missouri. They were virtually unstoppable against an undermanned Charleston Southern squad, rolling up a school record 775 yards, including a school record 493 on the ground. The Gamecocks scored on 11 of 13 possessions, including 10 touchdowns against the Bucs. Against Alabama, Carolina collected 459 yards while running 86 plays. The Gamecocks are eighth in the SEC in scoring offense (32.2), fifth in rushing offense (193.0) and sixth in total offense (443.8).

**TRENDING UP:** Under newly-minted offensive coordinator **Bryan McClendon**, took a big step forward in 2018. The offense had five games of 500 yards or more for the first time in school history, including back-to-back games of 600 yards against Chattanooga and Clemson. Against Charleston Southern earlier this season, they posted school record numbers for total yards and rushing yards in a game. Here's how the numbers have improved from the year before Coach Muschamp and staff took over (2015) through the first four games of this season:

U	Points/	Rush Yds/	Pass Yds/	Tot. Yds/
Year	Game	Game	Game	Game
2015	21.9	154.7	207.5	362.2
2016	20.8	134.4	213.2	347.5
2017	24.2	122.2	214.9	337.1
2018	30.1	152.8	272.8	425.6
2019	32.2	193.0	250.8	443.8

BENTLEY IS IN THE GARAGE: Senior Jake Bentley triggered the offense from the middle of the 2016 season through the first game of the 2019 campaign. A 6-4, 220-pounder from Opelika, Ala., Bentley suffered a Lisfranc injury to his foot on the last play against North Carolina and will miss the remainder of the season after undergoing surgery during the second week of September. Bentley logged a 19-14 record as a starting signal-caller. He ranks near the top of many Carolina career statistical categories:

Pass Attempts - 1,002 (4th)
Pass Completions - 626 (3rd)
Completion Percentage - 62.5 (2nd)
Passing Yards - 7,527 (4th)
Passing Touchdowns - 55 (3rd)
Career Wins - 19 (6th)
Touchdowns Responsible For - 63 (t3rd)

**NEXT MAN UP:** True freshman **Ryan Hilinski** has moved into the starting lineup. Like Bentley, Hilinski, a highly-touted 6-3, 230-pound signal-caller from California, comes from a quarterbacking family. His brother Kelly played QB at Columbia and Weber State, while his brother, the late Tyler Hilinski, was a quarterback at Washington State. Hilinski joined the team in January and went through spring drills. He made his debut against Charleston Southern by hitting his first 12

passes and finished the day 24-of-30 for 282 yards with a pair of touchdowns and an interception. He also had one rushing touchdown. He followed that up with a 36-for-57, 324-yard, two-touchdown performance against Alabama, earning SEC Freshman of the Week accolades. He went on the road last week for the first time and struggled against Missouri, completing just 13-of-30 passes for 166 yards with one touchdown and one interception. Through three games, he has connected on 73-of-117 passes (62.4 pct.) for 772 yards with five TDs and three picks.

THE SIXTH SENSE: When he got the call against Charleston Southern in week 2, Ryan Hilinki became just the sixth true freshman to start at quarterback for the Gamecocks since joining the SEC. Steve Taneyhill (1992), Mikal Goodman (1999), Lorenzo Nuñez (2015), Brandon McIlwain (2016) and Jake Bentley (2016) were the others. Here's how they each fared in their first career start:

Quarterback	Opp.	W/L	С	Α	Ι	Yds	TD
S. Taneyhill	Miss State	W	7	14	1	183	2
M. Goodman	Ole Miss	L	8	15	0	147	0
L. Nuñez	UCF	W	12	22	0	184	2
B. McIlwain	ECU	W	16	28	0	195	0
J. Bentley	UMass	W	17	26	0	201	2
R. Hilinski	Chas. So.	W	24	30	1	282	2

ONE FOR THE RECORD BOOKS: True freshman Ryan Hilinski, making just his second career start and his first against an FBS opponent, completed 36-of-57 passes for 324 yards with two touchdowns against Alabama, earning SEC Freshman of the Week accolades. The 57 attempts were the second-most in a single-game in school history, topped only by the 58 that Steve Taneyhill threw against East Carolina in 1994, while the 36 completions ranks third in school history, topped only by Taneyhill on two occasions - 39 vs. ECU in '94 and 38 vs. Mississippi State in 1995. Hilinski became just the second freshman in program history to throw for more than 300 yards against an SEC opponent, joining Todd Ellis, who threw for 342 yards against Georgia in 1986.

### PASS ATTEMPTS - GAME

<ol> <li>Steve Taneyhill vs. East Carolina (10/8/94)</li> </ol>	58
2. Ryan Hilinski vs. Alabama (9/14/19)	57
3. Todd Ellis vs. Virginia Tech (10/8/88)	53
Stephen Garcia at Georgia (9/12/09)	53
5. Todd Ellis vs. Georgia (9/26/87)	51
Steve Taneyhill vs. Georgia (9/2/95)	51
Blake Mitchell vs. Arkansas (11/13/07)	51
· · · · · · · · · · · · · · · · · · ·	

### PASS COMPLETIONS - GAME

1.	Steve Taneyhill vs. East Carolina (10/8/94)	39
2.	Steve Taneyhill vs. Mississippi St. (10/14/95)	38
3.	Ryan Hilinski vs. Alabama (9/14/19)	36
4.	Steve Taneyhill vs. Georgia (9/2/95)	34
5.	Jake Bentley vs. South Florida (12/29/16)	32
	Jake Bentley at Clemson (11/24/18)	32

**DO IT ALL DAKEREON:** Redshirt freshman **Dakereon Joyner** moves into the backup role behind Hilinski. Joyner, who is also playing wide receiver this season, saw his most action at quarterback last week at Missouri, completing 6-of-11 passes for 89 yards. Joyner has now rushed 10 times this season for 49 yards and a touchdown, and has caught four passes for 29 yards.

### CAROLINA QUARTERBACKS:

	2019	Career
Player	C-A-I-Yds-TD	C-A-I-Yds-TD
Bentley	16-30-2-142-1	626-1002-32-7527-55
Hilinski	73-117-3-772-5	73-117-3-772-5
Joyner	7-12-0-89-0	8-14-0-90-0
Urich	0-0-0-0-0	1-1-0-9-0

**SENIOR STABLE OF BACKS:** New running backs coach **Thomas Brown** has a trio of senior running backs at his disposal in Rico Dowdle, Mon Denson and graduate transfer Tavien Feaster.

- ◆ Rico Dowdle (6-0, 215) has started every game this season, rushing 41 times for 268 yards (6.5 yards per carry) and three scores. He logged 102 yards against Alabama for his seventh-career 100-yard game. He ranks 18th on the school's all-time rushing list with 1,937 yards. He has scored 15 rushing TDs in 33 games including 22 starts.
- ◆ Tavien Feaster (6-0, 221) was the Gamecocks' top rusher in the season opener against North Carolina, carrying 13 times for 72 yards, including a 34-yard touchdown scamper, and is averaging 5.2 yards per carry this season with 183 yards

# Freshman Quarterbacks since 1970 (min. 1 start)

NAME	YEAR	FR/RS	G-GS	REC*	COM	ATT	INT	PCT	YDS	TD
Ryan Hilinski	2019	FR	3-3	1-2	73	117	3	62.4	772	5
Jake Bentley	2016	FR	7-7	4-3	125	190	4	65.8	1420	9
Brandon McIlwain	2016	FR	8-3	1-2	62	118	1	52.5	600	2
Lorenzo Nunez	2015	FR	8-2	1-1	32	52	3	61.5	376	3
Stephen Garcia	2008	R-FR	8-3	1-2	65	122	8	53.3	832	6
Chris Smelley	2007	R-FR	7-6	4-2	92	162	7	56.8	1176	9
Antonio Heffner	2005	R-FR	7-1	0-1	22	33	0	66.7	236	2
Mikal Goodman	1999	FR	7-3	0-3	32	65	1	49.2	572	3
Victor Penn	1997	R-FR	<b>11-</b> 2	0-2	43	93	4	46.2	555	3
Steve Taneyhill	1992	FR	9-6	<b>5</b> -1	86	162	6	53.1	1272	7
Blake Williamson	1992	R-FR	11-1	0-1	12	38	3	31.6	114	1
Todd Ellis	1986	R-FR	11-11	3 <b>-6-2</b>	205	340	22	60.3	3020	20
Bill Bradshaw	1981	FR	1-1	0-1	3	10	2	30.0	38	0
Ron Bass	1973	FR	3-3	2-1	15	23	0	65.2	228	1
*-Record as the starting QB										

## **Career Rushing**

No.	PLAYER	YEARS	ATT.	YDS
1.	George Rogers	1977-80	954	5,204
2.	Brandon Bennett	1991-94	681	3,055
3.	Harold Green	1986-89	702	3,005
4.	Steve Wadiak	1948-51	543	2,878
5.	Thomas Dendy	1982-85	494	2,767
6.	Marcus Lattimore	2010-12	555	2,677
7.	Johnnie Wright	1977-81	552	2,589
8.	Jay Lynn Hodgin	1972-74	515	2,478
9.	Mike Davis	2012-14	454	2,440
10.	Kevin Long	1973-76	447	2,372
11.	Clarence Williams	1974-76	440	2,311
12.	Cory Boyd	2003-07	464	2,267
13.	Warren Muir	1967-69	523	2,234
14.	Mike Davis	2005-08	523	2,231
15.	Derek Watson	1999-01	437	2,078
16.	Kent Hagood	1981-85	365	2,014
17.	Bishop Strickland	1947-50	381	1,965
18.	Rico Dowdle	2016-19	363	1,937
19.	Duce Staley	1995-96	345	1,852
	Andrew Pinnock	1999-02	422	1,852
21.	Brandon Wilds	2011-15	379	1,844
22.	Rob DeBoer	1990-93	386	1,810
23.	Connor Shaw	2010-13	452	1,683
24.	Spencer Clark	1976-79	319	1,652
25.	Mike Dingle	1988-90	389	1,634

### **Career Receiving**

	Career Receiving
<b>RE</b>	<b>CEPTIONS</b> Kenny McKinley (2005-08)207
<b>2.</b> 3.	Bryan Edwards (2016-19)
3. 4.	Alshon Jeffery (2009-11)
5.	Zola Davis (1995-98)164
RE	CEIVING YARDS
1.	Alshon Jeffery (2009-11)3,042
2.	Kenny McKinley (2005-08)2,781
3.	Bryan Edwards (2016-19)2,540
4.	Sterling Sharpe (1983-87)2,497
5.	Zola Davis (1995-98)2,354
6.	Sidney Rice (2005-06)2,233
100	O-YARD RECEIVING GAMES
1.	Alshon Jeffery (2009-11)
2.	Sidney Rice (2005-06)11
3.	Sterling Sharpe (1983-87) 10
4.	Pharoh Cooper (2013-15)9
	Bryan Edwards (2016-19)7
RE	
<b>RE</b> 1.	<b>Bryan Edwards (2016-19)</b> 7 <b>CEIVING TOUCHDOWNS</b> Sidney Rice (2005-06)
	Bryan Edwards (2016-19)       7         CEIVING TOUCHDOWNS         Sidney Rice (2005-06)       23         Alshon Jeffery (2009-11)       23
	Bryan Edwards (2016-19)       7         CEIVING TOUCHDOWNS         Sidney Rice (2005-06)       23         Alshon Jeffery (2009-11)       23         Robert Brooks (1988-91)       19
1.	Bryan Edwards (2016-19)
1.	Bryan Edwards (2016-19)      7         CEIVING TOUCHDOWNS         Sidney Rice (2005-06)
<ol> <li>3.</li> </ol>	Bryan Edwards (2016-19)       .7         CEIVING TOUCHDOWNS         Sidney Rice (2005-06)       23         Alshon Jeffery (2009-11)       23         Robert Brooks (1988-91)       19         Jermale Kelly (1997-00)       19         Kenny McKinley (2005-08)       19         Bryan Edwards (2016-19)       19
<ol> <li>3.</li> <li>7.</li> </ol>	Bryan Edwards (2016-19)      7         CEIVING TOUCHDOWNS         Sidney Rice (2005-06)
<ol> <li>3.</li> </ol>	Bryan Edwards (2016-19)       .7         CEIVING TOUCHDOWNS         Sidney Rice (2005-06)       23         Alshon Jeffery (2009-11)       23         Robert Brooks (1988-91)       19         Jermale Kelly (1997-00)       19         Kenny McKinley (2005-08)       19         Bryan Edwards (2016-19)       19         Pharoh Cooper (2013-15)       18         Sterling Sharpe (1983-87)       17
<ol> <li>3.</li> <li>7.</li> </ol>	Bryan Edwards (2016-19)      7         CEIVING TOUCHDOWNS         Sidney Rice (2005-06)
1. 3. 7. 8.	Bryan Edwards (2016-19)       .7         CEIVING TOUCHDOWNS         Sidney Rice (2005-06)       23         Alshon Jeffery (2009-11)       23         Robert Brooks (1988-91)       19         Jermale Kelly (1997-00)       19         Kenny McKinley (2005-08)       19         Bryan Edwards (2016-19)       19         Pharoh Cooper (2013-15)       18         Sterling Sharpe (1983-87)       17         Zola Davis (1995-98)       17         DNSECUTIVE GAMES WITH A CATCH
1. 3. 7. 8. CO	Bryan Edwards (2016-19)      7         CEIVING TOUCHDOWNS         Sidney Rice (2005-06)      23         Alshon Jeffery (2009-11)      23         Robert Brooks (1988-91)      19         Jermale Kelly (1997-00)      19         Kenny McKinley (2005-08)      19         Bryan Edwards (2016-19)      19         Pharoh Cooper (2013-15)      18         Sterling Sharpe (1983-87)      17         Zola Davis (1995-98)      17         DNSECUTIVE GAMES WITH A CATCH         Kenny McKinley (2005-08)      43
1. 3. 7. 8. CO 1. 2.	Bryan Edwards (2016-19)      7         CEIVING TOUCHDOWNS         Sidney Rice (2005-06)      23         Alshon Jeffery (2009-11)      23         Robert Brooks (1988-91)      19         Jermale Kelly (1997-00)      19         Kenny McKinley (2005-08)      19         Bryan Edwards (2016-19)      19         Pharoh Cooper (2013-15)      18         Sterling Sharpe (1983-87)      17         Zola Davis (1995-98)      17         DNSECUTIVE GAMES WITH A CATCH         Kenny McKinley (2005-08)      43         Bryan Edwards (2016-19)      42
1. 3. 7. 8. CO 1. 2. 3.	Bryan Edwards (2016-19)      7         CEIVING TOUCHDOWNS         Sidney Rice (2005-06)      23         Alshon Jeffery (2009-11)      23         Robert Brooks (1988-91)      19         Jermale Kelly (1997-00)      19         Kenny McKinley (2005-08)      19         Bryan Edwards (2016-19)      19         Pharoh Cooper (2013-15)      18         Sterling Sharpe (1983-87)      17         Zola Davis (1995-98)      17         INSECUTIVE GAMES WITH A CATCH         Kenny McKinley (2005-08)      43         Bryan Edwards (2016-19)      42         Alshon Jeffery (2009-11)      36
1. 3. 7. 8. CO 1. 2.	Bryan Edwards (2016-19)      7         CEIVING TOUCHDOWNS         Sidney Rice (2005-06)      23         Alshon Jeffery (2009-11)      23         Robert Brooks (1988-91)      19         Jermale Kelly (1997-00)      19         Kenny McKinley (2005-08)      19         Bryan Edwards (2016-19)      19         Pharoh Cooper (2013-15)      18         Sterling Sharpe (1983-87)      17         Zola Davis (1995-98)      17         DNSECUTIVE GAMES WITH A CATCH         Kenny McKinley (2005-08)      43         Bryan Edwards (2016-19)      42

### **Late Roster Additions**

t School)
Pointe)
Paul II Catholic)
n)
rd Creek/App. State)
rtanburg/Clemson)
y Valley)
ok)
Point/William & Mary)
Peter's Prep/Maryland)

on 35 carries. Feaster, who played at Clemson in each of the past three seasons, has rushed 257 times for 1,513 yards with 16 touchdowns over 45 career games including 11 starts. He ranks second in Clemson history in career yards per carry (5.99) behind only Travis Etienne.

♦ Mon Denson (5-10, 215) has only carried in one game this season, rushing nine times for a career-high 118 yards against Charleston Southern, including a 57-yard touchdown burst, his third-career 100-yard rushing game. He has five rushing TDs in 25 games including a pair of starts.

WHO'S THE NEW GUY? True freshman Kevin Harris made his Gamecock debut a memorable one against Charleston Southern. He rushed six times for 147 yards with three touchdowns. The three rushing TDs tied the school record and he became the first true freshman to score three rushing touchdowns since Marcus Lattimore in 2010. Harris scored from 1-, 45- and 75-yards out. He became the third true freshman to rush for 100 yards in his debut in the last 20 years, joining Derek Watson (118 vs. NC State in 1999) and Deshaun Fenwick (112 vs. Chattanooga in 2018).

### CAROLINA RUNNING BACKS:

	2019	Career
Player	Rush-Yards-TD	Rush-Yards-TD
Rico Dowdle	41-268-3	363-1937-15
Tavien Feaster	35-183-1	257-1513-16
A.J. Turner	0-0-0	260-1322-8
Mon Denson	9-118-1	136-702-5
Kevin Harris	6-147-3	6-147-3
Deshaun Fenwick	0-0-0	21-115-1
Caleb Kinlaw	0-0-0	11-77-0

#### CATCH IT IF YOU CAN:

♦ Bryan Edwards already ranks statistically among the best wide receivers in school history. He has caught a pass in all 42 games in which he has appeared, and is now just one behind school record-holder Kenny McKinley's mark of 43. After being limited to just one catch for seven yards against North Carolina, Edwards bounced back with a five-catch, 112-yard, two-TD performance against CSU, logged a career-high nine receptions for 79 yards against Alabama, and posted a six-catch, 113-yard, one touchdown outing at Mizzou, his seventh career 100-yard receiving game. He passed Alshon Jeffery into second place on the school's career receptions list with 184, behind

only Kenny McKinley's school record 207 career receptions. Edwards also moved past Sterling Sharpe into third place on the school's all-time receiving yards list with 2,540. He trails only Alshon Jeffery (3,042) and Kenny McKinley (2,781) on that list. Edwards owns 19 career TDs, tying Robert Brooks, Jermale Kelly and Kenny McKinley for third on the school's all-time list, behind only Sidney Rice and Alshon Jeffery's mark of 23.

- ◆ Junior **Shi Smith** (5-10, 190) is picking up the slack following the graduation of second-round NFL draft pick Deebo Samuel. Smith was the top receiver against North Carolina, catching five passes for 55 yards, and logged six receptions for 90 yards and a score against Alabama. He is second on the team with 16 catches for 190 yards through four games.
- ◆ Sophomore Josh Vann and veteran Chavis Dawkins have each started twice this season as the third receiver. Vann has 10 catches this season for 70 yards. Dawkins logged his first two receptions of the season at Mizzou for 30 yards. Redshirt sophomore OrTre Smith did not dress for the opener, but has since returned to the field after missing most of last season following knee surgery. Randrecous Davis has missed the first four games with a high ankle sprain. Dakereon Joyner and Jay Urich, who both began their collegiate career at quarterback, have seen time at wide receiver. Urich made the move in the spring and is now wearing number 81. Joyner just started playing the position midway through fall camp and is also taking reps at QB. True freshman Xavier Legette has begun seeing more action and is looking for his first reception.

### **CAROLINA WIDE RECEIVERS:**

	2019	Career
Player	Rec-Yards-TD	Rec-Yards-TD
Bryan Edwards	21-311-3	184-2540-19
Shi Smith	16-190-1	90-1272-8
OrTre Smith	4-42-0	37-392-3
Josh Vann	10-70-0	28-188-1
Chavis Dawkins	2-30-0	19-190-1
Randrecous Davis	0-0-0	12-123-1
Dakereon Joyner	4-29-0	4-29-0
Chad Terrell	0-0-0	3-20-0

**REVAMPED TIGHT ENDS:** Bobby Bentley took over as the tight ends coach and has had his work cut out for him, with just seven career Division I receptions in his room entering the 2019

### **Career Start Chart**

Player	<b>'</b> 15	<b>'16</b>	<b>'</b> 17	<b>'18</b>	<b>'19</b>	All
Bryan Edwards	-	12	13	12	4	41
Jake Bentley	-	7	13	12	1	33
J.T. Ibe	9*	7*	10*	4/RS	3	33
T.J. Brunson	-	0	13	13	4	30
Donell Stanley	0	1/RS	12	13	4	30
Javon Kinlaw	-	JC	10	12	4	26
Keir Thomas	-	2	11	12	0	25
Rico Dowdle	-	7	4	8	4	23
D.J. Wonnum	-	0	13	5	4	22
Sadarius Hutcherson	۱ -	RS	4	13	4	21
Shi Smith	-	-	7	9	4	20
Sherrod Greene	-	-	2	13	1	16
Jaycee Horn	-	-	-	10	4	14
Jamyest Williams	-	-	6	4	3	13
A.J. Turner	RS	4	6	1	0	11
Dylan Wonnum	-	-	-	7	4	11
Kobe Smith	-	0	0	6	4	10
OrTre Smith	-	-	10	0	0	10
R.J. Roderick	-	-	-	5	3	8
Daniel Fennell	RS	0	2	5	0	7
Aaron Sterling	-	-	0	4	3	7
Chavis Dawkins	-	2	0	2	2	6
Kyle Markway	1	RS	0	1	4	6
Israel Mukuamu	-	-	-	2	4	6
Ernest Jones	-	-	-	0	4	4
Randrecous Davis	-	1/RS	2	0	0	3
Jovaughn Gwyn	-	-	-	RS	3	3
Ryan Hilinski	-	-	-	-	3	3
Jordan Rhodes	-	-	RS	0	3	3
Josh Vann	-	-	-	1	2	3
Mon Denson	RS	0	0	2	0	2
Brad Johnson	-	-	0	2	0	2
Hank Manos	-	-	-	1/RS	1	2
John Dixon	-	-	-	-	1	1
Eric Douglas	-	-	RS	0	1	1
Kingsley Enagbare	-	-	-	0	1	1
Jammie Robinson	-	-	-	-	1	1
*-at Rice						

campaign. He lost K.C. Crosby and Jacob August to graduation, then lost **Kiel Pollard** to a careerending medical situation during fall camp, while **Evan Hinson** elected to pursue a basketball career. ◆ Fifth-year junior **Kyle Markway** (6-4, 250) is the only experienced D-I tight end in the room and is having a career year. Markway caught three passes for 52 yards last week playing in his home state of Missouri, and now has 14 catches for 172 yards and two touchdowns on the season after having just six catches coming into 2019. He had a career-high four receptions against CSU, then topped that with five catches for 46 yards against Alabama.

◆ Junior **Nick Muse** (6-3, 232), a transfer from William & Mary, got a waiver for immediate eligibility from the NCAA a day prior to the CSU contest. He made an immediate contribution

with two catches for 22 yards in that contest and had four catches for 21 yards against Alabama. He added another two catches for 25 yards last week at Mizzou. He hauled in 30 passes for 453 yards a season ago for the Tribe.

◆ Junior **Chandler Farrell**, a former walk-on center, moved to tight end during fall camp to add depth. He is now wearing No. 31, rather than the 60 he has worn previously. He is still looking for his first reception.

THROW IT TO THE TIGHT END: Ryan Hilinski completed nine passes to tight ends against Alabama, connecting five times with Kyle Markway (46 yards, 1 TD) and four times with Nick Muse (21 yards), individual game highs in receptions for both tight ends. The duo logged five receptions at Mizzou last week and have combined for 22 receptions this season.

GONE BUT NOT FORGOTTEN: Senior tight end Kiel Pollard was forced to give up his playing career during fall camp. Pollard suffered a small fracture in his neck, which was to have sidelined him for 4-6 weeks. However, during an MRI, the doctors discovered a cyst on his spinal cord, which appears to have been there since he was a child. The severity of the situation and the possible long-term consequences from that medical condition forced him to retire. Pollard, who will graduate in December, is helping as a student-assistant coach. He served as a captain in the opener vs. UNC.

### **CAROLINA TIGHT ENDS:**

	2019	Career
Player	Rec-Yards-TD	Rec-Yards-TD
Kyle Markway	14-172-2	20-282-3
Nick Muse	8-68-0	8-68-0
KeShawn Toney	1-0-0	1-0-0
Will Register	0-0-0	1-9-0

THE O-LINE SETTLES IN: The Gamecocks have some experience and some depth along the offensive line in what offensive line coach Eric Wolford considers his most athletic unit since rejoining the Carolina staff. However, Wolford shuffled the deck after the opener, inserting two new starters into the lineup. The same quintet has now started three-consecutive games.

- ♦ Sixth-year senior **Donell Stanley** (6-3, 325) anchors the unit. Stanley worked at left guard in the season opener, but has since moved back to center. He worked primarily at center during the 2018 season.
- ◆ The tackle positions are manned on the left side by redshirt junior **Sadarius Hutcherson** (6-4, 320) and on the right side by **Dylan Wonnum** (6-5, 310). Hutcherson played guard in 2018, but is strong and athletic enough to handle the tackle position. He earned a spot on Bruce Feldman's "Freaks" list. Wonnum was a Freshman All-American last season.
- ◆ The Gamecocks started a new pair of guards against CSU, with redshirt sophomore **Jordan Rhodes** (6-4, 330) taking over at left guard and redshirt freshman **Jovaughn Gwyn** (6-2, 305) getting the nod at right guard. They both have now started three-straight games.

### **Defense**

DON'T TREAD ONME: After struggling to stop the run in the season opener against North Carolina, the Gamecocks responded by allowing just 72 rushing yards on 24 carries against Charleston Southern. 44 of the 72 yards came on one play, so the Bucs gained just 38 yards on the other 23 totes. They followed that up with another strong effort against the run vs. Alabama, allowing just 76 yards on 25 carries, a 3.0-yard average. The last time South Carolina held back-to-back opponents under 100 yards rushing was in 2012 when Florida (89), Tennessee (91) and Arkansas (83) were held under 100 yards in consecutive weeks.

SENIORS LEAD THE WAY UP FRONT: This is easily the best defensive front in both depth and talent assembled at South Carolina since the days of Jadeveon Clowney and company raised havoc throughout the SEC. Coach Muschamp has publicly put the pressure on a quintet of seniors to lead the way up front.

- ♦ Most of the accolades have gone to **Javon Kinlaw** (6-6, 310), who some NFL experts have labeled a possible first-round draft pick. He has filled up the stat line this season with 13 tackles including an SEC-leading 4.0 sacks (one in each game), two quarterback hurries, a pair of fumble recoveries and a blocked kick.
- ♦ D.J. Wonnum (6-5, 260) is back after missing eight games a year ago with an ankle injury. Wonnum was named a team captain in 2017 after logging 13.0 tackles for loss including 6.0 sacks. He logged three of the Gamecocks' six tackles for loss in the season opener and registered 11 tackles overall. He had his first career interception at Missouri and rambled 21 yards, setting up the Gamecocks' first touchdown of the game.
- ◆ **Kobe Smith** (6-2, 300) is a "glue guy" in the middle of the line and has recorded nine tackles.
- ◆ Keir Thomas (6-2, 275) is a swing guy who could play either inside or set the edge. He has been sidelined with an infection in his ankle and has yet to suit up this season.
- ◆ Daniel Fennell (6-2, 255) is coming off an ACL, but hasn't missed a beat and is a very consistent performer.

BROTHERLY LOVE: When Dylan and D.J. Wonnum both started against Tennessee in 2018, they become the first set of brothers to start in a game for Carolina since 2014 when Gerald Dixon and Gerald Dixon Jr. were starters along the defensive line. Dylan was named the SEC Freshman of the Week for his efforts against the Vols, while D.J. earned SEC Defensive Lineman of the Week honors for the same game. It was the first time a set of brothers earned SEC honors the same week.

**GETTING IN THE SACK:** The Gamecocks recorded 26 sacks in each of the last two seasons. Through four games, the Gamecocks have logged eight sacks, with **Javon Kinlaw** leading the way with 4.0, while **Aaron Sterling** has 2.0.

### **2019 Polls**

### Associated Press

	11330cinica	1 / 033	
1.	Clemson (55)	4-0	1543
2.	Alabama (6)	4-0	1485
3.	Georgia (1)	4-0	1400
4.	LSU	4-0	1344
5.	Ohio State	4-0	1288
6.	Oklahoma	3-0	1283
7.	Auburn	4-0	1169
8.	Wisconsin	3-0	1071
9.	Florida	4-0	1022
10.	Notre Dame	2-1	989
11.	Texas	3-1	968
12.	Penn State	3-0	848
13.	Oregon	3-1	839
14.	Iowa	3-0	714
15.	California	4-0	547
16.	Boise State	4-0	524
17.	Washington	3-1	498
18.	Virginia	4-0	430
19.	Utah	3-1	426
20.	Michigan	2-1	287
21.	Southern California	3-1	257
22.	UCF	3-1	252
23.	Texas A&M	2-2	233
24.	Kansas State	3-0	230
25.	Michigan State	3-1	104

### Coaches

	Concise	,5	
1.	Clemson (62)	4-0	1622
2.	Alabama (2)	4-0	1558
3.	Georgia (1)	4-0	1475
4.	Oklahoma	3-0	1388
5.	LSU	4-0	1378
6.	Ohio State	4-0	1335
7.	Auburn	4-0	1198
8.	Florida	4-0	1138
9.	Wisconsin	3-0	1100
10.	Notre Dame	2-1	980
11.	Penn State	3-0	964
12.	Texas	3-1	959
13.	Oregon	3-1	816
14.	Iowa	3-0	778
15.	Boise State	4-0	558
16.	California	4-0	505
17.	Washington	3-1	485
18.	Virginia	4-0	450
19.	Utah	3-1	445
20.	Michigan	2-1	389
21.	Texas A&M	2-2	270
22.	Kansas State	3-0	262
23.	UCF	3-1	233
24.	Wake Forest	4-0	143
25.	Southern California	3-1	130

SACKS	2019	CAREER
D.J. Wonnum	0.0	9.5
Javon Kinlaw	4.0	8.5
T.J. Brunson	0.0	6.0
Kier Thomas	0.0	5.5
Aaron Sterling	2.0	5.0
Daniel Fennell	0.0	4.0
Brad Johnson	0.0	3.5
Jaycee Horn	1.0	3.0
Kobe Smith	0.0	1.5
Jabari Ellis	0.0	1.0
Kingsley Enagbare	0.0	1.0
R.J. Roderick	1.0	1.0
Rick Sandidge	0.0	0.5

**BACKING UP THE LINE:** What was a very thin unit that saw T.J. Brunson and Sherrod Greene each play over 900 snaps a year ago, the Gamecock linebacking corps is much deeper this season. ◆ T.J. Brunson (6-1, 230) is the veteran leader of the group. The first player that Coach Muschamp

the group. The first player that Coach Muschamp recruiting at Carolina, Brunson has logged 235 career tackles, including 106 last season alone. A 2018 team captain, he opened the 2019 season with nine stops against UNC, had a season-high 12 stops at Missouri and is currently second on the team with 29 stops.

◆ Sophomore **Ernest Jones** (6-2, 235) has continued to improve and earned the starting spot at the MIKE position, allowing Brunson to move to WILL, which he played earlier in his career. An excellent communicator, Jones starred in his first start against UNC, registering a team-high 12 tackles, along with a pair of pass breakups. He leads the team with 31 tackles, including 2.0 tackles for loss, both coming against Alabama.

♦ Sherrod Greene (6-1, 230) started every game last season and has been primarily used in a reserve role this season, but has been coming on of late, earning his first start at Mizzou. Eldridge Thompson (6-1, 225) is a sixth-year senior, while junior Damani Staley (6-0, 235) and sophomore Rosendo Louis Jr. (6-2, 250) figure to see playing time. True freshman Jahmar Brown (6-1, 205) has worked his way into the two-deep.

EASON-RIDDLE AT YOUR SERVICE: Junior linebacker Spencer Eason-Riddle is one of 22 student-athletes selected for the 2019 Allstate AFCA Good Works Team\*. Narrowed from a list of 137 nominees, the 22 players stood out for their leadership in local communities and overall commitment to giving back. Eason-Riddle has been a regular at both the Dorn VA Medical Center and at the oncology center of the Prisma Health Children's Hospital. He founded and developed the "Sandstorm Buddies Program" which matches University of South Carolina student-athletes with patients and their families through a buddy system, where the student-athletes can serve in a mentor capacity with cancer patients.

**RECONFIGURED SECONDARY:** Defensive backs coach **Travaris Robinson** has a talented, but relatively inexperienced group in his meeting room

◆ **J.T. Ibe** (5-10, 195) is a sixth-year graduate transfer who, along with junior **Jamyest Williams** 

- (5-8, 180) are the two veterans in the secondary. Ibe missed the opener with a pec injury, something he dealt with at Rice as well, but has since returned to the starting lineup. Williams logged nine stops in the opener.
- ◆ A pair of sophomores in **Jaycee Horn** (6-1, 200) and **Israel Mukuamu** (6-4, 205) have the ability to play more man coverage from their cornerback positions. Both are stars in the making, according to the coaching staff. Horn logged a sack and forced a pair of fumbles in the season opener and had two PBUs vs. Alabama. Mukuamu logged seven tackles against UNC, a pick against CSU and registered eight tackles against Alabama.
- ♦ Versatile senior **A.J. Turner** (5-10, 190) transitioned from running back to defensive back for his final campaign. He missed the opener with a shoulder injury and left the CSU game early with a dislocated thumb.
- ◆ Sophomore **R.J. Roderick** has worked his way into the stratting lineup, seeing action at both nickel and safety. He is third on the team with 23 tackles and logged his first career sack against Alabama.
- ◆ True freshmen **Jammie Robinson** (5-11, 200) and **John Dixon** (6-0, 190) both started vs. UNC. They became the eighth and ninth true freshman to start a season opener for the Gamecocks since the 2009 season, joining Stephon Gilmore (2009), Marcus Lattimore (2010), Jadeveon Clowney (2011), Bryson Allen-Williams (2014), Al Harris Jr. (2014), Bryan Edwards (2016) and Jaycee Horn (2018). Dixon had a pick against CSU.

**PICK THIS:** After logging just six interceptions through the entire 2018 campaign, the Gamecocks already have four interceptions this season, including three picks against Charleston Southern, the most by Carolina in a game since the Vanderbilt win in 2015.

INTERCEPTIONS	2019	Career
Jamyest Williams	0	3
Israel Mukuamu	1	2
R.J. Roderick	1	1
John Dixon	1	1
Sherrod Greene	0	1
D.J. Wonnum	1	1

### **Special Teams**

**KICKING IT WITH PARKER:** Redshirt junior **Parker White** is in his third season handling the extra point and field goal attempts. White is 6-for-8 in field goals this season with his only misses coming from 50 and 53 yards. He also hit a career-long 48-yarder vs. Alabama. He is 33-of-49 (67.3 percent) in career field goal attempts, including 24-of-26 (92.3 percent) from inside 40 yards. He is 82-for-83 on extra point attempts, including 11-for-11 this season.

WINNER, WINNER, CHICKEN DINNER: Parker White owns three fourth-quarter gamewinning field goals in his career. He provided the deciding points in wins over Louisiana Tech (2017), Missouri (2018) and Tennessee (2018).

### **Preseason Accolades**

### JAKE BENTLEY

Manning Award Watch List Maxwell Award Watch List Davey O'Brien Award Watch List Johnny Unitas Golden Arm Award Watch List CFPA National Performer of the Year Watch List 25th Best Player in the SEC - CollegeFootballNews

### T.J. BRUNSON

Butkus Award Watch List
Third-Team All-America - CollegeFootballNews
First-Team All-SEC - CollegeFootballNews
Second Team All-SEC - Phil Steele
Third-Team All-SEC - Coaches
Fourth-Team All-SEC - Athlon Sports
13th Best Player in the SEC - CollegeFootballNews

### **JOSEPH CHARLTON**

Ray Guy Award Watch List Fourth-Team All-SEC - Phil Steele Fourth-Team All-SEC - Athlon Sports

#### SPENCER EASON-RIDDLE

Allstate AFCA Good Works Team Wuerffel Trophy Watch List

### **BRYAN EDWARDS**

Biletnikoff Award Watch List
First-Team All-SEC - CollegeFootballNews
Second-Team All-SEC - Athlon Sports
Second-Team All-SEC - Phil Steele
Second-Team All-SEC - Coaches
Third-Team All-SEC - SEC Media
22nd Best Player in the SEC - CollegeFootballNews

### JAYCEE HORN

Third-Team All-SEC - Coaches Fourth-Team All-SEC - Athlon Sports Fourth-Team All-SEC - Phil Steele

### JAVON KINLAW

Bednarik Award Watch List
Outland Trophy Watch List
Second-Team All-America - CollegeFootballNews
Third-Team All-America - Phil Steele
First-Team All-SEC - Phil Steele
Second-Team All-SEC - Athlon Sports
Second-Team All-SEC - CollegeFootballNews
Second-Team All-SEC - SEC Media
Second-Team All-SEC - Coaches
15th Best Player in the SEC - CollegeFootballNews

### ZACCH PICKENS

FWAA Freshman All-America Watch List

### SHI SMITH

Fourth-Team All-SEC - Phil Steele

### **DONELL STANLEY**

Third-Team All-SEC - Athlon Sports Fourth-Team All-SEC - Phil Steele

### A.J. TURNER

Paul Hornung Award Watch List

### D.J. WONNUM

Second-Team All-SEC - Phil Steele Third-Team All-SEC - Athlon Sports I'M CHARLTON YOUR PUNTER: Senior Joseph Charlton handles the punting chores for the Gamecocks and is an All-SEC candidate. He was solid in the opener with a long of 59 yards and twice pinning the Tar Heels inside the 5. He did not punt against Charleston Southern, the first time Carolina has gone without punting in a game since 2011 against The Citadel. He averaged 45.5 yards on two punts against Alabama, then had the best games of his career at Missouri, booming eight punts for a 53.4-yard average. The Gamecocks are currently ranked ninth in the country in net punting Last season, Charlton averaged a school record 44.8 yards per punt, fifth in the SEC and 13th nationally, while earning secondteam All-SEC honors from the league's coaches.

CHARLTON THE G.O.A.T.: Joseph Charlton is currently the school record holder for career punting average at 44.1-yards per punt.

# CAREER PUNTING AVERAGE (Min. 75 Punts) 1. Joseph Charlton (2015-19) ...44.7 (118 for 5276)

2.	Sean Kelly (2015-16)	43.3 (127 for 5496	)
3.	Spencer Lanning (2007-10).	42.6 (171 for 7292	)
4.	Ryan Succop (2005-08)	42.3 (85 for 3597	)
5.	Tom O'Connor (1984-85)	41.8 (118 for 4934	)

### PUNT RETURN SPECIALIST: Bryan Edwards

serves as the Gamecocks' primary punt returner. He had a big game in the season opener against North Carolina, returning three punts for 66 yards with a career-long of 38. Edwards handled those duties a year ago, returning 12 punts for 95 yards, an average of 7.9 yards per return, with a long of 32.

**REPLACING DEEBO:** It's tough to replace the school's record-holder in kickoff return average, but **Shi Smith** is doing his best to make people forget Deebo Samuel. Smith returned three kicks for 100 yards, including a 60-yarder that set up a third-quarter touchdown against North Carolina. He is averaging 23.1 yards on seven returns.

**SNAPPING BACK:** Graduate transfer **Matt Oliveira** handles the short and deep snapping duties, replacing two-year starter Ben Asbury. Oliveira has experience, having been the long snapper each of the last two seasons for Maryland.

WATCH ME NOW: The Gamecocks have 11 players on the Senior Bowl preseason watch list, the third-highest total in the country. The list includes Jake Bentley, T.J. Brunson, Joseph Charlton, Rico Dowdle, Bryan Edwards, Tavien Feaster, Javon Kinlaw, Kyle Markway, Donell Stanley, Keir Thomas and D.J. Wonnum.

**OLD-TIMERS GAME:** The Gamecocks have four players - **Caleb Kinlaw, J.T. Ibe, Donell Stanley** and **Eldridge Thompson** - who have been granted a sixth-year of eligibility by the NCAA for the 2019 season. Their first collegiate season was in 2014. South Carolina and Akron are the only Division I schools with four sixth-year players on the roster.

**GRAD TRANSFERS:** The Gamecocks welcomed two grad transfers this fall. Running back **Tavien Feaster** comes to Carolina after graduating from Clemson, while deep snapper **Matt Oliveira** joined the squad after graduating from Maryland. **J.T. Ibe** is another graduate transfer from Rice, who is in his second season with the Gamecocks.

**WORKING OVERTIME:** The Gamecocks are 2-4 all-time in games decided in overtime.

Date	Opponent	W/L	Score	No. of OT
09/27/03	at Tennessee	L	20-23	1
10/27/07	at Tennessee	L	24-27	1
10/26/13	at Missouri	W	27-24	2
11/01/14	vs Tennessee	L	42-45	1
11/15/14	at Florida	W	23-20	1
12/29/16	USF (Birmingha	m) L	39-46	1

**YOUR MONEY'S NO GOOD HERE:** Just prior to the start of the 2019 academic year, walk-on linebacker **Spencer Eason-Riddle** was rewarded with a scholarship.

*FAMILY TIES:* Sophomore defensive back *Jaycee Horn* is the son of former NFL wide receiver Joe Horn, junior linebacker *Damani Staley* is the son of former Gamecock and NFL running back Duce Staley, while 2019 signee *Shilo Sanders* is the son of former NFL and MLB standout Deion Sanders.

TOTING THE SHEEPSKIN: Thirteen Gamecocks already have their undergraduate degree in hand. Those who have graduated include: Joseph Charlton, Mon Denson, Spencer Eason-Riddle, Chandler Farrell, Tavien Feaster, Daniel Fennell, Bailey Hart, J.T. Ibe, Caleb Kinlaw, Kyle Markway, Matt Oliveira, Donell Stanley and Eldridge Thompson.

THE CAP AND GOWN AWAITS: Fifteen Gamecocks are on track to graduate in December. The list includes: Michael Almond, Jake Bentley, T.J. Brunson, Rico Dowdle, Bryan Edwards, Daniel Fennell (Master's), Sadarius Hutcherson, Javon Kinlaw, Sean McGonigal, Kiel Pollard, Kobe Smith, Keir Thomas, Will Tommie, A.J. Turner, and Alex Woznick.

**LOVE US FOR OUR MINDS:** Gamecock football student-athletes posted a combined 3.026 GPA in the fall semester of 2018, the best in school history, then topped that with a 3.084 team GPA in the spring of 2019.

*UP NEXT:* The Gamecocks will enjoy the first of two open weeks this season next week before returning to SEC action on Oct. 12, when they travel to Athens to take on the #3/3 Georgia Bulldogs. Georgia leads the all-time series by a 51-18-2 margin in a series that dates back to 1894. The Bulldogs have won each of the last four meetings with Carolina's last win coming in 2014. The Gamecocks' last win in Athens came in 2011.

# **Carolina Rankings**

Category	Avg./No.	SEC	NCAA
Scoring Offense	32.3	8	59
Rushing Offense	193.0	5	47
Passing Offense	250.8	9	62
Passing Efficiency	119.53	13	105
Total Offense	443.8	6	50
Scoring Defense	28.8	13	82
Rushing Defense	145.0	10	67
Passing Defense	290.5	13	116
Pass Eff. Defense	150.43	13	104
Total Defense	435.5	13	99
Kickoff Returns	19.22	6	82
Opp. Kickoff Returns	12.67	3	8
Punt Returns	18.0	1	11
Opp. Punt Returns	13.6	13	112
Net Punting	44.4	3	9
Fumbles Recovered	2	7	65
Fumbles Lost	4	9	93
Passes Intercepted	4	8	29
Passes Had Intercepte	d 5	11	110
Turnovers Gained	6	9	42
Turnovers Lost	9	13	118
Turnover Margin	-0.75	14	110
Sacks	2.0	10	75
Sacks Allowed	2.5	12	86
Tackles for Loss	6.8	6	46
Tackles for Loss Allow	ved 4.75	6	39
3rd Down Percentage	.340	13	107
Opp. 3rd Down Pct.	.391	11	75
4th Down Percentage		7	49
Opp. 4th Down Pct.	.429	8	55
	/	-	
Penalties/Game	5.75	4	45
Penalty Yards/Game	51.25	3	47
- marcy randor Guille	) <b></b> )	,	1/
Time of Possession	25:28	14	126

### **Pronunciation Guide**

Summie Carlay	Israel Mukuamu moo-KWAW-moo  Matt Oliveira AH-la-vare-uh  Jazuun Outlaw juh-ZOON  Jammie Robinson JAY-me  Travaris Robinson truh-VARR-us  Donell Stanley don-ELL  Chad Terrell tur-ELL  Keir Thomas KEER  Jay Urich YUR-ick  Jordan Villafane VILLA-fane
J.T. IbeE-bay Dakereon Joynerduh-CARE-ee-on	Jordan VillafaneVILLA-fane Jamyest Williamsja-MY-ist
Xavier Legettela-GET Jakai Moorejuh-KIGH	Alexander WoznickWAHZ-nick

# **Tracking the 2019 Opponents**

Opponent (Date vs. SC)	2019	Last Game	Next Game
North Carolina (08/31)	2-2	L, 34-31 vs Appalachian State	vs Clemson (9/28)
Charleston Southern (09/07)	0-4	L, 22-13 at Citadel	vs Savannah State (10/5)
Alabama* (09/14)	4-0	W, 49-7 vs Southern Miss	vs Ole Miss (9/28)
Missouri* (09/21)	3-1	W, 34-14 vs South Carolina	vs Troy (10/5)
Kentucky* (09/28)	2-2	L, 28-13 at Mississippi State	at South Carolina (9/28)
Georgia* (10/12)	4-0	W, 23-17 vs Notre Dame	at Tennessee (10/5)
Florida* (10/19)	4-0	W, 34-3 vs Tennessee	vs Towson (9/28)
Tennessee* (10/26)	1-3	L, 34-3 at Florida	vs Georgia (10/5)
Vanderbilt* (11/02)	0-3	L, 66-38 vs LSU	vs Northern Illinois (9/28)
Appalachian State (11/09)	3-0	W, 34-31 at North Carolina	vs Coastal Carolina (9/28)
Texas A&M* (11/16)	2-2	L, 28-20 vs Auburn	vs Arkansas (9/28)
Clemson (11/30)	4-0	W, 52-10 vs Charlotte	at North Carolina (9/28)
Totals 29	-17 (.63	0)	

# 2019 Weekly Award Winners

John Mackey Award Honorable Mention ... Kyle Markway.....vs. Alabama (9/14)

# 2019 Drive Chart Summary

2

16

**Opponents** 

South Carolina										
Opp.	Drives	TD	FG	Missed	Punt	Downs	Fum	INT	Half	3-Out
UNC	13	2	2	1	5	0	0	2	1	4
CSU	13	10	1	0	0	0	1	1	0	0
ALA	11	2	3	0	2	2	1	1	0	2
MIZ	16	2	0	1	8	1	2	1	1	10
UK										
UGA										
FLA										
TENN										

Opp.	Drives	TD	FG I	Missed	Punt	Downs	Fum	INT
UNC	13	2	3	1	5	1	1	0
CSU	13	1	1	0	6	1	0	3
ALA	10	6	2	1	1	0	0	0
MIZ	14	2	2	1	5	1	1	1
UK								
UGA								
FLA								
TENN								
VAND	Y							
APP ST	-							

A&M CLEM TOT 11 17 2 2 14

2

15

16 6

VANDY APP ST A&M

**CLEM** TOT

3-Out

Half 1

### **Media Services**

### **Weekly Press Conference:**

Head Coach Will Muschamp conducts a weekly press conference at 12:30 pm ET on Tuesdays in the defensive team/media room, located on the second floor of the Long Family Football Facility. Media can park on the north end of the Long Family Football Facility, enter through the media door in the middle of the north end of the facility, and take the elevator to reach the defensive meeting room beginning at 10:30 am. The press conference will be streamed live on the official website of South Carolina Athletics, www.gamecocksonline.com. The University of South Carolina communications office will make Coach Muschamp's weekly press conference available for the media via an FTP site. For more information, contact Matt Freed at mfreed@mailbox.sc.edu.

### Weekly Teleconference:

Head Coach Will Muschamp conducts a weekly teleconference at 6:30 pm ET on Sundays. Please contact Steve Fink at finksc@mailbox.sc.edu for the phone number and passcode to participate.

### **SEC Teleconference:**

The Southeastern Conference will host a weekly press teleconference each Wednesday from Aug. 28 through Nov. 20. The teleconference, open to the media, will feature the head coach from each team every week. Coach Muschamp's schedule time is 12:10 pm ET. Contact the SEC Media Relations office at for the number and passcode.

### Carolina Calls:

Head coach Will Muschamp and play-by-play voice Todd Ellis host the weekly Carolina Calls radio show from Wild Wing Cafe in the Vista on Thursday nights from 7-8 p.m. ET. Carolina Calls can be heard on the flagship station of Carolina Athletics, 107.5 The Game.

### **Television Show:**

The **Will Muschamp Television Show** airs at 11:30 a.m. on Sundays on Fox Sports Southeast, WACH-FOX in Columbia, WPDE in Florence and WCIV in Charleston.

### **Gamecocks in the NFL**

Name	Team	Position
Jerell Adams	Houston Texans	Tight End
Zack Bailey	Tampa Bay Buccaneers	Offensive Guard
Damiere Byrd	Arizona Cardinals	Wide Receiver
A.J. Cann	Jacksonville Jaguars	Offensive Guard
Jadeveon Clowney	Seattle Seahawks	Defensive End
Jared Cook	New Orleans Saints	Tight End
Dennis Daley	Carolina Panthers	Offensive Tackle
Mike Davis	Chicago Bears	Running Back
Patrick DiMarco	Buffalo Bills	Fullback
Rashad Fenton	Kansas City Chiefs	Cornerback
Stephon Gilmore	New England Patriots	Cornerback
Hayden Hurst	Baltimore Ravens	Tight End
Melvin Ingram	Los Angeles Chargers	Linebacker
Alshon Jeffery	Philadelphia Eagles	Wide Receiver
Johnathan Joseph	Houston Texans	Cornerback
Chris Lammons	Miami Dolphins	Cornerback
Skai Moore*	Indianapolis Colts	Linebacker
Keisean Nixon	Oakland Raiders	Cornerback
Deebo Samuel	San Francisco 49ers	Wide Receiver
Brandon Shell	New York Jets	Offensive Tackle
Taylor Stallworth*	New Orleans Saints	Defensive Tackle
Darian Stewart	Tampa Bay Buccaneers	Safety
Ryan Succop	Tennessee Titans	Placekicker
D.J. Swearinger	Arizona Cardinals	Safety
David Williams*	Indianapolis Colts	Running Back
*-Practice Squad		

## **Carolina Football Radio Affiliates**

			1		
Abbeville	WZLA-FM	92.9	Hilton Head	WVSC-FM	99.1
Aiken/Edgefield	WKSX-FM	92.7	Hilton Head	WVSC-FM	106.5
Allendale	WDOG-FM	93.5	Lake City	WHYM-AM	1260
Camden	WPUB-FM	102.7	Myrtle Beach	WMIR-FM	93.9
Camden	WCAM-AM	1590	Newberry	WKDK-AM	1240
Charleston	WWIK-FM	98.9	Rock Hill	WRHM-FM	107.1
Chesterfield	WVSZ-FM	107.3	Rock Hill	WVSZ-FM	107.3
Columbia	WNKT-FM	107.5	Seneca	WSNW-AM	1150
Florence	WFRK-FM	93.5	Seneca	WSNW-FM	94.1
Florence	WHYM-AM	1260	Spartanburg	WSPG-AM	1400
Gaffney	WZZQ-AM	1500	Spartanburg	WSPG-FM	98.3
Gaffney	WZZQ-FM	104.3	Sumter	WIBZ-FM	95.5
Greenville	WROO-FM	104.9	Union	WBCU-AM	1460
Greenwood	WCZZ-AM	1090	Union	WBCU-FM	103.5
Greenwood	WCZZ-FM	102.7			

## Weekly South Carolina Football Media Availability

SUNDAY	MONDAY	TUESDAY	WEDNESDAY	THURSDAY	FRIDAY	SATURDAY
Practice is scheduled for 5 pm. Head coach Will Muschamp holds a teleconference at 6:30 p.m. ET. No player availability.	The team is sched- uled for an off day. No media availabil- ity for coaches or players.	Practice is scheduled for 9 am. Selected players will be available following practice. All requests must be in to Steve Fink by 11 a.m. Monday. Coach Muschamp holds a 12:30 pm press conference.	Practice is scheduled for 9 am. There is no post-practice availability. Coach Muschamp is on the SEC conference call at 12:10 p.m. ET.	Practice is sched- uled for 10 am. There is no post- practice availability. Coach Will Mus- champ's weekly radio show is from 7-8 p.m. ET from Wild Wing Cafe in the Vista.	Head coach Will Muschamp, offen- sive and defensive coordinators and selected players are available for network television only.	Coach Muschamp and selected play- ers will be available in Media Interview Room following the game. The Game- cocks' locker room is closed.



# #17/17 Kentucky 24 South Carolina 10




September 29, 2018 Kroger Field Lexington, Ky. 63,081



LEXINGTON, KY. (AP) —

Benny Snell Jr. ran for 99 yards and one of Kentucky's three consecutive first-half touchdowns before the No. 17 Wildcats held on for a 24-10 victory over South Carolina on Saturday night.

Kentucky (5-0, 3-0 Southeastern Conference) quashed initial concerns about a letdown following their first Top 25 ranking since November 2007 by scoring on four straight drives to lead 24-3 at half-time. The Wildcats ended up need-



ing that cushion to offset a scoreless second half and Jake Bentley's 58-yard, third quarter TD pass that kept the Gamecocks (2-2, 1-2) within striking distance.

Mike Edwards' interception with 3:47 remaining snuffed one chance by the Gamecocks before they turned the ball over on downs in the final minute. That sealed Kentucky's fifth consecutive series win and continued its best SEC start since 1977.

Snell's rushing yardage on 28 carries also made him the third Wildcat to break 3,000 career. His 4-yard score with 4:53 remaining in the second quarter extended his TD record to 40. Quarterback Terry Wilson and A.J. Rose ran for TDs from 1 and 24 yards as Kentucky edged South Carolina 327-321 in yardage. The Wildcats also registered four takeaways, scoring 10 points off a fumble and interception.

### **GAME CHANGER**

Kentucky scored three rushing touchdowns in the second quarter as Benny Snell, Terry Wilson and Asim Rose each found paydirt to give the Wildcats a 24-3 halftime lead. Kentucky ended the contest with 195 rushing yards, 99 coming from Snell.

### **KEY STAT**

4 — The two teams were close on total yards (327-321 in favor of Kentucky) and first downs (20-19 in favor of Carolina) but four Gamecock turnovers, including an interception in the end zone with 3:47 left in the contest, led to 10 Wildcat points in Kentucky's 14-point win.

South Carolina	3	0	7	0	10
Kentucky	3	21	0	0	24

SCORING SUMMARY

1st 10:06 UK	Butler 29-yard field goal (4-(-4)-2:00)	0-3
1st 5:07 SC	White 29-yard field goal (13-72-4:55)	3-3
2nd 14:21 UK	Wilson 1-yard run (Butler kick) (11-75-5:46)	3-10
2nd 9:15 UK	Rose 24-yard run (Butler kick) (7-80-3:16)	3-17
2nd 4:53 UK	Snell 4-yard run (Butler kick) (6-61-3:23)	3-24
3rd 7:37 SC	Samuel 58-yard pass from Bentley (White kick) (4-75-1:44)	10-24

TEAM STATISTICS									
	SC	UK							
First Downs	20	19							
Rushing	11	11							
Passing	8	7							
Penalty	1	1							
Net Yards Rushing	128	195							
Rushing Attempts	35	46							
Net Yards Passing	193	4.2							
CmpAttInt.	17-34-3	13-20-1							
Total Offense Yards	321	327							
Total Offense Plays	69	66							
Fumbles: NoLost	3-1	0-0							
Penalties: NoYards	11-94	11-115							
Punts-Yards	3-155	4-190							
Avg. Yards Per Punt	51.7	47.5							
Punt Returns: NoYards	2-19	1-7							
Kickoff Returns: NoYards	2-27	1-42							
Interceptions: NoYards	1-0	3-27							
Possession Time	25:16	34:44							
Third Down Conversions	5-15	3-11							
Fourth Down Conversions	2-3	1-1							
Red Zone Scores-Chances	1-2	3-4							
Sacks By: NoYards	0-0	4-24							
PAT Kicks	1-1	3-3							
Field Goals	1-2	1-2							

### **INDIVIDUAL STATISTICS**

**RUSHING: SC:** Dowdle 13-44; Bentley 8-37; Turner 5-33; Denson 7-32; Scarnecchia 2-(-18). **UK:** Snell 28-99; Wilson 9-59; Rose 7-38; Team 2-(-1).

**PASSING: SC:** Bentley 13-28-3-148; Scarnecchia 4-6-0-45. **UK:** Wilson 13-20-1-132.

**RECEIVING: SC:** S. Smith 4-40; Edwards 3-25; Samuel 2-61; Dowdle 2-29; Vann 2-20; Turner 2-12; Pollard 2-6. **UK:** Bowden 4-18; Conrad 3-31; Baker 2-29; Bouvier 1-21; Snell 1-14; Epps 1-11; Ali 1-8.

PUNT RETURNS: SC: Edwards 2-21. UK: Bouvier 1-7.

KICKOFF RETURNS: SC: Samuel 1-16; Nixon 1-11. UK: Bowden 1-42.

**INTERCEPTION RETURNS: SC:** Fenton 1-0. **UK:** West 1-17; Edwards 1-13; Baity 1-(-3).



# Kentucky 23 South Carolina 13



September 16, 2017 Williams-Brice Stadium Columbia, S.C. 82,493

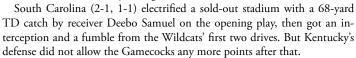


**COLUMBIA, S.C.** — Benny Snell Jr. rushed for two touchdowns and Kentucky's defense held off South Carolina to win its fourth straight over the Gamecocks, 23-13, on Saturday night.

Snell, who's status was in doubt earlier in the week due to bruised ribs, rushed for scores of 5 and 1 yard in leading the Wildcats (1-0 Southeastern Conference) to their first 3-0 start since 2010. Two years ago, Kentucky snapped a 22-game SEC road losing streak at South Carolina.

This time, the Wildcats left no doubt about who was the better team in this one.

It did not start that way, though.



Snell and offense took over with two long, first-half scoring drives for a 14-6 lead. Snell ended a 13-play series with his 5-yard touchdown. He capped an 11-play sequence with his second touchdown.

Kentucky made the critical plays when it needed. Facing fourth-and-goal from the Wildcats 1 in the fourth quarter, Gamecock tailback Rico Dowdle was stopped cold by linebacker Jamar Watson and cornerback Derrick Baity.

Then when the Gamecocks closed it to 20-13 on OrTre Smith's 9-yard touchdown grab with 6:26 left, Kentucky quarterback Stephen Johnson scrambled on third down for a 54-yard run that led to Austin MacGinnis' third field goal with two minutes left that sealed the win.

Snell finished with 102 yards on 32 carries.

Samuel had five catches for 122 yards and his sixth touchdown of the season. But he left the game in the fourth quarter with an injury.

### **GAME CHANGER**

South Carolina forced a pair of first-half turnovers, an interception from Skai Moore and a fumble recovery from Jamyest Williams. The Gamecocks did not turn those Kentucky miscues into points as a Jake Bentley interception and a punt ended those USC drives.

### **KEY STAT**

68 -- Jake Bentley hit Deebo Samuel for a 68-yard touchdown on the first offensive play of the game. Samuel ended the game with five receptions for 122 yards but he suffered an injury that will have him out for extended period of time.

Kentucky	7	7	3	6	23
South Carolina	6	0	0	7	13

**SCORING SUMMARY** 

1s	t 14:47	SC	Samuel 68-yard pass from Bentley (1-68-0:13) (Woznick kick fa	iled) 6-0
1s	t 1:05	UK	Snell 5-yard run (MacGinnis kick) (13-75-6:33)	6-7
2r	d 8:37	UK	Snell 1-yard run (MacGinnis kick) (11-67-5:32)	6-14
3r	d 5:25	UK	MacGinnis 27-yard field goal (12-42-5:29)	6-17
4t	h 8:59	UK	MacGinnis 44-yard field goal (6-49-3:23)	6-20
4t	h 6:26	SC	O. Smith 9-yard pass from Bentley (White kick) (7-77-2:33)	13-20
4t	h 2:07	UK	MacGinnis 21-yard field goal (9-77-4:19)	13-23

TEAM STATISTICS									
	UK	SC							
First Downs	20	14							
Rushing	7	3							
Passing	11	11							
Penalty	2	0							
Net Yards Rushing	184	54							
Rushing Attempts	47	20							
Net Yards Passing	169	304							
CmpAttInt.	16-26-1	24-37-2							
Total Offense Yards	353	358							
Total Offense Plays	73	57							
Fumbles: NoLost	1-1	0-0							
Penalties: NoYards	4-10	7-45							
Punts-Yards	4-178	3-122							
Avg. Yards Per Punt	44.5	40.7							
Punt Returns: NoYards	0-0	2-14							
Kickoff Returns: NoYards	1-16	6-53							
Interceptions: NoYards	2-4	1-17							
Possession Time	36:49	23:11							
Third Down Conversions	9-16	3-12							
Fourth Down Conversions	0-0	1-3							
Red Zone Scores-Chances	4-4	1-2							
Sacks By: NoYards	2-6	1-12							
PAT Kicks	2-2	1-2							
Field Goals	3-3	0-3							

### **INDIVIDUAL STATISTICS**

**RUSHING:** UK: Snell 32-102; S. Johnson 7-74; King 3-15; Bowden Jr. 3-10; Team 3-(-17). SC: Dowdle 8-23; Bentley 7-19; Turner 5-12.

**PASSING: UK:** S. Johnson 16-25-1-169; Snell 0-1-0-0. **SC:** Bentley 24-36-2-304; Team 0-1-0-0.

**RECEIVING: UK:** G. Johnson 4-41; Conrad 2-36; Richardson 2-29; Ross 2-14; Walker 2-13; King 1-18; Bone 1-9; Rigg 1-6; Hart 1-3. **SC:** Samuel 5-122; Edwards 5-57; Hurst 4-39; Dowdle 3-25; T. Williams 2-7; S. Smith 1-25; O. Smith 1-9; Davis 1-9; Turner 1-6; Terrell 1-5.

PUNT RETURNS: UK: None. SC: Lammons 2-14.

**KICKOFF RETURNS: UK:** Bowden Jr. 1-16. **SC:** Dowdle 1-21; Turner 2-19; Crosby 3-13.

**INTERCEPTION RETURNS: UK:** Baity 1-3; Edwards 1-1. **SC:** Moore 1-17.

# **ALPHABETICAL ROSTER**

# CAROLINA FOOTBALL

No	. Name	Pos.	Ht.	Wt.	YrExp	Hometown (High/Last School)	No	.Name	Pos.	Ht.	Wt.	YrExp	Hometown (High/Last School)
35	Trey Adkins	WR	5-11	170	FR-RS	Simpsonville, S.C. (Hillcrest)	53	Ernest Jones	LB	6-2	235	SO-1L	Waycross, Ga. (Ware County)
85	Michael Almond	K/P	6-3	223	SR-2L	North Augusta, S.C. (Westminster)	14	Connor Jordan	QB	6-4	197	FR-HS	Raleigh, N.C. (Millbrook)
93	Joseph Anderson	DL	6-3	280	FR-HS	Murfreesboro, Tenn. (Oakland)	7	Dakereon Joyner	QB	6-1	205	FR-RS	North Charleston, S.C. (Fort Dorchester)
59	Matthew Bailey	LS	6-2	189	FR-HS	Deland, Fla. (Deland)	69	John Kanaan	OL	6-4	260	FR-RS	Piedmont, S.C. (Wren)
67	Gavin Bennett	OL	6-3	255	FR-HS	Rock Hill, S.C. (South Pointe)	12	Traevon Kenion	TE	6-3	235	FR-HS	Monroe, N.C. (Wake Forest)
19	Jake Bentley	QB	6-4	220	SR-3L	Opelika, Ala. (Opelika)	32	Caleb Kinlaw	RB	5-10	202	SR-1L	Goose Creek, S.C. (Goose Creek/
23	Derek Boykins-Brooks	LB	6-1	230	FR-HS	Concord, N.C. (Central Cabarrus)							Pearl River C.C.)
	Jahmar Brown					Ft. Lauderdale, Fla. (St. Thomas Aquinas)	3	Javon Kinlaw	DL	6-6	310	SR-2L	Charleston, S.C. (Goose Creek/Jones C.C.)
	T.J. Brunson					Columbia, S.C. (Richland Northeast)		Christian Kinsley					Lexington, S.C. (Lexington/
	Eddie Buckhouse					Florence, S.C. (Trinity-Byrnes Collegiate)		Christian Timore)	-			,,,,,,,,,,,,,,,,,,,,,,,,,,,,,,,,,,,,,,,	Kennesaw State)
_	Wyatt Campbell					Elgin, S.C. (Lugoff-Elgin)	17	Xavier Legette	W/D	6.0	205	ED LIC	Mullins, S.C. (Mullins)
	•												
	Summie Carlay				-	Laurens, S.C. (Laurens)	_	Rosendo Louis Jr.					Deerfield Beach, Fla. (Deerfield Beach)
	Slade Carroll					Lexington, S.C. (Lexington)		Hank Manos					Chapin, S.C. (Chapin)
	Jordon Carty					Lauderdale Lakes, Fla. (South Broward)		Kyle Markway				-	St. Louis, Mo. (St. John Vianney)
	Joseph Charlton					Columbia, S.C. (A.C. Flora)		Sean McGonigal					Myrtle Beach, S.C. (Myrtle Beach)
31	Jamel Cook	DB	6-4	200	JR-SQ	Miami, Fla. (Miami Central/	55	Jakai Moore					Nokesville, Va. (Patriot)
						Southern California)	24	Israel Mukuamu	DB	6-4	205	SO-1L	Bossier City, La. (Parkway)
97	Devontae Davis	DL	6-3	300	JR-JC	New Ellenton, S.C. (Silver Bluff/	80	Keveon Mullins	WR	6-1	220	FR-HS	Memphis, Tenn. (Whitehaven)
						Georgia Military)	74	Vincent Murphy	OL	6-2	290	FR-HS	Ft. Lauderdale, Fla. (St. Thomas Aquinas)
8	Randrecous Davis	WR	5-10	190	JR-2L	Atlanta, Ga. (Mays)	9	Nick Muse	TE	6-3	232	JR-TR	Belmont, N.C. (South Point/
83	Chavis Dawkins	WR	6-2	225	SR-3L	Duncan, S.C. (Byrnes)							William & Mary)
59	Alex DeLoach	B/S	6-3	212	SO-SQ	Summerville, S.C. (Ashley Ridge)	52	Jaylen Nichols	OL	6-5	320	FR-HS	Charlotte, N.C. (Myers Park)
34	Mon Denson					LaGrange, Ga. (LaGrange)	39	Matt Oliveira	LS	6-3	208	SR-TR	Watchung, N.J. (Saint Peter's Prep/
	Jaylin Dickerson					Southern Pines, N.C. (Pinecrest)							Maryland)
	John Dixon					Tampa, Fla. (Chamberlain)		Jazuun Outlaw	DI.	6-2	235	IR-SO	Dillon, S.C. (Dillon)
	Zachariah Doe					Ridgeland, S.C. (John Paul II Catholic)		Zacch Pickens					Anderson, S.C. (T.L. Hanna)
	Eric Douglas							Patrick Reedy					Columbia, S.C. (Cardinal Newman)
						Charlotte, N.C. (Mallard Creek)		•					
	Rico Dowdle					Asheville, N.C. (A.C. Reynolds)		Will Register					Chapin, S.C. (Chapin)
	Jalyn Dubose					Camden, S.C. (Camden)	_	Jordan Rhodes					Fairburn, Ga. (Creekside)
62	Max Durschlag	DS	5-8	203	FR-TR	Charlotte, N.C. (Mallard Creek/		Jammie Robinson					Leesburg, Ga. (Lee County)
						Appalachian State)	10	R.J. Roderick	DB	6-0	205	SO-1L	Summerville, S.C. (Cane Bay)
45	Spencer Eason-Riddle	LB	6-0	230	JR-1L	Raleigh, N.C. (Leesville Road)	57	William Rogers	OL	6-3	310	FR-HS	Hampton, Ga. (Lovejoy)
89	Bryan Edwards	WR	6-3	215	SR-3L	Conway, S.C. (Conway)	28	Darius Rush	DB	6-2	195	FR-RS	Kingstree, S.C. (C.E. Murray)
99	Jabari Ellis	DL	6-3	280	JR-SQ	Vance, S.C. (Lake Marion/	12	Shilo Sanders	DB	6-0	190	FR-HS	Cedar Hill, Texas (Trinity Christian)
						Georgia Military)	90	Rick Sandidge	DL	6-5	300	SO-1L	Concord, N.C. (Concord)
52	Kingsley Enagbare	DL	6-4	260	SO-1L	Atlanta, Ga. (Hapeville Charter Academy)	9	Cam Smith	DB	6-0	185	FR-HS	Blythewood, S.C. (Westwood)
31	Chandler Farrell	TE	6-3	295	JR-1L	Summerville, S.C. (Summerville)	95	Kobe Smith	DL	6-2	300	SR-3L	Lawrenceville, Ga. (Archer)
4	Tavien Feaster	RB	6-0	221	SR-TR	Spartanburg, S.C. (Spartanburg/Clemson)	18	OrTre Smith	WR	6-4	220	SO-1L	Mount Pleasant, S.C. (Wando)
35	Daniel Fennell	B/S	6-2	255	SR-3L	Loganville, Ga. (Grayson)	13	Shi Smith					Union, S.C. (Union County)
_	Deshaun Fenwick					Bradenton, Fla. (Braden River)	_	Damani Staley				-	Columbia, S.C. (Ridge View)
	Rodricus Fitten					Atlanta, Ga. (Booker T. Washington)		Donell Stanley				-	Floydale, S.C. (Latta)
	Jaylan Foster					Duncan, S.C. (Byrnes/Gardner-Webb)		Aaron Sterling					Atlanta, Ga. (Tucker)
	Mark Fox				-	Miami, Fla. (Northwestern)		Chad Terrell				-	Bogue Chitto, Miss. (North Paulding)
	Griffin Gentry					Birmingham, Ala. (Homewood)	_	Keir Thomas					Miami, Fla. (Miami Central)
	Corbett Glick	~				Columbia, S.C. (Hammond School)	11	Eldridge Thompson	LD	0-1	223	SK-IL	Houston, Texas (White Station/
	Sherrod Greene					Rocky Mount, N.C. (Rocky Mount)	,,	W/:11 T	Dir		170	CD **	Coffeyville C.C.)
	Jovaughn Gwyn					Charlotte, N.C. (Harding University)		Will Tommie					Greenwood, S.C. (Emerald/Tusculum)
	Cole Hanna					Norcross, Ga. (Norcross)		KeShawn Toney					Williston, S.C. (Williston-Elko)
20	Kevin Harris	RB	5-10	225	FR-HS	Hinesville, Ga. (Bradwell Institute)	25	A.J. Turner	ATH	5-10	190	SR-3L	Clifton, Va. (Centreville)
16	Bailey Hart	WR	6-3	185	JR-1L	Mount Pleasant, S.C. (Wando)	81	Jay Urich	WR	6-5	210	SO-SQ	Greenville, S.C. (Wren)
45	Alex Herrera	K/P	5-11	186	FR-HS	Columbia, S.C. (Spring Valley)	6	Josh Vann	WR	5-10	185	SO-1L	Tucker, Ga. (Tucker)
3	Ryan Hilinski	QB	6-3	230	FR-HS	Orange, Calif. (Orange Lutheran)	47	Jordan Villafane	DB	5-10	175	SO-TR	East Stroudsburg, Pa. (Stroudsburg/
39	Dawson Hoffman	DB	5-11	200	FR-RS	Spartanburg, S.C. (Dorman)							Bloomsburg)
1	Jaycee Horn	DB	6-1	200	SO-1L	Alpharetta, Ga. (Alpharetta)	46	Noah Vincent	LB	6-1	215	FR-RS	Buford, S.C. (Buford)
50	Sadarius Hutcherson					Huntingdon, Tenn. (Huntingdon)	78	M.J. Webb	OL	6-3	290	SO-1L	Rutledge, Ga. (Morgan County)
	J.T. Ibe					Mansfield, Texas (Mansfield/Rice)		Parker White					Mount Pleasant, S.C. (Wando)
	Caleb Jenerette				-	Aynor, S.C. (Aynor)	_	Jamyest Williams				-	Dacula, Ga. (Grayson)
	Brad Johnson					Pendleton, S.C. (Pendleton)		Donovan Wirt				-	Raeford, N.C. (Hoke County/
					-	Bennettsville, S.C. (Marlboro County)		_ono.an witt	2,0	J 2	- 12	J21 0Q	UNC-Pembroke)
					-		,	D.I. Wonnur	p/c	6 5	260	CD 21	
6)	Tyquan Johnson	МK	0-2	1/8	rn-rG	Sylvania, Ga. (Screven County/		D.J. Wonnum					Stone Mountain, Ga. (Stephenson)
		n-	, -		PD - 5 - 5	Fork Union)		Dylan Wonnum					Tucker, Ga. (Tucker)
92	Tyreek Johnson	DL	6-3	270	FR-RS	Sumter, S.C. (Lakewood)	42	Alexander Woznick	PK	5-11	165	JK-1L	Greenville, S.C. (Eastside)

# NUMERICAL ROSTER

# CAROLINA FOOTBALL

	TERIORE ROSTER	
No. Name	Pos. Ht. Wt. YrExp Hometown (High/Last School)	No. Name Pos. Ht. Wt. YrExp Hometown (High/Last School)
1 Jaycee Horn	DB 6-1 200 SO-1L Alpharetta, Ga. (Alpharetta)	42 Alexander Woznick PK 5-11 165 JR-1L Greenville, S.C. (Eastside)
3 Javon Kinlaw	DL 6-6 310 SR-2L Charleston, S.C. (Goose Creek/Jones C.C	2.) 43 Parker White PK 6-5 200 JR-2L Mount Pleasant, S.C. (Wando)
3 Ryan Hilinski	QB 6-3 230 FR-HS Orange, Calif. (Orange Lutheran)	43 Jalyn Dubose DB 6-2 197 FR-HS Camden, S.C. (Camden)
4 Tavien Feaster	RB 6-0 221 SR-TR Spartanburg, S.C. (Spartanburg/Clemson	1) 44 Sherrod Greene LB 6-1 230 JR-2L Rocky Mount, N.C. (Rocky Mount)
4 Jaylin Dickerson	DB 6-1 195 SO-1L Southern Pines, N.C. (Pinecrest)	45 Spencer Eason-Riddle LB 6-0 230 JR-1L Raleigh, N.C. (Leesville Road)
5 Rico Dowdle	RB 6-0 215 SR-3L Asheville, N.C. (A.C. Reynolds)	45 Alex Herrera K/P 5-11 186 FR-HS Columbia, S.C. (Spring Valley)
5 Keir Thomas	DL 6-2 275 SR-3L Miami, Fla. (Miami Central)	46 Patrick Reedy TE 6-7 250 FR-RS Columbia, S.C. (Cardinal Newman)
6 T.J. Brunson	LB 6-1 230 SR-3L Columbia, S.C. (Richland Northeast)	46 Noah Vincent LB 6-1 215 FR-RS Buford, S.C. (Buford)
6 Josh Vann	WR 5-10 185 SO-1L Tucker, Ga. (Tucker)	47 Jordan Villafane DB 5-10 175 SO-TR East Stroudsburg, Pa. (Stroudsburg/
7 Dakereon Joyner	QB 6-1 205 FR-RS North Charleston, S.C. (Fort Dorcheste	
7 Jammie Robinson	DB 5-11 200 FRHS Leesburg, Ga. (Lee County)	47 Cole Hanna PK 5-7 180 FR-RS Norcross, Ga. (Norcross)
8 D.J. Wonnum	B/S 6-5 260 SR-3L Stone Mountain, Ga. (Stephenson)	48 Will Tommie PK 5-10 170 SR-1L Greenwood, S.C. (Emerald/Tusculum)
8 Randrecous Davis	WR 5-10 190 JR-2L Atlanta, Ga. (Mays)	48 Sean McGonigal LB 6-1 225 SO-SQ Myrtle Beach, S.C. (Myrtle Beach)
9 Nick Muse	TE 6-3 232 JR-TR Belmont, N.C. (South Point/	49 Jaylan Foster DB 5-10 184 JR-SQ Duncan, S.C. (Byrnes/Gardner-Webb)
9 INICK IVIUSE	- · · · · · · · · · · · · · · · · · · ·	
0. C C t.l.	William & Mary)	50 Sadarius Hutcherson OL 6-4 320 JR-2L Huntingdon, Tenn. (Huntingdon)
9 Cam Smith	DB 6-0 185 FR-HS Blythewood, S.C. (Westwood)	50 Griffin Gentry DL 6-1 275 JR-SQ Birmingham, Ala. (Homewood)
10 R.J. Roderick	DB 6-0 205 SO-1L Summerville, S.C. (Cane Bay)	51 Donovan Wirt B/S 6-2 242 JR-SQ Raeford, N.C. (Hoke County/
11 Eldridge Thompson		UNC-Pembroke)
	Coffeyville C.C.)	52 Kingsley Enagbare DL 6-4 260 SO-1L Atlanta, Ga. (Hapeville Charter Academy)
11 Corbett Glick	QB 6-1 204 FR-RS Columbia, S.C. (Hammond School)	52 Jaylen Nichols OL 6-5 320 FR-HS Charlotte, N.C. (Myers Park)
12 Traevon Kenion	TE 6-3 235 FR-HS Monroe, N.C. (Wake Forest)	53 Ernest Jones LB 6-2 235 SO-1L Waycross, Ga. (Ware County)
12 Shilo Sanders	DB 6-0 190 FR-HS Cedar Hill, Texas (Trinity Christian)	_ S4 Jovaughn Gwyn OL 6-2 305 FR-RS Charlotte, N.C. (Harding University)
13 Shi Smith	WR 5-10 190 JR-2L Union, S.C. (Union County)	55 Jakai Moore OL 6-5 295 FR-HS Nokesville, Va. (Patriot)
14 Deshaun Fenwick	RB 6-1 230 FR-RS Bradenton, Fla. (Braden River)	57 William Rogers OL 6-3 310 FR-HS Hampton, Ga. (Lovejoy)
14 Connor Jordan	QB 6-4 197 FR-HS Raleigh, N.C. (Millbrook)	57 Jazuun Outlaw DL 6-2 235 JR-SQ Dillon, S.C. (Dillon)
15 Aaron Sterling	DL 6-1 250 JR-2L Atlanta, Ga. (Tucker)	58 Mark Fox OL 6-4 300 FR-HS Miami, Fla. (Northwestern)
16 Bailey Hart	WR 6-3 185 JR-1L Mount Pleasant, S.C. (Wando)	59 Alex DeLoach B/S 6-3 212 SO-SQ Summerville, S.C. (Ashley Ridge)
16 Rodricus Fitten	B/S 6-1 245 FR-HS Atlanta, Ga. (Booker T. Washington)	59 Matthew Bailey LS 6-2 189 FR-HS Deland, Fla. (Deland)
17 Xavier Legette	WR 6-0 205 FR-HS Mullins, S.C. (Mullins)	61 Cameron Johnson OL 6-6 302 JR-SQ Bennettsville, S.C. (Marlboro County)
18 OrTre Smith	WR 6-4 220 SO-1L Mount Pleasant, S.C. (Wando)	62 Max Durschlag DS 5-8 203 FR-TR Charlotte, N.C. (Mallard Creek/
19 Jake Bentley	QB 6-4 220 SR-3L Opelika, Ala. (Opelika)	Appalachian State)
19 Brad Johnson	B/S 6-2 250 JR-2L Pendleton, S.C. (Pendleton)	67 Gavin Bennett OL 6-3 255 FR-HS Rock Hill, S.C. (South Pointe)
20 Joseph Charlton	P 6-5 190 SR-2L Columbia, S.C. (A.C. Flora)	68 Wyatt Campbell OL 6-6 308 FR-RS Elgin, S.C. (Lugoff-Elgin)
20 Kevin Harris	RB 5-10 225 FR-HS Hinesville, Ga. (Bradwell Institute)	69 John Kanaan OL 6-4 260 FR-RS Piedmont, S.C. (Wren)
21 Jamyest Williams	DB 5-8 180 JR-2L Dacula, Ga. (Grayson)	70 Hank Manos OL 6-4 290 FR-RS Chapin, S.C. (Chapin)
22 John Dixon	DB 6-0 190 FR-HS Tampa, Fla. (Chamberlain)	71 Eric Douglas OL 6-4 315 SO-1L Charlotte, N.C. (Mallard Creek)
23 Derek Boykins-Broo	oks LB 6-1 230 FR-HS Concord, N.C. (Central Cabarrus)	72 Donell Stanley OL 6-3 325 SR-3L Floydale, S.C. (Latta)
24 Israel Mukuamu	DB 6-4 205 SO-1L Bossier City, La. (Parkway)	73 Summie Carlay OL 6-5 295 SO-SQ Laurens, S.C. (Laurens)
25 A.J. Turner	ATH5-10 190 SR-3L Clifton, Va. (Centreville)	74 Vincent Murphy OL 6-2 290 FR-HS Ft. Lauderdale, Fla. (St. Thomas Aquinas)
26 Zacch Pickens	DL 6-3 300 FR-HS Anderson, S.C. (T.L. Hanna)	75 Jordon Carty OL 6-7 310 SO-SQ Lauderdale Lakes, Fla. (South Broward)
28 Darius Rush	DB 6-2 195 FR-RS Kingstree, S.C. (C.E. Murray)	76 Jordan Rhodes OL 6-4 330 SO-SQ Fairburn, Ga. (Creekside)
29 J.T. Ibe	DB 5-10 195 SR-SQ Mansfield, Texas (Mansfield/Rice)	78 M.J. Webb OL 6-3 290 SO-1L Rutledge, Ga. (Morgan County)
30 Damani Staley	LB 6-0 235 JR-2L Columbia, S.C. (Ridge View)	79 Dylan Wonnum OL 6-5 310 SO-1L Tucker, Ga. (Tucker)
30 Zachariah Doe	RB 6-0 202 FR-HS Ridgeland, S.C. (John Paul II Catholic	
31 Jamel Cook	DB 6-4 200 JR-SQ Miami, Fla. (Miami Central/	81 Jay Urich WR 6-5 210 SO-SQ Greenville, S.C. (Wren)
J. James Cook	Southern California)	82 KeShawn Toney TE 6-2 240 FR-HS Williston, S.C. (Williston-Elko)
31 Chandler Farrell	TE 6-3 295 JR-1L Summerville, S.C. (Summerville)	83 Chavis Dawkins WR 6-2 225 SR-3L Duncan, S.C. (Byrnes)
31 Chandler Farrell	RB 5-10 202 SR-1L Goose Creek, S.C. (Goose Creek/	
32 Caleb Kinlaw		84 Kyle Markway TE 6-4 250 JR-2L St. Louis, Mo. (St. John Vianney)
22 Cl. J. C II	Pearl River C.C.)	85 Michael Almond K/P 6-3 223 SR-2L North Augusta, S.C. (Westminster)
33 Slade Carroll	RB 5-9 205 JR-SQ Lexington, S.C. (Lexington)	85 Tyquan Johnson WR 6-2 178 FR-PG Sylvania, Ga. (Screven County/
34 Mon Denson	RB 5-10 215 SR-2L LaGrange, Ga. (LaGrange)	Fork Union)
35 Daniel Fennell	B/S 6-2 255 SR-3L Loganville, Ga. (Grayson)	86 Chad Terrell WR 6-3 220 SO-1L Bogue Chitto, Miss. (North Paulding)
35 Trey Adkins	WR 5-11 170 FR-RS Simpsonville, S.C. (Hillcrest)	88 Will Register TE 6-4 245 SO-SQ Chapin, S.C. (Chapin)
36 Christian Kinsley	P 6-2 245 JR-TR Lexington, S.C. (Lexington/	89 Bryan Edwards WR 6-3 215 SR-3L Conway, S.C. (Conway)
	Kennesaw State)	90 Rick Sandidge DL 6-5 300 SO-1L Concord, N.C. (Concord)
39 Matt Oliveira	LS 6-3 208 SR-TR Watchung, N.J. (Saint Peter's Prep/	92 Tyreek Johnson DL 6-3 270 FR-RS Sumter, S.C. (Lakewood)
	Maryland)	93 Joseph Anderson DL 6-3 280 FR-HS Murfreesboro, Tenn. (Oakland)
39 Dawson Hoffman	DB 5-11 200 FR-RS Spartanburg, S.C. (Dorman)	95 Kobe Smith DL 6-2 300 SR-3L Lawrenceville, Ga. (Archer)
40 Jahmar Brown	LB 6-1 205 FR-HS Ft. Lauderdale, Fla. (St. Thomas Aquina	s) 97 Devontae Davis DL 6-3 300 JR-JC New Ellenton, S.C. (Silver Bluff/
40 Eddie Buckhouse	PK 5-8 159 FR-RS Florence, S.C. (Trinity-Byrnes Collegiat	e) Georgia Military)
41 Caleb Jenerette	TE 6-2 227 SO-SQ Aynor, S.C. (Aynor)	99 Jabari Ellis DL 6-3 280 JR-SQ Vance, S.C. (Lake Marion/
42 Rosendo Louis Jr.	LB 6-2 250 SO-1L Deerfield Beach, Fla. (Deerfield Beach)	Georgia Military)



# WILL MUSCHAMP

### **HEAD COACH**

### **Fourth Year at South Carolina**

### MUSCHAMP

Full Name: William Larry Muschamp Born: August 3, 1971 Hometown: Rome, Ga.

Wife: Carol

Children: Jackson and Whit College: Georgia (1994)

Auburn (1996)

### **COACHING EXPERIENCE**

2016-19 South Carolina Head Coach
2015 Auburn Defensive Coord.
2011-14 Florida Head Coach
2008-10 Texas DC/Linebackers
2006-07 Auburn DC/Defensive Backs
2005 Miami (NFL) AHC/Defense
2001-04 LSU DC/Linebackers
2000 Valdosta State DC/DBs
1999 Eastern Kentucky Def. Backs
1998 West Georgia Def. Backs
1995-96 Auburn Graduate Assistant

### **BOWL EXPERIENCE**

2018	Belk
2018	Outback
2016	Birmingham
2013	Sugar
2012	Gator
2010	BCS National Championship
2009	Fiesta
2007	Chick-fil-A
2007	Cotton
2005	Capital One
2004	Sugar/National Championship
2003	Cotton
2002	Sugar
1996	Independence
1996	Outback
1993	Citrus
1991	Independence

Will Muschamp begins his fourth season directing the Gamecocks' football fortunes in 2019. Muschamp was introduced as the University of South Carolina's 34th head football coach on December 7, 2015.

Coach Muschamp recorded more wins in his first three seasons in Columbia (22) than any coach in school history. He is also the first head coach to take the Gamecocks to bowl games in each of his first three seasons.

In his first season in Columbia, Muschamp guided the Gamecocks to a 6-7 mark and a spot in the Birmingham Bowl. The Gamecocks doubled their win total from the previous season while increasing their SEC wins from one to three. The Gamecocks started as many true freshman (7) as any school in the country, and were the only Division I school to have true freshmen lead the team in both passing (Jake Bentley) and rushing (Rico Dowdle). Seventy-six of the Gamecocks' 113-man Birmingham Bowl roster (67.3 percent) were either freshmen or sophomores in Muschamp's first campaign.

His second season brought more success, as the team won nine games for just the seventh time in school history, was the only Power 5 school to have a multiple win total increase in 2016 and 2017, finished second in the SEC East and earned a second-straight bowl appearance. The season culminated with an Outback Bowl victory over Michigan on New Year's Day.

Coach Muschamp's third squad posted a 7-6 campaign and a third-

straight bowl appearance despite being decimated by injuries on the defensive side of the ball. The return of Deebo Samuel, who earned All-America recognition, sparked an offense that logged five games of 500 or more yards.

Regarded as an outstanding defensive mind, Muschamp is a 24-year coaching veteran, including 16 years in the Southeastern Conference. In seven seasons as a head coach, all in the SEC, Muschamp owns a 50-38 record, a .568 winning percentage, including a 22-17 mark at South Carolina.

His previous head coaching experience came at the University of Florida where he posted a 28-21 record from 2011-14. He led the Gators to three bowl games in his four seasons in Gainesville and was recognized as the SEC Coach of the Year in 2012 after guiding Florida to an 11-2 record and a Top-10 finish.

As an assistant coach, the Rome, Ga., native has worked in two national championship games (2003 and 2009), winning with LSU in 2003, and coached in a pair of BCS bowl games following the 2008 and 2012 seasons. He has coached in and won three conference championship games, twice in the SEC and once in the Big 12. He was a finalist for the 2007 Broyles Award, presented to the nation's top assistant coach.

Prior to his arrival in Columbia, Muschamp most recently served as the defensive coordinator at Auburn University in 2015, his third stint as an SEC defensive coordinator. He also held that title with Auburn from 2006-07 and at LSU from 2002-04. In his six seasons as an SEC defensive coordinator, Muschamp's units ranked among the nation's Top-10 in total defense and in scoring defense five times.

Muschamp's first full-time coaching experience in the SEC came at LSU. He was the Tigers' linebacker coach for one season before being elevated to defensive coordinator from 2002-04. His 2003 defense helped the Tigers to the national championship by leading the nation both in scoring defense (11.0 ppg) and total defense (252.0 ypg), while finishing second nationally in pass efficiency defense (89.8) and third in rushing defense (67.0 ypg).

Prior to taking the reins at Florida, Muschamp served as the defensive coordinator at Texas from 2008-10. Under his guidance, the Longhorn defense ranked No. 1 in the nation with 119 sacks and ranked in the Top-10 nationally allowing 2.9 yards per rushing attempt (third), 96.7 rushing yards per game (fourth) and 297.4 yards per game (seventh), all Big 12 bests during that span. In 2009, Texas played in the BCS National Championship game. Under Muschamp's tutelage, Brian Orakpo won the 2008 Rotary Lombardi, Bronko Nagurski and Ted Hendricks awards. In the 2009 and 2010 NFL Drafts, Muschamp had a combined eight players drafted, seven in the first four rounds, including first-rounders Brian Orakpo and Earl Thomas.

In four of his nine seasons as an FBS defensive coordinator, his teams have allowed less than 100 rushing yards per game and twice led the nation in rushing defense. His 2003 LSU defense led the country by allowing 67 yards per game on the ground, the best mark by an SEC team in the 2000s, while Texas gave up just 73.1 yards on the ground in 2009 to pace the nation.

A 1994 Georgia graduate, Muschamp moved immediately into coaching, working as a GA at Auburn from 1995-96, while earning his master's degree. He served as a secondary coach at West Georgia (1998) and Eastern Kentucky (1999) before moving into his first defensive coordinator position at Valdosta State for the 2000 season, where he helped the Blazers to a 10-2 record and the Gulf South title.

Muschamp also logged a stint in the NFL, working as the Miami Dolphins Assistant Head Coach for Defense in 2005 under Nick Saban.

During his playing career at Georgia, Muschamp earned his way from walk-on to scholarship player by the spring of his redshirt freshman season and eventually was named co-captain as a senior. A safety on the gridiron, he earned a spot on the SEC Academic Honor Roll in 1993.

Born August 3, 1971, Muschamp and his wife, the former Carol Davis, have two sons, Jackson and Whit.



	Muschamp Head Coach Year-by-Year										
		Overall	SEC	SEC							
Year	School	Record	Record	Finish	Bowl						
2011	Florida	7-6	3-5	3rd in East	Taxslayer Gator						
2012	Florida	11-2	7-1	T1st in East	Sugar						
2013	Florida	4-8	3-5	5th in East	-						
2014	Florida	6-5	4-4	3rd in East	-						
2016	South Carolina	6-7	3-5	5th in East	Birmingham						
2017	South Carolina	9-4	5-3	2nd in East	Outback						
2018	South Carolina	7-6	4-4	T4th in East	Belk						
2019	South Carolina	1-3	0-2								
	Florida	28-21	17-15								
	South Carolina	a 23-20	12-14								
	Overall	51-41	29-29								

### **Muschamp vs. Opponents**

Pluschallp v
Akron1-0
Alabama 0-3
Arkansas
Auburn0-1
Bowling Green 1-0
Charleston Southern 1-0
Chattanooga1-0
Clemson0-3
Coastal Carolina1-0
East Carolina1-0
Eastern Kentucky 1-0
Eastern Michigan 1-0
Florida Atlantic 1-0
Florida1-2
Florida State1-3
Furman 1-0
Georgia 1-6
Georgia Southern 0-1
Jacksonville State1-0
Kentucky4-3
Louisiana1-0
LSU1-3

Louisiana Tech 1-0
Louisville0-1
Massachusetts1-0
Miami (Fla.)0-1
Michigan1-0
Mississippi1-0
Mississippi State 0-1
Missouri
North Carolina0-1
NC State1-0
Ohio State1-0
South Carolina1-3
Tennessee 7-0
Texas A&M1-3
Toledo1-0
UAB1-0
USF 0-1
Vanderbilt 6-1
Virginia0-1
Western Carolina1-0
Wofford1-0
TOTALS51-41

### Muschamp vs. the SEC

Alabama	0-3
Arkansas	2-0
Auburn	0-1
Florida	1-2
Georgia	1-6
Kentucky	4-3
Louisiana State	1-3
Mississippi	1-0

Mississippi State	0-1
Missouri	
South Carolina	1-3
Tennessee	7-0
Texas A&M	1-3
Vanderbilt	6-1
TOTALS	



#### Did vou know...

Will Muschamp has coached 88 players who have been drafted in the NFL, including 15 first-round picks: Marcus Spears, Nick Fairley, Brian Orakpo, Earl Thomas, Kenny Vaccaro, Sharrif Floyd, Matt Elam, Dominique Easley, Dante Fowler Jr., D.J. Humphries, Vernon Hargreaves III, Keanu Neal, Jarrad Davis, Hayden Hurst and Taven Bryan. He has also coached a pair of players - Junior Seau and Jason Taylor - who have been inducted in the NFL Hall of Fame.

### NFL Drafted Players Coached by Will Muschamp

NFL	Drafted Players	Coacned by	WIII	Muscn	amp
School	Player	Position	Year	Rd. Pick	Team
LSU	Bradie James	Linebacker	2003	4 103	Cowboys
LSU	Norman Lejeune	Defensive Back	2003	7 244	Eagles
LSU	Marquise Hill	Defensive End	2004	2 63	Patriots
LSU	Chad Lavalais	Defensive Tackle	2004	5 142	Falcons
LSU	Marcus Spears	Defensive End	2005	1 11	Cowboys
LSU	Corey Webster	Cornerback	2005 2005	2 43	Giants
LSU LSU	Travis Daniels Claude Wroten	Defensive Back Defensive Tackle	2005	4 104 3 68	Dolphins
LSU	Kyle Williams	Defensive Tackle	2006	5 134	Rams Bills
LSU	Melvin Oliver	Defensive End	2006	6 197	49ers
Auburn	Will Herring	Linebacker	2007	5 161	Seahawks
Auburn	David Irons	Cornerback	2007	6 194	Falcons
Auburn	Quentin Groves	Defensive End	2008	2 52	Jaguars
Auburn	Patrick Lee	Cornerback	2008	2 60	Packers
Auburn	Pat Sims	Defensive Tackle	2008	3 77	Bengals
Auburn	Jonathan Wilhite	Cornerback	2008	4 129	Patriots
Auburn	Sen'Derrick Marks	Defensive Tackle	2009	2 62	Titans
Auburn	Jerraud Powers	Cornerback	2009	3 92 5 138	Colts
Auburn Auburn	Walter McFadden Nick Fairley	Cornerback Defensive Tackle	2010 2011	5 138 1 13	Raiders Lions
Auburn	Zach Clayton	Defensive Tackle	2011	7 212	Titans
Texas	Brian Orakpo	Defensive End	2009	1 13	Redskins
Texas	Roy Miller	Defensive Tackle	2009	3 81	Buccaneers
Texas	Henry Melton	Defensive End	2009	4 105	Bears
Texas	Earl Thomas	Safety	2010	1 14	Seahawks
Texas	Sergio Kindle	Defensive End	2010	2 43	Ravens
Texas	Lamarr Houston	Defensive End	2010	2 44	Raiders
Texas	Roddrick Muckelroy	Linebacker	2010	4 131	Bengals
Texas	Aaron Williams	Cornerback	2011	2 34	Bills
Texas	Curtis Brown	Cornerback	2011	3 95	Steelers
Texas	Sam Acho	Defensive End	2011	4 103	Cardinals
Texas	Chykie Brown	Cornerback	2011	5 164	Ravens
Florida	Jaye Howard	Defensive Tackle	2012 2012	4 114 4 119	Seahawks
Texas Florida	Keenan Robinson Chris Rainey	Linebacker	2012	4 119 5 159	Redskins Steelers
Texas	Emmanuel Acho	Running Back Linebacker	2012	6 204	Browns
Texas	Kheeston Randall	Defensive Tackle	2012	7 215	Dolphins
Texas	Kenny Vaccaro	Safety	2013	1 15	Saints
Florida	Sharrif Floyd	Defensive Tackle	2013	1 23	Vikings
Florida	Matt Elam	Safety	2013	1 32	Ravens
Florida	Jonathan Bostic	Linebacker	2013	2 50	Bears
Florida	Jordan Reed	Tight End	2013	3 85	Redskins
Texas	Alex Okafor	Defensive End	2013	4 103	Cardinals
Florida	Jelani Jenkins	Linebacker	2013	4 104	Dolphins
Florida	Mike Gillislee	Running Back	2013	5 164	Dolphins
Florida	Caleb Sturgis	Kicker	2013	5 166	Dolphins
Florida Florida	Josh Evans	Safety Defensive Tackle	2013 2014	6 169 1 29	Jaguars Patriots
Florida	Dominique Easley Jaylen Watkins	Cornerback	2014	4 101	Eagles
Florida	Ronald Powell	Linebacker	2014	5 169	Saints
Florida	John Halapio	Offensive Guard	2014	6 179	Patriots
Florida	Dante Fowler Jr.	Linebacker	2015	1 3	Jaguars
Florida	D.J. Humphries	Offensive Tackle	2015	1 24	Cardinals
Florida	Chaz Green	Offensive Tackle	2015	3 91	Cowboys
Florida	Matt Jones	Running Back	2015	3 95	Redskins
Florida	Max Garcia	Center	2015	4 133	Broncos
Florida	Neiron Ball	Linebacker	2015	5 161	Raiders
Florida	Andre Dubose	Wide Receiver	2015	7 221	Raiders
Florida	Trent Brown	Offensive Tackle	2015	7 244	49ers
Florida Florida	Vernon Hargreaves III Keanu Neal	Cornerback Safety	2016 2016	1 11 1 17	Buccaneers Falcons
Florida	Jonathan Bullard	Defensive End	2016	3 72	Bears
Florida	Antonio Morrison	Linebacker	2016	4 125	Colts
Florida	Demarcus Robinson	Wide Receiver	2016	4 126	Chiefs
Auburn	Blake Countess	Cornerback	2016	6 196	Eagles
Florida	Kelvin Taylor	Running Back	2016	6 211	49ers
Florida	Alex McCalister	Linebacker	2016	7 240	Eagles
Florida	Jarrad Davis	Linebacker	2017	1 21	Lions
Florida	Quincy Wilson	Cornerback	2017	2 46	Colts
Florida	Teez Tabor	Cornerback	2017	2 53	Lions
Florida	Marcus Maye	Safety	2017	2 39	Jets
Florida	Alex Anzalone	Linebacker	2017	3 76 3 93	Saints
Auburn Auburn	Montravius Adams	Defensive Tackle Outside Linebacker	2017	3 93 4 116	Packers
Florida	Carl Lawson David Sharpe	Offensive Tackle	2017	4 110	Bengals Raiders
Florida	Caleb Brantley	Defensive Tackle	2017	6 185	Browns
Auburn	Rudy Ford	Safety	2017	6 208	Cardinals
Florida	Joey Ivie	Defensive Tackle	2017	7 228	Cowboys
Auburn	Joshua Holsey	Defensive Back	2017	7 235	Redskins
S. Carolina	Hayden Hurst	Tight End	2018	1 25	Ravens
Florida	Taven Bryan	Defensive Tackle	2018	1 29	Jaguars
Florida	Duke Dawson	Cornerback	2018	2 56	Patriots
Auburn	Carlton Davis	Cornerback	2018	2 63	Buccaneers
Florida		Punter	2018	5 173	Raiders
Florida	Marcell Harris	Safety Wide Bereimen	2018	6 184	49ers
	Deebo Samuel	Wide Receiver	2019	2 36	49ers
	Rashad Fenton	Cornerback Offensive Tackle	2019 2019	6 201	Chiefs Panthers
o. Caronna	Dennis Daley	OTICHSIVE TACKIE	2017	0 212	1 antiitis

# **Muschamp Trends**

	WM	WM	
	ALL	@SC	<b>'19</b>
Overall	51-41	23-20	1-3
Home	34-15		1-1
Road	13-19		
			0-1
Neutral	4-7	2-3	0-1
August	1 1	0.1	0.1
August	1-1	0-1	0-1
September	20-10	8-8	1-2
October	12-12	7-3	0-0
November	15-15		0-0
December	1-2	1-2	0-0
January	2-1	1-0	0-0
Leading after 1st Quarter	25-9	12-2	1-1
Tied after 1st Quarter	11-9	3-7	0-0
Trailing after 1st Quarter	15-23	8-11	0-2
Leading at Halftime	37-8	15-4	1-1
Tied at Halftime	3-2	2-1	0-0
Trailing at Halftime	11-31	6-15	0-2
Leading after 3rd Quarter	40-6	17-3	1-1
Tied after 3rd Quarter	3-2	2-2	0-0
Trailing after 3rd Quarter	8-33	4-15	0-2
When Scoring First	31-12	14-5	1-1
When Opp. Scores First	20-29		0-2
Largest Halftime Lead	41	41	41
Largest Halftime Deficit	35	35	14
>Come From Behind Win	16	16	0
Score 20-plus Points	45-13	20-6	1-2
Score 30-plus Points	31-3		1-0
Opponents Score 20 or less			1-0
Decided by 3 or less	6-4	5-1	0-0
			0-0
Decided by 7 or less	19-15 21-16		
Decided by 8 or less		13-6	0-1
Decided by 10 or less	23-18	14-7	0-1
D 1 C 100 1 V 1	(0.10	21.6	1.0
Rush for 100-plus Yards	48-19	21-6	1-2
Rush for 150-plus Yards	37-4		1-0
Pass for 200-plus Yards	32-29	12-15	1-2
Pass for 300-plus Yards	6-5	3-4	1-1
Total 400-plus Yards	24-4	9-3	1-1
Opp. Rush 100 yards or les		8-1	1-1
Opp. Pass 200 yards or less		9-7	1-0
Opp. Total 300 yards or less	s 24-8	8-0	1-0
Commit More Turnovers	10-26	6-11	0-3
Commit Fewer Turnovers	33-7	15-2	1-0
Commit Equal Turnovers	8-8	2-7	0-0
Lead in Time of Possession	32-11	11-3	0-0
Trail in Time of Possession		12-17	
			-
*WM=Will Muschamp			
r			

# **Muschamp Superlatives at South Carolina**

	MIU	ischamp Superiati
		Most Points Scored
1.	72	vs Charleston Southern09/07/19
2.	49	vs Coastal Carolina
4.	49 48	vs Chattanooga
4.	48	at Ole Miss
		Fewest Points Allowed
1.	3	vs Akron
2.	9	at Tennessee
	9	vs Chattanooga11/17/18
4.	10	at Vanderbilt
	10 10	vs Wofford
		Most First Downs
1.	22	vs Chattanooga11/17/18
2.	33 32	vs Coastal Carolina
3.	31	vs Alabama09/14/19
4.	29	at Clemson
	29	vs Charleston Southern09/07/19
		west First Downs Allowed
1. 2.	12 14	vs Florida11/11/17 at Vanderbilt09/01/16
۷,	14	vs Wofford
	14	vs Charleston Southern09/07/19
		Most Rushing Attempts
1.	56	vs Western Carolina11/19/16
2.	49	vs Tennessee
4.	49 48	vs Missouri
1,		o. Fewest Rushing Attempts
1.	22	vs Florida11/11/17
2.	23	vs Vanderbilt
3.	24	vs Chattanooga11/17/18
	24	vs Charleston Southern09/07/19
		Most Rushing Yards
1.	493	vs Charleston Southern09/07/19
2. 3.	422 273	vs Western Carolina
4.	263	vs Coastal Carolina09/01/18
	Few	vest Rushing Yards Allowed
1.	72	vs Charleston Southern09/07/19
2.	74	vs Michigan (Tampa)01/01/18
3. 4.	76	
	78	vs Alabama
	78 78	vs Florida
	78	vs Florida
1.	78	vs Florida11/11/17 vs Chattanooga11/17/18  Most Passes Attempted
	78	vs Florida
1. 2. 3.	78 57 50 48	vs Florida
1. 2.	57 50 48 43	vs Florida
1. 2. 3. 4.	78 57 50 48 43	vs Florida
1. 2. 3. 4.	78 57 50 48 43 1	vs Florida
1. 2. 3. 4.	78 57 50 48 43	vs Florida
1. 2. 3. 4.	78 57 50 48 43 1 36 32	vs Florida
1. 2. 3. 4. 1. 2.	78 57 50 48 43 36 32 32 31	vs Florida
1. 2. 3. 4. 1. 2.	78 57 50 48 43 36 32 32 31	vs Florida
1. 2. 3. 4. 1. 2.	78 57 50 48 43 36 32 32 31 Oppo	vs Florida

18 vs Coastal Carolina......09/01/18

pone	ents Fewest Passes Completed
5	vs Georgia
5	vs Wofford11/18/17
7	vs Western Carolina11/19/16
8	at Vanderbilt09/01/16
	Most Passing Yards
510	at Clemson11/24/18
	vs USF (Birmingham)
	vs Chattanooga
	vs Georgia10/09/16
	vs Wofford
73	at Vanderbilt
112	vs Coastal Carolina09/01/18
M	lost Yards Total Offense
775	vs Charleston Southern09/07/19
602	vs Chattanooga11/17/18
	at Clemson
	vs Western Carolina11/19/16
pone	nts Fewest Yards Total Offense
227	vs Wofford
	vs Coastal Carolina
	at Vanderbiit
est Pu	unting Average (Min. 3 Punts)
53.4	at Missouri
52.7	vs Clemson
	at Kentucky
	vs Texas A&M10/13/18
	1ost Time of Possession
	at Missouri
	vs Missouri
35:54	vs Tennessee
Long	est Scoring Drive: By Yards
98	
98	vs Missouri11/05/16
98	vs Missouri11/05/16 vs Western Carolina11/19/16
98 97	vs Western Carolina11/19/16 vs Louisiana Tech09/23/17
98 97 95	vs Western Carolina
98 97 95 <b>Long</b>	vs Western Carolina
98 97 95 <b>Long</b> 9:12	vs Western Carolina
98 97 95 <b>Long</b> 9:12 7:10	vs Western Carolina
98 97 95 <b>Long</b> 9:12	vs Western Carolina
98 97 95 <b>Long</b> 9:12 7:10 6:28	vs Western Carolina
98 97 95 <b>Long</b> 9:12 7:10 6:28 6:06 6:06	vs Western Carolina
98 97 95 <b>Long</b> 9:12 7:10 6:28 6:06 6:06	vs Western Carolina
98 97 95 <b>Long</b> 9:12 7:10 6:28 6:06 6:06 <b>Long</b>	vs Western Carolina
98 97 95 <b>Long</b> 9:12 7:10 6:28 6:06 6:06 <b>Long</b> 16 16	vs Western Carolina
98 97 95 <b>Long</b> 9:12 7:10 6:28 6:06 6:06 <b>Long</b>	vs Western Carolina
	510 390 364 363 <b>Oppo</b> 29 72 73 112 <b>M</b> 775 602 600 588 <b>Pone</b> 227 238 242 253 <b>est Pi</b> 53.4 52.7 51.7 50.7 <b>N</b>



### **ASSISTANT COACHES - OFFENSE**



Bobby Bentley
Tight Ends
Fourth Year
PRESS BOX



Thomas Brown
Running Backs
First Year
SIDELINES



Bryan McClendon
Offensive
Coordinator/
Wide Receivers
Fourth Year
SIDELINES



Eric Wolford
Offensive Line
Fourth Year
SIDELINES



**Dan Werner** Quarterbacks Second Year **PRESS BOX** 

### **ASSISTANT COACHES - DEFENSE**



Coleman Hutzler
Special Teams
Coordinator/
Linebackers
Fourth Year
SIDELINES



Kyle Krantz
Nickels/
SAM Linebackers
Fourth Year
PRESS BOX



Mike Peterson
Outside Linebackers
Fourth Year
SIDELINES



Travaris Robinson
Defensive
Coordinator/
Defensive Backs
Fourth Year
SIDELINES



John Scott Jr.
Defensive Line
First Year
SIDELINES

# CAROLINA FOOTBALL

	SC	OPP	RUSHING	C	Δ++ (	Gain L	oss Net	Δνα	TD Lo	ng Avg/G
SCORING	129	115	Rico Dowdle	4		271	3 268	6.5		35 67.0
Points Per Game	32.2	28.8	Tavien Feaster	4		189	6 183	5.2		35 45.8
Points Off Turnovers	23	24	Kevin Harris	2		147	0 147	-		75 73.5
FIRST DOWNS	86	89	Mon Denson	4	9	118	0 118		1 5	57 29.5
			Dakereon Joyner	4	10	66	17 49	4.9	1 4	í1 12.2
Rushing	27	32	Bryan Edwards	4	1	15	0 15	15.0	0 1	3.8
Passing	51	51	Shi Smith	4		7	0 7	3.5	0	5 1.8
Penalty	8	6	Parker White	4		3	0 3	3.0	0	3 0.8
RUSHING YARDAGE	772	580	TEAM	2		0	2 -2		0	0 -1.0
Yards gained rushing	846	689	Jake Bentley	1			19 -5		0	9 -5.0
Yards lost rushing	74	109	Ryan Hilinski <b>Total</b>	3			27 -11 <b>74 772</b>	-1.2 <b>6.3</b>	1 <b>10</b> 7	5 -3.7 <b>5 193.0</b>
Rushing Attempts	122	155	Opponents				09 580	3.7		4 145.0
Average Per Rush	6.3	3.7	Орропенся	7	1))	00) 1	0) )00	<b>J.</b> /		117.0
Average Per Game	193.0	145.0	PASSING	G	Effic	Cmp-A	Att-Int I	et Yds	TD L	ng Avg/G
TDs Rushing	10	1	Ryan Hilinski		126.79	-				75 257.3
PASSING YARDAGE	1003	1162	Jake Bentley	1				3.3 142		26 142.0
Comp-Att-Int	96-159-5	91-142-4	Dakereon Joyner	4	120.63	7-12	2-0 58	3.3 89	0 0 2	21 22.2
Average Per Pass	6.3	8.2	Total	4	119.53	96-1	59-5 60	.4 1003	6 7	75 250.8
Average Per Catch	10.4	12.8	Opponents	4	150.43	91-14	<b>42-4</b> 64	.1 1162	2 10 8	31 290.5
Average Per Game	250.8	290.5								
TDs Passing	6	10	RECEIVING	G	No.	Yds	Avg	TD	Long	Avg/G
TOTAL OFFENSE	1775	1742	Bryan Edwards	4	21	311	14.8	3	75	77.8
Total Plays	281	297	Shi Smith	4	16	190	11.9	1	31	47.5
Average Per Play	6.3	5.9	Kyle Markway	4	14 10	172	12.3	2	22 19	43.0
Average Per Game	443.8	435.5	Josh Vann Nick Muse	3	8	70 68	7.0 8.5	0	19	17.5 22.7
KICK RETURNS: #-Yards	9-173	3-38	Tavien Feaster	4	8	52	6.5	0	14	13.0
<b>PUNT RETURNS: #-Yards</b>	5-90	5-68	Rico Dowdle	4	7	49	7.0	0	16	12.2
INT RETURNS: #-Yards	4-27	5-134	OrTre Smith	3	4	42	10.5	0	17	14.0
KICK RETURN AVERAGE	19.2	12.7	Dakereon Joyner	4	4	29	7.2	0	13	7.2
PUNT RETURN AVERAGE	18.0	13.6	Chavis Dawkins	4	2	30	15.0	0	21	7.5
INT RETURN AVERAGE	6.8	26.8	KeShawn Toney	1	1	0	0.0	0	0	0.0
FUMBLES-LOST	5-4	3-2	Ryan Hilinski	3	1	-10	-10.0	0	0	-3.3
PENALTIES-Yards	23-205	27-233	Total	4	96	1003	10.4	6	75	250.8
Average Per Game	51.2	58.2	Opponents	4	91	1162	12.8	10	81	290.5
PUNTS-Yards	15-734	17-682				***		-	_	
	48.9	40.1	PUNT RETURN	15	No.	Yds	Avg	TD	Long	
Average Per Punt	46.9	33.6	Bryan Edwards Josh Vann		3 2	66 24	22.0 12.0	0	38 22	
Net punt average			Total		5	90	12.0 18.0	0	38	
KICKOFFS-Yards	26-1553	25-1525	Opponents		5	68	13.6	0	25	
Average Per Kick	59.7	61.0	Орроненая		,	00	13.0	v	2)	
Net kick average	39.0	39.1	INTERCEPTIO	NS	No.	Yds	Avg	TD	Long	
TIME OF POSSESSION/Game	25:29	34:31	Israel Mukuamu		1	0	0.0	0	0	
3RD-DOWN Conversions	18/53	25/64	D.J. Wonnum		1	21	21.0	0	21	
3rd-Down Pct	34%	39%	R.J. Roderick		1	3	3.0	0	3	
4TH-DOWN Conversions	5/8	3/7	John Dixon		1	3	3.0	0	3	
4th-Down Pct	62%	43%	Total		4	27	6.8	0	21	
SACKS BY-Yards	8-55	10-64	Opponents		5	134	26.8	1	100	
MISC YARDS	0	0								
TOUCHDOWNS SCORED	16	13								
FIELD GOALS-ATTEMPTS	6-8	8-11								
ON-SIDE KICKS	0-0	0-0								
	11-14) 79%	(11-15) 73%								
	(8-14) 57%	(5-15) 33%								
	15-16) 94%	(11-12) 92%								
ATTENDANCE	152652	52012								
Games/Avg Per Game	2/76326	1/52012								
Neutral Site Games		1/52183								

1st 2nd 3rd

33

23

24

27

41

27

4th Total

129

31

38 115

**SCORE BY QUARTERS** 

South Carolina

Opponents

	<u> 201</u>	9 S	<u>TAT</u>	IST	ICS				
KICK RETURN	IS	No.	Yds	Avg	, TI	D	Long		
Shi Smith		7	162	23.1		0	60		
Kyle Markway		2	11	5.5	5	0	6		
Total		9	173	19.2	2	0	60		
Opponents		3	38	12.7	7	0	22		
FUMBLE RETU	JRNS	No.	Yds	Avg	, TI	D	Long		
Total		0	0	0.0	)	0	Õ		
Opponents		0	0	0.0	)	1	0		
			l	PAT	Гs				
SCORING	TD	FGs	•	Rush		•	DXP	Saf	Points
Parker White	0	6-8	11-11	0-0	0	0-0	0	0	
Kevin Harris	3	0-0	0-0	0-0	0	0-0	0	0	
Rico Dowdle	3	0-0	0-0	0-0	0	0-0	0	0	18
Bryan Edwards	3	0-0	0-0	0-0	0	0-0	0	0	18
Kyle Markway	2	0-0	0-0	0-0	0	0-0	0	0	12
Ryan Hilinski	1	0-0	0-0	0-0	0	0-0	0	0	6
Dakereon Joyner	1	0-0	0-0	0-0	0	0-0	0	0	6
Shi Smith	1	0-0	0-0	0-0	0	0-0	0	0	6
Mon Denson	1	0-0	0-0	0-0	0	0-0	0	0	6
Tavien Feaster	1	0-0	0-0	0-0	0	0-0	0	0	6
Will Tommie	0	0-0	4-5	0-0	0	0-0	0	0	4
Total	16	6-8	15-16	0-0	0	0-0	0		
Opponents	13	8-11	11-12	1-1	0	0-0	0	0	115
FIELD GOALS	M-A	Pct	01-19	20-29	30-3	9 40-4	49 50	+ L	g Blk
Parker White	6-8	75.0	0-0	1-1	2-2	3-3	3 0-2	2 4	8 0
FG SEQUENCE	7.	Sc	outh Ca	rolina		Onr	onent	c	
North Carolina	•		(32),53		(		7,(24),(		
Charleston South	nern		(47)		`		(41)	/	
Alabama		(-	44),(28)				,37,(21	)	
Missouri		`	50				,39,(25		
Numbers in (pare	enthes	es) indi	cate fiel	d goal v	was m		, , , , ,	,	
PUNTING	No.	Yds	Avo 1	Long '	ТВ	FC :	I20 5	50+	Blkd
Joseph Charlton		734	48.9	63	0	6	6	9	0
Total	15	734	48.9	63	0	6	6	9	0
0	17	602	40.1		1	2	4	4	^

TOTAL OFFENSE	G	Play	/s ]	Rush	Pass	1	otal	Avg/G
Ryan Hilinski	3			-11	772		761	253.7
Rico Dowdle	4	4	1	268	0		268	67.0
Tavien Feaster	4	3	5	183	0		183	45.8
Kevin Harris	2		6	147	0		147	73.5
Dakereon Joyner	4	2	.2	49	89		138	34.5
Jake Bentley	1	3	6	-5	142		137	137.0
Mon Denson	4		9	118	0		118	29.5
Bryan Edwards	4		1	15	0		15	3.8
Shi Smith	4		2	7	0		7	1.8
Parker White	4		1	3	0		3	0.8
TEAM	2		2	-2	0		-2	-1.0
Total	4	28	1	772	1003	1	775	443.8
Opponents	4	29	7	580	1162	1	742	435.5
ALL PURPOSE	G	Rush	Rec	PR	KOR	IR	Tot	Avg/G
Bryan Edwards	4	15	311	66	0	0	392	98.0
Shi Smith	4	7	190	0	162	0	359	89.8
Rico Dowdle	4	268	49	0	0	0	317	79.2
Tavien Feaster	4	183	52	0	0	0	235	58.8
Kyle Markway	4	0	172	0	11	0	183	45.8
Kevin Harris	2	147	0	0	0	0	147	73.5
Mon Denson	4	118	0	0	0	0	118	29.5
Josh Vann	4	0	70	24	0	0	94	23.5
Dakereon Joyner	4	49	29	0	0	0	78	19.5
Nick Muse	3	0	68	0	0	0	68	22.7
OrTre Smith	3	0	42	0	0	0	42	14.0
Chavis Dawkins	4	0	30	0	0	0	30	7.5
D.J. Wonnum	4	0	0	0	0	21	21	5.2
Parker White	4	3	0	0	0	0	3	0.8
John Dixon	4	0	0	0	0	3	3	0.8
R.J. Roderick	4	0	0	0	0	3	3	0.8
TEAM	2	-2	0	0	0	0	-2	-1.0
Jake Bentley	1	-5	0	0	0	0	-5	-5.0
Ryan Hilinski	3	-11	-10	0	0	0	-21	-7.0
Total	4	772	1003	90	173	<b>2</b> 7	2065	516.2
Opponents	4	580	1162	68	38	134	1982	495.5

# CAROLINA FOOTBALL

	ZOIS DEI EI	101			131163									
				-Tackles	•		-Sacks-	•	ss Def		Fumb	•	Blkd	
No	. PLAYER	GP	Solo	Ast	Total	TFL/Yds	No-Yards	Int-Yds	BrUp	QBH	Rcv-Yds	FF	Kick	Saf
53	Ernest Jones	4	16	15	31	2.0-3			2					
6	T.J. Brunson	4	16	13	29	1.5-2			1					
10	R.J. Roderick	4	14	9	23	1.0-8	1.0-8	1-3						
24	Israel Mukuamu	4	15	5	20		•	1-0	1					
21	Jamyest Williams	4	11	5	16									
29	J.T. Ibe	3	12	2	14	0.5-0			1					
3	Javon Kinlaw	4	7	6	13	4.0-22	4.0-22		1	2	2-0		1	
15	Aaron Sterling	4	6	6	12	4.0-17	2.0-13		1	2		1		
8	D.J. Wonnum	4	6	5	11	3.0-7		1-21		1				
26	Zacch Pickens	4	3	7	10					1				
7	Jammie Robinson	4	8	2	10				1					
95	Kobe Smith	4	4	5	9									
52	Kingsley Enagbare	4	8	1	9	3.0-10				1				
1	Jaycee Horn	4	4	5	9	2.0-13	1.0-12	•	4			2		
44	Sherrod Greene	4	6	2	8	1.0-3	•	•		1				
30	Damani Staley	4	6	1	7	2.0-3								
9	Cam Smith	1	4	2	6									
35	Daniel Fennell	4	2	2	4	1.0-3				1				
45	Spencer Eason-Riddle	4	2	2	4									
22	John Dixon	4	2	1	3	1.0-2		1-3						
11	Eldridge Thompson	3	3		3									
23	Derek Boykins-Brooks	1	3		3									
28	Darius Rush	4	1	1	2									
40	Jahmar Brown	3	1	1	2				1					
92	Tyreek Johnson	1	1	1	2									
17	Xavier Legette	4	2		2									
42	Rosendo Louis Jr.	1	2		2	1.0-1			1					
4	Tavien Feaster	4	1		1									
93	Joseph Anderson	1	1		1									
99	Jabari Ellis	2	1		1				1					
90	Rick Sandidge	4	1		1									
83	Chavis Dawkins	4	1		1									
13	Shi Smith	4	1		1									
47	Jordan Villafane	1	1		1	•			•		•			
12	Shilo Sanders	1	1		1									
31	Jamel Cook	1	1		1					-				
	OrTre Smith	3	-	1	1	·	·	•	-	•	•	•	-	•
18	Of the Similin													

19.0-86 10-64

5-134 11

14

4-0

3

Opponents..... 4 160 98

258

# CAROLINA FOOTBALL

		_ 0												
TOTAL TACKLES	UA-A	TOT	UNC	<b>CSU</b>	ALA	MIZZ	UK	UGA	UF	UT	VU	APP	TAMU	CU
Ernest Jones	16-15	31	4-8	0-1	6-3	6-3								
T.J. Brunson	16-13	29	3-6	3-1	1-3	9-3								
R.J. Roderick	14-9	23	4-5	1-1	5-3	4-0								
Israel Mukuamu	15-5	20	5-2	-	5-3	5-0								
Jamyest Williams	11-5	16	5-4	2-0	1-1	3-0								
J.T. Ibe	12-2	14	DNP	3-1	5-1	4-0								
Javon Kinlaw	7-6	13	1-3	1-0	3-1	2-2								
Aaron Sterling	6-6	12	1-3	1-0	1-1	3-2								
D.J. Wonnum	6-5	11	4-3	-	2-2	-								
Zacch Pickens	3-7	10	0-6	1-1	-	2-0								
Jammie Robinson	8-2	10	1-1	0-1	4-0	3-0								
Jaycee Horn	4-5	9	3-2	1-1	0-1	0-1								
Kobe Smith	4-5	9	0-4	-	1-1	3-0								
Kingsley Enagbare	8-1	9	0-1	1-0	1-0	6-0								
Sherrod Greene	6-2	8	1-1	1-0	1-0	3-1								
Damani Staley	6-1	7	-	2-1	-	4-0								
Cam Smith	4-2	6	DNP	4-2	DNP	DNP								
Spencer Eason-Riddle	2-2	4	-	2-2	-	-								
Daniel Fennell	2-2	4	0-1	1-0	0-1	1-0								
John Dixon	2-1	3	0-1	-	2-0	-								
Derek Boykins-Brooks	3-0	3	DNP	3-0	DNP	DNP								
Eldridge Thompson	3-0	3	DNP	3-0	-	-								
Tyreek Johnson	1-1	2	DNP	1-1	DNP	DNP								
Rosendo Louis Jr.	2-0	2	DNP	2-0	DNP	DNP								
Darius Rush	1-1	2	-	1-1	-	-								
Xavier Legette	2-0	2	1-0	-	-	1-0								
Jahmar Brown	1-1	2	0-1	1-0	-	DNP								
Joseph Anderson	1-0	1	DNP	1-0	DNP	DNP								
Chavis Dawkins	1-0	1	1-0	-	-	-								
Rick Sandidge	1-0	1	1-0	-	-	-								
Jabari Ellis	1-0	1	-	1-0	DNP	DNP								
OrTre Smith	0-1	1	DNP	-	0-1	-								
Shilo Sanders	1-0	1	DNP	1-0	DNP	DNP								
Jamel Cook	1-0	1	DNP	1-0	DNP	DNP								
Tavien Feaster	1-0	1	-	1-0	-									
Jordan Villafane	1-0	1	DNP	1-0	DNP	DNP								
Shi Smith	1-0	1	1-0	-	-	-								

# **2019 STATS/STARTS/CAPTAINS**

# CAROLINA FOOTBALL

		1st	Rushing	Passing	<b>Total Offense</b>	Punts	Fumbles	Penalties	KO Ret.	Punt Ret.	Int. Ret.	3rd	Time of
Team	Score	Downs	No-Yds-TD	C-A-I-Yds-TD	Play-Yds-TD	No-Avg	No-Lost	No-Yds	No-Yds	No-Yds	No-Yds	Dns	Poss
S. Carolina	20	15	31-128-1	16-30-2-142-1	61-270-2	5-43.2	0-0	9-75	3-100	3-66	0-0	3-12	26:07
N. Carolina	24	24	52-238-0	15-24-0-245-2	76-483-2	5-41.6	2-1	10-90	1-13	1-15	2-33	5-16	33:42
Chas. Souther	rn 10	14	24-72-0	26-46-3-195-1	70-267-1	6-43.3	0-0	2-14	2-25	0-0	1-1	6-17	33:56
S. Carolina	72	29	38-493-8	25-31-1-282-2	69-775-10	0-0.0	1-1	3-35	2-11	2-24	3-6	4-7	26:04
Alabama	47	25	25-76-1	31-39-0-495-5	64-571-6	1-14.0	0-0	11-92	0-0	1-18	1-0	6-12	32:37
S. Carolina	23	31	29-135-0	36-57-1-324-2	86-459-2	2-45.5	2-1	5-32	4-62	0-0	0-0	8-18	27:23
S. Carolina	14	11	24-16-1	19-41-1-255-1	65-271-2	8-53.4	2-2	6-63	0-0	0-0	1-21	3-16	22:10
Missouri	34	26	54-194-0	19-33-1-227-2	87-421-2	5-40.0	1-1	4-37	0-0	3-35	1-100	8-19	37:50
Kentucky													
S. Carolina													
S. Carolina													
Georgia													
Florida													
S. Carolina													
S. Carolina													
Tennessee													
Vanderbilt													
S. Carolina													
Appalachian S	St.												
S. Carolina													
S. Carolina													
Texas A&M													

# 2019 South Carolina Game-by-Game Starters

### Offense

						U	mense					
POS.	UNC	CSU	BAMA	MIZZOU	UK	UGA	FLORIDA	TENN	VANDY	APP ST	TAMU	CLEM
WR	Edwards	Edwards	Edwards	Edwards								
WR	S. Smith	S. Smith	S. Smith	S. Smith								
WR	Dawkins	Vann	Vann	Dawkins								
TE	Markway	Markway	Markway	Markway								
LT	Hutcherson	Hutcherson	Hutcherson	Hutcherson								
LG	Stanley	Rhodes	Rhodes	Rhodes								
C	Manos	Stanley	Stanley	Stanley								
RG	Douglas	Gwyn	Gwyn	Gwyn								
RT	Dy. Wonnun	n Dy. Wonnun	n Dy. Wonnum	Dy. Wonnum								
QB	Bentley	Hilinski	Hilinski	Hilinski								
TB	Dowdle	Dowdle	Dowdle	Dowdle								
						De	efense					
POS.	UNC	CSU	BAMA	MIZZOU	UK	UGA	FLORIDA	TENN	VANDY	APP ST	TAMU	CLEM
POS. DE	UNC Sterling	<b>CSU</b> Enagbare	<b>BAMA</b> Sterling	MIZZOU Sterling	UK	UGA	FLORIDA	TENN	VANDY	APP ST	TAMU	CLEM
					UK	UGA	FLORIDA	TENN	VANDY	APP ST	TAMU	CLEM
DE	Sterling	Enagbare	Sterling	Sterling	UK	UGA	FLORIDA	TENN	VANDY	APP ST	TAMU	CLEM
DE DT	Sterling J. Kinlaw K. Smith	Enagbare J. Kinlaw K. Smith	Sterling J. Kinlaw	Sterling J. Kinlaw K. Smith	UK	UGA	FLORIDA	TENN	VANDY	APP ST	TAMU	CLEM
DE DT DT	Sterling J. Kinlaw K. Smith	Enagbare J. Kinlaw K. Smith	Sterling J. Kinlaw K. Smith	Sterling J. Kinlaw K. Smith	UK	UGA	FLORIDA	TENN	VANDY	APP ST	TAMU	CLEM
DE DT DT DE	Sterling J. Kinlaw K. Smith DJ Wonnum	Enagbare J. Kinlaw K. Smith	Sterling J. Kinlaw K. Smith	Sterling J. Kinlaw K. Smith DJ Wonnum	UK	UGA	FLORIDA	TENN	VANDY	APP ST	TAMU	CLEM
DE DT DT DE LB	Sterling J. Kinlaw K. Smith DJ Wonnum	Enagbare J. Kinlaw K. Smith DJ Wonnum	Sterling J. Kinlaw K. Smith DJ Wonnum	Sterling J. Kinlaw K. Smith DJ Wonnum Greene	UK	UGA	FLORIDA	TENN	VANDY	APP ST	TAMU	CLEM
DE DT DT DE LB LB	Sterling J. Kinlaw K. Smith DJ Wonnum - Jones	Enagbare J. Kinlaw K. Smith DJ Wonnum - Jones	Sterling J. Kinlaw K. Smith DJ Wonnum - Jones	Sterling J. Kinlaw K. Smith DJ Wonnum Greene Jones	UK	UGA	FLORIDA	TENN	VANDY	APP ST	TAMU	CLEM
DE DT DT DE LB LB	Sterling J. Kinlaw K. Smith DJ Wonnum Jones Brunson	Enagbare J. Kinlaw K. Smith DJ Wonnum Jones Brunson	Sterling J. Kinlaw K. Smith DJ Wonnum Jones Brunson	Sterling J. Kinlaw K. Smith DJ Wonnum Greene Jones Brunson	UK	UGA	FLORIDA	TENN	VANDY	APP ST	TAMU	CLEM
DE DT DE LB LB LB CB	Sterling J. Kinlaw K. Smith DJ Wonnum Jones Brunson Horn	Enagbare J. Kinlaw K. Smith DJ Wonnum Jones Brunson Horn	Sterling J. Kinlaw K. Smith DJ Wonnum Jones Brunson Horn	Sterling J. Kinlaw K. Smith DJ Wonnum Greene Jones Brunson Horn	UK	UGA	FLORIDA	TENN	VANDY	APP ST	TAMU	CLEM

# 2019 South Carolina Game-by-Game Captains

UNC	CSU	BAMA	MIZZOU	UK	UGA	FLORIDA	TENN	VANDY	APP ST	TAMU	CLEM
Bentley	Dowdle	Horn	Brunson								
Kinlaw	Edwards	Jones	Dowdle								
Pollard	K. Smith	Markway	Edwards								
DJ Wonnur	n S. Smith	Stanley	J. Kinlaw								

NIK Robinson Roderick Roderick -

Clemson

S. Carolina

Individual Rushing (Att-Yds/TD)													
PLAYER	TOTAL	UNC	CSU	BAMA	MIZZOU	UK	UGA	FLA	TENN	VANDY	APP ST.	TAMU	CLEM
Rico Dowdle	41-268/3	11-62/0	10-87/2	12-102/0	8-17/1								
Tavien Feaster	35-183/1	13-72/1	6-64/0	10-33/0	6-14/0								
Kevin Harris	6-147/3	DNP	6-147/3	-	DNP								
Mon Denson	9-118/1	-	9-118/1	-	-								
Dakereon Joyne	r 10-49/1	-	4-53/1	-	6-(-4)/0								
Bryan Edwards	1-15/0	-	1-15/0	-	-								
Shi Smith	2-7/0	-	1-5/0	1-2/0	-								
Parker White	1-3/0	-	-	1-3/0	-								
TEAM	2-(-2)/0	1-(-1)/0	DNP	DNP	1-(-1)/0								
Jake Bentley	6-(-5)/0	6-(-5)/0	DNP	DNP	DNP								
Ryan Hilinski	9-(-11)/1	DNP	1-4/1	5-(-5)/0	3-(-10)/0								

Individual Passing (Cmp-Att-Int-Yds-TD)										
	BENTLEY	HILINSKI	JOYNER							
North Carolina	16-30-2-142-1	-	-							
Chas. Southern	DNP	24-30-1-282-2	1-1-0-0-0							
Alabama	DNP	36-57-1-324-2	-							
Missouri	DNP	13-30-1-166-1	6-11-0-89-0							
Kentucky										
Georgia										
Florida										

Florida Tennessee Vanderbilt Appalachian State Texas A&M

Clemson

Individual	Receiving	(Rec-Yds	/TD)
III GI VI GI GI GI		(1700 1010	/ - /

PLAYER	TOTAL	UNC	CSU	BAMA	MIZZOU	UK	UGA	FLA	TENN	VANDY	APP ST.	TAMU	CLEM
Bryan Edwards	21-311/3	1-7/0	5-112/2	9-79/0	6-113/1								
Shi Smith	16-190/1	5-55/0	2-13/0	6-90/1	3-32/0								
Kyle Markway	14-172/2	2-37/1	4-37/0	5-46/1	3-52/0								
Josh Vann	10-70/0	2-16/0	3-23/0	4-23/0	1-8/0								
Nick Muse	8-68/0	DNP	2-22/0	4-21/0	2-25/0								
Tavien Feaster	8-52/0	2-11/0	3-19/0	2-17/0	1-5/0								
Rico Dowdle	7-49/0	2-12/0	2-16/0	3-21/0	-								
OrTre Smith	4-42/0	DNP	2-28/0	2-14/0	-								
Chavis Dawkins	2-30/0	-	-	-	2-30/0								
Dakereon Joyne	r 4-29/0	2-4/0	1-12/0	1-13/0	-								
KeShawn Toney	1-0/0	DNP	1-0/0	DNP	DNP								
Ryan Hilinski	1-(-10)/0	DNP	-	-	1-(-10)/0								

# **Game-by-Game Leaders**

Opponent	Rushing	Passing	Receiving (No.)	Receiving (Yds.)	Tackles
North Carolina	Feaster 13-74/1	Bentley 16-30-2-142-1	S. Smith 5-55-0	S. Smith 5-55-0	Jones 4-8-12
Chas. Southern	Harris 6-147/3	Hilinski 24-30-1-282-2	Edwards 5-112-2	Edwards 5-112-2	C. Smith 4-2-6
Alabama	Dowdle 12-102/0	Hilinski 36-57-1-324-2	Edwards 9-79-0	S. Smith 6-90-1	Jones 6-3-9
Missouri	Dowdle 8-17/1	Hilinski 13-30-1-166-1	Edwards 6-113-1	Edwards 6-113-1	Brunson 9-3-12

Kentucky Georgia Florida

Tennessee Vanderbilt

Appalachian State Texas A&M

Clemson

South	Cal	rolii	าล		
NORTH CAROLINA	Qtr	Plays	Yards	ТОР	Result
White 32-yard field goal	1	9	58	3:30	FG
Feaster 34-yard run	1	7	75	2:49	TD
White 39-yard field goal	2	9	48	3:32	FG
Markway 22-yard pass from Bentley	3	6	36	2:33	TD
CHARLESTON SOUTHERN	Qtr	Plays	Yards	TOP	Result
Dowdle 3-yard run	1	9	70	3:31	TD
Hilinski 4-yard run	1	6	80	1:49	TD
Joyner 6-yard run	1	6	68	2:41	TD
Edwards 10-yard pass from Hilinski	2	8	61	2:28	TD
Edwards 60-yard pass from Hilinski	2	2	62	0:41	TD
White 47-yard field goal	2	6	15	1:36	FG
Dowdle 5-yard run	2	11	86	3:51	TD
Harris 1-yard run	3	9	55	2:55	TD
Denson 57-yard run	4	5	92	2:31	TD
Harris 45-yard run	4	4	70	2:24	TD
Harris 75-yard run	4	1	75	0:39	TD
ALABAMA	Qtr	Plays	Yards	TOP	Result
White 44-yard field goal	1	14	60	8:31	FG
S. Smith 31-yard pass from Hilinski	1	6	75	1:26	TD
White 28-yard field goal	3	11	71	3:34	FG
White 48-yard field goal	4	6	45	1:03	FG
Markway 11-yard pass from Hilinski	4	11	76	1:53	TD
MISSOURI	Qtr	Plays	Yards	TOP	Result
Dowdle 1-yard run	2	1	1	0:06	TD
Edwards 75-yard pass from Hilinski	3	1	75	0:11	TD

Opp	Opponents								
NORTH CAROLINA	Qtr	Plays	Yards	TOP	Result				
Ruggles 22-yard field goal	1	11	70	5:32	FG				
Ruggles 24-yard field goal	2	11	68	5:34	FG				
Ruggles 22-yard field goal	3	10	53	4:23	FG				
Brown 22-yard pass from Howell	4	7	98	2:20	TD				
Corrales 17-yard pass from Howell	4	7	95	3:17	TD				
CHARLESTON SOUTHERN	Qtr	Plays	Yards	TOP	Result				
Braddock 41-yard field goal	1	8	64	3:11	FG				
Williams 3-yard pass from Malmgren	4	12	75	6;39	TD				
ALABAMA	Qtr	Plays	Yards	TOP	Result				
Harris 24-yard pass from Tagovailoa	1	5	65	1:39	TD				
Ruggs 81-yard pass from Tagovailoa	1	4	96	1:55	TD				
Reichard 23-yard field goal	2	10	70	3:39	FG				
Harris 42-yard pass from Tagovailoa	2	7	65	4:12	TD				
Smith 42-yard pass from Tagovailoa	3	5	75	9;52	TD				
Reichard 21-yard field goal	3	13	30	6:35	FG				
Smith 11-yard pass from Tagovailoa	4	3	40	1:08	TD				
Jones 1-yard run	4	12	80	7;47	TD				
MISSOURI	Qtr	Plays	Yards	TOP	Result				
McCann 47-yard field goal	2	10	39	2:57	FG				
Okwuegbunam 3-yard pass from Bryan	2	7	56	2:41	TD				
Badie 21-yard pass from Bryant	3	10	75	3:59	TD				
McCann 25-yard field goal	4	14	68	7:12	FG				

# **Running Plays (10+ Yards)**

No.	Yds	Rusher	Opponent	Qtr	Play Result	Drive Result
1.	21	Dowdle	North Carolina	1	First Down	FG
2.	34	Feaster	North Carolina	1	TD	TD
3.	17	Dowdle	North Carolina	3	First Down	Punt
4.	10	Dowdle	Chas. Southern	1	First Down	TD
5.	12	Dowdle	Chas. Southern	1	First Down	TD
6.	35	Dowdle	Chas. Southern	1	First Down	TD
7.	41	Joyner	Chas. Southern	1	First Down	TD
8.	15	Edwards	Chas. Southern	2	First Down	TD
9.	13	Feaster	Chas. Southern	3	First Down	TD
10.	35	Feaster	Chas. Southern	3	First Down	INT
11.	26	Denson	Chas. Southern	3	First Down	TD
12.	57	Denson	Chas. Southern	4	TD	TD
13.	12	Harris	Chas. Southern	4	First Down	TD
14.	45	Harris	Chas. Southern	4	TD	TD
15.	75	Harris	Chas. Southern	4	TD	TD
16.	22	Dowdle	Alabama	3	First Down	FG
17.	12	Dowdle	Alabama	3	First Down	FG
18.	33	Dowdle	Alabama	3	First Down	FG
19.	11	Dowdle	Missouri	2	First Down	Punt

# Passing Plays (20+ Yards)

l	No.	Yds	Connection	Opponent	Qtr	<b>Play Result</b>	<b>Drive Result</b>
l	1.	26	Bentley-S. Smith	N. Carolina	2	First Down	FG
l	2.	22	Bentley-Markway	N. Carolina	3	TD	TD
l	3.	60	Hilinski-Edwards	Chas. South.	2	TD	TD
l	4.	24	Hilinski-Edwards	Chas. South.	2	First Down	TD
l	5.	27	Hilinski-Edwards	Alabama	1	First Down	TD
l	6.	31	Hilinski-S. Smith	Alabama	1	TD	TD
l	7.	20	Hilinski-S. Smith	Alabama	3	First Down	FG
l	8.	75	Hilinski-Edwards	Missouri	3	TD	TD
l	9.	21	Joyner-Dawkins	Missouri	4	First Down	Downs
١	10.	21	Joyner-Markway	Missouri	4	First Down	Downs

# **Kick Returns (30+ yards)**

No.	Yds Returner	Opponent	Qtr	<b>Drive Result</b>
60	S. Smith	North Carolina	3	TD

# INT/Fumble Returns (20+ yards)

No. YdsReturnerOpponentQtrPlayDrive Result1. 21WonnumMissouri2INTTD

## **Special Teams/Defensive Scores**

No. Yds Player Opponent Qtr Play

# **Punt Returns (20+ yards)**

Yds	Returner	Opponent	Qtr	<b>Drive Result</b>
24	Edwards	North Carolina	1	Missed FG
38	Edwards	North Carolina	4	INT
22	Vann	Charleston Southern	4	TD

# **Carolina Team Game Highs**

Rushes	38	vs Charleston Southern (Sep 07, 2019)
Yards Rushing	493	vs Charleston Southern (Sep 07, 2019)
Yards Per Rush	13.0	vs Charleston Southern (Sep 07, 2019)
TD Rushes	8	vs Charleston Southern (Sep 07, 2019)
Pass attempts	57	vs Alabama (Sep 14, 2019)
Pass completions	36	vs Alabama (Sep 14, 2019)
Yards Passing	324	vs Alabama (Sep 14, 2019)
Yards Per Pass	9.1	vs Charleston Southern (Sep 07, 2019)
TD Passes	2	vs Charleston Southern (Sep 07, 2019)
		vs Alabama (Sep 14, 2019)
Total Plays	86	vs Alabama (Sep 14, 2019)
Total Offense	775	vs Charleston Southern (Sep 07, 2019)
Yards Per Play	11.2	vs Charleston Southern (Sep 07, 2019)
Points	72	vs Charleston Southern (Sep 07, 2019)
Sacks By	3	vs North Carolina (Aug 31, 2019)
First Downs	31	vs Alabama (Sep 14, 2019)
Penalties	9	vs North Carolina (Aug 31, 2019)
Penalty Yards	75	vs North Carolina (Aug 31, 2019)
Turnovers	3	at Missouri (Sep 21, 2019)
Interceptions By	3	vs Charleston Southern (Sep 07, 2019)
Punts	8	at Missouri (Sep 21, 2019)
Punting Avg	53.4	at Missouri (Sep 21, 2019)
Long Punt	63	at Missouri (Sep 21, 2019)
Punts inside 20	3	at Missouri (Sep 21, 2019)
Long Punt Return	38	vs North Carolina (Aug 31, 2019)

## **Carolina Individual Game Highs**

Carolina		idividual Game Highs
Rushes	13	Tavien Feaster vs North Carolina (Aug 31, 2019)
Yards Rushing	147	Kevin Harris vs Charleston Southern (Sep 07, 2019)
TD Rushes	3	Kevin Harris vs Charleston Southern (Sep 07, 2019)
Long Rush	75	Kevin Harris vs Charleston Southern (Sep 07, 2019)
Pass attempts	57	Ryan Hilinski vs Alabama (Sep 14, 2019)
Pass completions	36	Ryan Hilinski vs Alabama (Sep 14, 2019)
Yards Passing	324	Ryan Hilinski vs Alabama (Sep 14, 2019)
TD Passes	2	Ryan Hilinski vs Charleston Southern (Sep 07, 2019)
		Ryan Hilinski vs Alabama (Sep 14, 2019)
Long Pass	75	Ryan Hilinski at Missouri (Sep 21, 2019)
Receptions	9	Bryan Edwards vs Alabama (Sep 14, 2019)
Yards Receiving	113	Bryan Edwards at Missouri (Sep 21, 2019)
TD Receptions	2	Bryan Edwards vs Charleston Southern (Sep 07, 2019)
Long Reception	75	Bryan Edwards at Missouri (Sep 21, 2019)
Field Goals	3	Parker White vs Alabama (Sep 14, 2019)
Long Field Goal	48	Parker White vs Alabama (Sep 14, 2019)
Punts	8	Joseph Charlton at Missouri (Sep 21, 2019)
Punting Avg	53.4	Joseph Charlton at Missouri (Sep 21, 2019)
Long Punt	63	Joseph Charlton at Missouri (Sep 21, 2019)
Punts inside 20	3	Joseph Charlton at Missouri (Sep 21, 2019)
Long Punt Return	38	Bryan Edwards vs North Carolina (Aug 31, 2019)
Long Kickoff Return	60	Shi Smith vs North Carolina (Aug 31, 2019)
Tackles	12	Ernest Jones vs North Carolina (Aug 31, 2019)
		T.J. Brunson at Missouri (Sep 21, 2019)
Sacks	1.0	Eight times
Tackles For Loss	3.0	D.J. Wonnum vs North Carolina (Aug 31, 2019)
Interceptions	1	R.J. Roderick vs Charleston Southern (Sep 07, 2019)
		John Dixon vs Charleston Southern (Sep 07, 2019)
		Israel Mukuamu vs Charleston Southern (Sep 07, 2019)
		D.J. Wonnum at Missouri (Sep 21, 2019)

# **Opponent Team Game Highs**

Rushes	54	at Missouri (Sep 21, 2019)
Yards Rushing	238	vs North Carolina (Aug 31, 2019)
Yards Per Rush	4.6	vs North Carolina (Aug 31, 2019)
TD Rushes	1	vs Alabama (Sep 14, 2019)
Pass attempts	46	vs Charleston Southern (Sep 07, 2019)
Pass completions	31	vs Alabama (Sep 14, 2019)
Yards Passing	495	vs Alabama (Sep 14, 2019)
Yards Per Pass	12.7	vs Alabama (Sep 14, 2019)
TD Passes	5	vs Alabama (Sep 14, 2019)
Total Plays	87	at Missouri (Sep 21, 2019)
Total Offense	571	vs Alabama (Sep 14, 2019)
Yards Per Play	8.9	vs Alabama (Sep 14, 2019)
Points	47	vs Alabama (Sep 14, 2019)
Sacks By	4	at Missouri (Sep 21, 2019)
First Downs	26	at Missouri (Sep 21, 2019)
Penalties	11	vs Alabama (Sep 14, 2019)
Penalty Yards	92	vs Alabama (Sep 14, 2019)
Turnovers	3	vs Charleston Southern (Sep 07, 2019)
Interceptions By	2	vs North Carolina (Aug 31, 2019)
Punts	6	vs Charleston Southern (Sep 07, 2019)
Punting Avg	43.3	vs Charleston Southern (Sep 07, 2019)
Long Punt	55	vs Charleston Southern (Sep 07, 2019)
Punts inside 20	4	at Missouri (Sep 21, 2019)
Long Punt Return	25	at Missouri (Sep 21, 2019)

# **Opponent Individual Game Highs**

Rushes 23		Larry Rountree, at Missouri (Sep 21, 2019)	
Yards Rushing	102	Javonte Williams vs North Carolina (Aug 31, 2019)	
TD Rushes	1	Mac Jones vs Alabama (Sep 14, 2019)	
Long Rush 44		Ronnie Harris vs Charleston Southern (Sep 07, 2019)	
Pass attempts	36	Tua Tagovailoa vs Alabama (Sep 14, 2019)	
Pass completions	28	Tua Tagovailoa vs Alabama (Sep 14, 2019)	
Yards Passing	444	Tua Tagovailoa vs Alabama (Sep 14, 2019)	
TD Passes	5	Tua Tagovailoa vs Alabama (Sep 14, 2019)	
Long Pass	81	Tua Tagovailoa vs Alabama (Sep 14, 2019)	
Receptions	8	DeVonta Smith vs Alabama (Sep 14, 2019)	
Yards Receiving	136	DeVonta Smith vs Alabama (Sep 14, 2019)	
TD Receptions 2		DeVonta Smith vs Alabama (Sep 14, 2019)	
		Najee Harris vs Alabama (Sep 14, 2019)	
Long Reception	81	Henry Ruggs III vs Alabama (Sep 14, 2019)	
Field Goals	3	Noah Ruggles vs North Carolina (Aug 31, 2019)	
Long Field Goal	47	Tucker McCann at Missouri (Sep 21, 2019)	
Punts	6	Kyle Reighard vs Charleston Southern (Sep 07, 2019)	
Punting Avg	43.3	Kyle Reighard vs Charleston Southern (Sep 07, 2019)	
Long Punt	55	Kyle Reighard vs Charleston Southern (Sep 07, 2019)	
Punts inside 20	4	Tucker McCann at Missouri (Sep 21, 2019)	
Long Punt Return	25	Richaud Floyd at Missouri (Sep 21, 2019)	
Long Kickoff Retu	rn 22	Geoffrey Wall vs Charleston Southern (Sep 07, 2019)	
Tackles	12	Chaz Surratt vs North Carolina (Aug 31, 2019)	
Sacks	2.0	Kobie Whiteside at Missouri (Sep 21, 2019)	
Tackles For Loss	2.0	Aaron Crawford vs North Carolina (Aug 31, 2019)	
		Anfernee Jennings, vs Alabama (Sep 14, 2019)	
		Kobie Whiteside at Missouri (Sep 21, 2019)	
Interceptions	2	Myles Wolfolk vs North Carolina (Aug 31, 2019)	

#### FOOTBALL CAROLINA

# **The Last Time** South Carolina...

SHUT OUT AN OPPONENT: 34-0, vs NC State (8/28/08)

WAS SHUT OUT:

28-0, vs. Virginia (12/29/18)

SCORED ON A SAFETY: vs UCF (9/26/15)

ALLOWED A SAFETY: at Mississippi State (10/15/11)

**FORCED 4+ TURNOVERS:** 5, vs. Michigan (1/1/18)

**FORCED 5+ TURNOVERS:** 5, vs. Michigan (1/1/18)

**FORCED 6+ TURNOVERS:** 6, vs. Clemson (11/30/13)

RETURNED A KICKOFF FOR A TD: Deebo Samuel, 90 yards at Ole Miss (11/3/18)

ALLOWED KICK RET. FOR A TD: Detrez Newsome, 93 yards vs. Western Carolina (11/19/16)

**ALLOWED 2 KICK RET. FOR TDs:** Darrius Sims at Vanderbilt, 91 and 100 vards (9/20/14)

RETURNED A PUNT FOR A TD: Ace Sanders, 63 yards vs. Michigan

ALLOWED A PUNT RET. FOR A TD: Lito Sheppard, Florida, 57 yards (11/11/00)

RETURNED AN INT FOR A TD: Sherrod Greene, Missouri, 12 yards (10/6/18)

ALLOWED AN INT FOR A TD: Ronnell Perkins, 100 yards, Missouri (9/21/19)

**RETURNED A FUMBLE FOR A TD:** Deebo Samuel, 0 yards, Akron (12/1/18)

ALLOWED FUMBLE RET. FOR A TD: Cale Garrett, Missouri, 0 yards (9/21/19)

HAD A DEFENSIVE PLAYER SCORE TWO TOUCHDOWNS IN A GAME: Melvin Ingram at Georgia, 68-yard fake

punt & 5-yard fumble recovery (9/10/11)

SCORED THREE DEFENSIVE TOUCHDOWNS IN A GAME: vs. Arkansas (10/7/17)

HAD A PLAYER RUSH, PASS AND RECEIVE A TD IN A GAME: Pharoh Cooper, vs. Tennessee (11/1/14)

RAN A FAKE PUNT FOR A TD: Melvin Ingram, 68 yards at Georgia (9/10/11)

HAD A PLAYER PASS FOR 300+ YDS 324, Ryan Hilinski, vs. Alabama

HAD A PLAYER PASS FOR 350+ YDS: | HAD A PLAYER CATCH 4+ TDs: 510, Jake Bentley, at Clemson (11/24/18)

HAD A PLAYER PASS FOR 400+ YDS: | HAD A PLAYER CATCH 5+ TDs: 510, Jake Bentley, at Clemson (11/24/18)

510, Jake Bentley, at Clemson (11/24/18) HAD A PLAYER PASS FOR 500+ YDS: 510, Jake Bentley, at Clemson (11/24/18)

HAD A PLAYER PASS FOR 450+ YDS:

HAD A PLAYER COMP. 30+ PASSES: 36, Ryan Hilinski, vs. Alabama (9/14/19)

HAD A PLAYER ATT. 40+ PASSES: 57, Ryan Hilinski, vs. Alabama (9/14/19)

HAD A PLAYER ATT. 50+ PASSES:

57, Ryan Hilinski, vs. Alabama (9/14/19) HAD A PLAYER RUSH FOR 150+ YDS: 226, Rico Dowdle, vs. Western Carolina

(11/19/16)HAD A PLAYER RUSH FOR 200+ YDS 226, Rico Dowdle, vs. Western Carolina

(11/19/16)

HAD A PLAYER RUSH FOR 250+ YDS: 278, Brandon Bennett, vs. East Tennessee State (10/5/91)

HAD TWO PLAYERS RUSH FOR 100+ YARDS:

Kevin Harris (147) and Mon Denson (118) vs. Charleston Southern (9/7/19)

HAD A PLAYER WITH 150+ YARDS **RECEIVING:** 

210, Deebo Samuel, at Clemson (11/24/18) HAD A PLAYER WITH 200+ YARDS

RECEIVING:

210, Deebo Samuel, at Clemson (11/24/18)

HAD TWO PLAYERS WITH 100 YARDS RECEIVING:

Deebo Samuel (210) and Shi Smith (109) at Clemson (11/24/18)

HAD TWO PLAYERS WITH 10+ **RECEPTIONS:** 

Bruce Ellington (10) and Mike Davis (10), at Missouri (10/26/13)

HAD A PLAYER WITH 500+ YARDS **TOTAL OFFENSE:** 

512, Steve Taneyhill vs. Mississippi State (10/14/95)

HAD A PLAYER RUSH AND PASS FOR 100 YARDS EACH:

Lorenzo Nuñez, vs. UCF, 123 rush, 184 pass (09/26/15)

**HAD A PLAYER SCORE 4+ TDs:** 5, Sidney Rice vs. FAU (9/23/06)

HAD A PLAYER PASS FOR 4 TDs: 4, Jake Bentley vs. Chattanooga (11/17/18)

HAD A PLAYER PASS FOR 5 TDs: 5, Jake Bentley, at Clemson (10/25/14)

HAD A PLAYER RUSH FOR 3 TDs: 3, Kevin Harris vs Charleston So. (9/7/19)

HAD A PLAYER CATCH 3+ TDs: 3, Deebo Samuel at Clemson (11/24/18)

5, Sidney Rice vs. Fla. Atlantic (9/23/06)

5, Sidney Rice vs. Fla. Atlantic (9/23/06)

HAD A PLAYER ACCOUNT FOR 4+ TDs: 4, 233, Pharoh Cooper, vs. Tennessee (11/1/14)

HAD A PLAYER KICK 4 FGs: 4, Elliott Fry vs. Vanderbilt (10/17/15)

HAD A PLAYER KICK 5+ FGs: 5, Spencer Lanning at Georgia (9/12/09)

HAD A PLAYER WITH 2 INTs: 2, T.J. Holloman vs. UCF (9/26/15)

HAD A PLAYER WITH 3 INTs: 3, Patrick Hinton vs. NC State (10/29/88)

**BLOCKED A FIELD GOAL ATT.:** Javon Kinlaw vs. N. Carolina (8/31/19)

RETURNED A BLOCKED FIELD GOAL ATTEMPT FOR A TD:

Captain Munnerlyn at Kentucky, 81 yards, (10/11/08)

Kingsley Enagbare vs. Chattanooga (11/17/18)

BLOCKED A PAT:

**BLOCKED A PUNT:** 

RETURNED AN EXTRA POINT FOR A DEFENSIVE PAT:

Victor Hampton at Florida (10/20/12)

Carlton Heard at Florida (11/15/14) RETURNED A BLOCKED PUNT

FOR A TD: Derek Watson vs Florida, 2 yds, (11/11/00)

BLOCKED A PUNT AND FIELD GOAL IN THE SAME GAME:

at Florida (11/15/14)

HAD A PUNT BLOCKED: vs. Missouri (10/6/18)

HAD A FIELD GOAL BLOCKED: vs. Michigan (1/1/13)

HAD A PAT BLOCKED: vs. Tennessee (10/27/18)

ALLOWED PAT TO BE RETURNED FOR 2 POINTS:

Denzil Ware, vs. Kentucky (9/12/15)

MISSED A PAT: vs. Kentucky (9/16/17)

FAILED A PAT ATTEMPT: vs. Tennessee (10/14/17)

MADE A 2-PT CONVERSION: Jake Bentley rush, Tennessee (10/27/18)

MADE A PAIR OF 2-PT

**CONVERSIONS:** vs. Texas A&M (10/13/18)

ATTEMPTED A 2-PT CONVERSION:

vs Tennessee (10/27/18)

RECOVERED OWN ONSIDE KICK:

at Auburn (10/25/14)

HAD LESS THAN 50 YDS RUSHING: 16, vs. Missouri (9/21/19)

HAD 300+ YARDS RUSHING:

493, vs. Charleston Southern (9/7/19)

HAD 600+ TOTAL NET YARDS: 775, vs Charleston Southern (9/7/19)

HAD A 50+ YARD RUN: 75, Kevin Harris vs. Charleston So. (9/7/19)

HAD A 50+ YARD RECEPTION: 75, Ryan Hilinski to Bryan Edwards, vs. Missouri (9/21/19)

# The Last an Opponent Had...

TEAM... LESS THAN 50 YARDS RUSHING:

26, vs UCF (9/26/15)

200+ YARDS RUSHING:

238, vs. North Carolina (8/31/19)

300+ YARDS RUSHING: 351, at Clemson (11/24/18)

LESS THAN 100 YARDS PASSING:

72, vs. Wofford (11/18/17)

400+ YARDS PASSING: 495, vs. Alabama (9/14/19)

LESS THAN 200 TOTAL NET YARDS:

183, at Florida (10/20/12)

500+ TOTAL NET YARDS: 571, vs. Alabama (9/14/19)

600+ TOTAL NET YARDS:

744, at Clemson (11/24/18)

INDIVIDUAL...

350+ YARDS PASSING: 444, Tua Tagovailoa, Alabama (9/14/19)

400+ YARDS PASSING: 444, Tua Tagovailoa, Alabama (9/14/19)

150+ YARDS RUSHING:

159, Jordan Scarlett, Florida (11/10/18) 200+ YARDS RUSHING:

246, Mark Ingram, at Alabama (10/17/09) 250+ YARDŠ RUSHING:

321, Darren McFadden, Arkansas (11/3/07)

300+ YARDS RUSHING:

321, Darren McFadden, Arkansas (11/3/07)

200+ YARDS RECEIVING:

217, Darvin Adams, Auburn (12/4/10) 50+ YARD RUN:

59, Damarea Crockett, Missouri (10/6/18) 50+ YARD RECEPTION:

81, Tagovailoa to Ruggs III, Alabama (9/14/19)

MADE 4+ FIELD GOALS:

4, Seth Small, Texas A&M (10/13/18) **RUSHED FOR 4+ TOUCHDOWNS:** 4, Chad Jasmin, Clemson (11/21/03)

PASSED FOR 4+ TOUCHDOWNS:

5, Tua Tagovailoa, Alabama (9/14/19)

TWO PLAYERS WITH... 100+ YARDS RUSHING: at Florida, Jordan Scarlett (159) and

Lamical Perine (107), (11/10/18) 100+ YARDS RECEIVING:

Alabama, DeVonta Smith (136) & Henry Ruggs III (122), (9/14/19)



# North Carolina 24 South Carolina 20



August 31, 2019 Bank of America Stadium Charlotte, N.C. 52,183



CHARLOTTE N.C. (AP) — True freshman quarterback Sam Howell threw for 245 yards and two touchdowns, Myles Wolfork had two late fourth quarter interceptions and North Carolina battled back to beat South Carolina 24-20 on Saturday in Mack Brown's return to the sideline following a five-year hiatus.

Howell capped second half drives of 98 and 95 yards with a 22-yard TD strike to Dyami Brown and a 17-yard scoring toss to Beau Corrales to give Brown his first win since 2013, when he coached at Texas.



Brown was holding back tears as he was interviewed leaving the field after singing the school fight song with fans and raising his hands to them in victory.

"I don't usually (do that) but I thought I should because they stayed, they were loud," Brown said. ... I wanted to tell them thank you."

Later, Brown danced in the Tar Heels locker room.

The Tar Heels' defense was strong in the second half, and Wolfork sealed the win by intercepting Jake Bentley twice on South Carolina's final three possessions helping North Carolina register its first win over a power-conference opponent in a season opener since topping Indiana in 1997, Brown's final season in his first stint at the school.

The Tar Heels were remarkably conservative on offense in crucial situations in the first half, not wanting to put Howell in difficult situations. North Carolina ran 12 plays inside the South Carolina 25-yard line in the first half and 11 were runs. The only pass attempt resulted in a sack.

But as the game progressed, the Tar Heels began to take the handcuffs off Howell and he responded with two big TD passes and no major mistakes.

"We were very conservative with Sam Howell around the goal line early," Brown said. "And we felt like at halftime, he's a quarterback. We have to turn him loose. And he played a tremendous second half."

North Carolina did most of its damage on the ground though, rushing for 238 yards on 52 carries. Javonte Williams led the way with 102 yards on 18 carries.

"They are patient in their runs and we cut back and over-pursued," said South Carolina coach Will Muschamp.

Clemson graduate transfer Tavien Feaster, who won two national championship rings with the Tigers and ran for 1,109 yards and 13 touchdowns over the past two seasons, ran for 72 yards and a touchdown for the Gamecocks.

Bentley was limited to 142 yards passing.

#### **GAME CHANGER**

North Carolina scored on drives of 98 and 95 yards in the fourth quarter to overcome a 20-9 deficit for a 24-20 victory. The Tar Heels scored on passes of 22 and 17 yards, part of Sam Howell's 245 passing yards.

### KEY STAT

483 – The Tar Heels gained 483 of total offense, compared to 280 for the Gamecocks. Javonte Williams had 102 rushing yards while Dazz Newsome had 74 yards receiving. North Carolina also has 33:42 time of possession.

South Carolina	10	3	7	0	20
North Carolina	3	3	3	15	24

SCORING SUMMARY

1st	11:30	SC	White 32-yard field goal (9-58-3:30)	3-0
1st	5:58	UNC	Ruggles 22-yard field goal (11-70-5:32)	3-3
1st	3:09	SC	Feaster 34-yard run (White kick) (7-75-2:49)	10-3
2nd	7:24	SC	White 39-yard field goal (9-48-3:32)	13-3
2nd	1:50	UNC	Ruggles 24-yard field goal (11-68-5:34)	13-6
3rd	7:55	UNC	Ruggles 22-yard field goal (10-53-4:23)	13-9
3rd	5:10	SC	Markway 22-yard pass from Bentley (White kick) (6-36-2:33)	20-9
4th	14:27	UNC	Brown 22-yard pass from Howell (Howell rush) (7-98-2:20)	20-17
4th	8:26	UNC	Corrales 17-yard pass from Howell (Ruggles kick) (7-95-3:17)	20-24

TEAM :	STATISTICS	
	SC	UNC
First Downs	15	24
Rushing	6	11
Passing	6	12
Penalty	3	1
Net Yards Rushing	128	238
Rushing Attempts	31	52
Net Yards Passing	142	245
CmpAttInt.	16-30-2	15-24-0
Total Offense Yards	270	483
Total Offense Plays	61	76
Fumbles: NoLost	0-0	2-1
Penalties: NoYards	9-75	10-90
Punts-Yards	5-216	5-208
Avg. Yards Per Punt	43.2	41.6
Punt Returns: NoYards	3-66	1-15
Kickoff Returns: NoYards	3-100	1-13
Interceptions: NoYards	0-0	2-33
Possession Time	26:07	33:42
Third Down Conversions	3-12	5-16
Fourth Down Conversions	0-0	1-2
Red Zone Scores-Chances	2-2	4-4
Sacks By: NoYards	3-24	3-19
PAT Kicks	2-2	1-1
Field Goals	2-3	3-4

### **INDIVIDUAL STATISTICS**

**RUSHING: SC:** Feaster 13-72; Dowdle 11-62; Team 1-(-1); Bentley 6-(-5). **UNC:** J. Williams 18-102; Carter 16-77; A. Williams 4-53; Groves 1-8; Howell 10-6; Team 3-(-8).

**PASSING: SC:** Bentley 16-30-2-142. **UNC**: Howell 15-24-0-245.

**RECEIVING: SC:** S. Smith 5-55; Markway 2-37; Vann 2-16; Dowdle 2-12; Feaster 2-11; Joyner 2-4; Edwards 1-7. **UNC**: Newsome 4-74; Brown 4-69; Groves 3-35; Green 1-25; Corrales 1-17; J. Williams 1-15; Carter 1-10.

PUNT RETURNS: SC: Edwards 3-66. UNC: Rene 1-15.

KICKOFF RETURNS: SC: S. Smith 3-100. UNC: Carter 1-13.

INTERCEPTION RETURNS: SC: None. UNC: Wolfolk 2-33.



# South Carolina 72 Charleston Southern 10



September 7, 2019 Williams-Brice Stadiun Columbia, S.C. 70,698



**COLUMBIA, S.C.** (AP) — South Carolina fans gave quarterback Ryan Hilinski even more love than a second string QB typically gets in his first start and the freshman with the inspiring backstory responded with a storybook debut.

Hilinski completed 24 of 30 passes for 282 yards and two touchdowns and ran for another score leading the Gamecocks (1-1) to a 72-10 win over Charleston Southern on Saturday.

The highly touted Hilinski earned the backup job in spring practice after enrolling early from high school and



was elevated to starter after senior Jake Bentley broke his foot in the last play of the opening loss to North Carolina. Bentley is out for at least several weeks.

While South Carolina was recruiting Hilinski, his older brother Tyler Hilinski killed himself while playing quarterback for Washington State. The school promised to do whatever it could to help his family and their Hilinski's Hope foundation in Tyler's honor to help make the mental health of college athletes as important as their physical health.

The crowd chanted "Let's go Ryan!" during his first two drives.

Hilinski's parents were in the stands and his mother, Kym, said during an in-game interview with the SEC Network that she caught herself cheering for Tyler as her younger son took the field for South Carolina.

"I stepped back and I said, 'Oh my god, I can't believe I just yelled that.' But I think they were both out there on the field today, right?" Kym Hilinski said in the TV interview. "It was Ryan and Tyler, and Tyler was his angel on the field. I hope he's with him for the rest of this season and the next few seasons."

The Gamecocks mostly kept it simple for Hilinski against the FCS Buccaneers (0-2) with plenty of screens, short passes and handoffs. Hilinski did hit Bryan Edwards in stride for a 60-yard touchdown pass and looked like a freshman in the third quarter when he was rushed and sailed a pass for his one interception.

But overall, it was a fine debut for the freshman. Things get exponentially harder next week with No. 2 Alabama coming to town for the Southeastern Conference opener.

Muschamp said dealing with the pain and struggle of what happened to his brother helps Ryan Hilinski deal with social media and the crucible of now being a starting quarterback in the SEC.

"It makes you grow up very quickly," Muschamp said. "It helps you handle criticism."

### GAME CHANGER

South Carolina accumulated a school-record 775 yards of total offense and scored 11 touchdowns in the rout of the Buccaneers. The Gamecocks scored 21 points in the first quarter and never looked back, as Carolina had two 100-yard rushers (Mon Denson and Kevin Harris) and a 100-yard receiver (Bryan Edwards).

#### **KEY STAT**

282 – Ryan Hilinski made his first start in a Gamecock uniform on Saturday, throwing for 282 yards on 24 completions in 30 attempts. Hilinski threw for a pair of touchdowns, including a 60-yard strike to Bryan Edwards.

Chas. Southern	3	0	0	7	10
South Carolina	21	23	7	21	72

**SCORING SUMMARY** 

1st	11:29	SC	Dowdle 3-yard run (White kick) (9-70-3:31)	7-0
1st	5:58	SC	Hilinski 4-yard run (White kick) (6-80-1:49)	14-0
1st	2:47	CSU	Braddock 41-yard field goal (8-64-3:11)	14-3
1st	0:06	SC	Joyner 6-yard run (White kick) (6-68-2:41)	21-3
2nd	12:13	SC	Edwards 10-yard pass from Hilinski (White kick) (8-61-2:28)	28-3
2nd	10:00	SC	Edwards 60-yard pass from Hilinski (White kick) (2-62-0:41)	35-3
2nd	6:47	SC	White 47-yard field goal (6-15-1:36)	38-3
2nd	0:34	SC	Dowdle 5-yard run (Tommie kick failed) (11-86-3:51)	44-3
3rd	11:00	SC	Harris 1-yard run (Tommie kick) (9-55-2:55)	51-3
4th	14:34	SC	Denson 57-yard run (Tommie kick) (5-92-2:31)	58-3
4th	9:49		Harris 45-yard run (Tommie kick) (4-70-2:24)	65-3
4th		CSU	Williams 3-yard pass from Malmgren (Braddock kick) (12-75-6:39)	
4th	2:35	SC	Harris 75-yaerd run (Tommie kick) (1-75-0:35)	72-10

TEAM STATISTICS						
	CSU	SC				
First Downs	14	29				
Rushing	4	15				
Passing	9	14				
Penalty	1	0				
Net Yards Rushing	72	493				
Rushing Attempts	24	38				
Net Yards Passing	195	282				
CmpAttInt.	26-46-3	25-31-1				
Total Offense Yards	267	775				
Total Offense Plays	70	69				
Fumbles: NoLost	0-0	1-1				
Penalties: NoYards	2-14	3-35				
Punts-Yards	6-260	0-0				
Avg. Yards Per Punt	43.3	0.0				
Punt Returns: NoYards	0-0	2-24				
Kickoff Returns: NoYards	2-25	2-11				
Interceptions: NoYards	1-1	3-6				
Possession Time	33:56	26:04				
Third Down Conversions	6-17	4-7				
Fourth Down Conversions	0-2	2-2				
Red Zone Scores-Chances	1-2	6-6				
Sacks By: NoYards	0-0	1-6				
PAT Kicks	1-1	9-10				
<u>Field Goals</u>	1-1	1-1				

### **INDIVIDUAL STATISTICS**

**RUSHING: CSU:** Harris 8-53; Earl 5-15; Chambers 4-5; Malmgren 1-1; Pohahau 1-1; Wilson 4-(-1); Team 1-(-2). **SC**: Harris 6-147; Denson 9-118; Dowdle 10-87; Feaster 6-64; Joyner 4-53; Edwards 1-15; S. Smith 1-5; Hilinski 1-4.

**PASSING: CSU:** Chambers 14-30-2-116; Malmgren 11-13-0-77; Reid 1-3-1-2. **SC**: Hilinski 24-30-1-282; Joyner 1-1-0-0.

**RECEIVING: CSU:** Wilson 4-31; Williams 3-45; Wall 3-19; Stephens 3-13; Harris 2-17; Jones 2-14; Reid 2-13; Chatmon 2-9; Ross 2-7; Brown 1-20; Caballero 1-5; Dunbar 1-2. **SC**: Edwards 5-112; Markway 4-37; Vann 3-23; Feaster 3-19; O. Smith 2-28; Muse 2-22; Dowdle 2-16; S. Smith 2-13; Joyner 1-12; Toney 1-0.

PUNT RETURNS: CSU: None. SC: Vann 2-24.

KICKOFF RETURNS: CSU: Wall 2-25. SC: Markway 2-11.

**INTERCEPTION RETURNS: CSU:** Montgomery 1-1. **SC**: Roderick 1-3; Dixon 1-3; Mukuamu 1-0.



# #2/2 Alabama 47 South Carolina 23



September 14, 2019 Williams-Brice Stadium Columbia, S.C. 81,954



**COLUMBIA, S.C.** (**AP**) — Alabama quarterback Tua Tagovailoa focused on what his team needs to work on instead of his career performance.

Tagovailoa threw for a career-best 444 yards - the third most in history for No. 2 Alabama - and tied his high with five TD passes in a 47-23 victory over South Carolina on Saturday.

But there was no gushing or celebrations for Tagovailoa, who seemed to channel his coach Nick Saban in a single-minded focus on what the Crimson Tide (3-0, 1-0 Southeastern Conference) must do to improve.



"When we start drives, we've got to finish them," he said. "We were able to move the ball really well, but we got stuck."

It seemed like Tagovailoa unstuck the Tide much of the game against South Carolina (1-2, 0-1).

He had TD throws of 24 yards to Najee Harris and 81 yards to Henry Ruggs III in the opening quarter. When the Gamecocks closed to 17-10, Tagovailoa hit Harris who finished a nifty run where he broke through one tackler, leaped over another and dragged a third over the goal line with him.

Tagovailoa finished 28 of 36. He surpassed his previous best of 387 yards set against Texas A&M last year. Tagovailoa matched his career high of five TDs on an 11-yard toss to DeVonta Smith in the final quarter.

The Crimson Tide finished with 76 yards rushing against 495 passing.

Saban reminded his players, about all who were in middle or elementary school in 2010, of the Tides' previous game here when the top-ranked Tide were soundly beaten 35-21.

And the Gamecocks tried anything they could to pull off another miracle, but little worked - especially with Tagovailoa in complete control.

Parker White's fake field goal run to the end zone was called back because of holding. Alabama snuffed out a fake punt to stop the Gamecocks well short of a first down. And when South Carolina drove to Alabama's 1 on the final play of the half, freshman Ryan Hilinski's pass to the back of the end zone was off target.

Tagovailoa's passing yards were the third most in school history. He bettered his previous mark of 387 yards against Texas A&M and tied his personal best for touchdowns set against Auburn, both of those coming in 2018.

Smith and Ruggs both surpassed 100 yards receiving. Smith had 136 yards on eight catches, including two TDs. Ruggs had six catches for 122 yards.

South Carolina coach Will Muschamp said his team's errors near the goal line - Hilinski threw high on one fourth-and-goal and threw an interception into the end zone - cost them the chance to keep things closer.

### **GAME CHANGER**

South Carolina cut the Alabama lead to 24-13 on a 28-yard Parker White field goal with 11:26 left in the third quarter but the Crimson Tide came back with a five-play, 75-yard drive that ended with a DeVonta Smith touchdown reception from Tua Tagovailoa, giving Alabama the 31-13 lead on its way to a 47-23 victory.

#### **KEY STAT**

819 – The two teams combined for 819 passing yards, 444 from Tagovailoa and 324 from Carolina freshman Ryan Hilinski. Hilinski was 36-for-57 with a pair of touchdowns in the game.

Alabama	14	10	10	13	47
South Carolina	10	0	3	10	23

**SCORING SUMMARY** 

1st	13:21	UA	Harris 24-yard pass from Tagovailoa (Reichard kick) (5-65-1:39)	0-7
1sr	8:31	SC	White 44-yard field goal (14-60-4:50)	3-7
1st	3:15	UA	Ruggs 81-yard pass from Tagovailoa (Reichard kick) (4-96-1:55)	3-14
1st	1:49	SC	S. Smith 31-yard pass from Hilinski (White kick) (6-75-1:26)	10-14
2nd	13:10	UA	Reichard 23-yard field goal (10-70-3:39)	10-17
2nd	7:40	UA	Harris 42-yard pass from Tagovailoa (Reichard kick) (7-65-4:12)	10-24
3rd	11:26	SC	White 28-yard field goal (11-71-3:34)	13-24
3rd	9:52	UA	Smith 42-yard pass from Tagovailoa (Reichard kick) (5-75-1:34)	13-31
3rd	0:52	UA	Reichard 21-yard field goal (13-50-6:35)	13-34
4th	14:49	SC	White 48-yard field goal (6-45-1:03)	16-34
4th	13:41		Smith 11-yard pass from Tagovailoa (Reichard kick failed) (3-40-1:08)	
4th	2:04		Jones 1-yard run (Reichard kick) (12-80-7:47)	16-47
4th	0:11	SC	Markway 11-yard pass from Hilinski (White kick) (11-76-1:53)	23-47

TEAM STATISTICS						
	ALA	SC				
First Downs	25	31				
Rushing	6	5				
Passing	18	22				
Penalty	1	4				
Net Yards Rushing	76	135				
Rushing Attempts	25	29				
Net Yards Passing	495	324				
CmpAttInt.	31-39-0	36-57-1				
Total Offense Yards	571	459				
Total Offense Plays	64	86				
Fumbles: NoLost	0-0	2-1				
Penalties: NoYards	11-92	5-32				
Punts-Yards	1-14	2-91				
Avg. Yards Per Punt	14.0	45.5				
Punt Returns: NoYards	1-18	0-0				
Kickoff Returns: NoYards	0-0	4-62				
Interceptions: NoYards	1-0	0-0				
Possession Time	32:37	27:23				
Third Down Conversions	6-12	8-18				
Fourth Down Conversions	2-2	2-4				
Red Zone Scores-Chances	4-5	2-3				
Sacks By: NoYards	3-16	2-12				
PAT Kicks	5-6	2-2				
Field Goals	2-3	3-3				

### INDIVIDUAL STATISTICS

**RUSHING: ALA:** Harris 7-36; Robinson Jr. 8-33; Robinson 4-12; Waddle 1-5; Bolden 1-2; Jones 1-1; Team 1-(-1); Tagovailoa 2-(-12). **SC**: Dowdle 12-102; Feaster 10-33; White 1-3; S. Smith 1-2; Hilinski 5-(-5).

**PASSING: ALA:** Tagovailoa 28-36-0-444. **SC**: Hilinski 36-57-1-324.

**RECEIVING:** ALA: Smith 8-136; Ruggs III 6-122; Jeudy 6-68; Harris 5-87; Robinson Jr. 2-37; Bolden 1-14; Tennison 1-12; Waddle 1-12; Forristall 1-7. **SC**: Edwards 9-79; S. Smith 6-90; Markway 5-46; Vann 4-23; Muse 4-21; Dowdle 3-21; Feaster 2-17; O. Smith 2-14; Joyner 1-13.

PUNT RETURNS: ALA: Waddle 1-18. SC: None.

KICKOFF RETURNS: ALA: None. SC: S. Smith 4-62.

INTERCEPTION RETURNS: ALA: McKinney 1-0. SC: None.



# Missouri 34 South Carolina 14




September 21, 2019 Memorial Stadium Columbia, Mo. 52,102



**COLUMBIA, MO. (AP)** — Missouri's defense scored the easy way and the hard way as the Tigers beat South Carolina 34-14 on Saturday.

Linebacker Cale Garrett recovered a fumble in the end zone for a touchdown and safety Ronnell Perkins returned an interception 100 yards for another score for the Tigers (3-1, 1-0 Southeastern Conference). South Carolina (1-3, 0-2 SEC) managed just 16 rushing yards and freshman quarterback Ryan Hilinski committed two costly turnovers.



Missouri quarterback Kelly Bryant

completed 19 of 33 passes for 227 yards and two touchdowns. He rushed 17 times for 77 yards.

The Tigers began the scoring in the first quarter with a bizarre play. Hilinski's pass was batted back to him by Missouri defensive end Chris Turner. Hilinski grabbed the ball and spiked it at his own 1-yard line. Although the officials initially ruled the second throw an incomple - and illegal - forward pass, Garrett scooped up the ball in the end zone. After a video review showed Hilinski's spike went backward, the original call was reversed, it was ruled a fumble and the Tigers were awarded a touchdown.

The Gamecocks got back into the game in the second quarter when D.J. Wonnum intercepted a Bryant pass in the flat and rumbled 21 yards to Missouri's 1-yard line. Rico Dowdle pounded in a touchdown run to cut South Carolina's deficit to 10-7. Missouri answered with Bryant's 3-yard touchdown pass to Albert Okwuegbunam, and the Tigers led 17-7 at halftime.

After throwing for only 3 yards in the first half, Hilinski threw a perimeter screen to wide receiver Bryan Edwards on the first play of the second half, and Edwards weaved 75 yards for a touchdown. Hilinski guided the Gamecocks down the field on the ensuing drive by converting two third-down passes and one fourth-down pass. But on third-and-goal from Missouri's 3-yard line, Hilinski threw it right to Missouri's Perkins in the end zone, and he returned it 100 yards to give the Tigers a 31-14 lead.

### **GAME CHANGER**

With the Gamecocks trailing 24-14 and the ball on the Missouri 3-yard line, Ryan Hilinski's pass was intercepted by Ronnell Perkins in the end zone and returned for a 100-yard touchdown, giving the Tigers the 31-14 lead.

### **KEY STAT**

2 – Missouri scored a pair of defensive touchdowns in the game, as Cale Garrett recovered a fumble in the end zone in the first quarter and Perkins returned an interception 100 yards in the third.

South Carolina	0	7	7	0	14
Missouri	7	10	14	3	34

#### SCORING SUMMARY 8:30 MU Garrett 0-yard fumble recovery (McCann kick) 0-72nd 13:22 MU McCann 47-yard field goal (10-39-2:57) 0-10 Dowdle 1-yard run (White kick) (1-1-0:06) 2nd 9:35 SC 7 - 104:06 MU Okwuegbunam 3-yard pass from Bryant (McCann kick) (7-56-2:41) 7-17 3rd 14.49 SC Edwards 75-yard pass from Hilinski (White kick) (1-75-0:11) 14-17 3rd 10:50 MU Badie 21-yard pass from Bryant (McCann kick) (10-75-3:59) 14-24 5:43 MU Perkins 100-yard interception return (McCann kick) 14-31 3rd 4th 9:17 MU McCann 25-yard field goal (14-68-7:12) 14-34

TEAM STATISTICS						
	SC	MU				
First Downs	11	26				
Rushing	1	11				
Passing	9	12				
Penalty	1	3				
Net Yards Rushing	16	194				
Rushing Attempts	24	54				
Net Yards Passing	255	227				
CmpAttInt.	19-41-1	19-33-1				
Total Offense Yards	271	421				
Total Offense Plays	65	87				
Fumbles: NoLost	2-2	1-1				
Penalties: NoYards	6-63	4-37				
Punts-Yards	8-427	5-200				
Avg. Yards Per Punt	53.4	40.0				
Punt Returns: NoYards	0-0	3-35				
Kickoff Returns: NoYards	0-0	0-0				
Interceptions: NoYards	1-21	1-100				
Possession Time	22:10	37:50				
Third Down Conversions	3-16	8-19				
Fourth Down Conversions	1-2	0-1				
Red Zone Scores-Chances	1-3	2-4				
Sacks By: NoYards	2-13	4-29				
PAT Kicks	2-2	4-4				
Field Goals	0-1	2-3				

### **INDIVIDUAL STATISTICS**

**RUSHING: SC:** Dowdle 8-17; Feaster 6-14; Team 1-(-1); Joyner 6-(-4); Hilinski 3-(-10). **MU**: Rountree 23-88; Bryant 17-77; Badie 11-18; Johnson 1-13; Team 2-(-2).

**PASSING: SC:** Hilinski 13-30-1-166; Joyner 6-11-0-89. **MU**: Bryant 19-33-1-227.

**RECEIVING: SC:** Edwards 6-113; Markway 3-52; S. Smith 3-32; Dawkins 2-30; Muse 2-25; Vann 1-8; Feaster 1-5; Hilinski 1-(-10). **MU**: Nance 4-60; Johnson 4-52; Parker 4-46; Badie 3-42; Okwuegbunam 3-19; Knox 1-8.

PUNT RETURNS: SC: None. MU: Floyd 3-35.

KICKOFF RETURNS: SC: None. MU: None.

**INTERCEPTION RETURNS: SC:** D.J. Wonnum 1-21. **MU**: Perkins 1-100.

### PLAYER NOTES - QB



# **JAKE** BENTLEY

QB | 6-4 | 220 SR 3L

Opelika, Ala. (Opelika HS)

- 2019 Manning Award Watch List
- 2019 Maxwell Award Watch List
- 2019 Davey O'Brien Award Watch List
- 2019 Johnny Unitas Golden Arm Award Watch List
- 2019 Harold White GPA Award Offense
- Two-time team captain (2017-18)

#### **QUICK HITS**

- Injured his foot in the 2019 season-opener vs. North Carolina (8/31) and had seasonending surgery
- Poised to finish among the all-time statistical leaders in program history, as he ranks second in completion percentage (62.5), third in pass completions (626) and passing touchdowns (55), fourth in passing yards (7,527), pass attempts (1,002), touchdowns responsible for (63) and fifth in total offense (7,670)
- $\bullet$  Owns a 19-14 career record as a starter, including a 10-7 mark in SEC games
- Needs one victory to become the sixth Gamecock all-time to win 20 games as starting
- As a junior in 2019, completed 240-of-388 passes (61.9 percent) for 3,171 yards with 27 touchdowns and 14 interceptions
- Ranked fourth in the SEC in passing yrads per game (264.2) and touchdown pasesses, fifth in total offense (270.8) and sixth in passing efficiency (146.3)
- Tossed three touchdowns against Akron (12/1/18), becoming the first Gamecock since 1995 to throw three or more touchdowns in three-straight games
- Set Carolina program records with 510 passing yards and five touchdowns at Clemson (11/24/18); completed 32-of-50 passes against the second-ranked Tigers
- His 510 passing yards were the most by an SEC quarterback in 2018, the eighth-most by an SEC quarterback ever in a single game, the second-most by an FBS quarterback in Week 13 and the most by any quarterback in the history of the Carolina-Clemson
- Became the fifth Gamecock passer in history to go over 6,000 yards passing at No. 19/21 Florida (11/10/18)
- Had his best career day in SEC action in win at Ole Miss (11/3/18), going 22-for-32 through the air for 363 yards and two touchdowns while also rushing for the gamewinning touchdown with 5:50 left in the 4th quarter
- Named the 2017-18 winner of the SEC Sportsmanship Award for the compassion he showed following the Gamecocks' dramatic win at Tennessee (10/14/17)

### **BENTLEY'S CAREER STATISTICS**

-Passing-	_					
Year	GP/GS	C-A-I	Pct.	Yds	TD	Lg
2016	7/7	125-190-4	65.8	1,420	9	47
2017	13/13	245-394-12	62.2	2,794	18	68
2018	12/12	240-388-14	61.9	3,171	27	89
2019	1/1	16-30-2	53.4	142	1	26
Total	33/33 (	526-1,002-32	62.5	7,527	55	89
-Rushing	<b>5</b> –					
Year	GP/GS	Rush	Yds	Avg	TD	Long
2016	7/7	50	-15	-0.3	0	16
2017	13/13	73	85	1.2	6	24
2018	12/12	65	78	1.2	2	22
2019	1/1	6	-5	-0.8	0	9
Total	33/33	194	143	<b>0.</b> 7	8	24
-Receivin	ıg–					
Year	GP/GS	Rec	Yds	Avg	TD	Long
2016	7/7	1	12	12.0	0	12
2017	13/13	0	0	-	0	-
2018	12/12	0	0	-	0	-
2019	1/1	0	0	-	0	-
Total	33/33	1	12	12.0	0	12

BENTLEY'S 2019 SEASON HIGHS	
Pass Attempts	16 • vs. UNC (8/31)
Pass Completions	30 • vs. UNC (8/31)
Passing Yards	142 • vs. UNC (8/31)
Passing Touchdowns	1 • vs. UNC (8/31)
Longest Pass	26 • vs. UNC (8/31)
Carries	6 • vs. UNC (8/31)
Yards Rushing	-5 • vs. UNC (8/31)
Long Rush	9 • vs. UNC (8/31)
Rushing Touchdowns	N/A

#### BENTLEY'S CAREER HIGHS

Pass Attempts	50 • at Clemson (11/24/18)
Pass Completions	32 • vs. USF (12/29/16)
	32 • at Clemson (11/24/18)
Passing Yards	510 • at Clemson (11/24/18)
Passing Touchdowns	5 • at Clemson (11/24/18)
Long Pass	89 • at Florida (11/10/18)
Carries	10 • vs. Tennessee (10/29/16)
	10 • vs. USF (12/29/16)
Yards Rushing	47 • vs. Vanderbilt (10/28/17)
Long Rush	24 • vs. Louisiana Tech (9/23/17)
Rushing Touchdowns	2 • vs. Vanderbilt (10/28/17)
	2 • Florida (11/11/17)
	2 • Wofford (11/18/17)
Receptions	<ul> <li>1 • vs. Western Carolina (11/19/16)</li> </ul>
Yards Receiving	12 • vs. Western Carolina (11/19/16)
Long Reception	12 • vs. Western Carolina (11/19/16)

#### RENTI EV'S 2019 GAME-RV-GAME STATISTICS

BENILET 3 20	BENTLET 3 2019 GAME-BT-GAME STATISTICS									
Opp. GS	Com-Att-Int	Pct.	Yds	TD	Long	Rush-Yds-TD				
vs. UNC (8/31) *	16-30-2	53.3	142	1	26	65-0				
vs. Char. So. (9/7)										
vs. Alabama (9/14)										
at Mizzou (9/21)										
vs. Kentucky (9/28)										
at Georgia (10/12)										
vs. Florida (10/19)										
at Tenn. (10/26)										
vs. Vanderbilt (11/2)										
vs. App. State (11/9)										
at Texas A&M (11/16)										
vs. Clemson (11/30)										

### BENTLEY IN THE CAROLINA RECORD BOOKS

### Single-Game

Category	No. (Game)	Rank
Attempts	50 (at Clemson, 11/24/18)	7th
	47 (vs. Georgia, 9/8/18)	10th
Completions	32 (vs. USF, 12/29/16)	4th
_	32 (at Clemson, 11/24/18)	4th
	30 (vs. Georgia, 9/8/18)	10th
Passing Yards	510 (at Clemson, 11/24/18)	School Record
-	390 (ve LISE 12/29/16)	8th

### Single-Season

Category	No. (Year)	Rank
Completion Pct.	65.8% (2016)	4th
	62.2% (2017)	10th
Completions	245 (2017)	4th
	240 (2018)	6th
Attempts	394 (2017)	4th
	388 (2018)	7th
Passing Yards	3,171 (2018)	3rd
	2,794 (2017)	7th
Passing TDs	27 (2018)	2nd
-	18 (2017)	8th

#### Career

Category	No.	Rank	Up Next
Completion Pct.	62.5%	2nd	1. Connor Shaw (2010-13) // 65.5%
Attempts	1,002	4th	3. Stephen Garcia (2008-11) // 1,021
Completions	626	3rd	2. Todd Ellis (1986-89) // 747
Passing Yards	7,527	4th	3. Stephen Garcia (2008-11) // 7,597
Passing TDs	55	3rd	2. Connor Shaw (2010-13) // 56



# DAKEREON JOYNER

QB | 6-3 | 216 | FR | RS

North Charleston, S.C. (Fort Dorchester HS)

#### **QUICK HITS**

- Hauled in career-long, 13-yard reception vs. No. 2/2 Alabama (9/14)
- Took snaps at receiver and quarterback in 72-10 win vs. Charleston Southern (9/7); scored the first touchdown of his career with a 6-yard run in the first quarter; had four carries for 53 yards including a career-long, 41-yard run
- Made 2019 season debut at wide receiver in the opener vs. UNC (8/31/19)
- Primarily worked with the scout team while taking a redshirt his first year on campus in 2018
- Made his Gamecock debut vs. Chattanooga (11/17/18)

### JOYNER'S CAREER STATISTICS

-Passing	; <del>-</del>					
Year	GP/GS	C-A-I	Pct.	Yds	TD	Lg
2018*	1/0	1-2-0	50.0	1	0	1
2019	3/0	1-1-0	100.0	0	0	0
Total	4/0	1-2-0	50.0	1	0	1
-Rushin	g-					
Year	GP/GS	Rush	Yds	Avg	TD	Long
2018*	1/0	3	24	8.0	0	11
2019	3/0	4	53	13.3	1	41
Total	4/0	7	77	11.0	1	41
-Receivi	ng–					
Year	GP/GS	Rec	Yds	Avg	TD	Long
2018*	1/0	0	0	-	0	-
2019	3/0	4	29	5.3	0	12
Total	4/0	3	16	5.3	0	12

### JOYNER'S 2019 SEASON HIGHS

\* - Granted a redshirt season

Receptions	2 • vs. UNC (8/31)
Yards Receiving	13 • vs. Alabama (9/14)
Long Reception	13 • vs. Alabama (9/14)
Carries	4 • vs. Char. So. (9/7)
Yards Rushing	53 • vs. Char. So. (9/7)
Long Rush	41 • vs. Char. So. (9/7)
Rushing Touchdowns	1 • vs. Char. So. (9/7)

#### JOYNER'S CAREER HIGHS

D. A	2 (11/17/10)
Pass Attempts	2 • vs. Chattanooga (11/17/18)
Pass Completions 1 • tw	ice, vs. Chattanooga (11/17/18) & vs. Char. So. (9/7/19)
Passing Yards	1 • vs. Chattanooga (11/17/18)
Long Pass	1 • vs. Chattanooga (11/17/18)
Carries	4 • vs. Char. So. (9/7/19)
Yards Rushing	53 • vs. Char. So. (9/7/19)
Long Rush	41 • vs. Char. So. (9/7/19)
Rushing Touchdowns	1 • vs. Char. So. (9/7/19)
Receptions	2 • vs. UNC (8/31/19)
Yards Receiving	13 • vs. Alabama (9/14)
Long Reception	13 • vs. Alabama (9/14)

### <u>JOYNER'S 2019 GAME-BY-GAME STATISTICS</u>

JOINER 3 ZOI	y GAIII	<i></i>	ITI'IL 3	17113	1103			
Opp. GS	Rush	Yds	Avg	TD	Rec	Yds	Avg	TD
vs. UNC (8/31)	-	-	-	-	2	4	2.0	0
vs. Char. So. (9/7)	4	53	13.2	1	1	12	12.0	0
vs. Alabama (9/14)	-	-	-	-	1	13	13.0	0
at Mizzou (9/21)								
vs. Kentucky (9/28)								
at Georgia (10/12)								
vs. Florida (10/19)								
at Tenn. (10/26)								
vs. Vanderbilt (11/2)								
vs. App. State (11/9)								
at Texas A&M (11/16)								
vs. Clemson (11/30)								



# RYAN HILINSKI

QB | 6-3 | 230 | FR | HS

Orange, Calif. (Orange Lutheran HS)

- SEC Freshman of the Week 9/16/19
- 2018 Army All-American
- 2018 Pro Football Hall of Fame World Bowl All-Star
- 2018 Sam B. Nicola Trophy winner (National High School Player of the Year)
- Elite 11 participant

#### **QUICK HITS**

2019

- Was 36-of-57 (63.2%) for 324 yards and two touchdowns vs. No. 2/2 Alabama (9/14); his 57 attempts were second most all-time in program history and his 36 completions were the third-most all-time at Carolina; named SEC Freshman of the Week
- Made Gamecock debut and first career start in a 72-10 win over Charleston Southern (9/7); was 24-for-30 for 282 yards with three touchdowns (two passing, one rushing); he became the sixth true freshman QB to start a game for Carolina since joining the SEC in 1992
- Highly-touted out of high school, ranked the No. 2 pro-style quarterback in the cournry and No. 64 overall player by 247Sports
- Ranked 66th on the ESPN 300 and No. 45 overall by Rivals.com
- Concluded high school career with 8,102 passing yards and 85 total touchdowns

#### **HILINSKI'S CAREER STATISTICS**

-Passin	g–						
Year	GP/GS	C-A-I	Pct.	Yds	TD	Lg	
2019	2/2	60-87-2	69.0	282	4	60T	
–Rushii	19–						
Year	GP/GS	Rush	Yds	Avg	TD	Long	

### HILINSKI'S 2019 SEASON HIGHS

2/2

Pass Attempts	57 • vs. Alabama (9/14)
Pass Completions	36 • vs. Alabama (9/14)
Passing Yards	324 • vs. Alabama (9/14)
Passing Touchdowns	2 • twice, last vs. Alabama (9/14)
Long Pass	60T • vs. Char. So. (9/7)
Carries	5 • vs. Alabama (9/14)
Yards Rushing	4 • vs. Char. So. (9/7)
Rushing Touchdowns	1 • vs. Char. So. (9/7)
Long Rush	4T • vs. Char. So. (9/7)

#### HILINSKI'S 2019 GAME-BY-GAME STATISTICS

III EII VOINI O E O	IO OANE DI	O'AI'IE	91771		2	
Opp. GS	Com-Att-Int	Pct.	Yds	TD	Long	Rush-Yds-TD
vs. UNC (8/31)		-	DNP-			
vs. Char. So. (9/7) *	24-30-1	80.0	282	2	60T	1-4-1
vs. Alabama (9/14) *	36-57-1	63.2	324	2	31T	25-0
at Mizzou (9/21)						
vs. Kentucky (9/28)						
at Georgia (10/12)						
vs. Florida (10/19)						
at Tenn. (10/26)						
vs. Vanderbilt (11/2)						
vs. App. State (11/9)						
at Texas A&M (11/16)						
vs. Clemson (11/30)						

### HILINSKI IN THE CAROLINA RECORD BOOKS

Single-Game			
Category	No. (Game)	Rank	
Attempts	57 (vs. Alabama, 9/14/19)	2nd	
Completions	36 (vs. Alabama, 9/14/19)	3rd	

4T



# MON DENSON

RB | 5-10 | 215 | **RSR** 

LaGrange, Ga. (LaGrange HS)

### 2016, 2017 and 2018 SEC Academic Honor Roll

### **QUICK HITS**

- Had nine carries for career-high 118 yards (13.1 avg) in 72-10 win vs. Charleston Southern (9/7); third career 100-yard game; had a career long rushing touchdown, a 57-yard scamper early in the fourth quarter; part of backfield that set school-record for rushing (493 yards)
- Saw action on special teams in 2019 season-opener vs. UNC (8/31)
- Ranked second on the squad with 432 rushing yards, averaging 5.0-yards per carry during the 2018 season
- Started at No. 2/2 Clemson (11/24/18) and paced the team with 17 carries for 62 yards
- Earned his first-career start at No. 19/21 Florida (11/10/18) and rushed 14 times for 49 yards
- $\bullet$  Recorded his first 100-yard rushing day at Ole Miss (11/3/18), carrying the ball 12 times for 102 yards, including a 69-yard run, the longest of his career, to set up Carolina's game-winning touchdown
- Tallied his second 100-yard game with a career-high 110 yards on 17 carries vs. Akron (12/1/18)

### **DENSON'S CAREER STATISTICS**

-Rushin	g-					
Year	GP/GS	Rush	Yds	Avg	TD	Long
2017	13/0	41	152	3.7	2	24
2018	9/2	86	432	5.0	2	69
2019	3/0	9	118	13.1	1	57T
Total	25/2	136	702	5.2	5	69
-Receivi	ng–					
–Receivi Year	ng– GP/GS	Rec	Yds	Avg	TD	Long
	U	Rec	Yds 4	<b>Avg</b> 4.0	<b>TD</b> 0	Long 4
Year	GP/GS	<b>Rec</b> 1 6				~
<b>Year</b> 2017	<b>GP/GS</b> 13/0	1	4	4.0	0	$\overset{\circ}{4}$

### **DENSON'S 2019 SEASON HIGHS**

Carries	9 • vs. Char. So. (9/7)
Yards Rushing	118 • vs. Char. So. (9/7)
Long Rush	57T • vs. Char. So. (9/7)
Rushing Touchdowns	1 • vs. Char. So. (9/7)
Receptions	
Receiving Yards	
Long Reception	

### **DENSON'S CAREER HIGHS**

Carries	1/ • vs. Akron (12/1/18)
	17 • at Clemson (11/24/18)
Yards Rushing	118 • vs. Char. So. (9/7/19)
Long Rush	69T • at Ole Miss (11/3/18)
Rushing Touchdowns	2 • vs. Florida (11/11/17)
Receptions	2 • vs. Virginia (12/29/18)
	2 • at Clemson (11/24/18)
Receiving Yards	35 • vs. Virginia (12/29/18)
Long Reception	23 • vs. Virginia (12/29/18)

DENSON'S 20	19 GAM	E-BY-0	GAME S	STATIS	TICS			
Opp. GS	Rush	Yds	Avg	TD	Rec	Yds	Avg	TD
vs. UNC (8/31)	-	-	-	-	-	-	-	
vs. Char. So. (9/7)	9	118	13.1	1	-	-	-	-
vs. Alabama (9/14)	-	-	-	-	-	-	-	-
at Mizzou (9/21)								
vs. Kentucky (9/28)								
at Georgia (10/12)								
vs. Florida (10/19)								
at Tenn. (10/26)								
vs. Vanderbilt (11/2)								
vs. App. State (11/9)								
at Texas A&M (11/16)								
vs. Clemson (11/30)								



# RICO DOWDLE

RB | 6-0 | 215 | SR |

Asheville, N.C. (A.C. Reynolds HS)

### • 2016 2nd Team Freshman All-SEC - Athlon Sports

### **QUICK HITS**

- Logged seventh 100-yard game of his career with 12 carries for 102 yards vs. No. 2/2 Alabama (9/14); added three catches for 21 yards
- Had 10 carries for 87 yards (8.7 avg) and a pair of touchdowns in 72-10 win vs. Charleston Southern (9/7); part of backfield that set school-record for rushing (493 yards)
- Started at running back in the 2019 season-opener vs. UNC (8/31), tallied 11 carries for 62 yards (5.6 avg) with a long run of 21 yards on the first series of the game
- Team's top rusher in 2018, running for 654 yards on 123 attempts (5.7 avg) with four touchdowns
- Heads into senior season 23rd on the all-time rushing yards list (1,669)
- Saw action in 12 games last season, making eight starts
- Had three 100-yard games, highlighted by a season-high 140 yards on the ground in the win vs. Tennessee (10/27/18), also ran for a score in the game
- Tallied 112 yards on 20 carries with a touchdown in a victory vs. Vanderbilt (9/22/18)
- Led the Gamecocks with 105 rushing yards on 15 carries vs. Coastal Carolina (9/1/18); his 105 yards ranked 12th in Carolina history in season-opening games
- Became the school's 44th, 1,000-yard career rusher during the 2017 season
- Missed the final five games of the 2017 regular season due to injury but returned for the Outback Bowl win vs. Michigan (1/1/18), where he carried the ball six times for 45 yards and added three receptions for 32 yards

### **DOWDLE'S CAREER STATISTICS**

-Rushin	g-						
Year	GP/GS	Rush	Yds	Avg	TD	Long	
2016	9/7	133	764	5.7	6	44	
2017	8/4	66	251	3.8	2	30	
2018	12/8	123	654	5.3	4	30	
2019	3/3	33	251	7.6	2	35	
Total	32/22	355	1,920	5.4	14	44	
-Receivi	ng–						
Year	GP/GS	Rec	Yds	Avg	TD	Long	
2016	9/7	15	55	3.7	1	19	
			77	3.7	1	1)	
2017	8/4	11	128	11.6	1	34	
2017 2018	8/4 12/8			<b>-</b> .,	1 1		
		11	128	11.6	-	34	

### **DOWDLE'S 2019 SEASON HIGHS**

Carries	12 • vs. Alabama (9/14)
Yards Rushing	102 • vs. Alabama (9/14)
Long Rush	35 • vs. Char. So. (9/7)
Rushing Touchdowns	2 • vs. Char. So. (9/7)
100-yard Rushing Games	1 • vs. Alabama (9/14)
Receptions	3 • vs. Alabama (9/14)
Yards Receiving	21 • vs. Alabama (9/14)
Long Reception	16 • vs. UNC (8/31)

### **DOWDLE'S CAREER HIGHS**

Carries	27 • vs. Tennessee (10/29/16)
	27 • vs. Missouri (11/5/16)
Yards Rushing	226 • vs. Western Carolina (11/19/16)
Long Rush	40 • Tennessee vs. (10/29/16)
Rushing Touchdowns	2 • vs. Char. So. (9/7/19)
	vs. Western Carolina (11/19/16)
100-yard Rushing Games	6 • most recent vs. Tennessee (10/27/18)
Receptions	4 • vs. Georgia (9/8/18)
Yards Receiving	51 • vs. NC State (9/2/18)
Long Reception	34 • vs. NC State (9/2/18)
Receiving Touchdowns	1 • 4 times, most recent vs. Coastal Carolina (9/1/18)

DOWDLE'S 20	<u> 119 GAN</u>	<u>1E-BY-</u>	<u>GAME</u>	SIAIIS	STICS			
Opp. GS	Rush	Yds	Avg	TD	Rec	Yds	Avg	TD
vs. UNC (8/31) *	11	62	5.6	0	2	12	6.0	0
vs. Char. So. (9/7) *	10	87	8.7	2	2	16	8.0	0
vs. Alabama (9/14) *	12	102	8.5	0	3	21	7.0	0
at Mizzou (9/21)								
vs. Kentucky (9/28)								
at Georgia (10/12)								
vs. Florida (10/19)								
at Tenn. (10/26)								
vs. Vanderbilt (11/2)								
vs. App. State (11/9)								
at Texas A&M (11/16)								
vs. Clemson (11/30)								

#### **DOWDLE IN THE CAROLINA RECORD BOOKS**

C 1	
Sinoi	e-Game

Category	No. (Game)	Rank
Rushing Yards	226 (vs. Western Carolina, 11/19/16)	6th

### Career

Category	No.	Rank	Up Next
Rushing Yards	1,920	18th	Bishop Strickland (1947-50) // 1,965
100-Yard Games	7	T-12th	Three players tied // 8



## **TAVIEN FEASTER**

RB | 6-0 | 221 | SR |

Spartanburg, S.C. (Spartanburg HS/Clemson)

#### **QUICK HITS**

- Rushed six times for 64 yards (10.7 avg) in 72-10 win vs. Charleston Southern (9/7); had a season-long, 35-yard run and was part of a backfield that broke the school rushing record (493 yards); also hauled in career-high three catches for 19 yards
- Made Gamecock debut in 2019 season-opener at UNC (8/31) and led the team with 13 carries for 72 yards; scored the team's first touchdown of the year in the first quarter after breaking several tackles and racing 34 yards to the end zone
- Graduate transfer from Clemson that enters his final year of eligibility with 1,330 rushing yards and 15 touchdowns on 222 carries (6.0 avg)
- Also had 23 receptions for 183 yards and one touchdown in 674 snaps over 41 career games played (11 starts) for the Tigers
- Finished his career at Clemson No. 2 in school history, averaging 6.0 yards per carry
- Was a key contributor on two National Championship teams (2016, 2018)
- Was one of the top-rated running backs nationally and the No. 1 player in the state coming out of high school in 2015
- Scored 78 touchdowns during prep career
- Was also a standout on the track in high school, winning state titles in the 100-meter and 200-meter dash

#### FEASTER'S CAREER STATISTICS

-Rushin	g-							
Year	GP/GS	Rush	Yds	Avg	TD	Long		
2016*	12/0	37	221	6.0	2	45		
2017*	14/11	107	669	6.3	7	89T		
2018*	15/0	78	440	5.6	6	70		
2019	3/0	29	169	5.8	1	35		
Total	44/11	251	1,499	6.0	16	89T		
-Receiving-								
-Receivi	ng-							
-Receivi Year	ng- GP/GS	Rec	Yds	Avg	TD	Long		
	U	Rec 0	<b>Yds</b> 0	<b>Avg</b> 0.0	<b>TD</b> 0	Long 0		
Year	GP/GS					•		
<b>Year</b> 2016*	<b>GP/GS</b> 12/0	0	0	0.0	0	ő		
<b>Year</b> 2016* 2017*	GP/GS 12/0 14/11	0 12	0 112	0.0 9.3	0 1	0 60		
Year 2016* 2017* 2018*	GP/GS 12/0 14/11 15/0	0 12	0 112 71	0.0 9.3 6.5	0 1 0	0 60 26		

#### FEASTER'S 2019 SEASON HIGHS

<u> </u>	
Carries	13 • vs. UNC (8/31)
Yards Rushing	72 • vs. UNC (8/31)
Long Rush	35 • vs. Char. So. (9/7)
Rushing Touchdowns	1 • vs. UNC (8/31)
100-yard Rushing Games	
Receptions	3 • vs. Char. So. (9/7)
Receiving Yards	19 • vs. Char. So. (9/7)
Long Reception	14 • vs. Char. So. (9/7)

#### FEASTER'S CAREER HIGHS

Carries	20 • vs. Boston College (9/23/17)
Yards Rushing	105 • at NC State (11/4/17)
Long Rush	89T • at NC State (11/4/17)
Rushing Touchdowns	2 • vs. Louisville (11/3/18)
100-yard Rushing Games	2 • most recent vs. Louisville (11/3/18)
Receptions	3 • vs. Char. So. (9/7/19)
Receiving Yards	63 • at Virginia Tech (9/30/17)
Long Reception	60T • at Virginia Tech (9/30/17)
Receiving Touchdowns	1 • at Virginia Tech (9/30/17)

FEASTER'S 2019 GAME-BY-GAME STATISTICS									
Opp. GS	Rush	Yds	Avg	TD	Rec	Yds	Avg	TD	
vs. UNC (8/31)	13	72	5.5	1	2	11	5.5	0	
vs. Char. So. (9/7)	6	64	10.7	0	3	19	6.0	0	
vs. Alabama (9/14)	10	33	3.3	0	2	17	8.5	0	
at Mizzou (9/21)									
vs. Kentucky (9/28)									
at Georgia (10/12)									
vs. Florida (10/19)									
at Tenn. (10/26)									
vs. Vanderbilt (11/2)	vs. Vanderbilt (11/2)								
vs. App. State (11/9)	vs. App. State (11/9)								
at Texas A&M (11/16)									
vs. Clemson (11/30)									



# RANDRECOUS 8 DAVIS

WR | 5-10 | 190 | RJR | 2L

Atlanta, Ga. (Benjamin E. Mays HS)

#### **QUICK HITS**

- Has not played in the first three games of the 2019 season due to an ankle injury
- Played the first six games of the 2018 season before being sidelined the rest of the
- Found the end zone for the first time as a Gamecock with a 27-yard touchdown reception from Michael Scarnecchia in season-opening win vs. Coastal (9/1/18)
- Broke out in the Outback Bowl win vs. Michigan (1/1/18), catching four passes after entering the game with just six career receptions in 12 appearances
- Has been hampered by injuries throughout his time at Carolina, missing the final nine games of the 2016 season and most of 2018 spring practice after undergoing sports hernia surgery

#### **DAVIS' CAREER STATISTICS**

-Receivi	ng–						
Year	GP/GS	Rec	Yds	Avg	TD	Long	
2016*	2/1	3	45	15.0	0	26	
2017	11/2	7	55	7.9	0	13	
2018	6/0	2	23	11.5	1	27	
2019							
Total	19/3	12	123	10.2	1	27	
-Rushin	g–						
Year	GP/GS	Rush	Yds	Avg	TD	Long	
2016*	2/1	1	7	7.0	0	7	
2017	11/2	2	6	3.0	0	5	
2018	6/0	0	0		0		
	0/0	U	Ü		•		
2019	0/0						_

<sup>\* -</sup> Granted a redshirt season

#### **DAVIS' 2019 SEASON HIGHS**

27.17.10 20.10 027.10 011.11.101.10
Receptions
Yards Receiving
Long Reception
Receiving Touchdowns

#### **DAVIS' CAREER HIGHS**

Receptions	4 • vs. Michigan (1/1/18)
Yards Receiving	32 • vs. East Carolina (9/17/16)
Long Reception	27T • Coastal Carolina (9/1/18)
Receiving Touchdowns	1 • Coastal Carolina (9/1/18)
Carries	1 • vs. East Carolina (9/17/16)
	1 • vs. Louisiana Tech (9/23/17)
	1 • vs. Clemson (11/25/17)
Yards Rushing	7 • vs. East Carolina (9/17/16)
Long Rush	7 • vs. East Carolina (9/17/16)

#### **DAVIS' 2019 GAME-BY-GAME STATISTICS**

Opp.	GS	Rec	Yds	Avg	TD	Rush	Yds	Avg	TD	
vs. UNC (8/31	1)			-I	ONP-					
vs. Char. So. (	9/7)			-I	ONP-					
vs. Alabama (S	0/14)			-I	ONP-					
at Mizzou (9/2	21)									
vs. Kentucky (	9/28)									
at Georgia (10	/12)									
vs. Florida (10	/19)									
at Tenn. (10/2	6)									
vs. Vanderbilt (	11/2)									
vs. App. State (	11/9)									
at Texas A&M (										
vs. Clemson (1	1/30)									
	•									



## CHAVIS DAWKINS

WR | 6-2 | 225 | SR | 3L

Duncan, S.C. (James F. Byrnes HS)

#### 2017, 2018 SEC Academic Honor Roll

#### **QUICK HITS**

- Started 2019 season-opener vs. UNC (8/31); did not record any stats
- Saw action in 11 of 13 games as a junior in 2018, making a pair of starts while finishing the season with seven receptions for 73 yards and a touchdown
- Key contributor on special teams
- Scored the first touchdown of his career hauling in a 33-yard score vs. Texas A&M (10/13/18)
- Earned starts against Texas A&M (10/1/16) and Clemson (11/26/16) as a freshman, catching a career-high five passes against the Aggies
- Reeled in a 34-yard catch to set up a touchdown in the 2016 Missouri victory (11/5/16), which was the longest play of the game

#### **DAWKINS' CAREER STATISTICS**

Year	GP/GS	Rec	Yds	Avg	TD	Long
2016	11/2	8	69	8.6	0	34
2017	13/0	2	18	9.0	0	9
2018	11/2	7	73	10.4	1	33
2019	3/1	0	0	0.0	0	-
Total	38/5	17	160	9.4	1	34

#### **DAWKINS' 2019 SEASON HIGHS**

Receptions	
Yards Receiving	
Long Reception	
Receiving Touchdowns	

#### **DAWKINS' CAREER HIGHS**

Receptions	5 • vs. Texas A&M (10/1/16)
Yards Receiving	34 • Missouri (11/5/16)
Long Reception	34 • Missouri (11/5/16)
Receiving Touchdowns	1 • vs. Texas A&M (10/13/18)

#### DAWKINS' 2019 GAME-BY-GAME STATISTICS

Opp.	GS	Rec	Yds	Avg	TD	Rush	Yds	Avg	TD
vs. UNC (8/31	*	0	0	0.0	0	0	0	0.0	0
vs. Char. So. (9	0/7)	-	-	-	-	-	-	-	-
vs. Alabama (9	/14)	-	-	-	-	-	-	-	
at Mizzou (9/2	1)								
vs. Kentucky (9	9/28)								
at Georgia (10	/12)								
vs. Florida (10	/19)								
at Tenn. (10/20	5)								
vs. Vanderbilt (	11/2)								
vs. App. State (1	11/9)								
at Texas A&M (1	1/16)								
vs. Clemson (11	1/30)								

### CAROLINA FOOTBALL



## BRYAN EDWARDS

WR | 6-3 | 215 | SR | 3L

Conway, S.C. (Conway HS)

- 2019 Biletnikoff watch List
- 2019 Preseason Second Team All-SEC by Coaches/Phil Steele
- 2019 Preseason Third Team All-SEC by Media
- 2018 Strength & Conditioning Award
- 2017 Steve Spurrier MVP Offense
- 2017 Harold White GPA Award Offense
- 2016 2nd Team Freshman All-America Athlon Sports
- 2016 1st Team Freshman All-SEC Athlon Sports

#### **QUICK HITS**

- Had career-high nine catches for 79 yards vs. No. 2/2 Alabama (9/14)
- Led the team with five catches for 119 yards in a 72-10 win vs. Charleston Southern (9/7); also matched a career-high with two touchdown catches including a 60-yard scoring reception in the second quarter
- Started 2019 season-opener vs. UNC (8/31) and had one reception for seven yards; had 3 punt returns for 66 yards (career high) including a career-long, 38-yard punt return deep into Tar Heel territory late in the game
- Three-year starter enters final year of career with with the tops of all career receiving charts at South Carolina in range
- Enters his final campaign ranked fifth in receptions (163), sixth in receiving yards (2,229) and tied for ninth in receiving touchdowns (16)
- Has a catch in every game he's played in (2nd longest consecutive games with a catch streak all-time) and has five career 100-yard games
- $\bullet$  Finished 2018 season as the Gamecocks' second-leading receiver with 55 receptions for 846 yards and seven touchdowns
- $\bullet$  Ranked sixth in the SEC with 65.1 receiving yards per game and 10th with 4.2 receptions per game in 2018
- Caught four passes for 109 yards and a touchdown in the win at Ole Miss (11/3/18), including a highlight-reel, one-handed grab for a career-long, 75-yard touchdown
- Had a career-long 32-yard punt return vs. No. 22/22 Texas A&M (10/13/18)
- $\bullet$  Led the Gamecocks with seven receptions for 73 yards, matching a career-best with two touchdowns in a victory vs. Missouri (10/6/18)
- Reeled in seven passes for 111 yards and a career-high two touchdowns vs. No. 3/3 Georgia (9/8/18); moved into Carolina's career top-10 receptions list in the game

#### **EDWARDS' CAREER STATISTICS**

-Receivi	ing-						
Year	GP/GS	Rec	Yds	Avg	TD	Long	
2016	12/12	44	590	13.4	4	42	
2017	13/13	64	793	12.4	5	41	
2018	13/12	55	846	15.4	7	75T	
2019	3/3	15	198	13.2	2	60T	
Total	41/40	<i>178</i>	2,427	13.6	18	75T	
-Rushin	g-						
Year	GP/GS	Rush	Yds	Avg	TD	Long	
2016	12/12	0	0	-	0	-	
2017	13/13	4	19	4.8	0	11	
2018	13/12	0	0	-	0	-	
2019	3/3	1	15	15.0	0	15	
Total	41/40	5	34	6.8	0	15	
-Punt R	eturns–						
Year	GP/GS	No.	Yds	Avg	TD	Long	
2016	12/12	0	0	-	0	_	
2017	13/13	0	0	-	0	-	
2018	13/12	12	95	7.9	0	32	
2019	1/0	3	66	22.0	0	38	
Total	41/40	15	161	<i>10.7</i>	0	32	

#### **EDWARDS' 2019 SEASON HIGHS**

	0.10
Receptions	9 • vs. Alabama (9/14)
Yards Receiving	112 • vs. Char. So. (9/7)
Long Reception	60T • vs. Char. So. (9/7)
Receiving Touchdowns	2 • vs. Char. So. (9/7)
100-yard Receiving Games	1 • vs. Char. So. (9/7)
Punt Return Yards	68 • vs. UNC (8/31)
Long Punt Return	38 • vs. UNC (8/31)
<b>EDWARDS' CAREER HIGHS</b>	
Receptions	9 • vs. Alabama (9/14/19)
Yards Receiving	122 • vs. Louisiana Tech (9/23/17)
Long Reception	75T • at Ole Miss (11/3/18)
Receiving Touchdowns	2 • vs. Char. So. (9/7/19)
	2 • vs. Missouri (10/6/18)
	2 • vs. Georgia (9/8/18)
100-yard Receiving Games	6 • most recent vs. Char. So. (9/7/19)
Carries	1 • 5 times, most recent vs. Char. So. (9/7/19)
Yards Rushing	15 • vs. Char. So. (9/7/19)
Punt Return Yards	68 • vs. UNC (8/31/19)
Long Punt Return	38 • vs. UNC (8/31/19)

#### **EDWARDS' 2019 GAME-BY-GAME STATISTICS**

		<b>.</b>		•,=	• .,				
Opp.	GS	Rec	Yds	Avg	TD	Rush	Yds	Avg	TD
vs. UNC (8/31)	*	1	7	7.0	0	-	-	-	-
vs. Char. So. (9/7)	*	5	112	22.4	2	1	15	15.0	0
vs. Alabama (9/14	) *	9	79	8.8	0	-	-	-	-
at Mizzou (9/21)									
vs. Kentucky (9/28	3)								
at Georgia (10/12	)								
vs. Florida (10/19	)								
at Tenn. (10/26)									
vs. Vanderbilt (11/2	2)								
vs. App. State (11/9	9)								
at Texas A&M (11/1									
vs. Clemson (11/30	))								

#### **EDWARDS IN THE CAROLINA RECORD BOOKS**

#### Single-Season

Category	No. (Year)	Rank	Up Next
Receptions	64 (2017)	8th	

### Career

Category	No.	Rank	Up Next
Receptions	178	3rd	2. Alshon Jeffery (2009-11) // 183
Receiving Yards	2,427	4th	3. Sterling Sharpe (1983-87) // 2,497
Receiving TDs	18	T-6th	T-3rd. Robert Brooks (1988-91),
			Jermale Kelly (1997-2000)
			& Kenny McKinley (2005-08) // 19
Consecutive Games			
With a Catch	41	2nd	1. Kenny McKinley (2005-08) // 43



## XAVIER 1', LEGETTE

WR | 6-0 | 205 | FR | HS

Mullins, S.C. (Mullins HS)

#### **QUICK HITS**

- Saw several snaps at receiver and on special teams in 2019 season-opener vs. UNC (8/31)
- Played quarterback his senior season at Mullins High School in 2018, rushing for 1,826 yards and 19 touchdowns, while passing for 887 yards and 13 touchdowns
- As a sophomore, caught 44 passes for 733 yards and eight touchdowns
- Also played baseball and basketball at Mullins

#### **LEGETTE'S CAREER STATISTICS**

n .	
-Receivi	ing-

Year	GP/GS	Rec	Yds	Avg	TD	Long
2019	3/0	0	0	0.0	0	0

#### **LEGETTE'S SEASON HIGHS**

Receptions	
Yards Receiving	
Long Reception	
Receiving Touchdowns	

#### **LEGETTE'S 2019 GAME-BY-GAME STATISTICS**

Орр.	GS	Rec	Yds	Avg	TD	Rush	Yds	Avg	TD
vs. UNC (8/31	1)	-	-	-	-	-	-	-	-
vs. Char. So. (	9/7)	-	-	-	-	-	-	-	-
vs. Alabama (9	0/14)	-	-	-	-	-	-	-	-
at Mizzou (9/2	21)								
vs. Kentucky (	9/28)								
at Georgia (10	/12)								
vs. Florida (10	/19)								
at Tenn. (10/2	6)								
vs. Vanderbilt (	11/2)								
vs. App. State (	11/9)								
at Texas A&M (1									
vs. Clemson (1	1/30)								



## ORTRE SMITH

WR | 6-4 | 220 | RSO | 1L

Mount Pleasant, S.C. (Wando HS)

#### **QUICK HITS**

- Hauled in two catches for 28 yards in season debut vs. Charleston Southern (9/7)
- Did not play in the 2019 season opener vs. UNC (8/31) due to an injury
- Was granted a medical redshirt in 2018 after playing in just two games before his season succumbed to a lingering knee injury that required surgery
- Contributed in a big way as a freshman, playing in all 13 games making 10 starts
- Hauled in 30 catches for 326 yards (10.9 avg) and three touchdowns
- Had at least three catches in eight of the final nine games during the 2017 season
- Tallied five catches for 60 yards, both career-highs, in win vs. Florida (11/11/17)
- Reeled in a career-long, 28-yard touchdown reception in victory over La. Tech (9/23/17)

#### O. SMITH'S CAREER STATISTICS

-Receiving-						
Year	GP/GS	Rec	Yds	Avg	TD	Long
2017	13/10	30	326	10.9	3	28T
2018*	2/0	3	25	8.3	0	11
2019	2/0	4	42	10.5	0	17

393

#### O. SMITH'S 2019 SEASON HIGHS

37

Receptions	2 • twice, last vs. Alabama (9/14)
Yards Receiving	28 • vs. Char. So. (9/7)
Long Reception	17 • vs. Char. So. (9/7)
Receiving Touchdowns	

10.6

287

#### O. SMITH'S CAREER HIGHS

Receptions	5 • vs. Florida (11/11/17)
Yards Receiving	60 • vs. Florida (11/11/17)
Long Reception	28T • vs. La. Tech (9/23/17)
Receiving Touchdowns	1 • 3 times, most recent at Texas A&M (9/30/17)

#### O. SMITH'S 2019 GAME-BY-GAME STATISTICS

Opp.	GS	Rec	Y ds	Avg	עו	Kush	Y ds	Avg	ID
vs. UNC (8/3	31)			-I	ONP-				
vs. Char. So.	(9/7)	2	28	14.0	0	_	-	-	-
vs. Alabama	(9/14)	2	14	7.0	0	_	_	-	
at Mizzou (9	/21)								
vs. Kentucky	(9/28)								
at Georgia (1	0/12)								
vs. Florida (1	0/19)								
at Tenn. (10/	26)								
vs. Vanderbilt	(11/2)								
vs. App. State	(11/9)								
at Texas A&M	(11/16)								
vs. Clemson (	11/30)								

**Total** 17/10 3 \* - Granted a redshirt season



## SHI SMITH

WR | 5-10 | 190 2L

Union, S.C. (Union County HS)

#### **QUICK HITS**

- Led team with 90 yards on six receptions vs. No. 2/2 Alabama (9/14); caught a season-long, 31-yard touchdown pass in traffic late in the first quarter
- Started 2019 season opener vs. UNC (8/31), leading team with five catches for 55 yards; had three kickoff returns for a career-high 100 yards; his 60-yard return in the third quarter helped setup a touchdown on the ensuing Gamecock drive
- Heads into junior campaign with 74 catches for 1,082 yards in 24 games played
- As a sophomore in 2018, hauled in 45 passes for 673 yards, good for a 15.0 avg, with four touchdowns in 12 games played (nine starts)
- $\bullet$  Had a career-high nine catches for 109 yards and a touchdown at No. 2/2 Clemson (11/24/18)
- Matched a career-long reception with a 53-yard touchdown catch vs. Chattanooga (11/17/18)
- Had the biggest game of his collegiate career in a win at Vanderbilt (9/22/18), with five catches for 119 yards and a touchdown
- Ranked 25th nationally amongst FBS freshmen in 2017 with three receiving TDs

### S. SMITH'S CAREER STATISTICS

-Receivi	ng–					
Year	GP/GS	Rec	Yds	Avg	TD	Long
2017	12/7	29	409	14.1	3	53T
2018	12/9	45	673	15.0	4	53T
2019	3/3	13	158	12.2	1	31T
Total	27/19	<i>87</i>	1,240	14.3	8	53T
-Kick R	eturns-					
Year	GP/GS	No.	Yds	Avg	TD	Long
Year 2017		<b>No.</b> 5	<b>Yds</b> 76	<b>Avg</b> 15.2	<b>TD</b> 0	Long 25
	GP/GS					U
2017	<b>GP/GS</b> 12/7		76	15.2	0	25

#### S. SMITH'S 2019 SEASON HIGHS

Receptions	6 • vs. Alabama (9/14)
Yards Receiving	90 • vs. Alabama (9/14)
Long Reception	31T • vs. Alabama (9/14)
Receiving Touchdowns	1 • vs. Alabama (9/14)
100-yard Receiving Games	
Kick Returns	4 • vs. Alabama (9/14)
Kick Return Yards	100 • vs. UNC (8/31)
Long Kick Return	60 • vs. UNC (8/31)

#### S. SMITH'S CAREER HIGHS

Receptions	9 • at Clemson (11/24/18)
Yards Receiving	119 • at Vanderbilt (9/22/18)
Long Reception	53T • vs. Michigan (1/1/18)
	53T • vs. Chattanooga (11/17/18)
Receiving Touchdowns	1 • 8x, last vs. Alabama (9/14/19)
100-yard Receiving Games	2 • last at Clemson (11/24/18)
Kick Returns	4 • vs. Alabama (9/14)
Kick Return Yards	100 • vs. UNC (8/31)
Long Kick Return	62 • vs. Virginia (12/29/18)

#### S. SMITH'S 2019 GAME-BY-GAME STATISTICS

Opp.	GS	Rec	Yds	Avg	TD	Rush	Yds	Avg	TD
vs. UNC (8/31)	*	5	55	11.0	0	-	-	-	-
vs. Char. So. (9/7)	*	2	13	6.5	0	1	5	5.0	0
vs. Alabama (9/14)	*	6	90	15.0	1	1	2	2.0	0
at Mizzou (9/21)									
vs. Kentucky (9/28)									
at Georgia (10/12)									
vs. Florida (10/19)									
at Tenn. (10/26)									
vs. Vanderbilt (11/2)									
vs. App. State (11/9)									
at Texas A&M (11/16	)								
vs. Clemson (11/30)									



# JOSH

WR | 5-10 | 185 SO

Tucker, Ga. (Tucker)

- 2019 Most Improved Player in the Spring Offense
- 2019 SEC Academic Honor Roll

- Matched a career-high with four catches vs. No. 2/2 Alabama (9/14)
- Tallied three catches for 23 yards in first start of the season, a 72-10 win vs. Charleston Southern (9/7); served as primary punt return man for the first time in his career
- Had two catches for 16 yards in 2019 season-opener vs. UNC (8/31)
- True freshman who played in all 13 games in 2018, making one start, catching 18 passes for 118 yards and a touchdown
- Played in the U.S. Army All-American Bowl as a high school senior

#### **VANN'S CAREER STATISTICS**

-Receiv	ing–						
Year	GP/GS	Rec	Yds	Avg	TD	Long	
2018	13/1	18	118	6.6	1	16	
2019	3/2	9	62	6.9	0	19	
Total	16/3	<i>27</i>	180	<b>6.</b> 7	1	19	
-Rushin	ıg–						
Year	GP/GS	Rush	Yds	Avg	TD	Long	
2018	13/1	1	5	5.0	0	5	
2019	3/2	-	-	-	-	-	
Total	16/3	1	5	5.0	0	5	
-Punt R	leturns-						
Year	GP/GS	No.	Yds	Avg	TD	Long	
2018	13/1	-	-	-	-	-	
2019	3/2	2	24	12.0	0	22	
Total	16/3	2	24	12.0	0	22	

#### VANN'S 2019 SEASON HIGHS

Receptions	4 • vs. Alabama (9/14)
Yards Receiving	23 • twice, last vs. Alabama (9/14)
Long Reception	19 • vs. Char. So. (9/7)
Punt Returns	2 • vs. Char. So. (9/7)
Punt Return Yards	24 • vs. Char. So. (9/7)
Long Punt Return	22 • vs. Char. So. (9/7)

#### VANN'S CAREER HIGHS

Receptions	4 • twice, last vs. Alabama (9/14/19)
Yards Receiving	29 • vs. Georgia (9/8/17)
Long Reception	19 • vs. Char. So. (9/7/19)
Receiving Touchdowns	1 • at Ole Miss (11/3/18)
Carries	1 • vs. Chattanooga (11/17/18)
Yards Rushing	5 • vs. Chattanooga (11/17/18)
Long Rush	5 • vs. Chattanooga (11/17/18)
Punt Returns	2 • vs. Char. So. (9/7/19)
Punt Return Yards	24 • vs. Char. So. (9/7/19)
Long Punt Return	22 • vs. Char. So. (9/7/19)

#### VANN'S 2019 GAME-BY-GAME STATISTICS

Орр.	GS	Rec	Yds	Avg	TD	Rush	Yds	Avg	TD
vs. UNC (8/31)		2	16	8.0	0	-	-		-
vs. Char. So. (9/7)	*	3	23	7.7	0	-	-	_	-
vs. Alabama (9/14	) *	4	23	5.8	0	_	-	-	-
at Mizzou (9/21)									
vs. Kentucky (9/28	3)								
at Georgia (10/12	)								
vs. Florida (10/19	)								
at Tenn. (10/26)									
vs. Vanderbilt (11/2	2)								
vs. App. State (11/9	)								
at Texas A&M (11/1	6)								
vs. Clemson (11/30	))								



## CHANDLER 31 FARRELL

TE | 6-3 | 295 | RJR | 1L

Summerville, S.C. (Summerville HS)

#### • 2017, 2018 SEC Academic Honor Roll

#### **QUICK HITS**

- $\bullet$  Saw first career, in-game snaps at tight end in 2019 season-opener vs. UNC (8/31)
- Has appeared in seven career games, mostly on special teams along the offensive line
- Made the position switch from offensive line to tight end early on in fall camp this season
- Former walk-on offensive lineman who was rewarded a scholarship prior to the start of the 2018 season
- Has already earned his undergraduate degree in exercise science and is now working towards his Master's
- Father, Kenny, played football at South Carolina lettering three times from 1990-92

#### **FARRELL'S CAREER STATISTICS**

Year	GP/GS	Rec	Yds	Avg	TD	Long
2016*	-	-	-	-	-	-
2017	2/0	-	-	-	-	-
2018	5/0	-	-	-	-	-
2019	3/0	-	-	_	-	-
Total	10/0	-	-	-	-	-

<sup>\* -</sup> Granted a redshirt season

#### FARRELL'S 2019 SEASON HIGHS

Receptions	
Yards Receiving	
Long Reception	
Receiving Touchdowns	

#### FARRELL'S CAREER HIGHS

PARKELL 3 CAREER HIGHS
Receptions
Yards Receiving
Long Reception
Receiving Touchdowns
9

#### FARRELL'S 2019 GAME-BY-GAME STATISTICS

Opp.	GS	Rec	Yds	Avg	TD	Rush	Yds	Avg	TD
vs. UNC (8/31	.)	-	-	-	-	-	-	-	
vs. Char. So. (9	9/7)	-	-	-	-	-	-	-	_
vs. Alabama (9	/14)	-	-	-	-	-	-	-	-
at Mizzou (9/2	21)								
vs. Kentucky (	9/28)								
at Georgia (10	/12)								
vs. Florida (10	/19)								
at Tenn. (10/2	6)								
vs. Vanderbilt (	11/2)								
vs. App. State (	11/9)								
at Texas A&M (1	11/16)								
vs. Clemson (1	1/30)								



## KYLE Markway

TE | 6-4 | 250 | RJR | 2L

St. Louis, Mo. (St. John Vianney HS)

- Mackey Tight End of the Week Honorable Mention 9/17/19
- 2019 Dr. Harris Pastides Outstanding Student-Athlete
- 2018 Strength & Conditioning Award
- 2015, 2016, 2017, 2018 SEC Fall Academic Honor Roll

#### **QUICK HITS**

- Logged new career highs for catches (5) and receiving yards (46) vs. No. 2/2 Alabama (9/14); reeled in his second touchdown of the season late in the fourth quarter
- Finished second on the team with four catches for 37 yards in 72-10 win vs. Charleston Southern (9/7); also had first two career kickoff returns for 11 yards
- Started and had two catches for 37 yards (both career highs) in 2019 season-opener vs. UNC (8/31), both coming on a scoring drive in the third quarter; made a diving 15-yard catch on third-and-long then hauled in a 22-yard touchdown over the middle three plays later
- Saw action in all 13 games last season, making one start while hauling in three passes for 53 yards (17.7 avg) and one score
- Caught his first-career touchdown, a 19-yarder, at Florida (11/10/18)
- Came up with the biggest offensive play late vs. Missouri (10/6/18), a 27-yard catchand-run to set up the game-winning field goal
- Made his first reception since 2015 with a seven-yard catch vs. No. 2/2 Georgia (9/8/18)
- Missed most of the 2016 and 2017 seasons due to injury
- Played in all 12 games as a freshman in 2015

#### MARKWAY'S CAREER STATISTICS

Year	GP/GS	Rec	Yds	Avg	TD	Long
2015	12/1	3	57	19.0	0	27
2016*	-	-	-	-	-	-
2017	2/0	0	0	-	0	-
2018	13/1	3	53	17.7	1	27
2019	3/3	11	120	10.9	2	22T
Total	30/5	17	230	13.5	3	<i>27</i>

<sup>\* -</sup> Granted a redshirt season

#### MARKWAY'S SEASON HIGHS

Receptions	5 • vs. Alabama (9/14)
Yards Receiving	46 • vs. Alabama (9/14)
Long Reception	22T • vs. UNC (8/31)
Receiving Touchdowns	1 • twice, last vs. Alabama (9/14)
Kickoff Returns	2 • vs. Char. So. (9/7)
Kickoff Return Yards	11 • vs. Char. So. (9/7)
Long Kickoff Return	6 • vs. Char. So. (9/7)

#### MARKWAY'S CAREER HIGHS

Receptions	5 • vs. Alabama (9/14/19)
Yards Receiving	46 • vs. Alabama (9/14/19)
Long Reception	27 • at Texas A&M (10/31/15)
	27 • vs. Missouri (10/6/18)
Receiving Touchdowns	1 • 3x, last vs. Alabama (9/14/19)
Kickoff Returns	2 • vs. Char. So. (9/7/19)
Kickoff Return Yards	11 • vs. Char. So. (9/7/19)
Long Kickoff Return	6 • vs. Char. So. (9/7/19)

#### MARKWAY'S 2019 GAME-BY-GAME STATISTICS

Opp. GS	Rec	Yds	Avg	TD	Rush	Yds	Avg	TD
vs. UNC (8/31) *	2	37	18.5	1	-	-	_	-
vs. Char. So. (9/7) *	4	37	9.3	0	-	-	-	-
vs. Alabama (9/14) *	5	46	9.2	1	-	-	-	-
at Mizzou (9/21)								
vs. Kentucky (9/28)								
at Georgia (10/12)								
vs. Florida (10/19)								
at Tenn. (10/26)								
vs. Vanderbilt (11/2)								
vs. App. State (11/9)								
at Texas A&M (11/16)								
vs. Clemson (11/30)								



## NICK MUSE

TE | 6-3 | 232 | JR | TR

Belmont, N.C. (South Point HS)

#### **QUICK HITS**

- Had four catches for 21 yards vs. No. 2/2 Alabama (9/14)
- Made his South Carolina debut, catching two passess for 22 yards in a 72-10 win vs. Charleston Southern (9/7)
- Played two seasons at William & Mary, appearing in 13 games (four starts) and recording 34 catches for 508 yards (14.9 avg) with a pair of touchdowns
- Was an All-CAA Third Team selection as a sophomore for the Tribe in 2018 after hauling in 30 catches for 453 yards and a touchdown
- Standout player on both sides of the ball at South Point High School where he played tight end and linebacker; also lettered in track and field, baseball and basketball
- Older brother, Tanner, is starting safety for Clemson

#### **MUSE'S CAREER STATISTICS**

Year	GP/GS	Rec	Yds	Avg	TD	Long
2017*	6/1	4	55	13.8	1	30
2018*	7/3	30	453	15.1	1	71
2019	2/0	6	43	7.2	_	12
Total	15/4	40	551	13.8	2	71

### MUSE'S 2019 SEASON HIGHS

\* - at William & Mary

Receptions	2 • vs. Char. So. (9/7)
Yards Receiving	22 • vs. Char. So. (9/7)
Long Reception	12 • vs. Char. So. (9/7)
Receiving Touchdowns	

#### **MUSE'S CAREER HIGHS**

Receptions	8 • vs. Maine (10/20/18)
Yards Receiving	107 • vs. Maine (10/20/18)
Long Reception	71 • at Virginia Tech (9/8/18)
Receiving Touchdowns	1 • vs. Towson (11/11/17) & vs. Maine (10/20/18)

#### MUSE'S 2019 GAME-BY-GAME STATISTICS

Орр.	GS	Rec	Yds	Avg	TD	Rush	Yds	Avg	TD	
vs. UNC (8/31	)	-DNP-								
vs. Char. So. (9	0/7)	2	22	11.0	0	-	-	_	_	
vs. Alabama (9	/14)	4	21	5.2	0	-	-	_	_	
at Mizzou (9/2	1)									
vs. Kentucky (9	0/28)									
at Georgia (10	/12)									
vs. Florida (10	/19)									
at Tenn. (10/26	6)									
vs. Vanderbilt (	11/2)									
vs. App. State (1	1/9)									
at Texas A&M (1	1/16)									
vs. Clemson (11	/30)									



## KESHAWN **Toney**

TE | 6-2 | 240 | FR | HS

Williston, S.C. (Williston-Elko HS)

#### **QUICK HITS**

- Enrolled early and was with the team for 2019 spring practice
- Played tight end and defensie end at Williston-Elko High School, catching 51 passes for 750 yards and nine touchdowns as a senior
- Finished prep career with 158 receptions for 2,321 yards and 20 touchdowns
- Was also a standout on the basketball court where he was a two-time all-state selection

#### **TONEY'S CAREER STATISTICS**

Year	GP/GS	Rec	Yds	Avg	TD	Long
2019	1/0	1	0	0.0	0	Ō

#### **TONEY'S 2019 SEASON HIGHS**

Receptions	1 • vs. Char. So. (9/7)
Yards Receiving	
Long Reception	
Receiving Touchdowns	

#### TONEY'S 2019 GAME-BY-GAME STATISTICS

Opp.	GS	Rec	Yds	Avg	TD	Rush	Yds	Avg	TD
vs. UNC (8/31	.)			-I	ONP-				
vs. Char. So. (	9/7)	1	0	0.0	0	-	-	-	-
vs. Alabama (9	/14)			-I	ONP-				
at Mizzou (9/2	21)								
vs. Kentucky (	9/28)								
at Georgia (10	/12)								
vs. Florida (10	/19)								
at Tenn. (10/2	6)								
vs. Vanderbilt (	11/2)								
vs. App. State (	11/9)								
at Texas A&M (	11/16)								
vs. Clemson (1	1/30)								



ERIC 71

OL | 6-4 | 315 | RSO | 1L

Charlotte, N.C. (Mallard Creek HS)

- 2019 Most Improved Player in the Spring Offense
- 2017, 2018 SEC Academic Honor Roll
- 2017 Offensive Scout Team Award

#### **QUICK HITS**

- Made first career start at right guard in 2019 season-opener vs. UNC (8/31)
- Saw action in 12 games, primarily on Carolina's kickoff return team
- Redshirted his initial collegiate season in 2017

#### **DOUGLAS' CAREER STATISTICS**

**GP/GS:** 2018: 12/0 | 2019: 1/1

**Total:** 13/1



## SADARIUS Hutcherson

OL | 6-4 | 320 | RJR | 2L

Huntingdon, Tenn. (Huntingdon HS)

- 2018 Joe Morrison Co-Offensive Player of the Spring
- 2018 Strength & Conditioning Award
- 2016 Co-Offensive Scout Team Award
- 2016 SEC Academic Honor Roll

#### **QUICK HITS**

- Started at left tackle vs. No. 2/2 Alabama (9/14) and blocked for 100-yard rusher Rico Dowdle (102); offense had 459 total yards (324 passing, 135 rushing) and picked up 31 first downs against the Crimson Tide
- Started at left tackle in 72-10 win vs. Charleston Southern (9/7); blocked for an offense that set school records for total yards (775) and rushing yards (493)
- Earned the starting nod at left tackle in the 2019 season-opener vs. UNC (8/31)
- Started at guard every game in 2018, making 11 starts at right guard and one start at left guard vs. Virginia (12/29/18) in the Belk Bowl
- Saw action in 10 games with four starts his redshirt freshman season in 2017
- • Made his collegiate debut vs. La. Tech (9/23/17) and started for the first time at Texas A&M (9/30/17)

#### **HUTCHERSON CAREER STATISTICS**

**GP/GS:** 2017: 10/4 | 2018: 13/13 | 2019: 3/3

**Total:** 26/20



# JOVAUGH 54 GWYN

OL | 6-2 | 305 | FR | RS

Charlotte, N.C. (Harding University HS)

• 2018 SEC Academic Honor Roll

#### **QUICK HITS**

- Started at right guard vs. No. 2/2 Alabama (9/14) and blocked for 100-yard rusher Rico Dowdle (102); offense had 459 total yards (324 passing, 135 rushing) and picked up 31 first downs against the Crimson Tide
- Earned first career start at right guard in a 72-10 win vs. Charleston Southern (9/7); blocked for an offense that set school records for total yards (775) and rushing yards (493)
- $\bullet$  Saw action on special teams in 2019 season-opener vs. UNC (8/31)
- Made his Carolina debut in 2018 season-opening win vs. Coastal Carolina (9/1/18); suffered a foot injury in the game that required surgey, forcing him to sit out most of the season take a redshirt year

#### **GWYN's CAREER STATISTICS**

GP/GS: 2018: 1/0\* | 2019: 3/2 \* - Granted a redshirt season **Total:** 4/2



## HANK **MANOS**

OL | 6-4 | 290 | FR | RS

Chapin, S.C. (Chapin HS)

- 2018 Scout Team Award Offense
- \* 2018 SEC Academic Honor Roll

#### **QUICK HITS**

- Started at center in 2019 season-opener vs. UNC (8/31)
- Played in two games first season on a campus in 2018 and took a redshirt year
- Started first career game at center in the Belk Bowl vs. Virginia (12/29/18)
- $\bullet$  Made his Gamecock debut in the win vs. Chattanooga (11/17/18)

#### MANOS' CAREER STATISTICS

GP/GS: 2018: 2/1\* | 2019: 2/1
\* - Granted a redshirt season

**Total:** 4/2



## JORDAN 76 RHODES

OL | 6-4 | 330 | RSO | SQ

Fairburn, Ga. (Creekside HS)

#### •2017, 2018 SEC Academic Honor Roll

#### **QUICK HITS**

- Started at left guard vs. No. 2/2 Alabama (9/14) and blocked for 100-yard rusher Rico Dowdle (102); offense had 459 total yards (324 passing, 135 rushing) and picked up 31 first downs against the Crimson Tide
- Earned first career start at left guard in a 72-10 win vs. Charleston Southern (9/7); blocked for an offense that set school records for total yards (775) and rushing yards (493)
- Made season debut on special teams in 2019 opener vs. UNC (8/31)
- Appeared in four games as redshirt freshman in 2018, making his Gamecock debut in the season-opener, a victory vs. Coastal Carolina (9/1/18)
- Did not play football until his junior year of high school; played basketball growing up

#### STANLEY'S CAREER STATISTICS

**GP/GS:** 2017: 0/0\* | 2018: 4/0 | 2019: 3/2

**Total:** 7/2

\* - Granted a redshirt season



## DYLAN WONNUM

OL | 6-5 | 310 | SO | 1L

Tucker, Ga. (Tucker HS)

- 2018 First Team Freshmen All-American (247Sports)
- 2018 Coaches SEC All-Freshman Team
- 2018 SEC Academic Honor Roll
- SEC Freshman of the Week 10/29/18

#### QUICK HITS

- Started at right tackle vs. No. 2/2 Alabama (9/14) and blocked for 100-yard rusher Rico Dowdle (102); offense had 459 total yards (324 passing, 135 rushing) and picked up 31 first downs against the Crimson Tide
- Started at right tackle in a 72-10 win vs. Charleston Southern (9/7); blocked for an offense that set school records for total yards (775) and rushing yards (493)
- Started at right tackle in the 2019 season-opener vs. UNC (8/31)
- True freshman who played in nine games with seven starts at right tackle in 2018
- Made his first-career start at right tackle in a win vs. Tennessee (10/27/18), becoming the second true freshman to start for the Gamecocks
- ullet Made his collegiate debut in the win over Coastal Carolina (9/1/18)
- Named an Under Armour All-American in high school
- Listed No. 117 on the ESPN300 list
- Younger brother of senior defensive standout D.J. Wonnum

#### D. WONNUM'S CAREER STATISTICS

GP/GS: 2018: 9/7 2019: 3/3

Total: 12/10



## DONELL STANLEY

OL | 6-3 | 322 | RSR | 3L

Floydale, S.C. (Latta HS)

- 2019 Joe Morrison Offensive Player of the Spring
- 2018 Dr. Harris Pastides Outstanding Student-Athlete
- 2014, 2015, 2018 SEC Fall Academic Honor Roll

#### **QUICK HITS**

- Granted a sixth-year of elgibility by the NCAA
- Has appeared in 41 games over career with 29 starts along the offensive line including 14 at center, 11 at left guard and four at right guard
- Started at center vs. No. 2/2 Alabama (9/14) and blocked for 100-yard rusher Rico Dowdle (102); offense had 459 total yards (324 passing, 135 rushing) and picked up 31 first downs against the Crimson Tide
- Moved back to center and started in a 72-10 win vs. Charleston Southern (9/7); blocked for an offense that set school records for total yards (775) and rushing yards (493)
- Started the 2019 season-opener vs. UNC (8/31) at left guard
- Started all 13 games in 2018, 12 at center and one at right guard vs. Virginia (12/29/18) in the Belk Bowl
- Started 12 games in 2017, nine at left guard and three at right guard
- Suffered a high-ankle sprain in the season-opener at Vanderbilt (9/1) in 2016 and missed the remainder of the season
- Played in all 12 games as a freshman in 2015, primarily on special teams
- Redshirted initial collegiate season in 2014
- $\bullet$  Graduated in December 2018 with a degree in sport and entertainment management

#### STANLEY'S CAREER STATISTICS

GP/GS: 2015: 12/0 | 2016: 1/1\* | 2017: 12/12 | 2018: 13/13 | 2019: 3/3 Total: 41/29

\* - Granted a redshirt season



### **52 KINGSLEY** ENAGBARE

| 6-4 | 260 SO

Atlanta, Ga. (Hapeville Charter Academy)

#### **QUICK HITS**

- Had one tackle and a quarterback hurry vs. No. 2/2 Alabama (9/14) and was part of a defense that held the Crimson Tide under 100 yards rushing for the first time since 2014
- Started at DE and one tackle for loss in 72-10 win vs. Charleston Southern (9/7)
- Saw action in 12 games as a freshman, collecting 20 tackles with 3.0 tackles for loss and a sack
- Posted career-highs for tackles (6) and tackles for loss (2.0) in a win vs. Akron (12/1/18); also had first career sack in the game
- Filled the stat sheet with two tackles, two pass breakups and a blocked PAT in a win vs. Chattanooga (11/17/18)
- Had his first-career tackle for loss in a win vs. Tennessee (10/27/18)
- Made two tackles in his Gamecock debut, a season-opening win vs. Coastal Carolina (9/1/18)
- Named the Class AA Defensive Player of the Year and first-team all-state while prepping at Hapeville Charter Academy in the Atlanta area
- Ranked as the 10th-best strong-side defensive end in the nation and the 29th-best player in the state of Georgia by 247's national composite rankings
- Rivals ranked him as the 36th-best player in Georgia and the 24th-best strong-side defensive end in the nation

#### **ENAGBARE'S CAREER STATISTICS**

Year	GP/GS	UT	AT	TT	TFL	QBS	INT	<b>PBU</b>	QBH	FF	FR	
2018	12/0	12	8	20	3.0-11	1.0-7	0	2	3	0	0	
2019	3/0	2	1	3	1.0-2	_	-	-	1	-	-	
Total	15/0	15	9	23	4.0-13	1.0-7	0	2	4	0	0	

#### ENAGBARE'S 2019 SEASON HIGHS

lackles	I • vs. Alabama (9/14)
	vs. Char. So. (9/7)
	vs. UNC (8/31)
Tackles for Loss	1 • vs. Char. So. (9/7)
Sacks	
QB Hurries	1 • vs. Alabama (9/14)
Pass Breakups	

#### **ENAGBARE'S CAREER HIGHS**

Tackles	6 • vs. Akron (12/1/18)
Tackles for Loss	2.0 • vs. Akron (12/1/18)
Sacks	1.0 • vs. Akron (12/1/18)
Quarterback Hurries	3 • vs. Akron (12/1/18)
Pass Breakups	2 • vs. Chattanooga (11/17/18)
Blocked PATs	1 • vs. Chattanooga (11/17/18)

#### ENAGBARE'S 2019 GAME-BY-GAME STATISTICS

Opp.	GS	UT	ΑT	TT	TFL	QBS	Misc.	
vs. UNC (8/31	)	0	1	1	-	-	-	
vs. Char. So. (9	)/7) *	1	0	1	1.0-2	_	-	
vs. Alabama (9	/14)	1	0	1	-	-	1 QBH	
at Mizzou (9/2	1)							
vs. Kentucky (9	0/28)							
at Georgia (10	(12)							
vs. Florida (10	/19)							
at Tenn. (10/20	6)							
vs. Vanderbilt (	11/2)							
vs. App. State (1	1/9)							
at Texas A&M (1	1/16)							
vs. Clemson (11	/30)							



## DANIEL FENNELL

DL | 6-2 | 246 **RSR** 3L

Loganville, Ga. (Grayson HS)

- 2019 SEC Leadership Council
- 2019 Dr. Harris Pastides Outstanding Student-Athlete
- 2017 Harold White GPA Award Defense
- 2015, 2016, 2017 and 2018 SEC Academic Honor Roll

- Recorded one tackle vs. No. 2/2 Alabama (9/14) and was part of a defense that held the Crimson Tide under 100 yards rushing for the first time since 2014
- Had one tackle for loss in a 72-10 win vs. Charleston Southern (9/7)
- Played in 11 games in 2018, making five starts and finishing the season with 29 tackles, 3.0 tackles for loss and a sack
- Started and made three tackles at No. 2/2 Clemson (11/24/18) before leaving the game with a torn ACL
- Earned his first start of the season in a win at Vanderbilt (9/22/18), tallying four tackles and 0.5 tackles for loss
- Saw his role gradually increase over the course of the 2017 season, culminating with a career day in the Outback Bowl win over Michigan (1/1/18); credited with a careerhigh seven tackles including 2.0 tackles for loss against the Wolverines
- Redshirted initial collegiate season in 2015

#### FENNELL'S CAREER STATISTICS

Year	GP/GS	UT	AT	TT	TFL	QBS	INT	$\mathbf{PBU}$	QBH	FF	FR
2016	6/0	1	0	1	0.0 - 0	0.0 - 0	0	0	0	0	0
2017	13/2	20	8	28	5.5-26	3.0-18	0	0	0	0	0
2018	11/5	19	10	29	3.0-9	1.0-8	0	1	1	0	0
2019	3/0	1	2	3	1.0-3	-	-	_	1	_	-
Total	33/7	41	20	61	9.5-38	4.0-26	0	1	2	0	0

#### FENNELL'S 2019 SEASON HIGHS

Tackles	1 • vs. Alabama (9/14)
	vs. Char. So. (9/7)
	vs. UNC (8/31)
Tackles for Loss	1 • vs. Char. So. (9/7)
Sacks	
QB Hurries	1 • vs. Char. So. (9/7)
Pass Breakups	

#### FENNELL'S CAREER HIGHS

Tackles	7 • vs. Michigan (1/1/18)
Tackles for Loss	2.0 • vs. Michigan (1/1/18)
Sacks	1.0 • 4 times, most recent vs. Georgia (9/8/18)
QB Hurries	1 • vs. Char. So. (9/7/19)
	vs. Texas A&M (10/13/18)
Pass Breakups	1 • at Ole Miss (11/3/18)

#### FENNELL'S 2019 GAME-BY-GAME STATISTICS

Opp.	GS	UT	AT	TT	TFL	QBS	Misc.	
vs. UNC (8/31)		0	1	1	-	-	-	
vs. Char. So. (9/	7)	1	0	1	1.0-3	-	1 QBH	
vs. Alabama (9/	14)	0	1	1	-	-	-	
at Mizzou (9/21	)							
vs. Kentucky (9/	28)							
at Georgia (10/1	2)							
vs. Florida (10/1	19)							
at Tenn. (10/26)								
vs. Vanderbilt (1)	1/2)							
vs. App. State (11	/9)							
at Texas A&M (11	/16)							
vs. Clemson (11/	30)							



## BRAD 19 Johnson

DL | 6-2 | 250 | JR | 2L

Pendleton, S.C. (Pendleton)

#### **QUICK HITS**

- Played in all 13 games as a junior in 2018, making two starts; credited with 29 tackles including 3.5 sacks and four quarterback hurries
- Started again in victory vs. Akron (12/1/18) where he tallied a career-high 1.5 sacks and his first career forced fumble
- Recorded his first-career start at No. 2/2 Clemson (11/24/18), where he recovered a fumble and set a career-high with four tackles
- Came up with his first-career sack in SEC play when he logged a stop for a five-yard loss vs. No. 22/22 Texas A&M (10/13/18)
- Saw action in the final 11 games of his freshman season in 2017
- Tallied his first career sack vs. Wofford (11/18/17)

#### JOHNSON'S CAREER STATISTICS

Year	GP/GS	UT	AT	TT	TFL	QBS	INT	$\mathbf{P}\mathbf{B}\mathbf{U}$	QBH	FF	FR
2017	11/0	4	1	5	1.0-12	1.0-12	0	0	2	0	0
2018	13/2	13	11	24	2.5-11	2.5-11	0	1	4	1	1
2019	2/0	-	-	-	_	-	_	_	-	-	-
Total	26/2	17	12	29	3.5-23	3.5-23	0	1	6	1	1

#### <u>JOHNSON'S 2019 SEASON HIGHS</u>

Tackles
Tackles for Loss
Sacks
QB Hurries
Fumble Recoveries

#### JOHNSON'S CAREER HIGHS

Tackles	4 • vs. Akron (12/1/18)
	at Clemson (11/24/18)
Tackles for Loss	1.5 • vs. Akron (12/1/18)
Sacks	1.5 • vs. Akron (12/1/18)
QB Hurries	2 • vs. Akron (12/1/18)
Forced Fumbles	1 • vs. Akron (12/1/18)
Fumble Recoveries	1 • Clemson, 2018

#### JOHNSON'S 2019 GAME-BY-GAME STATISTICS

Opp.	GS	UT	AT	TT	TFL	QBS	Misc.	
vs. UNC (8/31)		-	-	-	-	-	-	
vs. Char. So. (9/	(7)	-	-	-	-	-	-	
vs. Alabama (9/	14)							
at Mizzou (9/21	1)							
vs. Kentucky (9)	/28)							
at Georgia (10/	12)							
vs. Florida (10/	19)							
at Tenn. (10/26)	)							
vs. Vanderbilt (1	1/2)							
vs. App. State (1)	1/9)							
at Texas A&M (11								
vs. Clemson (11/	(30)							



## KINLAW VANDA

DL | 6-6 | 310 | SR | 2L

Charleston, S.C. (Goose Creek HS/Jones CC)

- 2019 Chuck Bednarik Award Wachlist
- 2019 Outland Trophy Watchlist
- 2019 Preseason First Team All-SEC by Phil Steele
- 2019 Preseason Second Team All-SEC by Coaches/Media
- 2018 Joe Morrison Most Valuable Player Defense

#### **QUICK HITS**

- Matched season-high with four tackles and a sack vs. No. 2/2 Alabama (9/14); was part of a defense that held the Crimson Tide under 100 yards rushing for the first time since 2014
- Logged his second sack of the season early in a 72-10 win vs. Charleston Southern (9/7)
- Had big game in 2019 season-opener vs. UNC (8/31) with four tackles, a sack, a fumble recovery and the third blocked FG of his career
- The Gamecocks' top interior defensive lineman, started all 12 games during the regular season in 2018; had 38 tackles including 10.0 tackles for loss, a team-high 4.5 sacks, five pass breakups and three quarterback hurries
- Had his best game of career in a win at Vanderbilt (9/22/18), finishing with five tackles, 2.0 sacks, 3.0 tackles for loss, a pair of forced fumbles and a pair of quarterback hurries; performance earned him a spot on the Pro Football Focus National Team of The Week (9/23/18) and the SEC Defensive Lineman of the Week (9/24/18)
- JUCO transfer that appeared in all 13 games his first season for the Gamecocks in 2017

#### J. KINLAW'S CAREER STATISTICS

Year	GP/GS	UT	ΑT	TT	TFL	QBS	INT	PBU	QBH	FF	FR	
2017	13/10	12	8	20	2.0-7	0.0 - 0	0	3	0	1	2	
2018	12/12	21	17	38	10.0-40	4.5-31	0	5	3	2	0	
2019	3/3	5	4	9	3.0-14	3.0-14	-	-	1	-	1	
Total	28/25	38	29	67	15.0-61	8.5-45	0	8	4	3	3	

#### J. KINLAW'S 2019 SEASON HIGHS

<u> Alabama (9/14)</u>
Alabama (9/14)
Alabama (9/14)
vs. UNC (8/31)
vs. UNC (8/31)
vs. UNC (8/31)

#### J. KINLAW'S CAREER HIGHS

Tackles	5 • 4 times, most recent at Ole Miss (11/3/18)
Tackles for Loss	3.0 • at Vanderbilt (9/22/18)
Sacks	2.0 • at Vanderbilt (9/22/18)
QB Hurries	2 • at Vanderbilt (9/22/18)
Pass Breakups	2 • at Missouri (9/9/17)
Forced Fumbles	2 • at Vanderbilt (9/22/18)
Fumble Recoveries	1 • vs. UNC (8/31/19)
	1 • at Georgia (11/4/17)
	1 • vs. Michigan (1/1/18)
Blocked Field Goals	1 • vs. UNC (8/31/19)
	1 • at Missouri (9/9/17)
	1 • vs. Chattanooga (11/17/18)

#### J. KINLAW'S 2019 GAME-BY-GAME STATISTICS

Opp. GS	UT	ΑT	TT	TFL	QBS	Misc.
vs. UNC (8/31) *	1	3	4	1.0-4	1.0-4	1 QBH, 1 BL, 1 FR
vs. Char. So. (9/7) *	1	0	1	1.0-6	1.0-6	-
vs. Alabama (9/14) *	3	1	4	1.0-4	1.0-4	-
at Mizzou (9/21)						
vs. Kentucky (9/28)						
at Georgia (10/12)						
vs. Florida (10/19)						
at Tenn. (10/26)						
vs. Vanderbilt (11/2)						
vs. App. State (11/9)						
at Texas A&M (11/16)						
vs. Clemson (11/30)						



## ZACCH PICKENS

L | 6-3 | 300 | FR | HS

Anderson, S.C. (T.L. Hanna HS)

- 2019 FWAA Freshman All-America Watch List
- 2018 Under Armour All-American
- 2018 Shrine Bowl of the Carolinas Defensive MVP
- 2018 South Carolina Gatorade Football Athlete of the Year
- 2018 South Carolina Mr. Football

#### **QUICK HITS**

- Had two tackles and a QB hurry in 72-10 win vs. Charleston Southern (9/7)
- $\bullet$  Made Gamecock debut in season-opener vs. UNC (8/31), saw significant action and finished second amongst defensive linemen on the team with six tackles
- Highly-touted true freshman that is expected to make an immediate impact; enrolled early and was with the team for 2019 spring practice
- Played on both sides of the ball at T.L. Hanna High School (Anderson, S.C.)
- Led the Yellow Jackets to South Carolina 5A state championship game as a senior in 2018, logging 87 tackles including 15.0 tackles for loss and 6.0 sacks in his final season of prep ball; had an interception return for a touchdown in the championship game
- Offensively as a senior, rushed 104 times for 889 yards, an average of 8.5 yards per carry, with a pair of 100-yard rushing games
- Rated as the top player in the Palmetto state, the No. 1-ranked defensive tackle in the country and No. 8 overall player by 247Sports
- Slotted No. 9 overall in the nation by Rivals and was ranked 20th on the ESPN300

#### **PICKENS' CAREER STATISTICS**

 Year
 GP/GS
 UT
 AT
 TT
 TFL
 QBS
 INT
 PBU
 QBH
 FF
 FR

 2019
 3/0
 1
 7
 8
 1

#### PICKENS' 2019 SEASON HIGHS

Tackles	6 • vs. UNC (8/31)
Tackles for Loss	
Sacks	
QB Hurries	1 • vs. Char. So. (9/7)

#### PICKENS' GAME-BY-GAME STATISTICS

Opp. GS	UI	AI	11	IFL	QBS	Misc.	
vs. UNC (8/31)	0	6	6	-	-	-	
vs. Char. So. (9/7)	1	1	2	-	-	1 QBH	
vs. Alabama (9/14)	_	-	_	-	-	-	
at Mizzou (9/21)							
vs. Kentucky (9/28)							
at Georgia (10/12)							
vs. Florida (10/19)							
at Tenn. (10/26)							
vs. Vanderbilt (11/2)							
vs. App. State (11/9)							
at Texas A&M (11/16)							
vs. Clemson (11/30)							



26

## RICK **Sandidge**

DL | 6-5 | 300 | SO | 1L

Concord, N.C. (Concord HS)

- 2019 Most Improved Player in the Spring Defense
- 2018 SEC Academic Honor Roll

#### QUICK HITS

- Played in all 13 games his first season for the Gamecocks in 2018, notching 19 tackles, 2.5 tackles for loss and a half-sack
- $\bullet$  Was in on a career-best seven tackles, including 1.0 for loss, at No. 2/2 Clemson (11/24/18)
- Credited with a key 0.5 sack late in a road win at Ole Miss (11/3/18)
- Participated in the Shrine Bowl of the Carolinas
- Highly-touted recruit, Rivals pitted him as the second-best defensive tackle in the country and the No. 45 player overall

#### **SANDIDGE'S CAREER STATISTICS**

Year	GP/GS	UT	AT	TT	TFL	QBS	INT	$\mathbf{PBU}$	QBH	FF	FR	
2018	13/0	9	10	19	2.5-5	0.5-2	0	0	0	0	0	
2019	3/0	0	1	1	-	-	-	_	-	_		
Total	16/0	9	11	20	2.5-5	0.5-2	0	0	0	0	0	

#### SANDIDGE'S 2019 SEASON HIGHS

Tackles	1 • vs. UNC (8/31)
Tackles for Loss	
Sacks	
OR Hurries	

#### SANDIDGE'S CAREER HIGHS

Tackles	7 • at Clemson (11/24/18)
Tackles for Loss	1.0 • vs. Georgia (9/8/18)
	1.0 • at Clemson (11/24/18)
Sacks	0.5 • at Ole Miss (11/3/18)

#### SANDIDGE'S 2019 GAME-BY-GAME STATISTICS

Opp.	GS	UT	AT	TT	TFL	QBS	Misc.	
vs. UNC (8/31)		0	1	1	-	_	-	
vs. Char. So. (9/	7)	-	-	-	-	-	-	
vs. Alabama (9/	14)	-	-	-	-	-	-	
at Mizzou (9/21	)							
vs. Kentucky (9/	28)							
at Georgia (10/1	12)							
vs. Florida (10/1	19)							
at Tenn. (10/26)								
vs. Vanderbilt (11	1/2)							
vs. App. State (11	1/9)							
at Texas A&M (11	/16)							
vs. Clemson (11/	30)							



## KOBE 95 SMITH

DL | 6-2 | 300 | SR | 3L

Lawrenceville, Ga. (Archer HS)

- 2018 Harold White GPA Award Defense
- 2017 and 2018 SEC Academic Honor Roll

#### **QUICK HITS**

- Started at defensive tackle vs. No. 2/2 Alabama (9/14) and had two tackles; was part
  of a defense that held the Crimson Tide under 100 yards rushing for the first time
  since 2014
- Got the starting nod again at DT in a 72-10 win vs. Charleston Southern (9/7)
- Started 2019 season-opener vs. UNC (8/31) and had four tackles
- Played in all 13 games in 2018, making the first six starts of his career.
- Credited with 39 tackles including 3.0 tackles for loss, 1.5 sacks and four QB hurries
- Tallied career-high six tackles at Clemson (11/24/18)
- Earned his first career start in a road win at Vanderbilt (9/22/18), logged a tackle and two quarterback hurries
- Played in all 13 games as a sophomore in 2017, tallying 13 tackles, 1.5 tackles for loss and a quarterback hurry

#### K. SMITH'S CAREER STATISTICS

Year	GP/GS	UT	AT	TT	TFL	QBS	INT	PBU	QBH	FF	FR
2016	11/0	2	2	4	0.0 - 0	0.0-0	0	0	0	0	0
2017	13/0	6	7	13	1.5-2	0.0-0	0	0	1	0	0
2018	13/6	19	20	39	3.0-15	1.5-9	0	0	4	0	0
2019	3/3	1	5	6	-	-	-	-	-	-	-
Total	40/9	28	34	62	4.5-17	1.5-9	0	0	5	0	0

#### K. SMITH'S 2019 SEASON HIGHS

Tackles	4 • vs. UNC (8/31)
Tackles for Loss	
Sacks	
QB Hurries	

#### K. SMITH'S CAREER HIGHS

Tackles	6 • at Clemson (11/24/18)
Tackles for Loss	2.0 • vs. Akron (12/1/18)
Sacks	1.5 • vs. Akron (12/1/18)
QB Hurries	2 • at Vanderbilt (9/22/18)

#### K. SMITH'S 2019 GAME-BY-GAME STATISTICS

Opp.	GS	UT	AT	TT	TFL	QBS	Misc.	
vs. UNC (8/31)	*	0	4	4	-	-	-	
vs. Char. So. (9/	7) *	-	-	-	-	-	-	
vs. Alabama (9/	14) *	1	1	2	-	-	-	
at Mizzou (9/21	)							
vs. Kentucky (9/	28)							
at Georgia (10/1	2)							
vs. Florida (10/1	19)							
at Tenn. (10/26)								
vs. Vanderbilt (1	1/2)							
vs. App. State (11	/9)							
at Texas A&M (11	/16)							
vs. Clemson (11/	30)							



## AARON STERLING

DL | 6-1 | 250 | JR | 2L

Atlanta, Ga. (Tucker HS)

#### **QUICK HITS**

- Started at defensive end vs. No. 2/2 Alabama (9/14) and had two tackles and a quarterback hurry; was part of a defense that held the Crimson Tide under 100 yards rushing for the first time since 2014
- Notched one tackle for loss and a QB hurry in a 72-10 win vs. Charleston Southern (9/7)
- Started the 2019 season-opener vs. UNC (8/31) and had four tackles, a sack and one pass breakup, which was the first of his career
- 2018 season was cut short by a knee injury; played in eight games (four starts) and was credited with 15 tackles including 3.0 tackles for loss, a sack and three quarterback hurries
- Posted two tackles, a sack and a QB hurry in the Texas A&M game
- Started at Kentucky (9/29/18) and posted a career-high six tackles
- Had a big game in a road win at Vanderbilt (9/22/18) with 2.0 tackles for loss and a key fumble recovery to set up Carolina's third touchdown of the game
- Made his first career start vs. No. 3/3 Georgia (9/8/18) and logged three tackles
- Played in all 13 games as a true freshman in 2017, making 23 stops with 3.0 tackles for loss and a pair of sacks

#### STERLING'S CAREER STATISTICS

Year	GP/GS	UT	ΑT	TT	TFL	QBS	INT	<b>PBU</b>	QBH	FF	FR
2017	13/0	12	11	23	3.0-18	2.0-16	0	0	2	0	0
2018	8/4	13	2	15	3.0-13	1.0-10	0	0	3	0	1
2019	3/2	3	4	6	2.0-11	1.0-8	0	1	2	-	-
Total	24/6	28	17	44	8.0-42	4.0-34	0	1	7	0	1

#### STERLING'S 2019 SEASON HIGHS

Tackles	4 • vs. UNC (8/31)
Tackles for Loss	1.0 • vs. Char. So. (9/7)
	vs. UNC (8/31)
Sacks	1.0 • vs. UNC (8/31)
QB Hurries	1 • twice, last vs. Alabama (9/14)
Pass Breakups	1 • vs. UNC (8/31)

#### STERLING'S CAREER HIGHS

Tackies	6 • at Kentucky (9/29/18)
Tackles for Loss	2.0 • at Vanderbilt (9/22/18)
Sacks	1.0 • vs. UNC (8/31/19)
	1.0 • vs. Florida (11/11/17)
	1.0 • vs. Clemson (11/25/17)
	1.0 • vs. Texas A&M (10/13/18)
QB Hurries	1 • 7 times, most recent vs. Alabama (9/14/19)
Fumble Recoveries	1 • Vanderbilt (9/22/18)
Pass Breakups	1 • vs. LINC (8/31)

#### STERLING'S 2019 GAME-BY-GAME STATISTICS

Opp. GS	UT	AT	TT	TFL	QBS	Misc.	
vs. UNC (8/31) *	1	3	4	1.0-4	1.0-4	1 PBU	
vs. Char. So. (9/7)	1	0	1	1.0-3	-	1 QBH	
vs. Alabama (9/14) *	1	1	2	-	-	1 QBH	
at Mizzou (9/21)							
vs. Kentucky (9/28)							
at Georgia (10/12)							
vs. Florida (10/19)							
at Tenn. (10/26)							
vs. Vanderbilt (11/2)							
vs. App. State (11/9)							
at Texas A&M (11/16)							
vs. Clemson (11/30)							

6 at Vantualiza (0/20/19)



## KEIR **Thomas**

DL | 6-2 | 275 | SR | 3L

Miami, Fla. (Miami Central Senior HS)

#### **QUICK HITS**

- Has missed first three games of the 2019 season with an infection in his ankle
- Started all 12 games he played in during the 2018 season, finishing with 44 tackles with 3.5 tackles for loss and 1.5 sacks
- Had a sack and two hurries in a win vs. Chattanooga (11/17/18)
- Made three tackles in the win vs. Tennessee (10/27/18) in his 20th-career start
- Was a constant force in the win vs. Missouri (10/6/18), with six tackles and a QB hurry
- Credited with five tackles and a half-sack vs. No. 3/3 Georgia (9/8/18)
- Played in all 13 games making 11 starts in 2017, when he was primarily used at defensive end, but also slid into the interior of the line
- Saw action in all 13 games with two starts as a freshman in 2016, credited with 24 tackles, 4.0 tackles for loss and 2.0 sacks

#### THOMAS' CAREER STATISTICS

Year	GP/GS	UT	AT	TT	TFL	QBS	INT	$\mathbf{PBU}$	QBH	FF	FR
2016	13/2	15	9	24	4.0-15	2.0-7	0	0	1	1	0
2017	13/11	17	21	38	4.5-11	2.0-3	0	0	3	1	0
2018	12/12	22	22	44	3.5-17	1.5-13	0	0	4	0	0
2019											
Total	38/25	54	52	106	12.0-43	5.5-23	0	0	8	2	0

#### THOMAS' 2019 SEASON HIGHS

Tackles	
Tackles for Loss	
Sacks	
QB Hurries	

#### THOMAS' CAREER HIGHS

Tackles	7 • at Georgia (11/4/17)
Tackles for Loss	2.0 • vs. NC State (9/2/17)
Sacks	1.0 • 5 times, most recent vs. Chattanooga (11/17/18)
QB Hurries	2 • vs. Chattanooga (11/17/18)
Forced Fumbles	1 • at Tennessee (10/14/17)

#### THOMAS' 2019 GAME-BY-GAME STATISTICS

Opp.	GS	UT	ΑT	TΤ	TFL	QBS	Misc.	
vs. UNC (8/31	)				-DNP-			
vs. Char. So. (9	0/7)				-DNP-			
vs. Alabama (9	/14)				-DNP-			
at Mizzou (9/2	1)							
vs. Kentucky (9	9/28)							
at Georgia (10	/12)							
vs. Florida (10								
at Tenn. (10/20	5)							
vs. Vanderbilt (	11/2)							
vs. App. State (	11/9)							
at Texas A&M (1								
vs. Clemson (11								



## WONNUM D.J.

DL | 6-5 | 260 | SR | 3L

Stone Mountain, Ga. (Stephenson HS)

- 2019 Preseason Second Team All-SEC by Phil Steele
- 2019 Preseason Third Team All-SEC by Athlon Sports
- 2019 Dr. Harris Pastides Oustanding Student-Athlete
- 2017 Team Captain
- 2016 2nd Team Freshman All-SEC Athlon Sports
- SEC Defensive Lineman of the Week 10/9/17, 10/16/17, 10/29/18
- 2016, 2017 and 2018 SEC Academic Honor Roll

#### **QUICK HITS**

- Had four tackles vs. No. 2/2 Alabama (9/14) and was part of a defense that held the Crimson Tide under 100 yards rushing for the first time since 2014
- Led all defensive linemen on the team with seven tackles in the 2019 season-opener vs. UNC (8/31), matched a career-high with 3.0 tackles for loss
- Had an injury plagued junior campaign in 2018 in which he was limited to just five games (all starts); tallied 11 tackles, 3.5 tackles for loss and 2.0 sacks
- Hurt his ankle in the season-opening win vs. Coastal Carolina (9/1/18)
- Missed the next five games and returned to the lineup in a victory vs. Tennessee (10/26/18), in which he had three tackles and matched a career-high with 2.0 sacks; earned SEC Defensive Lineman of the Week for his performance against the Vols
- One of just three sophomores who have been named a permanent team captain in school history
- Ranked eighth in the SEC in tackles for loss in 2017, with 13.0; also had 6.0 sacks

#### **D.J. WONNUM'S CAREER STATISTICS**

Year	GP/GS	UT	ΑT	TT	TFL	QBS	INT	<b>PBU</b>	QBH	FF	FR
2016	13/0	16	16	32	3.5-14	1.5-12	0	0	2	0	0
2017	13/13	32	25	57	13.0-50	6.0-37	0	5	2	0	0
2018	5/5	6	5	11	3.5-10	2.0-5	0	0	1	0	1
2019	3/3	6	5	11	3.0-7	-	-	-	1	-	-
Total	34/21	60	51	111	23.0-81	9.5-54	0	5	6	0	1

#### D.J. WONNUM'S 2019 SEASON HIGHS

Tackles	/ • vs. UNC (8/31)
Tackles for Loss	3.0 • vs. UNC (8/31)
Sacks	
QB Hurries	1 • vs. Char. So. (9/7)
Fumble Recoveries	

#### D.J. WONNUM'S CAREER HIGHS

Tackles	9 • at Georgia (11/4/1/)
Tackles for Loss	3.0 • vs. UNC (8/31/19)
	3.0 • vs. N.C. State (9/2/17)
Sacks	2.0 • Tennessee (10/27/18)
	2.0 • at Tennessee (10/14/17)
QB Hurries	2 • vs. Texas A&M (10/1/16)
Pass Breakups	2 • vs. Arkansas (10/7/17)
	2 • vs. Clemson (11/25/17)
Fumble Recoveries	1 • at Ole Miss (11/3/18)
Blocked PATs	1 • vs. Vanderbilt (10/28/17)

#### D.J. WONNUM'S 2019 GAME-BY-GAME STATISTICS

Opp.	GS	$\mathbf{UT}$	ΑT	TT	TFL	QBS	Misc.	
vs. UNC (8/31)	*	4	3	7	3.0-7	-	-	
vs. Char. So. (9/	7) *	-	-	-	-	-	1 QBH	
vs. Alabama (9/1	4) *	2	2	4	-	-		
at Mizzou (9/21)	)							
vs. Kentucky (9/	28)							
at Georgia (10/1	2)							
vs. Florida (10/1	9)							
at Tenn. (10/26)								
vs. Vanderbilt (11	/2)							
vs. App. State (11	/9)							
at Texas A&M (11	(16)							
vs. Clemson (11/	30)							



## JAHMAR 40 BROWN

LB | 6-1 | 205 | FR | HS

Ft. Lauderdale, Fla. (St. Thomas Aquinas HS)

#### **QUICK HITS**

- Had first career pass breakup in 72-10 win vs. Charleston Southern (9/7)
- Made collegiate debut on special teams in 2019 season opener vs. UNC (8/31) and made first career tackle
- Listed as a co-starter at linebacker after an impressive fall camp
- Had 56 tackles senior year at traditional power St. Thomas Aquinas; had 4.0 sacks and scored three defensvie touchdowns
- Exploring a degree in computer engineering

#### **BROWN'S CAREER STATISTICS**

#### **BROWN'S 2019 SEASON HIGHS**

Tackles	1 • vs. Char. So. (9/7					
	vs. UNC (8/31)					
Tackles for Loss						
Sacks						
QB Hurries						
Interceptions						
Pass Breakups	1 • vs. Char. So. (9/7)					
Forced Fumbles						

#### **BROWN'S 2019 GAME-BY-GAME STATISTICS**

Opp.	GS	UT	AT	TT	TFL	QBS	Misc.	
vs. UNC (8/31)		0	1	1	-	-	-	
vs. Char. So. (9/7	7)	1	0	1	-	-	1 PBU	
vs. Alabama (9/1	4)	-	-	-	-	-	-	
at Mizzou (9/21)								
vs. Kentucky (9/2	28)							
at Georgia (10/1	2)							
vs. Florida (10/1	9)							
at Tenn. (10/26)								
vs. Vanderbilt (11	/2)							
vs. App. State (11	/9)							
at Texas A&M (11/	(16)							
vs. Clemson (11/3	30)							



## T.J. **Brunson**

LB | 6-1 | 230 | SR | 3L

Columbia, S.C. (Richland Northeast HS)

- 2019 Butkus Award Watch List
- 2019 Preseason Second Team All-SEC by Phil Steele
- 2019 Preseason Third Team All-SEC by Coaches
- 2018 Team Captain
- 2017 All-Bowl Team Associated Press

#### **QUICK HITS**

- Had four stops vs. No. 2/2 Alabama (9/14) and was part of a defense that held the Crimson Tide under 100 yards rushing for the first time since 2014
- T-2nd on the team with nine tackles in 2019 season-opener vs. UNC (8/31)
- Leader of the defense, starter every game for the second-straight season in 2018 and led the team with a career-high 106 tackles; T-7th in the SEC, averaging 8.2 tackles per game; led the team with 10.5 tackles for loss and was second with 4.0 sacks; also led the team in tackles in seven of 13 games
- $\bullet$  Posted a three-game SEC stretch in which he recorded a total of 45 tackles
- Logged 14 stops in a win vs. Tennessee (10/27/18), had 15 tackles, including 3.5 for loss and 1.5 sacks, in a victory at Ole Miss (11/3/18), then finished the stretch with a 16-tackle performance (matched career high) at No. 19/21 Florida (11/10/18) that included 3.0 tackles for loss, 2.0 sacks and a forced fumble
- Started all 13 games as a sophomore in 2017, ranking second on the team with 88 tackles; also credited with 4.5 tackles for loss and 2.0 sacks

#### **BRUNSON'S CAREER STATISTICS**

Year	GP/GS	UT	AT	TT	TFL	QBS	INT	$\mathbf{PBU}$	QBH	FF	FR
2016	11/0	8	4	12	0-0-0	0.0 - 0	0	0	1	0	0
2017	13/13	53	35	88	4.5-23	2.0-16	0	0	2	0	3
2018	13/13	59	47	106	10.5-39	4.0-27	0	1	3	1	0
2019	3/3	7	10	17	0.5-1	-	-	-	-	-	
Total	40/29	127	96	223	15.5-63	6.0-43	0	1	6	1	3

#### **BRUNSON'S 2019 SEASON HIGHS**

9 • vs. UNC (8/31)
0.5 • vs. Char. So. (9/7)

#### **BRUNSON'S CAREER HIGHS**

Tackles	16 • vs. N.C. State (9/2/17)
	16 • at Florida (11/10/18)
Tackles for Loss	3.5 • at Ole Miss (11/3/18)
Sacks	2.0 • vs. Michigan (1/1/18)
	2.0 • at Florida (11/10/18)
QB Hurries	1 • 6 times, most recent at Ole Miss (11/3/18)
Pass Breakups	1 • at Kentucky (9/29/18)
Forced Fumbles	1 • at Florida (11/10/18)
Fumble Recoveries	2 • vs. Arkansas (10/7/18)

#### BRUNSON'S 2019 GAME-BY-GAME STATISTICS

Орр.	GS	UT	AT	TT	TFL	QBS	Misc.
vs. UNC (8/31)	*	3	6	9	-	-	_
vs. Char. So. (9/	7) *	3	1	4	0.5-1	_	-
vs. Alabama (9/1	4) *	1	3	4	-	-	-
at Mizzou (9/21	)						
vs. Kentucky (9/	28)						
at Georgia (10/1	2)						
vs. Florida (10/1							
at Tenn. (10/26)							
vs. Vanderbilt (11	/2)						
vs. App. State (11	/9)						
at Texas A&M (11)							
vs. Clemson (11/							



# SHERROD 4. GREENE

LB | 6-1 | 230 | JR | 2L

Rocky Mount, N.C. (Rocky Mount HS)

- 2019 Jim Carlen Special Teams Player of the Spring
- 2017, 2018 SEC Academic Honor Roll

#### **QUICK HITS**

- Had a tackle for loss vs. No. 2/2 Alabama (9/14), matching a career high
- Started all 13 games as a sophomore, ranking second on the team with 73 tackles
- Also had 3.0 tackles for loss, one interception, two pass breakups, a quarterback hurry, a forced fumble and a fumble recovery
- Had his best day as a Gamecock vs. No. 22/22 Texas A&M (10/13/18), with a teambest 12 tackles, 1.0 tackle for loss and one pass breakup
- Made the biggest play of his career in a win vs. Missouri (10/6/18), intercepting a screen pass and racing 12 yards for a third-quarter touchdown
- Collected 22 tackles, including 18 solo stops, as a true freshman in 2017 when he played in 10 games before missing three of the final five contests with injuries

#### **GREENE'S CAREER STATISTICS**

Year	GP/GS	UT	AT	TT	TFL	QBS	INT	PBU	QBH	FF	FR
2017	10/2	18	4	22	0.0 - 0	0.0 - 0	0	0	0	0	0
2018	13/13	32	41	73	3.0-6	0.0 - 0	1	3	0	1	1
2019	3/0	3	1	4	1.0-3	-	-	-	1	-	-
Total	26/15	53	46	99	4.0-9	0.0-0	1	3	1	1	1

#### **GREENE'S 2019 SEASON HIGHS**

<u>Tackles</u>	2 • vs. UNC (8/31)
Tackles for Loss	1 • vs. Alabama (9/14)
Sacks	
QB Hurries	1 • vs. Char. So. (9/7)
Interceptions	
Pass Breakups	
Forced Fumbles	

#### **GREENE'S CAREER HIGHS**

Tackles	12 • vs. Texas A&M (10/13/18)
Tackles for Loss	1.0 • 3x, most recent vs. Alabama (9/14/19)
Interceptions	1 • vs. Missouri (10/6/18)
Pass Breakups	1 • vs. Akron (12/1/18)
	vs. Texas A&M (10/13/18)
Forced Fumbles	1 • vs. Akron (12/1/18)
Fumble Recoveries	1 • vs. Akron (12/1/18)
QB Hurries	1 • vs. Char. So. (9/7/19)

#### **GREENE'S 2019 GAME-BY-GAME STATISTICS**

Opp. GS	UT	AT	TT	TFL	QBS	Misc.	
vs. UNC (8/31)	1	1	2	-	-	-	
vs. Char. So. (9/7)	1	0	1	-	-	1 QBH	
vs. Alabama (9/14)	1	0	1	1.0-3	-		
at Mizzou (9/21)							
vs. Kentucky (9/28)							
at Georgia (10/12)							
vs. Florida (10/19)							
at Tenn. (10/26)							
vs. Vanderbilt (11/2)							
vs. App. State (11/9)							
at Texas A&M (11/16)							
vs. Clemson (11/30)							



## ERNEST **Jones**

LB | 6-2 | 235 | SO | 1L

Waycross, Ga. (Ware County HS)

#### 2019 Most Improved Player in the Spring - Special Teams

#### **QUICK HITS**

- Led the team with nine tackles (six solo) vs. No. 2/2 Alabama (9/14), had a careerhigh 2.0 tackles for loss and was part of a defense that held the Crimson Tide under 100 yards rushing for the first time since 2014
- Made first career start in 2019 season-opener vs. UNC (8/31), had breakout game leading the team with 12 tackles and two pass breakups (both career highs)
- True freshman linebacker in 2018, played in five games with 16 tackles (10 solo)
- Matched a career high with five tackles at No. 2/2 Clemson (11/24/18)
- Also had five tackles in a win vs. Chattanooga (11/17/18) including a forced fumble
- Made his collegiate debut in the season-opening win vs. Coastal Carolina (9/1/18)
- Was the 59th-ranked outside linebacker prospect in the country and 84th-best overall prospect in Georgia according to 247's national composite rankings

#### JONES' CAREER STATISTICS

Year	GP/GS	UT	AT	TT	TFL	QBS	INT	$\mathbf{PBU}$	QBH	FF	FR	
2018	5/0	10	6	16	0.0 - 0	0.0 - 0	0	0	2	1	1	
2019	3/3	10	12	22	2.0-3	-	-	2	-	-	-	
					2.0-3							

#### JONES' 2019 SEASON HIGHS

Tackles	12 • vs. UNC (8/31)
Tackles for Loss	2.0 • vs. Alabama (9/14)
Sacks	
QB Hurries	
Interceptions	
Pass Breakups	2 • vs. UNC (8/31)
Forced Fumbles	

#### JONES' CAREER HIGHS

<u>Tackles</u>	12 • vs. UNC (8/31/19)
Tackles for Loss	2.0 • vs. Alabama (9/14/19)
Forced Fumbles	1 • vs. Chattanooga (11/17/18)
Pass Breakups	2 • vs. UNC (8/31/19)

#### JONES' 2019 GAME-BY-GAME STATISTICS

Opp.	GS	UT	AT	TT	TFL	QBS	Misc.	
vs. UNC (8/31)	*	4	8	12	-	_	2 PBU	
vs. Char. So. (9/7	) *	0	1	1	-	-	-	
vs. Alabama (9/1	4) *	6	3	9	2.0-3	-	-	
at Mizzou (9/21)								
vs. Kentucky (9/2	(8)							
at Georgia (10/1)	2)							
vs. Florida (10/1	9)							
at Tenn. (10/26)								
vs. Vanderbilt (11	(2)							
vs. App. State (11)	9)							
at Texas A&M (11/	16)							
vs. Clemson (11/3	0)							



## ROSENDO 42 LOUIS JR.

LB | 6-2 | 250 | SO | 1L

Deerfield Beach, Fla. (Deerfield Beach HS)

#### **QUICK HITS**

- Had two tackles, one tackle for loss and one pass breakup in season debut, a 72-10 win vs. Charleston Southern (9/7) in the home opener
- Played in seven games as a true freshman in 2018, making a dozen tackles
- Had a career-high five tackles at No. 2/2 Clemson (11/24/18)
- Made a fumble recovery and added two tackles in his collegiate debut, a seasonopening win vs. Coastal Carolina (9/1/18)
- Listed as the 22nd-ranked inside linebacker prospect in the nation by 247's composite rankings, and the No. 72 player from Florida for the class of 2018
- Rated as the No. 19 inside linebacker prospect by Rivals

#### LOUIS' CAREER STATISTICS

Year	GP/GS	UT	ΑT	TT	TFL	QBS	INT	PBU	QBH	FF	FR	
2018	7/0	8	4	12	0.0 - 0	0.0 - 0	0	0	0	0	1	
2019	1/0	2	0	2	1.0-1	-	-	1	-	-	-	
Total	8/0	10	4	14	1.0-1	0.0-0	0	1	0	0	1	

#### **LOUIS' 2019 SEASON HIGHS**

Tackles	2 • vs. Char. So. (9/7)
Tackles for Loss	1.0 • vs. Char. So. (9/7)
Sacks	
QB Hurries	
Interceptions	
Pass Breakups	1 • vs. Char. So. (9/7)
Forced Fumbles	

#### LOUIS' CAREER HIGHS

Tackles	5 • at Clemson (11/24/18)
Tackles for Loss	1 • vs. Char. So. (9/7/19)
Pass Breakups	1 • vs. Char. So. (9/7/19)
Fumble Recoveries	1 • vs. Coastal Carolina (9/1/18)

#### LOUIS' 2019 GAME-BY-GAME STATISTICS

Opp.	GS	UI	AI	11	IFL	QBS	Misc.	
vs. UNC (8/31)					-DNP-			
vs. Char. So. (9/	<i>(</i> 7)	2	0	2	1.0-1	-	1 PBU	
vs. Alabama (9/	14)				-DNP-			
at Mizzou (9/21	1)							
vs. Kentucky (9)	/28)							
at Georgia (10/	12)							
vs. Florida (10/	19)							
at Tenn. (10/26)	)							
vs. Vanderbilt (1	1/2)							
vs. App. State (1	1/9)							
at Texas A&M (11	/16)							
vs. Clemson (11/	(30)							



## STALEY

LB | 6-0 | 235 | JR | 2L

Columbia, S.C. (Ridge View HS)

#### **QUICK HITS**

- $\bullet$  Logged three tackles and first career tackle for loss in 72-10 win vs. Charleston Southern (9/7)
- Saw action in all 13 games as a sophomore in 2018, finishing the season with 31 tackles and two fumble recoveries
- Collected 28 tackles over a six-game stretch late after making just three tackles in 13 previous career games played
- Had five tackles for the third time in four games at No. 2/2 Clemson (11/24/18)
- Also had five tackles at No. 19/21 Florida (11/10/18) and in a road win at Ole Miss (11/3/18)
- Made his first career tackle in the season-opening win vs. Coastal Carolina (9/1/18)

#### STALEY'S CAREER STATISTICS

Year	GP/GS	UT	AT	TT	TFL	QBS	INT	PBU	QBH	FF	FR	
2017	6/0	0	0	0	0.0 - 0	0.0-0	0	0	0	0	0	
2018	13/0	13	18	31	0.0 - 0	0.0-0	0	0	0	0	2	
2019	3/0	2	1	3	1.0-1	_	_	-	-	-	-	
Total	22/0	13	18	31	1.0-1	0.0-0	0	0	0	0	2	

#### STALEY'S 2019 SEASON HIGHS

Tackles	3 • vs. Char. So. (9/7)
Tackles for Loss	1.0 • vs. Char. So. (9/7)
Sacks	
QB Hurries	
Interceptions	
Pass Breakups	
Forced Fumbles	

#### STALEY'S CAREER HIGHS

Tackles	5 • at Clemson (11/24/18)
	5 • at Florida (11/10/18)
	5 • at Ole Miss (11/3/18)
Tackles for Loss	1 • vs. Char. So. (9/7/19)
Fumble Recoveries	1 • vs. Virginia (12/29/18)
	1 • vs. Chattanooga (11/17/18)

#### STALEY'S 2019 GAME-BY-GAME STATISTICS

Opp.	GS	UI	AI	11	IFL	QBS	Misc.	
vs. UNC (8/31)		-	-	-	-	-	-	
vs. Char. So. (9	/7)	2	1	3	1.0-1	_	-	
vs. Alabama (9/	14)	-	-	-	-	-	-	
at Mizzou (9/2)	1)							
vs. Kentucky (9	/28)							
at Georgia (10/	12)							
vs. Florida (10/	19)							
at Tenn. (10/26	)							
vs. Vanderbilt (1	1/2)							
vs. App. State (1	1/9)							
at Texas A&M (1)	1/16)							
vs. Clemson (11	/30)							



# ELDRIDGE 1'THOMPSON

LB | 6-1 | 225 | RSR | 1L

Houston, Texas (White Station HS/Coffeyville CC)

#### **QUICK HITS**

- $\bullet$  Tallied a career-high three tackles in his 2019 season debut vs. Charleston Southern (9/7), a 72-10 victory in the home opener
- Played in just three games in 2018 after suffering season-ending shoulder injury in the road win at Vanderbilt (9/22/18)
- $\bullet$  Saw action in 12 games his first season at South Carolina in 2017, registering 10 tackles
- Played two seasons at Coffeyville CC before joining the Gamecocks; had his best season with the Red Ravens in 2015 when he ranked fourth in the conference with 102 tackles, averaging nine stops a game

#### **THOMPSON'S CAREER STATISTICS**

Year	GP/GS	UT	ΑT	TT	TFL	QBS	INT	PBU	QBH	FF	FR	
2017	12/0	8	2	10	0.0 - 0	0.0-0	0	0	0	0	0	
2018	3/0	2	3	5	0.0 - 0	0.0-0	0	0	0	0	0	
2019	1/0	3	0	3	-	_	-	-	-	-	_	
Total	16/0	13	5	18	0.0-0	0.0-0	0	0	0	0	0	

#### THOMPSON'S 2019 SEASON HIGHS

Tackles	3 • vs. Char. So. (9/7)
Tackles for Loss	
Sacks	
QB Hurries	
Interceptions	
Pass Breakups	
Forced Fumbles	

#### THOMPSON'S CAREER HIGHS

Tackles	3 • vs. Char. So. (9/7/19)	Ĺ

#### THOMPSON'S 2019 GAME-BY-GAME STATISTICS

Opp.	GS	UT	AT	TT	TFL	QBS	Misc.	
vs. UNC (8/31)					-DNP-			
vs. Char. So. (9/	7)	3	0	3	-	-	-	
vs. Alabama (9/	14)	-	-	-	-	-	-	
at Mizzou (9/21	)							
vs. Kentucky (9/	(28)							
at Georgia (10/1	12)							
vs. Florida (10/1	19)							
at Tenn. (10/26)	1							
vs. Vanderbilt (1	1/2)							
vs. App. State (11	1/9)							
at Texas A&M (11	/16)							
vs. Clemson (11/	30)							



## **DIXON** John

DB | 6-0 | 190 | FR | HS

Tampa, Fla. (Chamberlain HS)

#### **QUICK HITS**

- Notched first career tackle for loss vs. No. 2/2 Alabama (9/14)
- Had first career INT in the second half a 72-10 win vs. Charleston Southern (9/7)
- Started at cornerback in season-opener vs. UNC (8/31)
- Worked his way into the two-deep at corner after a solid fall camp
- Was a varsity starter at Chamberlain High School (Tampa, Fla.) as a freshman
- Tallied 102 career tackles with 14 pass breakups and three interceptions in 30 games
- Rated as the 51st-best player in the state of Florida and the nation's 45th-best cornerback by 247Sports

#### **DIXON'S CAREER STATISTICS**

 Year
 GP/GS
 UT
 AT
 TT
 TFL
 QBS
 INT
 PBU
 QBH
 FF
 FR

 2019
 3/1
 2
 1
 3
 1.0-2
 1

#### **DIXON'S 2019 SEASON HIGHS**

Tackles	2 • vs. Alabama (9/14)
Tackles for Loss	1 • vs. Alabama (9/14)
Sacks	
QB Hurries	
Interceptions	1 • vs. Char. So. (9/7)
Pass Breakups	
Forced Fumbles	

#### **DIXON'S 2019 GAME-BY-GAME STATISTICS**

Opp. GS	UT	ΑT	TT	TFL	QBS	Misc.	
vs. UNC (8/31) *	0	1	1	-	-	-	
vs. Char. So. (9/7)	-	_	-	-	_	1 INT	
vs. Alabama (9/14)	2	0	2	1.0-2	-	_	
at Mizzou (9/21)							
vs. Kentucky (9/28)							
at Georgia (10/12)							
vs. Florida (10/19)							
at Tenn. (10/26)							
vs. Vanderbilt (11/2)							
vs. App. State (11/9)							
at Texas A&M (11/16)							
vs. Clemson (11/30)							



22

## JAYCEE **Horn**

DB | 6-1 | 200 | SO | 1L

Alpharetta, Ga. (Alpharetta HS)

- 2019 Third-Team Preseason All-SEC by Coaches
- 2019 Rex Enright Defensive Player of the Spring
- 2018 Coaches SEC All-Freshman Team
- 2018 Midseason True Freshman All-American Team (247Sports)
- 2018 SEC Academic Honor Roll
- SEC Freshman of the Week 10/8/18

#### QUICK HITS

- Led the team with two pass breakups vs. No. 2/2 Alabama (9/14)
- Started at cornerback and had one tackle for loss in 72-10 win vs. Charleston Southern (9/7)
- Had five tackles, a career-high two forced fumbles, a sack and a pass breakup in 2019 season-opener vs. UNC (8/31)
- Played in 11 games making 10 starts as a true freshman in 2018; registered 45 tackles, 4.0 tackles for loss, 2.0 sacks and eight pass breakups, which ranked second on the team
- Tied for the SEC lead among freshmen with 4.0 tackles for loss
- Led the secondary with a career-high seven tackles vs. No. 22/22 Texas A&M (10/13/18)
- Named SEC Freshman of the Week after a career-high four pass breakups in the win vs. Missouri (10/6/18), also made a key, touchdown-saving tackle in the game
- Started at nickel in the season-opening victory vs. Coastal Carolina (9/1/18), becoming just the seventh Gamecock true freshman to start the opener since 2009
- Selected as an Under Armour All-American in high school

#### HORN'S CAREER STATISTICS

Year	GP/GS	UT	ΑT	TT	TFL	QBS	INT	PBU	QBH	FF	FR	
2018	11/10	30	15	45	4.0 - 13	2.0-9	0	8	0	0	0	
2019	3/3	4	4	8	2.0-13	1.0-12	0	4	0	2	0	
Total	14/13	34	19	53	6.0-26	3.0-21	0	12	0	2	0	

#### HORN'S 2019 SEASON HIGHS

Tackles	5 • vs. UNC (8/31)
Tackles for Loss	1.0 • vs. Char. So. (9/7)
	vs. UNC (8/31)
Sacks	1.0 • vs. UNC (8/31)
QB Hurries	
Interceptions	
Pass Breakups	2 • twice, last vs. Alabama (9/14)
Forced Fumbles	2 • vs. UNC (8/31)
Fumnle Recoveries	

#### HORN'S CAREER HIGHS

Tackles	7 • vs. Texas A&M (10/13/18)
Tackles for Loss	1.0 • five times, most recent vs. Char. So. (9/7)
Sacks	1.0 • vs. UNC (8/31/19)
	1.0 • vs. Coastal Carolina (9/1/18)
Pass Breakups	4 • vs. Missouri (10/6/18)
Forced Fumbles	2 • vs. UNC (8/31/19)

#### HORN'S 20198 GAME-BY-GAME STATISTICS

Opp.	GS	UT	AT	TT	TFL	QBS	Misc.
vs. UNC (8/31)	*	3	2	5	1.0-12	1.0-12	2 PBU, 2 FF
vs. Char. So. (9/7)	*	1	1	2	1.0-1	-	
vs. Alabama (9/14	i) *	0	1	1	-	-	2 PBU
at Mizzou (9/21)							
vs. Kentucky (9/2	8)						
at Georgia (10/12	)						
vs. Florida (10/19	)						
at Tenn. (10/26)							
vs. Vanderbilt (11/	2)						
vs. App. State (11/9	9)						
at Texas A&M (11/1	6)						
vs. Clemson (11/30	))						



## J.T. **29**

DB | 5-10 | 195 | RSR | SQ

Mansfield, Texas (Mansfield HS/Rice)

- 2018 SEC Academic Honor Roll
- 2015, 2016, 2017 C-USA Commissioner's Honor Roll

#### **QUICK HITS**

- Had six tackles (five solo) and a pass breakup vs. No. 2/2/ Alabama (9/14)
- Started at safety and made season debut in a 72-10 win vs. Charleston Southern (9/7); T-2nd on the team with four tackles
- Did not play in the season opener due to a pec injury
- Graduate transfer from Rice who started the first four games of the season in 2018 before being suffering a season-ending knee injury at No. 17/17 Kentucky (9/29/18)
- Had five tackles in his SEC debut vs. No. 3/3 Georgia (9/8/18)
- Started in his Gamecock debut, a season-opening win vs. Coastal Carolina (9/1/18)
- Played in 32 games over three years with Rice, making 26 starts and 121 tackles

#### **IBE'S CAREER STATISTICS**

Year	GP/GS	UT	AT	TT	TFL	QBS	INT	PBU	QBH	FF	FR
2015*	12/9	28	9	37	2.5-9	0.0-0	0	1	0	0	0
2016*	10/7	32	10	42	1.5-3	0.0 - 0	0	4	0	1	1
2017*	10/10	32	10	42	1.0-1	0.0-0	0	3	0	1	1
2018	4/4	8	1	9	0.0 - 0	0.0-0	0	0	0	0	0
2019	2/2	8	2	10	0.5-0	-	_	1	-		
Total	38/32	108	32	140	5.5-13	0.0-0	0	9	0	2	2
* - at	Rice										

#### **IBE'S 2019 SEASON HIGHS**

Tackles	6 • vs. Alabama (9/14)
Tackles for Loss	0.5 • vs. Char. So. (9/7)
Sacks	
QB Hurries	
Interceptions	
Pass Breakups	1 • vs. Alabama (9/14)
Forced Fumbles	
Fumnle Recoveries	

#### IBE'S CAREER HIGHS

Tackles	13 • at Pitt (9/30/17)
Tackles for Loss	1.0 • 4 times, most recent at Houston (9/16/17)
Pass Breakups	2 • vs. Baylor (9/16/16)
Forced Fumbles	1 • at Pittsburgh (9/30/17)
	1 • at Southern Miss (10/1/16)
Fumble Recoveries	1 • at Pittsburgh (9/30/17)
	1 • Southern Miss (10/1/16)

#### IBE'S 2019 GAME-BY-GAME STATISTICS

Opp. GS	UT	AT	TT	TFL	QBS	Misc.	
vs. UNC (8/31)				-DNP-			
vs. Char. So. (9/7) *	3	1	4	_	_	-	
vs. Alabama (9/14) *	5	1	6	_	-	1 PBU	
at Mizzou (9/21)							
vs. Kentucky (9/28)							
at Georgia (10/12)							
vs. Florida (10/19)							
at Tenn. (10/26)							
vs. Vanderbilt (11/2)							
vs. App. State (11/9)							
at Texas A&M (11/16)							
vs. Clemson (11/30)							



## MUKUAMU

DB | 6-4 | 205 | SO | 1L

Bossier City, La. (Parkway HS)

#### **QUICK HITS**

- T-2nd on the team with a career-high eight tackles (five solo) vs. No. 2/2 Alabama (9/14)
- Had second career INT in a 72-10 win vs. Charleston Southern (9/7) in the home opener; also had a pass breakup
- Started the 2019 season opener vs. UNC (8/31) at safety, finishing with seven tackles
- Played in all 13 games, making two starts as a true freshman in 2018
- $\bullet$  Finished the season with 17 tackles, 2.0 tackles for loss, one interception, one pass breakup and one forced fumble
- Made first career start in a win vs. Akron (12/1/18); notched five tackles, one tackle for loss, one pass breakup and one forced fumble
- Reeled in his first-career interception in a victory vs. Chattanooga (11/17/18)
- Tallied his first three collegiate tackles vs. No. 3/3 Georgia (9/8/18)
- Made his collegiate debut in the season-opening win vs. Coastal Carolina (9/1/18)
- Rivals ranked him as the 19th-best player in the state of Louisiana and the 35th-best safety in the country

#### MUKUAMU'S CAREER STATISTICS

Year	GP/GS	UT	AT	TT	TFL	QBS	INT	$\mathbf{PBU}$	QBH	FF	FR	
2018	13/2	13	4	17	2.0-5	0.0 - 0	1	1	0	1	0	
2019	3/3	10	5	15	-	-	1	1	-	-	-	
Total	16/5	23	9	32	2.0-5	0.0-0	2	2	0	1	0	

#### **MUKUAMU'S 2019 SEASON HIGHS**

Tackles	8 • vs. Alabama (9/14)
Tackles for Loss	
Sacks	
QB Hurries	
Interceptions	1 • vs. Char. So. (9/7)
Pass Breakups	1 • vs. Char. So. (9/7)
Forced Fumbles	

#### MUKUAMU'S CAREER HIGHS

Tackles	8 • vs. Alabama (9/14/19)
Tackles for loss	1.0 • vs. Virginia (12/29/18)
	1.0 • vs. Akron (12/1/18)
Interceptions	1 • vs. Chattanooga (11/17/18)
Pass Breakups	1 • vs. Akron (12/1/18)
Forced Fumbles	1 • vs. Akron (12/1/18)

#### MUKUAMU'S 2019 GAME-BY-GAME STATISTICS

Opp.	GS	UT	AT	TT	TFL	QBS	Misc.
vs. UNC (8/31)	*	5	2	7	-	_	-
vs. Char. So. (9/7	7) *	-	-	-	-	-	1 INT, 1 PBU
vs. Alabama (9/1	4) *	5	3	8	-	-	-
at Mizzou (9/21)	)						
vs. Kentucky (9/2	28)						
at Georgia (10/1	2)						
vs. Florida (10/1	9)						
at Tenn. (10/26)							
vs. Vanderbilt (11	/2)						
vs. App. State (11	/9)						
at Texas A&M (11/	16)						
vs. Clemson (11/3	30)						



## JAMMIE **ROBINSON**

DB | 5-11 | 200 | FR | HS

Leesburg, Ga. (Lee County HS)

#### **QUICK HITS**

- Tallied career-high four tackles, all solo, vs. No. 2/2 Alabama (9/14)
- Had one tackle and first career pass breakup in 72-10 win vs. Charleston Southern (9/7)
- Started first career game at nickel in 2019 season opener vs. UNC (8/31); finished with two tackles
- Played safety and was a return specialist for Lee County High School
- Led his team to a 15-0 record and a 6A state championship as a senior in 2018, logging over 100 tackles and scoring seven touchdowns as a returner
- · Also ran track in high school

#### ROBINSON'S CAREER STATISTICS

 Year
 GP/GS
 UT
 AT
 TT
 TFL
 QBS
 INT
 PBU
 QBH
 FF
 FR

 2019
 3/1
 5
 2
 7
 1

#### **ROBINSON'S 2019 SEASON HIGHS**

Tackles	4 • vs. Alabama (9/14)
Tackles for Loss	
Sacks	
QB Hurries	
Interceptions	
Pass Breakups	1 • vs. Char. So. (9/7)
Forced Fumbles	

#### ROBINSON'S 2019 GAME-BY-GAME STATISTICS

Opp.	GS	UT	AT	TT	TFL	QBS	Misc.	
vs. UNC (8/31)	*	1	1	2	-	-	-	
vs. Char. So. (9	<i>17</i> )	1	0	1	-	-	_	
vs. Alabama (9/	(14)	4	0	4	-	-	-	
at Mizzou (9/2)	1)							
vs. Kentucky (9	/28)							
at Georgia (10/	12)							
vs. Florida (10/	19)							
at Tenn. (10/26	)							
vs. Vanderbilt (1	1/2)							
vs. App. State (1	1/9)							
at Texas A&M (1	1/16)							
vs. Clemson (11	/30)							



## R.J. **Roderick**

DB | 6-0 | 200 | SO | 1L

Summerville, S.C. (Cane Bay HS)

#### • 2019 Most Improved Player in the Spring - Special Teams

#### **QUICK HITS**

- Started at nickel and T-2nd on the team with eight tackles (five solo) vs. No. 2/2 Alabama (9/14), had first career sack on a third down in the first half
- $\bullet$  Earned first start of the season in home opener, a 72-10 win vs. Charleston Southern; logged two tackles and his first career INT
- Saw big snaps in 2019 season opener vs. UNC (8/31), tying for the lead in the secondary with nine tackles
- Played in all 13 games as a true freshman in 2018, starting the final five contests
- Had just 11 tackles through the season's first seven games (1.6 per game), but collected 47 stops over the last six contests (7.8 per game) to finish fifth on the team with 56 tackles
- Tied for the lead in the SEC amongst freshmen with two forced fumbles
- Gained his first significant playing time in the road win at Ole Miss (11/3/18) after injuries sidelined Jamyest Williams and Javon Charleston; battled through injury to set a career high with 13 tackles, the most stops by a Gamecock freshman in a game since 1981
- Was an option quarterback at Cane Bay High School, scoring 10 touchdowns in only six games as a senior

#### RODERICK'S CAREER STATISTICS

Year	GP/GS	UT	AT	TT	TFL	QBS	INT	$\mathbf{PBU}$	QBH	FF	FR	
2018	13/5	36	20	56	0.0 - 0	0.0 - 0	0	1	0	2	0	
2019	3/2	10	9	19	1.0-8	1.0-8	1	-	-	-	-	
Total	16/7	46	29	75	1.0-8	1.0-8	1	1	0	2	0	

#### RODERICK'S 2019 SEASON HIGHS

lackles	9 • vs. UNC (8/31)
Tackles for Loss	1.0 • vs. Alabama (9/14)
Sacks	1.0 • vs. Alabama (9/14)
QB Hurries	
Interceptions	1 • vs. Char. So. (9/7)
Pass Breakups	· · ·
Forced Fumbles	

#### RODERICK'S CAREER HIGHS

Tackles	13 • at Ole Miss (11/3/18)
Tackles for Loss	1.0 • vs. Alabama (9/14/19)
Sacks	1.0 • vs. Alabama (9/19)
Interceptions	1 • vs. Char. So. (9/7/19)
Pass Breakups	1 • vs. Akron (12/1/18)
Forced Fumbles	1 • vs. Virginia (12/29/18)
	1 • vs. Akron (12/1/18)

#### RODERICK'S 2019 GAME-BY-GAME STATISTICS

Орр.	GS	UT	ΑT	TT	TFL	QBS	Misc.	
vs. UNC (8/3	1)	4	5	9	-	-	-	
vs. Char. So. (	9/7) *	1	1	2	-	-	1 INT	
vs. Alabama (	9/14) *	5	3	8	1.0-8	1.0-8	-	
at Mizzou (9/	21)							
vs. Kentucky	(9/28)							
at Georgia (10	0/12)							
vs. Florida (10	0/19)							
at Tenn. (10/2	26)							
vs. Vanderbilt	(11/2)							
vs. App. State	(11/9)							
at Texas A&M (	11/16)							
vs. Clemson (1	1/30)							

### CAROLINA FOOTBALL



### A.J. Turner

DB | 5-10 | 195 | RSR | 3L

Clifton, Va. (Centreville HS)

#### • 2016 2nd Team Freshman All-SEC - Athlon Sports

#### **QUICK HITS**

- $\bullet$  Made season debut in 72-10 win vs. Charleston Southern (9/7) but left the game with a thumb injury in the first half
- Did not play in the 2019 season opener vs. UNC (8/31) due to a shoulder injury
- Versatile player and special teams ace who made position switch to defensive back in fall camp
- Saw action in 12 games with one start at running back during the 2018 season
- Rushed 46 times for 294 yards, averaging 6.4 yards per carry with a pair of touchdowns; also caught eight passes for 75 yards and two scores and returned four kickoffs for 83 yards, a 20.8-yard average
- Moved into Carolina's career top-30 in rushing yards in win vs. Chattanooga (11/17/18); scored a career-high three touchdowns in the game (one rushing, two receiving)
- Led the Gamecocks with 12 carries for 81 yards at No. 19/21 Florida (11/10/18)
- $\bullet$  Scored two touchdowns, one on the ground and one through the air, in a road win at Ole Miss (11/3/18)
- Became the 43rd player in school history to rush for 1,000 yards in his career when he crossed the barrier late in the 2017 season

#### **TURNER'S CAREER STATISTICS**

-Rush	ing-											
Year	GP/	GS	R	ush	Yds	Α	vg	T	D	Lon	g	
2016	12/	/4		116	497	4	4.3		3		75	
2017	13/	/6	98		531	5.4			3	30		
2018	12/	/1		46	294	(	5.4		2	3	0	
2019	2/	0		-	-		-		-		-	
Total	39/	11	1	260	1,322	4	5.1		8	7.	5	
-Recei	ving-											
Year	GP/	GS	]	Rec	Yds	Α	vg	T	D	Lon	g	
2016	12/	/4		21	143	(	5.8		1	1	8	
2017	13/	/6		18	117	6.5			0	15		
2018	12/	/1		8	75	9	0.4		2	2	1	
2019	2/	00		-	-		-		_		_	
Total	39/	11		47	335	;	7.1		3	2	1	
-Kick	Returns-	-										
Year	GP/	GS	]	No.	Yds	Α	vg	T	O	Lon	g	
2016	12/	/4		13	321	24	4.7		0	8	Õ	
2017	13/	/6		11	188	17	7.1		0	2	8	
2018	12/	/1		4	83	20	0.8		0	2	7	
2019	2/	00		-	-		-		-		_	
Total	39/	11		28	592	2	1.1		0	8	0	
-Defe	nsive-											
Year (	GP/GS U	J <b>T</b>	AT	TT	TFL	QBS	INT	<b>PBU</b>	QBH	FF	FR	
2016	12/4	0	0	0	0.0 - 0	0.0 - 0	0	0	0	0	0	
2017	13/7	5	1	6	0.0 - 0	0.0 - 0	0	0	0	0	2	
2018	12/1	1	3	4	0.0 - 0	0.0 - 0	0	0	0	0	0	
2019	2/0	-	-	-	-	-	-	-	-	-	-	
	39/11	6	4								2	

#### **TURNER'S 2019 SEASON HIGHS**

#### **TURNER'S CAREER HIGHS**

Carries	22 • vs. Florida (11/11/17)
Yards Rushing	136 • vs. Florida (11/11/17)
Long Rush	75T • at Texas A&M (10/1/16)
Rushing Touchdowns	1 • 8 times, most recent vs. Chattanooga (11/17/18)
100-yard Rushing Games	3 • most recent vs. Florida (11/11/17)
Receptions	4 • most recent vs. Vanderbilt (10/28/17)
Yards Receiving	36 • vs. Florida (11/11/17)
Long Reception	21 • at Ole Miss (11/3/18)
Receiving Touchdowns	2 • vs. Chattanooga (11/17/18)
Long Kick Return	80 • East Carolina (9/17/16)

#### **TURNER'S 2019 GAME-BY-GAME STATISTICS**

Орр.	GS	UT	AT	TT	TFL	QBS	Misc.	
vs. UNC (8/31	1)				-DNP-	_	-	
vs. Char. So. (	9/7)	-	-	_	-	-	-	
vs. Alabama (				-	_	_	-	
at Mizzou (9/2								
vs. Kentucky (	9/28)							
at Georgia (10	)/12)							
vs. Florida (10	0/19)							
at Tenn. (10/2	6)							
vs. Vanderbilt (	(11/2)							
vs. App. State (	11/9)							
at Texas A&M (	11/16)							
vs. Clemson (1	1/30)							

#### **TURNER IN THE CAROLINA RECORD BOOKS**

Category	No.	Rank	Up Next
Rushing Yards	1,322	30th	29. Kenny Miles (2009-12) // 1,341



## JAMYEST 2 WILLIAMS

DB | 5-8 | 180 | JR | 2L

Dacula, Ga. (Grayson HS)

- 2017 SEC All-Freshman Team
- 2017, 2018 SEC Academic Honor Roll

#### **QUICK HITS**

- Had two tackles vs. No. 2/2 Alabama (9/14)
- Started 2019 season-opener vs. UNC (8/31) and tied for the lead in the secondary with nine tackles (five solo)
- Played in eight games with four starts in 2018 before suffering a season-ending shoulder in a victory at Ole Miss (11/3/18)
- Tallied 32 tackles and an intercpetion in his eight appearances for the Gamecocks
- Matches a season best with seven tackles in a win vs. Tennessee (10/27/18)
- Also had seven tackles vs. No. 22/22 Texas A&M (10/13/18)
- Started for the first time in a win vs. Missouri (10/6/18)
- Saw action in 11 games as a true freshman in 2017, mostly at nickel where he made 38 tackles and had a pair of interceptions
- First career interception came in first career start, a road win at Missouri (9/9/17); the turnover setup the go-ahead touchdown for the Gamecocks against the Tigers
- Highly touted recruit, was an Under Armour All-American and ranked the third-best cornerback and No. 39 overall player by ESPN

#### WILLIAMS' CAREER STATISTICS

Year	GP/GS	UT	ΑT	TT	TFL	QBS	INT	PBU	QBH	FF	FR	
2017	11/6	32	6	38	4.0-6	0.0 - 0	2	1	1	0	1	
2018	8/4	21	11	32	1.0-2	0.0 - 0	1	2	0	0	0	
2019	3/3	8	5	13	-	-	-	-	-	-	-	
Total	22/13	61	22	83	5.0-8	0.0-0	3	3	1	0	1	

#### WILLIAMS' 2019 SEASON HIGHS

Tackles	9 • vs. UNC (8/31)
Tackles for Loss	
Sacks	
QB Hurries	
Interceptions	
Pass Breakups	
Forced Fumbles	

#### WILLIAMS' CAREER HIGHS

Tackles	10 • at Texas A&M (9/30/17)
Tackles for Loss	2.0 • at Texas A&M (9/30/17)
Interceptions	1 • 3 times, most recent vs. Missouri (10/6/18)
Pass Breakups	1 • 3 times, most recent vs. Tennessee (10/27/18)

#### WILLIAMS' 2019 GAME-BY-GAME STATISTICS

Opp.	GS	UT	AΤ	TT	TFL	QBS	Misc.	
vs. UNC (8/31)	*	5	4	9	-	-	-	
vs. Char. So. (9/	7) *	2	0	2	-	-	-	
vs. Alabama (9/	14) *	1	1	2	-	-	-	
at Mizzou (9/21	)							
vs. Kentucky (9/	28)							
at Georgia (10/	12)							
vs. Florida (10/	19)							
at Tenn. (10/26)	1							
vs. Vanderbilt (1	1/2)							
vs. App. State (11	1/9)							
at Texas A&M (11	/16)							
vs. Clemson (11/	30)							



## MATT 39 OLIVEIRA

LS | 6-3 | 208 | RSR | TR

Watchung, N.J. (St. Peters Prep/Maryland)

• 2016, 2017 and 2018 Academic All-Big Ten

#### **QUICK HITS**

- Debuted for the Gamecocks in season opener vs. UNC (8/31), handling the snapping duties on field goals and the punt team
- Serves as Carolina's primary long snapper
- Played three seasons at Maryland and started 36 consecutive games for the Terrapins
- Redshirted initial collegiate season
- MBA candidate at South Carolina

#### **OLIVEIRA'S CAREER STATISTICS**

Year	GP	UT	AT	TT	TFL	QBS	INT	PBU	QBH	FF	FR	
2015*	-	-	-	-	-	-	-	-	-	-	-	
2016^	13	1	0	1	0.0 - 0	0.0-0	0	0	0	0	0	
2017^	12	1	0	1	0.0 - 0	0.0 - 0	0	0	0	0	0	
2018^	12	2	0	2	0.0 - 0	0.0-0	0	0	0	0	0	
2019	3	-	-	-	-	-	-	-	-	-	-	
Total	39	4	0	4	0.0-0	0.0-0	0	0	0	0	0	

<sup>\* -</sup> Granted a redshirt season

#### **OLIVEIRA'S CAREER HIGHS**

Tackles 1 • 4 times, most recent vs. Illinois (10/27/18)



## JOSEPH CHARLTON

P | 6-5 | 190 | RSR | 2L

Columbia, S.C. (A.C. Flora HS)

- 2019 Ray Guy Award Watch List
- 2018 Second Team All-SEC by Coaches
- Ray Guy National Punter of the Week 10/17/18
- 2017, 2018 SEC Academic Honor Roll

#### **QUICK HITS**

- Logged two punts for 91 yards, tallying a season-long, 45.5-yard average vs. No. 2/2 Alabama (9/14)
- Had five punts for 216 yards (43.2 avg) in 2019 season-opener vs. UNC (8/31), pinning two punts inside the 20 with a long punt of 59-yards in the second quarter
- Averaged 44.8 yards per punt as a redshirt junior, which ranked fifth in the SEC and 13th nationally
- His average of 44.8 yards was the single-best mark in school history, just ahead of Daren Parker (1989) and Sean Kelly (2015) at 44.3 yards
- Of his 48 total punts, 25 resulted in a fiar catch, 16 were pinned inside the 20, 15 traveled 50-plus yards and only two were touchbacks
- Named the Ray Guy National Punter of the Week after averaging 50.7 yards per punt, including a 61-yarder, vs. No. 22/22 Texas A&M (10/13/18)
- Had a season-best 66-yard punt at No. 17/17 Kentucky (9/29/18)
- In 2017, ranked sixth in the SEC and 30th in the nation averaging 43.5 yards per punt
- Booted a 73-yard punt in a road win at Missouri (9/8/17), the longest by a Gamecock since Marty Simpson had a 79-yard boot in 1992

#### **CHARLTON'S CAREER STATISTICS**

Year	GP	No.	Yards	Avg.	Long	TB	FC	<b>I20</b>	50+	
2017	13	55	2,390	43.5	73	4	13	15	17	
2018	13	48	2,152	44.8	66	2	26	16	15	
2019	3	7	307	43.9	59	0	2	3	3	
Total	29	110	4,849	44.1	<i>73</i>	6	41	34	35	

#### **CHARLTON'S 2019 SEASON HIGHS**

Punts	5 • vs. UNC (8/31)
Long Punt	59 • vs. UNC (8/31)
Punting Average	45.5 • vs. Alabama (9/14)

#### **CHARLTON'S CAREER HIGHS**

Punts	8 • vs. Michigan (1/1/18)
Long Punt	73 • at Missouri (9/8/17)
Punting Average	52.7 • vs. Clemson (11/25/17)

#### **CHARLTON'S 2019 GAME-BY-GAME STATISTICS**

Орр.	Punts	Yards	Avg.	Long	TB	FC	I20
vs. UNC (8/31)	5	216	43.2	59	0	2	2
vs. Char. So. (9/7)		-	-	-	-	-	_
vs. Alabama (9/14	) 2	91	45.5	55	0	-	1
at Mizzou (9/21)							
vs. Kentucky (9/28	3)						
at Georgia (10/12)							
vs. Florida (10/19)	)						
at Tenn. (10/26)							
vs. Vanderbilt (11/2	2)						
vs. App. State (11/9	)						
at Texas A&M (11/1	6)						
vs. Clemson (11/30	)						

#### CHARLTON IN THE CAROLINA RECORD BOOKS

Career			
Category	No.	Rank	Up Next
Punting Avg.	44.1	School Record	
Season			
Category	No.	Rank	Up Next
Punting Avg. (20	18) 44.8	School Record	

<sup>^ -</sup> at Maryland



## WILL 4

PK | 5-10 | 170 | RSR | 1L

Greenwood, S.C. (Emerald HS/Tusculum)

#### **QUICK HITS**

- Went 5-for-6 on PATs in a 72-10 win vs. Charleston Southern (9/7) in 2019 home opener
- Took over kickoff duties early in the season, finishing 2018 with 31 touchbacks on 41 kickoffs, averaging 62.1 yards per kick
- Connected on 18-of-29 field goal attempts and 52-of-59 PATs during his two seasons with Tusculum (Tenn.) College
- Was a first-team All-South Atlantic Conference selection in 2015
- Went through spring drills with the Gamecocks

#### **TOMMIE'S CAREER STATISTICS**

-Place	kicking-								
Year	GP	·	G-A	Pct	Long	; PAT	Г-А	Pts.	
2015*	11	1	1-14	.786	46	33-	-38	66	
2016*	11		7-15	.467	46	5 19-	-20	40	
2017				Dì	NP - Redsl	nirt			
2018	8		0-0	-	-	- (	0-0	0	
2019	3		-	-	-	- :	5-6	5	
Total	33	1	8-29	.621	46	5 <i>57</i> -	-64	111	
-Field	Goals-								
Year	M-A	Pct	01-19	20-29	30-39	40-49	50+	Lg	Blk
2015*	11-14	.786	0-0	6-7	4-6	1-1	0-0	46	0
2016*	7-15	.467	1-1	2-3	1-2	3-7	0-2	46	0
2017				Γ	NP - Red	shirt			
2018	0-0	-	-	-	-	-	-	-	-
2019	-	-	-	-	-	-	-	-	
Total	18-29	.621	1-1	8-10	5-8	4-8	0-2	46	0
* - at T	usculum								
-Kicko	offs–								
Year	No.		Yds	Avg.	TB	3 (	OB		
2018	41	2	2,547	75.6	31				
2019	17	1	,003	59.0	12	2	1		
Total	58	3	,550	61.2	43	3	2		

#### **TOMMIE'S 2019 SEASON HIGHS**

Points	5 • vs. Char. So. (9/7)
Extra Points Made	5 • vs. Char. So. (9/7)
Field Goals Made	
Field Goals Attempted	
Long Field Goal	

#### **TOMMIE'S CAREER HIGHS**

Points	11 • Virginia-Wise, 2015
	11 • Carson-Newman, 2016
Extra Points Made	6 • Limestone, 2015
Field Goals Made	3 • Carson-Newman, 2016
Field Goals Attempted	6 • Virginia-Wise, 2016
Long Field Goal	46 • Catawba, 2015
	46 • Carson-Newman, 2016

#### **TOMMIE'S 2019 GAME-BY-GAME STATISTICS**

Opp.	FGM-A	1-19	20-29	30-39	40-49	50+	Lg	Blk
vs. UNC (8/31)	-	-	-	_	-	-	-	-
vs. Char. So. (9/7)		-	-	-	-	-	-	-
vs. Alabama (9/14)	-	-	-	-	-	-	-	-
at Mizzou (9/21)								
vs. Kentucky (9/28)								
at Georgia (10/12)								
vs. Florida (10/19)								
at Tenn. (10/26)								
vs. Vanderbilt (11/2)								
vs. App. State (11/9)								
at Texas A&M (11/16	)							
vs. Clemson (11/30)								



## PARKER 43 White

PK | 6-5 | 200 | RJR | 2L

Mount Pleasant, S.C. (Wando HS)

#### **QUICK HITS**

- Had season-high 11 points (3 FGs, 2 XPs) vs. No. 2/2 Alabama (9/14); made a career-long 48-yard FG early in the fourth quarter
- Matched a career-long 47-yard field goal in the first half of a 72-10 win vs. Charleston Southern (7/9) in the home opener; also was 5-for-5 on extra points
- Went 2-for-3 on FGs in 2019 season-opener vs. UNC (8/31), all in the first half
- $\bullet$  Was successful on 58-of-62 attempts in 2018, going 13-for-16 on field goal attempts and 45-for-46 on extra points
- His 84 points scored T-10th on Carolina's all-time single-season scoring list with George Rogers in his Heisman Trophy winning season of 1980
- Earned co-SEC Special Teams Player of the Week accolades after going 3-for-3 (tied career-high FGs made) in the win vs. Missouri (10/6/18); made the game-winner in the rain with just 2 seconds remaining
- Joined the Gamecocks as a walk-on in January of 2017

#### WHITE'S CAREER STATISTICS

-Place	kicking-								
Year	GP	' ]	FG-A	Pct	Long	g PAT	Г-А	Pts.	
2017	13	1	4-25	.560	47	26-	-26	68	
2018	13	1	3-16	.812	42	2 45	-46	84	
2019	3		6-7	.857	48	3	9-9	27	
Total	29	Ĵ	3- <del>4</del> 8	.688	48	<i>80</i> -	-81	<i>179</i>	
-Field	Goals-								
Year	M-A	Pct	01-19	20-29	30-39	40-49	<b>50</b> +	Lg	Blk
2017	14-25	.560	0-0	6-6	4-5	4-12	0-2	47	0
2018	13-16	.812	1-1	5-5	5-6	2-4	0-0	42	0
2019	6-7	.857	0-0	1-1	2-2	3-3	0-1	48	0
Total	<i>33-48</i>	.688	1-1	12-12	11-13	9-19	0-3	48	0
-Kicke	offs–								
Year	No		Yds	Avg.	TE	3 (	OB		
2017	65	4	4,172	.642	44	Í	2		
2018	19	1	1,226	.645	12	2	0		
2019	-		-	-		-	-		
Total	84	4	5,398	.643	56	5	2		

#### WHITE'S 2019 SEASON HIGHS

Points	11 • vs. Alabama (9/14)
Extra Points Made	5 • vs. Charleston Southern (9/7)
Field Goals Made	3 • vs. Alabama (9/14)
Field Goals Attempted	3 • twice, last vs. Alabama (9/14)
Long Field Goal	48 • vs. Alabama (9/14)

#### WHITE'S CAREER HIGHS

Points	13 • vs. Missouri (10/6/18)
	13 • at Vanderbilt (9/22/18)
Extra Points Made	7 • vs. Coastal Carolina (9/1/18)
Field Goals Made	3 • most recent, vs. Missouri (10/6/18)
Field Goals Attempted	4 • vs. Arkansas (10/7/17)
Longest Field Goal	48 • vs. Alabama (9/14)

#### WHITE'S 2019 GAME-BY-GAME STATISTICS

Орр.	FGM-A	1-19	20-29	30-39	40-49	50+	Lg	Blk
vs. UNC (8/31)	2-3	-	-	2-2	-	0-1	39	-
vs. Char. So. (9/7)	1-1_	-	-	-	1-1	-	47	-
vs. Alabama (9/14)	3-3	-	1-1	-	2-2	-	48	-
at Mizzou (9/21)								
vs. Kentucky (9/28)	1							
at Georgia (10/12)								
vs. Florida (10/19)								
at Tenn. (10/26)								
vs. Vanderbilt (11/2)								
vs. App. State (11/9)								
at Texas A&M (11/16								
vs. Clemson (11/30)								