





### KENTUCKY WILDCATS (2-0, 0-0 SEC)

8/31	TOLEDO [SECN]	N, 38-24
9/7	E. MICHIGAN [SECNA]	N, 38-17
9/14	#9/8 FLORIDA* [ESPN]	7 p.m.
9/21	at Mississippi St.* [SECN or SECNA]	4 p.m.
9/28	at South Carolina*	TBA
10/12	ARKANSAS*	TBA
10/19	at Georgia*	TBA
10/26	MISSOURI*	TBA
11/9	TENNESSEE*	TBA
11/16	at Vanderbilt*	TBA
11/23	TENNESSEE MARTIN	TBA
11/30	LOUISVILLE	TBA

All times ET; \*SEC game; Home games in bold

### **#9/8 FLORIDA GATORS** (2-0, 0-0 SEC)

8/24	vs. Miami (Orlando)	W, 24-20
9/7	TENNESSEE MARTIN	W, 45-0
9/14	at Kentucky*	7 p.m.
9/21	TENNESSEE*	TBA
9/28	TOWSON	TBA
10/5	AUBURN*	TBA
10/12	at LSU*	TBA
10/19	at South Carolina*	TBA
11/2	vs. Georgia* (Jacksonville)	TBA
11/9	VANDERBILT*	TBA
11/16	at Missouri*	TBA
11/30	FLORIDA STATE	TBA

All times ET; \*SEC game; Home games in bold

### **ABOUT THE GAME**

### TV • ESPN

Play-by-Play Steve Levy Analyst **Brian Griese** Analyst Todd McShay Sideline Molly McGrath

### **RADIO • UK SPORTS NETWORK**

Play-by-Play Tom Leach Analyst Jeff Van Note Sideline Dick Gabriel

#### SATELLITE RADIO

Channel 203 - XM Channel 98 Sirius

### INTERNET RADIO • www.UKathletics.com

Live Audio - free; Live Stats

TICKETS • UKathletics.com

**HASHTAG • #BRINGIT** 

### SATURDAY, SEPT. 14 • 7 PM ET • ESPN **LEXINGTON, KY. • KROGER FIELD (61,000)**

### **SEC NATION ARRIVES FOR EASTERN DIVISION SHOWDOWN**

SEC Nation will travel to Lexington this week as Kentucky hosts No. 9/8 Florida in an early SEC East showdown in Saturday primetime. The game is set for a 7 p.m. ET kickoff and will air on ESPN.

The Wildcats come into the contest riding a five-game winning streak dating to last season and are 12-3 in their last 15 games, tied for the second-best record among SEC teams behind Alabama's 14-1 mark. They also ended a 31-game losing streak to Florida in 2018 when they knocked off the Gators 27-16 last September, catapulting the program to its first 10-win season in 41 years.

Through two games the Cats have delivered victories over a pair of well-regarded MAC teams, scoring 38 points in each. The running game found its groove against Eastern Michigan, churning out 239 yards on the ground and 6.1 yards per attempt. However, UK will have a new starting quarterback after Terry Wilson was lost for the season following an injury vs. EMU.

A defense looking for new stars to emerge after the departure of Josh Allen and the entire secondary has been solid as it incorporates a youth movement.

### **GAME CENTER - #BRINGIT**

**KENTUCKY WILDCATS** FLORIDA GATORS 2-0 (0-0 SEC) Record: 2-0 (0-0 SEC) Record: AP - RV; Coaches - RV Ranking: AP - 9; Coaches - 8 Ranking: Coach: Coach: Mark Stoops (Iowa, '89) Record: Record: 38-39 (7th season)

at UK: same vs. UF: 1-5

Last Game: W, 38-17, vs. EMU (9/7/19)

Series: Florida leads 51-18

Dan Mullen (Ursinus, '94) 81-49 (11th season) at UF: 12-3 (2nd season)

vs. UK: 8-2

Last Game: W, 45-0, vs. Tennessee Martin

(9/7/19)

Last Meeting: UK won, 27-16, in Gainesville on

9/8/18

### **OUICK NOTES**

- Kentucky is 2-0 on the season, dispatching of a pair of Mid-American Conference foes that included preseason Western Division favorite Toledo, as well as Eastern Michigan.
- The Cats now are 12-3 over their past 15 games. The record is tied for the second-best in the SEC over that span behind only Alabama (14-1). It's UK's best record in a 15-game span since Dec. 31, 1976 through Sept. 30, 1978, when the Wildcats were 12-2-1 during that time.
- With a 27-16 victory over Florida in Gainesville last season the Wildcats ended a 31-year losing streak in the series.
- This is coach Mark Stoops' seventh season in Lexington and the Wildcats have either matched or exceeded the previous season's win total in each of the past six seasons, making them the only program in FBS to accomplish that feat.
- Stoops' "recruit and develop" mentality culminated in 2018 with a 10-3 record, UK's best season in 41 years and only the third 10-win season in school history.
- UK's 5-3 SEC record also was the team's first winning league mark since 1977. The Cats finished second in the SEC Eastern Division.
- UK has allowed 24 points or less in 15 of its last 16 games. That is the best such stretch since October 14, 1978 to Sept. 6, 1980. UK allowed 24 points or less in 18 of 19 games in that stretch.
- UK has scored at least 38 points in a game in every season since 1997.
- UK has made 121 consecutive extra points, the seventh-longest active streak in the nation.
- UK scored 38 points in each of the first two games, first time that has happened since 2007.
- The UK offense already has delivered four scoring drives of at least 90 yards this season. UK has already matched the team total of four 90+ yard scoring drives from last season.
- WR Lynn Bowden Jr. reached 1,000 career receiving yards in the season opener and needs just three more catches to give him 100 for his career.
- Bowden was named to the Paul Hornung Award Honor Roll for his performance vs. Eastern Michigan where he totaled 137 all-purpose yards as well as a 32-yard pass completion.
- What production returns for the 2019 season? Forty-one letterwinners are back, including 10 starters: Logan Stenberg (LG), Drake Jackson (C), Lynn Bowden Jr. (WR), Terry Wilson (QB), Calvin Taylor Jr. (DE), Quinton Bohanna (NG), Jamar "Boogie" Watson (SLB), Kash Daniel (MLB), Blake Best (SNAP) and Max Duffy (P). The Cats also welcome the return of junior offensive tackle Landon Young who missed the 2018 season with a knee injury and sophomore defensive end Joshua Paschal who has been battling melanoma and only saw limited action in the final three games last season. Young played in all 13 games as a sophomore, starting in six at left tackle.





	SEC STANDINGS					
	EASTERN DIVISION					
	Team	SEC	Pct.	All	Pct.	
	Georgia	1-0	1.000	2-0	1.000	
	KENTUCKY	0-0		2-0	1.000	
	Florida	0-0		2-0	1.000	
	Missouri	0-0		1-1	.500	
	South Carolina	0-0		1-1	.500	
	Tennessee	0-0		0-2	.000	
	Vanderbilt	0-1	.000	0-2	.000	
WESTERN DIVISION						
	Team	SEC	Pct.	All	Pct.	
	Ole Miss	1-0	1.000	1-1	.500	
	Alabama	0-0		2-0	1.000	
	Auburn	0-0		2-0	1.000	
	LSU	0-0		2-0	1.000	
	Miss. State	0-0		2-0	1.000	
	Texas A&M	0-0		1-1	.500	
	Arkansas	0-1	.000	1-1	.500	

### **WEEK TWO IN SEC**

September 14 FLORIDA AT KENTUCKY 7 P.M.; ESPN

Arkansas State at Georgia Noon; ESPN or ESPN2 Kansas State at Mississippi State Noon; ESPN or ESPN2 Chattanooga at Tennessee

Noon; SEC Network Alabama at South Carolina

3:30 p.m.; CBS SE Louisiana at Ole Miss

4 p.m.; SEC Network Colorado State at Arkansas

4 p.m.; SEC Network

Kent State at Auburn

7 p.m.; ESPN2 or ESPNU

Lamar at Texas A&M

7 p.m.; ESPN2 or ESPNU

Northwestern State at LSU

7:30 p.m.; SEC Network SE Missouri State at Missouri

7:30 p.m.; SEC Network

All times ET

- Two starters have been lost for the season, QB Terry Wilson (injured vs. Eastern Michigan) and safety Davonte Robinson (injured during the summer).
- Junior transfer quarterback Sawyer Smith is expected to make his first start for UK after transferring from Troy over the summer as a graduate transfer.
- Smith entered the Eastern Michigan game for an injured Wilson in the third quarter and connected with Ahmad Wagner for a 54-yard scoring strike on his first pass attempt as a Wildcat. He finished the game 5-of-9 for 76 yards and two scores.
- Junior offensive tackle Landon Young was named SEC Offensive Lineman of the Week for his performance against Eastern Michigan. He graded at 91 percent, led the team with seven knockdown blocks and 24 blocks at the point of attack, did not allow any quarterback sacks or pressures and did not have any missed assignments or penalties.
- The pregame Catwalk presented by Chevy had a new addition this year. A partnership between Kentucky Children's Hospital, Kentucky College of Engineering and Toyota Motor Manufacturing Kentucky created a new and specially built pushcart vehicle that will provide a Kentucky Children's Hospital patient the chance to both accompany the Wildcats on the Cat Walk and attend a game at Kroger Field. A new patient will be chosen by the Kentucky Children's Hospital each week to participate. Offensive tackle and College of Engineering junior Luke Fortner helped design the cart.
- UK's five 2019 NFL draft picks (Allen, Lonnie Johnson Jr., Mike Edwards, Snell, George Asafo-Adjei) were the most since eight players (James Ramsey, Jim Kovach, Kelly Kirchbaum, Rod Stewart, Bob Winkel, Robert Hawkins, Dan Fowler and David Stephens) were chosen in 1979.

### **SEC NATION ARRIVES**

- The popular football road show SEC Nation hits Lexington for this week's Eastern Division showdown.
- On Saturday, it will air live from 10 a.m. to noon ET on location at the William T. Young Library in the central part of UK's campus.
- It is hosted by Marty Smith, Marcus Spears, Paul Finebaum and Tim Tebow.
- Fans are encouraged to attend the live recording and arrive early for a free SEC Nation t-shirt (200 available). Free food and gear will be available and fans will be eligible to win prizes. The visit will be SEC Nation's fifth to UK in the last six seasons.
- Free non-permit parking for SEC Nation is available in Parking Structure #2, accessible from University Drive near the William T. Young Library.

### **GAME PROMOTIONS / FLORIDA**

- It's UK Athletics Hall of Fame weekend, where six Wildcat greats will be honored for their accomplishments on and off the field while in Lexington. The class is headlined from a football perspective by quarterback Andre' Woodson (2004-07), who piloted the program's impressive run while going to back-to-back bowl games in 2006-07. Woodson was a two-time team and Music City Bowl MVP, led a victory over No. 1 LSU in 2007 and finished his career with 9,360 yards and 79 touchdowns through the air.
- Woodson also is Saturday night's honorary game captain.
- The Hall of Fame inductees also include DeMarcus Cousins (men's basketball), Henri Junghanel (rifle), A'dia Mathies (women's basketball), Vic Nelson (cross country/track) and Don Weber (cross country/track).

### **SCOUTING FLORIDA**

- Florida coach Dan Mullen is in his second season at Florida after a successful tenure at Mississippi State and previous stop in Gainesville as an assistant.
- The Gators are 2-0 on the season and 12-3 during Mullen's time as head coach.
- Florida earned a 24-20 win over Miami in the season opener, renewing the Sunshine State rivalry in the process. The Gators followed that up with a 45-0 shutout of Tennessee Martin on Saturday night.
- The Gators' offense has been excellent throwing the football with quarterback Feleipe Franks completing 78 percent of his passes for nearly 600 yards through two games. He's also rushed for 45 yards and a score.
- Defensively, Florida has unleashed a ferocious pass rush. The Gators have tallied 26 tackles for loss and 15 sacks in just two contests. Fourteen players have been credited with at least a half a sack to this point.
- The defense has been stingy, allowing just 247.5 total yards per game and 70.5 on the ground.

### **SERIES VS. FLORIDA**

- Florida leads the all-time series 51-18, including 21-10 in Lexington.
- Kentucky won 27-16 in Gainesville last season, ending a 31-year losing streak to the Gators.
- Four of the past five meetings have seen the outcome in doubt deep into the fourth quarter.







### **WEEK THREE POLLS**

		AP TOP 25
1	Clemson	
2	Alabama	
3	Georgia	
4	LSU	
5	Oklahoma	
6	Ohio State	
7	Notre Dame	
8	Auburn	
9	Florida	

10 Michigan Utah

11 Texas Penn State

Wisconsin Oregon

Texas A&M UCF

17 18 Michigan State

19 Iowa

Washington State 20

21 Maryland

22 **Boise State** 23 Washington

24 USC 25

Virginia RV KENTUCKY

2019 UK Opponents Receiving Votes: Miss. State

#### **COACHES TOP 25**

Clemson Alabama

Georgia

Oklahoma

LSU Ohio State

Notre Dame

Florida

Auburn

10 Michigan

Penn State 12 Utah

13

Texas 14 Wisconsin

15 Texas A&M

16 UCF

17 Oregon

18 Iowa

19 Michigan State

Washington State 20

Washington 21

**Boise State** 

23 Mississippi State

24 USC

Maryland

KENTUCKY

2019 UK Opponents Receiving Votes: n/a

### KENTUCKY IN THE POLLS

DATE	
------	--

### **COMPARISON STATS**

KENTUCKY		FLORIDA
2-0	Record	2-0
0-0	Conference Record	0-0
38.0	Scoring/game	34.5
441.5	Total Offense/game	423.5
207.5	Rushing/game	140.5
	Passing/game	
	Kickoff Returns (avg.)	
	Punt Returns (avg.)	
	Punting (avg)	
	Time of Possession	
	Third-Down Conv. (pct)	
	Fourth-Down Conv. (pct)	
	Points Allowed/game	
	Total Defense/game	
	Rushing Defense/game	
	Passing Defense/game	

- The last two meetings at Kroger Field have been decided by a total of six points: 14-9 in 2015 and 28-27 in 2017, both Gators wins.
- Kentucky outscored Florida 20-6 in the second half last season to score the victory.
- The Cats ran for 303 yards in the game, including 175 by Benny Snell Jr. and 105 by quarterback Terry Wilson.
- Wilson also threw for a pair of touchdowns, including a game-changing 54-yard strike to Lynn Bowden Jr. in the third quarter.
- UK linebacker Kash Daniel registered 11 tackles in the game.

### **KENTUCKY-FLORIDA CONNECTIONS**

- Kentucky has 19 players from the state of Florida: DT Abule Abadi-Fitzgerald (Lakeland), WR B.J. Alexander (Miami Gardens), WR Josh Ali (Hollywood), DB Jamari Brown (Sunrise), DB Cedric Dort Jr. (Palm Beach Gardens), DB Stanley Garner (Fort Lauderdale), WR DeMarcus Harris (Vero Beach), DL Davoan Hawkins (Lauderhill), WR Akeem Hayes (Hollywood), OL Kenneth Horsey (Sanford), OT Nick Lewis (Jacksonville), WR Chance Martin (Ruskin), TE Nik Ognenovic (Fort Lauderdale), WR Bryce Oliver (Fort Lauderdale), OT Jake Pope (Fort Lauderdale), QB Nik Scalzo (Fort Lauderdale), QB Sawyer Smith (Cantonment), WR Clevan Thomas Jr. (Miami) and LB Jordan Wright (Fort Lauderdale).
- Florida does not have a player on its roster from Kentucky.
- · Coach Mark Stoops spent six seasons as an assistant coach in the Sunshine State, including three years each with Miami (Fla.) and Florida State. During his time with the schools, they went a combined 64-13. Stoops also spent a year in 1996 on the South Florida coaching staff, helping build the Bulls in the start-up of the program before the 1997 kickoff.
- Co-offensive coordinator Darin Hinshaw is originally from Punta Gorda, Florida and was a standout quarterback at Central Florida from 1991-94. He set numerous school records for the Knights, finishing as the career leader in every major passing category, including yards (9,000) and TDs (82).
- Florida running backs coach Greg Knox coached at Ole Miss (1995-98) and Auburn (1999-2008) with Eddie Gran under head coach Tommy Tuberville. Gran was the special teams coordinator and running backs coach while Knox was the receivers coach and recruiting coordinator.
- Florida defensive line coach David Turner has had two tenures at Kentucky. He spent three seasons in Lexington from 2010-12, as well as the 1993 and 1994 seasons, helping the Wildcats advance to the 1993 Peach Bowl and 2010 BBVA Compass Bowl.

### A UK WIN WOULD...

- Give UK a second straight win over the Gators after a 31-year losing streak. It would be the first back-to-back wins over Florida since the 1976 and 1977 seasons.
- Be the Cats' first win in Lexington over the Gators since 1986, a 10-3 victory.
- Make UK 6-3 in its past nine SEC games.
- Push UK's winning streak to six games dating to last season.
- Push the Cats' record over the last 16 games to 13-3, second-best in the SEC.
- Improve UK's overall record at Kroger Field to 165-133-4 (.554).
- Improve coach Mark Stoops' record at home to 29-17 overall and 15-21 vs. SEC East foes.
- Give the Cats four wins in the past five games against ranked foes. The Cats went 3-1 vs. Top 25 teams in 2018, including a win at No. 25 Florida.



### **KENTUCKY BY THE NUMBERS**

	2019	Stoops
Record	2-0	38-39
SEC	0-0	17-31
West		
East	0-0	15-21
Non-Conference	2-0	21-8
Home		
Road	0-0	9-19
Neutral site	0-0	1-3
Night		
Day	1-0	20-21
TV Games		
ABC	0-0	1-0
CBS		
ESPN		
ESPNU		
ESPN2		
ESPNews		
SEC Network		
Fox Sports South		
CBS Sports Network	0-0	1-0
UK scores on 1st possession		
Opp scores on 1st possession		
UK scores first		
Opponent scores first		
UK leads after 1st quarter		
Opponent leads after 1stQ		
Teams are tied after 1stQ		
UK leads at halftime		
Opponent leads at halftime		
Teams are tied at halftime		
UK leads after 3rd quarter		
Opponent leads after 3rdQ		
Teams are tied after 3rdQ		
Game goes to overtime	0-0	1-2
Scoring less than 20 pts		
Scoring 20+ points		
Scoring 30+ points		
Allowing less than 20 pts		
Allowing 20+ points		
Allowing 30+ points	0-0	5-26
UK has more total yards		
Opp. has more total yds		
UK has more rushing yards		
Opp. has more rushing yards		
UK has more passing yards		
Opp. has more passing yards		
Rushing for < 100 yds		
Rushing for over 100 yards		
Rushing for 200+ yards		
Passing for 200+ yards		
Passing for 300+ yards	0-0	6-4
UK has 100-yard rusher		
Opp. has 100-yard rusher	0-0	9-27
N	0.0	
No turnovers		
One or two turnovers		
3 or more turnovers		
No takeaways		
3 or more takeaways		
UK has more penalties		
Opp. has more penalties		
Teams have equal penalties	0-0	6-3
UK has more TOP	2.0	26 12
Opp. has more TOP		
Opp. has more for	0-0	11-2/
UK defense scores	0-0	7-5
Opponent defense scores		
UK returns KO/Punt for TD		
Opp. returns KO/Punt for TD		
opp. returns ko/Funt for TD	0-0	0-4
Playing on natural grass	0.0	11 24
Playing on artificial surface In blue uniforms		
In white uniforms		
In blue unis/white pants		
In blue uniforms / grey pants		
In blue uniforms/grey pants In grey uniforms		
In grey uniforms		
or cy annorms/ blue pants		3-4

### **MILESTONES TO WATCH**

- Junior WR Lynn Bowden Jr. has 97 career receptions and needs three more to become the 17th Wildcat player to catch at least 100 passes in his career.
- Bowden became the 30th player in school history to reach 1,000 career receiving in the season opener and now has 1,086 in his career. He needs 25 more to move up to No. 26 with Javess Blue (2013-14).
- Bowden has returned two punts for a touchdown in his career, both coming during the 2018 season. With one more return to the house he would join Dicky Lyons Sr. (1966-68) and Larry Carter (1976-79) in a tie for second on the career list with three punt return touchdowns.
   Derek Abney (2000-03) holds the school record with six.
- Bowden has 1,487 kickoff return yards in his career, which ranks fifth on UK's all-time list. He
  needs 73 to surpass Kurt Johnson (1989-92) for fourth. Derek Abney holds the record with 2,315.
- With 13 more kickoff return yards Bowden will become just the third player in school history to have at least 1,500 career kickoff return yards and 1,000 career receiving yards (Derek Abney and Keenan Burton).
- Junior P Max Duffy has averaged 45.5 yards per punt for his career on 69 punts, which would be the highest average in school history once he reaches the minimum of 75 punts. The current high-water career mark is Glenn Pakulak's 44.4 from 2000-02 (134 punts).
- Head coach Mark Stoops has 38 career victories at Kentucky. He needs one more to tie Rich Brooks (2003-09) for fifth on the school's all-time list.

### CATS VS. THE RANKED

- Kentucky has played 249 ranked teams in the Associated Press Poll in its history. The Cats are 44-200-5 in those games.
- UK went 3-1 vs. ranked teams in 2018 with wins over No. 12 Penn State, No. 14 Mississippi State and No. 25 Florida. The Cats fell to No. 6 Georgia.
- The Cats are 5-4 against ranked teams since 2015. The wins were over No. 12 Penn State, No. 14
   Mississippi State and No. 25 Florida (2018), No. 11 Louisville (2016) and No. 25 Missouri (2015).
- Wins vs. UF and MSU gave UK consecutive wins over ranked foes for the first time since 1976-77.

### **LAST SATURDAY**

- UK knocked off its second straight MAC foe with a 38-17 win over Eastern Michigan.
- It was UK's seventh consecutive non-conference victory and 12th overall win in the past 15 games, tied for the second-best record among SEC schools over that span.
- Junior wide receiver Lynn Bowden Jr. caught seven passes for 54 yards and a touchdown, rushed twice for 17 yards and completed a 32-yard pass to quarterback Terry Wilson.
- Redshirt freshman running back Kavosiey Smoke delivered a career-high 92 rushing yards and a score on just 11 carries, including a 32-yard scamper for a touchdown.
- With game stats available since 1946, Smoke is the first UK player to have scoring runs of at least 32 yards in each of the first two games of the season. He also had a 40-yarder last week vs. Toledo.
- Junior transfer quarterback Sawyer Smith entered the game for an injured Wilson in the third quarter and connected with Ahmad Wagner for a 54-yard scoring strike on his first pass attempt as a Wildcat. He finished the game 5-of-9 for 76 yards and two scores.
- Wagner, a senior receiver, hauled in three passes for 71 yards and his first career touchdown. He also drew three pass interference penalties during the game one negated by an offsetting UK penalty and the other on his touchdown catch.
- Wagner has drawn eight pass interference calls in 14 career targets.
- Junior running back Asim "AJ" Rose had a career-high 17 carries for 82 yards, including an eightyard touchdown run.
- Rose and Smoke each have a rushing touchdown in the first two games of the season, first UK
  teammates to tally rushing TDs in the first two games since Tony Dixon and Alfonso Smith in
  2007.
- Senior linebacker Kash Daniel picked off his first career interception. He added five tackles.
- Senior safety Jordan Griffin had his first interception of the season, the second of his career. He
  also notched the first quarterback sack of his career and had a career-high two pass breakups.
- Sophomore linebacker Josh Paschal had five tackles, including a career-high two tackles for loss.
- Sophomore wide receiver Allen Dailey Jr. made his first collegiate start and true freshman safety Moses Douglass made his first collegiate appearance.

### **WILSON OUT FOR SEASON**

• Junior quarterback Terry Wilson will miss the remainder of the 2019 season because of a torn







TRACKING KENTUCKY'S OPPONENTS					
Opponent	UK vs. Opp	Opp. Record	Last Game	Next Game	
vs. Toledo	Aug. 31	0-1	L, 24-38, at Kentucky	vs. Murray State - Sept. 14	
vs. Eastern Michigan	Sept. 7	1-1	L, 17-38, at Kentucky	at Illinois - Sept. 14	
vs. Florida	Sept. 14	2-0	W, 45-0, vs. Tennessee Martin	at Kentucky - Sept. 14	
at Mississippi State	Sept. 21	2-0	W, 38-15, vs. Southern Miss	vs. Kansas State - Sept. 14	
at South Carolina	Sept. 28	1-1	W, 72-10, vs. Charleston Southern	vs. Alabama - Sept. 14	
vs. Arkansas	Oct. 12	1-1	L, 17-31, at Ole Miss	vs. Colorado State - Sept. 14	
at Georgia	Oct. 19	1-0	W, 63-17, vs. Murray State	vs. Arkansas State - Sept. 14	
vs. Missouri	Oct. 26	1-1	W, 38-7, vs. West Virginia	vs. Southeast Missouri - Sept. 14	
vs. Tennessee	Nov. 9	0-2	L, 26-29 (2 OT), vs. BYU	vs. Chattanooga - Sept. 14	
at Vanderbilt	Nov. 16	0-2	L, 24-42, at Purdue	vs. LSU - Sept. 21	
vs. Tennessee Martin	Nov. 23	1-1	L, 0-45, at Florida	at Southern Illinois - Sept. 14	
vs. Louisville	Nov. 30	1-1	W, 42-0, vs. Eastern Kentucky	vs. Western Kentucky - Sept. 14	

patellar tendon in his left knee that will require surgery.

- Wilson was injured late in the third quarter of UK's win over Eastern Michigan. In two games this
  season, Wilson completed 33 of 52 passes (63.5 percent) for 360 yards and two touchdowns. He
  also had 44 net rushing yards and a TD. In the 2018 season, he completed 67.2 percent of his
  passes for 1,889 yards and 11 touchdowns, also running for 547 net yards and four TDs.
- The junior from Oklahoma City, Okla., has started all 15 games since his arrival last season. He has led Kentucky to a 12-3 record, including UK's first winning Southeastern Conference mark since 1977 and a VRBO Citrus Bowl championship. He is one of the most historically significant quarterbacks in Kentucky annals. Starting lineups are available since 1993, however it is likely that Wilson's 12-3 record in his first 15 starts is matched only by College Football Hall of Famer Vito "Babe" Parilli. As Kentucky's quarterback in 1949-51, Parilli likely led his Wildcats to a 12-3 record in his first 15 starts a 9-3 record in 1949 and a 3-0 mark to begin the 1950 season.
- Sawyer Smith, a graduate transfer from Troy who is in his junior season of eligibility, is expected
  to gain the starting job. He completed 5 of 9 passes for 76 yards and two touchdowns vs.
  Eastern Michigan.

### **AHMAD FLAG-NER**

- Kentucky's secret weapon on offense might just be the presence of Ahmad Wagner, a.k.a. "Ahmad Flag-ner" (h/t Curtis Burch).
- What's interesting to note about Wagner is that in 2018, he was thrown four passes, three of
  which drew a pass interference call on the defense. Wagner, a 6-foot-5, 238-pound receiver, is
  in his final year of eligibility after transferring from Iowa where he played three seasons on the
  basketball team.
- The knack for drawing pass interference calls carried over into UK's opener, when he was
  targeted five times, catching three passes and drawing flags on the other two. Against EMU,
  he caught three passes and received three pass interference calls -- one of which was offset
  because of a UK penalty and one which actually occurred on his 54-yard touchdown reception.
- He now has been targeted 14 times in his career, with six catches for 128 yards and eight pass interference penalties drawn (one catch and PI occurred on the same play).
- Of course, the most important such flag was in 2018 at Missouri when Terry Wilson lofted a ball
  into the end zone on the final play of the game and the Cats needing a touchdown. Wagner drew
  pass interference and on the ensuing untimed snap Wilson hit C.J. Conrad for the game-winning
  touchdown pass.

### **OFFENSIVE PREVIEW**

- "Balance" has been the hallmark of the Kentucky offense under Eddie Gran, UK assistant head coach for offense. The Wildcats have totaled more than 2,000 rushing yards and 2,000 passing yards in all three seasons that Gran has been here. Prior to Gran's arrival, this had been accomplished in only two seasons total in school history.
- The Cats have averaged at least 25.5 points per game in all three seasons, only the third time in school history UK averaged at least 25.5 in three straight years.
- In the Gran era, UK has rushed for 7,738 yards, best three-year total since the 1970s, when Kentucky ran the ball almost exclusively.
- UK has had a 1,000-yard rusher in three straight seasons (Boom Williams, Benny Snell Jr.); prior
  to this, UK had never had 1,000-yard rushers in back-to-back seasons, let alone three straight
  seasons.
- Despite having starting quarterbacks who had never played in a major-college game in 2016 (Stephen Johnson) and 2018 (Terry Wilson), UK won 24 games over three seasons and went to three straight bowl games.
- Two wide receivers (Garrett Johnson and Dorian Baker) and one tight end (C.J. Conrad) became 1,000-yard career receivers during the last three seasons.

### 100-YARD RUSHERS

Player	2019	Career	'18 Opponent
A.J. Rose		2	C. Michigan
			Louisville
Terry Wilson		1	Florida

### **100-YARD RECEIVERS**

Player	2019	Career	'18 Opponent
Lynn Bowden Jr.		1	Missouri

### **INTERCEPTIONS**

Player	2019	Career
Jordan Griffin	1	2
Kash Daniel	1	1
DeAndre Square	1	1
Tyrell Ajian		1
Jamin Davis		1

### **TRACKING SACK LEADERS**

Player	2019	Career	
T.J. Carter	1.0	5.0	
Josh Paschal	1.0	4.5	
Calvin Taylor Jr.	1.0	4.0	
Jordan Griffin	1.0	1.0	
Jordan Wright	1.0	1.0	
Boogie Watson	0.5	7.5	
DeAndre Square	0.5	1.5	
Phil Hoskins		3.0	
Chris Oats		2.0	
Quinton Bohanna		1.5	
Kash Daniel		1.0	
Marquan McCall		1.0	

### **DOUBLE-FIGURE TACKLERS**

Player	2019	Career
DeAndre Square	1	1
Kash Daniel		3



### **2019 INJURY REPORT**

WR Isaiah Epps - Out indefinitely - left foot fracture

S Davonte Robinson - Out for the season right quadriceps injury

QB Nik Scalzo - Out for the season - torn ACL in right knee

QB Terry Wilson - Out for the season - torn patellar tendon in left knee

### **STAT SUPERLATIVES**

Most Games Played (min. 30): Blake Best (41), Kash Daniel (41), Logan Stenberg (40), T.J. Carter (39), Jordan Griffin (35), Justin Rigg (30)

Most Games Started (min. 20): Logan Stenberg (28), Drake Jackson (22)

Consecutive Games Started (min. 12): Logan Stenberg (28), Drake Jackson (22), Max Duffy (15), Terry Wilson

Consecutive Games with a Tackle (min. 12): Kash Daniel (15)

Consecutive Games with a Reception (min. 5): Lynn Bowden Jr. (16)

### **#LAFAMILIA**

Kentucky football has several set of sons playing for fathers who were former Wildcats or who are currently working for UK Football:

- · Senior OLB Elijah Barnett is the son of former Wildcat, Oliver Barnett (1986-89).
- Redshirt-freshman TE Brendan Bates is the grandson of former UK basketball player Gene Neff (1951-52).
- Sophomore WR Zac Berezowitz is the son of UK Football's chief of staff Dan Berezowitz. Identical twins Brayden and Bryan serve as a graduate assistant and student assistant in the football office, respectively.
- Sophomore center Tyler Couch is the son former Cat, the late Joey Couch (1988-91).
- Freshman DB Moses Douglass is the son of former Wildcat Maurice Douglass (1984-85).
- Sophomore WR Darren Edmond is the son of UK Football's director of performance Corey Edmond.
- · Senior TE Drew Schlegel is the son of former Wildcat Mike Schlegel (1992-95).
- We have brothers, too. Walk-on defensive ends Richard and Alex Brascom of Louisville, Ky., are fraternal twins.

- UK has won 24 games in three seasons, the most in school history since 1949-51.
- The Wildcats were picked fifth in the 2018 SEC East preseason polls by the media but finished tied for second with a 5-3 record. It tied UK's highest finish (also 2016) since the league split into divisions in 1992.

### Quarterbacks

2018 Starters Returning/Lost: 1/0 2018 Letterwinners Returning/Lost: 1/1

- Junior Terry Wilson won the starting job at the start of the 2018 season and led the Wildcats to their first 10-win season since 1977. The 10 wins are the most for a first-year starting QB in school
- Nicknamed "Terry Touchdown" in high school, the signal caller completed 67.2 percent of his passes for 1,889 yards and 11 touchdowns. He was also a dangerous runner as he compiled 547 net rushing yards and four TDs. Wilson, who redshirted as a freshman at Oregon, threw for 2.133 yards and 26 touchdowns in one junior college season.
- Wilson ranked 13th nationally in completion percentage.
- Wilson was the "Manning Quarterback of the Week" after accounting for 256 yards total offense and three touchdowns (one rushing, two passing) in the win at Florida last season.
- Sophomores and Kentucky natives Walker Wood (Lexington) and Kolbe Langhi (Hopkinsville) will also compete for playing time along with freshmen signal callers Amani Gilmore (Amite, La.) and and Troy transfer, Sawyer Smith, a junior from Cantonment, Fla.
- True freshman Nik Scalzo (Fort Lauderdale, Fla.) is out for the season after suffering a torn ACL in preseason camp.
- Smith played in all 13 games last season for Troy, starting the final seven games for coach Neal Brown, a former Kentucky wide receiver and offensive coordinator. Smith went 5-2 as the starter, completing 144-of-229 passes for 1,669 yards and 14 touchdowns. He also rushed for 191 yards and a score. The 6-foot-3, 219-pounder graduated from Troy in July 2019 with a degree in social science and is working on a master's degree in sport leadership at UK.

### Running Backs

2018 Starters Returning/Lost: 0/1 2018 Letterwinners Returning/Lost: 1/2

- The biggest question mark of the 2019 season is who will succeed UK's all-time leading rusher and All-American Benny Snell Jr.? Before foregoing his senior season and declaring for the NFL Draft, Snell set just about every rushing record at UK, including becoming the first player in school history to rush for 1,000 yards or more in three straight seasons. Ready to fill those shoes is junior A.J. Rose. The Eagle Scout totaled 72 carries for 442 yards and five touchdowns last season, finishing third on the team in rushing behind Snell and Wilson (QB). Despite just 72 carriers, he still averaged 6.2 yards per rush, highest on the team with at least 70 attempts.
- · Also looking to make names for themselves after redshirting last season are Christopher Rodriguez and Kavosiev Smoke. Rodriguez appeared in three games last season and Smoke played in two. Both have received praise from running backs coach Eddie Gran as they strive to be the heir apparent to Snell.
- · Redshirt freshman Tyler Markray got reps in spring practice, his first action since a knee injury sidelined him after playing in just five games as a senior in high school.
- True freshman Travis Tisdale of Valdosta, Ga., was ranked the nation's No. 18 running back by ESPN and the No. 11 all-purpose back nationally out of high school. He posted impressive numbers at Lowndes High School, rushing for 1,903 yards and 21 touchdowns.
- In 2018, the Cats rushed for 2,592 yards and 27 rushing touchdowns (tied for third in school history).

#### **Wide Receivers**

2018 Starters Returning/Lost: 1/2 2018 Letterwinners Returning/Lost: 14/3

- Wide receivers coach Michael Smith is in his second season with the Wildcats and will have to rely on a plethora of young talent as five of UK's top seven receivers are gone from last season (C.J. Conrad, Snell, David Bouvier, Dorian Baker and Tavin Richardson).
- Smith's meeting room goes 15 deep and includes Lynn Bowden Jr., whose speed and elusiveness make him a breakaway threat anytime he has the ball. Last season, he set the UK record for most pass receptions by a sophomore with 67 catches. He also led the team with 745 receiving yards, averaging 11.1 yards per catch.
- Kentucky had 15 different players catch passes last season and nine of them return in 2018, including six wideouts (Bowden, Josh Ali, Isaiah Epps, Clevan Thomas Jr., Allen Dailey Jr. and







Akeem Hayes).

- Letter winners Josh Ali (10 catches for 115 yards and one TD in 2018), Allen Dailey (2 catches for 38 yards and one TD in 2018), Isaiah Epps (8 catches for 76 yards in 2018) and Ahmad Wagner are back and looking to make an impact.
- Redshirt freshmen B.J. Alexander, Akeem Hayes, and Bryce Oliver are also emerging pass catchers.
- Mid-year enrollee and true freshman DeMarcus Harris of Vero Beach, Florida said he enrolled
  early to get a jump-start as a college athlete and to learn from Coach Smith. After becoming the
  Treasure Coast's career record holder for receiving yards (2,864), he's looking to pick up where
  he left off last season. Louisville native Tae Tae Crumes is another true freshman looking to
  make an impact. He caught 42 passes for 877 yards as a senior at Butler in 2018.

### Tight Ends

2018 Starters Returning/Lost: 0/1 2018 Letterwinners Returning/Lost: 2/1

- Saying that three-year starter and three-time Mackey Award Watch List member C.J. Conrad will be tough to replace is an understatement. Conrad was second on the team in receptions (30 catches for 318 yards and three scores) and ended his illustrious career at No. 29 on UK's career receiving yards chart. He is currently on the practice squad with the N.Y. Giants. However, tight ends coach Vince Marrow thinks he has just the right players to fill the void of Conrad.
- The front-runner is junior Justin Rigg who played in all 13 games last season and caught four
  passes for 45 yards. He scored his first collegiate touchdown on a fumble recovery in the end
  zone on the first play of the second quarter last week vs. Toledo.
- Redshirt freshmen Brenden Bates and Keaton Upshaw were highly touted out of high school and both used a redshirt last season. Upshaw sat out last season due to a season-ending knee injury and was healthy during fall camp. Bates played in two games last season and is looking for an opportunity to show what he can do. True freshman Nik Ognenovic of Fort Lauderdale, is 6-foot-5 and a gifted athlete who caught 11 passes for 170 yards and a touchdown in helping Cardinal Gibbons win the program's first state title in Class 5A.

#### Offensive Line

2018 Starters Returning/Lost: 3/3
2018 Letterwinners Returning/Lost: 8/2

- Offensive line coach John Schlarman can be described in one word tough. The 2018 Capital
  One Orange Bowl-FWAA Courage Award nominee was diagnosed with an undisclosed
  cancer in the summer of 2018. Despite his health issues, he has coached through countless
  chemotherapy treatments and has not missed a practice or a game.
- Schlarman was a four-year starter with the Wildcats from 1994-97. He is entering his seventh season at UK.
- The O-line boasts three returning starters (which includes Landon Young) who helped Benny Snell Jr., become the first player in school history with 1,000 rushing yards in three consecutive seasons.
- The O-line returns 49 career starts, including 29 from 2018.
- At left tackle, the biggest story line is the return of junior Landon Young who sat out the entire 2018 season with a knee injury. As a sophomore, he started six games and has looked poised to regain his starting spot.
- The graduation of George Asafo-Adjei, selected in the seventh round of the NFL Draft by the N.Y. Giants, freed up the right tackle spot. Sophomores Darian Kinnard and Naasir Watkins, who both saw significant action last season, look to battle for the starting job.
- At left guard, three-year starter Logan Stenberg deciding to come back for his senior season
  was a big boost. He's a preseason second-team All-American by Sporting News and will provide
  leadership and experience on the line. Junior Luke Fortner provides depth in that spot and true
  freshman Eli Cox is looking for a spot in the rotation.
- Another one of those big question marks is who will replace First Team All-American and All-SEC performer Bunchy Stallings at right guard? Senior Mason Wolfe has the most experience after seeing action in 12 games last season. Also battling for the spot are sophomore Austin Dotson and redshirt freshman Kenneth Horsey. An interesting note about Horsey he had open-heart surgery in April of 2018.
- The center spot looks to be locked up by junior Drake Jackson who has 20 consecutive starts under his belt. Redshirt freshman Quintin Wilson is an additional option as well as walk on Tyler Couch.

### **SPECIAL TEAMS PREVIEW**

• Special teams coordinator Dean Hood brings a wealth of knowledge to the program as he enters his 32nd year of college coaching.

### **CATS SCRATCHES**

### SOPH • DT • ABULE ABADI-FITZGERALD

- Born in Yenagoa, Nigeria
- Moved to United States at age 12

#### r-FRESHMAN • TE • BRENDEN BATES

- Parents, Doug and Kelly, and brother, Doug, all played/play Division I-A sports
- Grandfather is former UK Basketball player Gene Neff

#### SENIOR • LB • ELIJAH BARNETT

 Dad, Oliver, played at UK from 1986 to 1989 and finished as the Cats' all-time sacks leader, a record that stood until Nov. 17, 2018 when Josh Allen broke it

### SENIOR • LB • KASH DANIEL

- Father, Scott, was a former professional bass fisherman
- Kash was a member of the 2019 UK Bass Fishing Team

#### FRESHMAN • DB • MOSES DOUGLASS

 Father, Maurice, was a defensive back at Kentucky from 1984-85 and went on to an 11-year career with the Chicago Bears and New York Giants

#### JUNIOR • P • MAX DUFFY

- Currently 26 years old, the oldest player on the team ... Turns 27 in April of 2020
- Second straight punter from Australia, following Matt Panton

### r-FRESHMAN • OL • KENNETH HORSEY

- Had open-heart surgery in April of 2018
- Competed in martial arts for 14 years

### JUNIOR • C • DRAKE JACKSON

• Family owns and operates a popular barbeque business in Kentucky

### JUNIOR • RB • A.J. ROSE

- Earned an Eagle Scout, the highest achievement or rank attainable in the Boy Scouting program of the Boy Scouts of America
- Only four percent of Boy Scouts are granted this rank after a lengthy review process
- UK associate athletics director for marketing, Nathan Schwake, recently named his baby girl AJ (Amory Juliet) Rose Schwake after him

### SENIOR • TE • DREW SCHLEGEL

• Dad, Mike, was a tackle and a team captain at Kentucky from 1992-95

#### r-JUNIOR • OT • LANDON YOUNG

 Runner-up in both shotput and discus at 2013 USATF National Junior Olympics Track and Field Championships

### CATS SCRATCHES CONTINUED

• Won the 2016 state wrestling title

#### IF THE TEAM HAD A BAND:

Singers: Kash Daniel, Darren Edmond, Xavier

Peters, Ahmad Wagner

Dancers: Abule Abadi-Fitzgerald, Brenden

Bates (excellent worm) Tap dancer: Boogie Watson Drummer: Cedric Dort Jr. Piano: Darren Edmond Trombone: Shawn Lawson

Beat creators: Davoan Hawkins, Qua Mahone,

Jaylen Scott

### **HONORING THE CATS IN 2019**

#### Quinton Bohanna:

\* Fourth-Team Defense Preseason All-SEC (Athlon Sports)

### Lynn Bowden Jr.:

- \* Paul Hornung Award Honor Roll, Week Two (9/9/19)
- \* Second-Team Offense; Third-Team Specialist Preseason All-SEC (Athlon Sports, Media)
- \* Second-Team All-Purpose; Third-Team Offense, Specialist Preseason All-SEC (Coaches)

### **Kash Daniel:**

\* Third-Team Defense Preseason All-SEC (Athlon Sports, Media)

### Drake Jackson:

- \* First-Team Offense Preseason All-SEC (Athlon Sports)
- \* Third-Team Offense All-SEC (Coaches, Media)

### DeAndre Square:

\* National Defensive Team of the Week for the Toledo Game - (Pro Football Focus)

#### Logan Stenberg:

- \* Second-Team Preseason All-American (Sporting News)
- Second-Team Offense Preseason All-SEC (Athlon Sports, Coaches)
- Third-Team Offense All-SEC (Media)

#### **Landon Young:**

- \* SEC Offensive Lineman of the Week (9/9/19)
- \* Fourth-Team Offense Preseason All-SEC (Athlon Sports)



- Graduating senior Miles Butler made 7 of 11 field goals in 2018 and all 40 extra points. Looking to replace his production is redshirt freshman Chance Poore. He made 2-of-4 field goal attempts and all three extra-point tries in three games last season. He was the No. 1 punter/kicker in the 2018 class by ProKicker.com.
- Australian transplant Max Duffy will once again handle the punting duties. Duffy ranked sixth in the SEC and 14th nationally with a 44.8-yard average in 2018. Half of his punts, 30 of 60, were within the opponent 20-yard line, yet he also had only two touchbacks. He arrived in the United States as an early enrollee in January of 2018.
- Senior Grant McKinniss handled the kickoff duties and had 31 touchbacks last season.
- Senior Blake Best is the snapper for punts, field goals and PATs. He has handled FG/PATs the last three seasons and is adding punt snaps this year.
- Kickoff return specialist, Lynn Bowden Jr., returned 25 kickoffs for an average of 21.6 yards in 2018. He had two punt returns for TDs on just five total returns, a 58-yard punt return for a TD vs. Penn State and 67-yarder at Missouri. Bowden was one of just three players nationally with two punt returns for a TD.

### **DOMINANT DUFFY**

- UK punter Max Duffy continues to be an absolute weapon for the Cats, dominating the field position game with his booming and accurate leg. The Australian punter and Ray Guy Award candidate remains on pace to average the most yards per punt for his career once he reaches the 75-punt threshold. He currently is average 45.52 on 69 kicks, well above the current high-water career mark - Glenn Pakulak's 44.43 from 2000-02 (134 punts).
- Duffy made a huge impact in Kentucky's win over Toledo.
- Punted six times for a 54-yard average, the second-highest single-game average in school history (min. 5 punts).
- He became the fifth different SEC punter since 2000 to average at least 54 yards per punt in a single game (min. six punts), and the first to do so since Florida's Johnny Townsend vs. Georgia on Oct. 28, 2017.
- Every punt was at least 53 yards, other than a 46-yarder that was downed on the 3-yard line.
- Toledo did not score on those possessions and UK scored 24 points on subsequent possessions.
- Punt chart and results:
  - 55 yards, Toledo began on 20 and punted, set up UK touchdown
  - 56 yards, Toledo began on 13 and punted, set up UK touchdown
  - 46 yards was downed at 3-yard line, set up end of first half
  - 53 yards, Toledo began on 29 and fumbled, set up UK field goal
  - 53 yards, Toledo began on 17 and punted
  - 61 yards, Toledo began on 33 and punted, set up UK touchdown
- For the second week in a row, his punting made a huge impact in Kentucky's win over EMU.
- Punted three times, with the three punts forcing Eastern Michigan to start on its own 8, 11 and 13-yard lines
- Average starting field position for EMU after Duffy's punts was inside its own 11-yard line.
- EMU did not score following any of his punts, helping set up UK touchdowns on both of its subsequent possessions (a third EMU possession ended the half).
- Punt chart and results:
  - 35 yards, was downed at 8-yard line, EMU punted, set up UK touchdown 56 yards was downed at 11-yard line, set up end of first half
  - 39 yards was fair caught at 13-yard line, EMU punted, set up UK touchdown
- For the season, averaging 50.4 yards per punt with a team net of 49.8 yards







### **2019 TEAM CAPTAINS**

Five players were voted team captains by their peers on Friday, Aug. 30. They are Lynn Bowden Jr., Kash Daniel, Josh Paschal, Logan Stenberg and Terry Wilson. The four game captains for each game will be decided on a week-by-week basis. They are listed below.

roledoLynn Bowden Jr., Kash Daniel, Logan Stenberg, Terry Wils	on
Eastern Michigan Lynn Bowden Jr., Kash Daniel, Josh Paschal, Terry Wils	on
lorida	BD
Miss. State T	BD
South Carolina	BD
Arkansas	
Georgia	BD
Missouri	BD
「ennessee T	BD
/anderbiltT	BD
Fennessee Martin	BD
.ouisvilleT	BD
· · · · · · · · · · · · · · · · · · ·	

### **CONSECUTIVE PAT KICKS MADE**

• Kentucky currently has the seventh-longest active streak of consecutive PAT kicks. Three kickers have contributed to the streak in Austin MacGinnis, Miles Butler, Chance Poore.

School	Streak	Start Date	# of Kickers
Auburn	280	Nov. 16, 2013	4
Georgia	257	Oct. 4, 2014	5
Ohio State	185	Oct. 22, 2016	3
Utah State	150	Nov. 5, 2016	4
Wisconsin	149	Nov. 5, 2016	2
Northern Illinois	127	Sept. 3, 2016	2
Illinois	121	Sept. 5, 2016	4
Kentucky	121	Sept. 17, 2016	3

### **DEFENSIVE PREVIEW**

- Kentucky has a new defensive coordinator in Brad White, who joined the staff in 2018 as outside linebackers coach. White was promoted after Matt House accepted the linebackers position with the Kansas City Chiefs.
- White welcomes back 19 returning letterwinners, including four starters.
- UK started 19 different players on defense last season and five (OLB Josh Allen, DT Adrian Middleton, SS Mike Edwards, CB Derrick Baity and CB Lonnie Johnson Jr.) started in all 13 games.
- The good news is that 11 of those 19 players who started at least one game, return for the 2019 season.
- Also, of a possible 143 total starts (13 games, 11 starts per game), 66 total starts return on defense in 2019.
- Last season, UK ranked sixth nationally in scoring defense, allowing just 16.8 points per game.
  The defense also ranked 23rd nationally and fourth in the SEC in total defense yards per game
  (338.2), 18th in passing yards allowed (188.3) and 36th nationally in team passing efficiency
  defense (119.06 rating points).
- The 16.8 points per game in 2018 was the best since the 1979 defense allowed 13 points per contest.
- The positions where a starter from 2018 does not return are outside linebacker (Josh Allen), two
  cornerback spots (Derrick Baity and Lonnie Johnson Jr.), strong safety (Mike Edwards), free safety
  Darius West, weakside linebacker (Jordan Jones) and defensive tackle (Adrian Middleton).

### Linebackers

2018 Starters Returning/Lost: 2/2 2018 Letterwinners Returning/Lost: 7/2

- Who will replace national defensive player of the year, First-Team All-American and first-round draft pick Josh Allen? That is the million dollar question. After compiling these impressive numbers in 2018 team-high 88 tackles, 21 TFL, 17 sacks, 7 QBH, 5 FF, 4 QBH, 2 FR and 1 blocked kick Allen's absence will surely be felt. However, Coach White is confident players such as junior outside linebackers Josh Paschal and Jamar "Boogie" Watson along with sophomore outside linebacker Jordan Wright have the tools to replace his production.
- Paschal, who played in all 13 games as a true freshman in 2017, redshirted last season due to battling melanoma in his right foot. He saw action in three games last season, playing vs. Middle

### ON THE WATCH LISTS

#### Quinton Bohanna:

\* Outland Trophy

#### Lynn Bowden Jr.:

- Hornung Award
- \* Biletnikoff Award

#### Jared Casev:

 FWAA 2019 Freshman All-American Team and Shaun Alexander Freshman of the Year Watch List

#### **Kash Daniel:**

\* Reese's Senior Bowl

#### Max Duffy:

\* Ray Guy Award

#### Jordan Griffin

\* Reese's Senior Bowl

### Drake Jackson:

\* Rimington Trophy

#### Logan Stenberg:

- Outland Trophy
- Reese's Senior Bowl

#### Calvin Taylor Jr.

\* Reese's Senior Bowl

#### Landon Young:

- \* AFCA AllState Good Works Team
- \* Wuerffel Trophy

#### Mason Wolfe:

\* Reese's Senior Bowl

### **JERSEY NUMBER CHANGES**

### Josh Ali

From No. 81 to No. 6

### Zac Berezowitz

From No. 29 to No. 24

### M.J. Devonshire

From No. 25 to No. 36

#### Jaylen Scott

From No. 45 to No. 33

### **DeAndre Square**

From No. 43 to No. 17

### **WHERE ARE THE COACHES?**

#### **SIDELINE**

Mark Stoops, Head Coach
Eddie Gran, HC Offense/RBs
Vince Marrow, Tight Ends
John Schlarman, Offensive Line
Michael Smith, Wide Receivers
Steve Clinkscale, Defensive Backs
Derrick LeBlanc, Defensive Line
Brad White, Defensive Coordinator, OLBs

#### PRESS BOX

Darin Hinshaw, Co-OC/Quarterbacks
Dean Hood, Safeties, Special Teams
Jon Sumrall, Inside Linebackers



Tennessee, Louisville and Penn State. As a freshman, he totaled 17 tackles, 4.5 TFL, 3.5 sacks, 3 QBH and 1 blocked kick.

- Watson saw action 12 of 13 games in 2018 with seven starting assignments, totaling 24 tackles, 5.0 sacks, 5.0 tackles for loss, three PBUs and one forced fumble. Wright saw action in nine games, totaling
- The linebacking unit runs 13 deep and senior middle linebacker Kash Daniel is the team's lone returning captain and the team's leading returning tackler from 2018. He had 75 tackles along with 7.5 TFL and five QBH, despite playing most of the season with a broken left hand.
- Backing up Daniel is sophomore Jamin Davis, who impressed the coaching staff during spring practice with his speed and athleticism.
- Two super sophomores are interchangeable at the Will linebacker spot in Chris Oats and Deandre Square. Both shined as true freshman in 2018 as Oats earned his first career start at Texas A&M, while Square received a starting nod in the Citrus Bowl vs. Penn State. Square was eighth overall on the team in tackles with 35 along with 3.5 TFL and 1.0 sack. Oats was ninth in tackles with 27 and had 3.0 TFL
- · Looking to contribute quality minutes at Sam linebacker behind Watson is sophomore Alex King. He saw playing time in nine games last season on special teams. Mid-year true freshman enrollees Jared Casey and Tra Wilkins also look to make their mark at the Jack and Will linebacker spots, respectively.
- True freshmen and Louisville natives, Shawn'Kel Knight-Goff and J.J. Weaver, along with Georgia talent, K.D. McDaniel, look to add depth at the outside linebacker spots.
- Redshirt freshman Xavier Peters', a transfer from Florida State, status has not been determined at the time of this printing.

### **Defensive Line**

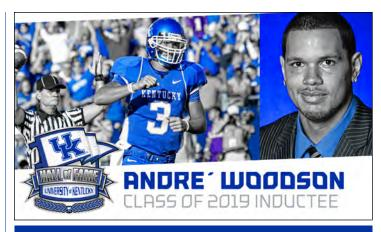
2018 Starters Returning/Lost: 2/1 2018 Letterwinners Returning/Lost: 7/2

- Defensive line coach Derrick LeBlanc, a former defensive lineman at Northwestern State known for his toughness, is in his third season at Kentucky. His line features seven returning letter winners, including two starters in nose guard Quinton Bohanna (17 tackles, 4.0 TFL, 1.0 sacks, 1 FF, 1 FR) and 6-foot-9 defensive end Calvin Taylor Jr. (26 tackles, 6.0 TFL, 1.0 sacks, 1 PBU, 1 FR). Taylor also could see some time at tackle as well.
- Because of Kentucky's platoon system and improved depth in the down lineman positions, significant contributors are returning with experience. They should help make up for the loss of tackle Adrian Middleton (starter in all 13 games last season) and reserve noseguard Tymere Dubose to graduation. Those returners are senior T.J. Carter (16 tackles, 2.5 TFL, 1.0 sack, 4 QBH, 3 PBU) and junior Kordell Looney (15 tackles, 1.0 TFL) at defensive end, senior Phil Hoskins (21 tackles, 3.5 TFL, 3.0 sacks, 1 QBH, 1 FF) at tackle, and sophomore Marguan McCall (5 tackles) at noseguard.
- Two reserve nose guards, sophomore Abule Abade-Fitzgerald and redshirt freshman Qua Mahone, are sure to also be a productive part of the defense in 2019.
- Three players looking to earn a spot in the rotation are sophomore Davoan Hawkins at end and true freshmen Cavon Butler and Isaiah Gibson at tackle. Gibson was a mid-year enrollee and participated in spring practice.

### Secondary

2018 Starters Returning/Lost: 0/4 2018 Letterwinners Returning/Lost: 5/6

• Coach Steve Clinkscale might have one of the hardest jobs this offseason as he replaces five talented defensive backs, including all four starters, from 2018. Gone are safeties Mike Edwards, now with the Tampa Bay Bucaneers, and Darius West as well as cornerbacks Derrick Baity, a free agent with the Houston Texans, Lonnie Johnson



### WOODSON ELECTED TO UK ATHLETICS HOF

The University of Kentucky Athletics Hall of Fame Class of 2019 has been announced, with DeMarcus Cousins (men's basketball), Henri Junghanel (rifle), A'dia Mathies (women's basketball), Vic Nelson (cross country/track and field), Don Weber (cross country/track and field and Andre' Woodson (football) set to be inducted during Hall of Fame Weekend, Sept. 13-14, in conjunction with the football home game vs. Florida.

### Andre' Woodson, Football (2004-07)

Kentucky's Most Valuable Player in 2006 and '07, leading the Wildcats to a pair of eight-win seasons and victories in the Music City Bowls ... Also MVP of both bowl wins ... Led UK to six fourth-quarter/overtime come-from-behind wins as a junior and senior, including victories over No. 9 Louisville and No. 1 LSU ... Threw for 9,360 yards and 79 touchdowns in his career ... Magnificent senior season, completing 63 percent of his passes for 3,709 yards and 40 TDs ... Set NCAA record for most consecutive passes without an interception ... Set SEC record for most TD passes in a season (40) and lowest interception ratio in a career ... All totaled, set two NCAA records, four SEC records and three UK records.

Jr., selected in the second round of the NFL Draft by the Houston Texans and Chris Westry, a free agent with the Dallas Cowboys. The five combined for 161 career starts, 853 tackles, 77 PBUs and 24 interceptions.

- UK opponents completed just 57.4 percent of their passes in 2018 and the Wildcats ranked fourth in the SEC in pass defense, allowing just 186.3 yards per game in the air. UK ranked seventh in the SEC and 36th in the nation in pass efficiency defense.
- Kentucky received a big blow in late July when junior and Lexington native Davonte Robinson suffered an injury to his right quadriceps muscle that will require surgery and force him to miss the season. The safety played in all 13 games last season with three starting assignments. He showed big-play potential last season, charting 42 tackles (sixth on the team) and, on the final play of the game at Florida, returned a fumble 30 yards for a touchdown.
- Senior Jordan Griffin has played in 33 career games with five starting assignments at safety, totaling 41 tackles and six PBUs. He is primed for the starting spot at strong safety with sophomore Tyrell Ajian looking to get in the mix as well.
- Behind Robinson at free safety is sophomore Yusuf Corker, who saw action in eight games last season and true freshman Moses Douglass, son of former Wildcat Maurice Douglass.
- Also looking to make immediate impacts at cornerback are redshirt sophomore Cedric Dort Jr., redshirt freshmen Stanley Garner and Jamari Brown. Mid-year enrollees - junior college transfers Brandin Echols and Quandre Mosley and true freshman Taj Dodson were able to showcase their talent in spring drills, while true freshmen M.J. Devonshire and Jalen Geiger are anxious to learn the ropes.







### **UK ADEPT AT HOLDING THIRD-QUARTER LEADS**

- Kentucky has won 40 of its past 42 games when staked to a lead at the end of the third quarter, dating back to a 2008 loss vs. South Carolina.
- UK is 23-2 in the Mark Stoops era when holding a third-quarter lead. The only losses were in 2016 vs. Georgia and 2017 vs. Florida.

#### **DOUBLE DIPPING**

Heading into the 2019 season there are only five schools in FBS/ Division I that maintain at least three straight seasons of playing in a bowl game and the basketball program earning a bid to the NCAA men's basketball tournament. Kentucky has done so in three consecutive years after making the TaxSlayer Bowl, Franklin American Mortgage Music City Bowl and VRBO Citrus Bowl:

Michigan - 4 **KENTUCKY - 3** Florida State - 3 Kansas State - 3 Virginia Tech - 3

#### HERE, THERE, EVERYWHERE

- While most college football programs recruit regionally. Kentucky has expanded its reach as far west as Colorado, east to Maryland, north to Michigan and south to Florida. Furthermore, the Cats have a second kicker/punter from Australia, tapping into the ranks of young men who have a history with Australian rules football.
- The Cats' geographic roster breaks down in 15 different states and Australia: Kentucky (23), Ohio (21), Florida (18), Georgia (16), Tennessee (4), Maryland (3), Oklahoma (3), Alabama (3), Michigan (3), Louisiana (2), South Carolina (2), Colorado (1), Mississippi (1), Pennsylvania (1), and Australia (1).

#### WHAT'S IN A NAME?

- UK's uniform preparers have a little extra work to do this season and a little less space with which to do it. The Cats have six players whose names have "Jr." in it, two that are hyphenated and two others that could stump even the top finishers in the National Spelling Bee.
- The six players who are a "Jr." include: Lynn Bowden Jr., Allen Dailey Jr., Christopher Rodriguez Jr., Cedrick Dort Jr., Calvin Taylor Jr., and Clevan Thomas Jr.
- The Cats also have Abule Abadi-Fitzgerald, who has 15 characters in his last name, as well as Shawn'Kel Knight-Goff, Zac Berezowitz and Nik Ognenovic.

### CATS TIE/IMPROVE WIN TOTAL SIX STRAIGHT SEASONS

UK is the only program in the country that has tied or improved its win total in each of the last six seasons:

2012: two wins

2013: two wins (first season under Coach Mark Stoops)

2014: five wins

2015: five wins

2016: seven wins

2017: seven wins

2018: ten wins

### **LIFT THEM UP**

A unique partnership with Toyota Motor Manufacturing Kentucky (TMMK), the Kentucky College of Engineering and the Kentucky Children's Hospital will bring special guests to the Cat Walk presented by Chevy this season as the Kentucky football team arrives at Kroger Field.

A brand-new and specially built push cart vehicle will provide a Kentucky Children's Hospital patient the chance to both accompany the Wildcats on the Cat Walk and attend a game at Kroger Field. A new patient will be chosen by the Kentucky Children's Hospital each week to

Offensive tackle and College of Engineering junior Luke Fortner (Sylvania, Ohio) and a team of TMMK engineers have worked for months

### CATS IN THE PROS

A total of 15 former Kentucky Wildcats are currently on National Football League rosters, with two additional players in the CFL. Here is the list, along with their years at UK (as of September 2):

#### Arizona Cardinals

Corey Peters, DT (2006-09)

### Chicago Bears

Danny Trevathan, LB (2008-11)

### **Green Bay Packers**

Za'Darius Smith, OLB (2013-14)

### **Dallas Cowboys**

Randall Cobb, WR (2008-10) Chris Westry, CB (2016-18)

#### **Houston Texans**

Lonnie Johnson Jr., CB (2017-18)

#### Jacksonville Jaguars

Josh Allen, DE/LB (2015-18)

### **New Orleans Saints**

Larry Warford, G (2009-12)

#### **New York Giants**

George Asafo-Adjei, OT (2016-18) C.J. Conrad, TE (2015-18)

### New York Jets

Avery Williamson, LB (2010-13)

#### Pittsburgh Steelers

Bud Dupree, OLB (2011-14) Benny Snell, Jr., RB (2016-18)

#### Tampa Bay Bucaneers

Mike Edwards, S (2016-2019)

### Tennessee Titans

Wesley Woodyard, LB (2004-07)

### **OTHER CATS IN NFL ROLES**

### Chicago Bears, Assistant Dir. of Player Personnel

Champ Kelly, WR/DB (1998-2001)

### San Francisco 49ers, Director of Player Engagement

Austin Moss, DE (2006-09)

#### Oakland Raiders, Pro Scout

Quentus Cumby, DB (1999-02)

### **CATS IN THE CFL**

Micah Johnson, LB (2006-09) Saskatchewan Roughriders

Chris Matthews. WR (2009-10)

Montreal Alouettes

to design, test and manufacture the device through a project called "Lift Them Up."

The vehicle made make its first appearance at the Cat Walk before Kentucky's season opener vs. Toledo.

The vehicle was inspired by themes of the design of the Kentucky Children's Hospital. Hospital patients are asked to contribute to the vehicle's constantly changing paint scheme by submitting drawings that could become new additions.

### **STOOPS NAMED SEC COACH OF THE YEAR**

- Head coach Mark Stoops was named SEC Coach of the Year by the AP and Coaches, becoming the first UK coach to earn Coach of the Year honors since Jerry Claiborne in 1983.
- Stoops was named the No. 1 coaching performance in the 2018 college football season by CollegeFootballNews.com.





- The Cats won 10 games for the first time in 41 years, including seven over bowl-eligible teams and five over squads that won eight or more.
- UK's 5-3 mark in SEC play also was the team's first winning league record since 1977.
- The Cats won at Florida, ending a three-decade-old dry spell against the Gators, and then recorded the most-lopsided win in the history of the Governor's Cup series against Louisville.
- Stoops was a semifinalist for the George Munger Coach of the Year and was on the watch list for the Paul "Bear" Bryant Coach of the Year.

#### **CATS IN THE NFL DRAFT**

The 2019 NFL Draft was one for the history books as Kentucky saw five of its players, Josh Allen, Lonnie Johnson Jr., Mike Edwards, Benny Snell Jr., and George Asafo-Adjei selected. UK had a player chosen in each of the first four rounds, a UK first. The only other schools to accomplish that feat in this year's draft were Alabama, Ohio State and Oklahoma.

- UK's five draft picks were the most since eight players (James Ramsey, Jim Kovach, Kelly Kirchbaum, Rod Stewart, Bob Winkel, Robert Hawkins, Dan Fowler and David Stephens) were chosen in 1979
- Josh Allen, selected as the seventh overall pick by the Jacksonville Jaguars, was the 17th player in UK history selected in the first round.
- Allen was UK's highest draft pick since Dewayne Robertson was selected as the fourth pick by the Jets in 2003.
- Allen was the 11th player in UK history chosen in the top 10 and the first since Dewayne Robertson was selected as the fourth pick by the Jets in 2003.
- Allen was the sixth player drafted under head coach Mark Stoops at Kentucky and the second first-round pick, joining Bud Dupree (Pittsburgh Steelers) in 2015.
- Since 2001, Coach Stoops has recruited and developed 12 firstround draft picks.
- Kentucky has had a linebacker drafted in five of the last six NFL drafts (2019 - Josh Allen, 2016 - Josh Forrest, 2015 - Bud Dupree, 2015 -Za'Darius Smith, 2014 - Avery Williamson).
- UK is the only school in the nation to have first-round picks in the 2019 NFL, MLB, and NBA Draft.

### **ACADEMIC SUCCESS**

- Kentucky currently has five players on its roster who have already earned
  their undergraduate degrees and are in graduate school or will work on
  a second degree. They are Blake Best (master's degree in finance), Logan
  Stenberg (second degree in communication), Calvin Taylor Jr. (second
  degree in communication) and Mason Wolfe (master's degree in sport
  leadership). Troy transfer Sawyer Smith graduated in July and is now
  pursuing a master's degree at UK in sport leadership.
- Eight Wildcats are on track to graduate in December. They are Elijah Barnett, Kash Daniel, Max Duffy, Luke Fortner, Jordan Griffin, Phil Hoskins, Drake Jackson and Grant McKinniss.
- Seven Wildcats were named to the First Year SEC Academic Honor Roll:
   Brenden Bates Marketing; Zachary Berezowitz Economics; Tyler Couch
   Sociology; Max Duffy Psychology; Collin Hartmann Management;
   Shawn Lawson Undeclared; Quintin Wilson Management
- Last season, Kentucky had two Academic All-Americans in Blake Best and Miles Butler.
- UK had 20 total graduates last season.
- UK had 23 players on the 2018 SEC Fall Academic Honor Roll last season.
- Several players have strong cume GPAs over their academic careers, including:

Blake Best – 4.0

Luke Fortner – 3.491

Jordan Griffin - 3.495

Josh Paschal – 3.493

Brett Slusher – 3.793

Clevan Thomas – 3.453

Quintin Wilson – 3.735

Mason Wolfe – 3.623



### **COUCH NAMED TO COLLEGE FOOTBALL HOF BALLOT**

Former Kentucky quarterback Tim Couch has been named to the ballot for induction into the College Football Hall of Fame, the National Football Foundation (NFF) & College Hall of Fame. Couch is one of 76 players and five coaches from the Football Bowl Subdivision and 101 players and 33 coaches from the divisional ranks.

A storied name of the Kentucky program, Couch, was the team's quarterback from 1996-98. After giving up his senior season of eligibility, he was drafted as the No. 1 pick by Cleveland in the 1999 NFL Draft. In 1998, the junior quarterback was named a first-team All-American and consensus Southeastern Conference Player of the Year. Couch completed 400 of 553 passes for 4,275 yards and 36 touchdowns and led the nation in pass completions while ranked second in completion percentage, passing yardage and touchdown passes, and fourth in total offense. After guiding the Wildcats to the Outback Bowl, UK's first New Year's Day bowl appearance in 47 years, Couch finished fourth in Heisman Trophy balloting. He was also a finalist for the Davey O'Brien National Quarterback Award as a junior and sophomore. His breakout sophomore campaign featured 363 of 547 passes completed for 3,884 yards and 37 touchdowns while leading the nation in pass attempts, completions, yardage, and completion percentage. Also during his sophomore year, Couch earned second-team All-SEC honors and finished ninth in Heisman voting. He played in seven games as a true freshman, with two starts. Career wise, Couch completed 795 passes on 1,184 attempts for 8,435 yards and 74 touchdowns. The legend ended his career with seven NCAA records, 14 SEC records, and 26 school records.

The announcement of the 2020 Class will be made in January 2020 in the days leading up to the College Football Playoff (CFP) National Championship in New Orleans. The 2020 College Football Hall of Fame Class will officially be inducted during the 63rd NFF Annual Awards Dinner on Dec. 8, 2020, at the New York Hilton Midtown. They will also be honored at their respective schools with an NFF Hall of Fame On-Campus Salute, presented by Fidelity Investments, during the 2020 season.

### THREE WILDCATS TO ETHIOPIA

In May of 2019, three Wildcats, defensive end Calvin Taylor Jr.,
 offensive tackle Landon Young and linebacker Jamar "Boogie" Watson,
 were chosen by the athletic department to participate in a service/
 educational trip to the Ethiopia. During the week-long trip, they
 delivered essential nutrition, supplies, hope and love to families living
 in Korah, a slum made up of all the trash accumulated in Addis Ababa.
 With the care packages delivered, it could prevent them from digging
 for two weeks to a month; visited an orphanage with approximatley 80
 children; took teenagers from Korah to play arcade games and see the







Avengers movie; paired with a feeding program that supplies meals to government schools in Cherkos, a poorer region in Addis Ababa. The program began as a result of kids fainting and lack of focus in the classroom due to malnutrition at home, often missing breakfast in the morning and at night only leaving them with one meal per day.

- UK has taken football student-athletes to Ethiopia on a service trip since 2011. Due to the state department's travel ban to Ethiopia in 2017, the Cats visited the DR.
  - 2011: Stuart Hines, Danny Trevathan
  - 2012: Mikie Benton, Matt Smith, Larry Warford
  - 2013: Kevin Mitchell, Jonathan George, Avery Williamson
  - 2014: Alvin "Bud" Dupree, Landon Foster, Braylon Heard
  - 2015: Austin MacGinnis, Marcus McWilson, Alex Montgomery
  - 2016: Greg Hart, De'Niro Laster, Courtney Love
  - \*2017: Jordan Bonner, C.J. Conrad, Denzil Ware (Dominican Republic)
  - 2018: George Asafo-Adjei, Bunchy Stallings, Tristan Yeomans
  - 2019: Calvin Taylor Jr., Landon Young, Jamar "Boogie" Watson

### **ROSE IS AN EAGLE**

- Senior RB A.J. Rose earned an Eagle Scout, the highest achievement or rank attainable in the Boy Scouting program of the Boy Scouts of America
- · Only four percent of Boy Scouts are granted this rank after a lengthy review process
- Other Notable Eagle Scouts
  - >> Neil Armstrong Astronaut
  - >> Gerald R. Ford first Eagle Scout to serve as President
  - >> Peter McLoughlin President of the Seattle Seahawks
  - >> Steven Spielberg Filmmaker
  - >> Sam Walton- Founder of Wal-Mart
  - >> Reed Timmer Famous storm chaser

#### **#BRINGIT**

• #BringIt is UK's mantra for the 2019 season. It originated from the VRBO Citrus Bowl win over Penn State, when the Nittany Lions unsuccessfully tried a fourth-down fake punt on the game's first possession. Coach Mark Stoops was seen on the sideline shouting, "Bring it on!" The inspirational moment helped spark the Wildcats toward the upset victory.

### **COACHING CHANGES**

• UK defensive coordinator, Matt House, was hired to be the linebackers coach for the Kansas City Chiefs in February of 2019. That move prompted head coach Mark Stoops to promote outside linebackers coach Brad White to defensive coordinator and hire a former Wildcat, Jon Sumrall, to coach the inside linebackers.

### **CATS WELCOME TEN MID-YEAR ENROLLEES**

- Kentucky welcomed 10 mid-year enrollees to the program in January. Seven (Jared Casey, Eli Cox, Taj Dodson, Moses Douglass, Isaiah Gibson, DeMarcus Harris, Tra Wilkins), are high school standouts who graduated in December, while Marquez Bembry (not participating in spring practice due to a knee injury), Brandin Echols, Quandre Mosely are junior college transfers.
- Bembry will have three years of eligibility, while Echols and Mosely will have two years.
- The 10 enrollees are:
  - OLB Marquez Bembry (Stone Mountain, Georgia)
  - OLB Jared Casey (Louisville, Kentucky)
  - OL Eli Cox (Nicholasville, Kentucky)
  - DB Taj Dodson (Union Grove, Georgia)
  - DB Moses Douglass (Springfield, Ohio)
  - DB Brandin Echols (Southhaven, Mississippi)
  - DL Isaiah Gibson (Springfield, Ohio)
  - WR DeMarcus Harris (Vero Beach, Florida)
  - DB Quandre Mosely (Brunswick, Georgia)
  - LB Tra Wilkins (Stone Mountain, Georgia)

### **KENTUCKY CAREER RECORDS**

Rece	eiving Yardage, Caree	r				
#	Player	Years	Rec	Yards	Avg	TD
1.	Craig Yeast	1995-98	208	2,899	13.9	28
2.	Keenan Burton	2003-07	189	2,376	12.6	25
3.	Derek Abney	2000-03	197	2,339	11.9	18
4.	Garrett Johnson	2014-17	155	2,089	13.5	11
5.	Dicky Lyons Jr.	2004, 2006-08	141	1,752	12.4	18
6.	Quentin McCord	1996, 1998-2000	112	1,743	15.6	15
7.	La'Rod King	2009-12	134	1,706	12.7	17
8.	Randall Cobb	2008-10	144	1,661	11.5	13
9.	Anthony White	1996-99	194	1,520	7.8	8
10.	Felix Wilson	1977-79	90	1,508	16.8	10
11.	Tom Hutchinson	1960-62	94	1,483	15.7	9
12.	Kevin Coleman	1995-98	107	1,428	13.3	13
13.	Larry Seiple	1964-66	72	1,422	19.8	10
14.	Jacob Tamme	2004-07	133	1,417	10.6	11
15.	Jeff Badet	2013, 2015-16	82	1,385	16.9	7
16.	Rafael Little	2004-07	131	1,324	10.1	5
17.	James Whalen	1997-99	120	1,324	11.0	13
18.	Rick Kestner	1963-65	82	1,280	15.6	10
19.	Chris Matthews	2009-10	93	1,279	13.9	12
20.	Ryan Timmons	2013-16	112	1,254	11.2	5
21.	Derek Smith	1999-2001	89	1,224	13.8	9
22.	Phil Logan	1987-90	83	1,219	14.7	7
23.	Steve Meilinger	1951-53	75	1,210	16.1	17
24.	Steve Johnson	2006-07	72	1,200	16.6	14
25.	Dorian Baker	2014-18	101	1,148	11.7	6
26.	Javess Blue	2013-14	72	1,111	15.4	9
27.	Lynn Bowden	2017-present	97	1,086	11.2	6
28.	Derek Homer	1997-2000	129	1,052	8.2	2
29.	Demarco Robinson	2011-14	86	1,028	12.0	3
30.	C.J. Conrad	2015-18	80	1,015	12.7	12

### Most Punt Return Touchdowns, Career

- 6 Derek Abney, 2000-03
- 3 Dicky Lyons Sr., 1966-68 Larry Carter, 1976-79
- 2 Lynn Bowden Jr., 2017-present

### Most Kickoff Return Yards, Career

- Derek Abney (95 ret.), 2000-03 2315
- 1715 Keenan Burton (67 ret.), 2003-07
- 3. 1669 Kio Sanford (74 ret.), 1994-97 4. 1560 Kurt Johnson (64 ret.), 1989-92
- 1487 Lynn Bowden Jr. (65 ret.), 2017-present
- 6. 1464 Derrick Locke (54 ret.), 2007-10

### Most Kickoff Returns, Career

- Derek Abney, 2000-03
- 2. 74 Kio Sanford, 1994-97
- 74 Kurt Johnson, 1989-92
- Keenan Burton, 2003-07 4. 67
- 5. 65 Lynn Bowden, Jr., 2017-present

### Punting, Career (min. 75 punts)

- Glenn Pakulak (2000-02); 134 punts, 5954 yards
- Paul Calhoun (1981-84); 198 punts, 8432 yards 42.59
- Ryan Tydlacka (2008-09); 212 punts, 8880 yards 41.89 45.52 Max Duffy (2018-present); 69 punts, 3141 yards

### Most Career Wins By A Head Coach, School History

- Paul Bryant (1946-53) 60
- 2. 47 Fran Curci (1973-81)
- Jerry Claiborne (1982-89) Blanton Collier (1954-61)
- 3. 41 4. 41
- 5. 39 **6. 38** Rich Brooks (2003-09)
- Mark Stoops (2013-present)

### Most Career Home Wins By A Head Coach, School History

- 33
   32 Paul Bryant (1946-53)
- Jerry Claiborne (1982-89)
- 3. 29 Fran Curci (1973-81) Blanton Collier (1954-61)
- 4. 29 **5. 28** Mark Stoops (2013-present)



### **PASCHAL BATTLED CANCER, RETURNS TO THE FIELD**

- In July of 2018, defensive lineman Josh Paschal was diagnosed with malignant melanoma on the bottom of his right foot. He underwent three surgeries, and followed that by ongoing monthly immunotherapy treatments. His final treatment was Aug. 7, 2019.
- In an extremely emotional moment for everyone associated with Kentucky football, Paschal returned to action against Middle Tennessee on Nov. 17, 2018.
- He started the game and saw occasional action throughout.
- In the second quarter, he made a tackle on a third down play that forced a punt. When his name was called as the tackler, the Kroger Field crowd gave him a roar of approval and rousing ovation.
- Teammate Kash Daniel offered this unique perspective of what Paschal means to the Cats: "You ever like look at a living room and you look at one piece of furniture, like a carpet, and you're like, 'Wow, that really ties the room together.' That's what Josh does to this team, and Josh ties this team together. It's a funny way to put it, but seriously, that guy's the heartbeat of this team."

#### **KENTUCKY'S YOUNGSTOWN BOYS**

As a neighbor of Pittsburgh, a.k.a. Steel City USA, Youngstown, Ohio has a reputation as a blue collar community defined by hard work and relationships forged over generations that are stronger than steel. Kentucky's football program is, in many ways, defined by that bond as it creates a southern alumni club from Youngstown, the hometown of head coach Mark Stoops and several other key members of the program. Below is a list of staffers and players from Youngstown, Ohio:

Mark Stoops - Head Coach (Cardinal Mooney)

Vince Marrow - Recruiting Coord./Tight Ends (Cardinal Mooney)

Steve Clinkscale - Defensive Backs (Chaney)

Frank Buffano - Director of Operations (Cardinal Mooney)

Lynn Bowden Jr. - Wide Receiver (Warren Harding)

### **DID YOU KNOW?**

- Kentucky was the only school in the nation to have first-round picks in the 2019 NFL (Josh Allen), MLB (Zack Thompson), and NBA (PJ Washington, Tyler Herro, Keldon Johnson) drafts.
- This is the 129th season of intercollegiate football for Kentucky.
- Kentucky is in its seventh season under head coach Mark Stoops, who
  has energized the UK fan base with record-setting recruiting classes,
  facility upgrades and an influx in talent.
- A picture of longevity, UK Equipment Manager Tom Kalinowski is in his 42nd season in that role. A group of former players, staff members and current UK coaches pitched in during the summer of 2017 to surprise him with a new Ford Escape. He also was a student manager in 1974-77, giving him 46 years in UK football.
- The Kentucky cheerleaders have won an unprecedented 24 national cheerleading championships, including 20 of the last 24, at the annual Universal Cheerleaders Association championships.
- Kentucky is one of only 10 schools that have won an NCAA men's basketball championship while also having a claim on a national championship in football.
- UK is one of only seven universities in the U.S. that have programs in agriculture, engineering, law, medicine and pharmacy on a single campus.







## **KROGER FIELD**

On game day, Kroger Field often becomes the third-largest city in Kentucky.



- Since its opening in 1973, Kentucky has played 301 games within the friendly confines of newly-named Kroger Field. UK has a 164-133-4 record (.551), 28-17 under Mark Stoops.
- UK set a new Kroger Field attendance record when 63,543 fans packed the stadium for the Nov. 3, 2018 game vs. No. 6 Georgia.
- Two of the top five crowds in Kroger Field history came in 2018.
- UK announced its first sellout since 2015 when 62,945 fans attended the Florida game on Sept. 23, 2017.
- Since the 1999 expansion, UK has averaged 62,382 fans per game and ranked in the nation's top 30 teams in attendance in 14 of the last 16 season.
- The playing surface is named C.M. Newton Grounds at Kroger Field in honor of the former UK Director of Athletics.

### **KROGER FIELD**

Commonwealth Stadium was renamed to Kroger Field in May of 2017. The agreement--which is between Kroger and JMI Sports, UK's multimedia rights partner-- begins at approximately \$1.85 million annually with a term of up to 12 years. With the partnership, Kroger becomes the Official Fuel Partner of the University of Kentucky and the Official Grocery Partner of Move-In at UK while also providing additional engagement opportunities with UK students. Per the agreement, Kroger is also the Official Nutrition and Pharmacy Partner of UK Athletics. Kroger Field was transformed into a state-ofthe-art facility after a \$126-million reinvention which was completed prior to the 2015

season. The project was handled by HNTB. The outside of the stadium underwent a dramatic external facelift, receiving a modern look, but one that remained uniquely Kentucky. Inside, the capacity of Kroger Field was reduced over the course of the two-year project to approximately 61,000, but the value of all remaining seats were increased, from the top of the upper deck to front-row seats at midfield. Concourses were revamped and widened throughout the stadium with improved concessions, restrooms and security. Players and coaches reaped the benefits of the new Kroger Field as well, as home-team facilities were built, and a multi-purpose recruiting room hosts future Wildcats on their on-campus visits.

### **FACTS AND FIGURES**

<u>Seating Capacity:</u> 61,000, including the Commonwealth Suites. New bench-back seating has been installed in the South upper level of Kroger Field.

<u>Playing Field:</u> UK switched from natural grass to synthetic turf for the 2015 season. Other SEC schools with a turf surface are: Arkansas, Mississippi State, Missouri and Vanderbilt.

<u>Video Boards:</u> Video boards by Daktronics measuring at 39 by 79 feet, each, bring a total of 6,162 square feet of video capability. The video boards put UK among the nation's leaders in video square footage. The interior seating bowl also has LED ribbon boards.

<u>Sound System:</u> Sportsound system delivers pounding bass energy, smooth mid- and highrange frequencies, and high-impact entertainment. Components of the sound system include a main speaker cluster behind the end zone, under-balcony speakers and concourse speakers.

#### **GAME DAY EXPERIENCES**

The "Cat Walk" on Talbott Todd Way: With the unveiling of the new \$45 million Kentucky Football Training Facility in August of 2016, the headquarters of the program moved next door to Kroger Field. That means the Cat Walk presented by Chevy will still begin outside Gate 1 two hours and 15 minutes prior to kickoff, but the team roceeds past Gate 1 and between Kroger Field and Nutter Field House which has been dedicated to former Wildcat Talbott Todd (1963-65). Todd, who passed away from ALS in August of 2017, was an avid supporter of the program. From Talbott Todd Way the team will walk to the locker room in the Joe Craft Kentucky Football Training Facility.

Pregame concerts: The Kentucky Football Pregame Concert Series has returned for the 2018 season. Concerts will begin on the stage outside Gate 12 immediately following the Cat Walk and last until 30 minutes prior to kickoff. The Cat Walk takes place two hours and 15 minutes prior to kickoff.

Coca Cola Fan Zone: Fans of all ages, but especially the younger Wildcats, will enjoy playing at the Fan Zone located in Nutter Field House. It will have inflatable games, free posters, face tattoos and more, available two hours before kickoff.

Lift Them Up: A unique partnership with Toyota Motor Manufacturing Kentucky (TMMK), the Kentucky College of Engineering and the Kentucky Children's Hospital was launched in 2019 that brings special guests to the Cat Walk presented by Chevy this season as the Kentucky football team arrives at Kroger Field. A brand-new and specially built push cart vehicle provides a Kentucky Children's Hospital patient the chance to both accompany the Wildcats on the Cat Walk and attend a game at Kroger Field. A new patient is chosen by the Kentucky Children's Hospital each week to participate.

# TOP ATTENDANCES FOR KROGER FIELD

1. 63,543 Georgia, 2018 2. 63,407 Auburn, 2015 3. 63,380 EKU, 2015

4. 63,081 South Carolina, 2018

63,040 Florida, 2015

### WHEN WAS THE LAST TIME ...

### KENTUCKY

Scored 40 points: 56 at Louisville, Nov. 24, 2018

Scored 50 points: 56 at Louisville, Nov. 24, 2018

Scored 60 points: 62 vs. New Mexico State, Sept. 17, 2016

Scored 70 points: 77 vs. Texas El-Paso, Sept. 7, 2002

Scored 80 points: 83 vs. North Dakota, Nov. 18, 1950

Shut Out an Opponent: vs. Miami (42-0), Sept. 5, 2009

Shut Out an Opponent in the 2nd half: at Louisville, Nov. 24, 2018

Scored on first series: FG, vs. Penn State, Jan. 1, 2019 (Citrus Bowl)

Scored on first play from scrimmage of game: at Louisville, Nov. 26, 2016

Scored a TD on first series: at Louisville, Nov. 24, 2018

HAD 25 FIRST DOWNS: 26 VS. EASTERN MICHIGAN, SEPT. 7, 2019

Had 30 First Downs: 30 vs. Mississippi State, Oct. 25, 2015

Had 250 yards rushing: 340 at Louisville, Nov. 24, 2018

Had 300 yards rushing: 340 at Louisville, Nov. 24, 2018

Had 400 yards rushing: 443 vs. Tennessee, Nov. 13, 2016

Had below 50 yards rushing: 48 vs. Florida, Sept. 28, 2013 Had 300 yards passing: 352 at Louisville, Nov. 26, 2016

Had 400 yards passing: 401 vs. Mississippi State, Oct. 25, 2014

Had below 50 yards passing: 18 vs. Vanderbilt, Oct. 20, 2018

Had 300 yards rushing and passing: (381/311) vs. New Mexico State, Sept. 17, 2016

Had 500 yards total offense: 601 at Louisville, Nov. 24, 2018

Had 600 yards total offense: 601 at Louisville, Nov. 24, 2018

Had below 200 yards total offense: 178 at Texas A&M, Oct. 6, 2018

HELD OPP. BELOW 100 YARDS RUSHING: 49, VS. EASTERN MICHIGAN, SEPT. 7, 2019

HELD OPP. BELOW 50 YARDS RUSHING: 49 VS. EASTERN MICHIGAN, SEPT. 7, 2019

Held opp. below 100 yards passing: 79 at Louisville, Nov. 24, 2018

Held opp. below 50 yards passing: 27 vs. Austin Peay, Nov. 19, 2016

Held opponent below 200 yards total offense: 139 vs. Vanderbilt, Sept. 27, 2014

Held opp. below 100 yards total offense: 91 vs. Vanderbilt, Nov. 16, 1996

Recorded a safety: at Mississippi State, Nov. 24, 2013

Recorded zero penalties: vs. Auburn, Oct. 17, 2009

Had a player with 30 rush attempts: 32 by Benny Snell vs. Vanderbilt, Oct. 20, 2018

Had a player rush for 100 yards: Benny Snell (144) vs. Penn State, Jan. 1, 2019 (Citrus

Had 2 players rush for 100 yards: A.J. Rose (112) Benny Snell (100) at Louisville, Nov. 24, 2018

Had 2 players rush for 175 yards or more: Benny Snell (192) and Boom Williams (182) vs. Missouri, Oct. 29, 2016

Had 2 players rush for 100 yards or more in consecutive games: Benny Snell and A.J. Rose vs. Central Michigan (Sept. 1, 2018); Snell and Terry Wilson at Florida (Sept. 8, 2018).

Had a player rush for 100 yards in consecutive games: Benny Snell (100 at Louisville, 11/24/18 and vs. Penn State, 1/1/19 (Citrus Bowl)

Had a player rush for 100 yards in four consecutive games: Derrick Locke, 2010

Had a true freshman rush for 100 yards: 152 by Benny Snell vs. Austin Peay, Nov. 19, 2016

Had a player rush for 200 yards: 211, Benny Snell vs. Louisville, Nov. 25, 2017

Had 4 players with 50+ yards rushing in the same game: 5 vs. Tennessee, Nov. 12, 2016 Had a player with 3 rushing touchdowns: 3 by Benny Snell vs. Mississippi State,

Sept. 22, 2018 Had a player with 4 rushing touchdowns: 4 by Benny Snell vs. Mississippi State,

Sept. 22, 2018 Had a player with 50 pass attempts: 60 by Maxwell Smith, vs. WKU, Sept. 15, 2012

Had a player with 60 pass attempts: 60 by Maxwell Smith, vs. WKU, Sept. 15, 2012 Had a player with 30 pass completions: 37 by Maxwell Smith, vs. WKU, Sept. 15, 2012 Had a player with 300 passing yards: 338 by Stephen Johnson at Louisville, Nov. 26, 2016

Had 2 players pass for 100 yards: Maxwell Smith (109), Jalen Whitlow (105) vs. Louisville, Sept. 14, 2013

Had a player with 3 or more touchdowns passes: 3 by Terry Wilson at Louisville, Nov. 24, 2018

Had a player with 2 passing touchdowns and 2 rushing touchdowns: Patrick Towles, vs. Mississippi State, Oct. 25, 2014 Had a player with 10+ receptions: 13 by Lynn Bowden Jr. at Missouri, Oct. 27, 2018 Had a

player with 100 yards receiving: 166 by Lynn Bowden Jr. at Missouri, Oct. 27, 2018 Had a player with consecutive 100-yard receiving games: Jeff Badet, 2 (10/22-10/29/16)

Had 2 players with 100 yards receiving: 116 by Matt Roark and 102 by La'Rod King, vs. Ole Miss, Nov. 5, 2011

Had a player with 3 touchdown receptions: 3 by C.J. Conrad vs. New Mexico State,

Had a player with 100 rushing and 100 receiving yards in the same game: Rafael Little (132 rushing, 114 receiving) vs. Vanderbilt, Nov. 11, 2006

Had a 100-yard passer and a 100-yard rusher in the same game: Terry Wilson (151 passing yards, 105 Rushing) vs. Florida, Sept. 22, 2018

Had a 100-yard rusher and a 100-yard receiver in the same game: Benny Snell (117

rush), Garrett Johnson (111 receiving), vs. Missouri, Oct. 7, 2017

Had a player score a TD by rushing and receiving in the same game: Boom Williams vs. Missouri, Oct. 29, 2016

Had a player throw a TD pass and score a rushing and receiving TD in the same game: Randall Cobb vs. Auburn, Oct. 9, 2010

Had a player throw at least two TD passes and score a rushing TD in consecutive games: Patrick Towles in 2015

Had a player throw a TD pass, score a receiving TD and score on a punt return for a TD in the same game: Randall Cobb vs. WKU, Sept. 11, 2010

Had a player return a kickoff for a TD: Derrick Locke (100 yards) vs. Louisville, Sept. 19, 2009 Had a player return a punt for a TD: Lynn Bowden Jr. (58 yards) vs. Penn State, Jan. 1, 2019 (Citrus Bowl)

Had a player return an interception for a TD: MIke Edwards, 66 yards, vs. Middle Tennessee, Nov. 17, 2018

Had a player recover/return a fumble for a TD: Darius West, at Texas A&M (40 yards), Sept. 8, 2018

Had two defensive TDs in the same game: Mike Douglas (fumble) and Fred Tiller (interception) vs. Louisville, Nov. 29, 2014

Had a player recover two fumbles in one game: Josh Allen vs. Georgia, Nov. 3, 2018

Had a player block a punt: Josh Paschal vs. Eastern Michigan, Sept. 30, 2017

Had a player block a field goal: Josh Allen at Missouri, vs. Penn State, Jan. 1, 2019 (Citrus Bowl)

Had a player block a PAT: Lonnie Johnson Jr. vs. Eastern Kentucky, Sept. 9, 2017 Had a player return a blocked FG for a TD: David Jones (57 yards) vs. Vanderbilt,

Nov. 15, 2008 Had a player return a blocked punt for a TD: Andrew Hopewell (6 yards), vs. Arkansas,

Nov. 1, 2006 Had a player score a TD on a fake field goal: Joe Mansour (25 yards), vs. Florida, Sept. 28, 2013

Had a field goal of 50 yards or more: Austin MacGinnis (53 yards) vs. Missouri, Oct. 7, 2017

Played an overtime game: at Texas A&M, Oct. 6, 2018 - (L, 14-20)

Won an overtime game: vs. EKU, Oct. 3, 2015 - (W, 34-27)

Won a game on the last play of regulation as time expired: 15-14 at Missouri, Oct. 27, 2018 (2-yard TD pass)

### **OPPONENT**

Scored 40 points: 44 by Louisville, Nov. 25, 2017

Scored 50 points: 52 by Tennessee, Oct. 31, 2015

Scored 10 or less points: 10 by Louisville, Nov. 24, 2018

Shut Out Kentucky: 0-40 by Vanderbilt, Nov. 3, 2012 Shut Out Kentucky in 2nd half: by South Carolina, Sept. 29, 2018

Rushed for 300 yards: 331 by Georgia, Nov. 3, 2018

PASSED FOR 300 YARDS: 337 BY EASTERN MICHIGAN, SEPT. 7, 2019

Had 500 yards of total offense: 562 by Louisville, Nov. 25, 2017

Recorded a safety: Louisville, Aug. 31, 2008

Blocked a Kentucky punt: Southern Miss, Sept. 3, 2016

Blocked a Kentucky field goal: Florida, Sept. 25, 2010

Blocked a Kentucky PAT: at Vanderbilt, Nov. 16, 2013

Had a player with 30 rush attempts: 32, Justin Jackson (Northwestern), Dec. 29, 2017 Had a player with 100 yards rushing: 156, D'Andre Swift, 115 Elijah Holfield (Georgia), Nov. 3, 2018

Had a player with 200 yards rushing: 252 by Anthony Dixon (MSU), Oct. 31, 2009 Had two players with 100 yards rushing: 156, D'Andre Swift, 115, Elijah Holfield (Georgia), Nov. 3, 2018

HAD A PLAYER WITH 40 PASS ATTEMPTS: 53 BY MIKE GLASS (E. MICHIGAN, SEPT. 7, 2019)

Had a player with 25 pass completions: 30 by Kyle Shurmur (Vanderbilt, Nov. 11, 2017) Had a player with 300 yards passing: 308 by Kyle Shurmur (Vanderbilt, Nov. 11, 2017) Had two players with 100 yards passing: 183 by Aaron Murray and 189 by Hutson Mason (Georgia), Nov. 23, 2013

Had a player with 10 pass receptions: 10, Ryan Markush (EKU), Sept. 9, 2017 Had a player with 100 yards receiving: 129, Emanuel Hall (Missouri), Oct. 7, 2017 Had a player with 200 yards receiving: 216 by Demarcus Robinson (Florida), Sept. 13, 2014

Had two players with 100 yards receiving: 111, Korey Robertson and 103, Quez Watkins (Southern Miss), Sept. 2, 2017

Had a player return a kickoff for a TD: Evan Berry (UT), 100 yards, Oct. 31, 2015

Had a player return a punt for a TD: Cameron Sutton (UT), 84 yards, Oct. 31, 2015 Had a player return a blocked FG for a TD: Neiko Thorpe (69 yards) vs. Auburn, Oct. 17, 2009 Had a player return a blocked punt for a TD: Chris Rainey (23 yards) vs. Florida, Sept. 26, 2009

Had a player return an interception for a TD: Kyle Queiro (Northwestern), 26 yards, Dec. 29, 2017

Had a player return a fumble for a TD: Devonni Reed (Central Michigan), 20 yards, Sept. 1, 2018







### **2019 GAME-BY-GAME STARTERS**

### **OFFENSIVE STARTERS**

	TE/WR	LT	LG	С	RG	RT	WR	WR	WR	RB	QB
vs. Toledo	Rigg	Young	Stenberg	Jackson	Fortner	Kinnard	Ali	Wagner	Bowden Jr.	Rose	Wilson
vs. Eastern Mich.	Dailey Jr.	Young	Stenberg	Jackson	Fortner	Kinnard	Ali	Wagner	Bowden Jr.	Rose	Wilson
vs. Florida											
at Miss. State											
at South Carolina											
vs. Arkansas											
at Georgia											
vs. Missouri											
vs. Tennessee											
at Vanderbilt											
vs. UT Martin											
vs. Louisville											

### **DEFENSIVE STARTERS**

	DE	DE/OLB	NG	DT	SLB	WLB	MLB	СВ	SS	FS	СВ
vs. Toledo	Carter	Paschal	Bohanna	Taylor	Watson	Square	Daniel	Dort	Griffin	Corker	J. Brown
vs. Eastern Mich.	Carter	Paschal	Bohanna	Taylor	Watson	Square	Daniel	Dort	Griffin	Corker	J. Brown
vs. Florida											
at Miss. State											
at South Carolina											
vs. Arkansas											
at Georgia											
vs. Missouri											
vs. Tennessee											
at Vanderbilt											
vs. UT Martin											
vs. Louisville											

### **KENTUCKY 38, TOLEDO 24**

### AUG. 31, 2019 · LEXINGTON, KY KROGER FIELD (54,610)



Terry Wilson threw two touchdown passes, Asim Rose and Kavosiey Smoke each ran for TDs and Kentucky overcame Toledo to pull away 38-24 in the season opener for both schools.

The Wildcats rallied twice against the Rockets to enter the break tied at 14 before taking control in the second half. A third-guarter fumble recovery led to Chance Poore's 46-yard, go-ahead field goal before Bryce Oliver's leaping grab of Wilson's 32-yard TD pass provided a 10-point lead.

Smoke's 40-yard TD run down the left side midway through the fourth made it 31-17. Kentucky then converted

DeAndre Square's interception into Wilson's 2-yard TD pass to Josh Ali to clinch the first meeting between the schools.

Wilson completed 19 of 26 passes for 246 yards. Justin Rigg recovered Chris Rodriguez's goal-line fumble in the end zone for Kentucky's first TD and A.J. Rose (16 carries, 64 yards) ran for an 11-yard score. Smoke had 78 yards rushing on seven carries as the Wildcats outgained Toledo 422-347.

Toledo led twice on first-half TD runs of 5 yards by former Kentucky running back Bryant Koback and 21 by quarterback Mitchell Guadagni.

Guadagni left the game in third after his helmet was knocked off after being tackled by Chris Oats, who was ejected for targeting. Replacement Carter Bradley ran for a 7-yard TD with 1:02 remaining.

50	0	RI	NG	SU	мм	ARY	
_							

Toledo	7	7	3	7	-	24
Kentucky	0	14	10	14	-	38

1st 12:15 TOLEDO - KOBACK,Bryant 5 yd run (DAVIS,Evan kick), 7-63 2:45 7 - 0 2nd 14:55 UK - Justin Rigg 0 vd fumble recovery (Chance Poore kick), 14-97 6:42 7 - 7 11:31 TOLEDO - GUADAGNI,M. 21 yd run (DAVIS,Evan kick), 7-75 3:24 14 - 7

06:01 UK - Asim Rose 11 yd run (Chance Poore kick), 3-56 0:59 14 - 14

3rd 11:33 UK - Chance Poore 46 yd field goal, 4-6 1:28 14 - 17

07:17 UK - Bryce Oliver 32 yd pass from Terry Wilson (Chance Poore kick), 5-67 2:23 14 - 24

03:07 TOLEDO - DAVIS, Evan 46 yd field goal, 5-33 1:58 17 - 24

4th 08:26 UK - Kavosiey Smoke 40 yd run (Chance Poore kick), 7-92 1:51 17 - 31

05:32 UK - Josh Ali 2 yd pass from Terry Wilson (Chance Poore kick), 5-33 2:09 17 - 38 01:02 TOLEDO - BRADLEY, Carter 7 yd run (DAVIS, Evan kick), 6-41 1:22 24 - 38

TEAM STATISTICS	TOLEDO	UK
First Downs	15	20
Rush Att./Net Rush	39/181	39/176
Passing C/A/I	11/25/1	19/26/0
Offensive Plays	64	65
Total Offense	347	422
Fumbles/Lost	1/1	4/2
Penalties/Yards	11/80	7/61
Punts/Average	8/42.4	6/54.0
Third-Down Conv.	7 of 16	3 of 11
Time of Possession	29:15	30:45

#### INDIVIDUAL STATISTICS

RUSHING (ATT.-YD.-TD)

Toledo - Kocack, 15-73-1, Guadagni 14-73-1, Jones 2-24, Seymour 3-8, Bradley 5-3-1 UK - Smoke 7-78-1, Rose 16-64-1, Rodriguez 5-34, Wilson 9-1

PASSING (COMP-ATT-INT-YARDS-TD)

Toledo - Bradley 4-13-1-44-0, Guadagni 7-12-0-122-0

UK - Wilson 19-26-0-246-2


RECEIVING (REC-YARDS-TD)

Toledo- Mitchell 3-59, McKinley-Lewis 3-53, Kovacks 2-18, Seymour 1-22, Rosi 1-17, Phillips 1-(-3) UK - Bowden 6-77, Wagner 3-57, Rose 3-36, Dailey 2-31, Upshaw 2-19, Oliver 1-32-1, Rodriguez 1-2, Ali 1-2

Toledo - Holt 10, Anderson 8, Fisher 7, Hines 6, Blue 6 UK - Square 11, Corker 7, Griffin 6, Wright 6, Oats 5

### **KENTUCKY 38, EASTERN MICHIGAN 17**

### SEPT. 7, 2019 • LEXINGTON, KY KROGER FIELD (55,240)



Backup quarterback Sawyer Smith threw two touchdown passes in relief of injured Terry Wilson, who rushed for a TD before hurting his left leg, and Kentucky rolled past Eastern Michigan 38-17 in Kroger Field.

Wilson's 2-yard TD run in the third quarter put the Wildcats up 24-3 before he was carted off later with the injury following a horse-collar tackle by EMU defensive lineman Turan Rush, who was flagged on a play with offsetting penalties. Wilson exited to cheers after teammates offered supportive handshakes. Kentucky coach Mark Stoops said Wilson would have an MRI on Sunday but added, "it didn't look good."

Smith, a junior transfer from Troy, came in and hit Ahmad Wagner for a 54-yard touchdown and Lynn Bowden for the final 2-yard TD with 54 seconds remaining. Asim Rose and Kavosiey Smoke rushed for TDs of 8 and 32 yards, respectively, in a game the Wildcats led throughout.

Kentucky outgained the Eagles (1-1) 461-386, including a 239-49 rushing edge. But the Wildcats committed seven penalties for 84 yards, several of which snuffed first-half chances to put the game out of reach.

Eagles quarterback Mike Glass III threw TD passes of 26 and 7 yards and completed 34 of 53 attempts for 337 yards.

SCORING SUMMARY							
Eastern Michigan	0	3	7	7	-	17	
Kentucky	14	3	7	14	-	38	

1st 06:56 UK - Asim Rose 8 yd run (Chance Poore kick), 3-26 1:13 0 - 7

02:09 UK - Kavosiey Smoke 32 yd run (Chance Poore kick), 6-90 2:10 0 - 14 2nd 07:43 UK - Chance Poore 40 yd field goal, 4--11 0:37 0 - 17

01:52 EMU - RYLAND, Chad 24 yd field goal, 10-62 3:05 3 - 17

3rd 05:01 UK - Terry Wilson 2 yd run (Chance Poore kick), 15-94 7:47 3 - 24 02:15 EMU - LATU, Line 26 yd pass from GLASS, Mike (RYLAND, Chad kick), 5-75 2:46 10 - 24

4th 14:20 UK - Ahmad Wagner 54 yd pass from Sawyer Smith (Chance Poore kick), 5-72 2:45 10 - 31 10:41 EMU - CANNON, Bryson 7 yd pass from GLASS, Mike (RYLAND, Chad kick), 12-75 3:39 17 - 31

00:54 UK - Lynn Bowden 2 yd pass from Sawyer Smith (Chance Poore kick), 7-41 2:57 17 - 38

TEAM STATISTICS	EMU	UK
First Downs	24	26
Rush Att./Net Rush	22/49	39/239
Passing C/A/I	34/53/2	20/36/0
Offensive Plays	75	75
Total Offense	386	461
Fumbles/Lost	1/0	2/1
Penalties/Yards	5/46	7/84
Punts/Average	4/43.5	3/43.3
Third-Down Conv.	6 of 14	9 of 14
Time of Possession	26:59	33:01

### INDIVIDUAL STATISTICS

RUSHING (ATT.-YD.-TD)

EMU - Glass 10-35, Vann 8-9, Turner 3-5, Hutchinson 1-0

UK - Smoke 11-92-1, Rose 17-82-1, Wilson 8-43-1, Bowden 2-17, Smith 1-5

PASSING (COMP-ATT-INT-YARDS-TD)

EMU - Glass 34-53-2-2

UK - Wilson 14-26-0-114-0, Smith 5-9-76-2, Bowden 1-1-32

RECEIVING (REC-YARDS-TD)

EMU - Sexton 7-54, Williams 6-54, Jackson 5-71, Latu 4-49, Drummond 3-40, Cannon 3-20-1, Bevdoun 2-24. Vann 2-13. Oakes 2-12

UK - Bowden 7-54-1, Rose 4-12, Wagner 3-71-1, Upshaw 2-19, Wilson 1-32, Dailey 1-14, Ali 1-11, Rigg 1-9

**TACKLES** 

EMU - Calhoun 10, Hoying 9, Myrick 7

UK - Echols 7, Corker 7, Square 5, Daniel 5, Paschal 5







### **2019 GAME-BY-GAME STATISTICS**

Game	Score	First Downs	Time of Possession	Rushing (No-Yds-TD)	Passing (Cmp-Att-Int-Yds-TD)	Total Offense (Plays-Yds-TD)	3rd Down Conversions	Fumbles- Lost
KENTUCKY	38	20	30:45	39-176-3	19-26-0-246-2	65-422-5	3-of-11	4-2
vs. Toledo	24	15	29:15	39-181-3	11-25-1-166-0	64-347-3	7-of-16	1-1
KENTUCKY	38	26	33:01	39-239-3	20-36-0-222-2	75-461-5	9-of-14	2-1
vs. Eastern Michigan	17	24	26:59	22-49-0	34-53-2-337-2	75-386-2	6-of-14	1-0
KENTLICKY								

vs. Florida

KENTUCKY

at Mississippi State

KENTUCKY

at South Carolina

KENTUCKY

vs. Arkansas

KENTUCKY

at Georgia

KENTUCKY

vs. Missouri

**KENTUCKY** 

vs. Tennessee

**KENTUCKY** 

at Vanderbilt

KENTUCKY

vs. UT Martin

**KENTUCKY** vs. Louisville

### **GAME-BY GAME RUSHING**

(No-Yds-TD)	Bowden	Rodriguez	Rose	Smoke	S. Smith	Tisdale	Wilson
vs. Toledo	0-0-0	5-34-0	16-64-1	7-78-1	0-0-0	0-0-0	9-1-0
vs. EMU	2-17-0	0-0-0	17-82-1	11-92-1	1-5-0	0-0-0	8-43-1
vs Florida							

vs. Florida

at Miss. State

at South Carolina

vs. Arkansas

at Georgia

vs. Missouri vs. Tennessee

at Vanderbilt

vs. UT Martin

vs. Louisville

### **GAME-BY GAME RECEIVING**

(Rec-Yds-TD)	Ali	Bowden	Dailey Jr.	Harris	Oliver	Rigg	Rose	Rodriguez	Smoke	Thomas Jr.	Upshaw	Wagner
vs. Toledo	1-2-1	6-77-0	2-31-0	0-0-0	1-32-1	0-0-1	3-26-0	1-2-0	0-0-0	0-0-0	2-19-0	3-57-0
vs. EMU	1-11-0	7-54-1	1-14-0	0-0-0	0-0-0	1-9-0	4-12-0	0-0-0	0-0-0	0-0-0	2-19-0	3-71-1
Flanisla												

vs. Florida

at Miss. State

at South Carolina

vs. Arkansas

at Georgia

vs. Missouri

vs. Tennessee

at Vanderbilt vs. UT Martin

vs. Louisville

### **GAME-BY-GAME PASSING**

(Cmp-Att-Int-Yds-TD)	S. Smith	Wilson
vs. Toledo	0-0-0-0	19-26-0-246-2
vs. EMU	5-9-0-76-2	14-26-0-114-0
vs. Florida		
at Miss. State		
at South Carolina		
vs. Arkansas		
at Georgia		
vs. Missouri		
vs. Tennessee		
at Vanderbilt		
vs. UT Martin		
vs. Louisville		

### **GAME-BY-GAME PUNTING**

(No-Yds-Avg-LG-In20)	Duffy	
vs. Toledo	6-324-54.0-61-2	
vs. EMU	3-130-43.3-56-3	
vs. Florida		
at Miss. State		
at South Carolina		
vs. Arkansas		
at Georgia		
vs. Missouri		
vs. Tennessee		
at Vanderbilt		
vs. UT Martin		
vs. Louisville		

### **GAME-BY-GAME FIELD GOALS**

FG Made (Miss)	McKinniss	Poore
vs. Toledo	-	46
vs. EMU	-	40 (49)
vs. Florida		
at Miss. State		
at South Carolina		
vs. Arkansas		
at Georgia		
vs. Missouri		
vs. Tennessee		
at Vanderbilt		
vs. UT Martin		
vs. Louisville		

### **GAME-BY GAME DEFENSIVE LINE** (Tackles-Tackles-For-Loss-Sacks)

Game	Abadi-Fitz.	Bohanna	Carter	Looney	McCall	Taylor Jr.	Paschal	Wright	
vs. Toledo	1-0-0	2-0-0	2-1-1	1-0-0	2-0-0	3-1-1	4-1-1	6-1-0	
vs. EMU	0-0-0	1-0-0	2-1-0	1-0-0	2-0-0	0-0-0	5-2-0	2-1-1	
vs. Florida									
at Miss. State									
at S. Carolina									
vs. Arkansas									
at Georgia									
vs. Missouri									
vs. Tennessee									
at Vanderbilt									
vs. UT Martin									
vs. Louisville									

### GAME-BY GAME LINEBACKERS (Tackles-Tackles-For-Loss-Sacks-Pass Breakups)

Game	Daniel	Casey	Davis	Oats	Square	Watson	
vs. Toledo	11-0-0-0	1-0-0-0	8-1.5-1-0	0-0-0-0	3-0-0-0	6-0-0-1	
vs. EMU	5-0-0-0	0-0-0-0	0-0-0-0	1-0-0-0	5-0-0-0	1-0-0-0	
vs. Florida							
at Miss. State							
at S. Carolina							
vs. Arkansas							
at Georgia							
vs. Missouri							
vs. Tennessee							
at Vanderbilt							
vs. UT Martin							
vs. Louisville							

### **GAME-BY GAME DEFENSIVE BACKS** (Tackles-Pass Breakups-Int.)

Game	Ajian	Brown	Corker	Devonshire Jr.	Dodson	Dort	Echols	Griffin	Garner
vs. Toledo	0-0-0	2-0-0	7-0-0	0-0-0	1-0-0	0-0-0	1-3-0	6-0-0	0-0-0
vs. EMU	3-0-0	3-0-0	7-0-0	2-1-0	1-0-0	2-1-0	7-0-0	1-2-1	1-0-0
vs. Florida									
at Miss. State									
at S. Carolina									
vs. Arkansas									
at Georgia									
vs. Missouri									
vs. Tennessee									
at Vanderbilt									
vs. UT Martin									
vs. Louisville									





### **2019 MISCELLANEOUS STATISTICS**

### **TURNOVERS**

		FO	RCED BY KENTU	СКҮ			FORCED BY	OPPONENT	
Opponent	Fum	Int	Tot	Margin	UK Pts Off	Fum	Int	Tot	Opp Pts Off
vs. Toledo	1	0	1	-2	10	2	1	3	10
vs. Eastern Michigan	0	2	2	+1	3	1	0	1	0
vs. Florida									
at Miss. State									
at South Carolina									
vs. Arkansas									
at Georgia									
vs. Missouri									
vs. Tennessee									
at Vanderbilt									
vs. UT Martin									
vs. Louisville									
TOTALS	1	2	3	-1	13	3	1	4	10

### **KENTUCKY BIG PLAYS**

			RUSHING				PASS	SING		SPEC	IAL TEAMS
Opponent	15+	20+	30+	40+	50+	20+	30+	40+	50+	Block	Return for TD
vs. Toledo	3	3	1	1	0	4	3	1	0	0	0
vs. Eastern Michigan	5	2	1	0	0	1	1	0	0	0	0
vs. Florida											
at Miss. State											
at South Carolina											
vs. Arkansas											
at Georgia											
vs. Missouri											
vs. Tennessee											
at Vanderbilt											
vs. UT Martin											
vs. Louisville											
TOTALS	8	5	2	1	0	5	4	1	0	0	0

### **OPPONENT BIG PLAYS**

			RUSHING				PAS	SING		SPEC	IAL TEAMS
Opponent	15+	20+	30+	40+	50+	20+	30+	40+	50+	Block	Return for TD
vs. Toledo	3	1	0	0	0	3	1	0	0	0	0
vs. Eastern Michigan	1	0	0	0	0	4	1	0	0	0	0
vs. Florida											
at Miss. State											
at South Carolina											
vs. Arkansas											
at Georgia											
vs. Missouri											
vs. Tennessee											
at Vanderbilt											
vs. UT Martin											
vs. Louisville											
TOTALS	4	1	0	0	0	7	2	0	0	0	0

### **DRIVE CHART STATISTICS**

Opponent	No.	Avg Plays	Avg Yds	Avg Time	For TD	Avg Plays	Avg Yds	Avg Time
vs. Toledo	15	4.3	28.1	2:03	5	6.8	69.0	2:48.8
vs. Eastern Michigan	11	6.8	41.9	3:00	5	7.2	64.6	3:02
vs. Florida								
at Miss. State								
at South Carolina								
vs. Arkansas								
at Georgia								
vs. Missouri								
vs. Tennessee								
at Vanderbilt								
vs. UT Martin								
vs. Louisville								

### **2019 EXPLOSIVE PLAYS**

**RUNS 15+** 

Rodriguez, 21 yards

(1 rush for 21 yards, 21 avg., 0 TD)

Smoke, 21 yards

Smoke, 40 yards\*

Smoke, 32 yards\*

Smoke, 21 yards

(4 rush for 114 yards, 28.5 avg., 2 TD)

Wilson, 15 yards

Wilson, 19 yards

(2 rush for 34 yards, 17.0 avg., 0 TD)

Total: 8 rush for 169 yards, 21.12 avg, 2 TD

**RECEIVING 20+** 

Bowden, 29 yards

Bowden, 30 yards

(2 rec. for 59 yards, 29.5 avg., 0 TD)

Oliver, 32 yards\*

(1 rec. for 32 yards, 32.0 avg., 1 TD)

Wagner, 40 yards

Wagner, 54 yards\*

(2 rec. for 94 yards, 47.0 avg., 1 TD)

Wilson, 32 yards

(1 rec. for 32 yards, 32.0 avg., 0 TD)

Total: 6 rec. for 217 yards, 36.16 avg., 2 TD)

KICK RETURNS 30+

Total: 0 return for 0 yards, 0 avg, 0 TD

**PUNT RETURNS 20+** 

Bowden, 29 yards

(1 ret. for 29 yards, 29.5=0 avg., 0 TD)

Total: 1 return for 29 yards, 29.0 avg., 0 TD

DEFENSIVE RETURNS 20+

Total: 0 returns for 0 yards, 0 avg., 0 TD

Total: 15 plays for 415 yards, 27.6 avg.

\* denotes a touchdown scoring play

### UK LONG PLAYS (20+) BY THE NUMBERS

20+ Plays By Yards	No.	TD	
100+	0	0	
90-99	0	0	
80-89	0	0	
70-79	0	0	
60-69	0	0	
50-59	1	1	
40-49	2	1	
30-39	4	1	
20-29	5	0	
TOTAL	12	3	

20+ Plays By Type	No.	TD	
Rushing	5	1	
Passing	6	2	
Punt returns	1	0	
Kick returns (30+)	0	0	
Interceptions	0	0	
Fumble returns	0	0	
ΤΟΤΔΙ	12	3	

### OPPONENT BIG PLAYS

Total:

Run (15+) 1 for 71 yds
Receiving (20+) 7 for 202 yds
Kick Returns (30+) 1 for 37 yds
Punt Returns (20+) 0 for 0 yds
Defensive Returns (20+) 0 for 0 yds

TOTAL: 9 for 310 yards (34.4 avg.)





### **2019 SCORING DRIVE ANALYSIS**

OL	Plays/Yards	Time (Poss.		Res.	Scoring Play
JL	14/97	6:42	2/14:55	TD	Rigg fumble recovery
OL	3/56	0:59	2/6:01	TD	Rose 11 yd rush
DL	4/6	1:28	3/11:33	FG	Poore 46 yd FG
DL	5/67	2:23	3/7:17	TD	Oliver 32 yd pass from Wilson
)L	7/92	1:51	4/8:26	TD	Smoke 40 yd rush
L	5/33	2:09	4/5:32	TD	Ali 2 yd pass from Wilson
ИU	3/26	1:13	1/6:56	TD	Rose 8 yd rush
1U	6/90	2:10	1/2:09	TD	Smoke 32 yd rush
1U	10/62	0:37	2/7:43	FG	Poore 40 yd FG
1U	15/94	7:47	3/5:01	TD	Wilson 2 yd rush
1U	5/72	2:45	4/14:20	TD	Wagner 54 yd pass from S. Smith
IU	7/41	2:57	4/0:54	TD	Bowden 2 yd pass from S. Smith

### **GAME OPENING DRIVES**

	KENTUCKY		ОРРО	NENT
Game	Res/Pts	Yds	Res/Pts	Yds
TOLEDO	Punt/0	-5	TD/7	63
EASTERN MICHIGAN	Punt/0	32	Punt/0	-2
FLORIDA				
MISSISSIPPI STATE				
SOUTH CAROLINA				
ARKANSAS				
GEORGIA				
MISSOURI				
TENNESSEE				
VANDERBILT				
UT MARTIN				
LOUISVILLE				
Total/Avg	0/0.0	27/13.5	7/3.5	61/30.5

### **2ND HALF OPENING DRIVES**

	KENT	KENTUCKY OPPONENT		NENT
Game	Res/Pts	Yds	Res/Pts	Yds
TOLEDO	Punt/0	9	TO/0	5
EASTERN MICHIGAN	TD/7	94	Punt/ 0	31
FLORIDA				
MISSISSIPPI STATE				
SOUTH CAROLINA				
ARKANSAS				
GEORGIA				
MISSOURI				
TENNESSEE				
VANDERBILT				
UT MARTIN				
LOUISVILLE				
Total/Avg	7/3.5	103/51.5	0/0	36/18.0

### **GAME-BY-GAME TD DRIVES**

Yds	TD	Drive	Poss. Time	TDs	Plays	TDs
0-9	5	0	00:00-00:59	1	1	0
10-19	1	0	01:00-01:59	2	2	0
20-29	0	1	02:00-02:59	5	3	2
30-39	2	1	03:00-03:59	0	4	0
40-49	1	1	04:00-04:59	0	5	4
50-59	1	1	05:00-05:59	0	6	1
60-69	0	1	06:00-06:59	1	7	1
70-79	0	1	07:00-07:59	1	8	0
80-89	0	0	08:00-08:59	0	9	0
90-99	0	4	09:00-09:59	0	10	0
Total	10	10	10:00-10:59	0	11	0
			11:00-11:59	0	12	0
			12:00-12:59	0	13	0
			13:00-13:59	0	14	1
			14:00-14:59	0	15	1
			15:00 - +	0	16	0

### **DRIVE ANALYSIS**

Game	Total Drive	TD	FG	MFG	Р	ТО	4DN
TOLEDO	15	5	1	0	6	2	1-1
EASTERN MICHIGAN	11	5	1	1	3	1	0-0
FLORIDA							
MISSISSIPPI STATE							
SOUTH CAROLINA							
ARKANSAS							
GEORGIA							
MISSOURI							
TENNESSEE							
VANDERBILT							
UT MARTIN							
LOUISVILLE							
Totals	11	10	2	1	9	3	1-1



**UK Athletics Comm./PR** Susan Lax

### **WEEKLY MEDIA SCHEDULE - WEEK 3 - FLORIDA GAME**

859.608.5019 slax0@uky.edu

Monday - 9	Tuesday - 10	Wednesday - 11	Thursday - 12	Friday - 13	Saturday - 14	Sunday - 15
Stoops news conference - Noon ET Live on UKAthletics.com Mark Stoops Call-In Show: 6-7 p.m. ET UK Sports Network/UK Football Facebook	Interview request deadline 5:15 p.m., OC Eddie Gran, select players	Stoops - SEC Teleconference 12:40 p.m. ET Interview request deadline 5:15 p.m., DC Brad White, select players	Coach Stoops Post-Practice Time 5:20	No availability	SEC Nation 10 a.m Noon Florida at UK 7 p.m. ET Kroger Field	No availability

#### **QUICK FACTS**

Location: Lexington, Ky. Founded: 1865 Enrollment: 30,277 Nickname: Wildcats

Colors: Blue (PMS 286) and White Conference: Southeastern (Eastern Division)

Stadium: Kroger Field (61,000) President: Dr. Eli Capilouto Athletics Director: Mitch Barnhart Faculty Representative: Joseph L. Fink III

### COACHING STAFF

**Assistant Coaches:** 

Steve Clinkscale, defensive backs Eddie Gran, assistant head coach offense/ running backs

Darin Hinshaw, co-offensive coordinator, QBs Dean Hood, special teams coordinator, safeties Derrick LeBlanc, defensive line

Vince Marrow, associate head coach, tight ends,

recruiting coordinator John Schlarman, offensive line Michael Smith, wide receivers Jon Sumrall, inside linebackers

Brad White, defensive coordinator/outside linebackers

### **Quality Control:**

Louie Matsakis Mark Perry Joe Scola Josh Estes-Waugh Walt Wells

#### **Graduate Assistants:**

Brayden Berezowitz (defense) Cameron Davis (defense) Evan McKissack (offense) Maxwell Smith (offense) Bryan Berezowitz (student assistant)

#### FOOTBALL ATHLETICS COMMUNICATIONS AND PUBLIC RELATIONS STAFF DIRECTORY Assistant AD/Athletics Communications and PR/ **Stoops Contact**

Tony Neely - 859-576-9943 (cell) tneely@uky.edu

Associate Athletics Communications and PR **Director/Football Contact** 

Susan Lax - 859-608-5019 (cell) slax0@uky.edu

**Assistant Athletics Communications and PR Director/Secondary Football Contact** Matt May - 859-806-7463 (cell) matt.may@uky.edu

Associate Athletics Communications and PR Director/Credentials and Press Box Coordinator Evan Crane - 859-257-8431 wesley.crane@uky.edu

### Office Coordinator

Stephanie Guy - 859-257-3838 stephanie.guy@uky.edu

### **MEDIA INFORMATION**

Media credentials for the 2019 University of Kentucky football home schedule should be requested online at www.sportssystems.com/kentucky.

Credentials should be requested by the sports editor/director of the media entity. All of the credential requests from a media outlet should go on one credential form. If you have any questions, please contact Evan Crane at 859-257-3838.

Credentials for UK away games should be requested through the home team credential system.

#### HOW TO GET WIFI AT KROGER FIELD

Wireless internet availability has changed across campus at all UK Athletics sporting events. A username and password is required to log onto our athletics media wifi. In order to acquire a username and password we must have your correct email address and cell phone number when you request credentials. PLEASE do not just upload generic emails for all your attendees in sportssystems. In order to acquire a username and password we must have you or your attendees correct email address and cell phone number.

If you have not received an email from UKY IT Administration by Friday morning of game week with log in information, please email Stephanie.Guy@uky.edu.

#### **UK WEBSITE -- UKATHLETICS.COM**

Visit the official University of Kentucky Athletics website at UKathletics.com. The official Southeastern Conference website is secsports.com.

#### **UK WEEKLY NEWS CONFERENCE**

Every Monday head coach Mark Stoops will host a news conference/luncheon in the Kroger Field Media Room inside Gate 1. Lunch will be served at 11:15 a.m. in the recruiting room by Gate 14 with Coach Stoops talking at noon in the media room. The news conference is streamed live on UKAthletics.com and on the official Facebook page of Kentucky football.

UK game notes and an updated depth chart will released at approximately 11 a.m. ET on Monday, A video link and transcript of the news conference will be emailed on Monday afternoons.

#### SEC HEAD COACHES' TELECONFERENCE

The SEC head coaches' teleconference is on Wednesdays from 11 a.m. to 1 p.m. ET. Coach Mark Stoops' time slot is 12:40 p.m. The call-in number is 877-381-5694. A passcode will be issued each week by the SEC office (205-458-3010).

#### INTERVIEWS AT PRACTICE

Interviews will be conducted at the Joe Craft Football Training Center or by telephone at the conclusion of each practice on Tuesdays (offensives coaches and players) and Wednesdays (defensive coaches and players/ special teams). Contact Susan Lax for assistance.

#### COLLEGEPRESSBOX.COM

Collegepressbox.com is the official media website for Division I football. Access and download weekly game notes, quotes, statistics, media guides, headshots, logos and more for each conference and its member schools. Register for access at collegepressbox.com/register.

### THE UK HEALTHCARE MARK STOOPS SHOW

Coach Mark Stoops will return to the airwaves for his weekly call-in show on Monday from 6-7 p.m. The UK HealthCare Mark Stoops Show is hosted by The Voice of the Wildcats, Tom Leach. Fans will have the opportunity to ask questions of Coach Stoops by tweeting to @UKSportsNetwork or by calling 1-800-606-GAME (4263) or 859-280-2287 (CATS).

The show airs in Lexington on 630 WLAP, online at UKathletics.com and on UK Sports Network affiliates throughout Kentucky. A live video stream of the show will be available on UKathletics.com as well as on the Official Kentucky Football Facebook page.







Youngstown, Ohio (Warren Harding)

### **ALPHABETICAL ROSTER**

- Abule Abadi-Fitzgerald, DT, So-Sq, Lakeland, Fla.
- 23 Tyrell Ajian, S, So-1L, Mansfield, Ohio
- 84 B.J. Alexander, WR, Fr-RS, Miami Gardens, Fla.
- 6 Josh Ali, WR, Jr-2L, Hollywood, Fla.
- 38 Sam Babbush, K, Fr-HS, Beachwood, Ohio
- 39 Elijah Barnett, OLB, Sr-Sq, Lexington, Ky.
- 63 Alex Bascom, DE, Fr-HS, Louisville, Ky.
- 64 Richard Bascom, DE, Fr-HS, Louisville, Ky.
- 80 Brenden Bates, TE, Fr-RS, Cincinnati, Ohio
- 37 Tyler Beisner, WR, So-Sq, Goshen, Ky.
- 42 Marquez Bembry, OLB, So-JC, Stone Mountain, Ga.
- 24 Zac Berezowitz, S, So-Sq, Lexington, Ky.
- 53 Blake Best, LS, 6-1, Duluth, Ga.
- 95 Quinton Bohanna, NG, Jr-2L, Cordova, Tenn.
- 1 Lynn Bowden Jr., WR, Jr-2L, Youngstown, Ohio
- 32 Jamari Brown, DB, Fr-RS, Sunrise, Fla.
- 74 Ryan Bryant, OG, Fr-HS, Ashland, Ky.
- 95 Lance Butler, K, Fr-HS, Paducah, Ky.
- 98 Cavon Butler, DL, Fr-HS, Toledo, Ohio
- 72 Sawyer Carrier, C, Fr-HS, Stanford, Ky.
- 90 T.J. Carter, DE, Sr-3L, Mableton, Ga.
- 6 Jared Casey, OLB, Fr-HS, Louisville, Ky.
- 29 Yusuf Corker, S. So-1L, McDonough, Ga.
- 62 Tyler Couch, OL, So-Sq, Paintsville, Ky.
- 75 Eli Cox, OL, Fr-HS, Nicholasville, Ky.
- 82 Tae Tae Crumes, WR, Fr-HS, Louisville, Ky.
- 35 John Daido, WR, Jr-Sq, Vienna, Va.
- 89 Allen Dailey Jr., WR, So-1L, Pinson, Ala.
- 56 Kash Daniel, LB, Sr-3L, Paintsville, Ky.
- 44 Jamin Davis, LB, So-1L, Ludowici, Ga.
- 51 Cade Degraw, LS, Fr-HS, Lake Cormorant, Miss.
- 11 Patrick Delahunty, QB, Fr-HS, Cleveland, Ohio
- 36 M.J. Devonshire Jr., CB, Fr-HS Aliquippa, Pa.
- 30 Taj Dodson, DB, Fr-HS, Union City, Ga.
- 27 Cedrick Dort Jr., DB, So-1L, Palm Beach Gardens, Fla.
- 61 Austin Dotson, OT, So-1L, Belfry, Ky.
- 11 Moses Douglass, DB, Fr-HS, Springfield, Ohio
- 30 Ben Drake, DB, Fr-HS, Charlottesville, Va.
- 93 Max Duffv. P. Jr-1L. Perth. Australia
- 26 Brandin Echols, DB, Jr-JC, Southaven, Miss.
- 31 Darren Edmond, WR, So-Sq, Norman, Okla.
- 46 Braxton Eiserman, LB, Fr-HS, Jackson, Ky.
- 81 Isaiah Epps, WR, Jr-2L, Jenks, Okla.
- 79 Luke Fortner, OT, Jr-2L, Sylvania, Ohio
- 37 Stanley Garner, CB, Fr-RS, Fort Lauderdale, Fla.
- 34 Jalen Geiger, DB, Fr-HS, Columbia, S.C.
- 96 Isaiah Gibson, DL, Fr-HS, Springfield, Ohio
- 13 Amani Gilmore, QB, Fr-HS, Amite, La.
- 94 Colin Goodfellow, P, Jr-Sq, Cleveland, Ohio
- 19 Jed Green, FS, Fr-HS, Lexington, Ky.
- 3 Jordan Griffin, S, Sr-3L, Riverdale, Ga.
- 45 Manny Harper, WR, So-Sq, Louisville, Ky.
- 86 DeMarcus Harris, WR, Fr-HS Vero Beach, Fla.
- 69 Collin Hartmann, DE, So-Sq, Somerset, Ky.
- 55 Davoan Hawkins, DL, Fr-RS, Lauderhill, Fla.
- 19 Akeem Hayes, WR, Fr-RS, Hollywood, Fla. 36 Patrick Henschen, TE, Jr-Sq, Newport, Ky.
- 40 Jackson High, LB, Jr-Sq, Union, Ky.
- 68 Kenneth Horsey, OL, Fr-RS, Sanford, Fla.
- 92 Phil Hoskins, DL, Sr-2L, Toledo, Ohio
- Drake Jackson, C, Jr-2L, Versailles, Ky.

### NUMERICAL ROSTER

			NUN	1ERI	ICAL	R
1	Lynn Bowden Jr.	WR	6-1	206	Jr-2L	
2	Kelvin Joseph	CB	6-1	195	So-Tr	
3*	Jordan Griffin	S	6-0	194	Sr-3L	
3*	Terry Wilson	QB	6-3	208	Jr-1L	Okl
4	Joshua Paschal	OLB	6-3	284	So-2L	Prin
5	Xavier Peters	OLB	6-4	235	Fr-Tr	
6*	Josh Ali	WR	6-0	193	Jr-2L	
6*	Jared Casey	OLB	6-3	224	Fr-HS	
9	Davonte Robinson	S	6-2	194	Jr-2L	
10	Asim "A.J." Rose Jr.	RB	6-1	218	Jr-2L	
11* 11*	Patrick Delahunty Moses Douglass	QB DB	6-0 6-2	192 205	Fr-HS Fr-HS	
12*	Chance Poore	K	6-2	223	Fr-RS	
12*	Sawyer Smith	QB	6-3	219	Jr-Tr	
13	Amani Gilmore	QB	6-2	202	Fr-HS	
14	Ahmad Wagner	WR	6-5	237	Sr-1L	
15*	Kolbe Langhi	QB	6-4	234	So-Sq	
15*	Jordan Wright	OLB	6-5	238	So-1L	
16	Nik Scalzo	QB	6-0	180	Fr-HS	
17*	DeAndre Square	LB	6-1	217	So-1L	
17*	Walker Wood	QB	6-0	191	So-Sq	
18	Clevan Thomas Jr.	WR	5-11	213	So-1L	
19*	Jed Green	FS	5-10	180	Fr-HS	
19*	Akeem Hayes	WR	5-8	158	Fr-RS	
20 21*	Kavosiey Smoke Quandre Mosely	RB DB	5-9 6-2	220 193	Fr-RS Jr-JC	Dru
21*	Keegan Sullivan	QB	6-2	173	Fr-HS	ыu
22	Chris Oats	LB	6-3	231	So-1L	
23	Tyrell Ajian	S	6-0	195	So-1L	
24*	Zac Berezowitz	S	5-11	175	So-Sq	
24*	Chris Rodriguez Jr.	RB	5-11	224	Fr-RS	
25	Brett Slusher	WR	6-2	200	Sr-1L	
26	Brandin Echols	DB	5-11	178	Jr-JC	
27	Cedrick Dort Jr.	DB	5-11	182	So-1L	
28*	Zach Johnson	S	5-10	191	Sr-2L	
28*	Chance Martin	WR	5-11	161	Fr-HS	
29*	Yusuf Corker	S	6-0	195	So-1L	
29*	Wesley Johnson	WR	6-1	206	Sr-Tr	
30*	Taj Dodson	DB	6-1	192	Fr-HS	
30*	Ben Drake	DB	6-1	175	Fr-HS	
31*	Darren Edmond	WR	5-11	192	So-Sq	
31*	Jamar "Boogie" Watson		6-3	242	Jr-2L	
32*	Jamari Brown	DB	6-1	196	Fr-RS	
32*	Tyler Markray	RB	5-10	226	Fr-RS	CI-
33*	Jaylen Scott	DB	5-10	194	Jr-Sq	Cla
33* 34*	Travis Tisdale Jalen Geiger	RB DB	5-9 6-1	174 188	Fr-HS Fr-HS	
34*	Micah White	WR	6-3	180	Fr-HS	
35*	John Daido	WR	6-5	179	Jr-Sq	
35*	Shawn'Kel Knight-Goff	LB	6-2	230	Fr-HS	
36*	M.J. Devonshire Jr.	СВ	5-11	175	Fr-HS	
36*	Patrick Henschen	TE	6-6	232	Jr-Sq	
37*	Tyler Beisner	WR	5-9	149	So-Sq	
37*	Stanley Garner	CB	6-1	184	Fr-RS	
38*	Sam Babbush	K	5-10	150	Fr-HS	
38*	William Nalty	LB	6-0	221	Jr-Sq	
39*	Elijah Barnett	OLB	6-3	234	Sr-Sq	
39*	Dillon Wheatley	FB	6-1	205	So-Tr	
40 42	Jackson High Marquez Bembry	LB OLB	5-11 6-3	242 233	Jr-Sq So-JC	
44	ivial quez bellibly	OLD	0-3	۷33	20-1C	(.
44	Jamin Davis	LB	6-4	228	So-1L	1.
45*	Manny Harper	WR	5-8	186	So-Sq	
45*	J.J. Weaver	OLB	6-5	234	Fr-HS	
46*	Braxton Eiserman	LB	6-1	238	Fr-HS	
10*	Danie Calabarat	ED	F 44	222	C 4 !	

	Youngstown, Onio (Warren Harding)
Tr	Baton Rouge, La. (LSU/Scotlandville Magnet)
3L	Riverdale, Ga. (Jonesboro)
	Oklahoma City, Okla. (Garden City CC/Oregon/Del City)
2L	Prince George's County, Md. (Our Lady of Good Counsel)
Tr	Middletown, Ohio (Florida State/Lakota West)
2L	Hollywood, Fla. (Chaminade-Madonna)
lS	Louisville, Ky. (Ballard)
2L	Lexington, Ky. (Henry Clay)
2 L	Cleveland, Ohio (Garfield Heights)
lS	Cleveland, Ohio (St. Ignatius)
lS	Springfield, Ohio (Springfield)
RS	
	Anderson, S.C. (Westside)
Tr	Cantonment, Fla. (Troy/Tate)
lS	Amite, La. (Amite)
LL	Huber Heights, Ohio (Iowa/Wayne)
q	Hopkinsville, Ky. (Christian County)
ΙL	Fort Lauderdale, Fla. (Dillard)
IS	Fort Lauderdale, Fla. (Cardinal Gibbons)
LL	Detroit, Mich. (Cass Tech)
q	Lexington, Ky. (Lafayette)
ιĹ	Miami, Fla. (Charles W. Flanagan)
IS	Lexington, Ky. (Lexington Christian)
RS	Hollywood, Fla. (Chaminade-Madonna)
RS	Wetumpka, Ala. (Wetumpka)
C	Brunswick, Ga. (Eastern Arizona CC/Glynn Academy)
lS	Louisville, Ky. (St. Xavier)
LL	Cincinnati, Ohio (Winton Woods)
LL	Mansfield, Ohio (Madison Comprehensive)
q	Lexington, Ky. (Henry Clay)
S	McDonough, Ga. (Ola)
LL	Fort Mitchell, Ky. (Beechwood)
C	Southaven, Miss.
	(Northwest Mississippi CC/Southaven)
LL	Palm Beach Gardens, Fla. (Dwyer)
2L	Cincinnati, Ohio (Colerain)
IS	Ruskin, Fla. (Lennard)
LL	McDonough, Ga. (Woodland)
Tr	Louisville, Ky.
	(Louisville, Ky./Rollins College/North Oldham)
IS	Union City, Ga. (Creekside)
łS	Charlottesville, Va. (Monticello)
q	Norman, Okla. (Paul Laurence Dunbar - KY)
q 2L	Norman, Okla. (Paul Laurence Dunbar - KY) Forestville, Md. (Bishop McNamara)
q	Norman, Okla. (Paul Laurence Dunbar - KY)
q 2L RS	Norman, Okla. (Paul Laurence Dunbar - KY) Forestville, Md. (Bishop McNamara) Sunrise, Fla. (Blanche Ely)
q 2L RS	Norman, Okla. (Paul Laurence Dunbar - KY) Forestville, Md. (Bishop McNamara) Sunrise, Fla. (Blanche Ely) West Bloomfield, Mich. (Walled Lake Central)
q 2L RS	Norman, Okla. (Paul Laurence Dunbar - KY) Forestville, Md. (Bishop McNamara) Sunrise, Fla. (Blanche Ely)
q 2L RS	Norman, Okla. (Paul Laurence Dunbar - KY) Forestville, Md. (Bishop McNamara) Sunrise, Fla. (Blanche Ely) West Bloomfield, Mich. (Walled Lake Central)
S S S S S S	Norman, Okla. (Paul Laurence Dunbar - KY) Forestville, Md. (Bishop McNamara) Sunrise, Fla. (Blanche Ely) West Bloomfield, Mich. (Walled Lake Central) Clarksville, Tenn. (Kenwood/ASA College Miami) Andrews, S.C. (Lowndes (Ga.))
iq 2L RS RS iq IS	Norman, Okla. (Paul Laurence Dunbar - KY) Forestville, Md. (Bishop McNamara) Sunrise, Fla. (Blanche Ely) West Bloomfield, Mich. (Walled Lake Central) Clarksville, Tenn. (Kenwood/ASA College Miami) Andrews, S.C. (Lowndes (Ga.)) Columbia, S.C. (Spring Valley)
iq 2L RS RS iq IS IS	Norman, Okla. (Paul Laurence Dunbar - KY) Forestville, Md. (Bishop McNamara) Sunrise, Fla. (Blanche Ely) West Bloomfield, Mich. (Walled Lake Central) Clarksville, Tenn. (Kenwood/ASA College Miami) Andrews, S.C. (Lowndes (Ga.)) Columbia, S.C. (Spring Valley) Johns Creek, Ga. (Milton)
iq 2L RS RS iq IS	Norman, Okla. (Paul Laurence Dunbar - KY) Forestville, Md. (Bishop McNamara) Sunrise, Fla. (Blanche Ely) West Bloomfield, Mich. (Walled Lake Central) Clarksville, Tenn. (Kenwood/ASA College Miami) Andrews, S.C. (Lowndes (Ga.)) Columbia, S.C. (Spring Valley) Johns Creek, Ga. (Milton) Vienna, Va. (Oakton)
iq 2L RS RS iq IS IS	Norman, Okla. (Paul Laurence Dunbar - KY) Forestville, Md. (Bishop McNamara) Sunrise, Fla. (Blanche Ely) West Bloomfield, Mich. (Walled Lake Central) Clarksville, Tenn. (Kenwood/ASA College Miami) Andrews, S.C. (Lowndes (Ga.)) Columbia, S.C. (Spring Valley) Johns Creek, Ga. (Milton) Vienna, Va. (Oakton)
iq EL RS IS IS IS IS IS	Norman, Okla. (Paul Laurence Dunbar - KY) Forestville, Md. (Bishop McNamara) Sunrise, Fla. (Blanche Ely) West Bloomfield, Mich. (Walled Lake Central) Clarksville, Tenn. (Kenwood/ASA College Miami) Andrews, S.C. (Lowndes (Ga.)) Columbia, S.C. (Spring Valley) Johns Creek, Ga. (Milton) Vienna, Va. (Oakton) Louisville, Ky. (Doss Magnet Career Academy)
iq 2L 3S iq iS iS iS iS iS iS iS iS	Norman, Okla. (Paul Laurence Dunbar - KY) Forestville, Md. (Bishop McNamara) Sunrise, Fla. (Blanche Ely) West Bloomfield, Mich. (Walled Lake Central) Clarksville, Tenn. (Kenwood/ASA College Miami) Andrews, S.C. (Lowndes (Ga.)) Columbia, S.C. (Spring Valley) Johns Creek, Ga. (Milton) Vienna, Va. (Oakton) Louisville, Ky. (Doss Magnet Career Academy) Aliquippa, Pa. (Aliquippa)
iq EL RS IS IS IS IS IS	Norman, Okla. (Paul Laurence Dunbar - KY) Forestville, Md. (Bishop McNamara) Sunrise, Fla. (Blanche Ely) West Bloomfield, Mich. (Walled Lake Central) Clarksville, Tenn. (Kenwood/ASA College Miami) Andrews, S.C. (Lowndes (Ga.)) Columbia, S.C. (Spring Valley) Johns Creek, Ga. (Milton) Vienna, Va. (Oakton) Louisville, Ky. (Doss Magnet Career Academy)
iq 2L 3S 3S 3G 3G 3G 3G 3G 3G 3G 3G 3G 3G 3G 3G 3G	Norman, Okla. (Paul Laurence Dunbar - KY) Forestville, Md. (Bishop McNamara) Sunrise, Fla. (Blanche Ely) West Bloomfield, Mich. (Walled Lake Central) Clarksville, Tenn. (Kenwood/ASA College Miami) Andrews, S.C. (Lowndes (Ga.)) Columbia, S.C. (Spring Valley) Johns Creek, Ga. (Milton) Vienna, Va. (Oakton) Louisville, Ky. (Doss Magnet Career Academy) Aliquippa, Pa. (Aliquippa) Newport, Ky. (Newport Central Catholic)
iq L S S IS IS IS IS IS IS IS	Norman, Okla. (Paul Laurence Dunbar - KY) Forestville, Md. (Bishop McNamara) Sunrise, Fla. (Blanche Ely) West Bloomfield, Mich. (Walled Lake Central) Clarksville, Tenn. (Kenwood/ASA College Miami) Andrews, S.C. (Lowndes (Ga.)) Columbia, S.C. (Spring Valley) Johns Creek, Ga. (Milton) Vienna, Va. (Oakton) Louisville, Ky. (Doss Magnet Career Academy) Aliquippa, Pa. (Aliquippa) Newport, Ky. (Newport Central Catholic) Goshen, Ky. (North Oldham)
I A S S S S S S S S S S S S S S S S S S	Norman, Okla. (Paul Laurence Dunbar - KY) Forestville, Md. (Bishop McNamara) Sunrise, Fla. (Blanche Ely) West Bloomfield, Mich. (Walled Lake Central) Clarksville, Tenn. (Kenwood/ASA College Miami) Andrews, S.C. (Lowndes (Ga.)) Columbia, S.C. (Spring Valley) Johns Creek, Ga. (Milton) Vienna, Va. (Oakton) Louisville, Ky. (Doss Magnet Career Academy) Aliquippa, Pa. (Aliquippa) Newport, Ky. (Newport Central Catholic) Goshen, Ky. (North Oldham) Fort Lauderdale, Fla. (Dillard)
iq L S S IS IS IS IS IS IS IS	Norman, Okla. (Paul Laurence Dunbar - KY) Forestville, Md. (Bishop McNamara) Sunrise, Fla. (Blanche Ely) West Bloomfield, Mich. (Walled Lake Central) Clarksville, Tenn. (Kenwood/ASA College Miami) Andrews, S.C. (Lowndes (Ga.)) Columbia, S.C. (Spring Valley) Johns Creek, Ga. (Milton) Vienna, Va. (Oakton) Louisville, Ky. (Doss Magnet Career Academy) Aliquippa, Pa. (Aliquippa) Newport, Ky. (Newport Central Catholic) Goshen, Ky. (North Oldham) Fort Lauderdale, Fla. (Dillard) Beachwood, Ohio (Beachwood)
I A S S S S S S S S S S S S S S S S S S	Norman, Okla. (Paul Laurence Dunbar - KY) Forestville, Md. (Bishop McNamara) Sunrise, Fla. (Blanche Ely) West Bloomfield, Mich. (Walled Lake Central) Clarksville, Tenn. (Kenwood/ASA College Miami) Andrews, S.C. (Lowndes (Ga.)) Columbia, S.C. (Spring Valley) Johns Creek, Ga. (Milton) Vienna, Va. (Oakton) Louisville, Ky. (Doss Magnet Career Academy) Aliquippa, Pa. (Aliquippa) Newport, Ky. (Newport Central Catholic) Goshen, Ky. (North Oldham) Fort Lauderdale, Fla. (Dillard)
	Norman, Okla. (Paul Laurence Dunbar - KY) Forestville, Md. (Bishop McNamara) Sunrise, Fla. (Blanche Ely) West Bloomfield, Mich. (Walled Lake Central) Clarksville, Tenn. (Kenwood/ASA College Miami) Andrews, S.C. (Lowndes (Ga.)) Columbia, S.C. (Spring Valley) Johns Creek, Ga. (Milton) Vienna, Va. (Oakton) Louisville, Ky. (Doss Magnet Career Academy) Aliquippa, Pa. (Aliquippa) Newport, Ky. (Newport Central Catholic) Goshen, Ky. (North Oldham) Fort Lauderdale, Fla. (Dillard) Beachwood, Ohio (Beachwood) Metairie, La. (Metairie Park Country Day)
	Norman, Okla. (Paul Laurence Dunbar - KY) Forestville, Md. (Bishop McNamara) Sunrise, Fla. (Blanche Ely) West Bloomfield, Mich. (Walled Lake Central) Clarksville, Tenn. (Kenwood/ASA College Miami) Andrews, S.C. (Lowndes (Ga.)) Columbia, S.C. (Spring Valley) Johns Creek, Ga. (Milton) Vienna, Va. (Oakton) Louisville, Ky. (Doss Magnet Career Academy) Aliquippa, Pa. (Aliquippa) Newport, Ky. (Newport Central Catholic) Goshen, Ky. (North Oldham) Fort Lauderdale, Fla. (Dillard) Beachwood, Ohio (Beachwood) Metairie, La. (Metairie Park Country Day) Lexington, Ky. (Henry Clay)
	Norman, Okla. (Paul Laurence Dunbar - KY) Forestville, Md. (Bishop McNamara) Sunrise, Fla. (Blanche Ely) West Bloomfield, Mich. (Walled Lake Central) Clarksville, Tenn. (Kenwood/ASA College Miami) Andrews, S.C. (Lowndes (Ga.)) Columbia, S.C. (Spring Valley) Johns Creek, Ga. (Milton) Vienna, Va. (Oakton) Louisville, Ky. (Doss Magnet Career Academy) Aliquippa, Pa. (Aliquippa) Newport, Ky. (Newport Central Catholic) Goshen, Ky. (North Oldham) Fort Lauderdale, Fla. (Dillard) Beachwood, Ohio (Beachwood) Metairie, La. (Metairie Park Country Day) Lexington, Ky. (Henry Clay) Richmond, Ky. (Pikeville/Lexington Christian)
	Norman, Okla. (Paul Laurence Dunbar - KY) Forestville, Md. (Bishop McNamara) Sunrise, Fla. (Blanche Ely) West Bloomfield, Mich. (Walled Lake Central) Clarksville, Tenn. (Kenwood/ASA College Miami) Andrews, S.C. (Lowndes (Ga.)) Columbia, S.C. (Spring Valley) Johns Creek, Ga. (Milton) Vienna, Va. (Oakton) Louisville, Ky. (Doss Magnet Career Academy) Aliquippa, Pa. (Aliquippa) Newport, Ky. (Newport Central Catholic) Goshen, Ky. (North Oldham) Fort Lauderdale, Fla. (Dillard) Beachwood, Ohio (Beachwood) Metairie, La. (Metairie Park Country Day) Lexington, Ky. (Henry Clay)
iq L S S iq IS	Norman, Okla. (Paul Laurence Dunbar - KY) Forestville, Md. (Bishop McNamara) Sunrise, Fla. (Blanche Ely) West Bloomfield, Mich. (Walled Lake Central) Clarksville, Tenn. (Kenwood/ASA College Miami) Andrews, S.C. (Lowndes (Ga.)) Columbia, S.C. (Spring Valley) Johns Creek, Ga. (Milton) Vienna, Va. (Oakton) Louisville, Ky. (Doss Magnet Career Academy) Aliquippa, Pa. (Aliquippa) Newport, Ky. (Newport Central Catholic) Goshen, Ky. (North Oldham) Fort Lauderdale, Fla. (Dillard) Beachwood, Ohio (Beachwood) Metairie, La. (Metairie Park Country Day) Lexington, Ky. (Henry Clay) Richmond, Ky. (Pikeville/Lexington Christian) Union, Ky. (Ryle)
I GLESS IS I	Norman, Okla. (Paul Laurence Dunbar - KY) Forestville, Md. (Bishop McNamara) Sunrise, Fla. (Blanche Ely) West Bloomfield, Mich. (Walled Lake Central) Clarksville, Tenn. (Kenwood/ASA College Miami) Andrews, S.C. (Lowndes (Ga.)) Columbia, S.C. (Spring Valley) Johns Creek, Ga. (Milton) Vienna, Va. (Oakton) Louisville, Ky. (Doss Magnet Career Academy) Aliquippa, Pa. (Aliquippa) Newport, Ky. (Newport Central Catholic) Goshen, Ky. (North Oldham) Fort Lauderdale, Fla. (Dillard) Beachwood, Ohio (Beachwood) Metairie, La. (Metairie Park Country Day) Lexington, Ky. (Henry Clay) Richmond, Ky. (Pikeville/Lexington Christian) Union, Ky. (Ryle) Stone Mountain, Ga.
	Norman, Okla. (Paul Laurence Dunbar - KY) Forestville, Md. (Bishop McNamara) Sunrise, Fla. (Blanche Ely) West Bloomfield, Mich. (Walled Lake Central) Clarksville, Tenn. (Kenwood/ASA College Miami) Andrews, S.C. (Lowndes (Ga.)) Columbia, S.C. (Spring Valley) Johns Creek, Ga. (Milton) Vienna, Va. (Oakton) Louisville, Ky. (Doss Magnet Career Academy) Aliquippa, Pa. (Aliquippa) Newport, Ky. (Newport Central Catholic) Goshen, Ky. (North Oldham) Fort Lauderdale, Fla. (Dillard) Beachwood, Ohio (Beachwood) Metairie, La. (Metairie Park Country Day) Lexington, Ky. (Henry Clay) Richmond, Ky. (Pikeville/Lexington Christian) Union, Ky. (Ryle) Stone Mountain, Ga. (Jones County JC/Mount Vernon Presbyterian)
iq L S S iq IS	Norman, Okla. (Paul Laurence Dunbar - KY) Forestville, Md. (Bishop McNamara) Sunrise, Fla. (Blanche Ely) West Bloomfield, Mich. (Walled Lake Central) Clarksville, Tenn. (Kenwood/ASA College Miami) Andrews, S.C. (Lowndes (Ga.)) Columbia, S.C. (Spring Valley) Johns Creek, Ga. (Milton) Vienna, Va. (Oakton) Louisville, Ky. (Doss Magnet Career Academy) Aliquippa, Pa. (Aliquippa) Newport, Ky. (Newport Central Catholic) Goshen, Ky. (North Oldham) Fort Lauderdale, Fla. (Dillard) Beachwood, Ohio (Beachwood) Metairie, La. (Metairie Park Country Day) Lexington, Ky. (Henry Clay) Richmond, Ky. (Pikeville/Lexington Christian) Union, Ky. (Ryle) Stone Mountain, Ga.
	Norman, Okla. (Paul Laurence Dunbar - KY) Forestville, Md. (Bishop McNamara) Sunrise, Fla. (Blanche Ely) West Bloomfield, Mich. (Walled Lake Central) Clarksville, Tenn. (Kenwood/ASA College Miami) Andrews, S.C. (Lowndes (Ga.)) Columbia, S.C. (Spring Valley) Johns Creek, Ga. (Milton) Vienna, Va. (Oakton) Louisville, Ky. (Doss Magnet Career Academy) Aliquippa, Pa. (Aliquippa) Newport, Ky. (Newport Central Catholic) Goshen, Ky. (North Oldham) Fort Lauderdale, Fla. (Dillard) Beachwood, Ohio (Beachwood) Metairie, La. (Metairie Park Country Day) Lexington, Ky. (Henry Clay) Richmond, Ky. (Pikeville/Lexington Christian) Union, Ky. (Ryle) Stone Mountain, Ga. (Jones County JC/Mount Vernon Presbyterian) Ludowici, Ga. (Long County)
QLSS QISIS QISIS QQSS QQT QC LLQ	Norman, Okla. (Paul Laurence Dunbar - KY) Forestville, Md. (Bishop McNamara) Sunrise, Fla. (Blanche Ely) West Bloomfield, Mich. (Walled Lake Central) Clarksville, Tenn. (Kenwood/ASA College Miami) Andrews, S.C. (Lowndes (Ga.)) Columbia, S.C. (Spring Valley) Johns Creek, Ga. (Milton) Vienna, Va. (Oakton) Louisville, Ky. (Doss Magnet Career Academy) Aliquippa, Pa. (Aliquippa, Newport, Ky. (Newport Central Catholic) Goshen, Ky. (North Oldham) Fort Lauderdale, Fla. (Dillard) Beachwood, Ohio (Beachwood) Metairie, La. (Metairie Park Country Day) Lexington, Ky. (Henry Clay) Richmond, Ky. (Pikeville/Lexington Christian) Union, Ky. (Ryle) Stone Mountain, Ga. (Jones County JC/Mount Vernon Presbyterian) Ludowici, Ga. (Long County) Louisville, Ky. (Waggener)
QLSS GISSIS GISSIS GIGGT GIC LL GIS	Norman, Okla. (Paul Laurence Dunbar - KY) Forestville, Md. (Bishop McNamara) Sunrise, Fla. (Blanche Ely) West Bloomfield, Mich. (Walled Lake Central) Clarksville, Tenn. (Kenwood/ASA College Miami) Andrews, S.C. (Lowndes (Ga.)) Columbia, S.C. (Spring Valley) Johns Creek, Ga. (Milton) Vienna, Va. (Oakton) Louisville, Ky. (Doss Magnet Career Academy) Aliquippa, Pa. (Aliquippa) Newport, Ky. (Newport Central Catholic) Goshen, Ky. (North Oldham) Fort Lauderdale, Fla. (Dillard) Beachwood, Ohio (Beachwood) Metairie, La. (Metairie Park Country Day) Lexington, Ky. (Henry Clay) Richmond, Ky. (Pikeville/Lexington Christian) Union, Ky. (Ryle) Stone Mountain, Ga. (Jones County JC/Mount Vernon Presbyterian) Ludowici, Ga. (Long County) Louisville, Ky. (Waggener)
QLSS QISIS QISIS QQSS QQT QC LLQ	Norman, Okla. (Paul Laurence Dunbar - KY) Forestville, Md. (Bishop McNamara) Sunrise, Fla. (Blanche Ely) West Bloomfield, Mich. (Walled Lake Central) Clarksville, Tenn. (Kenwood/ASA College Miami) Andrews, S.C. (Lowndes (Ga.)) Columbia, S.C. (Spring Valley) Johns Creek, Ga. (Milton) Vienna, Va. (Oakton) Louisville, Ky. (Doss Magnet Career Academy) Aliquippa, Pa. (Aliquippa, Newport, Ky. (Newport Central Catholic) Goshen, Ky. (North Oldham) Fort Lauderdale, Fla. (Dillard) Beachwood, Ohio (Beachwood) Metairie, La. (Metairie Park Country Day) Lexington, Ky. (Henry Clay) Richmond, Ky. (Pikeville/Lexington Christian) Union, Ky. (Ryle) Stone Mountain, Ga. (Jones County JC/Mount Vernon Presbyterian) Ludowici, Ga. (Long County) Louisville, Ky. (Waggener)
QLSS GISSIS GISSIS GIGGT GIC LL GIS	Norman, Okla. (Paul Laurence Dunbar - KY) Forestville, Md. (Bishop McNamara) Sunrise, Fla. (Blanche Ely) West Bloomfield, Mich. (Walled Lake Central) Clarksville, Tenn. (Kenwood/ASA College Miami) Andrews, S.C. (Lowndes (Ga.)) Columbia, S.C. (Spring Valley) Johns Creek, Ga. (Milton) Vienna, Va. (Oakton) Louisville, Ky. (Doss Magnet Career Academy) Aliquippa, Pa. (Aliquippa) Newport, Ky. (Newport Central Catholic) Goshen, Ky. (North Oldham) Fort Lauderdale, Fla. (Dillard) Beachwood, Ohio (Beachwood) Metairie, La. (Metairie Park Country Day) Lexington, Ky. (Henry Clay) Richmond, Ky. (Pikeville/Lexington Christian) Union, Ky. (Ryle) Stone Mountain, Ga. (Jones County JC/Mount Vernon Presbyterian) Ludowici, Ga. (Long County) Louisville, Ky. (Waggener) Louisville, Ky. (Moore Traditional) Jackson, Ky. (Breathitt County)
QLSS QSS QSS QGT QC LQSS	Norman, Okla. (Paul Laurence Dunbar - KY) Forestville, Md. (Bishop McNamara) Sunrise, Fla. (Blanche Ely) West Bloomfield, Mich. (Walled Lake Central) Clarksville, Tenn. (Kenwood/ASA College Miami) Andrews, S.C. (Lowndes (Ga.)) Columbia, S.C. (Spring Valley) Johns Creek, Ga. (Milton) Vienna, Va. (Oakton) Louisville, Ky. (Doss Magnet Career Academy) Aliquippa, Pa. (Aliquippa) Newport, Ky. (Newport Central Catholic) Goshen, Ky. (North Oldham) Fort Lauderdale, Fla. (Dillard) Beachwood, Ohio (Beachwood) Metairie, La. (Metairie Park Country Day) Lexington, Ky. (Henry Clay) Richmond, Ky. (Pikeville/Lexington Christian) Union, Ky. (Ryle) Stone Mountain, Ga. (Jones County JC/Mount Vernon Presbyterian) Ludowici, Ga. (Long County) Louisville, Ky. (Waggener)
QLSS QSS QSS QGT QC LQSS	Norman, Okla. (Paul Laurence Dunbar - KY) Forestville, Md. (Bishop McNamara) Sunrise, Fla. (Blanche Ely) West Bloomfield, Mich. (Walled Lake Central) Clarksville, Tenn. (Kenwood/ASA College Miami) Andrews, S.C. (Lowndes (Ga.)) Columbia, S.C. (Spring Valley) Johns Creek, Ga. (Milton) Vienna, Va. (Oakton) Louisville, Ky. (Doss Magnet Career Academy) Aliquippa, Pa. (Aliquippa) Newport, Ky. (Newport Central Catholic) Goshen, Ky. (North Oldham) Fort Lauderdale, Fla. (Dillard) Beachwood, Ohio (Beachwood) Metairie, La. (Metairie Park Country Day) Lexington, Ky. (Henry Clay) Richmond, Ky. (Pikeville/Lexington Christian) Union, Ky. (Ryle) Stone Mountain, Ga. (Jones County JC/Mount Vernon Presbyterian) Ludowici, Ga. (Long County) Louisville, Ky. (Waggener) Louisville, Ky. (Moore Traditional) Jackson, Ky. (Breathitt County)

FB

5-11 223

Sr-1

Drew Schlegel

46\*



29	Wesley Johnson, WR, Sr-Tr, Louisville, Ky.
28	Zach Johnson, S, Sr-2L, Cincinnati, Ohio
2	Kelvin Joseph, CB, So-Tr, Baton Rouge, La.
58	Alex King, OLB, So-1L, Mason, Ohio
70	Darian Kinnard, OL, So-1L, Knoxville, Tenn.
35	Shawn'Kel Knight-Goff, LB, Fr-HS, Louisville, Ky.
15	Kolbe Langhi, QB 6-4, 234, So-Sq, Hopkinsville, Ky.
49	Shawn Lawson , DE, So-Sq, Jonesboro, Ga.
78	Nick Lewis, OT, Fr-RS, Jacksonville, Fla.
97	Ben Logsdon, K, Sr-Tr, Louisville, Ky.
59	Kordell Looney, DT, Jr-2L, Springfield, Ohio
93	Qua Mahone, DL, Fr-RS, Jordan City, Ga.
32	Tyler Markray, RB, Fr-RS, West Bloomfield, Mich.
28	Chance Martin, WR, Fr-HS, Ruskin, Fla.
50	Marquan McCall, DL, So-1L, Detroit, Mich.
47	K.D. McDaniel, OLB, Fr-HS, Tifton, Ga.
86	Grant McKinniss, P, Sr-2L, Findlay, Ohio
54	Jordan Morrow, LS, Fr-HS, Louisville, Ky.
21	Quandre Mosely, DB, Jr-JC, Brunswick, Ga.
38	William Nalty, LB, Jr-Sq, Metairie, La.
73	Matthew Napier, OT, So-Sq, Nicholasville, Ky.
22	Chris Oats, LB, So-1L, Cincinnati, Ohio
87	Nik Ognenovic, TE, Fr-HS, Fort Lauderdale, Fla.
85	Bryce Oliver, WR, Fr-RS, Fort Lauderdale, Fla.
4	Joshua Paschal, OLB, So-2L, Prince George's County, Md.
5	Xavier Peters, OLB, Fr-Tr, Middletown, Ohio
12	Chance Poore, K, Fr-RS, Anderson, S.C.
76	Jake Pope, OT, Fr-HS, Fort Lauderdale, Fla.
83	Justin Rigg, TE, Jr-2L, Springboro, Ohio
9	Davonte Robinson, S, Jr-2L, Lexington, Ky.
24	Christopher Rodriguez Jr., RB, Fr-RS, McDonough, Ga.
10	"A.J." Rose Jr., RB, Jr-2L, Cleveland, Ohio
96	Matt Ruffolo, K, Jr-Sq, Centerville, Ohio
16	Nik Scalzo, QB, Fr-HS, Fort Lauderdale, Fla.
46	Drew Schlegel, TE/FB, Sr-1L, Parker, Colo.
46	Jaylen Scott, DB, Jr-Sq, Clarksville, Tenn.
25	Brett Slusher, WR, Sr-1L, Fort Mitchell, Ky.
12	Sawyer Smith, QB, Jr-Tr, Cantonment, Fla.
20	Kavosiey Smoke, RB, Fr-RS, Wetumpka, Ala.
17	DeAndre Square, LB, So-1L, Detroit, Mich.
71	Logan Stenberg, OG, Sr-3L, Madison, Ala.
21	Keegan Sullivan, QB, Fr-HS, Louisville, Ky.
91	Calvin Taylor Jr., DE, Sr-2L, Augusta, Ga.
33	Travis Tisdale, RB, Fr-HS, Andrews, S.C.
18	Clevan Thomas Jr., WR, So-1LMiami, Fla.
88	Keaton Upshaw, TE, Fr-RS, Lima, Ohio
48	Jack Varga, FB, Fr-HS, Louisville, Ky.
14	Ahmad Wagner, WR, Sr-1L, Huber Heights, Ohio
66	Naasir Watkins, OL, So-1L, Laurel, Md.
31	"Boogie" Watson, OLB, Jr-2L, Forestville, Md.
45	J.J. Weaver, OLB, Fr-HS, Louisville, Ky.
39	Dillon Wheatley, So-Tr, Richmond, Ky.
34	Micah White, WR, Fr-HS, Johns Creek, Ga.
48	Tra Wilkins, LB, Fr-HS, Lithonia, Ga.
60	Quintin Wilson, C, Fr-RS, Cincinnati, Ohio
3	Terry Wilson, QB, Jr-1L, Oklahoma City, Okla.
77	Mason Wolfe, OT, Sr-2L, Henderson, Ky.

47	K.D. McDaniel	OLB	6-2	227	Fr-HS
48*	Jack Varga	FB	5-11	235	Fr-HS
48*	Tra Wilkins	LB	6-0	219	Fr-HS
49	Shawn Lawson	DE	6-3	226	So-Sq
50	Marquan McCall	DL	6-3	371	So-1L
51	Cade Degraw	LS	5-11	209	Fr-HS
52	Drake Jackson	С	6-2	312	Jr-2L
53	Blake Best	LS	6-1	221	Sr-3L
54	Jordan Morrow	LS	6-1	220	Fr-HS
55	Davoan Hawkins	DL	6-2	293	Fr-RS
56	Kash Daniel	LB	6-1	226	Sr-3L
58	Alex King	OLB	6-3	249	So-1L
59	Kordell Looney	DT	6-3	292	Jr-2L
60	Quintin Wilson	C	6-1	302	Fr-RS
61	Austin Dotson	OT	6-6	324	So-1L
62	Tyler Couch	OL	6-1	276	So-Sq
63	Alex Bascom	DE	6-5	260	Fr-HS
64	Richard Bascom	DE	6-5	260	Fr-HS
66	Naasir Watkins	OL	6-5	302	So-1L
67	Landon Young	OT	6-7	321	Jr-2L
68	Kenneth Horsey	OL	6-3	321	Fr-RS
69	Collin Hartmann	DE	6-4	281	So-Sq
70	Darian Kinnard	OL	6-5	325	So-1L
71	Logan Stenberg	OG	6-6	321	Sr-3L
72	Sawyer Carrier	C	6-5	250	Fr-HS
73	Matthew Napier	OT	6-6	332	So-Sq
74 75	Ryan Bryant	OG	6-5	285	Fr-HS
75 76	Eli Cox	OL	6-4	308	Fr-HS
76 77	Jake Pope	OT	6-7	293	Fr-HS
77 70	Mason Wolfe Nick Lewis	OT	6-6	323	Sr-2L
78 79	Luke Fortner	OT OT	6-9 6-6	354 305	Fr-RS Jr-2L
79 80	Brenden Bates	TE	6-4	256	Fr-RS
81	Isaiah Epps	WR	6-2	191	Jr-2L
82	Tae Tae Crumes	WR	6-1	172	Fr-HS
83	Justin Rigg	TE	6-6	263	Jr-2L
84	B.J. Alexander	WR	6-3	192	Fr-RS
85	Bryce Oliver	WR	6-1	208	Fr-RS
86*	DeMarcus Harris	WR	6-1	176	Fr-HS
86*	Grant McKinniss	Р	6-1	192	Sr-2L
87	Nik Ognenovic	TE	6-5	228	Fr-HS
88	Keaton Upshaw	TE	6-6	255	Fr-RS
89	Allen Dailey Jr.	WR	6-3	204	So-1L
90	T.J. Carter	DE	6-4	287	Sr-3L
91	Calvin Taylor Jr.	DE	6-9	311	Sr-2L
92	Phil Hoskins	DL	6-5	310	Sr-2L
93*	Max Duffy	Р	6-1	194	Jr-1L
93*	Qua Mahone	DL	6-3	300	Fr-RS
94*	Abule Abadi-Fitzgerald	DT	6-6	290	So-Sq
94*	Colin Goodfellow	Р	6-2	223	Jr-Sq
95*	Quinton Bohanna	NG	6-4	361	Jr-2L
95*	Lance Butler	K	6-1	175	Fr-HS
96*	Isaiah Gibson	DL	6-3	295	Fr-HS
96*	Matt Ruffolo	K	5-11	213	Jr-Sq
97	Ben Logsdon	K	6-4	186	Sr-Tr
98	Cavon Butler	DL	6-3	304	Fr-HS

Tifton, Ga. (Tift County)
Louisville, Ky. (St. Xavier)
Lithonia, Ga. (Stephenson)
Jonesboro, Ga. (Jonesboro)
Detroit, Mich. (Oak Park)
Lake Cormorant, Miss. (Lake Cormorant)
Versailles, Ky. (Woodford County)
Duluth, Ga. (Peachtree Ridge)
Louisville, Ky. (St. Xavier HS)
Lauderhill, Fla. (Chaminade-Madonna)
Paintsville, Ky. (Paintsville)
Mason, Ohio (William Mason)
Springfield, Ohio (Springfield)
Cincinnati, Ohio (Turpin)
Belfry, Ky. (Belfry)
Paintsville, Ky. (Paintsville)
Louisville, Ky. (St. Xavier)
Louisville, Ky. (St. Xavier)
Laurel, Md. (Our Lady of Good Counsel)
Lexington, Ky. (Lafayette)
Sanford, Fla. (Sanford Seminole)
Somerset, Ky. (Somerset)
Knoxville, Tenn. (St. Ignatius - Ohio)
Madison, Ala. (James Clemens)
Stanford, Ky. (Lincoln County)
Nicholasville, Ky. (East Jessamine)
Ashland, Ky. (Ashland Blazer)
Nicholasville, Ky. (West Jessamine)
Fort Lauderdale, Fla. (St. Thomas Aquinas)
Henderson, Ky. (Henderson County)
Jacksonville, Fla. (The Bolles School)
Sylvania, Ohio (Sylvania Northview)
Cincinnati, Ohio (Archbishop Moeller)
Jenks, Okla. (Jenks)
Louisville, Ky. (Butler)
Springboro, Ohio (Springboro)
Miami Gardens, Fla. (Chaminade-Madonna)
Fort Lauderdale, Fla. (Dillard) Vero Beach, Fla. (Vero Beach)
Findlay, Ohio (Findlay)
Fort Lauderdale, Fla. (Cardinal Gibbons)
Lima, Ohio (Lima Senior)
Pinson, Ala. (Pinson Valley)
Mableton, Ga. (Whitefield Academy)
Augusta, Ga. (Augusta Christian)
Toledo, Ohio (Highland CC/Whitmer)
Perth, Australia (Curtin Univ./Kent Street)
Jordan City, Ga. (Manchester)
Lakeland, Fla. (Victory Christian Academy)
Cleveland, Ohio (St. Ignatius)
Cordova, Tenn. (Cordova)
Paducah, Ky. (Paducah Tilghman)
Springfield, Ohio (Springfield)
Centerville, Ohio (Archbishop Alter)
Louisville, Ky. (Centre/St. Xavier)
Toledo, Ohio (Whitmer)
, (

### **PRONOUNCIATION GUIDE**

Abule (ah-BOO-lay) Abadi (ah-BODY) Fitzgerald

Tyrell Ajian (a-jun)

Zac Berezowitz: Berezowitz (BREZ-o-wits)

Lynn Bowden (BO-den - long "o sound)

Cavon Butler (cuh-VON)

Yusuf (YOU-suf) Corker Jamin (JAY-min) Davis

John Daido (DAY-doe)

Taj (same as "Taj Mahal") Dodon

Jalen Geiger (GI-ger)

Davoan (day-VEE-on) Hawkins

Patrick Henschen (HEN-chen) Kolbe (kol-bee) Langhi (lang-EE) Qua (quay) Mahone

Quandre (QUAN-dray) Mosley Nik Ognenovic (Oh-GEN-oh-vick) Davonte (da-VON-tay) Robinson

Kavosiey (kah-VAH-see-ay) Smoke

Drew Schlegel (SHLAY-gul)

Clevan (clee-VAN - like the van you drive) Thomas

Naasir (nah-SEER) Watkins

Tra (trey) Wilkins

Walker Wood, QB, So-Sq, Lexington, Ky.

Landon Young, OT, Jr-2L, Lexington, Ky.

Jordan Wright, OLB, So-1L, Fort Lauderdale, Fla.



17

15



### **HEAD COACH MARK STOOPS / SEVENTH SEASON / IOWA, 1989**



No. 1, Mark Stoops, Kentucky

Kentucky might have gone bowling last year [2017], but absolutely no one outside of the biggest blue die-hards could've seen what was coming ... Stoops put together a masterpiece. Ten wins, a victory over Florida for the first time since 1986, a 46-point blowout over Louisville, and a Citrus Bowl win over Penn State – it was a special coaching job.

So wrote Pete Fiutak of CollegeFootball-News.com, who put Mark Stoops atop his list of the nation's best coaching performances of the 2018 season.

Early on, one could sense that the '18 campaign could be special when Stoops' troops won at Florida -- the Wildcats' first victory over the Gators in 32 years -- resulting in UK being named the National Team of the Week by the Football Writers Association of America.

Kentucky went on to win five Southeastern Conference games, including a 28-7 win over No. 14-ranked Mississippi State and a miraculous comeback at Missouri, as Stoops posted UK's first winning SEC record in 41 years.

The regular season concluded with a 56-10 win at in-state rival Louisville, the largest margin of victory in the history of the Governor's Cup series.

A season that featured five victories considered upsets by the experts was fittingly finished with the finale -- a 27-24 triumph over favored, No. 12-ranked Penn State in the VRBO Citrus Bowl.

All totaled, the 10-3 record was Kentucky's best season since 1977 and only the third 10-win season in school history. UK was No. 11 in the final *USA Today* coaches' poll and No. 12 in the final Associated Press tabulation, the school's first appearance in the final rankings since 1984.

Stoops was well-recognized for Kentucky's breakthrough season. In addition to the No. 1 listing from CollegeFootballNews. com, he was named SEC Coach of the Year by the league coaches, Athlon Sports and The Associated Press. His name also appeared on watch lists for National Coach of the Year honors.

Stoops' individual accolades also extended to his players. Linebacker Josh Allen earned three National Defensive Player of the Year Awards and was a unanimous first-team All-American.



### STOOPS AND CO. MAKING A HIT IN RECRUITING

In six seasons at the helm of the Kentucky football program, head coach Mark Stoops and his staff have been making noise on the recruiting trail. Kentucky's seven classes under Stoops have ranked in the top 50 by all four major recruiting services. Below is a look at UK's recruiting success under Stoops and Co.

Outlet	2013	2014	2015	2016	2017	2018	2019
Rivals	#29	#17	#35	#29	#26	#30	#30
ESPN	#36	#20	#43	#34	#30	#36	#36
247Sports	#41	#23	#38	#34	#29	#38	#34
Scout.com	#38	#21	#45	#39	#35	#44	#34



Offensive guard Bunchy Stallings also was a first-team All-American and running back Benny Snell earned second-team All-America while becoming UK's all-time leading rusher.

The 2018 season continued a remarkable trend – since Stoops took over as coach of the Cats in 2013, UK is the only school in the nation that has tied or improved its win total in each of the last six seasons.

That steady progression has culminated in multiple achievements:

- From 2016-18, UK won at least seven games and finished at least .500 in the Southeastern Conference each season. It's the first time UK won seven games and finished at least .500 in the league in three consecutive seasons since 1949-51.
- The Wildcats placed second in the SEC Eastern Division in 2016 and 2018, the team's best finishes since the league split into divisions in 1992.
- UK's 2016-17-18 bowl appearances are only the third time in school history that the Cats have advanced to a bowl in at least three consecutive seasons.
- UK won three road games in both 2017 and '18. It's the first time UK has won

three road games in back-to-back seasons since 1949-50.

How has Stoops accomplished all of this? The coach would tell you that there's been nothing magical about the process.

True to his blue-collar roots in Youngstown, Ohio, the methodical advancement made by Stoops' teams is a reflection of the coach's rock-steady work ethic, tireless recruiting, and ability to adapt.

Stoops' ability to adjust when necessary shone its brightest at the beginning of the 2016 season. After losing the first two games of the schedule, and seeing his starting quarterback out for the season with an injury, and seeing his defense struggle in the early stages, Stoops didn't retreat. The Wildcat coach chose determination over despair and went back to work, revising the offense for a new QB while becoming more involved in helping coach the defense.

The results? The Wildcats went 7-3 in the last 10 regular-season games, topped by a win at No. 11-ranked Louisville. Stoops was named 2016 SEC Coach of the Year runner-up by Athlon Sports. That was the beginning of a turnaround which resulted in three straight bowl games and culminated in the VRBO

Citrus Bowl victory – representing UK's first New Year's Day bowl game in 20 years.

Stoops came to Kentucky from Florida State, where he was defensive coordinator from 2010-12. He inherited a unit a unit ranked 108th in the nation in total defense and turned it into one of the nation's best. In the 2012 season, the Seminoles were second in the nation in total defense, allowing 254.1 yards per game, and sixth nationally in scoring defense at 14.7 points per game. Playing well against the run and the pass, FSU was third in the country in rushing defense and led the nation in pass defense. FSU led the ACC in seven defensive categories. Stoops also coached the defensive backs under head coach Jimbo Fisher.

Eight Seminoles on defense earned 2012 All-ACC honors, including four first-team selections, highlighted by one of the nation's top defensive end duos in Bjoern Werner and Cornellius Carradine, who combined for 24 sacks and 31 tackles for loss. Werner was a finalist for the 2012 Bronko Nagurski Award as the National Defensive Player of the Year and was among the national leaders in sacks with 13. Stoops also coached cornerback Ronald Darby to ACC Defensive Rookie of the Year.

The Seminoles' prowess was a continuation of the 2011 season, when Stoops' defenders led the nation in fewest yards allowed per carry (2.3), ranked fourth in the nation in total defense (275 yards per game), second in rushing defense (82.7 ypg), fourth in scoring defense (15.1 points per game), and eighth in tackles for loss (8.6 per game) and quarterback sacks (3.1 per game). FSU led the ACC in eight defensive categories.

Stoops overhauled the Florida State defense in 2010, his first season as defensive coordinator. The Seminoles gave up 19.6 points per game, third-best in the ACC and 20th nationally. FSU ranked 42nd nationally in total defense that season; in contrast, the







team was 108th nationally in total defense and 94th in scoring defense in 2009, the year before Stoops' arrival. FSU improved its overall defense by more than 80 yards per game, primarily by limiting opponents to 75 fewer rushing yards per game. The Seminoles ranked third in the nation in quarterback sacks and were 21st in tackles for loss. In the secondary, Stoops coached Xavier Rhodes to ACC Defensive Rookie of the Year honors and National Defensive Freshman of the Year accolades.

During Stoops' three seasons, FSU went 10-4, 9-4 and 12-2, including wins over South Carolina in the 2010 Chick-fil-A Bowl, Notre Dame in the 2011 Champs Sports Bowl and Northern Illinois in the 2013 Orange Bowl.

Stoops was defensive coordinator and DBs coach at Arizona from 2004-09, working for his brother, Mike, who was head coach of the Wildcats. During Mark's time there, Arizona's records improved steadily, going 3-8, 3-8, 6-6, 5-7, 8-5 and 8-5. The Wildcats advanced to the Las Vegas Bowl and Holiday Bowl during the last two years. Mark and Mike are also brothers of Bob Stoops, who retired in 2017 after 18 years as the Oklahoma head coach. The eldest Stoops brother, Ron Jr., is special teams coordinator at Youngstown State.

Stoops inherited an Arizona unit that was 109th in the nation in total defense and 107th in scoring defense in 2003, the year before he arrived. By the end of his term at Arizona, the Wildcats ranked in the nation's top 25 in total defense his final two sea-

### Most Wins By A Head Coach, School History

- 1. 60 Paul "Bear" Bryant (1946-1953)
- 2. 47 Fran Curci (1973-1981)
- 3. 41 Jerry Claiborne (1982-1989)
- 4. 41 Blanton Collier (1954-1961)
- 5. 39 Rich Brooks (2003-2009)
- 6. 38 Mark Stoops (2013-Present)
- 7. 32 Harry Gamage (1927-1933)
- 8. 26 Bill Curry (1990-1996)

### Most Wins By A Head Coach At Kroger Field

- 1. 32 Jerry Claiborne (1982-1989)
- 2. 29 Fran Curci (1973-1981)
- 3. 28 Mark Stoops (2013-Present)
- 4. 25 Rich Brooks (2003-2009)
- 5. 21 Bill Curry (1990-1996)

sons and ranked as high as 33rd in scoring defense.

Prior to Arizona, Stoops coached the defensive backs three years at Miami (Fla.). The 2001 national champion Hurricanes led the nation in pass efficiency defense, scoring defense and turnover margin. That team also established a school record with 27 interceptions and 45 total takeaways.

Stoops' 2002 secondary led the nation in pass defense and pass efficiency defense. Despite having to replace all four starters in the defensive backfield, the 2003 team led the nation in pass defense. In his three seasons, Miami went 35-3, including the 12-0 Rose Bowl title campaign, plus appearances in the Fiesta and Orange bowls. Ten Miami defensive backs who played at least one season under Stoops were eventually selected in the National Football League draft – seven in the first round.

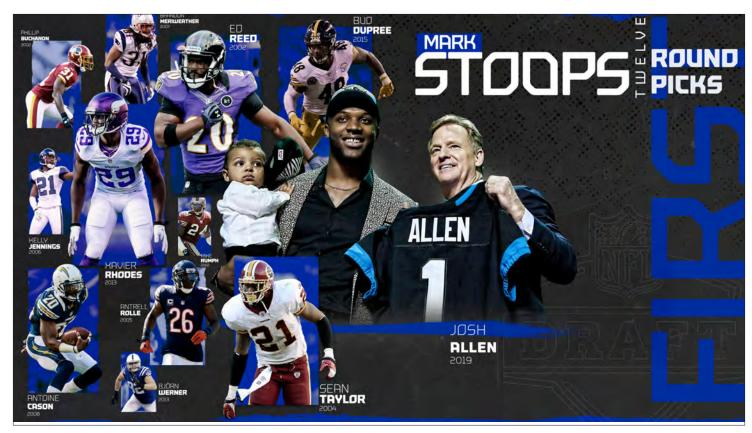
### **STOOPS VS. ALL OPPONENTS**

Opponent Record
Alabama 0-2
Alabama State1-0
Auburn0-1
Austin Peay1-0
Central Michigan1-0
Charlotte 1-0
Eastern Kentucky2-0
Eastern Michigan2-0
Florida 1-5
Georgia0-6
Georgia Tech0-1
Louisiana-Lafayette 1-0
Louisiana-Monroe1-0
Louisville2-4
LSU0-1
Miami (Ohio)1-0
Middle Tennessee 1-0
Mississippi State2-4
Missouri4-2
Murray State1-0
New Mexico State1-0
Northwestern 0-1
Ohio1-0
Ole Miss0-1
Penn State1-0
South Carolina5-1
Southern Miss 1-1
Tennessee 1-5
Tennessee-Martin 1-0
Texas A&M0-1
Toledo1-0
Vanderbilt4-2
Western Kentucky0-1
Totals: 38-39

Stoops got his first experience in leading a defense as co-defensive coordinator at Houston in the 2000 season. He coached the secondary at Wyoming from 1997-99 and the Cowboys notched three straight winning







	School	Position	W-L	Bowl
1990	Iowa	Graduate Assistant	8-4	Rose
1991	Iowa	Graduate Assistant	10-1-1	Holiday
1992-95	Nordonia HS	Defensive Backs		
1996	South Florida	Defensive Backs	0-0	
1997	Wyoming	Defensive Backs	7-6	
1998	Wyoming	Defensive Backs	8-3	
1999	Wyoming	Defensive Backs	7-4	
2000	Houston	Co-Defensive Coord., Safeties	3-8	
2001	Miami (Fla.)	Defensive Backs	12-0	Rose
2002	Miami (Fla.)	Defensive Backs	12-1	Fiesta
2003	Miami (Fla.)	Defensive Backs	11-2	Orange
2004	Arizona	Defensive Coordinator, DBs	3-8	
2005	Arizona	Defensive Coordinator, DBs	3-8	
2006	Arizona	Defensive Coordinator, DBs	6-6	
2007	Arizona	Defensive Coordinator, DBs	5-7	
2008	Arizona	Defensive Coordinator, DBs	8-5	Las Vegas
2009	Arizona	Defensive Coordinator, DBs	8-5	Holiday
2010	Florida State	Defensive Coordinator, DBs	10-4	Chick-fil-A
2011	Florida State	Defensive Coordinator, DBs	9-4	Champs Sports
2012	Florida State	Defensive Coordinator, DBs	12-2	Orange
2013	Kentucky	Head Coach	2-10	
2014	Kentucky	Head Coach	5-7	
2015	Kentucky	Head Coach	5-7	
2016	Kentucky	Head Coach	7-6	TaxSlayer
2017	Kentucky	Head Coach	7-6	Music City
2018	Kentucky	Head Coach	10-3	Citrus

seasons. A highlight of his time there was a school-record 24 interceptions in the '97 season. His first full-time coaching job was in 1996 at South Florida, helping USF in the start-up of its program before the Bulls had their first kickoff in '97.

Stoops has recruited and developed numerous outstanding defensive backs, many of whom went on to National Football League careers. Among the notables are Antoine Cason and Michael Johnson at Arizona, Miami's Philip Buchanon, Kelly Jennings, Brandon Meriweather, Ed Reed, Antrel Rolle, Mike Rumph and Sean Taylor and Wyoming's Brian Lee.

Stoops was raised in Youngstown, Ohio. As did brothers Bob and Mike, Mark played in the secondary at the University of Iowa for Hall of Fame coach Hayden Fry. He participated in four bowl games as a player. Fry hired Stoops as a graduate assistant coach at Iowa in the 1990 and '91 seasons. The Hawkeyes won the 1990 Big Ten title and played in the Rose Bowl, duplicating feats Stoops also achieved as a player. Stoops went on to coach four years in high school before entering the collegiate ranks.

Mark and his wife, Chantel, have two sons, Will and Zack.





## **ASSISTANT COACHES**

### STEVE CLINKSCALE

### **DEFENSIVE BACKS**

Clinkscale has a huge rebuilding process following the departure of the top five defensive backs from last season, including all four starters. Safeties Davonte Robinson, Jordan Griffin, Tyrell Ajian and Yusuf Corker all have game experience.

2001-06	Ashland	Defensive Backs
2007	Ashland	Linebackers
2008	Western Carolina	Defensive Backs
2009	Toledo	Cornerbacks
2010-11	Toledo	Special Teams Coordinator, Cornerbacks
2012	Illinois	Cornerbacks
2013-14	Cincinnati	Defensive Backs
2015	Cincinnati	Co-Defensive Coordinator, Defensive Backs
2016-present	Kentucky	Defensive Backs



### **EDDIE GRAN**

## ASSISTANT HEAD COACH FOR OFFENSE/RUNNING BACKS

UK has had more than 2,000 rushing yards and 2,000 passing yards in all three seasons under Gran, the first time in school history that has been accomplished. However, only four starters return on the UK attack, and all-time leading rusher Benny Snell Jr. must be replaced.

1987-88	California Lutheran	Wide Receivers
1989	Southeast Missouri	Running Backs
1989	East Carolina	Graduate Assistant
1990-91	Miami (Fla.)	Graduate Assistant
1992-93	Cincinnati	Wide Receivers
1994	Idaho State	Wide Receivers
1995-98	Ole Miss	Special Teams Coordinator, Running Backs
1999-2008	Auburn	Special Teams Coordinator, Running Backs
2009	Tennessee	Special Teams Coordinator, Running Backs
2010-12	Florida State	Associate Head Coach, Offensive Coordinator, Running Backs
2013-15	Cincinnati	Offensive Coordinator, Running Backs
2016-present	Kentucky	Assistant Head Coach for Offense, Running Backs



Eddie Gran



Brad White



### DARIN HINSHAW

### CO-OFFENSIVE COORDINATOR/ QUARTERBACKS

Hinshaw has worked with Eddie Gran on an offense that has generated 2,000 rushing yards and 2,000 passing yards in three consecutive seasons, the first time in school history that has been accomplished. Under Hinshaw's guidance Terry Wilson helped lead the Wildcats to 10 wins last season, a school record for a first-year starting quarterback.

1999	Central Florida	Graduate Assistant
2000	Central Florida	Quarterbacks
2001-02	Middle Tennessee	Running Backs
2003-05	Middle Tennessee	Co-Offensive Coordinator
2006	Georgia Southern	Offensive Coordinator, Quarterbacks
2007-09	Memphis	Wide Receivers
2010-11	Tennessee	Quarterbacks
2012	Tennessee	Wide Receivers
2013-15	Cincinnati	Passing Game Coordinator, Quarterbacks
2016-present	Kentucky	Co-Offensive Coordinator, Quarterbacks



### DEAN HOOD

### SPECIAL TEAMS COORDINATOR/ DEFENSIVE BACKS

During Hood's two seasons, UK special teams have turned in solid -- and often spectacular -- perfomances. Kick return ace Lynn Bowden, punter Max Duffy and kicker Chance Poore return this season. On defense, Hood will work with Steve Clinkscale to help rebuild a secondary that lost its top five players.

1987-88	Fairmont (W.Va.)	Secondary Coach
1989	Colgate	Assistant Secondary Coach
1990-93	Glenville State (W.Va.)	Defensive Coordinator/Assistant Head Coach
1994-96	Eastern Kentucky	Secondary Coach
1997-98	Eastern Kentucky	Defensive Coordinator/ Secondary Coach
1999-2000	Ohio	Secondary Coach
2001-07	Wake Forest	Defensive Coordinator/Secondary Coach
2008-15	Eastern Kentucky	Head Coach
2016	Charlotte	Assistant Head Coach/Special Teams Coordinator/Tight Ends
2017	Kentucky	Special Teams Coord./Outside Linebackers
2018-present	Kentucky	Special Teams Coord./Defensive Backs





### DERRICK Leblanc

### **DEFENSIVE LINE**

LeBlanc's maturing defensive line totaled 23.5 tackles for loss and 9.5 quarterback sacks last season, well up from 2017. A deep rotation was the strength of the unit last season, and returning for this year are noseguard Quinton Bohanna and Marquan McCall, tackle Phil Hoskins and ends Calvin Taylor Jr., T.J. Carter and Kordell Looney.

2000	LSU	Defensive Graduate Assistant/ Defensive Line
2001-04	Henderson State	Defensive Line
2005	Arkansas Tech	Defensive Line
2006-07	Missouri State	Defensive Line
2008-11	LSU	Assistant Strength & Conditioning Coord.
2012	Wyoming	Defensive Line
2013-14	Southern Miss	Defensive Line
2016	North Texas	Defensive Line
2017-present	Kentucky	Defensive Line



### VINCE MARROW

## ASSOCIATE HEAD COACH/TIGHT ENDS/RECRUITING COORDINATOR

For the first time since 2014, Marrow goes into the season without the services of reliable tight end C.J. Conrad. However, Marrow is excited about long-time backup Justin Rigg and talented young players Brenden Bates and Keaton Upshaw as well as freshman Nik Ognenovic.

2005-06	Berlin (NFL Europe)	Tackles, Tight Ends
2006-07	Rhein (NFL Europe)	Tackles, Tight Ends
2008	Toledo	Tight Ends
2009	Holland HS	Head Coach
2010	Omaha (United Football League)	Tight Ends
2011-12	Nebraska	Graduate Assistant / Tight Ends
2013	Kentucky	Tight Ends
2014-18	Kentucky	Tight Ends, Recruiting Coordinator
2019-present	Kentucky	Associate Head Coach/Tight Ends



### JOHN SCHLARMAN

### **OFFENSIVE LINE**

Schlarman's line paved the way for the Wildcats to win 10 games and help Benny Snell Jr., become UK's all-time leading rusher. Three starters have departed, including All-America guard Bunchy Stallings, but senior guard Logan Stenberg, junior center Drake Jackson and junior tackle Landon Young (injured in '18) are back to lead the way.

1998-99	Bourbon County HS	Defensive Line
2000-01	Kentucky	Graduate Assistant / Offensive Line
2002	Kentucky	Graduate Assistant / Tight Ends, Offensive Line
2003-04	Campbell County HS	Head Coach
2005-06	Newport HS	Head Coach
2007-09	Troy	Offensive Line
2010-12	Troy	Offensive Line, Running Game Coordinator
2013-present	Kentucky	Offensive Line



### MICHAEL SMITH

### WIDE RECEIVERS

In Smith's first year at Kentucky, he helped develop Lynn Bowden Jr. into one of the best wide receivers in the SEC. He caught 67 passes and was named All-SEC as an allpurpose player. Young receivers must emerge this season to add variety to the receiver corps.

1993	Kansas State	Student Assistant
1995-96	Kansas State	Graduate Assistant
1997-2005	Kansas State	Running Backs
2006	Rice	Running Backs
2007	Arizona	Running Backs
2008	Arizona	Inside Wide Receivers
2009-12	Kansas State	Wide Receivers
2013-17	Arkansas	Wide Receivers
2018-present	Kentucky	Wide Receivers



# JON **SUMRALL**INSIDE LINEBACKERS

Jon Sumrall returned to his alma mater in 2019 to coach the inside linebackers. Sumrall inherits senior Kash Daniel who leads the unit from middle linebacker. A pair of sophomores showed great potential last season, Chris Oats and DeAndre Square, and are the starting the season making impressive plays from the weakside and as a backup to Daniel.

2005-06	Kentucky	Graduate Assistant
2007-09	San Diego	Defensive Line, Recruiting Coordinator
2010	San Diego	Co-Defensive Coordinator, Linebackers
2011	San Diego	Asst. Head Coach, Co-Defensive Coordinator, Linebackers
2012-13	Tulane	Defensive Line
2014	Tulane	Assistant Linebackers
2015-17	Troy	Special Teams Coordinator, Linebackers
2018	Ole Miss	Linebackers
2019-present	Kentucky	Inside Linehackers



### BRAD WHITE

### DEFENSIVE COORDINATOR/ OUTSIDE LINEBACKERS

White was promoted to defensive coordinator in February and faces a big challenge with only four starters returning from last season. In his first year at UK, White developed Josh Allen into UK's all-time leading pass rusher and winner of three National Defensive Player of the Year honors - Bednarik Award, Nagurski Award and Lott Trophy.

2007-08 Wake Forest	Defensive Graduate Assistant
2009 Murray State	Safeties
2010-11 Air Force	Inside Linebackers
2012-13 Indianapolis (NFL)	Defensive Quality Control
2014 Indianapolis (NFL)	Assistant Linebackers
2015-17 Indianapolis (NFL)	Outside Linebackers
2018 Kentucky	Outside Linebackers
2019 Kentucky	Defensive Coordinator/Outside Linebackers

### The Automated ScoreBook Kentucky Wildcats Game Results (as of Sep 08, 2019) All games

Date	Opponent		Score	Overall	Conference	Time	Attend
Aug 31, 2019	TOLEDO ROCKETS	W	38-24	1-0	0-0	3:24	54610
Sep 07, 2019	EASTERN MICHIGAN	W	38-17	2-0	0-0	3:34	55240

# The Automated ScoreBook Kentucky Wildcats Overall Team Statistics (as of Sep 08, 2019) All games

Team Statistics	UK	OPP
SCORING	76	41
Points Per Game	38.0	20.5
Points Off Turnovers	13	10
FIRST DOWNS	46	39
Rushing	22	12
Passing	19	23
Penalty	5	4
RUSHING YARDAGE	415	230
Yards gained rushing	451	290
Yards lost rushing	36	60
Rushing Attempts	78	61
Average Per Rush	5.3	3.8
Average Per Game	207.5	115.0
TDs Rushing	6	3
PASSING YARDAGE	468	503
Comp-Att-Int	39-62-0	45-78-3
Average Per Pass	7.5	6.4
Average Per Catch	12.0	11.2
Average Per Game	234.0	251.5
TDs Passing	4	231.3
TOTAL OFFENSE	883	733
Total Plays	140	139
Average Per Play	6.3	5.3
· · ·	441.5	366.5
Average Per Game	441.3	2-59
KICK RETURNS: #-Yards	3-34	3-6
PUNT RETURNS: #-Yards INT RETURNS: #-Yards	3-36	0-0
	24.8	29.5
KICK RETURN AVERAGE PUNT RETURN AVERAGE	11.3	29.5
INT RETURN AVERAGE	12.0	0.0
FUMBLES-LOST	6-3 14-145	2-1 16-126
PENALTIES-Yards		
Average Per Game	72.5	63.0
PUNTS-Yards	9-454	12-513
Average Per Punt	50.4	42.8
Net punt average	49.8	39.9
KICKOFFS-Yards	14-881	8-509
Average Per Kick	62.9	63.6
Net kick average	39.1	38.8
TIME OF POSSESSION/Game	31:53	28:07
3RD-DOWN Conversions	12/25	13/30
3rd-Down Pct	48%	43%
4TH-DOWN Conversions	1/1	1/2
4th-Down Pct	100%	50%
SACKS BY-Yards	6-46	3-8
MISC YARDS	0	0
TOUCHDOWNS SCORED	10	5
FIELD GOALS-ATTEMPTS	2-3	2-2
ON-SIDE KICKS	0-0	0-1
RED-ZONE SCORES	(7-8) 88%	(4-5) 80%
RED-ZONE TOUCHDOWNS	(6-8) 75%	(3-5) 60%
PAT-ATTEMPTS	(10-10) 100%	(5-5) 100%
ATTENDANCE	109850	0
Games/Avg Per Game	2/54925	0/0
Neutral Site Games		0/0

Score by Quarters	1st	2nd	3rd	4th	ОТ	Total
Kentucky Wildcats	14	17	17	28	0	76
Opponents	7	10	10	14	0	41

### The Automated ScoreBook Kentucky Wildcats Overall Individual Statistics (as of Sep 08, 2019) All games

Rushing	gp-gs	att	gain	loss	net	avg	td	lg	avg/g	1	ļ	Punt Returns	no.	yds	avg	td	lg
Kavosiey Smoke	2-0	18	172	2	170	9.4	2	40	85.0	)		Lynn Bowden Jr.	2	28	14.0	0	29
Asim Rose	2-2	33	156	10	146	4.4	2	21	73.0	)	2	Josh Ali	1	6	6.0	0	<u>6</u> 29
Terry Wilson	2-2	17	67	23	44	2.6	1	15	22.0	)		Total	3	34	11.3	0	29
Chris Rodriguez Jr.	2-0	5	34	0	34	6.8	0	21	17.0	)	(	Opponents	3	6	2.0	0	5
Lynn Bowden Jr.	2-2	2	17	0	17	8.5	0	13	8.5	)							
Sawyer Smith	1-0	1	5	0	5	5.0	0	5	5.0	)		Interceptions	no.	yds	avg	td	lg
Justin Rigg	2-1	0	0	0	0	0.0	1	0	0.0	)		Kash Daniel	1	18	18.0	0	18
Team	1-0	2	0	1	-1	-0.5	0	0	-1.0	)		Jordan Griffin	1	15	15.0	0	15
Total	2	78	451	36	415	5.3	6	40	207.5	)		DeAndre Square	1	3	3.0	0	<u>3</u> 18
Opponents	2	61	290	60	230	3.8	3	21	115.0	)	-	Total	3	36	12.0	0	18
											(	Opponents	0	0	0.0	0	0
Passing	gp-gs	effi	c com	p-att-in	ıt p	ct	yds	td	lg a	avg/g							
Terry Wilson	2-2	134.3	1 33	3-52-0	63	.5	360	2	40 1	0.08		Kick Returns	no.	yds	avg	td	lg
Sawyer Smith	1-0	199.8	2 5	5-9-0	55	.6	76	2	54	76.0	Ī	Lynn Bowden Jr.	3	79	26.3	0	37
Lynn Bowden Jr.	2-2	368.8	0 1	1-1-0	100	.0	32	0	32	16.0	9	Chris Rodriguez Jr.	1	20	20.0	0	<u>20</u> 37
Total	2	147.6	0 39	9-62-0	62	.9	468	4	54 2	234.0	-	Total	4	99	24.8	0	37
Opponents	2	112.6	3 45	5-78-3	57	.7	503	2	39 2	251.5	(	Opponents	2	59	29.5	0	37
Receiving	gp-gs	no.	yds	avg	td	lg	avg	/g			į	Fumble Returns	no.	yds	avg	td	lg
Lynn Bowden Jr.	2-2	13	131	10.1	1	30	65	.5				Total	0	0	0.0	0	0
Asim Rose	2-2	7	38	5.4	0	13	19	.0			(	Opponents	1	3	3.0	0	3
Ahmad Wagner	2-2	6	128	21.3	1	54	64	.0									
Keaton Upshaw	2-0	4	38	9.5	0	17	19	.0									
Allen Dailey Jr.	2-1	3	45	15.0	0	17	22	.5									
Josh Ali	2-2	2	13	6.5	1	11	6	.5									
Terry Wilson	2-2	1	32	32.0	0	32	16	.0									
Bryce Oliver	2-0	1	32	32.0	1	32	16	.0									
Justin Rigg	2-1	1	9	9.0	0	9	4	.5									
Chris Rodriguez Jr.	2-0	1	2	2.0	0	6	1	.0									
Total	2	39	468	12.0	4	54	234	_									
Opponents	2	45	503	11.2	2	39											

### The Automated ScoreBook Kentucky Wildcats Overall Individual Statistics (as of Sep 08, 2019) All games

				PAT	•				
Scoring	td	fg	kick	rush	rcv	pass	dxp	saf	pts
Chance Poore	-	2-3	10-10	-	-	-	-	-	16
Kavosiey Smoke	2	-	-	-	-	-	-	-	12
Asim Rose	2	-	-	-	-	-	-	-	12
Ahmad Wagner	1	-	-	-	-	-	-	-	6
Bryce Oliver	1	-	-	-	-	-	-	-	6
Terry Wilson	1	-	-	-	-	-	-	-	6
Josh Ali	1	-	-	-	-	-	-	-	6
Lynn Bowden Jr.	1	-	-	-	-	-	-	-	6
Justin Rigg	1	-	-	-	-	-	-	-	6
Total	10	2-3	10-10	-	-	-	-	-	76
Opponents	5	2-2	5-5	-	-	-	-	-	41

Total Offense	g	plays	rush	pass	total	avg/g
Terry Wilson	2	69	44	360	404	202.0
Kavosiey Smoke	2	18	170	0	170	85.0
Asim Rose	2	33	146	0	146	73.0
Sawyer Smith	1	10	5	76	81	81.0
Lynn Bowden Jr.	2	3	17	32	49	24.5
Chris Rodriguez Jr.	2	5	34	0	34	17.0
Team	1	2	-1	0	-1	-1.0
Total	2	140	415	468	883	441.5
Opponents	2	139	230	503	733	366.5

Field Goals	fg	pct.	01-19	20-29	30-39	40-49	50-99	lg	blk
Chance Poore	2-3	66.7	0-0	0-0	0-0	2-3	0-0	46	0
FG Sequence	Kentuc	ky Wild	dcats		Oppo	nents			
Toledo Rockets	(46)				(46)				
Eastern Michigan	(40),49	)			(24)				
· ·									

Punting	no.	yas	avg	ıg	Œ	IC	120 5	U+	DIK
Max Duffy	9	454	50.4	61	0	2	5	6	0
Total	9	454	50.4	61	0	2	5	6	0
Opponents	12	513	42.8	58	0	2	6	2	0
• •									
Kickoffs	no.	yds	avg	tb	ob	retn	ne	t y	/dln
Kickoffs Grant McKinniss	no.		avg 62.9		<b>ob</b>	retn	ne	t y	<u>/dln</u>
	14	881		11	0				<b>/dln</b>

Numbers in (parentheses) indicate field goal was made.

# The Automated ScoreBook Kentucky Wildcats Overall Individual Statistics (as of Sep 08, 2019) All games

All Purpose	g	rush	rcv	pr	kr	ir	total	avg/g
Lynn Bowden Jr.	2	17	131	28	79	0	255	127.5
Asim Rose	2	146	38	0	0	0	184	92.0
Kavosiey Smoke	2	170	0	0	0	0	170	85.0
Ahmad Wagner	2	0	128	0	0	0	128	64.0
Terry Wilson	2	44	32	0	0	0	76	38.0
Chris Rodriguez	2	34	2	0	20	0	56	28.0
Allen Dailey Jr.	2	0	45	0	0	0	45	22.5
Keaton Upshaw	2	0	38	0	0	0	38	19.0
Bryce Oliver	2	0	32	0	0	0	32	16.0
Josh Ali	2	0	13	6	0	0	19	9.5
Kash Daniel	2	0	0	0	0	18	18	9.0
Jordan Griffin	2	0	0	0	0	15	15	7.5
Justin Rigg	2	0	9	0	0	0	9	4.5
Sawyer Smith	1	5	0	0	0	0	5	5.0
DeAndre Square	2	0	0	0	0	3	3	1.5
Team	1	-1	0	0	0	0	-1	-1.0
Total	2	415	468	34	99	36	1052	526.0
Opponents	2	230	503	6	59	0	798	399.0

# The Automated ScoreBook Kentucky Wildcats Overall Defensive Statistics (as of Sep 08, 2019) All games

			Tackles				Sacks	Pass d	lefense		Fumbles	blkd		
##	Defensive Leaders	gp-gs	ua	а	tot	tfl/yds	no-yds	int-yds	brup	qbh	rcv-yds	ff	kick	saf
17	DeAndre Square	2-2	11	5	16	1.5-6	0.5-4	1-3		1				
29	Yusuf Corker	2-2	10	4	14			•			1-0			
4	Joshua Paschal	2-2	6	3	9	3.0-17	1.0-10					1		
56	Kash Daniel	2-2	4	5	9	1.0-2		1-18						
26	Brandin Echols	2-0	8		8				3					
15	Jordan Wright	2-0	4	4	8	2.0-16	1.0-13	•		1				
3G	Jordan Griffin	2-2	3	4	7	1.0-5	1.0-5	1-15	2					
22	Chris Oats	2-0	4	2	6									
32	Jamari Brown	2-2	4	1	5				2					
90	T.J. Carter	2-2	3	1	4	2.0-8	1.0-5							
50	Marquan Mccall	2-0	1	3	4									
91	Calvin Taylor Jr.	2-2	2	1	3	1.0-5	1.0-5			1				
31	Jamar Watson	2-2	2	1	3	0.5-4	0.5-4			2				
23	Tyrell Ajian	2-0	3		3									
95	Quinton Bohanna	2-2		3	3				1					
30	Taj Dodson	2-0	2		2									
27	Cedrick Dort Jr.	2-2	2		2				1			1		
36	M.J. Devonshire	1-0	2		2				1					
59	Kordell Looney	2-0	1	1	2									
37	Stanley Garner	2-0	1		1									
25	Brett Slusher	2-0		1	1									
86	Grant McKinniss	2-0	1		1									
85	Bryce Oliver	2-0	1		1									
94	A. Abadi-Fitzgerald	2-0		1	1									
53	Blake Best	2-0		1	1									
44	Jamin Davis	2-0		1	1									
8H	DeMarcus Harris	2-0	1		1									
	Total	2	76	42	118	12-63	6-46	3-36	10	5	1-0	2		
	Opponents	2	87	42	129	9-22	3-8		4	1	3-3	5		

# The Automated ScoreBook Kentucky Wildcats Individual Season/Career Statistics (as of Sep 08, 2019) All games

	SEASON	CAREER
Rushing	gp att gain loss net avg td lg avg/g	gp att gain loss net avg td lg avg/g
Kavosiey Smoke	gp att gain loss net avg td lg avg/g 2 18 172 2 170 9.4 2 40 85.0	gp         att         gain         loss         net         avg         td         lg         avg/g           4         22         217         2         215         9.8         3         40         53.8
Asim Rose	2 33 156 10 146 4.4 2 21 73.0	22 119 671 46 625 5.3 7 75 28.4
Terry Wilson	2 17 67 23 44 2.6 1 15 22.0	15 152 809 218 591 3.9 5 42 39.4
Chris Rodriguez Jr.	2 5 34 0 34 6.8 0 21 17.0	5 7 77 0 77 11.0 0 27 15.4
Lynn Bowden Jr.	2 2 17 0 17 8.5 0 13 8.5	28 23 93 14 79 3.4 0 13 2.8
Sawyer Smith	1 1 5 0 5 5.0 0 5 5.0	1 1 5 0 5 5.0 0 5 5.0
Justin Rigg	2 0 0 0 0 0.0 1 0 0.0	30 0 0 0 0 0.0 1 0 0.0
Team	1 2 0 1 -1 -0.5 0 0 -1.0	
Total	2 78 451 36 415 5.3 6 40 207.5	
Opponents	2 61 290 60 230 3.8 3 21 115.0	
Passing	gp effic comp-att-int pct yds td lg avg/g	gp effic comp-att-int pct yds td lg avg/
Terry Wilson	2 134.31 33-52-0 63.5 360 2 40 180.0	15 134.00 213-320-8 66.6 2249 13 54 149.
Sawyer Smith	1 199.82 5-9-0 55.6 76 2 54 76.0	1 199.82 5-9-0 55.6 76 2 54 76.
Lynn Bowden Jr. Total	2 368.80 1-1-0 100.0 32 0 32 16.0 2 147.60 39-62-0 62.9 468 4 54 234.0	28 173.60 4-6-2 66.7 124 0 36 4.
Opponents	2 112.63 45-78-3 57.7 503 2 39 251.5	
Орропена		
Receiving	gp no. yds avg td lg avg/g	gp no. yds avg td lg avg/g 28 97 1086 11.2 6 54 38.8
Lynn Bowden Jr.	2 13 131 10.1 1 30 65.5	
Asim Rose	2 7 38 5.4 0 13 19.0	22 16 121 7.6 1 31 5.5
Ahmad Wagner	2 6 128 21.3 1 54 64.0	13 6 128 21.3 1 54 9.8
Keaton Upshaw	2 4 38 9.5 0 17 19.0 2 3 45 15.0 0 17 22.5	2 4 38 9.5 0 17 19.0 15 5 83 16.6 1 23 5.5
Allen Dailey Jr. Josh Ali	2 3 45 15.0 0 17 22.5 2 2 13 6.5 1 11 6.5	15 5 83 16.6 1 23 5.5 23 15 153 10.2 2 32 6.7
Bryce Oliver	2 1 32 32.0 1 32 16.0	3 1 32 32.0 1 32 10.7
Terry Wilson	2 1 32 32.0 1 32 10.0	15 2 26 13.0 0 32 1.7
Justin Rigg	2 1 9 9.0 0 9 4.5	30 8 94 11.8 0 29 3.1
Chris Rodriguez Jr.	2 1 2 2.0 0 6 1.0	5 1 2 2.0 0 6 0.4
Total	2 39 468 12.0 4 54 234.0	2 20 20
Opponents	2 45 503 11.2 2 39 251.5	
Total Offense	g plays rush pass total avg/g	g plays rush pass total avg/g
Terry Wilson	2 69 44 360 404 202.0	15 472 591 2249 2840 189.3
Kavosiey Smoke	2 18 170 0 170 85.0	4 22 215 0 215 53.8
Asim Rose	2 33 146 0 146 73.0	22 119 625 0 625 28.4
Sawyer Smith	1 10 5 76 81 81.0 2 3 17 32 49 24.5	1 10 5 76 81 81.0 28 29 79 124 203 7.2
Lynn Bowden Jr.	2 3 17 32 49 24.5 2 5 34 0 34 17.0	5 7 77 0 77 15.4
Chris Rodriguez Jr. Team	1 2 -1 0 -1 -1.0	5 7 77 0 77 15.4
Total	2 140 415 468 883 441.5	
Opponents	2 139 230 503 733 366.5	
		DAT
Scoring	td fq kick rush rcv pass dxp saf pts	PAT td fg kick rush rcv pass dxp saf pts
Chance Poore	- 2-3 10-10 16	- 4-7 13-13 25
Kavosiey Smoke	2 -   12	3 18
Asim Rose	2 12	8 48
Lynn Bowden Jr.	1 6	8 0-1 48
Áhmad Wagner	1 6	1 6
Josh Ali	1 -   6	2 12
Bryce Oliver	1 6	1 6
Terry Wilson	1 -   6	5 30
Justin Rigg	1 6	1 6
Total	10 2-3 10-10 76	
Opponents	5 2-2   5-5   41	
Punt Returns	no. yds avg td lg	no. yds avg td lg
Lynn Bowden Jr.	2 28 14.0 0 29	7 174 24.9 2 67
Josh Ali	1 6 6.0 0 6	1 6 6.0 0 6
Total	3 34 11.3 0 29	
Opponents	3 6 2.0 0 5	

# The Automated ScoreBook Kentucky Wildcats Individual Season/Career Statistics (as of Sep 08, 2019) All games

			SEASO	ON							CAREE	?				
Kick Returns		no.	yds	avg	td lo	1			no.	yds	avg	td	lg			
Lynn Bowden Jr.		3		26.3	0 37				65	1487	22.9	0	93			
Chris Rodriguez Jr		1		20.0	0 20				1	20	20.0		20			
Total	•	4	99	24.8	0 37	7					20.0	· ·				
Opponents		2		29.5	0 37											
Interceptions		no.	yds		td lo	)			no.	yds	avg	td	<u>lg</u>			
Jordan Griffin		1		15.0	0 15				2	17	8.5		15			
Kash Daniel		1		18.0	0 18				1	18	18.0		18			
DeAndre Square		1	3	3.0	0 3	3			1	3	3.0	0	3			
Total		3		12.0	0 18											
Opponents		0	0	0.0	0 (	)										
Fumble Returns		no.	yds	avg	td lo	1			no.	yds	avg	td	lg			
Total		0	0	0.0	0 (				110.	yus	uvg	tu	<u>19</u>			
Opponents		1	3	3.0	0 3											
-  -  -  -  -  -  -  -  -  -  -  -  -  -																
All Purpose	g	rush	rcv	pr	kr	ir	total	avg/g	g	rush	rcv	pr	kr	ir	total	avg/g
Lynn Bowden Jr.	2	17	131	28	79	0	255	127.5	28	79	1086	174	1487	0	2826	100.9
Asim Rose	2	146	38	0	0	0	184	92.0	22	625	121	0	9	0	755	34.3
Kavosiey Smoke	2	170	0	0	0	0	170	85.0	4	215	0	0	0	0	215	53.8
Ahmad Wagner	2	0	128	0	0	0	128	64.0	13	0	128	0	0	0	128	9.8
Terry Wilson	2	44	32	0	0	0	76	38.0	15	591	26	0	0	0	617	41.1
Chris Rodriguez	2	34	2	0	20	0	56	28.0	5	77	2	0	20	0	99	19.8
Allen Dailey Jr.	2	0	45	0	0	0	45	22.5	15	0	83	0	0	0	83	5.5
Keaton Upshaw	2	0	38	0	0	0	38	19.0	2	0	38	0	0	0	38	19.0
Bryce Oliver	2	0	32	0	0	0	32	16.0	3	0	32	0	0	0	32	10.7
Josh Ali	2	0	13	6	0	0	19	9.5	23	0	153	6	0	0	159	6.9
Kash Daniel Jordan Griffin	2	0	0	0	0	18 15	18 15	9.0 7.5	41 35	6	0	0	28 0	18 17	52 17	1.3 0.5
Justin Rigg		0	9	0	0	0	9	4.5	30	0	94	0	0	0	94	3.1
Sawyer Smith	2	5	0	0	0	0	5	5.0	1	5	0	0	0	0	5	5.0
DeAndre Square	2	0	0	0	0	3	3	1.5	15	0	0	0	0	3	3	0.2
Team	1	-1	0	0	0	0	-1	-1.0	13	U	U	U	U	J	J	0.2
Total	2	415	468	34	99	36	1052	526.0								
Opponents	2	230	503	6	59	0		399.0								
Field Goals			tt good						att	good	long	blkd				
Chance Poore			3 2			<u>,                                    </u>			7	4	46	1				
Total			3 2													
Opponents			2 2	2 40	5 (	)										
Punting				no.	yds av	va la	blk		no.	yds	avg	lg blk				
Max Duffy					454 50		0					57 0				
Total					454 50											
Opponents					513 42											
Vickoffs		no	udo =	رم 44.	oh				no	udo	ov.c	th at				
Kickoffs Grant McKinniss			yds av 881 62		<b>ob</b> 0				<b>no</b> .	yds 4950		tb ob 47 0				
Total			881 62		0				00	4750	U1.7 4	† <i>1</i> U				
Opponents			509 63		0											
Opponionio		U	50, 00	.5 7	U											

## The Automated ScoreBook Kentucky Wildcats Individual Season/Career Statistics (as of Sep 08, 2019) All games

SEASON	CAREER

##	Defensive Leaders	gp	ua	a	total	tfl	sack	int p	bu	fr	ff b	olk	gp	ua	a	total	tfl	sack	int p	bu	fr	ff blk
17	DeAndre Square	2	11	5	16	1.5	0.5	1					15	26	25	51	5.0	1.5	1	1		1 .
29	Yusuf Corker	2	10	4	14	0.0				1			15	14	8	22	0.0				1	
56	Kash Daniel	2	4	5	9	1.0		1					41	62	57	119	8.5	1.0	1	1		
4	Joshua Paschal	2	6	3	9	3.0	1.0				1		18	19	10	29	8.5	4.5				1 1
15	Jordan Wright	2	4	4	8	2.0	1.0						11	7	5	12	2.0	1.0		1		
26	Brandin Echols	2	8		8	0.0			3				2	8		8	0.0			3		
3G	Jordan Griffin	2	3	4	7	1.0	1.0	1	2				35	29	19	48	1.0	1.0	2	8		
22	Chris Oats	2	4	2	6	0.0							15	21	12	33	3.0	2.0			2	1 .
32	Jamari Brown	2	4	1	5	0.0			2				3	4	1	5	0.0			2		
50	Marquan Mccall	2	1	3	4	0.0							10	4	5	9	1.5	1.0				1 .
90	T.J. Carter	2	3	1	4	2.0	1.0						39	28	21	49	8.0	5.0		5		
31	Jamar Watson	2	2	1	3	0.5	0.5						27	22	12	34	7.5	7.5		4		2 .
91	Calvin Taylor Jr.	2	2	1	3	1.0	1.0						29	30	22	52	8.0	3.0		1	1	
95	Quinton Bohanna	2		3	3	0.0			1				26	13	21	34	4.0	1.0		2	1	1 .
23	Tyrell Ajian	2	3		3	0.0							15	8	5	13	0.0		1	3		
36	M.J. Devonshire	1	2		2	0.0			1				1	2		2	0.0			1		
27	Cedrick Dort Jr.	2	2		2	0.0			1		1		11	6	2	8	0.0			1		1 .
59	Kordell Looney	2	1	1	2	0.0							26	10	17	27	2.0			1		
30	Taj Dodson	2	2		2	0.0							2	2		2	0.0					
44	Jamin Davis	2		1	1	0.0							15	6	5	11	0.0		1	1		
25	Brett Slusher	2		1	1	0.0							12		1	1	0.0					
37	Stanley Garner	2	1		1	0.0							3	1		1	0.0					
94	A. Abadi-Fitzgerald	2		1	1	0.0							2		1	1	0.0					
85	Bryce Oliver	2	1		1	0.0							3	1		1	0.0					
8H	DeMarcus Harris	2	1		1	0.0							2	1		1	0.0					
53	Blake Best	2		1	1	0.0							35		1	1	0.0				1	
86	Grant McKinniss	2	1		1	0.0							28	2		2	0.0					
	Total	2	76	42	118	12	6	3	10	1	2											
	Opponents	2	87	42	129	9	3		4	3	5											

## INDIVIDUAL GAME HIGHS

Rushes	17	Asim Rose vs Eastern Michigan (Sep 07, 2019)
Yards Rushing	92	Kavosiey Smoke vs Eastern Michigan (Sep 07, 2019)
TD Rushes	1	Asim Rose vs Toledo Rockets (Aug 31, 2019)
	1	Kavosiey Smoke vs Toledo Rockets (Aug 31, 2019)
	1	Justin Rigg vs Toledo Rockets (Aug 31, 2019)
	1	Terry Wilson vs Eastern Michigan (Sep 07, 2019)
	1	Asim Rose vs Eastern Michigan (Sep 07, 2019)
	1	Kavosiey Smoke vs Eastern Michigan (Sep 07, 2019)
Long Rush	40	Kavosiey Smoke vs Toledo Rockets (Aug 31, 2019)
Pass attempts	26	Terry Wilson vs Toledo Rockets (Aug 31, 2019)
	26	Terry Wilson vs Eastern Michigan (Sep 07, 2019)
Pass completions	19	Terry Wilson vs Toledo Rockets (Aug 31, 2019)
Yards Passing	246	Terry Wilson vs Toledo Rockets (Aug 31, 2019)
TD Passes	2	Terry Wilson vs Toledo Rockets (Aug 31, 2019)
	2	Sawyer Smith vs Eastern Michigan (Sep 07, 2019)
Long Pass	54	Sawyer Smith vs Eastern Michigan (Sep 07, 2019)
Receptions	7	Lynn Bowden Jr. vs Eastern Michigan (Sep 07, 2019)
Yards Receiving	77	Lynn Bowden Jr. vs Toledo Rockets (Aug 31, 2019)
TD Receptions	1	Josh Ali vs Toledo Rockets (Aug 31, 2019)
	1	Bryce Oliver vs Toledo Rockets (Aug 31, 2019)
	1	Lynn Bowden Jr. vs Eastern Michigan (Sep 07, 2019)
	1	Ahmad Wagner vs Eastern Michigan (Sep 07, 2019)
Long Reception	54	Ahmad Wagner vs Eastern Michigan (Sep 07, 2019)
Field Goals	1	Chance Poore vs Toledo Rockets (Aug 31, 2019)
	1	Chance Poore vs Eastern Michigan (Sep 07, 2019)
Long Field Goal	46	Chance Poore vs Toledo Rockets (Aug 31, 2019)
Punts	6	Max Duffy vs Toledo Rockets (Aug 31, 2019)
Punting Avg	54.0	Max Duffy vs Toledo Rockets (Aug 31, 2019)
Long Punt	61	Max Duffy vs Toledo Rockets (Aug 31, 2019)
Punts inside 20	3	Max Duffy vs Eastern Michigan (Sep 07, 2019)
Long Punt Return	29	Lynn Bowden Jr. vs Eastern Michigan (Sep 07, 2019)
Long Kickoff Return	37	Lynn Bowden Jr. vs Eastern Michigan (Sep 07, 2019)
Tackles	11	DeAndre Square vs Toledo Rockets (Aug 31, 2019)
Sacks	1.0	Joshua Paschal vs Toledo Rockets (Aug 31, 2019)
	1.0	T.J. Carter vs Toledo Rockets (Aug 31, 2019)
	1.0	Calvin Taylor Jr. vs Toledo Rockets (Aug 31, 2019)
	1.0	Jordan Griffin vs Eastern Michigan (Sep 07, 2019)
	1.0	Jordan Wright vs Eastern Michigan (Sep 07, 2019)
Tackles For Loss	2.0	Joshua Paschal vs Eastern Michigan (Sep 07, 2019)
Interceptions	1	DeAndre Square vs Toledo Rockets (Aug 31, 2019)
	1	Jordan Griffin vs Eastern Michigan (Sep 07, 2019)
	1	Kash Daniel vs Eastern Michigan (Sep 07, 2019)

## **TEAM GAME HIGHS**

Rushes	39	vs Toledo Rockets (Aug 31, 2019)
	39	vs Eastern Michigan (Sep 07, 2019)
Yards Rushing	239	vs Eastern Michigan (Sep 07, 2019)
Yards Per Rush	6.1	vs Eastern Michigan (Sep 07, 2019)
TD Rushes	3	vs Toledo Rockets (Aug 31, 2019)
	3	vs Eastern Michigan (Sep 07, 2019)
Pass attempts	36	vs Eastern Michigan (Sep 07, 2019)
Pass completions	20	vs Eastern Michigan (Sep 07, 2019)
Yards Passing	246	vs Toledo Rockets (Aug 31, 2019)
Yards Per Pass	9.5	vs Toledo Rockets (Aug 31, 2019)
TD Passes	2	vs Toledo Rockets (Aug 31, 2019)
	2	vs Eastern Michigan (Sep 07, 2019)
Total Plays	75	vs Eastern Michigan (Sep 07, 2019)
Total Offense	461	vs Eastern Michigan (Sep 07, 2019)
Yards Per Play	6.5	vs Toledo Rockets (Aug 31, 2019)
Points	38	vs Toledo Rockets (Aug 31, 2019)
	38	vs Eastern Michigan (Sep 07, 2019)
Sacks By	4	vs Toledo Rockets (Aug 31, 2019)
First Downs	26	vs Eastern Michigan (Sep 07, 2019)
Penalties	7	vs Toledo Rockets (Aug 31, 2019)
	7	vs Eastern Michigan (Sep 07, 2019)
Penalty Yards	84	vs Eastern Michigan (Sep 07, 2019)
Turnovers	2	vs Toledo Rockets (Aug 31, 2019)
Interceptions By	2	vs Eastern Michigan (Sep 07, 2019)
Punts	6	vs Toledo Rockets (Aug 31, 2019)
Punting Avg	54.0	vs Toledo Rockets (Aug 31, 2019)
Long Punt	61	vs Toledo Rockets (Aug 31, 2019)
Punts inside 20	3	vs Eastern Michigan (Sep 07, 2019)
Long Punt Return	29	vs Eastern Michigan (Sep 07, 2019)

## **OPPONENT INDIVIDUAL GAME HIGHS**

Rushes	15	Bryant Koback, vs Toledo Rockets (Aug 31, 2019)
Yards Rushing	73	M. Guadagni, vs Toledo Rockets (Aug 31, 2019)
	73	Bryant Koback, vs Toledo Rockets (Aug 31, 2019)
TD Rushes	1	Carter Bradley, vs Toledo Rockets (Aug 31, 2019)
	1	M. Guadagni, vs Toledo Rockets (Aug 31, 2019)
	1	Bryant Koback, vs Toledo Rockets (Aug 31, 2019)
Long Rush	21	M. Guadagni, vs Toledo Rockets (Aug 31, 2019)
Pass attempts	53	GLASS, Mike, vs Eastern Michigan (Sep 07, 2019)
Pass completions	34	GLASS, Mike, vs Eastern Michigan (Sep 07, 2019)
Yards Passing	337	GLASS, Mike, vs Eastern Michigan (Sep 07, 2019)
TD Passes	2	GLASS, Mike, vs Eastern Michigan (Sep 07, 2019)
Long Pass	39	M. Guadagni, vs Toledo Rockets (Aug 31, 2019)
Receptions	7	SEXTON, Mathew, vs Eastern Michigan (Sep 07, 2019)
Yards Receiving	71	JACKSON, Arthur, vs Eastern Michigan (Sep 07, 2019)
TD Receptions	1	LATU, Line, vs Eastern Michigan (Sep 07, 2019)
	1	CANNON, Bryson, vs Eastern Michigan (Sep 07, 2019)
Long Reception	39	Mckinley-Lewis, vs Toledo Rockets (Aug 31, 2019)
Field Goals	1	Evan Davis, vs Toledo Rockets (Aug 31, 2019)
	1	RYLAND, Chad, vs Eastern Michigan (Sep 07, 2019)
Long Field Goal	46	Evan Davis, vs Toledo Rockets (Aug 31, 2019)
Punts	8	Bailey Flint, vs Toledo Rockets (Aug 31, 2019)
Punting Avg	43.5	JULIEN, Jake, vs Eastern Michigan (Sep 07, 2019)
Long Punt	58	Bailey Flint, vs Toledo Rockets (Aug 31, 2019)
Punts inside 20	4	Bailey Flint, vs Toledo Rockets (Aug 31, 2019)
Long Punt Return	5	Mckinley-Lewis, vs Toledo Rockets (Aug 31, 2019)
Long Kickoff Return	37	Ronnie Jones, vs Toledo Rockets (Aug 31, 2019)
Tackles	10	Saeed Holt, vs Toledo Rockets (Aug 31, 2019)
	10	CALHOUN, Vince, vs Eastern Michigan (Sep 07, 2019)
Sacks	1.0	Terrance Taylor, vs Toledo Rockets (Aug 31, 2019)
	1.0	SIMEON, Shawn, vs Eastern Michigan (Sep 07, 2019)
Tackles For Loss	2.0	Jamal Hines, vs Toledo Rockets (Aug 31, 2019)

## **OPPONENT TEAM GAME HIGHS**

Rushes	39	vs Toledo Rockets (Aug 31, 2019)
Yards Rushing	181	vs Toledo Rockets (Aug 31, 2019)
Yards Per Rush	4.6	vs Toledo Rockets (Aug 31, 2019)
TD Rushes	3	vs Toledo Rockets (Aug 31, 2019)
Pass attempts	53	vs Eastern Michigan (Sep 07, 2019)
Pass completions	34	vs Eastern Michigan (Sep 07, 2019)
Yards Passing	337	vs Eastern Michigan (Sep 07, 2019)
Yards Per Pass	6.6	vs Toledo Rockets (Aug 31, 2019)
TD Passes	2	vs Eastern Michigan (Sep 07, 2019)
Total Plays	75	vs Eastern Michigan (Sep 07, 2019)
Total Offense	386	vs Eastern Michigan (Sep 07, 2019)
Yards Per Play	5.4	vs Toledo Rockets (Aug 31, 2019)
Points	24	vs Toledo Rockets (Aug 31, 2019)
Sacks By	2	vs Eastern Michigan (Sep 07, 2019)
First Downs	24	vs Eastern Michigan (Sep 07, 2019)
Penalties	11	vs Toledo Rockets (Aug 31, 2019)
Penalty Yards	80	vs Toledo Rockets (Aug 31, 2019)
Turnovers	2	vs Toledo Rockets (Aug 31, 2019)
	2	vs Eastern Michigan (Sep 07, 2019)
Punts	8	vs Toledo Rockets (Aug 31, 2019)
Punting Avg	43.5	vs Eastern Michigan (Sep 07, 2019)
Long Punt	58	vs Toledo Rockets (Aug 31, 2019)
Punts inside 20	4	vs Toledo Rockets (Aug 31, 2019)
Long Punt Return	5	vs Toledo Rockets (Aug 31, 2019)

## The Automated ScoreBook Kentucky Wildcats Team Game-by-Game (as of Sep 08, 2019) All games

## **TEAM STATISTICS**

			Rushing				Receivir	ng		Pas		Kic	k Retu	ırns		Pur		tot				
Date	Opponent	no.	yds	td	lg	no.	yds	td	lg	cmp-att-int	yds	td	lg	no.	yds	td	Ig	no.	yds	td	lg	off
Aug 31	TOLEDO ROCKETS	39	176	3	40	19	246	2	40	19-26-0	246	2	40	3	62	0	24	2	5	0	6	422
Sep 07	EASTERN MICHIGAN	39	239	3	32	20	222	2	54	20-36-0	222	2	54	1	37	0	37	1	29	0	29	461
Kentucky	Wildcats	78	415	6	40	39	468	4	54	39-62-0	468	4	54	4	99	0	37	3	34	0	29	883
		61	230	3	21	45	503	2	39	45-78-3	503	2	39	2	59	0	37	3	6	0	5	733

Games: 2 • Avg/rush: 5.3 • Avg/catch: 12.0 • Pass effic: 147.60 • KR avg: 24.8 • PR avg: 11.3 • All purpose avg/game: 526.0 • Total offense avg/gm: 441.5

		Ta	ckles		Sacks	Fun	nble	Pass Defense			blkd	PAT A	Attempt	s		off	
Date Opponent	ua	a	total	tfl-yds	no-yds	ff	fr-yds	int-yds	qbh	brup	kick	kick	rush	rcv	saf	t/o	pts
Aug 31 TOLEDO ROCKETS	32	34	66	7.0-35	4.0-28	1	1-0	1-3	1	5	0	5-5	0	0	0	10	38
Sep 07 EASTERN MICHIGAN	44	8	52	5.0-28	2.0-18	1	0-0	2-33	4	5	0	5-5	0	0	0	3	38
Kentucky Wildcats	76	42	118	12.0-63	6.0-46	2	1-0	3-36	5	10	0	10-10	0	0	0	13	76
	87	42	129	9.0-22	3.0-8	5	3-3	0-0	1	4	0	5-5	0	0	0	10	41

				Pur	iting				- 1	Field	Goals			Ki	ckoffs		
Date Opponent	no.	yds	avg	long	blkd	tb	fc	50+	i20	md-att	long bl	kd	no.	yds	avg	tb	ob
Aug 31 TOLEDO ROCKETS	6	324	54.0	61	0	0	1	5	2	1-1	46	0	7	451	64.4	5	0
Sep 07 EASTERN MICHIGAN	3	130	43.3	56	0	0	1	1	3	1-2	40	0	7	430	61.4	6	0
Kentucky Wildcats	9	454	50.4	61	0	0	2	6	5	2-3	46	0	14	881	62.9	11	0
-	12	513	42.8	58	0	0	2	2	6	2-2	46	0	8	509	63.6	4	0

## The Automated ScoreBook Kentucky Wildcats Opponent Game-by-Game (as of Sep 08, 2019) All games

## OPPONENT STATISTICS

			Rushin	g		Receivii	ng		Passing			Kid	k Reti	urns		Pu	nt Ret	urns		tot
Date	Opponent	no.	yds	td l	no.	yds	td I	g cmp-a	t-int yds	td	lg	no.	yds	td	lg	no.	yds	td	Ig	off
Aug 31	TOLEDO ROCKETS	39	181	3 2	1 11	166	0 3	9 11-2	25-1 166	0	39	2	59	0	37	3	6	0	5	347
Sep 07	EASTERN MICHIGAN	22	49	0 1	34	337	2 3	34-	33-2 337	2	38	0	0	0	0	0	0	0	0	386
Opponent	ls	61	230	3 2	1 45	503	2 3	9 45-	'8-3 503	2	39	2	59	0	37	3	6	0	5	733
		78	415	6 40	39	468	4 5	4 39-	2-0 468	4	54	4	99	0	37	3	34	0	29	883

Games: 2 • Avg/rush: 3.8 • Avg/catch: 11.2 • Pass effic: 112.63 • KR avg: 29.5 • PR avg: 2.0 • All purpose avg/game: 399.0 • Total offense avg/gm: 366.5

		Ta	ckles		Sacks	Fur	nble	Pass	Defens	e	blkd	PAT A	Attempt	S		off	
Date Opponent	ua	a	total	tfl-yds	no-yds	ff	fr-yds	int-yds	qbh	brup	kick	kick	rush	rcv	saf	t/o	pts
Aug 31 TOLEDO ROCKETS	41	26	67	7.0-20	1.0-6	3	2-3	0-0	1	1	0	3-3	0	0	0	10	24
Sep 07 EASTERN MICHIGAN	46	16	62	2.0-2	2.0-2	2	1-0	0-0	0	3	0	2-2	0	0	0	0	17
Opponents	87	42	129	9.0-22	3.0-8	5	3-3	0-0	1	4	0	5-5	0	0	0	10	41
	76	42	118	12.0-63	6.0-46	2	1-0	3-36	5	10	0	10-10	0	0	0	13	76

				Pun	iting					Field	Goals			Ki	ckoffs		
Date Opponent	no.	yds	avg	long	blkd	tb	fc	50+	i20	md-att	long bl	kd	no.	yds	avg	tb	ob
Aug 31 TOLEDO ROCKETS	8	339	42.4	58	0	0	2	2	4	1-1	46	0	4	250	62.5	1	0
Sep 07 EASTERN MICHIGAN	4	174	43.5	49	0	0	0	0	2	1-1	24	0	4	259	64.8	3	0
Opponents	12	513	42.8	58	0	0	2	2	6	2-2	46	0	8	509	63.6	4	0
	9	454	50.4	61	0	0	2	6	5	2-3	46	0	14	881	62.9	11	0

# The Automated ScoreBook Kentucky Wildcats Team Game-by-Game Comparison (as of Sep 08, 2019) All games

			First [	Downs		Rushing	Passing		Total Offense	Return	Turn-
Opponent	Score	Total	Rush	Pass	Pen	Number-Yards	Comp-Att-Int	Yards	Plays-Yards	Yards	Overs
TOLEDO ROCKETS	38 - 24	20 / 15	8 / 6	9 / 7	3 / 2	39-176 / 39-181	19-26-0 / 11-25-1	246 / 166	65-422 / 64-347	70 / 68	2 / 2
EASTERN MICHIGAN	38 - 17	26 / 24	14 / 6	10 / 16	2 / 2	39-239 / 22-49	20-36-0 / 34-53-2	222 / 337	75-461 / 75-386	99 / 0	1 / 2
Totals	76 - 41	46 / 39	22 / 12	19 / 23	5 / 4	78-415 / 61-230	39-62-0 / 45-78-3	468 / 503	140-883 / 139-733	169 / 68	3 / 4

	3rd Down	4th Down	Time of	ТОР	Avg	Avg	Avg	Punting	Penalties	
Opponent	Conversions	Conversions	Possession	Margin	Yds/Rush	Yds/Pass	Yds/Play	Number-Avg	Number-Yards	Sacks
TOLEDO ROCKETS	3-11 / 7-16	1-1 / 0-0	30:45 / 29:15	1:30	4.5 / 4.6	9.5 / 6.6	6.5 / 5.4	6-54.0 / 8-42.4	7-61 / 11-80	4 / 1
EASTERN MICHIGAN	9-14 / 6-14	0-0 / 1-2	33:01 / 26:59	6:02	6.1 / 2.2	6.2 / 6.4	6.1 / 5.1	3-43.3 / 4-43.5	7-84 / 5-46	2/2
Totals	12-25 / 13-30	1-1 / 1-2	63:46 / 56:14	7:32	5.3 / 3.8	7.5 / 6.4	6.3 / 5.3	9-50.4 / 12-42.8	14-145 / 16-126	6 / 3

Note: Game totals are displayed in the format TEAM/OPPONENT for each category

## The Automated ScoreBook Kentucky Wildcats By-Quarter Statistics (as of Sep 08, 2019) All games

## 3rd-Down Conversions

Date	Opponent		Score	Overa	all	1st Q	tr	2nd C	)tr	3rd (	Ωtr	4th C	tr	Overtir	ne
Aug 31, 2019	TOLEDO ROCKETS	W	38-24	3-11	27.3	1-3	33.3	0-2	0.0	0-3	0.0	2-3	66.7		
Sep 07, 2019	EASTERN MICHIGAN	W	38-17	9-14	64.3	3-4	75.0	3-6	50.0	2-2	100.0	1-2	50.0		
	Kentucky Wildcats			12-25	48.0	4-7	57.1	3-8	37.5	2-5	40.0	3-5	60.0	0-0	0.0
	Opponents			13-30	43.3	3-7	42.9	4-7	57.1	1-5	20.0	5-11	45.5	0-0	0.0

## 4th-Down Conversions

Date	Opponent		Score	Over	all	1st (	Ωtr	2nd C	Ωtr	3rd Q	tr	4th C	tr	Overtir	ne
Aug 31, 2019	TOLEDO ROCKETS	W	38-24	1-1	100.0	1-1	100.0	0-0	0.0	0-0	0.0	0-0	0.0		
Sep 07, 2019	EASTERN MICHIGAN	W	38-17	0-0	0.0	0-0	0.0	0-0	0.0	0-0	0.0	0-0	0.0		
	Kentucky Wildcats			1-1	100.0	1-1	100.0	0-0	0.0	0-0	0.0	0-0	0.0	0-0	0.0
	Opponents			1-2	50.0	0-0	0.0	0-0	0.0	0-0	0.0	1-2	50.0	0-0	0.0

## Time of Possession

Date	Opponent		Score	Overall	1st Qtr	2nd Qtr	3rd Qtr	4th Qtr	Overtime
Aug 31, 2019	TOLEDO ROCKETS	W	38-24	30:45	8:14	4:59	9:33	7:59	
Sep 07, 2019	EASTERN MICHIGAN	W	38-17	33:01	8:09	8:15	10:02	6:35	
	Kentucky Wildcats		Total	63:46	16:23	13:14	19:35	14:34	0:00
			Avg.	31:53	8:11	6:37	9:47	7:17	0:00
	Opponents		Total	56:14	13:37	16:46	10:25	15:26	0:00
			Avg.	28:07	6:48	8:23	5:12	7:43	0:00

## The Automated ScoreBook Kentucky Wildcats Passing Game-by-Game (as of Sep 08, 2019) All games

#3 Terry Wilson	Comp	Att	Int	Pct	Yards	TD	Long	Sacked	Effic
Toledo Rockets	19	26	0	73.1	246	2	40	1-6	177.94
Eastern Michigan	14	26	0	53.8	114	0	14	2-2	90.68
TOTALS	33	52	0	63.5	360	2	40	3-8	134.31
#12 Sawyer Smith	Comp	Att	Int	Pct	Yards	TD	Long	Sacked	Effic
Eastern Michigan	5	9	0	55.6	76	2	54	0-0	199.82
TOTALS	5	9	0	55.6	76	2	54	0-0	199.82
#1 Lynn Bowden Jr.	Comp	Att	Int	Pct	Yards	TD	Long	Sacked	Effic
Eastern Michigan	1	1	0	100.0	32	0	32	0-0	368.80
TOTALS	1	1	0	100.0	32	0	32	0-0	368.80

## The Automated ScoreBook Kentucky Wildcats Red-Zone Results (as of Sep 08, 2019) All games

## Kentucky Wildcats Inside Opponent Red-Zone

				Times	Times	Total		Rush	Pass	FGs		Failed	to sco	re inside	· RZ	
Date	Opponent		Score	In RZ	Scored	Pts	TDs	TDs	TDs	Made	FGA	Down	Int	Fumb	Half	Game
Aug 31, 2019	TOLEDO ROCKETS	W	38-24	3	3	21	3	2	1	0	0	0	0	0	0	0
Sep 07, 2019	EASTERN MICHIGAN	W	38-17	5	4	24	3	2	1	1	0	0	0	1	0	0
`	Totals			8	7	45	6	4	2	1	0	0	0	1	0	0
	7 of 8 (87.5%)		·							·						

## Opponents Inside Kentucky Wildcats Red-Zone

				Times	Times	Total		Rush	Pass	FGs		Failed	to sco	re inside	RZ	
Date	Opponent		Score	In RZ	Scored	Pts	TDs	TDs	TDs	Made	FGA	Down	Int	Fumb	Half	Game
Aug 31, 2019	TOLEDO ROCKETS	W	38-24	2	2	14	2	2	0	0	0	0	0	0	0	0
Sep 07, 2019	EASTERN MICHIGAN	W	38-17	3	2	10	1	0	1	1	0	0	0	0	1	0
	Totals			5	4	24	3	2	1	1	0	0	0	0	1	0
	4 of 5 (80.0%)		·							·						

# The Automated ScoreBook Kentucky Wildcats Rushing/Receiving Game-by-Game (as of Sep 08, 2019) All games

RUSHING	No-Yds/TD	TOLEDO	EMU
Kavosiey Smoke RB	18-170/2	7-78/1	11-92/1
Asim Rose RB	33-146/2	16-64/1	17-82/1
Terry Wilson QB	17-44/1	9-1/0	8-43/1
Chris Rodriguez RB	5-34/0	5-34/0	-
Lynn Bowden Jr. WR	2-17/0	-	2-17/0
Sawyer Smith QB	1-5/0	DNP	1-5/0
Team	21/0	21/0	DNP

RECEIVING	No-Yds/TD	TOLEDO	EMU
Lynn Bowden Jr. WR	13-131/1	6-77/0	7-54/1
Ahmad Wagner WR	6-128/1	3-57/0	3-71/1
Allen Dailey WR	3-45/0	2-31/0	1-14/0
Asim Rose RB	7-38/0	3-26/0	4-12/0
Keaton Upshaw TE	13-131/1 6-77/0 7-! 6-128/1 3-57/0 3-: 3-45/0 2-31/0 1-: 7-38/0 3-26/0 4-: 4-38/0 2-19/0 2-: 1-32/0 - 1-: 1-32/1 1-32/1 2-13/1 1-2/1 1-:		2-19/0
Terry Wilson QB	1-32/0	-	1-32/0
Bryce Oliver WR	1-32/1	1-32/1	-
Josh Ali WR	2-13/1	1-2/1	1-11/0
Justin Rigg TE	1-9/0	-	1-9/0
Chris Rodriguez RB	1-2/0	1-2/0	-

# The Automated ScoreBook Kentucky Wildcats All-Purpose Yards Game-by-Game (as of Sep 08, 2019) All games

ALL-PURPOSE YARDS	Total	TOLEDO	EMU
Lynn Bowden Jr.	255	118	137
Asim Rose	184	90	94
Kavosiey Smoke	170	78	92
Ahmad Wagner	128	57	71
Terry Wilson	76	1	75
Chris Rodriguez	56	56	-
Allen Dailey	45	31	14
Keaton Upshaw	38	19	19
Bryce Oliver	32	32	-
Josh Ali	19	8	11
Kash Daniel	18	-	18
Jordan Griffin	15	-	15
Justin Rigg	9	-	9
Sawyer Smith	5	DNP	5
DeAndre Square	3	3	-
Team	-1	-1	-

# The Automated ScoreBook Kentucky Wildcats Return Stats Game-by-Game (as of Sep 08, 2019) All games

PUNT RETURNS	No-Yds	TOLEDO	EMU
Lynn Bowden Jr.	2-28	11	1-29
Josh Ali	1-6	1-6	-
KICK RETURNS	No-Yds	TOLEDO	EMU
Lynn Bowden Jr.	3-79	2-42	1-37
Chris Rodriguez	1-20	1-20	-
INT. RETURNS	No-Yds	TOLEDO	EMU
Kash Daniel	1-18	-	1-18
DeAndre Square	1-3	1-3	-
Jordan Griffin	1-15	-	1-15
FUMBLE RETURNS	No-Yds	TOLEDO	EMU

# The Automated ScoreBook Kentucky Wildcats Total Tackles Game-by-Game (as of Sep 08, 2019) All games

Total Tackles	UA-A	Total T	OLEDO	EMU
DeAndre Square LB	11-5	16	7-4	4-1
Yusuf Corker	10-4	14	3-4	7-0
Kash Daniel LB	4-5	9	1-3	3-2
Joshua Paschal LB	6-3	9	3-1	3-2
Brandin Echols DB	8-0	8	1-0	7-0
Jordan Wright LB	4-4	8	2-4	2-0
Jordan Griffin	3-4	7	2-4	1-0
Chris Oats LB	4-2	6	3-2	1-0
Jamari Brown DB	4-1	5	1-1	3-0
T.J. Carter DE	3-1	4	2-0	1-1
Marquan Mccall DL	1-3	4	0-2	1-1
Quinton Bohanna NG	0-3	3	0-2	0-1
Calvin Taylor DE	2-1	3	2-1	-
Jamar Watson LB	2-1	3	1-1	1-0
Tyrell Ajian	3-0	3	-	3-0
Taj Dodson DB	2-0	2	1-0	1-0
Cedrick Dort DB	2-0	2	-	2-0
M.J. Devonshire CB	2-0	2	DNP	2-0
Kordell Looney DT	1-1	2	0-1	1-0
Bryce Oliver	1-0	1	1-0	-
Grant McKinniss	1-0	1	1-0	-
Jamin Davis LB	0-1	1	0-1	-
DeMarcus Harris	1-0	1	1-0	-
Brett Slusher	0-1	1	0-1	-
Abule Abadi DT	0-1	1	0-1	-
Blake Best	0-1	1	0-1	-
Stanley Garner CB	1-0	1	-	1-0

# The Automated ScoreBook Kentucky Wildcats Tackle For Loss Game-by-Game (as of Sep 08, 2019) All games

TACKLES FOR LOSS	UA-A	Total	TOLEDO	EMU
Joshua Paschal LB	3-0	3.0	1.0-10	2.0-7
T.J. Carter DE	2-0	2.0	1.0-5	1.0-3
Jordan Wright LB	2-0	2.0	1.0-3	1.0-13
DeAndre Square LB	1-1	1.5	1.5-6	-
Calvin Taylor DE	1-0	1.0	1.0-5	-
Jordan Griffin	1-0	1.0	-	1.0-5
Kash Daniel LB	1-0	1.0	1.0-2	-
Jamar Watson LB	0-1	0.5	0.5-4	-

# The Automated ScoreBook Kentucky Wildcats Sacks Game-by-Game (as of Sep 08, 2019) All games

SACKS	UA-A	Total	TOLEDO	EMU
Jordan Wright LB	1-0	1.0	-	1.0-13
Joshua Paschal LB	1-0	1.0	1.0-10	-
Jordan Griffin	1-0	1.0	-	1.0-5
Calvin Taylor DE	1-0	1.0	1.0-5	-
T.J. Carter DE	1-0	1.0	1.0-5	-
Jamar Watson LB	0-1	0.5	0.5-4	-
DeAndre Square LB	0-1	0.5	0.5-4	-

# The Automated ScoreBook Kentucky Wildcats Fumbles Game-by-Game (as of Sep 08, 2019) All games

FUMBLES	No-Lost	TOLEDO	EMU
Chris Rodriguez RB	2-1	2-1	-
Lynn Bowden Jr. WR	2-1	1-1	1-0
Asim Rose RB	1-1	-	1-1
Terry Wilson QB	1-0	1-0	-

FUMBLES FORCED	Number 1	OLEDO	EMU
Cedrick Dort	1	-	1
Joshua Paschal	1	1	-

FUMBLES RECOVERED	Number	TOLEDO	EMU
Yusuf Corker	1	1	-

# **NCAA** Statistics

# Kentucky - 2019-20 Football Ranking Summary thru games 09/07/2019

Statistic		Conference	Value	National Leader	Value	Conference	Value
3rd Down Conversion Pct (130 ranked)	Rank 38		0.480	Temple	0.733	Leader	0.538
3rd Down Conversion Pct Defense (130 ranked)	94			Kansas St.		Auburn	0.207
4th Down Conversion Pct (97 ranked)	1	1		27 teams tied		5 teams tied	1.000
4th Down Conversion Pct Defense (114 ranked)	62	-		33 teams tied		6 teams tied	0.000
Blocked Kicks (6 ranked)				5 teams tied		South Carolina	1
Blocked Kicks Allowed (116 ranked)	1	1	0	115 teams tied		14 teams tied	0
Blocked Punts (4 ranked)				Houston	2		
				Memphis	2		
				Penn St.	2	2	
Blocked Punts Allowed (125 ranked)	1	1		124 teams tied		14 teams tied	0
Completion Percentage (130 ranked)	69	9	0.629	Air Force	1.000		0.782
Defensive TDs (1 ranked)				Wyoming	2		
				Utah Nebraska	2		
Fewest Penalties (129 ranked)	84	10	14	TCU		Mississippi St.	7
Fewest Penalties Per Game (129 ranked)	82			TCU		Mississippi St.	3.50
Fewest Penalty Yards (130 ranked)	109			TCU		Mississippi St.	50
Fewest Penalty Yards Per Game (130 ranked)	106		72.50			Mississippi St.	25.00
First Downs Defense (130 ranked)	64			TCU		Alabama	25
First Downs Offense (129 ranked)	50			UCF		Missouri	54
Fumbles Lost (130 ranked)	106			23 teams tied		LSU	0
Fumbles Recovered (60 ranked)	60			Washington St.		Mississippi St.	4
, , ,				Fresno St.	5	5	
Kickoff Return Defense (130 ranked)	122	13	29.50	6 teams tied	0.00	Alabama	0.00
						Tennessee	0.00
Kickoff Returns (122 ranked)	32			Colorado		Florida	26.00
Net Punting (130 ranked)	3	2		Arizona St.	52.80		49.80
Passes Had Intercepted (130 ranked)	1	1	0	36 teams tied	0	Alabama	0
						Kentucky Mississippi St.	0
Passes Intercepted (61 ranked)	9	2		Arizona	6	Texas A&M	5
Passing Offense (130 ranked)	65			Temple	507.0		410.5
Passing Yards Allowed (130 ranked)	96			Air Force		Missouri	116.5
Passing Yards per Completion (130 ranked)	60			Air Force		Ole Miss	13.56
Punt Return Defense (130 ranked)	37			Appalachian St.		Florida	-0.50
Punt Returns (130 ranked)	36	8		Arizona	42.00	Missouri	25.00
Red Zone Defense (90 ranked)	56	9	0.800	Wisconsin	0.000	Alabama	0.500
						Florida	0.500
Red Zone Offense (130 ranked)	56	8	0.875	42 teams tied	1.000	4 teams tied	1.000
Rushing Defense (130 ranked)	46	7	115.0	Michigan St.	-3.0	Texas A&M	64.5
Rushing Offense (130 ranked)	40	5	207.5	Navy	428.0	South Carolina	310.5
Sacks Allowed (130 ranked)	46	6	1.50	6 teams tied	0.00	Georgia	0.50
						Auburn Alabama	0.50
Scoring Defense (130 ranked)	48	8	20.5	Wisconsin	0.0	Alabama	0.50 6.5
Scoring Offense (130 ranked)	38			Maryland		) Alabama	52.0
Tackles for Loss Allowed (130 ranked)	35			Duke		Texas A&M	1.50
Tackles for Loss Allowed (130 fathed)	33		4.50	Texas A&M	1.50		1.50
Team Passing Efficiency (130 ranked)	53	6	147.60	Air Force	444.40	LSU	202.13
Team Passing Efficiency Defense (130 ranked)	33		112.63	Wisconsin		B Alabama	89.61
Team Sacks (121 ranked)	32			Florida		Florida	7.50
Team Tackles for Loss (128 ranked)	64	7	6.0	UCF	14.0	Florida	13.0
Time of Possession (130 ranked)	38	5	31:53	Kansas St.	42:00	Texas A&M	34:11
Total Defense (130 ranked)	69		366.5	Wisconsin	107.5	Alabama	233.0
Total Offense (130 ranked)	55	6	441.5	Oklahoma	709.5	Alabama	557.5
Turnover Margin (128 ranked)	39	4	0.50	Boston College	3.00	Mississippi St.	2.50
				Arizona		Alabama	2.50
T O (405	<del> </del>			Washington St.	3.00		
Turnovers Gained (105 ranked)	26			Arizona		Mississippi St.	7
Turnovers Lost (129 ranked)	64	6	3	6 teams tied	0	Alabama LSU	1 1
Winning Percentage (114 ranked)	1	1	1 000	52 teams tied	1 000	7 teams tied	1.000
Triming i Grociitago (117 tanica)	<u>'</u>	<u>'</u>	1.000	JOE COMITS TICK	1.000	, toams tied	1.000

Statistic	Player	National Rank	Conference Rank	Value	National Leader	Value	Conference Leader	Value
All Purpose (197 ranked)	Lynn Bowden Jr. Asim Rose	40 137	15	92.00		229.50	Kylin Hill, Mississippi St.	174.50
Blocked Kicks (1 ranked)	Kavosiey Smoke	173	21	85.00	Jonathan Sutherland, Penn St.	2		
Combined Kick Returns (200 ranked)	Lynn Bowden Jr. Christopher Rodriguez Jr.	32 200			Keith Mixon, Western Mich.		Tyler Simmons, Georgia	120
Completion Percentage (122 ranked)	Terry Wilson Jr.	64		_	Jalen Hurts, Oklahoma Kedon Slovis, Southern California		Joe Burrow, LSU	0.818
Completions Per Game (100 ranked)	Terry Wilson Jr.	74	8	16.50	Alan Bowman, Texas Tech		Joe Burrow, LSU	27.00
Field Goal Percentage (96 ranked)	Chance Poore	60		_	42 players tied	_	6 players tied	1.000
Field Goals Per Game (110 ranked)	Chance Poore	50		_	Jonathan Song, TCU	_	Brent Cimaglia, Tennessee	3.50
Forced Fumbles (20 ranked)	Cedrick Dort Jr.	20			Daniel Bolden, Toledo	_	Jaycee Horn, South Carolina	1.00
- 0.000 r amous (20 ramos)	Joshua Paschal	20			· '		Marquiss Spencer, Mississippi St. Patrick Surtain, Alabama	
Fumbles Recovered (4 ranked)	Yusuf Corker	4	1	1	Nu'umotu Falo, Colorado Devin Rockette, South Alabama Kenny Willekes, Michigan St.	2 2 2	20 players tied	1
Interceptions Per Game (24 ranked)	Kash Daniel Jordan Griffin	24 24		0.5		1.5	Nick Bolton, Missouri Roney Elam, Texas A&M	1.0
Wishert Debugg TD (4 and a f	DeAndre Square	24	4	0.5		<del>-</del>	Myles Jones, Texas A&M	1.0
Kickoff Return TDs (1 ranked)				_	7 players tied	<u> </u>		<u> </u>
Kickoff Returns (68 ranked)	Lynn Bowden Jr.	18		_	Deion Hair-Griffin, North Texas	_	Shi Smith, South Carolina	33.3
Passes Defended (75 ranked)	Jordan Griffin	24			4 players tied	2.5	Roney Elam, Texas A&M	2.0
Pagging Efficiency (100	Brandin Echols	24	3			050.5	Myles Jones, Texas A&M	2.0
Passing Efficiency (122 ranked)	Terry Wilson Jr.	78	10	134.3	Jalen Hurts, Oklahoma	_	Joe Burrow, LSU	219.1
Passing TDs (37 ranked)					Joe Burrow, LSU Anthony Gordon, Washington St. Elijah Sindelar, Purdue	9 9	Joe Burrow, LSU J	9
Passing Yards (130 ranked)	Terry Wilson Jr.	87	9	360	Elijah Sindelar, Purdue	932	Joe Burrow, LSU	749
Passing Yards Per Game (130 ranked)	Terry Wilson Jr.	89	9	_	Elijah Sindelar, Purdue	466.0	Joe Burrow, LSU	374.5
Passing Yards per Completion (122 ranked)	Terry Wilson Jr.	90	12	10.91	Dillon Gabriel, UCF	23.25	Joe Burrow, LSU	13.87
Points Responsible For (198 ranked)	Terry Wilson Jr.	114	15		Elijah Sindelar, Purdue	_	Joe Burrow, LSU	56
	Chance Poore	191	19		1 *			
Points Responsible For Per Game (194 ranked Punt Return TDs (1 ranked)	Terry Wilson Jr.	131	15	9.0	Elijah Sindelar, Purdue 9 players tied	30.0	Joe Burrow, LSU	28.0
Punt Returns (75 ranked)					Jevon Holland, Oregon	34.8	Bryan Edwards, South Carolina	22.0
Punting (69 ranked)	Max Duffy	2	1	50.4	Michael Turk, Arizona St.	_	Max Duffy, Kentucky	50.4
Receiving TDs (21 ranked)	Max Burry			00.1	Omar Bayless, Arkansas St.	_	Justin Jefferson, LSU	4
,,,					Tylan Wallace, Oklahoma St. JoJo Ward, Hawaii	5	Jerry Jeudy, Alabama Terrace Marshall Jr., LSU	4
Receiving Yards (199 ranked)	Lynn Bowden Jr. Ahmad Wagner	90 97	12 13		Rondale Moore, Purdue	344	Justin Jefferson, LSU	250
Receiving Yards Per Game (200 ranked)	Lynn Bowden Jr. Ahmad Wagner	99 105	13	64.0	Rondale Moore, Purdue	172.0	Justin Jefferson, LSU	125.0
Receptions Per Game (191 ranked)	Lynn Bowden Jr. Asim Rose	25 191	21	3.5			Jerry Jeudy, Alabama	9.0
Rush Yards Per Carry (175 ranked)	Asim Rose	108	11	4.42	B.J. Smith, Troy	10.80	D'Andre Swift, Georgia	9.73
Rushing TDs (9 ranked)					Xavier Jones, SMU	6	Kevin Harris, South Carolina	3
Dating Variation (400 and a 1)	1/2	47		470		0.45	Scottie Phillips, Ole Miss	3
Rushing Yards (198 ranked)  Rushing Yards Per Game (200 ranked)	Kavosiey Smoke Asim Rose Kavosiey Smoke	47 79 51	7 10 7	146	CJ Marable, Coastal Caro.  Darrynton Evans, Appalachian St.		Kylin Hill, Mississippi St.	320 160.0
Hushing farus Per Game (200 fanked)	Asim Rose	84			, · · · · · · · · · · · · · · · · · · ·	100.5	Kyliri mili, iviississippi 5t.	160.0
Sacks (117 ranked)	T.J. Carter	117	12	_	Oluwole Betiku Jr., Illinois	2.50	Jabari Zuniga, Florida	1.50
	Jordan Griffin	117			1		and an analysis of the same and	"
	Joshua Paschal	117	12					
	Calvin Taylor Jr.	117	12					
	Jordan Wright	117	12				D + 0' " T	
Scoring (149 ranked)	Chance Poore Asim Rose Kavosiey Smoke	117 149 149		6.0		24.0	Brent Cimaglia, Tennessee Cade York, LSU	13.0 13.0
Solo Tackles (92 ranked)	DeAndre Square Yusuf Corker	62 92	5	5.5	Evan Weaver, California David Woodward, Utah St.	10.0	Cale Garrett, Missouri	8.0
Tackles For Loss (94 ranked)	Joshua Paschal	49		_	Mike Rose, Iowa St. Garrett Wallow, TCU	3.5 3.5	Jabari Zuniga, Florida	2.3
Total Interceptions (21 ranked)	Kash Daniel Jordan Griffin	21 21 21	4 4 4	1	Chandler Kryst, Coastal Caro.	4	Nick Bolton, Missouri Roney Elam, Texas A&M Myles Jones, Texas A&M	2 2 2
Total Offense (199 ranked)	DeAndre Square Terry Wilson Jr. Kavosiey Smoke	86 179	9		Elijah Sindelar, Purdue	484.0	Joe Burrow, LSU	379.5
Total Points Scored (137 ranked)	Chance Poore Asim Rose	106 137		16	Jonathan Taylor, Wisconsin	48	Brent Cimaglia, Tennessee Cade York, LSU	26 26
	Kavosiey Smoke	137		_		<u> </u>		<u> </u>
Total Tackles (402 ranked)	DeAndre Square Yusuf Corker	86 161	13	7.0			Cale Garrett, Missouri	11.5
Total Touchdowns (65 ranked)	Asim Rose	65 65			Jonathan Taylor, Wisconsin	8	Justin Jefferson, LSU Jerry Jeudy, Alabama	4
	Kavosiey Smoke	65	7				Terrace Marshall Jr., LSU	4



## 2019 **DEPTH CHART (9/9)**

## **OFFENSE**

#### **Left Tackle**

67 Landon Young, 6-7, 321, Jr-2L

66 Naasir Watkins, 6-5, 302, So-1L

#### **Left Guard**

71 Logan Stenberg, 6-6, 321, Sr-3L

8 Kenneth Horsey, 6-3, 321, Fr-RS

#### Center

52 Drake Jackson, 6-2, 312, Jr-2L

O Quintin Wilson, 6-1, 302, Fr-RS

#### **Right Guard**

79 Luke Fortner, 6-6, 305, Jr-2L

77 Mason Wolfe, 6-6, 323, Sr-2L

#### **Right Tackle**

70 Darian Kinnard, 6-5, 325, So-1L

66 Naasir Watkins, 6-5, 302, So-1L

#### **Tight End**

83 Justin Rigg, 6-6, 263, Jr-2L

Keaton Upshaw, 6-6, 255, Fr-RS

#### Wide Receiver (X)

14 Ahmad Wagner, 6-5, 237, Sr-1L

86 DeMarcus Harris, 6-1, 176, Fr-HS

#### Wide Receiver (Y)

89 Allen Dailey Jr., 6-3, 204, So-1L

18 Clevan Thomas Jr., 5-11, 213, So-1L

#### Wide Receiver (F)

1 Lynn Bowden Jr., 6-1, 206, Jr-2L

18 Clevan Thomas Jr., 5-11, 213, So-1L

#### Wide Receiver (Z)

6 Josh Ali, 6-0, 193, Jr-2L

85 Bryce Oliver, 6-1, 208, Fr-RS

## Quarterback

12 Sawyer Smith, 6-3, 219, Jr-Tr

17 Walker Wood, 6-0, 191, So-Sq

#### **Running Back**

10 A.J. Rose, 6-1, 218, Jr-2L

20 Kavosiey Smoke, 5-9, 220, Fr-RS

or 24 Christopher Rodriguez Jr., 5-11, 224, Fr-RS

### **SPECIALISTS**

#### Kicker

12 Chance Poore, 6-2, 223, Fr-RS

96 Matt Ruffolo, 5-11, 213, Jr-Sq

#### **Punter**

93 Max Duffy, 6-1, 194, Jr-1L

86 Grant McKinniss, 6-1, 192, Sr-2L

## Long Snapper

53 Blake Best, 6-1, 221, Sr-3L

51 Cade Degraw, 5-11, 209, Fr-HS

#### **Punt Return**

1 Lynn Bowden Jr., 6-1, 206, Jr-2L

#### **Kickoff Return**

1 Lynn Bowden Jr., 6-1, 206, Jr-2L

#### Holder

86 Grant McKinniss, 6-1, 192, Sr-2L

93 Max Duffy, 6-1, 194, Jr-1L

## **DEFENSE**

### Strongside Linebacker

31 Jamar "Boogie" Watson, 6-3, 224, Jr-2L

6 Jared Casey, 6-3, 224, Fr-HS

#### **Defensive Tackle**

91 Calvin Taylor Jr., 6-9, 300, Jr-1L

2 Phil Hoskins, 6-5, 310, Sr-2L

#### Nose Guard

95 Quinton Bohanna, 6-4, 361, Jr-2L

50 Marquan McCall, 6-3, 371, So-1L

#### Defensive End

O T.J. Carter, 6-4, 287, Sr-3L

59 Kordell Looney, 6-3, 292, Jr-2L

#### **Defensive End/Outside Linebacker**

4 Josh Paschal, 6-3, 284, So-2L

15 Jordan Wright, 6-5, 238, So-1L

#### **Middle** Linebacker

56 Kash Daniel, 6-1, 226, Sr-3L

4 Jamin Davis, 6-4, 228, So-1L

#### **Weakside Linebacker**

DeAndre Square, 6-1, 217, So-1L

22 Chris Oats, 6-3, 231, So-1L

#### **Nickelback**

23 Tyrell Aijan, 6-0, 195, So-1L

3 Jordan Griffin, 6-0, 197, Sr-3L

#### **Cornerback**

27 Cedrick Dort Jr., 5-11, 182, So-1L

6 Brandin Echols, 5-11, 178, Jr-JC

#### Cornerback

32 Jamari Brown, 6-1, 196, Fr-RS

36 M.J. Devonshire Jr., 5-11, 175, Fr-HS

#### Strong Safety

3 Jordan Griffin, 6-0, 197, Sr-3L

23 Tyrell Aijan, 6-0, 195, So-1L

### Free Safety

29 Yusuf Corker, 6-0, 195, So-1L

30 Taj Dodson, 6-1, 192, Fr-HS