# MOUNT ST. MARY'S WOMEN'S BASKETBALL 2019-20 GAME NOTES

Northeast Conference Tournament Champions: '93, '94, '95 | NCAA Tournament: '94, '95 | WNIT Appearances: '14

### THE MATCHUP



MOUNT ST. MARY'S Mountaineers | 0-0, 0-0 NEC Head Coach: Maria Marchesano - 3rd season



# #13 KENTUCKY Wildcats | 0-0, 0-0 SEC

Head Coach: Matthew Mitchell - 14th season

# QUICK HITTERS

> Mount St. Mary's begin its 46th season of women's basketball competition with a first-time opponent in the Kentucky Wildcats. The Mount comes into the season closing in on 750 all-time victories and a .586 winning percentage.

> The Mountaineers rounded out the 2018-19 season at 15-16 overall and 8-10 in the NEC. The 15 wins are the most for the Mountaineers since 2013-14 they went 19-14 overall and earned the program's only-ever trip the WNIT.

> 11 of the 13 Mountaineers from the 2018-19 season return for 2019-20, including NEC All-Rookie selection Michaela Harrison, leading rebounder Rebecca Lee, and versatile performer Jatarrikah Settle.

HEMOUNT		YK.
66.6	PPG	71.6
68.3	OPP. PPG	59.2
.389	FG %	.411
.408	OPP. FG %	.411
.325	3-PT %	.364
.333	OPP. 3-PT %	.320
.691	FT %	.745
37.0	REBS/GAME	33.9
-0.3	REBS +/-	-2.8
12.8	AST/GAME	13.2
17.1	TO/GAME	12.8
8.1	STL/GAME	10.8
2.2	BLK/GAME	3.4

STAT COMPARISON (2018-19)

# **GAME INFORMATION**

MOUNT ST. MARY'S AT #13 KENTUCKY
DateDate
Гіте7:00 р.т.
_ocationLexington, Ky.
Memorial Coliseum
All-Time Record vs. Opponent0-0
_ast MeetingN/A
Series StreakN/A

# 2019-20 SCHEDULE

Overall: 0-0   Northeast Conference: 0-0			
Home: 0-0   Away: 0-0   Neutral: 0-0			
11/5	at #13 Kentucky	7:00 P.M.	
11/7	at #24 Indiana	7:00 P.M.	
11/11	FROSTBURG STATE	7:00 P.M.	
11/16	at Towson	2:00 P.M.	
11/20	UMBC	7:00 P.M.	
11/26	at Radford	6:00 P.M.	
12/6	LOYOLA	7:00 P.M.	
12/8	LEHIGH	1:00 P.M.	
12/14	at Md. Eastern Shore	2:00 P.M.	
12/19	vs. Hampton	7:00 P.M.	
12/20	vs. Richmond	7:00 P.M.	
12/21	at Old Dominion	2:00 P.M.	
1/2	WAGNER *	4:00 P.M.	
1/4	LONG ISLAND *	1:00 P.M.	
1/11	at Bryant *	1:00 P.M.	
1/13	at Merrimack *	7:00 P.M.	
1/18	CENTRAL CONNECTICUT *	1:00 P.M.	
1/20	ST. FRANCIS BROOKLYN *	4:00 P.M.	
1/25	BRYANT *	2:00 P.M.	
2/1	at Fairleigh Dickinson *	1:00 P.M.	
2/3	at Sacred Heart *	7:00 P.M.	
2/8	at St. Francis Brooklyn *	1:00 P.M.	
2/10	at Long Island*	7:00 P.M.	
2/15	SAINT FRANCIS U*	1:00 P.M.	
2/17	at Wagner *	1:00 P.M.	
2/21	at Robert Morris *	4:30 P.M.	
2/23	MERRIMACK * 1	2:00 P.M.	
2/29	at Saint Francis U *	2:00 P.M.	
3/2	ROBERT MORRIS *	7:00 P.M.	
3/5	FAIRLEIGH DICKINSON *	7:00 P.M.	

HOME GAMES IN BOLD CAPS \* NEC Game % NEC Playoffs

# MOUNT ST. MARY'S PROBABLE STARTERS (STATS '18-'19)

#	NAME	HOMETOWN/ HIGH SCHOOL	PTS	REB	AST	MIN
3	Kendall Breese 5-10   R-JR.   G/F	Frederick, Md. / Urbana	DI	D NO	T PLA	Y
4	Jatarrikah Settle 5-9   Jr.   G/F	Odenton, Md. / St. Frances Academy	9.0	6.2	2.8	31.7
10	Michaela Harrison 5-7   So.   G	Cleveland, Ohio / Lake Ridge Academy	13.3	3.5	2.4	31.2
21	Kayla Agentowicz 5-9   R-Jr.   G	Scott Township, Pa. / Lakeland Jr./Sr.	DI	D NO	T PLA	Y
34	Rebecca Lee 6-2   Jr.   C	Severn, Md. / Old Mill Senior	8.1	7.3	0.4	21.3

# CONNECT WITH MOUNT ATHLETICS









TWITTER INSTAGRAM FACEBOOK YOUTUBE @MountAthletics @MountAthletics /MountAthletics /MountAthletics #MountUp #GoMount

# CONTACT INFO

WBB Contact: Matt McCann 16300 Old Emmitsburg Road Emmitsburg, Md. 21727 Email: m.c.mccann@msmary.edu Office: (301) 447-5384 Cell: (302) 858-2315

# **QUICK FACTS**

# MOUNT ST. MARY'S UNIVERSITY

LocationEmmitsburg, Md.
Founded 1808
Enrollment 2,166
NicknameMountaineers, The Mount
Colors Blue and White
National Affiliation NCAA Division I
ConferenceNortheast (NEC)
Athletic Websitemountathletics.com
University Websitemsmary.edu
PresidentDr. Timothy Trainor
Athletics DirectorLynne Robinson

#### STAFF/INFORMATION

Head CoachN	1aria Marchesano
Associate Head Coach	Antoine White
Assistant Coach	Julie Kaufman
Assistant Coach	Ciara Geiger
<b>Director of Operations</b>	Katrice Dickson

#### KNOTT ARENA

Opened	Nov. 28, 1987
Season	33rd
Capacity	
Student Section	Mount Maniacs
Marchesano's Record at	t Home 12-11

#### WOMEN'S BASKETBALL HISTORY

All-Time Record 738-521
NEC Record 339-243
First Season 1974-75
Season46th
NCAA Tournament 9 (2 DI, 7 DII)
- Tournament Record 5-9 (0-2 DI/5-7 DII)
Last NCAA Tourn. Appearance - 1994-95
Regular Season Conference Titles - 9 (DI)
Conference Tournament Titles - 7 (3 DI, 4 DII)
Most wins in a season26 in '83-'84
Most wins in D1 season25 in '93-'94
Last winning season 19-14 in '13-14

#### 2018-19 RECORD

Record	15-16 (8-10 NEC)
Home Games	9-4
Road Games .	

#### 2019-20 OUTLOOK

Letterwinners Returning/Lost 1	1/2
Starters Returning/Lost	3/2
Newcomers	2
Returning Scoring 1,324/2,064 (64	4.1%)
Returning Rebounds 974/1,147 (84	1.9%)
Returning Assists 242/396 (67	1.1%)
Returning Minutes 4,438/6,200 (7	1.6%)

# MOUNT ST. MARY'S NEWS AND NOTES

#### ABOUT THE MOUNT

>>> The Mountaineers rounded out the regular season at 15-16 overall and 8-10 in the NEC and secured the No. 6 seed heading into the playoffs. The 15 victories are the most for the program since the 2013-14 campaign, when the Mountaineers went 19-14 overall and earned the program's only-ever trip the WNIT. >>> Mount St. Mary's averaged 66.6 points per game, good for third-most in the conference, and sat in the middle of the pack in both field goal percentage (.389) and three-point percentage (.325). >>> On the boards, Rebecca Lee (7.3 rpg) and Jatarrikah Settle (6.2 rpg) led the way, as the pair combined for 16 double-digit rebound performances on the season.

#### SERIES BITS

>>> This is the first-ever meeting between Mount St. Mary's and the Kentucky Wildcats. >>> The Mount holds a 1-2 all-time record against the Southeastern Conference, but haven't played a game against the SEC since 2003. The Mountaineers defeated Florida 74-67 in 1988, lost to Alabama in an NCAA Tournament game 82-55 in 1994 and fell to Ole Miss 81-64 in 2003.

ALL-TIME SERIES......0-0 SINCE MOVING TO D1 IN '88-89.....0-0 ALL-TIME SERIES AT HOME .....0-0 ALL-TIME SERIES ON THE ROAD.....0-0 ALL-TIME SERIES AT NEUTRAL SITE..0-0

### SEASON OPENERS

>>> Mount St. Mary's holds a 22-23 alltime record in season openers, with an 11-20 mark since the jump to Division I in 1988-89.

>>> Coach Marchesano is 1-1 at the Mount to open campaigns, with a loss at Notre Dame and a win at home against Washington College .

>>> The most common opponents for the first game are Maryland, Virginia and West Virginia - whom the Mount has played three times each.

#### PRESEASON COACHES POLL

>>> The Mount was picked to finish tied for third in the Northeast Conference Preseason Coaches Poll. >>> Last year's champion Robert Morris was tabbed\_the unanimous preseason favorite (10 first-place votes), while reigning NEC runner-up Saint Francis U was picked second.

>>>The ranking is the highest for the team since the 2013-14 NIT season.

#### NON-CONFERENCE SLATE

>>> A win over Radford on January 2, 2019 gave the Mount a 6-5 record to close out its non-conference slate last season.

>>> It marked the first winning record for the Mountaineers in non-conference play since the 1999-00 season, when they also finished at 6-5. >>> For out of conference contests, the Mount holds a 96-51 combined record all-time against their opponents, and three first-time meetings (Kentucky, Indiana, Old Dominion).

>>> Seven of the 11 games will be played away from Knott Arena with five true road games and a pair of neutral site matchups.

#### KEY RETURNEES

>>> The Mountaineers returns 11 players from last year's roster, including four starters in Jatarrikah Settle, Michaela Harrison, Bridget Birkhead and Rebecca Lee.

>>> Harrison enjoyed an excellent freshman campaign, earning a selection to the NEC All-Rookie Team, averaging 13.3 points, 3.5 rebounds, 2.4 assists and 1.5 steals a game.

>>> Rebecca Lee recently joined the Mount's all-time top-10 list for most blocks in a season. The junior center had 29 blocks on the year, which is tied for seventh-most in a season by a Mountaineer.

#### KEY DEPARTURES

>>> The Mount lost two members of the 2018-19 team to graduation and transfer. Juliette Lawless was the team's leading scorer with 15.2 PPG while being third in rebounds with 4.5 per game. Lawless earned Second Team All-NEC honors in her senior year. Daly Sullivan averaged 6.2 points a contest with 1.8 assists and 1.3 rebounds before transferring.

#### AUSSIE, AUSSIE, AUSSIE ...

>>> Mount's two newcomers are twins from the Land Down Under. Mikayla and

# **MOUNT ST. MARY'S NEWS AND NOTES**

Annaleise Watkinson hail from Brisbane, Australia and are both graduates of John Paul College.

#### WELCOME BACK

>>> Three Mountaineers will return/ debut for the squad after sitting out last season. Kayla Agentowicz was injured and medically redshirted her junior season. Aryna Taylor will see game action for the first time collegiately after two years worth of injury, and Kendell Breese is set to compete after sitting out last season following a transfer from George Washington.

#### ROOKIE RECORD

>>> Michaela Harrison's 84 three-pointers in 2018-19 are the most by a player in a single season in Mount program history.

>>> The previous record of 79 was set by Myriam Baccouche during the 2003-04 campaign.

>>> The mark also beats the 75 triples for a freshman, set by Daly Sullivan during the 2017-18 campaign.

#### ON THE MARCHESANO

>>> Maria Marchesano collected her 100th career victory as a head coach in the team's win over Wagner on February 18th last year.

>>> Marchesano recorded 27 wins in two seasons at Urbana University, 52 in three seasons at Walsh University, and currently has 24 at the Mount.

#### **MILESTONES TO MEET**

>>> Mount St. Mary's first victory in 2019-20 will be Coach Marchesano's 25th at the school.

>>> The program can also achieve 750 all-time wins with just 12 victories on the season.

#### COACHES CONNECTION

>>> Assistant Coaches Ciara Geiger and has a connection to Head Coach Maria Marchesano prior to Mount St. Mary's. >>> Geiger was a player under Marchesano at Urbana University, and went on to coach alongside Marchesano at Walsh University during the 2015-16 season.

#### A FAMILIAR NAME

>>> Third-year Assistant Coach Julie

Kaufman is the older sister of former Mount St. Mary's standout, Jessie Kaufman.

>>> Jessie, who played for the Mountaineers from 2010-14, ranks sixth alltime in program history in three-pointers made (158), ninth in blocked shots (67) and 33rd in career points (837).

#### WEEKLY AWARDS

>>> Michaela Harrison won seven total weekly awards in 2018-19 -- six Rookie/ Co-Rookie of the Week honors and one Player of the Week Award. >>> Juliette Lawless is the other Mountaineer to be honored with weekly

distinction this past season. The senior guard was named Player of the Week on a pair of occasions.

>>> Both were honored by the NEC postseason teams. Lawless made Second Team All-Conference while Harrison earned All-Rookie honors.

#### HOME VS. ROAD

>>> For the 2019-20 season, Mount St. Mary's plays 13 contests in Emmitsburg and 16 on the road.

>>> The Mountaineers played well at home last season, posting a 9-4 record at Knott Arena, averaging 72.0 points per game and shooting 40.1 percent (36.5 percent from long range). They are scoring over 10 points more per game at Knott Arena compared to on the road. >>> The Mountaineers owned a 5-11 mark on the road, as they averaged 61.4 points per game, shot 37.3 percent from the floor and 29.2 percent from threepoint territory.

# **AROUND THE CONFERENCE**

#### 2018-19 NORTHEAST CONFERENCE STANDINGS

Team	NEC PCT.	OVERALL PCT	STREAK	HOME	AWAY N	NEUTRAL
Robert Morris *	16-2 0.889	22-11 0.667	L1	15-3	7-7	0-1
Sacred Heart *	14-4 0.778	19-13 0.594	L2	10-4	9-9	0-0
St. Francis Brooklyn *	12-6 0.667	18-13 0.581	L1	10-5	7-7	1-1
Saint Francis U *	11-7 0.611	16-17 0.485	L1	11-4	5-11	0-2
Bryant *	9-9 0.500	11-19 0.367	L1	7-5	4-12	0-2
Mount St. Mary's *	8-10 0.444	15-16 0.484	L1	9-4	6-12	0-0
Wagner *	8-10 0.444	10-20 0.333	L5	6-7	4-12	0-1
Fairleigh Dickinson *	5-13 0.278	8-22 0.267	L1	6-8	2-14	0-0
Central Connecticut	4-14 0.222	7-21 0.250	L2	4-9	3-12	0-0
LIU	3-15 0.167	4-25 0.138	L4	3-10	1-14	0-1





2019-20 NEC PRESEASON COACHES F	
2019-20 NEC FINESLASON COACHES F	OLL

First place votes

(10 - unanimous)

Rank	Team
1. Robe	ert Morris

- 2. Saint Francis U
- 3 (tie). Mount St. Mary's
- Sacred Heart
- 5 (tie). Bryant
- St. Francis Brooklyn
- 7. Wagner

- 8. LIU
- 9. Fairleigh Dickinson
- 10. Central Connecticut
- 11. Merrimack

# NEC SCHEDULE THIS WEEK (11/4-11/10)

#### THURSDAY, NOVEMBER 7

Saint Francis U at West Virginia, 7 Long Island at Rhode Island, 7 St. Francis Brooklyn at Marquette, 8

#### SATURDAY, NOVEMBER 9

Wagner at Butler, 12 New Hampshire at Bryant, 1 Robert Morris at La Salle, 1 Lehigh at Merrimack, 1

#### TUESDAY, NOVEMBER 5 Wagner at Maryland, 11

Category

Scoring Offense

Scoring Defense

**Rebounding Margin** 

Assist/Turnover Ratio

Free Throw %

Field Goal %

Blocks/Game

Assists/Game

Steals/Game

3-Point %

Robert Morris at TCU, 1 Merrimack at UMass, 4:30 Fairleigh Dickinson at Lafayette, 6 Stony Brook at St. Francis Brooklyn, 7 Bryant at Brown, 7 Saint Francis U at Virginia Tech, 7 Saint Peter's at Long Island, 7 Cent. Conn. State at Buffalo, 7

THE MOUNT'S TEAM RANKS IN THE NEC (18-19)

Rank

3rd

5th

6th

6th

6th

4th

6th

5th

5th

10th

Average

66.6

68.3

.691

.389

.325

-0.3

2.2

12.8

8.1

0.7

# WEDNESDAY, NOVEMBER 6

Sacred Heart at Seton Hall, 7

#### SUNDAY, NOVEMBER 10 Hofstra at Sacred Heart, 1 St. Francis Brooklyn at Boston College, 2

# 2019-20 NUMERICAL ROSTER

#	Name	Pos.	Cl.	Ht.	Hometown / High School / Previous School
0	Alexis Wooden	F	Sr.	6-0	Binghamton, N.Y. / Binghamton / Coffeyville CC
1	Mikayla Watkinson	G	Fr.	5-8	Brisbane, Australia / John Paul College
3	Kendall Bresee	G/F	R-Jr.	5-10	Frederick, Md. / Urbana/ George Washington
4	Jatarrikah Settle	G/F	Jr.	5-9	Odenton, Md. / St. Frances Academy
10	Michaela Harrison	G	So.	5-7	Cleveland, Ohio / Lake Ridge Academy
11	Bridget Birkhead	G	Jr.	5-11	Doylestown, Pa. / Central Bucks East
12	Annaliese Watkinson	G	Fr.	5-9	Brisbane, Australia / John Paul College
13	Aryna Taylor	G	R-Fr.	5-10	Ashland, Va. / Patrick Henry
21	Kayla Agentowicz	G	R-Jr.	5-9	Scott Township, Pa. / Lakeland JrSr.
22	Delaney Connors	G/F	So.	5-9	West Hartford, Conn. / Conard
23	Maqui Carrillo Ade	G	R-Fr.	5-7	Rockville, Md. / Bullis School
25	Taylor Addison	F	So.	5-10	Ellicott City, Md. / Howard
34	Rebecca Lee	С	Jr.	6-2	Severn, Md. / Old Mill Senior

Head Coach: Maria Marchesano (Butler '05), 3rd season Associate Head Coach: Antoine White (Southern Vermont '16), 4th season Assistant Coach: Julie Kaufman (Catawba '05), 3rd season Assistant Coach: Ciara Geiger (Findlay '15), 3rd season Director of Basketball Operations: Katrice Dickson (Mount St. Mary's '18, 1st Season)

# 2019-20 ALPHABETICAL ROSTER

#	Name	Pos.	Cl.	Ht.	Hometown / High School / Previous School
25	Taylor Addison	F	So.	5-10	Ellicott City, Md. / Howard
21	Kayla Agentowicz	G	R-Jr.	5-9	Scott Township, Pa. / Lakeland JrSr.
11	Bridget Birkhead	G	Jr.	5-11	Doylestown, Pa. / Central Bucks East
3	Kendall Bresee	G/F	R-Jr.	5-10	Frederick, Md. / Urbana / George Washington
23	Maqui Carrillo Ade	G	R-Fr.	5-7	Rockville, Md. / Bullis School
22	Delaney Connors	G/F	So.	5-9	West Hartford, Conn. / Conard
10	Michaela Harrison	G	So.	5-7	Cleveland, Ohio / Lake Ridge Academy
34	Rebecca Lee	С	Jr.	6-2	Severn, Md. / Old Mill Senior
4	Jatarrikah Settle	G/F	Jr.	5-9	Odenton, Md. / St. Frances Academy
13	Aryna Taylor	G	R-Fr.	5-10	Ashland, Va. / Patrick Henry
12	Annaliese Watkinson	G	Fr.	5-9	Brisbane, Australia / John Paul College
1	Mikayla Watkinson	G	Fr.	5-8	Brisbane, Australia / John Paul College
0	Alexis Wooden	F	Sr.	6-0	Binghamton, N.Y. / Binghamton / Coffeyville CC

Head Coach: Maria Marchesano (Butler '05), 3rd season Associate Head Coach: Antoine White (Southern Vermont '16), 4th season Assistant Coach: Julie Kaufman (Catawba '05), 3rd season Assistant Coach: Ciara Geiger (Findlay '15), 3rd season Director of Basketball Operations: Katrice Dickson (Mount St. Mary's '18, 1st Season)

# PRONUNCIATION GUIDE

##	Name	Pronunciation
#3	Kendall Bresee	Brih-ZEE
#4	Jatarrikah Settle	Juh-TAIR-uh-kuh
#13.	Aryna Taylor	Are-nay

#21 .......Kayla Agentowicz ......Ag-in-TOE-vitch

HC ......Maria Marchesano ......MARK-uh-sahn-o

#23 ...... Maqui Carrillo Ade ...... MOCK-e Cuh-REE-o Ah-DAY



# **ROSTER BREAKDOWN**

# BY STATE/PROVINCE

* MARYLAND5
Addison, Bresee, Carrillo Ade, Lee, Settle
* PENNSYLVANIA2
Agentowicz, Birkhead
* QUEENSLAND (AUS.)2
A. Watkinson, M. Watkinson
* NEW YORK1
Wooden
* OHIO1
Harrison
* CONNECTICUT1
Connors
* VIRGINIA1
Taylor

# **BY CLASS**

* FRESHMEN4
Carrillo Ade, (R-Fr.), Taylor (R-Fr.), A. Watkinson,
M. Watkinson
* SOPHOMORES
Addison, Connors, Harrison
* JUNIORS5
Agentowicz (R-Jr.), Bresee (R-Jr.), Birkhead,
Lee, Settle,
* SENIORS1
Wooden

# **BY POSITION**

* GUARD7	,
Agentowicz, Birkhead, Carrillo Ade, Harriso	n,
Taylor, A. Watkinson, M. Watkinson	
* GUARD/FORWARD3	
Bresee, Connors, Settle	
* FORWARD2	
Addison, Wooden	
* CENTER1	
Lee	

### **BY HEIGHT**

* 5′7″2
Carrillo Ade, Harrison
* 5′8″1
M. Watkinson
* 5′9″4
Agentowicz, Connors, Settle, A. Watkinson
* 5'10"
Addison, Bresee, Taylor
* 5′11″1
Birkhead
* 6′0″1
Wooden
* 6′2″1
Lee



Alexis Wooden F | 6-0 | Senior Binghamton, N.Y.

()



Mikayla Watkinson G | 5-8 | Freshman Brisbane, Australia

1



Kendall Bresee 3 G/F | 5-10 | R-Junior Frederick, Md.



Jatarrikah Settle G/F | 5-9 | Junior Odenton, Md.

4



Michaela Harrison 10 G | 5-7 | Sophomore Cleveland, Ohio



Bridget Birkhead 11 G | 5-11 | Junior Doylestown, Pa.



Annaliese Watkinson 12 G | 5-9 | Freshman Brisbane, Australia



Aryna Taylor 13 G|5-10|R-Freshman Ashland, Va.



Kayla Agentowicz G | 5-9 | R-Junior Scott Township, Pa.

21



**Delaney** Connors 22 G/F | 5-9 | Sophomore West Hartford, Conn.



Maqui Carrillo Ade 23 G | 5-7 | R-Freshman Rockville, Md.





Taylor Addison 25 F | 5-10 | Sophomore Ellicott City, Md.



C | 6-2 | Junior Severn, Md.



Maria Marchesano 3rd Season Butler '05



3rd Season at the Mount | Butler '05 Career Record: 103-93 Record at the Mount: 24-36

# **MEET THE STAFF**

MARIA MARCHESANO - 3rd Season (Butler '05)
2010-12Manchester Coll Assistant Coach
2012-13Urbana University Head Coach
2013-16 Walsh University Head Coach
2016-17IUPUI Associate Head Coach
2017-presentMount St. Mary's Head Coach

ANTOINE WHITE - 4th Season (Southern Vermont '16) 2016-18 ......Mount St. Mary's Assistant Coach 2019-present ....Mount St. Mary's .....Associate HC

JULIE KAUFMAN - 3rd Season (Catawba '05) 2008-11 ......Hood College Graduate Assistant 2011-13 .....Shepherd .....Assistant Coach 2016-17 .....Niagara .....Assistant Coach 2017-present ....Nount St. Mary's Assistant Coach

### CIARA GEIGER - 3rd Season (Findlay'15)

2015-17 .....Walsh University Assistant Coach 2017-present ....Mount St. Mary's Assistant Coach

KATRICE DICKSON - 1st Season (MSM '18) 2019-present ....Mount St. Mary's -Dir. of Operations

# THE MARCHESANO FILE

AT URBANA UNIVERSITY (Division II) <u>SEASON RECORD NOTE</u> 2011-12 \* 12-7 2012-13 15-15 G-MAC Champions 2 SEASONS 27-22 \* Took over as head coach midway through 2011-12 season

#### AT WALSH UNIVERSITY (Division II) <u>SEASON RECORD NOTE</u> 2013-14 12-16 2014-15 20-10 GLIAC Semifinals 2015-16 20-9 GLIAC Semifinals 3 SEASONS 52-35

# AT MOUNT ST. MARY'S SEASON RECORD NEC NOTE 2017-18 9-20 6-12 2018-19 15-16 8-10 NEC Semis 2 SEASONS 24-36 14-22

Overall (8th season): 103-93

MOUNT'S RECORD VS. 2019-2	20 OPPONENTS
TEAM	ALL-TIME
<u>#13 Kentucky</u>	First Meeting
<u>#24 Indiana</u>	First Meeting
Frostburg State	11-2
Towson	14-11
UMBC	29-9
Radford	8-2
Loyola (Md.)	25-15
Lehigh	4-6
Maryland Eastern Shore	14-3
Hampton	0-3
Richmond	5-3
Old Dominion	First Meeting
Wagner	45-17
Long Island	34-24
Merrimack	First Meeting
Central Connecticut	29-12
St. Francis Brooklyn	53-8
Saint Francis U	29-38
Bryant	9-12
Sacred Heart	6-34
Fairleigh Dickinson	34-24
Robert Morris	34-29

# MARIA MARCHESANO BIO

Maria Marchesano was named the sixth head coach in Mount St. Mary's women's basketball history on May 1, 2017. In her first two seasons at the helm, Marchesano guided the squad to a 24-36 overall record and a 14-22 mark in Northeast Conference play. Under Marchesano's guidance, the Mount averaged its most points per game since the 2013-14 season. Marchesano mentored and developed guard Juliette Lawless, who was named the NEC Most Improved Player and earned an All-NEC Third Team Selection and NEC All-Rookie Team members Daly Sullivan and Michaela Harrison.

Marchesano came to the Mount following a stint as an associate head coach at IUPUI, where she helped guide the squad to the most wins in a season in program history in 2016-17, as the Jaguars finished at 24-9 overall and 12-4 in Summit League play. IUPUI made its first appearance in the conference championship game since 2008, and also earned a berth in the Women's National Invitation Tournament (WNIT) to cap off the outstanding season. During the campaign, the Jags collected seven wins versus RPI top-100 teams and earned their highest RPI ranking in program history (53). Marchesano coached three All-Summit League honorees and one Academic All-Summit League member during her season with the Jags.

Prior to her time at IUPUI, Marchesano served for three years as the head coach at Walsh University in North Canton, Ohio. Marchesano led the team to 52 wins during her three seasons, including back-to-back 20-win campaigns in 2014-15 and 2015-16. The Cavaliers made two GLIAC Tournament Final Four appearances, won three-straight Mayor's Cup titles, and defeated a pair of Division I teams (Butler & Kent State) during Marchesano's tenure at the helm.

In her final season at Walsh, she guided the Cavaliers to a 20-9 overall record and 16-6 mark in GLIAC play, as they earned home-court advantage for the first time ever in the conference tournament. During the regular season, the Cavaliers registered an upset-victory over third-ranked Ashland University, which was the highest-ranked opponent Walsh had ever defeated as a Division II program.

Marchesano got her first experience as a head coach at Urbana University in Urbana, Ohio midway through the 2011-12 season. She inherited a 2-8 team in January, before turning the season around, guiding the Knights to a 12-7 record after taking over the helm, which included an eight-game winning streak at home. The team qualified for the D-II Ohio Independent Championships, and Marchesano was named the D-II Independent Coach of the Year. The following season, Marchesano led the Knights to a G-MAC Conference Tournament Championship.

Before her time at Urbana, Marchesano served as an assistant coach for both the women's basketball and softball programs at Manchester College in North Manchester, Indiana from 2010-12.

During her collegiate career, Marchesano was a four-year letter winner at Butler University in women's basketball, and also played one season on the softball team. The Fort Wayne, Indiana native was named the Butler Freshman Female Athlete of the Year, earned Horizon League All-Newcomer Team honors, and was a recipient of the Butler Team Community Service Award. Marchesano finished her career as the second-best three-point shooter in program history. Following her collegiate career, she went on to sign three professional basketball contracts and five professional softball contracts in the Italian Federation.

# THE MOUNT'S RECORD WHEN.

		E MOUNI
	19-20	Marchesano's
Venue	Season	Mount Career
Overall		24-36
Home		
Away		
Neutral		
Neutrai	0-0	0-0
	10.20	Marchesano's
Halftime		Mount Career
MSM led at halftime		
Opponent led at halftin		
Tied at halftime	0-0	1-2
		Marchesano's
Scoring Offense		
MSM scored 100+ poin		
MSM scored 90-99 poir		
MSM scored 80-89 poir		
MSM scored 70-79 poir	nts 0-0	6-5
MSM scored 60-69 poir	nts 0-0	10-15
MSM scored 50-59 poir	nts 0-0	2-9
MSM scored 40-49 poir	nts 0-0	0-6
MSM scored 30-39 poir		
•		
	19-20	Marchesano's
Scoring Defense	Season	Mount Career
MSM allowed 100+ poi		
MSM allowed 90-99 po		
MSM allowed 80-89 po		
MSM allowed 70-79 po		
MSM allowed 60-69 po		
MSM allowed 50-59 po		
MSM allowed 40-49 po		
MSM allowed 30-39 po	11115 0-0	0-0
	10.20	
O		Marchesano's
Overtime	Season	Mount Career
Overtime	Season 0-0	Mount Career 0-1
Overtime Double Overtime	Season 0-0 0-0	Mount Career 0-1 0-0
Overtime	Season 0-0	Mount Career 0-1
Overtime Double Overtime	Season 0-0 0-0 0-0	Mount Career 0-1 0-0 0-0
Overtime Double Overtime Triple Overtime	Season 0-0 0-0 0-0 19-20	Mount Career 0-1 0-0 0-0 Marchesano's
Overtime Double Overtime Triple Overtime Month	Season 0-0 0-0 0-0 19-20 Season	Mount Career 0-1 0-0 0-0 Marchesano's Mount Career
Overtime Double Overtime Triple Overtime Month November	Season 0-0 0-0 0-0 19-20 Season 0-0	Mount Career 0-1 0-0 0-0 Marchesano's Mount Career
Overtime Double Overtime Triple Overtime Month	Season 0-0 0-0 0-0 19-20 Season 0-0	Mount Career 0-1 0-0 0-0 Marchesano's Mount Career
Overtime Double Overtime Triple Overtime Month November	Season 0-0 0-0 19-20 Season 0-0 0-0	Mount Career 0-1 0-0 0-0 Marchesano's Mount Career 2-9
Overtime Double Overtime Triple Overtime Month November December	Season 0-0 0-0 19-20 Season 0-0 0-0 0-0 0-0	Mount Career 0-1 0-0 0-0 Marchesano's Mount Career 2-9 8-4 7-9
Overtime Double Overtime Triple Overtime Month November December January	Season 0-0 0-0 19-20 Season 0-0 0-0 0-0 0-0 0-0 0-0	Mount Career 0-1 0-0 0-0 Marchesano's Mount Career 2-9 8-4 7-9
Overtime Double Overtime Triple Overtime Month November December January February	Season 0-0 0-0 19-20 Season 0-0 0-0 0-0 0-0 0-0 0-0	Mount Career           0-1           0-0           Marchesano's           Mount Career           2-9           8-4           7-9           5-9
Overtime Double Overtime Triple Overtime Month November December January February	Season 0-0 0-0 19-20 Season 0-0 0-0 0-0 0-0 0-0 0-0 0-0	Mount Career           0-1           0-0           Marchesano's           Mount Career           2-9           8-4           7-9           5-9
Overtime Double Overtime Triple Overtime Month November December January February March	Season 0-0 0-0 19-20 Season 0-0 0-0 0-0 0-0 0-0 19-20	Mount Career           0-1           0-0           0-0           Marchesano's           Mount Career           2-9           8-4           7-9           5-9           1-4           Marchesano's
Overtime Double Overtime Triple Overtime Month November December January February March Day	Season 0-0 0-0 19-20 Season 0-0 0-0 0-0 0-0 0-0 19-20 Season	Mount Career 0-1 0-0 0-0 Marchesano's Mount Career 2-9 8-4 7-9 5-9 1-4 Marchesano's Mount Career
Overtime Double Overtime Triple Overtime Month November December January February March Day Sunday	Season 0-0 0-0 19-20 Season 0-0 0-0 0-0 0-0 0-0 19-20 Season 19-20 Season	Mount Career 0-1 0-0 Marchesano's Mount Career 2-9 8-4 7-9 5-9 1-4 Marchesano's Mount Career 1-4
Overtime         Double Overtime         Triple Overtime         Month         November         December         January         February         March         Day         Sunday         Monday	Season 0-0 0-0 19-20 Season 0-0 0-0 0-0 0-0 19-20 Season 19-20 Season 0-0 0-0 0-0 0-0 0-0 0-0 0-0 0-	Mount Career 0-1 0-0 Marchesano's Mount Career 2-9 8-4 7-9 5-9 1-4 Marchesano's Mount Career 1-4 8-8
Overtime         Double Overtime         Triple Overtime         Month         November         December         January         February         March         Day         Sunday         Monday         Tuesday	Season 0-0 0-0 19-20 Season 0-0 0-0 0-0 0-0 19-20 Season 0-0 0-0 0-0 0-0 0-0 0-0 0-0 0-	Mount Career 0-1 0-0 0-0 Marchesano's Mount Career 2-9 8-4 7-9 5-9 1-4 Marchesano's Mount Career 1-4 8-8 3-2
Overtime Double Overtime Triple Overtime Month November December January February March Day Sunday Monday Tuesday Wednesday	Season 0-0 0-0 19-20 Season 0-0 0-0 0-0 0-0 19-20 Season 0-0 0-0 0-0 0-0 0-0 0-0 0-0 0-	Mount Career           0-1           0-0           0-0           Marchesano's           Mount Career           2-9           8-4           7-9           5-9           1-4           8-8           3-2           1-2
Overtime Double Overtime Triple Overtime Month November December January February March Day Sunday Monday Tuesday Wednesday Thursday	Season 0-0 0-0 19-20 Season 0-0 0-0 0-0 0-0 19-20 Season 0-0 0-0 0-0 0-0 0-0 0-0 0-0 0-	Mount Career           0-1           0-0           0-0           Marchesano's           Mount Career           2-9           8-4           7-9           5-9           1-4           8-8           3-2           1-2           1-3
Overtime Double Overtime Triple Overtime Month November December January February March Day Sunday Monday Tuesday Wednesday	Season 0-0 19-20 Season 0-0 0-0 0-0 0-0 0-0 19-20 Season 0-0 0-0 0-0 0-0 0-0 0-0 0-0 0-	Mount Career           0-1           0-0           0-0           Marchesano's           Mount Career           2-9           8-4           7-9           5-9           1-4           Marchesano's           Mount Career           1-4           8-8           3-2           1-2           1-3           1-2

ECORD WHEN		
	19-20	Marchesano's
Field Cool Dercentage		
Field Goal Percentage		
MSM led in FG%		19-7
Opponent led in FG%		5-29
Game ended tied in FG%	0-0	0-0
	19-20	Marchesano's
3-point FG Percentage		
MSM led in 3FG%		
Opponent led in 3FG%,		8-26
Game ended tied in 3FG%		2-1
		<u> </u>
	19-20	Marchesano's
Free Throw Percentage	Season	Mount Career
MSM led in FT%		
Opponent led in FT%		12-20
Game ended tied in FT%		0-1
	19-20	
Rebounds		
MSM led in rebounds	0-0	14-9
Opponent led in rebounds	i 0-0	9-26
Game ended tied in rbs	0-0	1-1
	10.20	Manuala a a su a /a
<b>A</b> • • •	19-20	
Assists		
MSM led in assists		
Opponent led in assists		9-25
Game ended tied in assists	0-0	1-3
	19-20	Marchesano's
Steals		Mount Career
MSM led in assists		12-15
Opponent led in steals		9-17
Game ended tied in assists		3-4
Same chaca lica in 0351515		<u> </u>
	19-20	Marchesano's
Blocks	Season	Mount Career
MSM led in blocks	0-0	11-9
Opponent led in blocks	0-0	11-24
Game ended tied in blocks		2-3
	19-20	Marchesano's
Turnovers	Season	Mount Career
MSM led in turnovers	0-0	10-22
Opponent led in turnovers	s 0-0	9-12
Game ended tied in TO's	0-0	5-2

MISCELLANE	OUS ST	ATS
DOUBLE-DIGIT SCORING	G 2018-19	CAREER
Michaela Harrison (Fr.)	20 (10-10)	20 (10-10)
Jatarrikah Settle (So.)	13 (7-6)	17 (9-8)
Rebecca Lee (So.)	11 (5-6)	11 (5-6)
Bridget Birkhead (So.)	7 (4-3)	8 (5-3)
Alexis Wooden (Jr.)	2 (1-1)	2 (1-1)
Taylor Addison (Fr.)	1 (1-0)	1 (1-0)
Kayla Agentowicz (Jr.)		12 (6-6)
DOUBLE-DOUBLES	2018-19	CAREER
Rebecca Lee (So.)	3 (1-2)	3 (1-2)
Jatarrikah Settle (So.)	3 (2-1)	4 (2-2)
Michaela Harrison (Fr.)	1 (0-1)	1 (0-1)
20+ POINT SCORING	2018-19	CAREER
Michaela Harrison (Fr.)	5 (2-3)	5 (2-3)
Jatarrikah Settle (So.)	1 (1-0)	1 (1-0)
Rebecca Lee (So.)	1 (1-0)	1 (1-0)
Kayla Agentowicz (Jr.)		3 (0-3)
Rayla Agentowicz (Ji.)		5 (0 5)
<u>30+ POINT SCORING</u>	2018-19	CAREER
Michaela Harrison (Fr.)	2 (1-1)	2 (1-1)
10+ REBOUNDING	2018-19	CAREER
Rebecca Lee (So.)	8 (4-4)	10 (6-5)
Jatarrikah Settle (So.)	8 (5-3)	10 (5-5)
Michaela Harrison (Fr.)	1 (0-1)	1 (0-1)
Taylor Addison (Fr.)	1 (0-1)	1 (0-1)
LED TEAM IN SCORING	2018-19	CAREER
Michaela Harrison (Fr.)	9 (3-6)	9 (3-6)
Jatarrikah Settle (So.)	3 (2-1)	4 (2-2)
Rebecca Lee (So.)	1 (1-0)	1 (1-0)
Kayla Agentowicz (Jr.)		5 (2-3)
LED TEAM IN REBOUNDS	<u>2018</u> -19	CAREER
Rebecca Lee (So.)	16 (7-9)	20 (9-11)
Jatarrikah Settle (So.)	11(7-4)	16 (7-9)
Michaela Harrison (Fr.)	2 (1-1)	2 (1-1)
Taylor Addison (Fr.)	2 (0-2)	2 (0-2)
Bridget Birkhead (So.)	1 (1-0)	1 (1-0)
Kayla Agentowicz (Jr.)		3 (0-3)
LED TEAM IN ASSISTS	2018-19	CAREER
Jatarrikah Settle (So.)	13 (4-9)	14 (4-10)
Michaela Harrison (Fr.)	4 (1-3)	4 (1-3)
Taylor Addison (Fr.)	3 (1-2)	3 (1-2)
Alexis Wooden (Jr.)	2 (0-2)	2 (0-2)
Bridget Birkhead (So.)	1 (1-0)	1 (1-0)
Kayla Agentowicz (Jr.)		5 (1-4)

( ) denotes team's record in those games

# 2018-19 SUPERLATIVES

Mount Individual Superlatives							
<u>Points</u>	31, Harrison, at LIU Brooklyn (2-11-19)						
Field Goals	11 (2x), at LIU Brooklyn (2-11-19)						
<u>3-Point FG</u>	8, Harrison, SAINT FRANCIS U (2-2-19)						
Free Throws	12, Lawless, at Robert Morris (1-5-19)						
<u>Rebounds</u>	16 (2x), Settle, RADFORD (1-2-19)						
Assists 7 (3)	x), Lawless, Fairleigh Dickinson (3-2-19)						
<u>Steals</u>	4 (5x), Settle, WAGNER (2-18-19)						
Blocks	5, Lee, TOWSON (11-24-18)						

#### Mount Team Superlatives

Points	89, RADFORD (1-2-19)
Field Goals	<u>32, CCSU (1-14-19)</u>
3-Point FG	14, TOWSON (11-24-18)
Free Throws	23, at Robert Morris (1-5-19)
<u>Rebounds</u>	49, at Gardner-Webb (12-3-18)
<u>Assists</u>	19, RADFORD (1-2-19)
Steals	15, WASHINGTON COLLEGE (11-6-18)
Blocks	5, TOWSON (11-24-18)

### Miscellaneous Mount Numbers

Most points scored	89, RADFORD (1-2-19)
Fewest points scored	40, at Michigan (11-9-18)
Most points allowed	92, at Wagner (1-19-19)
Fewest points allowed	44, at CCSU (2-26-19)
Largest halftime lead	34, CCSU (1-14-19)
Largest halftime deficit 26	6, at Sacred Heart (2-9-19)
Most 1st quarter points	27, SFBK (1-28-19)
Fewest 1st quarter	4, at Duquesne (11-12-18)
Most 2nd quarter	27, WAGNER (2-18-19)
Fewest 2nd quarter	5, SACRED HEART (3-7-19)
Most 3rd quarter 30	(2x), at Wagner (1-19-19)
Fewest 3rd quarter	8 (2x), at SFBK (3-4-19)
Most 4th quarter 31,	SAINT FRANCIS U (2-2-19)
Fewest 4th quarter	3, at Michigan (11-9-18)
Largest margin of victory	31, CCSU (1-14-19)
Smallest margin of defeat	2, at SFU (1-7-19)
Largest lead blown	14, BRYANT (1-12-19)
Largest deficit overcome	13, RADFORD (1-2-19)

3/5

FDU\*

### **Opponent Team Superlatives**

Points	<u>92, at Wagner (1-19-19)</u>
Field Goals	<u>36, at Michigan (11-9-18)</u>
<u>3-Point FG</u>	13, at Sacred Heart (2-9-19)
Free Throws	33, SAINT FRANCIS U (2-2-19)
<u>Rebounds</u>	46 (2x), BRYANT (1-12-19)
<u>Assists</u>	24, at Bryant (2-23-19)
<u>Steals</u>	<u> 16, at Michigan (11-9-18)</u>
Blocks	10, SACRED HEART (3-7-19)

2019-20 SCORING BREAKDOWN	2019-20 REBOUNDING BREAKDOWN
Date Opponent STARTERS BENCH TOTAL	Date Opponent MOUNT OPP. +/-
11/5 at #13 Kentucky	11/5 at #13 Kentucky
11/7 at #24 Indiana	11/7 at #24 Indiana
11/11 FROSTBURG	11/11 FROSTBURG
11/16 at Towson	11/16 at Towson
11/20 UMBC	11/20 UMBC
11/26 at Radford	11/26 at Radford
12/6 LOYOLA	12/6 LOYOLA
12/8 LEHIGH	12/8 LEHIGH
12/14 at MDES	12/14 at MDES
12/19 vs. Hampton	12/19 vs. Hampton
12/20 vs. Richmond	12/20 vs. Richmond
12/21 at Old Dominion	12/21 at Old Dominion
1/2 WAGNER *	1/2 WAGNER *
1/4 LONG ISLAND *	1/4 LONG ISLAND *
1/11 at Bryant *	1/11 at Bryant *
1/13 at Merrimack *	1/13 at Merrimack *
1/18 CCSU *	1/18 CCSU *
1/20 SFBK*	1/20 SFBK*
1/25 BRYANT *	1/25 BRYANT *
2/1 at FDU*	2/1 at FDU*
2/3 at Sacred Heart *	2/3 at Sacred Heart *
2/8 at SFBK*	2/8 at SFBK*
2/10 at Long Island*	2/10 at Long Island*
2/15 SAINT FRANCIS U*	2/15 SAINT FRANCIS U*
2/17 at Wagner *	2/17 at Wagner *
2/21 at Robert Morris *	2/21 at Robert Morris *
2/23 MERRIMACK *	2/23 MERRIMACK *
2/29 at Saint Francis U *	2/29 at Saint Francis U *
3/2 ROBERT MORRIS *	3/2 ROBERT MORRIS *

#### ed Heart \* **K**\* g Island\* FRANCIS U\* iner \* ert Morris \* MACK \*

5

Together Lineup#

3/5 FDU\*

# 2018-19 MOUNT ST. MARY'S GAME-BY-GAME STARTERS

	2010 17 100		• •	1 <b>3</b> GA		-
Date	Opponent	1	2	3	4	
11/5	at #13 Kentucky					
11/7	at #24 Indiana					
11/11	FROSTBURG					
11/16	at Towson					
	UMBC					
11/26	at Radford					
12/6	LOYOLA					
12/8						
12/14	at MDES					
	vs. Hampton					
	vs. Richmond					
	at Old Dominion					
1/2	WAGNER *					
1/4	LONG ISLAND *					
1/11	,					
1/13	at Merrimack *					
1/18	CCSU *					
1/20	SFBK*					
1/25	BRYANT *					
2/1						
2/3	at Sacred Heart *					
2/8	at SFBK*					
2/10	at Long Island*					
2/15	SAINT FRANCIS U*					
2/17	at Wagner *					
2/21	at Robert Morris *					
2/23	MERRIMACK *					
2/29	at Saint Francis U *					
3/2	ROBERT MORRIS *					
3/5	FDU*					

# LAST TIME IT HAPPENED FOR THE MOUNT

Mount won back-to-back games: at CCSU (2-25-19), FAIRLEIGH DICKINSON (3-2-19) Mount lost back-to-back games: at St. Francis Brooklyn (3-4-19), SACRED HEART (3-7-19) Mount played an overtime game: at Saint Francis U (1-20-18), L, 92-88 Mount played a multi-overtime game: ST. FRANCIS BROOKLYN (1-13-14), W, 85-79 2ot Mount won an overtime game: at FDU (2-18-17), W, 75-71 \* Division I: 0-2 Mount lost an overtime game: at Saint Francis U (1-20-18), L, 92-88 \* Division II: 5-7 Mount scored 100+ points in a game: MONMOUTH (1-31-04) L, 104-100 3ot Mount allowed 100+ points in a game: at Notre Dame (11-11-17), L 121-65 Mount scored 90-99 points in a game: SAINT FRANCIS U (2-24-14), W, 97-80 Mount allowed 90-99 points in a game: at Wagner (1-19-19), L, 92-76 Mount won a game on a neutral site: vs. IPFW (11-16-13), W, 86-77 Mount lost a game on a neutral site: vs. Idaho (11-15-13), L, 81-63 Mount won by 20 or more points: CCSU (1-14-19), W, 84-53 Mount lost by 20 or more points: at Sacred Heart (2-9-19), L, 76-41 Mount won by 30 or more points: CCSU (1-14-19), W, 84-53 Mount lost by 30 or more points: at Sacred Heart (2-9-19), L, 76-41 Mount won by 40 or more points: St. Francis Brooklyn (1-15-11) W, 79-39 Mount lost by 40 or more points: at Michigan (11-9-18), L, 88-40 A Mount player had a triple double: Kim Rhock, St. Francis Brooklyn (2-13-90), 19 p, 14 r, 10 s A Mount player had a double double: Jatarrikah Settle at SFBK (3-11-19), 13p, 11r '15, '16, '17, '19 Two Mount players had a double double: Wagner (1-31-09) Dunn (16-14); Westbrooks (12-10) Two Mount players with 20 points: WAGNER (2-18-19) Lee 22p, Lawless 20p Three Mount players with 20 points: WAGNER (1-18-14) Brewer (23); Henderson (21); Grossett (20) Mount player with 20 points and 10 rebounds: Michaela Harrison, at Long Island (2-11-19), 31-10 Five Mount players scored 10 points or more: at St. Francis Brooklyn (3-11-19) \*'14 - Harrison 23, Birkhead 14, Settle 13, Lawless/Wooden 10 Two Mount players had 10 or more rebounds: at Long Island (2-11-19), Harrison, Addison (10) A Mount player had 20 or more points: Home: Lee, Lawless WAGNER (2-18-19), 22 & 20 Away: Michaela Harrison, at SFBK (3-11-19), 23 A Mount player had 30 or more points: Home: Michaela Harrison, TOWSON (11-24-18), 30 | Away: M. Harrison, at Long Island (2-11-19), 31 A Mount player had 40 or more points: Home: Kim Rhock, Monmouth (2-8-90), 50 | Away: Margaret Diaz, at West Chester (12-11-81), 41 A Mount player had 10 or more rebounds: Home: Jatarrikah Settle, SHU (3-7-19), 11 | Away: Jatarrikah Settle, at CCSU (2-26-19), 11 82 season A Mount player had 15 or more rebounds: Home: Jatarrikah Settle, RADFORD (1-2-19), 16 | Away: Rebecca Lee, Gardner-Webb (12-3-18), 16 A Mount player had 20 or more rebounds: NCAA Tournament Home: Vanessa Blair, Navy (11-21-91), 21 | Away: Beth Foster, at Monmouth (1-24-02), 23 A Mount player had 10 or more assists: Home: Hassanah Oliver, Quinnipiac (1-30-10), 12 | Away: Ashley Christie, at FDU (2-10-14), 10 A Mount player had 10 or more ft made: season Home: Ashlee White, RIDER (12-9-17), 13 | Away: Juliette Lawless, at Robert Morris (1-5-19), 12 A Mount player had 10 or more field goals made: Home: Juliette Lawless, SFBK (1-28-19), 11 | Away: Michaela Harrison, at Long Island (2-11-19), 11 1994-95 A Mount player had 5 or more 3-pt field goals: Home: Michaela Harrison, SFU (2-2-19), 8 | Away: Daly Sullivan, at Robert Morris (3-4-18), 5 A Mount player had 5 or more steals: season in 1998-99 Home: Mikal Johnson, BRYANT (2-6-17), 5 | Away: Juliette Lawless, at Wagner (2-24-18), 5 A Mount player had 5 or more blocks: University Home: Rebecca Lee, TOWSON (11-24-18), 5 | Away: Tara Lonergan, at Monmouth (3-10-13), 5 Mount won a Northeast Conference Playoff Game: 2007-08 season Home: WAGNER (3-9-14), W, 75-66 (QF) | Away: at SFBK (3-11-19), W, 80-74 (QF) Mount lost a Northeast Conference Playoff Game: Home: SAINT FRANCIS U (3-12-14), L, 68-63 (SF) | Away: at Robert Morris (3-4-19), L, 69-65 (SF) Mount played a Northeast Conference Playoff Game: 2017-18 season Home: SAINT FRANCIS U (3-12-14), L, 68-63 (SF) | Away: at Robert Morris (3-4-19), L, 69-65 (SF)

# **POSTSEASON HISTORY**

NCAA Tournament Appearances: 9 (2 DI, 7 DII) \* Division I (2): '94, '95 \* Division II (7): '82, '83, '84, '85, '86, '87, '88 NCAA Tournament Record: 5-9 Overall NCAA Tournament Appearances: \* Last Appearance: 3/16/95 (82-55 loss to Alabama) \* Last Win: 3/7/87 (88-75 win over Virginia State) Regular Season Conference Titles: 9 (ALL DI) \*Northeast (DI): '90, '91, '92, '93, '94, '95, '96, '99, '01 Conference Tournament Titles: 7 (3 DI, 4 DII) \* Northeast Conference (DI): '93, '94, '95 \* Mason-Dixon Conference (DII): '85, '86, '87, '88 NEC Tournament Appearances: 25 \* '90, '91, '92, '93, '94, '95, '96, '97, '98, '99, '00, '01, '02, '03, '04, '05, '06, '07, '08, '09, '12, '13, '14, NEC Tournament Record: 20-24 WNIT Postseason Appearances: 1 WOMEN'S BASKETBALL TIMELINE -- Mount St. Mary's is founded in 1808 -- First admitted women in 1972 -- First women's basketball season in 1974-75 coached by Rev. James Delaney -- Former Mount Men's Basketball and NBA player Fred Carter takes over as Head Coach in 1978-79 -- Mount plays its final season in the AIAW in 1980-81; makes move to NCAA Division II before the 1981--- Bill Sheahan hired before the 1981-82 season and leads the Mount to third place in the Division II -- First season in Knott Arena in 1987-88 -- Moved from Division II to Division I in 1988-89 -- Joined the Northeast Conference in 1989-90 -- Mount wins first NFC Tournament title in 1992-93 -- Mount wins NEC Tournament and berth in NCAA Tournament in back-to-back seasons in 1993-94 and -- Former Mount great Vanessa Blair named Head Coach and earns NEC Coach of the Year in first -- Gained University status in 2004; switches name from Mount St. Mary's College to Mount St. Mary's -- Bryan Whitten named Head Coach before start of -- Mount makes Postseason WNIT for first time in school history in 2013-14 --Maria Marchesano named Head Coach prior to



2018-19 SEASON: Appeared in 30 games and made 8 starts ... Averaged 4.1 points, 3.6 rebounds, and 0.7 assists per game ... Shot 45.6 percent from the field and 74.5 percent from the free-throw line ... Scored double digits in two games against Wagner and St. Francis Brooklyn


BEFORE THE MOUNT: Transfer from Coffeyville Community College, where she was a team captain ... Played in 62 career games at Coffeyville ... Averaged 5.9 points, 4.8 rebounds and 1.0 assists per game in her two years with the Red Ravens ... Started all 32 games and registered 8.0 points, 5.9 rebounds and 1.4 assists per contest as a sophomore in 2017-18 ... Led her high school team to a Section 4 JUCO Championship in 2016-17 ... Selected to play in the Under Armour All-American game in 2015

<u>PERSONAL</u>: Born February 13, 1998 ... Parents are Tricia and Lafayette Wooden ... Has one brother, Ty ... Majoring in elementary and special education

# #0 Alexis Wooden

6-0 | Senior | Forward Binghamton, N.Y. | Binghamton HS | Coffeyville CC

		2019-20						
	Opponent	GS MIN F	G 3F	G FT	O-D-T	A-S-B	TO PF	PTS
11/5	at #13 Kentucky							
	at #24 Indiana							
11/11	FROSTBURG							
11/16	at Towson							
	UMBC							
11/26	at Radford							
12/6	LOYOLA							
12/8	LEHIGH							
12/14	at MDES							
12/19	vs. Hampton							
12/20	vs. Richmond							
12/21	at Old Dominion							
1/2	WAGNER *							
1/4	LONG ISLAND *							
1/11	at Bryant *							
1/13	at Merrimack *							
1/18	CCSU *							
1/20	SFBK*							
1/25	BRYANT *							
2/1	at FDU*							
2/3	at Sacred Heart *							
2/8	at SFBK*							
2/10	at Long Island*							
2/15	SAINT FRANCIS U*							
2/17	at Wagner *							
2/21	at Robert Morris *							
2/23	MERRIMACK *							
2/29	at Saint Francis U	¢						
3/2	<b>ROBERT MORRIS *</b>							
3/5	FDU *							
*NEC (	Game   Home Game	es in CAPS						
2019-2	20 HIGHS			CAREER	HIGHS (a	it the Mo	unt)	
Points	:			Points:		11, at V	Vagner (	1-19-1
Field G	Goals Made:			Field Go	oals Made	: 4, WASH	H. COLL. (	11-6-1
3-PT Fi	ield Goals Made:			3-PT Fie	eld Goals I	Made:		
Free Th	hrows Made:			Free Th	rows Mad	e: 7, at V	Vagner (	1-19-1
Rebou	inds:			Rebour			RYANT (	
Assists	5:			Assists:		3 (3x), at		
Steals:				Steals:		at Robei		
Blocks				Blocks:			, CCSU (	
Minute				Minute			uesne (1	




<u>PERSONAL:</u> Parents are Peta and Matthew...Has two siblings, Maxwell and Annaliese (also on team)... Majoring in business/international business

# #1 Mikayla Watkinson

5-8 | Freshman | Guard

Brisbane, Australia | John Paul College

		20	10 1	0 0 0							
Date	Opponent			9 GA			O-D-T	A-S-B	ТО	PF	PTS
	at #13 Kentucky										
	at #24 Indiana										
	FROSTBURG										
11/16	at Towson										
11/20	UMBC										
11/26	at Radford										
12/6	LOYOLA										
12/8	LEHIGH										
12/14	at MDES										
12/19	vs. Hampton										
12/20	vs. Richmond										
12/21	at Old Dominion										
1/2	WAGNER *										
1/4	LONG ISLAND *										
1/11	at Bryant *										
1/13	at Merrimack *										
1/18	CCSU *										
1/20	SFBK*										
1/25	BRYANT *										
2/1	at FDU*										
2/3	at Sacred Heart *										
2/8	at SFBK*										
2/10	at Long Island*										
2/15	SAINT FRANCIS U <sup>3</sup>	*									
2/17	at Wagner *										
2/21	at Robert Morris *										
2/23	MERRIMACK *										
2/29	at Saint Francis U	*									
3/2	ROBERT MORRIS *										
3/5	FDU *										
*NEC (	Game   Home Gam	es in	CAPS								
2019-2	20 HIGHS					CAREEF	HIGHS				
Points						oints:					
	Goals Made:						bals Made				
-	ield Goals Made:						ld Goals N				
	hrows Made:						rows Made	e:			
Rebou						Rebour	ids:				
Assist						Assists:					
Steals						iteals:					
Blocks						Blocks:					
Minut	es:				N	Ainute	S:				



PRONUNCIATION --Brih-ZEE

<u>2018-19 SEASON:</u> Sat out the 2018-19 season due to NCAA transfer rules

BEFORE THE MOUNT: Transfer from George

Washington ... Played in 47 career games at George Washington ... Averaged 2.3 points, 2.7 rebounds, and 1.0 assists per game with the Colonials ... Two-time Frederick County Player of the Year in high school ... Maryland First Team All-State selection as a senior ... Scored 1,000-plus points in just two seasons at Urbana ... Led Urbana to a regional title and the Maryland 3A state finals in 2015 ... Averaged 23 points and 12 rebounds per game as a senior ... Team captain in each of her final two seasons at Urbana

<u>PERSONAL:</u> Born August 5, 1998 ... Parents are Meghan and Richie Bresee ... Has one brother, Brian, and two sisters, Bailey and Ella ... Majoring in criminal justice

# #3 Kendall Bresee

5-10 | Redshirt Junior | Guard/Forward

Frederick, Md. | Urbana | George Washington

						BY-G				
	Opponent	GS	MIN	FG	3FG	FT	O-D-T	A-S-B	TO PF	PTS
	at #13 Kentucky									
	at #24 Indiana									
,	FROSTBURG									
	at Towson									
	UMBC									
	at Radford									
, .	LOYOLA									
12/8	LEHIGH									
12/14	at MDES									
12/19	vs. Hampton									
12/20	vs. Richmond									
12/21	at Old Dominion									
1/2	WAGNER *									
1/4	LONG ISLAND *									
1/11	at Bryant *									
1/13	at Merrimack *									
1/18	CCSU *									
1/20	SFBK*									
1/25	BRYANT *									
2/1	at FDU*									
2/3	at Sacred Heart *									
2/8	at SFBK*									
2/10	at Long Island*									
2/15	SAINT FRANCIS U	<del>(</del>								
2/17	at Wagner *									
2/21	at Robert Morris *									
2/23	MERRIMACK *									
2/29	at Saint Francis U	*								
3/2	<b>ROBERT MORRIS *</b>									
3/5	FDU *									
*NEC (	Game   Home Gam	es in	CAPS							
2019-2	20 HIGHS					AREER	HIGHS (a	t the Mo	unt)	
Points	:				P	oints:				
Field C	Goals Made:				F	ield Go	als Made	:		
3-PT F	ield Goals Made:				3	-PT Fie	ld Goals N	/ade:		
Free T	hrows Made:				F	ree Thr	ows Mad	e:		
Rebou	inds:				F	leboun	ds:			
Assists					A	ssists:				
Steals						teals:				
Blocks						locks:				
	es:					linutes				



-20 AGES		#4 J	atarr	ik	a	h	Se	ttle	5	
ITS		5-9	Junior		iua	ard	/For	ware	d	
		•								
-		Oden	ton, Md.	St.	-ra	nces	s Aca	aemy		
NDS	—		2010 10 0	A N A		VCA				
-	Date	Opponent	2018-19 G GS MIN FG					A-S-B	TO PF	PTS
	-	at #13 Kentucky			<u> </u>				10 11	
STS		at #24 Indiana								
-	11/11	FROSTBURG								
тгс	11/16	at Towson								
TES	11/20	UMBC								
-	11/26	at Radford								
	12/6	LOYOLA								
		LEHIGH								
		at MDES								
		vs. Hampton								
ed 23	,	vs. Richmond								
ssists, the		at Old Dominion								
2-	1/2	WAGNER *								
- nigh 21		LONG ISLAND *								
obed a		at Bryant * at Merrimack *								
dford		CCSU *								
me		SFBK*								
	1/25	BRYANT *								
d	2/1	at FDU*								
.7	2/3	at Sacred Heart *								
fifth on	2/8	at SFBK*								
ing	2/10	at Long Island*								
ason-	2/15	SAINT FRANCIS U	<del>×</del>							
b. 24) the	2/17	at Wagner *								
to the	2/21	at Robert Morris *	•							
	2/23	MERRIMACK *								
	2/29	at Saint Francis U	*							
a	3/2	ROBERT MORRIS *	÷							
squad	3/5	FDU *								
ne All-										
ihe	*NEC	Game   Home Gam	es in CAPS							
/ with	2019-	20 HIGHS			CA	REER	HIGHS			
ird as	Points					ints:			AORRIS (2	
yer of	Field (	Goals Made:			Fie	eld Goa	ls Made	: 8,atDuc	quesne(1	1-12-18)

41 lata wilcola Cattle

PRONUNCIATION
Juh-TAIR-uh-kuh

2018-19 SEASON: Played in 31 games and started 23 games ... Averaged 9.0 points, 6.2 rebounds, assists, and 1.7 steals per game ... Ranked second on the team in rebounds and assists ... Posted double-figure points in 14 games ... Scored a season high 21 points in the win against Robert Morris ... Grabbed a season high 16 rebounds in the win against Radford ... Ranked 10th in the NEC in rebounds per game ... Had three double-doubles on the season

2017-18 SEASON: Appeared in all 29 games and made eight starts as a freshman ... Averaged 3.7 points and 3.8 rebounds per game ... Ranked fifth or the team and led all Mount rookies in rebounding ... Posted her first career double-double with a seasonhigh 17 points and 11 rebounds at Wagner (Feb. 24) ... Registered double-figure points in three of the team's last four games of the season ... Named to the NEC Academic Honor Roll

BEFORE THE MOUNT: Helped lead her team to a NACA Championship her junior season as the squad finished 39-3 overall and was ranked sixth in the country by MaxPreps ... Named Second Team All-County as a freshman, finishing the season as the highest scoring rookie in Anne Arundel County with 219 points ... Received her team's Coaches Award as a freshman ... Named her squad's Defensive Player of the Year as a sophomore

CAREER HIGHS
Points: 21, ROBERT MORRIS (2-16-19)
Field Goals Made: 8, at Duquesne (11-12-18)
3-PT Field Goals: 3, at Duquesne (11-12-18)
Free Throws Made: 8, RMU (2-16-19)
Rebounds: 16, RADFORD (1-2-19)
Assists: 7, at Wagner (1-19-19)
Steals: 4 (2x), WAGNER (2-18-19)
Blocks: 2, at MDES (12-19-17)
Minutes: 38 (8x), FDU (3-2-19)

н.

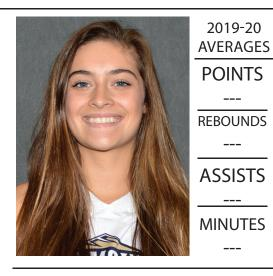


9-20 AGES		#10 N	licha	el	a Ha	rrisc	on	
NTS		5-7	Sopho	m	ore   G	uard		
			•					
		Clevela	nd, Ohio	LdK	e niuge A	cauem	у	
UNDS			2018-19 GA		-RY-GAME			•
	Date	Opponent	GS MIN FG			T A-S-B	TO PF PT	S
ISTS 	11/7	at #13 Kentucky at #24 Indiana FROSTBURG						
JTES	11/20	at Towson UMBC						
	12/6	at Radford LOYOLA LEHIGH						
made ds, 2.4 th in vt 85.3	12/14 12/19	at MDES vs. Hampton vs. Richmond						
double- osted a	12/21 1/2	at Old Dominion WAGNER *						
lyn de NEC		LONG ISLAND * at Bryant * at Merrimack *						
y Player Player oc-	1/18 1/20 1/25	CCSU * SFBK* BRYANT *						
or iy with	2/1 2/3	at FDU* at Sacred Heart *						
ct cham- )15-16	2/8 2/10 2/15	at SFBK* at Long Island* SAINT FRANCIS U*						
Natasha Id one	2/17 2/21 2/23	at Wagner * at Robert Morris * MERRIMACK *						
	2/29 3/2 3/5	at Saint Francis U * ROBERT MORRIS * FDU *						
	*NEC (	Game   Home Game	es in CAPS					
	Points Field G 3-PT F	ioals Made: ield Goals Made: nrows Made:			Field Goals Ma 3-PT Field Goa Free Throws:	81, at LIU Bro de: 11,atLIUE Is Made: 9, Gardner	ooklyn (2-11- Brooklyn(2-11 8, SFU (2-2- Webb (12-3- Dooklyn (2-11-	I-19) -19) -18)
	Assists Steals: Blocks Minute	:			Assists: Steals: 4, WASH Blocks: 1 (6x	6, TOW HINGTON CC ), ROBERT M	/SON (11-24-	-18) 5-18) -19)

2018-19 SEASON: Appeared in 31 games and r 24 starts ... Averaged 13.3 points, 3.5 rebound assists, and 1.5 steals per game ... Ranked 10th the NEC in points and steals per game ... Shot percent from the free-throw line ... Scored in c figures in 20 of the 31 games she played ... Po season high 31 points in the win at LIU Brookly Scored 20 points or more in five games ... Mad all-rookie team

BEFORE THE MOUNT: Two-time Lorain County of the Year ... Two-time Northeast Great Lakes of the Year ... Earned All-Ohio honors on three casions, including First Team honors as a junior All-time leading scorer at Lake Ridge Academy 1,303 career points ... Led her team to a district pionship and regional finals appearance in 207 Team captain her senior season

PERSONAL: Born April 11, 2000 ... Parents are N and Lemoyne ... Has one brother, Kenneth, and sister, Ciara ... Majoring in business



#11 Bridget Birkhead 5-11 | Junior | Guard Doylestown, Pa. | Central Bucks East 2018-19 GAME-BY-GAME Date Opponent GS MIN FG 3FG FT O-D-T A-S-B TO PF PTS 11/5 at #13 Kentucky 11/7 at #24 Indiana 11/11 FROSTBURG 11/16 at Towson 11/20 UMBC 11/26 at Radford 12/6 LOYOLA 12/8 LEHIGH 12/14 at MDES 12/19 vs. Hampton 12/20 vs. Richmond 12/21 at Old Dominion 1/2 WAGNER \* 1/4 LONG ISLAND \* 1/11 at Bryant \* 1/13 at Merrimack \* 1/18 CCSU \* 1/20 SFBK\* 1/25 BRYANT \* 2/1 at FDU\* 2/3 at Sacred Heart \* 2/8 at SFBK\* 2/10 at Long Island\* 2/15 SAINT FRANCIS U\* 2/17 at Wagner \* 2/21 at Robert Morris \* 2/23 **MERRIMACK \*** 2/29 at Saint Francis U \* **ROBERT MORRIS \*** 3/2 3/5 FDU \* \*NEC Game | Home Games in CAPS 2019-20 HIGHS CAREER HIGHS Points: Points: 18, RADFORD (1-2-19) Field Goals Made: Field Goals Made: 5 (4x), RMU (2-16-19) 3-PT Field Goals Made: 3-PT Field Goals Made: 5, MDES (12-20-18) Free Throws Made: Free Throws Made: 4, RADFORD (1-2-19) Rebounds: Rebounds: 8, at Loyola (12-1-18)

2018-19 SEASON: Appeared in 31 games and started 20 of them ... Averaged 6.4 points, 3.0 rebounds, and 0.8 assists per game ... Ranked 3rd on the team in 3PT percentage shooting 32.7 percent ... Scored in double-figures in seven games ... Posted a season high 18 points in the win against Radford ... Made 2 or more three-pointers in 15 games ... On the year made 52 three- pointers

2017-18 SEASON: Appeared in all 29 games and made three starts during her rookie campaign ... Averaged 2.6 points and 1.2 rebounds per game ... Ranked second among Mount St. Mary's rookies with 22 three-pointers on the year ... Registered a seasonhigh 14 points on 5-of-9 shooting and a 4-for-7 mark from deep in a win at Central Connecticut (Dec. 29) ... Went 3-of-4 from long range for nine points against Robert Morris (Jan. 22) ... Named to the NEC Academic and Commissioner's Honor Rolls

<u>BEFORE THE MOUNT:</u> Received All-Conference honors in both 2014-15 and 2015-16 ... Named to the All-Tournament Team her sophomore and junior seasons ... Received the Jim Ford Award at the Diamond State Classic as a junior ... Registered 575 points in her first three seasons at Central Bucks East HS

Assists:

Steals:

Blocks:

Minutes:

Assists: 3 (3x), SAINT FRANCIS U (2-2-19)

3 (2x), at Robert Morris (1-5-19)

1 (2x), at LIU Brooklyn (2-11-19)

37, FDU (1-21-19)

Steals:

Blocks:

Minutes:




<u>PERSONAL:</u> Parents are Peta and Matthew...Has two siblings, Maxwell and Mikayla(also on team)...Majoring in health sciences

# #12 Annaliese Watkinson

5-9 | Freshman | Guard

Brisbane, Australia | John Paul College

				E-BY-GAME						
	Opponent	GS MIN	FG 3	FG FT O-D-T	A-S-B TO PF PTS					
	at #13 Kentucky									
11/7	at #24 Indiana									
11/11	FROSTBURG									
11/16	at Towson									
11/20	UMBC									
11/26	at Radford									
12/6	LOYOLA									
12/8	LEHIGH									
12/14	at MDES									
12/19	vs. Hampton									
12/20	vs. Richmond									
12/21	at Old Dominion									
1/2	WAGNER *									
1/4	LONG ISLAND *									
	at Bryant *									
	at Merrimack *									
	CCSU *									
	SFBK*									
1/25	BRYANT *									
2/1	at FDU*									
2/3	at Sacred Heart *									
	at SFBK*									
	at Long Island*									
	SAINT FRANCIS U	*								
	at Wagner *									
	at Robert Morris *									
2/23	MERRIMACK *									
	at Saint Francis U	*								
3/2	ROBERT MORRIS *									
3/5	FDU *									
5/5	100									
*NEC (	Game   Home Gam	es in CAPS								
	20 HIGHS			CAREER HIGHS						
Points				Points:						
	Goals Made:			Field Goals Made	د					
	ield Goals Made:			3-PT Field Goals						
-	hrows Made:			Free Throws Mac						
Rebou				Rebounds:						
Assists				Assists:						
Steals:				Steals:						
Blocks				Blocks:						




2018-19 SEASON: Missed the season due to injury

<u>2017-18 SEASON:</u> Missed the season due to injury (medical redshirt)

BEFORE THE MOUNT: Named the Player of the Year in her conference in 2015-16 ... Received First Team All-Conference honors her sophomore and junior seasons ... Three-year team captain at Patrick Henry HS ... Named Team MVP following her junior season ... Scored 875 points combined during her sophomore and junior campaigns ... Averaged 25.0 ppg, 4 rpg, and 4 apg as a junior

# #13 Aryna Taylor 5-10 | Resdhirt Freshman | Guard Ashland, Va. | Patrick Henry 2018-19 GAME-BY-GAME

2018-19 GAME-BY-GAME									
Date	Opponent	GS MIN				A-S-B	TO P	PF	PTS
11/5	at #13 Kentucky								
11/7	at #24 Indiana								
	FROSTBURG								
	at Towson								
11/20	UMBC								
	at Radford								
	LOYOLA								
	LEHIGH								
12/14	at MDES								
	vs. Hampton								
	vs. Richmond								
	at Old Dominion								
1/2	WAGNER *								
	LONG ISLAND *								
	at Bryant *								
1/13	at Merrimack *								
1/18	CCSU *								
	SFBK*								
1/25	BRYANT *								
2/1	at FDU*								
2/3	at Sacred Heart *								_
2/8	at SFBK*								
2/10	at Long Island*								_
	SAINT FRANCIS U*								
2/17	at Wagner *								_
2/21	at Robert Morris *								
2/23	MERRIMACK *								
2/29	at Saint Francis U	<del>.</del>							
3/2	ROBERT MORRIS *								_
3/5	FDU *								
*NICC									
	Game   Home Game	es in CAPS		_					
	20 HIGHS				ER HIGHS				
Points				Point					
	Goals Made:				Goals Made:				
	3-PT Field Goals Made:				Field Goals N				
Free Throws Made:					Throws Made	e:			
Rebou					unds:				
Assists:				Assis					
Steals:				Steal					
Blocks:				Block					
Minutes:					tes:				



# PRONUNCIATION

-- Ag-in-TOE-vitch

2018-19 SEASON: Sat out the 2018-19 season due to injury

2017-18 SEASON: Started 18 games for the Mountaineers before suffering a season-ending injury ... Averaged 9.9 points, 3.9 rebounds and 1.6 assists per game ... Ranked fourth on the team in rebounding, and fifth in both points and assists per game ... Scored 20-plus points in three straight games early in the season against Fairfield, Morgan State and Lehigh ... Posted seven games with double-digit points ... Registered a career-high 24 points on 10-of-15 shooting and a 4-for-5 mark from deep at Fairfield (Nov. 21) ... Named to the NEC Academic Honor Roll

2016-17 SEASON: Played in all 30 games and made a pair of starts as a freshman ... Averaged 4.9 points and 2.4 rebounds per game ... Ranked fifth on the team in rebounds per game ... Led the squad in free throw percentage (.828) and fifth in field goal percentage (.385) ... Registered five double-digit scoring performances on the season ... Netted a careerhigh 15 points on 6-of-10 shooting and a 3-for-4 mark from downtown vs. Wagner ... Registered 12 points on 4-for-5 shooting at St. Francis Brooklyn ... Dropped 11 points in contests at home vs. CCSU and St. Francis Brooklyn

<u>BEFORE THE MOUNT</u>: Four-year letterwinner at Lakeland Jr./Sr. High School in Jermyn, Pa. ... finished her career as the school's all-time leading scorer with 1,598 points ... ranked the 81st best guard in this year's class by ESPN ... Named second team all-state and the Lackawanna League DIII Player of the Year her senior season, scoring 502 points (20.9 ppg) ... named a first team all-star her junior season ... Led the Lackawanna League in scoring with 495 points her junior year

Minutes:

<u>PERSONAL</u>: Born May 5, 1998 ... daughter of Sandra and Edward Agentowicz ... has an older brother, Zakkary ... also ran track for three years in high school and made the all-star team

# #21 Kayla Agentowicz

5-9 | Redshirt Junior | Guard

Scott Township, Pa. | Lakeland Jr./Sr.

S											
	_						BY-GA				
-	-	Opponent	GS	MIN	FG	3FG	FT	O-D-T	A-S-B	TO PF	PTS
S											
,	11/7										
-		FROSTBURG									
S		at Towson									
5		UMBC									
		at Radford									
_		LOYOLA									_
		LEHIGH									
		at MDES									_
		vs. Hampton									
C		vs. Richmond									_
		at Old Dominion									
	1/2	WAGNER *									
	1/4	LONG ISLAND *									
	1/11	at Bryant *									
<b>1</b> -	1/13	at Merrimack *									
	1/18 1/20	CCSU * SFBK*									
in		BRYANT *									
gh	1/25 2/1	at FDU*									
ot-	2/1	at Sacred Heart *									
21)	2/3	at SFBK*									
,	2/0	at Long Island*									
	2/10	SAINT FRANCIS U	*								
	2/17	at Wagner *									
5	2/21	at Robert Morris *									
	2/23	MERRIMACK *									
e	2/29	at Saint Francis U	*								
ng	3/2	ROBERT MORRIS *									
.9	3/5	FDU *									
	*NEC	Game   Home Gam	es in	CAPS							
		20 HIGHS					AREER	HIGHS			
d	Points						Points:		24 at Fai	rfield (11	-21-17)
		Goals Made:						ء :als Made			
		ield Goals Made:						d GoalS: 4			
d		hrows Made:				_		ows Made		x), CCSU	
h	Rebou						lebound			OYOLA (1	
	Assists:							4, FAIRLE			
	Steals						teals:	.,		ehigh (11	
	Blocks						locks:	2, at		ancis U (1	
								,			/

Minutes:

40, at Fairfield (11-21-17)



)-20 AGES		#22 [	Dela	an	ey	y C	on	no	rs	
NTS		5-9   Soj	ohon	nor	e	Gu	ard/l	Forw	/ard	
-		We	st Har	tfor	d, Co	onn.	Cona	ard		
JNDS			2010	10.0						
-	Date	Opponent	2018- GS MIN	19 G/ FG	AME 3FG		AME 0-D-T	A-S-B	TO PF	PTS
CTC	11/5	at #13 Kentucky		10	510			<u></u>	10 11	
ISTS	11/7	at #24 Indiana								
-	11/11	FROSTBURG								
	11/16	at Towson								
JTES	11/20	UMBC								
-	11/26	at Radford								
	12/6	LOYOLA								
e	12/8	LEHIGH								
and	,	at MDES								
but		vs. Hampton								
egiate		vs. Richmond								
		at Old Dominion								
on-	1/2	WAGNER *								
er at	1/4	LONG ISLAND *								
. Led	1/11 1/13	at Bryant *								
015-16		at Merrimack * CCSU *								
		SFBK*								
·	1/25	BRYANT *								
re Amy Haley	2/1	at FDU*								
ring in	2/3	at Sacred Heart *								
5	2/8	at SFBK*								
	2/10	at Long Island*								
	2/15	SAINT FRANCIS U	÷							
	2/17	at Wagner *								
	2/21	at Robert Morris *								
	2/23	MERRIMACK *								
	2/29	at Saint Francis U	*							
	3/2	ROBERT MORRIS *	•							
	3/5	FDU *								
	*NEC (	Game   Home Gam	es in CAP	S						
	2019-2	20 HIGHS			1	CAREEF	RHIGHS			
	Points	:				Points:	3 (4x), 3	SAINT FR	ANCIS U	(2-2-19)
	Field C	Goals Made:				Field Go	oals Made	e: 1	(5x), SFU	(2-2-19)
	3-PT F	ield Goals Made:				3-PT Fie	eld Goals I	Made: 1	(4x), SFU	(2-2-19)
	Free T	hrows Made:				Free Th	rows Mad	le:		
	Rebou	inds:				Rebour	nds: 4,	at Saint l	- rancis U	(1-7-19)
	Assists	5:				Assists:			2, CCSU (1	I-14-19)
	Steals	:				Steals:			ANCIS U	. ,
	Blocks					Blocks:			ed Heart	
	Minut	es:				Minute	s: 19,	at Saint I	Francis U	(1-7-19)

2018-19 SEASON: Appeared in 28 games on the season ... Averaged 0.5 points, 0.9 rebounds, ar 0.3 assists per game ... Made her collegiate deb vs. Washington College ... Scored her first college points at Saint Francis U

BEFORE THE MOUNT: Earned all-conference hor ors on three occasions ... All-time leading scorer Conard High School with 1,021 career points ... her team to a CCC Championship during the 20 season ... Team captain as a senior

PERSONAL: Born January 25, 2000 ... Parents are and Ed Connors ... Has two sisters, Alison and Ha Her older sister, Haley, plays for Bryant ... Majorin education and special ed



#### PRONUNCIATION

-- MOCK-e Cuh-REE-o Ah-DAY

2018-19 SEASON: Sat out the 2018-19 season due to injury

BEFORE THE MOUNT: Washington Post All-Metro Honorable Mention selection as a senior ... ISL AA All-Conference Team member in 2017-18 ... Montgomery County Girls Basketball Private School First Team honoree in 2017-18 ... Led Bullis with 11.6 points to go along with 4.2 assists as a senior ... 2015 Rookie of the Year and Carolina Invitational MVP ... Led her team to Bullis Holiday Classic Championships in 2015 and 2017, and ISL Finals appearances from 2015-17

PERSONAL: Born January 9, 2000 ... Parents are Maria and Jose ... Has one sister, Montserrat ... Majoring in biology

# #23 Maqui Carrillo Ade 5-7 | Redshirt Freshman | Guard

Rockville, Md. | Bullis School

			-					
	2018-1							
Date Opponent	GS MIN	FG	3FG	FT	0-D-T	A-S-B	TO PF	PTS
11/5 at #13 Kentucky								
11/7 at #24 Indiana								
11/11 FROSTBURG								
11/16 at Towson								
11/20 UMBC								
11/26 at Radford								
12/6 LOYOLA								
12/8 LEHIGH								
12/14 at MDES								
12/19 vs. Hampton								
12/20 vs. Richmond								
12/21 at Old Dominion								
1/2 WAGNER *								
1/4 LONG ISLAND *								
1/11 at Bryant *								
1/13 at Merrimack *								
1/18 CCSU *								
1/20 SFBK*								
1/25 BRYANT *								
2/1 at FDU*								
2/3 at Sacred Heart *								
2/8 at SFBK*								
2/10 at Long Island*								
2/15 SAINT FRANCIS U	*							
2/17 at Wagner *								
2/21 at Robert Morris *								
2/23 MERRIMACK *								
2/29 at Saint Francis U	*							
3/2 ROBERT MORRIS *	ŀ							
3/5 FDU *								
*NEC Game   Home Gam	es in CAPS							
2019-20 HIGHS			CA	REER	HIGHS			
Points:			Po	ints:				
Field Goals Made:			Fie	ld Goa	Is Made:			
3-PT Field Goals Made:			3-F	PT Field	d Goals M	ade:		
Free Throws Made:			Fre	e Thro	ws Made	:		
Rebounds:			Re	bound	s:			
Assists:			As	sists:				
Steals:			Ste	eals:				
Blocks:				ocks:				
Minutes:			Mi	nutes:				
3/2 ROBERT MORRIS *	ŧ		Po Fie 3-F Fre Re As Ste Blo	ints: Id Goa PT Field ee Thro bound sists: eals:	ils Made: d Goals M wws Made ls:			



019-20 ERAGES		#25	Тау	<i>'lor</i>	Ac	ldis	on		
DINTS		5-10	Sop	hom	ore	Forv	vard		
		E	llicott	City, N	1d.   Ho	oward			
BOUNDS									-
	Date	Opponent	2018-1 GS MIN		E-BY-G <i>I</i> g ft	AME O-D-T	A-S-B T	O PF PT	S
SISTS	11/5	at #13 Kentucky							_
		at #24 Indiana FROSTBURG							
		at Towson							
NUTES		UMBC							
	11/26	at Radford							
	12/6	LOYOLA							
nd made	12/8	LEHIGH							
ebounds,	12/14	at MDES							
an season	12/19	vs. Hampton							
ed a season		vs. Richmond							_
t Washing-		at Old Dominion							
nds at LIU n on the	1/2	WAGNER *							
ron the		LONG ISLAND *							
		at Bryant * at Merrimack *							
County	1/13								
All-Howard		SFBK*							
/land First ore Sun	1/25	BRYANT *							
in her se-	2/1	at FDU*							
points, 12.7	2/3	at Sacred Heart *							_
ior	2/8	at SFBK*							
	2/10	at Long Island*							
ther is	2/15	SAINT FRANCIS U*	ŧ						
	2/17	at Wagner *							_
	2/21	at Robert Morris *							
	2/23	MERRIMACK *							
	2/29	at Saint Francis U * ROBERT MORRIS *							
	3/2 3/5	FDU *							
	د رد	100							
	*NEC (	Game   Home Game	es in CAPS						
	2019-2	20 HIGHS			CAREER	HIGHS			
	Points	:			Points:	10, WASH	INGTON C	OLL. (11-6	-18)
		Goals Made:			Field Go	als Made: !	5, WASH. (	COLL.(11-6	-18)
		ield Goals Made:				Id Goals M			
		hrows Made:				ows Made			
	Rebou					ds: 10, a		-	
	Assists					3,WASHING			
	Steals: Blocks					3 (3x), at I (2x), at St.	-		
	Minut				BIOCKS: Minutes			okiyn (3-2 oklyn (2-11	
l	Minut	<del></del>			minutes	20, d		xiyi1 (Z=11	12)

2018-19 SEASON: Appeared in 31 games and made a pair of starts ... Averaged 1.4 points, 2.4 rebounds, and 0.5 assists per game during her freshman season ... Shot 42.0 percent from the field ... Scored a seasor high 10 points in the season opener against Washington College ... Grabbed a total of 10 rebounds at LIU Brooklyn for her season high ... Ranked 4th on the team in field goal percentage

<u>BEFORE THE MOUNT:</u> Named the Howard County Player of the Year and collected First Team All-Howard County honors as a junior ... Two-time Maryland First Team All-State selection ... Two-time Baltimore Sun First Team All-Metro member ... Team captain her senior season ... Averaged a career-high 15.9 points, 12.7 rebounds and 2.7 assists per game as a junior

<u>PERSONAL:</u> Born December 13, 1999 ... Mother is Shalita ... Majoring in biology



AGES		π <b>.</b> σ			
NTS		6	-2   Junic	or   Cente	r
_		Se	vern, Md.   C	Id Mill Senic	or
JNDS					
nub5			2018-19 GAN	E-BY-GAME	
-	Date	Opponent	GS MIN FG 3	FG FT O-D-T	A-S-B TO PF PTS
STS	11/5	at #13 Kentucky			
212	11/7	at #24 Indiana			
	11/11	FROSTBURG			
ITES	11/16	at Towson			
IIE2	11/20	UMBC			
-	11/26	at Radford			
	12/6	LOYOLA			
de 28	12/8	LEHIGH			
4 as-	12/14	at MDES			
uble-	12/19	vs. Hampton			
season	12/20	vs. Richmond			
rabbed	12/21	at Old Dominion			
pho- season	1/2	WAGNER *			
	1/4	LONG ISLAND *			
n field	1/11	at Bryant *			
	1/13	at Merrimack *			
tarted	1/18	CCSU *			
. Aver-	1/20	SFBK*			
. Led	1/25	BRYANT *			
d sixth	2/1	at FDU*			
n-high	2/3	at Sacred Heart *			
lebut	2/8	at SFBK*			
son-	2/10	at Long Island*			
on (Jan.	2/15	SAINT FRANCIS U	*		
	2/17	at Wagner *			
county	2/21	at Robert Morris *			
and	2/23	MERRIMACK *			
ished	2/29	at Saint Francis U	*		
erican	3/2	<b>ROBERT MORRIS *</b>	:		
All-	3/5	FDU *			
sons					
015-16	*NEC	Game   Home Gam	es in CAPS		
	2019-2	20 HIGHS		CAREER HIGHS	
	Points	:		Points:	22, WAGNER (2-18-19)

#34 Rebecca Lee

2018-19 SEASON: Played in 31 games and made 28 starts ... Averaged 8.1 points, 7.3 rebounds, 0.4 assists, and 1.0 blocks per game ... Scored in doublefigures in 11 games on the season ... Posted a seasor high 22 points in the win against Wagner ... Grabbed 10 or more rebounds in 8 games during her sophomore season ... Had 4 double-doubles on the season ... Ranked 5th in the NEC in rebounding, 4th in field goal percentage, and 8th in blocked shots

2017-18 SEASON: Made 27 appearances and started three games during her freshman campaign ... Averaged 1.7 points and 3.8 rebounds per game ... Led the team with 26 blocks on the year and ranked sixth on the squad in rebounding ... Posted a season-high eight points and four blocks in her collegiate debut at Notre Dame (Nov. 11) ... Pulled down a seasonhigh 12 rebounds in a win at Fairleigh Dickinson (Jan. 8) ... Named to the NEC Academic Honor Roll

<u>BEFORE THE MOUNT:</u> Helped lead her team to county and regional championships as a sophomore, and another county title as a junior as the team finished 26-1 on the season ... Received Adidas All-American honors in 2014-15 ... Collected Capital Gazette All-County honors her sophomore and junior seasons ... Named an All-Metro First Team performer in 2015-16

> Field Goals Made: 3-PT Field Goals Made: Free Throws Made: Rebounds: Assists: Steals: Blocks: Minutes:

CAREER HI	GHS	
Points:		22, WAGNER (2-18-19)
Field Goals	Made:	9, WAGNER (2-18-19)
3-PT Field	Goals Ma	ide:
Free Throw	s Made:	6, SFU (2-2-19)
Rebounds:	16, at G	ardner-Webb (12-3-18)
Assists:	2	(2x), RADFORD (1-2-19)
Steals:	2 (4x), S	ACRED HEART (3-7-19)
Blocks:		5, TOWSON (11-24-18)
Minutes:		31, at Loyola (12-1-18)

# 2018-19 OVERALL STATS

### Mount St. Mary's Combined Team Statistics (as of Oct 30, 2019) All games

	RECOR	RD:			ov	'ERAL	_L	н	OME		Α	WAY			NEU	TRA	L					
	ALL GA	AMES				15-16			9-4		6	6-12			0	-0						
	CONFE	RENC	E			8-10			6-3			2-7			0	-0						
	NON-C	ONFE	RENC	Е		7-6			3-1			4-5			0	-0						
					Total		3-Poi	<b>.</b> .+	F-Thro			Rebo	undo									
	5																					
##	Player	gp-gs	min	avg	fg-fga	fg%		3fg%	ft-fta	ft%	off	def	tot	avg	pf		a		blk		pts	avg
24	LAWLESS, Juliette	30-30	881	29.4	157-323	.486	35-93	.376	136-191	.712	46	89	135	4.5	101	9	94	123	12	46	485	16.2
10	HARRISON, Michaela	31-24	966	31.2	135-371	.364	84-247	.340	58-68	.853	30	80	110	3.5	65	1	73	74	7	45	412	13.3
04	SETTLE, Jatarrikah	31-23	983	31.7	95-310	.306	19-71	.268	71-112	.634	54	137	191	6.2	84	3	86	103	1	54	280	9.0
01	SULLIVAN, Daly	31-20	882	28.5	88-258	.341	64-198	.323	15-18	.833	7	31	38	1.2	63	3	60	45	0	25	255	8.2
34	LEE, Rebecca	31-28	661	21.3	104-204	.510	0-0	.000	44-80	.550	102	124	226	7.3	85	1	13	58	31	14	252	8.1
11	BIRKHEAD, Bridget	31-20	749	24.2	67-199	.337	52-159	.327	11-14	.786	15	79	94	3.0	77	2	25	35	2	23	197	6.4
00	WOODEN, Alexis	30-8	552	18.4	41-90	.456	0-0	.000	41-55	.745	41	68	109	3.6	64	2	22	31	9	15	123	4.1
25	ADDISON, Taylor	31-2	316	10.2	21-50	.420	0-0	.000	2-9	.222	26	49	75	2.4	43	1	15	24	3	20	44	1.4
22	CONNORS, Delaney	28-0	193	6.9	5-29	.172	4-27	.148	0-0	.000	10	14	24	0.9	23	0	7	13	1	8	14	0.5
33	SCHEUVRONT, Katrin	6-0	17	2.8	1-3	.333	0-0	.000	0-0	.000	1	4	5	0.8	2	0	1	1	1	1	2	0.3
	Team										76	64	140					23				
	Total	31	6200		714-1837	.389	258-795	.325	378-547	.691	408	739	1147	37.0	607	22	396	530	67	251	2064	66.6
	Opponents	31	6202		735-1801	.408	191-574	.333	457-626	.730	382	775	1157	37.3	532	-	434	509	122	269	2118	68.3
TE	AM STATISTICS	N		r_w	OF	P			Date	0	nnone	ant							Scol	ro i		Δtt

SCORING         2064         2118         1106/18         WASHINGTON COLLEGE         w         74-50         304           Points per game         66.6         68.3         1109/18         at Michigan         L         40-88         2722           Scoring margin         -1.7         -         11/12/18         at Duquesne         L         66.7-85         758           Field goal pot         .389         4.08         11/24/18         TOWSON         w         87-78         302           3 POINT FG-ATT         .258-795         191-574         12/01/18         at Loyola         w         77-67         1244           3 point FG pct         .325         .333         12/31/18         at OWBC         w         65-52         318           FREE THROWS-ATT         .378-547         457-626         12/16/18         at Winginia Tech         L         51-83         1621           Free throw pct         .691         .730         12/20/18         exASTERN SHORE         L         58-70         325           Rebounding margin         .0.3         -         11/2/19         BXNTT         L         68-68         228           Rebounding margin         .0.3         -         11/2/19 <td< th=""><th>TEAM STATISTICS</th><th>MOUNT-W</th><th>OPP</th><th></th><th>Date</th><th>Opponent</th><th></th><th>Score</th><th>Att.</th></td<>	TEAM STATISTICS	MOUNT-W	OPP		Date	Opponent		Score	Att.
Scoring margin         -1.7         -11/12/18         at Duquesne         L         64-73         671           FIELD GOALS-ATT         714-1837         735-1801         11/17/18         at Ruder         L         64-73         671           FIELD GOALS-ATT         714-1837         735-1801         11/17/18         at Ruder         L         674-73         671           FIELD GOALS-ATT         258-795         191-574         12/01/18         at Loyala         W         87-76         302           3 POINT FG-ATT         258-795         191-574         12/01/18         at Loyala         W         69-52         318           FREE THROWS-ATT         378-547         457-626         12/16/18         at WBC         W         69-52         318           FREE THROWS-ATT         378-547         457-626         12/16/18         at WBC         W         89-77         418           REBOUNDS         1147         1157         1/2/19         RAbert Morris         L         58-70         325           Rebounding margin         -0.3         -         1/12/19         BYANT         L         66-68         228           ASSISTS         396         434         1/12/19         BYANT <td< td=""><td>SCORING</td><td></td><td>2118</td><td></td><td>11/06/18</td><td>WASHINGTON COLLEGE</td><td>W</td><td>74-50</td><td>304</td></td<>	SCORING		2118		11/06/18	WASHINGTON COLLEGE	W	74-50	304
Scoring margin         -1.7         -         11/12/18         at Duquesne         L         64.73         671           FIELD GOALS-ATT         714-1837         735-1801         11/17/18         at Rider         L         67.85         758           Field goal pct         .389         4.08         11/17/18         at Rider         L         67.85         758           3 POINT FG-ATT         258-795         191-574         12/01/18         at Loyola         W         77-67         1244           3-point FG pct         .325         .333         12/3/18         at GWU         W         69-52         318           FREE THROWS-ATT         378-547         457-626         12/16/18         at Virginia Tech         L         51-83         1621           Free throw pct         .691         .730         12/20/18         EASTERN SHORE         L         73-86         210           F-Throws made per game         37.0         37.3         01/07/19         RADORD         W         89-77         418           REBOUINDS         1147         1157         1/5/19         at Robert Morris         L         68-73         320           Assistis per game         37.0         37.3         -01/07/19 <td>Points per game</td> <td></td> <td>68.3</td> <td colspan="2">11/09/18</td> <td>at Michigan</td> <td>L</td> <td>40-88</td> <td>2722</td>	Points per game		68.3	11/09/18		at Michigan	L	40-88	2722
Field goal pct         .389         .408         11/12/18         TOWSON         w         87-78         .302           3 POINT FG-ATT         258-795         191-574         12/01/18         at Loyola         w         77-67         1244           3-point FG pct         .325         .333         12/3/18         at GWU         w         65-52         .318           FREE THROWS-ATT         .378-547         457-626         12/16/18         at UMBC         w         65-52         .318         .1621           Free throw pct         .691         .730         12/20/18         EASTERN SHORE         L         .51-83         .1621           F-Throws made per game         .12.2         .14.7         .1/2/19         RADFORD         w         89-77         .18           REBOUNDS         .1147         .1157         .1/5/19         at Robert Morris         L         58-70         .325           Reboundig margin         -0.3         -         .         .1/12/19         BRYANT         L         66-68         .228           Reboundig margin         -0.3         -         .         .1/28/19         ST.FRAL CONNECTICUT         w         84-53         .340           Assists per game	Scoring margin		-			•	L	64-73	671
3 POINT FG-ATT       258-795       191-574       12/01/18       at Loyola       w       77-67       12/44         3-point FG pct       .325       .333       .12/01/18       at GWU       w       66-62       673         3-pt FG made per game       .8.3       .6.2       .12/16/18       at UMBC       w       65-52       318         FREE THROWS-ATT       .378-547       .457-626       .12/16/18       at UMBC       w       65-52       318         Free throw pct       .691       .730       .12/16/18       at UMBC       w       89-77       418         REBOUNDS       .1147       .15/19       at Robert Morris       L       58-70       325         Rebounding margin       .0.3       -       .11/2/19       BRYANT       L       66-68       228         Rebounding margin       .0.3       -       .11/2/19       at Noert Morris       L       68-73       250         ASSISTS       .396       .34       .11/14/19       CENTRAL CONNECTICUT       w       84-53       340         Turnovers per game       .12.8       .14.0       .01/19/19       at WAGNER       L       76-92       517         Turnovers per game       .17.1 <t< td=""><td>FIELD GOALS-ATT</td><td>714-1837</td><td>735-1801</td><td></td><td>11/17/18</td><td>at Rider</td><td>L</td><td>67-85</td><td>758</td></t<>	FIELD GOALS-ATT	714-1837	735-1801		11/17/18	at Rider	L	67-85	758
3-point FG pct       .325       .333       112/3/18       at GWU       w       69-62       673         3-pt FG made per game       8.3       6.2       12/3/18       at GWU       w       69-62       673         FREE THROWS-ATT       378-547       457-626       12/16/18       at Umbc       w       65-52       318         Free throw pct       .691       .730       12/20/18       EASTERN SHORE       L       51-83       1621         F-Throws made per game       12.2       14.7       12/20/18       EASTERN SHORE       L       78-64       210         F-Throws made per game       37.0       37.3       01/07/19       at Saint Francis (PA)       L       66-68       228         Rebounding margin       -0.3       -       1/12/19       BRYANT       L       66-73       250         ASSISTS       396       434       1/14/19       CENTRAL CONNECTICUT       W       84-53       340         Assists per game       17.1       16.4       1/12/19       BRYANT       L       66-73       250         Turnovers per game       17.1       16.4       1/12/19       BCOKLYN       w       63-47       172         Turnover margin <td< td=""><td>Field goal pct</td><td>.389</td><td>.408</td><td></td><td>11/24/18</td><td>TOWSON</td><td>W</td><td>87-78</td><td>302</td></td<>	Field goal pct	.389	.408		11/24/18	TOWSON	W	87-78	302
3-point FG pct       .325       .333       12/3/18       at GŴU       w       69-62       673         3-pt FG made per game       8.3       6.2       12/06/18       at UMBC       w       65-52       .318         FREE THROWS-ATT       378-547       457-626       12/16/18       at Virginia Tech       L       51-83       .1621         Free throw pct       .691       .730       12/20/18       EASTERN SHORE       L       57.386       .210         F-Throws made per game       12.2       14.7       1/2/19       RADFORD       w       89-77       .418         RebOUNDS       1147       1157       1/5/19       at Robert Morris       L       58-70       .325         Rebounds per game       37.0       3.7       .01/07/19       at Saint Francis (PA)       L       68-68       .228         Rebounding margin       .0.3       -       .1/12/19       BRYANT       L       68-73       .250         Assists per game       12.8       14.0       .01/19/19       at WaGNER       L       76-92       .517         Turnovers per game       17.1       16.4       .1/26/19       LIU BROOKLYN       w       61-45       .622         Turnover mar	3 POINT FG-ATT	258-795	191-574		12/01/18	at Lovola	W	77-67	1244
FREE THROWS-ATT       378-547       457-626       12/16/18       at Virginia Tech       L       51-83       1621         Free throw pct       .691       .730       12/20/18       EASTERN SHORE       L       73-86       210         F-Throws made per game       12.2       14.7       11/2/19       RADFORD       w       89-77       418         REBOUNDS       1147       1157       1/5/19       at Noted Morris       L       58-70       325         Rebounds per game       37.0       37.3       01/07/19       at Saint Francis (PA)       L       66-68       228         Rebounding margin       -0.3       -       11/2/19       BRYANT       L       68-73       250         ASSISTS       396       434       11/1/19/19       at WAGNER       L       76-92       517         TURNOVERS       530       509       01/21/19       at WAGNER       L       72-75       388         Assists per game       17.1       16.4       1/26/19       LIU BROKLYN       W       61-45       622         Turnover margin       -0.7       -       -       1/28/19       ST. FRANCIS U       L       72-83       535         STEALS       251	1 1		.333		12/3/18		W	69-62	673
Free throw pct       .691       .730       12/20/18       EASTERN SHORE       L       73.86       210         F-Throws made per game       12.2       14.7       1/2/19       RADFORD       W       89-77       418         REBOUNDS       1147       1157       1/5/19       at Robert Morris       L       58-70       325         Rebounding margin       -0.3       -       1/12/19       BRYANT       L       66-68       228         ASSISTS       396       434       1/14/19       CENTRAL CONNECTICUT       W       84-53       340         Assists per game       12.8       14.0       01/19/19       at Wagine Tokinson       W       63-47       172         TURNOVERS       530       509       01/21/19       at Fairleigh Diokinson       W       63-47       172         Turnovers per game       17.1       16.4       1/26/19       LIU BROKLYN       W       78-75       388         Assist/turnover ratio       0.7       0.9       2/2/19       SAINT FRANCIS U       L       72-83       535         STEALS       251       269       02/09/19       at Sacred Heart       L       41-76       421         Steals per game       8.1<	3-pt FG made per game	8.3	6.2		12/06/18	at UMBC	W	65-52	318
Free throw pct       .691       .730       12/20/18       EASTERN SHORE       L       73-86       210         F-Throws made per game       12.2       14.7       1/2/19       RADFORD       w       89-77       418         REBOUNDS       1147       1157       1/5/19       at Robert Morris       L       58-70       325         Rebounding margin       -0.3       -       1/1/2/19       BRYANT       L       66-68       228         ASSISTS       396       434       1/14/19       CENTRAL CONNECTICUT       W       84-53       340         Assists per game       12.8       14.0       01/19/19       at WaGNER       L       76-92       517         TURNOVERS       530       509       01/21/19       at Fairleigh Dickinson       W       63-47       172         Turnovers per game       17.1       16.4       1/26/19       LIU BROOKLYN       W       61-45       622         Turnover margin       -0.7       -       1/28/19       ST. FRANCIS U       L       72-83       535         STEALS       251       269       02/09/19       at Sacred Heart       L       41-76       421         BLOCKS       67       122		378-547	457-626		12/16/18	at Virginia Tech	L	51-83	1621
F-Throws made per game       12.2       14.7       1/2/19       RADFORD       W       89-77       418         REBOUNDS       1147       1157       1/5/19       at Robert Morris       L       58-70       325         Rebounding margin       -0.3       -       1/12/19       BRYANT       L       66-68       228         ASSISTS       396       434       1/14/19       CENTRAL CONNECTICUT       W       84-53       340         Assists per game       12.8       14.0       01/19/19       at WAGNER       L       76-92       517         TURNOVERS       530       509       01/21/19       at Fairleigh Dickinson       W       63-47       172         Turnovers per game       17.1       16.4       1/26/19       LIU BROOKLYN       W       61-45       622         Turnover margin       -0.7       -       1/28/19       ST. FRANCIS U       L       72-83       535         STEALS       251       269       02/09/19       at Sacred Heart       L       41-76       421         Steals per game       8.1       8.7       02/11/19       at LIU Brooklyn       L       61-71       189         BLOCKS       67       122	Free throw pct		.730		12/20/18		L	73-86	
REBOUNDS       1147       1157       * 1/5/19       at Robert Morris       L       58-70       325         Rebounds per game       37.0       37.3       * 01/07/19       at Saint Francis (PA)       L       66-68       228         Rebounding margin       -0.3       -       * 1/12/19       BRYANT       L       68-73       250         ASSISTS       396       434       * 1/14/19       CENTRAL CONNECTICUT       W       84-53       340         Assists per game       12.8       14.0       * 01/19/19       at WAGNER       L       76-92       517         TURNOVERS       530       509       * 01/21/19       at Fairleigh Dickinson       W       63-47       172         Turnover margin       -0.7       -       * 1/26/19       LIU BROOKLYN       W       78-75       388         Assist/turnover ratio       0.7       0.9       * 2/2/19       SAINT FRANCIS BROOKLYN       W       78-75       388         Steals per game       8.1       8.7       02/01/919       at Sacred Heart       L       41-76       421         BLOCKS       67       122       2/16/19       ROBERT MORRIS       W       61-55       347         Blocks per game </td <td>F-Throws made per game</td> <td>12.2</td> <td>14.7</td> <td></td> <td>1/2/19</td> <td>RADFORD</td> <td>W</td> <td>89-77</td> <td></td>	F-Throws made per game	12.2	14.7		1/2/19	RADFORD	W	89-77	
Rebounding margin       -0.3       -       +       1/12/19       BRYANT       L       68-73       250         ASSISTS       396       434       +       1/14/19       CENTRAL CONNECTICUT       W       84-53       340         Assists per game       12.8       14.0       +       01/19/19       at WAGNER       L       76-92       517         TURNOVERS       530       509       +       01/21/19       at Fairleigh Dickinson       W       63-47       172         Turnovers per game       17.1       16.4       +       1/26/19       LIU BROOKLYN       W       61-45       622         Turnover margin       -0.7       -       +       1/28/19       ST. FRANCIS BROOKLYN       W       78-75       388         Assist/turnover ratio       0.7       0.9       +       2/2/19       SAINT FRANCIS U       L       72-83       535         STEALS       251       269       •       02/09/19       at Sacred Heart       L       41-76       421         Steals per game       8.1       8.7       •       02/11/19       ROBERT MORRIS       W       61-55       347         BLOCKS       67       122       •       2/16/	REBOUNDS			*	1/5/19	at Robert Morris	L	58-70	
Rebounding margin       -0.3       -       + 1/12/19       BRYANT       L       68-73       250         ASSISTS       396       434       1/14/19       CENTRAL CONNECTICUT       W       84-53       340         Assists per game       12.8       14.0       01/19/19       at WAGNER       L       76-92       517         TURNOVERS       530       509       01/21/19       at Fairleigh Dickinson       W       63-47       172         Turnovers per game       17.1       16.4       1/26/19       LIU BROOKLYN       W       61-45       622         Turnover margin       -0.7       -       1/28/19       ST. FRANCIS BROOKLYN       W       78-75       388         Assist/turnover ratio       0.7       0.9       2/2/19       SAINT FRANCIS U       L       72-83       535         STEALS       251       269       02/09/19       at Sacred Heart       L       41-76       421         Steals per game       8.1       8.7       02/11/19       at LIU Brooklyn       L       61-71       189         BLOCKS       67       122       2/16/19       ROBERT MORRIS       W       61-55       347         Home games-Avg/Game       13-350 </td <td>Rebounds per game</td> <td>37.0</td> <td>37.3</td> <td>*</td> <td></td> <td>at Saint Francis (PA)</td> <td>L</td> <td>66-68</td> <td>228</td>	Rebounds per game	37.0	37.3	*		at Saint Francis (PA)	L	66-68	228
ASSISTS       396       434       1/14/19       CENTRAL CONNECTICUT       W       84-53       340         Assists per game       12.8       14.0       01/19/19       at WAGNER       L       76-92       517         TURNOVERS       530       509       01/21/19       at Fairleigh Dickinson       W       63-47       172         Turnovers per game       17.1       16.4       1/26/19       LIU BROOKLYN       W       61-45       622         Turnover margin       -0.7       -       1/28/19       ST. FRANCIS BROOKLYN       W       78-75       388         Assist/turnover ratio       0.7       0.9       2/2/19       SAINT FRANCIS U       L       72-83       535         STEALS       251       269       02/09/19       at Sacred Heart       L       41-76       421         Steals per game       8.1       8.7       02/11/19       at LIU Brooklyn       L       61-71       189         BLOCKS       67       122       2/16/19       ROBERT MORRIS       W       61-55       347         Home games-Avg/Game       13-350       18-646       02/25/19       at Bryant       L       59-77       215         Neutral site-Avg/Game	Rebounding margin	-0.3	-	*	1/12/19		L	68-73	
Assists per game       12.8       14.0       • 01/19/19       at WAGNER       L       76-92       517         TURNOVERS       530       509       • 01/21/19       at Fairleigh Dickinson       W       63-47       172         Turnovers per game       17.1       16.4       • 1/26/19       LIU BROOKLYN       W       61-45       622         Turnover margin       -0.7       -       • 1/28/19       ST. FRANCIS BROOKLYN       W       78-75       388         Assist/turnover ratio       0.7       0.9       • 2/2/19       SAINT FRANCIS U       L       72-83       535         STEALS       251       269       • 02/09/19       at Sacred Heart       L       41-76       421         Steals per game       8.1       8.7       • 02/11/19       at LIU Brooklyn       L       61-71       189         BLOCKS       67       122       • 2/16/19       ROBERT MORRIS       W       61-55       347         Blocks per game       2.2       3.9       • 2/18/19       WAGNER       W       81-66       282         ATTENDANCE       4547       11622       • 02/23/19       at Bryant       L       59-77       215         Home games-Avg/Game	ASSISTS	396	434	*	1/14/19	CENTRAL CONNECTICUT	W	84-53	
Turnovers per game       17.1       16.4       + 1/26/19       LIU BROOKLYN       w       61.45       622         Turnover margin       -0.7       -       + 1/26/19       LIU BROOKLYN       w       61.45       622         Assist/turnover ratio       0.7       0.9       + 2/2/19       SAINT FRANCIS BROOKLYN       w       78.75       388         Assist/turnover ratio       0.7       0.9       + 2/2/19       SAINT FRANCIS U       L       72.83       535         STEALS       251       269       + 02/09/19       at Sacred Heart       L       41.76       421         Steals per game       8.1       8.7       + 02/11/19       at LIU Brooklyn       L       61.55       347         BLOCKS       67       122       + 2/16/19       ROBERT MORRIS       w       61.55       347         Blocks per game       2.2       3.9       + 2/18/19       WAGNER       w       81.66       282         ATTENDANCE       4547       11622       + 02/23/19       at Bryant       L       59-77       215         Home games-Avg/Game       13-350       18-646       + 02/25/19       at Central Conn. St.       w       61-44       453         Neutral s	Assists per game	12.8	14.0	*	01/19/19		L	76-92	
Turnovers per game       17.1       16.4       + 1/26/19       LIU BROOKLYN       w       61-45       622         Turnover margin       -0.7       -       + 1/28/19       ST. FRANCIS BROOKLYN       w       78-75       388         Assist/turnover ratio       0.7       0.9       + 2/2/19       SAINT FRANCIS U       L       72-83       535         STEALS       251       269       + 02/09/19       at Sacred Heart       L       41-76       421         Steals per game       8.1       8.7       + 02/11/19       at LIU Brooklyn       L       61-71       189         BLOCKS       67       122       + 2/16/19       ROBERT MORRIS       w       61-55       347         Blocks per game       2.2       3.9       + 2/18/19       WAGNER       w       81-66       282         ATTENDANCE       4547       11622       + 02/23/19       at Bryant       L       59-77       215         Home games-Avg/Game       13-350       18-646       + 02/25/19       at Central Conn. St.       w       61-44       453         Neutral site-Avg/Game       -       0-0       + 3/2/19       FAIRLEIGH DICKINSON       w       62-57       328         * 03/0	TURNOVERS	530	509	*	01/21/19	at Fairleigh Dickinson	W	63-47	172
Assist/turnover ratio       0.7       0.9       * 2/2/19       SAINT FRANCIS U       L       72-83       535         STEALS       251       269       * 02/09/19       at Sacred Heart       L       41-76       421         Steals per game       8.1       8.7       • 02/11/19       at LIU Brooklyn       L       61-71       189         BLOCKS       67       122       * 2/18/19       ROBERT MORRIS       W       61-55       347         Blocks per game       2.2       3.9       * 2/18/19       WAGNER       W       81-66       282         ATTENDANCE       4547       11622       * 02/23/19       at Bryant       L       59-77       215         Home games-Avg/Game       13-350       18-646       * 02/25/19       at Central Conn. St.       W       61-44       453         Neutral site-Avg/Game       -       0-0       * 3/2/19       FAIRLEIGH DICKINSON       W       62-57       328         * 03/04/19       at St. Francis Brooklyn       L       65-69       223         * 03/04/19       at St. Francis Brooklyn       L       65-69       223         * 03/04/19       at St. Francis Brooklyn       L       46-53       221	Turnovers per game	17.1	16.4	*	1/26/19		W	61-45	622
STEALS       251       269       * 02/09/19       at Sacred Heart       L       41-76       421         Steals per game       8.1       8.7       * 02/09/19       at Sacred Heart       L       41-76       421         BLOCKS       67       122       * 02/11/19       at LIU Brooklyn       L       61-71       189         BLOCKS       67       122       * 2/16/19       ROBERT MORRIS       W       61-55       347         Blocks per game       2.2       3.9       * 2/18/19       WAGNER       W       81-66       282         ATTENDANCE       4547       11622       * 02/23/19       at Bryant       L       59-77       215         Home games-Avg/Game       13-350       18-646       * 02/25/19       at Central Conn. St.       W       61-44       453         Neutral site-Avg/Game       -       0-0       * 3/2/19       FAIRLEIGH DICKINSON       W       62-57       328         Score by Periods       1st       2nd       3rd       4th       Totals       * 3/7/19       SACRED HEART       L       46-53       221         Mount St. Mary's       496       465       542       561       2064       03/11/19       at St. Francis Bro	Turnover margin	-0.7	-	*	1/28/19	ST. FRANCIS BROOKLYN	W	78-75	388
STEALS       251       269       • 02/09/19       at Sacred Heart       L       41-76       421         Steals per game       8.1       8.7       • 02/09/19       at LIU Brooklyn       L       61-71       189         BLOCKS       67       122       • 2/16/19       ROBERT MORRIS       W       61-55       347         Blocks per game       2.2       3.9       • 2/18/19       WAGNER       W       81-66       282         ATTENDANCE       4547       11622       • 02/23/19       at Bryant       L       59-77       215         Home games-Avg/Game       13-350       18-646       • 02/25/19       at Central Conn. St.       W       61-44       453         Neutral site-Avg/Game       -       0-0       -       3/2/19       FAIRLEIGH DICKINSON       W       62-57       328         * 03/04/19       at St. Francis Brooklyn       L       65-69       223         Score by Periods       1st       2nd       3rd       4th       Totals       -       3/7/19       SACRED HEART       L       46-53       221         Mount St. Mary's       496       465       542       561       2064       03/11/19       at St. Francis Brooklyn	Assist/turnover ratio	0.7	0.9	*	2/2/19	SAINT FRANCIS U	L	72-83	535
BLOCKS       67       122       * 2/16/19       ROBERT MORRIS       w       61-55       347         Blocks per game       2.2       3.9       * 2/16/19       ROBERT MORRIS       w       81-66       282         ATTENDANCE       4547       11622       * 02/23/19       at Bryant       L       59-77       215         Home games-Avg/Game       13-350       18-646       * 02/25/19       at Central Conn. St.       w       61-44       453         Neutral site-Avg/Game       -       0-0       * 3/2/19       FAIRLEIGH DICKINSON       w       62-57       328 <u>Score by Periods</u> 1st       2nd       3rd       4th       Totals       * 3/7/19       SACRED HEART       L       65-69       223         Mount St. Mary's       496       465       542       561       2064       03/11/19       at St. Francis Brooklyn       L       46-53       221	STEALS	251	269	*		at Sacred Heart	L	41-76	
Blocks per game       2.2       3.9       * 2/18/19       WAGNER       w       81-66       282         ATTENDANCE       4547       11622       * 02/23/19       at Bryant       L       59-77       215         Home games-Avg/Game       13-350       18-646       * 02/25/19       at Central Conn. St.       w       61-44       453         Neutral site-Avg/Game       -       0-0       * 3/2/19       FAIRLEIGH DICKINSON       w       62-57       328 <u>Score by Periods</u> 1st       2nd       3rd       4th       Totals       * 3/7/19       SACRED HEART       L       65-69       223         Mount St. Mary's       496       465       542       561       2064       03/11/19       at St. Francis Brooklyn       L       46-53       221				*	02/11/19	at LIU Brooklyn	L	61-71	189
ATTENDANCE       4547       11622       * 02/23/19       at Bryant       L       59-77       215         Home games-Avg/Game       13-350       18-646       * 02/25/19       at Central Conn. St.       W       61-44       453         Neutral site-Avg/Game       -       0-0       * 3/2/19       FAIRLEIGH DICKINSON       W       62-57       328         Score by Periods       1st       2nd       3rd       4th       Totals       * 3/7/19       SACRED HEART       L       65-69       223         Mount St. Mary's       496       465       542       561       2064       03/11/19       at St. Francis Brooklyn       L       46-53       221	BLOCKS	•••		*	2/16/19	ROBERT MORRIS	W	61-55	347
Home games-Avg/Game       13-350       18-646       * 02/25/19       at Central Conn. St.       w       61-44       453         Neutral site-Avg/Game       -       0-0       * 02/25/19       at Central Conn. St.       w       61-44       453         Score by Periods       1st       2nd       3rd       4th       Totals       * 03/04/19       at St. Francis Brooklyn       L       65-69       223         Mount St. Mary's       496       465       542       561       2064       03/11/19       at St. Francis Brooklyn       L       46-53       221	Blocks per game	2.2	3.9	*	2/18/19	WAGNER	W	81-66	282
Home games-Avg/Game       13-350       18-646       * 02/25/19       at Central Conn. St.       w       61-44       453         Neutral site-Avg/Game       -       0-0       * 3/2/19       FAIRLEIGH DICKINSON       w       62-57       328         Score by Periods       1st       2nd       3rd       4th       Totals       * 3/7/19       SACRED HEART       L       65-69       223         Mount St. Mary's       496       465       542       561       2064       03/11/19       at St. Francis Brooklyn       L       46-53       221	ATTENDANCE	4547	11622	*	02/23/19	at Bryant	L	59-77	215
Score by Periods         1st         2nd         3rd         4th         Totals         *         03/04/19         at St. Francis Brooklyn         L         65-69         223           Mount St. Mary's         496         465         542         561         2064         *         03/11/19         at St. Francis Brooklyn         L         65-69         223           Mount St. Mary's         496         465         542         561         2064         03/11/19         at St. Francis Brooklyn         W         80-74         354	Home games-Avg/Game	13-350		*	02/25/19	at Central Conn. St.	W	61-44	
Score by Periods         1st         2nd         3rd         4th         Totals         *         03/04/19         at St. Francis Brooklyn         L         65-69         223           Mount St. Mary's         496         465         542         561         2064         3/7/19         SACRED HEART         L         46-53         221           03/11/19         at St. Francis Brooklyn         W         80-74         354	Neutral site-Avg/Game	-	0-0	*	3/2/19	FAIRLEIGH DICKINSON	W	62-57	328
Mount St. Mary's 496 465 542 561 2064 03/11/19 at St. Francis Brooklyn w 80-74 354				*			L	65-69	
Mount St. Mary's 496 465 542 561 2064 03/11/19 at St. Francis Brooklyn w 80-74 354				*		SACRED HEART	L	46-53	221
	Mount St. Mary's 496					at St. Francis Brooklyn	W	80-74	
	Opponents 514	480 535 58	9 2118		03/14/19		L	65-69	

\* = Conference game

# STATS IN CONFERENCE GAMES ONLY

#### Mount St. Mary's Combined Team Statistics (as of Oct 30, 2019) Conference games only

RECORD:				OVERALL			HOME			AWAY			NEUTRAL				_					
	ALL GAMES				8-10			6-3				2-7			0-0							
	CONFERENCE				8-10			6-3				2-7			0-0							
	NON-CONFERENCE			0-0			0-0			0-0		0-0										
			Total 3-Poi		nt F-Throw		Rebounds															
	Disver	an an	min	01/0						ft%	off				<b></b> f	da	•	**	ЫЬ	<b>a</b> 4l	nto	0.40
<u>#</u>		gp-gs	min	avg	fg-fga	fg%_		3fg%	ft-fta			def	tot	avg		dq	<u>a</u>		blk		pts	avg
24	LAWLESS, Juliette	17-17				.454	23-60	.383	78-101	.772	25	52	77	4.5	52	3	46	62	3	24	259	15.2
10	HARRISON, Michaela	18-14	592	32.9	89-245	.363	53-159	.333	29-34	.853	22	44	66	3.7	36	0	39	44	3	23	260	14.4
34	LEE, Rebecca	18-18	383	21.3	63-130	.485	0-0	.000	35-58	.603	60	67	127	7.1	44	0	7	30	14	8	161	8.9
04	SETTLE, Jatarrikah	18-11	577	32.1	47-185	.254	10-42	.238	53-78	.679	35	86	121	6.7	50	2	56	63	1	34	157	8.7
01	SULLIVAN, Daly	18-9	493	27.4	39-131	.298	30-103	.291	4-4	1.000	4	19	23	1.3	40	2	32	25	0	17	112	6.2
11	BIRKHEAD, Bridget	18-16	435	24.2	34-115	.296	26-92	.283	0-0	.000	10	42	52	2.9	48	2	13	22	2	18	94	5.2
00	WOODEN, Alexis	18-4	328	18.2	26-50	.520	0-0	.000	30-42	.714	29	44	73	4.1	43	0	15	16	8	10	82	4.6
25	ADDISON, Taylor	18-1	175	9.7	11-28	.393	0-0	.000	2-8	.250	18	28	46	2.6	24	1	6	14	2	8	24	1.3
22	CONNORS, Delaney	16-0	128	8.0	5-19	.263	4-18	.222	0-0	.000	7	10	17	1.1	18	0	5	9	1	4	14	0.9
	Team										49	39	88					12				
	Total	18	3600		393-1077	.365	146-474	.308	231-325	.711	259	431	690	38.3	355	10	219	297	34	146	1163	64.6
	Opponents	18	3602		400-1020	.392	108-340	.318	266-367	.725	224	457	681	37.8	317	-	248	297	83	151	1174	65.2

MOUNT-W	OPP		Date	Opponent		Score	Att.
1163	1174	*	1/5/19	at Robert Morris	L	58-70	325
64.6	65.2	*	01/07/19	at Saint Francis (PA)	L	66-68	228
-0.6	-	*	1/12/19	BRYANT	L	68-73	250
	400-1020	*	1/14/19	CENTRAL CONNECTICUT	W	84-53	340
	.392	*	01/19/19	at WAGNER	L	76-92	517
		*	01/21/19	at Fairleigh Dickinson	W	63-47	172
		*	1/26/19	LIU BROOKLYN	W	61-45	622
		*	1/28/19	ST. FRANCIS BROOKLYN	W	78-75	388
		*	2/2/19	SAINT FRANCIS U	L	72-83	535
.711	.725	*	02/09/19	at Sacred Heart	L	41-76	421
12.8	14.8	*	02/11/19	at LIU Brooklyn	L	61-71	189
690	681	*	2/16/19	ROBERT MORRIS	W	61-55	347
38.3	37.8	*	2/18/19	WAGNER	W	81-66	282
	-	*	02/23/19	at Bryant	L	59-77	215
		*	02/25/19	at Central Conn. St.	W	61-44	453
12.2	13.8	*	3/2/19	FAIRLEIGH DICKINSON	W	62-57	328
	297	*	03/04/19	at St. Francis Brooklyn	L	65-69	223
16.5	16.5	*	3/7/19	SACRED HEART	L	46-53	221
+0.0	-						
0.7	0.8	*	= Conference	game			
146	151			5			
8.1	8.4						
34	83						
	1163 64.6 -0.6 393-1077 .365 146-474 .308 8.1 231-325 .711 12.8 690 38.3 +0.5 219 12.2 297 16.5 +0.0 0.7 146 8.1	$\begin{array}{c ccccccccccccccccccccccccccccccccccc$	$\begin{array}{c ccccccccccccccccccccccccccccccccccc$	$\begin{array}{cccccccccccccccccccccccccccccccccccc$	11631174 $\cdot$ 1/5/19at Robert Morris64.665.2 $\cdot$ 01/07/19at Saint Francis (PA).0.6- $\cdot$ 1/12/19BRYANT393-1077400-1020 $\cdot$ 1/14/19CENTRAL CONNECTICUT.365.392 $\cdot$ 01/19/19at WAGNER146-474108-340 $\cdot$ 01/21/19at Fairleigh Dickinson.308.318 $\cdot$ 1/26/19LIU BROOKLYN8.16.0 $\cdot$ 1/28/19ST. FRANCIS BROOKLYN231-325266-367 $\cdot$ 2/2/19SAINT FRANCIS U.711.725 $\cdot$ 02/09/19at Sacred Heart12.814.8 $\cdot$ 02/11/19at LIU Brooklyn690681 $\cdot$ 2/16/19ROBERT MORRIS38.337.8 $\cdot$ 2/18/19WAGNER $+0.5$ - $\cdot$ $02/23/19$ at Bryant219248 $\cdot$ $02/25/19$ at Central Conn. St.12.213.8 $\cdot$ $3/2/19$ FAIRLEIGH DICKINSON297297 $\cdot$ $\cdot$ $\cdot$ $+0.0$ - $\cdot$ $\cdot$ $+0.0$ - $\cdot$ $\cdot$ $+16$ 151 $*$ $\cdot$ $8.1$ $8.4$ **	11631174 $\cdot$ 1/5/19at Robert MorrisL64.665.2 $\cdot$ 01/07/19at Saint Francis (PA)L.0.6 $ \cdot$ 1/12/19BRYANTL393-1077400-1020 $\cdot$ 1/14/19CENTRAL CONNECTICUTW.365.392 $\cdot$ 01/19/19at WAGNERL146-474108-340 $\cdot$ 01/21/19at Fairleigh DickinsonW.308.318 $\cdot$ 1/26/19LIU BROOKLYNW8.16.0 $\cdot$ 1/28/19ST. FRANCIS BROOKLYNW231-325266-367 $\cdot$ 2/2/19SAINT FRANCIS UL.711.725 $\cdot$ 02/09/19at Sacred HeartL12.814.8 $\cdot$ 02/11/19at LIU BrooklynL690681 $\cdot$ 2/16/19ROBERT MORRISW38.337.8 $\cdot$ 2/18/19WAGNERW4.05 $ \cdot$ $02/23/19$ at BryantL219248 $\cdot$ $02/25/19$ at Central Conn. St.W227297 $\cdot$ $03/04/19$ at St. Francis BrooklynL $\cdot$ </td <td>11631174<math>\cdot</math>1/5/19at Robert MorrisL58-7064.665.2<math>\cdot</math>01/07/19at Saint Francis (PA)L66-68<math>\cdot</math><math>\cdot</math><math>\cdot</math>1/12/19BRYANTL68-73393-1077400-1020<math>\cdot</math><math>1/14/19</math>CENTRAL CONNECTICUTW84-53.365.392<math>\cdot</math>01/21/19at Fairleigh DickinsonW63-47.308.318<math>\cdot</math><math>1/26/19</math>LIU BROOKLYNW61-458.16.0<math>\cdot</math><math>1/28/19</math>ST. FRANCIS BROOKLYNW78-75231-325266-367<math>\cdot</math><math>2/2/19</math>SAINT FRANCIS UL72-83.711.725<math>\cdot</math><math>02/29/19</math>at Sacred HeartL41-7612.814.8<math>\cdot</math><math>02/11/19</math>at Elu BrooklynL61-71690681<math>\cdot</math><math>2/16/19</math>ROBERT MORRISW61-5538.337.8<math>\cdot</math><math>2/18/19</math>WAGNERW81-66<math>+0.5</math><math>\cdot</math><math>\cdot</math><math>02/23/19</math>at BryantL59-77219248<math>\cdot</math><math>02/25/19</math>at Central Conn. St.W61-4412.213.8<math>3/2/19</math>FAIRLEIGH DICKINSONW62-57297297<math>\cdot</math><math>03/04/19</math>at St. Francis BrooklynL65-6916.516.5<math>\cdot</math><math>3/7/19</math>SACRED HEARTL46-53<math>+0.0</math><math> \cdot</math><math>\cdot</math><math>\cdot</math><math>\cdot</math>60-63<math>+0.0</math><td< td=""></td<></td>	11631174 $\cdot$ 1/5/19at Robert MorrisL58-7064.665.2 $\cdot$ 01/07/19at Saint Francis (PA)L66-68 $\cdot$ $\cdot$ $\cdot$ 1/12/19BRYANTL68-73393-1077400-1020 $\cdot$ $1/14/19$ CENTRAL CONNECTICUTW84-53.365.392 $\cdot$ 01/21/19at Fairleigh DickinsonW63-47.308.318 $\cdot$ $1/26/19$ LIU BROOKLYNW61-458.16.0 $\cdot$ $1/28/19$ ST. FRANCIS BROOKLYNW78-75231-325266-367 $\cdot$ $2/2/19$ SAINT FRANCIS UL72-83.711.725 $\cdot$ $02/29/19$ at Sacred HeartL41-7612.814.8 $\cdot$ $02/11/19$ at Elu BrooklynL61-71690681 $\cdot$ $2/16/19$ ROBERT MORRISW61-5538.337.8 $\cdot$ $2/18/19$ WAGNERW81-66 $+0.5$ $\cdot$ $\cdot$ $02/23/19$ at BryantL59-77219248 $\cdot$ $02/25/19$ at Central Conn. St.W61-4412.213.8 $3/2/19$ FAIRLEIGH DICKINSONW62-57297297 $\cdot$ $03/04/19$ at St. Francis BrooklynL65-6916.516.5 $\cdot$ $3/7/19$ SACRED HEARTL46-53 $+0.0$ $ \cdot$ $\cdot$ $\cdot$ $\cdot$ 60-63 $+0.0$ <td< td=""></td<>

1.9

3313

9-368

290

1st 2nd 3rd

295 266 290 323

289 252

-

4th

332

Blocks per game

Score by Periods Mount St. Mary's

Opponents

Home games-Avg/Game

Neutral site-Avg/Game

4.6

2743

9-305

Totals

1163

1174

0-0