

ATHLETICS COMMUNICATIONS

Fawcett Center, 6th Floor | 2400 Olentangy River Rd. | Columbus, Ohio 43210

2019-20 No. 5 Ohio State Results/Schedule (10-1, 1-1) Date . W/L.. Score (AP) Opp. (TV)..... **OCTOBER** 30-Wed. Cedarville (exh.)W NOVEMBER (7-0, 0-0) 6-Wed. Cincinnati (FS1)W64(18)-56 UMass Lowell (BTN) W76 (18)-56 10-Sun. 13-Wed. 1-Villanova (FS1).....W 76(16)-51(10) 18-Mon. 2-Purdue FW (BTN+).....W85(10)-46 22-Fri. 2a-Kent State (BTN) W71(10)-52 25-Mon. 29-Fri. Morgan State (BTN)......W90(10)-57 **DECEMBER (3-1, 1-1)** at 3-North Carolina(ESPN) W74(6)-49(7) 4-Wed. 7-Sat. Penn State (BTN)...........W106(6)-74 15-Sun. 17-Tues. Southeast Missouri......W80(5)-48 21-Sat. 4-vs. No. 6 Kentucky (CBS) 5:15 p.m. 29-Sun. 5-vs. West Virginia(FS1)Noon **JANUARY** 3-Fri. Wisconsin..... (FS1)...... 7 p.m. 7-Tues at Maryland......(ESPN)/2.......7 p.m. 11-Sat. at Indiana.....(FOX)......Noon

FEBRUARY

14-Tues.

23-Thurs.

18-Sat.

26-Sun.

1-Sat.	Indiana	(ESPN/2)	Noon
4-Tues.	at Michigan	(ESPN/2)	7 p.m.
9-Sun.	at Wisconsin	(CBS)	1 p.m.
12-Wed.	Rutgers	(BTN)	7 p.m.
15-Sat.	Purdue	(FOX)	Noon
20-Thurs.	at lowa	(ESPN)/2	7 p.m.
23-Sun.	Maryland	(CBS)	4 p.m.
27-Thurs.	at Nebraska	(ESPN/2/U)	9 p.m.

Nebraska..... (FS1)..... 6:30 p.m.

at Penn State(ESPN/2/U)......Noon

Minnesota..... (FS1)..... 6:30 p.m.

at Northwestern......(BTN).....6:30 p.m.

MARCH

1-Sun.	wicnigan	(GR2)	. 4 p.m.
5-Thurs.	Illinois	(ESPN/2)	. 7 p.m.
8-Sun.	at Michigan State	(CBS)4:	30 p.m.
11-15 Wed.	-Sun. 6- Big Ten Tourna	ament	ТВА

Home games in **Bold** // All Times Eastern // 1 - 2019 Gavitt Games, Value City Arena, Columbus, Ohio // 2 - 2019 Ohio State Classic, Value City Arena, Columbus, Ohio // 2a - Ohio State Classic, St. John Arena, Columbus, Ohio // 3 - Big Ten/ACC Challenge, Dean Smith Center, Chapel Hill, N.C. // 4 - CBSSports Classic, T-Mobile Arena, Las Vegas // 5 - Cleveland Classic, Rocket Mortgage Fieldhouse, Cleveland, Ohio // 6 - at Bankers Life Fieldhouse, Indianapolis



FOLLOW THE BUCKEYES

@OhioStateHoops @OhioStateAthletics @Chris Holtmann @Ryan Peton @CoachTLJohnson @CoachJDiebler @MNetti @Truth_Q @OSUADAthComm @BrettRybak

@OhioStateHoops
OhioStateMensBasketall



Dec. 21, 2019

	,
Opponent:	No. 6 Kentucky Wildcats (8-2)
Site:	T-Mobile Arena, Las Vegas (20,000)
Game Time:	5:15 p.m. (ET)/2:15 p.m. (PT)
Television:	CBS
Talent	Brad Nessler (Play-By-Play)
	Bill Raftery (Expert Analysis)
	Jamie Erdahl (Sideline)
Radio: 0S	U-IMG Sports Network (70 stations)
Local Radio:	WBNS-FM 97.1, AM-1460
Satellite Radio	: Sirius-121, 211/XM-196, 190
Radio Talent:	Paul Keels (Play-By-Play)
	Ron Stokes (Expert Analysis)

Starting Five

- The Buckeyes are 1,157-415 all-time when playing in the state of Ohio (.736) ... against Ohio teams, Ohio State is 237-79 (.749) all-time, regardless of location. The Buckeyes faced a pair of intrastate foes this season. Ohio State defeated Cincinnati Nov. 6 at Value City Arena (64-56) and then Kent State Nov. 25 at St. John Arena (W, 72-51). Ohio State is 179-30 vs. Ohio teams in Columbus (.856). In the state of Nevada, Ohio State is 1-1 all-time. The No. 7 Buckeyes defeated No. 12 Georgetown 71-60 at the Thomas and Mack Center on the UNLV campus Dec. 22, 1990 and then fell to No. 2 UCLA Dec. 17, 2016 in the CBS Sports Classic at T-Mobile Arena.
- Three current Buckeyes were named Mr. Basketball in their respective states. Junior Kaleb Wesson was named Ohio Mr. Basketball as a senior at Westerville South High School ... freshman D.J. Carton was named Mr. Basketball in Iowa in 2019 as a senior at Bettendorf High School and freshman E.J. Liddell was named Illinois Mr. Basketball in both 2018 and 2019 after leading Belleville High School to back-to-back state titles.
- Andre and Kaleb Wesson are one of 16 sets of brothers playing in NCAA Division I this season and one of three sets in the Big Ten. Iowa (McCaffery) and Maryland (Mitchell) also have siblings on the roster.
- Ohio State has 58 players all-time with 1,000 or more career points, the ninth most nationally and the most of any Big Ten school (research credit: Duke).
 Kaleb Wesson is the next Buckeye on schedule to reach the milestone with 963 career points over his career.
- Locking down the opponent's leading scorer has been key to Ohio State's success this season. The Buckeyes' 11 opponents' leading scorers have shot 32% (41-128) from the field and 24.4% (11-45) from 3-point range. Ohio State has limited the

Buckeyes Among Leaders in Home Wins

Ohio State is No. 2 nationally for the most home wins with a 171-30 (.851) record since the 2009-10 season. Maryland is the next-best Big Ten team at No. 13 with 156 wins. Going back to the 2008-09 season to the present, the Buckeyes own the third-most home victories with 186 wins over 219 games (186-33). The Buckeyes also have played the eighth-most ranked teams in the country since 2005. Ohio State has played 146 (61 wins/11th) opponents ranked among the *Associated Press* Top 25 during that span.

Home Wins From 2009-10 to 2019-20 (as of 12/18/19)								
Rk.	Team	Gms	Ws	Ls	W %			
1	Kentucky	184	174	10	.946			
2	Ohio State	201	171	30	.851			
3.	Kansas	178	169	9	.949			

group, which is averaging 15.1 points per game on the year, to 10.3 ppg.

Off the Bench

- In the first NCAA NET rankings of the year, released Monday, Ohio State was rated the No. 1 team nationally after its 9-1 start. The Buckeyes were ranked No. 1 in the first NET rankings a year ago as well. This year, Ohio State is 2-1 in Quad 1 games with a total of 17 Quad 1 (10) and Quad 2 (7) games remaining on the schedule.
- When the No. 5 Buckeyes tip vs. the No. 6 Wildcats Saturday in Las Vegas, the Wesson family will reach 300 games played as Buckeyes. Keith Wesson, who lettered for Ohio State from 1983-87, played in 115 games. Senior Andre Wesson has appeared in 107 games while junior Kaleb Wesson has taken the court as a Buckeye 76 times. In 298 games played, the Wessons have scored 1,860 points for an average of 6.2 a game.
- In three seasons as Ohio State head coach, Chris Holtmann teams have made 10 or more 3s 20 times (14-6 rcd.). Ohio State made 10+ from distance five times in 2017-18 and posted a 4-1 record in those games. The Buckeyes were 5-5 in 2018-19 and are 5-0 this year when make 10+3-pointers.
- The Buckeyes have made 30 or more field goal attempts six times this year (6-0) after doing so three times a season ago (3-0). Chris Holtmann Ohio State teams have scored 30 or more FGs in 21 games during his tenure (20-1) after doing so 12 times in his first year (12-1). Ohio State has won its last eight games when reach at least 30 FGs made.

Ohio State has won its last three home games by 32 or more points with wins over Morgan State (90-57, +33), Penn State (106-74, +32) and Southeast Missouri State (80-48, +32). The last time the Buckeyes downed three-consecutive home opponents by 32 or more points was in 2014 vs. North Carolina A&T (97-55, +42), Miami, Ohio (93-55, +38) and Wright State (100-55, +45). Ohio State, 9-0 at home, has downed the last eight opponents by at least 19 points and own six wins by 25 or more. The Buckeyes have a scoring margin of 32 or more points in 48 wins in Value City Arena History.

Kaleb Wesson Nears Exclusive Club

Ohio State junior Kaleb Wesson is close to entering both the 1,000 career point and 500 career rebound club with 963 points and 484 boards. Wesson would become the 29th Buckeye all-time with both 1,000 points and 500 rebounds in a career.

OSU Career 1,000 pts., 500 Rebounds

1.	Dennis Hopson (1984-87)	2,096	712
2.	Herb Williams (1978-81)	2,011	1,111
3.	Jerry Lucas (1960-62)	1,990	1,411
4.	Michael Redd (1998-2000)	1,879	593
5.	William Buford (2009-12)	1,846	605
6.	Jim Jackson (1990-92)	1,785	552
7	Deshaun Thomas (2011-13)	1,630	560
8.	Dave Sorenson (1968-70)	1,622	761
9.	Perry Carter (1988-91)	1,613	989
10.	Terence Dials (2002-06)	1,566	876
11.	Gary Bradds (1962-64)	1,530	706
12.	Tony Campbell (1981-84)	1,529	628
13.	Evan Turner (2008-10)		
14.	Jae'Sean Tate (2015-18)	1,512	771
15.	Jerry Francis (1986-89)	1,486	576
16.	David Lighty (2007-11)	1,458	577
17.	Bill Hosket (1966-68)	1,441	910
18.	Marc Loving (2014-17)	1,338	511
19.	Jim Cleamons (1969-71)	1,335	522
20.	Clark Kellogg (1980-82)	1,285	872
21.	Keita Bates-Diop (2015-18)	1,272	621
22.	John Havlicek (1960-62)		
23.	Lawrence Funderburke (1992-94)	1,179	529
24.	Frank Howard (1956-58)	1,147	635
25.	Brad Sellers (1985-86)	1,122	680
26.	Ron Sepic (1965-67)	1,107	543
27.	Jared Sullinger (2011-12)	1,081	717
28.	Ken Johnson (1998-2001)	1,055	739
	Kaleb Wesson (2018-present)	945	474

The Ohio State vs. Kentucky Series

Ohio State and Kentucky are meeting for the 21st time with the Wildcats holding an 11-9 record vs. the Buckeyes to date. Ohio State leads the series 6-3 in neutral-site games with the last such meeting going the way of the Buckeyes Dec. 19, 2015 in Brooklyn, New York, as part of the CBSSports Classic. Ohio State, unranked at the time, knocked off No. 4 Kentucky 74-67. The game Saturday will be the first in the last five meetings that one of the teams was outside the Top 5. In the last four games, UK has been ranked No. 5,3,11 and 4. Ohio State was No. 1 in 2011 in a 62-60 loss in the NCAA East Regional Semifinals in Newark, New Jersey. Ohio State defeated the Wildcats in three-consecutive NCAA Mideast Regional from 1961, '62 and 68. The Buckeyes advanced to the Final Four each of those seasons, making it to the title game in both '61 and '62.

SERIES HISTORY 1/2/33 W

12/27/39	L	Kentucky	30-36
12/13/41	W	Kentucky	43-41
1/1943	W	@Kentucky	
12/13/43	L	Kentucky	28-40
12/23/44	L	@Kentucky (ot)	
3/2245	W	1-vs. Kentucky	45-37
12/4/57	L	Kentucky	54-61
12/19/58	L	2-@Kentucky	76-95(2)
12/28/59	L	@Kentucky	93(3)-96(13)
3/18/61	W	3-vs. Kentucky	87(1)-74
3/17/62	W	4-vs. Kentucky	74(1)-64(3)
3/16/68	W	5-vs. Kentucky	82-81(5)
12/3/80	L	@Kentucky	64(9)-70(2)
12/5/81	L	Kentucky	62-78(2)
3/13/87	W	6-vs. Kentucky	91-77
12/22/93	L	7-vs. Kentucky	88-100(5)
12/28/96	L	8-vs. Kentucky	65-81(3)
3/25/11	L	9-vs. Kentucky	60(1)-62(11)
12/19/15	W	10-vs. Kentucky	74-67(4)
12/21/19		11-vs. Kentucky	
1-NCAA East			
,	,	Lexington, Ky	
		als, Louisville, Ky.	
		als, Iowa City, Iowa	
		als, Lexington, Ky.	
6-NCAA First		,	
7-Maui Invitat	,	, наwaii Shootout. Cleveland. Ohio	
		emifinals, Newark, New Jersey	
		arclays Center, Brooklyn, New York	
		Mobile Arena, Las Vegas, Nevada	
		, , regus, reveau	

@Kentucky

Ohio State vs. the Southeastern Conference

Ohio State is 38-35 all-time vs. the current alignment of the Southeastern Conference. Ohio State last faced an SEC opponent Dec. 17, 2011 at South Carolina, a 74-66 win for the No. 2 Buckeyes.

Ohio State vs. the Southeastern Conference

Alabama	2-2
Arkansas	1-2

No. 5 Ohio State (10-1, 1-1)

All-Time vs. 2019-20 Oppor	iieiit2
Opponent	Series
Cincinnati Bearcats	8-4
UMass Lowell River Hawks	2-0
Villanova Wildcats	3-1
Stetson Hatters	
Purdue Fort Wayne Mastodons	2-0
Kent State Golden Flashes	
Morgan State Bears	
North Carolina Tar Heels	3-12
Penn State Nittany Lions	36-17
Minnesota Golden Gophers	87-58
Southeast Missouri State Red Hawks	1-0
Kentucky Wildcats	9-11
West Virginia Mountaineers	
Wisconsin Badgers	88-71
Wisconsin Badgers Maryland Terrapins	6-8
Wisconsin Badgers Maryland Terrapins Indiana Hoosiers	6-8 81-105
Wisconsin Badgers Maryland Terrapins	6-8 81-105 16-4
Wisconsin Badgers Maryland Terrapins Indiana Hoosiers Nebraska Cornhuskers	6-8 81-105 16-4
Wisconsin Badgers Maryland Terrapins Indiana Hoosiers Nebraska Cornhuskers Northwestern Wildcats	6-8 81-105 16-4 119-47
Wisconsin Badgers Maryland Terrapins Indiana Hoosiers Nebraska Cornhuskers Northwestern Wildcats Michigan Wolverines Rutgers Scarlet Knights	6-8 81-105 16-4 119-47 97-78
Wisconsin Badgers Maryland Terrapins Indiana Hoosiers Nebraska Cornhuskers Northwestern Wildcats Michigan Wolverines Rutgers Scarlet Knights Purdue Boilermakers	
Wisconsin Badgers Maryland Terrapins Indiana Hoosiers Nebraska Cornhuskers Northwestern Wildcats Michigan Wolverines Rutgers Scarlet Knights	

Auburn	
Florida	8-5
Georgia	0-1
Kentucky	9-11
Louisiana State	1-1
Mississippi	1-0
Mississippi State	1-0
Missouri	4-5
South Carolina	3-1
Tennessee	4-2
Texas A&M	1-2
Vanderbilt	3-3
Totals	38-35

Noting the Southeast Missouri Game

- Four Ohio State players scored in double figures: Kaleb Wesson (18), Andre Wesson (14), Kyle Young (10) and D.J. Carton (10).
- Ohio State shot 14-for-22 (.636) in the first half, while holding the Redhawks to 8-for-28
- Ohio State has defeated its opponent by 30+ points five times this season.

20	19-20 Ohio State	Num	erica	al Ro	ster	
No	. Name	Pos.	Ht.	Wt.	CI.	Notes
0	Alonzo Gaffney	F	6-9	200	Fr.	Won state title in Ohio as a HS soph. with Villa Angela-St. Joseph in 2017 made first career appearance vs. UMass Lowell Nov. 10, 10 pts., 8 rebs.
1	Luther Muhammad*	G	6-3	185	So.	Defense-first mentality with ability to contribute on the offensive end led second-half run going 7-7 at foul line in 71-52 win vs. Kent State Nov. 25
2	Musa Jallow* *	G	6-5	200	Jr.	Came off bench to score 10 pts on 3-4 shooting from 3-point range in win at No. 3 Purdue as a FR out indefinitely after right ankle surgery Oct. 18
3	D.J. Carton	G	6-2	190	Fr.	Mr. Basketball 2019 in the state of lowa career-high 19 points at Minnesota, combined with classmate E.J. Liddell to go 11-12 at foul line
4	Duane Washington Jr	:* G	6-3	190	So.	Scorer's mentality made 4-6 3s on way to game high 14 pts in 76-51 win vs. No. 10 Villanova scored 18 pts (4-8 from 3) at No. 7 UNC Dec. 4
10	Justin Ahrens*	F	6-5	180	So.	First career start vs. Maryland 2/23/19 career-high 29 points in home win over No. 22 lowa Feb. 27, 2019
13	CJ Walker	G	6-1	195	Jr.	Played two seasons at Florida State before transfer to Ohio State 10 pts, 7 asts in win vs. No. 10 Villanova Nov. 13 10 pts. at No. 7 UNC Dec. 4
14	Justice Sueing	F	6-6	210	Jr.	Transfer from Univ. of California will sit out this season with two years of eligibility starting with 2020-21 campaign
15	Ibrahima Diallo	С	6-10	220	Fr.	Native of Saly, Senegal played last year at Prolific Prep in California has six siblings went glass for 1st Buckeye bucket in win vs. Stetson
24	Andre Wesson***	F	6-6	220	Sr.	Older of the Wesson brothers 106 games played, most on the team 75 starts perfect shooting vs. Morgan St. Nov. 29 4-4 3FGs, 7-7 at line, 19 pts.
25	Kyle Young**	F	6-8	205	Jr.	Career-high 15 pts. (5-5 shooting) vs. Stetson career-best 13 rebs. (7 off) in win vs. Cincinnati Nov. 6 38-55 from field this year (.691)
32	E.J. Liddell	F	6-6	235	Fr.	Mr. Basketball 2018, 2019 in state of Illinois won state titles with Belleville West as a junior and senior career-high 14 points at Minnesota Dec. 15
34	Kaleb Wesson**	F	6-9	270	Jr.	Mr. Basketball 2017 in Ohio preseason 2019-20 All-BigTen selection Karl Malone Award candidate 28 pts., 10 rebs., 1 blk., 1 ast. vs. PSU Dec. 7
40	Danny Hummer**	G	6-0	175	Sr.	Transfer from Air Force played 5 mins. in first career game as a Buckeye vs. PFW last year scored first OSU pts. on a layup vs. Minnesota (12/2/18)
42	Harrison Hookfin*	F	6-5	220	So.	Added to the Ohio State roster in late January 2019 played high school basketball at Lebanon (Ohio) High School bucket vs. Stetson 1st pts. at OSU
Ita	lics indicates possible st	arters	// * Ind	licates	letters	earned

OSU Games Played, C	areer Starts
NoPlayer	Career GP-GS/at OSU
34-Kaleb Wesson	76-72
24-Andre Wesson	107-42
1-Luther Muhammad	45-39
25-Kyle Young	67-25
2-Musa Jallow	
13-CJ Walker	79-45/11-11
4-Duane Washington Jr	44-10
10-Justin Ahrens	
40-Danny Hummer	28-0/17-0
3-D.J. Carton	11-0
32-E.J. Liddell	11-0
0-Alonzo Gafney	9-0
42-Harrison Hookfin	7-0
15-Ibrahima Diallo	5-0
OSU's Record When	
OSOS HECOTO WHEH	'19-20 Holtmann
	@0SU
Playing ranked teams	2-0 6-13
Leading at the half	9-0 45-6
Trailing at the half	1-1 7-19
	1 1 / 13

Playing ranked teams	2-0	6-13
Leading at the half		45-6
Trailing at the half	1-1	7-19
Tied at the half	0-0	3-0
Holtmann Career Record		
Leading with 5:00 left		50-2
Trailing with 5:00 left	0-1	3-23
Tied with 5:00 left		2-0
Holtmann Career Record		55-25
In overtime		1-1
Outrebounding opponent		44-9
Opp. outrebounds OSU		10-14
Teams tie in rebounds		1-2
Holtmann Career Record		
	4-0	
Shooting less than 50 pct.		33-23
Holtmann Career Record		
Opp. shoots 50 pct. or better		1-9
Opp. shoots less than 50 pct.		54-16
Holtmann Career Record		
OSU shoots better than opp.		51-3
Opp. shoots better than OSU		4-22
OSU/Opp. tie in FG pct.		0-0
Holtmann Career Record		
OSU makes 10 3s		13-6
Opp. makes 10 3s		8-10
OSU scores 70 or more		44-6
OSU scores less than 70		11-19
Holtmann Career Record		
Opp. scores 70 or more		10-17
Opp. scores less than 70		45-8
Holtmann Career Record		
OSU has 15 or fewer TOs		51-19
OSU has more TOs than opp.		18-14
Teams tie in TOs		3-0
OSU consecutive games, made 3		187
Last with 0 made: March 2,		
Opp. consecutive games, made 3		38
Last with 0 made: Minneso	ta (U-13), Dec	. 2, 2018
I		

Ohio State in Overtime Games

Totals	46-56 (451)
Neutral	7-12 (.368)
Away	18-22 (.440)
Home	21-22 (.488)

Ohio State One-Point Games

Totals	71-61 (.538)
Neutral	15-10 (.600)
Away	23-24 (.489)
Home	33-27 (.550)

- The Buckeyes outrebounded Southeast Missouri 44-25.
- Ohio State shot 8-for-16 (.500) from the 3-point line in the second half and 13-for-27 (.481) for the game.
- Seven different Buckeyes made at least one 3-pointer.
- Ohio State improves to 520-153 all-time when ranked in the Associated Press Top 25.
- The Buckeyes improve to 16-0 against teams currently representing the Ohio Valley Confer-
- Ohio State has now held its opponent to 20 or fewer made field goals seven times this season.
- The Buckeyes were credited with 23 assists on 31 made baskets vs. the Redhawks. Ohio State has posted 20 or more assists seven times in the Holtmann era (7-0). In the last three seasons, the Buckeyes are 28-2 when recording 16 or more assists.
- With 16 points and 10 rebounds, Kaleb Wesson recorded his 10th career double-double.
- Wesson has now scored in double-digits in 10 consecutive games.
- D.J. Carton put up 10 points, marking his seventh game scoring in double-digits this season.
- Andre Wesson went 6-for-8 (.750) from the floor and 3-for-4 (.750) from 3-point range.
- Kyle Young was perfect from the floor (4-for-4).
- Southeast Missouri State (16-60/.267) is the 13th team to be held under 27% shooting in Value City Arena history and the 29th held under 30%.
- CJ Walker was credited with six assists vs. SEMO while the Redhawks recorded five as a team. The last Buckeye to hand out more assists than the opponent was JaQuan Lyle (11) vs. Jackson State (9) Nov. 23, 2016. Against SEMO, freshman D.J. Carton had five assists to tie SE-MO's team total.
- The Buckeyes have eight wins this season by 20 or more points after the 32-point win over SEMO. The last time an Ohio State team won eight or more games by 20+ points in a season was in 2014-15 when Ohio State bettered 11 foes by 20 or more.
- Ohio State has held 57 foes to under 50 points at Value City Arena following the 80-48 win over SEMO. The Buckeyes are 57-0 in those games.

Kaleb Wesson on Honors Lists

Junior Kaleb Wesson was tabbed a member of the 2019-20 Preseason All-Big Ten squad by conference media Oct. 2. He was one of three unanimous selections on the squad of 10 league players. Wesson also was listed as one of 20 preseason candidates for the Karl Malone Award, given annually by the Naismith Memorial Basketball Hall of Fame to the best power forward in the country. Wesson, listed as a center with the Buckeyes, could play his way on to the Kareem Abdul-Jabbar **Award** list for the country's best center when the award lists are reduced to 10 in mid-February and to five in March. He was named to the preseason Top 50 watch list for the Wooden Award Nov. 6. He was also named by the U.S. Basketball Writers

The Last Time vs. Kentucky

Ohio State 74, No. 4 Kentucky (12/19/15)

BROOKLYN, N.Y. -- Keita Bates-Diop scored 14 points and Ohio State held off a furious second-half rally by No. 4 Kentucky for a 74-67 victory in the CBS Sports Classic at Barclays Center. The Buckeyes led by 16 points with 11:26 to play and withstood Kentucky's rally. Freshman Jamal Murray had a season-high 33 points for the Wildcats and kept the rally going with 3-pointer after 3-pointer. He finished 7-of-9 from beyond the arc, all the makes in the second half. A 3 by Alex Poythress brought Kentucky within 63-60 with 4 minutes to play. The Buckeyes, who had missed three of their last five free throws, suddenly started making them. Kam Williams made two and so did Daniel Giddens and the lead was back to 67-60 with 2:54 left. Murray, with a 3 and a drive, got Kentucky within 4 twice but Jae'Sean Tate scored down low and there were three more free throws after Kentucky misses and Ohio State had the upset. Marc Loving added 14 points for the Buckeyes, while JaQuan Lyle had 11 and Trevor Thompson 10. Marcus Lee had 12 points and nine rebounds for the Wildcats, who trailed 37-25 at halftime.



On this Date in History

OSU Record: 19-8; In Columbus: 13-0; Road: 4-7; Neutral: 2-1 as a Banked Team: 3-2: vs. Banked Teams: 0-0

as a Hanked	ream:	3-Z; vs. Hanked Teams: U-U
12/21/21	W	Wittenberg30-18
12/21/32	W	@Vanderbilt 45-25
12/21/36	W	@Creighton35-28
12/21/40	L	@Michigan State 38-46
12/21/45	W	Oregon 57-41
12/21/46	L	@Washington 45-49
12/21/48	W	@California74-60
12/21/53	W	@Miami, Fla 106-81
12/21/54	L	@California 63(11)-74
12/21/57	L	@St. Louis
12/21/59	L	@Utah92-97
12/21/63	W	Wichita78-60
12/21/68	W	Washington State 84(17)-69
12/21/70	W	Butler96-77
12/21/72	W	Ohio University 112-80
12/21/73	L	1-vs. Stanford 53-68
12/21/74	W	Texas-Arlington79-64
12/21/76	W	Davidson 64-57
12/21/77	W	West Virginia 89-80
12/21/82	W	Holy Cross 81-60
12/21/89	W	South Carolina 59-46
12/21/91	L	@USC (ot) 77(7)-79
12/21/93	W	2-vs. Tennessee Tech 98-77
12/21/96	L	@ USC 68-79
12/21/02	W	Seton Hall71-54
12/21/10	W	UNC Asheville 96(2)-49
12/21/13	W	3-vs. Notre Dame 64(3)-61
		I, Lexington, Ky.
2-at Maui Invit		Maui, Hawaii dison Square Garden, New York
J-UULIIdIII UIdS	SIL, IVId	uison square daruell, New Tolk

Noteworthy on this Date

Ohio State has won nine of the last 11 games played on this date ... in 27 previous games played on Dec. 21, none have been against a ranked opponent. Kentucky enters the game ranked No. 6.

Head Coach		
Founded		
Enrollment		
Nickname		
Colors		
Brutus Buckeye President		
President		
Athletics Director		
Basketball History	President	Dr. Michael Drake (Stanford
Big Ter		
BASKETBALL HISTORY First Year	Faculty Rep Johr	E. Davidson (University of the South, '82
First Year	Conference	Big Ter
First Year	DAGKETDALL INGT	· onv
All-Time Record		
NCAA Appearances 29 (1939-44-45-46-50-60-61-62-68-71 80-82-83-85-87-90-91-92-2006-07-09-10-11-12-13-14-15-18-15 NCAA Record 5.1-51-51-51 NCAA Record 5.1-51-51-51 NCAA Record 5.1-51-51-51 NCAA Record 5.1-51-51 National Runners-up 4 (1939-61-62-07 NCAA Final Fours 10 (1939-44-45-46-60-61-62-68-07-12-13 NCAA Final Fours 10 (1939-44-45-66-61-62-68-07-12-13 NCAA Sweet 16s 14		
R0-82-83-85-87-90-91-92-2006-07-09-10-11-12-13-14-15-18-15		
NCAA Record .51-26	80-82-83-85-87-90	-91-92-2006-07-09-10-11-12-13-14-15-18-19
National Championships		
National Runners-up NCAA Final Fours 10 (1939-44-45-46-60-61-62-68-07-12 NCAA Final Fours (1939-44-45-46-50-60-61-62-68-71-92-07-12-13 NCAA Sweet 16s (1960-61-62-68-71-80-83-91-92-07-10-11-12-13 NIT Appearances 9 (1979-84-86-88-89-93-03-08-16 NIT Appearances 9 (1979-84-86-88-89-93-03-08-16 NIT Championships 2 (1986, 2008 NIT Runners-up 1 (1988 All-Time Big Ten Reg. Season Rcd. 802-716 (108 seasons) Big Ten Championships (reg. season) 20 (1925-33-39-44 46-50-60-61-62-63-64-68-71-91-92-06-07-10-11-12 Outright Big Ten Titles (1925-39-44-46-50-60-61-62-71-92-06-07-11 BIG Tournament Title Game Appearances/Titles (2003-06-07-09-10-11-12-13/2007-10-11-13 Big Ten Tournament Record (19,049/18,809-students present Vear Opened/1st Game1998-99/Oakland (11/13/98), W 89-6 VCA Home Record (19,049/18,809-students present Vear Opened/1st Game1998-99/Oakland (11/13/98), W 89-6 VCA Home Record (20-15 Big Ten Record/Place 8-12/8ti Letterwinners Returning/Lost 7.75-25 (22 years) ZO18-19 INFORMATION Overall Record Career Record (Yrs.) Big Ten Regular-Season Record 24-16 (3rd yr. NCAA Tournament Appearances/Rcd. Assistant Coaches Ryan Pedon (3rd yr./Wooster, 2000 Terry Johnson (3rd yr./IPFW, 1998 Jake Diebler (1st yr./Valparaiso, 2009) Dir. of Professional Development. Terence Dials (1st yr. Assistant to the Head Coach Mike Netti (3rd yr. Video Coordinator Kyle Davis Assistant to the Head Coach Mike Netti (3rd yr. Video Coordinator Chris Holtmann (Taylor, 1994 Record at Ohio State (Yrs.) Dan Wallenberg Brad Watson Head OSU Athletics Physican Dr. Grant Jones Strength/Conditioning Quadrian Banks Associate Athletics Director, Communications (MBK contact): Dan Wallenberg Brad Watson Head OSU Athletics Director, Communications (MBK contact): Dan Wallenberg Brad Watson Head OSU Athletics Director, Communications (MBK contact): Brad Watson Brad Watson Head OSU Athletics Director, Co		
NCAA Final Fours		
(1939-44-45-46-50-60-61-62-68-71-92-07-12-13 NCAA Sweet 16s		
(1939-44-45-46-50-60-61-62-68-71-92-07-12-13 NCAA Sweet 16s		
(1960-61-62-68-71-80-83-91-92-07-10-11-12-13 (1960-61-62-68-71-80-83-91-92-07-10-11-12-13 (1960-61-62-68-71-80-83-91-92-07-10-11-12-13 (1960-61-62-68-71-80-83-91-92-07-10-11-12-13 (1960-61-62-68-71-80-83-91-92-03-08-16 (1960-61-62-68-61-62-71-92-68-62-68-68-81-91-92-06-07-10-11-12 (1960-61-62-63-64-68-71-91-92-06-07-10-11-12 (1925-39-44-46-50-60-61-62-71-92-06-07-11 (1925-39-44-46-50-60-61-62-71-92-06-07-11 (1925-39-44-46-50-60-61-62-71-92-06-07-11 (1925-39-44-46-50-60-61-62-71-92-06-07-11 (1925-39-44-46-50-60-61-62-71-92-06-07-11 (19,049/18,809-students present (19,049/18,809-stud		
(1960-61-62-68-71-80-83-91-92-07-10-11-12-13 NIT Appearances		
NIT Appearances		
NIT Record	•	
NIT Championships		
NIT Runners-up		
All-Time Big Ten Reg. Season Rcd. 802-716 (108 seasons) Big Ten Championships (reg. season) 20 (1925-33-39-44 46-50-60-61-62-63-64-68-71-91-92-06-07-10-11-12 Outright Big Ten Titles		
Big Ten Championships (reg. season)		
46-50-60-61-62-63-64-68-71-91-92-06-07-10-11-12 Outright Big Ten Titles		
Dutright Big Ten Titles		
(1925-39-44-46-50-60-61-62-71-92-06-07-11 B1G Tournament Title Game Appearances/Titles		
B1G Tournament Title Game Appearances/Titles		
(2003-06-07-09-10-11-12-13/2007-10-11-13 Big Ten Tournament Record	,	
Big Ten Tournament Record		
Walue City Arena		
(19,049/18,809-students present Year Opened/1st Game1998-99/Oakland (11/13/98), W 89-6 YCA Home Record		
Year Opened/1st Game1998-99/Oakland (11/13/98), W 89-6 VCA Home Record .270-52 (22 years)* 2018-19 INFORMATION .20-18 Doverall Record .20-18 Big Ten Record/Place .8-12/8t Letterwinners Returning/Lost .9/8 Starters Returning/Lost .9/8 TEAM FACTS Chris Holtmann (Taylor, 1994 Record at Ohio State (Yrs.) .55-25 (3rd yr. Career Record (Yrs.) .169-110 (9 yrs. Big Ten Regular-Season Record .24-16 (3rd yr. NCAA Tournament Appearances/Red .5 (6-5 Assistant Coaches .8yan Pedon (3rd yr./Wooster, 2000 Terry Johnson (3rd yr./PFW, 1998 Jake Diebler (1st yr./Valparaiso, 2009 Dir. of Basketball Operations .16-5 (1-5) (18th yr./Ohio State, 2001 Dir. of Professional Development Terence Dials (1st yr. Assistant to the Head Coach Mike Netti (3rd yr. Video Coordinator Kyle Davis Akthletic Trainer Brad Watsor Head OSU Athletics Physican Dr. James Borchers Team Physician Dr. Grant Jones Strength/Conditioning		
2018-19 INFORMATION Overall Record Big Ten Record/Place Setteterwinners Returning/Lost Starters Returning/Lost Chris Holtmann (Taylor, 1994 Record at Ohio State (Yrs.) Career Record (Yrs.) Big Ten Regular-Season Record NCAA Tournament Appearances/Rcd. Assistant Coaches Ryan Pedon (3rd yr./Wooster, 2000 Terry Johnson (3rd yr./IPFW, 1998 Jake Diebler (1st yr./Valparaiso, 2009) Dir. of Professional Development Terence Dials (1st yr. Volio State, 2001) Dir. of Professional Development Terence Dials (1st yr. Video Coordinator Assistant to the Head Coach Mike Netti (3rd yr. Video Coordinator Kyle Davis Athletics Physican Dr. James Borchers Team Physician Dr. Grant Jones Strength/Conditioning Ouadrian Banks Equipment Manager Driviter: @OSUADAthComm Secondary Contact/E-mail: #113 games (82-31) vacated by the NCAA between 1998-99 a 2001-02, including 56 Big Ten games (41-15) and 56 games at V	Year Opened/1st Ga	ame1998-99/Oakland (11/13/98), W 89-6
20-15 Big Ten Record	VCA Home Record	270-52 (22 years)*
20-15 Big Ten Record		
Big Ten Record/Place		
Letterwinners Returning/Lost		
Starters Returning/Lost		
TEAM FACTS Head Coach		•
Head Coach	J	5,2
Record at Ohio State (Yrs.)		
Record at Ohio State (Yrs.)	TEAM FACTS	
Career Record (Yrs.)	,	Chris Holtmann (Taylor 1994
Big Ten Regular-Season Record	Head Coach	
NCAA Tournament Appearances/Rcd	Head Coach Record at Ohio Sta	te (Yrs.)55-25 (3rd yr.
Assistant Coaches	Head Coach Record at Ohio Sta Career Record (Yrs	te (Yrs.) 55-25 (3rd yr. a.) 169-110 (9 yrs.
Terry Johnson (3rd yr./IPFW, 1998 Jake Diebler (1st yr./Valparaiso, 2009 Dir. of Basketball Operations David Egelhof (18th yr./Ohio State, 2001 Dir. of Professional Development Terence Dials (1st yr. Assistant to the Head Coach Mike Netti (3rd yr. Assistant to the Head Coach Mike Netti (3rd yr. Assistant to Trainer Brad Watsor Head OSU Athletics Physican Dr. James Borchers Team Physician Dr. Grant Jones Strength/Conditioning Quadrian Banks Equipment Manager Eric Buchanar OHIO STATE ATHLETICS COMMUNICATIONS Associate Athletics Director, Communications (MBK contact): Dan Wallenberg. 1@osu.ed. Office / Cell: 614-292-6861 / 614-266-4306 Twitter: @OSUADAthComm Secondary Contact/E-mail: Brett Rybak/rybak.13@osu.ed. Office/Cell: 614-292-1112/440-840-4962 Twitter: @BrettRybal **113 games (82-31) vacated by the NCAA between 1998-99 at 2001-02, including 56 Big Ten games (41-15) and 56 games at V	Head Coach Record at Ohio Sta Career Record (Yrs Big Ten Regular-Se	te (Yrs.)
Jake Diebler (1st yr./Valparaiso, 2009 Dir. of Basketball Operations David Egelhof (18th yr./Ohio State, 2001) Dir. of Professional Development Terence Dials (1st yr. Assistant to the Head Coach Mike Netti (3rd yr. Video Coordinator Kyle Davis Athletic Trainer Brad Watsor Head OSU Athletics Physican Dr. James Borchers Team Physician Dr. Grant Jones Strength/Conditioning Quadrian Banks Equipment Manager Eric Buchanar Eric Buchanar Eric Buchanar Dr. Grant Jones Strength/Conditioning Dan Wallenberg Dan	Head Coach Record at Ohio Sta Career Record (Yrs Big Ten Regular-Se NCAA Tournament	te (Yrs.)
Dir. of Pasketball Operations	Head Coach Record at Ohio Sta Career Record (Yrs Big Ten Regular-Se NCAA Tournament	te (Yrs.)
(18th yr./Ohio State, 2001 Dir. of Professional Development	Head Coach Record at Ohio Sta Career Record (Yrs Big Ten Regular-Se NCAA Tournament	te (Yrs.)
Dir. of Professional Development	Head Coach Record at Ohio Sta Career Record (Yrs Big Ten Regular-Se NCAA Tournament Assistant Coaches	te (Yrs.)
Assistant to the Head Coach Mike Netti (3rd yr. Video Coordinator Kyle Davis Athletic Trainer Brad Watsor Head OSU Athletics Physican Dr. James Borchers Team Physician Dr. Grant Jones Strength/Conditioning Quadrian Banks Equipment Manager Eric Buchanar OHIO STATE ATHLETICS COMMUNICATIONS Associate Athletics Director, Communications (MBK contact): Dan Wallenberg Da	Head Coach Record at Ohio Sta Career Record (Yrs Big Ten Regular-Se NCAA Tournament Assistant Coaches	te (Yrs.) .55-25 (3rd yr. .) .169-110 (9 yrs. aason Record .24-16 (3rd yr. Appearances/Rcd. .5 (6-5
Video Coordinator	Head CoachRecord at Ohio Sta Career Record (Yrs Big Ten Regular-Se NCAA Tournament Assistant Coaches Dir. of Basketball C	te (Yrs.)
Athletic Trainer	Head Coach	te (Yrs.)
Head OSU Athletics Physican	Head Coach	te (Yrs.)
Team Physician	Head Coach	te (Yrs.)
Strength/Conditioning	Head Coach	te (Yrs.)
Equipment ManagerEric Buchanar OHIO STATE ATHLETICS COMMUNICATIONS Associate Athletics Director, Communications (MBK contact): Dan Wallenberg. E-mail: wallenberg.1@osu.edt. Office / Cell: 614-292-6861 / 614-266-4306 Twitter: @OSUADAthComm Secondary Contact/E-mail: Brett Rybak/rybak.13@osu.edt. Office/Cell: 614-292-1112/440-840-4962 Twitter: @BrettRybal *113 games (82-31) vacated by the NCAA between 1998-99 at 2001-02, including 56 Big Ten games (41-15) and 56 games at V	Head Coach	te (Yrs.)
OHIO STATE ATHLETICS COMMUNICATIONS Associate Athletics Director, Communications (MBK contact):	Head Coach	te (Yrs.)
Associate Athletics Director, Communications (MBK contact): Dan Wallenberg E-mail: wallenberg.1@osu.edv Offfice / Cell: 614-292-6861 / 614-266-4306 Twitter: @OSUADAthComm Secondary Contact/E-mail: Brett Rybak/rybak.13@osu.edv Office/Cell: 614-292-1112/440-840-4962 Twitter: @BrettRybal *113 games (82-31) vacated by the NCAA between 1998-99 at 2001-02, including 56 Big Ten games (41-15) and 56 games at V	Head Coach	te (Yrs.)
MBK contact :	Head Coach	te (Yrs.)
E-mail: wallenberg.1@osu.edi Office / Cell: 614-292-6861 / 614-266-4306 Twitter: @OSUADAthComm Secondary Contact/E-mail: Brett Rybak/rybak.13@osu.edu Office/Cell: 614-292-1112/440-840-4962 Twitter: @BrettRybal *113 games (82-31) vacated by the NCAA between 1998-99 a 2001-02, including 56 Big Ten games (41-15) and 56 games at V	Head Coach	te (Yrs.)
Office / Cell: 614-292-6861 / 614-266-4306 Twitter: @OSUADAthComm Secondary Contact/E-mail: Brett Rybak/rybak.13@osu.ed. Office/Cell: 614-292-1112/440-840-4962 Twitter: @BrettRybal *113 games (82-31) vacated by the NCAA between 1998-99 at 2001-02, including 56 Big Ten games (41-15) and 56 games at V	Head Coach Record at Ohio Sta Career Record (Yrs Big Ten Regular-Se NCAA Tournament Assistant Coaches Dir. of Basketball C Dir. of Professional Assistant to the He Video Coordinator Athletic Trainer Head OSU Athletic Team Physician Strength/Condition Equipment Manage OHIO STATE ATHLE Associate Athletic	te (Yrs.)
Twitter: @OSUADAthComm Secondary Contact/E-mail:Brett Rybak/rybak.13@osu.edu Office/Cell: 614-292-1112/440-840-4962 Twitter:@BrettRybal *113 games (82-31) vacated by the NCAA between 1998-99 a 2001-02, including 56 Big Ten games (41-15) and 56 games at V	Head Coach	te (Yrs.)
Secondary Contact/E-mail:Brett Rybak/rybak.13@osu.edu Office/Cell:	Head Coach	te (Yrs.)
Office/Cell:	Head Coach	te (Yrs.)
Twitter:@BrettRybal *113 games (82-31) vacated by the NCAA between 1998-99 a 2001-02, including 56 Big Ten games (41-15) and 56 games at V	Head Coach	te (Yrs.)
*113 games (82-31) vacated by the NCAA between 1998-99 a 2001-02, including 56 Big Ten games (41-15) and 56 games at V	Head Coach	te (Yrs.)
2001-02, including 56 Big Ten games (41-15) and 56 games at V	Head Coach	te (Yrs.)
2001-02, including 56 Big Ten games (41-15) and 56 games at V	Head Coach	te (Yrs.)
	Head Coach	te (Yrs.)
49-7).	Head Coach	te (Yrs.)
	Head Coach	te (Yrs.)

	2019-20 ASSOCI	ATED PRE	SS POLL	2019-20 ESPN/USA TODAY POLL (Dec. 16)			IY POLL
Rk	Team (No. 1 votes)		Points	Rk	Team (No. 1 votes)	Rcd	Points
1	Kansas		1607	1	Kansas	9-1	790
2	Gonzaga	11-1	1552	2	Gonzaga	11-1	754
3	Louisville	10-1	1412	3	Duke	9-1	688
4	Duke	9-1	1387	4	Ohio State	9-1	681
5	Ohio State	9-1	1334	5	Louisville	10-1	669
6	Kentucky	8-1	1231	6	Kentucky	8-1	581
7	Maryland	10-1	1207	7	Virginia	8-1	580
8	Oregon	8-2	1172	8	Maryland	10-1	577
9	Virginia	8-1	1121	9	Auburn	9-0	529
10	Baylor	8-1	1062	10	Oregon	8-2	521
11	Memphis		960	11	Baylor		513
12	Auburn	9-0	939	12	Dayton	8-1	465
13	Dayton	8-1	879	13	Memphis		404
14	Michigan	8-3	723	14	Villanova	8-2	314
15	Michigan State	7-3	656	15	Michigan	8-3	291
16	Arizona	10-2	631	16	Butler		280
17	Butler	10-1	553	17	Arizona		277
18	Villanova	8-2	496	18	Michigan State		268
19	Florida State	8-2	449	19	Florida State	8-2	246
20	San Diego State	10-0	431	20	San Diego State	10-0	186
21	Tennessee	7-2	367	21	Tennessee		178
22	Washington	7-2	213	22	Washington	7-2	93
23	Penn State		182	23	North Carolina		50
24	Texas Tech	6-3	115	24	Penn State	9-2	44
25	West Virginia	9-1	76	25	Texas Tech		42
Purdi Mary Hall : State	rs Receiving Votes: North C the 30, Liberty 25; Indiana 23, M 's 13; Colorado 12; UNI 12; Te. 3; Richmond 3; Georgetown 3 2; BYU 1; Arkansas 1; Duque	arquette 23; VCU 2 kas 10; Florida 7; E ; Stanford 3; Virgi	1; Utah State 14; Saint DePaul 6; LSU 3; Seton	Texas LSU 10, S	rs receiving votes: Wichita s 26, Indiana 22, Utah State 21 15, Liberty 12, Northern Iowa tanford 9, Oklahoma State 6, St S State 2, Oklahoma 1, Richmo	, Xavier 21, Marqu 12, Saint Mary's 1 eton Hall 6, <i>Illinois</i>	ette 18, Colorado 18, 1, Arkansas 10, <i>Iowa</i>
2019	-20 Opponents in <i>Italic</i>						

as one of 46 players being considered for the **Oscar** Robertson Trophy Dec. 5. The award is given to the organization's national player of the year selec-

Kaleb Wesson Earns B1G POW

Kaleb Wesson was named the Big Ten Player of the Week Nov. 18 after a well-rounded effort vs. No. 10 Villanova Nov. 13 at Value City Arena. In a 77-51 win over the Wildcats, Wesson scored 10 points, grabbed 11 rebounds, recorded four blocks, handed out three assists and notched a steal in 35 minutes of game action.

Wesson Brothers = Difference Makers

Senior Andre Wesson along with junior sibling Kaleb Wesson have been significant contributors over the last three seasons for Chris Holtmann, now in his third season as head coach of the Buckeyes.

Wess-Ometer (Career Points)	Pts.	Gms.
Keith Wesson (1983-87)	354	115
Andre Wesson (2017-)	543	107
Kaleb Wesson (2018-)	963	76
Totals	1,860	298

Buckeyes Face Daunting Schedule

The No. 5 Buckeyes face several Associated Press Top 25 teams during the 2019-20 season. Current No. 15 and preseason No. 1 Michigan State takes on Ohio State in the final regular-season game of the year for both teams in East Lansing March 8 (4:30 p.m./CBS). No. 6 Kentucky and the Buckeyes travel to Las Vegas Saturday for a 5:15 p.m. game in the CBSSports Classic. No. 7 Maryland and the Buckeyes play both in Columbus Feb. 23 and in College Park Jan. 7. Ohio State traveled to then No. 7 (currently RV) North Carolina Dec. 4 in the Big Ten/ACC Challenge (W, 74-49) after then-No. 10, current No. 18 Villanova visited Columbus Nov. 13 for a Gavitt Games contest (OSU W, 76-71). No. 14 Michigan plays host to Ohio State Feb. 4 (7 p.m.) and then travels to Columbus March 1 (4 p.m.). No. 25 West Virginia (Noon, Dec. 29 in Cleveland) and No. 23 Penn State entered the poll this week. Ohio State downed the Nittany Lions 106-74 Dec. 7 in Columbus. The Buckeyes travel to State College Jan. 18. Purdue and Indiana (2) are receiving votes in the most recent poll for Top 25 consideration.

Dials Returns to Ohio State Sidelines

Terence Dials, the 2006 Big Ten Player of the Year and 2015 inductee into the Ohio State Athletics Hall of Fame, was named the director of professional development with the men's basketball program, Chris Holtmann, head coach of the Buckeyes, announced Sept. 4. His duties will primarily include providing and arranging professional development and community service opportunities for the Buckeyes. Dials will work with the Eugene D. Smith Leadership Institute to arrange internships, mentors, job fairs and other personal and career growth initiatives for student-athletes. He also will provide academic support, oversight and mentoring.

Buckeyes Earn NABC Academic Honor, Lane Named B1G Distinguished Scholar

The National Association of Basketball Coaches named the 2018-19 Buckeyes a winner of the NABC Team Academic Excellence Award after the squad posted a team GPA of 3.03 last year. It marks the second-consecutive year Chris Holtmann's team has earned the honor.

Cincinnati Game Second Earliest Opener in **Ohio State History**

When Ohio State tipped vs. Cincinnati in the

2019-20 BENCH POINTS	0011	0.00
0	OSU	OPP
Cincinnati		
UMass Lowell		
Villanova		
Stetson		
Purdue Fort Wayne		
Kent State		
Morgan State		
North Carolina		
Penn State		
Minnesota		
	3∠	ZU
Kentucky West Virginia		
Wisconsin		
Marvland		
Indiana		
Nehraska		
Penn State		
Minnesota		
Northwestern		
Indiana		
Michigan		
Wisconsin		
Rutgers		
Purdue		
lowa		
Maryland		
Nebraska		
Michigan		
Illinois		
Michigan State		
Totals	343	165

2019-20 opener, the game was the second earliest opening date in Ohio State history. The Nov. 6 date with the Bearcats in Columbus was second only to the Nov. 5, 2004 opener, the first game of the Thad Matta era, vs. Towson State in the Guardian's Classic at Value City Arena. Ohio State won that game 74-53.

Matta Enters Ohio State Athletics Hall of Fame

Thad Matta, the all-time winningest coach in Ohio State history, was selected to enter the Ohio State Athletics Hall of Fame during a ceremony Sept. 6. The 13th coach in program history, Matta recorded 337 career wins, made nine NCAA Tournament appearances, five "Sweet Sixteens," three "Elite Eights" and two Final Fours over 13 seasons (2005-17).

Kaleb Wesson Tests NBA Waters, Returns for **Junior Year**

Kaleb Wesson elected to enter his name into the 2019 NBA Draft process to gain feedback into his goal of becoming a professional basketball player. After going through the process he elected to return to Ohio State for his junior year. Wesson made the decision in late May.

Sueing Selects Ohio State, Eligible in 2020-21

Justice Sueing joined the Ohio State program in May of 2019 following a transfer from the University of California. Sueing, a 6-foot, 6-inch forward from Honolulu, Hawaii, will have two years of eligibility with the Buckeyes after sitting out the 2019-20 campaign to satisfy NCAA transfer rules. Sueing played 31 games for the Golden Bears a season ago. He averaged 14.3 points and 6.0 rebounds while shooting better than 78 percent from the foul line (129-165).

Diebler Added to Coaching Staff

Jake Diebler, who spent three seasons with the Buckeyes as the team's video coordinator (2014-2016) was hired as an assistant coach with the Buckeyes after spending the last two years as an assistant at Vanderbilt. Diebler, older brother of Ohio State great Jon Diebler, is a 2009 graduate of Valparaiso. He was a standout high school player at Upper Sandusky (Ohio).

Diallo Picks Ohio State

Ibrahima Diallo, a 6-foot, 10-inch center from Senegal, signed a letter of intent to play for Chris Holtmann and the Buckeyes in mid-April 2019. Diallo enters the 2019-20 season along with a stellar freshman class. He joins forwards Alonzo Gaffney and E.J. Liddell and guard D.J. Carton. Diallo played a season ago at Prolific Prep in California where he averaged 11 points, 11 rebounds and nearly four blocks a game.

Buckeyes Enter 2019-20 Campaign with 20+ Wins in 14 of the Last 15 Seasons

Ohio State has 29 seasons with 20 or more wins and three with 30 or more. Holtmann has won at least 20 games in each of his two years at Ohio State and the Buckeyes have won 20 or more in 14 of the last 15 seasons.

Buckeyes, West Virginia to Meet Dec. 29

Ohio State and West Virginia will play Dec. 29 at Rocket Mortgage Fieldhouse in Cleveland, Ohio. The Buckeyes and Mountaineers have played 16 times previously with Ohio State owning the series lead 9-7. Tickets for the event are available at www. rocketmortgagefieldhouse.com.

Notable Numbers--Kaleb Wesson Nears 1,000

Kaleb Wesson has scored 963 career points over three seasons to average 12.7 points or his career. He has played in 76 games with 72 starts.

Upcoming Milestones/Streaks

- Since joining the starting lineup, Duane Washington Jr. has made at least one 3-pointer in each of his last eight games ... he missed the game at Minnesota (12/15/19) with rib sorness ... in his last six games, has handed out 13 assists with just six turnovers ... 8-14 from distance in the last two games ... has made four 3s in three games this season (vs. Villanova, at North Carolina and vs. Penn State) ... his .537 3-point shooting percentage (22-41) rates No. 9 nationally.
- Musa Jallow, out following ankle surgery, is closing on 1,000 career minutes. In two seasons, he has played 987 minutes in 68 career games (14.5 mpg.) ... he also has 149 career rebounds and 184 career points.
- Kaleb Wesson, has 474 career rebounds while also working on 1,000 points (963) ... he scored 10 at North Carolina to eclipse 900 career points and then added 28 points and 10 rebounds vs. Penn State.
- Kyle Young is shooting 69% from the field

Buckeye Career Double-Doubles Andre Wesson (1 Career, 1-0 record)					
Date 2018-19	Opponent	Pt./Reb.	W/L	Score	
2/7/19	Penn State	15/10	W	74-70	
	sson (10 Career, 10-	0 record)			
2017-18 2/4/18	Illinois	10/10	W	75-67	
2018-19		,			
12/15/18	Bucknell	22/10	W	73-71	
12/22/18	vs. UCLA	15/12	W	80-66	
2/27/19	No. 22 Iowa	18/11	W	90-70	
3/14/19	Indiana	17/13	W	79-75	
3/22/19	vs. Iowa State	21/12	W	62-59	
2019-20					
11/10/19	UMass Lowell	13/13	W	76-56	
11/13/19	No. 10 Villanova	10/11	W	76-51	
12/7/19	Penn State	28/10	W	106-74	
12/17/19	SEM0	18/10	W	80-48	
Kyle Young	g (2 Career, 2-0 reco	ord)			
Date 2019-20	Opponent	Pt./Reb.	W/L	Score	
11/6/19	Cincinnati	14/13	W	64-56	
11/18/19	Stetson	15/10	W	86-57	

WINS FOLLOW BUCKEYE DOUBLE-DOUBLES

Ohio State has had a player record a doubledouble (10+ points, rebounds, assists, steals or blocks) in 919 games. The Buckeyes are 646-274 in those contests (.702). Kaleb Wesson (18/10) is the latest to record a double-double (vs. Penn State (12/17/19) for the Buckeyes.

Ohio State Team Double-Double Records					
Games wit	th W	L	OSU W%	Total	
1 or more	646	274	.702	920	
2 or more	145	51	.740	196	

this year (38-55) and 63% for his career (135-214) ... reached 300 points for his career with nine at North Carolina.

- With a game-high 19 points vs. Morgan State, Andre Wesson reached 500 career points (543) ... he averages 5.1 ppg. over his 107game career.
- Justin Ahrens scored four points off the bench vs. Morgan State to reach 100 for his career (107) ... he contributes 3.1 ppg. in 34 career appearances.
- CJ Walker hit the 500-point mark for his career with 10 at North Carolina (522)... he scored 440 in two years at Florida State and has 82 this season as a Buckeye ... recorded seven assists in two games this season (vs. Villanova and vs. Penn State) ... at least one steal in each of the last seven games.
- Andre Wesson is shooting 18 of 22 from the foul line this season (.818).

Ohio State vs. The Big Ten

The Buckeyes own an overall record of 827-731 against current league members. Chris Holtmann faced six league opponents during his six years as a head coach prior to taking over for the Buckeyes in 2017-18. He entered his first year of Big Ten competition with a 4-5 record vs. conference foes. He is 29-25 vs. conference opponents in nine years as a head coach.

This Date in Ohio State Basketball History -- December

imo Date in c	onio otato baskotsan mistory becomber
12/2/1898	First recorded game vs. East (Columbus) High, a 25-4 win for the Buckeyes
12/3/1958	First game in the Fred Taylor era at Ohio State, a 73-70 loss at Pittsburgh
12/4/1986	The Buckeyes tally an Ohio State record 20 steals vs. Siena (W, 101-57) at St. John Arena Curtis
	Wilson led OSU with six
12/6/1986	Dennis Hopson recorded Ohio State's first triple-double with 27 pts., 11 rebs., 10 asts., in 95-75
	win over Ohio University
12/9/2010	Jared Sullinger scores Value City Arena and OSU freshman record 40 points in win vs. IUPUI
	(75-64)
12/13/1958	First win in the Fred Taylor era at Ohio State, one of 297, second most all-time, an 81-69 triumph
	at Butler
12/14/1991	Ohio State set a record for points in a half with 69 over the final 20 minutes vs. Howard at SJA
	(W, 114-53)
12/15/1898	First Recorded road game at Piqua, a 9-7 loss for the Buckeyes
12/17/1960	Ohio State rises to Associated Press No. 1 nationally for the first time prior to win at No. 16
	Wichita State (93-82)
12/18/2010	Jared Sullinger grabs Value City Arena record 19 rebounds in win vs. South Carolina (79-57)
12/18/2013	Aaron Craft becomes Big Ten's career steals leader with four thefts vs. Delaware (W, 76-64) at
	VCA passing Wisconsin's Mike Kelley (275/1998-2000)
	Craft finished career as Ohio State's and Big Ten's all-time leader with 337 steals
12/27/1960	Ohio State grabs 75 rebounds, a program record, in 97-57 win over Seton Hall
	(ECAC Tournament, NYC) Jerry Lucas, John Havlicek each with 13 boards
12/29/1956	Frank Howard grabs an Ohio State single-game record 32 rebounds vs. BYU in 84-78 loss at
	ECAC Tournament in New York
12/29/1978	Ohio State defeats No. 1 Duke in overtime, 90-84, at the ECAC Holiday Classic in New York,
	OSU's third win vs. a No. 1 team
12/29/1983	Troy Taylor records Ohio State record eight steals vs. St. Joseph's (W, 64-61) at Cable Car Classic in
	Santa Clara, California

OHIO STATE/HOLTMANN VS. THE BIG TEN

	0ve	erall	Holtman	n (career
Illinois	73	103	2	2(1)
Indiana	81	105	5	2(2)
lowa	76	78	3	2(3)
Maryland	6	8	1	2
Michigan	97	78	1	3(4)
Michigan State	57	71	1	3
Minnesota	87	58	2	1
Nebraska	16	4	2	0
Northwestern	119	47	4	1(5)
Penn State	36	17	2	3
Purdue	84	88	2	2(6)
Rutgers	7	3	3	1
Wisconsin	88	71	1	3
Totals	827	731	29	25

- (1) 0-1 at Gardner Webb-L (A) 63-62, 11/25/12
- 1-2 /0-1 at GW- L (A) 73-49, 11/21/11:
- 1-1 at Butler- L (N) 82-73, 12/2014; W (N) 83-78, 12/17/16
- 0-1 at GW-L (A) 65-56, 11/17/12
- 0-1 at GW-L (A) 80-58, 11/21/10
- 2-0 at Butler-W (H) 65-56 12/6/14; W (H) 70-68 11/16/16
- 1-0 at Butler- W (N) 74-68 12/19/15

Noting the 2019-20 Ohio State Schedule

- Ohio State played its first seven games of the season, plus an exhibition, at home with six at Value City Arena and one at St. John Arena. Three of the four non-Big Ten games in December are outside Columbus (vs. North Carolina in Big Ten/ACC Challenge (W, 74-49), vs. Kentucky in CBSSports Classic (Las Vegas) and vs. West Virginia in Cleveland Classic).
- Now in its sixth year, Ohio State will again play in the CBSSports Classic. The event will take place in Las Vegas Saturday. The Buckeyes take on Kentucky while North Carolina and UCLA play in the second game.
- Villanova traveled to Ohio State Nov. 13. The game was part of The Gavitt Games, which pits members of the Big Ten vs. Big East opponents.

- The Buckeyes downed the No. 10 Wildcats 76-
- Two Big Ten Conference games were played in December after the league expanding to a 20-game, regular-season slate in 2018-19. Ohio State played Penn State in Columbus Dec. 7 (W, 106-74) and traveled to Minnesota Sunday (L, 84-71).
- The Buckeyes are 5-1 in December conference games the last three years with wins at Wisconsin and vs. Michigan in 2017 and victories over Minnesota in Columbus and Illinois in Chicago in 2018. The Buckeyes knocked off Penn State 106-74 this year in Columbus Dec. 7 and fell at Minnesota Sunday, 84-71.
- The annual Big Ten Tournament will be contested in Indianapolis in 2020, Chicago in 2021 and then back to Indianapolis in 2022.
- The Buckeyes will have 18 home games in 2018-19 plus an exhibition contest vs. Cedarville Oct. 30.
- Seven Big Ten teams (Minnesota, Indiana, Michigan, Penn State, Maryland, Wisconsin and Nebraska) battle the Buckeyes twice during the regular season with three (Illinois, Purdue, Rutgers) traveling only to Columbus. Ohio State hits the road to face Iowa, Michigan State and Northwestern this year.
- · Ohio State will play 19 regular-season games against 13 teams that advanced to postseason play in 2019. Fifteen games are scheduled vs. 2019 NCAA Tournament teams (Maryland-2, Minnesota-2, Michigan State-1, Michigan-2, Wisconsin-2, Villanova-1, Purdue-1, Cincinnati-1, Iowa-1, Kentucky-1, North Carolina-1) while four contests pit the Buckeyes vs. 2019 NIT squads (Indiana-2, Nebraska-2).
- Every Ohio State game will be televised or streamed. CBS will feature the Buckeyes five times, FOX/FS1 will carry eight OSU games, ESPN Networks will broadcast nine games with

Ohio State at Value City Arena						
	vs. Non-Conf.	vs. Big Ten	Total			
*-1998-99	0-0	1-0	1-0			
*-1999-2000	0 6-0	2-1	8-1			
*-2000-01	0-0	0-0	0-0			
*-2001-02	0-0	0-0	0-0			
2002-03	7-1	4-4	11-5			
2003-04	5-2	3-5	8-7			
2004-05	8-0	6-2	14-2			
2005-06	9-0	7-1	16-1			
2006-07	9-0	8-0	17-0			
2007-08	8-1	7-2	15-3			
2008-09	7-1	7-2	14-3			
2009-10	9-0	8-1	17-1			
2010-11	10-0	9-0	19-0			
2011-12	10-0	7-2	17-2			
2012-13	8-1	8-1	16-2			
2013-14	11-0	6-3	17-3			
2014-15	10-0	7-2	17-2			
2015-16	8-4	7-2	15-6			
2016-17	9-1	4-5	13-6			
2017-18	8-1	8-1	16-2			
2018-19	6-1	5-5	11-6			
2019-20	7-0	1-0	8-0			
Totals	155-13	115-39	270-52			
	(.923)	(.747)	(.839)			
*-Records reflec	t NCAA vacated games	from 1998-99 through	n 2001-02			
	e Big Ten0S					
Maryland%.		3-3	6-8			
Michigan		13-2	97-78			
	State					
Nebraska		5-1	16-4			
*Northwest	ern	13-1	119-47			

BTN showing 10 games, which includes two BTN+ (Cedarville and Purdue Fort Wayne) games.

* Does not play at VCA in 2019-20

Rutgers 4-0.....

Wisconsin......7-7.....88-71

Totals......827-729

%Maryland played at VCA once as an ACC member

108 Years in Big Ten

Ohio State celebrated 108 years as a member of the Big Ten Conference in men's basketball in 2020. The Buckeyes finished in the No. 6 spot in the 1913 conference standings, the first season of league play. Over 108 seasons, Ohio State has earned 20 Big Ten regular-season titles with 29 NCAA Tournament appearances, one national championship (1960) and 10 trips to the Final Four. Ten former coaches and players are members of the Naismith Memorial Basketball Hall of Fame while 55 student-athletes have been drafted by National Basketball Association teams, including 24 in the first round.

CBS Sports Classic-Year 6

CBS Sports has brought together four of the nation's most prestigious college basketball teams the last four years and will do so again this year in 2019-20. Kentucky, North Carolina, Ohio State and UCLA, meet for a college basketball showcase, the CBSSPORTS CLASSIC again this season. CBS Sports televises the doubleheader and

Roster Grows for 2020-21 Buckeyes

Chris Holtmann, now in his third year as the head coach of the Ohio State men's basketball team, announced the addition of two student-athletes to the program's roster for the 2020-21 season.

Eugene Brown III, a 6-6, 185-pound guard from Southwest Dekalb (Georgia) High School, and Zed Key, a 6-8, 230-pound forward from Long Island (New York) Lutheran High School, signed NCAA National Letters of Intent in early November.

Brown III was the first player from the class of 2020 to commit. Brown, a native of Decatur, Georgia, averaged 9.1 points, 4.6 rebounds and 1.3 assists over his first three years of his high school career, despite a leg injury sidelining him for most of his junior season. In five games as a junior he averaged 13.4 points, 5.4 rebounds and 2.8 assists.

"We are really excited about Eugene," Holtmann said. "He is a gifted perimeter player who has developed a great skill set thanks to many hours in the gym as a coach's son. He plays the game with the energy and competitiveness we want in our student-athletes."

Key, who hails from Brookville, New York, averaged 15.9 points and 8.5 rebounds his junior season. He also was a part of the 2019 New York State Federation Class AA State Championship team (25-2), who defeated Chris The King, 51-31, last March. Key played in four games at the 2019 National Basketball Players Association Top 100 camp, averaging 13.5 points, 6.5 rebounds and 2.5 blocks per

"Zed is a great addition to our university and program," Holtmann said. "He plays the game with a high level of physicality and understanding of the game. He has been a part of championship teams in New York and it became clear early on in the recruiting process how important winning is to him."

has done so since the first year of the event in Chicago (2014). These four schools have combined to win 26 national championships and are among the winningest college basketball programs of alltime. The event debuted at the United Center in Chicago Dec. 20, 2014. North Carolina faced Ohio State and UCLA took on Kentucky. The CBSSPORTS CLASSIC moved to Barclays Center in Brooklyn, New York, Dec. 19, 2015, where the Buckeyes knocked off No. 4 Kentucky 74-67. The teams traveled to Las Vegas in 2016 where the Buckeyes fell to UCLA. Ohio State took on North Carolina Dec. 23, 2017 in New Orleans (L, 86-72). The Buckeyes defeated UCLA Dec. 22, 2018 of this year at the United Center in Chicago. The Buckeyes meet Kentucky this year in Las Vegas (Saturday/5:15 p.m./CBS).

Holtmann Era in Columbus

June 9, 2017 marked the first day of the Chris Holtmann era at Ohio State. After six seasons as a head coach, including three at Butler, Holtmann

became the 14th head coach in Ohio State men's basketball history. In his young career to date, Holtmann already has earned coach-of-the-year honors in the Big South Conference (2013), where he spent three seasons coaching Gardner-Webb (2001-13), and in the Big East (2017) in the final of three seasons with the Bulldogs. His first game in Columbus, a win over Robert Morris, was the 200th of his head coaching career. Holtmann was named the 2018 Big Ten Coach of the Year, has won at least 20 games in each of his two seasons in Columbus, has taken the Buckeyes to back-to-back NCAA Tournament appearances and has won an NCAA game each season.

Holtmann Reaches 50 Wins as a Buckeye

Chris Holtmann is working on 300 games as a head coach (279/169-110) and is off to a 10-1 start this year at Ohio State. He won game No. 50 as a Buckeye Nov. 22 in an 85-46 win over Purdue Fort Wayne at Value City Arena. Holtmann needed 74 games to reach 50 wins at Ohio State, the fourth fasted among the 14 head coaches in OSU history.

Coach	Date gn	ns to 50	50th win, Score
Fred Taylor	1/28/1961	64	Purdue, 92-62
Randy Ayers	12/18/1991	67 @	Santa Barbara, 82-75
Thad Matta	11/17/2006	68	Eastern Ky., 74-45
Chris Holtmann	11/22/2019	74	Purdue FW, 85-46
Eldon Miller	12/2/1979	76	Tennessee, 91-65
Gary Williams	1/7/1989	79	Wisconsin, 73-70
Harold Olsen	2/22/1927	80	@Indiana, 27-18
William Dye	2/27/1950	83	@Michigan, 69-58
Lynn St. John	1/1/1917	92	@ Elyria, 33-25

Holtmann vs. the Ranked

In nine seasons as a head coach, three at Gardner Webb (2011-13), three at Butler (2015-17) and now in Year Three at Ohio State, Chris Holtmann is 18-28 overall against opponents ranked among the Associated Press Top 25. He was 0-2 at Gardner-Webb and 13-13 at Butler. His teams were 6-9 vs. Top 10 foes at Butler and 3-4 vs. Top 5 opponents. He is 5-13 at Ohio State.

Holtmann's 5 wins vs. Top 5 Opponents

Date	Opponent	AP Rank	Score
11/26/14	1-North Carolina	No. 5	74-66
1/4/17	Villanova	No. 1	66-58
2/22/17	at Villanova	No. 2	74-66
1/9/18	Michigan State	No. 1	80-64
2/7/18	at Purdue	No. 3	64-63
1-Imperial Are	na. Atlantis Resort. Nas	sau, Bahamas	

Ohio State vs. The Ranked

The Buckeyes have an all-time record of 169-272 (2-0 in 2019-20) vs. ranked opponents in the Associated Press Top 25. That includes a mark of 72-135 vs. Top 10 foes. As a ranked team, Ohio State is 521-153 all-time. In games when both teams enter with a Top 25 ranking, Ohio State is 78-77. When ranked among the Top 10 nationally, Ohio State is 343-78.

	AII-Time (2019-20)
Ohio State in Top 25	521-153 (10-1)
Ohio State in Top 10	343-78 (7-1)
Ohio State vs. Top 25	169-272 (2-0)
Ohio State vs. Top 10	72-135 (2-0)
Ohio State as No. 1 (AP)	72-6 (0-0)
Ohio State as No. 1 (ESPN)	24-4 (0-0)

1. Dennis Hopson 2,096 2. Herb Williams 2,011 3. William Buford 1,990 5. Kelvin Ransey 1,934 6. Michael Redd 1,879 7. Jim Jackson 1,756 8. Jay Burson 1,560 9. Deshaun Thomas 1,630 10. Dave Sorenson 1,622 11. Perry Carter 1,613 12. Robin Freeman 1,572 13. Allan Hornyak 1,572 14. Terence Dials 1,566 15. Jon Diebler 1,536 16. Gary Bradds 1,532 17. Tony Campbell 1,529 18. Evan Turner 1,517 19. Jae'Sean Tate 1,512 20. Troy Taylor 1,496 21. Jerry Francis 1,496 22. David Lighty 1,458 23. Bill Hosket 1,449	Ohio	State's All-Time Leading Scorers
3. William Buford 1,990 Jerry Lucas 1,990 5. Kelvin Ransey 1,834 6. Michael Redd 1,879 7. Jim Jackson 1,756 8. Jay Burson 1,756 9. Deshaun Thomas 1,630 10. Dave Sorenson 1,622 11. Perry Carter 1,613 12. Robin Freeman 1,597 13. Allan Homyak 1,572 14. Terence Dials 1,536 15. Jon Diebler 1,536 16. Gary Bradds 1,530 16. Gary Bradds 1,530 17. Tony Campbell 1,529 18. Evan Turner 1,517 19. Jae'Sean Tate 1,512 20. Troy Taylor 1,449 21. Jerry Francis 1,448 22. David Lighty 1,458 23. Bill Hosket 1,441 24.		
Jerry Lucas 1,990 5. Kelvin Ransey 1,934 6. Michael Redd 1,879 7. Jim Jackson 1,756 9. Deshaun Thomas 1,630 10. Dave Sorenson 1,622 11. Perry Carter 1,613 12. Robin Freeman 1,597 13. Allan Hornyak 1,572 14. Terence Dials 1,566 15. Jon Diebler 1,536 16. Gary Bradds 1,530 17. Tony Campbell 1,529 18. Evan Turner 1,517 19. Jae'Sean Tate 1,517 20. Troy Taylor 1,497 21. Jerry Francis 1,486 22. David Lighty 1,458 23. Bill Hosket 1,441 24. Paul Ebert 1,436 25. Larry Bolden 1,488 26. Brian Brown 1,388 27	2.	Herb Williams2,011
5. Kelvin Ransey. 1,934 6. Michael Redd. 1,879 7. Jim Jackson. 1,786 9. Deshaun Thomas 1,630 10. Dave Sorenson. 1,622 11. Perry Carter 1,613 12. Robin Freeman 1,597 13. Allan Hornyak. 1,572 14. Terence Dials 1,566 15. Jon Diebler. 1,536 16. Gary Bradds. 1,530 17. Tony Campbell 1,529 18. Evan Turner 1,512 19. Jae Sean Tate 1,512 20. Troy Taylor 1,497 21. Jerry Francis. 1,486 22. David Lighty 1,458 23. Bill Hosket 1,414 24. Paul Ebert 1,436 25. Larry Bolden 1,408 26. Brian Brown 1,384 27. Brent Darby 1,368	3.	William Buford
6. Michael Redd. 1,879 7. Jim Jackson 1,785 8. Jay Burson 1,756 9. Deshaun Thomas 1,630 10. Dave Sorenson 1,622 11. Perry Carter 1,613 12. Robin Freeman 1,597 13. Allan Homyak 1,572 14. Terence Dials 1,536 15. Jon Diebler 1,536 16. Gary Bradds 1,530 16. Gary Bradds 1,530 17. Tony Campbell 1,529 18. Evan Turner 1,517 19. Jae'Sean Tate 1,512 20. Troy Taylor 1,497 21. Jerry Francis 1,486 22. David Lighty 1,458 23. Bill Hosket 1,414 24. Paul Ebert 1,436 25. Larry Bolden 1,408 26. Brian Brown 1,384 <		Jerry Lucas
7. Jim Jackson 1,785 8. Jay Burson 1,756 9. Deshaun Thomas 1,630 10. Dave Sorenson 1,622 11. Perry Carter 1,631 12. Robin Freeman 1,597 13. Allan Hornyak 1,572 14. Terence Dials 1,566 15. Jon Diebler 1,530 16. Gary Bradds 1,530 17. Tony Campbell 1,529 18. Evan Turner 1,517 19. Jae'Sean Tate 1,517 20. Troy Taylor 1,497 21. Jerry Francis 1,486 22. David Lighty 1,458 23. Bill Hosket 1,441 24. Paul Ebert 1,436 25. Larry Bolden 1,408 26. Brian Brown 1,348 27. Brent Darby 1,368 28. Marc Loving 1,338 <	5.	Kelvin Ransey
8. Jay Burson 1,756 9. Deshaun Thomas 1,630 10. Dave Sorenson 1,622 11. Perry Carter 1,613 12. Robin Freeman 1,597 13. Allan Hornyak 1,572 14. Terence Dials 1,566 15. Jon Diebler 1,536 16. Gary Bradds 1,530 17. Tony Campbell 1,529 18. Evan Turrer 1,517 19. Jae'Sean Tate 1,517 20. Troy Taylor 1,497 21. Jerry Francis 1,486 22. David Lighty 1,458 23. Bill Hosket 1,441 24. Paul Ebert 1,436 25. Larry Bolden 1,408 26. Brian Brown 1,344 27. Brent Darby 1,368 28. Marc Loving 1,338 29. Jim Cleamons 1,335	6.	Michael Redd
9. Deshaun Thomas 1,630 10. Dave Sorenson 1,622 11. Perry Carter 1,613 12. Robin Freeman 1,597 13. Allan Hornyak 1,522 14. Terence Dials 1,566 15. Jon Diebler 1,536 16. Gary Bradds 1,530 17. Tony Campbell 1,529 18. Evan Turner 1,517 19. Jae'Sean Tate 1,517 19. Jae'Sean Tate 1,512 20. Troy Taylor 1,497 21. Jerry Francis 1,486 22. David Lighty 1,458 23. Bill Hosket 1,414 24. Paul Ebert 1,436 25. Larry Bolden 1,408 26. Brian Brown 1,344 27. Brent Darby 1,384 27. Brent Darby 1,384 28. Marc Loving 1,338	7.	Jim Jackson
10. Dave Sorenson 1,622 11. Perry Carter 1,613 12. Robin Freeman 1,597 13. Allan Hornyak 1,572 14. Terence Dials 1,566 15. Jon Diebler 1,536 16. Gary Bradds 1,530 17. Tony Campbell 1,529 18. Evan Turner 1,517 19. Jae'Sean Tate 1,512 20. Troy Taylor 1,497 21. Jerry Francis 1,486 22. David Lighty 1,458 23. Bill Hosket 1,441 24. Paul Ebert 1,436 25. Larry Bolden 1,448 26. Brian Brown 1,384 27. Brent Darby 1,368 28. Marc Loving 1,338 29. Jim Cleamons 1,335 30. Aaron Craft 1,314 31. Jamar Butler 1,313 32. Clark Kellogg 1,282 33. <t< td=""><td>8.</td><td>Jay Burson1,756</td></t<>	8.	Jay Burson1,756
10. Dave Sorenson 1,622 11. Perry Carter 1,613 12. Robin Freeman 1,597 13. Allan Hornyak 1,556 15. Jon Diebler 1,536 15. Jon Diebler 1,536 16. Gary Bradds 1,530 17. Tony Campbell 1,529 18. Evan Turner 1,517 19. Jae'Sean Tate 1,512 20. Troy Taylor 1,497 21. Jerry Francis 1,486 22. David Lighty 1,486 23. Bill Hosket 1,441 24. Paul Ebert 1,436 25. Larry Bolden 1,408 26. Brian Brown 1,384 27. Brent Darby 1,388 28. Marc Loving 1,338 29. Jim Cleamons 1,335 30. Aaron Craft 1,314 31. Jamar Butler 1,313 32. Clark Kellogg 1,282 33.	9.	Deshaun Thomas
12. Robin Freeman 1,597 13. Allan Hornyak 1,572 14. Terence Dials 1,566 15. Jon Diebler 1,536 16. Gary Bradds 1,530 17. Tony Campbell 1,529 18. Evan Turner 1,517 19. Jae'Sean Tate 1,512 20. Troy Taylor 1,497 21. Jerry Francis 1,486 22. David Lighty 1,486 23. Bill Hosket 1,441 24. Paul Ebert 1,436 25. Larry Bolden 1,408 26. Brian Brown 1,384 27. Brent Darby 1,368 28. Marc Loving 1,338 29. Jim Cleamons 1,338 30. Aaron Craft 1,314 31. Jamar Butler 1,313 32. Clark Kellogg 1,282 33. Jared Sullinger 1,282 34. Keita Bates-Diop 1,272 35.	10.	Dave Sorenson
13. Allan Hornyak. 1,572 14. Terence Dials 1,566 15. Jon Diebler 1,536 16. Gary Bradds. 1,530 17. Tony Campbell 1,529 18. Evan Turner 1,517 19. Jae'Sean Tate 1,512 20. Troy Taylor 1,497 21. Jerry Francis 1,486 22. David Lighty 1,458 23. Bill Hosket 1,441 24. Paul Ebert 1,436 25. Larry Bolden 1,408 26. Brian Brown 1,338 27. Brent Darby 1,368 28. Marc Loving 1,338 29. Jim Cleamons 1,338 30. Aaron Craft 1,314 31. Jamar Butler 1,313 32. Clark Kellogg 1,282 33. Jared Sullinger 1,282 34. Keita Bates-Diop 1,272 35. Ronnie Stokes 1,240 36.	11.	Perry Carter
14. Terence Dials 1,566 15. Jon Diebler 1,536 16. Gary Bradds 1,530 17. Tony Campbell 1,529 18. Evan Turner 1,517 19. Jae'Sean Tate 1,512 20. Troy Taylor 1,497 21. Jerry Francis 1,496 22. David Lighty 1,458 23. Bill Hosket 1,414 24. Paul Ebert 1,436 25. Larry Bolden 1,408 26. Brian Brown 1,384 27. Brent Darby 1,368 28. Marc Loving 1,338 29. Jim Cleamons 1,335 30. Aaron Craft 1,314 31. Jamar Butler 1,313 32. Clark Kellogg 1,282 33. Jared Sullinger 1,282 34. Keita Bates-Diop 1,272 35. Ronnie Stokes 1,240 36. Larry Siegfried 1,228 37.	12.	Robin Freeman
15. Jon Diebler	13.	Allan Hornyak
15. Jon Diebler	14.	Terence Dials
17. Tony Campbell 1,529 18. Evan Turner 1,517 19. Jae'Sean Tate 1,517 20. Troy Taylor 1,497 21. Jerry Francis 1,486 22. David Lighty 1,458 23. Bill Hosket 1,441 24. Paul Ebert 1,436 25. Larry Bolden 1,408 26. Brian Brown 1,384 27. Brent Darby 1,368 28. Marc Loving 1,338 29. Jim Cleamons 1,333 30. Aaron Craft 1,314 31. Jamar Butler 1,313 32. Clark Kellogg 1,285 33. Jared Sullinger 1,282 34. Keita Bates-Diop 1,272 35. Ronnie Stokes 1,240 36. Larry Siegfried 1,223 37. John Havlicek 1,223 38. Luke Witte 1,211 40. Frank Howard 1,147 41.	15.	Jon Diebler1,536
18. Evan Turner 1,517 19. Jae'Sean Tate 1,512 20. Troy Taylor 1,487 21. Jerry Francis 1,486 22. David Lighty 1,458 23. Bill Hosket 1,441 24. Paul Ebert 1,436 25. Larry Bolden 1,408 26. Brian Brown 1,384 27. Brent Darby 1,368 28. Marc Loving 1,338 29. Jim Cleamons 1,338 30. Aaron Craft 1,314 31. Jamar Butler 1,313 32. Clark Kellogg 1,282 33. Jared Sullinger 1,282 34. Keita Bates-Diop 1,272 35. Ronnie Stokes 1,240 36. Larry Siegfried 1,223 37. John Havlicek 1,223 38. Luke Witte 1,211 39. Lawrence Funderburke 1,179 </td <td>16.</td> <td>Gary Bradds</td>	16.	Gary Bradds
19. Jae'Sean Tate 1,512 20. Troy Taylor 1,497 21. Jerry Francis 1,486 22. David Lighty 1,458 23. Bill Hosket 1,441 24. Paul Ebert 1,436 25. Larry Bolden 1,408 26. Brian Brown 1,384 27. Brent Darby 1,368 28. Marc Loving 1,338 29. Jim Cleamons 1,335 30. Aaron Craft 1,313 31. Jamar Butler 1,313 32. Clark Kellogg 1,285 33. Jared Sullinger 1,282 34. Keita Bates-Diop 1,272 35. Ronnie Stokes 1,240 36. Larry Siegfried 1,228 37. John Havlicek 1,223 38. Luke Witte 1,23 39. Lawrence Funderburke 1,179 40. Frank Howard 1,147 41. Jamaal Brown 1,139 42	17.	Tony Campbell 1,529
19. Jae'Sean Tate 1,512 20. Troy Taylor 1,497 21. Jerry Francis 1,486 22. David Lighty 1,458 23. Bill Hosket 1,441 24. Paul Ebert 1,436 25. Larry Bolden 1,408 26. Brian Brown 1,384 27. Brent Darby 1,368 28. Marc Loving 1,338 29. Jim Cleamons 1,335 30. Aaron Craft 1,313 31. Jamar Butler 1,313 32. Clark Kellogg 1,282 33. Jared Sullinger 1,282 34. Keita Bates-Diop 1,272 35. Ronnie Stokes 1,240 36. Larry Siegfried 1,228 37. John Havlicek 1,223 38. Luke Witte 1,211 39. Lawrence Funderburke 1,179 40. Frank Howard 1,147 41. Jamael Brown 1,139 4	18.	Evan Turner
21. Jerry Francis 1,486 22. David Lighty 1,458 23. Bill Hosket 1,441 24. Paul Ebert 1,436 25. Larry Bolden 1,408 26. Brian Brown 1,384 27. Brent Darby 1,368 28. Marc Loving 1,338 29. Jim Cleamons 1,335 30. Aaron Craft 1,313 31. Jamar Butler 1,313 32. Clark Kellogg 1,285 33. Jared Sullinger 1,285 34. Keita Bates-Diop 1,272 35. Ronnie Stokes 1,240 36. Larry Siegfried 1,228 37. John Havlicek 1,223 38. Luke Witte 1,211 39. Lawrence Funderburke 1,179 40. Frank Howard 1,147 41. Jamaal Brown 1,139 42. Richard Schnittker 1,129 43. Brad Sellers 1,122	19.	
21. Jerry Francis. 1,486 22. David Lighty 1,458 23. Bill Hosket. 1,441 24. Paul Ebert. 1,436 25. Larry Bolden 1,408 26. Brian Brown 1,384 27. Brent Darby 1,368 28. Marc Loving 1,338 29. Jim Cleamons 1,335 30. Aaron Craft. 1,314 31. Jamar Butler 1,313 32. Clark Kellogg 1,285 33. Jared Sullinger 1,285 34. Keita Bates-Diop 1,272 35. Ronnie Stokes 1,240 36. Larry Siegfried 1,228 37. John Havlicek 1,223 38. Luke Witte 1,179 40. Frank Howard 1,147 41. Jamaal Brown 1,139 42. Richard Schnittker 1,129 43. Brad Sellers 1,120 44. Curtis Wilson 1,139 <t< td=""><td>20.</td><td>Troy Taylor1,497</td></t<>	20.	Troy Taylor1,497
23. Bill Hosket 1,441 24. Paul Ebert 1,436 25. Larry Bolden 1,408 26. Brian Brown 1,384 27. Brent Darby 1,368 28. Marc Loving 1,338 29. Jim Cleamons 1,335 30. Aaron Craft 1,314 31. Jamar Butler 1,313 32. Clark Kellogg 1,285 33. Jared Sullinger 1,282 34. Keita Bates-Diop 1,272 35. Ronnie Stokes 1,240 36. Larry Siegfried 1,228 37. John Havlicek 1,223 38. Luke Witte 1,211 39. Lawrence Funderburke 1,179 40. Frank Howard 1,147 41. Jamaal Brown 1,139 42. Richard Schnittker 1,120 43. Brad Sellers 1,122 44. Curtis Wilson	21.	
24. Paul Ebert	22.	David Lighty
25. Larry Bolden 1,408 26. Brian Brown 1,384 27. Brent Darby 1,388 28. Marc Loving 1,338 29. Jim Cleamons 1,335 30. Aaron Craft 1,314 31 Jamar Butler 1,313 32. Clark Kellogg 1,285 33. Jared Sullinger 1,282 34. Keita Bates-Diop 1,272 35. Ronnie Stokes 1,240 36. Larry Siegfried 1,228 37. John Havlicek 1,223 38. Luke Witte 1,213 39. Lawrence Funderburke 1,179 40. Frank Howard 1,147 41. Jamaal Brown 1,139 42. Richard Schnittker 1,129 43. Brad Sellers 1,120 44. Curtis Wilson 1,120 45. Ron Sepic 1,107 46. Mel Nowell 1,1	23.	Bill Hosket1,441
26. Brian Brown 1,384 27. Brent Darby 1,368 28. Marc Loving 1,338 29. Jim Cleamons 1,335 30. Aaron Craft 1,314 31. Jamar Butler 1,313 32. Clark Kellogg 1,285 33. Jared Sullinger 1,285 34. Keita Bates-Diop 1,272 35. Ronnie Stokes 1,240 36. Larry Siegfried 1,223 37. John Havlicek 1,223 38. Luke Witte 1,213 39. Lawrence Funderburke 1,179 40. Frank Howard 1,147 41. Jamaal Brown 1,139 42. Richard Schnittker 1,129 43. Brad Sellers 1,129 44. Curtis Wilson 1,120 45. Ron Sepic 1,100 47. Scoonie Penn 1,076 48. Carter Scott	24.	Paul Ebert
27. Brent Darby 1,368 28. Marc Loving 1,338 29. Jim Cleamons 1,335 30. Aaron Craft 1,314 31. Jamar Butler 1,313 32. Clark Kellogg 1,285 33. Jared Sullinger 1,282 34. Keita Bates-Diop 1,272 35. Ronnie Stokes 1,240 36. Larry Siegfried 1,223 37. John Havlicek 1,223 38. Luke Witte 1,211 39. Lawrence Funderburke 1,179 40. Frank Howard 1,147 41. Jamaal Brown 1,139 42. Richard Schnittker 1,129 43. Brad Sellers 1,129 44. Curtis Wilson 1,120 45. Ron Sepic 1,100 47. Scoonie Penn 1,073 48. Carter Scott 1,073 50. Kam Williams <td< td=""><td>25.</td><td>Larry Bolden</td></td<>	25.	Larry Bolden
28. Marc Loving 1,338 29. Jim Cleamons 1,335 30. Aaron Craft 1,314 31 Jamar Butler 1,313 32. Clark Kellogg 1,285 33. Jared Sullinger 1,282 34. Keita Bates-Diop 1,272 35. Ronnie Stokes 1,240 36. Larry Siegfried 1,223 37. John Havlicek 1,223 38. Luke Witte 1,211 39. Lawrence Funderburke 1,179 40. Frank Howard 1,147 41. Jamaal Brown 1,139 42. Richard Schnittker 1,129 43. Brad Sellers 1,122 44. Curtis Wilson 1,120 45. Ron Sepic 1,107 46. Mel Nowell 1,100 47. Scoonie Penn 1,073 50. Kam Williams 1,057 51. Jamie Skelton	26.	Brian Brown
29. Jim Cleamons 1,335 30. Aaron Craft 1,314 31. Jamar Butler 1,313 32. Clark Kellogg 1,285 33. Jared Sullinger 1,282 34. Keita Bates-Diop 1,272 35. Ronnie Stokes 1,240 36. Larry Siegfried 1,228 37. John Havlicek 1,223 38. Luke Witte 1,211 39. Lawrence Funderburke 1,179 40. Frank Howard 1,147 41. Jamaal Brown 1,139 42. Richard Schnittker 1,129 43. Brad Sellers 1,122 44. Curtis Wilson 1,120 45. Ron Sepic 1,107 46. Mel Nowell 1,100 47. Scoonie Penn 1,076 48. Carter Scott 1,057 50. Kam Williams 1,057 51. Jamie Skelton <t< td=""><td>27.</td><td>Brent Darby</td></t<>	27.	Brent Darby
30. Aaron Craft	28.	Marc Loving1,338
31 Jamar Butler 1,313 32. Clark Kellogg 1,285 33. Jared Sullinger 1,285 34. Keita Bates-Diop 1,272 35. Ronnie Stokes 1,240 36. Larry Siegfried 1,223 37. John Havlicek 1,223 38. Luke Witte 1,211 39. Lawrence Funderburke 1,179 40. Frank Howard 1,147 41. Jamaal Brown 1,139 42. Richard Schnittker 1,129 43. Brad Sellers 1,129 44. Curtis Wilson 1,120 45. Ron Sepic 1,107 46. Mel Nowell 1,100 47. Scoonie Penn 1,076 48. Carter Scott 1,073 50. Kam Williams 1,057 51. Jamie Skelton 1,055 Ken Johnson 1,055 53. Bill Andreas 1,023		
32. Clark Kellogg		
33. Jared Sullinger. 1,282 34. Keita Bates-Diop. 1,272 35. Ronnie Stokes. 1,240 36. Larry Siegfried. 1,228 37. John Havlicek. 1,213 38. Luke Witte. 1,211 39. Lawrence Funderburke. 1,179 40. Frank Howard. 1,147 41. Jamaal Brown. 1,139 42. Richard Schnittker. 1,129 43. Brad Sellers. 1,129 44. Curtis Wilson. 1,120 45. Ron Sepic. 1,107 46. Mel Nowell. 1,100 47. Scoonie Penn. 1,073 50. Kam Williams. 1,057 51. Jamie Skelton. 1,055 Ken Johnson. 1,055 53. Bill Andreas. 1,023 54. Jason Singleton. 1,023 55. C.J. Jackson. 1,016 56. Lenzelle Smith Jr. 1,014 57. Chris Jent. 1,007		
34. Keita Bates-Diop 1,272 35. Ronnie Stokes 1,240 36. Larry Siegfried 1,223 37. John Havlicek 1,223 38. Luke Witte 1,211 39. Lawrence Funderburke 1,179 40. Frank Howard 1,147 41. Jamaal Brown 1,139 42. Richard Schnittker 1,129 43. Brad Sellers 1,122 44. Curtis Wilson 1,120 45. Ron Sepic 1,107 46. Mel Nowell 1,100 47. Scoonie Penn 1,073 50. Kam Williams 1,057 51. Jamie Skelton 1,055 Ken Johnson 1,055 53. Bill Andreas 1,023 54. Jason Singleton 1,023 55. C.J. Jackson 1,016 56. Lenzelle Smith Jr 1,014 57. Chris Jent 1,007 </td <td></td> <td></td>		
35. Ronnie Stokes 1,240 36. Larry Siegfried 1,228 37. John Havlicek 1,223 38. Luke Witte 1,211 39. Lawrence Funderburke 1,179 40. Frank Howard 1,147 41. Jamaal Brown 1,139 42. Richard Schnittker 1,129 43. Brad Sellers 1,129 44. Curtis Wilson 1,120 45. Ron Sepic 1,107 46. Mel Nowell 1,100 47. Scoonie Penn 1,076 48. Carter Scott 1,073 50. Kam Williams 1,055 51. Jamie Skelton 1,055 Ken Johnson 1,055 53. Bill Andreas 1,023 54. Jason Singleton 1,022 55. C.J. Jackson 1,016 56. Lenzelle Smith Jr 1,014 57. Chris Jent 1,007		· · · · · · · · · · · · · · · · · · ·
36. Larry Siegfried 1,228 37. John Havlicek 1,223 38. Luke Witte 1,211 39. Lawrence Funderburke 1,179 40. Frank Howard 1,147 41. Jamaal Brown 1,139 42. Richard Schnittker 1,129 43. Brad Sellers 1,129 44. Curtis Wilson 1,120 45. Ron Sepic 1,107 46. Mel Nowell 1,100 47. Scoonie Penn 1,076 48. Carter Scott 1,073 50. Kam Williams 1,055 51. Jamie Skelton 1,055 Ken Johnson 1,055 53. Bill Andreas 1,023 54. Jason Singleton 1,022 55. C.J. Jackson 1,016 56. Lenzelle Smith Jr 1,014 57. Chris Jent 1,007 58. Sam Thompson 1,001 <		· · · · · · · · · · · · · · · · · · ·
37. John Havlicek. 1,223 38. Luke Witte 1,211 39. Lawrence Funderburke 1,179 40. Frank Howard 1,147 41. Jamaal Brown 1,139 42. Richard Schnittker. 1,129 43. Brad Sellers 1,122 44. Curtis Wilson 1,120 45. Ron Sepic 1,107 46. Mel Nowell 1,100 47. Scoonie Penn 1,076 48. Carter Scott 1,073 50. Kam Williams 1,057 51. Jamie Skelton 1,055 Ken Johnson 1,055 53. Bill Andreas 1,023 54. Jason Singleton 1,022 55. C.J. Jackson 1,016 56. Lenzelle Smith Jr 1,014 57. Chris Jent 1,007 58. Sam Thompson 1,001		
38. Luke Witte 1,211 39. Lawrence Funderburke 1,179 40. Frank Howard 1,147 41. Jamaal Brown 1,139 42. Richard Schnittker 1,129 43. Brad Sellers 1,122 44. Curtis Wilson 1,120 45. Ron Sepic 1,107 46. Mel Nowell 1,100 47. Scoonie Penn 1,073 50. Kam Williams 1,057 51. Jamie Skelton 1,055 Ken Johnson 1,055 53. Bill Andreas 1,023 54. Jason Singleton 1,022 55. C.J. Jackson 1,016 56. Lenzelle Smith Jr 1,014 57. Chris Jent 1,007 58. Sam Thompson 1,001		, 0
39. Lawrence Funderburke 1,179 40. Frank Howard 1,147 41. Jamaal Brown 1,139 42. Richard Schnittker 1,129 43. Brad Sellers 1,122 44. Curtis Wilson 1,120 45. Ron Sepic 1,107 46. Mel Nowell 1,100 47. Scoonie Penn 1,073 50. Kam Williams 1,057 51. Jamie Skelton 1,055 Ken Johnson 1,055 53. Bill Andreas 1,023 54. Jason Singleton 1,023 55. C.J. Jackson 1,016 56. Lenzelle Smith Jr 1,014 57. Chris Jent 1,007 58. Sam Thompson 1,001		
40. Frank Howard. 1,147 41. Jamaal Brown 1,139 42. Richard Schnittker 1,129 43. Brad Sellers. 1,122 44. Curtis Wilson 1,120 45. Ron Sepic 1,107 46. Mel Nowell 1,100 47. Scoonie Penn 1,076 48. Carter Scott 1,073 50. Kam Williams 1,057 51. Jamie Skelton 1,055 Ken Johnson 1,055 53. Bill Andreas 1,023 54. Jason Singleton 1,022 55. C.J. Jackson 1,016 56. Lenzelle Smith Jr 1,014 57. Chris Jent 1,007 58. Sam Thompson 1,001		
41. Jamaal Brown 1,139 42. Richard Schnittker. 1,129 43. Brad Sellers. 1,122 44. Curtis Wilson 1,120 45. Ron Sepic 1,107 46. Mel Nowell 1,00 47. Scoonie Penn 1,076 48. Carter Scott 1,073 50. Kam Williams 1,055 Ken Johnson 1,055 Ken Johnson 1,055 53. Bill Andreas 1,023 54. Jason Singleton 1,022 55. C.J. Jackson 1,016 56. Lenzelle Smith Jr 1,014 57. Chris Jent 1,007 58. Sam Thompson 1,001		
42. Richard Schnittker. 1,129 43. Brad Sellers. 1,122 44. Curtis Wilson 1,120 45. Ron Sepic. 1,100 46. Mel Nowell. 1,100 47. Scoonie Penn 1,076 48. Carter Scott. 1,073 50. Kam Williams. 1,057 51. Jamie Skelton 1,055 Ken Johnson 1,055 53. Bill Andreas. 1,023 54. Jason Singleton 1,022 55. C.J. Jackson 1,016 56. Lenzelle Smith Jr. 1,014 57. Chris Jent. 1,007 58. Sam Thompson 1,001		
43. Brad Sellers. 1,122 44. Curtis Wilson 1,120 45. Ron Sepic 1,107 46. Mel Nowell 1,000 47. Scoonie Penn 1,076 48. Carter Scott 1,073 50. Kam Williams. 1,057 51. Jamie Skelton 1,055 Ken Johnson 1,055 53. Bill Andreas. 1,023 54. Jason Singleton 1,023 55. C.J. Jackson 1,016 56. Lenzelle Smith Jr. 1,014 57. Chris Jent. 1,007 58. Sam Thompson 1,001		
44. Curtis Wilson 1,120 45. Ron Sepic 1,107 46. Mel Nowell 1,100 47. Scoonie Penn 1,076 48. Carter Scott 1,073 50. Kam Williams 1,057 51. Jamie Skelton 1,055 Ken Johnson 1,055 53. Bill Andreas 1,023 54. Jason Singleton 1,022 55. C.J. Jackson 1,016 56. Lenzelle Smith Jr 1,014 57. Chris Jent 1,007 58. Sam Thompson 1,001		
45. Ron Sepic 1,107 46. Mel Nowell 1,100 47. Scoonie Penn 1,076 48. Carter Scott 1,057 50. Kam Williams 1,057 51. Jamie Skelton 1,055 Ken Johnson 1,055 53. Bill Andreas 1,023 54. Jason Singleton 1,022 55. C.J. Jackson 1,016 56. Lenzelle Smith Jr 1,014 57. Chris Jent 1,007 58. Sam Thompson 1,001		
46. Mel Nowell 1,100 47. Scoonie Penn 1,076 48. Carter Scott 1,073 50. Kam Williams 1,057 51. Jamie Skelton 1,055 Ken Johnson 1,055 53. Bill Andreas 1,023 54. Jason Singleton 1,022 55. C.J. Jackson 1,016 56. Lenzelle Smith Jr 1,014 57. Chris Jent 1,007 58. Sam Thompson 1,001		
47. Scoonie Penn 1,076 48. Carter Scott 1,073 50. Kam Williams 1,057 51. Jamie Skelton 1,055 Ken Johnson 1,055 53. Bill Andreas 1,023 54. Jason Singleton 1,022 55. C.J. Jackson 1,016 56. Lenzelle Smith Jr 1,014 57. Chris Jent 1,007 58. Sam Thompson 1,001		
48. Carter Scott		
50. Kam Williams. 1,057 51. Jamie Skelton 1,055 Ken Johnson 1,055 53. Bill Andreas. 1,023 54. Jason Singleton 1,022 55. C.J. Jackson 1,016 56. Lenzelle Smith Jr. 1,014 57. Chris Jent. 1,007 58. Sam Thompson 1,001		
51. Jamie Skelton 1,055 Ken Johnson 1,055 53. Bill Andreas 1,023 54. Jason Singleton 1,022 55. C.J. Jackson 1,016 56. Lenzelle Smith Jr 1,014 57. Chris Jent 1,007 58. Sam Thompson 1,001		
Ken Johnson 1,055 53. Bill Andreas 1,023 54. Jason Singleton 1,022 55. C.J. Jackson 1,016 56. Lenzelle Smith Jr. 1,014 57. Chris Jent. 1,007 58. Sam Thompson 1,001	51.	
53. Bill Andreas		
54. Jason Singleton 1,022 55. C.J. Jackson 1,016 56. Lenzelle Smith Jr 1,014 57. Chris Jent 1,007 58. Sam Thompson 1,001	53.	
55. C.J. Jackson 1,016 56. Lenzelle Smith Jr 1,014 57. Chris Jent 1,007 58. Sam Thompson 1,001	54.	
56. Lenzelle Smith Jr. 1,014 57. Chris Jent. 1,007 58. Sam Thompson 1,001	55.	
58. Sam Thompson1,001	56.	Lenzelle Smith Jr1,014
		Chris Jent1,007
Kaleb Wesson963	58.	·
		Kaleb Wesson963

Both Teams Ranked in Top 25	78-77 (2-0)
As the No. 3 Team Nationally	42-10 (0-1)
As the No. 5 Team Nationally	40-6 (1-0)
As the No. 6 Team Nationally	22-9 (2-0)
As the No. 10 Team Nationally	24-9 (4-0)
As the No. 18 Team Nationally	
As the No. 16 Team Nationally	22-11 (1-0)
Ohio State vs.	
Teams ranked No. 6 Nationally	2-20 (0-0)
Teams ranked No. 7 Nationally	8-15 (1-0)
Teams ranked No. 10 Nationally	7-11 (1-0)

• The Buckeyes are 39-70 vs. Top 5 opponents all-time. The Buckeyes knocked off No. 1 Michigan State 80-64 in Columbus and No. 3 Purdue 64-63 in West Lafayette in 2018. Ohio State's last nonconference game vs. a Top 5 opponent was in New Orleans vs. No. 5 North Carolina in the CBSSports Classic (L, 86-72, 12/23/17). Ohio State's last win vs. a non-conference Top 5 opponent was 74-67 in the CBS event over No. 4 Kentucky in Brooklyn, New

York, Dec. 19, 2015. Ohio State was unranked vs. Michigan State, the Tar Heels and Wildcats. Against the nation's No. 1 team, Ohio State is 9-11 all-time, including a 6-5 record in Columbus. At Value City Arena, Ohio State is 29-27 vs. ranked opponents, 25-22 vs. ranked Big Ten foes, 6-3 vs. Top 5 teams and 3-2 against No. 1 ranked competition.

Ohio Mr. Basketball at Ohio State

Junior Kaleb Wesson, a 6-9 center from nearby Westerville, Ohio, was named Mr. Basketball in the state of Ohio following his senior year at Westerville South High School in 2017. Wesson earned the 12th Ohio Mr. Basketball award among nine players to sign with the Buckeyes out of high school and the 13th among those to ultimately play for Ohio State. Tony Stockman earned the honor in 2000 but elected to start his career at Clemson. He later transferred to Ohio State and played in Columbus in 2004 and 2005.

Mr. Basketball Vear 2017 Kaleb Wesson Marc Loving 2009, 2010 Jared Sullinger 2008 William Buford 2007 Jon Diebler 2004 Jamar Butler 2000 Tony Stockman (Clemson/Ohio State) Damon Stringer 1991, 1992 Greg Simpson 1988, 1989 Jimmy Jackson

Six Seasons with 20 Wins for Holtmann

Holtmann teams have won 20 or more games in each of his last six full years as a head coach. Ohio State finished 20-15 overall after the win vs. Iowa State and the loss to Houston in the 2019 NCAA Tournament. Gardner-Webb won 21 games in 2013 with Holtmann at the helm. Butler reached 23, 22 and 25 wins over the three seasons before Holtmann took over at Ohio State in 2017-18. Of Ohio State's 14 head coaches in the history of men's basketball, only Gary Williams and Thad Matta won 20 games in their first season in Columbus. The Buckeyes were 25-9 in 2017-18. Williams was 20-13 in 1987 and took the Buckeyes to the NCAA Tournament, where the team defeated Kentucky for its 20th win of the season before losing to Georgetown. Matta was 20-12 in 2005 but the Buckeyes were ineligible for postseason competition that year. The Buckeyes won their 20th game in the Big Ten Tournament over Penn State before ending the season with a loss to Wisconsin. Holtmann is the first Ohio State coach in history to win 20 regular-season games in his first year in Columbus. The 25 wins in 2017-18 is an Ohio State record for most wins by a first-year coach.

Ohio State's 29 20-Win Seasons

The win over Iowa State in the opening round of the 2019 NCAA Tournament gave the Buckeyes win No. 20 for the 2018-19 season. The feat marked the 29th time in Ohio State men's basketball history the Buckeyes reached 20 victories in a season. The first was in 1950 when William H.H. Dye led the Buckeyes to a 22-4 record in his final of four seasons on the Ohio State sidelines. Fred Taylor was the next coach in Columbus to guide Ohio State to the 20-win plateau with a 25-3 season in 1960, the year the Buckeyes reached and won the NCAA title game. Taylor led Ohio State to six 20-win seasons in his career, including a streak of four-consecutive from 1960-1963. Taylor's last 20-win campaign was in 1971. Eldon Miller led Ohio State to four 20-win campaigns from 1980-85 before Gary Williams coached two seasons with 20-13 records in 1987 and 1988. Randy Ayers's 1991 and 1992 seasons both ended with 20 or more wins with 27 and 26 respectively. The Thad Matta era (2005-2017) included 12-consecutive 20-win seasons from 2005-2016. Chris Holtmann has reached 20-plus wins in each of his seasons in Columbus to give the Buckeyes a total of 29 in Ohio State history.

The Cincinnati Opener

Ohio State opened the 2018-19 season officially Nov. 7, 2018 at Cincinnati, the first meeting against the Bearcats on either team's campus since 1921 (Columbus/L, 33-17/Dec. 10, 1921) and the first time at Cincinnati since the 1920 season (Cincinnati/W, 35-13/Jan. 3, 1920). Ohio State earned a 64-56 win in the first game at renovated Fifth-Third Arena last year and is 8-4 all-time vs. the Bearcats after winning by the identical score, 64-56, Nov. 6 in Columbus. Three of the last sixmeetings have come in the NCAA Tournament. Cincinnati defeated the Buckeyes for the national championship in both 1961 and 1962. Ohio State defeated UC in the 2006 Wooden Tradition in Indianapolis (72-50) and then most recently in the 2012 NCAA East Regional Semifinals in Boston (81-66).

Throwback Game at St. John Arena

Ohio State played Kent State as part of the 2019 Ohio State Classic at historic St. John Arena Nov. 25.

A few notes on the venue:

- · Ohio State first played at St. John Arena during the 1956-57 season. The last season the Buckeyes called SJA their home was 1997-98. Ohio State began playing at its current home, Value City Arena, in 1998-99.
- Ohio State has an overall record of 433-151 (.741) at SJA, which includes a 7-0 record in games played at SJA since the end of the 1998 season.
- Ohio State defeated Cleveland State 89-62 Nov. 23, 2018. The Buckeyes had last played at SJA in 2010, an 85-60 win over Western Carolina (12/12/2010).
- The facility is named after former Ohio State director of athletics and men's basketball coach L.W. St. John.
- The first game played at SJA was against Butler (12/1/1956), a 98-82 win for the Buckeyes.
- Capacity is 13,276. The CSU game was a sellout.
- · Since the Ohio State men's and women's basketball teams moved to Value City Arena, St. John has been the competition home for the men's and women's volleyball, wrestling, fencing and men's and women's gymnastics teams. Those teams moved out of SJA and into the Covelli Center on Ohio State's campus following the 2018-19 sea-
- SJA also is filled to capacity prior to each home football game during "Skull Session" where the

Ohio State Marching Band practices and briefly welcomes the football Buckeyes on their way to Ohio Stadium.

· Between 1960 and 1964, the Buckeyes won 50-consecutive games on their home floor.

Noting Ohio State vs. Ohio teams

- Ohio State improved its record to 237-79 versus teams from Ohio with the 71-52 win over Kent State last Monday in Columbus.
- Chris Holtmann has an 11-5 career record versus teams from Ohio.
- Ohio State is 29-1 vs. Ohio teams since the 1995-96 season. The loss was to Dayton in the 2014 NCAA Tournament. The Buckeyes fell 60-59 (3/20/2014) to the No. 22 Flyers.
- Ohio State is 179-30 in Columbus vs. Ohio teams, 50-41 in road games and 8-8 at neutral sites all-time.

HEAD COACH CHRIS HOLTMANN

Chris Holtmann took over the Ohio State men's basketball head coaching position June 12, 2017 after a successful three-year stint as head coach at Butler (2015-2017). He was an assistant at Butler during the 2013-14 season after a three-year run as head coach Gardner-Webb (2011-13).



Holtmann was named conference coach of the year at both his previous stops earning the honor in 2013 in the Big South and then in 2017 in the Big East following a 25-9 campaing with the Bulldogs. He earned the 2018 Big Ten Coach of the Year Award as well after a 25-9 overall record and a 15-3 campaign and second-place finish in the Big Ten regular season.

The 14th head coach in Ohio State history, Holtmann is a 1994 graduate of Taylor University, where he majored in Psychology. He also has a master's degree in Athletics Administration from Ball State (2000). He was elected to the Taylor University Athletics Hall of Fame in October of 2018.

As a player at Taylor, he earned NAIA All-America status in 1994 under the direction of Paul Patterson.

Prior to becoming a head coach, Holtmann was an assistant for John Groce (Ohio U.) and Brandon Miller (Butler). Both Groce and Miller were former Ohio State assistant coaches.

HOLTMANN'S CAR	EER RECORD	BY YEAR		
AS AN ASSISTANT				
Year	School	Record	Conference	Postseason
1998-99	Geneva	11-20		
1999-2000	Taylor	19-14	6-8	
2000-01	Taylor	17-16	7-7	
2001-02	Taylor	25-7	11-3	
2002-03	Taylor	25-9	10-4	NAIA First Round
2003-04	Gardner-Webb	9-20	6-14	
2004-05	Gardner-Webb	18-12	13-7	
2005-06	Gardner-Webb	9-20	6-14	
2006-07	Gardner-Webb	9-21	7-11	
2007-08	Gardner-Webb	16-16	9-7	
2008-09	Ohio University	15-17	7-9	
2009-10	Ohio University	22-15	7-9	
2013-14	Butler	14-17	4-14	
AS A HEAD COACH				
Year	School	Record	Conf/Place	Postseason
2010-11	Gardner-Webb	11-21	6-12/9th	
2011-12	Gardner-Webb	12-20	6-12/9th	
2012-13	Gardner-Webb	21-13	11-5/2nd (South)	CIT First Round
3-Year Gardner-Webb	Record	44-54	23-29	
2014-15	Butler	23-11	12-6/3rd	NCAA Third Round
2015-16	Butler	22-11	10-8/4th	NCAA Third Round
2016-17	Butler	25-9	12-6/2nd	NCAA Sweet 16
3-Year Butler Record		70-31	34-20	
2017-18	Ohio State	25-9	15-3/2nd	NCAA Second Round
2018-19	Ohio State	20-15	8-12/8th	NCAA Second Round
2019-20	Ohio State	10-1	1-1	

24-16

169-110 (.606)

HOLTMANN VS. ALL OPPONENTS

Opponent	W L
Alice Lloyd College	1 0
Appalachian State	1 0
Arizona	1 0
Arizona State	0 1
Austin Peay	1 0
Belmont	
Bucknell	2 0
Butler	0 2
Campbell	
Central Arkansas	1 0
Charleston	
Charleston Southern	
Chattanooga	
Cincinnati	
Citadel	3 0
Clemson	
Cleveland State	
Coastal Carolina	3 4
Coastal CarolinaCovenant	3 4 1 0
Covenant	3 4 1 0 4 3
Coastal Carolina	3 4 1 0 4 3 1 0
Coastal Carolina	3 4 1 0 4 3 1 0 7 0
Coastal Carolina	3 4 1 0 4 3 1 0 7 0
Coastal Carolina	3 4 1 0 4 3 1 0 7 0 0 2 0 1
Coastal Carolina	3 4 1 0 4 3 1 0 7 0 0 2 0 1 0 1
Coastal Carolina	3 4 1 0 4 3 1 0 7 0 0 2 0 1 0 1
Coastal Carolina	3 4 1 0 4 3 1 0 7 0 0 2 0 1 0 1

High Point3	4
Houston0	1
Howard1	0
Illinois2	2
Indiana5	2
Indiana State2	1
IUPUI1	n
lowa3	2
lowa State	0
Kennesaw State1	0
Kent State1	0
Kentucky0	0
Lees-McRae	0
	4
Liberty1	
Lipscomb1	1
Longwood1	0
Louisville0	1
Loyola Maryland1	0
Maine 1	0
Marquette5	1
Maryland1	2
Mary Washington1	0
Massachusettes Lowell1	0
Mercer1	0
Miami, Florida0	1
Miami, Ohio1	0
Michigan1	3
Michigan State1	3
Middle Tennessee1	0
	-

3-Year Ohio State Rcd.

Nine-Year Collegiate Record

Minnesota	
Missouri State	. 1
Morgan State	
Nebraska	. 2
Norfolk State	. 1
North Carolina	.1
North Carolina Asheville	. 2
Northern Colorado	. 1
Northeastern	. 1
Northwestern	. 4
Notre Dame	. 0
Oklahoma	
Penn State	
Presbyterian	
Providence	
Purdue	
Purdue Fort Wayne	
Radford	
Robert Morris	
Rutgers	
Samford	. 1
Savannah State	
Seton Hall	. 5
Seton HallSouth Carolina State	. 5 . 2
Seton Hall South Carolina State South Dakota State	. 5 . 2 . 1
Seton HallSouth Carolina StateSouth Dakota StateSoutheast Missouri	.5 .2 .1
Seton HallSouth Carolina StateSouth Dakota StateSoutheast MissouriSouthern III. Edwardsville	.5 .2 .1 .1
Seton HallSouth Carolina StateSouth Dakota StateSoutheast MissouriSouthern III. EdwardsvilleSouthern Utah	.5 .2 .1 .1 .1
Seton Hall	.5 .2 .1 .1 .1
Seton HallSouth Carolina StateSouth Dakota StateSoutheast MissouriSouthern III. EdwardsvilleSouthern Utah	.5 .2 .1 .1 .1

Stetson1	0
Syracuse0	1
Temple1	0
Tennessee 1	1
Tennessee Martin 1	0
Tennessee Tech1	1
Texas1	0
Texas Southern1	0
Texas Tech1	0
UCLA1	0
Utah1	0
Vanderbilt1	0
Vermont1	0
Villanova3	4
Virginia0	1
Virginia Intermount 1	0
Virginia-Wise Highland1	0
VMI3	3
Wake Forest 0	1
West Virginia0	0
Western Carolina 1	0
William and Mary1	1
Winthrop 3	4
Wisconsin1	1
Wofford 0	1
Xavier3	5
Youngstown State1	0
Totals (.606)169	110

5 NCAA/1 CIT

THE LAST TIME OHIO STATE...

SCORING

100 Points Scored in OT vs. Big Ten 120 Points Scored 50 or Fewer Points Scored vs. Big Ten

50 Points Scored at Halftime vs. Big Ten

50+ Points Scored in Both Halves 60 Points Scored at Halftime

50 Points Scored in Either Half

vs. Big Ten

60 Points Scored in Either Half

vs. Big Ten

10 or Fewer Pts Scored before Half 15 or Fewer Pts Scored before Half 20 or Fewer Pts Scored during a Half

vs. Bia Ten

30+ point improvement 1st to 2nd half/W 30+ point improvement 1st to 2nd half/L

106, vs. Penn State (12/7/19) 101, vs. LSU (2-OT) (1/15/10) 106, vs. Penn State (12/7/19) 121, vs. George Mason (1/8/95) 50, at Northwestern (3/6/19)

50, at Northwestern (3/6/19) 60, vs. Marshall (11/25/16) 58, vs. Penn State (1/5/06)

52/50 vs. North Carolina A&T (11/12/10)

60, vs. Marshall (11/25/16) 60 (2), vs. Penn State (12/7/19) 60 (2), vs. Penn State (12/7/19) 60 (2), vs. Penn State (12/7/19) 60 (2) vs. Penn State (12/7/19) 9, vs. Michigan State (2/7/96)

9, vs. Michigan State (2/7/96) 17 (1) at Northwestern (3/6/19) 17 (1) at Northwestern (3/6/19)

+31 (22/53 W, 75-56) vs. Youngstown State (12/18/18) +31 (16/47 L, 73-67 OT) vs. Wisconsin (3/10/19)

Individual

40 Points by a Player vs. Big Ten 30 Points by a Player vs. Big Ten Double-Double in 1st Half

Double-Double in 1st Half (Big Ten) Triple-Double (Pts./Rebs./Asts.) Double-Double (Pts./Reb.)

vs. Big Ten

Double-Double (Pts./Asts.)

vs. Big Ten

2+ Double-Doubles, game

Double-Double off the bench 2+ Double-Doubles off bench-Season

Two Players with 20+ Points Two Freshmen with 20+ Points

Three Players with 20 Points

Two Players with 25 Points

25 points in 1st half 25 points in either half vs. Big Ten

25+ pts in back to back games

25+ pts in 3 consecutive games

Player scored 20+ off the Bench

Player had 20+pts, 15+ Rebounds 5-Consecutive 20 pt. Games Scored 15+ consecutive pts in a game

Double Figures

Five Players in Double Figures

vs. Big Ten

Six Players in Double Figures

vs. Big Ten

Seven Players in Double Figures

Zero Players in Double Figures Five Starters in Double Figures

Zero Starters in Double Figures

FIELD GOALS

40 Field Goals 30 Field Goals

30 FGs in Back to Back games

40, Jared Sullinger, vs. IUPUI (12/19/10)

42, Clark Kellogg, vs. Northwestern (1/15/81) 31, Kaleb Wesson vs. Youngstown State (12/19/18)

35, Keita Bates-Diop vs. Illinois (2/4/18)

Kaleb Wesson (11p/11r) vs. UMass Lowell (11/10/19) Jae'Sean Tate (13p/10r) vs. Wisconsin (2/23/17) JaQuan Lyle vs Rutgers (16p/12r/11a on 1/13/16) Kaleb Wesson (18p/10r) vs. SEMO (12/17/19) Kaleb Wesson (28p/10r) vs. Penn State (12/7/19) JaQuan Lyle (10p/11a) vs. Jackson St. (11/23/16) JaQuan Lyle (16p/12r/11a) vs. Rutgers (1/13/16) Keita Bates Diop (35/13); Kaleb Wesson (10/10)

vs. Illinois (2/4/18, W 75-67) Trebor Thompson (17p/17r) vs. Connecticut (12/10/16) Trevor Thompson (10p/13r), vs. FDU (12/3/16); (17p/17r) vs. Connecticut (12/10/16)

C.J. Jackson (20), Kaleb Wesson (27) vs. Rutgers (2/2/19) D'Angelo Russell (23), Jae'Sean Tate (20) at Rutgers (2/8/15)

Back to Back Gms Two Players with 20 Pts J. Sullinger (30), D. Thomas (22) vs. Purdue (3/9/12), J. Sullinger (24), D. Thomas (22) vs. Michigan (3/10/12) Keita Bates-Diop (24), Kam Williams (20), C.J. Jackson (20) SDSU (3/15/18)

> D. Lighty (26) and J. Sullinger (26), vs. Florida (11/16/10)

D. Russell (25) at Minnesota (1/6/15)

Justin Ahrens (25-2nd/29 for game) vs. lowa (2/26/19) Justin Ahrens (25-2nd/29 for game) vs. lowa (2/26/19) Keita Bates-Diop (27) at Iowa 1/4/18,

(32) vs. MSU 1/7/18, (26) vs. Maryland 1/11/18 Keita Bates-Diop (27) at Iowa 1/4/18,

(32) vs. MSU 1/7/18, (26) vs. Maryland 1/11/18 20, Duane Washington Jr. (20) vs.

Purdue Fort Wayne (11/11/18) 20/15, Jae'Sean Tate at Michigan (2/18/18) Deshaun Thomas (1/2-13/2013)

16 (half 2), JaQuan Lyle at Illinois (1/1/17)

vs. Villanova (11/13/19); Washington Jr. (14), K. Wesson (10), Muhammad (11), Walker (10), Carton (11)

vs. Iowa (2/26/19); A. Wesson (11), K. Wesson (18), Ahrens (29), Woods (13), Washington (10)

vs. Minnesota (12/2/18); A. Wesson (16), K. Wesson (15), C.J. Jackson (11), M. Jallow (11), K. Young (11), D. Washington Jr. (11)

vs. Minnesota (12/2/18); A. Wesson (16), K. Wesson (15), C.J. Jackson (11), M. Jallow (11), K. Young (11), D. Washington Jr. (11)

Bethune-Cookman (11/25/89) Jackson, Lee, Carter, Brown, Baker, Jent, Skelton

vs. Illinois (1/24/96)

at Indiana (2/23/18 2ot); Tate (12), Bates-Diop (24), Jackson (13), K. Wesson (12), Williams (15) at Creighton (11/15/16)

40 (67), vs. Robert Morris (11/10/17) 30 (51) vs. SEMO (12/17/19)

30 (50) Villanova (11/13/19); 30 (66) Stetson (11/18/19);

31 (58) vs. Purdue Fort Wayne (11/22/19)

in Overtime

20 or Fewer Field Goals

vs. Big Ten

15 or Fewer Field Goals

Starters Made 1st 15 Field Goals Att.

Team made 10-Consecutive FGs

Individual

Made 10+ consecutive 2 pt FGs Made 15+ consecutive 2 pt. FGs

10 Field Goals Made

10 Field Goals and Free Throws Made

Field Goal Attempts

40 or Fewer Attempts 70 Attempts 80 Attempts

Field Goal Percentage

70+ Percent Shooting 60+ Percent Shooting

vs. Bia Ten

Back to Back Games 60+ Pct. Shooting

Five-Consecuive gms 50+ FG Pct.

50+ Percent Shooting 30 Percent Shooting or Less 70+ Percent Shooting (half). vs. Big Ten

Individual

Perfect from the field (min. 10 made)

THREE-POINTERS

10 3-Pointers 10 3-pointers in a half 15 3-Pointers

Zero 3-Pointers Eight Players with a Made 3-pointer Three Players with 4 Made 3s in a game

Three-Point Attempts

35 or More Attempts 30 or More Attempts 25 or More Attempts

10 or Fewer Attempts Equal 3s and 2s

FREE THROWS

Team

25 Made Free Throws vs. Big Ten 30 Made Free Throws

Five or Fewer Made Free Throws

vs. Big Ten

15 Consecutive Made Free Throws Final 15 points scored from FT line Perfect from FT line (min 15 made)

Attempts

10 or Fewer Free Throws Attempted 30 Free Throws Attempted 40 Free Throws Attempted 50 Free Throws Attempted

Individual

10 Made Free Throws

REBOUNDS

Team

50 Rebounds 60 Rebounds 50 vs. Big Ten

Individual

10+ Rebounds 15 Rebounds 20 Rebounds 25 Rebounds

Three Players with 10 Rebounds 12+ Rebounds before halftime

ASSISTS

Team

30 or More Assists 25 or More Assists vs. Big Ten Five or Fewer Assists

Individual

10 Assists 15 Assists

Consecutive games with 10 or more

33 (69), Indiana (2/23/18 2ot) 20 (49), vs. Cincinnati (11/6/19) 17 (64), at Northwestern (3/6/19) 15 (46), vs. Syracuse (11/28/18)

vs. N. Florida (11/29/13): Scott (3-3), A. Williams (4-4), Smith Jr. (2-2), Craft (3-3), Ross (3-3) vs. William&Mary (12/9/17); (6 2s/4 3s) 19:18-12:24 (2nd)

10, K. Wesson vs Youngstown State (12/18/18)

17, Deshaun Thomas vs. SC Upstate (6, 12/14/11) and South Carolina (11, 12/17/11)

10 (14), Kaleb Wesson vs. Youngstown State (12/18/18) 10/11, Kaleb Wesson vs. Youngstown State (12/18/18)

37 (21), vs. Northwestern (1/29/11) 72 (27), vs. South Dakota State (3/15/18) 82 (45), vs. Marshall (11/25/16)

.714 (35-49), vs. Presbyterian (12/15/07) .607 (34-56), vs. Purdue Fort Wayne (11/11/18) .660 (31-47), at Wisconsin (12/2/17) .653 (32-49), vs. Marquette (11/18/14)

.617 (37-60), UMass-Lowell (11/14/14) (11/29-12/14/13 vs. UNF (.692), vs. Maryland (.521), vs. CCSU (.527), vs. Bryant (.525), vs. NDSU (.529)

.588 (30-51) vs. SEMO (12/17/19) .266 (17-64), at Northwestern (3/6/19) .708 (17-24/2nd) vs. High Point (12/29/18) .783 (18-23/1st) at Wisconsin (12/2/17)

10 (10), Jae'Sean Tate vs. Northeastern (11/19/17)

13/27, vs. SEMO (12/17/19) 12/18 (2) vs. Penn State (12/7/19) 15/28, vs. Purdue Fort Wayne (11/11/18) 0/11, at Indiana (3/2/14)

8, vs. Maryland (1/11/18) K. Wesson (4-6), Muhammad (4-5), Washington Jr. (4-6) vs. Penn State (W, 106-74)

40 (12), vs. South Dakota State (3/15/18) 30 (13), vs. Purdue Fort Wayne (11/22/19) 27 (13), vs. SEMO (12/17/19) 9 (5), at Wisconsin (2/1/14)

30 (37) vs. Penn State (12/7/19) 30 (37) vs. Penn State (12/7/19) 30 (37), vs. Penn State (12/7/19) 5 (7), at Maryland (2/23/19) 5 (7), at Maryland (2/23/19) 16 (16-16) vs. Penn State (1/25/18) vs. Stanford (11/24/17) W 79-71 16-16 vs. Penn State (1/25/18)

12/12 vs. Michigan State (3/15/19)

10 (10), vs. Michigan State (3/15/19) 37 (30) vs. Penn State (12/7/19) 42 (31), vs. Syracuse (3/24/12) 51 (38) vs. Ohio (11/12/13)

11 (13), Kaleb Wesson vs. Youngstown State (12/18/18)

51, vs. Robert Morris (11/10/17) 61, vs. Marshall (11/25/16) 51, at Illinois (1/28/16)

10, Kaleb Wesson (18p/10r) vs. SEMO (12/17/19) 15, Jae'Sean Tate (20p/15r) at Michigan (2/18/18)

22, Herb Williams vs. Marshall (11/28/77) 30, Jerry Lucas (3/9/62)

Carter, Jent, Robinson, vs. Tenn. State (12/17/90) 12, Trevor Thompson vs. Youngstown St. (12/20/16)

30, vs. VMI (11/23/11) 26, vs. UCLA (12/22/18) 25, vs. Maryland (1/11/18) 4, Michigan State (2/23/16)

10, Keyshawn Woods vs. UCLA (12/22/18) 16, Shannon Scott vs. Sacred Heart (11/23/14) Shannon Scott: 14 vs. Marguette (11/18/14); 16 vs. Sacred Heart (11/23/14)

3 consecutive games with 10 or more

Most assists in back to back games Sacred

Most assists in 3 consecutive games

TURNOVERS

Team

Five or Fewer Turnovers vs. Big Ten

STEALS

Team

10 or More vs. Big Ten

10+ in consecutive games 10+ in 3 consecutive games

15 or More 0 steals Individual

5 Steals

3 Players 3 or more

BLOCKS

10+ Blocks Team vs. Big Ten 0 Blocked Shots vs. Big Ten

6 players with at least 1 block 7 players with at least 1 block 3 players with at least 3 blocks

Individual

5 Blocks 10 Blocks

PLAYER USAGE

Six Players Used Seven Players Used Playing 40 Minutes (non-OT) Playing 45 Minutes (OT)

FOULS

Three Players Fouled Out

vs. Big Ten

MARGIN OF VICTORY

40-Point Victory vs. Big Ten 30-Point Victory vs. Big Ten

30+ Pt. Wins, Back-to-Back Home Games

3 30-point Big Ten wins, season

50-Point Victory 60-Point Victory 70-Point Victory 80-Point Victory

Halftime/Deficits

20+ Point Lead at Halftime vs. Big Ten 30-Point Lead at Halftime

30+ Deficit at Halftime 20+ Deficit at Halftime

10-Point Halftime Deficit Overcome 10-Point Deficit Overcome (any point)

20-Point Halftime Deficit Overcome 20-Point Deficit Overcome

15-19 Point Deficit Overcome

Shannon Scott: 11 vs UMass-Lowell (11/14/14); 14 vs. Marquette (11/18/14); 16 vs. Sacred Heart (11/23/14) 30, Shannon Scott: 14 vs. Marquette (11/18/14); 16 vs.

41, Shannon Scott: 11 vs UMass-Lowell (11/14/14); 14 vs. Marguette (11/18/14); 16 vs. Sacred Heart (11/23/14)

5 vs. Michigan State (1/5/19) 5 vs. Michigan State (1/5/19)

Heart (11/23/14)

12, vs. Indiana (3/14/19) 12, vs. Indiana (3/14/19)

10 vs. Illinois (1/3/15); 10 at Minnesota (1/6/15) 10 vs High Point (12/10/14); 10 vs. Morehead St. (12/13/14); 18 vs. NC A&T (12/17/14) 18, vs. NC A&T (12/17/14) vs. Michigan (2/16/16)

5, Musa Jallow vs. Purdue (1/23/19) Scott (3), Craft (3), Ravenel (3) vs. Minnesota (2/20/13)

10, at Wisconsin (1/12/17) 10. at Wisconsin (1/12/17) vs. Houston (3/24/19) vs. Maryland (1/18/19) at Nebraska (2/20/16) vs. North Carolina (12/20/14) Thompson (3), Bell (3), Bates-Diop (3) vs. Youngstown St. (12/20/16)

5, Keita Bates-Diop at Rutgers (1/14/18) 11, Ken Johnson, vs. Iowa (2/9/00)

vs. Michigan State (2/21/10) vs. Akron (3/15/16)

Andre Wesson vs. Iowa (2/26/19) Keita Bates-Diop at Indiana-OT (2/23/18)

A. Wesson, K. Wesson, Muhammad, vs. Michigan State (1/5/19)

A. Wesson, K. Wesson, Muhammad, vs. Michigan State (1/5/19)

107-61 (+46) vs. Purdue Fort Wayne (11/11/18) 102-62 (+40), vs. Northwestern (1/10/91) 80-48 (+32) vs. SEMO (12/17/19)

106-74 (+32) vs. Penn State (12/7/19) 80-48 (+32) vs. SEMO (12/17/19) 106-74 (+32) vs. Penn State (12/7/19)

vs. Northwestern (87-54), Nebraska (71-40), at Nebraska (79-45) in 2012 97-43 (+54) vs. High Point (12/10/14) 100-40, vs. UT Martin (12/27/10)

116-44, vs. Chicago State (11/30/91) 88-2, vs. Ohio (2/6/1903)

45-18 (+27), vs. Morgan State (11/29/19) 49-26 (+23), at Wisconsin (12/2/17) 47-17 (+30), vs. Northeastern (11/19/17)

48-18 (-30) at Indiana (1/10/16) 45-21 (-24) at Penn State (2/15/18)

-13, Michigan (12/4/17), down 43-30, W 71-62

-10 vs. YSU (12/18/18), down 14-4 12:53-1st W 75-56

-20, vs. Penn State (3/3/01)

-20, Michigan (12/4/17), down 43-23 1:31-1st W 71-62

-15, vs. Illinois (2/4/18), 30-15 (1st), W 75-67

VS. RANKED OPPONENTS

Ohio State Played a Ranked Opponent

74-49, at No. 7 North Carolina (12/4/19) Ohio State Win Ohio State Loss 74-59, No. 11 vs. Houston (3/24/19)

Ohio State Played an AP No. 1-Ranked Team

Ohio State Win Ohio State Loss

Ohio State Played an AP Top 5 Team

Ohio State Win Ohio State Loss vs. Big Ten

Ohio State Played an AP Top 10 Team

Ohio State Win Ohio State Loss

Ohio State was Ranked

AP Nn 1 AP Top 10

OVERTIME **Overtime Game**

Ohio State Home Win Ohio State Home Loss Ohio State Neutral Win Ohio State Neutral Loss Ohio State Away Win Ohio State Away Loss

Double Overtime Game

Ohio State Win Ohio State Loss

Triple Overtime Game

Ohio State Win Ohio State Loss **One-Point Games**

Ohio State Home Win Ohio State Home Loss Ohio State Neutral Win

Ohio State Neutral Loss

Ohio State Away Win

Ohio State Away Loss

OPENERS

Home Openers

Ohio State Win Ohio State Loss

Road Opener Ohio State Win

Ohio State Loss **Neutral Opener**

Ohio State Win

Ohio State Loss

80-64, vs. No. 1 Michigan State (1/7/18)

81-68, vs. No. 1 Indiana (2/10/13) 64-63, at No. 3 Purdue (2/7/18)

65-49, at No. 5 Michigan (1/29/19) 65-49, at No. 5 Michigan (1/29/19) 74-49, at No. 7 North Carolina (12/4/19)

77-70, vs. No. 6 Michigan St. (3/15/19)

No. 1, vs. Kentucky (3/25/11) No. 5, vs. SEMO (12/17/19)

72-63. Akron (3/16/16) 73-67, Wisconsin (3/10/19)

75-72, vs. Virginia Commonwealth (3/19/15)

67-66, vs. Butler (11/26/17) 80-78, at Indiana (2/23/18 2ot) 72-68, at Michigan State (1/7/14)

80-78, at Indiana (2/23/18 2ot) 74-72, vs. Siena (3/20/09)

93-92, vs. Purdue (3/5/81) 97-96, vs. Rutgers (12/30/78)

49-48, Wisconsin (2/25/07) 58-57, Nebraska (2/18/17) 69-68, vs. Michigan (3/22/07)

at Big Ten Tournament, Indianapolis 69-68 vs. Penn State (3/2/18) Big Ten Tournament, MSG in New York

71-70, at Penn State (2/28/17) 55-56, at Penn State (3/1/97)

64-56, vs. Cincinnati (11/6/19) 73-53, vs. Georgia Tech (12/16/03)

74-49, at No. 7 North Carolina (12/4/19) 55-75, at Connecticut (12/12/15)

77-67, vs. Illinois (12/5/18) United Center, Chicago 86-59, vs. No. 17 Gonzaga (11/23/17)

Veterans Coliseum, Portland, Oregon

THE LAST TIME AN OPPONENT...

Team

Scored 100 Points Scored 120 Points Scored 50 or Fewer Points Big Ten Opponent

Half

50 Points Scored at Halftime 60 Points Scored at Halftime 50 Points Scored in Fither Half By a Big Ten Opponent 60 Points Scored in Either Half 15 or Fewer Pts Scored before Half By a Big Ten Opponent 20 or Fewer Points Scored during a Half By a Big Ten Opponent

Individual

40+ Points by a Player 30+ Points by a Player Double-Double (Pts./Reb.) Triple-Double (Pts./Reb./Asts.) Two Players with 20 Points Three Players with 20 Points

Two Players with 25 Points

Player scored 20+ Points off the Bench

Double Figures

Five Players in Double Figures

By Big Ten Opponent

Six Players in Double Figures

Zero Players in Double Figures

FIELD GOALS

30 Field Goals By Big Ten Opponent in OT

20 or Fewer Field Goals By Big Ten Opponent

20 or Fewer FGs in back to back games

By Big Ten Opponents

15 or Fewer Field Goals By Big Ten Opponent 1-5 2-pt FGs made in a half

Field Goal Attempts

40 or Fewer Attempts 70+ Attempts By Big Ten Opponent 80 Attempts 90 Attempts

Field Goal Percentage

70 Percent Shooting 60 Percent Shooting by Big Ten Opponent 50 Percent Shooting by Big Ten Opponent Under 30 Pct. Shooting by Big Ten Opponent

Under 20 Pct. Shooting Under 20 Pct. Shooting/Half

THREE-POINTERS

10 3-Pointers By Big Ten Opponent 17 3-Pointers Most By Big Ten Opponent Zero 3-Pointers By Big Ten Opponent More 3s than 2s

Back to Back teams with more 3s than 2s

Equal 3s and 2s

Back to Back to Back with 10+ 3-Pointers

100, at Maryland (1/16/15) 113, LSU (2-0T) (1/15/10) 122, Indiana (2/2/59) 40, Youngstown St. (12/20/16) 46, vs. Penn State (1/26/16)

54, Indiana (3/4/17) 61, Illinois (2/17/88)

50 (2), Michigan State (1/5/19) 50 (2), Michigan State (1/5/19) 63 (2), Penn State (2/16/98) 14, Stetson (11/18/19) 15, at Rutgers (1/14/18)

18 (1), Morgan State (11/29/19) 18 (2), Minnesota (1/20/18)

43, Brandon Paul, Illinois (1/10/12) 35, Marcus Carr, Minnesota (12/15/19) Daniel Oturu (14p/13r), Minnesota (12/15/19) Zavier Simpson (11p/10r/12a), Michigan (1/29/19) Lamar Stevens (20), Josh Reaves (20), Penn State (2/7/19) Victor Oladipo (26), Cody Zeller (24),

Christian Watford(20), Indiana (2/10/13) Jarrett Stephens (25) and Joe Crispin (25),

Penn State (2/12/00)

23, Zach Morley, Wisconsin (3/11/05)

Maryland (1/18/19); Fernando (13), Smith (10), Cowan (20), Morsell (11), Wiggins (11).

Maryland (1/18/19); Fernando (13), Smith (10), Cowan (20), Morsell (11), Wiggins (11).

lowa (2/14/98); Davis (13), Galloway (13), Bowen (15), Oliver (12), McCausland (16), Luehrsmann (10)

Louisiana-Monroe (12/27/13)

31 (57), Minnesota (12/15/19) 31 (57), Minnesota (12/15/19) 31 (75), Illinois (2-OT) (3/13/10) 16 (60), vs. SEMO (12/17/19) 18 (57), vs. Northwestern (2/20/19) 19 (57), Cincinnati (11/6/19)

20 (61), UMass Lowell (11/10/19)

19 (62), Villanova (11/13/19);16(57), Stetson (11/18/19)

17 (54), Purdue Fort Wayne (11/22/19) 20 (51), Minnesota (12/2/18)

19 (58), Illinois (12/5/18) 14 (51), W. Carolina (11/21/16) 15 (53), at Illinois (2/15/14) 2 (17)-1st, at Cincinnati (11/7/18)

40 (18), Delaware State (12/19/09) 71 (23), Citadel (11/19/17) 73 (36), Wisconsin (1/12/17)

91 (36), George Mason (12/9/95) 91 (36), George Mason (12/9/95)

.733 (33-45), Michigan State (2/7/04) .667 (34-51), at Michigan State (3/5/16) .667 (34-51), at Michigan State (3/5/16) .517 (31-57), Minnesota (12/15/19)

.517 (31-57), Minnesota (12/15/19) .267 (17-62), vs. SEMO (12/17/19) .288 (17-59), at Rutgers (1/14/18) Consecutive Opps. Under 30 Pct. Shooting .275 (14-51) Western Carolina (11/21/16); 295 (18-61) Jackson State (11/23/16)

.185 (10-54) vs. La.-Monroe (12/27/13)

.172 (5-29/2nd) Michigan (12/4/17) OSU W 71-62

10 (29), Penn State (12/7/19)

10 (29), Penn State (12/7/19) 17 (35), UMBC (12/29/07) 16 (26), Purdue (2/7/98) 0/13, Minnesota (12/2/18) 0/13, Minnesota (12/2/18) 10/9, Villanova (11/13/19) 10/9 at No. 5 Louisville (12/2/14);

11/7 vs. Colgate (12/6/14) 8 each, Stetson (11/18/19) 13 (43) The Citadel (12/19/17); 13 (25) North Carolina (12/23/17) Three-Point Attempts

40 or More Attempts 43 (13) Citadel (11/19/17) 30 or More Attempts 30 (10) Villanova (11/13/19) 31 (11) Penn State (2/18/17) By Big Ten Opponent 29 (10) Penn State (12/7/19) 25 or More Attempts By Big Ten Opponent 29 (10), Penn State (12/7/19) 10 or Fewer Attempts 9, Jackson State (11/18/11) By Big Ten Opponent 5, Michigan State (2/15/11)

FREE THROWS

By Big Ten Opponent 30 Free Throws 5 or Fewer Made Free Throws By Big Ten Opponent

25 Free Throws Made

Perfect from Foul Line (at least 10 made)

O Free Throws

Attempts

5 or Fewer Free Throws Attempted By Big Ten Opponent 10 or Fewer Free Throws Attempted By Big Ten Opponent 30 Free Throws Attempted By Big Ten Opponent 40 Free Throws Attempted By Big Ten Opponent 0 free throws attempted

Individual

Perfect From Foul Line (min. 10 FTA) 20 Free Throws

15 Free Throws

REBOUNDS

Team

50 Rebounds 15 or Fewer Individual 10+ Rebounds 15+ Rebounds

ASSISTS Team

Five or Fewer Assists

Individual

10 Assists By Big Ten Opponent 15 Assists

TURNOVERS

Team

Five or Fewer Turnovers By Big Ten Opponent 25 Turnovers By Big Ten Opponent 30 Turnovers Individual

10 Turnovers

STEALS

Team

10 or More By Big Ten Opponent

Individual

5 Steals by a Player 5 Steals by 2 players

BLOCKS

10+ Team By Big Ten Opponent Zero Blocked Shots By Big Ten Opponent 3 Consecutive Games 0 Blocks 4 Consecutive Games 0 Blocks Back-to-Back Big Ten games 0 blocks

Individual

5 Blocks PLAYER USAGE

Six Players Used Seven Players Used

Playing 40 Minutes (non-OT) **FOULS** Three Players Fouled Out

Four Players Fouled Out Five Players Fouled Out

MARGIN OF VICTORY 30-Point Victory 40-Point Victory By Big Ten Opponent 30 (37), Michigan State (1/5/19) 30 (37), Michigan State (1/5/19) 30 (37), Michigan State (1/5/19) 4 (7), vs. Kent State (11/25/19) 4 (7), at Indiana (2/11/19) 15/15, Towson (11/15/04) 0 (0) Wisconsin (1/29/13)

5 (4), Samford (11/20/18) 5 (2), Penn State (1/26/16) 7 (4), vs. Kent State (11/25/19) 7 (4), at Indiana (2/11/19) 37 (30), Michigan State (1/5/19) 37 (30), Michigan State (1/5/19) 46, Wisconsin (2/6/02) 46, Wisconsin (2/6/02) Wisconsin (1/29/13)

10-10, Theo Pinson, North Carolina (12/23/17) 20 (22), Glenn Robinson, Purdue (2/23/94)

16 (18), D. Harris (2/14/04)

53, vs. North Carolina (12/20/14) 14, Presbyterian (12/15/07)

13, Daniel Oturu, Minnesota (12/15/19) 15, Bruno Fernando, Maryland (1/18/19)

5, vs. SEMO (12/17/19)

12, Zavier Simpson, Michigan (1/29/19) 10, Zavier Simpson, Michigan (1/29/19) 15, Tony Miller, Marquette (12/12/93)

5, at Northwestern (3/6/19) 5, at Northwestern (3/6/19) 25, Mercer (12/22/15) 27. Nebraska (1/21/12) 33, Denver (12/7/00)

10, Corey Hemphill, Tennessee Tech (11/24/98)

12. Houston (3/24/19) 12, Penn State (2/7/19)

6, Galen Robinson Jr., Houston (3/24/19)

5, Jamari Wheeler, Josh Reaves, Penn State (2/7/19)

12, Minnesota (1/8/17) 12, Minnesota (1/8/17) vs. SEMO (12/17/19) Northwestern (2/20/19) Mercer, SCSU, Minnesota (2015-16) Mercer, SCSU, Minnesota, Illinois (2015-16) Minnesota (12/30/15), Illinois (1/3/16)

7, A.J. Hammons, at Purdue (2/4/15)

Villanova (2/18/04) Northwestern (1/29/11)

Nike Sibande, Jake Wright, Miami, Ohio (12/30/17)

F. Howard, D. Marek, S. Bourama-Syracuse (11/28/18) Ndour, J. Smith, R. Johnson, Setty, Hall-Ohio (11/12/13) Ndour, J. Smith, R. Johnson, Setty, Hall-Ohio (11/12/13)

86-51 (+35), at Purdue (3/2/19) 112-71 (+41), BYU (12/22/65) 111-64 (+47), Illinois (2/10/56)

Halftime/Deficits

30-Point Lead at Halftime 20-Point Lead at Halftime By Big Ten Opponent Comback Win down 10+ at half Comeback Win After Trailing by 10+ Trailed OSU by 10+ (any point) Tailed OSU by 15+ (any point) Trailed OSU by 25+ (any point) Trailed OSU by 35+ (any point) Trailed OSU by 40+ (any point)

Trailed OSU by 45+ (any point)

48-18, Indiana (1/10/16) 48-20, at Purdue (3/2/19)

48-20, at Purdue (3/2/19)

12 (36-24) at Virginia (11/30/16) W 63-61 15 (54-39), 2nd 3:51, Butler (11/26/17) W 67-66-ot

32 (W 80-48), Final, vs. SEMO (12/17/19) 32 (W 80-48), Final, vs. SEMO (12/17/19)

32 (W 80-48), Final, vs. SEMO (12/17/19)

38 (W 80-48), 3:17(2) 78-40, vs. SEMO (12/17/19) 41 (W 85-46), 1:05(2) 85-44, 39 (W 85-46),

Purdue Fort Wayne (11/22/19) 46 (W 85-46), 3:56(2) 84-38, Purdue FW (11/22/19) 47 (W 86-51), 8:19(2) 77-30, Stetson (11/18/19)

MISCELLANEOUS-Ohio State

30+ Ohio State Bench Points by Opponent

40+ Bench Points 50± Rench Points

60+ Points in the Paint 50+ Points in the Paint

10+ Players Score

10+ Offensive Rebounds-Ind. 10 Steals and 10 Blocks

10 Assists and 10 Blocks

vs. Big Ten

10 Assists and 10 Steals

vs. Big Ten

10 Asts., 10 Steals, 10 Blocks

20 Assists and 10 Blocks

20 Assists and 10 Steals

vs. Big Ten

20 Asts., 10 Steals, 10 Blocks

vs. Big Ten

25+ Rebound Margin 25+Point Differential 1st to 2nd half

30+ FGs, 10+ 3s, 30 FTs in a game 10 Players with 10+ mins in a game

10 Players with 2+ Rebs in a game OSU more FT pts than 2-pt basket pts.

OSU player more assists than opponent OSU player with assists equal to opponent D.J. Carton (5) vs. SEMO (5) (12/17/19) OSU player made 1st career FGA

OSU player 1st made career FGA (3 ptr) OSU player outscores opp. in a half OSU player ties opp in total rebounds

OSU 0 bench points OSU More TOs than EGs OSU More 3FGs than 2FGs OSU Win when trailing at 5:00 (2nd half) OSU Loss when leading at 5:00 (2nd half) OSU started each half with a 12-0 run 2 OSU players outscore opponent

Back-to-Back Road wins vs. AP Top 25

Back-to-Back Home wins vs. AP Top 25

Two 25-pt wins vs. Top 10 in a season

Player with 15+ pts, 6 asts, 6 stls OSU went on 20-0 run Held Opponent Scoreless for 10+ Mins vs. Big Ten OSU with 0 Fast Break Points

OSU with 0 pts. off opp. Turnovers OSU Bench outscores Starters OSU Player was B1G POW

OSU Player was B1G FOW

OSU Player was both B1G POW and FOW D'Angelo Russell (1/26/15)

32 vs. SEMO (12/17/19) 41 Penn State (12/7/19)

41 Penn State (12/7/19)

53 vs. Purdue Fort Wayne (11/11/18)

66 vs. Robert Morris (11/10/17) 66 vs. Robert Morris (11/10/17)

10 vs. Penn State (12/7/19)

11 (18 total rebs.), Jared Sullinger at NW (2/29/12)

13/10 vs. Bryant (12/11/13)

17/11 vs. North Carolina (12/20/14)

13/13 vs. Michigan (2/6/07)

17/11 vs. Cleveland State (11/23/18)

19/10 at Wisconsin (12/2/17)

16/13/10 vs. Bryant (12/11/13)

22/11 vs. St. Francis, Pa. (11/28/09)

22/12 vs. Indiana (3/14/19)

22/12 vs. Indiana (3/14/19)

22/12/11 vs. St. Francis, Pa. (11/28/09)

35 (63-28) 15:31 (2) at Wisconsin (12/2/17) 28, (51-23) vs. Robert Morris (11/10/17)

+28, vs. Minnesota (2/22/14) 18 pts 1st, 46 pts 2nd

31/14/30 vs. Penn State (12/7/19)

10, vs. Morgan State (11/29/19)

10 vs. Purdue Fort Wayne (11/22/19)

38 FTs (38-51), 13 2-pters (26 pts)

vs. Ohio (11/12/13)

CJ Walker (6) vs. SEMO (5) (12/17/19)

D.J. Carton vs. Cincinnait (11/6/19); Alonzo Gaffney (3) vs UMass Lowell (11/10/19);

Ibrahima Diallo vs. Stetson (11/18/19) Alonzo Gaffney (3) vs UMass Lowell (11/10/19)

D. Thomas (18 pts) vs. Nebraska (17) (1/2/13) (1st) Jared Sulligner (18 rebs.), NW 18 rebs. at NW (2/29/12)

at Maryland (2/11/17)

vs. Michigan State (2/11/12), 15 TOs, 14 FGs

vs. Maryland (1/11/18) 17 3FGs, 15 2FGs (W, 91-69)

at Creighton (11/5/18), -1 (55-54), W 69-60

vs. Penn State (3/2/18), +3 (60-57), L 69-68

vs. La.-Monroe (12/27/13), 1st 12-0, 2nd 15-0

vs. La.-Monroe (12/27/13), 32 (Smith Jr.-17, Ross-15), ULM 31 (OSU W 71-31)

at No. 14 Wisconsin (W, 59-58, 2/1/14), at No. 17 Iowa (W, 76-69, 2/4/14)

vs. No. 23 Indiana (W, 82-70, 1/25/15),

vs. No. 16 Maryland (W, 80-56), 1/30/15)

vs. No. 10 Villanova (W, 76-5, 11/13/19);

at No. 7 North Carolina (W, 74-49, 12/4/19) Aaron Craft at Iowa (2/4/14): 17 pts, 6 asts, 6 stls

vs. Stetson (11/18/19) (20-0 in 1st half over 8:32) 10:41 vs. Stetson (11/18/19) 16:37-5:57 of 1st half)

11:31 vs. Illinois (2/4/18), last 10:11 (1st), 1st 1:20 (2nd)

vs. Gonzaga (11/23/17)

vs. Providence (11/17/16)

46/22 at Wisconsin (2/4/16)

Kaleb Wesson (11/18/19)

Kaleb Wesson (1/22/18)

MISCELLANEOUS-Opponent

0 Pts off Turnovers

Bia Ten

More TOs than FGs Big Ten

2X more TOs than FGs Both Teams 0 bench points

Both Teams 0 blocks O Fast Break Pts.

Both Teams O Fast Break Pts.

0 Bench Points

More Bench Points than Starters 2nd half with 1/2 of 1st half points No player with more than 2 FGs

10 Players with 10+ mins in a game

Both an OSU an OPP player with 10+ assists

vs. Michigan State (3/16/13) Stetson (11/18/19), 17 TOs, 16 FGs Minnesota (2/20/13), 24 TOs, 14 FGs Nebraska (1/21/12) 27 TOs, 13 FGs Ohio State at Illinois (1/10/12) Ohio State vs. Illinois (2/4/18) Purdue Fort Wayne (11/22/19); Kent State (11/25/19) Ohio State vs. Rutgers (3/8/17) Purdue (2/7/18) Penn State (12/7/19), 41 bench/33 starters) Wyoming (11/25/13, 34 1st half pts, 16 in 2nd half)

vs. La.-Monroe (12/27/13)

La.-Monroe (12/27/13)

12, La.-Monroe (12/27/13) 12, Shannon Scott (OSU); 10, Austin Williams,

NC A&T (12/17/14)



2019-20 OVERALL STATISTICS



2019-20 Ohio State Men's Basketball Ohio St. Combined Team Statistics (as of Dec 17, 2019) All games



RECORD:	OVERALL	HOME	AWAY	NEUTRAL
ALL GAMES	10-1	9-0	1-1	0-0
CONFERENCE	1-1	1-0	0-1	0-0
NON-CONFERENCE	9-0	8-0	1-0	0-0

					Total		3-Poir	nt	F-Thro	w		Rebou	ınds									
##	Player	gp-gs	min	avg	fg-fga	fg%	3fg-fga	3fg%	ft-fta	ft%	off	def	tot	avg	pf	dq	а	to	blk	stl	pts	avg
34	Wesson, Kaleb	11-11	283	25.7	47-101	.465	17-37	.459	46-58	.793	21	79	100	9.1	28	0	23	27	17	3	157	14.3
04	Washington Jr, Duane	9-8	206	22.9	37-71	.521	22-41	.537	7-10	.700	1	25	26	2.9	8	0	16	10	0	1	103	11.4
03	Carton, D.J.	11-0	244	22.2	41-80	.513	12-32	.375	24-34	.706	5	25	30	2.7	20	0	33	25	1	7	118	10.7
24	Wesson, Andre	9-3	237	26.3	24-54	.444	14-34	.412	18-22	.818	11	23	34	3.8	19	1	18	8	1	3	80	8.9
25	Young, Kyle	11-11	240	21.8	38-55	.691	2-4	.500	18-28	.643	21	50	71	6.5	16	0	11	3	6	6	96	8.7
32	Liddell, E.J.	11-0	184	16.7	31-59	.525	2-13	.154	24-33	.727	10	34	44	4.0	18	0	7	7	15	8	88	8.0
13	Walker, CJ	11-11	266	24.2	29-65	.446	10-26	.385	14-16	.875	4	23	27	2.5	21	0	40	19	0	15	82	7.5
01	Muhammad, Luther	11-11	253	23.0	25-55	.455	15-30	.500	17-24	.708	4	14	18	1.6	17	0	15	14	0	5	82	7.5
00	Gaffney, Alonzo	9-0	92	10.2	12-22	.545	1-6	.167	3-8	.375	5	18	23	2.6	17	1	2	10	1	0	28	3.1
10	Ahrens, Justin	9-0	106	11.8	9-26	.346	9-25	.360	1-2	.500	3	10	13	1.4	9	0	4	3	1	1	28	3.1
15	Diallo, Ibrahima	5-0	36	7.2	4-11	.364	0-0	.000	0-2	.000	7	6	13	2.6	6	0	0	4	2	0	8	1.6
40	Hummer, Danny	8-0	32	4.0	2-8	.250	2-6	.333	1-2	.500	1	2	3	0.4	3	0	5	3	0	4	7	0.9
42	Hookfin, Harrison	6-0	21	3.5	1-5	.200	0-1	.000	0-0	.000	3	2	5	0.8	0	0	0	5	0	1	2	0.3
	Team										23	18	41					5				
- <u></u>	Total	11	2200		300-612	.490	106-255	.416	173-239	.724	119	329	448	40.7	182	2	174	143	44	54	879	79.9
	Opponents	11	2200		222-642	.346	71-243	.292	109-169	.645	125	228	353	32.1	213	5	97	151	23	47	624	56.7

TEAM STATISTICS	OSU	OPP
SCORING	879	624
Points per game	79.9	56.7
Scoring margin	+23.2	-
FIELD GOALS-ATT	300-612	222-642
Field goal pct	.490	.346
3 POINT FG-ATT	106-255	71-243
3-point FG pct	.416	.292
3-pt FG made per game	9.6	6.5
FREE THROWS-ATT	173-239	109-169
Free throw pct	.724	.645
F-Throws made per game	15.7	9.9
REBOUNDS	448	353
Rebounds per game	40.7	32.1
Rebounding margin	+8.6	-
ASSISTS	174	97
Assists per game	15.8	8.8
TURNOVERS	143	151
Turnovers per game	13.0	13.7
Turnover margin	+0.7	-
Assist/turnover ratio	1.2	0.6
STEALS	54	47
Steals per game	4.9	4.3
BLOCKS	44	23
Blocks per game	4.0	2.1
ATTENDANCE	109154	30969
Home games-Avg/Game	9-12128	2-15484
Neutral site-Avg/Game	-	0-0

Score by Periods	1st	2nd	Totals
Ohio St.	400	479	879
Opponents	279	345	624

	Date	Opponent		Score	Att.
	11/06/19	CINCINNATI	W	64-56	13845
	11/10/19	UMASS LOWELL	W	76-56	11632
	11/13/19	VILLANOVA	W	76-51	16419
	11/18/19	STETSON	W	86-51	9774
	11/22/19	PURDUE FORT WAYNE	W	85-46	11609
	11/25/19	KENT ST.	W	71-52	8850
	11/29/19	MORGAN ST.	W	90-57	10947
	12/04/19	at North Carolina	W	74-49	21115
*	12/07/19	PENN ST.	W	106-74	12901
*	12/15/19	at Minnesota	L	71-84	9854
	12/17/19	SOUTHEAST MO. ST.	W	80-48	13177

^{* -} Conference game

2019-20 BIG TEN STATISTICS



2019-20 Ohio State Men's Basketball Ohio St. Combined Team Statistics (as of Dec 15, 2019) Conference games



RECORD:	OVERALL	HOME	AWAY	NEUTRAL
ALL GAMES	1-1	1-0	0-1	0-0
CONFERENCE	1-1	1-0	0-1	0-0
NON-CONFERENCE	0-0	0-0	0-0	0-0

					Tota	l	3-Poi	nt	F-Thr	ow	ı	Rebou	nds									
##	Player	gp-gs	min	avg	fg-fga	fg%	3fg-fga	3fg%	ft-fta	ft%	off	def	tot	avg	pf	dq	а	to	blk	stl	pts	avg
34	Wesson, Kaleb	2-2	53	26.5	13-29	.448	5-10	.500	9-11	.818	0	16	16	8.0	7	0	5	6	2	1	40	20.0
04	Washington Jr, Duane	1-1	30	30.0	5-7	.714	4-6	.667	0-0	.000	0	2	2	2.0	0	0	0	1	0	0	14	14.0
03	Carton, D.J.	2-0	46	23.0	7-15	.467	2-4	.500	11-13	.846	1	1	2	1.0	5	0	4	9	0	1	27	13.5
01	Muhammad, Luther	2-2	55	27.5	6-13	.462	6-8	.750	3-4	.750	1	1	2	1.0	5	0	5	2	0	2	21	10.5
24	Wesson, Andre	2-1	60	30.0	7-14	.500	2-6	.333	5-8	.625	2	3	5	2.5	6	0	2	2	0	0	21	10.5
32	Liddell, E.J.	2-0	31	15.5	5-10	.500	0-3	.000	9-10	.900	5	4	9	4.5	3	0	0	1	3	3	19	9.5
25	Young, Kyle	2-2	44	22.0	5-7	.714	0-0	.000	5-6	.833	4	7	11	5.5	3	0	1	1	0	0	15	7.5
13	Walker, CJ	2-2	58	29.0	4-15	.267	1-6	.167	5-6	.833	1	3	4	2.0	5	0	9	0	0	4	14	7.0
10	Ahrens, Justin	2-0	14	7.0	1-3	.333	1-3	.333	0-0	.000	0	1	1	0.5	2	0	0	0	0	1	3	1.5
40	Hummer, Danny	1-0	3	3.0	0-0	.000	0-0	.000	1-2	.500	0	0	0	0.0	0	0	0	0	0	1	1	1.0
00	Gaffney, Alonzo	2-0	6	3.0	1-1	1.000	0-0	.000	0-0	.000	0	0	0	0.0	2	0	0	0	0	0	2	1.0
	Team										6	7	13					1				
	Total	2	400		54-114	.474	21-46	.457	48-60	.800	20	45	65	32.5	38	0	26	23	5	13	177	88.5
	Opponents	2	400		56-116	.483	17-48	.354	29-40	.725	22	43	65	32.5	42	1	23	27	7	13	158	79.0

TEAM STATISTICS	OSU	OPP
SCORING	177	158
Points per game	88.5	79.0
Scoring margin	+9.5	-
FIELD GOALS-ATT	54-114	56-116
Field goal pct	.474	.483
3 POINT FG-ATT	21-46	17-48
3-point FG pct	.457	.354
3-pt FG made per game	10.5	8.5
FREE THROWS-ATT	48-60	29-40
Free throw pct	.800	.725
F-Throws made per game	24.0	14.5
REBOUNDS	65	65
Rebounds per game	32.5	32.5
Rebounding margin	+0.0	-
ASSISTS	26	23
Assists per game	13.0	11.5
TURNOVERS	23	27
Turnovers per game	11.5	13.5
Turnover margin	+2.0	-
Assist/turnover ratio	1.1	0.9
STEALS	13	13
Steals per game	6.5	6.5
BLOCKS	5	7
Blocks per game	2.5	3.5
ATTENDANCE	12901	9854
Home games-Avg/Game	1-12901	1-9854
Neutral site-Avg/Game	-	0-0

Score by Periods	1st	2nd	Totals
Ohio St.	75	102	177
Opponents	73	85	158

	Date	Opponent		Score	Att.
*	12/07/19	PENN ST.	W	106-74	12901
*	12/15/19	at Minnesota	L	71-84	9854

^{* -} Conference game

2019-20 COMPARISON STATISTICS



Ohio St. Team Game-by-Game Comparison (as of Dec 17, 2019) 2019-20 Ohio State Men's Basketball All games

Opponent	1st	2nd	Score Mar	Mar	Total FG		3-Pointers	3FG Pct	_	FI Pct	Rebounds		•	T/Over	Block	Steal	Fouls
CINCINNATI	19/26	45/30	64-56	8+	20-49/19-57		5-16/4-21	.313/.190		622/900	41/37	+4	6/6	15/14	2/1	2/6	18/27
UMASS LOWELL	38/25	38/31	76-56	+20	28-57/20-61		9-23/5-23	.391/.217		.500/.550	44/37			14/12	4/1	2/7	19/20
VILLANOVA	40/22	36/29	76-51	+25	30-50/19-62		9-16/10-30	.563/.333		.583/.429	35/35			10/12	6/4	0/9	11/16
STETSON	42/14	44/37	86-51	+35	30-66/16-57		10-27/8-22	.370/.364		.842/.579	48/37			9/17	9/1	5/4	18/15
PURDUE FORT WAYNE	42/25	43/21	85-46	+39	31-58/17-54		13-30/8-21	.433/.381		.714/.667	39/27			11/19	5/1	9/2	11/15
KENT ST.	35/23	36/29	71-52		21-48/21-57		7-19/6-25	.368/.240		.733/.571	41/27			15/13	1/2	4/5	18/24
MORGAN ST.	45/18	45/39	90-57	+33	30-63/21-56	.476/.375	9-25/2-11	.360/.182	21-26/13-20	.808/.650	43/31		12/6	10/15	2/1	4/1	15/22
North Carolina	29/27	45/22	74-49	+25	26-56/17-62		10-26/7-23	.385/.304		.800/.615	48/32			15/10	4/5	9/9	18/15
PENN ST.	46/35	60/39	106-74	+32	31-54/25-59		14-26/10-29	.538/.345		.811/.700	37/25			9/11	2/3	2/2	18/25
Minnesota	29/38	42/46	71-84	(13)	23-60/31-57		7-20/7-19	.350/.368		.783/.750	28/40			14/16	3/4	8/8	20/17
SOUTHEAST MO. ST.	35/26	45/22	80-48		30-51/16-60	.588/.267	13-27/4-19	.481/.211		.583/.857	44/25			21/12	0/9	4/3	16/17

Note: Game totals are displayed in the format TEAM/OPPONENT for each category







2019-20 HIGHS AND LOWS



2019-20 Ohio State Buckeyes
Ohio St. Team High/Low Analysis (as of Dec 18, 2019)
All games



Ohio St. - TEAM GAME HIGHS

POINTS	106		PENN ST. (12/07/19)
	90		MORGAN ST. (11/29/19)
FIELD GOALS MADE	31		PENN ST. (12/07/19)
	31		PURDUE FORT WAYNE (11/22/19)
FIELD GOAL ATTEMPTS	66		STETSON (11/18/19)
FIELD GOAL PERCENTAGE	.600	(30-50)	VILLANOVA (11/13/19)
3 PT FIELD GOALS MADE	14		PENN ST. (12/07/19)
3 PT FG ATTEMPTS	30		PURDUE FORT WAYNE (11/22/19)
3 PT FG PERCENTAGE	.563	(9-16)	VILLANOVA (11/13/19)
FREE THROWS MADE	30		PENN ST. (12/07/19)
FREE THROW ATTEMPTS	37		PENN ST. (12/07/19)
FREE THROW PERCENTAGE	.842	(16-19)	STETSON (11/18/19)
REBOUNDS	48		at North Carolina (12/04/19)
	48		STETSON (11/18/19)
ASSISTS	23		SOUTHEAST MO. ST. (12/17/19)
STEALS	9		PURDUE FORT WAYNE (11/22/19)
BLOCKED SHOTS	9		STETSON (11/18/19)
TURNOVERS	21		SOUTHEAST MO. ST. (12/17/19)
FOULS	20		at Minnesota (12/15/19)

Opponent - GAME HIGHS

POINTS	84		at Minnesota (12/15/19)
	74		PENN ST. (12/07/19)
FIELD GOALS MADE	31		at Minnesota (12/15/19)
FIELD GOAL ATTEMPTS	62		at North Carolina (12/04/19)
	62		VILLANOVA (11/13/19)
FIELD GOAL PERCENTAGE	.544	(31-57)	at Minnesota (12/15/19)
3 PT FIELD GOALS MADE	10		PENN ST. (12/07/19)
	10		VILLANOVA (11/13/19)
3 PT FG ATTEMPTS	30		VILLANOVA (11/13/19)
3 PT FG PERCENTAGE	.381	(8-21)	PURDUE FORT WAYNE (11/22/19)
FREE THROWS MADE	15		at Minnesota (12/15/19)
FREE THROW ATTEMPTS	23		CINCINNATI (11/06/19)
FREE THROW PERCENTAGE	.857	(12-14)	SOUTHEAST MO. ST. (12/17/19)
REBOUNDS	40		at Minnesota (12/15/19)
ASSISTS	16		at Minnesota (12/15/19)
STEALS	8		at Minnesota (12/15/19)
BLOCKED SHOTS	5		at North Carolina (12/04/19)
TURNOVERS	19		PURDUE FORT WAYNE (11/22/19)
FOULS	27		CINCINNATI (11/06/19)

Ohio St. - GAME LOWS

POINTS	64		CINCINNATI (11/06/19)
	71		KENT ST. (11/25/19)
	71		at Minnesota (12/15/19)
FIELD GOALS MADE	20		CINCINNATI (11/06/19)
FIELD GOAL ATTEMPTS	48		KENT ST. (11/25/19)
FIELD GOAL PERCENTAGE		(23-60)	
3 PT FIELD GOALS MADE	5		CINCINNATI (11/06/19)
3 PT FG ATTEMPTS	16		CINCINNATI (11/06/19)
	16		VILLANOVA (11/13/19)
3 PT FG PERCENTAGE	.313	(5-16)	
FREE THROWS MADE	7		VILLANOVA (11/13/19)
	7		SOUTHEAST MO. ST. (12/17/19)
FREE THROW ATTEMPTS	12		VILLANOVA (11/13/19)
	12		SOUTHEAST MO. ST. (12/17/19)
FREE THROW PERCENTAGE	.500	(11-22)	
REBOUNDS	28		at Minnesota (12/15/19)
ASSISTS	9		CINCINNATI (11/06/19)
STEALS	2		CINCINNATI (11/06/19)
	2		UMASS LOWELL (11/10/19)
BLOCKED SHOTS	1		KENT ST. (11/25/19)
TURNOVERS	9		STETSON (11/18/19)
	9		PENN ST. (12/07/19)
FOULS	11		VILLANOVA (11/13/19)
	11		PURDUE FORT WAYNE (11/22/19)

Opponent - GAME LOWS

POINTS	46		PURDUE FORT WAYNE (11/22/19)
	48		SOUTHEAST MO. ST. (12/17/19)
FIELD GOALS MADE	16		STETSON (11/18/19)
	16		SOUTHEAST MO. ST. (12/17/19)
FIELD GOAL ATTEMPTS	54		PURDUE FORT WAYNE (11/22/19)
FIELD GOAL PERCENTAGE	.267	(16-60)	SOUTHEAST MO. ST. (12/17/19)
3 PT FIELD GOALS MADE	2		MORGAN ST. (11/29/19)
3 PT FG ATTEMPTS	11		MORGAN ST. (11/29/19)
3 PT FG PERCENTAGE	.182	(2-11)	MORGAN ST. (11/29/19)
FREE THROWS MADE	3		VILLANOVA (11/13/19)
FREE THROW ATTEMPTS	6		PURDUE FORT WAYNE (11/22/19)
FREE THROW PERCENTAGE	.429	(3-7)	VILLANOVA (11/13/19)
REBOUNDS	25		PENN ST. (12/07/19)
	25		SOUTHEAST MO. ST. (12/17/19)
ASSISTS	5		STETSON (11/18/19)
	5		SOUTHEAST MO. ST. (12/17/19)
STEALS	0		VILLANOVA (11/13/19)
BLOCKED SHOTS	0		SOUTHEAST MO. ST. (12/17/19)
TURNOVERS	10		at North Carolina (12/04/19)
FOULS	15		STETSON (11/18/19)
	15		PURDUE FORT WAYNE (11/22/19)
	15		at North Carolina (12/04/19)
			, , , ,

Ohio St. - INDIVIDUAL GAME HIGHS

Points	28		Wesson, Kaleb vs Penn St. (12/07/19)
	19		Carton, D.J. at Minnesota (12/15/19)
	19		Wesson, Andre vs Morgan St. (11/29/19)
Field Goals Made	9		Wesson, Kaleb vs Penn St. (12/07/19)
Field Goal Att.	16		Wesson, Kaleb vs Penn St. (12/07/19)
FG Pct (min 5 made)	1.000	(5-5)	Young, Kyle vs Stetson (11/18/19)
3-Point FG Made	4		Washington Jr, Duane vs Penn St. (12/07/19)
	4		Wesson, Kaleb vs Penn St. (12/07/19)
	4		Muhammad, Luther vs Penn St. (12/07/19)
	4		Washington Jr, Duane at North Carolina (12/04/19)
	4		Wesson, Andre vs Morgan St. (11/29/19)
	4		Washington Jr, Duane vs Villanova (11/13/19)
3-Point FG Att.	8		Washington Jr, Duane at North Carolina (12/04/19)
3-Pt FG Pct (min 2 made)	1.000	(4-4)	Wesson, Andre vs Morgan St. (11/29/19)
	1.000	(3-3)	Ahrens, Justin vs Purdue Fort Wayne (11/22/19)
	1.000	(2-2)	Muhammad, Luther vs Villanova (11/13/19)
	1.000	(2-2)	Liddell, E.J. vs Villanova (11/13/19)
Free Throws Made	7		Wesson, Andre vs Morgan St. (11/29/19)
	7		Muhammad, Luther vs Kent St. (11/25/19)
	7		Wesson, Kaleb vs Stetson (11/18/19)
Free Throw Att.	8		Wesson, Kaleb vs Kent St. (11/25/19)
	8		Wesson, Kaleb vs Stetson (11/18/19)
	8		Wesson, Kaleb vs UMass Lowell (11/10/19)
FT Pct (min 3 made)	1.000	(7-7)	Wesson, Andre vs Morgan St. (11/29/19)
	1.000	(7-7)	Muhammad, Luther vs Kent St. (11/25/19)
	1.000	(6-6)	Liddell, E.J. at Minnesota (12/15/19)
	1.000	(6-6)	Wesson, Kaleb vs Penn St. (12/07/19)
	1.000	(6-6)	Wesson, Kaleb vs Morgan St. (11/29/19)
	1.000	(6-6)	Walker, CJ vs Cincinnati (11/06/19)
	1.000	(4-4)	Liddell, E.J. at North Carolina (12/04/19)
	1.000	(4-4)	Wesson, Kaleb vs Purdue Fort Wayne (11/22/19)
	1.000	(3-3)	Liddell, E.J. vs Morgan St. (11/29/19)
Rebounds	13	. ,	Wesson, Kaleb vs UMass Lowell (11/10/19)
	13		Young, Kyle vs Cincinnati (11/06/19)
Assists	7		Walker, CJ vs Penn St. (12/07/19)
	7		Walker, CJ vs Villanova (11/13/19)
Steals	4		Walker, CJ vs Purdue Fort Wayne (11/22/19)
Blocked Shots	4		Liddell, E.J. vs Stetson (11/18/19)
	4		Wesson, Kaleb vs Villanova (11/13/19)
Turnovers	6		Wesson, Kaleb at Minnesota (12/15/19)
	6		Wesson, Kaleb at North Carolina (12/04/19)
Fouls	5		Wesson, Andre vs Kent St. (11/25/19)
	5		Gaffney, Alonzo vs Stetson (11/18/19)

OPPONENT INDIVIDUAL GAME HIGHS

Points	35		Marcus Carr at Minnesota (12/15/19)
	19		Izaiah Brockington vs Penn St. (12/07/19)
	19		Danny Pippen vs Kent St. (11/25/19)
Field Goals Made	12		Marcus Carr at Minnesota (12/15/19)
Field Goal Att.	17		Marcus Carr at Minnesota (12/15/19)
FG Pct (min 5 made)	.857	(6-7)	Marcus DeBerry vs Purdue Fort Wayne (11/22/19)
3-Point FG Made	4		Cole Anthony at North Carolina (12/04/19)
	4		Rob Perry vs Stetson (11/18/19)
3-Point FG Att.	10		Danny Pippen vs Kent St. (11/25/19)
3-Pt FG Pct (min 2 made)	1.000	(2-2)	Antonio Williams vs Kent St. (11/25/19)
Free Throws Made	8		Marcus Carr at Minnesota (12/15/19)
Free Throw Att.	9		Marcus Carr at Minnesota (12/15/19)
	9		Jarron Cumberland vs Cincinnati (11/06/19)
FT Pct (min 3 made)	1.000	(4-4)	Connor Withers vs UMass Lowell (11/10/19)
	1.000	(3-3)	Quatarrius Wilson vs Southeast Mo. St. (12/17/19)
	1.000	(3-3)	Kyson Rawls vs Morgan St. (11/29/19)
	1.000	(3-3)	Jeremiah Davenport vs Cincinnati (11/06/19)
Rebounds	13		Daniel Oturu at Minnesota (12/15/19)
Assists	7		Marcus Carr at Minnesota (12/15/19)
Steals	4		Connor Withers vs UMass Lowell (11/10/19)
	4		Chris McNeal vs Cincinnati (11/06/19)
Blocked Shots	3		Jermaine Samuels vs Villanova (11/13/19)
Turnovers	5		Marcus Carr at Minnesota (12/15/19)
	5		Philip Whittington vs Kent St. (11/25/19)
	5		Matt Holba vs Purdue Fort Wayne (11/22/19)
	5		Luka Maziashvili vs UMass Lowell (11/10/19)
Fouls	5		Lamar Stevens vs Penn St. (12/07/19)
	5		Philip Whittington vs Kent St. (11/25/19)
	5		Tervell Beck vs Kent St. (11/25/19)
	5		Mahamadou Diawara vs Stetson (11/18/19)
	5		Chris Vogt vs Cincinnati (11/06/19)

CHARTING THE 2019-20 BUCKEYES

Halftime Leads:	OSU	9	OSU Record	9-0
	Орр.	2	OSU Record	2-0
	Ties		OSU Record	
Rebound Advantage:	OSU	9	OSU Record	9-0
	Орр.	1	OSU Record	0-1
	Ties	1	OSU Record	1-0
Bench Scoring Advantage	OSU	10	OSU Record	9-1
	Орр.	1	OSU Record	1-0
	Ties		OSU Record	
Bench Scoring Totals	OSU	343		
	Орр.	165		
	OSU Margin	178		

Starting Combinations (G, G, C, F, F) and Records	All Games	Big Ten		
Walker, Muhammad, K. Wesson, Young, A. Wesson	2-1	0-1		
Walker, Muhammad, K. Wesson, Young, Washington Jr.	8-0	1-0		

Point Differential												
Margin	8	13	19	20	25	32	33	35	39			
Wins	1	0	1	1	2	2	1	1	1			
Losses	0	1	0	0	0	0	0	0	0			

Ohio	Ohio State in the 2019-20 Polls										
Date	Associated Press	ESPN/ USA Today									
Preseason	18	16									
Nov. 11	16										
Nov. 18	10	9									
Nov. 25	10	9									
Dec. 2	6	6									
Dec. 9	3	2									
Dec. 16	5	4									



Scoring	Muhammad	Carton	K. Wesson	Walker	Young	A. Wesson	Jallow	Washington Jr.	Liddell	Ahrens	Gaffney	Totals
Double-Figure Games	4	7	10	4	4	3		4	2		1	39
20-29-Point Games												
30-Point Games												
Game-High Honors			3		1	1		2				7
Team-High Honors		2	5		2	1		2				12
Rebounding	Muhammad	Carton	K. Wesson	Walker	Young	A. Wesson	Jallow	Washington Jr.	Liddell	Ahrens	Gafney	Totals
Double-Figure Games			4		2							6
Game-High Honors			8		2	1						11
Team-High Honors			9		2	1		1				13
Assists	Muhammad	Carton	K. Wesson	Walker	Young	A. Wesson	Jallow	Washington Jr.	Liddell	Ahrens	Gafney	Totals
Game-High Honors		1	1	5		2		2				11
Team-High Honors	1	2	3	6		2		2				16
Double-Doubles (Pts/Rebs)			4		2							6
Triple-Doubles (Pts/Reb/Ast)												

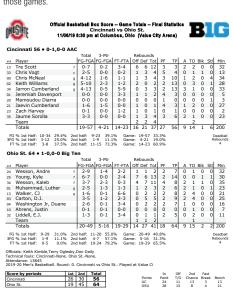
2019-20 BOX SCORES

Game 1 No. 18 Ohio State 64, Cincinnati 56 Nov. 6, 2019, Columbus

COLUMBUS -- The No. 18 Ohio State men's basketball team opened its 2019-20 season with a 64-56 victory over Cincinnati at Value City Arena. The Buckeyes also opened the 2018-19 season with a 64-56 win over the Bearcats. Kyle Young notched his firstcareer double-double, going for 14 points and 13 boards, to pace the Buckeyes while D.J. Carton added nine points and Kaleb Wesson. went for eight points and 11 boards, Jarron Cumberland and Keith Williams led Cincinnati with 13 points apiece while Chris McNeal chipped in with 10. The Buckeyes struggled out of the gate, falling behind 6-0 before a Young dunk on the fast break made it 6-2 at the 12:20 mark of the opening half. A guick 5-0 Ohio State spurt gave the Buckeyes their first lead at 10-11 but, after the contest was knotted at 15-all, the Bearcats closed the half on an 11-4 run to take a 26-19 lead into the half. Ohio State came out of the break on a roll, opening the half with a 14-3 run spurred on by a pair of Kaleb Wesson 3-pointers, to take a 33-29 lead with 13:17 left to play. The Buckeye lead grew to nine at 52-43 on a Luther Muhammad 3-pointer with 7:12 remaining but Cincinnati answered with an 8-1 run over the next 3:32 to cut their deficit to 53-31 with 4:40 to go. After the teams exchanged baskets, Ohio State scored the next five points to put the contest out of reach at 60-53 with less than a minute remaining.

Notes:

- Ohio State improved to 8-4 all-time against the Bearcats.
- Eight players scored for the Buckeyes: Kyle Young (14), D.J. Carton (9), Kaleb Wesson (8), CJ Walker (8), Duane Washington Jr. (7), Andre Wesson (7), Luther Muhammad (6), and E.J. Liddell.
- Ohio State shot 9-29 (.310) then improved to 11-20 (.550) in the second half.
- Ohio State opened the season against Cincinnati last season at Fifth-Third Arena. The final score of 64-56 exactly matched the score of the game last year.
- Ohio State is 28-1 vs. Ohio teams since the 1995-96 season.
- Ohio State is 28-15 all-time vs. teams representing the American Athletic Conference.
- In season-opening games, Ohio State is 99-21 all-time and 102-17 in the first home game of the season.
- The game vs. UC was the second earliest opener in Ohio State history (Nov. 6), second only to the Nov. 5 season starter vs. Towson State in 2005.
- Ohio State observed a moment of silence pregame in honor of Buckeyes great John Haylicek, who died at age 79 in April.
- Jerry Lucas, who led the Buckeyes to the 1960 NCAA title, three-consecutive NCAA title game appearances (1960-62) and was a three-time first team All-American and two-time national player of the year, was on hand for the game vs. the Bearcats.
- With Kyle Young's first career double double (14 pts /13 rebs.) Ohio State has 915 D-Ds all-time and own a record of 641-274 in those games.



Last FG - UC 2nd-00:52, OSU 2nd-03:39. Largest lead - UC by 8 1st-01:05, OSU by 9 2nd-07:12. UC led for 22:01. OSU led for 17:22. Game was tied for 00:37

Game 2 No. 18 Ohio State 76, **UMass Lowell 56** Nov. 10, 2019, Columbus

COLUMBUS -- The No. 18 Ohio State men's basketball team defeated UMass Lowell, 76-56, at Value City Arena. Kaleb Wesson led five Buckeyes in double figures with his seventh career doubledouble, going for 13 points, 13 rebounds and five assists. D.J. Carton added 13 points and four assists while Luther Muhammad poured in 11. Obadiah Noel led UMass Lowell with 15 points while Connor Withers came off the bench to tally a double-double with 10 points and 11 boards. UMass Lowell scored the first six points of the game but the Buckeyes responded to score the next seven, taking a 7-6 lead on a Muhammad layup with 15:43 to play in the opening half. A Christian Lutete layup gave the River Hawks a 10-9 advantage with 14:30 remaining but Alonzo Gaffney responded with a 3-pointer for the Buckeyes, who connected on 10 of their 18 shots from the field the rest of the half to take a 38-25 lead into the break. Kaleb Wesson led the Buckeyes with 11 points, 11 rebounds and four assists while Carton scored seven points in the opening half. Withers led the River Hawks with six points in the first 20 minutes.

Notes:

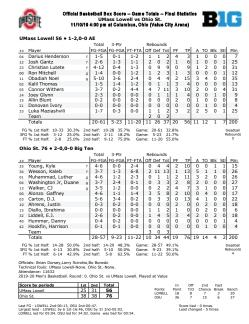
- Five players scored in double digits for the Buckeyes: Alonzo Gaffney (10), Kyle Young (10), Luther Muhammad (11) D.J. Carton (13), and Kaleb Wesson (13).
- The last time Ohio State placed five in double figures was vs. Iowa (2/26/19); Andre Wesson (11), Kaleb Wesson (18), Justin Ahrens (29), Keyshawn Woods (13) and Duane Washington, Jr. (10)
- Ohio State has alllowed 20 or fewer field goals in each of the first two games. Cincinnati made 19 buckets, UMass Lowell 20.
- The last time the Buckeyes allowed 20 or fewer field goals in back to back games was in 2018: 20(51), vs. Minnesota (12/2/18) and 19(58) vs. Illinois (12/5/18)
- Freshman Alonzo Gaffney made his first appearance as a Buckeye vs. the River Hawks. He sank his first career field goal attempt, a 3-pointer from the left corner. Duane Washington Jr. was the last to knock down his first shot from 3-pont range, last year in the opener at Cincinnati.
- With Kaleb Wesson's double-double (13 pts./13 rebs.). Ohio State has 916 D-Ds all-time and own a record of 642-274 in those
- Wesson's D-D was his seventh of his career and first this season. Ohio State is 7-0 when he records a D-D.
- Kaleb Wesson had a double-double in the first half with 11 points and 11 rehounds. Jae'Sean Tate was the last Buckeye with a first half double-double vs. Wisconsin (2/23/17) with 13 points and
- Wesson surpassed 400 career rebounds with his 13 total rebounds and now has 408 in his career.

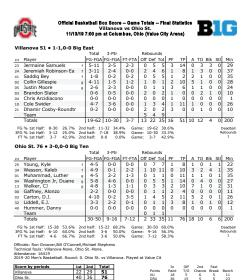
Game 3 No. 16 Ohio State 76, No. 10 Villanova 51 Nov. 13, 2019, Columbus

COLUMBUS -- The No. 16 Ohio State men's basketball raced out to an early 16-point lead and never looked back on its way to a 76-51 win over No. 20 Villanova in a Gavitt Tipoff Games matchup at Value City Arena. Duane Washington Jr. led five Buckeyes in double figures with 14 points to go along with five rebounds while Luther Muhammad added 11 points and D.J. Carton went for 11 points, five boards and five assists. Kaleb Wesson recorded his secondconsecutive double-double with 10 points and 11 rebounds while CJ Walker scored 10 points and dished out a game-high seven assists. Jermaine Samuels led Villanova with 14 points while Cole Swider added 11 and Collin Gillespie scored 10. The Ohio State onslaught started early as the Buckeyes connected on their first six shots, including three 3-pointers from Washington Jr. and another from Walker, to take a 19-3 lead after an E.J. Liddell layup at the 15:41 mark of the opening half. The Buckeyes held a 21-7 lead with 14:16 left to play, then held Villanova to two for its next 18 from the field in building a 40-13 lead with 2:26 remaining before halftime

Notes:

- Five players scored in double figures for Ohio State: Duane Washington Jr. (14), Luther Muhammad (11), D.J. Carton (11), Kaleb Wesson (10) and CJ Walker (10).
- It's the second time this season the Buckeyes have placed five in double-figures offensively (UMass Lowell)
- The game was part of the Gavitt Tipoff Games. With the win, the Buckeyes are now 3-0 in the event.
- Ohio State's all-time record against Villanova improves to 3-1.
- The Buckeyes shot 30-for-50 (.600), while holding Villanova to 19-for-62 (.306).
- The last time Ohio State connected on 60% of its shots was vs. Purdue Fort Wayne (11/11/18). OSU went 34-56 (.607).
- The last time Ohio State beat an AP Top 10 team was 2/7/18 against No. 3 Purdue when the Buckeyes won 64-63 in West Lafayette.
- The last time Ohio State beat an AP Top 10 team at home was 1/7/18 against No. 1 Michigan State. The Buckeyes won 80-64.
- The 25-point margin of victory over an AP Top 10 team is the largest since 3/6/11 when Ohio State beat No. 10 Wisconsin 93-65. This is the Buckeyes' second largest margin of victory over a Top 10 team.
- Duane Washington Jr. scored 14 points to record a season high.
- Washington went 4-for-6 (.667) on 3FGs for a season-high four made 3-pointers. He went 3-for-5 (.600) on 3-pointers in the first half.





Last FG - VU 2nd-01:36, OSU 2nd-00:36. Largest lead - VU None, OSU by 30 2nd-08:34. VU led for 00:00. OSU led for 39:39. Game was tied for 00:21.

Game 4 No. 10 Ohio State 86, Stetson 51 Nov. 18, 2019, Columbus

COLUMBUS -- The No. 10 Ohio State men's basketball team picked up an 86-51 victory over Stetson at Value City Arena. Kyle Young paced Ohio State with his second-career double-double with 15 points and 10 rebounds while Kaleb Wesson went for 13 points and eight boards and D.J. Carton scored 10 points and dished out five assists. Eleven Buckeyes scored in the win. Rob Perry led Stetson with 17 points and eight rebounds. The Buckeye defense was the story of the opening half as Ohio State held a 42-14 lead after 20 minutes. After Ohio State scored the first eight points of the game, a Christiaan Jones 3-pointer got the Hatters on the board at the 16:37 mark of the opening half. The Buckeyes would then go on to score the next 20 points, holding Stetson scoreless over the next 10:40 before a Rob Perry free throw made it 28-4 with 5:57 remaining. Ohio State went on another run, this time a 14-4 spurt, to extend the lead to 42-8 with 1:21 left to play before Jones connected on a pair of 3-pointers late in the half to make it a 28-point game at the break. Nine Buckeyes scored in the opening 20 minutes, led by Kaleb Wesson with nine points, while Ohio State held the Hatters to 14.3 percent (4-for-28) shooting. Perry paced Stetson with seven points at the half.

Notes:

- Ohio State had three players in double figures: Kyle Young (15), Kaleb Wesson (13) and D.J. Carton (10).
- The last time an opponent scored 15 or fewer points before half was 15 at Rutgers (1/14/18). Stetson was held to 14 at the half.
- With Ibrahima Diallo's bucket, three of Ohio State's freshmen this season have made their first field goal attempts, Carton a two vs. Cincinnati, Gaffney a three vs. UMass Lowell and Diallo a two vs. Stetson
- The last 40-point lead in a game was against Purdue Fort Wayne (11/11/18) with a 46-point lead and a final score of 107-61.
- The last time the OSU bench scored more than 40 points was 43 against Indiana on 3/14/19. Buckeye players scored 41 points off the bench against Stetson.
- The last time Ohio State had a 20-point lead at half was 43-21 (+22) against South Carolina State (11/18/18). Buckeyes led Stetson 42-14 (+26) at the half.
- Andre Wesson had six points in his first game back since being injured (right eye vs. Cincinnati 11/6/19)
- Kyle Young recorded a double-double with 15 points and 10 rebounds, his second of the season and for his career.
- Kaleb Wesson put up 13 points, tying his season high.
- Ibrahima Diallo scored his first points on his first field goal attempt. Diallo ended the game with six points.
- Diallo pulled down a season high five rebounds.
- E.J. Liddell's eight points and five rebounds tied his previous season highs from the game against Villanova (11/13/19).
- Harrison Hookfin scored his first career points, a two, in the career-high six minutes he played.

Game 5 No. 10 Ohio State 85, **Purdue Fort Wavne 46** Nov. 22, 2019, Columbus

COLUMBUS -- The No. 10 Ohio State men's basketball team topped Purdue Fort Wayne, 85-46, at Value City Arena. With the win, which was head coach Chris Holtmann's 50th at the helm, the Buckeyes move to 5-0 on the year while the Mastodons drop to 2-5. Kaleb Wesson led Ohio State with 15 points and seven boards while D.J. Carton added 13 and CJ Walker chipped in with 11 points and a game-high four steals as 11 Buckeyes found the scoring column. Marcus DeBerry scored 16 for Purdue Fort Wayne while Brian Patrick added 13. Ohio State scored the first five points of the game and held a 9-7 lead at the 16:36 mark of the first half after a DeBerry 3-pointer for the Mastodons. The Buckeyes followed with a 16-0 run over a 6:46 spurt to take a 25-7 advantage on a Duane Washington Jr. 3-pointer with 9:25 remaining. Ohio State extended its lead to as many as 21 twice in the final three minutes of the first half before Purdue Fort Wayne scored the final four points of the half as the Buckeyes held a 42-25 lead at the break. Ohio State connected on 10 of its first 14 attempts from the field in the second half on its way to a 27-7 run and a 69-32 advantage with 9:27 remaining. The 3-point ball, including three in a three-minute spurt from Justin Ahrens, then pushed the Buckeye lead to a game-high 46 at 84-38 with 3:56 left to play as Ohio State came away with the convincing victory

Notes:

- Three players scored in double-digits for the Buckeyes: Kaleb Wesson (15), D.J. Carton (13) and CJ Walker (11).
- Ohio State's bench outscored Purdue Fort Wayne's bench 40-7. This is back-to-back games with 40-plus bench points.
- Ohio State held the Mastodons to 17 made field goals, marking the first time since at least 1996 that Ohio State limited five consecutive opponents to 20 or fewer made field goals.
- Ohio State shot 10-for-14 (.714) 3FG in the second half.
- This was Holtmann's second matchup against Purdue Fort Wayne. His record improves to 2-0.
- Luther Muhammad passed 100 career rebounds with four, giving him a total of 103.
- C.J. Walker had three 3-pointers, going 3-for-4 (.750) from be-
- Duane Washington Jr. had a season- and career-high five assists, surpassing his four at Maryland (2/23/19).
- Kaleb Wesson had a season-high three three-pointers.
- Kyle Young had four assists, tying his previous career high vs. Michigan State (3/15/19).
- Justin Ahrens was perfect from the floor, shooting 3-3 in threepointers. His nine points tie his season high.
- E.J. Liddell's eight points and five rebounds tied his previous season high from the games against Stetson (11/18/19) and Villanova (11/13/19).

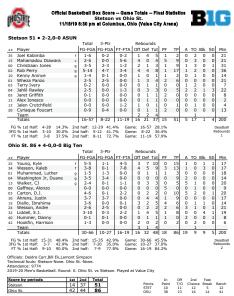
Game 6 No. 10 Ohio State 71, Kent State 52 Nov. 25, 2019, Columbus

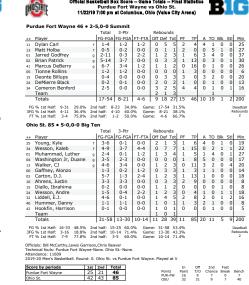
COLUMBUS -- The No. 10 Ohio State men's basketball team used a 17-0 second-half run to pull away from Kent State on its way to a 71-52 victory at St. John Arena. The Buckeyes' Kaleb Wesson totaled 17 points and six rebounds while Duane Washington Jr. went for 16 points, a team-high seven boards and three assists. Danny Pippen scored a game-high 19 points and eight rebounds while Antonio Williams scored 17 for the Golden Flashes. Kent State scored the first five points in a physical first half but the Buckeyes, up 14-13 with 9:37 remaining in the half, took control with a 19-6 run, capped by a D.J. Carton 3-pointer, over the next 7:36, to take a 33-19 lead with just over two minutes left to play. After an Williams jumper for the Golden Flashes and two free throws from Carton, an Anthony Roberts layup with four seconds remaining in the half trimmed the Buckeye lead to 35-23 at the break. A dunk by Wesson and a 3-pointer from Luther Muhammad pushed the Ohio State lead to a game-high 17 at 40-23 with 17:33 left to play but the Golden Flashes responded with a 3-pointer from Pippen and a three-point play from Philip Whittington to make it a 40-29 game with 16:44 remaining. Washington Jr. followed with a layup to push the lead back to 13 but Kent State connected on four of its next six attempts from deep as the Golden Flashes battled back to tie it at 48-all with 10:30 left to play. However, Muhammad scored the next five points and Carton followed with a highlight-reel layup as the Buckeyes took control with a 17-0 run spanning 6:35 for a 65-58 lead with 3:55 remaining. The Golden Flashes would get no closer than 15 the rest of the way.

Notes:

- Ohio State improves its record to 237-79 versus teams from Ohio with a 71-52 win over Kent State.
- Four players scored in double-digits for Ohio State: Kaleb Wesson (17), Duane Washington Jr. (16), Luther Muhammad (13) and D.J. Carton (11).
- The Buckeyes improved to 7-0 at St. John Arena since the end of the 1998 season
- Since trailing Cincinnati by seven (26-19) at the half in the season opener, the Buckeyes have led by at least 12 in each of the last five games (35-23 vs. Kent State).
- Ohio State's bench has outscored the opponents' bench every game this season. The Buckeye bench put up 21 to Kent State's six.
- After being tied at 48-all 10:30 into the second half. Ohio State went on a 17-0 run. The run ended with a Kent State free throw with 3:38 left in the game.
- The game marked the first time Chris Holtmann coached against Kent State.
- Holtmann improved to 11-5 when facing teams from Ohio.
- Kaleb Wesson had a season-high 17 points.
- Luther Muhammad surpassed the 300-career points milestone with 13 in the game. His 13 points are also a season high.
- He went 7-for-7 from the free throw line.
- Duane Washington Jr. reached two career milestones in the contest. With his three rebounds, he reached the 100-career rebound mark. He also surpassed 300 career points.
- His 16 points are a season high and his seven rebounds are a career high.

Score tied - 2 times.







Last FG - KSU 2nd-01:02, OSU 2nd-00:38. Largest lead - KSU by 5 1st-19:00, OSU by 19 2nd-01:19. KSU led for 06:50. OSU led for 32:07. Game was tied for 01:03.

Last FG - STET 2nd-00:08, OSU 2nd-02:02. Largest lead - STET None, OSU by 47 2nd-08:19. STET led for 00:00. OSU led for 39:19. Game was tied for 00:41

Game 7 No. 10 Ohio State 90, Morgan State 57 Nov. 29, 2019, Columbus

COLUMBUS -- The No. 10 Ohio State men's basketball team topped Morgan State, 90-57, at Value City Arena. Andre Wesson led Ohio State with 19 points and seven rebounds while Kaleb Wesson totaled 13 points and eight boards. Stanley Davis Jr. paced Morgan State with 13 points. Morgan State scored the first four points of the contest and held a 6-5 lead a little over two minutes into the game but Ohio State responded with a 14-2 run over 6:25 to take a 19-8 advantage with 11:31 remaining after three free throws from Andre Wesson. The Buckeyes then outscored the Bears 26-10 the remainder of the half, holding a 14-0 lead in points off turnovers, to take a 45-18 lead into the break. Ohio State held Morgan State at a distance after the break, with the Bears getting no closer than 24 at 55-31 with 15:50 left to play. Eleven Buckeyes scored in the final 20 minutes as Ohio State came away with the 33-point win. For the game, the Buckeyes held a 43-31 advantage on the boards, a 22-1 lead in points off turnovers and a 46-18 edge in bench points.

Notes:

- Three Ohio State players scored in double digits: Andre Wesson (19), Kaleb Wesson (13) and CJ Walker (10).
- The Buckeyes scored 46 bench points.
- The last time Ohio State scored 90 points was in a 90-70 win over Iowa (2/26/19).
- Ohio State held Morgan State to 18 points in the first half. The last time the Buckeyes held their opponent to 20 or fewer points in a half was 14 (1) against Stetson (11/18/19). This is the second time the Buckeyes have accomplished the feat this season.
- Both Wesson brothers were perfect from the free throw line, combining to go 13-for-13.
- Ohio State improved to 3-0 in the all-time series with the Bears.
- The Buckeyes led 25-1 in points off turnovers.
- Ohio State will be competing in the 2020 Bad Boy Mowers Battle 4 Atlantis along with Creighton, Duke, Memphis, Texas A&M, Utah, West Virginia, and Wichita State. The tournament will take place Nov. 25-27, 2020 on Paradise Island, Bahamas.
- Andre Wesson was perfect from the floor and the free throw line, shooting 4-for-4 on 3FG and 3-for-3 for free throws
- Wesson's 19 points and seven rebounds are season highs.
- Since joining the starting lineup, Washington has scored a 3-pointer in each of the last six games.

Game 8 No. 6 Ohio State 74, No. 7 North Carolina 49 Dec. 4, 2019, Chapel Hill

CHAPEL HILL, N.C. -- The No. 6 Ohio State men's basketball team used a dominant second half to go on the road to defeat No. 7 North Carolina 74-49 in the Big Ten/ACC Challenge at the Dean Smith Center. Duane Washington Jr. led four Buckeyes in double figures with 18 points while F.J. Liddell came off the bench for a career-best 12 points. Kaleb Wesson went for 10 points and nine boards while CJ Walker added 10 points. Cole Anthony paced North Carolina with 15 points while Brandon Robinson chipped in with nine. Ohio State struggled with turnovers in the opening half but took a 29-27 lead into the break. The Buckeyes came out of the half using a 10-3 spurt, capped by layups from Washington Jr. and Kyle Young, to take a 39-30 lead at the 16:49 mark but Anthony responded with a pair of 3-pointers to make it a three-point contest at 39-36 with 15:57 left to play. This time, Ohio State answered with a 15-4 run over the next 4:09, finished by a fast-break dunk by E.J. Liddell, to push its lead to 14 at 52-38 with 11:48 remaining. The Buckeyes then used another 14-0 run over 3:11 to put the game out of reach at 71-47 on a Young layup with 3:40 left in the contest. Ohio State shot 53.6 percent (15for-28) from the field in the second half and held the Tar Heels to 17-for-62 (27.4 percent) from the field for the game.

Notes:

- The 8-0 start for the Buckeyes is the best for Ohio State since the 2013-14 season when Ohio State opened the season 15-0.
- The 25-point margin of victory was the second-largest by an opponent at the Dean Smith Center. The largest margin of victory by an opponent over North Carolina at the Dean Smith Center was a 29-point margin by Duke in an 87-58 win in 2002.
- The 27.4 field goal percentage was the lowest by the Tar Heels in the Dean Smith Center.
- The 49 points were the third-fewest points by North Carolina at the Dean Smith Center
- Ohio State outscored the Tar Heels by 23 points (45-22) in the second half. The figure is the largest margin by which an opponent has outscored North Carolina in a half at the venue. The previoushighest mark was 22 set by Maryland in 1997 and Temple in 1988.
- Ohio State held a 48-32 advantage on the boards, a 25-10 lead in bench points and 30-10 stronghold in points in the paint in the contest
- For the season, Ohio State's bench is outscoring its opponents' bench 244-97.
- Ohio State came in limiting its opponents' leading scorers to 10.0 points per game, despite them averaging 15.1 points per game for the season. The Buckeyes continued the trend, limiting Cole Anthony to 15 points on 4-for-15 from the field. Anthony came in averaging 20.7 points per game, the most of any freshman nationally. For the year, Ohio State is holding these opponents to 30.3 percent (30-for-99) from the field and 27.0 percent (10-for-37) from 3-point
- Four Buckeyes scored in double figures: Duane Washington Jr. (19), E.J. Liddell (12), CJ Walker (10) and Kaleb Wesson (10).

Game 9 No. 6 Ohio State 106, Penn State 74 Dec. 7, 2019, Columbus

COLUMBUS -- The No. 6 Ohio State men's basketball team ran past Penn State, 106-74, in its Big Ten opener at Value City Arena. The Buckeyes eclipsed the 100-point mark against a Big Ten opponent for the first time since 2006. Kaleb Wesson notched his third doubledouble of the season with 28 points and 10 rebounds while Andre Wesson totaled 15 points and five boards and Luther Muhammad and Duane Washington Jr. scored 14 apiece. Izaiah Brockington paced Penn State with 19 points, while Lamar Stevens, who fouled out with 13:26 remaining, scored 11. Ohio State held an 11-9 lead after a Mike Watkins jumper with 13:55 left to play in the opening half but the Buckeyes went on a 9-0 run over the next 5:01 to push the advantage to 20-9 with 8:54 remaining. Brockington hit a pair of shots later in the half to cut the deficit to seven but a pair of D.J. Carton free throws in the waning seconds of the half gave Ohio State a 46-35 lead at the break. The Buckeyes then caught fire from long distance in the second half. With the Buckeyes up 60-50 with 13:26 remaining, Lamar Stevens, the Nittany Lions' leading scorer, fouled Ohio State's CJ Walker on a shot and then picked up a technical for his fifth foul and the disqualification. Walker followed by making 3-of-4 from the line but Penn State answered right back with a 5-0 spurt of their own to make it a 63-55 game with 12:45 left to play.

- The 9-0 start for the Buckeyes is the best for Ohio State since the 2013-14 season when Ohio State opened the season 15-0.
- The Buckeyes eclipsed the 100-point mark in a Big Ten game for the first time since a 104-69 victory over Penn State Jan. 5, 2006.
- The 106 points are the most since Ohio State scored 107 against Purdue Fort Wayne Nov. 11, 2018.
- Ohio State's 14 made 3-pointers and 30 made free throws are both season highs.
- Ohio State has outscored its last two opponents by at least 20 points in the second half. The Buckeyes outscored Penn State by 21 points (60-39) after outscoring No. 7 North Carolina by 23 points (45-
- Ohio State came in limiting its opponents' leading scorers to 10.7 points per game, despite them averaging 15.6 points per game for the season. The Buckeyes continued the trend, limiting Lamar Stevens to 11 points on 4-for-8 shooting. For the year, Ohio State is limiting these opponents to 31.7 percent (34-for-107) from the field and 27.5 percent (11-for-40) from 3-point range.
- Four Buckeyes scored in double figures: Kaleb Wesson (28), Andre Wesson (15), Luther Muhammad (14) and Duane Washington Jr. (14).
- Ohio State improved to 36-17 all-time against Penn State and 19-5 against the Nittany Lions in Columbus.
- Luther Muhammad scored a season-best 14 points against the Nittany Lions.
- Walker's seven assists tied his career high set three times, most recently against Villanova Nov. 13.
- Kaleb Wesson notched his third double-double of the season, going for a season-high 28 points to go along with 10 boards.

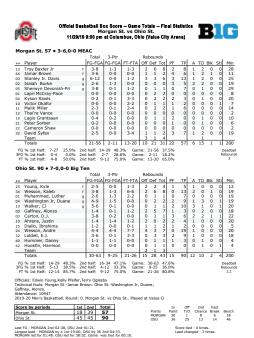
Official Basketball Box Score — Game Totals — Final Statisti Penn St. vs Ohio St. 12/07/19 12:00 pm at Columbus, Ohio (Value City Arena)

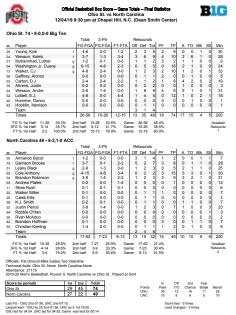
BIG

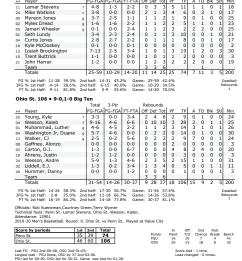
Wesson made a career-high four 3-pointers.

OHOSTATE

Penn St. 74 • 7-2,0-1 Big Ten







Game 10 Minnesota 84, No. 3 Ohio State 71 Dec. 15, 2019, Minneapolis

MINNEAPOLIS -- The No. 3 Ohio State men's basketball team suffered its first loss of the season, an 84-71 decision at Minnesota. D.J. Carton led Ohio State, which was playing without second-leading scorer Duane Washington Jr., with a career-high 19 points while E.J. Liddell scored a career-best 14 and Kaleb Wesson scored 12. Minnesota's Marcus Carr scored a game-high 35, including 28 in the second half, to go along with seven assists while Gabe Kalscheur scored 15 and Daniel Oturu went for 14 points and 13 boards. The contest was back-and-forth early with Ohio State using a Liddell jumper to take a 14-11 lead with 13:15 remaining in the first half. However, Minnesota responded with a 13-2 run over the next 6:00 to pull ahead 24-16 with 7:15 left to play. The Buckeyes cut the deficit to four at 27-23 on a Kaleb Wesson 3-pointer at the 3:49 mark but the Golden Gophers again answered with a run of their own, this time a 9-2 spurt, to go up 36-25 with 1:10 remaining before taking a 38-29 lead into the break. A Luther Muhammad made 3-pointer made it an eight-point game in the opening minute of the second half but Minnesota hit six of its next seven shots from the field, going on a 15-5 run to push the lead to a game-high 18 at 55-37 with 12:29 remaining. Ohio State scored the next six points to trim the deficit to 12 at 55-43 at the 10:15 mark but the Buckeyes would get no closer than nine the remainder of the way.

Notes:

- Three Buckeyes scored in double figures: D.J. Carton (19), E.J. Liddell (14) and Kaleb Wesson (12).
- With the loss, Ohio State drops to 87-58 all-time against the Golden Gophers. The Buckeyes are 39-32 in games played against the Golden Gophers in Minneapolis and 30-5 when ranked in the Associated Press Top 25 against Minnesota.
- Ohio State falls to 520-153 all-time when ranked in the Associated Press Top 25. The Buckeyes are 342-78 when ranked in the Top 10 and 42-10 when ranked No. 3 nationally.
- The Buckeyes fall to 39-67 all-time in Big Ten road openers.
- Ohio State was playing the game without second-leading scorer Duane Washington Jr. (rib soreness), who was averaging 11.4 points per game.
- Minnesota's 84 points, 31 made field goals and 15 made free throws were opponent season highs against the Buckeyes.
- The Golden Gophers' Marcus Carr scored a game-high 35 points, marking the first time an opponent eclipsed the 30-point mark against the Buckeyes since Penn State's Tony Carr scored 30 Feb. 15, 2018.
- Chris Holtmann falls to 2-1 all-time against Minnesota.
- Holtmann dropped his first December Big Ten contest and now sits 5-1 in such games
- D.J. Carton scored a career-high 19 points on 6-for-12 shooting.
- E.J. Liddell went for a career-best 14 points while tying his career-high five rebounds.
- Also blocked two shots and recorded two steals.
- Andre Wesson made the start against the Golden Gophers, his first since the season-opener against Cincinnati. Wesson suffered an eye injury in that contest and was forced to miss the following two games
- Kaleb Wesson scored 12 points, marking his ninth-consecutive game scoring in double figures

Official Basketball Box Score -- Game Totals -- Final Statistics Ohio St. vs Minnesota 12/15/19 5:30 pm at Minneapolis, Minn. (Williams Arena)

Ohio St. 71 • 9-1,1-1 Big Te	en												
	Total	3-Ptr			ooun								
** Player	FG-FGA	FG-FGA	FT-FTA	Off	Def	Tot	PF	TP	A	TO	Blk	StI	Min
24 Wesson, Andre r	2-5	1-3	1-2	0	0	0	4	6	1	1	0	0	29
25 Young, Kyle f	2-4	0-0	2-2	2	3	5	1	6	1	0	0	0	20
34 Wesson, Kaleb r	4-13	1-4	3-5	0	6	6	4	12	3	6	1	0	28
01 Muhammad, Luther g	2-7	2-3	1-2	0	0	0	2	7	2	1	0	1	29
13 Walker, CJ g	2-10	1-4	0-0	1	1	2	3	5	2	0	0	3	34
oo Gaffney, Alonzo	1-1	0-0	0-0	0	0	0	0	2	0	0	0	0	3
03 Carton, D.J.	6-12	2-4	5-6	1	1	2	1	19	2	5	0	1	26
10 Ahrens, Justin	0-1	0-1	0-0	0	1	1	2	0	0	0	0	1	11
32 Liddell, E.J.	4-7	0-1	6-6	4	1	5	3	14	0	1	2	2	20
Team				3	4	7							
Totals	23-60	7-20	18-23	11	17	28	20	71	11	14	3	8	200
FG % 1st Half: 10-29 34.5% 2nd	half: 13	-31 41 9	1% Gar	ne: 2	3-60	38	.3%						leadhall
3FG % 1st Half: 3-9 33.3% 2nd half: 4-11 36.4% Game: 7-20 35.0% Rebounds													
FT % 1st Half: 6-7 85.7% 2nd	i half: 12	-16 75.0	1% Gan	ne: 1	8-23	78	.3%						2
W													
Minnesota 84 • 5-5,1-1 Big													
	Total	3-Ptr			ooun						Blk		
## Player 30 Alihan Demir f		FG-FGA	FT-FTA			Tot	PF	TP					
	2-4	1-1	2-2	0	3	.3	3	.7	2	1	0	1	23
25 Daniel Oturu c	6-12	0-1	2-2	0 7	3 6	13	4	14	2	1 3	0	1	23 38
25 Daniel Oturu c 00 Payton Willis 9	6-12 2-4	0-1 2-4	2-2 0-0	0 7 0	6	13	4	14	1 3	1 3 1	0 2 0	0 2	23 38 19
25 Daniel Oturu c 00 Payton Willis g 05 Marcus Carr g	6-12 2-4 12-17	0-1 2-4 3-6	2-2 0-0 8-9	0 7 0 0	3 6 6 3	13 6 3	4 0 1	14 6 35	2 1 3 7	1 3 1 5	0 2 0	1 0 2 2	23 38 19 38
25 Daniel Oturu c 00 Payton Willis g 05 Marcus Carr g 22 Gabe Kalscheur g	6-12 2-4 12-17 7-15	0-1 2-4 3-6 1-7	2-2 0-0 8-9 0-1	0 7 0 0	3 6 6 3 2	13 6 3 3	4 0 1 3	14 6 35 15	2 1 3 7	1 3 1 5 3	0 2 0 1	1 0 2 2	23 38 19 38 35
25 Daniel Oturu c 00 Payton Willis 9 05 Marcus Carr 9 22 Gabe Kalscheur 9 01 Tre' Williams	6-12 2-4 12-17 7-15 2-5	0-1 2-4 3-6 1-7 0-0	2-2 0-0 8-9 0-1 2-4	0 7 0 0 1	3 6 3 2 3	13 6 3 3	4 0 1 3 4	14 6 35 15 6	2 1 3 7 1	1 3 1 5 3	0 2 0 1 0	1 0 2 2 1	23 38 19 38 35 27
25 Daniel Oturu c 00 Payton Willis 9 05 Marcus Carr 9 22 Gabe Kalscheur 9 11 Tre' Williams 21 Jarvis Omersa	6-12 2-4 12-17 7-15 2-5 0-0	0-1 2-4 3-6 1-7 0-0 0-0	2-2 0-0 8-9 0-1 2-4 1-2	0 7 0 0 1 0	3 6 6 3 2 3 4	13 6 3 3 5	4 0 1 3 4 2	14 6 35 15 6	2 1 3 7 1 1	1 3 1 5 3 3	0 2 0 1 0	1 0 2 2 1 2 0	23 38 19 38 35 27 19
25 Daniel Oturu c 00 Payton Willis 9 05 Marcus Carr 9 22 Gabe Kalscheur 9 01 Tre' Williams 11 Jarvis Omersa 42 Michael Hurt	6-12 2-4 12-17 7-15 2-5	0-1 2-4 3-6 1-7 0-0	2-2 0-0 8-9 0-1 2-4	0 7 0 0 1 0	3 6 6 3 2 3 4 0	13 6 3 3 3 5 0	4 0 1 3 4	14 6 35 15 6	2 1 3 7 1	1 3 1 5 3	0 2 0 1 0	1 0 2 2 1	23 38 19 38 35 27
25 Daniel Oturu c 00 Payton Willis 9 05 Marcus Carr 9 22 Gabe Kalscheur 9 11 Tre! Williams 21 Jarvis Omersa 42 Michael Hurt Team	6-12 2-4 12-17 7-15 2-5 0-0 0-0	0-1 2-4 3-6 1-7 0-0 0-0	2-2 0-0 8-9 0-1 2-4 1-2 0-0	0 7 0 0 1 0 1 0 2	3 6 6 3 2 3 4 0 2	13 6 3 3 3 5 0 4	4 0 1 3 4 2 0	14 6 35 15 6 1	2 1 3 7 1 1 1 0	1 3 1 5 3 0 0	0 2 0 1 0 1 0	1 0 2 2 1 2 0 0	23 38 19 38 35 27 19
25 Daniel Oturu c 00 Payton Willis 9 05 Marcus Carr 9 22 Gabe Kalscheur 9 01 Tre' Williams 11 Jarvis Omersa 42 Michael Hurt	6-12 2-4 12-17 7-15 2-5 0-0	0-1 2-4 3-6 1-7 0-0 0-0	2-2 0-0 8-9 0-1 2-4 1-2	0 7 0 0 1 0 1 0 2	3 6 6 3 2 3 4 0	13 6 3 3 3 5 0	4 0 1 3 4 2 0	14 6 35 15 6 1	2 1 3 7 1 1	1 3 1 5 3 0 0	0 2 0 1 0	1 0 2 2 1 2 0 0	23 38 19 38 35 27 19
25 Daniel Oturu c 00 Payton Willis 9 05 Marcus Carr 9 12 Gabe Kalischeur 9 10 Tre' Williams 21 Jarvis Omersa 12 Michael Hurt Team Totals F6 % 1st Half: 15-29 51.7% 2m	6-12 2-4 12-17 7-15 2-5 0-0 0-0 31-57 half: 16	0-1 2-4 3-6 1-7 0-0 0-0 0-0 7-19	2-2 0-0 8-9 0-1 2-4 1-2 0-0 15-20	0 7 0 0 1 0 1 0 2	3 6 3 2 3 4 0 2	13 6 3 3 5 0 4 40	4 0 1 3 4 2 0	14 6 35 15 6 1	2 1 3 7 1 1 1 0	1 3 1 5 3 0 0	0 2 0 1 0 1 0	1 0 2 2 1 2 0 0	23 38 19 38 35 27 19 1
25 Daniel Oturu c 0 Payton Willis 0 05 Marcus Carr 9 05 Marcus Carr 9 1 Tre' Williams 21 Jarvis Omersa 22 Michael Hurt 1 Team 1 Totals 1 FG % 1st Half: 51-29 51.7% 2m 1 Sh % 1st Half: 51-1 45.5% 2m 1 Sh % 1st Half: 51	6-12 2-4 12-17 7-15 2-5 0-0 0-0 31-57 half: 16 half: 2	0-1 2-4 3-6 1-7 0-0 0-0 0-0 7-19 5-28 57.1 1-8 25.0	2-2 0-0 8-9 0-1 2-4 1-2 0-0 15-20 % Gan	0 7 0 0 1 0 1 0 2 11 ne: 3 ne:	3 6 6 3 2 3 4 0 2 29 11-57 7-19	13 6 3 3 5 0 4 40 5 54 36	4 0 1 3 4 2 0	14 6 35 15 6 1	2 1 3 7 1 1 1 0	1 3 1 5 3 0 0	0 2 0 1 0 1 0	1 0 2 2 1 2 0 0	23 38 19 38 35 27 19 1 200
25 Daniel Oturu c 0 Payton Willis 0 05 Marcus Carr 9 05 Marcus Carr 9 1 Tre' Williams 21 Jarvis Omersa 22 Michael Hurt 1 Team 1 Totals 1 FG % 1st Half: 51-29 51.7% 2m 1 Sh % 1st Half: 51-1 45.5% 2m 1 Sh % 1st Half: 51	6-12 2-4 12-17 7-15 2-5 0-0 0-0 31-57 half: 16 half: 2	0-1 2-4 3-6 1-7 0-0 0-0 0-0 7-19	2-2 0-0 8-9 0-1 2-4 1-2 0-0 15-20 % Gan	0 7 0 0 1 0 1 0 2 11	3 6 6 3 2 3 4 0 2 29 11-57 7-19	13 6 3 3 5 0 4 40 5 54 36	4 0 1 3 4 2 0	14 6 35 15 6 1	2 1 3 7 1 1 1 0	1 3 1 5 3 0 0	0 2 0 1 0 1 0	1 0 2 2 1 2 0 0	23 38 19 38 35 27 19 1
25 Daniel Oturu 0	6-12 2-4 12-17 7-15 2-5 0-0 0-0 31-57 1 half: 16 1 half: 2	0-1 2-4 3-6 1-7 0-0 0-0 0-0 7-19 7-19 5-28 57.1 2-8 25.0 2-16 75.0	2-2 0-0 8-9 0-1 2-4 1-2 0-0 15-20 % Gan	0 7 0 0 1 0 1 0 2 11 ne: 3 ne:	3 6 6 3 2 3 4 0 2 29 11-57 7-19	13 6 3 3 5 0 4 40 5 54 36	4 0 1 3 4 2 0	14 6 35 15 6 1	2 1 3 7 1 1 1 0	1 3 1 5 3 0 0	0 2 0 1 0 1 0	1 0 2 2 1 2 0 0	23 38 19 38 35 27 19 1 200
25 Daniel Oturu c 0 Payton Willis 0 05 Marcus Carr 9 05 Marcus Carr 9 1 Tre' Williams 21 Jarvis Omersa 22 Michael Hurt 1 Team 1 Totals 1 FG % 1st Half: 51-29 51.7% 2m 1 Sh % 1st Half: 51-1 45.5% 2m 1 Sh % 1st Half: 51	6-12 2-4 12-17 7-15 2-5 0-0 0-0 31-57 6 half: 16 6 half: 2 6 half: 12 7 ry Oglesb	0-1 2-4 3-6 1-7 0-0 0-0 0-0 7-19 5-28 57.1 1-8 25.0 7	2-2 0-0 8-9 0-1 2-4 1-2 0-0 15-20 % Gan	0 7 0 0 1 0 1 0 2 11 ne: 3 ne:	3 6 6 3 2 3 4 0 2 29 11-57 7-19	13 6 3 3 5 0 4 40 5 54 36	4 0 1 3 4 2 0	14 6 35 15 6 1	2 1 3 7 1 1 1 0	1 3 1 5 3 0 0	0 2 0 1 0 1 0	1 0 2 2 1 2 0 0	23 38 19 38 35 27 19 1 200
25 Daniel Oturu c 0 Payton Willis 0 05 Marcus Carr 0 05 Marcus Carr 0 01 Tre' Williams 0 11 Tre' Williams 2 12 Jarvis Omersa 42 Michael Hurt 1 10 Totals 15-20 51.7% 2m 37G % 12 Hairi 5-11 45.5% 2m 20 10 10 10 10 10 10 10 10 10 10 10 10 10	6-12 2-4 12-17 7-15 2-5 0-0 0-0 31-57 d half: 16 d half: 2 d half: 12 ry Oglesb sota-None	0-1 2-4 3-6 1-7 0-0 0-0 0-0 7-19 5-28 57.1 1-8 25.0 9-16 75.0	2-2 0-0 8-9 0-1 2-4 1-2 0-0 15-20 15-20 Gan	0 7 0 0 1 0 1 0 2 11	3 6 6 3 2 3 4 0 2 29 11-57 7-19 5-20	13 6 3 3 5 0 4 40 7 5 40 7 5	4 0 1 3 4 2 0	14 6 35 15 6 1	2 1 3 7 1 1 1 0	1 3 1 5 3 0 0	0 2 0 1 0 1 0	1 0 2 2 1 2 0 0	23 38 19 38 35 27 19 1 200
25 Daniel Oturu 0	6-12 2-4 12-17 7-15 2-5 0-0 0-0 31-57 d half: 16 d half: 2 d half: 12 ry Oglesb sota-None	0-1 2-4 3-6 1-7 0-0 0-0 0-0 7-19 5-28 57.1 1-8 25.0 9-16 75.0	2-2 0-0 8-9 0-1 2-4 1-2 0-0 15-20 15-20 Gan	0 7 0 0 1 0 1 0 2 11	3 6 6 3 2 3 4 0 2 29 11-57 7-19 5-20	13 6 3 3 5 0 4 40 7 5 40 7 5	4 0 1 3 4 2 0	14 6 35 15 6 1	2 1 3 7 1 1 1 0	1 3 1 5 3 0 0	0 2 0 1 0 1 0	1 0 2 2 1 2 0 0	23 38 19 38 35 27 19 1 200

Points Paint T/O Chance Break Bend OSU 30 9 12 19 35

Score tied - 2 times.

Game 11 No. 5 Ohio State 80, SEMO 48 Dec. 17, 2019, Columbus

COLUMBUS -- The No. 5 Ohio State men's basketball team topped Southeast Missouri, 80-48 Value City Arena. Kaleb Wesson notched his fourth double-double of the season with 18 points and 10 rebounds while Andre Wesson scored 14, Kyle Young went for 10 points and nine boards and D.J. Carton totaled 10 points, five boards and five assists. DQ Nicholas and Isaiah Gable each scored 10 for the Redhawks. The Buckeyes battled back from a sluggish start to take a 35-26 lead at the break. Southeast Missouri held a 16-12 lead after an Isaiah Gable 3-pointer with 9:39 remaining in the half before Ohio State went on a 13-1 spurt over the next 4:01 to take a 25-17 lead on a Kaleb Wesson layup at the 4:58 mark. The Redhawks cut the lead to five twice in the final two minutes but the Buckeyes' CJ Walker scored the final four points of the half as Ohio State took a nine-point advantage into the break. The Buckeyes' lead stood at 45-30 after a pair of Nicholas free throws with 14:47 remaining before Ohio State went on a 14-0 run, spurred on by a 3-point play from Andre Wesson, a 3-pointer from Kaleb Wesson and a pair of 3s from D.J. Carton, to take a commanding 59-30 advantage with 11:40 left to play. Ohio State then pushed its lead to a game-high 38 at 78-40 with 3:17 remaining after a pair of Andre Wesson 3-pointers as the Buckeyes picked up their 10th win of the season.

Notes:

- Four Ohio State players scored in double figures: Kaleb Wesson (18), Andre Wesson (14), Kyle Young (10) and D.J. Carton (10).
- Ohio State shot 14-for-22 (.636) in the first half, while holding the Redhawks to 8-for-28 (.286).
- Ohio State has defeated its opponent by 30+ points five times this season
- The Buckeyes outrebounded Southeast Missouri 44-25.
- Ohio State shot 8-for-16 (.500) from the 3-point line in the second half and 13-for-27 (.481) for the game.
- Seven different Buckeyes made at least one 3-pointer.
- Ohio State improves to 520-153 all-time when ranked in the Associated Press Top 25.
- The Buckeyes improve to 16-0 against teams currently representing the Ohio Valley Conference.
- Ohio State has now held its opponent to 20 or fewer made field goals seven times this season.
- With 16 points and 10 rebounds. Kaleb Wesson recorded his 10th career double-double. Wesson has now scored in double-digits in 10 consecutive
- D.J. Carton put up 10 points, marking his seventh game scoring
- in double-digits this season. Andre Wesson went 6-for-8 (.750) from the floor and 3-for-4
- (.750) from 3-point range.
- Kyle Young was perfect from the floor (4-for-4).

Official Basketball Box Score -- Game Totals -- Final Statistics Southeast Mo. St. vs Ohio St. 12/17/19 7:00 pm at Columbus, Ohio (Value City Arena)

Southeast Mo. St. 48 • 3-8,0-0 OVC Player
Sage Tolbert
Sage Tolbert
Darrious Agnew
Alex Caldwell
Skyler Hogan
DQ Nicholas
Jordan Love
Oscar Kao
Quatarrius Wilss
Evan Morrison
Isaiah Gable
Nygal Russell 1-7 2-4 1-9 0-8 3-6 0-1 3-13 1-3 1-1 4-8 0-0 0-0 0-0 2-2 4-5 0-0 2-2 3-3 0-0 0-0 0-1 0-4 0-4 0-1 0-0 1-4 0-0 1-1 2-4 0-0 21 16-60 4-19 12-14 3 200 FG % 1st Half: 8-28 28.6% 2nd half: 8-32 25.0% Game: 16-60 26.7% 3FG % 1st Half: 2-6 33.3% 2nd half: 2-13 15.4% Game: 4-19 21.1% FT % 1st Half: 8-9 88.9% 2nd half: 4-5 80.0% Game: 12-14 85.7%

			Total	3-Ptr			ooun	ds							
**	Player		FG-FGA	FG-FGA	FT-FTA	Off	Def	Tot	PF	TP	A	TO	Blk	StI	Min
24	Wesson, Andre	f	5-7	3-5	1-1	0	2	2	0	14	3	3	0	0	27
25	Young, Kyle	r	4-4	1-1	1-2	0	9	9	1	10	1	1	0	1	21
34	Wesson, Kaleb	r	6-8	3-4	3-4	2	8	10	4	18	2	5	2	0	27
01	Muhammad, Luther	9	1-3	1-3	0-0	0	0	0	3	3	2	1	0	0	17
13	Walker, CJ	9	2-3	2-3	1-2	0	2	2	1	7	6	5	0	1	26
00	Gaffney, Alonzo		3-6	0-2	0-0	0	3	3	2	6	1	1	1	0	12
03	Carton, D.J.		4-9	2-5	0-0	1	4	5	4	10	5	2	0	0	23
10	Ahrens, Justin		1-3	1-3	0-0	1	0	1	0	3	2	0	1	0	19
15	Diallo, İbrahima		0-1	0-0	0-0	1	1	2	0	0	0	1	0	0	3
32	Liddell, E.J.		4-6	0-0	1-3	0	5	5	1	9	0	1	2	1	21
40	Hummer, Danny		0-1	0-1	0-0	0	0	0	0	0	1	0	0	1	3
42	Hookfin, Harrison		0-0	0-0	0-0	0	0	0	0	0	0	0	0	0	1
	Team					2	3	5				1			
	Totals		30-51	13-27	7-12	7	37	44	16	80	23	21	6	4	200
3F0	G % 1st Half: 14-22 63.6% G % 1st Half: 5-11 45.5% T % 1st Half: 2-6 33.3%	2n	half: 8	-29 55.2 -16 50.0 -6 83.3	1% Gan	ne: 1	30-51 13-27 7-12	48	8.8% 8.1% 8.3%						Deadball Sebounds 2

Wells,Steve McJunkins,Rob Riley Southeast Mo. St.-None. Ohio St.-None.

Score by periods	1st	2nd	Total
Southeast Mo. St.	26	22	48
Ohio St.	35	45	80



Last FG - OSU 2nd-00:16, MINN 2nd-00:32. Largest lead - OSU by 3 1st-13:15, MINN by 18 2nd-12:29. OSU led for 03:27. MINN led for 33:11. Game was tied for 03:22

BY CLASS

Seniors (2)

Danny Hummer Andre Wesson

Juniors (5)

Musa Jallow Justice Sueing CJ Walker Kaleb Wesson Kyle Young

Sophomores (4)

Justin Ahrens Harrison Hookfin Luther Muhammad Duane Washington Jr.

Freshmen (4)

D.J. Carton Ibrahima Diallo Alonzo Gaffney E.J. Liddell

BY STATE/ COUNTRY

Ohio (7)

Justin Ahrens Alonzo Gaffney Harrison Hookfin Danny Hummer Andre Wesson Kaleb Wesson Kyle Young

California (1)

Duane Washington Jr.

Hawaii (1)

Justice Sueing

Illinois (1)

E.J. Liddell

Indiana (2)

Musa Jallow CJ Walker

Iowa (1)

D.J. Carton

New Jersey (1)

Luther Muhammad

Senegal (1)

Ibrahima Diallo

NUMERICAL ROSTER

No.	Name	Pos.	Ht.	Wt.	CI.	Hometown	H.S./Last School
0	Alonzo Gaffney	. F	6-9	198	Fr.	Cleveland, Ohio	Brewster Academy
1	Luther Muhammad*	. G	6-3	185	So.	Newark, N.J.	Hudson Catholic
2	Musa Jallow**	. G	6-5	200	Jr.	Bloomington, Ind.	North
3	D.J. Carton	. G	6-2	190	Fr.	Bettendorf, Iowa	Bettendorf
4	Duane Washington Jr.*		6-3	190	So.	Grand Rapids, Mich.	Sierra Canyon
10	Justin Ahrens*	. F	6-5	180	So.	Versailles, Ohio	Versailles
13	CJ Walker	. G	6-1	195	R-Jr.	Indianapolis, Ind.	Florida State
14	Justice Sueing	. F	6-6	210	Jr.	Honolulu, Hawaii	California
15	Ibrahima Diallo	. C	6-10	220	Fr.	Senegal	Prolific Prep
24	Andre Wesson***	. F	6-6	220	Sr.	Westerville, Ohio	South
25	Kyle Young**	. F	6-8	205	Jr.	Canton, Ohio	Jackson
32	E.J. Liddell		6-6	236	Fr.	Belleville, III.	West
34	Kaleb Wesson**	. C	6-9	270	Jr.	Westerville, Ohio	South
40	Danny Hummer*	. G	6-0	175	R-Sr.	Upper Arlington, Ohio	Air Force Academy
42	Harrison Hookfin*	. F	6-5	220	So.	Lebanon, Ohio	Lebanon

ALPHABETICAL ROSTER

No.	Name	Pos.	Ht.	Wt.	CI.	Hometown	H.S./Last School
10	Justin Ahrens*	F	6-5	180	So.	Versailles, Ohio	Versailles
3	D.J. Carton	G	6-2	190	Fr.	Bettendorf, Iowa	Bettendorf
15	Ibrahima Diallo	С	6-10	220	Fr.	Senegal	Prolific Prep
0	Alonzo Gaffney	F	6-9	198	Fr.	Cleveland, Ohio	Brewster Academy
42	Harrison Hookfin*	F	6-5	220	So.	Lebanon, Ohio	Lebanon
40	Danny Hummer*	G	6-0	175	R-Sr.	Upper Arlington, Ohio	Air Force Academy
2	Musa Jallow**	G	6-5	200	Jr.	Bloomington, Ind.	North
32	E.J. Liddell	F	6-6	236	Fr.	Belleville, III.	West
1	Luther Muhammad*	G	6-3	185	So.	Newark, N.J.	Hudson Catholic
14	Justice Sueing	F	6-6	210	Jr.	Honolulu, Hawaii	California
13	CJ Walker	G	6-1	195	R-Jr.	Indianapolis, Ind.	Florida State
4	Duane Washington Jr.*	G	6-3	190	So.	Grand Rapids, Mich.	Sierra Canyon
24	Andre Wesson***	F	6-6	220	Sr.	Westerville, Ohio	South
34	Kaleb Wesson**	С	6-9	270	Jr.	Westerville, Ohio	South
25	Kyle Young**	F	6-8	205	Jr.	Canton, Ohio	Jackson

^{*}Letters earned

COACHES AND STAFF

Chris Holtmann, Head Coach
Ryan Pedon, Assistant Coach
Terry Johnson, Assistant Coach
Jake Diebler, Assistant Coach
David Egelhoff, Director of Basketball Operations
Mike Netti, Special Assistant to the Head Coach
Quadrian Banks, Strength and Conditioning Coach
Brad Watson, Athletic Trainer
Terence Dials, Director of Professional Development
Kyle Davis, Video Coordinator
Andrew Dakich, Program Assistant
Robbie Rucki, Program Assistant

PRONUNCIATION GUIDE

Plavers

1 14 7 0 1 0	
Justin Ahrens	ARNS
Ibrahima Diallo	EE-bruh-he-muh dee-AHL-lo
Musa Jallow	M00SE-uh JAHL-oh
E.J. Liddell	lih-DELL

Coaches

Quadrian BanksKWAY-dree-un

MAJORS

Justin Ahrens	Exploration
D.J. Carton	Communication
Ibrahima Diallo	Sport Industry
Alonzo Gaffney	Sport Industry
Harrison Hookfin	Biology
Danny Hummer	Master's of Public Administration
Musa Jallow	Exercise Science
E.J. Liddell	Communication
Luther Muhammad	Exploration
Justice Sueing	Psychology
CJ Walker	Sport Industry
Duane Washington Jr	Sport Industry
Andre Wesson	Economics
Kaleb Wesson	Sport Industry
Kyle Young	Sport Industry

PLAYERS BY HEIGHT

Ibrahima Diallo	6-10
Alonzo Gaffney, Kaleb Wesson	
Kyle Young	
E.J. Liddell, Justice Sueing, Andre Wesson	
Justin Ahrens, Harrison Hookfin, Musa Jallow	6-5
Luther Muhammad, Duane Washington Jr	6-3
D.J. Carton	6-2
CJ Walker	6-1
Danny Hummer	6-0

RADIO-TV ROSTER



Chris Holtmann Head Coach Taylor, 1994 Third Year



Ryan Pedon Assistant Coach Wooster, 2000 Third Year



Terry JohnsonAssistant Coach
IPFW, 1998
Third Year



Jake Diebler Assistant Coach Valparaiso, 2009 First Year



Terence DialsDir. of Professional Dev.
Ohio State, 2006
First Year



David EgelhoffDir. of Basketball Operations
Ohio State, 2001
18th Year



O Alonzo Gaffney F, 6-9, 198, Fr. Cleveland, Ohio Brewster Academy



1 Luther Muhammad G, 6-3, 185, So. Newark, N.J. Hudson Catholic



2 Musa Jallow G, 6-5, 200, Jr. Bloomington, Ind. North



3 D.J. Carton G, 6-2, 190, Fr. Bettendorf, Iowa Bettendorf



4 Duane Washington Jr. G, 6-3, 190, So. Grand Rapids, Mich. Sierra Canyon (Calif.)



10 Justin Ahrens F, 6-5, 180, So. Versailles, Ohio Versailles



13 CJ Walker G, 6-1, 195, R-Jr. Indianapolis, Ind. Florida State



14 Justice Sueing F, 6-6, 210, Fr. Honolulu, Hawaii California



15 Ibrahima Diallo C, 6-10, 220, Fr. Saly, Senegal Prolific Prep



24 Andre Wesson F, 6-6, 220, Sr. Westerville, Ohio South



25 Kyle Young F, 6-8, 205, Jr. Canton, Ohio Jackson



32 E.J. Liddell F, 6-6, 236, So. Belleville, III. West



34 Kaleb Wesson C, 6-9, 270, Jr. Westerville, Ohio South



40 Danny Hummer G, 6-0, 175, R-Sr. Upper Arlington, Ohio Air Force Academy



42 Harrison Hookfin F, 6-5, 220, So. Lebanon, Ohio Lebanon



Quadrian Banks Strength & Conditioning Texas, 2003 Third Year



Mike Netti Special Asst. to HC Syracuse, 2002 Third Year



Dr. Grant JonesTeam Orthopedist
Denison, 1988
23rd Year



Kyle DavisVideo Coordinator
Ohio State, 2013
Fourth Year



#40 DANNY HUMMER

Guard • 6-0 • 175 • Redshirt Senior

Upper Arlington, Ohio (Air Force Academy) • Master's of Public Administration

AS A SENIOR (2019-20)

- Came off the bench to record a steal in four minutes against Umass Lowell (11/10)
- Dished out two assists in eight minutes vs. Stetson (11/18)
- Connected on a 3-pointer vs. Purdue Fort Wayne (11/22)
- Scored three points against Morgan State (11/29)

2019-20 GAME-BY-GAME STATS

Min	FG	3FG	FT	O-D-R	PF	Α	TO	В	S	Pts
DNP										
4	0-4	0-2	0-0	0-0-0	0	0	0	0	1	0
1	0-0	0-0	0-0	0-0-0	0	0	0	0	0	0
8	0-1	0-1	0-0	0-1-1	1	2	0	0	1	0
8	1-1	1-1	0-0	1-0-1	1	2	1	0	0	3
DNP										
4	1-1	1-1	0-0	0-1-1	1	0	1	0	0	3
1	0-0	0-0	0-0	0-0-0	0	0	1	0	0	0
3	0-0	0-0	1-2	0-0-0	0	0	0	0	1	1
DNP										
3	0-1	0-1	0-0	0-0-0	0	1	0	0	1	0
	DNP 4 1 8 8 DNP 4 1 3 DNP	DNP 4 0-4 1 0-0 8 0-1 8 1-1 DNP 4 1-1 1 0-0 3 0-0 DNP	DNP 4 0-4 0-2 1 0-0 0-0 8 0-1 0-1 8 1-1 1-1 DNP 4 1-1 1-1 1 0-0 0-0 3 0-0 0-0 DNP	4 0.4 0.2 0.0 1 0.0 0.0 0.0 8 0.1 0.1 0.0 N 10.0 N 1	DNP	DNP	DNP	DNP	Name	DNP



SEASON HIGHS

Points3 (2x), last vs. Morgan State (11/29/19)
Rebounds
Assists 2 (2x), last vs. Purdue Fort Wayne (11/22/19)
Blocks
Steals
Minutes 8 (2x), last vs. Purdue Fort Wayne (11/22/19)
FGs
FGA4, vs. UMass Lowell (11/10/19)
3FGs1 (2x), last vs. Morgan State (11/29/19)
3FGA2, vs. UMass Lowell (11/10/19)
FTs
FTA
Off. Reb
Def. Reb



CAR	EER	ST	ATIS	STIC	S *	AT A	AIR F	OR	CE																
								3-	Point		F	-Throv	v		Rebo	ounds									
Year	GP	GS	Min	Avg	FG	FGA	Pct	FG	FGA	Pct	FT	FTA	Pct	Off	Def	Tot	Avg	PF	F0	Ast	TO	Blk	Stl	Pts	Avg
2015-16*	10	0	38	3.8	2	9	.222	2	8	.250	2	2	1.000	1	1	2	0.2	9	1	4	3	0	2	8	0.8
2016-17*	1	0	2	2.0	0	0	.000	0	0	.000	0	0	.000	0	0	0	0.0	0	0	0	0	0	0	0	0.0
2018-19	9	0	21	2.3	1	3	.333	0	1	.000	0	2	.000	0	1	1	0.1	4	0	1	4	0	2	2	0.2
2019-20	8	0	32	4.0	2	8	.250	2	6	.333	1	2	.500	1	2	3	0.4	3	0	5	3	0	4	7	0.9
TOTAL	28	0	93	3.3	5	20	.250	4	15	.267	3	6	.500	2	4	6	0.2	16	1	10	10	0	8	17	0.6

BIG TEN CAREER STATISTICS

								3-I	Point		F	-Throv	v		Rebo	unds									
Year	GP	GS	Min	Avg	FG	FGA	Pct	FG	FGA	Pct	FT	FTA	Pct	Off	Def	Tot	Avg	PF	F0	Ast	T0	Blk	Stl	Pts	Avg
2018-19	4	0	5	1.3	1	1	1.000	0	0	.000	0	0	.000	0	1	1	0.3	0	0	0	1	0	0	2	0.5
2019-20	1	0	3	3.0	0	0	.000	0	0	.000	1	2	.500	0	0	0	0.0	0	0	0	0	0	1	1	1.0
TOTAL	5	0	8	1.6	1	1	1.000	0	0	.000	1	2	.500	0	1	1	0.2	0	0	0	1	0	1	3	0.6



#24 ANDRE WESSON

Forward • 6-6 • 220 • Senior Westerville, Ohio (South) • Economics

AS A SENIOR (2019-20)

- Scored seven points vs. Cincinnati (11/6)
- Went for six points vs. Stetson (11/18)
- Totaled 19 points and seven boards vs. Morgan State (11/29)
- Went for five points, nine rebounds and five assists at North Carolina (12/4)
- Totaled 15 points and five boards vs. Penn State (12/7)
- Scored 14 points vs. Southeast Missouri (12/17)

2019-20 GAME-BY-GAME STATS

Opponent	Min	FG	3FG	FT	O-D-R	PF	Α	TO	В	S	Pts
Cincinnati	32	2-9	1-4	2-2	1-1-2	2	0	1	0	0	7
UMass Lowell	DNP										
Villanova	DNP										
Stetson	21	2-6	2-5	0-0	0-2-2	2	3	1	0	1	6
Purdue Ft. Wayne	18	1-5	0-4	2-2	1-2-3	0	1	0	1	1	4
Kent State	28	1-3	1-2	1-2	2-2-4	5	3	0	0	0	4
Morgan State	20	4-4	4-4	7-7	4-3-7	0	1	0	0	0	19
at UNC	31	2-6	1-4	0-0	1-8-9	4	5	1	0	1	5
Penn State	31	5-9	1-3	4-6	2-3-5	2	1	1	0	0	15
at Minnesota	29	2-5	1-3	1-2	0-0-0	4	1	1	0	0	6
SEMO	27	5-7	3-5	1-1	0-2-2	0	3	3	0	0	14





DOUBLE-DOUBLES

Date	Opponent	Pt./Reb.	W/LScore
2/7/19	vs. PSU	15/10	W74-70

12 3



TOTAL

236

29.5 14 37

.378

.364 11

CAR	EER	ST	ATIS	STIC	S																				
								3-	Point		F	-Throv	v		Rebo	unds									
Year	GP	GS	Min	Avg	FG	FGA	Pct	FG	FGA	Pct	FT	FTA	Pct	Off	Def	Tot	Avg	PF	F0	Ast	TO	Blk	Stl	Pts	Avg
2016-17	29	0	336	11.6	19	52	.365	13	37	.351	15	28	.536	15	21	36	1.2	33	0	9	18	5	6	66	2.3
2017-18	34	5	629	18.5	33	87	.379	16	56	.286	15	20	.750	21	41	62	1.8	79	3	37	37	5	11	97	2.9
2018-19	35	34	1049	30.0	102	237	.430	37	110	.336	59	79	.747	45	97	142	4.1	101	3	62	62	15	20	300	8.6
2019-20	9	3	237	26.3	24	54	.444	14	34	.412	18	22	.818	11	23	34	3.8	19	1	18	8	1	3	80	8.9
TOTAL	107	42	2251	21.0	178	430	.414	80	237	.338	107	149	.718	92	182	274	2.6	232	7	126	125	26	40	543	5.1
BIG 1	CENI	<u> </u>	DEE	D e	ТАТ	теть	CC																		
ыс	I EIN	CF	INEE	:n 3	IAI	1911	ပၥ																		
								3-	Point		F	-Throv	V		Rebo	ounds									
Year	GP	GS	Min	Avg	FG	FGA	Pct	FG	FGA	Pct	FT	FTA	Pct	Off	Def	Tot	Avg	PF	F0	Ast	T0	Blk	Stl	Pts	Avg
2016-17	17	0	222	13.1	11	30	.367	10	23	.435	13	18	.722	7	11	18	1.1	28	0	5	7	5	5	45	2.6
<u>2017-18</u>	18	5	373	20.7	19	41	.463	11	20	270	Е.	7													
2018-19	~~		<u> </u>	20.7	10	71	.403	11	29	.379	5		.714	6	20	26	1.4	52	3	26	20	2	8	54	3.0
2010-13	20	20	599	30.0	64	152	.403	22	71	.310	37	48	./14 .771	6 29	20 50	26 79	1.4 4.0	52 62	3	26 33	20 31	2	8 13	54 187	3.0 9.4
2019-20	20	20										7 48 8										2 5 0			
	20 2 57	20 1 26	599	30.0		152	.421	22	71	.310	37		.771	29	50	79	4.0	62	3	33	31	2 5 0 12	13	187	9.4
2019-20 TOTAL	2 57	1 26	599 60 1254	30.0 30.0 22.0	64 7 101	152 14 237	.421 .500 .426	22 2 45	71 6 129	.310	37 5	8	.771 .625	29 2	50	79 5	4.0 2.5	62 6	3	33	31	0	13	187 21	9.4
2019-20	2 57	1 26	599 60 1254	30.0 30.0 22.0	64 7 101	152 14 237	.421 .500 .426	22 2 45	71 6 129	.310	37 5 60	8 81	.771 .625 .741	29 2	50 3 84	79 5 128	4.0 2.5	62 6	3	33	31	0	13	187 21	9.4
2019-20 TOTAL POST	2 57 TSE	1 26 AS	599 60 1254	30.0 30.0 22.0	64 7 101	152 14 237 STA	.421 .500 .426	22 2 45 TIC:	71 6 129 S	.310 .333 .349	37 5 60	8 81 -Throv	.771 .625 .741	29 2 44	50 3 84 Rebo	79 5 128 ounds	4.0 2.5 2.2	62 6 148	3 0 6	33 2 66	31 2 60	0 12	13 0 26	187 21 307	9.4 10.5 5.4
2019-20 TOTAL POST	2 57	1 26 AS(599 60 1254 ON C	30.0 30.0 22.0 2AR	64 7 101 EEER	152 14 237 STA	.421 .500 .426 ATIS	22 2 45	71 6 129 S Point FGA	.310 .333 .349	37 5 60 F	8 81	.771 .625 .741 v	29 2 44 Off	50 3 84 Rebo	79 5 128	4.0 2.5 2.2 Avg	62 6 148 PF	3 0 6	33 2 66 Ast	31	0	13 0 26 Stl	187 21 307 Pts	9.4 10.5 5.4 Avg
2019-20 TOTAL POST	2 57 TSE	1 26 AS	599 60 1254	30.0 30.0 22.0	64 7 101	152 14 237 STA	.421 .500 .426	22 2 45 TIC:	71 6 129 S	.310 .333 .349	37 5 60	8 81 -Throv	.771 .625 .741	29 2 44	50 3 84 Rebo	79 5 128 ounds	4.0 2.5 2.2	62 6 148	3 0 6	33 2 66	31 2 60	0 12	13 0 26	187 21 307	9.4 10.5 5.4

.846

13

16

3.0 20 0 10



#2 MUSA JALLOW

Guard • 6-5 • 200 • Junior Bloomington, Ind. (North) • Exercise Science

AS A JUNIOR (2019-20)

Out indefinitely after right ankle surgery

2019-20 GAME-BY-GAME STATS

Opponent	Min FG	3FG FT	O-D-R	PF A	то в	S	Pts
Cincinnati	DNP						
UMass Lowell	DNP						
Villanova	DNP						
Stetson	DNP						
Purdue Ft. Wayne	DNP						
Kent State	DNP						
Morgan State	DNP						
at UNC	DNP						
Penn State	DNP						
at Minnesota	DNP						
SEMO	DNP						

CAR	ER HIGHS
Points.	13, vs. Texas Southern (11/16/17)
Rebou	nds
Assists	54 (2x), last vs. Indiana (3/14/19)
Blocks	2 (3x), last vs. South Carolina State (11/18/18)
Steals.	
Minute	es
FGs	
FGA	8 (3x), last vs. Gonzaga (11/23/17)
3FGs	3 (2x), last at Purdue (2/7/18)
3FGA	6 (2x), last vs. Gonzaga (11/23/17)
FTs	4 (2x), last vs. Illinois (12/5/18)
FTA	6, vs. Illinois (12/5/18)
Off. Re	b4, vs. Texas Southern (11/16/17)
Def. Re	eb





								3-1	Point		ŀ	-Throv	-		Kebo	ounds									
Year	GP	GS	Min	Avg	FG	FGA	Pct	FG	FGA	Pct	FT	FTA	Pct	Off	Def	Tot	Avg	PF	F0	Ast	TO	Blk	Stl	Pts	Avg
2017-18	33	10	462	14.0	31	79	.392	11	44	.250	9	14	.643	15	33	48	1.5	50	0	27	29	4	17	82	2.5
2018-19	35	13	525	15.0	36	85	.424	12	36	.333	18	26	.692	31	70	101	2.9	42	1	23	29	9	17	102	2.9
TOTAL	68	23	987	14.5	67	164	.409	23	80	.288	27	40	.675	46	103	149	2.2	92	1	50	58	13	34	184	2.7
BIG 1	ΓEΝ	CA	REF	R S	ΤΔΤ	ISTI	CS																		
			*****					3_1	Point			-Throv	,		Rohe	ounds									
V	CD.	00	B.4:	A	FC	EC A	D-4			D-4			-	Off			Δ	DE		A -4	то	DII.	C4I	D4-	A
Year	GP	GS	Min	Avg	FG	FGA	Pct	FG	FGA	Pct	FT	FTA	Pct	Off	Def	Tot	Avg	PF	F0	Ast	TO_	Blk	Stl	Pts	Avg
2017-18	18	2	183	10.2	9	23	.391	3	14	.214	7	10	.700	4	19	23	1.3	18	0	13	14	2	5	28	1.6
2018-19	20	8	305	15.3	22	52	.423	8	24	.333	6	12	.500	16	45	61	3.1	21	1	12	16	3	12	58	2.9
TOTAL	38	10	488	12.8	31	75	.413	11	38	.289	13	22	.591	20	64	84	2.2	39	1	25	30	5	17	86	2.3
POST	ГSE	AS	ON (CAR	EEF	R STA	ATIS	TIC	 s																
								3-	Point		F	-Throv	v		Rebo	ounds									
Year	GP	GS	Min	Avq	FG	FGA	Pct	FG	FGA	Pct	FT	FTA	Pct	Off	Def	Tot	Ava	PF	F0	Ast	TO	Blk	Stl	Pts	Avg
BIG TEN	2	2	53	26.5	2	7	.286	1	3	.333	4	4	1.000	3	4	7	3.5	4	0	5	2	0	0	9	4.5
NICAA	4	2	56	14.0	7	9	.778	2	4	.500	1	2	.500	3	10	13	3.3	6	0	2	7	1	4	17	4.3
NCAA	4	_		1 1.0																					



#13 CJ WALKER

Guard • 6-1 • 195 • Redshirt Junior Indianapolis, Ind. (Florida State) • Sport Industry

AS A REDSHIRT JUNIOR (2019-20)

- Made first start in a Buckeye uniform, scoring eight poins vs. Cincinnati (11/6)
- Scored seven points vs. UMass Lowell (11/10)
- Totaled 10 points and tied his career-high seven assists vs. Villanova (11/13)
- Went for five points and five assists vs. Stetson (11/18)
- Tallied 11 points, four steals, three rebounds and three assists vs. Purdue Fort Wayne (11/22)
- Scored 10 points against Morgan State (11/29)
- Poured in 10 points at North Carolina (12/4)
- Went for nine points and seven helpers vs. Penn State (12/7)
- Totaled seven points and six assists against Southeast Missouri (12/17)

2019-20 GAME-BY-GAME STATS

Opponent	Min	FG	3FG	FT	O-D-R	PF	Α	то	В	S	Pts
Cincinnati	21	1-6	0-1	6-6	0-2-2	2	2	4	0	0	8
UMass Lowell	17	3-5	1-2	0-0	0-2-2	4	3	1	0	0	7
Villanova	31	4-8	1-3	1-1	0-3-3	2	7	1	0	2	10
Stetson	20	2-4	0-1	1-1	0-3-3	0	5	1	0	0	5
Purdue Ft. Wayne	20	4-6	3-4	0-0	1-2-3	0	3	2	0	4	11
Kent State	20	0-4	0-1	0-0	1-3-4	3	1	2	0	2	0
Morgan State	20	5-6	0-1	0-0	0-1-1	2	3	1	0	1	10
at UNC	33	4-8	2-4	0-0	1-2-3	2	1	2	0	1	10
Penn State	24	2-5	0-2	5-6	0-2-2	2	7	0	0	1	9
at Minnesota	34	2-10	1-4	0-0	1-1-2	3	2	0	0	3	5
SEMO	26	2-3	2-3	1-2	0-2-2	1	6	5	0	1	7



SEASON HIGHS

SEASON HIN	3113
Points	11, vs. Purdue Fort Wayne (11/22/19)
Rebounds	4, vs. Kent State (11/25/19)
Assists	
Blocks	
	4, vs. Purdue Fort Wayne (11/22/19)
Minutes	34, at Minnesota (12/15/19)
FGs	5, vs. Morgan State (11/29/19)
FGA	
3FGs	3, vs. Purdue Fort Wayne (11/22/19)
3FGA	4 (3x), last at Minnesota (12/15/19)
FTs	6, vs. Cincinnati (11/6/19)
FTA	6 (2x), last vs. Penn State (12/7/19)
Off. Reb	
Def. Reb	3 (3x), last vs. Kent State (11/25/19)



								3-1	Point		F	-Throv	v		Rohr	ounds									
.,	٥.												-	•								ъ.,	0.1	ъ.	
Year	GP	GS	Min	Avg	FG	FGA	Pct	FG	FGA	Pct	FT	FTA	Pct	Off	Def	Tot	Avg	PF	F0	Ast	TO_	Blk	Stl	Pts	Avg
2016-17*	33	0	414	12.5	54	136	.397	17	56	.304	36	55	.655	13	33	46	1.4	55	0	44	25	2	20	161	4.9
2017-18*	35	34	813	23.2	94	228	.412	39	110	.355	52	71	.732	8	81	89	2.5	84	3	85	61	5	35	279	8.0
2019-20	11	11	266	24.2	29	65	.446	10	26	.385	14	16	.875	4	23	27	2.5	21	0	40	19	0	15	82	7.5
TOTAL	79	45	1493	18.9	177	429	.413	66	192	.344	102	142	.718	25	137	162	2.1	160	3	169	105	7	70	522	
BIG 1	ΓΕΝ	CA	REE	RS	TAT	ISTI	cs																		
								3-l	Point		F	-Throv	v		Rebo	ounds									
Year	GP	GS	Min	Avg	FG	FGA	Pct	FG	FGA	Pct	FT	FTA	Pct	Off	Def	Tot	Avg	PF	F0	Ast	TO	Blk	Stl	Pts	Avg
2019-20	2	2	58	29.0	4	15	.267	1	6	.167	5	6	.833	1	3	4	2.0	5	0	9	0	0	4	14	7.0
TOTAL	78	44	1467	18.8	175	426	.411	64	189	.339	101	140	.721	25	135	160	2.1	159	3	163	100	7	69	515	6.6
TOTAL										.339	101	140	.721	25	135	160	2.1	159	3	163	100	7	69	515	6.6
								TIC		.339		140 -Throv		25		160 ounds	2.1	159	3	163	100	7	69	515	6.6
TOTAL POST								TIC	S	.339 Pct				25 Off			2.1		3 FO	163 Ast	100 T0	7 Blk	69 Stl	515 Pts	
TOTAL POST Year	ΓSE	AS	ON C	CAR	33:	STA	ATIS	TIC:	S Point		F	-Throv	v		Rebo	ounds						7 Blk 0			
TOTAL	rse GP	AS	ON (CAR	33:	STA	ATIS Pct	TIC: 3-l FG	S Point FGA	Pct	F	-Throv FTA	v Pct	Off	Rebo Def	ounds Tot	Avg		F0		то	7 Blk 0 2		Pts	Avg



#34 KALEB WESSON

Center • 6-9 • 270 • Junior Westerville, Ohio (South) • Sport Industry

AS A JUNIOR (2019-20)

- Preseason Top 50 watch list for Wooden Award and Oscar Robertson Trophy watch list
- Preseason candidate for Karl Malone Award
- · Preseason All-Big Ten

NCAA

TOTAL

149

21.3 22

- Big Ten Player of the Week (11/18/19)
- Went for eight points and 11 rebounds vs. Cincinnati (11/6)
- Tallied double-double with 13 points and 13 rebounds while tying his career-high five assists vs. UMass Lowell (11/10)
- Recorded second consecutive double-double with 10 points and 11 boards to go along with a career-best four blocks vs. Villanova (11/13)
- Totaled 13 points, nine rebounds and three blocks against Stetson (11/18)
- Went for 15 points and seven boards against Purdue Fort Wayne (11/22)
- Totaled 17 points and six boards vs. Kent State (11/25)
- Went for 13 points and eight boards vs. Morgan State (11/29)
- Totaled 10 points and nine rebounds at North Carolina (12/4)
- Scored season-high 28 points while pulling down 10 boards against Penn State (12/7)
- Went for 12 points and six boards at Minnesota (12/15)
- Posted double-double with 18 points and 10 rebounds against Southeast Missouri (12/17)

2019-20 GAME-BY-GAME STATS

Opponent	Min	FG	3FG	FT	O-D-R	PF	Α	то	В	S	Pts
Cincinnati	35	3-7	2-3	0-3	4-7-11	4	2	1	1	0	8
UMass Lowell	26	3-7	1-3	6-8	2-11-13	1	5	1	1	0	13
Villanova	35	4-9	0-1	2-2	1-10-11	0	3	2	3	1	10
Stetson	17	3-8	0-1	7-8	4-5-9	3	1	0	3	0	13
Purdue Ft. Wayne	22	4-9	3-7	4-4	0-7-7	1	0	2	1	1	15
Kent State	21	5-9	1-2	6-8	3-3-6	4	1	4	1	0	17
Morgan State	19	3-8	1-3	6-6	2-6-8	0	2	0	1	0	13
at UNC	28	3-7	1-3	3-4	3-6-9	4	2	6	1	0	10
Penn State	25	9-16	4-6	6-6	0-10-10	3	2	0	1	1	28
at Minnesota	28	4-13	1-4	3-5	0-6-6	4	3	6	1	0	12
SEMO	27	6-8	3-4	3-4	2-8-10	4	2	5	2	0	18



CAREER HIGHS

Points	31, vs. Youngstown State (12/18/18)
Rebounds	13 (2x), last vs. UMass Lowell (11/10/19)
Assists	5 (3x), last vs. UMass Lowell (11/10/19)
Blocks	4, vs. Villanova (11/13/19)
Steals	4, vs. Cleveland State (11/23/18)
Minutes	
FGs	
FGA	16, vs. Penn State (12/7/19)
3FGs	4, vs. Penn State (12/7/19)
3FGA	7, vs. Purdue Fort Wayne (11/22/19)
FTs	11 (2x), last vs. Youngstown State (12/18/18)
FTA	14, vs. Syracuse (11/28/18)
Off. Reb	8, vs. UCLA (12/22/18)
Def. Reb	11, vs. UMass Lowell (11/10/19)

SEASON HIGHS

Points	
Rebounds	13, vs. UMass Lowell (11/10/19)
Assists	5, vs. UMass Lowell (11/10/19)
Blocks	4, vs. Villanova (11/13/19)
Steals	1 (3x), last vs. Penn State (12/7/19)
Minutes	35 (2x), last vs. Villanova (11/13/19)
FGs	9, vs. Penn State (12/7/19)
FGA	16, vs. Penn State (12/7/19)
3FGs	4, vs. Penn State (12/7/19)
3FGA	7, vs. Purdue Fort Wayne (11/22/19)
FTs	7, vs. Stetson (11/18/19)
FTA	8 (3x), last vs. Kent State (11/25/19)
Off. Reb	4 (2x), last vs. Stetson (11/18/19)
Def. Reb	11, vs. UMass Lowell (11/10/19)

DOUBLE-DOUBLES

Date	Opponent	Pt./Reb.	W/LScore
2/4/18	vs. Illinois	10/10	W75-67
12/15/18	vs. Bucknell	22/10	W73-71
12/22/18	vs. UCLA	15/12	W80-66
2/26/19	vs. Iowa	18/11	W 90-70
3/14/19	vs. Indiana	17/13	W79-75
3/22/19	vs. Iowa St.	21/12	W 62-59
11/10/19	vs. UML	13/13	W76-56
11/13/19	vs. Villanova	10/11	W76-51
12/7/19	vs. PSU	28/10	W 106-74
12/17/19	vs. SEMO	18/10	W 80-48

22

5.7

13

3

15

- HONORS AND AWARDS

 2019 Honorable Mention All-Big Ten

 2018 Big Ten All-Freshman Team

 Big Ten Player of the Week (12/24/18, 11/18/19)

9.8

9.7

								A	110	A Trans			40		148										
CAR	EER	ST	ATIS	STIC	S																				
								3-	Point		F	-Throv	v		Rebo	unds									
Year	GP	GS	Min	Avg	FG	FGA	Pct	FG	FGA	Pct	FT	FTA	Pct	Off	Def	Tot	Avg	PF	F0	Ast	T0	Blk	Stl	Pts	Avg
2017-18	33	30	682	20.7	118	210	.562	4	14	.286	98	136	.721	76	87	163	4.9	93	5	36	34	21	18	338	10.2
2018-19	32	31	829	25.9	156	312	.500	26	75	.347	130	177	.734	77	144	221	6.9	103	5	59	73	21	33	468	14.6
2019-20	11	11	283	25.7	47	101	.465	17	37	.459	46	58	.793	21	79	100	9.1	28	0	23	27	17	3	157	14.3
TOTAL	76	72	1794	23.6	321	623	.515	47	126	.373	274	371	.739	174	310	484	6.4	224	10	118	134	59	54	963	12.7
BIG	ΓΕΝ	CA	AREE	R S	TAT	ISTI	cs																		
								3-	Point		F	-Throv	v		Rebo	unds									
Year	GP	GS	Min	Avg	FG	FGA	Pct	FG	FGA	Pct	FT.		D .	~	D (Tot	Avq	PF	F0					D.	
0047 40								ги	ГUА	PCI	FT	FTA	Pct	Off	Def	IUL	Avy		ΓU	Ast	T0	Blk	Stl	Pts	Avg
<u>2017-18</u>	18	18	376	20.9	71	119	.597	2	6	.333	4 7	66	.712	43	Det 53	96	5.3	48	2	21	TO 19	14	Sti 8	191	Avg 10.6
2017-18	18 17	18 17	376 445																2						
	18 17 2			20.9	71	119	.597	2	6	.333	47	66	.712	43	53	96	5.3	48	2 4 0	21	19	14	8	191	10.6
2018-19	18 17 2 37		445	20.9 26.2	71 79	119 161	.597 .491	2	6 36	.333	47 51	66 73	.712 .699	43 38	53 73	96 111	5.3 6.5	48	2	21 32	19 35	14	8	191 222	10.6 13.1
2018-19 2019-20	17 2 37	17 2 37	445 53 874	20.9 26.2 26.5 23.6	71 79 13 163	119 161 29 309	.597 .491 .448 .528	2 13 5 20	6 36 10 52	.333 .361 .500	47 51 9	66 73 11	.712 .699 .818	43 38 0	53 73 16	96 111 16	5.3 6.5 8.0	48 56 7	2 4 0	21 32 5	19 35 6	14 12 2	8 16 1	191 222 40	10.6 13.1 20.0
2018-19 2019-20 TOTAL	17 2 37	17 2 37	445 53 874	20.9 26.2 26.5 23.6	71 79 13 163	119 161 29 309	.597 .491 .448 .528	2 13 5 20	6 36 10 52	.333 .361 .500	47 51 9 107	66 73 11	.712 .699 .818 . 713	43 38 0	53 73 16 142	96 111 16	5.3 6.5 8.0	48 56 7	2 4 0	21 32 5	19 35 6	14 12 2	8 16 1	191 222 40	10.6 13.1 20.0
2018-19 2019-20 TOTAL	17 2 37	17 2 37	445 53 874	20.9 26.2 26.5 23.6	71 79 13 163	119 161 29 309	.597 .491 .448 .528	2 13 5 20	6 36 10 52	.333 .361 .500	47 51 9 107	66 73 11 150	.712 .699 .818 . 713	43 38 0	53 73 16 142	96 111 16 223	5.3 6.5 8.0	48 56 7	2 4 0	21 32 5	19 35 6	14 12 2	8 16 1 25	191 222 40	10.6 13.1 20.0

462

.407

26

54

.250

.286

14

20

27

.741

15

25

40



#25 KYLE YOUNG

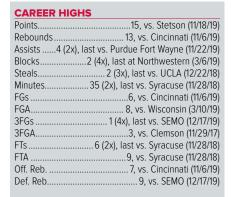
Forward • 6-8 • 205 • Junior Canton, Ohio (Jackson) • Sport Industry

AS A JUNIOR (2019-20)

- Posted first-career double-double with a career-best 14 points and 13 rebounds vs. Cincinnati (11/6)
- Scored 10 points vs. UMass Lowell (11/10)
- Went for eight points and seven boards vs. Villanova (11/13)
- Tallied a double-double with career-high 15 points to go along with 10 rebounds against Stetson (11/18)
- Went for nine points and five boards at North Carolina (12/4)
- Totaled nine points and six rebounds vs. Penn State (12/7)
- Went for 10 points and nine rebounds against Southeast Missouri (12/17)

2019-20 GAME-BY-GAME STATS

Opponent	Min	FG	3FG	FT	O-D-R	PF	Α	TO	В	S	Pts
Cincinnati	30	6-7	0-0	2-4	7-6-13	2	0	0	1	1	14
UMass Lowell	15	4-6	0-0	2-4	0-4-4	2	0	0	1	1	10
Villanova	22	4-5	0-0	0-0	0-7-7	1	1	0	1	1	8
Stetson	17	5-5	1-1	4-5	3-7-10	0	1	0	1	1	15
Purdue Ft. Wayne	19	3-6	0-1	0-0	2-1-3	1	4	0	1	0	6
Kent State	30	1-4	0-1	2-2	1-4-5	3	2	1	0	1	4
Morgan State	12	2-5	0-0	1-3	2-2-4	1	1	0	0	0	5
at UNC	30	4-6	0-0	1-2	2-3-5	2	0	0	1	0	9
Penn State	24	3-3	0-0	3-4	2-4-6	2	0	1	0	0	9
at Minnesota	20	2-4	0-0	2-2	2-3-5	1	1	0	0	0	6
SEMO	21	4-4	1-1	1-2	0-9-9	1	1	1	0	1	10





Points	15, vs. Stetson (11/18/19)
Rebounds	13, vs. Cincinnati (11/6/19)
Assists	4, vs. Purdue Fort Wayne (11/22/19)
Blocks	1 (6x), last at North Carolina (12/4/19)
Steals	
Minutes	30 (3x), last at North Carolina (12/4/19)
FGs	6, vs. Cincinnati (11/6/19)
FGA	
3FGs	
3FGA	
FTs	4, vs. Stetson (11/18/19)
FTA	5, vs. Stetson (11/18/19)
Off. Reb	
Def. Reb	

DOUBLE-DOUBLES

Date	Opponent	Pt./Reb.	W/LScore
11/6/19	vs. Cincy	14/13	W 64-56
11/18/19	vs. Stetson	15/10	W 86-51



EER	ST	ATIS	STIC	S																				
							3-	Point			-Throv	V		Rebo	unds									
GP	GS	Min	Avg	FG	FGA	Pct	FG	FGA	Pct	FT	FTA	Pct	Off	Def	Tot	Avg	PF	F0	Ast	TO	Blk	Stl	Pts	Avg
25	0	216	8.6	19	43	.442	1	10	.100	5	11	.455	19	21	40	1.6	19	0	4	9	3	7	44	1.8
31	14	636	20.5	78	116	.672	1	6	.167	28	48	.583	48	88	136	4.4	65	1	28	23	16	17	185	6.0
11	11	240	21.8	38	55	.691	2	4	.500	18	28	.643	21	50	71	6.5	16	0	11	3	6	6	96	8.7
67	25	1092	16.3	135	214	.631	4	20	.200	51	87	.586	88	159	247	3.7	100	1	43	35	25	30	325	4.9
ΈN	CA	REE	R S	ΤΔΤ	ISTI	CS																		
	<u> </u>		.,, ,	'''	1011		2	Dains			Theres			Daha										
			_			_			_	_		-				_			_				_	_
	GS			FG			FG	FGA		FT	FIA						PF	<u>F0</u>	Ast	10	BIK	Stl		Avg
14	0	119	8.5	11	24	.458	0	4	.000	4	7	.571	9	11	20	1.4	14	0	3	4	1	6	26	1.9
16	0				0.4	705																		
10	6	336	21.0	43	61	.705	0	1	.000	9	19	.474	26	45	71	4.4	44	1	16	17	10	10	95	5.9
2	2	336 44	21.0 22.0	43 5	7	.714	0	0	.000	9 5	19 6	.474 .833	26 4	45 7	71 11	4.4 5.5	3	0	16 1	17 1	10 0	10 0	95 15	5.9 7.5
2	2			43 5 59	7 92		0 0	1 0 5						45 7 63				1 0 1	16 1 20	17 1 22	10 0 11			
2 32	2	44 499	22.0 15.6	5 59	7	.714 .641	0	5	.000	5	6	.833	4	7	11	5.5	3	1 0 1	1	1	0	0	15	7.5
2 32	2	44 499	22.0 15.6	5 59	7 92	.714 .641	0 0 TIC	5 S	.000	5 18	6 32	.833 .563	4	7 63	11 102	5.5	3	1 0 1	1	1	0	0	15	7.5
2 32	2	44 499 ON C	22.0 15.6	5 59	7 92 ST	.714 . 641	0 0 TIC	5	.000	5 18	6	.833 . 563	4	7 63 Rebo	11 102 ounds	5.5 3.2	3 61	1	1	1	11	0	15 136	7.5 4.3
2 32 SE	2 8 AS (44 499	22.0 15.6 CARI	5 59	7 92	.714 .641	0 0 TIC 3-	5 S Point	.000	5 18	6 32 Throv	.833 .563 v	39	7 63	11 102	5.5	3	1 0 1 FO	20	1 22	0	0 16	15	7.5 4.3 Avg
2 32 SE	2 8 AS (44 499 ON C	22.0 15.6	5 59 EIEIR FG	7 92 R STA	.714 .641 ATIS	0 0 TIC 3-I FG	5 S Point	.000 .000 Pct	5 18	6 32 -Throv FTA	.833 . 563	39	7 63 Rebo	11 102 ounds Tot	5.5 3.2 Avg	3 61 PF	1 F0	1 20 Ast	1 22 T0	11	0 16	15 136 Pts	7.5 4.3
	GP 25 31 11 67 EN GP 14	GP GS 25 0 31 14 11 11 67 25 EN CA GP GS 14 0	GP GS Min 25 0 216 31 14 636 11 11 240 67 25 1092 EN CAREE GP GS Min 14 0 119	GP GS Min Avg 25 0 216 8.6 31 14 636 20.5 11 11 240 21.8 67 25 1092 16.3 EN CAREER S GP GS Min Avg 14 0 119 8.5	25 0 216 8.6 19 31 14 636 20.5 78 11 11 240 21.8 38 67 25 1092 16.3 135 EN CAREER STAT GP GS Min Avg FG 14 0 119 8.5 11	GP GS Min Avg FG FGA 25 0 216 8.6 19 43 31 14 636 20.5 78 116 11 11 240 21.8 38 55 67 25 1092 16.3 135 214 EN CAREER STATISTION GP GS Min Avg FG FGA 14 0 119 8.5 11 24	GP GS Min Avg FG FGA Pct 25 0 216 8.6 19 43 .442 31 14 636 20.5 78 116 .672 11 11 240 21.8 38 55 .691 67 25 1092 16.3 135 214 .631 EN CAREER STATISTICS GP GS Min Avg FG FGA Pct 14 0 119 8.5 11 24 .458	3- 14 636 20.5 78 116 631 42 131 14 636 20.5 78 116 672 131 14 636 20.5 78 116 672 131 14 240 21.8 38 55 691 2 67 25 1092 16.3 135 214 631 4 EN CAREER STATISTICS 3- 3- 3- 3- 3- 3- 3- 3- 3- 3	GP GS Min Avg FG FGA Pct FG FGA 25 0 216 8.6 19 43 .442 1 10 31 14 636 20.5 78 116 .672 1 6 11 11 240 21.8 38 55 .691 2 4 67 25 1092 16.3 135 214 .631 4 20 EN CAREER STATISTIST GF GS Min Avg FG FGA Pct FG FGA 14 0 119 8.5 11 24 .458 0 4	GP GS Min Avg FG FGA Pct FG FGA Pct 25 0 216 8.6 19 43 .442 1 10 .100 31 14 636 20.5 78 116 .672 1 6 .167 11 12 240 21.8 38 55 .691 2 4 .500 67 25 1092 16.3 135 214 .631 4 20 .200 EN JETER STATISTIST GP GS Min Avg FG FGA Pct FG FG FG FGA Pct F	Second Column Column	GP GS Min Avg FG FGA Pct FG FGA Pct FF FGA Pct FF FTA 25 0 216 8.6 19 43 .442 1 10 .100 5 11 31 14 636 20.5 78 116 .672 1 6 .167 28 48 11 11 240 21.8 38 55 .691 2 4 .500 18 28 67 25 1092 16.3 135 214 .631 4 20 .200 51 87 EN CAREER STATISTICS 3-Point F-Throw GP GS Min Avg FG FGA Pct FG FGA Pct FT FTA	Second Residue	Second Second	Second Second	Rebulsion Red Red	Secondary Color Secondary	Second	Second	Second	Second	Second	Second	Secondary Color Secondary



#10 JUSTIN AHRENS

Forward • 6-5 • 180 • Sophomore Versailles, Ohio (Versailles) • Exploration

AS A SOPHOMORE (2019-20)

- Played seven minutes off the bench vs. Cincinnati (11/6)
- Went for nine points and four rebounds vs. Stetson (11/18)
- Totaled nine points and three boards against Purdue Fort Wayne (11/22)

2019-20 GAME-BY-GAME STATS

Opponent	Min	FG	3FG	FT	O-D-R	PF	Α	то	В	S	Pts
Cincinnati	7	0-1	0-1	0-0	0-0-0	0	0	1	0	0	0
UMass Lowell	18	0-3	0-2	0-0	0-0-0	2	0	2	0	0	0
Villanova	DNP										
Stetson	17	3-7	3-7	0-0	0-4-4	1	0	0	0	0	9
Purdue Ft. Wayne	8	3-3	3-3	0-0	0-3-3	2	0	0	0	0	9
Kent State	DNP										
Morgan State	20	1-4	1-4	1-2	2-0-2	2	1	0	0	0	4
at UNC	3	0-2	0-2	0-0	0-2-2	0	1	0	0	0	0
Penn State	3	1-2	1-2	0-0	0-0-0	0	0	0	0	0	3
at Minnesota	11	0-1	0-1	0-0	0-1-1	2	0	0	0	1	0
SEMO	19	1-3	1-3	0-0	1-0-1	0	2	0	1	0	3

CAREER HIGHS	
Points	29, vs. lowa (2/26/19)
Rebounds	7 (2x), last vs. Wisconsin (3/10/19)
Assists	2, vs. lowa (2/26/19)
Blocks	2 (2x), last vs. SEMO (12/17/19)
Steals	
Minutes	30, vs. lowa (2/26/19)
FGs	7, vs. Iowa (2/26/19)
FGA	11, vs. Iowa (2/26/19)
3FGs	6, vs. lowa (2/26/19)
3FGA	10, vs. lowa (2/26/19)
FTs	
FTA	
Off. Reb	2, vs. Morgan State (11/29/19)
Def. Reb	7, vs. Wisconsin (3/10/19)





400		F	TE		冕	SIL																			
CAR	EER	ST	ATIS	STIC	S																				
								3-	Point		ı	-Throv	v		Rebo	ounds									
Year	GP	GS	Min	Avg	FG	FGA	Pct	FG	FGA	Pct	FT	FTA	Pct	Off	Def	Tot	Avg	PF	F0	Ast	T0	Blk	Stl	Pts	Avg
2018-19	25	4	239	9.6	25	61	.410	19	49	.388	10	11	.909	4	40	44	1.8	23	0	8	14	5	6	79	3.2
2019-20	9	0	106	11.8	9	26	.346	9	25	.360	1	2	.500	3	10	13	1.4	9	0	4	3	1	1	28	3.1
TOTAL	34	4	345	10.1	34	87	.391	28	74	.378	11	13	.846	7	50	57	1.7	32	0	12	17	6	7	107	3.1
BIG 1	ΓEN	CA	REE	R S	TAT	ISTI	cs																		
								3-	Point		ı	-Throv	v		Rebo	ounds									
Year	GP	GS	Min	Avg	FG	FGA	Pct	FG	FGA	Pct	FT	FTA	Pct	Off	Def	Tot	Avg	PF	F0	Ast	T0	Blk	Stl	Pts	Avg
2018-19	16	4	197	12.3	22	51	.431	17	41	.415	10	11	.909	4	39	43	2.7	19	0	6	11	4	5	71	4.4
2019-20	2	0	14	7.0	1	3	.333	1	3	.333	0	0	.000	0	1	1	0.5	2	0	0	0	0	1	3	1.5
TOTAL	18	4	211	11.7	23	54	.426	18	44	.409	10	11	.909	4	40	44	2.4	21	0	6	11	4	6	74	4.1
POST	ΓSΕ	AS	ON (CAR	EEF	ST/	ATIS	TIC	S																
								3-	Point		ı	-Throv	v		Rebo	ounds									
Year	GP	GS	Min	Avg	FG	FGA	Pct	FG	FGA	Pct	FT	FTA	Pct	Off	Def	Tot	Avg	PF	F0	Ast	T0	Blk	Stl	Pts	Avg
BIG TEN	2	0	19	9.5	0	3	.000	0	2	.000	0	0	.000	0	0	0	0.0	1	0	1	0	0	0	0	0.0
NCAA	1	0	1	1.0	0	0	.000	0	0	.000	0	0	.000	0	0	0	0.0	0	0	0	0	0	0	0	0.0
TOTAL	3	0	20	6.7	0	3	.000	0	2	.000	0	0	.000	0	0	0	0.0	1	0	1	0	0	0	0	0.0



#42 HARRISON HOOKFIN


Forwrd • 6-5 • 220 • Sophomore Lebanon, Ohio (Lebanon) • Biology

AS A SOPHOMORE (2019-20)

- Played four minutes off the bench vs. UMass Lowell (11/10)
- Scored first career points in six minutes vs. Stetson (11/18)

2019-20 GAME-BY-GAME STATS

Opponent	Min	FG	3FG	FT	O-D-R	PF	Α	то	В	S	Pts
Cincinnati	DNP										
UMass Lowell	4	0-1	0-1	0-0	0-0-0	0	0	1	0	0	0
Villanova	DNP										
Stetson	6	1-3	0-0	0-0	2-0-2	0	0	2	0	0	2
Purdue Ft. Wayne	5	0-1	0-0	0-0	1-0-1	0	0	1	0	0	0
Kent State	DNP										
Morgan State	4	0-0	0-0	0-0	0-1-1	0	0	1	0	1	0
at UNC	1	0-0	0-0	0-0	0-1-1	0	0	0	0	0	0
Penn State	DNP										
at Minnesota	DNP										
SEMO	1	0-0	0-0	0-0	0-0-0	0	0	0	0	0	0





CAR	EER	ST	ATIS	STIC	S																				
								3-	Point		F	-Throv	v		Rebo	ounds									
Year	GP	GS	Min	Avg	FG	FGA	Pct	FG	FGA	Pct	FT	FTA	Pct	Off	Def	Tot	Avg	PF	F0	Ast	TO	Blk	Stl	Pts	Avg
2018-19	1	0	1	1.0	0	0	.000	0	0	.000	0	0	.000	0	1	1	1.0	0	0	0	0	0	0	0	0.0
2019-20	6	0	21	3.5	1	5	.200	0	1	.000	0	0	.000	3	2	5	0.8	0	0	0	5	0	1	2	0.3
TOTAL	7	0	22	3.1	1	5	.200	0	1	.000	0	0	.000	3	3	6	0.9	0	0	0	5	0	1	2	0.3
RIG T	EN	CA	REF	B 6	ΤΔΤ	ISTI	<u></u>																		

								3-I	Point		F	-Throv	N		Rebo	unds									
Year	GP	GS	Min	Avg	FG	FGA	Pct	FG	FGA	Pct	FT	FTA	Pct	Off	Def	Tot	Avg	PF	F0	Ast	T0	Blk	Stl	Pts	Avg
2018-19	1	0	1	1.0	0	0	.000	0	0	.000	0	0	.000	0	1	1	1.0	0	0	0	0	0	0	0	0.0
TOTAL	1	0	1	1.0	0	0	.000	0	0	.000	0	0	.000	0	1	1	1.0	0	0	0	0	0	0	0	0.0



#1 LUTHER MUHAMMAD

Guard • 6-3 • 185 • Sophomore Newark, N.J. (Hudson Catholic) • Exploration


AS A SOPHOMORE (2019-20)

- Scored six points against Cincinnati (11/6)
- Went for 11 points and three assists vs. UMass Lowell (11/10)
- Scored 11 points against Villanova (11/13)
- Went for 13 points against Kent State (11/25)
- Scored 14 points against Penn State (12/7)

2019-20 GAME-BY-GAME STATS

Opponent	Min	FG	3FG	FT	O-D-R	PF	Α	то	В	S	Pts
Cincinnati	23	2-5	1-3	1-3	1-2-3	2	2	1	0	1	6
UMass Lowell	26	4-6	1-2	2-3	0-1-1	2	3	2	0	0	11
Villanova	35	4-5	2-2	1-3	0-1-1	0	1	1	0	1	11
Stetson	18	1-5	1-3	0-0	0-1-1	1	0	0	0	0	3
Purdue Ft. Wayne	27	2-4	0-1	1-2	1-3-4	1	1	4	0	1	5
Kent State	24	2-6	2-4	7-7	0-3-3	0	0	2	0	0	13
Morgan State	19	2-6	1-3	2-2	0-1-1	0	0	0	0	0	7
at UNC	9	1-2	0-1	0-0	1-1-2	3	1	1	0	0	2
Penn State	26	4-6	4-5	2-2	1-1-2	3	3	1	0	1	14
at Minnesota	29	2-7	2-3	1-2	0-0-0	2	2	1	0	1	7
SEMO	17	1-3	1-3	0-0	0-0-0	3	2	1	0	0	3

CAREER H	IGHS
Points	24, at Nebraska (1/26/19)
Rebounds	6 (2x), last at Nebraska (1/26/19)
Assists	6, vs. Syracuse (11/28/18)
Blocks	1 (2x), last vs. UCLA (12/22/18)
Steals	3, at Nebraska (1/26/19)
Minutes	38, vs. Penn State (2/7/19)
FGs	7, at Nebraska (1/26/19)
FGA	12, at Nebraska (1/26/19)
3FGs	
3FGA	6 (2x), last at Maryland (2/23/19)
FTs	8, vs. Penn State (2/7/19)
FTA	
Off. Reb	2 (4x), last vs. Michigan State (1/5/19)
Def. Reb	6 (2x), last at Nebraska (1/26/19)



SEASON HIGHS Rebounds......4, vs. Purdue Fort Wayne (11/22/19) Steals......1 (5x), last at Minnesota (12/15/19) FGs 4 (3x), last vs. Penn State (12/7/19) 3FGs4, vs. Penn State (12/7/19) Off. Reb.1 (4x), last vs. Penn State (12/7/19)

1.5

4.0

0



11.5

15.0

.200

.500

.500

0 0

23

60

NCAA

TOTAL

CAR	EER	ST	ATIS	STIC	S																				
								3-I	Point		ı	-Throv	v		Rebo	unds									
Year	GP	GS	Min	Avg	FG	FGA	Pct	FG	FGA	Pct	FT	FTA	Pct	Off	Def	Tot	Avg	PF	F0	Ast	T0	Blk	Stl	Pts	Avg
2018-19	34	28	905	26.6	83	222	.374	36	96	.375	56	74	.757	16	76	92	2.7	67	1	59	49	2	32	258	7.6
2019-20	11	11	253	23.0	25	55	.455	15	30	.500	17	24	.708	4	14	18	1.6	17	0	15	14	0	5	82	7.5
TOTAL	45	39	1158	25.7	108	277	.390	51	126	.405	73	98	.745	20	90	110	2.4	84	1	74	63	2	37	340	7.6
BIG 1	ΓΕΝ	CA	AREE	R S	TAT	ISTI	cs																		
								3-I	Point		ı	-Throv	v		Rebo	unds									
Year	GP	GS	Min	Avg	FG	FGA	Pct	FG	FGA	Pct	FT	FTA	Pct	Off	Def	Tot	Avg	PF	F0	Ast	T0	Blk	Stl	Pts	Avg
Year 2018-19	GP 19	GS 18	Min 536	Avg 28.2	FG 38	FGA 129	.295	FG 20	FGA 60	.333	FT 41	FTA 51	.804	Off 8	Def 46	Tot 54	Avg 2.8	PF 35	F0	Ast 28	T0 29	Blk 0	Stl 18	Pts 137	Avg 7.2
																			FO 1 0			Blk 0 0			
2018-19			536	28.2	38	129	.295	20	60	.333		51	.804			54	2.8		1	28	29	0 0 0	18	137	7.2
2018-19 2019-20	19 2 21	18 2 20	536 55 591	28.2 27.5 28.1	38 6 44	129 13 142	.295 .462 .310	20 6 26	60 8 68	.333	41	51 4	.804 .750		46 1	54 2	2.8	35 5	1	28 5	29	0 0 0	18	137 21	7.2 10.5
2018-19 2019-20 TOTAL	19 2 21	18 2 20	536 55 591	28.2 27.5 28.1	38 6 44	129 13 142	.295 .462 .310	20 6 26	60 8 68	.333	41 3 44	51 4	.804 .750 .800		46 1 47	54 2	2.8	35 5	1	28 5	29	0 0 0	18	137 21	7.2 10.5
2018-19 2019-20 TOTAL	19 2 21	18 2 20	536 55 591	28.2 27.5 28.1	38 6 44	129 13 142	.295 .462 .310	20 6 26	60 8 68	.333	41 3 44	51 4 55	.804 .750 .800		46 1 47	54 2 56	2.8	35 5	1	28 5	29	0 0 0 Blk	18	137 21	7.2 10.5

.000

.667

0

2.0

2.0

4 0



#4 DUANE WASHINGTON JR.

Guard • 6-3 • 190 • Sophomore Grand Rapids, Mich. (Sierra Canyon) • Sport Industry

AS A SOPHOMORE (2019-20)

- Went for eight points vs. UMass Lowell (11/10)
- Scored 14 points, including 4-for-6 from 3-point range, to go along with five boards against Villanova (11/13)
- Scored nine points vs. Stetson (11/18)
- Totaled eight points and five assists against Purdue Fort Wayne (11/22)
- Went for 16 points and a career-high seven boards against Kent State (11/25)
- Scored nine points against Morgan State (11/29)
- Went for 18 points and five rebounds at North Carolina (12/4)
- Scored 14 points against Penn State (12/7)

2019-20 GAME-BY-GAME STATS

0 7 0 8
0 8
0 14
0 9
8 0
0 16
1 9
0 18
0 14
(

CAREER H	IIGHS
Points	20, vs. Purdue Fort Wayne (11/11/18)
Rebounds	
Assists	5, vs. Purdue Fort Wayne (11/22/19)
Blocks	
Steals	2, vs. Illinois (12/5/18)
Minutes	32, vs. Kent State (11/25/19)
FGs	7, vs. Purdue Fort Wayne (11/11/18)
FGA	15, at North Carolina (12/4/19)
3FGs	
3FGA	
FTs	4, at Maryland (2/23/19)
FTA	
Off. Reb	3, at Maryland (2/23/19)
Def. Reb	6 (2x), last vs. Kent State (11/25/19)

SEASON HIGHS Points....

Points	18, at North Carolina (12/4/19)
Rebounds	
Assists	5, vs. Purdue Fort Wayne (11/22/19)
Blocks	
Minutes	32, vs. Kent State (11/25/19)
FGs	6 (2x), last at North Carolina (12/4/19)
FGA	15, at North Carolina (12/4/19)
3FGs	4 (3x), last vs. Penn State (12/7/19)
3FGA	
FTs	3, vs. Cincinnati (11/6/19)
FTA	4, vs. Cincinnati (11/6/19)
Off. Reb	1, vs. Kent State (11/25/19)
Def. Reb	6, vs. Kent State (11/25/19)

3.0

3.8



10.5

11.0

125

.278

18

.333

.286

NCAA

TOTAL

CAREER STATISTICS																									
								3-l	Point		ı	-Throv	v		Rebo	ounds									
Year	GP	GS	Min	Avg	FG	FGA	Pct	FG	FGA	Pct	FT	FTA	Pct	Off	Def	Tot	Avg	PF	F0	Ast	T0	Blk	Stl	Pts	Avg
2018-19	35	2	603	17.2	91	246	.370	41	134	.306	22	34	.647	9	78	87	2.5	45	0	37	37	0	10	245	7.0
2019-20	9	8	206	22.9	37	71	.521	22	41	.537	7	10	.700	1	25	26	2.9	8	0	16	10	0	1	103	11.4
TOTAL	44	10	809	18.4	128	317	.404	63	175	.360	29	44	.659	10	103	113	2.6	53	0	53	47	0	11	348	7.9
BIG 7	ΓΕΝ	CA	REE	R S	TAT	ISTI	cs																		
	BIG TEN CAREER STATISTICS 3-Point F-Throw Rebounds																								
								J-1	UIIIL			-111104	v		HUDDU	Julius									
Year	GP	GS	Min	Avg	FG	FGA	Pct	FG	FGA	Pct	FT	FTA	Pct	Off	Def	Tot	Avg	PF	F0	Ast	T0	Blk	Stl	Pts	Avg
Year 2018-19	GP 20	GS	Min 358	Avg 17.9	FG 56	FGA 151	Pct .371			Pct .262	_		-	Off			Avg 2.8	PF 30	FO	Ast 21	TO 21	Blk	Stl 7	Pts 145	Avg 7.3
		GS 1						FG	FGA		_	FTA	Pct		Def	Tot						Blk 0	Stl 7		
2018-19		1 1 2	358	17.9			.371	FG	FGA 84	.262	FT 11	FTA 16	Pct .688	6	Def 50	Tot 56	2.8		0	21		Blk 0 0 0	7	145	7.3
2018-19 2019-20	20 1 21	1 1 2	358 30 388	17.9 30.0 18.5	56 5 61	151 7 158	.371 .714 .386	FG 22 4 26	FGA 84 6 90	.262	FT 11 0	FTA 16	.688 .000	6	Def 50 2	Tot 56 2	2.8	30 0	0	21 0	21	Blk 0 0 0	7	145 14	7.3 14.0
2018-19 2019-20 TOTAL	20 1 21	1 1 2	358 30 388	17.9 30.0 18.5	56 5 61	151 7 158	.371 .714 .386	FG 22 4 26	FGA 84 6 90	.262	FT 11 0 11 11	FTA 16	.688 .000 .688	6	Def 50 2 52	Tot 56 2	2.8	30 0	0	21 0	21	Blk 0 0 0	7	145 14	7.3 14.0
2018-19 2019-20 TOTAL	20 1 21	1 1 2	358 30 388	17.9 30.0 18.5	56 5 61	151 7 158	.371 .714 .386	FG 22 4 26	FGA 84 6 90	.262	FT 11 0 11 11	16 0 16	.688 .000 .688	6	Def 50 2 52	Tot 56 2 58	2.8 2.0 2.8	30 0	0	21 0	21	Blk 0 0 0 0 Blk	7	145 14	7.3 14.0

4

.750

.750

1.8



#3 D.J. CARTON

Guard • 6-2 • 190 • Freshman Bettendorf, Iowa (Bettendorf) • Communication

AS A FRESHMAN (2019-20)

- Went for nine points and five rebounds off the bench against Cincinnati (11/6)
- Totaled 13 points and four assists vs. UMass Lowell (11/10)
- Went for 11 points, five rebounds and five assists against Villanova (11/13)
- Tallied 10 points and five assists vs. Stetson (11/18)
- Scored 13 points vs. Purdue Fort Wayne (11/22)
- Went for 11 points vs. Kent State (11/25)
- Totaled eight points and four assists at North Carolina (12/4)
- Scored a career-high 19 points at Minnesota (12/15)
- Went for 10 points, five boards and five assists vs. Southeast Missouri (12/17)

2019-20 GAME-BY-GAME STATS

Opponent	Min	FG	3FG	FT	O-D-R	PF	Α	то	В	S	Pts
Cincinnati	25	3-5	1-2	2-3	0-5-5	2	2	4	0	0	9
UMass Lowell	22	5-6	3-4	0-2	0-3-3	0	4	1	0	0	13
Villanova	26	4-10	0-2	3-5	1-4-5	2	5	2	0	1	11
Stetson	20	4-6	0-1	2-2	0-2-2	0	5	2	0	1	10
Purdue Ft. Wayne	18	5-7	1-3	2-4	1-2-3	1	1	0	0	0	13
Kent State	23	4-10	1-5	2-3	0-2-2	2	1	1	0	1	11
Morgan State	22	3-8	0-2	0-0	0-1-1	3	2	2	1	1	6
at UNC	19	2-4	2-4	2-2	1-1-2	1	4	2	0	2	8
Penn State	20	1-3	0-0	6-7	0-0-0	4	2	4	0	0	8
at Minnesota	26	6-12	2-4	5-6	1-1-2	1	2	5	0	1	19
SEMO	23	4-9	2-5	0-0	1-4-5	4	5	2	0	0	10
Penn State at Minnesota	20	1-3 6-12	0-0	6-7 5-6	0-0-0	4	2	4 5	0	0	8

SEASON/CAF	REER HIGHS
Points	19, at Minnesota (12/15/19)
Rebounds	5 (3x), last vs. SEMO (12/17/19)
Assists	5 (3x), last vs. SEMO (12/17/19)
Blocks	
Steals	2, at North Carolina (12/4/19)
Minutes	26 (2x), last at Minnesota (12/15/19)
FGs	6, at Minnesota (12/15/19)
FGA	12, at Minnesota (12/15/19)
3FGs	3, vs. UMass Lowell (11/10/19)
3FGA	5 (2x), last vs. SEMO (12/17/19)
FTs	
FTA	
Off. Reb	
Def. Reb	5, vs. Cincinnati (11/6/19)



CAREER STATISTICS																									
	3-Point F-Throw Rebounds																								
Year	GP	GS	Min	Avg	FG	FGA	Pct	FG	FGA	Pct	FT	FTA	Pct	Off	Def	Tot	Avg	PF	F0	Ast	T0	Blk	Stl	Pts	Avg
2019-20	11	0	244	22.2	41	80	.513	12	32	.375	24	34	.706	5	25	30	2.7	20	0	33	25	1	7	118	10.7
TOTAL	11	0	244	22.2	41	80	.513	12	32	.375	24	34	.706	5	25	30	2.7	20	0	33	25	1	7	118	10.7
BIG 1	BIG TEN CAREER STATISTICS																								
BIGT	ΓEN	CA	AREE	R S	TAT	ISTI	cs	3-F	Point		F	-Throv	v		Rebo	ounds									
BIG T	GP	GS	AREE Min	R S	TAT FG	ISTI FGA	CS Pct	3-F FG	Point FGA	Pct	FT FT	-Throv FTA	v Pct	Off	Rebo Def	ounds Tot	Avg	PF	FO	Ast	то	Blk	Stl	Pts	Avg
										Pct .500			-	Off 1		_	Avg 1.0	PF 5	FO	Ast 4	T0	Blk 0	Stl 1	Pts 27	Avg 13.5



#15 IBRAHIMA DIALLO

Center • 6-10 • 220 • Freshman Saly, Senegal (Prolific Prep) • Sport Industry

AS A FRESHMAN (2019-20)

- Pulled down two boards in six minutes off the bench against UMass Lowell (11/10)
- Went for six points and five rebounds vs. Stetson (11/18)

2019-20 GAME-BY-GAME STATS

Opponent	Min	FG	3FG	FT	O-D-R	PF	Α	то	В	S	Pts
Cincinnati	DNP										
UMass Lowell	6	0-0	0-0	0-0	1-1-2	1	0	2	0	0	0
Villanova	DNP										
Stetson	14	3-6	0-0	0-1	3-2-5	4	0	1	1	0	6
Purdue Ft. Wayne	8	0-2	0-0	0-0	1-1-2	0	0	0	1	0	0
Kent State	DNP										
Morgan State	5	1-2	0-0	0-1	1-1-2	1	0	0	0	0	2
at UNC	DNP										
Penn State	DNP										
at Minnesota	DNP										
SEMO	3	0-1	0-0	0-0	1-1-2	0	0	1	0	0	0

SEASON/CA	AREER HIGHS
Points	6, vs. Stetson (11/18/19)
Rebounds	
Assists	
	x), last vs. Purdue Fort Wayne (11/22/19)
Steals	
Minutes	14, vs. Stetson (11/18/19)
FGs	
FGA	
3FGs	
3FGA	
FTs	
	1 (2x), last vs. Morgan State (11/29/19)
Off. Reb	3, vs. Stetson (11/18/19)
Def. Reb	2, vs. Stetson (11/18/19)



CAR	EER	ST	ATIS	STIC	s																				
	3-Point F-Throw															unds									
Year	GP	GS	Min	Avg	FG	FGA	Pct	FG	FGA	Pct	FT	FTA	Pct	Off	Def	Tot	Avg	PF	F0	Ast	T0	Blk	Stl	Pts	Avg
2019-20	5	0	36	7.2	4	11	.364	0	0	.000	0	2	.000	7	6	13	2.6	6	0	0	4	2	0	8	1.6
TOTAL	5	0	36	7.2	4	11	.364	0	0	.000	0	2	.000	7	6	13	2.6	6	0	0	4	2	0	8	1.6



#0 ALONZO GAFFNEY

Forward • 6-9 • 198 • Freshman Cleveland, Ohio (Brewster Academy) • Sport Industry

AS A FRESHMAN (2019-20)

- Went for 10 points and eight rebounds in 17 minutes off the bench against UMass Lowell (11/10)
- Scored four points off the bench vs. Villanova (11/13)
- Totaled three points and seven rebounds against Morgan State (11/29)
- Went for six points and three boards against Southeast Missouri (12/17)

2019-20 GAME-BY-GAME STATS

Opponent	Min	FG	3FG	FT	O-D-R	PF	Α	то	В	S	Pts
Cincinnati	DNP										
UMass Lowell	17	4-6	1-1	1-4	3-5-8	2	0	4	0	0	10
Villanova	11	2-2	0-0	0-0	0-1-1	2	0	0	0	0	4
Stetson	9	0-0	0-0	0-0	0-0-0	5	0	1	0	0	0
Purdue Ft. Wayne	14	1-3	0-2	1-2	0-3-3	1	1	1	0	0	3
Kent State	DNP										
Morgan State	18	1-4	0-1	1-2	2-5-7	1	0	2	0	0	3
at UNC	5	0-0	0-0	0-0	0-1-1	2	0	1	0	0	0
Penn State	3	0-0	0-0	0-0	0-0-0	2	0	0	0	0	0
at Minnesota	3	1-1	0-0	0-0	0-0-0	0	0	0	0	0	2
SEMO	12	3-6	0-2	0-0	0-3-3	2	1	1	1	0	6

SEASON/CAR	EER HIGH	S	
Points	10, vs.	UMass Low	ell (11/10/19)
Rebounds	8, vs.	UMass Low	ell (11/10/19)
Assists	1 (2x),	last vs. SEM	10 (12/17/19)
Blocks		1, vs. SEM	10 (12/17/19)
Steals			
Minutes			
FGs	4, vs.	UMass Low	ell (11/10/19)
FGA	6 (2x),	last vs. SEM	10 (12/17/19)
3FGs	1, vs.	UMass Low	ell (11/10/19)
3FGA	2 (2x),	last vs. SEM	10 (12/17/19)
FTs1	I (3x), last vs.	Morgan Sta	te (11/29/19)
FTA	4, vs.	UMass Low	ell (11/10/19)
Off. Reb	3, vs.	UMass Low	ell (11/10/19)
Def. Reb5	(2x), last vs.	Morgan Sta	te (11/29/19)
			. ,



3.0

6

1.000 0

TOTAL 2

CAREER STATISTICS																									
	3-Point F-Throw Rebounds																								
Year	GP	GS	Min	Avg	FG	FGA	Pct	FG	FGA	Pct	FT	FTA	Pct	Off	Def	Tot	Avg	PF	F0	Ast	T0	Blk	Stl	Pts	Avg
2019-20	9	0	92	10.2	12	22	.545	1	6	.167	3	8	.375	5	18	23	2.6	17	1	2	10	1	0	28	3.1
TOTAL																									
BIG 1	EN	CA	REE	R S	TAT	ISTI	cs																		
								3-I	Point		ı	-Throv	v		Rebo	ounds									
Year	GP	GS	Min	Avg	FG	FGA	Pct	FG	FGA	Pct	FT	FTA	Pct	Off	Def	Tot	Avg	PF	F0	Ast	T0	Blk	Stl	Pts	Avg
2019-20	2	0	6	3.0	1	1	1.000	0	0	.000	0	0	.000	0	0	0	0.0	2	0	0	0	0	0	2	1.0

0

.000

0

0.0 2

0

0

0 0 0 2

1.0

.000 0



#32 E.J. LIDDELL

Forward • 6-6 • 236 • Freshman Belleville, III. (West) • Communication

AS A FRESHMAN (2019-20)

- Scored five points vs. Cincinnati (11/6)
- Totaled four points and five boards vs. UMass Lowell (11/10)
- Scored eight points against Villanova (11/13)
- · Went for eight points, five rebounds and four blocks against Stetson (11/18)
- Totaled eight points and five boards against Purdue Fort Wayne (11/22)
- Went for six points and five rebounds vs. Kent State (11/25)
- Scored nine points against Morgan State (11/29)
- Went for 12 points and five rebounds at North Carolina (12/4)
- Scored a career-high 14 points and pulled down five boards at Minnesota (12/15)
- Totaled nine points and five rebounds against Southeast Missouri (12/17)

2019-20 GAME-BY-GAME STATS

Opponent	Min	FG	3FG	FT	O-D-R	PF	Α	то	В	S	Pts
Cincinnati	11	1-3	0-1	3-4	0-1-1	2	0	2	0	0	5
UMass Lowell	18	2-6	0-2	0-0	1-4-5	3	2	0	2	0	4
Villanova	12	3-3	2-2	0-1	0-1-1	3	1	0	1	0	8
Stetson	19	3-10	0-3	2-2	1-4-5	1	0	0	4	1	8
Purdue Ft. Wayne	16	4-6	0-1	0-0	1-4-5	2	2	0	1	2	8
Kent State	22	2-3	0-0	2-6	1-4-5	1	0	3	0	0	6
Morgan State	18	3-6	0-1	3-3	0-3-3	2	1	0	0	0	9
at UNC	16	4-6	0-0	4-4	1-4-5	0	1	0	2	1	12
Penn State	11	1-3	0-2	3-4	1-3-4	0	0	0	1	1	5
at Minnesota	20	4-7	0-1	6-6	4-1-5	3	0	1	2	2	14
SEMO	21	4-6	0-0	1-3	0-5-5	1	0	1	2	1	9

SEASON/CARE	ER HIGHS
Points	14, at Minnesota (12/15/19)
Rebounds	5 (7x), last vs. SEMO (12/17/19)
Assists 2 (2x), la	st vs. Purdue Fort Wayne (11/22/19)
Blocks	
Steals	. 2 (2x), last at Minnesota (12/15/19)
Minutes	
FGs	4 (4x), last vs. SEMO (12/17/19)
FGA	10, vs. Stetson (11/18/19)
3FGs	2, vs. Villanova (11/13/19)
3FGA	
FTs	6, at Minnesota (12/15/19)
FTA	. 6 (2x), last at Minnesota (12/15/19)
Off. Reb	4, at Minnesota (12/15/19)
Def. Reb	5, vs. SEMO (12/17/19)



CAR	ER	ST	ATIS	STIC	S																				
								3-Point			F-Throw				Rebounds										
Year	GP	GS	Min	Avg	FG	FGA	Pct	FG	FGA	Pct	FT	FTA	Pct	Off	Def	Tot	Avg	PF	F0	Ast	T0	Blk	Stl	Pts	Avg
2019-20	11	0	184	16.7	31	59	.525	2	13	.154	24	33	.727	10	34	44	4.0	18	0	7	7	15	8	88	8.0
TOTAL	11	0	184	16.7	31	59	.525	2	13	.154	24	33	.727	10	34	44	4.0	18	0	7	7	15	8	88	8.0
BIG 1	ΈN	CA	AREE	R S	TAT	ISTI	cs																		
BIG 1	EN	CA	AREE	R S	TAT	ISTI	cs	3-1	Point		F	-Throv	v		Rebo	ounds									
BIG 7	EN GP	C.A GS	AREE Min	R S Avg	TAT FG	ISTI FGA	CS Pct	3-I FG	Point FGA	Pct	FT FT	-Throv FTA	v Pct	Off	Rebo Def	ounds Tot	Avg	PF	FO	Ast	то	Blk	Stl	Pts	Avg
										Pct .000			-	Off 5		_	Avg 4.5	PF 3	FO 0	Ast 0	T0	Blk 3	Stl 3	Pts 19	Avg 9.5