

GEORGIA TECH BASKETBALL 2019-20

ACC Champions 1985, 1990, 1993 · Final Four 1990, 2004 · 16 NCAA Tournament appearances

2010-20 Schadula/Results

20	19-20 Schedi	ile/Ke	sults					
020	GEORGIA COLLEGE (exh)	ACCNX	W, 98-76					
027	at Alabama (exh)		L, 65-93					
N5	at NC State [rv]	ACCN	W, 82-81 (ot)					
N11	ELON	ACCNX	W, 64-41					
N20	at Georgia	SECN+	L, 78-82					
N25	ARKANSAS	ACCN	L, 61-62 (ot)					
D1	BETHUNE-COOKMAN	RSN	W, 68-65					
D4	NEBRASKA+	ESPNU	W, 73-56					
D7	SYRACUSE	ACCN	L, 63-97					
D14	at Kentucky [8/9]	ESPN	5 p.m.					
D18	BALL STATE	RSN	7 p.m.					
D22	Boise State#	ESPNU	5 p.m.					
D23	Houston or Portland#	ESPN2/U	4:30/7 p.m.					
D25	Final round#	ESPN2/U	tba					
D31	at Florida State [21/21]	ESPN2/U	12 p.m.					
J4	at North Carolina [17/16]	ACCN	6 p.m.					
J8	DUKE [7/5]	ACCN	9 p.m.					
J11	at Boston College	ACCN	6 p.m.					
<u>J15</u>	NOTRE DAME	ACCN	8:30 p.m.					
J18	VIRGINIA [9/8]	ACCN	8 p.m.					
J22	at Louisville [1/1]	RSN	7 p.m.					
J25	NC STATE	RSN	4 p.m.					
J28	MOREHOUSE	ACCNX	7:30 p.m.					
F1	at Notre Dame	RSN	12 p.m.					
F4	VIRGINIA TECH ESPN	/2/U/ACCN	7 p.m.					
F8	at Pittsburgh	RSN	2 p.m.					
F12	LOUISVILLE [1/1]	ACCN	8 p.m.					
F19	at Wake Forest	RSN	7 p.m.					
F22	at Syracuse	RSN	4 p.m.					
F25	CLEMSON ESF	N/2/ACCN	9 p.m.					
F29	MIAMI	ACCN	6/8 p.m.					
M4	PITTSBURGH	RSN	9 p.m.					
<u>M6</u>	at Clemson	ESPN2	7 p.m.					
M10	ACC Tournament (Greensh							
	n-ACC Challenge; #Diamond Head Cla	issic, Honolulu, H	lawaii)					
	Eastem; home games in ALL CAPS) - rankings in AP/coaches polls at tim	e of game, curre	ent rankinas for					
upcoming games (rv=receiving votes)								

TELEVISION:	ESPN
Play-by-play	Jason Benett
Analyst	Jav Bilas

RADIO: **Learfield IMG College/WCNN-Radio**

Play-by-play	Andy Demetra
Analyst	Randy Waters
Engineer	Miller Pope
In Atlanta	680 AM, 93.7 FM
Satellite	XM 371, Internet 971
Online	GT Gameday App, Ramblinwreck.com
Tuneln	buzz.gt/LiveTuneIn

COMMUNICATIONS

GTMBB	contact	Mike Stamus
Phone	404-894-5445 (ofc)	, 404-218-9723 (cell)
E-mail	mstamus	@athletics.gatech.edu

SOCIAL MEDIA: #TogetherWeSwarm

Official Twitter	@GTMBB / @GTJoshPastner
Facebook	gtmensbasketball
Instagram	gtmensbasketball

GEORGIA TECH (4-3, 1-1 ACC) vs. #8/9 KENTUCKY (7-1, 0-0 SEC)

GAME 8 • December 14, 2019 • 5 p.m. • Rupp Arena • Lexington, Ky.

About Saturday's Game

Georgia Tech emerges from its fall femester final exams with a road trip to face No. 8 Kentucky in a nationally televised game at 5 p.m. Saturday at Rupp Arena in Lexington, Ky. It is Tech's first game against a team ranked in the Associated Press or USA Today coaches polls this season.

Tech (4-3. 1-1 ACC), in its fourth season under head coach Josh Pastner, had a modest two-game winning streak snapped by Syracuse last Saturday, a 97-63 homecourt defeat. The Yellow Jackets are 1-1 in road games this season, having beaten NC State, 82-81 (ot) in their season opener on Nov. 5 and lost to Georgia, 82-78, on Nov. 20.

Kentucky (7-1, 0-0 SEC), in its 11th season under head coach John Calipari, is playing its eighth straight home game after defeating Michigan State, 69-62, in its season opener In New York. The Wildcats, who average 77.6 points and allow just 60 per game, have won five games in a row since sustaining a 67-64 loss to Evansville on Nov. 12.

Saturday's game will be televised live on ESPN. Live streaming is available through the ESPN app. Radio coverage is provided through Learfield IMG College, airing in Atlanta on 680 AM and 93.7 FM the Fan and through the TuneIn app. The Tech broadcast is also available on satellite radio (XM ch. 371, internet ch. 971).

Event/Site		Lexington, Ky.
Venue	Rupp	Arena (20,500)
Series vs. Kentucky	Te	ech trails, 15-56
On the road		Tech trails, 4-30
Last meeting	Tech won 86-84 (12/9/	2000 in Atlanta)
GEORGIA TECH	YELLOW JACKE	ΓS
2019-20 rankings (AP/	coaches/KenPom)	nr I nr I 94
2019-20 record break	down 3-2 home I 1-1 aw	ay 1 0-0 neutral
Head coach	Josh Pastner	(Arizona, 1997)
Career record/at GT!	197-128 (11th yr)	30-55 (4th yr)
Pastner vs. Kentucky		0-0
Next game	Dec.	18 vs. Ball State
! 22 wins and 1 loss va	cated by NCAA Committee	on Infractions
KENTUCKY WIL	.DCATS	
2019-20 rankings (AP/	coaches/KenPom)	81917
2019-20 record break	down 6-1 home I 0-0 aw	ay I 1-0 neutral
Head coach	John Calipari	(Clarion, 1982)
Career record/at UK!	757-212 (28th yr) 3	312-72 (11th yr)
Calipari vs. Georgia Tech)	1-1
Next game	Dec. 18 vs. Utah (l	as Vegas, Nev.)
! on-court record		

	James Banks III#
ŀ	Niko Broadway
}	Coleman Boyd
	Evan Cole
	Michael Devoe#
	David Didenko
	Jehloni James
ī	0
)	Shaheed Medlock
_	> Non-scholarship player in his third year iwth the program Khalid Moore#F6-7203SoBriarwood, N.Y6.4
_	> Non-scholarship player in his third year iwth the program Khalid Moore#
	> Non-scholarship player in his third year iwth the program Khalid Moore#
_	 Non-scholarship player in his third year iwth the program Khalid Moore#
	 Non-scholarship player in his third year iwth the program Khalid Moore#

Tech Team Statistics								
Category	2019-20	#ACC	*NCAA					
Scoring offense	69.9	11	229					
Scoring defense	69.1	12	187					
Scoring margin	+0.8	12	228					
Field goal pct.	.441	7	175					
Field goal pct. def.	.366	3	15					
3-pt FG pct.	.290	12	305					
3-pt FG made	5.4	12	308					
3-pt FG pct. def.	.303	6	91					
3-pt FG allowed	6.7							
Free throw pct.	.586	15	340					
FT made	12.1	12	321					
Rebound average	40.7	4	35					
Rebound margin	+0.3	9	208					
O-Reb per game	9.9	9	208					
D-Reb per game	30.9	2	9					
Assists per game	14.7	6	102					
Assist/TO ratio	0.8	14	263					
Turnover margin	-3.0	15	314					
Turnovers per game	17.4	15	340					
Turnovers forced	14.4	9	165					
Blocks per game	7.1	1	3					
Steals per game	7.1	7	143					
Personal fouls per gam	e 18.9	15	264					
#ACC rankings through games of Dec. 11								
*NCAA rankings (352 teams ranked) through Dec. 11								

Games Started

Player	Consec.	2019-20	Career	Conf.				
Jose Alvarado	-	2	57	30				
James Banks III	1	5	31	21				
Evan Cole	-	2	12	7				
Michael Devoe	30	7	30	21				
David Didenko	-	-	-	-				
Khalid Moore	9	7	17	8				
Shembari Phillips	-	-	30	11				
Bubba Parham	4	5	67	37				
Asanti Price	-	-	-	-				
Kristian Sjolund	-	-	3	3				
Jordan Usher	-	-	4	-				
Moses Wright	14	7	37	15				
*includes starts at previ	ous school							
Career ACC includes ACC Tournament starts								

Non-Conference Breakdown

Team	Conf.	Record	Conf.	KP	2018-19				
Arkansas	SEC	8-1	-	31	NIT				
Ball State	MAC	5-4	-	117	-				
Bethune-Cookman	MEAC	5-5	-	298	-				
Boise State	MW	5-3	-	113	-				
Elon	CAA	3-7	-	319	-				
Georgia	SEC	6-2	-	66	-				
Hawaii	Big West	6-3	-	171	-				
Houston	AAC	6-2	-	29	NCAA				
Kentucky	SEC	7-1	-	7	NCAA				
Nebraska	Big Ten	4-5	-	157	NIT				
Portland	West Coas	st 6-3	-	235	-				
UTEP	C-USA	6-1	-	116	-				
Washington	Pac-12	7-2	-	50	NCAA				
GT strength of schedule rank (overall): 95									
GT strength of schedule rank (non-conference): 24									

The Tipoff

- First of two Saturday's game begins a two-game series with Kentucky, which has won the NCAA Championship eight times, most recently in 2012. The Wildcats will come to Atlanta for a "Holiday Hoopsgiving" event Nov. 27, 2020, at State Farm Arena, home of the Atlanta Hawks.
- SEC Tour Kentucky becomes the third Southeastern Conference opponent on the Yellow Jackets' pre-conference schedule this season, joining Georgia (Nov. 20 in Athens) and Arkansas (Nov. 25 at McCamish Pavilion). Tech lost both games.
- Reunion Saturday's game is the first time Georgia Tech coach Josh Pastner has faced a team coached by John Calipari, for whom Pastner worked the last season he was an assistant coach at Memphis (2008-09). Pastner took over as the head coach of the Tigers after Calipari was hired at Kentucky.
- Underrated Georgia Tech has dropped its last 12 games against teams ranked in either the AP or coaches polls, last defeating Notre Dame (25th in coaches poll) on Jan. 10, 2018. Tech's last win over a top 25 team away from home was a 70-50 victory at No. 23 Miami on Jan. 28, 2015.
- The big test Georgia Tech just completed its fall semester final exams, which began Thursday, Nov. 5 and concluded this past Thursday.
- Bubba's back Bubba Parham's transfer to Georgia Tech affords the junior guard a chance to return to the scene of one of his greatest games while at VMI, a 35-point performance against Kentucky last Nov. 18 at Rupp Arena, the fourth-most points by an opposing visiting player against a John Caliparicoached UK team. It was one of nine 30-point performances he had for the Keydets last season. The 5-11 Snellville, Ga., native hit 10-of-16 shots from three-point range, the second-most three-point field goals ever scored against the Wildcats.
- Tech has the ACC's leading scorer (21.4 ppg) and the its top three-point shooter (.529) in sophomore guard Michael Devoe. He also is No. 1 in minutes played (37.37).
- Tech also has the conference's leading shot-blocker in senior center James Banks III (4.0 per game, No. 3 in NCAA). Banks III also ranks No. 5 in the ACC in rebound average (8.4 per game)
- · Tech has played five of its last six games, and most of the sixth, without junior point guard Jose Alvarado, who has a right ankle injury. Alvarado led Tech in scoring, assists and steals last season.
- No ducking Georgia Tech's schedule includes six power conference teams in its first eight games, including road games at NC State and Georgia and home games against Arkansas among the first four. Last week, Tech hosted Nebraska and Syracuse ahead of this road game at Kentucky.
- Beefing up With a more veteran team in 2019-20, Georgia Tech made an effort to strengthen its non-conference schedule, beginning a two-game series with Kentucky and finishing another two-game set with Arkansas, while accepting an invitation to play in the Diamond Head Classic, in which the Jackets could wind up playing a pair of 2019 NCAA Tournament teams in Houston and Washington. Tech has also played its annual meeting against Georgia and the Big Ten/ACC matchup against Nebraska.

Series vs. Kentucky

- Saturday's game will be the 72nd all-time meeting between Georgia Tech and Kentucky in a series that dates back to 1924. Kentucky leads the series, 56-15. All but 18 of those meetings occurred when the Yellow Jackets were members of the Southeastern Conference.
- Tech is 2-7 against the Wildcats since leaving the SEC, including an 86-84 victory in the teams' last meeting on Dec. 9, 2000 at State Farm Arena. The Yellow Jackets' other victory in that span came on Dec. 21, 1991 at the old Omni arena in downtown Atlanta, where State Farm Arena now stands.
- Tech is 4-30 all-time against Kentucky in Lexington, including three losses at Rupp Arena. The Jackets' last played at

Series vs. Kentucky (15-56)

Series vs. Kentucky (10 00,
Home: 10-19, Away: 4-30, Nei	utral: 1-7
2-23-1924a1	L 27-33
2-6-1925h7	L 16- 18
1-16-1926a2	L 24- 25 W 48- 16
1-22-1927h7 2-11-1928a2	W 48- 16 W 35- 31
1-16-1929h7	W 33- 19
2-8-1930a2	L 19-39
2-7-1931a2	L 34-38
2-17-1931h7	L 16- 35
2-11-1933a2 2-10-1934a2	L 22- 45 L 25- 49
2-9-1935a2	L 30- 57
3-2-1937n1	L 30-40
2-19-1940h9	W 44-39
1-20-1941h9	L 37-47
2-17-1941a2 1-20-1942h9	L 41-60 L 53-63
2-16-1942a2	L 51- 57
1-19-1943h9	L 36-38
2-15-1943a2	L 31-58
1-22-1945h9	L 58- 64
2-3-1945a2 1-21-1946a2	L 32-51 L 43-68
1-28-1946h9	L 26-54
1-20-1947h9	L 47- 70
2-22-1947a2	L 46-83
3-1-1947n2	L 53-75
1-19-1948h9 2-21-1948a2	L 56-71 L 54-78
3-6-1948n2	L 34-76
1-17-1949h9	L 45- 56
2-19-1949a2	L 32-78
1-16-19502/nah9	L 47-61
2-18-19505/naa2	L 62- 97 L 61- 82
1-22-1951	L 42-75
3-2-19511/1n2	L 56-82
1-21-19523/3h9	L 51-96
2-9-1952	L 42-93
2-28-1952	L 59-80 L 53-105
2-2-1954	L 48- 99
1-8-19551/1a3	W 59- 58
1-31-19551/1h9	W 65-59
1-7-19566/6	L 51-104
1-30-19563/4h9 1-5-19573/3a3	L 62-84 L 72-95
1-28-19575/3h10	L 65-76
1-4-195810/15a3	L 60-76
1-27-19589/12h10	W 71-52
1-3-1959	L 62-72
1-26-19591/1h10 1-2-196010/1713/14a3	L 70- 94 W 62- 54
1-25-19606/616/15h10	W 65- 44
1-7-1961a3	L 79-89
1-30-1961h10	W 62-60
1-6-19623/5a3 1-29-1962h10	L 70-89 L 62-71
1-5-1963 (2ot)nr/136/7a3	W 86-85
1-28-19636/6h10	W 66- 62
1-4-19641/1h10	W 76- 67
1-25-1964	L 62-79
12-19-1975	L 64- 66 W 81- 80
12-21-1991 13/138/9n4 12-5-1992 13/155/5a	W 81-80 L 87-96
12-9-1995 16/155/5a	L 60-83
12-21-1996*h12	L 59-88
12-13-1997 24/234/5a	L 71-85
12-19-19983/4*h12	L 39-80
1-5-2000	L 71-80 W 86-84
a-Rupp Arena; a1-Buell Armory; a2-Alumni Gym; a3-M	lemorial Coliseum;
a4-Freedom Hall, Louisville, Ky.; n1-SEC Tournament (k	
n2-SEC Tournament (Louisville, Ky.); n3-Freedon Hall, L n4-Kuppenheimer Classic (The Omni, Atlanta, Ga.); *h1.	
(Georgia Dome, Atlanta, Ga.); *h13-Delta Classic (Philips	

KP - KenPom.com

Just Georgia Tech, please...

The Georgia Institute of Technology is the official title, but Georgia Tech will work fine, or just Tech (unless you're in Virginia or Texas). We would appreciate it if you would use our name in those ways. Georgia Tech University is incorrect. Thank you.

Georgia Tech Quick Facts

Official Name: Georgia Institute of Technology Location: Atlanta, Ga. Enrollment: 32,700 Founded: 1885 Colors: Old Gold and White Nickname: Yellow Jackets, Ramblin' Wreck Mascot: Buzz (Yellow Jacket) Fight Songs: Ramblin' Wreck, White and Gold Conference: Atlantic Coast (ACC) Home Arena: McCamish Pavilion (capacity 8,600) President: Dr. Angel Cabrera Director of Athletics: Todd Stansbury Faculty Rep. for Athletics: Dr. Charles I Isbell, J Head Coach: Josh Pastner (Arizona, 1997) Record at Tech: 30-55! (4th season Overall: 197-128 ! (11th season) ACC Regular Season: 13-35! ACC Tournament: 0-3 NCAA Tournament: 2-4 Associate Head Coach: Eric Reveno (Stanford, 1989), 4th season Assistant Coach: Julian Swartz (Carroll College, 2005), 4th season Assistant Coach: Anthony Wilkins (Kent State, 2013), 2nd season Assoc. Dir. of Player Personnel: B.J. Elder (Georgia Tech, 2014) Director of Operations: Tyler Benson (St. Bonaventure, 2009) Director of Scouting: Hayden Sheridan (Arizona, 2016)

Player Development Coach: Dr. Dan Taylor (Franklin

Athletic Trainer: Richard Stewart (Salisbury, 2005

Basketball History 105th season: 1st game, Feb. 17, All-time Record: 1 358-1 244 Winning/Losing/.500 Seasons: 53 / 47 / 4 NCAA Appearances (16): 23-16 record 1960, 1985, 1986, 1987, 1988, 1989, 1990, 1991, 1992, 1993, 1996, 2001, 2004, 2005, 2007, 2010 Final Fours (2): 1990, 2004 NIT Appearances (8): 10-8 record 1970, 1971, 1984, 1994, 1998, 1999, 2003, 2016 ACC Championships (3): 1985, 1990, 1993 ACC Regular-Season Titles (2): 1985 (tie), 1996 ACC Regular-Season Record (41st season): 7-379 ! (137-143 home, 80-236 road ACC Tournament Record: 26-37 SEC Championships (1): 1938 SEC Regular-Season Titles (1): 193 SEC Regular-Season Record (1932-64): 201-207 Metro Conference Regular-Season Record (1975-78): 9-10 Metro Conference Tournament Record: 4-3 Record at McCamish Pavilion: 69-45! (7th season) Record at Alexander Memorial Coliseum: 56-194 (55 seasons, 1956-2011) Record at Philips Arena: 7-11 Record at Arena at Gwinnett Center: 4-1 Record at Georgia Dome: 9-5 All-Time Head Coaches: 14 ACC Head Coaches: 5 All-America Selections: 14 (12 players) Consensus All-Americans: 2 First-Team All-Americans: 5 National Players of the Year: All-ACC Selections: 52 times (31 players) ACC Players of the Year: 2 ACC Rookies of the Year: 1 ACC Coaches of the Year: 5 (3 coaches) ACC Tournament MVPs: 3 ACC All-Freshman Team: 15 ! Georgia Tech had 22 wins and one loss during the 2016-17 and 2017-18 seasons vacated by the NCAA's Committee on Infractions

Rupp on Dec. 13, 1997, an 85-71 Wildcat win.

- Three of Georgia Tech's nine all-time wins against No. 1-ranked teams came against top-ranked Wildcat teams, all when John "Whack" Hyder coached the Yellow Jackets and Adolph Rupp led Kentucky. Two of those came in the 1954-55 season, when the Jackets ended a 129-game homecourt winning streak by the Wildcats with a 59-58 triumph. Tech completed a season sweep later at home by a 65-59 score. The third Tech win over the No. 1 Wildcats happened on Jan. 4, 1964 in Atlanta by a score of 76-67.
- Saturday marks the third encounter for Georgia
 Tech against a team coached by John Calipari. Calipari's
 Massachusetts team, ranked No. 2 at the time, downed Tech,
 76-67, in the 1995 Jimmy V Classic. The Yellow Jackets
 toppled Calipari's Memphis team, 92-85, in the 2006 Maui
 Invitational semifinals.

Tech Succumbs to Syracuse

Georgia Tech was unable to climb back from a hot start by Syracuse, dropping a 97-63 decision to the Orange last Saturday afternoon at McCamish Pavilion.

The Yellow Jackets (4-3, 1-1 Atlantic Coast Conference) finished shooting 38.1 percent from the field, but couldn't contend with the Orange's (5-4, 1-1 ACC) 42.4-percent shooting from downtown and making 14 three-pointers.

Junior forward Moses Wright led Tech, finishing just one rebound shy of his second double-double in the span of six days as he hauled in nine rebounds to go along with his team-high 17 points. Junior guard Bubba Parham also finished in double figures, scoring 11 points on the afternoon.

Syracuse was led by redshirt junior Elijah Hughes, who shot an impressive 6-for-11 from three-point range to finish with with 33 points overall, 26 of those in the first half. Sophomore Buddy Boeheim recorded 26 points, while freshman Joseph Girard III (10) and junior Marek Dolezaj (11) also finished in double figures.

Following the Trends

- Through seven games, Georgia Tech ranks No. 49 in defensive efficiency according to KenPom.com (92.1 points per 100 possessions). No. 12 nationally in effective defensive field goal percentage (41.7) and eighth in two-point field goal defense (39.8).
- Since the beginning of last season, Tech has held 23 opponents, including nine ACC opponents, under 40 percent from the floor. Five of six Tech opponents this season have shot under 40 percent, and the Jackets are No. 5 among NCAA teams, and No. 2 in the ACC, in field goal percentage defense (.346).
- The Jackets have limited 18 opponents, nine in the ACC, to 30 percent or less from three-point range in the same time frame. Tech ranks No. 25 in NCAA rankings at 27.8 percent allowed this season.
- Tech ranks No. 3 nationally in blocked shots with 50 in seven games (7.1 per game). James Banks III is No. 1 in the nation individually with 28 in six games (4.7 per game).
- Georgia Tech's adjusted tempo is 72.2 possessions per game according to KenPom (70th in the nation), well ahead of the 66.1 possessions per game last season and 66.8 in 2016-17. Game-by-game, Tech has 73, 77, 78, 68, 65, 80 and 78 possessions and has exceeded 100 points/100 possessions three times in seven games.
- Tech has reached 70 possessions per game over the course of a full season only four times since 1997, the first year KenPom kept 1997-98 (72.3), 2000-01 (72.1), 2001-02 (70.5) and 2008-09 (70.5).
- Two fouls in the first half? No problem. Georgia Tech ranks No. 1 in the nation, according to KenPom.com, in 2-foul participation, a measure of percentage of available minutes played by players with two fouls (72 pct. for Tech). The Jackets led the nation in this category in 2018-19 and was fourth in

Last Time vs. Kentucky

Georgia Tech 86, Kentucky 84 Dec. 9, 2000 • Atlanta, Ga.

Shaun Fein's 10-footer off the left baseline with 1.3 seconds remaining gave Georgia Tech an 86-84 victory over Kentucky in the Delta Air Lines Classic at Philips Arena

Fein's basket, Tech's first since the 7:03 mark, came after the Yellow Jackets had squandered an 83-70 lead in the final 6:03. Kentucky had a 14-0 run to erase the deficit, taking an 84-83 lead on Tayshaun Prince's layup with 1:04 to play.

Tech took a timeout with 23 seconds left to set up the game-winning play, on which Fein took a pass in the corner, faked a three-pointer, dribbled and shot.

KENTUCKY (3-4) FG-A 3P-A FT-A Reb PF Pts A TO Bk S MIN Player Prince, Tayshaun* 7-13 Parker, Jason* 3-10 Stone, Marvin Bogans, Keith Smith, Saul* Hawkins, Clif Fitch, Gerald 28-62 8-21 20-32 38 23 84 17 10 5 9 200 FG% 1st Half: 16-31 51.69 3FG% 1st Half: 6-11 54.5% 1st Half: 12-19 63.2% 2nd Half: 8-13 61.5%

GEORGIA TEC	H (5-2)										
Player	FG-A	3P-A	FT-A	Reb	PF	Pts	Α	T0	Bk	S	MIN
Babul, Jon*	2-5	0-0	5-6	4	5	9	-1	0	0	0	20
Lewis, Marvin*	2-8	1-4	0-0	2	2	5	1	2	0	2	28
Jones, Alvin*	1-4	0-0	3-6	8	4	5	0	-1	-1	1	21
Akins, Tony*	3-12	2-7	2-3	2	2	10	5	4	0	-1	26
Fein, Shaun*	6-12	3-8	3-4	4	3	18	2	-1	0	0	29
Moore, Clareno	e 0-1	0-0	1-2	2	2	1	4	0	0	-1	13
Vines, T.J.	3-5	2-3	1-2	3	0	9	4	0	0	0	18
Lane, Halston	9-13	4-7	1-2	3	4	23	0	-1	0	0	17
Brooks, Robert	3-5	0-0	0-1	5	2	6	3	2	0	2	26
Isenhour, Micha	el 0-0	0-0	0-0	0	-1	0	0	0	0	0	2
Totals	29-65	12-29	16-26	35	25	86	20	12	1	7	200
FG% 1st Ha	alf: 20-39	9 51.3%	2nd	Half: 9-	26 34	.6%		Gar	me: 44	1.6%	
3FG% 1st Ha	lf: 8-17	47.1%	2nd	Half: 4-	12 33	1.3%		Gar	me: 4	.4%	
FT% 1st Ha	olf: 4-8 5	0.0%	2nd	Half: 12	-18 6	6.7%		Gar	me: 6	.5%	
										_	_

Score by Periods	1st	2nd	Total	
Kentucky	50	34	84	
Georgia Tech	52	34	86	

Officials: Frank Scagliotta, Curtis Shaw, Jamie Luckie

Attendance: 16338

Points in the paint-KENT 30,GT 16. Points off turnovers-KENT 19,GT 17.

2nd chance points-KENT 7,GT 10. Fast break points-KENT 10,GT 4.

Bench points-KENT 11,GT 39. Score tied-3 times. Lead changed-8 times

Last FG-KENT 2nd-01:03, GT 2nd-00:01

Largest lead-KENT by 8 1st-17:20, GT by 13 2nd-07:07

KENT led for 08:31. GT led for 29:57. Game was tied for 01:32



Tech's Record	2010.00	0.1
At home	2019-20 3-2	43-1
On the road	1-1	8-2
At neutral sites	0-0	1-
Vs. top-10 opponents	0-0	2-1
Vs. top-25 opponents	0-0	5-1
Vs. teams over .500	3-3	30-4
Vs. teams under .500	0-0	18-
Vs. teams at .500	1-0	3-
While in the top 25	0-0	0-
In November	2-2	14-
In December	2-1	12-1:
In January	0-0	13-1
In February	0-0	5-1
In March/April	0-0	8-
Wearing white uniforms	3-1	41-2
Wearing gold uniforms	1-1	9-2
Wearing navy uniforms	0-1	3-1
Wearing black uniforms	0-0	0-
Game is decided by 5 pts./fewer or OT	2-2	13-1
Game is decided by 10/fewer or OT	2-2	24-2
Leading at the half	2-0	39-1:
Trailing at the half	2-3	12-4
Tied at the half	0-0	1-1
Leading with 5:00 to play	3-0	46-
Trailing with 5:00 to play	1-3	4-5
Tied with 5:00 to play	0-0	1-
In overtime games	1-0	3-
After a bye in the ACC schedule	0-0	1-:
Tech scores 100 or more points	0-0	0-
Tech scores 70 or more points	2-1	34-
Tech scores fewer than 70 points	2-2	18-4
Opponent scores 100 or more points	0-0	0-
Opponent scores 70 or more	1-2	9-3
Opponent scores fewer than 70	3-1	45-2
Opponent scores fewer than 50	1-0	4-
Tech shoots 50 pct. or better	1-0	17-
Opponent shoots 50 pct. or better	0-1	1-1:
Opponent shoots under 40 pct.	4-1	39-1-
Tech has a higher FG% than opponent	4-2	50-1
Tech has a lower FG% than opponent	0-1	1-4
FG percentage is even	0-0	0-
Tech has more 3-point FGs	1-1	12-1
Tech has fewer 3-point FGs	3-2	37-3
3-point FGs are even	0-0	4-
Toch attempts more ET than appearant	0.1	41-1
Tech attempts more FT than opponent Tech attempts fewer FT than opponent	2-1 2-2	9-3
Free throw attempts are even	0-0	2-
Tech outrahounds apparent	1-1	0E 1
Tech outrebounds opponent Opponent outrebounds Tech	3-2	26-1
Rebounds are even	0-0	5-1
Tech has fewer turnovers than opponent	1-0	23-1
Tech has more turnovers than opponent	3-3	26-3
Turnovers are even	0-0	3-1
Tech has more assists than turnovers	2-0	33-1
Committing more fouls	2-2	7-3
	2-2	
Committing fewer fouls Fouls are even	0-0	40-1 5-
Alexandra Indian	1-0	24-1
4/more Jackets score in double figures		29-2
A Jacket scores 20 or more	4-2 0-1	
A Jacket scores 20 or more A Jacket scores 30 or more	0-1	3-
4/more Jackets score in double figures A Jacket scores 20 or more A Jacket scores 30 or more Scoring more bench points Scoring fewer bench points		24-2 27-2

2017-18

- Tech has trailed at halftime in five of seven games this season. The Jackets are 12-42 under Josh Pastner when trailing at the half.
- Syracuse's 14 three-point field goals were the most for a team against Tech since Boston College hit 14 against the Jackets on March 14, 2013 in the ACC Tournament. The 33 attempts were the most against Tech since the Orange hoisted 33 in the Jackets' win last year at the Carrier Dome.
- Syracuse became the first team to make 50 percent of its shots from the floor (50.0 pct.) against the Jackets this season. The previous high allowed by Tech, which entered the game fifth in the nation in field goal percentage defense, was 41.5 percent by Georgia on Nov. 20. Everybody else failed to shoot 40 percent.
- Tech, which ranks No. 2 in the nation in blocked shots, blocked only two against Syracuse, dropping its average to 7.1 per game this season.
- Tech has connected on just 17-of-66 three-point field goals in its last four games (2-for-11 vs. Arkansas, 2-for-10 vs. Bethune-Cookman, 5-for-23 vs. Nebraska, 7-for-18 vs. Syracuse) after hitting 21-of-63 (33.3 percent) in the first three games of the season.

Personnel Highlights

- Michael Devoe, the ACC's leading scorer, scored a season-low seven points on 2-of-12 shooting from the floor and 1-of-5 from three-point range. He still ranks sixth in the nation in three-point shooting (.586). The sophomore had six assists and two steals in 37:39.
- Moses Wright has averaged 15.7 points and 10.0 rebounds over his last three games, and hit 56.4 percent of his shots from the floor (22-of-39) in that stretch. He posted his first career double-double (12 pts, 12 reb) against Bethune-Cookman on Dec. 1 and has missed double-doubles by one rebound each against Nebraska and Syracuse. He had 17 points and nine boards against Syracuse.
- Bubba Parham has averaged 8.6 points with three double-figure games over his last five games. He had 11 against Syracuse including three three-point field goals and is 7-for-22 from distance over those five games.
- Asanti Price knocked down his first triple since game 2 against Elon, having gone 0-for-8 in the four games in between.
- Khalid Moore had a career-best six assists against Syracuse.
- James Banks III did not block a shot for just the fourth time in a Tech uniform and for the first time since last Feb. 27 at Virginia. He has 28 in seven games this season for an average of 4.0, still No. 1 in the ACC and 1.5 per game more than last season

Pastner's Key Metrics

- Assists to made field goals: Tech has assisted on 103 of 183 field goals (56.3 percent) this season. The Jackets had 19 on 24 made field goals against Syracuse, a season high and far above their nightly goal of 60 percent, which Tech has made four times this season.
- Free throws made to opponents' attempts: Tech went 7-of-18 from the free throw line against Syracuse, while the Orange were 25-of-30, falling short of accomplishing its nightly mission of making more free throws than the opponent attempts. The Jackets are 41-17 under Josh Pastner when attempting more free throws than the opponent.
- Turnovers: Tech committed 19 to Syracuse's 17, and the Yellow Jackets have turned the ball over more than their opponent in six of seven games. The Jackets have averaged 17.4 turnovers in seve games, forcing 14.4. Target each night is to commit 11 or fewer, which Tech met only three times last season (all in the last four games) and none this season. More telling for Tech under Josh Pastner is that when Tech has committed fewer turnovers than its opponent, it is 23-15. When

Geo	rgia Tech By the Numbers
1	SEC Championships
1	NCAA Post-Graduate Scholar
1 1 2 2 2 2 2 3 3 5 6 6 7 8	Naismith Award winner
2	Final Four appearances
2	ACC regular-season titles
2	ACC Players of the Year
2	National Freshmen of the Year
3	ACC Championships
3	Years a Member of the Metro Conference
5	First-team All-America players
6	Jersey numbers retired
6	Academic All-Americans
7	NCAA Sweet 16 appearances
8	Wins over teams ranked No. 1
	NBA lottery picks
12	ACC Rookie of the Year honorees
14	Head coaches in program history
16	NCAA Tournament berths
19	NBA first-round draft picks
24	Total postseason berths (NCAA and NIT)
32	Years a Member of the SEC
40	Years a Member of the ACC
<u>47</u>	Players taken in the NBA Draft
48	Players selected All-ACC
228	Weeks ranked in either AP or Coaches Poll

it has committed more, it is 26-32.

Guard rebounding: Tech's players outside of Banks,
 Cole and Wright collected four of the Jackets' 52 defensive rebounds against Syracuse. For the season, they have 89 of the Jackets' 216 defensive rebounds.

Pre-Season Storylines

- Rise above The Yellow Jackets finished last season 10th in the ACC after being projected to finish no higher than 13th in the preseason. It was Tech's highest finish since tying for ninth in 2013. Tech also outperformed projections in 2016-17, finishing 11th after being picked to finish 14th in Josh Pastner's first season. The Jackets have been projected to finish 12th this season in the official preseason poll of ACC media.
- Core group returns Georgia Tech returns all five players who started its final two games of the season, and eight players who started a total of 123 games.
- Firepower returning Tech returns its top three scorers from the 2018-19 season Jose Alvarado, James Banks III and Michael Devoe who accounted for 48.4 percent of its points, 41.6 percent of its rebounds and 47.2 percent of its minutes. Altogether, Tech returns eight of its top 11 players, who combined for 73.2 percent of its points, 66.4 percent of its points and 73.7 percent of its minutes. Those eight players combined to start 123 games.
- Get old and stay old Tech's core eight returning players include two seniors, three juniors and three sophomores.
- Reinforcements Tech has added two high-level transfers in 6-7 forward Jordan Usher from Southern California and 5-11 guard Bubba Parham from VMI, both of whom hail from the Atlanta area and were successful with their former schools. Usher, a former 4-star high school prospect, averaged more than eight points a game last year at USC, while Parham, an All-Southern Conference selection, led the SoCon in scoring at 21.4 points per game. Parham was granted immediate eligibility by the NCAA. Usher, who enrolled at Tech last January, becomes eligible for the Jackets' Dec. 18 game against Ball State. The Jackets also signed an all-state high school guard from South Carolina in 6-5 Asanti Price.
 - First time Georgia Tech's roster is composed entirely

Tech Highs and Lows Under Josh Pastner

Longest winning streak: 4 games (2016-17, 2017-18)
Longest ACC winning streak: 3 games (2017-18)
Longest losing streak: 7 games (2017-18, 2018-19)
Longest ACC losing streak: 7 games (2017-18, 2018-19)
Most points scored in a game: 96 vs. Tusculum, 2/7/17
Most points scored - ACC opponent: 92 vs. Wake Forest,

Fewest points scored in a game: 42 vs. Clemson, 2/6/19
Fewest points scored - ACC opponent: 42 vs. Clemson,

Most points allowed in a game: 110 at Duke, 1/4/17
Most points allowed - ACC opponent: 110 at Duke, 1
Fewest points allowed in a game: 40 vs. Florida A&M,

Fewest points allowed - ACC opponent: 51 vs. Syracuse,

Largest margin of victory: 38 vs. Tusculum (96-58), 2/7/17 Largest margin of victory - ACC opponent: 22 vs. Florida

Largest margin of victory - road game: 15 (69-54) at Pittsburah, 1/

Largest margin of victory - ACC road game: 15 (69-54) at

Largest losing margin: 53 (110-57) at Duke, 1/4/17
Largest losing margin - ACC opponent: 53 at Duke, 1/4/17
Most points allowed in a win: 81 at NC State (82-81),

Most points scored in a loss: 81 vs. Wright State, 12/22/17 Fewest points scored in a win: 52 vs. Northwestern (52-51),

Fewest points allowed in a loss: 52 vs. Virginia Tech (52-

Largest deficit overcome to win a game: 15 vs. Boston Col-2/11/17; at NC State (4:01-1st), 11/5/19

Largest 2nd-half deficit overcome to win a game: 9 vs NC State (17:15), 3/1/18; vs. Prairie View A&M (16:49),

Largest deficit overcome to win a road game: 15 (4:01-

Largest lead given up in a loss: 16 (15:06-2nd half) vs. St.

Largest 2nd-half lead given up in a loss: 16 (15:06-2nd half) vs. St. John's, 12/1/18 **Highest FG pct.**: 59.5 (25-42) at Syracuse, 1/12/19

Highest FG pct. - ACC opponent: 59.5 (25-42) at Syracuse,

Lowest FG pct.: 27.1 (16-59) vs. Florida State, 2/16/19 Lowest FG pct. - ACC opponent: 27.1 (16-59) vs. Florida State, 2/16/19

Highest 3-pt pct.: 62.5 (10-16) at NC State, 1/15/17 Highest 3-pt pct. - ACC opponent: 62.5 (10-16) at NC State,

Most 3-pt FG: 12 vs. Lamar, 11/9/2018 Most 3-pt FG - ACC opponent: 11, at Virginia Tech, 2/13/19 Lowest 3-pt pct.: 10.0 (1-10) vs. Miami, 1/3/18, (1-10) vs. Louisville, 1/19/19

Lowest 3-pt pct. - ACC opponent: 10.0 (1-10) vs. Miami, 1/3/18, (1-10) vs. Louisville, 1/19/19 **Highest FG pct. allowed:** 59.3 (32-54) at Florida State,

Highest FG pct. allowed - ACC opponent: 59.3 (32-54) at Florida State, 1/24/18

Lowest FG pct. allowed: 21.6 (16-74) vs. Elon, 11/11/19 Lowest FG pct. allowed - ACC opponent: 28.2 (20-71) vs.

Highest 3-pt pct. allowed: 60.0 (12-20) at Louisville, 2/8/18 Highest 3-pt pct. allowed - ACC opponent: 60.0 (12-20) at

Lowest 3-pt pct. allowed: 9.5 (2-21) vs. Duke, 1/26/19 Lowest 3-pt pct. allowed - ACC opponent: 9.5 (2-21) vs.

Highest FT pct.: 95.2 (20-21) vs. Coppin State, 12/27/17 Lowest FT pct.: 28.6 (2-7) vs. Notre Dame, 3/12/19 Most free throws made: 28 vs. North Carolina, 12/31/16; vs.

Most free throws attempted: 36 vs. Sam Houston State,

Fewest free throws made: 2 at Miami, 2/15/17; at Duke,

1/26/19; vs. Notre Dame, 3/12/19

Most assists: 29 vs. Kennesaw State, 12/28/18

Fewest assists: 5 at Georgia, 12/19/17; at Tennessee,

11/13/18; at Florida State, 2/2/19

Most turnovers: 24 vs. Arkansas, 11/25/19

Fewest turnovers: 6 vs. North Texas, 11/24/17; Coppin State, 12/27/17; at Virginia, 2/21/18; vs. Notre Dame, 3/12/19

Most blocked shots: 16 vs. Southern, 11/14/16 (Tech record)

Most steals: 15 vs. North Carolina, 12/31/16, at Syracuse,

of student-athletes recruited by head coach Josh Pastner and his staff for the first time in Pastner's tenure.

- Peachy All four of the transfers on Georgia Tech's roster are from the Atlanta metropolitan area and went to high school here - James Banks III (Decatur/Mount Vernon Presbyterian School), Bubba Parham (Snellville/Brookwood HS), Shembari Phillips (Atlanta/Wheeler HS) and Jordan Usher (Canton/Wheeler HS).
- 105th season Georgia Tech is playing its 105th season of basketball in 2019-20 and has an all-time record of 1,356-1,243.
- 55 Total years of full-time experience on Division I staffs for Tech's coaching staff.

Tech 4-0 in Summer Tour of Spain

Georgia Tech went 4-0 in its seven-day August tour of Spain, winning two games each in Barcelona and Madrid against a collection of players from Spanish professional leagues.

The tour took place from August 8-16, coinciding with the break between summer and fall academic terms. The Yellow Jackets spent the first three days (Aug. 9-11) in Barcelona, took a high-speed train to Madrid, where they stayed from Aug. 12-16.

The Yellow Jackets won their four games by an average of 19.8 points, the closest game being an 87-83 win in the final contest, and averaged 93 points per game while working to play an up-tempo style.

Tech shot 55.8 percent from the floor overall, 34.5 percent from three-point range while hitting an average of 10.5 three-pointers per game.

The Jackets' top three-point shooters in the tour were Jose Alvarado (8-of-16), Shembari Phillips (6-of-12) and Michael Devoe (8-of-19).

Tech assisted on 84 of 138 field goals - 60.8 percent, 21 assists per game.

Along with the basketball competition, the Yellow Jackets visited the professional soccer facilities of FC Barcelona and Real Madrid, and the La Sagrada Familia basilica in Barcelona among other activites.

Tech has made summer international tours twice previously, most recently to The Bahamas in 2015. The Jackets traveled to France in August of 1991.

Jackets Sign Three in Early Period

Georgia Tech filled all three of its available scholarships during the early signing period, signing four-star 7-1 center Saba Gigiberia, three-star 6-2 guard Tristan Maxwell and four-star 6-9 forward Jordan Meka.

Gigiberia, originally from Tbilisi in the Republic of Georgia, attended Prolific Preparatory School in Napa, Calif., after a year at Findlay Prep in Las Vegas, Nev. He has represented Georgia in the FIBA U16 and U18 European Championships.

Meka, originally from Yaounde, Cameroon, has attended

Mt. Bethel Christian Academy in Marietta, Ga., since ninth grade, and has made all-state teams the last three years and is the school's all-time leading scorer, rebounder and shot-blocker.

Maxwell, the son of 13-year NBA veteran Vernon Maxwell, led class 4A in three-point shooting last season at North Mecklenburg High School in Huntersville, N.C. He is the school's all-time leading three-point shooter and is nearing the school's all-time scoring record.

Build the Wall

Due to its ability to play both zone and man-to-man and keep opponents off-balance, Georgia Tech has been able to rely on its mixture of defenses to win games over Josh Pastner's first three seasons at Georgia Tech.

Tech currently ranks No. 16 in the nation (NCAA rankings) in field goal percentage defense. The Jackets also rank No. 1 in blocked shots and No. 3 in defensive rebounds per game.

Through six games, according to KenPom.com, Georgia Tech ranks No. 12 nationally in effective defensive field goal percentage (41.7), No. 8 in two-point field goal defense (39.8) and No. 78 in three-point defense (30.3).

Overall, Tech ranks No. 49 in defensive efficiency (92.1 pts/100 possessions), slightly below season's finish of No. 43 (96.6). Tech ranked as high as 11th during the season before adjusting its lineup in an effort to boost its offensive output, and was No. 5 in the ACC and No. 53 in the NCAA in scoring defense at 66.6 points per game.

Tech was most effective at shutting down the three last season, ranking 13th nationally, and rim protection with center James Banks III leading the ACC and ranking No. 11 nationally in blocked shots.

Tech's 2016-17 team ranked No. 6 in adjusted offensive efficiency (91.0) according to KenPom.com. That group ranked fourth in the ACC in scoring defense (66.8 ppg) and No. 1 in FG percentage defense (39.8 pct.).

• Said Nebraska coach Fred Hoiberg: "They do a good job with that. It is a zone you don't see very often. It's a lot like when I was in the Big 12... like Baylor and their zone with their wings outside. It starts in a 1-3-1 and kind of morphs back into a 2-3. Then when you do get it inside you have to shoot it over the big fella, which is tough to do. I thought the movement for the most part in the second half was really good, especially seeing the zone for the first time. You try to simulate in practice, but it's impossible to do. If you keep the ball moving and create good looks... hopefully we'll make them the next time we get that opportunity."

Assisted Living

Georgia Tech coach Josh Pastner preached and prodded his Yellow Jackets on ball and player movement and hard cutting from the first time he got his team on the practice court. His primary measuring stick on how well the Jackets perform

Opponent	Overall	in ACC	Tourney	In McCamish Pavilion	In Opponent Current Venue	Current Streak
Boston College	14-12	10-11	1-3	2-1	3-6	Won 1
Clemson	62-73	34-50	4-1	2-4	8-39	Lost 5
Duke	23-73	19-61	3-7	0-2	5-36	Lost 12
Florida State	28-42	18-28	0-2	0-3	8-15	Lost 3
Louisville	13-21	0-6		0-3	0-2	Lost 8
Miami	9-14	7-13	0-1	1-3	3-6	Lost 1
North Carolina	24-69	22-55	5-4	0-4	4-25	Lost 2
NC State	41-57	33-43	3-3	1-3	5-11	Won 3
Notre Dame	10-10	4-8		4-1	1-7	Lost 2
Pittsburgh	8-4	3-4	0-1	2-1	1-2	Won 2
Syracuse	5-6	5-4		1-2	2-3	Lost 1
Virginia	40-42	38-41	5-5	2-2	1-8	Lost 5
Virginia Tech	6-20	5-16	1-3	1-4	1-10	Lost 6
Wake Forest	43-40	42-38	0-4	5-0	8-20	Won 2



The Last Time a Jacket...

Scored 30 or more points:

Michael Devoe. 34 vs. Georgia. 11/20/19

Led Tech in scoring off the bench

Evan Cole, 16 vs. USC Upstate, 1/2/19

Grabbed 15 or more rebounds:

Josh Okogie, 16 at Florida State, 1/24/18

Had 10 or more assists:

Josh Heath, 10 vs. NC State, 1/15/17

Had a double-double:

Moses Wright (12 pts/12 reb) and James Banks (12 pts/10 reb) vs. Bethune-Cookman, 12/1/19

Played 40 minutes in regulation:

Michael Devoe vs. Notre Dame, 3/12/19

Played every minute of an overtime game:

Michael Devoe (45 minutes/1 OT) vs. Boston College, 3/3/19

Played every minute of a multiple-OT game:

Matt Harpring (50 minutes/2 OT) vs. North Carolina, 2-8-98

The Last Time the Jackets...

Scored 100 or more points:

vs. Green Bay (107-77) on 11/19/15

Scored 100 or more points in regulation:

vs. Green Bay (107-77) on 11/19/15

Scored 100 or more points in consecutive games:

vs. Jackson State (100-70) on 11/13/06, Georgia State (103-74) on 11/16/06

Scored 100 or more points twice in one season:

vs. Cornell (116-81), 11/13/15, Green Bay (107-77) on 11/19/15

Allowed 100 or more points:

vs. Duke (110-57 loss) on 1/4/17

Allowed 100 or more points in regulation:

vs. Duke (110-57 loss) on 1/4/17

Shot 60 percent or better:

.603 (47-78) vs. Cornell, 11/13/15

Failed to make a three-point basket:

0-for-12 vs. Virginia, 1/22/15 Did not allow a three-point basket:

0-for-11 vs. Pittsburgh, 3/5/16

Failed to make a free throw:

0-for-6 vs. Duke. 1/7/14

Grabbed 50 or more rebounds:

50 vs. Arkansas, 11/26/15 Two players had a double-double:

Moses Wright (12 pts/12 reb) and James Banks (12 pts/10 reb) vs. Bethune-Cookman, 12/1/19

Two players had 10 or more rebounds:

Wright (12) and James Banks (10) vs. Bethune-Cookman, 12/1/19

Had 25 or more assists:

29 vs. Kennesaw State, 12/28/18

Blocked 10 or more shots:

11 vs. Georgia, 11/20/19 Had 15 or more steals:

15 at Syracuse, 1/12/19

Had fewer than 10 turnovers:

6 vs. Notre Dame, 3/12/19

Had five or more players in double-figures in points:

5 players (all 5 starters) at NC State,

Had no player score 10+ points: Virginia (lost 57-28), 1/22/15

Allowed no player to score 10+ points: Florida A&M (won 73-40), 12/9/18

Had no player play 30 minutes:

Elon (won 64-41), 11/11/1

Won by 30 or more points:

Kennesaw State (87-57), 1/28/18
Won by 40 or more points:

Kentucky State (98-50), 1/30/10

Won by 50 or more points: Winston-Salem State (97-46), 1/3/07

Lost by 30 or more points: Syracuse (97-63), 12/7/19

Played an overtime game:

vs. Arkansas (lost 62-61), 11/25/19

Defeated a Top 10 team:

#6/8 Florida State (78-56), 1/25/17

Defeated a Top 25 team: #25 Notre Dame (60-53), 1/10/18

Defeated a Top 10 team on the road:

#7/7 Syracuse (67-62), 3/4/14

Defeated a Top 25 team on the road: #23/23 Miami (70-50), 1/28/15

Had a game postponed:

Boston College (in Atlanta), 2/12/14 (weather)

Had a game cancelled:

Fordham (in Atlanta), 11/27/10 (weather)

offensively is their ratio of assists to made field goals, and the Jackets' struggle to score last season was not for lack of ball movement.

Tech currently ranks 84th nationally in assists to made field goals (55.7 pct.) after assisting on 19 of 24 field goals against Syracuse. Pastner's nightly goal is 60 percent

Tech finished last season No. 49 in 2018-19 at 57.6 percent (56.4 pct. in ACC games), well above the national average (52.1 pct.) in that category. In Pastner's first season, the Yellow Jackets ranked 13th nationally at 62.6 percent, the team's highest rate since the 2000-01 season. Tech's number was 63.2 percent in ACC games.

Tech's top assists-to-made field goals ratios: 1987-88-68.3; 1988-89-65.9; 1986-87-65.8; 1992-93-65.0; 1985-86-64.8; 2000-01-62.9; 1999-00-62.9; 2016-17-62.6

Jose Can You See

Point guard Jose Alvarado, recruited to Georgia Tech primarily for his winning attitude and determination, was given the green light by head coach Josh Pastner to handle the position as a freshman, sink or swim.

The Brooklyn native, the first Tech player from the New York area in nearly 20 years, has missed five full game and most of a sixth this season with a right ankle sprain suffered before the Jackets played Elon.

He developed into the Yellow Jackets' engine on the floor as a sophomore, leading the Jackets in scoring (12.5 ppg), assists (3.6 apg), steals (1.8 pg) and free throw percentage (76.9 pct.) in ACC games. He also took 3.9 rebounds on average in ACC games, tied for second most on the squad.

Alvarado's freshman season was full of promise until it came to an abrupt halt on Feb. 11, when he dislocated his left elbow on a hard fall to the floor trying to contest a breakaway shot from Duke's Javin Delaurier. Until then, he had averaged 12.6 points per game to rank second on the team, 3.9 rebounds and 3.3 assists. He also shot the ball well, making 45 percent of his shots from the floor, 37.4 percent from three-point distance, and 80.2 percent from the foul line on 80 attempts.

Alvarado has posted 37 double-figure scoring games in his career, 10 times scoring 20 or more. And the 6-foot playmaker has averaged more than 34 minutes per game, with 13 complete 40-minute games.

• Said Pittsburgh coach Jeff Capel: "[Jose] Alvarado is a big-time competitor. We told our guys coming into this game, I know that kid and I know his spirit. With his team struggling, I knew that he would try to take it upon himself to be aggressive and have a great game. He was sensational."

Devoe Breaking Out

Freshman guard Michael Devoe, the highest-rated high school prospect Georgia Tech has recruited under Josh Pastner, steadily improved over the course of his freshman season and has made a quantom leap for the Yellow Jackets early this season.

The Orlando, Fla., sophomore leads the ACC in scoring in the early going at 21.4 points per game, and tops the NCAA rankings in three-point shooting (18-of-34, .529). Devoe has scored 20 or more points in five games this season, including a career-best 34 in a loss to Georgia that earned him ACC Player of the Week honors.

As a freshman, the Orlando, Fla., native began the season slowly after missing siginifcant practice time with a toe injury, but steadily played more minutes and improved his production.

He entered the Tech starting lineup at Arkansas on Dec. 19, a game Tech won, 69-65, and scored 11 points. He connected on 43.8 percent of his three-point tries in ACC games (would have ranked No. 3 in the ACC with enough 3PM) and averaged 35.4 minutes (10th-most). He hit 32-of-68 (47.1 pct.) three-point tries in his last 15 games.

Tech's	ACC Block Lead	ers
1983-84	John Salley	2.3
1997-98	Alvin Jones	4.3
1998-99	Alvin Jones	3.5
1999-00	Alvin Jones	2.5
2002-03	Chris Bosh	2.2
2016-17	Ben Lammers	3.4
2018-19	James Banks III	2.5

Banking Hours

The most significant development in the direction of last year's Georgia Tech team may have occured Nov. 13, when the NCAA granted James Banks III immediate eligibility after his transfer from Texas.

Tech received that news while conducting its shootaround for its second game of the season, at Tennesee. Arrangements were made to get Banks to Knoxville (transfers do not travel with the team), where he contributed five points and seven rebounds in a 66-53 loss.

The personable 6-9 post player progressed rapidly after that modest start. He went on to log seven double-doubles, finish the season as Tech's No. 2 scorer and top rebounder, and finish 11th in the nation in blocked shots anchoring Tech's defense.

This season, he has added three-more double-doubles, ranks No. 2 in the nation in blocked shots at a rate (4.0 per game), and ranks No. 5 in the ACC in rebound average (8.4).

Getting it Wright

Part of Georgia Tech's improvement at the end of last season can be attributed to the development of sophomore forward Moses Wright, who played only one year of high school basketball and was not rated at all coming out of high school.

The 6-9 Raleigh, N.C., native has continued where he left off, starting all five games this season and sitting No. 2 on Tech's scoring chart (12.1 ppg) and No. 2 in rebounding (8.3 rpg) after scoring 47 points and grabbing 30 rebounds in Tech's last three games. He has connected on 55.6 percent of his shots from the floor, No. 2 in the ACC.

Wright started the Yellow Jackets' last seven games of 2018-19 and blossomed in the last four, averaging 15.6 points and 6.2 rebounds while connecting on 36-of-58 field goals. He finished off the season with a career-high 25 points (12-of-18 FG) in the ACC Tournament against Notre Dame.

Building Depth

The upward progress of Georgia Tech's program is evident in the development of its last two classes, each of whom has played significant minutes and made significant contributions on the ACC level. Though not highly-rated in terms of rankings, the players have a wide range of skills and are developing into consistent conference-level performers for the next couple of years.

a. The 2017-18 class of Jose Alvarado, Evan Cole and Moses Wright combined to start 54 games last season, contributing 20.7 points, 8.7 rebounds and 57.5 minutes per game.

b. The 2018-19 class of Michael Devoe, Khalid Moore and Kristian Sjolund combined to start 37 games last season, contributing 15.7 points, 5.4 rebounds and 54.4 minutes.

c. James Banks III, who transferred from Texas, took just 23 games to eclipse his two-year totals at Texas, averaging 10.5 points and 7.7 rebounds and leading the ACC in blocked shots (2.52 per game).

@GTMBB • @GTJOSHPASTNER

TECH NOTEBOOK

Media Guidelines

Georgia Tech's practices are closed to the public and the media, but coaches and tudent-athletes are made available prior to each game before one of the team's practices. Notices will be distributed weekly to confirm the schedule.

TV stations will be allowed to shoot B-roll of practice on occasion.

Media are asked to notify Mike Stamus *the day before* of their need to attend and to make specific student-athlete requests.

Interview requests with student-athletes that need to be conducted at other times must be arranged through the Georgia Tech communications office at least 24 hours in advance. These interviews will be conducted at a time and place convenient to the student-athletes' availability and class schedule.

Media are asked not to contact student-athletes directly either by phone, e-mail, text or social media. They are instructed not to respond. Every effort will be made to make them available.

Interviewing Coach Pastner

Media wishing to speak with Coach Pastner at times other than scheduled media availabilities must notify Mike Stamus in the communications office in advance to make or confirm arrangements. He also is available each Monday on the ACC Teleconference (10:50 a.m.) beginning January 6.

Post-Game Protocol

Each head coach will hold a post-game press conference in the designated interview room (Shah Media Room at McCamish Pavilion).

Student-athletes requested by the media will be brought to the interview room following the coaches press conferences, when the team is at home, outside the team's locker room when the team is on the road.

Josh Pastner Radio Show

Head coach Josh Pastner's weekly radio show airs each Monday from 7-8 p.m. on "680 the Fan" and 93.7 FM, beginning in December.

ACC Coaches Weekly Teleconference

The 15 ACC head basketball coaches will be featured on nine Monday teleconferences during the 2019-20 season, beginning on January 6, and continuing through March 2. Each coach will have 10 minutes to make an opening statement and answer questions. There will be an instant replay of each teleconference on the Conference's internet site TheACC.com each Monday afternoon.

Coach Josh Pastner's regular time will be 10:50 a.m. Coaches whose teams play on Monday in January and February are not required to participate in that day's call. Coaches who do not have a Monday game - Georgia Tech is one - will be on every Monday at the same time. The teleconference schedule for each Monday will differ for the other head coaches, depending on what teams play that Monday night.

Contact Andy Fledderjohann at the ACC media relations office (afledder@theacc.org) for the call-in number and for questions on the schedule.

More Player Development Success

Notable player development successes over the past three seasons include Josh Okogie, Ben Lammers, Tadric Jackson, Abdoulaye Gueye, James Banks III and Moses Wright, who maximized their skill sets and their production under the current coaching staff.

Okogie went from being ranked 11th in the state as a HS senior to a first-round NBA draft pick. In the last two seasons, Gueye, a 6-9 forward, developed from a project player into an ACC-level contributor. Banks, a 6-9 center, exceeded his two-year totals at Texas in just 23 games and led the ACC in blocked shots. Graduate transfer Brandon Alston had similar statistical numbers at the ACC level as he compiled in two seasons at Lehigh. Wright blossomed at the end of the 2018-19 season and averaged more than 15 points and six rebounds, tripling his season scoring average and doubling his rebound norm.

Jackets' Newcomer Class

- David Didenko, a 6-9, 232-pound forward originally from Yakutsk, Russia, signed with Georgia Tech during the early signing period last November. Didenko attended Boca Raton Community High School before enrolling at Palm Beach State, a junior college in Boca Raton, for the 2018-19 academic year. A full academic qualifier in high school, Didenko enrolled at Tech in the summer and has three years of eligibility with the Yellow Jackets. Didenko moved to New York in August, 2010, at the age of 11. Prior to his enrollment at Boca Raton, Didenko attended Northeast High School as a junior, and Montverde Academy for his ninth- and 10th-grade years.
- Bubba Parham, a 5-10 transfer from VMI, received NCAA approval waiving his required year of residency and is eligible immediately to compete for the Yellow Jackets. Parham has two seasons of eligibility remaining. Parham, who is from Snellville, Ga., and attended Brookwood High School, transferred to Tech in June after two standout seasons at VMI in Lexington, Va., where he earned second-team All-South Conference honors in 2018-19 and was named the conference's Freshman of the Year in 2017-18. He started all 62 games for the Keydets over two seasons, scoring 1,125 points and averaging 18.1 points per game. In two seasons, he connected on 37.2 percent of his three-point field goal tries, making 2.8 per game, and 79.5 percent of his free throw attempts. Last season, Parham led the Southern Conference with 21.4 points per game, scoring 30 points or more nine times.
- Asanti Price, a 6-5, 177-pound guard from Columbia, S.C., and W.J. Keenan High School, signed a national letter-of-intent during the spring signing period. Rated a three-star prospect and ranked No. 74 among shooting guards nationally in the 247Sports composite rankings, Price led W.J. Keenan High school with 17.9 points per game and was considered one of the top shooters in the area during the 2018-19 season. Price had more than 20 points in the Raiders' final two playoff games including 22 in the state championship game victory over Ridgeland-Hardeeville, a game in which he went 8-of-12 in the second half. He was a Class 3A all-state selection and also selected to play in the Carolinas Classic.
- Jordan Usher, a 6-7, 225-poind forward, transferred from Southern California and enrolled at Tech last January. Usher arrived at Tech after playing a season and a half for the Trojans. He must complete a year of residency at Georgia Tech and will become eligible to play for the Yellow Jackets following the conclusion of the fall 2019 term. He will be eligible for the remainder of the 2019-20 season and all of the 2020-21 season. A former 4-star prospect from Canton, Ga., Usher played in all 36 games with two starts for the Trojans as a freshman in 2017-18, averaging 4.8 points and 2.0 rebounds per game while connecting on 40.9 percent of his three-point field goal attempts. In 2018-19, Usher played in 12 games and made two starts, averaging 8.6 points and 3.7 rebounds.

Wire-to-Wire

Though he has expanded his playing rotation to reflect the growing level of talent within the program, head coach Josh Pastner remains committed to a tight playing rotation, reminiscent of the way Bobby Cremins coached the Yellow Jackets over his 19 seasons.

This season, with four power conference teams already played, Tech's reserves have played 21.1 percent of the minutes (No. 338 in the nation), down from the 23.6 percent they played during ACC games last season.

Michael Devoe (37.4) ranks No. 1 in the ACC in most average minutes played this season.

Jose Alvarado, who had played 96.7 percent of possible ACC minutes prior to his Feb. 11 injury as a freshman, averaged 36.2 minutes in ACC games last season and played 35 or more minutes 18 times. This season, he has missed four full games and the majority of a fifth with an ankle injury.

Last season, Alvarado and Devoe both ranked among the ACC's top 10 and combined for eight 40-minute games. Alvarado has posted 13 40-minute games in his career.

Tech players had 20 complete games combined in 2017-18, and had at least one player play the full 40 in 12 of 19 ACC games (regular season plus tournament).

NOTE: Between the Cremins era and the arrival of Pastner, only one Georgia Tech player played every minute of a game, regulation or overtime, and that was Marcus Georges-Hunt on Feb. 20, 2016, in a win over Notre Dame at home. In the final 15 seasons of Cremins' tenure (1985-86 through 1999-2000), a total of 196 players logged a 40-minute game.

Winning Starts at Home

Georgia Tech and head coach Josh Pastner have made a priority of making McCamish Pavilion a real homecourt advantage for the program, and the Yellow Jackets made a good start on that by setting a program record for wins at home (17) in 2017-18, which included a 7-2 ACC record and two NIT victories

Tech is 16-12 against ACC teams at home under Pastner, and that includes a 5-5 mark against ranked opponents.

Tech is 43-19 at McCamish Pavilion under Pastner.

20-Game ACC Schedule Rotation

Beginning this season, the Atlantic Coast Conference has implemented a 20-game schedule for all its teams and announced a rotation that will carry the league through the next three seasons (through the 2021-22 season).

Each team plays its two primary rivals every season both home and away (four games, Clemson and Notre Dame remain Georgia Tech's primary home-and-away opponents) and four repeat opponents both home and away (eight games). The remaining eight opponents will be single games, four at home and four on the road. The full cycle of repeat opponents will be complete following the third year.

Under the former 18-game schedule, each team played four opponents both home and away each season, four at home and four away.

In 2019-20, Georgia Tech is playing Louisville, NC State, Pittsburgh and Syracuse both home and away in addition to Clemson and Notre Dame, with Duke, Miami, Virginia and Virginia Tech visiting McCamish Pavilion.

In 2020-21, Tech's home-and-away opponents will be Clemson, Notre Dame, Duke, Florida State, Virginia and Wake Forest, with home games against Boston, North Carolina, Pittsburgh and Syracuse.

In 2021-22, the Yellow Jackets play Clemson, Notre Dame, Boston College, Miami, North Carolina and Virginia Tech both home and on the road, and will host Florida State, Louisville, NC State and Wake Forest.



McCamish Pavilion 411

Name: McCamish Pavilion (mc-CAME-ish), named for Atlanta insurance executive Hank McCamish who gave the lead gift for the facility

Capacity: approximately 8,600 (6935 court level, 1665 balcony level)

Cost: \$50 million

Contractor: Whiting-Turner

Architect: Populous

Cremins Court: the court remains named for the former Tech head coach

Alexander Courtyard: located at the Fowler Street entrance, honors the former Tech director of athletics and the history of the former Tech home arena named for him

Grand entrance: 10th and Fowler Streets, foyer includes graphic representations of retired jerseys and Tech's two Final Four appearances

Other entrances: West entrance off Fowler Street (students and media), East entrance from main arena parking (for club patrons)

Features: center-hung scoreboard and video boards, mezzanine fascia ribbon boards, theatrical lighting, primarily chairback seating, club area

Facts and Dates

- 2,500 cubic yards of concrete removed
- 3,000 cubic yards of concrete installed
- 500 tons of new steel installed
- Over 1 mile of new railing installed
- 20,000 gallons of paint used
- 2,000 feet of new mechanical piping
- 2,500 feet of new ductwork
- \$4M in new audio-visual and scoreboards
- 50 TV's throughout the concourse and Callaway Club
- Farthest distance material has traveled to get on site: 4,835 miles
- Shortest distance material has traveled to get on site:
 1 mile
- Number of Tech alumni involved in the project: over 100
- Number of days construction took: 520
- Number of 1950's old style Coke bottles found while installing the underground foundations: 11
- Number of new staircases: 13
- Number of new sports lights for the competition floor:
 Over 300
- 270-degree court view from concourse

Groundbreaking: May 5, 2011

Opening: October, 2012

First public event: Oct. 21, 2012 - Jacket Jam (men's and women's scrimmages)

First men's game: Nov. 9, 2012 vs. Tulane

Head coaches: Brian Gregory of Georgia Tech, Ed Conroy of Tulane

Officiating crew: Karl Hess, Gary Maxwell, Raymond Styons

TV announce crew: Tom Werme, Cory Alexander (ACC Network)

First Tech points: Marcus Georges-Hunt (2 FT, 18:13, 1st half)

First basket: Tulane's Josh Davis (18:44, 1st half)
Attendance: 8,600 (sellout)

First women's game: Nov. 11, 2012 vs. Tennessee

Tech played 55 seasons in Alexander Memorial Coliseum, compiling a record of 556-194 (741). Miami was the last team to play Tech there, a game Tech won, and was the first ACC team to play in McCamish Pavilion, which Miami won. For the 2011-12 season, Tech played its home games at Philips Arena and the Arena at Gwinnett.

Tech to Play in 2019 Diamond Head Classic

Georgia Tech will make its fifth trip to the state of Hawai'i in program history this month when it competes in the 2019 Hawaiian Airlines Diamond Head Classic in Honolulu, Hawai'i.

The field for the 2019 Hawaiian Airlines Diamond Head Classic features Ball State (Mid-American), Boise State (Mountain West), Georgia Tech (ACC), tournament host school Hawai'i (Big West), Houston (AAC), Portland (WCC), UTEP (Conference USA), and Washington (Pac-12). The 11th annual event will be played at the Stan Sheriff Center on the campus of the University of Hawai'i.

The Jackets will open against Boise State, and will face Houston or Portland in the second round.

Three teams in the 2019 field were a part of the postseason last season – Boise State (NIT), Houston (NCAA) and Washington (NIT). Meanwhile, five teams will make their first-ever appearance in the Hawaiian Airlines Diamond Head Classic.

Tech has a 10-5 record all time in four previous tournament events in Hawai'i, including a 6-3 mark in three appearances in the Rainbow Classic — 1984 champions, 1988, 1994 — which also were held at the University of Hawai'i. The Yellow Jackets also played in the 1998 Big Island Classic in Hilo, and the 2006 Maui Invitational.

Three Tech Alumni on NBA Rosters

Since 1982, Georgia Tech has produced 19 first-round NBA draft picks and 46 draft picks overall. A total of 38 Georgia Tech alumni have played in the NBA.

Four former Georgia Tech basketball stars are currently on NBA rosters, including guard **Josh Okogie**, who was drafted 20th overall by for the Minnesota Timberwolves in 2018 and is in his second season with the team.

Thaddeus Young, a 12-year NBA veteran, finished three full seasons with the Indiana Pacers in 2019 after playing seven seasons in Philadelphia, one in Minnesota and two in Brooklyn. He signed with the Chicago Bulls during the off-season.

Derrick Favors emerged as a key figure in his nine seasons with the Utah Jazz, but became a free agent after the 2018-19 season and signed with the New Orleans Pelicans.

Iman Shumpert, an eight-year NBA veteran who went in the first round of the NBA draft to new York in 2011, signed with his fifth team, the Brooklyn Nets, last month, but was released on Dec. 11.

Arts and Letters

Beginning with Moe Miller and Lance Storrs in the summer of 2011, every four-year senior in the Georgia Tech program has graduated, with the exception of the Yellow Jackets' 2018 two seniors, who are both expected to return and complete their degrees this summer after a year of pro ball overseas.

Graduate student Brandon Alston (economics), fifth-year senior Abdoulaye Gueye (business administration) and fourth-year junior Sylvester Ogbonda (business administration) all will complete their course work this semester and receive their degrees in May.

Georges-Hunt and Jackson made the Academic All-ACC team twice, and the Yellow Jackets have had at least one player named to that team since it was instituted for the 2010-11 season.

Tech's men's basketball team has recorded the highest Academic Progress Report scores the last five years since the NCAA began tracking academic performance in 2004-05. The Jackets scored a perfect team single year APR score of 1000 three straight years from 2011-13.

Basketball graduates

2012 - Derek Craig, Nick Foreman

2013 - Mfon Udofia, Pierre Jordan (Master's), Brandon Reed

2014 - Kammeon Holsey, Daniel Miller, Jason Morris

2015 - Robert Sampson

2016 - Marcus George-Hunt, Travis Jorgenson

2017 - Josh Heath, Corey Heyward, Kellen McCormick (Master's), Jodan Price (Master's). Rand Rowland, Quinton Stephens

2018 - Tadric Jackson, Ben Lammers (has one course to complete)

2019 - Abdoulaye Gueye, Sylvester Ogbonda, Brandon Alston (Master's)

Welcome to The Hank

Georgia Tech is playing its seventh season in McCamish Pavilion, which was essentially brand new when it opened for the 2012-13 season. The only physical elements of McCamish Pavilion that remain from the venerable Alexander Memorial Coliseum are the roof and the 32 steel ribs that support it.

The capacity of McCamish Pavilion is 8,600, including 1,665 seats in the new balcony level and 6,935 seats in the lower seating bowl. There are no suites, but there is a club area that seats 500. Alexander Memorial Coliseum seated 9,191 spectators in its final configuration.

The most impressive features of McCamish Pavilion are its grand entrance, which fronts 10th and Fowler Streets, the ability for patrons to view the court from the main concourse all the way around, and the theatrical lighting system, which concentrates light on the court while leaving the seating areas dark, modeled after the Staples Center in Los Angeles and Madison Square Garden in New York.

Tech played 55 seasons in Alexander Memorial Coliseum, compiling a record of 556-194 (.741). Miami was the last team to play Tech in Alexander Memorial Coliseum, a game Tech won, and was the first ACC team to play in McCamish Pavilion on Jan. 5, which Miami won. For the 2011-12 season, Tech played its home games at Philips Arena and the Arena at Gwinnett.

Tech's NCAA Tournament History

Georgia Tech has played in the NCAA Tournament 16 times in its history. Fifteen of those appearances have occurred from 1985 to the present, 10 under head coach Bobby Cremins and five under Paul Hewitt.

Tech has a record of 23-16 in NCAA Tournament play, highlighted by its 2004 trip to the NCAA title game as well as a Final Four berth in 1990. The Yellow Jackets have reached the NCAA Sweet 16 seven times (1960, 1985, 1986, 1990, 1992, 1996, 2004).

The 2004 and 2005 appearances were Tech's' first back-to-back appearances since Bobby Cremins led the Institute to the Big Dance nine straight years from 1985-93.

Georgia Tech has won at least one game in 11 of its 16 NCAA Tournament appearances.

Tech's ACC Tournament History

Georgia Tech has played in 40 ACC Tournaments, and has a 26-37 all-time record in the event. The Yellow Jackets have won three championships, in 1985 (Atlanta), 1990 (Charlotte) and 1993 (Charlotte).

Tech has been a runner-up four times (1986, 1996, 2005, 2010). The 1986, 1996 and 2010 runs to the finals occurred in Greensboro. Tech also made the finals in 2005 at the Verizon Center in Washington, D.C.

Tech was 0-2 in the ACC Tournament under coach Dwane Morrison, 15-16 under Bobby Cremins (including all three titles), 9-11 under Paul Hewitt (runner-up in 2005 and 2010), 2-5 under Brian Gregory. and 0-3 under Josh Pastner.

Tech Alumni in the NBA Player Team Derrick Favors New Orleans Pelicans Josh Okogie Minnesota Timberwolves Iman Shumpert Brooklyn Nets (released on Dec. 11) Thaddeus Young Chicago Bulls


Brandon Alston	N.Arizona (G League) / Moncton Magic (Canada)
Alade Aminu	Polski Cukier Torun (Poland)
Tony Akins	KCC Egis (South Korea)
Will Bynum	Bivouac/Big 3 (USA)
Lewis Clinch	Grindavik (Iceland)
Demarco Cox	Quimper (France)
Mouhammad Faye	Crvena Zvezda (Serbia)
Marcus Georges-Hun	t Guangzhou (China)
Dion Glover	Bivouac/Big 3 (USA)
Trae Golden	Bahcesehir Koleji Istanbul (Turkey)
Abdoulaye Gueye	Final Spor Genclik Bursa (Turkey)
Josh Heath	Leuven Bears (Belgium)
Kammeon Holsey	BK Nova Hut Ostrava (Turkey)
Jarrett Jack	Sioux Falls Skyforce (G League)
Tadric Jackson	Sentjur (Slovenia)
Ben Lammers	RETAbet BB (Spain)
Gani Lawal	Krka (Slovenia)
Stephon Marbury	Beijing Fly Dragons (China)
Anthony McHenry	Shinshu BW (Japan)
Daniel Miller	Sendai 89ers (Japan)
Charles Mitchell	Bank of Taiwan (Taiwan)
Anthony Morrow	Bivouac/Big3 (USA
Zachery Peacock	JL Bourg (France)
Glen Rice, Jr.	New Zealand Breakers (New Zealand)
Robert Sampson	Grand Rapids (G League)
Avi Schafer	Shiga L-Stars (Japan)
Adam Smith	PAOK (Greece)
Jeremis Smith	Biqua (Uruguay)
Quinton Stephens	Leyma Basquet Coruna (Spain)
James White	Ural Ekaterinburg (Russia)

Former Tech Players in Coaching

Player (at Tech)	Current Position
Kenny Anderson (1989-91)	*Fisk University
Ty Anderson (2006-09)	*Holy Sprit Prep
Rod Balanis (1990-94)	#Notre Dame
Anthony Byrd (1981-84)	*Knightdale (N.C.) HS
Shaun Fein (1999-2001)	#Brooklyn Nets
Dion Glover (1997-98)	#Grand Rapids (NBA G-League)
Pierre Jordan (2011-13)	#Tennessee State
Maurice Miller (2007-11)	*Arlington HS (Memphis)
Winston Neal (1999-01)	*Columbia State (Tenn.)
Mark Price (1982-86)	Denver Nuggets
Fred Vinson (1992-94)	#New Orleans Pelicans
Mfon Udofia (2009-13)	#College Park (NBA G-League)

Former Tech Coaches in Coaching

Coach (at Tech)	Current Position
Amir Abdur-Rahim (2011-12)	*Kennesaw State
Perry Clark (1982-88)	#South Carolina
Sherman Dillard (1988-94)	#lowa
Chad Dollar (2011-16)	#Georgia
Bruce Evans (2012-16)	#North Florida
Brian Gregory (2011-16)	*South Florida
Tavaras Hardy (2016-18)	*Loyola-Maryland
Tom Herrion (2014-16)	#South Florida
Chris Kreider (2007-09)	#Georgia State
Robert McCullum (2010-11)	*Florida A&M
Mamadou N'Diaye (2014-16)	#San Francisco
Billy Schmidt (2011-14)	+OKC Thunder
Cliff Warren (2000-05)	#Georgia State
Charlton Young (2005-09)	#Florida State
*head coach; #assistant coach; +other staff	



Whack Hyder - Kentucky Killer

Perhaps the most amazing statistic of Whack Hyder's tenure at Georgia Tech is his record against the powerful Kentucky teams coached by the Baron, Adolph Rupp.

From 1951, when he took over the Tech program, through 1964, when the Yellow Jackets left the Southeastern Conference, Hyder's teams posted a 9-16 record against the mighty Wildcats.

To put that in perspective, Hyder's nine victories against Kentucky were twice as many as any other SEC school during that period. The next best record was by Vanderbilt at 5-20. Three SEC schools—Georgia, Florida, and Mississippi—did not record a single victory against the Wildcats during that time, and four others had two or fewer wins.

Hyder's most famous win over the Wildcats was his first one, on Jan. 8, 1955, when a Tech team that would finish with a 12-13 record went into Memorial Coliseum and knocked off No. 1-ranked Kentucky, ending a 129-game home winning streak. That was the first of three victories over top-ranked Kentucky squads.

In 1963, Hyder again took his team to Lexington and downed the 'Cats in double overtime, becoming the first coach to defeat Rupp three times on his home court.

Hyder's Wins over Kentucky				
Date	Site	UK Rank	Score	
1-8-55	Away	1	59-58	
1-31-55	Home	1	65-59	
1-27-58	Home	9	71-52	
1-2-60	Away	13	62-54	
1-25-60	Home	16	65-44	
1-30-61	Home	NR	62-60	
1-5-63	Away	6	86-85 (2 ot)	
1-28-63	Home	NR	66-62	
1-4-64	Home	1	76-67	

Tech's Most Frequent Non-ACC Foes

Alabama*	28-41
Auburn*	61-53
Florida*	27-20
Georgia*	105-91
Kentucky*	15-56
Louisville (pre-ACC)	13-15
Maryland+	36-40
Mercer	28-17
Mississippi State*	16-13
South Carolina	25-18
Tennessee*	28-45
Tulane*	37-33
Vanderbilt*	33-40

*denotes SEC member while Tech was also a member (1932-64) +denotes ACC member while Tech was also a member (1979-2014)

Georgia Tech's Conference Affiliations

Southern Conference	1922-32
Southeastern Conference	1933-64
Metro Conference	1975-78
Atlantic Coast Conference	1979-present



BIO UPDATES

Head Coach Josh Pastner • 4th season

fter guiding Memphis to five post-season berths in seven seasons as the Tigers' head coach, Josh Pastner became Georgia Tech's 14th head basketball coach on April 8, 2016.

Implementing a high-energy style of play and creative offensive and defensive schemes, and building the Jackets' talent base for the future, Pastner has tirelessly promoted the program on campus and throughout the city of Atlanta in an effort to re-create the major homecourt atmosphere that surrounded the Yellow Jackets throughout the 1980s, 1990s and into the middle of the 2000s. The result has been numerous wins, high excitement and 12 sellouts in three seasons at McCamish Pavilion.

Two of his players - guard Josh Okogie and Ben Lammers - have earned All-Atlantic Coast Conference honors before moving on to the professional ranks. Okogie, in particular, developed from an under-the-radar high school prospect into a highly-regarded NBA rookie, having been selected 20th in the 2018 NBA Draft.

In his first season at the helm, his Yellow Jacket team defied all pre-season expectations by reaching the postseason and advancing to the finals of the National Invitation Tournament. Tech earned victories over No. 9 North Carolina, No. 6 Florida State and No. 14 Notre Dame (later vacated by the NCAA Committee on Infractions), who all finished among the top four in the ACC regular season. He was named Coach of the Year in the ACC and in NABC District 2.

Two of his players earned all-Atlantic Coast Conference honors; junior center Ben Lammers was named second-team All-ACC and ACC Defensive Player of the Year, while freshman guard Josh Okogie was named to the ACC All-Freshman team.

Though hampered by several significant injuries and other issues in 2017-18, Tech still was able to knock off a pair of top-25 teams while Lammers and Okogie again earned conference honors, and Okogie developed into an NBA first-round draft choice. In 2018-19, the Yellow jackets picked up three significant road wins - at Arkansas, Syracuse and NC State, each of whom made post-season play - and center James Banks III was named to the ACC's All-Defensive team.

Pastner, 43, compiled a 167-73 record over seven seasons as the head coach at Memphis, where the Tigers earned bids to the NCAA Tournament four times. He tied for the 10th most wins for a head coach in his first seven seasons in Division I basketball history, and was the second winningest active coach under the age of 40 in NCAA Division Lat the time.

Despite his young age, Pastner has been involved in basketball at the Division I level for 21 years, as a player and an assistant coach at Arizona, and as an assistant coach and the head coach at Memphis. He has been a part of teams that have won 524 games, played in 17 NCAA Tournaments and 19 total post-season events. Teams he has been involved with have won 12 conference tournament or regular-season championships, advanced to seven Sweet Sixteens, five Elite Eights, two Final Fours and two NCAA championship games.

As an NCAA head or assistant coach and an AAU head coach, he has coached nearly 25 NBA draft selections

Pastner's Memphis teams averaged 23.9 wins per season and compiled a conference regular-season record of 82-36, including a conference winning streak of 28 games. The Tigers went 11-4 in Conference USA and American Athletic Conference tournaments, including three championships.

He guided Memphis to five post-season berths, the NIT in 2010 and the NCAA Tournament in 2011, 2012, 2013 and 2014. Pastner twice won Conference USA Coach of the Year honors (2010, 2013) by various organizations and news media.

Pastner was born in Glen Dale, W.Va., and grew up in Kingwood, Texas. He earned his bachelor's degree in family studies in December of 1998, in just two and a half years, from Arizona and his master's degree in teaching and teacher education from Arizona in December of 1999, all while lettering four years in basketball under head

He married the former Kerri Lamas of Sierra Vista, Ariz., in 2009. He has a stepson (Ethan) and three daughters, Payten, Kamryn and Harper.

Pastner as a Head Coach

Season	School	Overall	Conference	Postseason
2009-10	Memphis	24-10	13-3/2nd	NIT second round
2010-11	Memphis	25-10	10-6/4th	NCAA Tournament
2011-12	Memphis	26-9	13-3/1st	NCAA Tournament
2012-13	Memphis	31-5	16-0/1st	NCAA Tournament, round of 32
2013-14	Memphis	24-10	12-6/t-3rd	NCAA Tournament, round of 32
2014-15	Memphis	18-14	10-8/t-5th	
2015-16	Memphis	19-15	8-10/7th	
at Memphis	7 years	167-73	82-36	
2016-17	Georgia Tech	0-15!	0-10!/11th	NIT finals!
2017-18	Georgia Tech	12-19!	6-12/13th	
2018-19	Georgia Tech	14-18	6-12/10th	
2019-20	Georgia Tech	4-3	1-1	
at Ga. Tech	4th year	30-55!	13-35!	
Career	11th year	197-128!	95-71!	

! 22 wins and one loss from 2016-17 and 2017-18 seasons, as well as Tech's NIT appearance, vacated by the NCAA Committee on Infractions

Pastner Resume

- Head coach, Georgia Tech (2016-present)
- Head coach, Memphis (2009-16) 4 NCAA Tournaments, 1 NIT, 4 Conference USA titles
- Assistant coach under John Calipari, Memphis (2008-09) NCAA Sweet 16, C-USA champions
 Assistant coach under Lute Olson, Arizona (2002-08) 6 NCAA Tourtnaments, 2 Pac-10 titles
- Basketball staff assistant under Lute Olson, Arizona (2000-02) Pac-10 champions in 2002

• Played collegiately for Lute Olson, Arizona (1996-2000) - 4 NCAA Tournaments, 1997 National Champions, 2 Pac-10 titles

Also on the Bench

ERIC REVENO

Associate Head Coach • 4th year at Tech

Eric Reveno, who served 10 years as the head coach at the University of Portland, joined Josh Pastner's men's basketball staff in May, 2016. He was promoted to associate head coach on Nov. 1, 2019.

The former post player oversaw one of the Yellow Jackets' great successes in 2016-17 in the development of 6-10 center Ben Lammers, who became a second-team All-ACC performer and the conference's Defensive Player of the Year. He also helped develop another former reserve forward, Abdoulaye Gueye, into a significant contributor for the Yellow Jackets in his final two seasons, and helped transfer James Banks III develop into one of the ACC's top defensive players in 2018-19, making the ACC's All-Defensive team.

Reveno's penchant for analytics has led to partnering the Jackets with advance technology systems to help the team's performance, such as the Noah shot-tracking system which was installed in both the Zelnak Practice Facility and the main floor at McCamish Pavilion. In addition to recruiting and on-court coaching, Reveno also handles budget management and game scheduling for the program.

Reveno and his wife, Amanda, have two children: Katie (16) and Andrew (13).

JULIAN SWARTZ Assistant Coach • 4th year at Tech

A 16-year coaching veteran, including 10 the NCAA Division I level, Julian Swartz was named an assistant coach on Josh Pastner's staff in August of 2018.

Swartz, 39, is responsible for on-court development of Tech players and focuses his efforts on the Yellow Jackets' defensive schemes as well as handle recruiting responsibilities. He helped guide Tech's defense to a national ranking of No. 37 in efficiency in 2018-19, according to KenPom.com, and the Yellow Jackets also ranked among the top 15 in effective field goal percentage and three-point defense.

One of two members of head coach Pastner's staff at Memphis to follow him to Georgia Tech, Swartz came to The Flats in May, 2016, after four years with Pastner at Memphis, where he served stints as assistant director of operations, director of player development and interim assistant coach. He served his first two years at Tech as director of recruiting and compliance, which included serving as the staff liaison with compliance, coordinating on-campus recruiting operations and summer camps.

ANTHONY WILKINS Assistant Coach • 2nd year at Tech

Anthony Wilkins, an Atlanta native who spent the past five seasons on the coaching staff at Tulane University, joined Georgia Tech's basketball staff in June of 2018.

Wilkins, 39, served as an assistant coach for four seasons at Tulane under two head coaches -- Ed Conroy and Mike Dunleavy - after serving as director of basketball operations during his first year with the Green Wave. At Tulane, Wilkins handled game strategy and scout prep responsibilities along with player development and recruiting duties. He also had six years of professional playing experience prior to entering the coaching world.

Focusing his on-court efforts with Tech's offense, the Yellow Jackets made significant strides toward the end of his first season on The Flats, and he is credited with the development of sophomore forward Moses Wright, who averaged more than 15 points and shot 62 percent from the floor over his last five games.

Born in Atlanta. Wilkins lived in the city for much of his childhood and attended Therrell High School for two years before finishing his high school studies at Glenville High School in Cleveland, Ohio.

@GTMBB • @GT.JOSHPASTNER

BIO UPDATES (see game-by-game stats and career highs in stat pack)

10 • Jose Alvarado • G • 6-0 • 179 • Jr.

- Tough, determined, high-motor point guard who was an ironman running the Jackets' offense
- Returned from a season-ending injury as a freshman to lead the team in scoring, assists and steals as a sophomore
- Opened his junior season by scoring 10 points with seven assists and three turnovers at NC State ... Missed all or part of last five games with ankle injury (played 17:53 at Georgia)
- Has 35 assists against 11 turnovers in his last 10 games (including last six games of 2018-19)
- Has 37 career double-figure scoring games (16 as a freshman, 20 as a sophomore) ... Has topped 20 points 10 times
- Has started all but one game he has been available to play in his career (missed eight games as a freshman due to injury, sat out five games this season with an ankle injury)
- Led Tech in scoring (12.5 ppg), assists (3.4 pg) and steals (1.8 pg) in 2018-19 ... Averaged team-high 12.5 ppg, 3.9 rpg, 3.6 apg, 1.8 steals in ACC games
- Last six regular-season games of 2018-19, averaged 18.3 points, leading the Jackets in five of those games 17 points vs. Florida State, a career-high 29 vs. Pittsburgh, 20 at Miami, 12 at Virginia, 21 vs. Boston College, and 11 at NC State
- Converted 37-of-75 field goals (49.3 pct.), 12-of-30 from three-point range (40 pct.), 24-of-32 from the free throw line (75 pct.), adding 29 rebounds, 24 assists and 12 steals ... In previous six games: 24 points, 10-of-59 FG, 3-for-26 from 3-point range, attempted just two free throws
- Averaged 36.2 minutes in ACC games (6th in the conference), played full 40 minutes against Notre Dame (2nd meeting), Pitt, Miami and NC State ... Had five complete games on the season, 13 in his career

1 • James Banks III • C • 6-10 • 250 • Sr.

- One of the nation's top rim protectors on one of the nation's best defensive teams, made the ACC's All-Defensive team in 2019
- Three double-doubles this season, scoring 20 points with 13 rebounds and five blocked shots at NC State, 20 points and 14 boards vs. Arkansas, 12 points with 10 boards and eight blocks vs. Bethune-Cookman
- Leads ACC and No. 3 in the nation in blocked shots (28 in seven games, 4.0 per game) ... Also ranks No. 5 in ACC in rebound average (8.4 rpg)
- Tech's No. 3 scorer currently at 11.3 ppg, finished last season in that position
- Has been good at the free throw line, 71.1 percent in 38 attempts, roughly the same as his rate
 in ACC games last season ... Knocked down a pair of FT with two seconds remaining on OT for
 winning points at NC State
- Imposing physical presence in the middle ... Has a wingspan of 7 feet, 5.35 inches and a standing reach of 9 feet, 3.5 inches
- Transferred from Texas prior to the 2018-19 season and was granted immediate eligibility by the NCAA on Nov. 13, enabling him to join the Jackets on the court for their game at Tennessee ... Moved into the starting lineup in game 6 against St. John's (started 25 games)
- Ranked 11th nationally in blocked shots (2.52 per game) last season, led the ACC in all games and in conference games only (2.56) ... 31 blocks in his last 10 games, more than a third of his season total ... Finished with 78 total blocks
- Enabled Tech to rank No. 15 nationally in effective field goal percentage defense and No. 13 in three-point defense, No. 42 in overall defensive efficiency (ranked as high as No. 11)
- Received the most extensive playing time of his career (30.3 minutes per game, 32.8 mpg vs. ACC)
- Finished 2018-19 regular season strong, averaging 15.0 ppg and 9.0 rebounds in Tech's final four games
- Posted seven double-doubles, two of them in ACC games

3 • Evan Cole • F • 6-10 • 226 • Jr.

- Versatile frontcourt player who made the starting lineup to begin last season, but injuries and illness relegated him to a reserve role ... Worked all summer and preseason to be the Jackets' No. 2 post player behind James Banks
- Averaged 15.9 minutes over seven games, and started last two games against Bethune-Cookman and Nebraska (8 pts, 6 reb) ... Nine points and nine boards vs. Elon, eight points and nine boards vs. Arkansas
- Success comes from hard cutting offensively and crashing the glass at both ends of the floor
- Solid play off the bench after return from ankle injury last season personal bests of 11 points against Kennesaw State, then 16 against USC Upstate, nine points against Wake Forest, eight at Syracuse, seven at Duke and FSU
- Started last season's first two games (14.5 mpg) until a run-in with the flu sidelined him for three more games ... 25-of-47 from the floor, 5.3 ppg, 3.0 rpg in 12 games in between ... Did not play in the season's final three games
- Played in 24 games as a freshman, averaging 13.8 minutes in them ... Started the last seven games ... First and only career double-double (10/10) vs. Wake Forest in final regular-season game
- Originally signed a letter-of-intent to attend UNC-Wilmington, but received a release when the Seahawks' coach, Kevin Keatts, left to become the head coach at NC State

0 • Michael Devoe • G • 6-5 • 193 • So.

- Left-handed combo guard with a high IQ who is off to a fast start scoring and shooting the ball
- Leads the ACC and ranks 15th in the nation in scoring (21.4) ... Leads ACC and is No. 5 in the nation in three-point percentage (.529, 18-of-34) ... Sixth in the ACC in overall field goal percentage (.505)
- Leads the ACC in minutes played (37.4 mpg) and ranks No. 34 nationally in percentage of available minutes played (KenPom) ... Ranked 11th in ACC in average minutes in conference games (35.4) as a freshman
- Scored 20 or more points five times this season ... Has matched or beaten his career scoring high three times this season 22 at NC State, 22 vs. Elon, 34 at Georgia (with career-high nine rebounds)
- Added 27 against Bethune-Cookman, including the game-winning points on a layup and free throw with seven seconds left, and followed that with 26 vs, Nebraska
- As a freshman, entered the starting lineup Dec. 19 at Arkansas and started Tech's last 23 games, consistently progressing after missing six weeks of pre-season practice with a right big toe injury
- Was Tech's third-leading scorer overall (9.7) and in ACC games (10.4 ppg) last season ... Hit 43.8 percent of his three-point tries on conference play, best on the team and better than all but two of the qualifying ACC players in conference rankings (2.0 made per game minimum)
- Connected on 32-for-68 three-point shots over Tech's last 15 games (47.1 pct.), just 12-of-40 (30 pct.) in his first 17 games
- Scored in double digits 20 times in his career, including 15 as a freshman, and has five 20+ games

14 • David Didenko • F • 6-9 • 232 • So.

- Last name pronounced "duh-DEN-ko"
- Native of Russia who attended Boca Raton Community School in Florida and spent the 2018-19 season at Palm Beach State College, a junior college in Boca Raton
- Excellent student and a full academic qualifier out of high school who signed a letter-of-intent to attend Tech in November, 2018 and enrolled for the summer, 2019 term
- Eligible immediately and has three seasons with the Yellow Jackets ... Excellent physical size with high basketball IQ and skills
- Born in Yakutsk, Russia, came to Brooklyn, N.Y., in August, 2010, at the age of 11, on vacation, and has remained in the United States
- Prior to his enrollment at Boca Raton Community High School, attended Northeast High School as a junior, and Montverde Academy for his ninth- and 10th grade years
- Played in 27 games, starting four, for Palm Beach State, where he averaged 3.8 points and 3.4 rebounds ... Team went 21-9
- Hit 32.7 percent of his shots from the floor, 21.7 from three-point range and 60.5 percent from the foul line
- Hit double figures three times, scoring 12 points each against Cape Fear CC, Polk State College and Florida National Univ. JV



BIO UPDATES (see game-by-game stats and career highs in stat pack)

12 • Khalid Moore • F • 6-7 • 203 • So.

- First name pronounced "kuh-LEED"
- Athletic and long (7-foot, 0.5-inch wingspan) forward with good scoring ability and basketball IQ
- Leads Tech in steals (1.71 spg, No. 9 ACC) and is No. 2 in assists
- Does a lot of things that don't show up in the box score, good passer, moves well without the ball, keeps Tech offense moving, and his length and activity is an asset on defense
- Excellent sophomore debut with 11 points, four rebounds, three assists and six steals in Tech's victory at NC State ... Collected a critical offensive rebound and dish to James Banks for field goal attempt on which he was fouled for the winning points
- Had eight points, nine boards, five assists and three steals vs. Elon
- Played in all but one game as a freshman (DNP-CD vs. Prairie View A&M), starting 10 times, including the regular-season finale at NC State and the ACC Tournament game vs. Notre Dame
- Finished the season with eight points at NC State and 11 against Notre Dame, hitting 7-of-14 shots from the floor with three assists and no turnovers in 68 minutes
- Career-high 14 points (6-6 FG, 2-2 on 3s) vs. Florida A&M, 10 at Arkansas
- Top ACC regular-season games were eight points vs. North Carolina (2-2 FG, 4-4 FT) and at NC State (3-5 FG, 2-6 FT)
- Gives Tech two New York natives on the roster ... Came from the same high school (Archbishop Molloy) as Yellow Jackets' legendary point guard Kenny Anderson, and played on the same AAU team as teammate Jose Alvarado

11 • Bubba Parham • G • 5-10 • 160 • Jr.

- Last name pronounced "PAR-um"
- Atlanta-area product who transferred to Georgia Tech following two standout seasons at VMI, where he made the All-Southern Conference team as a sophomore and was named SoCon Freshman of the Year
- Prolific three-point shooter who can score in a variety of ways despite his small stature
- Was granted immediate eligibility by the NCAA on Sept. 11, and has two seasons of eligibility remaining
- Has averaged 8.6 points in Tech's last five games (11 pts vs. Syracuse, 10 each vs. Georgia, Arkansas), hitting 15-of-43 shots from the floor, 7-of-24 from three-point range and 6-of-6 from the free throw line
- Hit his first three as a Jacket and scored five points with six boards against Elon
- Ranked No. 18 among 2019-20 transfer class by Stadium's Jeff Goodman, who quoted a scout as saying, "He's a badass. Cat-quick combo guard who can score 40. Elite in ball screens, deep range and can really pass."
- Topped the SoCon in scoring with 21.4 points per game, and became the 41st player in VMI history to reach the 1,000-point mark with a career-high 38 points Feb. 23 at Western Carolina
- Ranked third in the SoCon with 3.63 three-point field goals per game, hitting 39.7 percent of his attempts, and had 10 games with five or more three-pointers made during the season
- Led the team in assists with 105 (3.5 per game), which ranked sixth in the SoCon
- Became the first VMI freshman to earn conference Freshman of the Year honors since 2010-11 (Big South Conference) and the first VMI SoCon FOTY since 2001-02 ... Topped the team in scoring with a 14.6 points per game average, sixth in the SoCon

2 • Shembari Phillips • G • 6-4 • 210 • r-Sr.

- First name pronounced "shem-BARR-ee"
- Combo guard with experience and excellent athletic ability
- Played in five games, with a season high of 13 minutes against Elon
- Sat out the 2017-18 season after transferring from Tennessee, and is in his final year of eligility with Tech
- Made the starting lineup to start last season, started six games, averaging 19.7 minutes, 4.7 points and 1.3 assists per game
- Scored 10 points against Lamar with four assists in the season opener, which turned out to be his season high
- Played in only 11 of Tech's last 18 games, but played 10 minutes at Clemson and 22 against Louisville in the absences of Brandon Alston and Jose Alvarado
- Played in nine ACC games (DNP last two regular season games)
- Hit 32.6 percent from the floor and 4-of-22 from three-point range
- Part-time starter at Tennessee (24 starts, 64 games) over two years with the Volunteers who shot 37.1 percent from three-point range and 77 percent from the free throw line ... Proved himself to be a capable scorer and established a reputation as a good defender

23 • Asanti Price • G • 6-5 • 177 • Fr.

- First name pronounced "uh-SONN-tee"
- High-level shooter and late-bloomer who signed with Georgia Tech in the spring of 2019
- Rated a three-star prospect and was ranked No. 74 among shooting guards nationally in the 247Sports composite rankings
- Went 1-for-4 in 19 minutes in his collegiate debut at NC State, but his lone field goal (a three-pointer) on Tech's first possession of overtime gave the Jackets their first lead of the game
- Scored season-high six points against Nebraska, grabbed season-high 10 rebounds against Elon
- Has tremendous athleticism and vertical leap, long range on his outside shot and excellent defensive capability, according to his high school coach
- Class 3A all-state selection for coach Zach Norris at W.J. Keenan High School, where he helped lead the Raiders to a 30-1 record and a state championship as a senior
- Led Keenan with 17.9 points per game and was considered one of the top shooters in the area during the 2018-19 season
- Had more than 20 points in the Raiders' final two playoff games including 22 in the state championship game victory over Ridgeland-Hardeeville, a game in which he went 8-of-12 in the second half. Also selected to play in the Carolinas Classic

35 • Kristian Sjolund • F • 6-8 • 213 • So.

- Last name pronounced "SHO-lund"
- Successful and versatile high school performer with international experience ... Gained about 20 pounds since the beginning of his freshman year
- Has the ability to stretch the floor with his jump shot, has impressive shot mechanics, a smooth shooting motion and deep range on his shot ... Runs the floor well, has good athleticism, hands and footwork
- Has a 6-foot, 10.25-inch wingspan, and gained 10 pounds and two inches on his vertical jump since pre-season while doing extra work with strength coach Dan Taylor on practice days
- Has not played yet this season, redshirt is a possibility
- Played in 21 games as a freshman, with his most extensive court time coming a six-game stretch before Boston College (48 points in 127 minutes) ... Did not play vs. BC, played two minutes at NC State, and scored six points in seven minutes in the ACC Tournament against Notre Dame
- Two double-figure games in that stretch, 11 points each against Virginia Tech and Florida State
- In his 13 games prior to that, scored nine total points in 62 total minutes
- Played with Norway in the 2015 FIBA U16 European Championships, averaging 18.7 points and 5.9 rebounds a game; then in 2017, he played in the U18 Nordic Championship and scored 7.2 points a game

4 • Jordan Usher • G/F • 6-7 • 220 • Jr.

- Atlanta-area product who transferred to Georgia Tech from the University of Southern California prior to the start of spring semester 2019
- Becomes eligible following Tech's fall 2018 semester (Dec. 18 vs. Ball State) and is eligible through the 2020-21 season
- Strong wing with size and the ability to get to the rim and create scoring opportunities ... His athleticism and strength make him a force both offensively and defensively
- Plays with a high motor and is high-caliber academically
- Prior to leaving the USC team, started twice and saw action in 12 games overall last season ... Averaged a career-high 24.5 minutes per game, with 8.6 points per game and 3.7 rebounds per game ... Hit 45.2 percent of his shots from the floor, and was 8-of-28 from three-point range
- As a freshman, averaged 4.8 points and 2.0 rebounds and played in all 36 games for the Trojans
 Made his only two starts of the season in the NIT games, scoring 13 points each in the win vs.
 UNC Asheville on March 13 and loss vs. Western Kentucky on March 19
- Was the only Trojan to shoot over 40 percent from the field and three-point range and 75 percent or more from the free throw line ... His 40.9 percent shooting from three-point range tied for third all-time among USC freshmen



BIO UPDATES (see game-by-game stats and career highs in stat pack)

5 • Moses Wright • F • 6-9 • 230 • Jr.

- Fast developing, athletic frontcourt player who had played one year of varsity basketball in high school before signing with Tech in spring of 2017 ... Extremely good athlete who can attack the glass to score and rebound, runs the floor well and is disruptive on defense
- Has added about 25 pounds since last year
- Currently Tech's No. 2 scorer (12.1 ppg) and No. 2 rebounder (8.3 rpg, 7th in ACC) who has connected on 55.6 percent of his shots from the floor (No. 2 in the ACC)
- Last 3 games: 15.9 ppg, 22-of-39 FG, 10.0 rpg ... Posted his first career double-double against Bethune-Cookman (12 points, 12 rebounds, 6-8 FG)
- Scored season high 18 points at Georgia (16 in second half), hitting 8-of-15 FG, with nine rebounds and two blocks
- Scored 12 points (6-9 FG) with nine rebounds and three blocks in Tech's season opener at NC State, despite fouling out in just over 22 minutes
- Finished last season with the best game of his career to date, scoring 25 points in the ACC Tournament against Notre Dame ... Made 12-of-18 shots from the floor, grabbed seven rebounds, had three assists and two blocked shots
- Averaged 15.6 points and 6.2 rebounds in the last five games of 2018-19, four of them away from home, while hitting 36-of-58 shots from the floor (62 pct.) ... Scored a career-high 19 at Miami, 10 against Boston College and 18 in his return home to Raleigh against NC State
- Grew four inches and added 40 pounds after his sophomore year in high school... Has a 6-foot, 11.25-inch wingspan
- First North Carolina native to sign with Tech since Anthony Morrow (Charlotte), who played at Tech from 2004-08 and was an eight-year NBA veteran

13 • Coleman Boyd • G • 6-1 • 173 • Fr.

- Non-scholarship guard who enrolled at Tech for the summer term
- All-state point guard from Georgia private school powerhouse Mt. Bethel Christian Academy
- Four-year letterwinner and captain at Mt. Bethel, which won state Georgia Independent Christian Athletic Association (GICAA) championships in 2017 and 2019, and reached the final four in 2016 and 2019 . . . Team went 97-26 in his four years
- Earned all-region and honorable mention all-state honors in 2019 by the Georgia High School Association
- Played at Mt. Bethel for his father, Cal, a longtime successful high school coach in the Atlanta area and a standout basketball player at Wake Forest following a legendary high school career at Campbell High School in Smyrna

34 • Niko Broadway • G • 6-3 • 195 • Fr.

- Non-scholarship guard who enrolled at Tech for the fall term
- Comes from a Tech family ... Both parents went to Tech, and his brother, Olin, is on the football team
- Two-year starter for coach Aaron Parr who helped St. Pius X win 102 games while he was on the varsity team ... Second-team all-state and first team
- All-region as a senior, when he averaged 10.6 points, 5.4 rebounds and 2.1 assists per game, all second-best on the team
- Led St. Pius X to back-to-back runner-up finishes in the state championship in 2017 and 2018 (both at McCamish Pavilion), and three consecutive region titles in 2017, 2018 and 2019

24 • Jehloni James • F • 6-6 • 180 • Fr.

- Non-scholarship guard who enrolled at Tech for the fall term
- Played four years and lettered three at Lanier High School in Sugar Hill, Ga.
- Served as team captain as a senior, when he averaged 15.2 points and 4.7 rebounds for the Longhorns' state playoff team
- Earned all-region honors twice (2018, 2019) and helped Lanier to regional titles

45 • Shaheed Medlock • G • 6-5 • 196 • Sr.

- Non-(athletic)-scholarship player who enrolled at Tech and joined the basketball program in the summer of 2016 ... Was not on the team in 2017-18, but returned for the 2018-19 season
- Played in six games for the Yellow Jackets over the past two years
- Enrolled at Tech on a Bill Gates Millennium Scholarship
- Earned a reputation as an outstanding defensive player in high school

55 • Malachi Rice • G • 6-0 • 186 • Jr.

- Left-handed point guard who played four years, lettering in three, on the varsity team at Brebeuf Jesuit Preparatory School ... Led Brebeuf to Circle City Conference championships twice
- Played in six games for the Yellow Jackets over the past two years
- Older brother Solomon is a distance runner on the track team at Columbia University .. Twin brother Isaiah is a freshman walk-on basketball player at Vanderbilt ... His uncle, Kenneth Rice, played basketball at Alabama from 1988-91



DRESSING ROOM DELIRIUM SEIZES GEORGIA TECH TEAM AFTER 65-59 WIN OVER KENTUCKY, COACH HYDER IS FOURTH FROM RIGHT

GEORGIA TECH'S RAMBLING WRECKERS

BY KENTUCKY STANDARDS the 2,000-seat basket-ball arena at Georgia Tech is a minor affair—the University of Kentucky gym seats 11,500. Before their game in Atlanta last week, blunt-speaking Coach Adolph Rupp of Kentucky accosted Coach John (Whack) Hyder of Georgia Tech and demanded: "What's your aim in basketball here? What do you expect to accomplish with a place like this to play in?"

Coach Hyder thought for a moment and then clearly stated his aims: "First I want my boys to adjust spiritually. Next I want them to go to school and get an educa-

tion. Next I want them to give us their basketball time." Said Rupp: "You can't do that. Boys aren't built that way any more."

That night Tech's boys, who aren't supposed to be built that way, wrecked mighty Kentucky, top college team in the nation, 65–59 for an incredible repeat of the miracle of early January, when lowly Tech beat Kentucky at Lexington to end a 32-game Kentucky winning streak. Capping the surprises was the gracious acceptance of the second defeat by hard loser Rupp, who said: "That shows you what'll happen when a team wants to win bad enough."

TENSE HYDER CLAIMS OFFICIALS MISSED FOUL AGAINST TECH



DESPAIRING RUPP HOLDS HIS HEAD JUST BEFORE GAME ENDS



0/2

Remember Bubba Parham? Former VMI star's returning to Rupp with Georgia Tech.

BY JERRY TIPTON

DECEMBER 11, 2019 11:17 AM

VMI sophomore guard Bubba Parham talks about making 10 of 16 three-point shots and scoring 35 in the Keydets' 92-82 loss to Kentucky in Rupp Arena on Sunday, Nov. 18, 2018. VMI made 19 three-pointers, a record by a UK opponent in Rupp. BY JOHN CLAY

For one Georgia Tech player, Saturday's game at Kentucky returns him to the scene of the sublime.

UK fans surely remember <u>Bubba Parham</u>'s last visit to Rupp Arena. <u>His 35 points – the fourth-most points scored by an opposing player in John Calipari's 11 seasons as Kentucky coach – included a dazzling 10-for-16 shooting display from three-point range. UK won that game on Nov. 18 of last season, but Parham's rainbow shots made a lasting impression.</u>

"He was looking like (Steph) Curry out there tonight," UK guard Immanuel Quickley said after the game.

Parham, a 5-foot-11 guard from the Atlanta area, transferred to Georgia Tech after last season. Because of a serious medical situation involving his parents, the NCAA waived its rule about transfers sitting out a year. So, Parham is playing this season.

Now, as then, Parham spoke of how playing in Rupp Arena against Kentucky can inspire a player.

"It was a special night for me," he said on Tuesday. "It was one of the best games I've had in a long time. Not even just because of the points, because I had scored more points."

Parham, whose first name is Donald, led the Southern Conference in scoring last season with an average of 21.4 points. His nine games scoring 30 or more points were the most by a Southern Conference player since – here's that name again – Steph Curry's 15 such games for Davidson in the 2008-09 season. Incidentally, Parham said Curry is his favorite NBA player.

Parham defined his "special night" as "just being in that arena and that environment. Having a good game. It's definitely one that I'll never forget."

Georgia Tech Coach Josh Pastner did not watch Kentucky's fun-filled 92-82 victory over VMI. He said he was aware that Parham made a lot of three-point shots.

"And I hope the basketball gods allow him to hit 10 more threes on Saturday," Pastner said. "Because we sure darn need it. I can tell you that. If there's any game we'd need him to hit 10 threes, it'd be the game on Saturday. So, I hope he has 10 left in him for Saturday's game."

ROLE CHANGED

Georgia Tech brings a 4-3 record into Saturday's game. Last Saturday, the Yellow Jackets lost 97-63 at home to a Syracuse team that improved its record to 5-4.

A high ankle sprain sidelining point guard Jose Alvarado has impacted Georgia Tech's team and changed Parham's role.

"He's critical," Pastner said of Alvarado, who had played only two games and will not be available on Saturday. "Take off your starting quarterback from your football team. And then tell me how it goes. We struggle without him."

Alvarado's absence has shifted point guard duties onto Parham. Through seven games, he's made eight of 30 three-point shots (26.7-percent accuracy) and 17 of 51 shots overall (33.3 percent). He's averaging 7.0 points.

"It hurts," Parham said of Alvarado's absence. "He's a very important aspect of the team. He's a leader. He gets everything going." Parham sees a positive in his emergency shift to point guard.

"At the next level, I'm not going to be able to play the 'two," he said. "So, I'm learning the point guard role. How to get my teammates better, set my teammates up to be successful and be successful myself at the same time."

'DO IT AGAIN'

Of course, in his previous game in Rupp Arena, Parham put an exclamation point on successful. His 10 three-pointers against Kentucky were one short of a Rupp Arena record for a player. Corey Allmond of Sam Houston State made 11 on Nov. 19, 2009, in what was Calipari's third game as UK coach.

The only players to score more points against UK than Parham's 35 in Calipari's time as coach have been Elston Turner of Texas A&M (40 points on Jan. 12, 2013), Allmond (37 points) and J.J. Frazier of Georgia (36 points on Feb. 18, 2017 in Athens).

After transferring to Georgia Tech, Parham learned while scanning Twitter that he would playing against UK in Rupp Arena again.

"I got a lot of messages and mentions on Twitter about it," he said.

The messages?

"Do it again," he said. "Stuff like that."

2019-20 SEASON STATISTICS AND RESULTS

Game Records				
Record	Overall	Home	Away	Neutral
ALL GAMES	4-3	3-2	1-1	0-0
CONFERENCE	1-1	0-1	1-0	0-0
NON-CONFERENCE	3-2	3-1	0-1	0-0

Score by Periods				
Team	1st	2nd	ОТ	тот
Georgia Tech	211	269	9	489
Opponents	235	240	9	484

Team Box Score

	III BOX SCOLE	1			T-4-	. 1	2 0-:		E Thu			Dala	al -									
No.	Player				Tota		3-Poi		F-Thre				ounds									
	,	GP-GS	MIN	AVG	FG-FGA	FG%	3FG-FGA	3FG%	FT-FTA	FT%	OFF	DEF	TOT	AVG	PF	DQ	Α	то	BLK	STL	PTS	AVG
0	DEVOE, Michael	7-7	261:36	37.4	53-105	.505	18-34	.529	26-39	.667	4	24	28	4.0	16	1	26	22	1	11	150	21.4
5	WRIGHT, Moses	7-7	188:14	26.9	40-72	.556	1-7	.143	4-14	.286	10	48	58	8.3	25	1	7	21	10	2	85	12.1
1	BANKS III, James	7-5	219:23	31.3	26-53	.491	0-0	.000	27-38	.711	21	38	59	8.4	26	1	12	21	28	4	79	11.3
11	PARHAM, Bubba	7-5	217:46	31.1	17-51	.333	8-30	.267	7-8	.875	5	16	21	3.0	20	0	15	13	0	8	49	7.0
12	MOORE, Khalid	7-7	230:17	32.9	13-38	.342	4-12	.333	15-31	.484	6	25	31	4.4	23	2	21	19	3	12	45	6.4
10	ALVARADO, Jose	2-2	50:28	25.2	5-17	.294	2-11	.182	0-0	.000	0	5	5	2.5	7	0	9	3	0	0	12	6.0
3	COLE, Evan	7-2	111:38	15.9	17-36	.472	1-6	.167	4-8	.500	10	24	34	4.9	8	0	3	8	2	4	39	5.6
23	PRICE, Asanti	7-0	132:15	18.9	10-33	.303	3-22	.136	2-7	.286	4	18	22	3.1	6	0	6	10	4	7	25	3.6
24	JAMES, Jehloni	1-0	00:40	0.7	1-1	1.000	0-0	.000	0-0	.000	0	0	0	0.0	0	0	0	0	0	0	2	2.0
2	PHILLIPS, Shembari	5-0	26:25	5.3	1-6	.167	1-6	.167	0-0	.000	0	0	0	0.0	1	0	3	1	2	1	3	0.6
14	DIDENKO, David	2-0	05:11	2.6	0-3	.000	0-3	.000	0-0	.000	1	0	1	0.5	0	0	0	0	0	0	0	0.0
55	RICE, Malachi	1-0	01:04	1.1	0-0	.000	0-0	.000	0-0	.000	0	0	0	0.0	0	0	0	0	0	1	0	0.0
13	BOYD, Coleman	1-0	01:04	1.1	0-0	.000	0-0	.000	0-0	.000	0	1	1	1.0	0	0	1	0	0	0	0	0.0
34	BROADWAY, Niko	1-0	01:04	1.1	0-0	.000	0-0	.000	0-0	.000	0	0	0	0.0	0	0	0	0	0	0	0	0.0
45	MEDLOCK, Shaheed	1-0	01:04	1.1	0-0	.000	0-0	.000	0-0	.000	0	0	0	0.0	0	0	0	0	0	0	0	0.0
Tea	im										8	17	25					4				
Tot	al	7	1448		183-415	.441	38-131	.290	85-145	.586	69	216	285	40.7	132	5	103	122	50	50	489	69.9
Op	ponents	7	1450		168-459	.366	47-155	.303	101-139	.727	88	195	283	40.4	142	-	92	101	21	59	484	69.1

Team Statistics

	GATECH	OPP
Scoring	489	484
Points per game	69.9	69.1
Scoring margin	+0.7	-
Field goals-att	183-415	168-459
Field goal pct	.441	.366
3 point fg-att	38-131	47-155
3-point FG pct	.290	.303
3-pt FG made per game	5.4	6.7
Free throws-att	85-145	101-139
Free throw pct	.586	.727
F-Throws made per game	12.1	14.4
Rebounds	285	283
Rebounds per game	40.7	40.4
Rebounding margin	+0.3	-
Assists	103	92
Assists per game	14.7	13.1
Turnovers	122	101
Turnovers per game	17.4	14.4
Turnover margin	-3.0	-
Assist/turnover ratio	0.8	0.9
Steals	50	59
Steals per game	7.1	8.4
Blocks	50	21
Blocks per game	7.1	3.0
Winning streak	0	-
Home win streak	0	-
Attendance	26599	27338
Home games-Avg/Game	5-5320	2-13669
Neutral site-Avg/Game		0-0

Team Results

Date	Opponent		Score	Att.
11/05/2019	at NC State	W	82-81	17133
11/11/2019	Elon	W	64-41	4624
11/20/2019	at Georgia	L	78-82	10205
11/25/2019	Arkansas	L	61-62	6547
12/01/2019	Bethune-Cookman	W	68-65	4552
12/04/2019	Nebraska	W	73-56	5133
12/07/2019	Syracuse	L	63-97	5743

2019-20 OVERALL/ACC STATISTICS

S	u	m	m	а	ry

				Overa	II Sta	tistics	;						C	onfere	ence S	tatist	ics			
Player	GP-GS	MIN/G	FG%	3FG%	FT%	R/G	A/G	STL	BLK	PTS/G	GP-GS	MIN/G	FG%	3FG%	FT%	R/G	A/G	STL	BLK	PTS/G
DEVOE, Michael	7-7	37.4	.505	.529	.667	4.0	3.7	11	1	21.4	2-2	39.8	.375	.444	.700	1.5	4.5	3	0	14.5
WRIGHT, Moses	7-7	26.9	.556	.143	.286	8.3	1.0	2	10	12.1	2-2	25.0	.538	.000	.167	9.0	1.0	2	4	14.5
BANKS III, James	7-5	31.3	.491	.000	.711	8.4	1.7	4	28	11.3	2-2	32.6	.550	.000	.857	8.0	1.5	1	5	14.0
PARHAM, Bubba	7-5	31.1	.333	.267	.875	3.0	2.1	8	0	7.0	2-1	28.6	.308	.273	.500	1.0	3.0	3	0	6.0
MOORE, Khalid	7-7	32.9	.342	.333	.484	4.4	3.0	12	3	6.4	2-2	31.4	.417	.500	.583	3.0	4.5	7	1	9.5
ALVARADO, Jose	2-2	25.2	.294	.182	.000	2.5	4.5	0	0	6.0	1-1	34.3	.400	.286	.000	2.0	7.0	0	0	10.0
COLE, Evan	7-2	15.9	.472	.167	.500	4.9	0.4	4	2	5.6	2-0	10.2	.375	.000	.000	3.0	0.0	1	0	3.0
PRICE, Asanti	7-0	18.9	.303	.136	.286	3.1	0.9	7	4	3.6	2-0	22.5	.333	.250	.500	2.0	1.0	0	0	4.5
JAMES, Jehloni	1-0	0.7	1.000	.000	.000	0.0	0.0	0	0	2.0	0-0	0.0	.000	.000	.000	0.0	0.0	0	0	0.0
PHILLIPS, Shembari	5-0	5.3	.167	.167	.000	0.0	0.6	1	2	0.6	1-0	10.8	.500	.500	.000	0.0	1.0	1	1	3.0
DIDENKO, David	2-0	2.6	.000	.000	.000	0.5	0.0	0	0	0.0	0-0	0.0	.000	.000	.000	0.0	0.0	0	0	0.0
RICE, Malachi	1-0	1.1	.000	.000	.000	0.0	0.0	1	0	0.0	0-0	0.0	.000	.000	.000	0.0	0.0	0	0	0.0
BOYD, Coleman	1-0	1.1	.000	.000	.000	1.0	1.0	0	0	0.0	0-0	0.0	.000	.000	.000	0.0	0.0	0	0	0.0
BROADWAY, Niko	1-0	1.1	.000	.000	.000	0.0	0.0	0	0	0.0	0-0	0.0	.000	.000	.000	0.0	0.0	0	0	0.0
MEDLOCK, Shaheed	1-0	1.1	.000	.000	.000	0.0	0.0	0	0	0.0	0-0	0.0	.000	.000	.000	0.0	0.0	0	0	0.0
Totals	7		.441	.290	.586	40.7	14.7	50	50	69.9	2		.435	.326	.575	34.5	19.5	18	11	72.5
Opponent	7		.366	.303	.727	40.4	13.1	59	21	69.1	2		.438	.429	.849	40.5	18.0	19	12	89.0

Scoring

•			Overa	all Stat	tistics						Confere	nce St	tatistics	,		
Player	FG-FGA	FG%	3FG-3FGA	3FG%	FT-FTA	FT%	PTS	PTS/G	FG-FGA	FG%	3FG-3FGA	3FG%	FT-FTA	FT%	PTS	PTS/G
DEVOE, Michael	53-105	.505	18-34	.529	26-39	.667	150	21.4	9-24	.375	4-9	.444	7-10	.700	29	14.5
WRIGHT, Moses	40-72	.556	1-7	.143	4-14	.286	85	12.1	14-26	.538	0-2	.000	1-6	.167	29	14.5
BANKS III, James	26-53	.491	0-0	.000	27-38	.711	79	11.3	11-20	.550	0-0	.000	6-7	.857	28	14.0
PARHAM, Bubba	17-51	.333	8-30	.267	7-8	.875	49	7.0	4-13	.308	3-11	.273	1-2	.500	12	6.0
MOORE, Khalid	13-38	.342	4-12	.333	15-31	.484	45	6.4	5-12	.417	2-4	.500	7-12	.583	19	9.5
ALVARADO, Jose	5-17	.294	2-11	.182	0-0	.000	12	6.0	4-10	.400	2-7	.286	0-0	.000	10	10.0
COLE, Evan	17-36	.472	1-6	.167	4-8	.500	39	5.6	3-8	.375	0-0	.000	0-1	.000	6	3.0
PRICE, Asanti	10-33	.303	3-22	.136	2-7	.286	25	3.6	3-9	.333	2-8	.250	1-2	.500	9	4.5
JAMES, Jehloni	1-1	1.000	0-0	.000	0-0	.000	2	2.0	0-0	.000	0-0	.000	0-0	.000	0	0.0
PHILLIPS, Shembari	1-6	.167	1-6	.167	0-0	.000	3	0.6	1-2	.500	1-2	.500	0-0	.000	3	3.0
DIDENKO, David	0-3	.000	0-3	.000	0-0	.000	0	0.0	0-0	.000	0-0	.000	0-0	.000	0	0.0
RICE, Malachi	0-0	.000	0-0	.000	0-0	.000	0	0.0	0-0	.000	0-0	.000	0-0	.000	0	0.0
BOYD, Coleman	0-0	.000	0-0	.000	0-0	.000	0	0.0	0-0	.000	0-0	.000	0-0	.000	0	0.0
BROADWAY, Niko	0-0	.000	0-0	.000	0-0	.000	0	0.0	0-0	.000	0-0	.000	0-0	.000	0	0.0
MEDLOCK, Shaheed	0-0	.000	0-0	.000	0-0	.000	0	0.0	0-0	.000	0-0	.000	0-0	.000	0	0.0
Totals	183-415	.441	38-131	.290	85-145	.586	489	69.9	54-124	.435	14-43	.326	23-40	.575	145	72.5
Opponent	168-459	.366	47-155	.303	101-139	.727	484	69.1	56-128	.438	21-49	.429	45-53	.849	178	89.0





2019-20 BOX SCORES

NC	744					C	1	1/06/1	Tec 9 PNC 20 Me	Arer	a, Ra	aleigh	ate								uration: 2:2 ance: 17,13
Geor	gia Tech - 82		Re	cord: 1-	0 (1-0)			2015	20 110		aanos					c	Officia	ls: Jam	ie Luckie, Bris	n Dorsey, B	ent Hampt
				FG	3P	FT	Re	bou	nds	Fo	uis					Blo	cks		Shoo	ting By P	eriod
NO.	Name		Min	M-A	M-A	M-A	OR	DR	тот	PF	FD	TP	AS	то	ST	BS	ВА	+/-	1st FG%		44.8%
5	Moses Wright	F	22:24	6-9	0-2	0-1	1	8	9	5	1	12	1	4	0	3	0	3	3PT ⁹	6 2-9	22.2%
12	Khalid Moore	F	39:21	3-8	0-1	5-7	2	2	4	4	5	11	3	3	6	1	3	8	FT%	7-11	63.6%
1	James Banks III	С	40:14	8-14	0-0	4-4	2	11	13	4	4	20	3	1	1	5	1	8	2 nd FG%	15-25	60.0%
0	Michael Devoe	G	41:54	7-12	3-4	5-6	1	2	3	2	6	22	3	2	1	0	2	-2	3PT9	6 3-8	37.5%
10	Jose Alvarado	G	34:12	4-10	2-7	0-0	0	2	2	4	0	10	7	3	0	0	0	2	FT%	7-9	77.8%
3	Evan Cole		04:33	1-2	0-0	0-0	0	0	0	0	1	2	0	1	0	0	0	-10	:OTFG%	2-7	28.6%
11	Bubba Parham		22:57	0-2	0-2	1-2	0	1	1	2	1	1	3	0	2	0	0	0	3PT9	6 1-3	33.3%
23	Asanti Price		19:25	1-4	1-4	1-2	0	2	2	1	1	4	0	1	0	0	0	-4	FT%	2-2	100%
Tear	n						1	4	5			0		3					GM FG%	30-61	49.2%
Tota	ıls			30-61	6-20	16-22	7	32	39	22	19	82	20	18	10	9	6	1	3PT9	6 6-20	30.0%
							_			_		•	_	echn	ical	Fou	le::N	ONE	FT%	16-22	72.7%
NC S	tate - 81		Re	cord: 0-	1 (0-1)									SCIIII	licai	ı ou	13	ONL		d Ball Reb	ounds: 2, 0

NC St	tate - 81		Re	cord: 0-	1 (0-1)														
NO.	Name		Min	FG M-A	3P M-A	FT M-A			nds TOT		uls FD	ΤP	AS	то	ST	BIG	CKS BA	+/-	Į,
15	Manny Bates	F	32:30	1-7	0-0	0-0	1	4	5	2	1	2	0	3	0	5	2	-10	
31	Pat Andree	F	36:42	3-6	3-5	3-3	2	7	9	3	3	12	1	1	1	0	0	4	
10	Braxton Beverly	G	36:31	4-13	1-4	2-2	1	3	4	3	2	11	3	0	0	0	0	3	2
13	C.J. Bryce	G	44:25	11-17	0-1	2-2	4	7	11	2	3	24	2	7	1	0	2	-1	Г
24	Devon Daniels	G	33:41	4-14	1-1	3-4	1	2	3	5	4	12	6	1	3	0	2	-6	
4	Jericole Hellems		31:40	3-11	2-5	7-7	2	1	3	2	6	15	0	0	0	0	2	4	
21	Danny Dixon		06:38	1-2	0-0	2-3	1	1	2	2	2	4	1	0	0	0	1	6	
3	AJ Taylor		02:53	0-1	0-0	1-2	1	1	2	0	1	1	0	1	0	1	0	-5	
Tear	n						1	1	2			0		0		•		•	c
Tota	ls			27-71	7-16	20-23	14	27	41	19	22	81	13	13	5	6	9	-1	
													Te	echr	ical	Fou	ls::N	ONE	L

	GT	ST	Points from	GT	ST	_				
Biggest lead	3 (1 ^{st OT} 4:42)	15 (1 St 4:01)		47		Per				coring
	- (- (Turriovers	17	15		1st	2nd	OT1	TOT
Best Scoring Run	6(1 st 2:31)	8(1 st 17:09)	Paint	36	28		0.5		-	
Lead Changes	5		Second Chance	6	10	GT	35	40	/	82
Times Tied	9		Fast Breaks	27	15	ST	42	33	6	81
Time with Lead	03:52	35:39	Bench	7	20	51	42	33	ь	81

NC44							on a													Game Du Attend	ration: 2 ance: 4,
							2/19 M 2019-:					nta									
Elon - 41		Re	cord: 2	2-1										Off	icials	Tony	Hend	erson, T	Tony Chia	zza, Tomn	y Morris
			FG	3P	FT	Re	boun	ıds	Fo	uls	ΤP	AS	то	ST	Blo	cks	+/-		Shooti	ng By Pe	riod
NO. Name		Min	M-A	M-A	M-A		DR 1		PF		IF	АЗ	10	31	BS	BA		1 st	FG%	6-32	18.8
5 Federico Pos			3-8	0-0	2-3	2	1	3	3	2	8	1	1	1	0	1	-9		3PT%	1-14	7.1
25 Hunter Wood			1-8	0-3	0-0	1	5	6	1	2	2	1	3	0	0	2	-10		FT%	0-1	09
33 Simon Wrigh			1-5	0-3	0-0	3	6	9	4	0	2	0	0	0	0	1	-8	2 ^{nc}	FG%	10-42	23.89
Hunter McIn Marcus Shel			1-12 6-19		2-2 0-0	0	3	7	3	2	5 12	2	2	0	0	1	-19 -8		3PT%	2-16	12.59
Marcus Srie Chuck Hann		13:31	0-19	0-0	0-0	1		4	5	3	0	0	1	0	0	0	-5		FT%	6-9	66.79
10 Kris Wooten	dil	23:51	3-10		0-0	0	3	3	2	1	8	0	0	1	0	0	-11	GN	1 FG% 3PT%	16-74 3-30	21.69
14 Zac Ervin		14:06	0-3	0-3	1-3	0	1	1	2	3	1	0	3	1	0	0	-14		FT%	6-10	60.09
21 Andy Pack		19:09	1-7	0-2	1-1	1	2	3	1	1	3	0	0	0	0	1	-25	Ь		Ball Rebo	
15 Christian Sci	ott	01:04	0-0	0-0	0-0	0	1	1	0	0	0	0	1	0	0	0	-2		Deau	Dali Nebi	ulius. J
23 Ben Daughe		01:04	0-0	0-0	0-0	0	o o	0	0	0	0	0	0	0	0	0	-2				
30 John Stubbs	,	01:04	0-1	0-1	0-0	0	0	0	0	0	0	0	0	0	0	0	-2				
Team						5	1	6	_	Ť	0		1	- 1	_	_	_				
Totals			16-74	4 3-30	6-10	15	31	46	22	17	41	4	14	5	0	10	-23				
												T	echn	ical	Fou	ls::N	ONE				
Georgia Tech - 64		Re	cord: 2															_			
			FG	3P	FT		ebou			ouls	TP	AS	то	ST		cks	+/-			ng By Pe	
NO. Name 5 Moses Wright	nt F	Min 24:04	M-A 1-5	M-A 0-1	M-A 0-2	0	DR 6	6	PF 4	FD 2	2	0	1	0	BS 1	BA 0	11	154	FG% 3PT%	7-23 2-9	30.49
12 Khalid Moore			2-4	1-2	3-6	0		9			8	5	2	3		0	21		SP1%	9-15	22.29
1 James Bank			2-4	0-0	7-9	2	4	6	3	7	11	0	3	0	6	0	19	one	FG%	13-30	43.39
Michael Dev			7-11		5-6	0	1	1	1	5	22	3	6	1	0	0	16	2	3PT%	5-15	33.39
11 Bubba Parha		27:46	2-6	1-4	0-0	0	6	6	4	1	5	0	3	1	0	0	8		FT%	8-12	66.79
2 Shembari Ph		12:38	0-3	0-3	0-0	0		0	0	0	0	2	0	0	1	0	-2	GM	IFG%	20-53	37.79
3 Evan Cole		19:36	3-7	1-2	2-2	3	6	9	2	3	9	2	0	0	1	0	8	Gii.	3PT%	7-24	29.29
23 Asanti Price		20:25	2-8	1-6	0-2	1		10	2	1	5	2	1	1	1	0	28		FT%	17-27	63.09
14 David Didenl	(O	03:47	0-2	0-2	0-0	0	0	0	0	0	0	0	0	0	0	0	-4	-	Dead	Ball Rebo	unds: 6.
13 Coleman Bo	yd	01:04	0-0	0-0	0-0	0	1	1	0	0	0	1	0	0	0	0	2				
		01:04	0-0	0-0	0-0	0	0	0	0	0	0	0	0	0	0	0	2				
34 Niko Broadw	ay									0	0	0	0	0	0	0	2				
34 Niko Broadw 45 Shaheed Me		01:04	0-0	0-0	0-0	0	0	0	0	U			0	U							
	dlock	01:04 01:04	0-0	0-0	0-0	0	0	0	0	0	0	0	0	1	0	0	2				
45 Shaheed Me	dlock						0				0					0	2				
45 Shaheed Me 55 Malachi Rice 24 Jehloni Jame Team	dlock	01:04	0-0 1-1	0-0	0-0	0 0	0 0	0 0	0	0	0 2	0	0 0 1	0	0	0	2				
45 Shaheed Me 55 Malachi Rice 24 Jehloni Jame	dlock	01:04	0-0 1-1	0-0	0-0	0 0	0 0	0	0	0	0	0 0	0 0 1	1 0 7	0 0	0	23				
45 Shaheed Me 55 Malachi Rice 24 Jehloni Jame Team	dlock	01:04 00:40	0-0 1-1 20-53	0-0	0-0	0 0	0 0	0 0	0	0	0 2	0 0	0 0 1	1 0 7	0 0	0	2				
45 Shaheed Me 55 Malachi Rice 24 Jehloni Jame Team Totals	dlock	01:04	0-0 1-1 20-53	0-0 0-0 3 7-24	0-0 0-0	0 0 0	0 0 1 43	0 0 1 49	0 0	0 0	0 2 0 64	0 0 15	0 0 1 17 echn	1 0 7	0 0 10 Fou	0 0 ls::N	23				
45 Shaheed Me 55 Malachi Rice 24 Jehloni Jame Team	dlock	01:04 00:40	0-0 1-1 20-53	0-0 0-0 3 7-24	0-0 0-0 17-27	0 0 0	0 0 1 43	0 0	0 0 17	0 0	0 2 0 64	0 0 15	0 0 1 17 echn	1 0 7 ical	0 0 10 Fou	0 0 ls::N	23				
45 Shaheed Me 55 Malachi Rice 24 Jehloni Jame Team Totals	Elon 2 (1 st 14:47)	01:04 00:40	0-0 1-1 20-53 ch 6:00)	0-0 0-0 3 7-24	0-0 0-0 17-27	0 0 0	0 0 1 43	0 0 1 49	0 0	0 0	0 2 0 64	0 0 15 To	0 0 1 17 echn	1 0 7 ical	0 0 10 Foul	0 0 ls::N	23				
45 Shaheed Me 55 Malachi Rice 24 Jehloni Jame Team Totals	Elon 2 (1 st 14:47)	01:04 00:40 GaTe	0-0 1-1 20-53 ch 6:00)	0-0 0-0 3 7-24 Points Turno Paint	0-0 0-0 17-27	0 0 0 7 6	0 0 1 43 Elor	0 0 1 49	0 0 17	0 0	0 2 0 64	0 0 15	0 0 1 17 echn	1 0 7 ical	0 0 10 Fou	0 0 ls::N	23				
45 Shaheed Me 55 Malachi Rice 24 Jehloni Jame Team Totals Biggest lead Best Scoring Rui	Elon 2 (1 st 14:47)	01:04 00:40 GaTed 26 (2 nd 6	0-0 1-1 20-53 ch 6:00)	Point: Turno Paint Secon	0-0 0-0 17-27 s from	0 0 0 7 6	0 0 1 43 Elor 11 16	0 0 1 49	0 0 17 16 20	0 0	0 2 0 64	0 0 15 To	0 0 1 17 echn by Pe	oriod	0 0 10 Foul	0 0 ls::N	23				

							Micie	al Bas	sketbal	III Bo	× Scr	re - F	inal	_	_	_	_	_		Game Tim	ie: 12:01 A
									a Tec												ration: 2:1
11	CAA								tegema											Attenda	ance: 10,20
*	*							2019	-20 Mer	ın's Br	asket'	ball									
																	Offic	cials: B	Bart Lenox, Steve	ın Andersor	a, AJ. Des
Geor	gia Tech - 78		Re	cord: 2-	_	_	-	_	_	-	_	_	_	_	_	-	_	_			
				FG	3P	FT					ouls	TP	AS	то	ST		ocks	+/-		ing By Pe	
_	. Name		Min	M-A	M-A	M-A	OR		TOT	_	FD				-	BS	BA		1 st FG%	10-28	35.7%
5	Moses Wright				0-2	2-3	1	8	9	4	5	18	0	1	0	2	1	-4	3PT%		40.0%
12	Khalid Moore	F ¹	30:36		1-1	0-2	1	2	3	5	3	3	1	3	0	1	0	3	FT%	3-10	30%
1	James Banks III	С	34:57	2-5	0-0	0-4	3	2	5	4	4	4	4	6	0	6	0	-14	2 nd FG%	19-34	55.9%
0	Michael Devoe	G	36:50	12-21	5-7	5-7	1	8	9	1	5	34	2	2	2	0	0	-7	3PT%	4-9	44.4%
10	Jose Alvarado	G	17:53	1-7	0-4	0-0	0	3	3	3	0	2	2	0	0	0	0	-15	FT%	9-13	69.2%
11	Bubba Parham		26:39	3-7	2-4	2-2	1	2	3	4	2	10	2	1	1	0	0	7	GM FG%	29-62	46.8%
23	Asanti Price		16:23	1-3	0-1	1-3	1	1	2	1	2	3	0	2	3	2	0	4	3PT%	8-19	42.1%
3	Evan Cole		09:25	1-2	0-0	2-2	0	1	1	2	2	4	0	0	0	0	0	7	FT%	12-23	52.2%
2	Shembari Phillips		00:24	0-0	0-0	0-0	0	0	0	1	0	0	0	0	0	0	0	-1	Dead	Ball Rebo	unds: 4,
Tear	m						3	3	6			0		0					i		
Tota	als			29-62	8-19	12-23	11	30	41	25	23	78	11	15	6	11	1	-4	ı		
							_		_			_	T	echn	ical	Fou	ls::N	ONE			
Geor	gia - 82		Re	cord: 4-	-0																
				FG	3P	FT	Re	4bor	ınds	Fc	auls					Blc	ocks	\Box	Shooti	ina Bv Pe	eriod

23	Asanti Price		16:23	1-3	0-1	1-3	1	1	2	1	2	3	0	2	3	2	0	4		3PT%	8-19	42.19
3	Evan Cole		09:25	1-2	0-0	2-2	0	1	1	2	2	4	0	0	0	0	0	7		FT%	12-23	52.29
2	Shembari Phillips		00:24	0-0	0-0	0-0	0	0	0	1	0	0	0	0	0	0	0	-1	_	Dead	Ball Rebo	unds: 4
Tear	n						3	3	6			0		0								
Tota	ils			29-62	8-19	12-23	11	30	41	25	23	78	11	15	6	11	1	-4				
													Te	echn	ical	Foul	ls::N	ONE				
Georg	gia - 82		Re	cord: 4-	0																	
				FG	3P	FT	Re	bou	ınds	Fo	uls	ΤP	40	то	от	Blo	cks	+/-		Shooti	ng By Pe	riod
NO.	Name		Min	M-A	M-A	M-A	OR	DR	TOT	PF	FD	Ŀ	ž	10	31	BS	BA	+/-	1 st	FG%	13-32	40.6
20	Rayshaun Hammonds	F	29:05	11-21	2-4	2-3	6	3	9	4	4	26	0	1	2	0	5	4		3PT%	3-7	42.99
25	Amanze Ngumezi	F	17:55	1-5	0-0	1-2	1	2	3	3	1	3	2	0	1	1	2	15		FT%	6-9	66.79
00	Donnell Gresham	G		1-4	0-2	11-13	2	4	6	1	8	13	2	0	1	0	0	-3	2 nd	FG%	14-33	42.49
4	Tyree Crump	G	26:06	4-9	3-7	0-0	0	1	1	1	1	11	1	2	1	0	2	1		3PT%	3-9	33.39
5	Anthony Edwards		31:40	5-15	1-3	7-11	1	7	8	1	7	18	2	3	1	0	1	0		FT%	16-22	72.79
10	Toumani Camara		14:00	1-2	0-0	1-2	1	1	2	3	1	3	0	0	0	0	0	-11	GM	FG%	27-65	41.59
15	Sahvir Wheeler		22:05	2-4	0-0	0-0	0	2	2	3	1	4	4	2	0	0	0	2		зрт%	6-16	37.59
24	Rodney Howard		07:07	0-2	0-0	0-0	0	2	2	3	1	0	0	0	0	0	1	-9		FT%	22-31	71.09
3	Christian Brown		06:33	0-1	0-0	0-0	0	1	1	2	0	0	0	1	0	0	0	6		Dead	Ball Rebo	unds: 3
14	Tye Fagan		07:15	1-1	0-0	0-0	0	1	1	0	0	2	0	1	2	0	0	15				
30	Mike Peake		07:16	1-1	0-0	0-0	2	1	3	2	1	2	0	1	0	0	0	0				
Tear	n						1	4	5			0		2								
Tota	ils			27-65	6-16	22-31	14	29	43	23	25	82	11	13	8	1	11	4				
													Te	echn	ical	Foul	eN	ONE				

							Tec	hnica	Fouls::1
	GT	UGA	Points from	GT	UGA	Period	hu De	ried C	ooring
iggest lead	8 (1 st 9:17)	16 (2 nd 15:50)	Turnovers	17	18	renou	1st	2nd	TOT
est Scoring Run	8(1 st 9:17)	11(1 st 1:35)	Paint	36	30		-		
ead Changes		3	Second Chance	13	11	GT	27	51	78
imes Tied		5	Fast Breaks	13	13	UGA	35	47	82
ime with Lead	10:24	24:39	Bench	17	11	UGA	33	47	02

NC	дд					A	rka 11/26	I Bask I nsas 8/19 Mc 2019-2	at (Geo	orgia	Tec	h		Offic	cials: T	ed Valen	tine, Mic		Game Du	lance: 6,5
rkan	sas - 62		Re	ord: 6-																	
	Name		Min	FG	3P	FT		ebour		Fo		TP .	AS 1	0 5		Block		Ш.,		ng By Pe	
		F		M-A 3-5	M-A 0-0	M-A 2-2	OR ()	DR 2	2	PF 3	FD 2	8			2	BS E	А	150	FG%	12-31	38.7%
1	Adrio Bailey Isaiah Joe	G		4-15	3-11	2-2	0	9	9	3		13			6		8	Ш	3PT% FT%	5-15 4-7	33.3% 57.1%
3	Desi Sills	G		5-9	1-3	0-0	2	2	4	4		11			1		1 5	l I	FI%	9-23	39.19
15	Mason Jones	G		7-13	3-8	7-10	0	7	7	4		24			5	-) 8	2"	3PT%	9-23	14.39
	Jimmy Whitt J			3-12	0-0	0-2	0	4	4	3	1	6			0) -2	Ш	3P1% FT%	7-8	87.59
35	Reggie Chane		11:53	0-1	0-0	0-0	1	1	2	2	1	0		-	1) -7	11.0	TFG%	1-5	20.09
0	Jeantal Cylla	,	07:34	0-2	0-2	0-0	0	1	1	2	0	0			0		-6	11.0	3PT%	1-3	33.3%
5	Jalen Harris		07:19	0-2	0-1	0-0	0	0	0	1	0	0			0		-5	Ш	FT%	0-1	09
Tear	1						0	1	1			0	\neg	0				GA	IFG%	22-59	37.39
ota				22-59	7-25	11-16	3	27	30	22	16	62	14	14	15	4	1 1	11	3PT%	7-25	28.09
Ott				LL 00	, 20		U		00		.0	UL.		_	-	•	NON	:	FT%	11-16	68.89
													100		-ai i	ouis.	IVOIV	_		Rall Rahr	ounds: 2,
																			Dead		
eorg	jia Tech - 61		Re	ord: 2-			_		_	_				_	_		_				
				FG	3P	FT		bour		Fo		TP	AS 1	0 5		Block		1	Shooti	ng By Pe	
10.	Name		Min	FG M-A	3P M-A	M-A	OR	DR	тот	PF	FD		-		ST	BS E	A +/-	1 st	Shooti FG%	ng By Pe	47.69
10.	Name Moses Wright	F	Min 21:55	FG M-A 3-4	3P M-A 0-0	M-A	OR O	DR 4	тот 4	PF 2	FD 2	6	1	5	0	BS E	A +/-	1 st	Shooti FG% 3PT%	ng By Pe 10-21 2-9	47.69 22.29
NO. 5 12	Name Moses Wright Khalid Moore	F	Min 21:55 37:55	FG M-A 3-4 1-5	3P M-A 0-0 0-1	M-A 0-0 1-3	0R 0	DR 4 6	тот 4 7	PF 2 2	FD 2 2	6	1 0	5	0 1	0 0	A +/-	L	Shooti FG% 3PT% FT%	ng By Pe 10-21 2-9 8-11	47.69 22.29 72.79
NO. 5 12 1	Name Moses Wright Khalid Moore James Banks	III C	Min 21:55 37:55 37:40	FG M-A 3-4 1-5 6-10	3P M-A 0-0 0-1 0-0	M-A 0-0 1-3 8-10	0 1 4	DR 4 6 10	4 7 14	2 2 4	2 2 2 8	6 3 20	1 0 1	5 4 4	0 1	0 0 1	A +/- 1 -4 0 2 0 -7	L	Shooti FG% 3PT% FT%	10-21 2-9 8-11 11-27	47.69 22.29 72.79 40.79
NO. 5 12 1 0	Name Moses Wright Khalid Moore James Banks Michael Devoe	F III C	Min 21:55 37:55 37:40 42:24	FG M-A 3-4 1-5 6-10 4-16	3P M-A 0-0 0-1 0-0 0-2	M-A 0-0 1-3 8-10 4-6	0 1 4 1	4 6 10 5	4 7 14 6	2 2 4 5	2 2 8 6	6 3 20 12	1 0 1 3	5 4 4 1	0 1 1 2	0 0 1 1 0 1 0 1	A +/- 1 -4 0 2 0 -7 2 1	L	Shooti FG% 3PT% FT% FG% 3PT%	10-21 2-9 8-11 11-27 0-2	47.69 22.29 72.79 40.79 0.09
NO. 5 12 1 0	Name Moses Wright Khalid Moore James Banks Michael Devoe Bubba Parham	F III C	Min 21:55 37:55 37:40 42:24 39:58	FG M-A 3-4 1-5 6-10 4-16 3-7	3P M-A 0-0 0-1 0-0 0-2 2-4	M-A 0-0 1-3 8-10 4-6 2-2	0 1 4 1 2	DR 4 6 10 5	7 14 6 4	PF 2 2 4 5 1	2 2 8 6 3	6 3 20 12 10	1 0 1 3 2	5 4 4 1 5	0 1 1 2 0	0 0 1 1 1 0 1 0 1 0 1 0 1 0 1 0 1 0 1 0	A +/- 1 -4 0 2 0 -7 2 1 1 -5	2 ^{nt}	Shooti FG% 3PT% FT% FG% 3PT% FT%	10-21 2-9 8-11 11-27 0-2 7-11	47.69 22.29 72.79 40.79 0.09 63.69
NO. 5 12 1 0 11 3	Name Moses Wright Khalid Moore James Banks Michael Devoe Bubba Parham Evan Cole	F III C e G	Min 21:55 37:55 37:40 42:24 39:58 20:47	FG M-A 3-4 1-5 6-10 4-16	3P M-A 0-0 0-1 0-0 0-2 2-4 0-1	M-A 0-0 1-3 8-10 4-6	0 1 4 1	4 6 10 5 2 8	4 7 14 6	2 2 4 5	PD 2 2 8 6 3 1	6 3 20 12 10 8	1 0 1 3 2	5 4 4 1 5 4	0 1 1 2	0 0 1 1 1 0 1 0 1 0 0 0 1 0 0 0 1 0 0 0 1 0 0 0 1 0 0 0 1 0 0 0 1 0 0 0 1 0 0 0 0 1 0	A +/- 1 -4 0 2 0 -7 2 1	2 ^{nt}	Shooti FG% 3PT% FT% 3PT% FT%	ng By Pe 10-21 2-9 8-11 11-27 0-2 7-11 1-5	47.69 22.29 72.79 40.79 0.09 63.69 20.09
NO. 5 12 1 0 11 3 2	Name Moses Wright Khalid Moore James Banks Michael Devoe Bubba Parham Evan Cole Shembari Phill	F III C e G	Min 21:55 37:55 37:40 42:24 39:58	FG M-A 3-4 1-5 6-10 4-16 3-7 4-6	3P M-A 0-0 0-1 0-0 0-2 2-4 0-1 0-1	M-A 0-0 1-3 8-10 4-6 2-2 0-1	0 1 4 1 2	4 6 10 5 2 8 0	7 14 6 4 9	PF 2 2 4 5 1 2	2 2 8 6 3	6 3 20 12 10 8 0	1 0 1 3 2 0	5 4 4 1 5 4 0	0 1 1 2 0 1	0 0 1 1 1 0 1 0 1 0 1 0 1 0 1 0 1 0 1 0	A +/- 1 -4 0 2 0 -7 2 1 1 -5 0 2 0 -1	2 ^{nt}	Shooti FG% 3PT% FT% FG% 3PT% FT%	10-21 2-9 8-11 11-27 0-2 7-11	47.69 22.29 72.79 40.79 0.09 63.69 20.09 0.09
NO. 5 12 1 0 11 3 2 23	Name Moses Wright Khalid Moore James Banks Michael Devoe Bubba Parham Evan Cole Shembari Phill Asanti Price	F III C e G	Min 21:55 37:55 37:40 42:24 39:58 20:47 01:26	FG M-A 3-4 1-5 6-10 4-16 3-7 4-6 0-1	3P M-A 0-0 0-1 0-0 0-2 2-4 0-1	M-A 0-0 1-3 8-10 4-6 2-2 0-1 0-0	OR 0 1 4 1 2 1 0	4 6 10 5 2 8	7 14 6 4 9	PF 2 2 4 5 1 2 0	2 2 8 6 3 1	6 3 20 12 10 8	1 0 1 3 2 0 0	5 4 4 1 5 4 0	0 1 1 2 0 1 0	0 0 1 1 1 0 1 0 1 0 1 0 1 0 1 0 1 0 1 0	A +/- 1 -4 0 2 0 -7 2 1 1 -5 0 2 0 -1	2 ⁿⁿ	Shooti FG% 3PT% FT% 3PT% 3PT% FT% 1FG% 3PT%	10-21 2-9 8-11 11-27 0-2 7-11 1-5 0-1	47.69 22.29 72.79 40.79 0.09 63.69 20.09 0.09
NO. 5 12 1 0 11 3 2 23	Name Moses Wright Khalid Moore James Banks Michael Devoe Bubba Parham Evan Cole Shembari Phill Asanti Price	F III C e G	Min 21:55 37:55 37:40 42:24 39:58 20:47 01:26	FG M-A 3-4 1-5 6-10 4-16 3-7 4-6 0-1 1-4	3P M-A 0-0 0-1 0-0 0-2 2-4 0-1 0-1 0-3	M-A 0-0 1-3 8-10 4-6 2-2 0-1 0-0	0 1 4 1 2 1 0 1	DR 4 6 10 5 2 8 0 1 1 1	7 14 6 4 9 0	PF 2 2 4 5 1 2 0 0	FD 2 2 8 6 3 1 0 0	6 3 20 12 10 8 0 2	1 0 1 3 2 0 0	5 4 4 1 5 4 0 1	0 1 1 2 0 1 0 1	0 1 0 1 0 1 0 1 0 1 0 1 0 1 0 1 0 1 0 1	A +/- 1 -4 0 2 0 -7 2 1 1 -5 0 2 0 -1	2 ⁿⁿ	Shooti FG% 3PT% FT% 3PT% FT% IFG% 3PT% FT%	ng By Pe 10-21 2-9 8-11 11-27 0-2 7-11 1-5 0-1 0-0	47.69 22.29 72.79 40.79 0.09 63.69 20.09 0.09 41.59
NO. 5 12 1 0 11 3 2 23	Name Moses Wright Khalid Moore James Banks Michael Devoe Bubba Parham Evan Cole Shembari Phill Asanti Price	F III C e G	Min 21:55 37:55 37:40 42:24 39:58 20:47 01:26	FG M-A 3-4 1-5 6-10 4-16 3-7 4-6 0-1	3P M-A 0-0 0-1 0-0 0-2 2-4 0-1 0-1 0-3	M-A 0-0 1-3 8-10 4-6 2-2 0-1 0-0	0 1 4 1 2 1 0 1	DR 4 6 10 5 2 8 0 1 1 1	7 14 6 4 9 0 2	PF 2 2 4 5 1 2 0	FD 2 2 8 6 3 1 0 0 0	6 3 20 12 10 8 0 2 0	1 0 1 3 2 0 0 0	5 4 4 1 5 4 0 1 0	0 1 1 2 0 1 0 1 0	BS E 0 0 1 1 1 0 1 0 1 0 1 0 1 0 1 0 1	A +/- 1 -4 0 2 0 -7 2 1 1 -5 0 2 0 -1 7	2 ⁿ	Shooti FG% 3PT% FT% 3PT% FT% 1FG% 3PT% FT%	ng By Pe 10-21 2-9 8-11 11-27 0-2 7-11 1-5 0-1 0-0 22-53	47.6% 22.2% 72.7% 40.7% 0.0% 63.6% 20.0% 0.0% 41.5% 68.2%
NO. 5 12 1 0 11 3 2 23	Name Moses Wright Khalid Moore James Banks Michael Devoe Bubba Parham Evan Cole Shembari Phill Asanti Price	III C e G n G	Min 21:55 37:55 37:40 42:24 39:58 20:47 01:26 22:55	FG M-A 3-4 1-5 6-10 4-16 3-7 4-6 0-1 1-4	3P M-A 0-0 0-1 0-0 0-2 2-4 0-1 0-1 0-3	M-A 0-0 1-3 8-10 4-6 2-2 0-1 0-0	0 1 4 1 2 1 0 1	DR 4 6 10 5 2 8 0 1 1 1	7 14 6 4 9 0 2	PF 2 2 4 5 1 2 0 0	FD 2 2 8 6 3 1 0 0 0	6 3 20 12 10 8 0 2 0	1 0 1 3 2 0 0 0	5 4 4 1 5 4 0 1 0	0 1 1 2 0 1 0 1 0	BS E 0 0 1 1 1 0 1 0 1 0 1 0 1 0 1 0 1	A +/- 1 -4) 2) -7 2 1 1 -5) 2) -1) 7	2 ⁿ	Shooti FG% 3PT% FT% 3PT% FT% 3PT% FF% 3PT% FF% 3PT% FF% 3PT%	ng By Pe 10-21 2-9 8-11 11-27 0-2 7-11 1-5 0-1 0-0 22-53 2-12	47.69 22.29 72.79 40.79 0.09 63.69 20.09 0.09 0.09 41.59 16.79 68.29
NO. 5 12 1 0 11 3 2 23 Fear	Name Moses Wright Khalid Moore James Banks Michael Devoc Bubba Parham Evan Cole Shembari Priil Asanti Price	III C e G n G lips	Min 21:55 37:55 37:40 42:24 39:58 20:47 01:26	FG M-A 3-4 1-5 6-10 4-16 3-7 4-6 0-1 1-4	3P M-A 0-0 0-1 0-0 0-2 2-4 0-1 0-1 0-3	M-A 0-0 1-3 8-10 4-6 2-2 0-1 0-0 0-0	0R 0 1 4 1 2 1 0 1 0	DR 4 6 10 5 2 8 0 1 1 37	7 14 6 4 9 0 2 1	PF 2 2 4 5 1 2 0 0 17	FD 2 2 8 6 3 1 0 0 22 To	6 3 20 12 10 8 0 2 0 61	1 0 1 3 2 0 0 0 0 7 :	5 4 4 1 1 5 4 0 1 1 0 0 1	0 1 1 2 0 1 0 1 5 s:Co	0 0 1 0 0 0 0 0 0 0 0 0 0 0 0 0 0 0 0 0	A +/- 1 -4 0 2 0 -7 2 1 1 -5 0 2 0 -1 7	2 ⁿ	Shooti FG% 3PT% FT% 3PT% FT% 3PT% FF% 3PT% FF% 3PT% FF% 3PT%	ng By Pe 10-21 2-9 8-11 11-27 0-2 7-11 1-5 0-1 0-0 22-53 2-12 15-22	47.69 22.29 72.79 40.79 0.09 63.69 20.09 0.09 41.59 16.79 68.29
NO. 5 12 1 0 11 3 2 23 Tear	Name Moses Wright Khalid Moore James Banks Michael Devoc Bubba Parham Evan Cole Shembari Priil Asanti Price	III C e G n G lips	Min 21:55 37:55 37:40 42:24 39:58 20:47 01:26 22:55	FG M-A 3-4 1-5 6-10 4-16 3-7 4-6 0-1 1-4	3P M-A 0-0 0-1 0-0 0-2 2-4 0-1 0-1 0-3	M-A 0-0 1-3 8-10 4-6 2-2 0-1 0-0 0-0 15-22	0R 0 1 4 1 2 1 0 1 0	DR 4 6 10 5 2 8 0 1 1 1	7 14 7 14 6 4 9 0 2 1 47	PF 2 2 4 5 1 2 0 0 17	FD 2 2 8 6 3 1 0 0 22 To	6 3 20 12 10 8 0 2 0 61	1 0 1 3 2 0 0 0 7 :	5 4 4 1 1 5 4 0 0 1 0 0 1 0	0 1 1 2 0 1 1 0 1 1 S:Co	0 0 0 0 0 0 0 0 0 0 0 0 0 0 0 0 0 0 0	A +/- 1 -4 0 2 0 -7 2 1 1 -5 0 2 0 -1 7	2 ⁿ	Shooti FG% 3PT% FT% 3PT% FT% 3PT% FF% 3PT% FF% 3PT% FF% 3PT%	ng By Pe 10-21 2-9 8-11 11-27 0-2 7-11 1-5 0-1 0-0 22-53 2-12 15-22	47.69 22.29 72.79 40.79 0.09 63.69 20.09 0.09 0.09 41.59 16.79 68.29
NO. 5 12 1 0 11 3 2 23 Tear	Name Moses Wright Khalid Moore James Banks Michael Devoc Bubba Parham Evan Cole Shembari Priil Asanti Price	III Company Graph	Min 21:55 37:55 37:40 42:24 39:58 20:47 01:26 22:55 GaT	FG M-A 3-4 1-5 6-10 4-16 3-7 4-6 0-1 1-4 22-53	3P M-A 0-0 0-1 0-0 0-2 2-4 0-1 0-3 2-12	M-A 0-0 1-3 8-10 4-6 2-2 0-1 0-0 0-0 15-22	0R 0 1 4 1 2 1 0 1 0	DR 4 6 10 5 2 8 0 1 1 37	7 14 7 14 6 4 9 0 2 1 47	PF 2 2 4 5 1 2 0 0 17	FD 2 2 8 6 3 1 0 0 22 To	6 3 20 112 110 8 0 2 0 61 1st	1 0 1 3 2 0 0 0 0 7 2 inical	5 4 4 1 1 5 4 0 0 1 0 0 1 0	0 1 1 2 0 1 1 0 1 1 S:Co	0 0 1 0 0 0 0 0 0 0 0 0 0 0 0 0 0 0 0 0	A +/- 1 -4 0 2 0 -7 2 1 1 -5 0 2 0 -1 7	2 ⁿ	Shooti FG% 3PT% FT% 3PT% FT% 3PT% FF% 3PT% FF% 3PT% FF% 3PT%	ng By Pe 10-21 2-9 8-11 11-27 0-2 7-11 1-5 0-1 0-0 22-53 2-12 15-22	47.69 22.29 72.79 40.79 0.09 63.69 20.09 0.09 0.09 41.59 16.79 68.29
NO. 5 12 1 0 11 3 2 23 Tear Tota	Name Moses Wright Khalid Moore James Banks Michael Devoe Bubba Parham Evan Cole Shembari Phill Asanti Price Is est lead Scoring Run	III Company Graph	Min 21:55 37:55 37:40 42:24 39:58 20:47 01:26 22:55	FG M-A 3-4 1-5 6-10 4-16 3-7 4-6 0-1 1-4 22-53	3P M-A 0-0 0-1 0-0 0-2 2-4 0-1 0-1 0-3 2-12	M-A 0-0 1-3 8-10 4-6 2-2 0-1 0-0 0-0 15-22	0R 0 1 4 1 2 1 0 1 0 10	DR 4 6 10 5 2 8 0 1 1 37	7 14 7 14 6 4 9 0 2 1 47	PF 2 2 4 5 1 2 0 0 17	FD 2 2 8 6 3 1 0 0 22 To	6 3 20 12 10 8 0 2 0 61 1s	1 0 1 3 2 0 0 0 0 7 2 inical	5 4 4 1 1 5 4 0 0 1 0 0 1 0	0 1 1 2 0 1 0 1 S:Co	0 0 0 0 0 0 0 0 0 0 0 0 0 0 0 0 0 0 0	A +/- 1 -4 0 2 0 -7 2 1 1 -5 0 2 0 -1 7	2 ⁿ	Shooti FG% 3PT% FT% 3PT% FT% 3PT% FF% 3PT% FF% 3PT% FF% 3PT%	ng By Pe 10-21 2-9 8-11 11-27 0-2 7-11 1-5 0-1 0-0 22-53 2-12 15-22	47.69 22.29 72.79 40.79 0.09 63.69 20.09 0.09 0.09 41.59 16.79 68.29
NO. 5 12 1 0 11 3 2 23 Fear Fota	Name Moses Wright Khalid Moore James Banks Michael Devoc Bubba Parham Evan Cole Shembari Phill Asanti Price 1 Is	III Company Graph	Min 21:55 37:55 37:40 42:24 39:58 20:47 01:26 22:55 GaT	FG M-A 3-4 1-5 6-10 4-16 3-7 4-6 0-1 1-4 22-53	3P M-A 0-0 0-1 0-0 0-2 2-4 0-1 0-1 0-3 2-12	M-A 0-0 1-3 8-10 4-6 2-2 0-1 0-0 0-0 15-22 from vers d Chan	0R 0 1 4 1 2 1 0 1 0 10	4 6 10 5 2 8 0 1 1 37 ARK 18 20	7 14 6 4 9 0 2 1 47	PF 2 2 4 5 1 2 0 0 0 17	FD 2 2 8 6 3 1 0 0 0 Period	6 3 20 112 110 8 0 2 0 661 1st C 33	1 0 1 3 2 0 0 0 0 0 7 ; i 260	5 4 4 4 1 1 5 4 4 0 1 0 0 1 1 0 0	0 1 1 2 0 1 1 0 1 1 SSC0	BS E 0 0 0 0 0 0 0 0 0 0 0 0 0 0 0 0 0 0	A +/- 1 -4 0 2 0 -7 2 1 1 -5 0 2 0 -1 7	2 ⁿ	Shooti FG% 3PT% FT% 3PT% FT% 3PT% FF% 3PT% FF% 3PT% FF% 3PT%	ng By Pe 10-21 2-9 8-11 11-27 0-2 7-11 1-5 0-1 0-0 22-53 2-12 15-22	47.69 22.29 72.79 40.79 0.09 63.69 20.09 0.09 0.09 41.59 16.79 68.29



2019-20 BOX SCORES

	777					Beth	une	-Co	okma McCarr 9-20 Me	an a	t Ge	eorg , Atlan	ia T	ech				Offic	alals: Jamie Luci	Game I Atter	Duration: ndance:
Sethu	ine-Cookman - 65		Re	cord: 5														-		.,	.,
NΟ	Name		Min	FG M-A	3P M-A	FT M-A			Inds	Fo	uls FD	TP	AS	то	ST	Blo	ocks BA	+/-	Shoot 1st FG%	ng By Po 15-30	50.0
10	Cletrell Pope	F	34:46	10-20	0-0	0-0	11	8	19	5	1	20	2	0	2	2	5	2	3PT%	3-6	50.0
22	Isaiah Bailey	F	32:11	5-11	1-1	3-4	0	1	1	4	4	14	6	3	0	0	1	-4	FT%	3-3	100
0	Leon Redd	G	22:12	2-7	0-1	3-3	0	3	3	4	3	7	2	3	0	0	0	-7	2nd FG%	11-38	28.9
3	Wali Parks	G	37:23	4-8	0-2	0-0	1	4	5	2	2	8	0	2	0	0	1	-4	3PT%	1-3	33.3
13	Joe French	G	22:21	3-4	2-3	1-2	1	1	2	2	1	9	0	1	0	0	0	10	FT%	6-8	7
1	Malik Maitland		26:49	1-13	0-1	2-2	3	0	3	3	3	4	2	0	2	0	2	-2	GM FG%	26-68	38.2
2	Houston Smith		11:13	0-1	0-0	0-0	0	0	0	0	1	0	1	1	0	0	0	0	3PT%	4-9	44.4
4	Jordan Preaster		07:58	1-4	1-1	0-0	2	1	3	3	0	3	0	0	1	0	0	-6	FT%	9-11	81.8
23	Justyn King		05:07	0-0	0-0	0-0	0	0	0	0	0	0	0	0	0	0	0	-4	Dead	Ball Rebo	iunds:
ean	n					•	2	2	4			0		2							
Tota	ls			26-68	4-9	9-11	20	20	40	23	15	65	13	12	5	2	9	-3			
													Т	echi	nical	Fou	ıls: N	ONE			
eorg	gia Tech - 68		Re	cord: 3																	
NO	Name		Min	FG M-A	3P M-A	FT M-A	11.		ounds		ouls FD		AS	то	ST	Blo	ocks BA	+/-	Shoot 1st FG%	ng By Po 14-26	53.8
	Evan Cole	F		2-5	0-1	0-2	3	-		0		4	1	0	2	0	1	-8	3PT%	1-5	20.0

3	Evan Cole	F	18:16	2-5	0-1	0-2	3	0	3	0	1	4	1	0	2	0	1	8-	3PT%	1-
5	Moses Wright	F	32:36	6-8	0-0	0-1	2	10	12	2	2	12	2	4	0	0	0	2	FT%	5-
12	Khalid Moore	F	38:52	2-6	0-2	3-6	0	1	1	3	5	7	2	1	0	0	0	5	2nd FG%	12-
0	Michael Devoe	G	38:52	11-16	2-4	3-6	0	1	1	3	6	27	2	2	0	1	0	5	3PT%	1-
11	Bubba Parham	G	33:48	2-7	0-2	2-2	0	2	2	4	3	6	1	0	1	0	0	6	FT%	9-1
23	Asanti Price		08:19	0-1	0-1	0-0	0	0	0	0	0	0	1	1	0	0	0	0	GM FG%	26-
1	James Banks III		28:09	3-7	0-0	6-8	4	6	10	3	6	12	3	5	0	8	1	7	3PT%	2-1
2	Shembari Phillips		01:08	0-0	0-0	0-0	0	0	0	0	0	0	0	0	0	0	0	-2	FT%	14-
10	Jose Alvarado		00:00																Dead	Ball F
Tear	n						1	2	3			0		0					i	
Tota	ıls			26-50	2-10	14-25	10	22	32	15	23	68	12	13	3	9	2	3	i	

	B-C	GaTech
Biggest lead	10 (1 st 10:30)	4 (2 nd 13:44)
Best Scoring Run	7 (1st 16:20)	7 (1st 8:22)
Lead Changes	9	
Times Tied	1	1
Time with Lead	21:23	12:13

oints from	B-C	GaTech	Period by	Peri	od Sc	oring
urnovers	15	15		1st	2nd	TOT
aint	30	38				
econd Chance	16	6	B-C	36	29	65
ast Breaks	4	6	GaTech	24	34	68
Bench	7	12	Galech	34	34	68

УСД Д								sketb											Game Du	ration:
TOMORY								ka at cCamis												lance: 5
						12/05		9-20 M				а, БА								
															Offi	cials:	Bill Cov	rington, Jr., Bert	Smith, Ton	y Hender
ebraska - 56		Re	cord: 4-				_													
NO. Name		Min	FG M-A	3P M-A	FT M-A		ebou DR	Inds TOT		ouls FD	ΤP	AS	то	ST	Blo	CKS BA	+/-	Shootii 1 st FG%	ng By Pe	eriod 39.4
24 Yvan Ouedra	000	F 22:42	1-5	0-0	1-4	4	3	7	0	3	3	1	2	1	0	3	-11	3PT%	2-13	15.4
3 Cam Mack	ogo (4-11	1-3	2-4	1	1	2	4	5	11	6	3	1	1	1	-14	5P1% FT%	0-0	15.
11 Dachon Burke			1-9	1-5	1-2	0	1	1	1	1	4	1	0	0	0	1	-16	2 nd FG%	8-32	25.0
22 Haanif Cheath		35:17	6-11	0-1	2-4	2	9	11	2	3	14	2	3	2	0	1	-22	3PT%	4-13	30.
23 Jervay Green	. (33:35	4-13	3-10	0-2	1	4	5	3	2	11	2	3	1	0	0	-13	FT%	8-18	44.
1 Kevin Cross		17:18	1-6	0-3	0-0	1	4	5	1	0	2	1	2	0	0	1	-6	GM FG%	21-65	32.
25 Matej Kavas		11:39	0-3	0-2	0-0	0	1	1	1	0	0	1	0	0	0	0	0	3PT%	6-26	23.
34 Thorir Thorbja	ırnarson	20:54	4-7	1-2	2-2	2		7	2		11	0	3	2	1	1	0	FT%	8-18	44.4
0 Akol Arop		01:24	0-0	0-0	0-0	0	0	0	0	0	0	0	0	0	0	0	-1	Dead	Ball Rebo	ounds:
15 Samari Curtis		01:24	0-0	0-0	0-0	0	0	0	0	0	0	0	0	0	0	0	-1			
30 Charlie Easle	/	01:24	0-0	0-0	0.0	1	3	4	U	U	0	U	1	U	0	U	-1			
otals			21-65	6-26	8-18		_	43	14	17	56	14	18	7	2	8	-17			
·			121-00	J-20	J-10	112	UI	٦٧	1.4	17	50		-			_	ONE			
eorgia Tech - 73		P.	cord: 4-	,								٠	eciii	iicai	rou	15IV	OIVE			
corgia recii re		110	FG	3P	FT	Re	bou	nds	Fo	uls					Blo	ocks		Shooti	ng By Pe	eriod
NO. Name		Min	M-A	M-A	M-A			тот		FD	TP	AS	то	ST	BS	ВА	+/-	1 st FG%	14-36	38.9
3 Evan Cole		F 23:04	4-8	0-2	0-0	1	5	6	0	0	8	0	1	0	1	0	0	3PT%	2-10	20.0
5 Moses Wright		F 32:48	8-14	1-2	1-2	2	7	9	4	1	18	2	2	0	3	0	27	FT%	2-5	4
12 Khalid Moore		F 31:54	2-9	0-2	1-2	1	4	5	3	2	5	4	4	1	1	1	25	2 nd FG%	18-37	48.
Michael Devo		G 34:46		4-8	2-4	1	7	8	3	6	26	7	6	3	0	0	18	3PT%	3-13	23.1
11 Bubba Parhar	m (32:27	3-11	0-5	0-0	2	2	4	3	3	6	4	0	2	0	1	10	FT%	2-3	66.7
23 Asanti Price 1 James Banks	s III	19:13 24:24	3-8 2-5	0-3	0-0	1	5	4	1	0	6	1	2	2	1	0	0	GM FG% 3PT%	32-73 5-23	43.8
14 David Didenk		01:24	0-1	0-0	0-0	1	0	1	0	0	0	0	0	0	0	0	1	5P1% FT%	4-8	50.0
Team		0121	0.	0.	00	0	2	2	·		0	Ů	0	Ü	Ü		ı.		Ball Rebo	
Totals			32-73	5-23	4-8	12	35	47	17	14	73	19	16	10	8	2	17			
													_				ONE			
	Neb	GaTe	ch -											-	-					
Biggest lead	4 (1 st 12:32)			Points		1			аТе		Per	iod t				oring	[
Best Scoring Run				Turno	vers			0	18				18	st 2	nd	TOT	1			
	. (. 0)	10(1 st 1		Paint Secon	-1 OL	_		0	48 7	_	١,	Neb	2	B 2	8	56				
ead Changes imes Tied		6 3		Fast E				5	16	-			+		-		ļ			
			11	rast E	reaks	5	1		10						1					
ime with Lead	07:42	30:2	7	Bench			1	3	10		Ga	Tech	1 3	2 4	1	73				

Official Basketball Box Score - Final

Svrac	use - 97		Re	cord: 5-	4 (1-1)												2		.ee Cassell, D	gons,	y 1 man
,				FG	3P	FT	Re	bou	nds	Fo	uls				~=	Blo	cks	,	Shoo	ing By P	eriod
NO.	Name		Min	M-A	M-A	M-A	OR	DR	тот	PF	FD	TP	AS	то	SI	BS	ВА	+/-	1st FG%	14-32	43.89
21	Marek Dolezaj	F	30:13	3-6	0-0	5-6	3	5	8	3	4	11	3	1	3	3	2	30	3PT%	7-20	35.09
33	Elijah Hughes	F	33:54	10-15	6-11	7-7	0	5	5	1	4	33	4	3	1	1	0	35	FT%	13-16	81.39
34	Bourama Sidibe	F	28:11	2-4	0-0	1-3	5	4	9	4	4	5	0	2	5	1	0	23	2 nd FG%	15-25	60.09
11	Joseph Girard III	G	22:23	3-7	2-5	2-2	0	3	3	1	1	10	4	3	1	0	0	26	3PT%	7-13	53.89
35	Buddy Boeheim	G	32:33	8-15	6-13	4-4	0	1	1	3	3	26	3	3	1	0	0	36	FT%	12-14	85.79
1	Quincy Guerrier		11:46	0-3	0-1	0-0	0	2	2	5	0	0	1	3	0	0	0	1	GM FG%	29-57	50.99
10	Howard Washington		16:44	0-2	0-2	2-2	0	2	2	1	1	2	8	1	1	0	0	11	3PT%	14-33	42.49
20	Robert Braswell		08:29	0-1	0-1	0-0	0	2	2	0	0	0	0	1	1	0	0	12	FT%	25-30	83.39
14	Jesse Edwards		07:01	3-3	0-0	1-2	0	3	3	1	1	7	0	0	0	1	0	3	Dea	Ball Reb	ounds: 3
0	Brycen Goodine		04:27	0-0	0-0	3-4	0	0	0	0	2	3	0	0	1	0	0	4			
24	Shaun Belbey		01:40	0-1	0-0	0-0	0	0	0	0	0	0	0	0	0	0	0	-2			
12	Brendan Paul		00:53	0-0	0-0	0-0	0	0	0	0	0	0	0	0	0	0	0	-3			
13	Chris Lavalle		00:53	0-0	0-0	0-0	0	0	0	0	0	0	0	0	0	0	0	-3			
32	Nick Giancola		00:53	0-0	0-0	0-0	0	0	0	0	0	0	0	0	0	0	0	-3			
Tear	n						2	3	5			0		0							
Tota	ls			29-57	14-33	25-30	10	30	40	19	20	97	23	17	14	6	2	34			

Official Basketball Box Score - Final

Georg	jia Tech - 63		Re	cord: 4-	3 (1-1)													
	Name		Min	FG M-A	3P M-A	FT M-A			nds TOT	Fo		TP	AS	то	ST	Blo	cks BA	+/-
							UH			PF						85		
5	Moses Wright	F	27:33	8-17	0-0	1-5	4	5	9	4	3	17	1	4	2	1	2	-29
12	Khalid Moore	F	23:25	2-4	2-3	2-5	1	1	2	5	5	8	6	2	1	0	0	-20
1	James Banks III	C	24:47	3-6	0-0	2-3	3	0	3	5	5	8	0	1	0	0	2	-23
0	Michael Devoe	G	37:39	2-12	1-5	2-4	0	0	0	1	4	7	6	3	2	0	2	-37
11	Bubba Parham	G	34:04	4-11	3-9	0-0	0	1	1	2	1	11	3	4	1	0	0	-27
23	Asanti Price		25:51	2-5	1-4	0-0	0	2	2	1	0	5	2	2	0	0	0	-15
3	Evan Cole		15:52	2-6	0-0	0-1	2	4	6	2	1	4	0	2	1	0	0	-10
2	Shembari Phillips		10:49	1-2	1-2	0-0	0	0	0	0	0	3	1	1	1	1	0	-9
Tear	n						3	4	7			0		0				
Tota	ls			24-63	8-23	7-18	13	17	30	20	19	63	19	19	8	2	6	-34

Syr	GaT	Dainta frans	C	O-T				
27 (20d 2-24)	2 (48] 40:20)		,		Period	by P	eriod S	Scoring
		Turnovers	20	21		1st	2nd	TOT
14(1st 15:39)	5(1st 9:46)	Paint	24	26	_			97
3		Second Chance	13	12	Syr	48	49	97
C)	Fast Breaks	21	10	О-Т	-00	OF.	63
39:01	00:37	Bench	12	12	Gai	28	35	63
	37 (2 nd 2:31) 14(1 st 15:39)	37 (2 nd 2:31) 2 (1 st 19:38) 14(1 st 15:39) 5(1 st 9:46) 3 0	37 (2 nd 2:31) 2 (1 st 19:36) Turnovers 14(1 st 15:39) 5(1 st 9:46) Paint 3 Second Chance 0 Fast Breaks	37 (2 nd 2:31) 2 (1 st 19:38) 14(1 st 15:39) 5(1 st 9:46) Paint 24 Second Chance 13 Fast Breaks 21	37 (2 nd 2:31) 2 (1 st 19:38) Turnovers 20 21 14(1 st 15:39) 5(1 st 9:46) Paint 24 26 26 27 27 27 27 27 27	37 (2 nd 2-31) 2 (1 st 19:38)	Points from Syr GaT Period by P	Points from Syr GaT Period by Period 2 Period by Period 2 Period by Period 2 Period by Period 2 Period 5 Period 5

LIVESTATS

7	14-33	25-3	0 1	0 30) 40) 1	9 20	97	23	17	14	6	2	34				
									T	echi	nical	Fou	ls::N	ONE				
4-3	4-3 (1-1)																	
à	3P	FT	Re	bou	nds	Fo	uls	ΤP	AS	то	ST	Blo	cks	+/-	Shooting By Period			
A	M-A	M-A	OR	DR	TOT	PF	FD	11-	AS	10	31	BS	BA	+/-	1 st	FG%	12-32	37.5%
7	0-0	1-5	4	5	9	4	3	17	1	4	2	1	2	-29		зрт%	3-9	33.3%
1	2-3	2-5	1	1	2	5	5	8	6	2	1	0	0	-20		FT%	1-5	20%
3	0-0	2-3	3	0	3	5	5	8	0	1	0	0	2	-23	2 nd	FG%	12-31	38.7%
2	1-5	2-4	0	0	0	1	4	7	6	3	2	0	2	-37		зрт%	5-14	35.7%
1	3-9	0-0	0	1	1	2	1	11	3	4	1	0	0	-27		FT%	6-13	46.2%
5	1-4	0-0	0	2	2	1	0	5	2	2	0	0	0	-15		FG%	24-63	38.1%
3	0-0	0-1	2	4	6	2	1	4	0	2	1	0	0	-10		3PT%	8-23	34.8%
2	1-2	0-0	0	0	0	0	0	3	1	1	1	1	0	-9	_	FT%	7-18	38.9%
_		7-18	3	4	7			0		0	_					Dead	Ball Reb	ounds: 5, 3
				17	30	20	19	63	19			2	6	-34				
N)	0-20	7-10	10			_		8		19	8	_	-	_				
33	0-20	7-10	10				-	00			÷	_	-	ONE				
_						те			Т	echi	nical	Fou	ls::N	_				
1	Points	from		Sy	r G	iaT			T by I	echi	nical	Fou	ls::N	_				
	oints	from		Sy 20	r G	21			Т	echi	nical	Fou	ls::N	_				
	Points Turno Paint	from vers		Sy 20	r G	21 26	Pe		T by I	Perio	nical	Fou	ls::N	_				
	Points Furno Paint Secon	from vers	ance	Sy 20 24	r G	21 26 12	Pe	eriod	by I	Perio	od S nd	Fou cori TO	ls::N	_				
1	Points Furno Paint Secon	from vers id Cha	ance	Sy 20	r G	21 26	Pe	eriod	by I	Perio	nical od S	Fou cori	ls::N	_				



MISCELLANEOUS

St	arting Line	eups							
Game	Opponent	Result	С	F	G/F	G	G	Lineup#	Record
N5	at NC State	W, 82-81 (ot)	Banks III	Wright	Moore	Alvarado	Devoe	1	1-0
N11	ELON	W, 64-41	Banks III	Wright	Moore	Parham	Devoe	2	1-0
N20	at Georgia	L, 78-82	Banks III	Wright	Moore	Alvarado	Devoe	1	1-1
N25	ARKANSAS	L, 61-62 (ot)	Banks III	Wright	Moore	Parham	Devoe	2	1-1
01	BETHUNE-COOKMAN	W, 68-65	Cole	Wright	Moore	Parham	Devoe	3	1-0
D4	NEBRASKA	W, 73-56	Cole	Wright	Moore	Parham	Devoe	3	2-0
07	SYRACUSE	L, 63-97	Banks III	Wright	Moore	Parham	Devoe	2	1-2
014	at Kentucky								
018	BALL STATE								
022	Boise State								
023	Houston or Portland								
D25	Final round								
031	at Florida State								
J4	at North Carolina								
J8	DUKE								
J11	at Boston College								
J15	NOTRE DAME								
J18	VIRGINIA								
J22	at Louisville								
125	NC STATE								
J28	MOREHOUSE								
-1	at Notre Dame								
4	VIRGINIA TECH								
-8	at Pittsburgh								
-12	LOUISVILLE								
19	at Wake Forest								
22	at Syracuse								
-25	CLEMSON						-		-
-29	MIAMI							•	
V14	PITTSBURGH								
M6	at Clemson								

Sp	ecialty Stat	s (GT/	Opp)			
Game	Opponent	Paint	OffT0	2ndCh	FBreak	Bench
N5	at NC State	36/28	17/15	6/10	27/15	7/20
N11	ELON	20/16	16/11	5/13	18/3	16/12
N20	at Georgia	36/30	17/18	13/11	13/13	17/11
N25	ARKANSAS	34/20	11/18	12/0	12/19	10/0
D1	BETHUNE-COOKMAN	38/30	15/15	8/16	6/4	12/7
D4	NEBRASKA	48/30	18/10	7/5	16/15	10/13
D7	SYRACUSE	26/24	21/20	12/13	10/21	12/12
D14	at Kentucky					
D18	BALL STATE					
D22	Boise State					
D23	Houston or Portland					
D25	Final round					
D31	at Florida State					
J4	at North Carolina					
J8	DUKE					
J11	at Boston College					
J15	NOTRE DAME					
J18	VIRGINIA					
J22	at Louisville					
J25	NC STATE					
J28	MOREHOUSE					
F1	at Notre Dame					
F4	VIRGINIA TECH					
F8	at Pittsburgh					
F12	LOUISVILLE					
F19	at Wake Forest					
F22	at Syracuse					
F25	CLEMSON					
F29	MIAMI					
M4	PITTSBURGH					
M6	at Clemson					

	Uniform		Large	Large		Lead	GT	Opp	Game		
Opponent	Color	Tip	Lead	Deficit	Ties	Changes	Led	Led	Tied	1st GT Subs	On the Floor at the End
at NC State	Gold	NCST	3	15	9	5	3:52	35;39	0:24	Parham, Price, Cole - 14:35-1st	Alvarado, Parham, Devoe, Moore, Banks III
ELON	White	Elon	26	2	2	2	36:16	0:45	2:59	Cole, Price, Phillips - 14:25-1st	Boyd, Broadway, Rice, Medlock, James
at Georgia	Navy	GT	8	16	5	3	10:24	24:39	4:57	Parham - 14:44-1st	Devoe, Parham, Price, Cole, Wright
ARKANSAS	Gold	GT	3	9	5	9	3:15	32:08	9:37	Cole - 15:51-1st	Parham, Moore, Cole, Wright, Banks
BETHUNE-COOKMAN	White	B-C	4	10	11	9	12:49	20:54	6:17	Price - 14:40-1st	Parham, Devoe, Moore, Wright, Banks
NEBRASKA	White	GT	20	4	3	6	30:27	7:42	1:51	Price - 15:45-1st	Parham, Didenko, Price, Cole, Wright
SYRACUSE	White	GT	2	37	-	3	39:01	0:37	0:22	Price - 16:06-1st	Parham, Devoe, Phillips, Price, Cole
at Kentucky											
BALL STATE											
P Boise State											
Houston or Portland											
Final round											
at Florida State											
at North Carolina											
DUKE											
at Boston College											
NOTRE DAME VIRGINIA											
VIRGINIA											
at Louisville NC STATE											
NC STATE											
MOREHOUSE											
at Notre Dame											
VIRGINIA TECH											
at Pittsburgh											
LOUISVILLE at Wake Forest											
at Wake Forest											
at Syracuse CLEMSON											
CLEMSON											
MIAMI											
PITTSBURGH											
at Clemson											



ROSTER AT-A-GLANCE

NUMERICAL

No.	Name	Pos.	Ht.	Wt.	CI.	Exp.	Hometown (High School/College)
0	Michael Devoe	G	6-5	193	So.	1VL	Orlando, Fla. (Montverde Academy)
1	James Banks III	F	6-10	250	Sr.	1VL	Decatur, Ga. (La Lumiere School [LaPorte, Ind.]/Texas)
2	Shembari Phillips	G	6-4	210	r-Sr.	1VL	Atlanta, Ga. (Wheeler HS/Tennessee)
3	Evan Cole	F	6-10	226	Jr.	2VL	Cumming, Ga. (South Forsyth HS)
4	Jordan Usher	G/F	6-7	220	Jr.	TR	Canton, Ga. (Wheeler HS/Southern California)
5	Moses Wright	F	6-9	230	Jr.	2VL	Raleigh, N.C. (William G. Enloe HS)
10	Jose Alvarado	G	6-0	179	Jr.	2VL	Brooklyn, N.Y. (Christ the King HS)
11	Bubba Parham	G	5-10	160	Jr.	TR	Snellville, Ga. (Brookwood HS/VMI)
12	Khalid Moore	F	6-7	203	So.	1VL	Briarwood, N.Y. (Archbishop Molloy HS)
13	Coleman Boyd	G	6-1	173	Fr.	HS	Smyrna, Ga. (Mt. Bethel Christian Academy)
14	David Didenko	F	6-9	232	So.	TR	Yakutsk, Russia (Boca Raton [Fla.] Community School/Palm Beach State)
23	Asanti Price	G	6-5	177	Fr.	HS	Columbia, S.C. (W.J. Keenan HS)
24	Jehloni James	F	6-6	180	Fr.	HS	Sugar Hill, Ga. (Lanier HS)
34	Niko Broadway	G	6-3	195	Fr.	HS	Atlanta, Ga. (St. Pius X HS)
35	Kristian Sjolund	F	6-8	213	So.	1VL	Kongsberg, Norway (Obra D. Tompkins HS [Katy, Texas])
45	Shaheed Medlock	G	6-5	196	Sr.	2VL	Waycross, Ga. (Ware County)
55	Malachi Rice	G	6-0	186	Jr.	2VL	Indianapolis, Ind. (Brebeuf Jesuit Preparatory School)

ALPHABETICAL

No.	Name	Pos.	Ht.	Wt.	CI.	Ехр.	Hometown (High School/College)
10	Jose Alvarado	G	6-0	179	Jr.	2VL	Brooklyn, N.Y. (Christ the King HS)
1	James Banks III	F	6-10	250	Sr.	1VL	Decatur, Ga. (La Lumiere School [LaPorte, Ind.]/Texas)
13	Coleman Boyd	G	6-1	173	Fr.	HS	Smyrna, Ga. (Mt. Bethel Christian Academy)
34	Niko Broadway	G	6-3	195	Fr.	HS	Atlanta, Ga. (St. Pius X HS)
3	Evan Cole	F	6-10	226	Jr.	2VL	Cumming, Ga. (South Forsyth HS)
0	Michael Devoe	G	6-5	193	So.	1VL	Orlando, Fla. (Montverde Academy)
14	David Didenko	F	6-9	232	So.	TR	Yakutsk, Russia (Boca Raton [Fla.] Community School/Palm Beach State)
24	Jehloni James	F	6-6	180	Fr.	HS	Sugar Hill, Ga. (Lanier HS)
45	Shaheed Medlock	G	6-5	196	Sr.	2VL	Waycross, Ga. (Ware County)
12	Khalid Moore	F	6-7	203	So.	1VL	Briarwood, N.Y. (Archbishop Molloy HS)
11	Bubba Parham	G	5-10	160	Jr.	TR	Snellville, Ga. (Brookwood HS/VMI)
2	Shembari Phillips	G	6-4	210	r-Sr.	1VL	Atlanta, Ga. (Wheeler HS/Tennessee)
23	Asanti Price	G	6-5	177	Fr.	HS	Columbia, S.C. (W.J. Keenan HS)
55	Malachi Rice	G	6-0	186	Jr.	2VL	Indianapolis, Ind. (Brebeuf Jesuit Preparatory School)
35	Kristian Sjolund	F	6-8	213	So.	1VL	Kongsberg, Norway (Obra D. Tompkins HS [Katy, Texas])
4	Jordan Usher	G/F	6-7	220	Jr.	TR	Canton, Ga. (Wheeler HS/Southern California)
5	Moses Wright	F	6-9	230	Jr.	2VL	Raleigh, N.C. (William G. Enloe HS)
							-

Head Coach: Josh Pastner (Arizona, 1997), 4th season

Associate Head Coach: Eric Reveno (Stanford, 1989), 4th season
Assistant Coach: Julian Swartz (Carroll College, 2005), 4th season
Assistant Coach: Anthony Wilkins (Kent State, 2013), 2nd season
Director of Operations: Tyler Benson (St. Bonaventure, 2009), 4th season

Associate Director of Player Personnel: B.J. Elder (Georgia Tech, 2014), 1st season

Director of Scouting: Hayden Sheridan (Arizona, 2016), 2nd season

Player Development Coach: Dr. Dan Taylor (Franklin Pierce, 2002), 4th season

Athletic Trainer: Richard Stewart (Salisbury, 2005), 13th season

Pronunciations

onanouationo	
Jose Alvarado	AL-vuh-ROD-oh
David Didenko	duh-DENK-oh
Khalid Moore	kuh-LEED
Bubba Parham	PAR-um
Shembari Phillips	shem-BAR-ee
Asanti Price	uh-SON-tee
Eric Reveno	REV-uh-no
Malachi Rice	MAL-uh-ky
Kristian Sjolund	SH0-lund

RV CLASS

Freshmen: Coleman Boyd, Niko Broadway, Jehloni James, Asanti Price Sophomores: Michael Devoe, David Didenko, Khalid Moore, Kristian Sjolund Juniors: Jose Alvarado, Evan Cole, Bubba Parham, Malachi Rice, Jordan Usher, Moses Wright

Seniors: James Banks, Shaheed Medlock, Shembari Phillips (r)

BY STATE/COUNTRY

Florida: Michael Devoe Georgia: James Banks, Coleman Boyd, Niko Broadway, Evan Cole, Jehloni James, Shaheed Medlock, Bubba Parham, Shembari Phillips, Jordan Usher

Indiana: Malachi Rice

New York: Jose Alvarado, Khalid Moore

North Carolina: Moses Wright

Russia: David Didenko (by way of Florida)

South Carolina: Asanti Price

BY BIRTHDATE

Texas: Kristian Sjolund

January 16, 1998	James Banks
January 30, 2000	David Didenko
March 6, 1999	Malachi Rice
March 21, 1997	Shembari Phillips
April 12, 1998	Jose Alvarado
May 11, 1999	Evan Cole
May 21, 1998	Jordan Usher
June 29, 2001	Jehloni James
July 29, 2000	Khalid Moore
September 10, 1999	Kristian Sjolund
October 24, 1999	Coeman Boyd
November 23, 1997	Bubba Parham
December 15, 2000	Niko Broadway
December 17, 1999	Michael Devoe
December 23, 1998	Moses Wright

BY MAJOR

Aerospace Engineering: Jehloni James Biology: Asanti Price Business Administration: Coleman Boyd, Evan Cole, Michael Devoe, David Didenko, Shaheed Medlock, Khalid Moore, Malachi Rice, Kristian Sjolund, Jordan Usher, Moses Wright

History, Technology & Society: James Banks Ill, Bubba Parham, Shembari Phillips Industrial Engineering: Niko Broadway Literature, Media & Communication: Jose Alvarado

BY HEIGHT

DI NEI	uni
5-10	Bubba Parham
6-0	Jose Alvarado, Malachi Rice
6-1	Coleman Boyo
6-3	Niko Broadway
6-4	Shembari Phillips
6-5	Michael Devoe, Shaheed Medlock
	Asanti Price
6-6	Jehloni James
6-7	Khalid Moore, Jordan Ushei
6-8	Kristian Sjolund
6-9	David Didenko, Moses Wright
6-10	James Banks III, Evan Cole

RADIO/TV ROSTER



Jose Alvarado G • 6-0 • Jr.



James Banks C • 6-10 • Sr.



Coleman BoydG • 6-1 • So.



Niko Broadway G • 6-3 • Fr.



Evan ColeF • 6-10 • Jr.




Michael Devoe G • 6-5 • So.



David DidenkoF • 6-9 • So.



Jehloni JamesF • 6-6 • Fr.



Shaheed MedlockG • 6-5 • Sr.



Khalid MooreF • 6-7 • So.



Parham G • 5-10 • Jr.



Shembari PhillipsG • 6-4 • r-Sr.




Asanti Price G • 6-5 • Fr.



Malachi RiceG • 6-0 • Jr.



Kristian Sjolund F • 6-8 • So.



Jordan Usher G/F • 6-7 • Jr.



Moses WrightF • 6-9 • Jr.



Josh Pastner Head Coach



Eric RevenoAssociate Head Coach



Julian SwartzAssistant Coach



Anthony Wilkins Assistant Coach



Tyler BensonDirector of Operations



B.J. ElderDirector of Player Personnel



Hayden SheridanDirector of Scouting





MICHAEL DEVOE

Guard • 6-	Guard • 6-5 • 193 • Sophomore • Orlando, Fla.												
Yr	GP/GS	PPG	RPG	APG	FG%	3FG%	FT%						
2019-20	7/7	21.4	4.0	3.7	.505	.529	.667						
Season Hig	hs	Pts:	34 F	Reb: 9	Ast:	7 M	lin: 42						
Last Game:	7 pts, 2-1:	2 FG, 1-5	3pt, 6 a	st, 2 stl i	n 37:39	vs. Syraci	use						

JAMES BANKS III

07111120	27111110	•••													
Center • 6	Center • 6-10 • 250 • Senior • Decatur, Ga.														
Yr	GP/GS	PPG	RPG	BK/G	FG%	3FG%	FT%								
2019-20	7/5	11.3	8.4	4.0	.491	.000	.711								
Season Hig	hs	Pts: 2	20 R	eb: 14	Blk	: 8 N	lin: 40								
Last Game:	8 pts, 3-6	FG, 3 reb	o, 9 blk ir	12:7 vs. S	Syracuse)									



SHEMBARI PHILLIPS

Guard • 6-	Guard • 6-4 • 210 • r-Senior • Atlanta, Ga.													
Yr	GP/GS	PPG	RPG	APG	FG%	3FG%	FT%							
2019-20	5/0	0.6	0.0	0.6	.167	.167	.000							
Season Hig	hs	Pts:	3 F	Reb: 0	Ast	2 N	lin: 13							
Last Game:	3 pts, 1-2	FG, 1 ast	, 1 stl in	10:49 vs	. Syracu	se								



EVAN COLE

Forward • 6-10 • 226 • Junior • Cumming, Ga.											
Yr	GP/GS	PPG	RPG	APG	FG%	3FG%	FT%				
2019-20	7/2	5.6	4.9	0.4	.472	.167	.500				
Season High	hs	Pts:	9 F	Reb: 9	Ast	2 1	Min: 23				
Last Game:	4 pts, 2-6	FG, 6 ret	o, 1 stl in	15:52 v	s. Syracu	ise					



JORDAN USHER

Guard/Forward • 6-7 • 220 • Junior • Canton, Ga.										
Yr	GP/GS	PPG	RPG	APG	FG%	3FG%	FT%			
2018-19	26/5	7.0	1.7	1.0	.462	.389	.837			
Season Hin	hs	Pts:	na R	eh· na	Δst-	na	Min· na			

Last Game: eligible to play Dec. 18



MOSES WRIGHT

Forward • 6-9 • 230 • Junior • Raleigh, N.C.										
Yr	GP/GS	PPG	RPG	BK/G	FG%	3FG%	FT%			
2019-20	7/7	12.1	8.3	5.0	.556	.143	.286			
Season Hig	hs	Pts:	18 R	eb: 12	Blk	: 3 N	1in: 33			
Last Game:	17 nts 8-1	17 FG 9	reh 1 as	t 1 hlk ir	27.33	vs Syran	IISP			





JOSE ALVARADO

Guard • 6-	0 • 1/9 • .	Junior •	Brook	ıyn, N.Y.			
Yr	GP/GS	PPG	RPG	APG	FG%	3FG%	FT%
2019-20	2/2	6.0	2.5	4.5	.294	.182	.000
Season Hig	hs	Pts:	10	Reb: 3	Ast	.294 .182 Ast: 7 M	
Last Game:	DNP (ankle	e injury) v	s. Syracı	use			





BUBBA PARHAM

dual d 5-10 - 100 - Julioi - Jileliville, da.											
Yr	GP/GS	PPG	RPG	APG	FG%	3FG%	FT%				
2019-20	7/5	7.0	3.0	2.1	.333	.267	.875				
Season High	18	Pts:	11	Reb: 6	Ast:	4 N	lin: 40				
Last Game:	11 pts, 4-1	1 FG, 3-	9 3pt, 3	ast, 1 stl	in 34:04	4 vs. Syra	icuse				





KHALID MOORE

Yr	GP/GS	PPG	RPG	APG	FG%	3FG%	FT%
2019-20	7/7	6.4	4.4	3.0	.342	.333	.484
Season High	hs	Pts:	11 F	Reb: 9	Ast:	6 N	1in: 39
Last Game:	8 pts, 2-4	FG, 2-3	3pt, 2 rel	o, 6 ast, 1	stl in 2	3:25 vs. 1	Syracuse



DAVID DIDENKO

Forward • 6-9 • 232 • Sopnomore • Yakutsk, Russia											
Yr	GP/GS	PPG	RPG	APG	FG%	3FG%	FT%				
2019-20	2/0	0.0	0.5	0.0	.000	.000	.000				
Season H	ighs	Pts:	0	Reb: 1	Ast:	0	Min: 4				
Last Gam	e: DNP vs. Syr	acuse									





ASANTI PRICE

Guard • 6-5 • 177 • Freshman • Columbia, S.C.											
Yr	GP/GS	PPG	RPG	APG	FG%	3FG%	FT%				
2019-20	7/0	3.6	3.1	0.7	.303	.136	.286				
Season Hig	hs	Pts:	6 R e	eb: 10	Ast	: 2 N	/lin: 25				
Last Game:	5 pts. 2-5	FG. 1-4	3pt. 2 rel	o. 2 ast ir	25:51	vs. Svrac	use				

KRISTIAN SJOLIJAN

KIIIOIII	VIIIOTIAN SSULUND										
Forward •	Forward • 6-8 • 213 • Sophomore • Kongsberg, Norway										
Yr	GP/GS	PPG	RPG	APG	FG%	3FG%	FT%				
2018-19	21/4	3.0	1.0	0.2	.357	.333	.800				
Season Hig	ıhs	Pts:	na F	Reb: na	Ast:	na l	Min: na				
Last Game	: DNP vs. Sy	racuse									

- Leads ACC in in scoring, 3pt FG% and minutes; Nationally, No. 6 in 3pt%, No. 15 in scoring
- 34 pts, 9 reb at Georgia both career highs, has matched or beaten career scoring high three times this season
- 21 career double-digit scoring games (15 as as a freshman); five 20+ games this season
- Posted Tech's highest 3pt percentage (39.3) last season, 46.9 pct. over final 15 games

- Currently No. 3 in the nation in blocked shots (28 in 7 games, 4.0 pg), No. 5 in ACC in rebound avg.
- ACC All-Defensive team in 2018-19; Tech's No. 2 scorer, top rebounder and shot-blocker
- Double-doubles in 10 games in his career, (20/13 at NC State, 20/14 vs. Arkansas, 12/10 vs. B-C this season)
- 7-foot, 5.35-inch wingspan

Notes

- Started first 6 games of last season, hit 32.6 percent from the floor, 4-22 on 3s; 55 mins last 10 games
- · Played in five games off the bench this season, scored first points of the season vs. Syracuse
- Part-time starter in 2 seasons at Tennessee (64 games, 24 starts); attended Wheeler HS in Marietta, Ga.

Notes

- Worked all offseason in the post and is playing as backup to James Banks III
- Scored 24 points with 24 rebounds in last 4 games, hit 12-of-25 shots from the floor
- Averaging 16 minutes, started last two games
- Stepmom is in Georgia Tech Sports Hall of Fame softball pitcher Jessica Sallinger Cole

Notes

- Transfer from USC at mid-season last year, eligible to play Dec. 18 against Ball State
- Played in 48 games (4 starts) over season and a half at USC; 5.7 ppg, 2.4 rpg, 37.2% 3P FG
- Averaged 8.6 ppg, 3.7 rpg, 45.2% FG in 12 games in 2018-19
- Attended Wheeler HS in Marietta, Ga.

Notes

- · Last 3 games: 47 points, 30 rebounds, 22-of-39 from the floor
- . No. 2 in the ACC in FG%, No. 7 in rebound avg.
- Notched first career double-double vs. Bethune-Cookman (12 pts, 12 reb, 6-8 FG)
- Has 6-foot-11 wingspan, gained 25 pounds since freshman year

Notes

- Missed all or part of last 6 games due to right ankle injury (played only 17:53 at Georgia)
- · Led Tech in scoring, assists, steals (7th in ACC in steals) last season
- Has 35 assists and 11 turnovers over his last seven games dating back to last season
- Ironman guard who ranked 6th in ACC in average minutes vs. ACC teams (36.2)

Notes

- Averaged 8.6 ppg last 5 games (3 double-digit games), 7-24 3pt FG
- Transfer from VMI who made All-Southern Conference team in 2018-19, top SoCon freshman in 2017-18
- Led SoCon in scoring last season (21.4 ppg) while hitting 39.7% of his threes
- · Career 37.1% shooter from behind the arc, 79.3% on FT

- Stat sheet stuffer who leads Tech in steals, No. 2 in assists, No. 3 in rebounding, No. 5 in scoring
- Played in every ACC game as a freshman, 16.4 mpg; started 10 games overall
- Hit 48.2% of his FG tries (47.2% in ACC games), 7-of-22 3pt FG as a freshman
- Attended alma mater of legendary Tech guard Kenny Anderson, played on same AAU team as Jose Alvarado

Notes

- Transfer from Palm Beach State CC in Florida, has three years of eligibility at Tech (eligible immediately)
- Native of Yakutsk, Russia, emigrated to the United States in 2010, attended HS in Boca Raton
- Played 27 games last year for Palm Beach State, double figures three times
- Team went 21-9

- Averaging 18.9 minutes off the bench, 11 pts, 6 reb last 2 games combined
- Made 3-pt FG in OT that gave Tech its first lead of the game at NC State
- Signed with Tech in the spring after all-state senior year at Keenan HS in Columbia, S.C.
- Nicknamed "ASAP"

- Versatile HS player with international experience, has not played this season
- Played in 21 games, started 4 last season, averaged 8.0 ppg (11-of-30 3pt combined) in late 6-game stretch
- Born in Washington state, grew up on Kongsberg, Norway, played HS ball in Katy, Texas
- Played for Norway in 2015 FIBA U16 Championships, 2017 U18 Nordic Championship