







## Kentucky Wildcats vs. California Golden Bears

Saturday, Dec. 21 - 7 p.m. ET Haas Pavilion (11,877) - Berkeley, Calif.

UK Athletics Communication and Public Relations · (859) 257-3838 · ukathletics.com Evan Crane (wesley.crane@uky.edu) and Cami Moore (camiran.moore@uky.edu)







### Radio - UK Sports Network

PBP: Darren Headrick 630AM WLAP (Lexington)

#### Live Stats

kentucky.statbroadcast.com Password: gocats1920 (home games only)

#### Tickets (home games)

UKathleticstix.com Reserved - \$10 General Admission - \$8 Kids/Seniors - \$5

#### Follow the Cats

Twitter: @KentuckyWBB Instagram: @KentuckyWBB Facebook: /KentuckyWBB

#### **2019-20 KENTUCKY WBB SCHEDULE**

Octob	er/November 2019		
30	SOUTHERN INDIANA [EXH]		W, 80-44
5	MOUNT ST. MARY'S	SEC NETWORK+	W, 67-44
10	at Middle Tennessee	ESPN+	W, 67-52
13	STETSON	SEC NETWORK+	W, 67-48
16	at Virginia	ACCN Extra	W, 50-47
21	MOREHEAD STATE	SEC NETWORK+	W, 79-54
26	GRAMBLING STATE	SEC NETWORK+	W, 81-35

#### December 2019

1	AUSTIN PEAY	SEC NETWORK	W, 81-52
4	CHARLOTTE	SEC NETWORK+	W, 86-39
8	SAMFORD	SEC NETWORK+	W, 79-49
11	WINTHROP <sup>®</sup>	ESPN3	W, 91-36
15	#7/7 LOUISVILLE <sup>&amp;</sup>	ESPN	L, 67-66
21	at California	Cal Live Stream	7 p.m.

#### January 2020

Juliuu	. y 2020		
2	at South Carolina*	SECN Whip.	7:40 p.m.
5	TENNESSEE*	SECN/ESPN2	4 p.m.
9	at Alabama*	SEC Network+	8 p.m.
12	at Florida*	ESPNU	Noon
16	TEXAS A&M*	SEC NETWORK	6:30 P.M.
19	at LSU*	SEC Network	2 p.m.
27	AUBURN*	SEC NETWORK	7 P.M.
30	at Missouri*	SEC NETWORK	7 p.m.

#### February 2020

2	FLORIDA*	SEC NETWORK	1 P.M.
6	ALABAMA*	SEC NETWORK+	7 P.M.
9	at Arkansas*	ESPN2	4 p.m.
16	MISSISSIPPI STATE*	ESPN2	5 P.M.
20	at Ole Miss*	SEC Network+	8 p.m.
23	SOUTH CAROLINA*	SECN/ESPN2	2 P.M.
27	GEORGIA*	SEC NETWORK+	7 P.M.

#### March 2020

1	at Vanderbilt*	SECN Whip.	2:05 p.m.
4-8	SEC Tournament (N1)	SECN/ESPNU/2	TBD
20-23	NCAA First & Second Rounds (N2	TBD	
27-30	NCAA Regionals (N3)		TBD

#### April 2020

3 & 5 NCAA Final Four (N4) TBD



**Record:** 10-1, 0-0 SEC

Home: 8-1 | Away: 2-0 | Neutral: 0-0 Ranking: No. 14 (AP)/No. 13 (Coaches) Last Game: L, 67-66 vs Louisville (12/15) Coach: Matthew Mitchell (Miss. State, '95) Overall: 321-155 (.674) (15th season) ® at UK: 291-126 (.697) (13th season)



**Record:** 7-2, 0-0 PAC-12

Home: 6-0 | Away: 1-2 | Neutral: 0-0

Ranking: not ranked

Last Game: W, 69-65 vs Santa Clara (12/14) Coach: Charmin Smith (Stanford, '97) Overall: 7-2 (.777) (First season) at Cal: 7-2 (.777) (First season)

#### **OUICK NOTES**

- Kentucky is in its 46th season with a 833-541 (.606) all-time record.
- The Wildcats have had great success in Memorial Coliseum, sitting at 455-157 (.743) overall in the historic building, including a 168-31 (.844) mark under head coach Matthew Mitchell.
- For the fifth time under head coach Matthew Mitchell and the first since 2015-16, UK started its season with 10 straight wins. UK's best start under MM is 11-0 three times. The previous four times UK has won its first 10 games they have advanced to the NCAA Tournament Sweet 16 all four years and the NCAA Elite Eight twice.
- Kentucky is currently ranked No. 14 in the AP Top 25 after starting its season ranked or receiving votes for the 11th time under Mitchell.
- Sunday loss vs. top-10 ranked Louisville concluded a 7-game home-stand for UK. During that stretch, UK averaged 80.4 points per game hitting 48.6 percent from the field and 42.9 percent from long range. UK scored 80 or more points in five of the games with 126 assists and just 78 turnovers. Defensively, UK held teams to just 47.4 points per game, 35.5 percent from the field and 23.4 percent from 3.
- The Wildcats have hit 10 or more 3-pointers in each of the last four games, which is the longest stretch in school history of hitting 10 or more 3s in a game. For the year, UK is hitting 37.7 percent from 3.
- UK has forced 9 of their 11 opponents into 20+ turnovers. The Wildcats have forced 256 turnovers this year and scored 272 points off those miscues amassing 33% of its total scoring.
- The Wildcats rank 3rd nationally and first in the SEC in scoring defense, limiting opponents to 47.5 points per game. UK started the season by limiting 10 straight opponents to 54 points or less, which was a program record. UK is the only team in the league that has limited each of its opponents this season to 67 points or less.
- In 45 years, Kentucky has 92 wins over ranked opponents, including 51 of those wins coming under Mitchell.
- Matthew Mitchell became UK WBB's all-time winningest head coach in March of 2013 and now has 291 career wins at UK. Including the storied history of the UK MBB program, he is the fifth Kentucky basketball head coach to win 250 games with the Wildcats joining Adolph Rupp, Joe B Hall, Tubby Smith and John Calipari.

<sup>\*</sup> denotes SEC game; SEC Whip. = SEC Network Whiparound Coverage of all games (full game on SECN+); All game times are EST and subject to change due to TV selection; All home games are ALL CAPS and will be played at Memorial Coliseum unless noted otherwise; & denotes game at Rupp Arena; N1 – SEC Tournament – Greenville, S.C. (Bon Secours Wellness Arena); N2 – NCAA First & Second Rounds – TBD; N3 – NCAA Regionals – Greenville, S.C. (Bon Secours Wellness Arena), Fort Wayne, Ind. (Allen County War Memorial Coliseum), Portland, Ore. (Moda Center), Dallas, Texas (Moody Coliseum); N4 – NCAA Final Four – New Orleans, La. (Smoothie King Center)





## **2019-20 KENTUCKY WBB ROSTER**

	NUMERICAL				
No.	Name	Pos.	Cl.	Ht.	Hometown/High School/Previous College
1	Sabrina Haines	G	RSr.	5-10	Phoenix, Ariz./Desert Vista HS/Arizona State
3	KeKe McKinney	F	Jr.	6-1	Knoxville, Tenn./Fulton HS
5	Blair Green	G	So.	6-0	Harlan County, Ky./Harlan County HS
10	Rhyne Howard	G	So.	6-2	Cleveland, Tenn./Bradley Central HS
11	Deasia Merrill	F	Fr.	6-1	Villa Rica, Ga./Villa Rica HS
12	Amanda Paschal	G	RSr.*	5-7	Brooklyn, N.Y./Chipley HS/Gulf Coast State
14	Tatyana Wyatt	F	Jr.	6-2	Columbus, Ga./Columbus HS
15	Chasity Patterson	G	Jr.	5-5	Houston, Texas/North Shore/Texas
21	Ogechi Anyagaligbo	F	RSr.*	6-1	Miami, Fla./Miami Country Day/Stony Brook
23	Kameron Roach	G	Jr.	5-6	Hopkins, S.C./Lower Richland HS
32	Jaida Roper	G	Sr.	5-6	Memphis, Tenn./Houston HS
34	Emma King	G	Fr.	5-10	Stanford, Ky./Lincoln County HS
44	Nae Nae Cole	C	RSr.*	6-3	Gainesville, Va./Paul VI HS/NC State
44%	Dre'una Edwards	F	So.	6-2	Las Vegas, Nev./Liberty HS/Utah

ALPHABETICAL					
No.	Name	Pos.	Cl.	Ht.	Hometown/High School/Previous College
21	Ogechi Anyagaligbo	F	RSr.*	6-1	Miami, Fla./Miami Country Day/Stony Brook
44	Nae Nae Cole	С	RSr.*	6-3	Gainesville, Va./Paul VI HS/NC State
44%	Dre'una Edwards	F	So.	6-2	Las Vegas, Nev./Liberty HS/Utah
5	Blair Green	G	So.	6-0	Harlan, Ky/Harlan County HS
1	Sabrina Haines	G	RSr.	5-10	Phoenix, Ariz./Desert Vista HS/Arizona State
10	Rhyne Howard	G	So.	6-2	Cleveland, Tenn./Bradley Central HS
34	Emma King	G	Fr.	5-10	Stanford, Ky./Lincoln County HS
3	KeKe McKinney	F	Jr.	6-1	Knoxville, Tenn./Fulton HS
11	Deasia Merrill	F	Fr.	6-1	Villa Rica, Ga./Villa Rica HS
12	Amanda Paschal	G	RSr.*	5-7	Brooklyn, N.Y./Chipley HS/Gulf Coast State
15	Chasity Patterson	G	Jr.	5-5	Houston, Texas/North Shore/Texas
23	Kameron Roach	G	Jr.	5-6	Hopkins, S.C./Lower Richland HS
32	Jaida Roper	G	Sr.	5-6	Memphis, Tenn./Houston HS
14	Tatyana Wyatt	F	Jr.	6-2	Columbus, Ga./Columbus HS
0/ departed places will alt out 2010 20 according to NCAA transfer wiles					

<sup>%</sup> denotes player will sit out 2019-20 season due to NCAA transfer rules

#### **Coaching Staff**

**Head Coach:** Matthew Mitchell (Mississippi State, 1995) – 15th season, 13th as Kentucky Head Coach **Associate Head Coach:** Kyra Elzy (Tennessee, 1999, 2001) – 4th season, 8th at Kentucky

**Assistant Coach:** Niya Butts (Tennessee, 2000; Tennessee Tech, 2002) – 4th season, 9th at Kentucky **Assistant Coach:** Amber Smith (Kentucky, 2011) – 2nd season, 9th at Kentucky (player/support staff)

#### **Support Staff**

Assistant Athletics Director/Women's Basketball: Amy Tilley (Kentucky, 2007; EKU, 2011 & 2014)

Special Assistant to the Head Coach: Lin Dunn (UT Martin, 1969)

Sr. Associate AD/Women's Basketball Admin.: Rachel Baker (Berea College, 1999; Ohio State, 2001)

Director of Recruiting: Aisha Foy (Radford, 2016; Southeast Missouri State, 2018)

Recruiting Assistant: Jackie Clark (Kentucky, 2015; Kentucky, 2017) Director of Player Development: Daniel Boice (Arizona, 2014, 2016) Coaching Video Coordinator: Tony Nakashima (Pacific Union, 2010)

Staff Support Associate: Carrie Marshall (Kentucky, 2003)

Creative Director: Kim Troxall (SCAD, 1994)

Senior Athletic Trainer: Courtney Jones (Purdue, 2001) Nutrition Coach: Monica Fowler (Kentucky, 2010) Team Physician: Dr. Robert Hosey (Virginia Tech, 1989)

Strength & Conditioning Coach: John Spurlock (Hanover College, 2005) Academic Counselor: Tiffany Hayden (Kentucky, 2001; Louisville, 2009) Communications and PR Director: Evan Crane (Kentucky, 2010) Communications and PR Assistant: Cami Moore (Kentucky, 2018)

Equipment Manager: Kortez Wilson (Kentucky, 2014)

#### **BY CLASS**

#### Seniors (5)

Ogechi Anyagaligbo Nae Nae Cole Sabrina Haines Amanda Paschal Jaida Roper

#### Juniors (4)

KeKe McKinney Chasity Patterson Kameron Roach Tatyana Wyatt

#### Sophomores (3)

Dre'una Edwards Blair Green Rhyne Howard

#### Freshmen (2)

Emma King Deasia Merrill

#### **BY HEIGHT**

5-5	Chasity Patterson
5-6	Jaida Roper
	Kameron Roach
5-7	Amanda Paschal
5-10	)Sabrina Haines
	Emma King
6-0	Blair Green
6-1	Ogechi Anyagaligbo
	KeKe McKinney
	Deasia Merrill
6-2	Tatyana Wyatt
	Rhyne Howard
	Dre'una Edwards
6-3	Nae Nae Cole

#### **PRONUNCIATION**

#### Ogechi Anyagaligbo

(oh-GECH-ee on-ya-gull-LEE-bo)

Jaida Roper (JAY-duh)

Tatyana Wyatt (TOT-e-on-uh)

**Amanda Paschal** (PAS-kel)

Rhyne Howard (pronounced like RYAN)

<sup>\*</sup> denotes player has already graduated from UK with a bachelor's degree



## **2019-20 RADIO/TELEVISION CHART**



5-10 - R-Sr. - TR - G Phoenix, Ariz. (Arizona St./Desert Vista HS)



6-1 – Jr. – F Knoxville, Tenn. (Fulton HS)



6-0 - So. - GHarlan County, Ky. (Harlan County HS)



6-2 – So. – G Cleveland, Tenn. (Bradley Central HS)



6-1 – Fr. – F Villa Rica, Ga. (Villa Rica HS)



5-7 – R-Sr. – G Brooklyn, N.Y. (Chipley HS/Gulf Coast St. JC)



6-2 – Jr. – F Columbus, Ga. (Columbus HS)



5-5 – Jr. – T – G Houston, Texas (North Shore HS/Texas)



6-1 - R-Sr. - F Miami, Fla. (Miami County Day HS/Stony Brook)



5-6 – Jr. – G Hopkins, S.C. (Lower Richland HS)



5-6 – Sr. – G Memphis, Tenn. (Houston HS)



5-10 – Fr. – G Stanford, Ky. (Lincoln County HS)



6-3 – R-Sr. – TR – C Gainesville, Va. (NC State/Paul VI HS)



6-2 – So. – F Las Vegas, Nev. (Liberty HS/Utah)



\* sitting out 2019-20 season due to NCAA transfer rules



**Head Coach** 13th Season Louisville, Miss.



Associate Head Coach (8th overall at UK) LaGrange, Ky.



Assistant Coach (9th overall at UK) Americus, Ga.



**Assistant Coach** (9th overall at UK) Winter Haven, Fla.



Asst. AD/Director of Ops. (10th overall at UK) Somerset, Ky.





#### RHYNE HOWARD · 6-2 · SOPHOMORE · GUARD · CLEVELAND, TENN.

- Scored 20+ points in 6 games this season including setting a new career high with 30 points vs. Samford. Leads team with 20.2 ppg and 5.5 rpg.
- Has recorded two double-doubles this season, including 13 points and 11 rebounds at Virginia, Had 14 points and 11 boards vs. The Mount,
- Named SEC Player of the Week on Dec. 10 after scoring 29 points vs. Charlotte and 30 points vs. Samford. Had 26 points vs. UofL (20 in first half).



#### SABRINA HAINES · 5-10 · RS-JUNIOR · GUARD · PHOENIX, ARIZ.

- Is 24-of-51 from 3 this season, including going 4-of-6 from long range against Middle Tennessee for 12 points. Has 10+ points in eight games.
- Led Kentucky in scoring in its win at Virginia with 17 points, adding three rebounds. Has hit at least one 3-pointer in every game this season.
- Played in 75 career games with 38 starts at Arizona State before her third season was cut short after only nine games due to injury.



#### AMANDA PASCHAL · 5-7 · RS-SENIOR · GUARD · BROOKLYN, N.Y.

- Led Kentucky against Middle Tennessee scoring a team-high 16 points with six rebounds and three assists. Had career-high 8 assists against MSU.
- Has 44 assists this season. Recorded a team-best five assists against Charlotte and Winthrop and has led UK in assists five times this season.
- Won a national championship in junior college at Gulf Coast State College. Graduated in May 2019



#### KEKE MCKINNEY · 6-1 · JUNIOR · FORWARD · KNOXVILLE. TENN.

- First career double-double against Stetson with 10 points and 10 rebounds in 32 minutes of play. Leads UK this season with 23 blocks.
- Played 34 minutes against Middle Tenn. with 6 rebounds, 4 blocks and team-best 4 assist. Has 5+ rebounds in 5 games, 7+ points in 6 games. Led UK with 29 blocks while she added 33 steals and 34 assists last season scoring five or more points in 15 games with two 10+ performances.



#### TATYANA WYATT · 6-2 · JUNIOR · FORWARD · COLUMBUS. GA.

- Started 10 games this season averaging 7.9 points and 5.5 rebounds. Career-high tying 10 rebounds against Stetson with nine points.
- Was 5-of-8 from the field and 2-of-3 from 3 against Louisville with 12 points and five rebounds in a season-high 28 minutes of play.
- Strong performance against Winthrop with 10 points and six rebounds going 4-of-8 from the field and 2-of-2 from 3. Is 4-of-7 from 3 this year.



#### BLAIR GREEN · 6-0 · SOPHOMORE · GUARD · HARLAN COUNTY. KY.

- Tied a career high in scoring against Winthrop with 13 points, going 5-of-13 from the field and 2-of-5 from 3 with four rebounds and two steals.
- Scored 12 points vs. Morehead State and Grambling State, marking the first time she has accomplished the feat in consecutive games in her career.
- Was named to the SEC All-Freshman Team after scoring 10 or more points in four games with four or more rebounds in five games.



#### JAIDA ROPER · 5-6 · SENIOR · GUARD · MEMPHIS, TENN.

- Amazing performance vs. Winthrop with a career-high 30 points, going 12-of-13 from the field and 3-of-4 from 3 with four assists.
- Came off the bench to score 13 points with two assists, two steals and one rebound against Mount St. Mary's. Went 6-of-8 from FT line in game.
- Career-high eight assists against Stetson and leads Kentucky with 43 assists this season, adding 13 steals. Scored 10+ in five games.



#### EMMA KING · 5-10 · FRESHMAN · GUARD · STANFORD, KY.

- Played a season-high 17 minutes against Winthrop scoring three points with two rebounds and two assists. Has played in 9 games.
- Came off the bench to play 12 minutes and knocked down two 3s in the season opener vs. Mount St. Mary's. Hit a 3 against Charlotte.
- Led Lincoln County in scoring as a senior averaging 18.5 points and 7.3 rebounds while hitting 44.3 percent from the field and 38.2 percent from 3.



#### CHASITY PATTERSON · 5-6 · JUNIOR · GUARD · HOUSTON, TEXAS

- Mid-year transfer from Texas who will have to sit out the 2018-19 season but be eligible following the fall semester of 2019.
- The top ranked point guard in the class of 2017 according to ESPN.com and the Big 12 Preseason Freshman of the Year last season at Texas.
- Incredible high school career at North Shore High School in Houston where she finished as the school's all-time leading scorer with 3,177 points.



#### OGECHI ANYAGALIGBO · 6-1 · RS-SENIOR · FORWARD · MIAMI. FLA.

- Huge 22 minutes in the post at Middle Tennessee with 10 points and seven rebounds, going 5-of-7 from the field.
- Best game came at Tennessee last season, recording a season-high 13 points on 6-of-7 shooting with three rebounds and a steal.
- Came to UK after winning AEC Rookie of the Year honors at Stony Brook in 2016. Missed 16-17 for transfer rules and 17-18 due to injury.



#### NAE NAE COLE · 6-3 · RS-SENIOR · CENTER · GAINESVILLE, VA.

- Played six minutes against Austin Peay and scored seven points with a rebound going 3-of-4 from the field and 1-of-2 from the free-throw line.
- Played 11 minutes at Virginia her home state scoring four points with one rebound. Was a perfect 4-of-4 from the free-throw line in the game.
- Played in 61 career games for the Wolfpack from 2015 to 2018 averaging 7.0 minutes per game during her career.



#### KAMERON ROACH · 5-6 · JUNIOR · GUARD · HOPKINS. S.C.

- Played in 13 games in 2018-19 seeing 4.2 minutes per game before she tore her Achilles towards the end of 2018-19.
- Is still recovering from the injury last season but should be available for Kentucky closer to league play.
- Saw six minutes in the 2018-19 season opener vs. Alabama State with three steals, four rebounds and recorded her first 3 in a game



#### DEASIA MERRILL · 6-1 · FRESHMAN · FORWARD · VILLA RICA. GA.

- Will miss the 2019-20 season due to an ACL injury in her right knee that she sustained in preseason practice.
- Was a three-time Atlanta Journal-Constitution First-Team All-State performer and was class 5A player of the year as a senior averaging 25.6 points, 15.4 rebounds, 6.3 assists, 5.2 steals and 4.2 blocks per game



#### DRE'UNA EDWARDS · 6-2 · SOPHOMORE · FORWARD · LAS VEGAS. NEV.

- Transfered to UK after her freshman season at Utah averaging 11.6 points and 6.7 rebounds en route to Pac-12 Freshman of the Year honors.
- Scored 20 or more points three times for the Utes, including 18 double-digit scoring games. Had 21 points vs. UCLA and Arizona.
- Will miss the 2019-20 season due to NCAA transfer rules and a torn ACL she sustained at the end of the 2019 season.



#### **NATIONAL POLLS**

#### THE ASSOCIATED PRESS TOP 25 Stanford(27) 9-0 747 UConn(1) 8-0 685 679 Oregon(1) 8-1 Oregon State(1) 9-0 653 **South Carolina** 10-1 633 Louisville 10-1 599 Baylor 8-1 598 549 Florida State 10-0 NC State 10-0 497 10 UCLA 9-0 459 Texas A&M 447 9-1 Indiana 10-1 422 12 8-2 398 13 Maryland Kentucky 10-1 361 15 Mississippi State 8-2 333 DePaul 9-1 314 16 17 Gonzaga 9-1 256 18 Arizona 10-0 242 19 Michigan State 7-2 153 20 Missouri State 9-1 151 21 **Arkansas** 10-1 123 West Virginia 7-1 115 22 23 Tennessee 8-1 100 Michigan 9-1 77 25 South Dakota 45

USA TODAY/COACHES PRESEASON TOP 25

Other UK opps receiving votes: n/a

	OSA TODAT/COACHES PRESEA	SON TOP 2			
1	Stanford(27)	9-0	769		
2	UConn(3)	9-0	737		
3	Oregon	9-1	706		
4	Oregon State(1)	9-0	687		
5	Baylor	8-1	640		
6	South Carolina	10-1	613		
7	Louisville	10-1	605		
8	Florida State	10-0	550		
9	NC State	10-0	524		
10	UCLA	9-0	489		
11	Maryland	8-2	417		
12	Texas A&M	9-1	409		
13	Kentucky	10-1	404		
14	Indiana	10-1	367		
15	Mississippi State	9-2	360		
16	DePaul	9-2	299		
17	Missouri State	9-1	274		
18	Gonzaga	9-1	272		
19	Arizona	10-0	221		
20	Arkansas	10-1	172		
21	South Dakota	11-1	142		
22	Michigan	9-1	120		
23	Michigan State	7-2	85		
24	Tennessee	8-1	68		
25	West Virginia	7-1	58		
Oth	Other UK opps receiving votes: LSU 2				

WEEK-BY-WEEK

Jan. 21

Jan. 28 Feb. 4 Feb. 11 Feb. 18 Feb. 25 March 4 March 11

March 18

DATE	AP	COACHE
Preseason	13	16
Nov. 12	13	
Nov. 19	13	14
Nov. 26	14	14
Dec. 3	15	14
Dec. 10	14	11
Dec. 17	14	13
Dec. 24		
Dec. 31		
Jan. 7		
lan 14		

## BY THE BIG BLUE NUMBERS

wins in Kentucky Women's Basketball history

career points for Rhyne Howard, needing 253 more to join 1K club

wins for Kentucky in historic Memorial Coliseum

wins by Coach Mitchell in his 13 seasons at Kentucky

3-pointers hit in 2018-19 which ranked second most in UK history

percent graduation rate under Coach Mitchell

number of ranked teams UK had defeated under Coach Mitchell

players have received All-SEC honors under Coach Mitchell

straight semesters with a overall team GPA above a 3.0

straight seasons ranking top 25 in national attendance

NCAA Tournament appearances under Coach Mitchell

Sweet 16 appearances under Coach Mitchell



#### KENTUCKY'S RECORD WHEN ...

	KENTUCKY'S RECORD	WHEN	
ľ		ALL	SEC
	Leading or tied at halftime	9-1	0-0
	Trailing at halftime	1-0 3-0	0-0 0-0
	Shoot 50 percent or higher Shoot 60 percent or higher	0-0	0-0
	Shoot less than 50 percent	7-1	0-0
	Shoot higher percentage than opp.	8-0	0-0
	Shoot lower percentage than opp	2-1	0-0 0-0
	Opp. shoot worse than 50 percent Opp. shoot 50 percent or higher	10-0 0-1	0-0
	Opp. shoot 60 percent or higher	0-0	0-0
	Score less than 60 points	1-0	0-0
	Score 60 or more points Score 70 or more points	9-1 6-0	0-0 0-0
	Score 80 or more points	4-0	0-0
	Score 90 or more points	1-0	0-0
	Score 100 or more points	0-0	0-0
	Opp. score 30 or less points Opp. score 40 or less points	0-0 3-0	0-0 0-0
	Opp. score 50 or less points	7-0	0-0
	Opp. score 60 or less points	10-0	0-0
	Opp. score 70 or less points	10-1	0-0
	Opp. score 80 or less points	10-1 0-1	0-0 0-0
	Opp. score 60 or more points Opp. score 70 or more points	0-1	0-0
	Opp. score 80 or more points	0-0	0-0
1	Opp. score 90 or more points	0-0	0-0
ľ	Outrebound or same as opponent Outrebounded by opponent	8-0 2-1	0-0 0-0
	Commit fewer turnovers than opp.	9-1	0-0
	Commit same turnovers as opp.	0-0	0-0
	Commit more turnovers than opp.	1-0	0-0
	Commit single digit turnovers Force 20 or more turnovers	2-1 9-0	0-0 0-0
	Force 25 or more turnovers	3-0	0-0
П	Make 6 or more 3-pointers	8-1	0-0
	Make 5 or fewer 3-pointers	2-0	0-0
	Opp. make 6 or more 3-pointers Opp. make 5 or fewer 3-pointers	3-0 7-1	0-0 0-0
		1-1	0-0
	Game decided by 10 pts or less: Game decided by 1-5 pts:	1-1	0-0
	Game decided by 6-10 pts:	0-0	0-0
ľ	Game decided by 11-15 pts: Game decided by 16+ pts:	1-0 8-0	0-0 0-0
	Overtime games:	0-0	0-0
ľ	Televised games:	9-1	0-0
	SEC Network+ ESPNU	7-0 0-0	0-0 0-0
	ESPN2	0-0	0-0
	ESPN+	1-0	0-0
	SEC Network ESPN	0-0 0-1	0-0 0-0
	ACC Network Extra	1-0	0-0
	Games vs. AP ranked opponents:	0-1	0-0
	Games vs. AP Top 10	0-1	0-0
	Games following a loss: Games following a win:	0-0 9-1	0-0 0-0
	More points in the paint than opp.:	6-0	0-0
ı	Fewer points in the paint than opp.:	1-1	0-0
	Same points in the paint than opp.:	3-0	0-0
	More points off turnovers: Fewer points off turnovers:	9-1 1-0	0-0 0-0
	Same points off turnovers:	0-0	0-0
	More bench points than opp.:	5-0	0-0
	Fewer bench points than opp.: Same bench points as opp.:	5-1 0-0	0-0 0-0
1	More 2nd-chance points than opp.:	9-0	0-0
П	Fewer 2nd-chance points than opp.:	1-1	0-0
	Same 2nd-chance points as opp.:	0-0	0-0
	One UK player scores 10+: Two UK players score 10+:	0-0 3-0	0-0 0-0
	Three UK players score 10+	4-1	0-0
	Four UK players score 10+:	1-0	0-0
	Five UK players score 10+:	2-0	0-0
	Six UK players score 10+: Seven UK players score 10+:	0-0 0-0	0-0 0-0
	Eight UK players score 10+:	0-0	0-0
	On Monday:	0-0	0-0
	On Tuesday: On Wednesday:	2-0 4-0	0-0 0-0
	On Thursday:	1-0	0-0
1	On Friday: ´	0-0	0-0
	On Saturday:	1-0	0-0
	On Sunday: In November:	2-1 6-0	0-0 0-0
	In November: In December:	6-0 4-1	0-0
	In January:	0-0	0-0
	In February:	0-0	0-0
	In March: In April:	0-0 0-0	0-0 0-0
1	to the time to	5.0	3 3

#### **GAME NOTES**

#### **SCOUTING CALIFORNIA**

- California enters Saturday's game with a 7-2 record, including a 6-0 mark at home and 1-2 record on the road. After dropping their first two games of the season at Harvard and at top-five ranked UCONN, the Golden Bears have won seven straight including taking down top-25 ranked Arkansas at Haas Pavilion in late November. Cal's other wins are against UC Riverside, San Diego State, North Carolina Central, Long Beach St., Boston and Santa Clara.
- In its last game against Santa Clara, Cal was paced by senior guard Jaelyn Brown, who scored 26 points with 11 rebounds. Freshman forward Evelien Lutje Schiph scored 19 points with nine rebounds while senior center Chen Yue scored 10 points with 10 rebounds, adding a block. The Golden Bears went 0-of-10 from long range in the game but 15-of-20 from the free-throw line and only had four turnovers.
- On the year, California is averaging 72.9 points per game hitting 43.1 percent from the field and 34.8 percent from long range. Cal is limiting teams to just 62.0 points per game, 38.5 percent from the field and 27.4 percent from 3. On top of Cal's 9.4 rebounding margin, it is averaging 14.4 turnovers per game while forcing opponents into 14.8 miscues.
- Brown leads the team in scoring with 15.2 points per game adding 6.8 rebounds per game, while junior forward Alaysia Styles is averaging 10.8 points and 5.1 rebounds per game.
   Senior guard Sara Anastasieska has hit a team-high 13 3s while senior center CJ West is averaging 9.6 points and a team-best 8.0 rebounds per game. Freshman guard Leilani McIntosh leads the team with 41 assists and 24 steals.

#### **SERIES HISTORY VS. CALIFORNIA**

Sunday will be the second all-time meeting between the two teams in women's basketball
with Cal winning the first meeting 62-52 in Lexington on Dec. 21, 2017.

#### **SERIES HISTORY VS. CURRENT ALIGNMENT OF PAC-12**

- Kentucky is 8-10 all-time against a team from the current alignment of the Pac-12. Cal is the only Pac-12 team that UK is scheduled to face this season.
- This is the fifth straight year that the Wildcats have played a team from the Pac-12 in regular season non-conference play. The run started vs. Arizona State and Colorado in 2015-16 and 2016-17, before it faced Washington State and Cal in 2017-18 and UCLA in 2018-19.

#### LAST TIME VS. CALIFORNIA

- Maci Morris scored 21 points and grabbed eight rebounds, but Kentucky lost to No. 24 California 62-52 on Dec. 21, 2017 at Memorial Coliseum.
- Tatyana Wyatt added 10 points, while Alyssa Rice led all players with 10 rebounds in the game. Kentucky controlled the glass, grabbing 43 rebounds to just 31 for Cal. The Wildcats had 25 offensive rebounds, leading to 19 second-chance points, while Cal had just eight second-chance points. Kentucky also got 20 bench points, while Cal had just one.
- Cal had four players in double figures, including 17 points from Asha Thomas and 15 from Mikayla Cowling. Kianna Smith had 14 points while Penina Davidson had 13. Cal went 21-of-44 from the field and 8-of-14 from long range in the game.

#### **BEST STARTS UNDER MITCHELL**

- Kentucky started its season with 10 straight wins for the fifth time under Matthew Mitchell.
   The best start to a season under Mitchell has been 11-0 three times. Below is a look at the best starts under Mitchell and how the season ended.
- 2019-20: UK started 10-0 before falling to Louisville at Rupp Arena.
- 2015-16: UK started 11-0 before falling to Auburn to start league play. The Wildcats finished 25-8, 10-6 SEC that season and lost to Washington in the Sweet 16 at Rupp Arena.
- 2013-14: UK started 11-0 before falling to No. 2/2 Duke at Rupp Arena. The Wildcats finished 26-9, 10-6 SEC that season and lost to Baylor in the Sweet 16 in South Bend.
- 2011-12: UK started 10-0 before falling to No. 3/3 Notre Dame on the road. The Wildcats finished 28-7, 13-3 SEC and won the league regular-season title before falling to UCONN in the Elite Eight in Kingston, R.I.
- 2009-10: UK started 11-0 before falling at Middle Tennessee. The Wildcats went 28-8, 11-5 SEC that season and lost to Oklahoma in the Elite Eight that year in Kansas City.

#### STRONG EFFORT VS. LOUISVILLE NOT ENOUGH

- In front of 11,256 fans at Rupp Arena, Kentucky put together a strong effort against No. 7
   Louisville including a 40-31 lead at halftime before falling in the final seconds, 67-66.
- Rhyne Howard scored 26 points 20 in the first half to be the game's leading scorer. The sophomore guard had a 3 pointer at the buzzer that bounced off the back of the rim that would have won the game. Two other Wildcats scored in double figures with Sabrina Haines



- scoring 12 points and going 3-of-6 from 3, while Tatyana Wyatt also had 12 points going 5-of-8 from the field with two 3s.
- Kentucky had its biggest lead of the game at 55-45 with just over 3:00 to go in the third quarter before the Cardinals went on a 17-2 run over the next 8:00 of play to put them in the driver's seat for the win.

#### HISTORIC NIGHT IN A HISTORIC VENUE VS. WINTHROP

- It was the Jaida Roper show for Kentucky in its win vs. Winthrop on Wednesday in Rupp Arena as the senior guard scored a career high 30 points doubling her previous high of 15. Roper went 12-of-13 from the field in the game for 92.3% which is the third best field-goal percentage by a player in a single game in program history. Roper is the first UK player to hit over 90 percent from the field in a game since Jennifer Humphrey vs. Mississippi State on Jan. 25, 2007.
- As a team, Kentucky scored a season-best 91 points and went 33-of-63 from the field and 13-of-23 from long range. The 13 3s made were one off the most 3s made in a game in program history, while UK hit 11 3-pointers in the first half which tied the program record for most 3s hit in the first half. UK also hit 11 3s against Detroit on Dec. 1, 1993. UK hit 13 3s last season against Southern.

#### **DEPTH EVIDENT EARLY FOR WILDCATS**

- In Kentucky's season opener against Mount St. Mary's, three Wildcats Rhyne Howard,
  Tatyana Wyatt and Jaida Roper scored in double figures. Against Middle Tennessee, UK
  also had three players in double figures in Sabrina Haines, Amanda Paschal and Ogechi
  Anyagalgibo. It marked the first time since 2015-16 that the Wildcats have had three or more
  different players score in double figures in its first two games of the season.
- UK currently has 10 players who are healthy and eligible to play and all 10 have scored at least 15 points this season. Eight of the 10 have scored 10+ in at least one game.
- UK had five players score in double figures against Austin Peay and Winthrop and have had three or more players in double figures in seven of its 10 games this season.
- Roper was the second UK player this season to score 30 or more points after Howard scored
  a career-high 30 in Kentucky's win vs. Samford. It is the first time since 2009-2010 (Victoria
  Dunlap, Adia Mathies), that Kentucky has had at least two different players score at least 30
  points in a game in the same season. It is the first time two different players have scored 30
  points in consecutive games since Karen Mosley and Leslie Nichols in 1983.
- Kentucky scored 50 bench points against Winthrop marking the first time UK has scored 50 bench points in a game since it had 50 against East Tennessee State in the first round of the NCAA Tournament on March 20, 2015.

#### OFFENSE COMING TOGETHER AT RIGHT TIME

- The home stretch for Kentucky has brought the Wildcat offense back to life after a slow start to the season offensively in its first four games. During the seven-game homestand, UK has bested or tied its season high in points five times. The stretched started with 79 points against Morehead State before 81 points against Grambling State and Austin Peay. UK scored 86 points against Charlotte, who was 6-1 to start the game and has two wins over Power 5 schools in Boston College and Wake Forest, before 79 points against Samford. UK posted a season-high 91 points against Winthrop.
- Against Austin Peay, UK shot a season-best 56.7 percent from the field with 21 assists.
   Against Charlotte, UK scored 29 points in the first quarter, which was the most in a first
   quarter this season and the second most in any quarter this year before the Wildcats busted
   open the gates against Winthrop with 32 first-quarter points. The 32 points were the most in
   any quarter this season for UK. UK had a season-best 23 assists against Samford.
- UK scored 54 first-half points against Winthrop, which was a season high.
- In its last 28 quarters of play, the Wildcats have scored 20 or more points in 16 quarters.
- In the last seven games, UK is hitting 48.6 percent from the field. The Wildcats have also hit 69
  3-pointers during that stretch and posted a combined 126 assists with just 78 turnovers. UK has
  had 40+ first-half points in each of the last seven games and had 20+ point halftime leads in six
  of those games. Prior to 79 points against Samford, this was the first time UK has scored 80 or
  more points in three straight games since 2015-16.
- Howard has been huge during the stretch, averaging 23.1 points per game, hitting 46.7 percent from the field, 42.6 percent from 3 and going 25-of-30 from the free-throw line.

#### **IT'S RAINING 3S!**

- After a slow start, UK has found its range from outside siting 92-for-244 from 3-point range
  this season for 37.7 percent. The 92 makes ranks top-15 nationally and second in the SEC,
  while the percentage also ranks first in the league and top-20 nationally.
- The Wildcats have hit 10 or more 3s in four straight games for the first time in program

#### **KENTUCKY UNDER COACH MITCHELL**

(2007-Present) Home Games	Tota
Memorial Coliseum	168-31
Rupp ArenaRoad Games	9-10
Neutral Sites	
SEC Games: Home	. 119-70
RoadRegular season, non-conference	112 21
Home	107-10
Road	26 21
Neutral	
vs. ranked teams in non-conference	12-16
SEC Tournament	
NCAA Tournament	17-9
WNIT	3-2
Leading or tied at halftime	
Trailing at halftime	55-100
Trailing at halftimeShoot 50 percent or higher	50-5
Shoot less than 50 percent	239-121
Shoot higher percentage than opp	. 161-17
Shoot lower percentage than opp	74-107
Shooting same percentage as opp	2-2
Opp. shoots worse than 50 percent	. 281-86
Opp. shoots 50 percent or higher	10-40
Score fewer than 60 points	24-50
Score 60 or more points	. 261-72
Score 70 or more points	. 190-30
Score 80 or more points	
Score 90 or more points	44-1
Score 100 or more points	
Opp. scores 30 or fewer points	
Opp. scores 40 or fewer points	23-0
Opp. scores 50 or fewer points	71-1
Opp. scores 60 or fewer points	172-13
Opp. scores 70 or fewer points	. 249-47
Opp. scores 80 or fewer points	
Opp. scores 60 or more points	
Opp. scores 70 or more points	38-72
Opp. scores 80 or more points	
Opp. scores 90 or more points Outrebounds or same as opponent	
Outrebounded by opponent	96-82
Commits fewer turnovers than opp	230-66
Commits same turnovers as onn	4-10
Commits same turnovers as opp	48-50
Force 30 or more turnovers	35-1
Makes 6 or more 3-pointers	159-39
Makes 5 or fewer 3-pointers	133-88
Game decided by 10 pts or fewer:	110-72
Game decided by 1-5 pts:	54-34
Game decided by 11-15 pts:	43-24
Game decided by 16+ pts:	. 134-22
Overtime games	11-5
Televised games	. 201-93
Games vs. ranked opponents	51-70
Games vs. top 10 ranked opponents	16-44
Games following a loss	
Games following a win	
More points in the paint than opp	. 203-32
Fewer points in the paint than opp	
Same points in the paint than opp	
More bench points than opp	
Fewer bench points than opp	
Same bench points as opp.	4-3
More 2nd-chance points than opp	194-61
Fewer 2nd chance points than opp	
Same 2nd-chance points as opp	
On Monday On Tuesday	
On Wednesday	
On Thursday	
UII IIIUI JUQY	77-20
On Friday	37-8
On FridayOn Saturday	37-8 29-12
On Friday On Saturday On Sunday	37-8 29-12 99-51
On Friday On Saturday On Sunday In November	37-8 29-12 99-51 74-9
On FridayOn Saturday	37-8 29-12 99-51 74-9 56-23
On FridayOn Saturday	37-8 29-12 99-51 74-9 56-23 66-37
On Friday On Saturday On Sunday In November In December In January	37-8 29-12 99-51 74-9 56-23 66-37 54-32
On Friday	37-8 29-12 99-51 74-9 56-23 66-37 54-32



#### WOMEN'S BASKETBALI

SEC STAI	NDINGS	(12/18/1	L9)
Team	SEC	Pct.	All
Arkansas	0-0	.000	10-1
Kentucky	0-0	.000	10-1
South Carolina	0-0	.000	10-1
Texas A&M	0-0	.000	9-1
Tennessee	0-0	.000	8-1
Mississippi State	0-0	.000	9-2
LSU	0-0	.000	8-2
Alabama	0-0	.000	8-3
Georgia	0-0	.000	7-3
Florida	0-0	.000	7-3
Vanderbilt	0-0	.000	7-3
Ole Miss	0-0	.000	6-5
Auburn	0-0	.000	5-5
Missouri	0-0	.000	3-8
# - Regular season c	hampions		

#### **CAREER DOUBLE-DOUBLES**

#### TATYANA WYATT: 1 CAREER (0 SEASON)

2017-18 (1)

20 points, 10 rebounds vs. Evansville, 12-5-17

## KEKE MCKINNEY: 1 CAREER (1 SEASON)

2019-20 (1)

^ - Tournament champions

10 points, 10 rebounds vs. Stetson, 11-13-19

#### RHYNE HOWARD: 7 CAREER (2 SEASON) 2019-20 (1)

14 points, 11 rebounds vs. Mount St. Mary's, 11-5-19 13 points, 11 rebounds at Virginia, 11-16-19 2018-19 (5)

25 points, 12 rebounds vs. North Carolina, 11-24-18

17 points, 10 rebounds vs. Morehead State, 11-28-18

25 points, 10 rebounds at Louisville, 12-09-18 20 points, 11 rebounds vs. Ole Miss, 1-13-19

18 points, 14 rebounds vs. Arkansas, 2-17-19

son-best 13 against Winthrop. Kentucky had 10 3s against UofL. UK has already hit 10 or more 3s in six games this season. Kentucky hit 10 or more 3s in seven games last season. In the last six games, UK is 59-of-142 from 3 for 41.5 percent. During that stretch, Howard

• In the last six games, UK is 59-of-142 from 3 for 41.5 percent. During that stretch, Howard is 22-of-49, Haines is 13-of-30, Roper is 9-of-20 and Green is 7-of-17.

history. The stretch started with 10 against Charlotte before 11 against Samford and a sea-

- Overall this year, Howard leads UK with 31 3s made for 37.3 percent. She ranks top-20 nationally in total 3s made and second in the league in 3s made and 3s per game and is fifth in 3-point percentage. Haines is 24-of-51 from long range for 47.1 percent, which ranks first in the league and top-25 nationally.
- Kentucky shot 36.4 percent from 3 last season which was the fourth-best 3-point field goal
  percentage for a season in program history and the second best ever during Coach Mitchell's
  tenure. UK hit 234 3-pointers, which was the second most in a season in program history.
  Currently, UK is on track to hit 234 3s this season.

#### **DEFENSE POWERING CATS EARLY**

- The Kentucky defense has been fantastic to start the season. UK has allowed just 47.5 points
  per game which ranks third nationally and first in the SEC. UK is the only team in the league
  to limit every team they have played this season to 67 points or less. UK limited the first 10
  opponents they played this season to 54 points or less, which was a new program record.
- In 44 quarters of play this season, UK has limited its opponent to 10 points or less in 17 quarters and 12 points or less in 30 quarters.
- Teams are shooting just 34.8 percent from the field against UK and 24.4 percent from long range against the Wildcats. UK's field-goal percentage defense and 3PFG defense ranks top-40 nationally and top four in the SEC.
- Against Grambling State, UK limited the Tigers to a season-low 35 points. The Tigers scored
  five points in the second quarter and six points in the third quarter, marking the second and
  third lowest quarter scoring output in a game this season.
- Austin Peay entered the Dec. 1 game vs. Kentucky averaging 79.5 points per game with the Wildcats holding the Govs to just 52 points.
- UK held Charlotte who has two wins over Power 5 schools and entered the game averaging 69 points per game to a season-low 39 points. The Wildcats locked down Winthrop on defense, allowing just 36 points with the Eagles hitting just 29.8 percent from the field and 16.7 percent from long range. UofL's 67 points was its second fewest this season.

#### **TURNOVERS TELL THE TALE**

- In 11 games, Kentucky has forced 256 turnovers and scored 272 points off turnovers. The
  points off turnovers stats comprises 33 percent of UK's total points.
- UK ranks fourth nationally and first in the SEC in turnover margin at 10.45 per game while it is also top-15 nationally and first in the SEC in turnovers forced per game at 23.27.
- UK has scored 20 or more points off turnovers in nine games and has forced 20 or more turnovers in every game by two (Samford 18; Louisville 15).
- Against Morehead State, UK forced 25 turnovers and scored 35 points off those miscues. The Wildcats forced 25 turnovers vs. Grambling State.
- Against Winthrop, UK forced a season-high 35 turnovers and scored a season-high 46 points
  off turnovers. The 46 points scored off turnovers was the most for UK since scoring 51 points
  off turnovers vs. Alabama State in the season opener last year.

#### **KENTUCKY IN THE SPECIALTY STATS**

UK's success the past few seasons could be attributed to its edge in the specialty stats.
 Below is a look at how UK has used these typically very important stats to its advantage:

Points in the Paint UK 292, Opps. 250
Points off Turnovers UK 272, Opps. 122
Second-Chance Points UK 135, Opps. 98
Fast Break Points UK 72, Opps. 65
Bench Points UK 250, Opps. 218

#### NOW SLOWING HOWARD DOWN - SEC PLAYER OF THE WEEK (12/10)

- It has been a strong start to the 2019-20 season for the reigning national freshman of the
  year as she is averaging 20.2 points per game with 5.5 rebounds per game, 27 assists, 11
  blocks and 25 steals. Howard ranks second in the SEC and 13th nationally in field-goals made,
  sixth nationally and second in the SEC in total points, 15th nationally and second in the SEC
  in points per game and 18th nationally and second in the SEC in 3s made.
- Howard has scored 20+ points six times this year and became the first Mitchell player to post 20+ points five times in the first nine games of a season. She also has two double-doubles with 14 points and 11 rebounds vs. The Mount and 13 points and 11 rebounds at UVA.
- Howard shined against Charlotte and Samford earning SEC Player of the Week honors on Dec. 10 for the first time in her career. After tying her career high in points with 29 against



Charlotte, Howard set a new high the following game vs. Samford with 30 points. Against Charlotte, Howard went 10-of-18 from the field and 7-of-8 from the free throw line, adding seven rebounds and four steals. She followed that performance by going 11-of-19 from the field and 5-of-8 from 3 against Samford with six rebounds, three assists and three steals.

- Howard has 747 career points, needing 253 more to join the 1,000 point club. Although she
  will not become the fastest to 1,000 career points in program history Valerie Still did it in
  44 games (!!!) she needs to average just 12 points over the next 23 games to become the
  second fastest to 1,000 career points (Leslie Nichols scored 1,000 in 66 games).
- In 43 career games (she missed one game last season due to injury), Howard is already the leading career point scorer on the team and also has recorded some impressive numbers:
  - \* Hit at least one 3-pointer in 38 career games
  - \* Made three or more 3-pointers in 16 games
  - \* Made five or more 3-pointers in 7 games
  - \* Scored 10+ points in 36 games
  - \* Scored 15+ points in 28 games
  - \* Scored 20+ points in 16 games
  - \* Led UK in scoring in 24 games
  - \* Led UK in rebounding in 23 games

#### MCKINNEY, WYATT KEY IN POST FOR UK

- Kentucky's two junior posts KeKe McKinney and Tatyana Wyatt have been key to the Wildcats' success this season. Both figure to get a majority of the post minutes for the Wildcats. McKinney is averaging 27.9 minutes per game while Wyatt is averaging 18.7. McKinney has started every game while Wyatt has started every game but one.
- Both players have played great so far this season. McKinney is posting 7.0 points and 4.5 rebounds per game while she recorded her first career double-double against Stetson with 10 points and 10 rebounds. McKinney led Kentucky with four assists against Middle Tennessee. The forward missed the final minutes of the UVA game due to injury but returned and started against Morehead State. She has a team-best 23 blocks this season, which ranks high nationally and has recorded four or more blocks in three games.
- Wyatt scored 10 points in the opener with five rebounds and followed with seven points and five rebounds against Middle Tennessee. The junior nearly had a double-double against Stetson with 10 rebounds and nine points and Morehead with 10 points and eight rebounds. Wyatt has scored seven or more points in seven games and has five or more rebounds in seven games. Against UofL, she scored 12 points with five rebounds hitting two 3s. She is averaging 5.5 rebounds and 7.9 points per game this season.

#### HAINES FITTING RIGHT IN FOR CATS

- Sabrina Haines has been a perfect fit for the Wildcats so far, sitting second on the team with 11.6 points per game. Haines is 24-of-51 from long range for 47.1 percent, while she is averaging 4.7 rebounds per game with 23 assists. She has hit a 3 in every game.
- Haines started her season with seven points and eight rebounds against Mount St. Mary's, while she had 12 points going 4-of-6 from the 3-point line against Middle Tennessee. After recording eight points and six rebounds against Stetson, Haines led Kentucky in scoring at Virginia with 17 points, going 6-of-12 from the field and 2-of-4 from long range. She had 14 points and five rebounds against Morehead State. Against Charlotte, Haines scored 16 points going 3-of-4 from long range with five rebounds and three assist. She had 12 points with four rebounds against Samford, going 4-of-4 from the free-throw line.

#### **KENTUCKY RANKED INSIDE TOP 20 IN BOTH MAJOR POLLS**

- For the 11th time under head coach Matthew Mitchell, UK began the season ranked or receiving votes in the Associated Press Top 25 and/or USA Today/Coaches' Top 25. The Wildcats sit at No. 14 in the AP listing while they are No. 13 in the coaches' poll.
- In the AP poll, UK will face No. 5 South Carolina (twice), No. 15 Mississippi State, No. 11 Texas A&M, No. 23 Tennessee and No. 21 Arkansas. In the coaches' poll, UK is scheduled to play No. 6 South Carolina (twice), No. 15 Mississippi State, No. 12 Texas A&M, No. 24 Tennessee, No. 20 Arkansas and LSU, who is receiving votes.
- Tennessee, South Carolina and Mississippi State will all make trips to Lexington this season, setting the stage for some of the biggest games of the season to happen in front of the Big Blue Nation.
- UK started the season ranked No. 13 in the AP poll and No. 16 in the coaches' poll, which
  was the highest preseason rankings for the Wildcats since the 2014-15 team started at No.
  11 in the AP Top 25 and No. 10 in the Coaches' Top 25. UK has finished its season ranked in
  the top 25 of both major listings nine of the last 10 seasons under Mitchell.
- Kentucky has been a mainstay in the AP poll over the last 10 years. In the last 200 polls, the Wildcats have been ranked or receiving votes 183 times only being left out of 17 polls.

20-POINT SCORING GAMES					
RHYNE	HOWARD	16			
29	vs. Southern	11/11/18			
20	vs. UCLA	11/23/18			
25	vs. North Carolina	11/24/18			
25	at Louisville	12/09/18			
25	vs. Murray State	12/21/18			
20	vs. Ole Miss	1/13/19			
21	at Texas A&M	1/27/19			
23	at Alabama	2/11/19			
25	vs. Missouri	3/8/19			
21	at NC State	3/25/19			
24	vs. Stetson	11/13/19			
24	vs. Morehead State	11/21/19			
27	vs. Grambling State	11/26/19			
29	vs. Charlotte	12/04/19			
30	vs. Samford	12/08/19			
26	vs. Louisville	12/15/19			
TATYAN	IA WYATT	1_			
20	vs. Evansville	12/5/17			
JAIDA R	OPER	1			
30	vs. Winthrop	12/11/19			

#### **2019-20 HONORS**

#### RHYNE HOWARD

- Citizen Naismith Trophy Top 50 Watch List
- John R. Wooden Award Top 30 Watch List
- Cheryl Miller Award Preseason Watch List
- WBCA Preseason Wade Watch List
- Preseason All-SEC First Team (league media)
- Preseason All-SEC First Team (league coaches)
- USBWA Ann Meyers Drysdale Award Watch List
- SEC Player of the Week (12/10/19)



		START	ING LINEUP	RECORDS		
Team	G	G	G	F	F	Result
Mt. St. Mary's	Paschal	Haines	Howard	McKinney	Wyatt	W, 67-44
Middle Tenn.	Paschal	Haines	Howard	McKinney	Wyatt	W, 67-52
Stetson	Paschal	Haines	Howard	McKinney	Wyatt	W, 67-48
Virginia	Paschal	Haines	Howard	McKinney	Wyatt	W, 50-47
Morehead St.	Paschal	Haines	Howard	McKinney	Wyatt	W, 79-54
Grambling St.	Paschal	Haines	Howard	McKinney	Wyatt	W, 81-35
Austin Peay	Paschal	Haines	Howard	McKinney	Anyagaligbo	W, 81-52
Charlotte	Paschal	Haines	Howard	McKinney	Wyatt	W, 86-39
Samford	Paschal	Haines	Howard	McKinney	Wyatt	W, 79-49
Winthrop	Paschal	Haines	Howard	McKinney	Wyatt	W, 91-36
Louisville	Paschal	Haines	Howard	McKinney	Wyatt	L, 67-66
Cal						
S. Carolina						
Tennessee						
Alabama						
Florida						
Texas A&M						
LSU						
Auburn						
Missouri						
Florida						
Alabama						
Arkansas						
Miss. State						
Ole Miss						
S. Carolina						
Georgia						
Vanderbilt						

Μ	17	ונם	ΑI	NE	O	RIN	1 A	ТΙ	o	N

#### CREDENTIAL REQUESTS

Requests for media credentials and parking passes for 2019-20 Kentucky WBB home games should be made to Evan Crane at wesley.crane@uky.edu. Requests for UK away games should go to the media relations office of the home team.

#### **UK WEBSITE -- UKATHLETICS.COM**

Visit the official University of Kentucky Athletics web site at ukathletics.com. The official Southeastern Conference web site is secsports.com.

#### **GET LIVE STATS ON YOUR LAPTOP!**

The University of Kentucky has partnered with StatBroadcast Systems to provide stats technologies, namely its StatMonitr wireless stat monitors and online media stats, at Kentucky home women's basketball games this season. To access live game stats on your personal laptop, go to: http://kentucky.statbroadcast. com. The password is gocats 1920.

#### **UK MEDIA CONFERENCE**

Each game week in the UK Media Room head coach Matthew Mitchell will hold a press conference to discuss the upcoming game. Selected players are available following the press conference. Check with UK media relations for exact times and dates. Selected quotes from the media conference are available via ukathletics.com.

#### WFFKDAY INTERVIEWS

9-1

1-0

Interview Policies-General — All interviews with Kentucky women's basketball players or staff members must be arranged through the Athletics Communication and Public Relations office. Media should never contact a player or coach directly. In accordance with NCAA time management legislation, player interview requests must be submitted by Sunday at noon for the following week. Team locker rooms, and other team quarters are private team areas. Media members are not permitted in these areas unless accompanied by appropriate University personnel.

#### POST GAME INTERVIEWS

The visiting team coach and select players will be available in the Memorial Coliseum media room following a 10-minute cooling off period. UK's Matthew Mitchell will follow the visiting coach and UK players will be last. A member of the Athletics Communication and Public Relations staff will solicit media requests for players at the final media timeout. After the game, those players will be escorted to the interview area along with their coaches by a member of that school's media relations office as well as a representative of Athletics Communications and Public Relations, Quotes will be available for all working media in the Athletics Communications and Public Relations office and on the official UK web site, ukathletics.com.

#### PRACTICE SCHEDULE

Practice usually runs from 3:30 - 6 p.m. ET in the Joe Craft Center. Practices are open to the media. However, we ask you to please call in advance due to changing practice schedules during the season. Contact Evan Crane for further information.

#### **COMEBACK CATS**

Howard

Howard

McKinney

McKinney

Wyatt

Anyagaligbo

The Cats are 95-59 (.616) in "close games" (games decided by 10 points or fewer) under Matthew Mitchell.

#### BIGGEST COMEBACKS

**Paschal** 

**Paschal** 

bold indicates last starting lineup used

1.

- Miami (Ohio), 53-34, 16:27 in second half, (won, 77-71) 11/21/00 1. -19
- Miami (Ohio), 14:35 in second half, (won, 108-102, OT) 12/21/02 2. -18
  - MTSU, 31-13, 3:54 in first half (also down 46-29, 14:29 in 2nd half) (won, 68-66) 1/8/89 -18
- Oregon State, 38-21, 2:29 in first half (won 73-70) 11/25/04 4. -17

Haines

Haines

- -17 WKU, 30-47, 17:09 in second half, (won 76-63) 12/22/03
- -17 Villanova, 19-2, 11:52 in first half (won 63-54) 12/29/96 -16 Louisville, 32-16, 6:44 in first half (won 77-68) 12/7/14
- -16
- South Carolina, 30-46 in second half, (won, 78-74) 2/14/13
- Vanderbilt, 53-37, 11:19 in second half (won, 74-68) 1/6/89 -16
- -16 Ole Miss, 24-8, 6:51 in first half (won, 69-61) 2/8/07
- 11. -15 Mississippi State, 54-39, 15:18 in second half (won, 76-67) 3/6/15

#### **BIGGEST COMEBACKS IN THE MITCHELL ERA**

- Louisville, 32-16, 6:44 in first half (won 77-68) 12/7/14 -16 1.
  - -16 South Carolina, 30-46 in second half, (won, 78-74) 2/14/13
- 3. -15 Mississippi State, 54-39, 15:18 in second half (won, 76-67) 3/6/15 4.
  - -14 Baylor, 40-26, 18:31 in the second half (won, 74-64) 11/17/14
  - -14 Louisville, 21-7, 11:16 in first half (won 69-64) 12/1/13
  - Louisville, 35-21, 15:08 in second half, (won, 48-47) 12/2/12 -14
  - -14 Florida, 20-6, 12:46 in first half, (won, 71-67) 3/2/12
  - Mississippi St., 40-26, 18:52 in second half, (won, 76-65) 3/6/10 -14
- 9 -13 North Carolina, 60-47, 3:43 in third quarter (won, 85-75) 11/24/18
  - -13 Auburn, 25-12, 9:52 in first half, (won, 73-71) 1/19/14
- Arizona State, 37-25, 5:01 in second half, (won, 68-64ot) 11/15/15 11. -12
  - Cincinnati, 18-6, 13:18 in first half, (won, 58-55) 11/17/08

7.



#### **HOWARD NAMED PRESEASON ALL-SEC BY MEDIA, COACHES**

- Sophomore guard Rhyne Howard was tabbed Preseason All-SEC First Team by league media and league coaches. Howard received several player of the year votes by the media.
- Howard is coming off an incredible first season at Kentucky where she was named a unanimous national freshman of the year by espnW, USBWA and WBCA. The national honors were added to her already lengthy list of honors last season as the SEC Freshman of the Year by league coaches and SEC Newcomer of the Year by the Associated Press. She was also named WBCA All-America honorable mention, first-team All-SEC, SEC All-Freshman Team and second-team All-SEC by the AP.

#### **HOWARD ADDS NATIONAL WATCH LISTS TO PRESEASON HONORS**

- On day it was the John R. Wooden Award Top 30, the next day was the Citizen Naismith Trophy Top 50 and the three-day span ended with the Women's Basketball Coaches Association Wade Watch List, putting Rhyne Howard on three major national player of the year watch lists this preseason. In early December, Howard was added to the USBWA Ann Meyers Drysdale Award Watch List, which honors the national player of the year in women's college basketball.
- Howard was one of 30 players on the John R. Wooden Award Preseason Watch List and one
  of 50 players on the Citizen Naismith Trophy Preseason Watch List. The sophomore was also
  named to the 2020 Cheryl Miller Award Preseason Watch List in late October. The John R.
  Wooden Award and Citizen Naismith Trophy are presented to the player of the year in women's college basketball while the Cheryl Miller Award is presented to the nation's best small
  forward.

#### KENTUCKY PICKED TO FINISH 4TH BY LEAGUE COACHES, MEDIA

- A panel of league media and all 14 league coaches voted the Wildcats to finish fourth in the SEC this season in the annual preseason poll. If the Wildcats do grab a top-four finish in the league, it will be the 11th time in Matthew Mitchell's 13-year tenure the Wildcats have finished in the top tier of the league.
- The coaches' poll: TAMU, SC, MSU, UK, ARK, LSU, UT, AU, MU, UGA, BAMA, VU, MISS, UF.
- The media poll: SC, TAMU, MSU, UK, ARK, UT, AU, LSU, MU, UGA, BAMA, UF, MISS, VU.

#### DEASIA MERRILL SUSTAINS KNEE INJURY, WILL MISS 2019-20 SEASON

- Freshman forward Deasia Merrill sustained a torn anterior cruciate ligament in her right knee during preseason practice and will miss the 2019-20 season.
- Merrill enrolled at UK this summer as a true freshman after being one of the best players
  in the state of Georgia in high school. The native of Villa Rica, Ga., was a three-time Atlanta
  Journal-Constitution First-Team All-State performer and was class 5A player of the year as a
  senior averaging 25.6 points, 15.4 rebounds, 6.3 assists, 5.2 steals and 4.2 blocks per game.
  Merrill was a four-star prospect by ESPN.com, which ranked her the 66th best prospect and
  eighth best forward in the 2019 class.

#### HOWARD WINS BACK-TO-BACK GOLDS FOR TEAM USA

- In the summers of 2018 and 2019, Rhyne Howard traded in her UK Blue and White for USA Red, White and Blue and shined on the international stage.
- In 2018, Howard played in the FIBA U18 Women's Americas Championship earning MVP honors for the event after averaging 8.5 points and 4.7 rebounds. Howard hit 45.5% from the field and 31.8 percent from long range in the event with 18 assists, 11 steals and 8 blocks.
- The following summer, Howard continued her successful stretch playing for Team USA as she led the Red, White and Blue in scoring on its way to winning the 2019 FIBA U19 World Cup championship in Bangkok, Thailand. For her efforts, Howard was tabbed to the all-tournament team. Howard, who had 10 points, seven rebounds, three assists, two steals and two blocks in the championship game, led the USA in scoring throughout the week averaging 13.1 points per game with 5.1 rebounds per game and hitting 44.7 percent from long range.

#### THE MAGIC "80"

 The Wildcats hold a remarkable 353-23 (.938) record since 1974 when scoring 80 points or more. The last loss came at South Carolin on Feb. 26, 2017 when the Cats fell 95-87 in the regular-season finale. UK is 107-5 (.955) under Mitchell when scoring 80 points or more.

#### **UK IN OVERTIME**

• UK is 30-27 all-time in overtime games, including a 11-5 mark under Mitchell, who is 13-6 in his 11-year career as a head coach in OT. UK is 0-0 this season.

#### **KENTUCKY ALL-TIME**

Kentucky is 833-541 (.606) in its 46th year of varsity women's basketball, including 291-126 (.697) in 13 seasons under Matthew Mitchell.

UK IN NO	AA/	SEC STATS	
TEAM	(AS OF	12/18/19)	
CATEGORY	NCAA	SEC	STAT
Ast/TO Ratio	23	1	1.28
Assists	19	2	180
Assists/game	42	3	16.4
Blocks	35	5	47
Blocks/game	66	5	4.3
Fewest Fouls	113	5	155
Fewest TOs	110	2	141
FG%	80	9	43.2
FG% defense	37	4	34.8
FT Attempts	54	8	200
FT Made	72	8	132
FT%	229	9	66.0
Personal Fouls/game	20	4	14.1
Rebound margin	129	11	2.2
Rebounds	90	11	403
Rebounds/game	226	14	36.6
Scoring Defense	3	1	47.5
Scoring Margin	11	4	26.5
Scoring Offense	58	5	74.0
Steals	54	3	101
Steals/game	114	6	9.2
3FG% defense	18	3	24.4
3FG made	14	2	92
3FG/game	34	2	8.4
3FG%	20	1	37.7
TO margin	4	1	10.45
TOs Forced	14	1	23.27
TOs/game	21	2	12.8
W-L%	14	1	90.9
II.	NDIVID	UAL	
	NCAA	SEC	STAT
Ast-TO ratio- Paschal	15	2	2.75
Roper	59	6	2.19
Assists- Roper	50	3	46
Paschal	66	6	44
Asts/gm- Roper	114	5	4.2
Paschal	125	9	4.0
Blocks- McKinney	22	6	23
Blocks/gm- McKinney	35	6	2.09
Howard	216	13	1.0
Field Goals- Howard	13	2	78
FG%- Howard	227	16	42.6
Points- Howard	6	2	222_
Points/gm- Howard	15	2	20.2
Free Throw%- Howard		5	83.3
Steals- Howard	51	5	25
Steals/gm- Howard	100	7	2.27
3PT FG Att Howard	20	2	83
3PT FG Made- Howard	18	2	31
Haines	72	4	24
3PT FG/gm- Howard	44	2	2.8
Haines	152	5	2.18
3PT FG %- Haines	23	1	47.1
Howard	140	5	37.3





#### **STAT SUPERLATIVES**

Here are some UK career statistical superlatives among current players:

Most Games Played: 106 Jaida Roper 74 Amanda Paschal 72 KeKe McKinney

Most Games Started: 56 KeKe McKinney 44 Rhyne Howard

Consecutive Games Started: 44 Rhyne Howard

Games with Double-Figure Scoring:

	<u> 2019-20</u>	Career
Rhyne Howard	10	36
Tatyana Wyatt	4	19
Jaida Roper	5	18
Amanda Paschal	1	7
KeKe McKinney	2	8
Blair Green	3	7
Sabrina Haines	10	8
Ogechi Anyagaligbo	2	3

Current Streak of Consecutive Games with Double-Figure Scoring:

- 8 by Rhyne Howard
- 5 by Sabrina Haines
- 2 by Tatyana Wyatt

Games with Double-Figure Rebounding:

	2019-20	Career
Rhyne Howard	2	8
KeKe McKinney	1	3
Tatyana Wyatt	1	2
Ogechi Anyagaligbo	0	1

Consecutive Games with Double-Figure Rebounding:

Games with a Double-Double:

	2019-20	Career
Rhyne Howard	2	7
Tatyana Wyatt	0	1
KeKe McKinney	1	1

Consecutive Games with Double-Double: n/a

40-point games: n/a	2019-20	Career
30-point games:	2019-20	Career
Rhyne Howard	1	1
Jaida Roper	1	1
20-point games:	2019-20	Career
Rhyne Howard	6	16
Tatyana Wyatt	0	1

Consecutive 20-point games: 1 by Rhyne Howard

Consecutive Games with a 3-pointer:

- 13 by Rhyne Howard
- 11 by Sabrina Haines
- 4 by Blair Green
- 2 by Tatyana Wyatt
- 1 by KeKe McKinney

Consecutive Games with at least one steal:

- 8 by KeKe McKinney
- 6 by Sabrina Haines
- 5 by Rhyne Howard
- 2 by Amanda Paschal
- 1 by Sabrina Haines

#### KENTUCKY ALL-TIME AT HOME

- Kentucky is 483-174 all-time at home for a winning percentage of .735. UK is 455-157 (.743) all-time in Memorial Coliseum and 28-19 (.595) all-time in Rupp Arena.
- If you do the math, you will notice UK's losses in Memorial Coliseum and Rupp Arena are two more than UK has home losses. That reason is because UK's NCAA Tournament Sweet 16 game vs. Washington at Rupp Arena on March 25, 2016 and its NCAA Tournament game vs. Indiana on March 18, 1983 at Memorial Coliseum cannot count towards UK's home record.

#### MITCHELL MOVES INTO ELITE SEC COMPANY

- Kentucky's dominating 89-57 victory over Ole Miss on Jan. 26, 2017 was an historic one for Kentucky head coach Matthew Mitchell. The win was his 97th all-time in SEC play as a head coach, which ranked him 10th all-time on the SEC's career wins list. UK's win at Arkansas on Feb. 16 was Mitchell's 100th career SEC win.
- Since arriving in Lexington in 2007, Mitchell has led Kentucky to unprecedented success. On top of leading UK to its first SEC Regular Season Championship in 30 years in 2012, Mitchell has four SEC Tournament title game appearances, 10 top-four finishes in the league and has coached 21 all-conference performances, including four SEC Player of the Year honorees.

#### MITCHELL TURNS PROGRAM AROUND

- In 2009-10, Coach Mitchell implemented the "40 minutes of dread" style of play and it started Kentucky on an impressive run of success over the last 10 seasons.
  - Advanced to a school-record eight straight NCAA Tournaments (2010-2017), including three Elite Eight trips during that span with 15 NCAA Tournament wins.
  - Ten top-four SEC finishes, including winning the SEC regular season title in 2012, its first in 30 years.
  - Advanced to the SEC Tournament championship game four times

#### 20+ WIN SEASONS UNDER MITCHELL

• The Wildcats have won 20 or more games 19 times in 46 years of varsity basketball, including a school-record eight in a row from 2010-2017. It's important to note that UK had just 10 20-win seasons in its first 33 years of varsity women's basketball, but has nine in 13 seasons of the Matthew Mitchell era.

#### WILDCATS RETURN 11 LETTERWINNERS FROM LAST SEASON

• Head coach Matthew Mitchell, who was named the Co-SEC Coach of the Year last season, returned a lengthy list of players for the 2019-20 season, including the reigning unanimous national freshman of the year in Rhyne Howard. In total, the Wildcats returned 63 percent of its scoring, 62 percent of its made 3-point field goals, 87 percent of its offensive rebounding, 81 percent of its total rebounding, 60 percent of its assists, 77 percent of its blocks and 58 percent of its steals.

#### MORRIS, MURRAY HEADLINE DEPARTING SENIORS FROM 2018-19

- · Point guard Taylor Murray and shooting guard Maci Morris have been mainstays in the Kentucky women's basketball program the past four seasons with one of them in the starting lineup in every game but one since the start of the 2015-16 season.
- Morris started all 129 games she played in, missing two games in her career, while Murray played in 127 games with 93 starts. Combined the two scored 3,051 points the past four seasons with 640 assists, 877 rebounds, 409 steals and 310 3-pointers made.

#### MATHIES ENSHRINED IN HALL OF FAME CLASS OF 2019

- · A'dia Mathies was enshrined in the UK Athletics Hall of Fame in September of 2019 becoming the second Matthew Mitchell coached player to be inducted into the prestigious hall of fame. Victoria Dunalp was the first. Below is a recap of Mathies career at Kentucky.
- AP All-American second team (2013) and third team (2012) ... Two-time finalist for the John R. Wooden Award and the Naismith Trophy ... SEC Player of the Year as a junior and senior ... UK's all-time leader in steals (320), games played (140) and started (139), while ranking second in scoring (2,014) and 3FG made (177), third in FG made (712), FT made (413) and ninth in assists (349) ... First player in UK history (men or women) to accumulate over 2,000 points, 600 rebounds, 300 assists and 300 steals in a career... Part of UK's all-time winningest class with an overall 111-30 (.787) record ... Helped UK claim an SEC regular-season title for the first time in 30 years in 2012 ... Advanced to four NCAA Tournament Sweet 16s and three Elite Eights.

#### THE KENTUCKY WBB COACHING STAFF HAS ...

Combined the Kentucky women's basketball staff has compiled over 80 years of experience at the Division I level, including coaching or playing in a combined 42 NCAA Tournaments with eight Final Fours, four national championships and a WNBA Championship.



 Elzy and Butts are in their second stint in Lexington after serving on Mitchell's staffs before. Butts was an associate head coach on Mitchell's first staff at Kentucky before Elzy joined the staff for four successful seasons. Amber Smith is in her second year as an assistant coach but has been a part of the Kentucky program for nearly a decade.

#### CATS SHINE IN THE CLASSROOM

Matthew Mitchell has put an emphasis on academics since arriving on campus as the Wildcats have had a 3.0 team GPA or better each of the last 12 semesters. In the fall of 2016, the Wildcats posted a 3.517 team GPA, which was the highest GPA for a semester in the Mitchell era. UK followed that with a 3.464 team GPA in the spring with four players earning 4.0s. Under Mitchell, 42 Wildcats have been tabbed to the SEC Academic Honor Roll and 100 percent of Mitchell's players have received their degrees.

#### **EIGHT CATS PLAYING OVERSEAS**

- Kentucky women's basketball currently has eight alumnae who signed professional contracts to play overseas for the 2019-20season.
  - Evelyn Akhator is playing for Avenida (Spain)
  - Azia Bishop is playing for Hume City B. (Australia)
  - Bria Goss spent time this past season with the Indiana Fever
  - Maci Morris is playing for Empoli (Italy)
  - Taylor Murray is playing for Vasas Akademina (Hungary)
  - Jennifer O'Neill is playing for Artego Bydg. (Poland)
  - DeNesha Stallworth is playing for CCC Polkowice (Poland)
  - Janee Thompson is playing for Zabiny Brno (Czech Republic)

#### 10 STRAIGHT YEARS TOP 20 IN ATTENDANCE

- Big Blue Nation has shown its support once again as the University of Kentucky women's basketball program ranked 18th nationally in average attendance during the 2018-19 season with 4,767 fans per game. This marks the 10th straight year the Wildcats have finished in the top 20 in NCAA national average attendance.
- Throughout 18 home games two played inside historic Rupp Arena Kentucky accumulated a total season attendance of 85,807, an increase over last year's previous home attendance of 82,984.
- Kentucky has averaged 4,500 or more fans every year since 2009-10. The Wildcats have continuously pushed the school's attendance numbers to new altitudes. Kentucky was a part of two of the top-15 most attended games in the nation during the 2018-19 season.
- The Wildcats attracted large crowds not only in Lexington, but all across the country. A total of 154,112 fans attended Kentucky games, ranking the team 15th nationally.
- The Southeastern Conference once again led the nation in attendance with an average of 4,277 fans per game and a total attendance of 1,009,427. The Big Ten remained second in the rankings with a total attendance of 957,325.

#### MATTHEW AND JENNA MITCHELL DONATE \$1 MILLION TO UK **ATHLETICS**

- In June of 2014, Coach Matthew Mitchell and his wife, Jenna, pledged \$1 million over the next 10 years to the University of Kentucky Athletics Department. The donation will provide UK Athletics \$100,000 per year over the next 10 years to be used for a variety of capital projects, including updates and renovations for football. The donation is the largest ever given by a UK athletics employee to the athletics department.
- Matthew and Jenna have been very active in the Lexington community since arriving in Lexington. In October 2016, Matthew and Jenna were presented the Community Service Award by the Urban League of Lexington.

#### MITCHELL IN THE SEC

Kentucky women's basketball head coach Matthew Mitchell has had a great tenure with the Wildcats and earned 112 career wins in Southeastern Conference play. That win total ranks him third amongst active coaches in the league in career SEC head coaching wins and top 12 all-time. An updated career win list is below.

1. 306 - Pat Summitt, Tennessee

2. 273 - Andy Landers, Georgia

3. 141 - Van Chancellor, Ole Miss/LSU (100 - Ole Miss / 41 - LSU)

4. 139 - Joe Ciampi, Auburn

5. 132 - Sue Gunter, LSU

6. 125 - Sharon Fanning, UK/Miss. St. (29 – Kentucky / 96 – MSU)

7. 131 - Gary Blair, A&M/Arkansas\* (75 - A&M / 56 - Arkansas)

8. 120 - Melanie Balcomb, Vanderbilt 9. 122 - Dawn Staley, South Carolina\*

10. 119 - Matthew Mitchell, Kentucky\* \* denotes active coach

SEC Record: 119-69 (.632)

Home: 67-27 Away: 52-42

#### SEC Standings in the Mitchell Era:

2008: 4th (8-6), 4-3 (H), 4-3 (A) 2009: 10th (5-9), 3-4 (H), 2-5 (A) 2010: 2nd (11-5), 8-0 (H), 3-5 (A) 2011: 2nd (11-5), 6-2 (H), 5-3 (A) 2012: 1st (13-3), 8-0 (H), 5-3 (A)

**SEC Champions** 2013: 2nd (13-3), 7-1 (H), 6-2 (A) 2014: 4th (10-6), 5-3 (H), 5-3 (A) 2015: t4th (10-6), 6-2 (H), 4-4 (A) 2016: t4th (10-6), 6-2 (H), 4-4 (A)

2017: t3rd (11-5), 6-2 (H), 5-3 (A) 2018: 9th (6-10), 3-5 (H), 3-5 (A) 2019: 4th (11-5), 5-3 (H), 6-2 (A)

SEC Coach of the Year: 2010, 2019

SEC Scholar-Athlete of the Year:

Chelsea Chowning: 2008 Alyssa Rice: 2018 (three-way tie)

Maci Morris: 2019

#### SEC Player of the Year:

Victoria Dunlap: 2010 and 2011 A'dia Mathies: 2012 and 2013

#### SEC Freshman of the Year:

A'dia Mathies: 2010 Bria Goss: 2012 Rhyne Howard: 2019

#### SEC Defensive Player of the Year:

Victoria Dunlap: 2011

#### SEC 6th Woman of the Year:

Keyla Snowden: 2012 (Co-player) Jen O'Neill: 2015 and 2014 (Co-player)

#### **All-SEC First Team Members:**

Victoria Dunlap: 2010 and 2011 A'dia Mathies: 2012 and 2013 DeNesha Stallworth: 2013 Makayla Epps: 2015, 2016 and 2017

Evelyn Akhator: 2017 Maci Morris: 2019 Rhyne Howard: 2019

#### **All-SEC Second Team Members:**

Sarah Elliott: 2008 Samantha Mahoney: 2008 Victoria Dunlap: 2009 Eleia Roddy: 2009 A'dia Mathies: 2010 Samarie Walker: 2013 Jennifer O'Neill: 2014 and 2015 DeNesha Stallworth: 2014 Janee Thompson: 2016

#### All-SEC Freshman Team:

Evelyn Akhator: 2016

Maci Morris: 2018

Victoria Dunlap: 2008 Amber Smith: 2008 A'dia Mathies: 2010 Bernisha Pinkett: 2011 Bria Goss: 2012 Linnae Harper: 2014 Alexis Jennings: 2015 Maci Morris: 2016 Rhyne Howard: 2019 Blair Green: 2019

#### SEC All-Defensive Team:

Victoria Dunlap: 2010 and 2011 A'dia Mathies: 2011 and 2012 Samarie Walker: 2013 Linnae Harper: 2015

Taylor Murray: 2018 and 2019



#### WHEN WAS THE LAST TIME ...

#### **SCORING**

A player scored 40+ points: 42, Makayla Epps vs. Miss. State, 1-12-15
A player scored 30+ points: 30, Jaida Roper vs. Winthrop, 12-11-19
A player scored 25+ points: 26, Rhyne Howard vs. Louisville, 12-15-19
A player scored 20+ points: 26, Rhyne Howard vs. Louisville, 12-15-19
Player came off the bench to score 20 or more points: 30, Jaida Roper vs. Winthrop, 12-11-19

**Two players score 20 or more points in a game:** 22, Maci Morris; 21, Rhyne Howard at Texas A&M, 1-27-19

Three players had 20 or more points in a game: vs. Morehead St., 11-18-15 (28, Alexis Jennings; 22, Janee Thompson; 21 Makayla Epps) Two players score 30 points or more in a game: n/a

A player record five or more consecutive 20-plus point games: 7 by Maci Morris (22 at Missouri, 2-8-18; 21 at Miss. State, 2-11-18; 20 vs. Arkansas, 2-15-18; 35 at South Carolina, 2-18-18; 20 at Ole Miss, 2-22-18; 22 vs. Miss. State, 2-25-18; 25 vs. Alabama, 3-1-18)

A player record four or more consecutive 20-plus point games: 7 by Maci Morris (22 at Missouri, 2-8-18; 21 at Miss. State, 2-11-18; 20 vs. Arkansas, 2-15-18; 35 at South Carolina, 2-18-18; 20 at Ole Miss, 2-22-18; 22 vs. Miss. State, 2-25-18; 25 vs. Alabama, 3-1-18)

A player record three or more consecutive 20-plus point games: 3 by Maci Morris (20 at Mississippi State, 1-6-19; 27 at Tennessee, 1-10-19; 20 at LSU, 1-17-19)

A player record back-to-back 20-plus point games: 2 by Rhyne Howard (29 vs. Charlotte, 12-4-19; 30 vs. Samford, 12-8-19)

A player record back-to-back 30-plus point games: Makayla Epps 31 vs. S. Carolina, 3-4-17; 30 vs. Belmont, 3-17-17

A player score 15 or more points in the 1st half: 26, Rhyne Howard vs. Louisville, 12-15-19

A player score 15 or more points in the 2nd half and OT: 16, Maci Morris at Texas A&M, 1-27-19

A player score 20+ points in the 1st half: 26, Rhyne Howard vs. Louisville, 12-15-19

A player score 20+ points in the 2nd half and OT: 21, Rhyne Howard vs. Missouri, 3-8-19

A player hit a last-second shot to win the game: Rhyne Howard vs. Arkansas, 2-17-19 (hit the game-winning basket with 1.3 remaining in the contest to put Kentucky up 61-59)

A freshman score 25 points or more: 25, Rhyne Howard vs. Missouri, 3-8-19

All five starters in double figures: vs. Oklahoma, 3-21-16 No player scored in double figures: vs. LSU, 1-16-03

#### **DOUBLE-DOUBLES**

A player record a double-double: Rhyne Howard (13pts/11rebs) at Virginia, 11-16-19

**10-20 Game:** Evelyn Akhator (14pts/23rebs), vs. Ohio State, 3-19-17 **20-20 Game:** Valerie Still (42 pts/20 rbs) vs. Charleston, 12-19-82

**20-10 Game:** Taylor Murray (23pts/10asts) & Rhyne Howard (25pts/12rebs) vs. UNC, 11-24-18

**30-10 Game:** Victoria Dunlap (33 pts/18 rbs) vs. Butler, 11-15-09 **More than one player with a double-double in the same game:** Taylor Murray (23pts/10asts) & Rhyne Howard (25pts/12rebs) vs. UNC, 11-24-18

Three players with a double-double in the same game: Alexis
Jennings (28pts/13rebs), Evelyn Akhator (12pts, 16rebs),
Makayla Epps (21pts, 11rebs,12asts) vs. Morehead State, 11-18-15

A player record back-to-back double-doubles: Rhyne Howard (2) (25pts/12rebs) vs. UNC, 11-24-18; (17pts/10rebs) vs. Morehaed State, 11-28-18

More than one player record back-to-back double-doubles: Victoria Dunlap (11 pts/12 rbs) and Eleia Roddy (13 pts/10 rbs) vs. NCAT, 1-1-09; Victoria Dunlap (20 pts/15 rbs) and Eleia Roddy (11 pts/10

rbs) vs. Miami (Ohio), 1-3-09

**Double-Double in Points and Rebs:** Rhyne Howard (13pts/11rebs) at Virginia, 11-16-19

**Double-Double in Points and Assists:** Taylor Murray (23pts/10 ast) vs. UNC, 11-24-18

**Double-Double in Points and Blocks:** n/a

**Double-Double in Points and Steals:** Leslie Nichols (18 pts/11 steals) vs. Louisville, 2-14-86

A player record four or more consecutive double-doubles: 5 by Evelyn Akhator (10pts/14rebs) vs. Washington, 3-25-16, (18pts/10rebs) vs. Miami, 11-11-16, (28pts/13rebs) vs. Albany, 11-12-16, (17pts/11rebs) vs. New Hampshire, 11-17-16, (12pts/14rebs) at Colorado, 11-19-16

A player record five or more consecutive double-doubles: 5 by Evelyn Akhator (10pts/14rebs) vs. Washington, 3-25-16, (18pts/10rebs) vs. Miami, 11-11-16, (28pts/13rebs) vs. Albany, 11-12-16, (17pts/11rebs) vs. New Hampshire, 11-17-16, (12pts/14rebs) at Colorado, 11-19-16

A player record a triple-double in a game: (2nd in school history)
Makayla Epps, vs. Morehead State, (21pts, 12ast, 11 rebs) 11-18-15

A player record a perfect game (at least five FGs made): Makayla Epps vs. Middle Tennessee, 12-12-14 (6-of-6 FGs)

**5 or more players score in double figures:** 5 vs. Winthrop (12-11-19) - Howard (12), Green (13), Wyatt (10), Haines (11), Roper (30)

6 or more players score in double figures: 6 vs. WCU (12-18-18) - Wyatt (16), Morris (13), Howard (18), Murray (11), Paschal (11), Roper (12)

7 or more players score in double figures: 8 vs. Lipscomb (11-21-13) - Stallworth (14), Walker (10), Thompson (16), Goss (18), Evans (12), O'Neill (11), Pinkett (15), Harper (12)

#### **FIELD GOALS**

Made 12 FG in a game: 12, Jaida Roper vs. Winthrop, 12-11-19
Made 13 FG in a game: 13, Maci Morris at South Carolina, 2-18-18
Made 14 FG in a game: 18, Makayla Epps vs. Mississippi State, 1-12-15
Made 15 FG in a game: 18, Makayla Epps vs. Mississippi State, 1-12-15
Made 16 FG in a game: 18, Makayla Epps vs. Mississippi State, 1-12-15
Made 17 FG in a game: 18, Makayla Epps vs. Mississippi State, 1-12-15
Made 18 FG in a game: 18, Makayla Epps vs. Mississippi State, 1-12-15

#### FIELD GOALS ATTEMPTED

Attempted 28 FG in a game: 30, Makayla Epps vs. Miss. State, 1-12-15 Attempted 26 FG in a game: 26, Maci Morris vs. Cal, 12-21-17 Attempted 25 FG in a game: 26, Maci Morris vs. Cal, 12-21-17 Attempted 24 FG in a game: 26, Maci Morris vs. Cal, 12-21-17 Attempted 23 FG in a game: 23, Rhyne Howard vs. Louisville, 12-15-19 Attempted 22 FG in a game: 23, Rhyne Howard vs. Louisville, 12-15-19 Attempted 21 FG in a game: 23, Rhyne Howard vs. Louisville, 12-15-19 Attempted 20 FG in a game: 23, Rhyne Howard vs. Louisville, 12-15-19

Attempted 29 FG in a game: 30, Makayla Epps vs. Miss. State, 1-12-15

#### **THREE-POINTERS**

A player with 5 in a game: 5, Rhyne Howard vs. Samford, 12-8-19
A player with 6 in a game: 7, Rhyne Howard vs. Southern, 11-11-18
A player with 7 in a game: \*7, Rhyne Howard vs. Southern, 11-11-18
Attempted 10 or more in a game: 13, Rhyne Howard vs. Grambling, 11-26-19

#### **FREE THROWS**

Made 10 FT in a game: 11, Taylor Murray vs. Florida, 2-3-19
Made 11 FT in a game: 11, Taylor Murray vs. Florida, 2-3-19
Made 12 FT or more in a game: 12, Makayla Epps at Ole Miss, 01-21-16
Attempted 10 FT in a game: 13, Taylor Murray vs. Florida, 2-3-19
Attempted 11 FT in a game: 13, Taylor Murray vs. Florida, 2-3-19



#### WHEN WAS THE LAST TIME ...

Attempted 12 FT in a game: 13, Taylor Murray vs. Florida, 2-3-19
Attempted 15+ FTs in a game: 15, Makayla Epps vs. Miami,11-11-16
Hit 100% (10+ attempts): Jaida Roper, 11-28-18 (10-10) vs. Morehead St.

#### REBOUNDS

A player with 10+ rebounds: 11, Rhyne Howard at Virginia, 11-16-19 A player with 11+ rebounds: 11, Rhyne Howard at Virginia, 11-16-19 A player with 12+ rebounds: 14, Rhyne Howard vs. Arkansas, 2-17-19 A player with 13+ rebounds: 14, Rhyne Howard vs. Arkansas, 2-17-19 A player with 14+ rebounds: 14, Rhyne Howard vs. Arkansas, 2-17-19 A player with 15+ rebounds: 15, Rhyne Howard vs. SHU, 12-29-18 A player with 16+ rebounds: 23, Evelyn Akhator vs. Ohio St., 3-19-17 A player with 17+ rebounds: 23, Evelyn Akhator vs. Ohio St., 3-19-17 A player with 18+ rebounds: 23, Evelyn Akhator vs. Ohio St., 3-19-17 A player with 19+ rebounds: 23, Evelyn Akhator vs. Ohio St., 3-19-17 A player with 20+ rebounds: 23, Evelyn Akhator vs. Ohio St., 3-19-17 A player with 21+ rebounds: 23, Evelyn Akhator vs. Ohio St., 3-19-17 A player with 25+ rebounds: \*27, Valerie Still vs. National College, 2-9-82 A player with back-to-back games with 15+ rebounds: Evelyn Akhator 15 rebs at Alabama (1-12-17); 16 rebs vs. Georgia (1-15-17) **10+ Rebs in three consecutive games:** 3, Evelyn Akhator (3-4 to 3-19-17) 10+ Rebs in four consecutive games: 5, Evelyn Akhator (3-25-16 -11-19-16)

**10+ Rebs in five consecutive games:** 5, Evelyn Akhator (3-25-16 - 11-19-16)

10+ Rebs in six consecutive games: 7, Eleia Roddy (2008)
Two players grab 10+ rebounds in a game: 10, McKinney/Wyatt vs. Stetson, 11-13-19

Three players grab 10+ rebounds in a game: 16, Akhator; 13, Jennings; 11, Epps vs. Morehead State, 11-18-15

#### **ASSISTS**

A player with 8 or more assists in a game: 8, Amanda Paschal vs. Morehead State, 11-21-19

A player with 9 or more assists in a game: 10, Taylor Murray vs. UNC, 11-24-18

A player with 10 or more assists in a game: 10, Taylor Murray vs. UNC, 11-24-18

A player with 11 or more assists in a game: 11, Taylor Murray vs. Florida. 2-19-17

A player with 12 or more assists in a game: 12, Makayla Epps vs. Morehead State, 11-18-15

#### **BLOCKS**

A player with 5 or more blocks in a game: 5, KeKe McKinney vs. Middle Tennessee, 12-15-18

A player with 6 or more blocks in a game: 6, Alexis Jennings vs. Oklahoma, 3-21-16

A player with 7 or more blocks in a game: \*7, DeNesha Stallworth vs. Texas A&M, 2-18-13

#### STEALS

A player with 5 steals in a game: 5, Rhyne Howard vs. Mt. St. Mary's, 11-5-19

A player with 6 steals in a game: 6, Taylor Murray at Auburn, 2-7-19
A player with 7 steals in a game: 7, Rhyne Howard, vs. URI, 12-6-18
A player with 8 steals in a game: 9, A'dia Mathies vs. Neb.-Omaha, 11-23-11
A player with 9 steals in a game: 9, A'dia Mathies vs. Neb.-Omaha, 11-23-11
A player with 10 steals in a game: 10, Erica Jackson vs. EKU, 2-16-99
A player with 11 or more steals in a game: \*11, Leslie Nichols vs.
Louisville, 2-14-86

#### **MINUTES**

Played every minute of a game: 40 Taylor Murray vs. LSU, 2-4-18 Played over 40 minutes: 44, Taylor Murray vs. Missouri, 3-8-19 Played over 45 minutes: 45, Makayla Epps & Makenzie Cann at Louisville, 12-4-16

Played over 50 minutes: 51, Kastine Evans vs. Baylor - 4OT, 12-6-13

#### **FOULS**

Four or more UK players foul out in a game: Jennifer Humphrey, Sarah Elliott, Chanté Bowman, Brittany Edelen vs. Louisville, 12-3-06

#### THE LAST TIME KENTUCKY...

Won a game by 20 or more pts: +55 (91-36) vs. Winthrop, 12-11-19
Won an SEC game by 20 or more pts: +22 (77-55) vs. VU, 1-3-19
Won a game by 30 or more pts: +55 (91-36) vs. Winthrop, 12-11-19
Won an SEC game by 30 or more pts: +32 (89-57) vs. Ole Miss, 1-26-17
Won a game by 40 or more pts: +55 (91-36) vs. Winthrop, 12-11-19
Won an SEC game by 40 or more points: +44 (97-53) vs. Auburn, 1-20-13
Won a game by 50 or more pts: +55 (91-36) vs. Winthrop, 12-11-19
Won an SEC game by 50 or more pts: \*+53 (100-47) vs. Miss. St., 1-17-13
Won a game by 60 or more pts: +60 (99-39) vs. WCU, 12-18-18
Won a game by 70 or more pts: +75 (100-25) vs. Jacksonville St., 11-15-11

Scored 100 pts or more in a game: 100 vs. Evansville, 12-5-17
Scored 100 pts or more in an SEC game: 108 vs. Ole Miss, 2-13-14
Scored 90 points or more in a game: 91 vs. Winthrop, 12-11-19
Scored 90 points or more in three straight games: 96 vs. Wagner, 11-10-13; 103 vs. Georgia Southern, 11-13-13; 96 vs. Central Michigan, 11-17-13

Scored 90 points or more in four straight games: 4 - 96 vs. Wagner, 11-10-13; 103 vs. Georgia Southern, 11-13-13; 96 vs. Central Michigan, 11-17-13, 116 vs. Lipscomb 11-12-13

Scored 80 points or more in a game: 91 vs. Winthrop, 12-11-19
Scored 50 points or more in the first half: 54 vs. Winthrop, 12-11-19
Scored 50 points or more in the second half: 50 vs. Florida, 3-4-16
Scored 60 points or more in first half: 60 vs. Grambling, 12-29-13
Scored 60 points or more in second half: 60 vs. Ole Miss, 2-13-14
Lost a game by 20 or more points: -23 (81-58) vs. Miss. State, 3-2-18
Lost a game by 30 or more points: -30 (93-63) vs. South Carolina, 3-5-16
Lost a game by 40 or more points: -44 (39-83) vs. Tennessee, 1-27-2001
Lost an SEC game by 40 or more points: -72 (38-110) vs. Tennessee, 1-21-01
Lost a game by 50 or more points: -72 (38-110) vs. Tennessee, 1-21-01
Lost a game by 70 or more points: -72 (38-110) vs. Tennessee, 1-21-01
Allowed 100 points: 130 by Baylor, 12-6-13

Scored fewer than 50 points: 50 at Virginia, 11-16-19
Scored fewer than 40 points: 36 vs. LSU, 12-18-2005
Scored fewer than 25 points in a half: 22 (1st) at Virginia, 11-16-19
Scored fewer than 20 points in a half: 19 (1st) vs. Missouri, 3-8-19
Held opponent to 50 points or fewer: 36 vs. Winthrop, 12-11-19
Held opponent to 40 points or fewer: 36 vs. Winthrop, 12-11-19
Held opponent to 30 points or fewer: 24 by Jackson St., 11-29-15
Held opponent to 20 pts or fewer in the 1st half: 18 vs. Winthrop,

Allowed 90 or more points: 90 by Baylor, 11-30-17

12-11-19

**Held opponent to 20 pts or fewer in the 2nd half:** 18 vs. Winthrop, 12-11-19

Held SEC opp. to 20 pts or fewer in the 1st half: 15 vs. LSU, 2-24-19 Held an opponent to 10 points or fewer in the first half: \*9 by Charleston Southern, 12-10-04

**Held an opponent to 10 points or fewer in the second half:** \*7 by Jackson St., 11-29-15

Won a game after trailing at the half: at Virginia, 11-16-19 (23-22)



#### WHEN WAS THE LAST TIME ...

Won a game after trailing 10+ at the half: at Arizona St., 11-15-15 (29-17) Won an SEC game after trailing at the half: at UGA, 3-3-19 (26-23) Won after trailing at the half at home: vs. Arkansas, 2-17-19 (33-30) Won after trailing at the half on the road: at Virginia, 11-16-19 (23-22) Scored 100 or more points and lost: n/a Scored 80 points or more and lost: at S. Carolina, 2-26-17 (95-87) Scored 50 points or fewer and won: 50 at Virginia, 11-16-19 Game decided by one point: vs. Louisville, 12-15-19 (L, 67-66) Game decided by two points: vs. Missouri, 3-8-19 (70-68ot) Game decided by three points: at Virginia, 11-16-19 (50-47)

Shot 50 percent or better vs. non-conference opponent: 52.4% (33-of-63) vs. Winthrop, 12-11-19
Shot 50% or better vs. SEC opponent: 51.9% (28-of-54) at Auburn, 2-7-19

**Shot 50 percent or better in consecutive games:** two - Samford (52.6%)12-08-19; WCU (52.4%) 12-11-19

Shot 55 percent or better: 56.7 vs. Austin Peay, 12-1-19 Shot 60 percent or better: 64.7 vs. Alabama, 1-25-18

Shot 70 percent or higher in a half: 71.4 (1st half) vs. Middle Tenn., 12-15-18

Shot 60 percent or higher from 3: 60.0 vs. Middle Tenn., 12-15-18
Shot 30 percent or lower: 29.8 at Virginia, (17-of-57), 11-16-19
Shot 20 percent or lower: 20.0 vs. Georgia, (12-of-60), 3-02-07
Shot 15% or lower in a half: 13.6 (1st half) vs. USC (3-of-22), 3-2-08
Held an opponent to lower than 30 percent: 29.8% (14-of-47) by
Winthrop, 12-11-19

Held an opponent to lower than 20 percent: 15.6% (7-of-45) by Jackson State, 11-29-15

Held an opponent to lower than 15 percent in a half: 4.2% (2nd half) vs. Jackson State, 11-29-15

Opponent shot 50 percent or better: 51.8% by UofL (29-of-56), 12-15-19 Opponent shot 60 percent or better: 60.4% by South Carolina (32-of-53), 1-21-18

Opponent shot 50 percent or better in consecutive games: Two straight - Florida, 58.0% (29-of-50), 1-31-16; South Carolina, 52.0% (26-of-50), 2-4-16

Did not hit a 3-pointer: vs. Missouri, 3-8-19 (0-of-16)
Held opponent without a 3-pointer: Grambling, 11-26-19 (0-of-8)
Held consecutive opponents without a 3-pointer: Delaware State,
11-10-12 (0-of-0) and Baylor, 11-13-12 (0-3)

Opponent hit 10 or more 3-pointers: 10 by Mount St. Mary's, 11-5-19

Hit 10 or more 3-pointers: 10 vs. Louisville, 12-15-19 Hit 11 or more 3-pointers: 13 vs. Winthrop, 12-11-19

Hit 12 or more 3-pointers: 13 vs. Winthrop, 12-11-19

Hit 13 or more 3-pointers: \*14 vs. Mississippi State, 1-8-12 (14-of-30) Hit 10+ 3s in three straight games: \*Four straight - Charlotte 10

(12/04), Samford 11 (12/08), Winthrop 13 (12/11), UofL (12/15)

Pulled down 60 or more rebounds: \*67 vs. Morehead State, 11-18-15 Pulled down 65 or more rebounds: \*67 vs. Morehead State, 11-18-15

Had 20 or more Reb. than Opp: 22 vs. SHU, 12-29-18 (57-35) Had 30 or more assists in a game: 32 vs. Morehead St., 11-18-15

Had 20 or more assists in a game: 23 vs. Samford, 12-8-19

Had 20 or more assists in three straight games: 4 - 32 vs. Morehead St.,11-18-15; 24 vs. Colorado 11-22-15; 26 vs. Eastern Michigan 11-25-15; 22 vs. Jackson State 11-29-15

Had 20 or more assists in four straight games: 32 vs. Morehead St., 11-18-15; 24 vs. Colorado 11-22-15; 26 vs. Eastern Michigan 11-25-15; 22 vs. Jackson State 11-29-15

Had 20 or more assists in five straight games: 26 vs. Louisville (2/23/82); 25 vs. Alabama (2/26/82); 29 vs. LSU (2/27/82), 27 vs. Tennessee (2/28/82) and 24 vs. Illinois (3/14/82)

Had 19 or more blocks in a game: \*19 vs. North Carolina A&T, 12-6-05 Had 10 or more blocks in a game: 10 vs. Evansville, 12-5-17 Opponent had 10 or more blocks in a game: 10 vs. Ohio State, 3-19-17

Had 15 or more steals in a game: 15 at Alabama, 2-11-19
Had 20 or more steals in a game: 23 vs. Alabama State, 11-7-18
Had 25 or more steals in a game: \*28 vs. West Virginia, 12-12-93
Opponent had 15 or more steals in a game: 17 by LSU, 1-17-19
Forced 30 or more turnovers in a game: 35 vs. Winthrop, 12-11-19
Forced 30 or more turnovers in an SEC game: 31 vs. Tennessee, 3-3-13
Forced 40 or more turnovers in a game: 43 vs. Alabama State, 11-7-18
Committed 30 or more turnovers in a game: 30 at Florida, 1-31-16
Committed 30 or more turnovers and won: 34 vs. Green Bay, 3-19-12
Committed five turnovers or fewer: 5 vs. NC State, 3-25-19
Committed 10 turnovers or fewer in a non-con game: 8 vs. Louisville
12-15-19

Committed 10 turnovers or fewer in an SEC game: 9 vs. Missouri, 3-8-19

Opponent committed fewer than 10 turnovers: 7 by UofL, 12-9-18

Attempted 40 FT: 42 vs. Tennessee St., 3-20-15

Attempted fewer than five FT: 4 vs. South Carolina, 1-13-11

Made 30 FT: 31 vs. Tennessee St., 3-20-15

Made 40 FT: 49\* vs. Baylor, 12-6-13

Hit 100 percent from the free-throw line (min. 10 made): \*12-of-12 vs. Missouri, 1-13-13

Won an overtime game: vs. UCLA, 11-24-18, (75-74) (N) 1OT Lost an overtime game: vs. Missouri, 3-8-19 (70-68) (N) 1OT Played a double-overtime game: vs. Miss. State, 2-12-15 (92-90) (H) Played a triple-overtime game: vs. Baylor, 12-6-13 (133-130) (N) 4OT Played a quadruple-overtime game: vs. Baylor, 12-6-13 (133-130) (N) 4OT Started three freshmen in a game: (Evans, Conwright, Drake) vs. UTC, 12-11-10

Started four freshmen in a game: (Mendeng, Helm, Hawthorne, Stoglin) vs. Tennessee, 1-27-2001

**Defeated a Top-5 opponent:** 2-23-17 - #22/rv UK 78 - #3/2 vs. Miss. State 75 (OT) (H)

**Defeated a Top-10 opponent:** 2-23-17 - #22/rv UK 78 - #3/2 vs. Miss. State 75 (OT) (H)

Defeated a Top-25 opponent: 1-24-19 - #15 UK 52 - #25 vs. MIZ 41 (H)
Defeated a Top-25 non-conference opponent at home: 12-1-16 - #17
UK 82 - #12 Oklahoma 68 (H)

Defeated a Top-25 non-conference opponent on the road: 11-15-15 - #17/18 UK 68 - #15/15 Arizona State 64 (A)

Defeated a Top-25 opponent at a neutral site: 11-22-18 - #rv UK 85 - #17 vs. USF 63 (N) - 2018 Paradise Jam

Defeated a Top-10 SEC opponent at home: 2-23-17 - #22/rv UK 78 - #3/2 vs. Miss. State 75 (OT) (H)

**Defeated a Top-25 SEC opponent at home:** 1-24-19 - #15 UK 52 - #25 vs. Missouri 41 (H)

Defeated a Top-25 opponent on the road: 2-21-19 - #16 UK 65 - #13 vs. South Carolina 57 (A)

Defeated a Top-25 SEC opponent on the road: 2-21-19 - #16 UK 65 - #13 vs. South Carolina 57 (A)

Defeated a Top-10 opponent on the road: 12-7-14 - UK 77 - #7/7 Louisville 68 (A)

Defeated a Top-10 SEC opponent on the road: 2-16-14 - UK 75 - #8/8 Tennessee 71 (A)

Was defeated by an unranked opp. (while ranked) at home: vs. Ole Miss (55-49), 1-13-19 (#16/16)

Was defeated by an unranked opp. (while ranked) on the road: at Miami (Fla.) (54-65), 12-10-17 (#20/23)

Was defeated by an unranked opp. (while ranked) at a neutral site: vs. Missouri (70-68), 3-8-19 (#13/14)

\* Denotes a school record



# TOP-10 HOME GAMES ATTENDANCES (! INCLUDES RUPP ARENA)

1.	23,705	Duke!	12/22/13
2.	22,075	Baylor!	11/17/14
3.	18,488	DePaul!	12/07/12
4.	17,150	Duke!	12/20/15
5.	14,508	Duke!	12/08/11
6.	14,425	Louisville!	12/10/15
7.	13,689	Tennessee!	01/26/06
8.	10,622	Old Dominion	02/05/83
9.	10,390	Rutgers!	01/12/80
10.	10,192	Louisville!	12/28/06

# COCCACION TO THE PART OF THE P

#### Memorial Coliseum (8.000)

- The Coliseum covers an entire city block and has as much space as a seven-story office building. It currently has a capacity of 8,000.
- The Coliseum was built in 1950 and serves as a memorial to every Kentuckian who lost their life serving their country.
- A massive new LED video board spanning approximately 1,800 square feet with dimensions of 30 feet by 60 feet was installed in Memorial Coliseum in 2018.
- Wildcat fans are passionate about their basketball, that's why UK has ranked in the nation's top 25 and in the SEC's top four in attendance 16 straight years.
- The Cats are 168-31 at Memorial in the Matthew Mitchell Era.
- UK averaged 5,186 fans per game in 2017-18 which ranked 15th nationally.
- UK drew 116,164 fans for its home games in 2015-16 the second-highest total attendance in school history.

## TOP-10 MEMORIAL COLISEUM ATTENDANCES

			1 1
1.	10,622	Old Dominion	02/06/83
2.	8,429	Tennessee	01/29/04
3.	8,223	Auburn	02/18/83
4.	8,200	Tennessee	02/09/83
5.	8,130	Tennessee	01/23/00
6.	7,965	Tennessee	03/03/13
7.	7,963	Louisville	12/11/13
8.	7,961	Tennessee	01/12/12
9.	7,951	Louisville	12/04/11
10.	7,888	Florida	01/22/12

# HOME COURT WINNING STREAKS (INCLUDES RUPP ARENA)

	Games	Began	Ended
1.	34	Feb. 13, 2011	Feb. 3, 2013
2	30	Feb. 12, 1980	Jan. 31, 1982
3.	25	March 19, 2009	Jan. 9, 2010
4.	19	Feb. 23, 1982	Feb. 9, 1983
5.	14	Jan. 31, 1990	Jan. 27, 1991
6.	13	Jan. 30, 1984	Jan. 13, 1985
	13	March 2, 2014	Jan. 29, 2015
8.	11	Feb. 7, 1987	Jan. 7, 1988
	11	Feb. 10, 1979	Feb. 2, 1980
10.	. 10	Nov. 19, 2004	Jan. 27, 2005

## KENTUCKY ATTENDANCE AVERAGES LAST 15 YEARS

Year	Total	(Games) Rank	Avg. PG
2003-04	72,533	(14 games) 16th	5,182
2004-05	90,663	(19 games) 20th	4,772
2005-06	77,411	(15 games) 20th	5,161
2006-07	87,943	(15 games) 13th	5,863
2007-08	85,769	(18 games) 23rd	4,756
2008-09	75,194	(17 games) 21st	4,423
2009-10	95,615	(17 games) 14th	5,624
2010-11	95,453	(15 games) 11th	6,364
2011-12	113,068	(18 games) 13th	6,282
2012-13	104,447	(17 games) 11th	6,144
2013-14	121,089*	(18 games) 9th	6,727*
2014-15	108,436	(17 games) 8th	6,379
2015-16	116,164	(18 games) 8th	6,454
2016-17	104,252	(20 games) 14th	5,213
2017-18	82,984	(16 games) 15th	5,187
2018-19	85,807	(18 games) 18th	4,767
* - SCHOO	L RECORD		



## Rupp Arena (20,500)

- Rupp Arena is entering its 44th season.
- An awesome structure in sight and scope, the arena is divided into two seating
  areas. The lower level features 10,000 cushioned theater seats while the upper
  arena has new chairback seats on the sidelines. The latter can be visually isolated
  to provide more natural setting for small shows.
- The Wildcats command an exclusive and updated state-of-the-art locker room, while other amenities include six team-size dressing rooms and eight smaller units.
- In 2013-14, UK set the new single-game attendance record when 23,706 fans saw UK face No. 2 Duke in Rupp Arena on Dec. 22, 2013. The attendance marked the largest crowd ever to see a college women's hoops game in the Commonwealth the previous mark was 22,152 for the first Kentucky-Louisville game played in the KFC Yum! Center on Dec. 5, 2010.
- In 2015-16, Kentucky packed 17,150 fans in Rupp Arena on Dec. 20 against Duke, which was the fourth-largest home crowd in program history. On Dec. 10, the Wildcats had 14,425 fans at the historic arena, which was the sixth-largest home crowd in school history.
- Kentucky will play two games inside Rupp Arena in 2019-20.



		MISCELLANEO	US AN	D SPECIALTY ST	ATS				
LEADING SCORER		TECHNICAL FOULS			SDEC	IALTY ST	TATS		
Rhyne Howard	8	Kentucky	1	PP - Points in the pain				Second-ch	ance noints:
Amanda Paschal	1	Opponent	0	FB - Fast break points;			, vc13, Z11U -	Jecond-Cile	ance points,
Sabrina Haines	1	- 1-1	ū	i b - i ast break points;	υr - bench ρα	111113			
Jaida Roper	1	<b>UK'S FIRST SUBSTITUTION</b>			KENTUC	KA/UDD	ONENT		
Janua Hope.	_	Jaida Roper	9	Opponent	PP	POT	2nd	FB	ВР
LEADING REBOUNDER		Ogechi Anyagaligbo	2	Mount St. Mary's		29/10	13/9	11/2	30/18
Rhyne Howard	4	Nae Nae Cole	1	Middle Tennessee		22/13	20/14	8/13	21/8
Tatyana Wyatt	4	Blair Green	1	Stetson		24/11	22/11	10/2	10/30
KeKe McKinney	2	Blair Green	-	Virginia		15/18	10/4	0/13	10/30
Ogechi Anyagaligbo	1	FIRST TO SCORE		Morehead State	26/26	35/9	15/10	5/4	22/32
Sabrina Haines	1	Rhyne Howard	5	Grambling State		20/8	7/3	11/8	29/15
Amanda Paschal	1	Tatyana Wyatt	3	Austin Peay		22/10	10/22	10/2	28/30
Allialida Fascilai	1	Sabrina Haines	2	Charlotte		24/8	11/3	6/8	22/24
LEADER IN ASSISTS		KeKe McKinney	1	Samford		21/10	11/2	1/4	21/17
Amanda Paschal	5	Reke McKilliey	1	Winthrop		46/16	10/9	8/3	50/12
Jaida Roper	3	JUMP BALLS CONTROLLED		Louisville		14/9	6/11	2/6	7/16
•	2		9	Cal	10/30	14/3	0/11	2/0	7/10
Rhyne Howard		Kentucky	6	South Carolina					
KeKe McKinney	1	Rhyne Howard		Tennessee					
Sabrina Haines	2	Tatyana Wyatt	3	Alabama					
		Opponent	2	Florida					
CHARGES DRAWN		DUNG OF 12 OF 5		Texas A&M					
Kentucky	21	RUNS OF 10 OR BETTER		LSU					
Jaida Roper	6	Kentucky	12	Auburn					
Sabrina Haines	5	Opponent	2	Missouri					
Tatyana Wyatt	4			Florida					
Amanda Paschal	2	LARGEST HALFTIME LEAD							
Nae Nae Cole	1	vs. Winthrop	36	Alabama					
Rhyne Howard	1			Arkansas					
Ogechi Anyagalgibo	1	LARGEST HALFTIME LEAD (SI	EC)	Mississippi State					
KeKe McKinney	1	TBD		Ole Miss					
Opponents	5			South Carolina					
		LARGEST HALFTIME DEFICIT		Georgia					
10-SEC. BACKCOURT VIOLATION	FORCED	at Virginia	1	Vanderbilt					
Kentucky	4	at viiginia	-	Total	292/250 2	72/122	135/98	72/65	250/218
Opponent	0	LARGEST HALFTIME DEFICIT	(SEC)						
Орронент	O	TBD	(SEC)		REE THROWS				
5-SEC. OUT-OF-BOUNDS CALLS	FORCED	IBD		(final three min			overtime in		game)
		LARGEST UK LEAD		Player	ı	T-FTA		Pct.	
Kentucky	3			Sabrina Haines		4-5		.800	
Opponent	1	vs. Winthrop	56	Rhyne Howard		2-2		1.000	
CHOT CLOCK 1/101 ATIONS 5	00000	LABORET LIV WIN		TOTAL		6-7		.857	
SHOT CLOCK VIOLATIONS F		LARGEST UK WIN							
Kentucky	11	vs. Winthrop	55						
Opponent	5	,							
		LARGEST UK WIN (SEC)							
20-POINT SCORING GAMES									
		TBD							
Rhyne Howard	6								
		LARGEST UK DEFICIT							
Rhyne Howard Jaida Roper	6 1		6						
Rhyne Howard	6 1	LARGEST UK DEFICIT vs. Louisville	6						
Rhyne Howard Jaida Roper	6 1	LARGEST UK DEFICIT	6						
Rhyne Howard Jaida Roper 30-POINT SCORING GAMES	6	LARGEST UK DEFICIT vs. Louisville	6						
Rhyne Howard Jaida Roper 30-POINT SCORING GAMES Rhyne Howard	6 1	LARGEST UK DEFICIT vs. Louisville LARGEST UK DEFICIT (SEC)	6						
Rhyne Howard Jaida Roper 30-POINT SCORING GAMES Rhyne Howard	1 1	LARGEST UK DEFICIT vs. Louisville  LARGEST UK DEFICIT (SEC) TBD  LARGEST UK LOSS							
Rhyne Howard Jaida Roper <b>30-POINT SCORING GAMES</b> Rhyne Howard Jaida Roper	1 1	LARGEST UK DEFICIT vs. Louisville  LARGEST UK DEFICIT (SEC) TBD	6	LARGEST DEFICIT IN				MORIAL CO	
Rhyne Howard Jaida Roper  30-POINT SCORING GAMES Rhyne Howard Jaida Roper  40-POINT SCORING GAMES	1 1	LARGEST UK DEFICIT vs. Louisville  LARGEST UK DEFICIT (SEC) TBD  LARGEST UK LOSS vs. Louisville		LARGEST DEFICIT IN vs. Louisville	<b>2ND HALF</b> 5		RGEST MEN Charlotte	MORIAL CO	DL. CROWD 4646
Rhyne Howard Jaida Roper  30-POINT SCORING GAMES Rhyne Howard Jaida Roper  40-POINT SCORING GAMES	1 1	LARGEST UK DEFICIT vs. Louisville  LARGEST UK DEFICIT (SEC) TBD  LARGEST UK LOSS		vs. Louisville	5	VS.	Charlotte		4646
Rhyne Howard Jaida Roper  30-POINT SCORING GAMES Rhyne Howard Jaida Roper  40-POINT SCORING GAMES TBD  DOUBLE-FIGURE SCORING G Rhyne Howard	1 1	LARGEST UK DEFICIT vs. Louisville  LARGEST UK DEFICIT (SEC) TBD  LARGEST UK LOSS vs. Louisville		vs. Louisville  LARGEST LEAD IN LO	5 <b>SS</b>	vs.	Charlotte RGEST HON		4646 )
Rhyne Howard Jaida Roper  30-POINT SCORING GAMES Rhyne Howard Jaida Roper  40-POINT SCORING GAMES TBD  DOUBLE-FIGURE SCORING G	6 1 1 1	LARGEST UK DEFICIT vs. Louisville  LARGEST UK DEFICIT (SEC) TBD  LARGEST UK LOSS vs. Louisville  LARGEST UK LOSS (SEC)		vs. Louisville	5	vs.	Charlotte		4646
Rhyne Howard Jaida Roper  30-POINT SCORING GAMES Rhyne Howard Jaida Roper  40-POINT SCORING GAMES TBD  DOUBLE-FIGURE SCORING G Rhyne Howard	6 1 1 1 1 1 GAMES	LARGEST UK DEFICIT vs. Louisville  LARGEST UK DEFICIT (SEC) TBD  LARGEST UK LOSS vs. Louisville  LARGEST UK LOSS (SEC)	1	vs. Louisville  LARGEST LEAD IN LO	5 <b>SS</b>	vs.	Charlotte RGEST HON		4646 )
Rhyne Howard Jaida Roper  30-POINT SCORING GAMES Rhyne Howard Jaida Roper  40-POINT SCORING GAMES TBD  DOUBLE-FIGURE SCORING G Rhyne Howard Sabrina Haines	6 1 1 1 1 1 SGAMES	LARGEST UK DEFICIT vs. Louisville  LARGEST UK DEFICIT (SEC) TBD  LARGEST UK LOSS vs. Louisville  LARGEST UK LOSS (SEC) TBD	1	vs. Louisville  LARGEST LEAD IN LO	5 <b>SS</b>	VS.  LAI  VS.	Charlotte RGEST HON	ЛЕ CROWE	4646 ) 11,256
Rhyne Howard Jaida Roper  30-POINT SCORING GAMES Rhyne Howard Jaida Roper  40-POINT SCORING GAMES TBD  DOUBLE-FIGURE SCORING G Rhyne Howard Sabrina Haines Jaida Roper Blair Green	6 1 1 1 1 5	LARGEST UK DEFICIT vs. Louisville  LARGEST UK DEFICIT (SEC) TBD  LARGEST UK LOSS vs. Louisville  LARGEST UK LOSS (SEC) TBD  MOST CONSECUTIVE POINTS vs. Mount St. Mary's	1	vs. Louisville  LARGEST LEAD IN LO vs. Louisville	5 <b>SS</b>	VS.  LAI  VS.	Charlotte RGEST HON Louisville	ME CROWE	4646 ) 11,256
Rhyne Howard Jaida Roper  30-POINT SCORING GAMES Rhyne Howard Jaida Roper  40-POINT SCORING GAMES TBD  DOUBLE-FIGURE SCORING G Rhyne Howard Sabrina Haines Jaida Roper Blair Green Tatyana Wyatt	6 1 1 1 1 1 6 8 8 5 3 4	LARGEST UK DEFICIT vs. Louisville  LARGEST UK DEFICIT (SEC) TBD  LARGEST UK LOSS vs. Louisville  LARGEST UK LOSS (SEC) TBD  MOST CONSECUTIVE POINTS	1 5 15	vs. Louisville  LARGEST LEAD IN LO vs. Louisville  LARGEST 1ST HALF D	5 SS 10 EFICIT IN WII	VS.  LAI  VS.	Charlotte  RGEST HON  Louisville  RGEST ROA	ME CROWE	4646 ) 11,256
Rhyne Howard Jaida Roper  30-POINT SCORING GAMES Rhyne Howard Jaida Roper  40-POINT SCORING GAMES TBD  DOUBLE-FIGURE SCORING G Rhyne Howard Sabrina Haines Jaida Roper Blair Green Tatyana Wyatt Ogechi Anyagaligbo	6 1 1 1 1 1 6 8 5 3 4 2	LARGEST UK DEFICIT vs. Louisville  LARGEST UK DEFICIT (SEC) TBD  LARGEST UK LOSS vs. Louisville  LARGEST UK LOSS (SEC) TBD  MOST CONSECUTIVE POINTS vs. Mount St. Mary's vs. Grambling State	1 S 15 15	vs. Louisville  LARGEST LEAD IN LO vs. Louisville  LARGEST 1ST HALF D Middle Tennessee	SS 10 EFICIT IN WII	vs.  LAI vs.  LAI Mic	Charlotte  RGEST HON  Louisville  RGEST ROA  ddle Tennes	ME CROWE D CROWD	4646 11,256 3,809
Rhyne Howard Jaida Roper  30-POINT SCORING GAMES Rhyne Howard Jaida Roper  40-POINT SCORING GAMES TBD  DOUBLE-FIGURE SCORING G Rhyne Howard Sabrina Haines Jaida Roper Blair Green Tatyana Wyatt Ogechi Anyagaligbo KeKe McKinney	6 1 1 1 1 1 8 5 3 4 2 2	LARGEST UK DEFICIT vs. Louisville  LARGEST UK DEFICIT (SEC) TBD  LARGEST UK LOSS vs. Louisville  LARGEST UK LOSS (SEC) TBD  MOST CONSECUTIVE POINTS vs. Mount St. Mary's vs. Grambling State  MOST CONSECUTIVE POINTS	1 S 15 15	vs. Louisville  LARGEST LEAD IN LO vs. Louisville  LARGEST 1ST HALF D Middle Tennessee  LARGEST 2ND HALF D	5 SS 10 EFICIT IN WII 5 EFICIT IN WIN	vs.  LAI vs.  LAI Mic	Charlotte  RGEST HON  Louisville  RGEST ROA  Idle Tennes  RGEST NEU	ME CROWE D CROWD	4646 11,256 3,809
Rhyne Howard Jaida Roper  30-POINT SCORING GAMES Rhyne Howard Jaida Roper  40-POINT SCORING GAMES TBD  DOUBLE-FIGURE SCORING G Rhyne Howard Sabrina Haines Jaida Roper Blair Green Tatyana Wyatt Ogechi Anyagaligbo	6 1 1 1 1 1 6 8 5 3 4 2	LARGEST UK DEFICIT vs. Louisville  LARGEST UK DEFICIT (SEC) TBD  LARGEST UK LOSS vs. Louisville  LARGEST UK LOSS (SEC) TBD  MOST CONSECUTIVE POINTS vs. Mount St. Mary's vs. Grambling State	1 S 15 15	vs. Louisville  LARGEST LEAD IN LO vs. Louisville  LARGEST 1ST HALF D Middle Tennessee	SS 10 EFICIT IN WII	vs.  LAI vs.  LAI Mic	Charlotte  RGEST HON  Louisville  RGEST ROA  Idle Tennes  RGEST NEU	ME CROWE D CROWD	4646 11,256 3,809
Rhyne Howard Jaida Roper  30-POINT SCORING GAMES Rhyne Howard Jaida Roper  40-POINT SCORING GAMES TBD  DOUBLE-FIGURE SCORING G Rhyne Howard Sabrina Haines Jaida Roper Blair Green Tatyana Wyatt Ogechi Anyagaligbo KeKe McKinney Amanda Paschal	6 1 1 1 1 1 SGAMES 10 8 5 3 4 2 2 1	LARGEST UK DEFICIT vs. Louisville  LARGEST UK DEFICIT (SEC) TBD  LARGEST UK LOSS vs. Louisville  LARGEST UK LOSS (SEC) TBD  MOST CONSECUTIVE POINTS vs. Mount St. Mary's vs. Grambling State  MOST CONSECUTIVE POINTS TBD	1 5 15 15 5 (SEC)	vs. Louisville  LARGEST LEAD IN LO vs. Louisville  LARGEST 1ST HALF D Middle Tennessee  LARGEST 2ND HALF D at Virginia	5 SS 10 EFICIT IN WIII 5 EFICIT IN WIN 3	vs.  LAI vs.  LAI Mic	Charlotte  RGEST HON  Louisville  RGEST ROA  Idle Tennes  RGEST NEU	ME CROWE D CROWD	4646 11,256 3,809
Rhyne Howard Jaida Roper  30-POINT SCORING GAMES Rhyne Howard Jaida Roper  40-POINT SCORING GAMES TBD  DOUBLE-FIGURE SCORING G Rhyne Howard Sabrina Haines Jaida Roper Blair Green Tatyana Wyatt Ogechi Anyagaligbo KeKe McKinney Amanda Paschal  DOUBLE-FIGURE REBOUND	6 1 1 1 1 SGAMES 10 8 5 3 4 2 2 1	LARGEST UK DEFICIT vs. Louisville  LARGEST UK DEFICIT (SEC) TBD  LARGEST UK LOSS vs. Louisville  LARGEST UK LOSS (SEC) TBD  MOST CONSECUTIVE POINTS vs. Mount St. Mary's vs. Grambling State  MOST CONSECUTIVE POINTS TBD  MOST CONSECUTIVE POINTS TBD	1 5 15 15 5 (SEC)	vs. Louisville  LARGEST LEAD IN LO vs. Louisville  LARGEST 1ST HALF D  Middle Tennessee  LARGEST 2ND HALF D  at Virginia  LARGEST 1ST HALF DEF	5 SS 10 EFICIT IN WIII 5 EFICIT IN WIN 3	vs.  LAI vs.  LAI Mic	Charlotte  RGEST HON  Louisville  RGEST ROA  Idle Tennes  RGEST NEU	ME CROWE D CROWD	11,256 3,809
Rhyne Howard Jaida Roper  30-POINT SCORING GAMES Rhyne Howard Jaida Roper  40-POINT SCORING GAMES TBD  DOUBLE-FIGURE SCORING G Rhyne Howard Sabrina Haines Jaida Roper Blair Green Tatyana Wyatt Ogechi Anyagaligbo KeKe McKinney Amanda Paschal  DOUBLE-FIGURE REBOUND Rhyne Howard	6 1 1 1 1 1 6 8 5 3 4 2 2 1 1 6 6 1 1 1	LARGEST UK DEFICIT vs. Louisville  LARGEST UK DEFICIT (SEC) TBD  LARGEST UK LOSS vs. Louisville  LARGEST UK LOSS (SEC) TBD  MOST CONSECUTIVE POINTS vs. Mount St. Mary's vs. Grambling State  MOST CONSECUTIVE POINTS TBD	1 5 15 15 5 (SEC)	vs. Louisville  LARGEST LEAD IN LO vs. Louisville  LARGEST 1ST HALF D Middle Tennessee  LARGEST 2ND HALF D at Virginia	5 SS 10 EFICIT IN WIII 5 EFICIT IN WIN 3	vs.  LAI vs.  LAI Mic	Charlotte  RGEST HON  Louisville  RGEST ROA  Idle Tennes  RGEST NEU	ME CROWE D CROWD	11,256 3,809
Rhyne Howard Jaida Roper  30-POINT SCORING GAMES Rhyne Howard Jaida Roper  40-POINT SCORING GAMES TBD  DOUBLE-FIGURE SCORING G Rhyne Howard Sabrina Haines Jaida Roper Blair Green Tatyana Wyatt Ogechi Anyagaligbo KeKe McKinney Amanda Paschal  DOUBLE-FIGURE REBOUND Rhyne Howard KeKe McKinney	6 1 1 1 1 1 6 6 8 5 3 4 2 2 1 1 6 6 6 6 7 1 1 1 1 1 1 1 1 1 1 1 1 1	LARGEST UK DEFICIT vs. Louisville  LARGEST UK DEFICIT (SEC) TBD  LARGEST UK LOSS vs. Louisville  LARGEST UK LOSS (SEC) TBD  MOST CONSECUTIVE POINTS vs. Mount St. Mary's vs. Grambling State  MOST CONSECUTIVE POINTS TBD  MOST CONSECUTIVE OPP. Proving the second s	1 5 15 15 5 (SEC)	vs. Louisville  LARGEST LEAD IN LO vs. Louisville  LARGEST 1ST HALF D Middle Tennessee  LARGEST 2ND HALF D at Virginia  LARGEST 1ST HALF DEF TBD	5 SS 10 EFICIT IN WII 5 EFICIT IN WIN 3	vs.  LAI vs.  LAI mic LAI Mic	Charlotte  RGEST HON  Louisville  RGEST ROA  Idle Tennes  RGEST NEU	ME CROWE D CROWD	11,256 3,809
Rhyne Howard Jaida Roper  30-POINT SCORING GAMES Rhyne Howard Jaida Roper  40-POINT SCORING GAMES TBD  DOUBLE-FIGURE SCORING G Rhyne Howard Sabrina Haines Jaida Roper Blair Green Tatyana Wyatt Ogechi Anyagaligbo KeKe McKinney Amanda Paschal  DOUBLE-FIGURE REBOUND Rhyne Howard	6 1 1 1 1 1 6 8 5 3 4 2 2 1 1 6 6 1 1 1	LARGEST UK DEFICIT vs. Louisville  LARGEST UK DEFICIT (SEC) TBD  LARGEST UK LOSS vs. Louisville  LARGEST UK LOSS (SEC) TBD  MOST CONSECUTIVE POINTS vs. Mount St. Mary's vs. Grambling State  MOST CONSECUTIVE POINTS TBD  MOST CONSECUTIVE OPP. Povs. Louisville  MOST CONSECUTIVE OPP. PT.	1 5 15 15 5 (SEC)	vs. Louisville  LARGEST LEAD IN LO vs. Louisville  LARGEST 1ST HALF D Middle Tennessee  LARGEST 2ND HALF D at Virginia  LARGEST 1ST HALF DEF TBD  LARGEST 2ND HALF DEF	5 SS 10 EFICIT IN WII 5 EFICIT IN WIN 3	vs.  LAI vs.  LAI mic LAI Mic	Charlotte  RGEST HON  Louisville  RGEST ROA  Idle Tennes  RGEST NEU	ME CROWE D CROWD	11,256 3,809
Rhyne Howard Jaida Roper  30-POINT SCORING GAMES Rhyne Howard Jaida Roper  40-POINT SCORING GAMES TBD  DOUBLE-FIGURE SCORING G Rhyne Howard Sabrina Haines Jaida Roper Blair Green Tatyana Wyatt Ogechi Anyagaligbo KeKe McKinney Amanda Paschal  DOUBLE-FIGURE REBOUND Rhyne Howard KeKe McKinney Tatyana Wyatt	6 1 1 1 1 1 6 8 5 3 4 2 2 1 1 <b>GAMES</b> 2 1	LARGEST UK DEFICIT vs. Louisville  LARGEST UK DEFICIT (SEC) TBD  LARGEST UK LOSS vs. Louisville  LARGEST UK LOSS (SEC) TBD  MOST CONSECUTIVE POINTS vs. Mount St. Mary's vs. Grambling State  MOST CONSECUTIVE POINTS TBD  MOST CONSECUTIVE OPP. Proving the second s	1 5 15 15 5 (SEC)	vs. Louisville  LARGEST LEAD IN LO vs. Louisville  LARGEST 1ST HALF D Middle Tennessee  LARGEST 2ND HALF D at Virginia  LARGEST 1ST HALF DEF TBD	5 SS 10 EFICIT IN WII 5 EFICIT IN WIN 3	vs.  LAI vs.  LAI mic LAI Mic	Charlotte  RGEST HON  Louisville  RGEST ROA  Idle Tennes  RGEST NEU	ME CROWE D CROWD	11,256 3,809
Rhyne Howard Jaida Roper  30-POINT SCORING GAMES Rhyne Howard Jaida Roper  40-POINT SCORING GAMES TBD  DOUBLE-FIGURE SCORING G Rhyne Howard Sabrina Haines Jaida Roper Blair Green Tatyana Wyatt Ogechi Anyagaligbo KeKe McKinney Amanda Paschal  DOUBLE-FIGURE REBOUND Rhyne Howard KeKe McKinney Tatyana Wyatt 20-PLUS REBOUNDING GAMES  30-PLUS REBOUNDING GAMES  TANDING G	6 1 1 1 1 1 6 8 5 3 4 2 2 1 1 <b>GAMES</b> 2 1	LARGEST UK DEFICIT vs. Louisville  LARGEST UK DEFICIT (SEC) TBD  LARGEST UK LOSS vs. Louisville  LARGEST UK LOSS (SEC) TBD  MOST CONSECUTIVE POINTS vs. Mount St. Mary's vs. Grambling State  MOST CONSECUTIVE POINTS TBD  MOST CONSECUTIVE OPP. Provs. Louisville  MOST CONSECUTIVE OPP. Provs. Louisville	1 5 15 15 5 (SEC)	vs. Louisville  LARGEST LEAD IN LO vs. Louisville  LARGEST 1ST HALF D  Middle Tennessee  LARGEST 2ND HALF D  at Virginia  LARGEST 1ST HALF DEF  TBD  LARGEST 2ND HALF DEF  TBD	5 SS 10 EFICIT IN WIN 5 EFICIT IN WIN 3 FICIT IN SEC WI	vs.  LAI vs.  LAI mic LAI Mic	Charlotte  RGEST HON  Louisville  RGEST ROA  Idle Tennes  RGEST NEU	ME CROWE D CROWD	4646 11,256 3,809
Rhyne Howard Jaida Roper  30-POINT SCORING GAMES Rhyne Howard Jaida Roper  40-POINT SCORING GAMES TBD  DOUBLE-FIGURE SCORING G Rhyne Howard Sabrina Haines Jaida Roper Blair Green Tatyana Wyatt Ogechi Anyagaligbo KeKe McKinney Amanda Paschal  DOUBLE-FIGURE REBOUND Rhyne Howard KeKe McKinney Tatyana Wyatt	6 1 1 1 1 1 6 8 5 3 4 2 2 1 1 <b>GAMES</b> 2 1	LARGEST UK DEFICIT vs. Louisville  LARGEST UK DEFICIT (SEC) TBD  LARGEST UK LOSS vs. Louisville  LARGEST UK LOSS (SEC) TBD  MOST CONSECUTIVE POINTS vs. Mount St. Mary's vs. Grambling State  MOST CONSECUTIVE POINTS TBD  MOST CONSECUTIVE OPP. Povs. Louisville  MOST CONSECUTIVE OPP. PT.	1 5 15 15 15 6 (SEC) OINTS 13 S (SEC)	vs. Louisville  LARGEST LEAD IN LO vs. Louisville  LARGEST 1ST HALF D Middle Tennessee  LARGEST 2ND HALF D at Virginia  LARGEST 1ST HALF DEF TBD  LARGEST 2ND HALF DEF TBD	5 SS 10 EFICIT IN WII 5 EFICIT IN WIN 3 FICIT IN SEC WI	vs.  LAI vs.  LAI mic LAI Mic	Charlotte  RGEST HON  Louisville  RGEST ROA  Idle Tennes  RGEST NEU	ME CROWE D CROWD	11,256 3,809
Rhyne Howard Jaida Roper  30-POINT SCORING GAMES Rhyne Howard Jaida Roper  40-POINT SCORING GAMES TBD  DOUBLE-FIGURE SCORING G Rhyne Howard Sabrina Haines Jaida Roper Blair Green Tatyana Wyatt Ogechi Anyagaligbo KeKe McKinney Amanda Paschal  DOUBLE-FIGURE REBOUND Rhyne Howard KeKe McKinney Tatyana Wyatt 20-PLUS REBOUNDING GAMES  30-PLUS REBOUNDING GAMES  TANDING G	6 1 1 1 1 1 6 8 5 3 4 2 2 1 1 <b>GAMES</b> 2 1	LARGEST UK DEFICIT vs. Louisville  LARGEST UK DEFICIT (SEC) TBD  LARGEST UK LOSS vs. Louisville  LARGEST UK LOSS (SEC) TBD  MOST CONSECUTIVE POINTS vs. Mount St. Mary's vs. Grambling State  MOST CONSECUTIVE POINTS TBD  MOST CONSECUTIVE OPP. Provs. Louisville  MOST CONSECUTIVE OPP. Provs. Louisville	1 5 15 15 5 (SEC)	vs. Louisville  LARGEST LEAD IN LO vs. Louisville  LARGEST 1ST HALF D  Middle Tennessee  LARGEST 2ND HALF D  at Virginia  LARGEST 1ST HALF DEF  TBD  LARGEST 2ND HALF DEF  TBD	5 SS 10 EFICIT IN WIN 5 EFICIT IN WIN 3 FICIT IN SEC WI	vs.  LAI vs.  LAI mic LAI Mic	Charlotte  RGEST HON  Louisville  RGEST ROA  Idle Tennes  RGEST NEU	ME CROWE D CROWD	4646 11,256 3,809
Rhyne Howard Jaida Roper  30-POINT SCORING GAMES Rhyne Howard Jaida Roper  40-POINT SCORING GAMES TBD  DOUBLE-FIGURE SCORING G Rhyne Howard Sabrina Haines Jaida Roper Blair Green Tatyana Wyatt Ogechi Anyagaligbo KeKe McKinney Amanda Paschal  DOUBLE-FIGURE REBOUND Rhyne Howard KeKe McKinney Tatyana Wyatt 20-PLUS REBOUNDING GAMES  30-PLUS REBOUNDING GAMES  TANDING G	6 1 1 1 1 1 6 8 5 3 4 2 2 1 1 <b>GAMES</b> 2 1 1	LARGEST UK DEFICIT vs. Louisville  LARGEST UK DEFICIT (SEC) TBD  LARGEST UK LOSS vs. Louisville  LARGEST UK LOSS (SEC) TBD  MOST CONSECUTIVE POINTS vs. Mount St. Mary's vs. Grambling State  MOST CONSECUTIVE POINTS TBD  MOST CONSECUTIVE OPP. Pr vs. Louisville  MOST CONSECUTIVE OPP. PT TBD  LARGEST LEAD IN 1ST HALF	1 5 15 15 15 6 (SEC) OINTS 13 S (SEC)	vs. Louisville  LARGEST LEAD IN LO vs. Louisville  LARGEST 1ST HALF D Middle Tennessee  LARGEST 2ND HALF D at Virginia  LARGEST 1ST HALF DEF TBD  LARGEST 2ND HALF DEF TBD	5 SS 10 EFICIT IN WII 5 EFICIT IN WIN 3 FICIT IN SEC WI	vs.  LAI vs.  LAI mic LAI Mic	Charlotte  RGEST HON  Louisville  RGEST ROA  Idle Tennes  RGEST NEU	ME CROWE D CROWD	11,256 3,809
Rhyne Howard Jaida Roper  30-POINT SCORING GAMES Rhyne Howard Jaida Roper  40-POINT SCORING GAMES TBD  DOUBLE-FIGURE SCORING G Rhyne Howard Sabrina Haines Jaida Roper Blair Green Tatyana Wyatt Ogechi Anyagaligbo KeKe McKinney Amanda Paschal  DOUBLE-FIGURE REBOUND Rhyne Howard KeKe McKinney Tatyana Wyatt  20-PLUS REBOUNDING GAM TBD	6 1 1 1 1 1 6 8 5 3 4 2 2 1 1 <b>GAMES</b> 2 1 1	LARGEST UK DEFICIT vs. Louisville  LARGEST UK DEFICIT (SEC) TBD  LARGEST UK LOSS vs. Louisville  LARGEST UK LOSS (SEC) TBD  MOST CONSECUTIVE POINTS vs. Mount St. Mary's vs. Grambling State  MOST CONSECUTIVE POINTS TBD  MOST CONSECUTIVE OPP. Provs. Louisville  MOST CONSECUTIVE OPP. PT. TBD  LARGEST LEAD IN 1ST HALF vs. Winthrop	1 15 15 15 6 (SEC) OINTS 13 S (SEC)	vs. Louisville  LARGEST LEAD IN LO vs. Louisville  LARGEST 1ST HALF D Middle Tennessee  LARGEST 2ND HALF D at Virginia  LARGEST 1ST HALF DEF TBD  LARGEST 2ND HALF DEF TBD	5 SS 10 EFICIT IN WII 5 EFICIT IN SEC WII FICIT IN SEC WII  STREAK 10	vs.  LAI vs.  LAI mic LAI Mic	Charlotte  RGEST HON  Louisville  RGEST ROA  Idle Tennes  RGEST NEU	ME CROWE D CROWD	11,256 3,809
Rhyne Howard Jaida Roper  30-POINT SCORING GAMES Rhyne Howard Jaida Roper  40-POINT SCORING GAMES TBD  DOUBLE-FIGURE SCORING G Rhyne Howard Sabrina Haines Jaida Roper Blair Green Tatyana Wyatt Ogechi Anyagaligbo KeKe McKinney Amanda Paschal  DOUBLE-FIGURE REBOUND Rhyne Howard KeKe McKinney Tatyana Wyatt 20-PLUS REBOUNDING GAM TBD  SEASON DOUBLE-DOUBLES Rhyne Howard	6 1 1 1 1 1 6 8 5 3 4 2 2 1 1 <b>GAMES</b> 2 1 1	LARGEST UK DEFICIT vs. Louisville  LARGEST UK DEFICIT (SEC) TBD  LARGEST UK LOSS vs. Louisville  LARGEST UK LOSS (SEC) TBD  MOST CONSECUTIVE POINTS vs. Mount St. Mary's vs. Grambling State  MOST CONSECUTIVE POINTS TBD  MOST CONSECUTIVE OPP. Pr vs. Louisville  MOST CONSECUTIVE OPP. PT TBD  LARGEST LEAD IN 1ST HALF	1 15 15 15 6 (SEC) OINTS 13 S (SEC)	vs. Louisville  LARGEST LEAD IN LO vs. Louisville  LARGEST 1ST HALF D Middle Tennessee  LARGEST 2ND HALF D at Virginia  LARGEST 1ST HALF DEF TBD  LARGEST 2ND HALF DEF TBD  LONGEST WINNING S Nov. 5-Dec. 11	5 SS 10 EFICIT IN WII 5 EFICIT IN SEC WII FICIT IN SEC WII  STREAK 10	vs.  LAI vs.  LAI mic LAI Mic	Charlotte  RGEST HON  Louisville  RGEST ROA  Idle Tennes  RGEST NEU	ME CROWE D CROWD	11,256
Rhyne Howard Jaida Roper  30-POINT SCORING GAMES Rhyne Howard Jaida Roper  40-POINT SCORING GAMES TBD  DOUBLE-FIGURE SCORING G Rhyne Howard Sabrina Haines Jaida Roper Blair Green Tatyana Wyatt Ogechi Anyagaligbo KeKe McKinney Amanda Paschal  DOUBLE-FIGURE REBOUND Rhyne Howard KeKe McKinney Tatyana Wyatt  20-PLUS REBOUNDING GAM TBD  SEASON DOUBLE-DOUBLES	GAMES 10 8 5 3 4 2 2 1  GAMES 2 1 1  MES	LARGEST UK DEFICIT vs. Louisville  LARGEST UK DEFICIT (SEC) TBD  LARGEST UK LOSS vs. Louisville  LARGEST UK LOSS (SEC) TBD  MOST CONSECUTIVE POINTS vs. Mount St. Mary's vs. Grambling State  MOST CONSECUTIVE POINTS TBD  MOST CONSECUTIVE OPP. PO vs. Louisville  MOST CONSECUTIVE OPP. PT TBD  LARGEST LEAD IN 1ST HALF vs. Winthrop  LARGEST DEFICIT IN 1ST HALF	1 15 15 15 (SEC) OINTS 13 S (SEC)	vs. Louisville  LARGEST LEAD IN LO vs. Louisville  LARGEST 1ST HALF D Middle Tennessee  LARGEST 2ND HALF D at Virginia  LARGEST 1ST HALF DEF TBD  LARGEST 2ND HALF DEF TBD  LONGEST WINNING S Nov. 5-Dec. 11  LONGEST SEC WINNI	5 SS 10 EFICIT IN WII 5 EFICIT IN SEC WII FICIT IN SEC WII  STREAK 10	vs.  LAI vs.  LAI mic LAI Mic	Charlotte  RGEST HON  Louisville  RGEST ROA  Idle Tennes  RGEST NEU	ME CROWE D CROWD	11,256 3,809
Rhyne Howard Jaida Roper  30-POINT SCORING GAMES Rhyne Howard Jaida Roper  40-POINT SCORING GAMES TBD  DOUBLE-FIGURE SCORING G Rhyne Howard Sabrina Haines Jaida Roper Blair Green Tatyana Wyatt Ogechi Anyagaligbo KeKe McKinney Amanda Paschal  DOUBLE-FIGURE REBOUND Rhyne Howard KeKe McKinney Tatyana Wyatt 20-PLUS REBOUNDING GAM TBD  SEASON DOUBLE-DOUBLES Rhyne Howard	GAMES 10 8 5 3 4 2 2 1  GAMES 2 1 1  MES	LARGEST UK DEFICIT vs. Louisville  LARGEST UK DEFICIT (SEC) TBD  LARGEST UK LOSS vs. Louisville  LARGEST UK LOSS (SEC) TBD  MOST CONSECUTIVE POINTS vs. Mount St. Mary's vs. Grambling State  MOST CONSECUTIVE POINTS TBD  MOST CONSECUTIVE OPP. Proving Consecutive OPP. Provi	1 5 15 15 5 (SEC) OINTS 13 S (SEC)	vs. Louisville  LARGEST LEAD IN LO vs. Louisville  LARGEST 1ST HALF D Middle Tennessee  LARGEST 2ND HALF D at Virginia  LARGEST 1ST HALF DEF TBD  LARGEST 2ND HALF DEF TBD  LONGEST WINNING S Nov. 5-Dec. 11  LONGEST SEC WINNI	SS 10  EFICIT IN WIN 3  EFICIT IN SEC WIN  FICIT IN SEC WIN  STREAK 10  NG STREAK	vs.  LAI vs.  LAI mic LAI Mic	Charlotte  RGEST HON  Louisville  RGEST ROA  Idle Tennes  RGEST NEU	ME CROWE D CROWD	11,256 3,809
Rhyne Howard Jaida Roper  30-POINT SCORING GAMES Rhyne Howard Jaida Roper  40-POINT SCORING GAMES TBD  DOUBLE-FIGURE SCORING G Rhyne Howard Sabrina Haines Jaida Roper Blair Green Tatyana Wyatt Ogechi Anyagaligbo KeKe McKinney Amanda Paschal  DOUBLE-FIGURE REBOUND Rhyne Howard KeKe McKinney Tatyana Wyatt 20-PLUS REBOUNDING GAM TBD  SEASON DOUBLE-DOUBLES Rhyne Howard	GAMES 10 8 5 3 4 2 2 1  GAMES 2 1 1  MES	LARGEST UK DEFICIT vs. Louisville  LARGEST UK DEFICIT (SEC) TBD  LARGEST UK LOSS vs. Louisville  LARGEST UK LOSS (SEC) TBD  MOST CONSECUTIVE POINTS vs. Mount St. Mary's vs. Grambling State  MOST CONSECUTIVE POINTS TBD  MOST CONSECUTIVE OPP. Provisible of the point	1 5 15 15 15 6 (SEC) OINTS 13 S (SEC)	vs. Louisville  LARGEST LEAD IN LO vs. Louisville  LARGEST 1ST HALF D Middle Tennessee  LARGEST 2ND HALF D at Virginia  LARGEST 1ST HALF DEF TBD  LARGEST 2ND HALF DEF TBD  LONGEST WINNING S Nov. 5-Dec. 11  LONGEST SEC WINNI TBD	SS 10  EFICIT IN WIN 3  EFICIT IN SEC WIN  FICIT IN SEC WIN  STREAK 10  NG STREAK	vs.  LAI vs.  LAI mic LAI Mic	Charlotte  RGEST HON  Louisville  RGEST ROA  Idle Tennes  RGEST NEU	ME CROWE D CROWD	11,256 3,809
Rhyne Howard Jaida Roper  30-POINT SCORING GAMES Rhyne Howard Jaida Roper  40-POINT SCORING GAMES TBD  DOUBLE-FIGURE SCORING G Rhyne Howard Sabrina Haines Jaida Roper Blair Green Tatyana Wyatt Ogechi Anyagaligbo KeKe McKinney Amanda Paschal  DOUBLE-FIGURE REBOUND Rhyne Howard KeKe McKinney Tatyana Wyatt 20-PLUS REBOUNDING GAM TBD  SEASON DOUBLE-DOUBLES Rhyne Howard	GAMES 10 8 5 3 4 2 2 1  GAMES 2 1 1  MES	LARGEST UK DEFICIT vs. Louisville  LARGEST UK DEFICIT (SEC) TBD  LARGEST UK LOSS vs. Louisville  LARGEST UK LOSS (SEC) TBD  MOST CONSECUTIVE POINTS vs. Mount St. Mary's vs. Grambling State  MOST CONSECUTIVE POINTS TBD  MOST CONSECUTIVE OPP. Proving Consecutive OPP. Provi	1 5 15 15 5 (SEC) OINTS 13 S (SEC)	vs. Louisville  LARGEST LEAD IN LO vs. Louisville  LARGEST 1ST HALF D Middle Tennessee  LARGEST 2ND HALF D at Virginia  LARGEST 1ST HALF DEF TBD  LARGEST 2ND HALF DEF TBD  LONGEST WINNING S Nov. 5-Dec. 11  LONGEST SEC WINNI TBD  LONGEST LOSING ST	SS 10  EFICIT IN WIN 3  EFICIT IN SEC WIN  FICIT IN SEC WIN  STREAK 10  NG STREAK	vs.  LAI vs.  LAI mic LAI Mic	Charlotte  RGEST HON  Louisville  RGEST ROA  Idle Tennes  RGEST NEU	ME CROWE D CROWD	11,256 3,809



# **Head Coach Matthew Mitchell**



#### @UKCoachMitchell



#### **@UKCoachMitchell**

- Became UK's all-time winningest coach on March 3, 2013 with 139 wins in just six seasons.
- · Including the storied history of the UK MBB program, he is the fifth Kentucky Basketball head coach to win 250 games with the Wildcats joining Adolph Rupp, Joe B Hall, Tubby Smith and John Calipari.
- Has 119 career SEC wins, which ranks 10th most in league history
- Two-time SEC Coach of the Year (2010 & 2019). Eighth coach in league history to win multiple honors.
- Led UK to postseason play in 11 of his 12 seasons. (2 WNIT, 9 NCAA)
   School-record eight consecutive NCAA Tournament appearances from 2010-2017.
- Three NCAA Elite Eight finishes. (2010, 2012 and 2013)
- Five Sweet 16 appearances. (2010, 2012, 2013, 2014, 2016)
- Led UK to its first SEC Regular Season Championship in 30 years during the 2011-12 season.
- Ten top-four finishes in the SEC in his 12 seasons.
- Four SEC Tournament title game appearances in the last six years. (2010, 2011, 2013, 2014)
- 132 consecutive appearances in the AP Top 25 poll from 2009-10 to 2017 (8th longest streak in poll history.)
- School-record eight straight 20-win seasons from 2010-2017.
- Compiled an impressive 169-40 (.808) mark at home (includes Rupp). Led UK to a school-record 30 wins in 2012-13.
- Led UK to a school-record 13 SEC wins in 2011-12 and 2012-13.
- Sixteen NCAA Tournament wins.
- Fifty-one wins over ranked opponents, including 16 over top 10.
- Nine top-20 recruiting classes, including the nation's fifth-ranked class in 2009-10 and 2012-13.
- · Has coached 21 All-Conference Performers, including two who were named SEC Player of the Year in Victoria Dunlap (twice) and A'dia Mathies (twice), three who were SEC Freshman of the Year winners in Rhyne Howard, A'dia Mathies and Bria Goss, and two SEC (Co) 6th Women of the Year winners in Keyla Snowden and Jennifer O'Neill (2014 and 2015).
- A UK player won the AP SEC Player of the Year 4 straight years, the 1st SEC school to accomplish that feat.
- Under his leadership, 42 Wildcats have been SEC Academic Honor Roll members and 100 percent of Mitchell's players have received their degrees. UK has secured a team GPA of 3.0 or better for 12 straight semesters.
- Five WNBA draft picks, including three in the first round Dunlap was UK's first WNBA first round draft pick when she was chosen as the 11th overall pick in the 2011 WNBA Draft and A'dia Mathies was selected 10th overall by the Los Angeles Sparks in the 2013 draft. Last year, Evelyn Akhator became UK's highest ever pick when she went third overall to the Dallas Wings before Makayla Epps went 33rd overall to Chicago

#### **DID YOU KNOW?**

- Coach Mitchell and his three brothers (David, Mark, Stephen) are all Eagle Scouts.
- Named an honorary Rotarian in the Lexington chapter in 2011.
- Has three daughters, Lacy Lea Arant, Saylor Rose and Presley Blue ... Lacy is a 2012 graduate of Mississippi State ... Daughter, Saylor Rose, is named after former Wildcat, Victoria Essence Rose Dunlap.
- Became a grandfather in October 2017 as Lacy and her husband Stephen had their first son.
- Used to be the lead singer of a band called "Coach Mitchell and the B Team" and is now the lead singer of "Matthew Mitchell and the Nashville All-Stars" which played prior to the football team's season opener at Kroger Field in 2015.
- Gave \$100,000 of his new seven-year contract (May, 2012) back to the University of Kentucky for academic purposes.
- In 2014, pledged \$1 million over the next 10 years to UK Athletics through the Mitchell Family Foundation.
- In 2016, Matthew and Jenna were presented the Community Service Award by the Urban League of

Year	School	Position	Record	SEC	Postseason
19-20	Kentucky	Head Coach	10-1	0-0	TBD
18-19	Kentucky	Head Coach	25-8	11-6	SEC Tournament QF/NCAA Second Round
17-18	Kentucky	Head Coach	15-17	6-10	SEC Tournament Quarterfinals
16-17	Kentucky	Head Coach	22-11	11-5	NCAA Second Round/SEC Semifinals
15-16	Kentucky	Head Coach	25-8	10-6	NCAA Sweet 16/SEC Semifinals
14-15	Kentucky	Head Coach	24-10	10-6	NCAA Second Round/SEC Semifinals
13-14	Kentucky	Head Coach	26-9	10-6	NCAA Sweet 16/SEC Tournament Finals
12-13	Kentucky	Head Coach	30-6	13-3	NCAA Elite Eight/SEC Tournament Finals
11-12	Kentucký	Head Coach	28-7	13-3	NCAA Elite Eight/SEC Regular Season Champions
10-11	Kentucký	Head Coach	25-9	11-5	NCAA Second Round/SEC Tournament Finals
09-10	Kentucký	Head Coach	28-8	11-5	NCAA Elite Eight/SEC Tournament Finals
08-09	Kentucký	Head Coach	16-16	5-9	WNIT Second Round
07-08	Kentucký	Head Coach	17-16	8-6	WNIT Quarterfinals/SEC Tournament Semifinals
06-07	Morehead St.	. Head Coach	14-16		Third-place OVC finish
05-06	Morehead St.	. Head Coach	16-13		OVC Tournament Semifinals
04-05	Kentucky	Asst. Coach	18-16		WNIT final four
03-04	Kentucky	Asst. Coach	11-17		-
02-03	Florida	Asst. Coach	9-19		-
01-02	Florida	Asst. Coach	18-11		NCAA Tournament
2000-01	Florida	Asst. Coach	24-6		NCAA Tournament
1999-00	Tennessee	Grad. Asst.	33-4		NCAA Runner-up
Total	at UK	Head Coach	291-126	(.698)	·
	vs. SEC	Head Coach	119-71 (	.626)	
	Overall	<b>Head Coach</b>	321-155		

#### MITCHELL VS. OPPONENTS

Alabama	UK	Overall
Alabama A&M	2-0	2-0
Alabama State	1-0	1-0
Annalachian State	1_0	1-0
Arizona State	1-1	1-1 114-1
Arizona State Arkansas Arkansas Pine-Bluff Auburn.	2-0	313-3
Austin Peay		
Belmont	2-0	2-0
Boston Butler Boston	1-0	1-0
Cal	0-1	N-1
Centenary Central Michigan Charlotte	2-0	2-0
Charlotte Chattanooga	1-0	1-0
Chattanooga Cincinnati College of Charleston Colorado		1-0
Connecticut Dayton	.0-2	0-2
Delaware State	1-0	1-0
DePaul	2-0	2-0
Duke	1-1	1-1
Eastern Kentucky Eastern Michigan		3-1
Evansville	1-0	1-1
Florida	.13-	413-5
Florida Atlantic Florida A&M Furman	.1-0	1-0
Gardner-Webb	1-0	1-0
Georgia Southern George Washington	1-0 1-1	1-0
Georgia Southern George Washington Gonzaga. Grambling State	1-0 2-0	1-0
Green Bay Hampton	1-0	1-0
High Point	2-0	2-0
IUPUI	1-0	1-0
Jacksonville State	1-0	4-1
James Madison Kentucky Christian Liberty	1-0	1-0
Lipscomb Long Island LSU	1-0	1-0
Louisville	6-7	6-7
Marshall	1-0	1-2
Marquette McNeese State Miami (Fla.)	2-0	2-0
Miami Ohio	4-0	4-0
Michigan State	1-0	1-0
Minnesota	0-1	0-1
Missouri	6-3	6-3
Montana Morehead State	10-	010-0
Mount St. Mary's	2-0	3-3
NC State	1-0	1-0
Nebraska Omaha New Hampshire	1-0	1-0
Northeastern	1-0	1-0
North Carolina	1-1	
North Carolina A&T	1-1	1-1
Oklahoma	3-1	3-1
Old Dominion	0-1	0-1
Pikeville College		1-0
RadfordRhode Island	1-0	1-0
Rice	1-0	1-0
Sacred HeartSamford	3-0	4-3
Sam Houston State	1-0	1-0
South CarolinaSouth Carolina-Upstate	2-0	2-0
South Florida		1-3
Southern Miss	2-0	2-0
Stetson	1-0	1-0
Tennessee-Chattanooga	2-0	2-0
Tennessee-Martin Tennessee State Tennessee Tech	3-0	3-0
Texas	0-1	0-1
UCLA	1-0	1-0
UNC AshevilleVanderbilt	1-0	1-0
Virginia	2-0	2-0
Virginia Tech Wagner Washington	0-1	0-1
Washington State	2-0	2-0
Western KentuckyWilliam & Mary	1-0	1-0
Wisconsin	0-1	0-1
Wright State Wofford Xavier	1-0	1-0
YaleTotal	1-0	1-0
1000	291	120 321-156





# 0

@triple\_og



@Triple\_Ogg



# **OGECHI ANYAGALIGBO**

#21 • FORWARD • RS-SR • 6-1

MIAMI, FLA./MIAMI COUNTRY DAY/STONY BROOK

#### **GENERAL**

Great athlete that is a physical player on both ends of the court ... Can finish around the basket and has strong rebounding skills ... Came to Kentucky after winning America East Conference Rookie of the Year honors at Stony Brook in 2016 ... Sat out the 2016-17 season due to NCAA transfer rules ... Graduated in May 2019.

- SEC Academic Honor Roll (2017, 2019)
- America East Conference Rookie of the Year (2016 at Stony Brook)

#### 2019-20 (REDSHIRT SENIOR)

Collected 10 points on 5-of-7 shooting at Middle Tennessee, adding seven rebounds... Made her second career start at UK, scoring 10 points and grabbing eight boards against Austin Peay.

#### 2018-19 (REDSHIRT JUNIOR)

Played in 28 games with one start in her first career action for Kentucky after missing the past two seasons due to injury and NCAA transfer rules ... Averaged 2.5 points and 3.0 rebounds per game ... Had three or more rebounds in 14 games and scored five or more points in six games ... Played big minutes down the stretch at Tennessee, recorded a season-high 13 points on 6-of-7 shooting, added three rebounds and a steal ... Provided a solid 25 minutes at LSU, led UK with six rebounds, posted five points and an assist ... Played 22 minutes vs. USF in the first game of the Paradise Jam, scoring six points on 3-of-3 shooting with three rebounds but got injured late in the game and did not play in the next four games ... Posted a career-high 10 rebounds against Murray State.

#### 2017-18 (JUNIOR)

Played six minutes going 2-for-2 from the field with one rebound in the team's lone exhibition game vs. Southern Indiana before sustaining a season-ending knee injury.

CA	REER HIGHS
POINTS:	23 vs. LIU, 12/21/15
FGM:	10 vs. LIU, 12/21/15
FGA:	16 vs. LIU, 12/21/15
FTM:	4(2x) LAST VS. WINTHROP, 12/11/19
FTA:	6(2x) LAST VS. WINTHROP, 12/11/19
3FGM:	-
3FGA:	-
O-REBOUNDS:	5(3x) last vs. Murray St., 12/21/18
D-REBOUNDS:	16 vs. Wagner, 12/18/15
TOTAL REBOUNDS:	19 vs. Wagner, 12/18/15
Assists:	3 vs. UMBC, 01/13/16
Вьоскя:	4 vs. New Hampshire, 01/16/16
STEALS:	3(2x) last vs. Alabama St., 11/07/18
MINUTES:	39 vs. St. Bonaventure, 12/01/15

	SEASON HIGHS
POINTS:	10(2x) last vs. Austin Peay, 12/01/19
FGM:	5(2x) last vs. Austin Peay, 12/01/19
FGA:	9 vs. Austin Peay, 12/01/19
FTM:	4 vs. Winthrop, 12/11/19
FTA:	6 vs. Winthrop, 12/11/19
3FGM:	<u>-</u> _
3FGA:	<u>-</u>
O-REBOUNDS:	3 AT MIDDLE TENNESSEE, 11/10/19
D-REBOUNDS:	7 vs. Austin Peay, 12/01/19
TOTAL REBOUNDS:	8 vs. Austin Peay, 12/01/19
ASSISTS:	1(3x) last vs. Austin Peay, 12/01/19
BLOCKS:	1(3x) last vs. Samford, 12/08/19
STEALS:	2(3x) LAST VS. LOUISVILLE, 12/15/19
MINUTES:	23 vs. Austin Peay, 12/01/19

							CARE	ER S	STATS							
Year	GP-GS	MIN	FG-FGA	PCT	3FG-FGA	PCT	FT-FTA	PCT	OFF-DEF	TOT-AVG	PF-FO	Α	то	BLK	ST	PTS-AVG
*2015-1	6 32-31	916-28.6	135-243	.556	0-0	.000	54-89	.607	75-214	289-9.0	81-2	23	81	41	26	324-10.1
2016-17							DN	IP - Trans	fer							
2017-18							D	NP - Inju	ry							
2018-19	28-1	365-13.0	32-86	.372	0-0	.000	6-18	.333	33-50	83-3.0	45-0	9	23	7	11	70-2.5
2019-20	11-1	138-12.5	18-33	.545	0-0	.000	6-17	.353	11-27	38-3.5	14-0	3	10	3	7	42-3.8
TOTAL	71-33	1419-20.0	185-362	.511	0-0	.000	66-124	.532	119-291	410-5.8	140-2	35	114	51	44	436-6.1
* at Stor	ny Brook															

#### 2016-17 (SOPHOMORE)

Practiced with the team, but had to sit out from game action due to NCAA transfer rules.

#### AT STONY BROOK

Was the 2015-16 America East Conference Rookie of the Year after averaging 10.1 points and 9.0 rebounds per game ... Played in all 32 games during her freshman season at Stony Brook, finishing first on the team in rebounds and blocks, and second on the team in scoring and steals ... Led the AEC in rebounds and was named the AEC Rookie of the Week nine times during the season, just one honor short of the conference record ... Averaged 9.0 rebounds per game, 1.3 blocks per game and hit .556 from the field – all which ranked top 10 in Stony Brook's single-season rankings ... Finished the season by scoring in double figures 16 times, including nine double-doubles ... Best performances came against LIU Brooklyn, where she scored a careerhigh 23 points, before an impressive 19-rebound performance against Wagner, which was the best rebounding performance by a Stony Brook player since 2005-06.

#### **HIGH SCHOOL**

During her time at Miami Country Day High School, she was an all-state honoree and three-year captain ... She won two state championships and nearly averaged a double-double with 11.0 points and 9.6 rebounds ... Was named the DICK's Sporting Goods High School Nationals Most Valuable Player her senior season after leading the Spartans to the state title ... Helped Miami Country Day to a 29-4 record and runner-up finish in the state tournament her freshman season ... Was a two-sport athlete, lettering two years in volleyball ... Played AAU ball on the Nike EYBL Circuit for the Miami Suns Team Fowles under head coach Erika Haney.

#### **PERSONAL**

Place of Birth: Miami, Fla. ... Parent(s): Eucharia and Chris Anyagaligbo ... Siblings: Four sisters (Uchenna, Oluchi, Nikiru, Onyekachi) ... Major: Biology with a minor in Psychology ... Shooting Hand: Left.

#### EXTRA STATS ... 19-20 Career 19-20 Career Scored 10+ Points 2 19 2+ Steals 3 11 Scored 15+ Points Led UK in Scoring 4 Scored 20+ Points Led UK in Rebounds 4 1 1 Made 3+ 3FG Led UK in Assists Double-figure Rebs. 13 Led UK in Steals 1 2 Double-doubles Led UK in Blocks 9 3 3+ Assists

#### **GAME-BY-GAME STATS**

Opponent	Min	FG-A	3PT-A	FT-A	O-D-T	PF	Α	TO	BS	ST	PTS
lona	33	4-5	0-0	1-2	1-6-7	2	1	3	2	0	9
at Hofstra	24	4-7	0-0	4-6	2-7-9	5	0	3	2	0	12
at Saint Peter's	25	4-9	0-0	1-2	1-8-9	3	0	1	0	2	9
at Columbia	27	5-7	0-0	1-2	3-7-10	2	2	1	1	0	11
Ole Miss	25	2-2	0-0	0-4	1-4-5	2	1	3	0	1	4
St. Bonaventure	39	4-6	0-0	1-2	5-10-15	4	2	4	0	2	9
at Cornell	34	6-8	0-0	0-2	3-7-10	3	0	4	1	0	12
at Syracuse	33	7-15	0-0	3-6	1-8-9	1	0	1	3	1	17
at Yale	31	6-10	0-0	2-3	4-4-8	3	0	2	1	2	14
Morgan St.	26	3-6	0-0	2-4	0-9-9	3	0	5	1	0	8
at Wagner	37	3-8	0-0	2-4	3-16-19	2	0	6	1	1	8
LIU Brooklyn	33	10-16	0-0	3-5	4-8-12	3	2	1	1	0	23
Harvard	31	5-8	0-0	1-3	5-9-14	3	1	3	1	1	11
Binghamton	34	7-9	0-0	1-1	4-10-14	1	1	3	1	1	15
at UMass Lowell	24	2-5	0-0	4-4	0-5-5	2	2	3	0	1	8
at UMBC	29	2-5	0-0	1-2	3-5-8	1	0	4	2	0	5
New Hampshire	28	5-10	0-0	3-3	2-9-11	3	1	2	2	3	13
Hartford	23	7-9	0-0	2-2	2-6-8	1	0	3	1	0	16
at Albany (NY)	23	-8	0-0	0-0	1-2-3	4	0	1	1	0	14
at Maine	30	2-4	0-0	1-2	0-8-8	2	0	3	0	2	5
Vermont	30	4-8	0-0	0-2	3-8-11	3	3	2	1	0	8
at Binghamton	19	2-2	0-0	0-2	1-4-5	1	0	3	0	1	4
UMASS Lowell	25	4-8	0-0	0-0	4-3-7	2	1	1	1	0	8
at Hartford	28	3-9	0-0	3-5	3-7-10	3	0	2	3	2	9
UMBC	18	2-4	0-0	3-3	3-3-6	5	3	2	1	0	7
at New Hampshire	31	4-8	0-0	3-3	2-4-6	3	1	6	4	1	11
Albany (NY)	29	4-7	0-0	3-3	2-5-7	2	0	2	2	1	11
Maine	26	1-5	0-0	0-0	3-5-8	1	0	1	3	0	2
at Vermont	30	4-13	0-0	2-4	4-7-11	1	0	2	1	2	10
Hartford	31	3-6	0-0	4-4	1-9-10	2	1	2	3	0	10
Maine	36	5-8	0-0	2-2	3-8-11	3	0	1	3	1	12
Youngstown St.	24	4-8	0-0	1-2	1-3-4	4	1	1	0	1	9

24	4-8	0-0	1-2	1-3-4	4	1	1	0	1	9
-19)										
Min	FG-A	3PT-A	FT-A	O-D-T	PF	Α	TO	BS	ST	PTS
16	1-6	0-0	0-0	3-1-4	3	0	1	0	3	2
12	3-4	0-0	0-1	1-2-3	0	1	0	0	0	6
15	1-4	0-0	0-0	3-5-8	1	0	1	0	1	2
19	0-1	0-0	0-0	0-1-1	3	2	1	0	0	0
22	3-3	0-0	0-2	2-1-3	3	0	2	0	0	6
DNP										
2	0-0	0-0	0-0	0-0-0	1	0	0	0	0	С
DNP										
DNP										
3	0-2	0-0	0-0	0-0-0	0	0	0	0	0	С
4	0-0	0-0	0-0	0-0-0	1	0	0	0	0	C
18	3-4	0-0	0-0	1-3-4	1	2	0	0	1	6
19	1-4	0-0	0-2	5-5-10	3	0	0	0	0	2
10	0-4	0-0	0-0	3-5-8	1	0	1	2	0	(
11	3-4	0-0	0-0	1-1-2	2	0	2	1	1	6
21	1-4	0-0	2-2	2-1-3	2	1	2	1	1	4
24	6-7	0-0	1-3	0-3-3	4	0	0	0	1	13
7	1-3	0-0	0-0	1-0-1	0	0	1	1	0	2
25	2-4	0-0	1-2	1-5-6	2	1	5	0	0	5
15	1-4	0-0	0-0	3-1-4	0	1	3	1	0	2
5	0-3	0-0	0-0	0-0-0	2	0	0	0	0	C
16	1-2	0-0	0-2	1-5-6	3	0	0	1	0	2
DNP										
DNP										
	19) Min 16 12 15 19 22 DNP 2 DNP DNP 111 21 24 7 25 15 5 16 DNP	Nmin FG-A 16 1-6 12 3-4 15 1-2 3-4 15 1-4 19 0-1 22 3-3 DNP 2 0-0 DNP DNP DNP 18 3-4 10 0-4 11 3-4 21 1-4 24 6-7 7 1-3 25 2-4 15 1-4 5 0-3 16 1-2 DNP	Min FG-A 3PT-A 16 1-6 0-0 12 3-4 0-0 15 1-4 0-0 15 1-4 0-0 DNP 2 0-0 0-0 DNP DNP 3 0-2 0-0 18 3-4 0-0 19 1-4 0-0 10 0-4 0-0 11 3-4 0-0 21 1-4 0-0 25 0-3 0-0 16 1-2 0-0	Min   FG-A   3PT-A   FT-A   16   1-6   0-0   0-0   12   3-4   0-0   0-1   15   1-4   0-0   0-0   15   0-1   0-0   0-0   15   0-0   0-0   0-0   0-0   0-0   0-0   15   3-4   0-0   0-0   0-0   15   3-4   0-0	Min   FG-A   SPT-A   FT-A   O-D-T	Min   FG-A   3PT-A   FT-A   O-D-T   PF	Nin   FG-A   3PT-A   FT-A   O-D-T   PF   A	N	N	N

1-3 0-0 0-0 2-7 0-0 0-0 0-0 0-0 0-0

1-3 0-0 0-2 0-1-1 0 0 0-2 0-0 0-0 0-2-2 1 0

Texas A&M

at Georgia vs. Missouri

at NC State

(RS-Senior - 2019-	20)										
Opponent	Min	FG-A	3PT-A	FT-A	O-D-T	PF	Α	TO	BS	ST	PTS
Mount St. Mary's	6	0-3	0-0	1-2	0-2-2	2	0	0	0	0	1
at MTSU	22	5-7	0-0	0-0	3-4-7	2	1	2	0	0	10
Stetson	8	1-3	0-0	0-0	0-3-3	0	0	1	0	0	2
at Virginia	5	0-1	0-0	0-0	0-0-0	1	0	1	0	2	0
Morehead St.	9	1-1	0-0	0-0	0-1-1	2	0	0	0	0	2
Grambling St.	9	2-2	0-0	1-4	2-1-3	0	1	1	0	0	5
Austin Peay	22	5-9	0-0	0-0	1-7-8	1	1	4	1	1	10
Charlotte	12	1-3	0-0	0-0	1-3-4	0	0	0	1	0	2
Samford	18	3-4	0-0	0-5	2-3-5	2	0	0	1	2	6
Winthrop	15	0-0	0-0	4-6	1-3-4	4	0	0	0	0	4
Louisville	7	0-0	0-0	0-0	1-0-1	0	0	1	0	2	0
at Cal											
at S. Carolina											
Tennessee											
at Alabama											
at Florida											
Texas A&M											
at LSU											
Auburn											
at Missouri											
Florida											
Alabama											
at Arkansas											
Miss. State											
at Ole Miss											
S. Carolina											
Georgia											
at Vandy											



## **NAE NAE COLE**

#44 • CENTER • RS-SR • 6-3

**GAINESVILLE, VA./PAUL VI HS/NC STATE** 

#### **GENERAL**

Transferred after three years at NC State in May 2018 and spent the summer impressing the coaching staff with her work ethic ... Strong, physical post player that will help give the Wildcats depth in practice as she sits out the 2018-19 year due to NCAA transfer rules ... Graduated in May.

SEC Academic Honor Roll (2019)

#### **2019-20 (REDSHIRT SENIOR)**

Scored four points going 4-of-4 from the free-throw line in UK's win at Virginia.

#### **2018-19 (REDSHIRT JUNIOR)**

Practiced with the team but did not play due to NCAA transfer rules.

#### AT NC STATE

Played in 61 career games for the Wolfpack from 2015 to 2018 averaging 7.0 minutes per game during her career ... As a freshman, she played in 18 games averaging 1.8 points and 1.5 rebounds per game ... Had her best year in 2016-17, playing in 24 games and averaging 2.8 points and 1.3 rebounds per game while hitting 63 percent from the field ... Her final year at NC State, she played in 19 games averaging 3.9 minutes.

#### **HIGH SCHOOL**

Had a tremendous career at Paul VI Catholic High School, helping the Panthers win their ninth straight state championship title her senior season ... Was tabbed first-team All-Western Catholic Athletic Conference and a McDonald's All-American nominee as a senior ... ESPN HoopGurlz ranked her as the No. 100 overall prospect in the 2015 class as a four-star recruit and the 16th-best post player in the class ... Was second on her team in scoring as a senior averaging over 11 points per game ... Was ranked 33rd in the 2015 class by Blue Star Report.



## @shesprettytall



@NaeNaeBaller44



	CAREER HIGHS
POINTS:	9 vs. UAB, 11/27/15
FGM:	4(4x) last vs. Virginia Tech, 02/12/17
FGA:	11 vs. UAB, 11/27/15
FTM:	4 AT VIRGINIA, 11/16/19
FTA:	4(2x) last at Virginia, 11/16/19
3FGM:	
3FGA:	1 vs. EKU, 12/20/15
O-REBOUNDS:	3 vs. High Point, 11/15/15
D-REBOUNDS:	3(4x) last vs. South Alabama, 12/19/16
TOTAL REBOUNDS:	5 vs. High Point, 11/15/15
ASSISTS:	1(4x) last vs. North Carolina, 02/11/18
Вьоскя:	3 vs. North Florida, 12/04/16
STEALS:	1(2x) last vs. Charlotte, 12/04/19
MINUTES:	20 vs. LSU, 11/26/15

	SEASON HIGHS
POINTS:	7 vs. Austin Peay, 12/01/19
FGM:	3 vs. Austin Peay, 12/01/19
FGA:	4(2x) LAST VS. AUSTIN PEAY, 12/01/19
FTM:	4 AT VIRGINIA, 11/16/19
FTA:	4 AT VIRGINIA, 11/16/19
3FGM:	<u>-</u>
3FGA:	<u>-</u>
O-REBOUNDS:	1(3x) last vs. Charlotte, 12/04/19
D-REBOUNDS:	1(2x) last vs. Austin Peay, 12/01/19
TOTAL REBOUNDS:	1(5x) last vs. Charlotte, 12/04/19
ASSISTS:	<u>-</u>
Вьоскя:	<u>-</u>
STEALS:	1 vs. Charlotte, 12/04/19
MINUTES:	11 at Virginia, 11/16/19

	CAREER STATS															
Year	GP-GS	MIN	FG-FGA	PCT	3FG-FGA	PCT	FT-FTA	PCT	OFF-DEF	TOT-AVG	PF-FO	Α	то	BLK	ST	PTS-AVG
*2015-1	6 18-0	134-7.4	14-36	.389	0-1	.000	4-14	.286	11-16	27-1.5	15-0	1	14	1	3	32-1.8
*2016-1	7 24-0	222-9.3	29-46	.630	0-0	.000	10-23	.435	11-19	30-1.3	21-1	1	18	9	2	68-2.8
*2017-1	8 19-0	74-3.9	4-11	.364	0-0	.000	1-6	.167	5-5	10-0.5	6-0	2	9	1	1	9-0.5
2018-19	)						DN	IP - Trans	fer							
2019-20	6-0	51-8.5	5-12	.417	0-0	.000	6-8	.750	3-2	5-0.8	12-0	0	6	0	1	16-2.7
Total	67-0	481-7.2	52-105	.495	0-1	.000	21-51	.412	30-42	72-1.1	54-1	4	47	11	7	125-1.9
* at NC	State															

#### **PERSONAL**

Place of Birth: Chicago, Ill. ... Parent(s): John Cole, Jr. and Demetrice Cole ... Siblings: One sister, Demariyah Cole ... Major: Social Work ... Shooting Hand: Right.

		EX	TRA STATS		
	19-20	Career		19-20	Career
Scored 10+ Points	-	-	2+ Steals	-	-
Scored 15+ Points	-	-	Led UK in Scoring	-	-
Scored 20+ Points	-	-	Led UK in Rebounds	-	-
Made 3+ 3FG	-	-	Led UK in Assists	-	-
Double-figure Rebs	-	-	Led UK in Steals	-	-
Double-doubles	-	-	Led UK in Blocks	-	-
3+ Assists	-	-			

#### **GAME-BY-GAME STATS**

GAMI		BY	<b>-</b> G	A	ME	I	5		Α	ľ	5
(Freshman - 2015- Opponent	-16) Min	FG-A	3PT-A	FT-A	O-D-T	PF	Α	то	BS	ST	PTS
Villanova High Point	DNP 12	2-3	0-0	0-2	3-2-5	0	0	1	0	0	4
Radford at Liberty Davidson	15 13 7	2-4 0-0 0-0	0-0	0-0	2-0-2 1-1-2 0-1-1	2	0	0	0	0	0
vs. Seton Hall vs. UAB	7	0-0 0-2 4-11	0-0 0-0 0-0	0-0 0-0 1-3	0-1-1 0-2-2 1-2-3	1 2	0	1	0	0	0
at Nebraska Charlotte	13	1-5 0-0	0-0	1-3	1-2-3 0-0-0	0	0	0	0	0	3
Elon Western Carolina	5 7	0-2 4-4	0-0	0-0	0-1-1 3-1-4	0	0	1	0	0	8
vs. EKU at Florida at Miami	9 DNP 6	1-2 0-1	0-1	0-0	0-3-3	0	0	1	0	0	3
Wake Forest Georgia Tech	7	0-0	0-0	1-2 0-0	0-0-0	1	0	0	0	0	1 0
at Pittsburgh at Duke	DNP										=
Louisville at Virginia Tech Virginia	DNP 2 DNP	0-0	0-0	0-0	0-0-0	0	0	0	0	0	0
North Carolina at Notre Dame	1 6	0-0 0-2	0-0	0-0 0-2	0-1-1 0-0-0	1	0	0	0	0	0
at Wake Forest vs. Boston College	DNP 1 DNP	0-0	0-0	0-0	0-0-0	0	0	0	0	0	0
Syracuse at North Carolina Florida State	DNP										=
at Clemson vs. Boston College	DNP										=
vs. Syracuse	DNP										_
(Sophomore - 201 Opponent Wofford	Min 13	<b>FG-A</b> 2-2	<b>3PT-A</b> 0-0	FT-A 2-4	<b>O-D-T</b> 1-3-4	PF 1	<b>A</b>	<b>TO</b>	BS 1	<b>ST</b>	<u>PTS</u>
Hampton College of Char. MDES	8	2-2 2-3	0-0	0-0 1-2	1-3-4 1-1-2	0	0	3	0	0	5
vs. K-STATE vs. UTEP	4 9 8	0-0 0-0 0-1	0-0 0-0 0-0	0-0 1-2 0-0	0-0-0 0-0-0 0-0-0	0 1 0	0	0 1 0	0	0	0 1 0
vs. LSU Indiana	20	4-4 1-1	0-0	0-0	2-1-3 0-1-1	5	0	2	0	0	8
North Florida UNCW	16 13	2-3	0-0	0-0 1-2	1-1-2 0-1-1	1	0	1	3	0	4
N.C. Central at Tulane	15 12 9	3-7 2-7 1-2	0-0	1-2 0-0	0-0-0 1-0-1 0-3-3	2	0	0	0	0	7 4
at South Alabama Notre Dame Miami	17 7	2-2 0-0	0-0 0-0 0-0	1-2 0-0 0-2	0-3-3 0-0-0 0-1-1	0	0	1 0	0 1 0	0	3 4 0
at Wake Forest at Syracuse	2 DNP	0-0	0-0	0-0	0-0-0	1	0	0	0	0	0
Duke Clemson	DNP										=
Pittsburgh at North Carolina at Louisville	DNP DNP	1-2	0-0	0-1	0-0-0	0	0	2	0	0	2
at Georgia Tech Virginia Tech	DNP 16	4-5	0-0	0-2	2-0-2	1	1	2	1	0	8
at Boston College Wake Forest	4	1-2 0-0	0-0	0-0	1-1-2 0-0-0	0	0	0	0	0	0
North Carolina at Virginia vs. Louisville	12 5 DNP	1-1 0-1	0-0 0-0	1-2 0-0	0-2-2 1-0-1	2	0	0	0	0	3 0
vs. Auburn vs. Texas	2	0-0	0-0	2-2 0-0	0-1-1 0-0-0	0	0	0	0	0	2
(Junior - 2017-18)											
Jacksonville Davidson	Min 5	0-0 0-0	0-0 0-0	0-0 0-2	0-D-T 1-2-3 0-0-0	<b>PF</b> 0	0 0	0 1	0 0	0 0	0 0
UNC Asheville South Alabama	11	0-1 1-4	0-0	0-0	0-0-0 1-1-2	1	0	0	0	0	2
at Old Dominion vs. Alabama	3	0-0 0-0	0-0 0-0	1-2 0-0	1-0-1 0-0-0	0	0	0	0	0	0
vs .SD State at Rutgers Tulane	DNP DNP 6	0-0	0-0	0-0	0-1-1	0	0	0	1	0	0
Georgetown ETSU	2	0-0 0-2	0-0	0-0	0-0-0	0	0	0	0	0	0
Elon at Vanderbilt at Virginia Tech	DNP DNP DNP										_
Louisville Virginia	DNP										=
at Duke Georgia Tech	2	0-0 0-0	0-0 0-0	0-0 0-0	0-1-1 0-0-0	0	0	0	0	0	0
Syracuse at North Carolina at Wake Forest	DNP DNP DNP										_
at Clemson Florida State	5 DNP	0-0	0-0	0-0	0-0-0	1	0	3	0	0	0
Boston College at Miami	1 DNP	0-0	0-0	0-0	0-0-0	0	1	0	0	0	0
North Carolina Wake Forest at Pitt	J DNP DNP	0-0	0-0	0-2	0-0-0	0	1	1	0	0	0
at Notre Dame vs. North Carolina	2	0-0	0-0 0-0	0-0 0-0	0-0-0	0	0	0	0	0	0
vs. Duke vs. Louisville Elon	DNP DNP 4	4.3			4.0.4	2	_	_			=
Maryland vs. Miss. State	2 4	1-2 0-0 2-2	0-0 0-0 0-0	0-0 0-0 0-0	1-0-1 0-0-0 1-0-1	0	0	1 1 0	0	0	2 0 4
(RS-Senior - 2019-											
Opponent Mount St. Mary's	Min 7	<b>FG-A</b> 1-1	<b>3PT-A</b> 0-0	<b>FT-A</b> 0-0	0-D-T 1-0-1	<b>PF</b>	<b>A</b>	<b>TO</b>	<b>BS</b>	<b>ST</b>	<u>PTS</u> 2
at MTSU Stetson at Virginia	DNP 6 11	0-1 0-1	0-0	0-0 4-4	0-0-0 1-0-1	1	0	1	0	0	0
Morehead St. Grambling St.	9 DNP	0-4	0-0	1-2	0-1-1	2	0	1	0	0	1
Austin Peay Charlotte Samford	7 8 DNP	3-4 1-1	0-0 0-0	1-2 0-0	0-1-1 1-0-1	3	0	0	0	1	7
Winthrop Louisville	DNP										_
at Cal at S. Carolina											=
Tennessee at Alabama at Florida											=
Texas A&M at LSU											=
Auburn at Missouri											=
Florida Alabama											Ξ
Miss. State at Ole Miss											_
S. Carolina Georgia										_	=
at Vandy											=





@bigdawg\_dree



@lhoopDrea44



## **DRE'UNA EDWARDS**

#44 • FORWARD • SOPH • 6-2 LAS VEGAS, NEV./LIBERTY HS/UTAH

#### **GENERAL**

The 2019 Pac-12 Freshman of the Year after an incredible rookie season at Utah ... Transferred to Kentucky in the spring of 2019 and will sit out the 2019-20 season due to NCAA transfer rules ... Sustained a torn ACL at the end of the 2019 season and is currently recovering from injury ... When healthy, is a difference marker all over the floor for the Wildcats ... Loves to be physical on the inside and can also run the floor and be dynamic on the fast break.

#### 2019-20 (SOPHOMORE)

Will practice with the team but miss the 2019-20 season due to NCAA transfer rules.

#### **AT UTAH**

Outstanding freshman season at Utah starting in 26 games and averaging 11.6 points and 6.7 rebounds per game en route to Pac-12 Freshman of the Year honors ... Scored 20 or more points three times for the Utes, including 18 double-digit scoring games ... Top performance on the year came against UCLA, scoring a career-high tying 21 points while shooting 50 percent from the field and a perfect 9-of-9 from the free-throw line ... Also had 21 points against Arizona and recorded a career-high 15 rebounds twice on the year ... Shot 54 percent from the field and 76.3 percent from the free-throw line ... Ranked as one of the best freshman in the nation in 2018-19 as evident by her earning six Pac-12 Freshman of the Week honors ... Strong field-goal percentage would have ranked second nationally among freshmen had she not missed the team's final four games due to injury ... Shot 50 percent or better from the field in 17 games and had five or more rebounds in 20 games ... Added 40 steals, 36 assists and 29 blocks.

#### HIGH SCHOOL

Was a two-time Southwest League Player of the Year for Liberty High School in Las Vegas averaging 18.4 points, 10.3 rebounds, 3.9 steals and 1.7 blocks per game as a senior ... Averaged 16.8 points and 14.0 rebounds per game as a junior ... Led her team to four straight regional championships and a state championship game appearance in 2018 ... Named Las Vegas Review-Journal First-Team All-State in 2018 and was a two-time USA Today All-USA Nevada Girls Basketball First-Team selection ... As a senior, she was tabbed to the Naismith Trophy Girls High

	CAREER HIGHS
POINTS:	21 vs. Arizona, 02/15/19
FGM:	9 AT WASHINGTON ST., 12/08/18
FGA:	17 AT ARIZONA, 02/15/19
FTM:	9 vs. UCLA, 02/10/19
FTA:	9 vs. UCLA, 02/10/19
3FGM:	<u>-</u> _
3FGA:	1 AT OREGON, 02/01/19
O-REBOUNDS:	8 vs. BYU, 12/08/18
D-REBOUNDS:	11 vs. Arizona, 01/06/19
TOTAL REBOUNDS:	15 vs. BYU, 12/08/19
ASSISTS:	4 vs. Cal, 01/25/19
BLOCKS:	3 vs. Hawaii, 12/21/18
STEALS:	4 vs. Seattle, 11/26/18
MINUTES:	35 vs. BYU, 12/08/18

SEASON HIGHS	
POINTS:	_
FGM:	_
FGA:	_
FTM:	_
FTA:	
3FGM:	_
<u>3FGA:</u> -	_
O-REBOUNDS:	_
D-Rebounds:	_
TOTAL REBOUNDS:	_
ASSISTS:	_
BLOCKS:	_
STEALS:	_
MINUTES:	_

	CAREER STATS															
Year	GP-GS	MIN	FG-FGA	PCT	3FG-FGA	PCT	FT-FTA	PCT	OFF-DEF	TOT-AVG	PF-FO	Α	то	BLK	ST	PTS-AVG
*2018-	19 26-26	597-23.0	128-237	.540	0-1	.000	45-59	.763	66-109	175-6.7	63-1	36	58	29	40	301-11.6
2019-2	0						10	NP-Trans	fer							
Total	26-26	597-23.0	128-237	.540	0-1	.000	45-59	.763	66-109	175-6.7	63-1	36	58	29	40	301-11.6
* at Ut	ah															



School Player of the Year watch list.

#### **PERSONAL**

Place of Birth: Compton, Calif. ... Parent(s): Shonnise Harston and Andre Edwards ... Siblings: Has nine brothers and sisters ... Major: Pre-Social Work ... Shooting Hand: Right.

## **GAME-BY-GAME STATS**

Opponent	Min	FG-A	3PT-A	FT-A	O-D-T	PF	Α	TO	BS	ST	PTS
at Nevada	24	6-16	0-0	4-5	6-9-15	3	1	2	1	0	16
Alabama	32	4-9	0-0	2-2	3-7-10	2	2	3	3	3	10
Long Beach St.	24	6-8	0-0	1-2	1-5-6	2	1	1	1	1	13
Idaho St.	18	2-6	0-0	2-2	0-1-1	2	0	2	1	3	
at E. Washington	27	8-11	0-0	3-4	2-7-9	1	2	6	2	3	1
Seattle U	20	5-11	0-0	2-2	3-2-5	0	1	1	1	4	1
Utah Valley	18	2-8	0-0	3-4	4-2-6	4	2	2	3	3	
BYU	35	6-11	0-0	0-2	8-7-15	1	1	2	1	3	1
Weber St.	24	9-13	0-0	1-2	6-6-12	3	1	2	1	2	1
Florida	32	6-10	0-0	0-0	5-3-8	1	2	3	2	2	1
Hawaii	24	4-9	0-0	2-2	2-3-5	3	0	3	3	0	1
at Colorado	20	7-14	0-0	0-0	4-2-6	4	2	1	1	1	1
Arizona St.	26	5-6	0-0	0-0	0-2-2	4	3	4	0	0	1
Arizona	21	4-7	0-0	3-4	1-11-12	4	1	0	0	0	1
at Washington St.	29	9-15	0-0	2-4	1-5-6	4	2	3	1	2	2
at Washington	31	7-9	0-0	0-0	2-8-10	2	4	3	2	2	1
Colorado	13	1-3	0-0	0-0	1-2-3	1	1	1	1	0	
California	28	6-9	0-0	3-4	2-0-2	2	4	0	0	2	1
Stanford	23	1-5	0-0	2-2	2-3-5	1	1	2	1	2	
at Oregon	16	4-6	0-1	1-2	0-1-1	5	1	2	0	1	
at Oregon St.	12	2-4	0-0	0-0	2-4-6	4	1	4	2	0	
Southern California	a 25	5-9	0-0	0-0	0-7-7	2	2	3	1	1	1
UCLA	28	6-12	0-0	9-9	4-2-6	3	1	1	0	1	2
at Arizona	24	8-17	0-0	5-7	5-5-10	1	0	1	1	2	2
at Arizona State	16	4-7	0-0	0-0	1-5-6	4	0	4	0	1	
Washington	7	1-2	0-0	0-0	1-0-1	0	0	2	0	1	

Opponent	Min	FG-A	3PT-A	FT-A	O-D-T	PF	Α	то	BS	ST	PTS
Mount St. Mary's	DNP										
at MTSU	DNP										
Stetson	DNP										
at Virginia	DNP										
Morehead St.	DNP										
Grambling St.	DNP										
Austin Peay	DNP										
Charlotte	DNP										
Samford	DNP										
Winthrop	DNP										
Louisville	DNP										
at Cal											
at S. Carolina											
Tennessee											
at Alabama											
at Florida											
Texas A&M											
at LSU											
Auburn											
at Missouri											
Florida											
Alabama											
at Arkansas											
Miss. State											
at Ole Miss											
S. Carolina											
Georgia											
at Vandy											

		EXTRA S	TATS		
	19-20	Career		19-20	Career
Scored 10+ Points	-	18	2+ Steals	-	12
Scored 15+ Points	-	7	Led UK in Scoring	-	-
Scored 20+ Points	-	3	Led UK in Rebounds	-	-
Made 3+ 3FG	-	-	Led UK in Assists	-	-
Double-figure Rebs	-	7	Led UK in Steals	-	-
Double-doubles	-	7	Led UK in Blocks	-	-
3+ Assists	-	3			





@blairgreen32



@greenblair32



## **BLAIR GREEN**

#5 • GUARD • SOPH • 6-0

HARLAN, KY./HARLAN COUNTY HS

#### **GENERAL**

Impressive in-state prospect that has a strong motor and high basketball IQ ... Athletic, versatile guard that can score from the perimeter but also create off the dribble ... Was named 2018 Naismith High School All-America Honorable Mention after scoring 93 points in three games to lead Harlan County to the KHSAA State Tournament ... Picked Kentucky over Louisville, Dayton, Tennessee and UCLA.

- SEC Academic Honor Roll (2019)
- SEC All-Freshman Team (2019)

#### 2019-20 (SOPHOMORE)

Played 20+ minutes in both games scoring 13 points with 10 rebounds and two assists... Scored a season-best 12 points against Morehead State, adding two rebounds and two steals... Recorded her second straight double-digit game scoring 12 points against Grambling State on 5-of-6 from the field and 2-of-3 from long range, adding three rebounds and three assists... Tied her career-high 13 points against Winthrop, adding four rebounds and two steals.

#### 2018-19 (FRESHMAN)

Played in all 33 games for the Wildcats, averaging 5.3 points and 2.0 rebounds per game ... Played 17.6 minutes per game hitting .426 from the field and .364 from long range ... Scored 10 or more points in four games, including a season best 13 points with three rebounds, one assist and one steal in 22 minutes against Alabama State ... That performance in her varsity debut marked the seventh best scoring performance by a UK player in their first varsity game in program history ... Had four or more rebounds in five games including a season best six boards against Murray State with nine points ... Went 3-of-3 from long range against Middle Tennessee ... Rallied nine points at LSU going 4-of-7 from the field with a 3 and two rebounds ... Added defensive energy and intensity vs. Florida, earning eight points, five rebounds and led UK with two steals ... Scored 12 points at Auburn on a perfect 5-of-5 from the field and 2-of-2 from long range, adding three rebounds.

	CAREER HIGHS
Points:	13(2x) last vs. WINTHROP, 12/11/19
FGM:	5(5x) last vs. WINTHROP, 12/11/19
FGA:	13 vs. Winthrop, 12/11/19
FTM:	5 vs. Morehead, 11/21/19
FTA:	8 vs. Morehead, 11/21/19
3FGM:	3 vs. MTSU, 12/15/18
3FGA:	5(2x) last vs. Winthrop, 12/11/19
O-Rebounds:	3 AT MIDDLE TENNESSEE, 11/10/19
D-Rebounds:	4 vs. Murray St., 12/21/18
Total Rebounds:	6 vs. Murray St., 12/21/18
Assists:	3(2x) last vs. Grambling State, 11/26/19
Blocks:	2 vs. Virginia, 11/15/18
Steals:	3 vs. Virginia, 11/15/18
Minutes:	33 vs. Florida, 01/03/19

	SEASON HIGHS
POINTS:	13 vs. Winthrop, 12/11/19
FGM:	5(2x) last vs. Winthrop, 12/11/19
FGA:	13 vs. Winthrop, 12/11/19
FTM:	5 vs. Morehead, 11/21/19
FTA:	8 vs. Morehead, 11/21/19
3FGM:	2(2x) last vs. Winthrop, 12/11/19
3FGA:	5(2x) LAST VS. WINTHROP, 12/11/19
O-REBOUNDS:	3 AT MIDDLE TENNESSEE, 11/10/19
D-REBOUNDS:	3(3x) LAST VS. WINTHROP, 12/11/19
TOTAL REBOUNDS:	5(2x) AT MIDDLE TENNESSEE, 11/10/19
ASSISTS:	3 vs. Grambling State, 11/26/19
Вьоскя:	1(2x) LAST VS. WINTHROP, 12/11/19
STEALS:	2(2x) LAST VS. WINTHROP, 12/11/19
MINUTES:	28 vs. Winthrop, 12/11/19

CAREER STATS																
Year	GP-GS	MIN	FG-FGA	PCT	3FG-FGA	PCT	FT-FTA	PCT	OFF-DEF	TOT-AVG	PF-FO	Α	то	BLK	ST	PTS-AVG
2018-19	33-0	582-17.6	72-169	.426	16-44	.364	15-17	.882	14-52	66-2.0	48-1	13	41	8	20	175-5.3
2019-20	11-0	236-21.5	33-77	.429	8-27	.296	11-16	.688	13-17	30-2.7	16-0	11	14	2	6	85-7.7
TOTAL	44-0	818-18.6	105-246	.427	24-71	.338	26-33	.788	27-69	96-2.2	64-1	24	55	10	26	260-5.9



#### **HIGH SCHOOL**

Shinned as a senior at Harlan County High School helping the Black Bears to the KHSAA State Tournament ... Impressive performance in the regional tournament starting with 23 points and five rebounds against Pineville before 38 points, eight rebounds, four assists and two steals vs. South Laurel in the semifinals ... In the regional championship against North Laurel, she had 32 points, six assists, five steals and four rebounds, shooting 12-of-19 from the field ... Averaged 26.0 points per game and 6.5 rebounds per game as a senior, hitting 59.3 percent from the field and was an impressive 157-of-186 (84.4 percent) from the free-throw line ... Strong senior campaign led her to be a McDonald's All-America nominee and a member of the Naismith Trophy Preseason Watch List ... Was a finalist for Kentucky Miss Basketball ... Four-star prospect according to ESPN.com and ProspectsNation.com ... ESPN.com ranked her as the ninth best wing in the 2018 class and praised her long-range shooting, ability to exploit mismatches, rebound, handle and pass in transition ... ProspectsNation.com ranked her as the 46th best player overall in the 2018 class ... Incredible junior season averaging 23.1 points per game with 7.2 rebounds per game ... Shot 53.8 percent from the floor as a junior, including 43.8 percent (39-for-89) from 3 and 77.2 percent from the free throw line ... The strong season paced Harlan County to a 28-3 record and a appearance in the regional championship game ... Averaged over 18 points per game with eight rebounds per game for the Black Bears as a sophomore, hitting over 50 percent from the field ... Coached in high school by her mother, Debbie Green, who was also a letterwinner one season at Kentucky ... Was named a first-team all-state performer by both the Lexington Herald-Leader and Louisville Courier-Journal in 2017 and 2018 ... Was second-team all-state by the Louisville Courier-Journal and Lexington Herald Leader in 2016 ... Honorable mention allstate as a freshman by multiple outlets ... Played for the AAU Kentucky Premier team coached by Jarrad Parmley.

#### **PERSONAL**

Place of Birth: Knoxville, Tenn. ... Parent(s): Debbie and Elgin Green ... Siblings: One brother, Blaine Green ... Major: Kinesiology ... Shooting Hand: Right.

#### **GAME-BY-GAME STATS**

Opponent	Min	FG-A	3PT-A	FT-A	O-D-T	PF	Α	TO	BS	ST	PTS
Alabama State	22	5-10	1-3	2-2	1-2-3	1	1	1	0	1	13
Southern	18	1-9	1-4	0-0	0-1-1	4	1	1	0	2	3
Virginia	17	3-5	1-2	2-2	0-1-1	1	0	2	2	3	9
Hight Point	28	5-10	0-1	0-0	1-3-4	0	3	1	1	0	10
vs. USF	12	2-3	0-1	0-0	0-1-1	5	0	1	0	0	4
vs. UCLA	24	2-6	0-1	2-2	0-2-2	2	1	0	0	1	6
vs. UNC	6	0-2	0-0	2-2	1-0-1	1	0	2	0	1	2
Morehead St.	32	33-9	0-1	2-2	2-3-5	4	0	5	0	1	8
Rhode Island	21	1-8	0-0	0-0	0-2-2	1	0	0	0	0	2
at Louisville	13	0-2	0-0	0-0	0-1-1	1	0	0	0	0	0
MTSU	21	3-5	3-3	2-2	0-1-1	2	1	2	0	0	11
W. Carolina	22	2-6	0-2	0-0	0-3-3	3	1	3	1	1	4
Murray St.	19	4-6	1-1	0-0	2-4-6	3	0	3	1	0	9
Sacred Heart	19	4-9	0-0	0-0	0-3-3	1	0	0	0	0	8
Vanderbilt	18	4-5	0-0	1-1	2-0-2	2	1	2	0	2	9
at Miss. St.	6	1-2	0-0	0-0	0-0-0	1	0	1	0	0	2
at Tennessee	12	1-1	0-0	0-0	0-1-1	0	1	1	0	1	2
Ole Miss	26	4-9	1-3	0-0	0-3-3	0	1	0	0	0	9
at LSU	24	4-7	1-3	0-0	0-2-2	3	0	3	0	0	9
Missouri	17	2-4	0-1	0-0	1-1-2	0	0	1	1	1	4
at Texas A&M	10	2-3	1-1	0-0	0-0-0	0	1	3	0	0	5
S. Carolina	13	0-3	0-1	0-0	0-1-1	1	0	0	0	0	0
Florida	33	3-11	1-3	1-2	2-3-5	2	0	2	0	2	8
at Auburn	19	5-5	2-2	0-0	0-3-3	1	1	2	1	0	12
at Alabama	19	2-4	2-3	0-0	0-2-2	0	0	0	0	1	6
Arkansas	24	2-5	0-0	0-0	2-3-5	1	0	2	0	0	4
at S. Carolina	18	2-5	0-1	0-0	0-0-0	1	0	1	0	2	4
LSU	13	0-2	0-0	1-2	0-0-0	2	0	0	0	0	1
Texas A&M	16	1-3	0-2	0-0	0-1-1	1	0	1	1	0	2
at Georgia	18	2-4	1-2	0-0	0-3-3	0	0	1	0	1	5
vs. Missouri	11	0-0	0-0	0-0	1-2-3	1	0	1	0	0	0
vs. Princeton	2	1-1	0-0	0-0	0-0-0	1	1	0	0	0	2
at NC State	6	0-2	0-2	0-0	0-1-1	2	0	0	0	0	0

(Sophomore - 201	9-20)										
Opponent	Min	FG-A	3PT-A	FT-A	O-D-T	PF	Α	TO	BS	ST	PTS
Mount St. Mary's	22	3-10	0-3	1-2	2-3-5	0	1	1	0	0	7
at MTSU	23	3-9	0-3	0-0	3-2-5	3	1	1	0	0	6
Stetson	22	3-8	0-2	2-2	1-1-2	2	0	1	0	0	8
at Virginia	16	1-3	0-1	0-0	1-0-1	0	0	3	0	0	2
Morehead St.	26	3-9	1-5	5-8	1-1-2	2	1	3	0	2	12
Grambling St.	25	5-6	2-3	0-0	2-1-3	2	3	0	0	0	12
Austin Peay	22	4-6	0-0	0-0	0-1-1	1	2	2	0	0	8
Charlotte	19	1-6	1-2	2-2	1-2-3	1	1	1	1	1	5
Samford	20	4-6	1-2	0-0	1-3-4	2	1	0	0	1	9
Winthrop	28	5-13	2-5	1-2	1-3-4	3	1	2	1	2	13
Louisville	9	1-1	1-1	0-0	0-0-0	0	0	0	0	0	3
at Cal											

Winthrop	28	5-13	2-5	1-2	1-3-4	3	1	2	1	2	13
Louisville	9	1-1	1-1	0-0	0-0-0	0	0	0	0	0	3
at Cal											
at S. Carolina											
Tennessee											
at Alabama											
at Florida											
Texas A&M											
at LSU											
Auburn											
at Missouri											
Florida											
Alabama											
at Arkansas											
Miss. State											
at Ole Miss											
S. Carolina											
Georgia											
at Vandy											

		EXT	RA STATS			
	19-20	Career		19-20	Career	
Scored 10+ Points	2	6	2+ Steals	1	6	
Scored 15+ Points	-	-	Led UK in Scoring	-	-	
Scored 20+ Points	-	-	Led UK in Rebounds	-	-	
Made 3+ 3FG	-	1	Led UK in Assists	-	1	
Double-figure Rebs	-	-	Led UK in Steals	-	2	
Double-doubles	-	-	Led UK in Blocks	1	5	
3+ Assists	1	2				





@sabrinahaines



@sabrinahaines



## **SABRINA HAINES**

#1 • GUARD • RS-SR • 5-10

#### PHOENIX, ARIZ./DESERT VISTA HS/ARIZONA STATE

#### **GENERAL**

Electric guard that will be a scoring threat when she returns to the court after sitting out the 2018-19 season due to NCAA transfer rules ... Transferred to Kentucky from Arizona State in June of 2018 and spent the summer working out with the team as she returns from a knee injury ... Played in Rupp Arena in 2016-17 for the Sun Devils against the Wildcats, scoring nine points with four rebounds and two assists.

• SEC Academic Honor Roll (2019)

#### **2019-20 (REDSHIRT SENIOR)**

In her Kentucky debut against Mount St. Mary's, scored seven points and added eight rebounds... Recorded a game-high and career-high four steals at Middle Tennessee, while leading the team in 3FGM with a game-high and career-high four 3-pointers for 12 points... Led Kentucky in scoring at Virginia with 17 points on 6-of-12 shooting, adding three rebounds and two assists... Scored 14 points against Morehead State, adding six rebounds and four steals... Scored 10 points and posted nine rebounds against Austin Peay, while dishing out three assists... Scored 16 points with five rebounds and two steals against Charlotte... Recorded 12 points against Samford, went 4-of-4 from the line, added four boards... Scored 12 points against Louisville, including hitting three 3s, and led Kentucky with four assists.

#### 2018-19 (REDSHIRT JUNIOR)

Practiced with the team but did not play due to NCAA transfer rules.

#### **AT ARIZONA STATE**

Played in 75 career games with 38 starts at Arizona State before her third season was cut short after only nine games due to injury ... Shined on and off the court in Tempe, earning Pac-12 All-Freshman honorable mention honors in 2016, while she was Pac-12 All-Academic honorable mention in 2017 and second-team in 2018 ... As a freshman in 2015-16, she played in every game and led the team in free-throw percentage and was second in 3-point field-goal percentage and fourth in 3-pointers ... Best performance as a rookie was a season-high 19 points

	CAREER HIGHS
POINTS:	19(2x) last vs. Sacramento St., 11/18/17
FGM:	6(2x) last at Virginia, 11/16/197
FGA:	12 AT VIRGINIA, 11/16/19
FTM:	7 AT WASHINGTON STATE, 01/10/16
FTA:	9(2x) last vs. Stetson, 11/13/19
3FGM:	4(2x) LAST AT MIDDLE TENNESSEE, 11/10/19
3FGA:	7(2x) LAST VS. MOREHEAD, 11/21/19
O-REBOUNDS:	4 vs. Stetson, 11/13/19
D-REBOUNDS:	8 AT FRESNO STATE, 11/15/17
TOTAL REBOUNDS:	9(2x) LAST VS. AUSTIN PEAY, 12/01/19
ASSISTS:	6(2x) last at USC, 01/29/17
Вьоскя:	1(5x) last vs. Illinois State, 11/11/16
STEALS:	4(3x) last at Middle Tennessee, 11/10/19
MINUTES:	35(2x) LAST VS. LOUISVILLE, 12/15/19

9	SEASON HIGHS
POINTS:	17 at Virginia, 11/16/19
FGM:	6 AT VIRGINIA, 11/16/19
FGA:	12 AT VIRGINIA, 11/16/19
FTM:	4 vs. Samford, 12/08/19
FTA:	9 vs. Stetson, 11/13/19
3FGM:	4 AT MIDDLE TENNESSEE, 11/10/19
3FGA:	7 vs. Morehead, 11/21/19
O-REBOUNDS:	4 vs. Stetson, 11/13/19
D-REBOUNDS:	6(2x) last vs. Austin Peay, 12/01/19
TOTAL REBOUNDS:	9 vs. Austin Peay, 12/01/19
ASSISTS:	3(4x) LAST VS. WINTHROP, 12/11/19
Вьоскя:	<u>-</u>
STEALS:	4 AT MIDDLE TENNESSEE, 11/10/19
MINUTES:	35 vs. Louisville, 12/15/19

	CAREER STATS															
Year	Year GP-GS MIN FG-FGA PCT 3FG-FGA PCT FT-FTA PCT OFF-DEF TOT-AVG PF-FO A TO BLK ST PTS-AVG													PTS-AVG		
*2015-1	6 33-0	574-17.4	60-144	.416	15-47	.319	39-45	.867	25-47	72-2.2	53-0	27	24	4	23	174-5.2
*2016-1	7 33-32	896-27.2	70-195	.359	29-75	.387	58-67	.866	18-66	84-2.5	73	79	55	1	32	227-6.9
*2017-1	8 9-6	220-24.4	29-72	.403	8-28	.286	26-30	.867	9-25	34-3.8	20-1	8	17	0	11	92-10.2
2018-19							DN	P - Trans	fer							
2019-20	11-11	319-29.0	39-89	.438	24-51	.471	26-41	.634	17-35	52-4.7	18-0	23	11	0	19	128-11.6
TOTAL	86-49	2009-23.4	198-500	.396	76-201	.378	149-183	.814	69-173	242-2.8	164-2	137	107	5	85	621-7.2
* at Ariz	ona State	9														

- including 14 in the second half - on 5-of-7 shooting against Washington State ... Added six rebounds against the Cougars ... Scored in double figures against Hawaii, Columbia and Oregon during the year on her way to Pac-12 All-Freshman honors ... Blossomed as a sophomore, playing in every game with 32 starts leading the team in 3s and free-throw percentage while sitting second in assists and fourth in scoring and steals ... Scored in double figures nine times during the 2016-17 season, including a season-best 17 against Washington State ... Was a star in Arizona State's four postseason games in 2016-17, averaging 13.3 points per game on 48 percent shooting from the field, including 50 percent from long range ... In the Pac-12 Tournament, she scored 12 points against Utah and 14 against UCLA and continued that hot scoring in the NCAA Tournament with 15 points in the opener vs. Michigan State before 12 points and three 3s against eventual national champion South Carolina in the second round ... Prior to her injury in 2017-18, she played in all nine of ASU's games and had scored in double figures five times, including a career-high tying 19 points against Sacramento State ... At the time of her injury, she was averaging 10.2 points per game, which ranked second on the team and had been named to the ASU Classic All-Tournament Team after averaging 14.5 points, shooting 56 percent from the field in wins over Buffalo and UC Riverside.

#### **HIGH SCHOOL**

A 2015 graduate of Desert Vista High School in Phoenix where she averaged 10.8 points, 4.5 rebounds, 2.5 assists and 2.5 steals during her high school career ... Was one of five players named to The Arizona Republic's All-Arizona girls basketball team in addition to earning All-Tribune First-Team honors following a senior season in which she averaged 15.1 points, 5.4 rebounds, 4.3 assists and 3.3 steals ... A participant in USA Basketball's 16-under National team trials in May of 2013 and the USA Basketball Women's U17 World Championship Team Trials in April 2014, she was a top-100 player in the class of 2015 out of high school.

#### **PERSONAL**

Place of Birth: Colorado Springs, Colo. ... Parent(s): Ryan Haines and Sharon Valdivia ... Major: Journalism with a minor in Sociology ... Shooting Hand: Right.

		EXT	RA STATS			
	19-20	Career		19-20	Career	
Scored 10+ Points	7	23	2+ Steals	5	22	
Scored 15+ Points	2	8	Led UK in Scoring	1	1	
Scored 20+ Points	-	-	Led UK in Rebounds	1	1	
Made 3+ 3FG	4	8	Led UK in Assists	2	2	
Double-figure Rebs	-	-	Led UK in Steals	2	2	
Double-doubles	-	-	Led UK in Blocks	-	-	
3+ Assists	4	21				

#### **GAME-BY-GAME STATS**

(Freshman - 2015- Opponent	Min	FG-A	3PT-A	FT-Δ	O-D-T	PF	Α	то	BS	ST	PTS
Kentucky	3	0-1	0-1	0-0	0-0-0	1	0	1	0	0	0
at SMU	15	0-3	0-1	0-0	0-2-2	2	2	0	0	1	0
South Carolina	11	2-2	2-2	0-0	2-1-3	0	0	1	0	0	6
at Hawaii	29	3-7	0-2	5-5	0-4-4	3	ō	0	1	0	11
CSU Bakersfield	23	3-6	1-3	0-0	0-2-2	4	0	2	0	ō	7
VCU	18	3-4	1-1	0-0	1-3-4	1	1	3	0	0	7
Columbia	22	3-5	3-4	2-2	1-1-2	1	0	0	1	1	11
at Syracuse	22	0-3	0-2	0-0	1-2-3	2	1	0	1	0	0
at Hartford	22	2-4	0-0	2-2	0-1-1	0	0	0	0	2	6
Marquette	13	3-6	1-3	0-1	1-0-1	2	1	1	0	1	7
Florida St.	12	2-5	2-2	0-0	1-1-2	4	0	0	0	0	6
CSUN	18	2-5	0-0	2-2	3-1-4	1	2	1	0	3	6
California	14	1-5	0-2	0-0	0-0-0	0	1	0	0	0	2
Stanford	16	1-3	0-0	2-2	0-0-0	2	0	0	0	1	4
at Washington	14	2-6	0-4	0-0	0-1-1	1	1	0	0	0	4
at Washington St.	25	5-7	2-3	7-9	3-3-6	1	0	1	0	1	19
Colorado	18	2-6	0-0	0-0	1-0-1	1	0	1	0	2	4
Utah	25-2	4-1	2-1	2-0	2-2-1	1	0	0	0	0	6
Arizona	28	2-5	0-1	2-2	1-2-3	1	4	0	0	1	6
at Arizona	16	1-4	0-1	0-0	1-0-1	4	2	0	0	1	2
at Oregon	24	2-4	1-1	5-6	2-2-4	0	1	1	0	0	10
at Oregon St.	20	2-5	0-0	0-0	1-1-2	2	0	1	0	0	4
UCLA	12	1-5	0-2	0-0	0-2-2	1	0	1	0	0	2
USC	14	2-4	0-0	2-2	1-1-2	1	0	1	1	1	6
at California	13	1-2	0-1	2-2	0-0-0	2	0	2	0	0	4
at Stanford	19	4-8	0-1	0-0	1-1-2	2	3	2	0	1	8
Washington St.	19	1-5	0-1	0-0	1-2-3	2	2	1	0	3	2
Washington	10	0-0	0-0	2-2	1-2-3	1	0	1	0	0	2
at USC	19	2-4	0-0	3-4	1-3-4	2	2	1	0	1	7
at UCLA	10	0-3	0-2	0-0	1-0-1	1	1	0	0	0	0
vs. California	20	3-5	1-2	0-0	0-1-1	3	0	0	0	3	7
vs. New Mexico St.		3-6	0-2	2-2	0-5-5	3	1	1	0	0	8
vs. Tennessee	9	0-2	0-1	0-0	0-1-1	1	1	1	0	0	0

(Sophomore - 201											
Opponent	Min		3PT-A		O-D-T	PF	Α	TO	BS		PTS
Illinois State	18	1-5	0-1	2-2	1-3-4	0	2	3	1	4	4
San Jose State	21	3-5	1-2	0-0	0-2-2	1	6	3	0	0	7
at Marquette	22	2-8	1-3	0-0	0-1-1	2	2	0	0	1	5 3
vs UMD	24	1-8	1-2	0-0	0-1-1	2	2	2	0	0	3
vs SJU	28	2-4	0-0	0-0	0-0-0	2	2	1	0	1	4
Boston University	21	3-5	2-4	4-5	0-3-3	3	5	4	0	0	12
Florida	26	0-5	0-2	3-3	0-0-0	3	4	4	0	2	3
at KENTUCKY	24	3-6	1-2	2-2	2-2-4	5	2	2	0	2	9
at Middle Tenness		2-2	1-1	1-2	0-2-2	2	4	3	0	2	6
Oral Roberts	25	2-5	0-1	0-0	0-1-1	2	5	1	0	0	4
Holy Cross	24	1-5	0-1	0-0	1-2-3	3	3	2	0	0	2
Stanford	30	4-10	0-3	0-0	1-2-3	2	3	2	0	0	8
California	28	0-5	0-3	0-0	0-3-3	2	0	2	0	0	0
at Utah	26	1-5	1-2	4-4	1-1-2	3	0	1	0	1	7
at Colorado	30	2-7	1-4	3-3	0-7-7	4	1	1	0	3	8
Washington State	33	2-7	1-2	2-2	1-4-5	3	2	3	0	1	7
Washington	35	4-8	1-1	0-0	1-4-5	3	3	1	0	0	9
at California	29	1-8	0-1	4-4	1-4-5	2	0	0	0	1	6
at Stanford	30	0-4	0-0	4-5	1-1-2	3	1	1	0	1	4
at #13 UCLA	28	1-5	0-2	0-0	1-3-4	1	1	2	0	0	2
at USC	27	1-3	1-2	0-0	1-0-1	2	6	0	0	0	3
Oregon State	25	1-4	0-1	0-0	1-1-2	0	3	0	0	0	2
Oregon	26	5-8	4-5	0-0	2-3-5	3	0	2	0	1	14
at Washington St.	30	5-8	2-4	5-6	0-3-3	2	3	1	0	0	17
at Washington	27	1-5	0-2	0-0	1-0-1	1	2	2	0	2	2
at Arizona	27	0-6	0-1	0-0	1-2-3	2	0	2	0	1	0
Arizona	25	4-4	2-2	3-6	0-2-2	1	4	4	0	2	13
USC	32	0-3	0-2	2-2	0-1-1	0	3	1	0	4	2
UCLA	27	3-6	1-3	4-4	0-1-1	3	2	0	0	1	11
vs Utah	29	3-8	0-1	6-6	1-3-4	3	2	0	0	2	12
vs #13 UCLA	31	4-9	2-7	4-4	0-2-2	4	2	0	0	0	14
vs Michigan State	30	5-10	3-4	2-4	0-2-2	1	4	2	0	0	15
at South Carolina	29	3-4	3-4	3-3	0-0-0	3	0	3	0	0	12

UTSA	23	5-8	2-3	4-5	0-3-3	1	3	2	0	0	16
at Fresno St.	27	1-7	0-3	3-4	1-8-9	2	1	1	0	1	5
Sacramento St.	23	6-10	1-5	6-7	0-1-1	1	2	2	0	1	19
Colgate	27	0-6	0-1	0-0	3-1-4	1	0	0	0	2	0
vs. Mississippi St.	29	3-11	0-3	4-4	0-3-3	2	0	4	0	1	10
vs. Green Bay	21	2-7	0-4	1-2	2-2-4	5	0	1	0	1	5
vs. Columbia	25	3-7	0-2	2-2	1-3-4	4	1	2	0	2	8
Buffalo	32	4-8	3-4	6-6	0-3-3	4	1	3	0	3	17
UC Riverside	13	5-8	2-3	0-0	2-1-3	0	0	2	0	0	12
at Florida St.	DNP										
Idaho	DNP										
Arkansas	DNP										
at Colorado	DNP										
at Utah	DNP										
California	DNP										
Stanford	DNP										
at Oregon St.	DNP										
at Oregon	DNP										
Utah	DNP										
Colorado	DNP										
at Stanford	DNP										
at California	DNP										
Washington	DNP										
Washington St.	DNP										
at USC	DNP										
at UCLA	DNP										
Arizona	DNP										
at Arizona	DNP										
Oregon	DNP										
Oregon St.	DNP										
vs. Arizona	DNP										
vs. Oregon St.	DNP										
vs. Stanford	DNP										
vs. Nebraska	DNP										

Min FG-A 3PT-A FT-A O-D-T PF A TO BS ST PTS

(RS-Senior - 2019-	20)										
Opponent	Min	FG-A	3PT-A	FT-A	O-D-T	PF	Α	TO	BS	ST	PTS
Mount St. Mary's	26	2-7	1-2	2-2	2-6-8	0	3	2	0	3	7
at MTSU	22	4-9	4-6	0-0	1-1-2	4	2	0	0	4	12
Stetson	21	2-4	1-3	3-9	4-2-6	0	0	0	0	1	8
at Virginia	35	6-12	2-4	3-4	1-2-3	2	2	1	0	0	17
Morehead St.	29	4-9	3-7	3-4	2-3-5	1	1	1	0	0	14
Grambling St.	27	2-7	2-5	3-4	1-4-5	2	1	0	0	1	9
Austin Peay	28	4-7	1-3	1-2	3-6-9	1	3	2	0	3	10
Charlotte	31	5-8	3-4	3-5	1-4-5	1	3	0	0	2	16
Samford	29	3-10	2-6	4-4	1-3-4	2	1	3	0	2	12
Winthrop	27	4-8	2-5	1-3	1-3-4	3	3	2	0	2	11
Louisville	35	3-8	3-6	3-4	0-1-1	2	4	0	0	1	12
at Cal											
at S. Carolina											
Tennessee											
at Alabama											
at Florida											
Texas A&M											
at LSU											

Texas A&M
at LSU
Auburn
at Missouri
Florida
Alabama
at Arkansas
Miss. State
at Ole Miss
S. Carolina
Georgia
at Vandy





@rhyne.howard



@howard\_rhyne



## RHYNE HOWARD

#10 • GUARD • SOPH • 6-2

**CLEVELAND, TENN./BRADLEY CENTRAL HS** 

#### **GENERAL**

Started her time in Lexington as a highly touted recruit from Bradley Central High School in Cleveland, Tenn. ... Spent time in the summer of 2018 playing for USA Basketball's U18 National Team, helping USA win gold and was named the tournament's MVP ... Unanimous national freshman of the year in 2019 after making an immediate impact with her ability to score and incredible size at guard ... Was the 2018 Tennessee Gatorade Player of the Year and Tennessee Miss Basketball ... Picked Kentucky over South Carolina and Purdue.

- 8X SEC Freshman of the Week
- USBWA National Freshman of the Week
- Cheryl Miller Award Top 10 Watch List (2019)
- SEC Freshman of the Year by league coaches (2019)
- All-SEC First Team by league coaches (2019)
- All-SEC Second Team by Associated Press (2019)
- SEC All-Freshman Team by league coaches (2019)
- SEC Newcomer of the Year by Associated Press (2019)
- espnW National Freshman of the Year (2019)
- WBCA National Freshman of the Year (2019)
- USBWA National Freshman of the Year (2019)
- WBCA All-America Honorable Mention (2019)

#### 2019-20 (SOPHOMORE)

In season opener against Mount St. Mary's, recorded a team-high 14 points, 11 rebounds, five assists and five steals, tabbing her sixth double-double of her career... Scored a game-high 24 points with five rebounds against Stetson, including 12 of UK's first 13 points in the first quarter... Howard recorded her second double-double of the season at Virginia, scoring 13 points, including 10 in the second half, and 11 rebounds... Led Kentucky in points and steals against Morehead State with 24 points on 9-of-20 shooting, including five 3s, and four steals... Posted a season-high 27 points against Grambling State, including recording four 3-pointers, added five rebounds and two assists... Tied a career-high with 29 points against Austin Peay, adding seven rebounds and four steals... Scored a career-high 30 points against Samford on 11-of-19 shoooting and 5-of-8 3FG, added six rebounds three assists and three steals... Scored a game-high 26 points against Louisville, including 20 points in the first half, added four rebounds.

#### 2018-19 (FRESHMAN)

Unanimous national freshman of the year after one of the best rookie seasons in program history ... Averaged a team-best 16.4 points and 6.6 rebounds per game while she ranked second with 74 3s made and 68 steals and third with 75 assists and 22 blocks ... Earned countless honors during the year, including setting

	CAREER HIGHS
POINTS:	30 vs. Samford, 12/08/19
FGM:	11(3x) last vs. Samford, 12/08/19
FGA:	21 vs. Stetson, 11/13/19
FTM:	7(3x) last vs. Louisville, 12/15/19
FTA:	8(3x) last vs. Louisville, 12/15/19
3FGM:	7 vs. Southern, 11/1/18
3FGA:	13(2x) last vs. Grambling State, 11/26/19
O-REBOUNDS:	7(2x) last vs. Arkansas, 02/17/19
D-REBOUNDS:	8(3x) last at Virginia, 11/16/19
TOTAL REBOUNDS:	15 vs. Sacred Heart, 12/29/18
ASSISTS:	7 vs. Vanderbilt, 01/03/19
BLOCKS:	3(3x) last vs. Austin Peay, 12/01/19
STEALS:	7 vs. Rhode Island, 12/06/18
MINUTES:	39 vs. UCLA, 11/23/18

5	EASON HIGHS
POINTS:	30 vs. Samford, 12/08/19
FGM:	11(2x) last vs. Samford, 12/08/19
FGA:	23 vs. Louisville, 12/15/19
FTM:	7(3x) last vs. Louisville, 12/15/19
FTA:	8(3x) LAST VS. LOUISVILLE, 12/15/19
3FGM:	5(2x) last vs. Samford, 12/08/19
3FGA:	13 vs. Grambling State, 11/26/19
O-REBOUNDS:	4 vs. Mount St. Mary's, 11/05/19
D-REBOUNDS:	8 AT VIRGINIA, 11/16/19
TOTAL REBOUNDS:	11(2x) last at Virginia, 11/16/19
ASSISTS:	5 vs. Mount St. Mary's, 11/05/19
BLOCKS:	3(2x) LAST VS. AUSTIN PEAY, 12/01/19
STEALS:	5 vs. Mount St. Mary's, 11/05/19
MINUTES:	38 vs. Louisville, 12/15/19

	CAREER STATS															
Year	GP-GS	MIN	FG-FGA	PCT	3FG-FGA	PCT	FT-FTA	PCT	OFF-DEF	TOT-AVG	PF-FO	Α	то	BLK	ST	PTS-AVG
2018-19	32-32	990-30.9	190-426	.446	74-191	.387	71-105	.676	81-131	212-6.6	86-2	75	78	22	68	525-16.4
2019-20	11-11	316-28.7	78-183	.426	31-83	.373	35-42	.833	18-42	60-5.5	25-0	27	26	11	25	222-20.2
TOTAL	43-43	1306-30.4	268-609	.440	105-274	.383	106-147	.721	99-173	272-6.3	111-2	102	104	33	93	747-17.4



the school and league record for most SEC Freshman of the Week honors in a season ... put herself in elite company this season as she is only the second freshman in program history to lead the Wildcats in scoring and rebounding as a rookie, joining UK All-American Valerie Still ... Scored in double figures in 26 games with 20 or more points in 10 games and five double-doubles while she was the only freshman in the country with 500+ points, 70+ 3s, 75+ assists and 65+ steals ... Ranked third among freshmen nationally in points and points per game ... All over nearly every UK freshman single-season record, sitting second in points, second in points per game, fourth in rebounds per game, first in 3-pointers made, third in 3-point field goal percentage, third in steals, second in double-figure scoring games and fifth in double-figure rebounding games ... The first UK freshman in the Matthew Mitchell era to score at least 10 points in each of her first 10 games ... Had a four-game stretch of scoring 17+ points with 19 points and five 3s against Auburn before 23 points and four 3s vs. Alabama ... Followed with 18 points and 14 rebounds against Arkansas, hitting the game-winning shot with 1.3 second left and then getting a steal to clinch the win ... Had 17 points with four rebounds and three steals in Kentucky's win at top-15 ranked South Carolina ... Against Missouri in the SEC Tournament, scored 21 points after halftime to charge a UK comeback finishing the game with 11 made field goals and 25 points ... In season opener vs. Alabama State scored 15 points which was fifth most by a player in their varsity debut in program history ... Led the team with 29 points vs. Southern, the first time a freshman scored as many since 2014, while she went 7-of-11 from 3, which tied program leader Sara Potts for most 3s scored in a game ... Played key role in Paradise Jam, earned MVP of the Island Division... Played 23 minutes vs. USF, led UK with 18 points on 7-of-11 shooting, including two 3s while she played 39 minutes vs. UCLA with 20 points, seven rebounds, six steals ... In final game of the Paradise Jam vs. UNC, led UK with 25 points, including 4-of-6 from long range, 12 rebounds, which marked her first career double-double ... Had five double-doubles on the year ... Played 38 minutes at Louisville, led UK in scoring, rebounds and assists, with 25, 10 and six, respectively ... Hit three 3s and scored 15 points in her first NCAA Tournament game vs. Princeton leading UK with five rebounds and had four assists ... Led UK with 21 points at NC State in the NCAA Second Round, 15 of her 21 points were recorded in the first half with seven rebounds and three steals to lead the team in both.

#### **HIGH SCHOOL**

Named 2018 Tennessee Gatorade Player of the Year and Tennessee Miss Basketball after a brilliant senior season at Bradley Central High School ... Was tabbed one of 24 players to the 2018 Jordan Brand Classic game, scoring 13 points to lead the White team ... Was a McDonald's All-America Game nominee and was named to 2018 Naismith Trophy Preseason and Midseason Watch Lists ... All-Star Girl's Report ranked her as the eighth best player overall in the 2018 class evaluating her as "super athletic, leaper, strong, explosive in open court, finishes in traffic, likes up tempo game"  $\dots$  Five-star prospect according to ESPN.com, which ranked her as the 10th best guard and 31st best overall player in the 2018 class ... ESPN.com evaluates her as, "athletic, versatile combo-guard that brings size to the back court; explosive in up-tempo game, attacks rim off dribble; elevates in mid-range game; quick-leaper, active on glass, mismatch producer; an elite prospect in the class of 2018" ... ProspectsNation.com ranked her as the 18th best player in the 2018 class ... Helped Bradley Central to over 30 wins as a senior including a appearance in the Class AA State Tournament ... Was brilliant in leading the Bearettes to the state tournament, scoring 41 points on 16-of-25 shooting in the District 5-AAA championship before scoring 32 points on 14-of-17 shooting with six steals, five assists, four rebounds and two blocks in the Region 1-AAA quarterfinal ... Also helped the Bearettes clinch the sectional championship with 27 points and 15 rebounds for her 11th double-double of the season ... Posted 22.2 points per game, 7.7 rebounds per game, 5.3 steals per game and 4.1 assists per game as a senior shooting 54 percent from the field with 758 total points ... Averaged 19.6 points per game, 7.2 rebounds per game, 4.6 steals per game, 3.8 assists per game and 1.2 blocks per game as a junior ... Scored 647 points in 2016-17 for the Bears, hitting 55 percent from the field, 40 percent from 3 and 74 percent from the free throw line ... Her 153 steals as a junior ranked third overall in the state of Tennessee ... Was named 2017 TSSAA Class AAA Miss Basketball runner up ... Unanimous District 5 AAA Player of the Year in 2016 and 2017 and two-time Tennessee Sports Writer's Association All-State honoree ... Led Bradley Central to an undefeated regular season and state tournament appearance in 2016 averaging 18.5 points per game ... Added 233 rebounds (6.8 per game), 154 assists, 117 steals and 47 blocks her sophomore year, hitting 56 percent from the field and 40 percent from long range ... Named the Region 3-AAA MVP as a sophomore and junior ... Played AAU basketball with the FBC United under coach Keisha Hunt.

#### **PERSONAL**

Place of Birth: Chattanooga, Tenn. ... Parent(s): Rhvonja "RJ" Avery and James Howard ... Siblings: Two brothers, RaShawn Avery and James Howard, Jr.; Two sisters, Love Howard and Takema Sexton ... Major: Pre-Civil Engineering ... Shooting Hand: Right.

#### EXTRA STATS ... 19-20 19-20 Career Career Scored 10+ Points 35 3+ Assists 16 Scored 15+ Points 6 28 2+ Steals 22 Scored 20+ Points 6 16 Led UK in Scoring 8 24 4 9 4 Scored 25+ Points Led UK in Rebounds 23 Scored 30+ Points 1 Led UK in Assists 2 8 1 3 6 14 Made 3+3FG 15 Led UK in Steals Double-figure Rebs 8 Led UK in Blocks 10 Double-doubles

#### **GAME-BY-GAME STATS**

Opponent	Min	FG-A	3PT-A	FT-A	O-D-T	PF	Α	то	BS	ST	PT
Alabama State	20	5-11	3-5	2-2	3-3-6	3	3	3	3	3	1
Southern	28	10-17	7-11	2-2	1-3-4	1	4	4	1	1	2
Virginia	27	3-10	1-5	4-5	1-6-7	1	2	1	2	1	1
Hight Point	25	4-12	2-5	0-0	2-4-6	4	2	3	2	0	1
vs. USF	23	7-11	2-3	2-5	0-3-3	3	0	3	0	0	1
vs. UCLA	39	8-17	2-5	2-5	3-4-7	3	1	4	1	6	2
vs. UNC	33	8-16	4-6	5-7	5-7-12	2	1	4	1	3	2
Morehead St.	30	5-10	2-5	5-7	3-7-10	4	2	2	2	4	1
Rhode Island	30	7-15	2-5	3-3	4-3-7	0	1	1	0	7	1
at Louisville	38	9-17	1-2	6-7	2-8-10	4	6	5	0	1	2
MTSU	26	3-4	0-0	2-2	1-3-4	1	3	1	1	1	_
W. Carolina	29	6-14	3-10	3-4	4-4-8	1	3	0	0	3	1
Murray St.	24	9-13	5-8	2-2	2-2-4	1	2	0	0	1	2
Sacred Heart	31	2-15	0-6	3-4	7-8-15	2	4	2	0	1	_
Vanderbilt	29	5-12	2-9	4-5	3-1-4	2	7	1	1	1	1
at Miss. St.	33	6-14	2-7	1-2	2-3-5	3	4	4	2	6	1
at Tennessee	14	3-8	0-1	0-0	4-1-5	5	1	3	0	1	
Ole Miss	35	7-20	5-13	1-1	5-6-11	4	4	5	0	1	2
at LSU	DNP										_
Missouri	32	1-8	1-4	1-4	3-5-8	1	1	3	0	2	_
at Texas A&M	36	7-15	5-10	2-3	4-4-8	4	2	1	0	4	- 2
S. Carolina	32	7-18	2-8	0-0	1-2-3	3	0	3	1	0	1
Florida	36	7-17	0-5	2-4	3-2-5	3	1	1	0	1	1
at Auburn	34	6-12	5-7	2-2	0-4-4	4	6	2	0	3	1
at Alabama	33	9-14	4-6	1-2	0-3-3	3	1	2	1	3	2
Arkansas	35	7-15	3-8	1-2	7-7-14	4	4	1	1	3	1
at S. Carolina	37	6-12	2-4	3-3	1-3-4	3	2	7	0	3	1
LSU	34	4-10	1-3	3-3	1-4-5	4	1	3	1	2	1
Texas A&M	22	3-11	1-5	0-0	0-3-3	5	0	2	1	1	_
at Georgia	34	3-9	1-4	0-3	2-7-9	1	2	3	0	2	_
vs. Missouri	38	11-19	0-6	3-4	4-2-6	4	0	1	0	0	- 2
vs. Princeton	36	4-9	3-6	4-8	1-4-5	2	4	1	1	1	1
at NC State	37	8-21	3-9	2-4	2-5-7	1	1	2	0	3	2

(So	phomore	-	2019-	2

at Vandy

Opponent	Min	FG-A	3PT-A	FT-A	O-D-T	PF	Α	TO	BS	ST	PTS
Mount St. Mary's	31	4-16	2-8	4-5	4-7-11	3	5	2	2	5	14
at MTSU	26	2-10	2-7	3-4	0-1-1	4	1	2	3	0	9
Stetson	34	11-21	2-8	0-0	3-2-5	3	2	2	1	1	24
at Virginia	25	4-14	2-6	3-3	3-8-11	3	2	6	0	3	13
Morehead St.	21	9-20	5-11	1-2	3-3-6	3	3	0	0	4	24
Grambling St.	34	8-20	4-13	7-8	0-5-5	2	2	1	1	0	27
Austin Peay	30	6-14	2-6	0-0	1-3-4	1	3	2	3	2	14
Charlotte	32	10-18	2-7	7-8	2-5-7	0	2	1	0	4	29
Samford	31	11-19	5-8	3-4	1-5-6	1	3	1	0	3	30
Winthrop	13	4-8	4-4	0-0	0-0-0	2	2	4	1	1	12
Louisville	38	9-23	1-5	7-8	1-3-4	3	2	5	0	2	26
at Cal											

Samford	31	11-19	5-8	3-4	1-5-6	1	3	1	0	3	30
Winthrop	13	4-8	4-4	0-0	0-0-0	2	2	4	1	1	12
Louisville	38	9-23	1-5	7-8	1-3-4	3	2	5	0	2	26
at Cal											
at S. Carolina											
Tennessee											
at Alabama											
at Florida											
Texas A&M											
at LSU											
Auburn											
at Missouri											
Florida											
Alabama											
at Arkansas											
Miss. State											
at Ole Miss											
S. Carolina											
Georgia											





@emma\_king34



@emma\_king34



## **EMMA KING**

#34 • GUARD • FR • 5-10

STANFORD, KY./LINCOLN COUNTY HS

#### **GENERAL**

Impressive shooting guard that will come to Lexington with a reputation as a sharp shooter from long range and bring instant offense to the Wildcats ... Can also create off the dribble and score in a variety of ways ... Born and raised in the Commonwealth of Kentucky and has always been a Kentucky fan, dreaming of playing for the Wildcats ... Chose Kentucky over Wisconsin, Florida, Dayton and Louisville.

#### 2019-20 (FRESHMAN)

In her career debut against Mount St. Mary's, scored seven points, hitting two 3s.

#### **HIGH SCHOOL**

A three-star prospect by ESPN.com and ProspectsNation.com ... Led Lincoln County in scoring as a senior averaging 18.5 points per game and 7.3 rebounds per game while hitting 44.3 percent from the field and 38.2 percent from long range ... Was an 83.9 percent free-throw shooter as a senior, hitting 104 of 124 from the charity stripe ... Strong senior campaign led her to 2018-19 ALL-USA Kentucky Girls Basketball Team and was named to the Kentucky-Indiana All-Star Classic roster ... Played in all 32 games her junior year for Cassandra McWhorter at Lincoln County High School ... Led the Patriots to the 12th Region championship game as a junior and regional semifinal as a senior ... Averaged 20.6 points with 5.0 rebounds per game as a junior and showed off her impressive shooting skills, hitting 45.6 percent from the field and 37.3 percent from long range with a team-best 60 made 3s ... Strong junior season led her to be named all-state second-team by the Lexington Herald-Leader and Associated Press ... Averaged 17.9 points and 4.5 rebounds per game as a sophomore hitting 38.1 percent from the field and 30.5 percent from long range with a team-best 58 makes from long range ... Scored her 1,000 career point in high school as a sophomore where she averaged 15.2 points per game and hit 39.9 percent from the field ... Ended her high school career with over 2,500 career points and 750 rebounds ... Played for Kentucky Premier and helped the U17 Team win the Nike National Championship in July ... ESPN.com evaluated her at the Nike Tournament as a "agile off-guard who brings smooth release on jumper with range behind the arm; creates off the dribble, penetrates and passes in traffic; knocks down the jumper off of screens".

#### **PERSONAL**

Place of Birth: Danville, Ky. ... Parent(s): Eric and Nancy King ... Siblings: Two older sisters, Katie and Jenna ... Major: Pre-Clinical Laboratory Sciences ... Shooting Hand: Right

	CAREER HIGHS
POINTS:	7 vs. Mount St. Mary's, 11/05/19
FGM:	2 vs. Mount St. Mary's, 11/05/19
FGA:	5 vs. Mount St. Mary's, 11/05/19
FTM:	1(3x) LAST VS. WINTHROP, 12/11/19
FTA:	2(2x) LAST VS. WINTHROP, 12/11/19
3FGM:	2 vs. Mount St. Mary's, 11/05/19
3FGA:	5 vs. Mount St. Mary's, 11/05/19
O-REBOUNDS:	<u> </u>
D-REBOUNDS:	2 vs. Winthrop, 12/11/19
TOTAL REBOUNDS:	2 vs. Winthrop, 12/11/19
ASSISTS:	2(2x) LAST VS. WINTHROP, 12/11/19
BLOCKS:	<u> </u>
STEALS:	
MINUTES:	17 vs. Winthrop, 12/11/19

SE	ASON HIGHS
POINTS:	7 vs. Mount St. Mary's, 11/05/19
FGM:	2 vs. Mount St. Mary's, 11/05/19
FGA:	5 vs. Mount St. Mary's, 11/05/19
FTM:	1(3x) LAST VS. WINTHROP, 12/11/19
FTA:	2(2x) LAST VS. WINTHROP, 12/11/19
3FGM:	2 vs. Mount St. Mary's, 11/05/19
3FGA:	5 vs. Mount St. Mary's, 11/05/19
O-REBOUNDS:	<u>-</u> _
D-REBOUNDS:	2 vs. Winthrop, 12/11/19
TOTAL REBOUNDS:	2 vs. Winthrop, 12/11/19
ASSISTS:	2(2x) LAST VS. WINTHROP, 12/11/19
BLOCKS:	<u>-</u>
STEALS:	<u> </u>
MINUTES:	17 vs. Winthrop, 12/11/19

	CAREER STATS															
Year	GP-GS	MIN	FG-FGA	PCT	3FG-FGA	PCT	FT-FTA	PCT	OFF-DEF	TOT-AVG	PF-FO	Α	то	BLK	ST	PTS-AVG
2019-20	9-0	76-8.4	7-18	.389	4-12	.333	3-5	.600	0-2	2-0.2	8-0	5	4	0	0	21-2.3
TOTAL	9-0	76-8.4	7-18	.389	4-12	.333	3-5	.600	0-2	2-0.2	8-0	5	4	0	0	21-2.3



## **GAME-BY-GAME STATS**

(Freshman - 2019-20)													
Opponent	Min		3PT-A		O-D-T		Α	TO	BS		PTS		
Mount St. Mary's	12	2-5	2-5	1-2	0-0-0	1	0	0	0	0	7		
at MTSU	1	0-0	0-0	0-0	0-0-0	0	0	0	0	0	0		
Stetson	5	0-0	0-0	0-0	0-0-0	0	0	0	0	0	0		
at Virginia	DNP												
Morehead St.	8	0-4	0-3	0-0	0-0-0	2	1	0	0	0	0		
Grambling St.	5	1-1	0-0	0-0	0-0-0	2	0	0	0	0	2		
Austin Peay	7	1-1	0-0	1-1	0-0-0	1	0	0	0	0	3		
Charlotte	6	1-3	1-2	0-0	0-0-0	0	0	0	0	0	3		
Samford	10	1-1	1-1	0-0	0-0-0	2	2	1	0	0	3		
Winthrop	17	1-3	0-1	1-2	0-2-2	0	2	3	0	0	3		
Louisville	DNP												
at Cal													
at S. Carolina													
Tennessee													
at Alabama													
at Florida													
Texas A&M													
at LSU													
Auburn													
at Missouri													
Florida													
Alabama													
at Arkansas													
Miss. State													
at Ole Miss													
S. Carolina													
Georgia													
at Vandy											_		

## EXTRA STATS ...

	19-20	Career		19-20	Career
Scored 10+ Points	-	-	3+ Assists	-	-
Scored 15+ Points	-	-	2+ Steals	-	-
Scored 20+ Points	-	-	Led UK in Scoring	-	-
Scored 25+ Points	-	-	Led UK in Rebounds	-	-
Made 3+ 3FG	-	-	Led UK in Assists	-	-
Double-figure Rebs	-	-	Led UK in Steals	-	-
Double-doubles	-	-	Led UK in Blocks	-	-





@ke\_mckinney



@ke\_baby05



## **KEKE MCKINNEY**

#3 • FORWARD • JR • 6-1

**KNOXVILLE, TENN./FULTON HS** 

#### **GENERAL**

All-around athlete that can play multiple positions and really defend the post or the perimeter ... Loves to play fast and get up and down the floor ... Became a vocal leader on the team in her rookie season ... Very active on the glass and can finish through contact in the post ... Chose Kentucky over Tennessee and Mississippi State.

SEC Academic Honor Roll (2018, 2019)

#### 2019-20 (JUNIOR)

Led Kentucky with a career-high four assists and four blocked shots at Middle Tennessee, added six rebounds ... Had recorded six or more rebounds in both games this season... Recorded her first double-double in her career with 10 points and 10 rebounds against Stetson, added four assists and two blocks... Scored nine points with six rebounds, three steals and four blocks against Grambling State... Scored 12 points against Austin Peay going 5-of-7 from the field, adding four rebounds... Recorded nine points against Louisville, went 3-of-5 from long range.

#### 2018-19 (SOPHOMORE)

Played in 31 of the team's 33 games missing two due to injury ... Started 28 games averaging 4.3 points and 4.9 rebounds per game while earning a team-best 29 blocks with 33 steals and 34 assists ... Recorded five or more rebounds in 18 games while she had seven or more in nine games ... Posted a season-best 10 rebounds against South Carolina ... Scored five or more points in 15 games with two double-digit scoring performances ... Had three or more blocks in four games including a season-best five blocks against Middle Tennessee ... Hit 33.1 percent from the field knocking down 11 3s ... Led UK in rebounding nine times during the season and in blocks 13 times ... Scored 10 points vs. USF in first game of Paradise Jam, including two 3s ... Posted five rebounds in final game of Paradise Jam vs. UNC ... Played 27 minutes vs. MTSU, scored a careerhigh 13 points on 6-of-10 shooting and a 3, recorded a career-high five blocks, charted three boards, two assists and a steal ... Led the Wildcats with three steals and one block at LSU, posted five boards and six points, including a 3 in the final 20 seconds to secure a Kentucky win.

	CAREER HIGHS
POINTS:	13 vs. MTSU, 12/15/18
FGM:	6(2x) LAST VS. MTSU, 12/15/18
FGA:	12 vs. South Carolina, 01/21/18
FTM:	4(2x) last vs. Alabama St., 11/07/18
FTA:	5 vs. Austin Peay, 12/01/19
3FGM:	3 vs. Louisville, 12/15/19
3FGA:	5 vs. USF, 11/22/18
O-REBOUNDS:	6 vs. Virginia, 11/15/18
D-REBOUNDS:	9 AT ARKANSAS, 01/29/18
TOTAL REBOUNDS:	12 AT ARKANSAS, 01/29/18
ASSISTS:	4(3) LAST VS. STETSON, 11/13/19
BLOCKS:	5 vs. MTSU, 12/15/18
STEALS:	4 vs. Winthrop, 12/11/19
MINUTES:	35(3x) last vs. UCLA, 11/23/18

	SEASON HIGHS
POINTS:	12 vs. Austin Peay, 12/01/19
FGM:	5 vs. Austin Peay, 12/01/19
FGA:	8 vs. Grambling State, 11/26/19
FTM:	3 vs. Stetson, 11/13/19
FTA:	5 vs. Austin Peay, 12/01/19
3FGM:	3 vs. Louisville, 12/15/19
3FGA:	4 vs. Louisville, 12/15/19
O-REBOUNDS:	4(3x) last vs. Winthrop, 12/11/19
D-REBOUNDS:	6 vs. Stetson, 11/13/19
TOTAL REBOUNDS:	10 vs. Stetson, 11/13/19
ASSISTS:	4(2x) last vs. Stetson, 11/13/19
Вьоскя:	4(3x) last vs. Grambling State, 11/26/19
STEALS:	4 vs. Winthrop, 12/11/19
MINUTES:	34(2x) LAST VS. LOUISVILLE, 12/15/19

	CAREER STATS															
Year	GP-GS	MIN	FG-FGA	PCT	3FG-FGA	PCT	FT-FTA	PCT	OFF-DEF	TOT-AVG	PF-FO	Α	то	BLK	ST	PTS-AVG
2017-18	30-17	601-20.0	52-136	.382	13-48	.271	23-30	.767	45-65	110-3.7	61-2	20	45	14	20	140-4.7
2018-19	31-28	754-24.3	52-157	.331	11-55	.200	18-32	.563	62-90	152-4.9	62-0	34	40	29	33	133-4.3
2019-20	11-11	306-27.8	31-63	.492	7-21	.333	8-14	.571	19-30	49-4.5	13-0	18	14	23	15	77-7.0
TOTAL	72-56	1661-23.1	135-356	.379	31-124	.250	49-76	.645	126-185	311-4.3	136-2	72	99	66	68	350-4.9

#### 2017-18 (FRESHMAN)

Played in 30 games with 17 starts averaging 20 minutes per game ... Averaged 4.7 points and 3.7 rebounds per game ... Added 13 3-pointers, 20 assists, 20 steals and 14 blocks ... Scored 10 or more points four times all during conference play ... Led Kentucky in rebounding six times, in blocks six times and in steals three times ... Had five or more rebounds in 13 games and scored seven or more points 12 times ... First double-figure performance was 12 points with seven rebounds against South Carolina before 12 points and five rebounds against Alabama ... Had 10 points, including two 3s, against LSU ... Scored 11 points going 4-for-4 from the charity stripe against Arkansas at home ... Had a season-best 12 rebounds at Arkansas adding six points ... Missed both games in the SEC Tournament due to injury ... Averaged 6.0 points and 4.6 rebounds per game during league play ... Recorded a career-high four assists vs. Auburn to go with nine points and seven boards ... Strong from the free-throw line going 23-for-30 during the year.

#### **HIGH SCHOOL**

An impressive wing that led Fulton High School to a state tournament berth and 27 wins her senior season, averaging a double-double with over 16 points and 11 rebounds per game ... Also averaged two rebounds, two steals and three blocks per game as a senior for the Falcons ... Was named to the 2016-17 PrepXtra Girls Basketball Team and to the Tennessee Sports Writers Association All-State team as a senior ... Averaged 18 points, 11 rebounds, three assists and three blocks per game her junior season under head coach John Fisher ... Her strong junior season led Fulton High School to the Class AA state sectional for the third consecutive season ... Was named the District 3 AA Co-Most Valuable Player and a Class AA All-State honoree by the TSWA as a junior ... Helped the Falcons to a state runner-up showing in 2013-14 ... Named a 2017 McDonald's All-America nominee ... Ranked as a four-star wing by ProspectsNation.com, which listed her the 62nd best player in the nation and the 11th best wing ... Also a four-star prospect by ESPN.com, which tabbed her the 88th overall player in the 2017 class, including the 17th best wing ... Shined over the summer on the AAU circuit with the Tennessee Fight under head coach Tom Insell ... All-around athlete as she played volleyball for three years and was a two-year all-district honoree in volleyball ... Active outside of sports a member of the National Honors Society while also active in her school's theatre and community service.

#### **PERSONAL**

Place of Birth: Knoxville, Tenn. ... Parent(s): Shauna McKinney ... Siblings: One brother, Dashaun McKinney, three sisters, Alexondria McKinney, Nana Francis and DaiAunna Dover ... Major: Social Work with a minor in Psychology ... Shooting Hand: Right

#### EXTRA STATS ... 19-20 Career 19-20 Career Scored 10+ Points 2 8 2+ Steals 3 15 Scored 15+ Points Led UK in Scoring Scored 20+ Points Led UK in Rebounds 2 17 Made 3+ 3FG 1 1 Led UK in Assists 1 1 3 Led UK in Steals Double-figure Rebs 1 1 Double-doubles Led UK in Blocks 27 1 7 3+ Assists 3

#### **GAME-BY-GAME STATS**

Opponent	Min	FG-A	3PT-A	FT-A	O-D-T	PF	Α	TO	BS	ST	PTS
Sacramento St.	12	1-5	0-3	1-2	1-1-2	1	0	1	0	2	3
Gardner-Webb	18	3-9	1-3	0-0	5-2-7	1	0	1	0	0	7
at Montana	15	0-2	0-1	0-0	0-2-2	4	1	0	0	1	0
at Washington St.	12	0-1	0-1	0-0	0-0-0	1	0	0	0	0	0
Morehead St.	20	2-5	0-1	1-2	3-3-6	3	0	2	3	1	5
Marshall	23	2-6	1-1	2-4	2-3-5	2	1	2	1	1	7
at Baylor	15	0-2	0-1	0-0	0-1-1	2	1	0	0	0	0
Tennessee Tech	21	4-5	1-1	0-0	1-4-5	0	1	0	2	0	9
Evansville	15	1-4	0-2	0-0	3-1-4	2	1	2	0	0	2
at FGCU	5	0-2	0-0	0-0	0-0-0	1	0	1	0	0	0
at Miami (Fla.)	4	0-1	0-0	0-0	0-1-1	0	0	1	0	1	0
Louisville	8	1-2	1-1	0-0	0-1-1	4	0	3	0	0	3
California	15	0-3	0-1	0-0	0-0-0	0	0	1	0	1	0
at MTSU	19	2-4	2-4	2-2	0-2-2	2	0	2	0	0	8
Tennessee	16	0-5	0-2	0-0	0-0-0	0	1	3	1	1	0
at TAMU	22	1-4	0-2	0-0	1-4-5	3	0	1	0	2	2
Georgia	20	1-6	1-3	0-0	0-2-2	2	0	2	1	1	3
at Florida	7	0-2	0-1	0-0	1-0-1	0	0	1	0	0	0
at Vanderbilt	26	3-6	1-3	2-2	3-3-6	3	0	2	0	1	9
South Carolina	32	5-12	1-3	1-1	5-2-7	3	1	2	2	1	12
Alabama	35	6-7	0-1	0-0	2-3-5	1	1	2	0	0	12
at Arkansas	27	3-5	0-0	0-0	3-9-12	4	2	3	1	2	6
Auburn	35	3-9	0-2	3-4	4-3-7	1	4	2	1	2	9
LSU	34	4-5	2-3	0-0	1-2-3	5	2	3	1	0	10
at Missouri	27	3-6	0-1	1-1	1-2-3	5	0	1	0	1	7
at Mississippi St.	29	1-3	1-3	0-0	1-4-5	3	1	3	0	0	3
Arkansas	21	3-6	1-2	4-4	4-0-4	0	0	1	0	1	11
at South Carolina	18	0-2	0-1	1-2	1-4-5	4	0	1	1	1	1
at Ole Miss	22	3-7	0-1	3-4	3-3-6	2	2	0	0	0	9
Mississippi St.	29	0-0	0-0	2-2	0-3-3	2	1	2	0	0	2
vs. Alabama	DNP										
vs. Miss. State	DNP										

(Sophomore - 20	)18-19)										
Opponent	Min	FG-A	3PT-A	FT-A	O-D-T	PF	Α	TO	BS	ST	PTS
Alabama State	24	1-4	1-3	4-4	3-4-7	3	2	3	3	2	7
Southern	24	2-4	0-1	1-2	0-5-5	0	3	1	2	3	5
Virginia	26	1-5	0-2	0-0	6-1-7	3	0	3	0	1	2
Hight Point	24	2-4	1-1	1-4	3-6-9	2	0	1	3	1	6
vs. USF	22	3-7	2-5	2-2	1-1-2	1	0	1	0	0	10
vs. UCLA	35	1-4	0-0	0-0	1-2-3	3	1	2	1	2	2
vs. UNC	28	0-4	0-1	0-0	3-2-5	3	1	1	0	1	0
Morehead St.	16	1-1	0-0	0-0	0-1-1	1	0	1	1	1	2
Rhode Island	22	1-5	0-3	0-0	2-5-7	0	1	2	0	3	2
at Louisville	32	2-8	1-4	0-0	5-3-8	4	0	1	1	0	5
MTSU	27	6-10	1-2	0-1	0-3-3	1	2	0	5	1	13
W. Carolina	17	3-7	0-1	0-0	2-3-5	0	1	2	1	1	6
Murray St.	22	0-3	0-1	1-2	0-4-4	0	3	2	0	3	1
Sacred Heart	23	4-8	0-1	1-2	2-3-5	4	0	2	0	0	9
Vanderbilt	26	4-7	1-2	0-0	0-3-3	2	1	2	0	0	9
at Miss. St.	18	2-2	1-1	0-0	3-1-4	4	0	2	1	1	5
at Tennessee	27	0-4	0-3	0-0	4-1-5	1	2	2	0	1	0
Ole Miss	30	3-10	0-0	0-2	2-6-8	2	1	3	3	0	6
at LSU	30	2-5	1-3	1-2	0-5-5	3	3	1	1	3	6
Missouri	24	1-3	0-2	1-2	2-1-3	4	1	0	1	1	3
at Texas A&M	32	4-8	0-2	1-1	5-2-7	2	1	0	1	0	9
S. Carolina	27	3-5	0-1	0-0	5-5-10	2	0	0	1	0	6
Florida	12	1-4	0-1	0-0	2-2-4	4	1	1	0	2	2
at Auburn	26	1-3	1-1	2-2	2-6-8	4	2	3	0	1	5
at Alabama	25	0-4	0-2	2-2	2-1-3	2	1	2	1	2	2
Arkansas	27	1-9	0-3	0-2	3-3-6	0	1	1	1	1	2
at S. Carolina	23	2-4	1-2	0-0	1-2-3	0	2	0	0	1	5
LSU	27	0-3	0-2	0-0	0-5-5	2	0	1	0	0	0
Texas A&M	29	1-6	0-3	1-2	1-1-2	3	1	0	1	1	3
at Georgia	DNP										
vs. Missouri	DNP										
vs. Princeton	11	0-3	0-0	0-0	0-0-0	1	1	0	0	0	0
at NC State	18	0-3	0-2	0-0	2-3-5	1	2	0	1	0	0

Mount St. Mary's	27	3-6	0-1	0-0	4-3-7	0	1	1	3	0	6
at MTSU	34	1-5	0-2	0-0	1-5-6	2	4	1	4	1	2
Stetson	32	3-8	1-3	3-4	4-6-10	0	4	0	2	0	10
at Virginia	23	2-5	1-2	0-0	1-2-3	2	0	1	0	2	5
Morehead St.	21	3-4	0-0	0-0	1-1-2	1	0	0	4	1	6
Grambling St.	30	4-8	0-2	1-2	2-4-6	1	2	4	4	3	9
Austin Peay	28	5-7	0-2	2-5	1-3-4	2	2	3	0	1	12
Charlotte	23	3-5	1-2	0-0	0-2-2	0	1	2	0	1	7
Samford	26	3-5	1-2	0-0	1-2-3	1	3	2	2	1	7
Winthrop	24	1-5	0-1	2-3	4-1-5	3	1	0	4	3	4
Louisville	34	3-5	3-4	0-0	0-1-1	1	0	0	1	1	9
at Cal											
at S. Carolina											
Tennessee											
at Alabama											
at Florida											
Texas A&M											
at LSU											
Auburn											
at Missouri											
Florida											
Alabama											
at Arkansas											
Miss. State											
at Ole Miss											
S. Carolina											
Georgia											
at Vandy											

Min FG-A 3PT-A FT-A O-D-T PF A TO BS ST PTS





@deasiamerrill



@deasia\_merrill



## **DEASIA MERRILL**

#11 • FORWARD • FR • 6-1

**VILLA RICA, GA./VILLA RICA HS** 

#### **GENERAL**

A skilled and physical inside player that should provide immediate depth at forward ... Coaching staff loves her versatility and ability to score all over the floor ... Picked Kentucky over Duke, Pittsburgh, Miami (Fla.), NC State, Rutgers, St. John's, Virginia, Ole Miss and Georgia Tech

#### 2019-20 (FRESHMAN)

Will miss the 2019-20 season after sustaining a torn ACL during preseason practice.

#### HIGH SCHOOL

Is a four-star prospect according to ESPN.com, ProspectsNation.com and All-Star Girls Report ... ESPN.com ranks her as the 66th best player in the 2019 class and the eighth best at the forward position ... ESPN.com evaluated her as a "strong front court prospect that rebounds, handles and passes in transition; offensive game stretches the defense to the arc; hands that can catch and finish plays in traffic; agile stretch-4 performer with deceptive quickness on the perimeter and physical in the paint; rebounds and attacks coast-to-coast in up-tempo game; deep range threat complemented by dribble-drive attack; exploits mismatches" ... Has been a star at Villa Rica High School under Tammy Norred as a three-time Atlanta Journal Constitution First-Team All-State selection while she was honorable mention in 2016 ... Earned Class 5A Player of the Year honors as a senior averaging 25.6 points per game with 15.4 rebounds per game, 6.3 assists per game, 4.2 blocks per game and 5.2 steals per game ... Averaged 16.2 points and 10.5 rebounds per game as a junior adding 3.4 assists and 2.7 steals per game ... Shined her sophomore season with 22.8 points, 10.4 rebounds, 5.8 assists and 1.8 steals per game ... Busted onto the scene with a dominating freshman season, averaging 25.8 points, 13.0 rebounds, 3.1 assists and 1.8 steals per game ... Was named the Georgia AAAAA Regional Player of the Year three times ... Helped guide Villa Rica to the GHSA Girls State Final Four her junior and senior years while the team made state tournament appearances her freshman and sophomore seasons.

#### **PERSONAL**

Place of Birth: Carrollton, Ga. ... Parent(s): Cornelius and Veronica Merrill ... Siblings: Dessiah and Ladarius Merrill ... Major: Undeclared/Exploratory Studies in AS ... Shooting Hand: Right

CAREER HIGHS	
POINTS:	_
FGM:	_
FGA:	_
FTM:	_
FTA:	_
3FGM:	_
<u>3FGA:</u>	_
O-REBOUNDS:	_
D-REBOUNDS:	_
TOTAL REBOUNDS:	_
ASSISTS:	_
BLOCKS:	_
STEALS:	_
MINUTES:	_

SEASON HIGHS
POINTS: -
FGM:
FGA:
FTM: -
FTA:
3FGM: -
3FGA: -
O-REBOUNDS: -
D-Rebounds: -
TOTAL REBOUNDS: -
ASSISTS: -
BLOCKS: -
STEALS: -
MINUTES: -

CAREER STATS																
Year	GP-GS	MIN	FG-FGA	PCT	3FG-FGA	PCT	FT-FTA	PCT	OFF-DEF	TOT-AVG	PF-FO	Α	то	BLK	ST	PTS-AVG
2019-2	2019-20 DNP - Injury															
TOTAL																



# **GAME-BY-GAME STATS**

(Freshman - 2019-	-20)										
Opponent	Min	FG-A	3PT-A	FT-A	O-D-T	PF	Α	TO	BS	ST	PTS
Mount St. Mary's	DNP										
at MTSU	DNP										
Stetson	DNP										
at Virginia	DNP										
Morehead St.	DNP										
Grambling St.	DNP										
Austin Peay	DNP										
Charlotte	DNP										
Samford	DNP										
Winthrop	DNP										
Louisville	DNP										
at Cal											
at S. Carolina											
Tennessee											
at Alabama											
at Florida											
Texas A&M											
at LSU											
Auburn											
at Missouri											
Florida											
Alabama											
at Arkansas											
Miss. State											
at Ole Miss											
S. Carolina											
Georgia											
at Vandy											_

# EXTRA STATS ...

	19-20	Career		19-20	Career
Scored 10+ Points	-	-	3+ Assists	-	-
Scored 15+ Points	-	-	2+ Steals	-	-
Scored 20+ Points	-	-	Led UK in Scoring	-	-
Scored 25+ Points	-	-	Led UK in Rebounds	-	-
Made 3+ 3FG	-	-	Led UK in Assists	-	-
Double-figure Rebs	-	-	Led UK in Steals	-	-
Double-doubles	-	-	Led UK in Blocks	-	-



# Image: Control of the control of the

@aboogie\_nohoodi



@RiP\_MoneyDart



# **AMANDA PASCHAL**

#12 • GUARD • RS-SR • 5-7

**BROOKLYN, N.Y./CHIPLEY HS/GULF STATE COLLEGE** 

#### **GENERAL**

Experienced player that won a junior college national championship ... Missed her second year of junior college with an injury ... Athletic guard that can create for herself and her teammates ... Strong finisher in traffic around the rim ... Hardnosed, tough guard that is strong on both ends of the court ... Choose Kentucky over Wichita State ... Graduated in May of 2019.

SEC Academic Honor Roll (2019)

## 2019-20 (REDSHIRT SENIOR)

Led Kentucky in points scored for the first time in her career with a career-high 16 points at Middle Tennessee on a career-high five FGM and a career-high five FTM, added three assists and two steals...Dished out a career-high eight assists against Morehead State... Recorded a team-high five assists against Austin Peay, leading UK in assists four times this season.

# 2018-19 (REDSHIRT JUNIOR)

Played in all 33 of the team's games with six starts averaging 17.8 minutes per game ... Averaged 3.6 points and 2.3 rebounds per game with 45 assists and 26 steals ... Led UK in assists three times and rebounding twice ... Played 18 minutes vs. Southern, posting five points leading Kentucky with three steals ... Played 24 minutes in first game of Paradise Jam vs. USF with five points, three rebounds and career-high five assists, shot 12-of-13 from the line in the three-day span ... Played 20 minutes vs. WCU, scoring 11 points on 4-of-6 shooting, including 3-of-3 from the arc, a career-high 3-point makes ... Came out with a lot of energy vs. Florida, grabbed a career-high nine rebounds, scored six points on two 3s, logged a block, a steal and an assist ... Started vs. Princeton with six points, three rebounds and three assists in the NCAA Tournament.

# 2017-18 (REDSHIRT SOPHOMORE)

Played in 30 of the team's 32 games with two starts ... Averaged 4.7 points per game, 2.1 rebounds per game and had 40 assists during the season ... Shot 44.5 percent from the field and 30.4 percent from long range during the year ... Score in double figures five times during the season ... Had three or more assists in four games and two or more steals in three games while

	CAREER HIGHS
POINTS:	16 AT MIDDLE TENNESSEE, 11/10/19
FGM:	5(5x) last at Middle Tennessee, 11/10/19
FGA:	11 vs. Missouri, 03/08/19
FTM:	5(3x) last at Middle Tennessee, 11/10/19
FTA:	7 vs. Mississippi State, 02/25/18
3FGM:	3 vs. WCU, 12/18/18
3FGA:	4 vs. Missouri, 03/08/19
O-REBOUNDS:	4(3x) LAST vs. Florida, 01/03/19
D-REBOUNDS:	6 vs. Austin Peay, 12/01/19
TOTAL REBOUNDS:	9(2x) last vs. Austin Peay, 12/01/19
ASSISTS:	8 vs. Morehead, 11/21/19
BLOCKS:	1(5x) LAST VS. LOUISVILLE, 12/15/19
STEALS:	4 vs. Grambling State, 11/26/19
MINUTES:	36(3x) LAST VS. MISSOURI, 03/08/19

	SEASON HIGHS
POINTS:	16 AT MIDDLE TENNESSEE, 11/10/19
FGM:	5 AT MIDDLE TENNESSEE, 11/10/19
FGA:	8 AT MIDDLE TENNESSEE, 11/10/19
FTM:	5 AT MIDDLE TENNESSEE, 11/10/19
FTA:	6 AT MIDDLE TENNESSEE, 11/10/19
3FGM:	1(2x) LAST VS. MOREHEAD, 11/21/19
3FGA:	3 VS. MOREHEAD, 11/21/19
O-REBOUNDS:	3 vs. Austin Peay, 12/01/19
D-REBOUNDS:	6 vs. Austin Peay, 12/01/19
TOTAL REBOUNDS:	9 vs. Austin Peay, 12/01/19
ASSISTS:	8 vs. Morehead, 11/21/19
Вьоскя:	1(4x) last vs. Louisville, 12/15/19
STEALS:	4 vs. Grambling State, 11/26/19
MINUTES:	34 AT MIDDLE TENNESSEE, 11/10/19

	CAREER STATS															
Year	GP-GS	MIN	FG-FGA	PCT	3FG-FGA	PCT	FT-FTA	PCT	OFF-DEF	TOT-AVG	PF-FO	Α	то	BLK	ST	PTS-AVG
2017-18	30-2	501-16.7	53-119	.445	7-23	.304	27-43	.628	29-34	63-2.1	20-0	40	23	0	11	140-4.7
2018-19	33-6	589-17.8	37-123	.301	7-24	.292	38-49	.776	30-45	75-2.3	36-0	45	39	2	26	119-3.6
2019-20	11-11	283-25.7	18-61	.295	2-11	.182	10-14	.714	14-30	44-4.0	16-0	44	16	4	13	48-4.4
TOTAL	74-19	1373-18.6	108-303	.356	16-58	.276	75-106	.708	73-109	182-2.5	72-0	129	78	6	50	307-4.1

leading UK in steals twice ... Made her first career start in the opening game of the SEC Tournament vs. Alabama with six points, three rebounds and two assists ... Provided important minutes on both ends of the court against Washington State, posting eight points with three assists and three rebounds ... Came in clutch off the bench in the win over Florida, adding 12 points, 10 of which were in the second half ... First player off the bench for the Wildcats vs. Ole Miss, adding six points, four assists ... Scored 11 points vs. Mississippi State in the quarterfinals of the SEC Tournament with two assists ... Really started to play good ball the last few weeks of the season with two or more assists in each of her last four games ... Also went 11-of-20 from the field during that stretch, including 3-of-4 from long range with 15 rebounds.

## AT GULF COAST STATE COLLEGE

Shined at Gulf Coast State College, where she helped the Commodores to the 2016 National Junior College Athletic Association National Championship, 2016 Panhandle Conference Championship and 2016 Florida College System Activities Association/NJCAA State Championship ... Started all 33 games her first season at GCSC, which went 32-1 overall to achieve one of the best winning percentages in school history ... Averaged 11.2 points per game as a freshman, hitting at a .469 clip from the field and .267 clip from beyond the arc ... Also averaged 3.9 rebounds per game and 2.5 assists per game ... Scored in double-digits 20 times during the season, including a season-best 19 points in three games ... Shined down the stretch for GCSC, scoring in double-digits in five of the team's seven postseason games, adding six or more assists in two games ... Season best in assists came against Pensacola State with seven, while she had a season-best 10 rebounds against Tallahassee ... Injured her knee and missed her sophomore season at GCSC, which also won the 2017 NJCAA National Championship.

#### **HIGH SCHOOL**

Strong high school career at Chipley High School in Florida where she was a five-year starter, leading the Tigers to 20 or more wins every season ... Averaged 22.6 points, 8.7 rebounds, 5.2 assists and 4.5 steals per game as a senior ... Also averaged over 20 points per game, seven rebounds per game and five assists per game as a junior ... Helped Chipley advance to two class A state championship games ... Was named Class A All-State First Team her senior year by the Florida Association of High School Coaches ... Was named to her high school honor roll and was very active in community service.

#### **PERSONAL**

Place of Birth: Brooklyn, N.Y. ... Parent(s): Stacy Paschal-Bragman and Darwin Bragman ... Siblings: Three sisters, Kendra Paschal, Crystal Bragman and Kayla Bragman ... Major: Psychology ... Shooting Hand: Left

#### EXTRA STATS ... 19-20 Career 19-20 Career Scored 10+ Points 1 8 2+ Steals 4 13 Scored 15+ Points 1 1 Led UK in Scoring 1 1 Scored 20+ Points Led UK in Rebounds 1 5 Double-figure Rebs Led UK in Assists 5 8 Made 3+ 3FG Led UK in Steals 4 1 1 Double-doubles Led UK in Blocks 4 8 3+ Assists 19

# **GAME-BY-GAME STATS**

Opponent	Min	FG-A	3PT-A	FT-A	O-D-T	PF	Α	TO	BS	ST	PT:
Sacramento St.	17	1-2	0-1	3-4	0-0-0	0	2	0	0	0	
Gardner-Webb	15	2-4	0-1	0-0	1-4-5	1	2	0	0	0	4
at Montana	8	0-2	0-1	0-0	0-1-1	1	1	1	0	0	- (
at Washington St.	15	4-7	0-1	0-0	2-1-3	0	3	1	0	0	- 1
Morehead St.	20	5-8	0-1	1-3	1-1-2	0	2	0	0	0	1:
Marshall	11	0-4	0-0	2-2	4-1-5	0	0	1	0	0	
at Baylor	17	0-2	0-0	0-2	2-1-3	1	3	0	0	0	- (
Tennessee Tech	15	1-2	0-0	1-2	1-1-2	1	2	2	0	0	
Evansville	8	2-3	1-1	0-0	0-2-2	0	0	0	0	0	
at FGCU	9	1-5	0-1	0-0	0-1-1	0	0	0	0	0	
at Miami (Fla.)	20	1-3	0-1	2-2	1-1-2	3	1	0	0	1	-
Louisville	4	0-1	0-0	1-2	0-0-0	1	0	0	0	0	
California	DNP										
at MSU	10	1-2	0-0	0-0	0-2-2	1	0	0	0	0	
Tennessee	DNP										
at TAMU	3	0-1	0-0	0-0	0-0-0	0	0	1	0	0	- (
Georgia	4	0-0	0-0	1-2	0-0-0	0	0	0	0	0	
at Florida	21	5-8	2-3	0-0	0-0-0	1	1	1	0	2	1
at Vanderbilt	31	1-8	0-2	0-2	2-0-2	1	2	2	0	0	
South Carolina	4	0-0	0-0	0-0	1-0-1	0	0	0	0	0	
Alabama	10	1-1	0-0	0-0	1-0-1	0	2	0	0	0	
at Arkansas	22	5-10	0-1	0-0	1-2-3	2	0	1	0	2	10
Auburn	28	2-4	0-2	1-1	1-2-3	0	2	2	0	1	
LSU	26	4-6	1-2	1-3	2-2-4	1	4	1	0	1	10
at Missouri	13	1-3	0-1	0-0	1-0-1	0	0	0	0	1	
at Mississippi St.	24	2-5	0-0	3-3	1-1-2	1	1	2	0	0	
Arkansas	23	2-6	0-0	0-0	0-4-4	0	1	1	0	0	-
at South Carolina	18	1-2	0-0	0-0	0-0-0	0	1	1	0	1	
at Ole Miss	21	1-4	0-0	4-4	4-1-5	1	4	1	0	2	
Mississippi St.	22	3-6	0-0	5-7	2-1-3	1	2	2	0	0	1:
vs. Alabama	26	2-4	1-2	1-2	1-2-3	3	2	1	0	0	
vs. Miss. State	36	5-6	2-2	1-2	1-3-4	0	2	2	0	0	13

Opponent	Min	FG-A	3PT-A	FT-A	O-D-T	PF	Α	TO	BS	ST	PTS
Alabama State	19	2-5	0-1	3-5	3-2-5	1	3	0	0	1	7
Southern	18	1-1	0-0	3-4	0-1-1	1	4	0	0	3	5
Virginia	13	1-2	0-0	0-2	0-1-1	0	1	0	0	0	2
Hight Point	19	1-3	0-0	4-4	1-2-2	1	3	0	0	1	6
vs. USF	24	1-3	0-0	3-3	0-3-3	1	5	0	0	1	5
vs. UCLA	19	0-2	0-0	5-6	1-2-3	1	2	2	0	0	5 4
vs. UNC	22	0-4	0-0	4-4	0-0-0	0	1	2	0	1	
Morehead St.	11	1-2	0-0	0-2	3-3-6	0	1	2	0	2	2
Rhode Island	21	1-3	0-0	2-2	2-1-3	1	1	3	0	0	4
at Louisville	17	2-5	0-1	0-0	0-0-0	1	1	0	0	0	4
MTSU	17	0-1	0-0	0-0	3-0-3	1	0	1	0	1	0
W. Carolina	20	4-6	3-3	0-0	2-2-4	0	3	1	0	0	11
Murray St.	19	2-5	0-1	0-0	1-1-2	1	1	0	1	1	4
Sacred Heart	16	0-3	0-0	2-2	0-0-0	1	0	0	0	0	2
Vanderbilt	16	2-4	0-0	0-0	0-0-0	1	0	1	0	0	4
at Miss. St.	19	2-5	0-0	1-2	1-1-2	0	2	2	0	0	5
at Tennessee	30	1-8	0-1	2-3	0-3-3	2	2	2	0	2	4
Ole Miss	20	0-5	0-2	0-0	0-3-3	3	1	1	0	0	0
at LSU	36	1-6	1-2	0-0	3-1-4	2	4	5	0	2	3
Missouri	3	0-0	0-0	0-0	0-0-0	0	0	1	0	0	0
at Texas A&M	2	0-2	0-0	0-0	0-0-0	1	0	1	0	0	0
S. Carolina	5	0-1	0-1	0-0	1-0-1	0	1	1	0	0	0
Florida	27	2-6	2-3	0-0	4-5-9	3	1	0	1	1	6
at Auburn	19	2-3	0-0	0-0	0-1-1	2	0	3	0	0	4
at Alabama	13	0-1	0-0	0-0	0-0-0	2	0	1	0	1	0
Arkansas	9	1-1	0-0	0-0	0-0-0	2	0	0	0	0	2
at S. Carolina	17	0-2	0-0	2-2	0-3-3	2	1	2	0	1	2
LSU	9	0-1	0-0	2-2	0-0-0	0	0	2	0	0	2
Texas A&M	17	2-5	0-1	2-3	1-3-4	0	3	1	0	0	6
at Georgia	22	3-8	1-1	1-1	0-3-3	1	2	2	0	1	8
vs. Missouri	36	2-11	0-4	0-0	1-1-2	4	1	3	0	3	4
vs. Princeton	19	2-5	0-1	2-2	1-2-3	1	0	0	0	3	6

(RS-Senior - 2019- Opponent	Min	EG-A	3PT-A	ET-A	O-D-T	DE	Α	то	BS	ST	DT
Mount St. Mary's	25	0-7	0-1	0-0	0-1-1	2	3 3	0	0	1	PI
at MTSU	34	5-8	1-1	5-6	2-4-6	3	3	5	0	2	1
Stetson	24	3-9	0-0	0-0	1-0-1	2	4	1	0	2	_
at Virginia	31	0-5	0-2	0-0	2-3-5	3	2	- 5	0	0	
Morehead St.	29	1-6	1-3	0-0	2-5-7	2	8	1	1	0	
Grambling St.	20	0-1	0-1	0-0	1-0-1	1	1	2	0	4	
Austin Peay	28	2-8	0-1	3-4	3-6-9	0	6	0	0	1	
Charlotte	21	1-4	0-0	1-2	1-4-5	1	3	5	1	0	
Samford	21	4-6	0-1	1-2	1-3-4	1	5	1	0	0	
Winthrop	26	2-5	0-1	0-0	0-3-3	0	5	0	0	2	
Louisville	17	0-2	0-0	0-0	1-1-2	1	2	1	1	1	
at Cal											
at S. Carolina											
Tennessee											
at Alabama											
at Florida											
Texas A&M											
at LSU											
Auburn											
at Missouri											
Florida											
Alabama											
at Arkansas											
Miss. State											
at Ole Miss											
S. Carolina											
Georgia											
at Vandy											

15 1-4 0-2 0-0 2-1-3 0 1 0 0

at NC State





@Chazzthereal



@Chazzthereal



# **CHASITY PATTERSON**

#15 • GUARD • JR • 5-5

**HOUSTON, TEXAS/NORTH SHORE HS/TEXAS** 

#### **GENERAL**

The top ranked point guard in the class of 2017 according to ESPN.com and the Big 12 Preseason Freshman of the Year at Texas in 2017-18 ... Elite guard who can score multiple ways and also defend ... Fast and explosive on both ends of the court ... Will sit out the spring and fall semesters of 2019 and be eligible to compete for Kentucky after the fall semester next December ... Joined the team in December 2018 and practiced with the team in the spring of

#### 2018-19 (SOPHOMORE)

Played one game at Texas before transferring to Kentucky in January 2019.

Spent her freshman season at Texas, helping the Longhorns to the NCAA Tournament Sweet 16 by averaging 2.8 points in 7.6 minutes per game ... Played in one game during the 2018-19 season at Texas, scoring six points in nine minutes going 2-of-4 from the field and 1-of-2 from long range with two rebounds.

## **HIGH SCHOOL**

Had an incredible high school career at North Shore High School in Houston where she finished as the school's all-time leading scorer with 3,177 points ... Participated in the 2017 McDonald's All-American Game and won the 3-point shooting contest at the event ... Was ranked as the top point guard and the fourth-best player overall in the 2017 class according to ESPN.com after averaging 28.7 points per game, 6.1 rebounds per game and 4.9 assists per game as a senior ... Her senior season was full of honors as she was named a Naismith Trophy Second-Team All-American, a WBCA Coaches All-American and a semifinalist for the Naismith High School Player of the Year award ... As a junior in 2015-16, Patterson averaged 24.5 points per game, 5.4 steals per game and 4.8 assists per game ... On top of being a Texas Association of Basketball Coaches All-State selection, she was the District 21-6A Most Valuable Player and was tabbed to the all-tournament team of the state tournament ... Led her team to the state semifinals with a 36-2 overall record as a junior. In a game against West Brook her junior season, she recorded a

	CAREER HIGHS
POINTS:	13 vs. UTSA, 11/17/17
FGM:	5 vs. UTSA, 11/17/17
FGA:	7 vs. UTSA, 11/17/17
FTM:	3 vs. Northwestern State, 12/13/17
FTA:	4 vs. Northwestern State, 12/13/17
3FGM:	1 vs. Maine, 03/17/18
3FGA:	4 vs. Northwestern State, 12/13/17
O-REBOUNDS:	1, 2x, last vs. Maine, 03/17/18
D-REBOUNDS:	5 vs. Northwestern State, 12/13/17
TOTAL REBOUNDS:	5 vs. Maine, 03/17/18
ASSISTS:	4 vs. McNeese State, 11/15/17
BLOCKS:	1, 3x, last vs. Northwestern State, 12/13/17
STEALS:	1, 6X, last vs. Kansas State, 02/10/18
MINUTES:	18 vs. Northwestern State, 12/13/17

SEASON HIGHS	
POINTS:	_
FGM:	_
FGA:	_
FTM:	_
FTA:	
3FGM:	_
<u>3FGA:</u> -	_
O-REBOUNDS:	_
D-Rebounds:	_
TOTAL REBOUNDS:	_
ASSISTS:	_
BLOCKS:	_
STEALS:	_
MINUTES:	_

	CAREER STATS															
Year	GP-GS	MIN	FG-FGA	PCT	3FG-FGA	PCT	FT-FTA	PCT	OFF-DEF	TOT-AVG	PF-FO	Α	то	BLK	ST	PTS-AVG
*2017-1	L8 24-0	182-7.6	25-61	.410	6-27	.222	11-17	.647	2-26	28-1.2	19-0	15	14	3	5	67-2.8
*2018-1		9-9.0	2-4	.500	1-2	.500	1-2	.500	0-2	2-2.0	0-0	1	0	0	1	6-6.0
2019-20	)															
TOTAL  * at Tex	25-0 as	191-7.6	27-65	.415	7-29	.241	12-19	.631	2-28	30-1.2	19-0	16	14	3	8	73-2.9

triple-double with 24 points, 12 assists and 11 steals.

# **PERSONAL**

Place of Birth: Houston, Texas ... Parent(s): Greg and Sonya Patterson ... Siblings: Two sisters -Destiny and Makayla; Destiny played volleyball at the University of Houston. ... Major: Media arts and studies ... Shooting Hand: Right

# **GAME-BY-GAME STATS**

Opponent	Min	FG-A	3PT-A	FT-A	O-D-T	PF	Α	TO	BS	ST	PTS
Stetson	12	0-7	0-3	0-2	1-3-4	3	0	3	1	1	(
McNeese State	15	3-7	0-2	0-0	0-3-3	3	4	0	0	0	6
UTSA	11	5-7	1-1	2-4	0-1-1	0	2	0	0	0	13
vs. LSU	DNP										
vs WASHINGTON	11	2-3	0-1	2-2	0-2-2	0	2	0	0	0	6
Louisiana Tech	10	2-2	1-1	0-0	0-1-1	1	2	2	1	1	Ę
at Georgia	2	0-0	0-0	0-0	0-1-1	0	0	0	0	0	(
at Tennessee	DNP										
Northwestern Stat	e 18	2-5	1-4	3-4	0-5-5	2	0	0	1	1	- 8
Florida State	DNP										
at Oklahoma	2	0-0	0-0	0-0	0-0-0	0	1	0	0	1	(
West Virginia	6	1-4	0-2	1-1	0-0-0	0	0	0	0	0	- 3
Oklahoma State	DNP										
at Kansas State	4	0-1	0-1	0-0	0-1-1	0	0	2	0	0	- (
at TCU	DNP										
Kansas	11	1-5	0-3	0-0	0-1-1	1	0	0	0	0	
UCONN	DNP										
at Texas Tech	16	1-5	0-3	0-0	0-3-3	2	1	2	0	0	- :
at Baylor	DNP										
Iowa State	DNP										
at Kansas	DNP										
TCU	3	0-0	0-0	1-2	0-0-0	1	0	0	0	0	
at West Virgina	DNP										
Kansas State	4	0-0	0-0	0-0	0-0-0	0	0	0	0	1	- (
Texas Tech	13	3-4	1-2	0-0	0-0-0	1	0	2	0	0	
at Oklahoma State	9	2-2	0-0	0-0	0-1-1	1	2	2	0	0	-
Baylor	4	0-0	0-0	0-0	0-0-0	2	0	0	0	0	- (
at Iowa State	1	0-0	0-0	0-0	0-0-0	0	0	0	0	0	- (
Oklahoma	2	0-1	0-1	0-0	0-0-0	1	0	0	0	0	- (
vs Iowa State	6	1-2	1-1	0-0	0-0-0	0	1	0	0	0	- 3
vs West Virginia	4	0-1	0-1	2-2	0-0-0	0	0	0	0	0	
Maine	16	2-5	1-1	0-0	1-4-5	1	0	1	0	0	
Arizona State	2	0-0	0-0	0-0	0-0-0	0	0	0	0	0	- (
vs UCLA	0	0-0	0-0	0-0	0-0-0	0	0	0	0	0	-

 Opponent
 Min
 FG-A
 3PT-A
 FT-A
 O-D-T
 PF
 A
 TO
 BS
 ST
 PTS

 Duquesne
 9
 2-4
 1-2
 1-2
 0-2-2
 0
 1
 0
 0
 1
 6

(Junior - 2019-20)										
Opponent	Min	FG-A	3PT-A	FT-A	O-D-T	PF	Α	TO	BS	ST PTS
Mount St. Mary's	DNP									
at MTSU	DNP									
Stetson	DNP									
at Virginia	DNP									
Morehead St.	DNP									
Grambling St.	DNP									
Austin Peay	DNP									
Charlotte	DNP									
Samford	DNP									
Winthrop	DNP									
Louisville	DNP									
at Cal										
at S. Carolina										
Tennessee										
at Alabama										
at Florida										
Texas A&M										
at LSU										
Auburn										
at Missouri										
Florida										
Alabama										
at Arkansas										
Miss. State										
at Ole Miss										
S. Carolina										

		EXTRA S	TATS			
	19-20	Career		19-20	Career	
Scored 10+ Points	-	1	2+ Steals	-	-	
Scored 15+ Points	-	-	Led UK in Scoring	-	-	
Scored 20+ Points	-	-	Led UK in Rebounds	-	-	
Double-figure Rebs	-	-	Led UK in Assists	-	-	
Made 3+ 3FG	-	-	Led UK in Steals	-	-	
Double-doubles	-	-	Led UK in Blocks	-	-	
3+ Assists	-	1				





@kyr.23



@kameron\_roach



# **KAMERON ROACH**

#23 • GUARD • JR • 5-6

**HOPKINS, S.C./LOWER RICHLAND HS** 

#### **GENERAL**

Physical guard that has great court vision and a skilled passer ... Missed her senior year of high school with an injury, but performed well during summer conditioning and workouts ... Tore her Achilles towards the end of 2018-19 ... Choose Kentucky over Clemson, UNC Charlotte, Furman and South Carolina.

SEC Academic Honor Roll (2018, 2019)

# 20<u>19-20 (JUNIOR)</u>

Still recovering from an injury sustained at the end of 2019, but slowly getting back to full speed.

## 2018-19 (SOPHOMORE)

Played in 13 games averaging 4.2 minutes per game ... Saw six minutes in the season opener vs. Alabama State with three steals, four rebounds and reported her first 3 in a game ... Played five minutes vs. Southern, recorded two points on her only attempt and added a rebound ... Recorded seven minutes vs. High Point, tallied one rebound, one assist and one steal ... Saw eight minutes vs. Morehead State and charted three rebounds ... Played seven minutes vs. WCU, scored two points, charted one rebound and an assist.

## **2017-18 (FRESHMAN)**

Played in 15 games during the season averaging 7.3 minutes per game ... Saw a season-high 16 minutes against Sacramento State with three assists, one steal and six points going 4-of-4 from the charity stripe ... Had four points on 2-of-2 shooting and added two defensive boards in nine minutes vs. Gardner-Webb. ... Also had four points against Evansville and Miami (Fla.).

## **HIGH SCHOOL**

A four-year letterwinner and two-year starter for Lower Richland High School under head coach Deborah Wardlaw, helping the Diamond Hornets to a 26-0 record in 2012-13 and a regional and state championship ... Averaged over 10 points with 2.2 rebounds, 2.9 assists, and 2.9 steals per game as a junior, helping the team to the state playoffs where she scored 16 points in the

	CAREER HIGHS
POINTS:	6 vs. Sacramento St., 11/10/17
FGM:	2(3x) last at Miami, 12/10/17
FGA:	6(2x) last vs. Alabama St., 11/07/18
FTM:	4 vs. Sacramento St., 11/10/17
FTA:	4 vs. Sacramento St., 11/10/17
3FGM:	1 vs. Alabama St., 11/07/18
3FGA:	2(2x) last vs. Alabama St., 11/07/18
O-REBOUNDS:	2 vs. Alabama St., 11/07/18
D-REBOUNDS:	2(3x) last vs. Alabama St., 11/07/18
TOTAL REBOUNDS:	4 vs. Alabama St., 11/07/18
ASSISTS:	3 vs. Sacramento St., 11/10/17
Вьоскя:	1 vs. Sacramento St., 11/10/17
STEALS:	3 vs. Alabama St., 11/07/18
MINUTES:	16 vs. Sacramento St., 11/10/17

SEASON HIGHS
POINTS: -
FGM:
<u>FGA: -</u>
FTM: -
FTA:
<u>3FGM: -</u>
<u>3FGA: -</u>
O-REBOUNDS: -
D-REBOUNDS: -
TOTAL REBOUNDS: -
ASSISTS: -
BLOCKS: -
Steals: -
MINUTES: -

	CAREER STATS															
Year	GP-GS	MIN	FG-FGA	PCT	3FG-FGA	PCT	FT-FTA	PCT	OFF-DEF	TOT-AVG	PF-FO	Α	то	BLK	ST	PTS-AVG
2017-18	15-0	109-7.3	10-26	.385	0-4	.000	4-4	1.000	1-6	7-0.5	13-0	4	15	1	3	24-1.6
2018-19	13-0	54-4.2	4-19	.211	1-2	.500	1-2	.500	5-5	10-0.8	8-0	5	7	0	5	10-0.8
2019-20	0-0	0-0	0-0	.000	0-0	.000	0-0	.000	0-0	0-0	0-0	0	0	0	0	0-0
TOTAL	28-0	163-5.8	14-45	.311	1-6	.167	5-6	.833	6-11	17-0.6	21-0	9	22	1	8	34-1.2

team's first-round win ... Had 11.5 points, 2.2 rebounds, 3.7 assists and 2.1 steals per game as a sophomore, earning South Carolina Basketball Coaches Association All-State and All-Region honors ... Strong shooter that hit 41 percent from the field as a sophomore and 45 percent from the field as a junior ... Also played for Lower Richland's varsity team as a freshman and eighth grader, averaging 6.4 points, 2.5 steals and 2.3 assists per game as a freshman and 4.3 points, 1.6 steals and 1.6 assists per game as an eighth grader ... Named a 2017 McDonald's All-America nominee ... Was a four-star prospect according to ProspectsNation.com and three-star guard by ESPN.com ... Tabbed as the 87th best prospect overall and 22nd best guard in the class by ProspectsNation.com and the 23rd best guard by ESPN.com ... Played on the AAU circuit for Arne Morris and the Carolina Flames ... Participated in 2016 USA Basketball Women's U17 World Championship Team Trials ... Also played tennis and ran track in high school ... Very active outside of sports as a member of the student council, Fellowship of Christian Athletes, National Honor Society, National Technical Honor Society and Future Business Leaders of America ... Was tabbed a high school scholar and Urban League academic honoree ... Won her high school poetry contest in honor of Black History Month.

# **PERSONAL**

Place of Birth: Hopkins, S.C. ... Parent(s): Kendrick Roach, Sr. and Yolande Roach ... Siblings: One brother, Kendrick Roach, Jr. ... Major: Kinesiology and Health Promotion ... Shooting Hand: Right ... Father, Kendrick, ran track at Clemson and brother, Kendrick, Jr., played football at Charleston Southern.

#### **EXTRA STATS ...** 19-20 Career 19-20 Career Scored 10+ Points 2+ Steals Scored 15+ Points Led UK in Scoring Scored 20+ Points Led UK in Rebounds Made 3+ 3FG Led UK in Assists 1 Double-figure Rebs Led UK in Steals 1 Double-doubles Led UK in Blocks 3+ Assists

# **GAME-BY-GAME STATS**

GAMI	33	BY		Α	ME		5		A		5
(Freshman - 2017	-18)										
Opponent	Min	FG-A	3PT-A	FT-A	O-D-T	PF	Α	то	BS	ST	PTS
Sacramento St.	16	1-5	0-0	4-4	1-1-2	0	3	2	1	1	6
Gardner-Webb	9	2-2	0-0	0-0	0-2-2	1	0	2	0	0	- 4
at Montana	4	0-0	0-0	0-0	0-0-0	1	0	0	0	0	(
at Washington St.	DNP										
Morehead St.	14	1-3	0-0	0-0	0-0-0	2	0	1	0	0	- 2
Marshall	6	0-0	0-0	0-0	0-1-1	0	1	0	0	0	(
at Baylor	DNP										
Tennessee Tech	14	1-6	0-2	0-0	0-2-2	3	0	1	0	1	- 2
Evansville	11	2-3	0-0	0-0	0-0-0	2	0	0	0	1	4
at FGCU	DNP										
at Miami (Fla.)	15	2-4	0-1	0-0	0-0-0	0	0	4	0	0	4
Louisville	DNP										
California	8	0-1	0-0	0-0	0-0-0	1	0	0	0	0	(
at MTSU	1	0-0	0-0	0-0	0-0-0	1	0	0	0	0	(
Tennessee	DNP										
at TAMU	DNP										
Georgia	DNP										
at Florida	DNP										
at Vanderbilt	4	1-1	0-0	0-0	0-0-0	0	0	2	0	0	- 2
South Carolina	DNP										
Alabama	2	0-0	0-0	0-0	0-0-0	0	0	0	0	0	(
at Arkansas	DNP										
Auburn	2	0-0	0-0	0-0	0-0-0	1	0	1	0	0	(
LSU	DNP										
at Missouri	DNP										
at Mississippi St.	DNP										
Arkansas	2	0-0	0-0	0-0	0-0-0	1	0	0	0	0	(
at South Carolina	DNP										
at Ole Miss	DNP										
Mississippi St.	1	0-0	0-0	0-0	0-0-0	0	0	1	0	0	(
vs. Alabama	DNP										
vs. Miss. State	DNP										
(Sophomore - 201											
Opponent	Min		3PT-A		0-D-T		Α_	TO	BS		PTS
Alabama State	6	1-6	1-2	1-2	2-2-4	1	1	1	0	3	- 4
Southern	5	1-1	0-0	0-0	0-1-1	0	0	0	0	0	
Virginia	DNP	0.4	0.0	0.0	0.1.1	-	_	_	_	4	
Hight Point	7	0-1	0-0	0-0	0-1-1	3	1	0	0	1	(
vs. USF	2	0-0	0-0	0-0	0-0-0	0	0	0	0	0	(
vs. UCLA	DNP						_		_	_	_
vs. UNC	DNP					_	_	_	_	_	_
Morehead St.	8	0-3	0-0	0-0	1-0-1	1	0	3	0	0	(

(Sophoniore - 20											
Opponent	Min	FG-A	3PT-A	FT-A	O-D-T	PF	Α	TO	BS		PTS
Alabama State	6	1-6	1-2	1-2	2-2-4	1	1	1	0	3	4
Southern	5	1-1	0-0	0-0	0-1-1	0	0	0	0	0	2
Virginia	DNP										
Hight Point	7	0-1	0-0	0-0	0-1-1	3	1	0	0	1	0
vs. USF	2	0-0	0-0	0-0	0-0-0	0	0	0	0	0	0
vs. UCLA	DNP										
vs. UNC	DNP										
Morehead St.	8	0-3	0-0	0-0	1-0-1	1	0	3	0	0	0
Rhode Island	3	0-1	0-0	0-0	1-0-1	0	0	0	0	0	0
at Louisville	DNP										
MTSU	1	0-0	0-0	0-0	0-0-0	1	0	0	0	0	0
W. Carolina	7	1-3	0-0	0-0	0-1-1	1	1	1	0	0	2
Murray St.	4	0-1	0-0	0-0	0-0-0	0	0	1	0	1	0
Sacred Heart	2	0-0	0-0	0-0	0-0-0	0	0	0	0	0	0
Vanderbilt	2	0-1	0-0	0-0	1-0-1	0	0	1	0	0	0
at Miss. St.	DNP										
at Tennessee	DNP										
Ole Miss	5	0-1	0-0	0-0	0-0-0	0	2	0	0	0	0
at LSU	2	1-1	0-0	0-0	0-0-0	1	0	0	0	0	2
Missouri	DNP										
at Texas A&M	DNP										
S. Carolina	DNP										
Florida	DNP										
at Auburn	DNP										
at Alabama	DNP										
Arkansas	DNP										
at S. Carolina	DNP										
LSU	DNP										
Texas A&M	DNP										
at Georgia	DNP										
vs. Missouri	DNP										
vs. Princeton	DNP										

at NC State
(Junior - 2019-20)

Opponent	Min	FG-A	3PT-A	FT-A	O-D-T	PF	Α	TO	BS	ST	PTS
Mount St. Mary's	DNP										
at MTSU	DNP										
Stetson	DNP										
at Virginia	DNP										
Morehead St.	DNP										
Grambling St.	DNP										
Austin Peay	DNP										
Charlotte	DNP										
Samford	DNP										
Winthrop	DNP										
Louisville	DNP										
at Cal											
at S. Carolina											
Tennessee											
at Alabama											
at Florida											
Texas A&M											
at LSU											
Auburn											
at Missouri											
Florida											
Alabama											
at Arkansas											
Miss. State											
at Ole Miss											
S. Carolina											
Georgia											
at Vandy											
											_





@jkr\_



@jaida\_roper



# **JAIDA ROPER**

#32 • GUARD • SR • 5-6

**MEMPHIS, TENN./HOUSTON HS** 

#### **GENERAL**

Very athletic and fast guard who contributed right away in her first year on campus ... Loves to push the tempo and play in transition ... Always looking for the open teammate, but can score as well ... Incredible interior passer ... One of the more vocal players on the team that is a big/fun personality in the locker room.

SEC Academic Honor Roll (2017, 2018, 2019)

## 2019-20 (SENIOR)

In season opener against Mount St. Mary's, scored 13 points going 3-of-3 from the field, 1-of-1 from the 3 and 6-of-8 from the line... Recorded a career-high eight assists against Stetson, including tying a career-high four steals... Scored 10 points against Grambling State, adding seven assists and three steals... Posted 10 points against Austin Peay, dishing out four assists... Scored 10 points against Austin Peay, adding four steals... Led the team with seven assists against Samford... Led UK in points for the first time in her career against Winthrop, doubling her career high to score 30 points on 12-of-13 FG, including 3-of-4 3FG, which is the third-best FG percentage by a player in a single game in program history, added four assists and two steals.

## 2018-19 (JUNIOR)

Played in all 33 of the team's games with two starts averaging 20.8 minutes per game ... Averaged 6.8 points per game finishing second on the team with 77 assists ... Also added 27 steals and 1.9 rebounds per game ... Hit 39.7 percent from the field, 34.6 percent from long range and 83.1 percent from the free-throw line ... Scored 10 or more points in eight games with one 15+ point performance ... Had three or more assists in 11 games and two or steals in six games ... Led UK in assists nine times during the year ... Hit at least one three in 20 of her 33 games played and had at least one assist in 29 games ... Led Kentucky in assists with six in season opener vs. Alabama State, scoring eight points with four steals in 22 minutes ... Played 24 minutes vs. USF in first game of Paradise Jam, scoring 13 points on 5-of-9 shooting with two 3s ... In second game of Paradise Jam vs. UCLA she went 3-of-4 from long range for nine points ... Shined vs. Murray State scoring a career-high 15 points on 5-of-8 shooting and led UK with six assists ...

	CAREER HIGHS
POINTS:	30 vs. Winthrop, 12/11/19
FGM:	12 vs. Winthrop, 12/11/19
FGA:	13 vs. Winthrop, 12/11/19
FTM:	10 vs. MSU, 11/28/18
FTA:	10 vs. MSU, 11/28/18
3FGM:	3(3x) LAST VS. WINTHROP, 12/11/19
3FGA:	5(2x) last vs. Grambling State, 11/26/19
O-REBOUNDS:	3(2x) LAST VS. SOUTH CAROLINA, 01/31/19
D-REBOUNDS:	6 vs. Samford, 12/08/19
TOTAL REBOUNDS:	6(2x) last vs. Samford, 12/08/19
ASSISTS:	8 vs. Stetson, 11/13/19
BLOCKS:	2 vs. Marshall, 11/26/17
STEALS:	4(3x) last vs. Stetson, 11/13/19
MINUTES:	33 AT LSU, 01/17/19

	SEASON HIGHS
POINTS:	30 vs. Winthrop, 12/11/19
FGM:	12 vs. Winthrop, 12/11/19
FGA:	13 vs. Winthrop, 12/11/19
FTM:	6 vs. Mount St. Mary's, 11/05/19
FTA:	8 vs. Mount St. Mary's, 11/05/19
3FGM:	3 vs. Winthrop, 12/11/19
3FGA:	5 vs. Grambling State, 11/26/19
O-REBOUNDS:	2(2x) LAST VS. WINTHROP, 12/11/19
D-REBOUNDS:	6 vs. Samford, 12/08/19
TOTAL REBOUNDS:	6 vs. Samford, 12/08/19
ASSISTS:	8 vs. Stetson, 11/13/19
Вьоскя:	<u>-</u>
STEALS:	4 vs. Stetson, 11/13/19
MINUTES:	31 at Virginia, 11/16/19

	CAREER STATS															
Year	GP-GS	MIN	FG-FGA	PCT	3FG-FGA	PCT	FT-FTA	PCT	OFF-DEF	TOT-AVG	PF-FO	Α	то	BLK	ST	PTS-AVG
2016-17	32-2	385-12.0	28-88	.318	10-32	.313	17-21	.810	11-18	29-0.9	35-0	39	29	1	12	83-2.6
2017-18	30-2	538-17.9	49-135	.363	15-41	.366	33-50	.660	10-45	55-1.8	49-1	57	46	7	16	146-4.9
2018-19	33-2	685-20.8	69-174	.397	27-78	.346	59-71	.831	20-42	62-1.9	58-1	77	42	1	27	224-6.8
2019-20	11-0	286-26.0	34-74	.459	10-29	.345	18-29	.621	5-23	28-2.5	15-0	46	21	0	13	96-8.7
TOTAL	106-6	1894-17.9	180-471	.382	62-180	.344	127-171	.743	46-128	174-1.6	157-2	219	138	9	68	549-5.2

Played an instrumental role in win at Tennessee, scoring 10 points, including a 3 in the final minute to stretch Kentucky's lead by five ... Scored eight of Kentucky's last nine points in the game and led Wildcats with three assists ... Made her second start of the season at LSU, adding a valuable statline with 10 points, three assists, two steals and a rebound ... Huge minutes vs. Princeton in the NCAA Tournament playing 30 minutes with seven points, one 3, three rebounds, five assists and two steals.

## 2017-18 (SOPHOMORE)

Played in 30 games with two starts ... Averaged 17.9 minutes per game ... Posted 4.9 points per game and finished second on the team with 57 assists during the year ... Hit 36.6 percent from long range ... Scored 10 or more points in six games ... Led Kentucky in rebounding once with a career-high six rebounds at Florida ... Paced the Wildcats in assists seven times and in steals four times ... Set career highs during the season in points scored, field-goals made, free-throws made, 3-pointers made, offensive rebounds, defensive rebounds, total rebounds, assists, blocks, steals and minutes ... Started the season by setting back-to-back-to-back career-high scoring performances with nine points against Sacramento State and 10 points vs. Gardner-Webb before 14 at Montana ... Added five rebounds and three assists against Montana ... Dished out five assists against Marshall with five rebounds ... Had back-to-back games with six assists against Tennessee Tech and Evansville adding 10 points against the Aces with twp rebounds ... Had two or more assists in 18 games ... Played a career-high 32 minutes vs. Georgia with eight points.

#### 2016-17 (FRESHMAN)

Played in 32 of the team's 33 games with two starts ... Averaged 12.0 minutes per game, 2.6 points per game and 1.2 assists per game with 12 steals ... First career start came against Radford when she played a season-best 25 minutes, scoring two points with four assists ... Also started against Washington State ... Showed her ability as an interior passer with three or more assists in five games, while leading Kentucky in assists three times ... Career-high eight points against Georgia, going 2-for-3 from long range with one assist ... Followed that performance with six points against Arkansas, hitting two 3s ... Scored seven points four times, including seven points and five assists against Ole Miss and seven points and four assists against Georgia ... Had a season-best six assists against New Hampshire.

## **HIGH SCHOOL**

A four-star prospect according ProspectsNation.com and three-star guard according to ESPN. com ... Earned high praise for her performance in the 2015 EBA Super 64 Camp, as ProspectsNation.com listed her strengths as slasher, distributor and coachable ... Played in the Basketball Coach Association of Tennessee East-West All-Star game in 2016 ... Shined in her team's 15-AAA championship game last season, scoring 22 points to earn the tournament most valuable player award ... Scored over 1,500 career points for Houston High School under head coach Chad Becker ... Averaged 13.2 points per game, 5.2 assists per game, 4.1 rebounds per game and 2.8 steals per game her senior season ... The Commercial Appeal Best of Preps Class AAA honors fourth straight seasons ... Helped Houston High School to several championships ... As a sophomore, she led the team to the Division I Class AAA State Tournament, where she posted a team-high nine points in the team's loss to Blackman ... Was named the district most valuable player as a sophomore as Houston High finished with a 26-8 record and won a district and regional championship ... Was one of 17 Class AAA players to be named to the Tennessee Sports Writers Association All-State Team her sophomore year ... Averaged 17.8 points per game, 5.7 assists per game, 3.9 steals per game and 3.6 rebounds per game, shooting 40 percent from 3-point land as a sophomore .... Was named to the all-region tournament team her junior and sophomore seasons.

#### **PERSONAL**

Place of Birth: Chicago, Ill. ... Parent(s): John and Kina Roper ... Siblings: One brother (John) ... Major: Psychology ... Shooting Hand: Right

		EX.	TRA STATS		
	19-20	Career		19-20	Career
Scored 10+ Points	5	19	3+ Assists	8	28
Scored 15+ Points	1	2	2+ Steals	4	13
Scored 20+ Points	1	1	Led UK in Scoring	1	1
Scored 25+ Points	1	1	Led UK in Rebounds	1	2
Scored 30+ Points	1	1	Led UK in Assists	3	22
Made 3+ 3FG	1	3	Led UK in Steals	1	7
Double-figure Rebs	-	-	Led UK in Blocks	-	5
Double-doubles	-	-			

# **GAME-BY-GAME STATS**

(Freshman - 2016											
Opponent	Min	FG-A	3PT-A		O-D-T	PF	Α	TO	BS		PTS
Miami (Fla.)	4	0-0	0-0	0-0	0-0-0	0	1	1	0	0	0
Albany	14	0-2	0-0	0-0	0-0-0	1	1	1	0	1	0
New Hampshire	21	1-5	0-0	0-0	0-1-1	0	6	1	0	0	2
at Colorado	10	1-3	0-1	2-2	0-1-1	2	0	3	0	0	4
MSU	9	0-2	0-0	2-4	0-0-0	1	0	3	0	0	2
Samford	4	0-0	0-0	0-0	0-0-0	1	0	0	0	0	0
Oklahoma	2	0-0	0-0	0-0	0-0-0	0	0	0	0	0	0
at Louisville	DNP										
MTSU	18	2-3	0-0	3-4	1-2-3	1	3	1	0	0	7
Arizona St.	5	0-1	0-0	0-0	0-0-0	0	0	0	0	1	0
Radford	25	1-5	0-2	0-0	0-1-1	1	4	2	0	2	2
Washington St.	16	0-0	0-0	0-0	0-0-0	2	1	2	0	1	0
at Duke	6	1-2	0-1	0-0	0-0-0	1	0	0	0	1	2
at Tennessee	9	1-3	0-1	0-0	0-0-0	2	1	1	0	0	2
Mizzou	21	2-7	1-3	0-0	1-2-3	1	2	1	0	0	5
TAMU	11	1-3	0-1	0-0	1-0-1	0	0	2	0	1	2
at Alabama	16	1-6	0-2	0-0	1-1-2	2	1	0	0	0	2
Georgia	24	2-4	1-1	2-2	0-2-2	2	4	1	0	0	7
at LSU	16	2-5	1-2	0-0	3-0-3	0	1	3	0	0	5
at Auburn	9	0-2	0-2	0-0	0-1-1	1	1	3	0	0	0
Ole Miss	18	2-4	1-1	2-2	1-0-1	4	5	1	0	0	7
at Mizzou	16	2-4	1-2	2-2	2-1-3	2	0	0	0	1	7
USC	13	0-1	0-1	1-2	0-1-1	1	1	1	0	1	1
Vandy	10	0-4	0-2	0-0	0-0-0	0	0	0	1	2	0
at Georgia	14	3-5	2-3	0-0	0-1-1	0	1	0	0	0	8
at Arkansas	7	2-2	2-2	0-0	0-0-0	0	0	0	0	0	6
Florida	12	1-2	1-1	2-2	0-0-0	3	0	1	0	0	5
Miss. St.	17	2-6	0-1	0-0	1-2-3	2	1	1	0	0	4
at USC	9	1-4	0-1	1-1	0-0-0	1	1	0	0	0	3
vs. Alabama	6	0-1	0-0	0-0	0-0-0	1	0	0	0	0	0
vs. USC	15	0-1	0-1	0-0	0-1-1	1	2	0	0	1	0
Belmont	5	0-0	0-0	0-0	0-1-1	1	1	0	0	0	0
Ohio State	3	0-1	0-1	0-0	0-0-0	1	1	0	0	0	0
(Sophomore - 20:	17-18)										
Opponent	Min	FG-A	3PT-A	FT-A	O-D-T	PF	Α	TO	BS	ST	PTS
Sacramento St	21	3-6	1-2	2-2	2-0-2	2	3	1	1	0	9

(Sophomore - 201	7-18)										
Opponent	Min	FG-A	3PT-A		O-D-T	PF	Α	TO	BS		PTS
Sacramento St.	21	3-6	1-2	2-2	2-0-2	2	3	1	1	0	9
Gardner-Webb	25	5-5	0-0	0-0	0-1-1	3	2	0	0	0	10
at Montana	26	5-10	1-5	3-3	1-4-5	1	3	3	0	1	14
at Washington St.	21	1-6	0-1	2-3	2-1-3	1	2	2	1	0	4
Morehead St.	25	3-6	0-1	4-7	0-2-2	4	3	2	0	1	10
Marshall	22	0-5	0-1	1-2	0-5-5	0	5	1	2	0	1
at Baylor	24	4-7	3-4	1-4	0-0-0	0	1	1	0	1	12
Tennessee Tech	24	1-5	1-3	4-6	1-3-4	3	6	2	1	1	7
Evansville	23	4-8	0-1	2-5	1-1-2	3	6	1	1	1	10
at FGCU	29	5-8	1-1	0-0	1-3-4	3	2	5	0	2	11
at Miami (Fla.)	DNP										
Louisville	24	3-5	1-2	2-2	0-1-1	2	2	3	0	0	9
California	25	2-10	1-2	1-2	0-1-1	2	2	3	0	2	6
at Middle Tenn.	21	1-3	1-2	1-2	0-1-1	1	1	3	0	1	4
Tennessee	32	2-7	1-4	0-0	0-4-4	4	2	2	0	1	5
at TAMU	5	1-3	1-1	0-0	0-0-0	2	1	0	0	0	3
Georgia	32	2-6	0-1	4-4	0-4-4	5	0	2	0	1	8
at Florida	24	1-7	1-2	0-0	1-5-6	1	1	2	0	0	3
at Vanderbilt	18	0-4	0-0	3-4	0-2-2	0	2	1	0	1	3
South Carolina	12	1-1	0-0	0-0	0-0-0	1	3	1	0	0	2
Alabama	12	1-3	0-1	0-0	0-0-0	0	2	3	0	1	2
at Arkansas	14	1-2	0-0	3-4	0-2-2	2	2	1	0	1	5
Auburn	7	0-2	0-0	0-0	0-0-0	0	2	0	0	1	0
LSU	DNP										
at Missouri	8	0-2	0-1	0-0	0-0-0	0	0	0	0	0	0
at Mississippi St.	11	1-1	1-1	0-0	1-1-2	2	2	1	0	0	3
Arkansas	13	1-4	0-1	0-0	0-1-1	1	1	0	0	0	2
at South Carolina	6	0-0	0-0	0-0	0-2-2	1	1	3	0	0	0

vs. Miss. State

(Junior - 2018-19)											
Opponent	Min	FG-A			O-D-T	PF	Α	TO	BS		PTS
Alabama State	22	3-6	1-3	1-2	1-2-3	0	6	2	0	4	8
Southern	18	3-6	2-3	0-0	0-2-2	1	2	0	0	0	8
Virginia	19	4-7	1-2	2-2	0-0-0	1	3	1	0	0	11
Hight Point	23	1-6	1-2	0-0	0-1-1	1	2	2	`1	0	3
vs. USF	24	5-9	2-3	1-1	1-2-3	2	2	0	0	0	13
vs. UCLA	26	3-5	3-4	0-0	0-0-0	4	1	0	0	1	9
vs. UNC	17	1-4	1-2	3-4	0-1-1	4	0	1	0	1	6
Morehead St.	26	2-8	0-4	10-10	2-2-4	3	1	3	0	2	14
Rhode Island	20	0-5	0-0	4-5	3-0-3	1	3	0	0	0	4
at Louisville	11	2-3	1-2	0-1	0-2-2	3	0	1	0	0	5
MTSU	17	2-3	0-0	2-2	0-1-1	2	1	4	0	0	6
W. Carolina	23	5-8	2-4	0-0	1-2-3	1	7	1	0	1	12
Murray St.	23	5-8	1-4	4-5	0-2-2	1	6	0	0	1	15
Sacred Heart	25	5-8	2-4	0-0	1-2-3	2	5	3	0	1	12
Vanderbilt	24	2-6	1-4	3-4	0-2-2	2	5	2	0	1	8
at Miss. St.	22	2-5	1-4	0-0	0-0-0	3	1	4	0	0	5
at Tennessee	27	3-8	1-3	3-4	1-0-1	3	3	4	0	1	10
Ole Miss	25	1-3	0-2	5-7	0-1-1	4	4	3	0	1	7
at LSU	33	4-9	0-3	2-2	0-1-1	1	3	4	0	2	10
Missouri	18	1-5	1-3	0-0	2-0-2	1	0	0	0	0	3
at Texas A&M	19	1-5	0-1	0-0	2-3-5	3	1	1	0	2	2
S. Carolina	20	1-6	1-2	2-2	3-2-5	2	1	0	0	0	5
Florida	18	1-6	0-2	3-3	1-1-2	0	1	0	0	0	5
at Auburn	17	0-2	0-2	4-5	0-1-1	0	1	1	0	0	4
at Alabama	12	2-3	0-0	0-0	0-0-0	0	3	0	0	1	4
Arkansas	14	1-2	0-0	2-4	0-0-0	1	1	0	0	0	4
at S. Carolina	11	1-1	0-0	0-0	0-3-3	0	1	2	0	0	2
LSU	16	0-1	0-0	0-0	0-3-3	3	2	0	0	0	0
Texas A&M	16	2-6	1-4	0-0	1-1-2	0	0	0	0	1	5
at Georgia	26	2-6	2-3	2-2	0-1-1	1	3	2	0	4	8
vs. Missouri	16	1-4	0-1	2-2	0-1-1	5	2	1	0	1	4
vs. Princeton	30	2-5	1-3	2-2	0-3-3	1	5	0	0	2	7
at NC State	27	1-5	1-4	2-2	1-0-1	2	1	0	0	0	5

(Senior - 2019-20)											
Opponent	Min	FG-A	3PT-A	FT-A	O-D-T	PF	Α	TO	BS	ST	PTS
Mount St. Mary's	23	3-3	1-1	6-8	0-1-1	1	2	2	0	2	13
at MTSU	18	2-7	0-2	1-2	2-2-4	0	2	3	0	0	5
Stetson	26	0-7	0-3	0-0	0-4-4	0	8	5	0	4	0
at Virginia	31	2-10	0-3	0-1	0-3-3	3	1	2	0	0	4
Morehead St.	24	3-9	1-3	0-0	1-0-1	4	4	0	0	0	7
Grambling St.	27	4-8	2-5	0-0	0-2-2	1	7	1	0	3	10
Austin Peay	23	4-4	1-1	1-3	0-1-1	1	4	3	0	1	10
Charlotte	23	2-6	1-4	5-6	0-2-2	0	4	1	0	0	10
Samford	28	1-4	1-3	0-0	0-6-6	1	7	1	0	1	3
Winthrop	28	12-13	3-4	3-6	2-1-3	2	4	2	0	2	30
Louisville	28	1-3	0-0	2-3	0-1-1	2	3	1	0	0	4
at Cal											
at S. Carolina											
Tennessee											

Louisville	28	1-3	0-0	2-3	0-1-1	2	3	1	0	0	4
at Cal											
at S. Carolina											
Tennessee											
at Alabama											
at Florida											
Texas A&M											
at LSU											
Auburn											
at Missouri											
Florida											
Alabama											
at Arkansas											
Miss. State											
at Ole Miss											
S. Carolina											
Georgia											
at Vandy											







# TATYANA WYATT

# #14 • FORWARD • JR • 6-2

**COLUMBUS, GA./COLUMBUS HS** 

#### **GENERAL**

Explosive athlete that was a star volleyball player and won a volleyball and basketball state championship in high school ... Very versatile player that can play outside the post and is very physical when she plays in the post ... Won a state championship in basketball her senior year by hitting a 3 late in overtime coming out of the post position ... Chose Kentucky over Georgetown, Vanderbilt and North Carolina.

SEC Academic Honor Roll (2018, 2019)

#### 2019-20 (JUNIOR)

In season opener against Mount St. Mary's, scored 10 points and added five rebounds ... Has started both games and had five rebounds in each of the first two games... Scored nine points and 10 rebounds, adding a block, against Stetson... Recorded 10 points and led Kentucky with eight rebounds against Morehead State... Posted nine points with five rebounds against Austin Peay... Scored 10 points and six rebounds against Winthrop, and went 2-of-2 from long range... Scored 12 points with five rebounds against Louisville, went 2-of-3 from long range.

## 2018-19 (SOPHOMORE)

Played and started 32 of the Wildcats' 33 games averaging 20.2 minutes per game ... Posted 6.9 points per game with 3.8 rebounds per game ... Added 38 assists, 17 blocks and 16 steals ... Had 10 or more points in eight games and 15 or more points in two games ... Led UK in scoring once during the year, scoring 17 points at Georgia, while she led UK in rebounding three times and in blocks eight times ... Had five or more rebounds in 13 games including accomplishing the feat in four of her last six games ... Hit nine 3s during the year and shot 40.6 percent from the field overall ... Shined vs. WCU, playing 20 minutes with 16 points on 8-of-10 from the field and six rebounds ... Added to Kentucky's rebounding success vs. Sacred Heart, charting seven boards, while also posting five points and two blocks ... Contributed nine points and a 3 on her only attempt at LSU adding three rebounds and a block ... Scored in double figures vs. LSU with 12 points adding five defensive rebounds and two blocks ... Followed with 10 points vs. Texas A&M marking back-to-back double-figure games for the first time this season ... Led UK in scoring at

	CAREER HIGHS
POINTS:	20 vs. Evansville, 12/05/17
FGM:	8(2x) last vs. WCU, 12/18/18
FGA:	15 vs. Missouri, 03/08/19
FTM:	5(2x) LAST at Georgia, 03/03/19
FTA:	8 vs. MTSU, 12/15/18
3FGM:	3 vs. Arkansas, 02/15/18
3FGA:	4 AT MIAMI, 12/10/17
O-REBOUNDS:	8 vs. Evansville, 12/05/17
D-REBOUNDS:	6(2x) LAST VS. MOREHEAD, 11/21/19
TOTAL REBOUNDS:	10(2x) last vs. Stetson, 11/13/19
ASSISTS:	2(2x) last at Louisville, 12/10/18
BLOCKS:	3 vs. Tennessee Tech, 12/03/17
STEALS:	2(3x) last vs. Rhode Island, 12/06/18
MINUTES:	33(2x) vs. Missouri, 03/08/19

	SEASON HIGHS
POINTS:	12 vs. Louisville, 12/15/19
FGM:	5(2x) LAST VS. LOUISVILLE, 12/15/19
FGA:	13 vs. Stetson, 11/13/19
FTM:	3(2x) last vs. Grambling State, 11/26/19
FTA:	3(4x) last vs. Grambling State, 11/26/19
3FGM:	(2x) LAST VS. LOUISVILLE, 12/15/19
3FGA:	3 vs. Louisville, 12/15/19
O-REBOUNDS:	6 vs. Stetson, 11/13/19
D-REBOUNDS:	6 vs. Morehead, 11/21/19
TOTAL REBOUNDS:	10 vs. Stetson, 11/13/19
ASSISTS:	1(3x) last vs. Winthrop, 12/11/19
Вьоскя:	1(4x) last vs. Samford, 12/08/19
STEALS:	1(2x) last vs. Winthrop, 12/11/19
MINUTES:	28 vs. Louisville, 12/15/19

							CARE	ER S	STATS							
Year	GP-GS	MIN	FG-FGA	PCT	3FG-FGA	PCT	FT-FTA	PCT	OFF-DEF	TOT-AVG	PF-FO	Α	то	BLK	ST	PTS-AVG
2017-18	24-4	404-16.8	57-135	.422	15-46	.326	30-43	.698	35-48	83-3.5	49-1	7	21	8	8	159-6.6
2018-19	32-32	645-20.2	82-202	.406	9-32	.281	48-72	.667	49-73	122-3.8	99-4	5	38	17	16	221-6.9
2019-20	10-10	189-18.9	32-73	.438	6-10	.600	9-14	.643	24-31	55-5.5	18-0	3	15	4	2	79-7.9
TOTAL	66-46	1238-18.8	171-410	.417	30-88	.341	87-129	.674	108-152	260-3.9	166-5	15	74	29	26	459-7.0

Georgia with 17 points, the only Wildcat in doubles figures ... Had UK's only block in the game and grabbed four rebounds ... Had 12 points going 4-of-4 from the field against Princeton in the NCAA Tournament with five boards.

## **2017-18 (FRESHMAN)**

Missed eight games due to injury during the season but played in 24 games with four starts throughout the season ... Averaged 6.6 points and 3.5 rebounds per game ... Shot 42.2 percent from the field and 32.6 percent from long range hitting 15 3-pointers ... Scored 10 or more points seven times leading Kentucky in scoring once ... Led UK in rebounding four times, in steals once and in blocks twice ... Had five or more rebounds seven times .... Started the year with 13 points on 5-of-6 shooting against Sacrament State ... Had 12 points against Tennessee Tech with three blocks and two assists ... Recorded her first career double-double against Evansville with 20 points and 10 rebounds, which was the first 20-10 game of the year for UK ... Had 11 points in her first career start at FGCU ... Made her third career start at Florida, adding six points and a career-high six defensive rebounds ... Came off the bench to score 11 points and hit a season-best three 3s against Arkansas with all three 3s coming in the second half after the Razor-backs had tied the game ... Hit a 3 in 11 games and scored at least one point in every game she played but one.

#### **HIGH SCHOOL**

A four-year starter for the Columbus High School, leading the Blue Devils to four straight 20-win seasons ... Scored 27 points and hit a buzzer-beating 3 to lift Columbus to the Class AAAA State Championship as a senior ... Averaged 22.2 points per game, 6.7 rebounds per game, 1.0 assists per game, 2.0 steals per game and 1.6 blocks per game as a senior to earn Region 1-4A Player of the Year and all-state by the Atlanta Journal-Constitution ... Earned the Sue Walton Outstanding Athlete of the Year Award at the 2017 Sportsvisions Female Athletes of the Year banquet ... Helped Columbus High School make the state quarterfinals last season, averaging over 20 points per game with 8.9 rebounds, 1.7 steals and 1.3 blocks per game, hitting an impressive 49% from the field ... Hit 48% from the field as a sophomore, averaging 18.8 points, 6.3 rebounds, 1.8 steals and 2.3 blocks ... Was a key player on Columbus High School's state runner-up team as a freshman, averaging 11.2 points, 4.5 rebounds and 1.0 blocks per game ... Was named Georgia Sportswriters Association Class AAAA Second-Team All-State as a junior ... All-around athlete that was a star volleyball player at Columbus High School, where she had over 1,000 career kills leading the team to a state championship title her junior year, state runner-up title her sophomore season and a state semifinal appearance her senior season ... Named a 2017 McDonald's All-America nominee ... A skilled post player that is ranked as the 63rd overall player in this class and 12th best forward by ProspectsNation.com ... A three-star prospect by ESPN.com ... Played AAU for FBC under head coach Alfred Motton ... Stellar volleyball career letting all four years as an outside hitter helping her team win multiple state championships ... Was a member of the National Honor Society and Spanish Honor Society ... Was named to her high school's honor roll.

#### **PERSONAL**

Place of Birth: Columbus, Ga. ... Parent(s): Tim and Nancy Wyatt ... Siblings: Two brothers, Quintavius Wyatt and Tim Wyatt, Jr., and one sister, Cierra Stokes ... Brother, Quintavius played basketball at Concordia College ... Major: Psychology ... Shooting Hand: Right

#### EXTRA STATS ... 19-20 Career 19-20 Career Scored 10+ Points 2 19 2+ Steals 5 Scored 15+ Points 3 Led UK in Scoring 2 Scored 20+ Points Led UK in Rebounds 4 11 Made 3+ 3FG 1 Led UK in Assists 2 Led UK in Steals Double-figure Rebs 1 1 Double-doubles Led UK in Blocks 1 10 3+ Assists

# **GAME-BY-GAME STATS**

Opponent	Min	FG-A	3PT-A	FT-A	O-D-T	PF	Α	TO	BS	ST	PTS
Sacramento St.	15	5-6	1-2	2-3	0-2-2	2	0	1	0	1	13
Gardner-Webb	DNP										
at Montana	DNP										
at Washington St.	DNP										
Morehead St.	DNP										
Marshall	DNP										
at Baylor	13	1-7	1-3	0-2	3-1-4	4	0	2	0	0	3
Tennessee Tech	16	6-9	0-1	0-1	2-1-3	3	2	2	3	0	12
Evansville	19	8-11	1-2	3-4	8-2-10	0	0	2	1	1	20
at FGCU	20*	5-12	0-2	1-1	5-3-8	4	1	4	1	1	11
at Miami (Fla.)	20*	2-8	2-4	0-0	1-1-2	2	0	1	0	0	6
Louisville	19	3-6	1-2	3-4	0-2-2	2	0	0	0	0	10
California	23	3-7	2-3	2-2	4-2-6	4	1	1	0	1	10
at Middle Tenn.	22	2-4	1-3	4-4	0-2-2	3	1	2	1	0	9
Tennessee	18	2-5	0-1	0-0	1-5-6	0	0	0	0	1	4
at TAMU	12	2-2	0-0	2-2	0-1-1	1	0	0	0	0	6
Georgia	10	0-4	0-0	2-4	0-1-1	1	0	1	1	0	2
at Florida	33*	3-11	0-2	0-0	0-6-6	2	0	2	0	0	6
at Vanderbilt	18*	1-8	0-1	0-0	0-4-4	5	0	1	0	1	2
South Carolina	DNP										
Alabama	DNP										
at Arkansas	DNP										
Auburn	1	0-0	0-0	0-0	0-1-1	0	0	0	0	0	0
LSU	8	1-1	0-0	0-0	1-2-3	2	1	0	0	0	2
at Missouri	18	1-3	1-3	3-3	1-0-1	4	0	0	0	1	6
at Mississippi St.	16	1-5	0-2	1-2	4-3-7	3	0	0	0	0	3
Arkansas	17	3-5	3-5	2-2	0-2-2	0	1	1	0	0	11
at South Carolina	21	2-7	0-5	4-5	3-2-5	1	0	1	0	0	8
at Ole Miss	21	3-5	1-1	1-4	1-0-1	3	0	0	0	1	8
Mississippi St.	9	1-3	0-1	0-0	1-2-3	0	0	0	0	0	2
vs. Alabama	16	1-5	0-2	0-0	0-1-1	1	0	0	1	0	2
vs. Miss. State	19	1-1	1-1	0-0	0-2-2	2	0	0	0	0	3

Opponent	Min	FG-A	3PT-A	FT-A	O-D-T	PF	Α	TO	BS	ST	PTS
Alabama State	17	1-7	0-1	2-2	4-2-6	2	0	2	0	0	4
Southern	23	2-6	0-0	4-6	4-1-5	2	0	1	0	2	8
Virginia	22	2-11	1-3	0-0	3-1-4	2	0	0	1	2	5
Hight Point	DNP										
vs. USF	19	2-9	0-2	0-0	1-4-5	3	0	1	0	1	4
vs. UCLA	1	0-0	0-0	0-0	0-0-0	0	0	0	0	0	0
vs. UNC	22	3-5	0-0	1-4	0-2-2	3	0	0	0	1	7
Morehead St.	13	0-2	0-0	0-2	1-2-3	3	0	0	0	0	0
Rhode Island	26	1-5	0-0	2-3	1-3-4	4	0	2	0	2	4
at Louisville	24	2-3	1-2	2-2	1-0-1	5	2	3	0	0	7
MTSU	23	2-5	1-2	3-8	2-3-5	2	0	0	0	0	8
W. Carolina	20	8-10	0-0	0-0	1-5-6	3	1	1	1	0	16
Murray St.	17	2-5	0-0	1-2	3-1-4	2	0	2	0	1	5
Sacred Heart	19	1-7	0-2	3-4	2-5-7	3	0	1	2	0	5
Vanderbilt	15	2-2	0-0	0-0	1-2-3	4	1	1	0	0	4
at Miss. St.	21	3-5	1-1	2-2	0-1-1	5	0	1	1	1	9
at Tennessee	19	1-2	0-1	0-0	0-2-2	4	0	1	1	0	2
Ole Miss	17	1-5	0-0	1-4	3-2-5	4	0	3	0	0	3
at LSU	15	4-5	1-1	0-1	2-1-3	5	0	1	1	0	9
Missouri	20	3-7	1-2	4-6	3-3-6	2	0	0	1	0	11
at Texas A&M	23	1-4	0-1	2-2	2-4-6	3	0	4	0	0	4
S. Carolina	19	3-6	1-3	1-1	1-3-4	3	1	1	0	0	8
Florida	11	1-2	0-0	0-0	0-2-2	2	0	3	0	0	2
at Auburn	23	4-5	0-0	1-2	1-2-3	5	0	0	0	1	9
at Alabama	30	4-9	0-1	2-2	0-2-2	2	0	2	0	2	10
Arkansas	16	2-7	0-2	0-0	0-1-1	3	0	2	1	0	4
at S. Carolina	12	2-9	0-1	0-0	1-3-4	4	0	0	1	0	4
LSU	28	3-12	1-3	5-6	0-5-5	3	0	1	2	0	12
Texas A&M	23	5-9	0-1	0-0	1-4-5	4	0	1	3	1	10
at Georgia	24	6-10	0-0	5-6	1-3-4	3	0	1	1	0	17
vs. Missouri	33	4-15	0-1	3-3	3-1-4	2	0	1	0	0	11
vs. Princeton	25	4-4	0-0	4-4	3-2-5	3	0	2	0	0	12
at NC State	25	3-9	1-2	0-0	4-1-5	4	0	0	1	2	7

(Junior - 2019-20)											
Opponent	Min		3PT-A		O-D-T		A		BS		
Mount St. Mary's	16	4-8	0-1	2-3	3-2-5	3	0	2	1	0	1
at MTSU	16	3-9	0-0	1-2	4-1-5	3	0	2	0	0	
Stetson	17	3-13	0-1	3-3	6-4-10	1	0	1	1	1	
at Virginia	18	2-6	1-2	0-0	0-4-4	3	0	3	0	0	
Morehead St.	19	5-7	0-0	0-3	2-6-8	1	0	0	1	0	1
Grambling St.	19	2-4	0-0	3-3	2-3-5	0	1	4	0	0	
Austin Peay	DNP										
Charlotte	20	4-8	1-1	0-0	3-2-5	2	0	1	0	0	
Samford	12	0-2	0-0	0-0	0-2-2	4	1	1	1	0	
Winthrop	18	4-8	2-2	0-0	1-5-6	1	1	1	0	1	1
Louisville	28	5-8	2-3	0-0	3-2-5	0	0	0	0	0	1
at Cal											
at S. Carolina											
Tennessee											
at Alabama											
at Florida											
Texas A&M											
at LSU											
Auburn											
at Missouri											
Florida											
Alabama											
at Arkansas											
Miss. State											
at Ole Miss											
S. Carolina											
Georgia											
at Vandv											



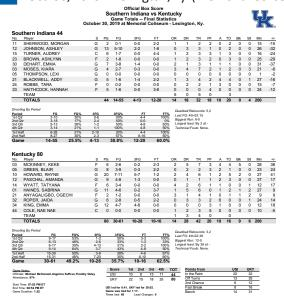
# 2019-20 GAME REVIEWS

# EXH

2

# KENTUCKY 80, SOUTHERN INDIANA 44 - FINAL

Oct. 30, 2019 • Lexington, Ky. (Memorial Coliseum)



KENTUCKY 67, MOUNT ST. MARY'S 44 - FINAL

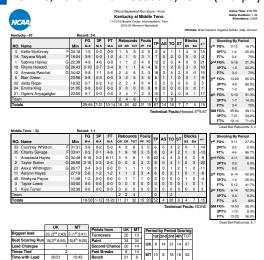
Nov. 5, 2019 • Lexington, Ky. (Memorial Coliseum)

							MIL.	St. Ma Memor	d Colis	st Ke									Game Du Attend	fance: 3
W	дд					11.		2019-20	Vomen			ori, Ky								
														Off	idals	: Jess	e Dicke	rson, Amy Bonn	ner, Meado	w Overs
At. St	t. Mary's - 44		В	ecord: 0	4															
				FG	3P	FT		bound	s F	ouls	ΤP	AS	то	ST	Blo	icks	+/-	Shooti	ing By P	eriod
NO.	Name		Min	M-A	M-A	M-A	OR	DR T	T P	FD		МЭ	10	31	88	BA	***	1st FG%	4-12	33.3
34	Rebecca Lee		21:39		0-0	1-2	0	5			1	1	4	0	3	1	-14	3PT%	2-5	40.0
3	Kendal Brese		3 23:10		1-3	0-0	2	3		4	3	3	4	2	0	3	-5	FT%	2.2	100
	Jatarrikah Set		32:1		2-3	2-2	1	5 (			10	5	4	1	0	2	-17	2nd FG%	3-13	23.1
	Kayla Agentov		3 26:24		2-3	0-0	3	3 1			6	0	2	0	1	0	-15	3PT%	3-10	30.0
	Michaela Harr		33:53		2-9	0-0	0	1 '			6	1	5	0	0	0	-18	FT%	0.0	
	Bridget Birkhe		13:33		0-2	1-1	0	1 1	3		3	1	2	0	0	0	-6	3rd FG%	4-14	28.6
	Taylor Addisor	n	11:39		0-0	0-0	0	2 :		0	2	1	1	1	0	0	-11	3PT%	2-4	50.0
	Aryna Taylor		18:45		2-4	0-0	0	2 :			8	0	2	0	0	0	-19	FT%	1-1	100
23	Maqui Carrillo		09:5		0-0	0-0	1	2 :			2	1	2	0	0	0	-14	4th FG%	4-15	26.7
12	Annaliese Wat		04:09		0-2	0-0	0	0 1			0	0	1	0	0	0	0	3PT%	3-8	37.5
22	Delaney Conn	nors	04:0		1-1	0-0	1	2 :			3	0	0	1	0	0	2	FT%	1-2	50
1	Mikayla Watki	inson	00:42	0-0	0-0	0-0	0	0 1		0	0	0	0	0	0	0	2	GM FG%	15-54	27.8
Tear	n						2	0 :			0		1					3PT%	10-27	37.0
Tota	ıls			15-54	10-27	4.5	10	26 3				13								
	ocky - 67			FG	0 3P	FT	R	ebour		ouls		T			ВІ	ocks	-23 ONE	Shooti	4-5 Ball Rebi	ounds:
	icky - 67 Name		Min			FT M-A	R	ebour	ds I		то		echr	ical	Fou	ocks		Dead	Ball Reb	ounds:
NO.	Name KeKe McKinn		Min F 27:46	FG M-A 3-6	3P M-A 0-1	M-A 0-0	R or	ebour 1 DR 1	ds I	ouls F FC	TP 6	AS 1	TO 1	ST 0	BI BS	ocks BA	+/- 21	Shooti 1 <sup>st</sup> FG% 3PT%	Ing By Po	arlod 35.0 33.3
NO.	Name KeKe McKinn Tatyana Wyat	tt	Min F 27:46 F 16:33	FG M-A 3-6 4-8	3P M-A 0-1 0-1	M-A 0-0 2-3	R oi 4	ebour 1 DR 1	ds I or i	Fouls	TP 6 10	AS 1 0	TO 1 2	ST 0 0	Bi ss	ocks BA 0	4/- 21 21	Shooti	Ing By Po	arlod 35.0 33.3
NO. 3 14 1	Name KeKe McKinn Tatyana Wyat Sabrina Haine	it is	Min F 27:46 F 16:33	FG M-A 3-6 4-8 2-7	3P M-A 0-1 0-1 1-2	M-A 0-0 2-3 2-2	R 01 4 3 2	ebour 3 2 6	ds I or i	Fouls	6 10 7	AS 1 0 3	TO 1 2 2	ST 0 0 3	Bi ss	ocks BA 0 0	+/- 21 21 14	Shooti 1 <sup>st</sup> FG% 3PT%	Ing By Po	35.0 33.3
NO. 3 14 1	Name KeKe McKinn Tatyana Wyat Sabrina Haine Rhyne Howan	it es	Min F 27:46 F 16:33 3 26:14 3 31:25	FG M-A 3-6 4-8 2-7 4-16	3P M-A 0-1 0-1 1-2 2-8	0-0 2-3 2-2 4-5	R 01 4 3 2 4	ebour 3 2 6 7	ds I or i 7 5 8	0 0 0 3 4 0 1 3 6	6 10 7	1 0 3 5	TO 1 2 2 2	ST 0 0 3 5	BI 85 3 1 0 2	ocks BA 0 0 0 2	+/- 21 21 14 22	Shooti 1 <sup>st</sup> FG% 3PT% FT%	Ing By Po 7-20 1-3 0-0	ariod 35.0 33.3 0
NO. 3 14 1 10 12	Name KeKe McKinn Tatyana Wyat Sabrina Haine Rhyne Howan Amanda Pasc	it es	Min F 27:46 F 16:33 3 26:14 3 31:29 3 25:16	FG M-A 3-6 4-8 2-7 4-16 0-7	3P M-A 0-1 0-1 1-2 2-8 0-1	M-A 0-0 2-3 2-2 4-5 0-0	R 0# 4 3 2 4 0	ebour 3 2 6 7	ds I or i 7 5 8 11	Fouls 0 0 0 3 4 0 1 3 6 2 0	6 10 7 14 0	AS 1 0 3 5	TO 1 2 2 2 0	ST 0 0 3 5 1	BI 88 3 1 0 2 0	ocks BA 0 0 0 2	4/- 21 21 14 22 -1	Shooti 1st FG% 3PT% FT% 2nd FG%	7-20 1-3 0-0 5-15	35.0 33.3 0 33.3
NO. 3 14 1 10 12 32	Name KeKe McKinn Tatyana Wyat Sabrina Haine Rhyne Howan Amanda Pasc Jaida Roper	it es	Min F 27:46 F 16:33 3 26:14 3 31:25 3 25:16 23:40	FG M-A 3-6 4-8 2-7 4-16 0-7 3-3	3P M-A 0-1 0-1 1-2 2-8 0-1 1-1	M-A 0-0 2-3 2-2 4-5 0-0 6-8	8 4 3 2 4 0	ebour 3 2 6 7	dis II 7 5 8 11	Fouls F FE 0 0 0 3 4 0 1 3 6 2 0 1 6	6 10 7 14 0	1 0 3 5 3 2	1 2 2 2 0 2	ST 0 0 3 5 1 2	Bi BS 3 1 0 2 0 0	0 0 0 0 2 1	+/- 21 21 14 22 -1	Shooti 1st FG% 3PT% FT% 2nd FG% 3PT%	Ing By Po 7-20 1-3 0-0 5-15 0-6	35.0 33.3 0.0 50
NO. 3 14 1 10 12 32 5	Name KeKe McKinn Tatyana Wyat Sabrina Haine Rhyne Howan Amanda Pasc Jaida Roper Blair Green	tt es d	Min F 27:46 F 16:33 3 26:14 3 31:25 3 25:16 23:40 22:43	FG M-A 3-6 4-8 2-7 4-16 0-7 3-3 3-10	3P M-A 0-1 0-1 1-2 2-8 0-1 1-1 0-3	M-A 0-0 2-3 2-2 4-5 0-0 6-8 1-2	R 01 4 3 2 4 0 0	ebourn 3 2 6 7 1 1	ds I or i 7 5 8 11 1	Fouls F FC 0 0 0 3 4 0 1 3 6 2 0 1 6 0 1	6 10 7 14 0 13 7	1 0 3 5 3 2 1	1 2 2 2 0 2 1	ST 0 0 3 5 1 2 0	Bi 88 3 1 0 2 0 0 0	0 0 2 1 0 1	4/- 21 21 14 22 -1 11	Dead Shooti 1st FG% 3PT% FT% 2nd FG% 3PT% FT%	7-20 1-3 0-0 5-15 0-6 2-4	35.0 33.3 0.0 50 28.6
NO. 3 14 1 10 12 32 5 21	Name KeKe McKinn Tatyana Wyat Sabrina Haine Rhyne Howan Amanda Pasc Jaida Roper Blair Green Ogechi Anyag	tt es d	Min F 27:46 F 16:33 3 26:14 3 31:25 3 25:16 23:40 22:43 06:24	FG M-A 3-6 4-8 2-7 4-16 0-7 3-3 3-10 0-3	3P M-A 0-1 0-1 1-2 2-8 0-1 1-1 0-3 0-0	M-A 0-0 2-3 2-2 4-5 0-0 6-8 1-2 1-2	R 01 4 3 2 4 0 0 0 2 0 0	eboun 3 2 6 7 1 1 3 2	ds I or i 7 5 8 11 1 1 5	Fouls 0 0 0 3 4 0 1 3 6 2 0 1 6 0 1 2 1	6 10 7 14 0 13 7	1 0 3 5 3 2 1 0	1 2 2 2 0 2 1 0	ST 0 0 3 5 1 2 0 0	Bil 88 3 1 0 2 0 0 0 0 0	0 0 0 2 1 0 1 0	+/- 21 21 14 22 -1 11 10 1	Dead Shooti 1st FG% 3PT% FT% 2nd FG% 3PT% FT% 3PT% FT%	7-20 1-3 0-0 5-15 0-6 2-4 4-14	35.0 33.3 0.0 50 28.6 50.0
NO. 3 14 1 10 12 32 5 21 34	Name KeKe McKinn Tatyana Wyat Sabrina Haine Rhyne Howan Amanda Pasc Jaida Roper Blair Green Ogechi Anyag Emma King	tt es d chal	Min F 27:46 F 16:33 3 26:14 3 31:25 3 25:16 23:40 22:43 06:24 12:35	FG M-A 3-6 4-8 2-7 4-16 0-7 3-3 3-10 0-3 2-5	3P M-A 0-1 0-1 1-2 2-8 0-1 1-1 0-3 0-0 2-5	M-A 0-0 2-3 2-2 4-5 0-0 6-8 1-2 1-2 1-2	R 44 3 2 4 0 0 2 0 0	ebourn 3 2 6 7 1 1 3 2 0	ds I or i 7 5 8 11 1 1 5 2	Fouls F FC 0 0 0 3 4 0 1 3 6 2 0 1 6 0 1 2 1 1 1	6 10 7 14 0 13 7	AS 1 0 3 5 3 2 1 0 0	1 2 2 2 0 2 1 0 0	ST 0 0 3 5 1 2 0 0 0	Bi es 3 1 0 2 0 0 0 0 0 0 0	0 0 0 2 1 0 0 0 0 0 0 0 0 0 0 0 0 0 0 0	+/- 21 21 14 22 -1 11 10 1 13	Shooti 1st FG% 3PT% FT% 2nd FG% 3PT% FT% 3PT% 3PT% 3PT%	7-20 1-3 0-0 5-15 0-6 2-4 4-14 2-4	35.0 33.3 0.0 50 28.6 50.0 77.8
NO. 3 14 1 10 12 32 5 21 34 44	Name KeKe McKinn Tatyana Wyat Sabrina Haine Rhyne Howan Amanda Pasc Jaida Roper Blair Green Ogechi Anyag Emma King Nae Nae Cole	tt es d chal	Min F 27:46 F 16:33 3 26:14 3 31:25 3 25:16 23:40 22:43 06:24	FG M-A 3-6 4-8 2-7 4-16 0-7 3-3 3-10 0-3 2-5	3P M-A 0-1 0-1 1-2 2-8 0-1 1-1 0-3 0-0	M-A 0-0 2-3 2-2 4-5 0-0 6-8 1-2 1-2	R 08 4 3 2 4 0 0 0 2 0 0 0 1 1	ebourn 3 2 6 7 1 1 3 2 0 0	ds   7   7   7   5   8   11   1   1   5   2   0   1	Fouls 0 0 0 3 4 0 1 3 6 2 0 1 6 0 1 2 1	6 10 7 14 0 13 7 1 7	1 0 3 5 3 2 1 0	1 2 2 2 0 2 1 0 0 2 2	ST 0 0 3 5 1 2 0 0	Bil 88 3 1 0 2 0 0 0 0 0	0 0 0 2 1 0 1 0	+/- 21 21 14 22 -1 11 10 1	Dead Shooti 1st FG% 3PT% FT% 2nd FG% 3PT% FT% 3rd FG% 3PT% FT%	7-20 1-3 0-0 5-15 0-6 2-4 4-14 2-4 7-9	35.0 33.3 0.0 50 28.6 50.0 77.8
NO. 3 14 1 10 12 32 5 21 34 44 Tear	Name KeKe McKinn Tatyana Wyat Sabrina Haine Rhyne Howan Amanda Pasc Jaida Roper Blair Green Ogechi Anyag Nae Nae Cole n	tt es d chal	Min F 27:46 F 16:33 3 26:14 3 31:25 3 25:16 23:40 22:43 06:24 12:35	FG M-A 3-6 4-8 2-7 4-16 0-7 3-3 3-10 0-3 2-5 1-1	3P M-A 0-1 0-1 1-2 2-8 0-1 1-1 0-3 0-0 2-5 0-0	M-A 0-0 2-3 2-2 4-5 0-0 6-8 1-2 1-2 1-2 0-0	R 0# 4 3 2 4 0 0 0 0 0 1 1 2	ebourn 3 2 6 7 1 1 3 2 0 0 0 1	7 7 5 8 8 11 1 1 5 2 0 1 1 3	Fouls FC 0 0 0 0 0 0 0 0 0 0 0 0 0 0 0 0 0 0	6 100 7 144 0 133 7 1 7 2	AS 1 0 3 5 3 2 1 0 0 0 0	TO 1 2 2 2 0 2 1 0 0 0 2 0	ST 0 0 3 5 1 2 0 0 0 0	Bil BS 3 1 0 2 0 0 0 0 0 0 0 0	0 0 0 2 1 0 0 0	4/- 21 21 14 22 -1 11 10 1 13 3	Dead Shooti 1st FG% 3PT% FT% 2nd FG% 3PT% FT% 3rd FG% 3PT% FT% 4th FG%	Ing By Pi 7-20 1-3 0-0 5-15 0-6 2-4 4-14 2-4 7-9 6-17	35.0 33.3 0.0 50 28.6 50.0 77.8 35.3 33.3
NO. 3 14 1 10 12 32 5 21 34 44	Name KeKe McKinn Tatyana Wyat Sabrina Haine Rhyne Howan Amanda Pasc Jaida Roper Blair Green Ogechi Anyag Nae Nae Cole n	tt es d chal	Min F 27:46 F 16:33 3 26:14 3 31:25 3 25:16 23:40 22:43 06:24 12:35	FG M-A 3-6 4-8 2-7 4-16 0-7 3-3 3-10 0-3 2-5	3P M-A 0-1 0-1 1-2 2-8 0-1 1-1 0-3 0-0 2-5 0-0	M-A 0-0 2-3 2-2 4-5 0-0 6-8 1-2 1-2 1-2	R 0# 4 3 2 4 0 0 0 0 0 1 1 2	ebourn 3 2 6 7 1 1 3 2 0 0 0 1	7 7 5 8 8 11 1 1 5 2 0 1 1 3	Fouls F FC 0 0 0 3 4 0 1 3 6 2 0 1 6 0 1 2 1 1 1	6 100 7 144 0 133 7 1 7 2	ASS 1 0 3 5 3 2 1 0 0 0 0 15	1 2 2 2 0 0 2 1 0 0 0 2 0 12	ST 0 0 3 5 1 2 0 0 0 0 0 11	Bi BS 3 1 0 2 0 0 0 0 0 0 0 0	0 0 0 2 1 0 0 0 0 0 0 0 0 0 0 0 0 0 0 0	+/- 21 21 14 22 -1 11 10 1 13 3	Dead Shootil 1st FG% 3PT% FT% 2nd FG% 3PT% 5rd FG% 3PT% 5rt% 4st FG% 3PT% 6M FG% GM FG%	Ing By Pr 7-20 1-3 0-0 5-15 0-6 2-4 4-14 2-4 7-9 6-17 3-9 8-11 22-66	35.0 33.3 0.0 50 28.6 50.0 77.8 35.3 33.3 72.7
NO. 3 14 1 10 12 32 5 21 34 44 Tear	Name KeKe McKinn Tatyana Wyat Sabrina Haine Rhyne Howan Amanda Pasc Jaida Roper Blair Green Ogechi Anyag Nae Nae Cole n	tt es d chal	Min F 27:46 F 16:33 3 26:14 3 31:25 3 25:16 23:40 22:43 06:24 12:35	FG M-A 3-6 4-8 2-7 4-16 0-7 3-3 3-10 0-3 2-5 1-1	3P M-A 0-1 0-1 1-2 2-8 0-1 1-1 0-3 0-0 2-5 0-0	M-A 0-0 2-3 2-2 4-5 0-0 6-8 1-2 1-2 1-2 0-0	R 0# 4 3 2 4 0 0 0 0 0 1 1 2	ebourn 3 2 6 7 1 1 3 2 0 0 0 1	7 7 5 8 8 11 1 1 5 2 0 1 1 3	Fouls FC 0 0 0 0 0 0 0 0 0 0 0 0 0 0 0 0 0 0	6 100 7 144 0 133 7 1 7 2	ASS 1 0 3 5 3 2 1 0 0 0 0 15	1 2 2 2 0 0 2 1 0 0 0 2 0 12	ST 0 0 3 5 1 2 0 0 0 0 0 11	Bi BS 3 1 0 2 0 0 0 0 0 0 0 0	0 0 0 2 1 0 0 0 0 0 0 0 0 0 0 0 0 0 0 0	4/- 21 21 14 22 -1 11 10 1 13 3	Dead Shooti 1st FG% 3PT% FT% 2md FG% 3PT% FF% 3rd FG% 3PT% 4sh FG% 3PT% FF% 4m FG% 3PT% GM FG% 3PT%	Ing By Pi 7-20 1-3 0-0 5-15 0-6 2-4 4-14 2-4 7-9 6-17 3-9 8-11 22-66 6-22	35.0 33.3 33.3 0.0 50 50 50.0 77.6 35.3 33.3 72.1 33.3 27.2
NO. 3 14 1 10 12 32 5 21 34 44 Tear	Name KeKe McKinn Tatyana Wyat Sabrina Haine Rhyne Howan Amanda Pasc Jaida Roper Blair Green Ogechi Anyag Nae Nae Cole n	tt es d chal	Min F 27:46 F 16:33 3 26:14 3 31:25 3 25:16 23:40 22:43 06:24 12:35	FG M-A 3-6 4-8 2-7 4-16 0-7 3-3 3-10 0-3 2-5 1-1	3P M-A 0-1 0-1 1-2 2-8 0-1 1-1 0-3 0-0 2-5 0-0	M-A 0-0 2-3 2-2 4-5 0-0 6-8 1-2 1-2 1-2 0-0	R 0# 4 3 2 4 0 0 0 0 0 1 1 2	ebourn 3 2 6 7 1 1 3 2 0 0 0 1	7 7 5 8 8 11 1 1 5 2 0 1 1 3	Fouls FC 0 0 0 0 0 0 0 0 0 0 0 0 0 0 0 0 0 0	6 100 7 144 0 133 7 1 7 2	ASS 1 0 3 5 3 2 1 0 0 0 0 15	1 2 2 2 0 0 2 1 0 0 0 2 0 12	ST 0 0 3 5 1 2 0 0 0 0 0 11	Bi BS 3 1 0 2 0 0 0 0 0 0 0 0	0 0 0 2 1 0 0 0 0 0 0 0 0 0 0 0 0 0 0 0	+/- 21 21 14 22 -1 11 10 1 13 3	Dead Shooti 14 FG% 3PT% FT% 2nd FG% 3PT% FT% 3rd FG% 3PT% FT% 4th FG% 3PT% FT% GM FG% 3PT% FT% FT% FT% FT% FT%	Ing By Pi 7-20 1-3 0-0 5-15 0-6 2-4 4-14 2-4 7-9 6-17 3-9 8-11 22-66 6-22 17-24	35.0 33.3 0.0 50 50.7 77.8 35.3 33.3 72.7 35.3 72.7
NO. 3 14 1 10 12 32 5 21 34 44 Tear	Name KeKe McKinn Tatyana Wyat Sabrina Haine Rhyne Howan Amanda Pasc Jaida Roper Blair Green Ogechi Anyag Nae Nae Cole n	tt es d d chal	Min F 27:46 F 16:33 3 26:14 3 31:25 3 25:16 23:40 22:43 06:24 12:35 07:16	FG M-A 3-6 4-8 2-7 4-16 0-7 3-3 3-10 0-3 2-5 1-1	3P M-A 0-1 0-1 1-2 2-8 0-1 1-1 0-3 0-0 2-5 0-0	M-A 0-0 2-3 2-2 4-5 0-0 6-8 1-2 1-2 1-2 0-0	R 0# 4 3 2 4 0 0 0 0 0 1 1 2	ebourn 3 2 6 7 1 1 3 2 0 0 0 1	7 7 5 8 8 11 1 1 5 2 0 1 1 3	Fouls FC 0 0 0 0 0 0 0 1 0 0 1 0 0 1 0 0 1 0 0 1 0 0 1 0 1 0 0 1 0 0 1 0	6 100 7 144 0 133 7 1 7 2	ASS 1 0 3 5 3 2 1 0 0 0 0 15	1 2 2 2 0 0 2 1 0 0 0 2 0 12	ST 0 0 3 5 1 2 0 0 0 0 0 11	Bi BS 3 1 0 2 0 0 0 0 0 0 0 0	0 0 0 2 1 0 0 0 0 0 0 0 0 0 0 0 0 0 0 0	+/- 21 21 14 22 -1 11 10 1 13 3	Dead Shooti 14 FG% 3PT% FT% 2nd FG% 3PT% FT% 3rd FG% 3PT% FT% 4th FG% 3PT% FT% GM FG% 3PT% FT% FT% FT% FT% FT% FT%	Ing By Pi 7-20 1-3 0-0 5-15 0-6 2-4 4-14 2-4 7-9 6-17 3-9 8-11 22-66 6-22	35.0 33.3 0.0 50 28.6 50.0 77.8 35.3 33.3 72.1 30.3 77.8
NO. 3 14 1 10 12 32 5 21 34 44 Tear Tota	Name KeKe McKinn Tatyana Wyat Sabrina Haine Rhyne Howan Amanda Paso Jaida Roper Blair Green Ogechi Anyag Emma King Nae Nae Cole n	tt is did in the chall is a spaligbo	Min F 27:46 F 16:33 3 26:14 3 31:22 3 25:16 23:40 22:43 06:24 12:33 07:16	FG M-A 3-6 4-8 2-7 4-16 0-7 3-3 3-3 0-3 2-5 1-1	3P M-A 0-1 0-1 1-2 2-8 0-1 1-1 0-3 0-0 2-5 0-0	M-A 0-0 2-3 2-2 4-5 0-0 6-8 1-2 1-2 0-0	R 000 4 3 2 4 0 0 0 0 0 1 1 2 1 1 1 1 1 1 1 1 1 1 1 1	ebourn 3 2 6 7 1 1 3 2 0 0 0 1	7 5 8 8 11 1 1 5 5 2 0 0 1 1 3 3 44 1 1	Fouls  Fo	6 100 7 14 0 133 7 1 7 2 0 0 67	AS 1 0 3 5 3 2 1 0 0 0 0 15 T	TO 1 2 2 2 0 0 2 1 0 0 0 12 echr	ST 0 0 3 5 1 2 0 0 0 0 0 11 ical	Bil 88 3 1 0 2 0 0 0 0 0 0 0 Fou	0 0 0 0 0 0 0 0 0 0 0 0 0 0 0 0 0 0 0	21 21 14 22 -1 11 10 1 3 23	Dead Shooti 14 FG% 3PT% FT% 2nd FG% 3PT% FT% 3rd FG% 3PT% FT% 4th FG% 3PT% FT% GM FG% 3PT% FT% FT% FT% FT% FT% FT%	Ing By Pi 7-20 1-3 0-0 5-15 0-6 2-4 4-14 2-4 7-9 6-17 3-9 8-11 22-66 6-22 17-24	35.0 33.3 0.0 50 50.7 77.8 35.3 33.3 72.7 35.3 72.7
NO. 3 14 1 10 12 32 5 21 34 44 Tear Tota	Name KeKe McKinn Tatyana Wyat Sabrina Haine Rhyne Howan Amanda Pasc Jaida Roper Blair Green Ogechi Anyag Nae Nae Cole n	tt is did in the chall is a spaligbo	Min F 27:46 F 16:33 3 26:14 3 31:25 3 25:16 23:40 22:43 06:24 12:35 07:16	FG M-A 3-6 4-8 2-7 4-16 0-7 3-3 3-10 0-3 2-5 1-1	3P M-A 0-1 1-2 2-8 0-1 1-1 0-3 0-0 2-5 0-0	M-A 0-0 2-3 2-2 4-5 0-0 6-8 1-2 1-2 1-2 0-0 17-24	R 000 4 3 2 4 0 0 0 0 0 1 1 2 1 1 1 1 1 1 1 1 1 1 1 1	ebourn 1 DR 1 3 2 6 7 1 1 3 2 0 0 1 1 3 26	7 5 8 8 11 1 1 5 5 2 0 0 1 1 3 3 44 1 1	Fouls  Fo	6 100 7 14 0 133 7 1 7 2 0 0 67	AS 1 0 3 5 3 2 1 0 0 0 0 T 15 T	TO 1 2 2 2 0 0 2 1 0 0 2 0 12 echr	ST 0 0 3 5 1 2 0 0 0 0 0 111 iical	Bis 88 3 1 0 2 0 0 0 0 0 0 0 0 Four	0 0 0 0 0 0 0 0 0 0 0 0 0 0 0 0 0 0 0	0NE 21 21 14 22 -1 11 10 1 13 3 23 ONE	Dead Shooti 14 FG% 3PT% FT% 2nd FG% 3PT% FT% 3rd FG% 3PT% FT% 4th FG% 3PT% FT% GM FG% 3PT% FT% FT% FT% FT% FT% FT%	Ing By Pi 7-20 1-3 0-0 5-15 0-6 2-4 4-14 2-4 7-9 6-17 3-9 8-11 22-66 6-22 17-24	35.0 33.3 0.0 50 50.7 77.8 35.3 33.3 72.7 35.3 72.7
NO. 3 14 1 10 12 32 5 21 34 44 Tear Tota	Name KeKe McKinn Tatyana Wyat Sabrina Haine Rhyne Howan Amanda Paso Jaida Roper Blair Green Ogechi Anyag Emma King Nae Nae Cole n	MOUNT 1 (1st 2:04)	Min F 27:46 F 16:33 3 26:14 3 31:22 3 25:16 23:40 22:43 06:24 12:33 07:16	FG M-A 3-6 4-8 2-7 4-16 0-7 3-3 3-3 3-10 0-3 2-5 1-1	3P M-A 0-1 0-1 1-2 2-8 0-1 1-1 0-3 0-0 2-5 0-0	M-A 0-0 2-3 2-2 4-5 0-0 6-8 1-2 1-2 1-2 0-0 17-24	R 000 4 3 2 4 0 0 0 0 0 1 1 2 1 1 1 1 1 1 1 1 1 1 1 1	ebourn 8 DR 1 3 2 6 7 1 1 3 2 0 0 1 1 3 2 0 0 1 1 1 1 1 1 1 1 1 1 1 1 1	7 5 8 8 11 1 1 5 5 2 0 0 1 1 3 3 14 1 1	Fouls 0 0 0 0 1 0 1 0 1 0 1 0 1 0 1 0 1 0 1 0	6 100 7 144 0 133 7 1 7 2 0 0 67	ASS 1 0 3 5 3 2 1 0 0 0 0 15 T	TO 1 2 2 2 0 2 1 0 0 2 2 1 12 echr	ST 0 0 3 5 1 2 0 0 0 0 0 111 iical	Bil	0 0 0 0 0 0 0 0 0 0 0 0 0 0 0 0 0 0 0	4/- 21 21 14 22 -1 11 10 1 13 3 23 ONE	Dead Shooti 14 FG% 3PT% FT% 2nd FG% 3PT% FT% 3rd FG% 3PT% FT% 4th FG% 3PT% FT% GM FG% 3PT% FT% FT% FT% FT% FT% FT%	Ing By Pi 7-20 1-3 0-0 5-15 0-6 2-4 4-14 2-4 7-9 6-17 3-9 8-11 22-66 6-22 17-24	35.0 33.3 0.0 50 50.7 77.8 35.3 33.3 72.7 35.3 72.7
NO. 3 14 1 10 12 32 5 21 34 44 Tear Tota	Name KeKe McKinn Tatyana Wyat Sabiria Haine Rityen Howan Amanda Pasc Jaida Roper Biair Green Ogechi Anyag Emma King Nae Nae Cole n Jaida Roper Biair Green Salaria Green S	MOUNT 1 (1st 2:04)	Min F 27:46 F 16:33 3 25:16 23:40 22:43 06:24 12:33 07:16 UK	FG M-A 3 - 6 4 - 8 2 - 7 4 - 16 0 - 7 3 - 3 3 - 10 0 - 3 2 - 5 1 - 1 22 - 66	3P M-A 0-1 0-1 1-2 2-8 0-1 1-1 0-3 0-0 2-5 0-0 6-22	M-A 0-0 2-3 2-2 4-5 0-0 6-8 1-2 1-2 0-0 17-24	R 08 4 4 3 2 4 0 0 0 0 1 1 2 1 1 1 1 1 1 1 1 1 1 1 1 1	ebourn to pit 1 3 2 6 6 7 1 1 3 2 0 0 0 1 3 26 WOUN 10	7 5 8 11 1 1 5 2 0 0 1 1 3 44 1 1	Fouls Frouls Fro	6 100 7 14 0 133 7 1 7 2 0 0 67	ASS 1 0 3 5 3 2 1 0 0 0 0 15 T	TO 1 2 2 2 0 2 1 0 0 2 2 1 12 echr	ST 0 0 3 5 1 2 0 0 0 0 0 111 iical	Bil	0 0 0 0 0 0 0 0 0 0 0 0 0 0 0 0 0 0 0	0NE 21 21 14 22 -1 11 10 1 13 3 23 ONE	Dead Shooti 14 FG% 3PT% FT% 2nd FG% 3PT% FT% 3rd FG% 3PT% FT% 4th FG% 3PT% FT% GM FG% 3PT% FT% FT% FT% FT% FT% FT%	Ing By Pi 7-20 1-3 0-0 5-15 0-6 2-4 4-14 2-4 7-9 6-17 3-9 8-11 22-66 6-22 17-24	35.0 33.3 0.0 50 50.7 77.8 35.3 33.3 72.7 35.3 72.7
NO. 3 14 1 10 12 32 5 21 34 44 Tear Tota	Name Kerke McKinn Talyana Wyat Sabrina Halieu Rityne Howan Amanda Pasc Jaida Roper Blair Green Ogechi Anyag Emma King Nae Nae Cole nise Scoring Run Scoring Run	MOUNT 1 (1812:04) 6(1812:04)	Min F 27:46 F 16:33 3 25:16 23:40 22:43 06:24 12:33 07:16 UK	FG M-A i 3-6 i 4-8 i 2-7 i 4-16 i 0-7 3-3 3-10 3-10 2-5 i 1-1 22-66	3P M-A 0-1 0-1 1-2 2-8 0-1 1-1 0-3 0-0 2-5 0-0 6-22 oints fr	M-A 0-0 2-3 2-2 4-5 0-0 6-8 1-2 1-2 0-0 17-24	R 08 4 4 3 2 4 4 0 0 2 0 0 1 1 2 1 1 1 1 1 1 1 1 1 1 1 1	ebourn to pit 1 3 2 6 6 7 1 1 3 2 0 0 0 1 1 3 2 6 0 0 1 1 0 1 0 1 0 1 0 1 0 1 0 1 0 1 0	7 5 8 8 11 1 1 5 2 0 0 1 1 3 3 4 4 1 1	Fouls F F F F F F F F F F F F F F F F F F F	6 100 7 144 0 133 7 1 7 2 0 0 67	ASS 1 0 3 3 5 3 2 1 1 0 0 0 15 T	TO 1 2 2 2 0 0 2 1 0 0 0 12 echr	ST 0 0 0 3 5 1 2 0 0 0 0 0 11 iical erio	Bi B	0 0 0 2 1 0 0 0 0 0 0 0 0 0 0 0 0 0 0 0	4/- 21 21 14 22 -1 11 10 1 13 3 23 ONE	Dead Shooti 14 FG% 3PT% FT% 2nd FG% 3PT% FT% 3rd FG% 3PT% FT% 4th FG% 3PT% FT% GM FG% 3PT% FT% FT% FT% FT% FT% FT%	Ing By Pi 7-20 1-3 0-0 5-15 0-6 2-4 4-14 2-4 7-9 6-17 3-9 8-11 22-66 6-22 17-24	35.0 33.3 0.0 50 50.7 77.8 35.3 33.3 72.7 35.3 72.7

Notables: This was the second all-time meeting in an exhibition game between Kentucky and Southern Indiana. The Wildcats and Screaming Eagles also played in 2017 with the Wildcats earning a 87-56 win ... Kentucky used a 12-0 run over five minutes of play to end the first quarter on a 18-6 run and take a 22-10 lead into the first quarter break ... The Wildcats forced Southern Indiana into 20 turnovers and scored 35 points off those miscues.

KENTUCKY 67, MIDDLE TENNESSEE 55 - FINAL

Nov. 10, 2019 • Murfreesboro, Tenn. (Murphy Center)



# ELIVESTATS

Notables: After Mount St. Mary's tied the game 18-18 midway through the second quarter, UK went on a 9-0 run to open up the lead before Mount St. Mary's hit a 3-pointer at the buzzer to end the quarter with UK up 27-21 ... Kentucky's 27 points in the first half was its fewest in the first half against a non-conference team since it had 21 against Virginia last season inside Rupp Arena ... UK finished with 29 points off turnovers, 20 paint points and 30 bench points.

3

# KENTUCKY 67, STETSON 48 - FINAL

Nov. 13, 2019 • Lexington, Ky. (Memorial Coliseum)

						Official	Basketb	all Bo	x Sco	ne - F	inal								Game Tin	
							etson												Game Do	ration: I
NCAA		11/14/19 Memorial Collecum, Lexington, Ky. 2019-20 Women's Basketball																		
						20	19-20 We	men's	Banke	tball			0	ticials	c Mari	Zentz	, Car	meron Inouy	e, Stephan	ie Barkso
Stetson - 48		Re	cord: 1-	4																
			FG	3P	FT		ounds	Fo		TP	ΔS	то	ST	Blo		+/-	I		ng By P	
NO. Name		Min	M-A	M-A	M-A	OR E		PF	FD				-	85	BA		1	at FG%	4-16	25.09
00 Day'Neshi			1-8	0-3	0-0	2 1		5	1	2	3	5	1	0	0	-15	Ш	3PT%	0-4	0.0
35 Kendall Le				0-1	0-0	1 (		2	0	0	0	0	0	0	0	-13	ш	FT%	0-0	01
23 Megan Vin				0-0	1-2		3 6	3	2	9	0	3	0	1	0	-17	2	nd FG%	5-16	31.3
2 Tonysha C			0-1	0-0	0-0	0 1		1	0	0	0	1	0	0	0	-5	Ш	3PT%	2-7	28.69
14 Jon'Nita H			3-7	1-4	0-0		5 5	0	0	7	0	1	2	1	1	-13	ш	FT%	0-0	09
11 Tippy Robi		18:46	0-2	0-0	0-0		2 2	0	0	0	3	3	2	0	0	-2	3	rd FG%	5-11	45.5
4 Jamiya Tu		15:29	1-6	0-2	0-0		3 4	2	0	2	2	3	0	0	0	-7	Ш	3PT%	0-2	0.09
24 Kennedi Cı		25:42		0-0	4-6		3 6	3		10	2	2	1	0	1	-9	Ш	FT%	0-0	09
32 Kimia Cart		22:09	4-5	1-1	1-2		1 1	1		10	1	0	2	0	0	-6	4	th FG%	5-9	55.69
34 Maddie No	vak	22:54	3-8	2-6	0-0		6 6	2	0	8	0	2	1	0	2	-8	Ш	3PT%	2-4	50.09
						0 :	2 2			0		4					Ш	FT%	6-10	609
Team			19-52	4-17	6-10	10 3	31 41	19	9	48	11	24	9	2	4	-19	L	M FO%	19-52	36.59
Team Totals																				
				_		_		_	-		Te	echr	nical	Fou	ls::N	ONE	۳	3PT%	4-17	23.59
Totals		Re	ecord: 3-		-						Te	echr	nical			ONE	Ĺ	3PT% FT% Dead	6-10 Ball Reb	60.0° runds: 4
Totals Centucky - 67			FG	3P	FT		bound		ouls	TP	AS	TO	1	Ble	ocks		`[   [	3PT% FT% Dead I	6-10 Ball Reb	60.09 sunds: 4
Totals  Centucky - 67  NO. Name		Min	FG M-A	3P M-A	M-A	OR	DR TO	T PF	ouls ro		AS	то	ST	Ble	ocks BA	+/-	`[   [	3PT% FT% Dead I Shootin	6-10 Ball Reb ng By P 5-15	60.01 sunds: 4 ariod 33.31
Totals  Kentucky - 67  NO. Name  3 KeKe McK		Min 32:49	FG M-A 3-8	3P M-A 1-3	M-A 3-4	on 4	6 10	T PF	ouls ro	10	AS	то	S1 0	Ble ss	ocks BA 0	+/- 16	`[   [	Shootin st FG% 3PT%	6-10 Ball Reb ng By P 5-15 2-4	60.05 sunds: 4 ariod 33.35 50.05
Totals  Kentucky - 67  NO. Name  3 KeKe McK  14 Tatyana W	yatt I	Min 32:49 17:21	FG M-A 3-8 3-13	3P M-A 1-3 0-1	M-A 3-4 3-3	on 4 6	6 10 4 10	0 0	ouls ro 5	10	AS 4 0	TO 0 1	S1 0 1	Ble BS	DCKS BA 0 0	+/- 16 19	E	Shootin st FG% SPT% FT%	6-10 Ball Reb ng By P 5-15 2-4 1-6	60.01 sunds: 4 ariod 33.31 50.01 16.71
Totals  Kentucky - 67  NO. Name  3 KeKe McK  14 Tatyana W  1 Sabrina Ha	yatt I	Min 32:49 17:21 21:32	FG M-A 3-8 3-13 2-4	3P M-A 1-3 0-1 1-3	M-A 3-4 3-3 3-9	on 4 6 4	6 10 4 10 2 6	0 0 0 1 0 0	ouls ro 5 4 7	10 9 8	AS 4 0 0	0 1 0	0 1	Blo 85 2 1 0	BA 0 0	+/- 16 19 15	E	Shootin st FG% SPT% FT% ord FG%	6-10 Ball Reb 15-15 2-4 1-6 8-22	60.01 sunds: 4 sriod 33.31 50.01 16.71 36.41
Centucky - 67  NO. Name  3 KeKe McK 14 Tatyana W 1 Sabrina Hs 10 Rhyne Hov	yatt I ines C vard C	Min 32:49 17:21 21:32 34:39	FG M-A 3-8 3-13 2-4 11-21	3P M-A 1-3 0-1 1-3 2-8	M-A 3-4 3-3 3-9 0-0	om 4 6 4 3	6 10 4 10 2 6 2 5	0 0 1 1 0 3	5 4 7	10 9 8 24	4 0 0 2	0 1 0 2	0 1 1	Ble 85 2 1 0 1	DCKS BA 0 0 0	+/- 16 19 15 21	E	Shootin  Shootin  Shootin  FG%  SPT%  FT%  Ad FG%  SPT%	6-10 Ball Reb ng By P 5-15 2-4 1-6 8-22 0-5	60.01 sunds: 4 seriod 33.31 50.01 16.71 36.41 0.01
Centucky - 67  NO. Name  3 KeKe McK 14 Tatyana W 1 Sabrina Ha 10 Rhyne Hox 12 Amanda P.	yatt I ines (i vard (i aschal (i	Min 32:49 17:21 21:32 34:39 34:39	FG M-A 3-8 3-13 2-4 11-21 3-9	3P M-A 1-3 0-1 1-3 2-8 0-0	M-A 3-4 3-3 3-9 0-0 0-0	OR 4 6 4 3 1	6 10 4 10 2 6 2 5 0 1	0 0 1 0 3 2	5 4 7 0	10 9 8 24 6	4 0 0 2 4	0 1 0 2	0 1 1 1 2	Ble 85 2 1 0 1 0	0 0 0 0 0	+/- 16 19 15 21	11	Shootin st FG% SPT% FT% FT% And FG% SPT% FT%	6-10 Ball Reb ng By P 5-15 2-4 1-6 8-22 0-5 3-4	60.01 sunds: 4 sriod 33.31 50.01 16.71 36.41 0.01 751
Kentucky - 67  NO. Name  3 KeKe McK  14 Tatyana W  1 Sabrina Hs  10 Rhyne Ho  12 Amanda P  21 Ogechi An	yatt I ines (i vard (i aschal (i vagaligbo	Min 32:49 17:21 32:32 34:39 34:39 24:02 08:39	FG M-A 3-8 3-13 2-4 11-21 3-9 1-3	3P M-A 1-3 0-1 1-3 2-8 0-0 0-0	M-A 3-4 3-3 3-9 0-0 0-0 0-0	0R 4 6 4 3 1	6 10 4 10 2 6 2 5 0 1 3 3	0 0 1 0 3 2 0	5 4 7 0 0	10 9 8 24 6 2	4 0 0 2 4 0	0 1 0 2 1	0 1 1 1 2 0	Ble 85 2 1 0 1 0	0 0 0 0 0 1	+/- 16 19 15 21 12 0	11	Shootin st FG% Shootin st FG% SPT% FT% and FG% SPT% FT% d FG%	6-10 Ball Reb ng By P 5-15 2-4 1-6 8-22 0-5 3-4 6-20	60.05 sunds: 4 sriod 33.35 50.05 16.75 36.45 0.05 755 30.05
NO. Name  3 KeKe McK 14 Tatyana W 1 Sabira H 10 Rhyne Hox 12 Amanda P 24 Jaida Rope	yatt i ines ( vard ( uschal ( vagaligbo	Min 32:49 17:21 21:32 34:39 24:02 08:39 26:18	FG M-A 3-8 3-13 2-4 11-21 3-9 1-3 0-7	3P MA 1-3 0-1 1-3 2-8 0-0 0-0 0-3	8-A 3-3 3-9 0-0 0-0 0-0 0-0	0R 4 6 4 3 1 0 0	6 10 4 10 2 6 2 5 0 1 3 3 4 4	0 0 1 0 3 2 0 0 0	5 4 7 0 1	10 9 8 24 6 2	4 0 0 2 4 0 8	TO 0 1 0 2 1 1 5	ST 0 1 1 1 2 0 4	Bis 2 1 0 1 0 0 0 0	0 0 0 0 1 1	+/- 16 19 15 21 12 0 7	11	Shootin Shootin FI% Dead I Shootin FG% SPT% FT% Ad FG% SPT% FT% Ad FG% SPT% SPT%	6-10 Ball Rebing By Pi 5-15 2-4 1-6 8-22 0-5 3-4 6-20 1-6	60.05 sunds: 4 sriod 33.35 50.05 16.75 36.45 0.05 755 30.05 16.75
Centucky - 67  NO. Name  3 KeKe McK  14 Tatyana W  1 Sabrina Ha  10 Rhyne Ho  12 Amanda P  21 Ogechi An  32 Jaida Roge  5 Blair Greer	yatt ines () vard () uschal () vagaligbo	Min 32:49 17:21 21:32 3 34:39 24:02 08:39 26:18 22:19	FG 8-A 3-8 3-13 2-4 11-21 3-9 1-3 0-7 3-8	3P M-A 1-3 0-1 1-3 2-8 0-0 0-0 0-3 0-2	M-A 3-4 3-3 3-9 0-0 0-0 0-0 0-0 2-2	0R 4 6 4 3 1 0 0	DR TO 6 10 4 10 2 6 2 5 0 1 3 3 4 4 1 2	0 0 1 1 0 3 2 0 0 0 2	5 4 7 0 0 1 1	10 9 8 24 6 2 0 8	4 0 0 2 4 0 8 0	TO 0 1 0 2 1 1 5	ST 0 1 1 1 2 0 4 0	Bli ss 2 1 0 1 0 0 0 0 0 0	0 0 0 0 0 1 1 0	+/- 16 19 15 21 12 0 7	1 2 3	SPT% FT%  Dead  Shoodin  ## FG% SPT% FT%  ## FG% SPT% FT%  ## FG% SPT% FT%	6-10 Ball Rebing By Pi 5-15 2-4 1-6 8-22 0-5 3-4 6-20 1-6 4-5	60.05 sunds: 4 seriod 33.35 50.05 16.75 36.49 0.05 751 30.05 16.75 805
Totals  Kentucky - 67  NO. Name  3 KeKe McK  1 Tatyana H  10 Rhyne Ho  12 Amanda P  21 Ogechi An  32 Jaida Rope  44 Nae Nae C	yatt ines (ines (i	Min 32:49 17:21 21:32 34:39 24:02 08:39 26:18 22:19 06:35	FG M-A 3-8 3-13 2-4 11-21 3-9 1-3 0-7 3-8 0-1	3P M-A 1-3 0-1 1-3 2-8 0-0 0-0 0-3 0-2 0-0	M-A 3-4 3-3 3-9 0-0 0-0 0-0 0-0 2-2 0-0	0R 4 6 4 3 1 0 0 1	DR TO 6 10 4 10 2 6 2 5 0 1 3 3 4 4 1 2 0 0	0 0 0 1 0 3 2 0 0 0 2 1	5 4 7 0 0 1 1 1	10 9 8 24 6 2 0 8 0	AS 4 0 0 2 4 0 8 0 0	TO 0 1 0 2 1 1 5 1	ST 0 1 1 1 2 0 4 0 0 0	Bli ss 2 1 0 1 0 0 0 0 0 0 0	0 0 0 0 0 1 1 0 0	16 19 15 21 12 0 7 9	1 2 3	Shooting to be a series of the	6-10 Ball Rebr ng By Pr 5-15 2-4 1-6 8-22 0-5 3-4 6-20 1-6 4-5 7-17	60.05 sunds: 4 sriod 33.35 50.05 16.75 36.45 0.05 755 30.05 16.75 805 41.25
NO. Name  Kentucky - 67  NO. Name  KeKe McK  Tatyana W  Sabrina Ho  Rhyne Ho  Qeochi Am  Jada Pope  Blair Greer  Ha Nae Nae C  Me Nae Nae C  Me Nae Nae C  Me Nae Nae C  Me Nae Nae C	yatt ines (ines (i	Min 32:49 17:21 21:32 3 34:39 24:02 08:39 26:18 22:19	FG 8-A 3-8 3-13 2-4 11-21 3-9 1-3 0-7 3-8	3P M-A 1-3 0-1 1-3 2-8 0-0 0-0 0-3 0-2	M-A 3-4 3-3 3-9 0-0 0-0 0-0 0-0 2-2	0R 4 6 4 3 1 0 0 0	DR TO 6 10 4 10 2 6 2 5 0 1 3 3 4 4 4 1 2 0 0 0 0	0 0 1 1 0 3 2 0 0 0 2	5 4 7 0 0 1 1	10 9 8 24 6 2 0 8 0 0	4 0 0 2 4 0 8 0	TO 0 1 0 2 1 1 5 1 1 0	ST 0 1 1 1 2 0 4 0	Bli ss 2 1 0 1 0 0 0 0 0 0	0 0 0 0 0 1 1 0	+/- 16 19 15 21 12 0 7	1 2 3	SPT% FT% Dead Shootin st FG% SPT% FT% AND FG% SPT% FT% AND FG% SPT% FT% SPT% SPT% SPT% SPT% SPT% SPT% SPT%	6-10 Ball Rebr ng By Pr 5-15 2-4 1-6 8-22 0-5 3-4 6-20 1-6 4-5 7-17 1-5	60.01 sunds: 4. sriod 33.31 50.01 16.71 36.41 0.01 751 30.01 16.71 801 41.21 20.01
Totals  NO. Name 3 KeKe McK 14 Tatyana W 1 Sabrina Ha 12 Amanda P 21 Ogechi Am 32 Jaida Ropo 5 Blair Greer 44 Nae Nae C 34 Emma Kin	yatt ines (ines (i	Min 32:49 17:21 21:32 34:39 24:02 08:39 26:18 22:19 06:35	FG M-A 3-8 3-13 2-4 11-21 3-9 1-3 0-7 3-8 0-1 0-0	3P M-A 1-3 0-1 1-3 2-8 0-0 0-0 0-3 0-2 0-0 0-0	M-A 3-4 3-3 3-9 0-0 0-0 0-0 2-2 0-0 0-0	OR 4 6 4 3 1 0 0 0 1 0 0 0 0	DR TO 6 10 4 10 2 6 2 5 0 1 3 3 4 4 1 2 0 0 0 0 0 0	0 0 1 0 3 2 0 0 0 2 1 0 0	5 4 7 0 1 1 1 0 0	10 9 8 24 6 2 0 8 0	AS 4 0 0 2 4 0 8 0 0 0 0	TO 0 1 0 2 1 1 5 1 1 0 0 0 0 0 0 0 0 0 0 0 0 0 0 0	S1 0 1 1 1 2 0 4 0 0	Bli 85 2 1 0 1 0 0 0 0 0 0 0 0	0 0 0 0 0 1 1 0 0 0	+/- 16 19 15 21 12 0 7 9 -2 -2	1 2 3	SPT% FT% Dead Shootin at FG% SPT% FT% AND SPT% FT% FT% SPT% FT% SPT% FT% SPT% FT% FT% SPT% FT% FT%	6-10 Ball Reb ng By P 5-15 2-4 1-6 8-22 0-5 3-4 6-20 1-6 4-5 7-17 1-5 3-3	60.09 sunds: 4 ariod 33.39 50.09 16.79 30.09 16.79 41.29 20.09 1009
NO. Name  Kentucky - 67  NO. Name  KeKe McK  Tatyana W  Sabrina Ho  Rhyne Ho  Qeochi Am  Jada Pope  Blair Greer  Ha Nae Nae C  Me Nae Nae C  Me Nae Nae C  Me Nae Nae C  Me Nae Nae C	yatt ines (ines (i	Min 32:49 17:21 21:32 34:39 24:02 08:39 26:18 22:19 06:35	FG M-A 3-8 3-13 2-4 11-21 3-9 1-3 0-7 3-8 0-1	3P M-A 1-3 0-1 1-3 2-8 0-0 0-0 0-3 0-2 0-0	M-A 3-4 3-3 3-9 0-0 0-0 0-0 0-0 2-2 0-0	OR 4 6 4 3 1 0 0 0 1 0 0 0 0	DR TO 6 10 4 10 2 6 2 5 0 1 3 3 4 4 4 1 2 0 0 0 0	0 0 1 0 3 2 0 0 0 2 1 0 0	5 4 7 0 0 1 1 1	10 9 8 24 6 2 0 8 0 0	AS 4 0 0 2 4 0 8 0 0 0 0	TO 0 1 0 2 1 1 5 1 1 0 0 0 1 1 1 1 1 1 1 1 1 1 1 1	ST 0 1 1 1 2 0 4 0 0 0 0 0 9	Ble 85 2 1 0 0 1 0 0 0 0 0 0 0 0 0	0 0 0 0 0 1 1 0 0 0 0	+/- 16 19 15 21 12 0 7 9 -2 -2	1 2 3	3PT% FT% Dead I Shoods I FG% 3PT% FT% 3PT% SPT% FT% I FG% 3PT% FT% I FG% 3PT% FT% I FG% 3PT% SPT% SPT% SPT% SPT% SPT% SPT% SPT% S	6-10 Ball Reb ng By P 5-15 2-4 1-6 8-22 0-5 3-4 6-20 1-6 4-5 7-17 1-5 3-3 26-74	60.0° sunds: 4 ariod 33.3° 50.0° 16.7° 30.0° 16.7° 80.0° 41.2° 20.0° 100° 35.1°
Totals  NO. Name 3 KeKe McK 14 Tatyana W 1 Sabrina Ha 12 Amanda P 21 Ogechi Am 32 Jaida Ropo 5 Blair Greer 44 Nae Nae C 34 Emma Kin	yatt ines (ines (i	Min 32:49 17:21 21:32 34:39 24:02 08:39 26:18 22:19 06:35	FG M-A 3-8 3-13 2-4 11-21 3-9 1-3 0-7 3-8 0-1 0-0	3P M-A 1-3 0-1 1-3 2-8 0-0 0-0 0-3 0-2 0-0 0-0	M-A 3-4 3-3 3-9 0-0 0-0 0-0 2-2 0-0 0-0	OR 4 6 4 3 1 0 0 0 1 0 0 0 0	DR TO 6 10 4 10 2 6 2 5 0 1 3 3 4 4 1 2 0 0 0 0 0 0	0 0 1 0 3 2 0 0 0 2 1 0 0	5 4 7 0 1 1 1 0 0	10 9 8 24 6 2 0 8 0	AS 4 0 0 2 4 0 8 0 0 0 0	TO 0 1 0 2 1 1 5 1 1 0 0 0 1 1 1 1 1 1 1 1 1 1 1 1	ST 0 1 1 1 2 0 4 0 0 0 0 0 9	Ble 85 2 1 0 0 1 0 0 0 0 0 0 0 0 0	0 0 0 0 0 1 1 0 0 0 0	+/- 16 19 15 21 12 0 7 9 -2 -2	1 2 3	SPT% FT% Dead I Shootin # FG% SPT% FT% AND FG% SPT% FT% I # FG% SPT% FT% SPT% SPT% SPT% SPT% SPT% SPT% SPT% SP	6-10 Ball Reb ng By P 5-15 2-4 1-6 8-22 0-5 3-4 6-20 1-6 4-5 7-17 1-5 3-3 26-74 4-20	60.09 sunds: 4 sriod 33.39 50.09 16.79 36.49 0.09 759 30.09 16.79 809 41.29 20.09 1009 35.19 20.09
Totals  NO. Name 3 KeKe McK 14 Tatyana W 1 Sabrina Ha 12 Amanda P 21 Ogechi Am 32 Jaida Ropo 5 Blair Greer 44 Nae Nae C 34 Emma Kin	yatt ines (ines (i	Min 32:49 17:21 21:32 34:39 24:02 08:39 26:18 22:19 06:35	FG M-A 3-8 3-13 2-4 11-21 3-9 1-3 0-7 3-8 0-1 0-0	3P M-A 1-3 0-1 1-3 2-8 0-0 0-0 0-3 0-2 0-0 0-0	M-A 3-4 3-3 3-9 0-0 0-0 0-0 2-2 0-0 0-0	OR 4 6 4 3 1 0 0 0 1 0 0 0 0	DR TO 6 10 4 10 2 6 2 5 0 1 3 3 4 4 1 2 0 0 0 0 0 0	0 0 1 0 3 2 0 0 0 2 1 0 0	5 4 7 0 1 1 1 0 0	10 9 8 24 6 2 0 8 0	AS 4 0 0 2 4 0 8 0 0 0 0	TO 0 1 0 2 1 1 5 1 1 0 0 0 1 1 1 1 1 1 1 1 1 1 1 1	ST 0 1 1 1 2 0 4 0 0 0 0 0 9	Ble 85 2 1 0 0 1 0 0 0 0 0 0 0 0 0	0 0 0 0 0 1 1 0 0 0 0	+/- 16 19 15 21 12 0 7 9 -2 -2	1 2 3	SPT% FT% Dead I Shoodin at FG% SPT% FT% And FG% SPT% FT% In FG% SPT% FT% SPT% FT% SPT% FT% SPT% FT% SPT% FT% SPT% SPT% SPT% SPT% SPT% SPT% SPT% SP	6-10 Ball Reb ng By P 5-15 2-4 1-6 8-22 0-5 3-4 6-20 1-6 4-5 7-17 1-5 3-3 26-74 4-20 11-18	60.09 sunda: 4 sriod 33.39 50.09 16.79 36.49 0.09 759 30.09 16.79 809 41.29 20.09 35.19 20.09 61.19
Totals  NO. Name 3 KeKe McK 14 Tatyana W 1 Sabrina Ha 12 Amanda P 21 Ogechi Am 32 Jaida Ropo 5 Blair Greer 44 Nae Nae C 34 Emma Kin	yatt     ines () vard () sschal () ragaligbo r	Min 32:49 17:21 32:32 33:39 32:402 08:39 26:18 22:19 06:36 05:46	FG M-A 3-8 3-13 2-4 11-21 3-9 1-3 0-7 3-8 0-1 0-0	3P M-A 1-3 0-1 1-3 2-8 0-0 0-0 0-3 0-2 0-0 0-0	M-A 3-4 3-3 3-9 0-0 0-0 0-0 2-2 0-0 0-0	OR 4 6 4 3 1 0 0 0 1 0 0 0 0	DR TO 6 10 4 10 2 6 2 5 0 1 3 3 4 4 1 2 0 0 0 0 0 0	0 0 1 0 3 2 0 0 0 2 1 0 0	5 4 7 0 1 1 1 0 0	10 9 8 24 6 2 0 8 0	AS 4 0 0 2 4 0 8 0 0 0 0	TO 0 1 0 2 1 1 5 1 1 0 0 0 1 1 1 1 1 1 1 1 1 1 1 1	ST 0 1 1 1 2 0 4 0 0 0 0 0 9	Ble 85 2 1 0 0 1 0 0 0 0 0 0 0 0 0	0 0 0 0 0 1 1 0 0 0 0	+/- 16 19 15 21 12 0 7 9 -2 -2	1 2 3	SPT% FT% Dead I Shoodin at FG% SPT% FT% And FG% SPT% FT% In FG% SPT% FT% SPT% FT% SPT% FT% SPT% FT% SPT% FT% SPT% SPT% SPT% SPT% SPT% SPT% SPT% SP	6-10 Ball Reb ng By P 5-15 2-4 1-6 8-22 0-5 3-4 6-20 1-6 4-5 7-17 1-5 3-3 26-74 4-20	60.09 sunda: 4 sriod 33.39 50.09 16.79 36.49 0.09 759 30.09 16.79 809 41.29 20.09 35.19 20.09 61.19
Totals  NO. Name 3 KeKe McK. 14 Tatyana W 1 Sabrina H 1 ORlyne Hov. 12 Amanda V 21 Ogechi Am 22 Juda Rpog. 5 Blair Greer 44 Nas Nac G 34 Emma Kin Totals	yatt   ines ( in	Min 32:49 17:21 32:32 334:39 32:402 08:39 26:18 22:19 06:35 05:46	FG M-A 3-8 3-13 2-4 11-21 3-9 1-3 0-7 3-8 0-1 0-0	3P M-A 1-3 0-1 1-3 2-8 0-0 0-0 0-3 0-2 0-0 0-0 0-0 0-0	M-A 3-4 3-3 3-9 0-0 0-0 0-0 2-2 0-0 0-0 11-18	OR 4 6 4 3 1 0 0 0 1 0 0 0 0 1 9 19	DR TO 6 10 4 10 2 6 2 5 0 1 3 3 4 4 1 2 0 0 0 0 0 0 22 41	T PF 0 0 0 0 1 0 3 2 0 0 0 2 1 0 0	5 4 7 0 0 1 1 1 0 0	10 9 8 24 6 2 0 8 0 0 67	AS 4 0 0 2 4 0 8 0 0 0 0	TO 0 1 0 2 1 1 5 1 1 0 0 12 schr	ST 0 1 1 1 2 0 4 0 0 0 0	Bli 85 2 1 0 1 0 0 0 0 0 4	0 0 0 0 1 1 0 0 0 0 0 0 0 0 0 0 0 0 0 0	+/- 16 19 15 21 12 0 7 9 -2 -2	1 2 3	SPT% FT% Dead I Shoodin at FG% SPT% FT% And FG% SPT% FT% In FG% SPT% FT% SPT% FT% SPT% FT% SPT% FT% SPT% FT% SPT% SPT% SPT% SPT% SPT% SPT% SPT% SP	6-10 Ball Reb ng By P 5-15 2-4 1-6 8-22 0-5 3-4 6-20 1-6 4-5 7-17 1-5 3-3 26-74 4-20 11-18	60.09 sunda: 4 sriod 33.39 50.09 16.79 36.49 0.09 759 30.09 16.79 809 41.29 20.09 35.19 20.09 61.19
Totals  NO. Name 3 KeKe McKe 1 Tatyana W 1 Sabrina H 10 Rhyne Hoi 12 Amands 21 Jadas Rope 21 Ogechi An 22 Jadas Rope 5 Blair Greer 44 Nae Nae G 34 Emma Kin Totals	yatt ines (ines (i	Min 32:49 17:21 32:32 32:39 32:39 36:24:02 08:39 26:18 22:19 06:35 05:46	FG M-A 3-8 3-13 2-4 111-21 3-9 1-3 0-7 3-8 0-1 0-0 26-74	3P M-A 1-3 0-1 1-3 2-8 0-0 0-0 0-3 0-2 0-0 0-0 0-0 0-0 0-0 0-0 0-0	M-A 3-4 3-3 3-9 0-0 0-0 0-0 2-2 0-0 0-0 11-18	OR 4 6 4 3 1 0 0 0 1 0 0 0 0 1 9 19	DR TO 6 10 4 10 2 6 2 5 0 1 3 3 4 4 1 2 0 0 0 0 0 22 41	T PP* 0 0 0 1 0 3 3 2 0 0 0 0 2 1 0 0 0 0 0 0 0 0 0 0 0 0 0	5 4 7 0 0 1 1 1 0 0	10 9 8 24 6 2 0 8 0 0 67	AS 4 0 0 2 4 0 0 0 0 0 18 Te	TO 0 1 0 2 1 1 5 1 1 0 0 12 schr	ST 0 1 1 1 2 0 0 4 4 0 0 0 0 9 mical	Bli 85 2 1 0 1 0 0 0 0 0 4	0 0 0 0 0 1 1 0 0 0 0 0 0 2 1 1 0 0 0 0	+/- 16 19 15 21 12 0 7 9 -2 -2	1 2 3	SPT% FT% Dead I Shoodin at FG% SPT% FT% And FG% SPT% FT% In FG% SPT% FT% SPT% FT% SPT% FT% SPT% FT% SPT% FT% SPT% SPT% SPT% SPT% SPT% SPT% SPT% SP	6-10 Ball Reb ng By P 5-15 2-4 1-6 8-22 0-5 3-4 6-20 1-6 4-5 7-17 1-5 3-3 26-74 4-20 11-18	60.09 sunda: 4 sriod 33.39 50.09 16.79 36.49 0.09 759 30.09 16.79 809 41.29 20.09 35.19 20.09 61.19
Totals  NO. Name 3 Kefke McK 1 Tatyana W 1 Sabrina H 1 Sabrina H 1 Sabrina H 2 Amanda P 12 Amanda P 12 Amanda P 12 Amanda P 13 Amanda P 14 Nae Nae C 15 Blair Green 44 Nae Nae C 16 Totals  Biggest lead  Beest Scoring R	yatt	Min 32:49 17:21 32:132 32:39 33:39 36:24:02 08:39 26:18 22:19 06:35 05:46 UK 20 (4 <sup>th</sup> 1 8(1 <sup>st</sup> 7:	FG M-A 3-8 3-13 2-4 111-21 3-9 1-3 0-7 3-8 0-1 0-0 26-74	3P M-A 1-3 0-1 1-3 2-8 0-0 0-0 0-0 0-0 0-0 0-0 0-0 4-20 Points	M-A 3-4 3-3 3-9 0-0 0-0 0-0 0-0 2-2 0-0 0-0 11-18	0m 4 6 4 3 1 0 0 0 1 1 0 0 0 0 S 8 19	08 TO 6 10 4 10 2 6 2 5 0 1 3 3 4 4 1 2 0 0 0 0 0 0 22 41	T PF	5 4 7 0 0 1 1 1 0 0	10 9 8 24 6 2 0 8 0 0 67	AS 4 0 0 2 4 0 8 0 0 18 Tell by	TO 0 1 0 2 1 1 5 1 1 0 0 12 sohr	ST 0 1 1 1 2 0 4 0 0 0 0	88 2 1 0 0 0 0 0 0 0 0 0 0 0 0 0 0 0 0 0 0	0 0 0 0 0 1 1 0 0 0 0 0 0 2 1 1 0 0 0 0	+/- 16 19 15 21 12 0 7 9 -2 -2	1 2 3	SPT% FT% Dead I Shoodin at FG% SPT% FT% And FG% SPT% FT% In FG% SPT% FT% SPT% FT% SPT% FT% SPT% FT% SPT% FT% SPT% SPT% SPT% SPT% SPT% SPT% SPT% SP	6-10 Ball Reb ng By P 5-15 2-4 1-6 8-22 0-5 3-4 6-20 1-6 4-5 7-17 1-5 3-3 26-74 4-20 11-18	60.09 sunda: 4 sriod 33.39 50.09 16.79 36.49 0.09 759 30.09 16.79 809 41.29 20.09 35.19 20.09 61.19
Totals  NO. Name 3 Kefe MeK 14 Tatyana W 1 Sabrina H 10 Rhyne No. 12 Amanda P 12 Ogochi An 32 Jatda Ropt 5 Blati Great 44 Nax Nax C 34 Emma Kin Team Totals  Biggest lead Beat Scorling R Beat Scorling R Beat Scorling R	yatt	Min 32:49 17:21 21:32 33:439 32:492 08:39 26:18 22:19 06:35 05:46	FG M-A 3-8 3-13 2-4 11-21 3-9 1-3 0-7 3-8 0-1 0-0 26-74	3P MA 1·3 0·1 1·3 2·8 0·0 0·0 0·0 0·0 0·0 0·0 0·0 0	M-A 3-4 3-3 3-9 0-0 0-0 0-0 0-0 0-0 11-18 from yers	0m 4 6 4 3 1 0 0 0 1 1 0 0 0 0 S 8 19	DR TO 6 10 4 10 2 6 10 2 5 5 0 1 3 3 4 4 4 4 1 0 0 0 0 0 0 22 41	T PF	Pe STI	10 9 8 24 6 2 0 8 0 0 67	AS 4 0 0 2 4 0 8 0 0 0 0 18 To	TO 0 1 0 2 1 1 5 1 1 0 0 12 echr	ST 0 1 1 1 2 0 4 0 0 0 0 9 9 mical strict 10	Bli ss 2 1 0 0 0 0 0 0 0 0 0 0 Four icorii sth T 18	0 0 0 0 1 1 0 0 0 0 0 0 0 0 0 0 0 0 0 0	+/- 16 19 15 21 12 0 7 9 -2 -2	1 2 3	SPT% FT% Dead I Shoodin at FG% SPT% FT% And FG% SPT% FT% In FG% SPT% FT% SPT% FT% SPT% FT% SPT% FT% SPT% FT% SPT% SPT% SPT% SPT% SPT% SPT% SPT% SP	6-10 Ball Reb ng By P 5-15 2-4 1-6 8-22 0-5 3-4 6-20 1-6 4-5 7-17 1-5 3-3 26-74 4-20 11-18	60.09 sunda: 4 sriod 33.39 50.09 16.79 36.49 0.09 759 30.09 16.79 809 41.29 20.09 35.19 20.09 61.19
Totals  NO. Name 3 Kefke McK 1 Tatyana W 1 Sabrina H 1 Tatyana W 1 Sabrina H 1 J 2 Ananda P 1 Ogechi Ananda P 2 Jarda Rope 4 Nan Nao C 3 Bair Green 4 Nan Nao C 3 Bair Green 4 Nan Sao C 4 Sabrina H 6	yatt	Min 32:49 17:21 21:32 33:439 32:492 08:39 26:18 22:19 06:35 05:46	FG 8-A 3-8 3-13 3-9 1-3 0-7 3-8 0-1 0-0 26-74	3P M-A 1-3 0-1 1-3 2-8 0-0 0-0 0-0 0-0 0-0 0-0 0-0 4-20 Points	M-A 3-4 3-3 3-9 0-0 0-0 0-0 0-0 0-0 11-18 from yers	0m 4 6 4 3 1 0 0 0 1 1 0 0 0 0 S 8 19	DR TO 6 10 6 10 4 10 2 6 6 2 5 6 0 1 1 1 2 0 0 0 0 0 0 0 0 0 22 41 1 12 2 6 11 2 6 11 2 7 7 7 7 7 7 7 7 7 7 7 7 7 7 7 7 7 7 7	T PF	5 4 7 0 0 1 1 1 0 0 19	10 9 8 24 6 2 0 8 0 0 67	AS 4 0 0 2 4 0 8 0 0 0 0 18 To	TO 0 1 0 2 1 1 5 1 1 0 0 12 echr	ST 0 1 1 1 2 0 4 4 0 0 0 0 9 9 mical 10	Bli ss 2 1 0 0 0 0 0 0 0 0 0 0 Four icorii sth T 18	0 0 0 0 0 1 1 0 0 0 0 0 0 0 0 0 0 0 0 0	+/- 16 19 15 21 12 0 7 9 -2 -2	1 2 3	SPT% FT% Dead I Shoodin at FG% SPT% FT% And FG% SPT% FT% In FG% SPT% FT% SPT% FT% SPT% FT% SPT% FT% SPT% FT% SPT% SPT% SPT% SPT% SPT% SPT% SPT% SP	6-10 Ball Reb ng By P 5-15 2-4 1-6 8-22 0-5 3-4 6-20 1-6 4-5 7-17 1-5 3-3 26-74 4-20 11-18	33.39 50.09 16.79 36.49 0.09 759 30.09 16.79 809 41.29 20.09 1009 35.19 20.09 61.19

LIVESTATS

Notables: This was the 22nd all-time meeting between and Middle Tennessee in women's basketball with UK leading the all-time series in games played, 17-5 ... The Wildcats started the third quarter on a 13-0 run (15-0 counting the final two points of the second quarter), which was UK's biggest of the season and the second run of 10-0 or better this season ... Sabrina Haines hit four 3-pointers in the game tying a career high she set back at Arizona State vs. Oregon.

<u>LIVESTATS</u>

Notables: The Wildcats scored the first eight points of the game – including the first seven from Rhyne Howard ... Kentucky has scored exactly 67 points in each of its first three games this season ... UK had two players grab 10 or more rebounds tonight – McKinney with 10 and Wyatt with 10 – marking the first time UK has had two players record double-digit rebounds since Evelyn Akhator and Taylor Murray accomplished the feat at LSU in January 2017.



# **2019-20 GAME REVIEWS**

4

# KENTUCKY 50, VIRGINIA 47 - FINAL

# Nov. 16, 2019 • Charlottesville, Va. (JPJ Arena)

# | County | C

E

# KENTUCKY 79, MOREHEAD STATE 54 - FINAL

# Nov. 21, 2019 • Lexington, Ky. (Memorial Coliseum)

									ketball												Same Tirr	
									ıd St												Game Du	tration:
NCAL	7					11			morial 0				gton								Action	ance.
	Pic .						2	019-20	) Wome	en's I	Basket	bal				Office	ata . D.	marks 6		s. Felicis C	vistas Mar	
forehead	G+ . 54		D.	cord: 2												Ome	###: D	everly r	JODEIT.	s, rece u	inteer, iney	YETHER C
ioi eneuo	UL - 54			FG	3P	FT	De	bou	nde	Fo	ule					Rν	cks			Shootin	n Ry Pr	oriod
NO. Nan	ne		Min	M-A	M-A	M-A					FD	TP	AS	то	ST	BS	BA	+/-	. 10		2.9	22
	Johnson	F	25:34	1-3	0-0	1-2	0	5	5	2	1	3	0	3	0	0	1	-19	1.	3PT%	1.4	25
	esa Avery	F	21:39	0-3	0-0	6-6	3	5	8	1		6	1	0	1	1	0	-15		FT%	8-9	88.
	una Jackson	G	22:34	3-9	0-4	4-4	0	4	4	2		10	1	3	0	0	3	-18	201	d FG%	3-8	37.
	Kirkwood	G	16:08	1-3	0-0	1-1	2	6	8	5		3	0	6	1	2	0	-13		3PT%	0.2	0
	eita Chappel	G	13:55	0-0	0-0	0-0	0	0	0	1	0	0	1	2	0	0	0	-7		FT%	56	83.
4 Ton	niyah Alford		29:55	4-9	0-0	3-4	3	5	8	1	5	11	1	2	1	0	1	-18	ord	FG%	7.16	43
00 Alys	sa Nieves		21:40	2-10	1-5	3-3	0	1	1	2	1	8	1	0	1	0	0	-13	Г	3PT%	2.5	40.
5 Mac	kenzie Schwarber		20:23	0-1	0-0	0-0	0	3	3	2	2	0	0	5	0	0	0	-11		FT%	3-3	10
24 Jaz	zmyn Elston		17:49	4-8	2-5	1-4	1	0	1	2	2	11	0	2	1	0	1	-2	eth	FG%	4:14	28.
	andra Humphries		10:22	1-1	0-0	0-0	1	4	5	1	0	2	0	1	0	1	0	-9	Г	3PT%	0.3	-0
3 Mch	nale Grant		00:01	0-0	0-0	0-0	0	0	0	0	0	0	0	0	0	0	0	0		FT%	3.6	5
Team							0	0	0			0		1					GN	A FG%	16-47	34.
Totals				16-47	3-14	19-24	10	33	43	19	20	54	5	25	5	4	6	-25		3PT%	3-14	21.
													Ti	echn	ical	Fou	le:N	ONE		FT%	19-24	79.
NO. Nan			Min	M-A	M-A	M-A		R DR		PF		_	-	-	-	BS	BA		180		9-19	47.
	e McKinney	F		3-4	0-0	0-0	1		2	1	0	6	0	0	1	4	0	31		3PT%	4-6	66.
	rana Wyatt rina Haines	F	19:37	5-7	0-0 3-7	0-3	2		8	1	1	10	0	0	0	1	0	21		FT%	5-10	5
	nna Haines ne Howard	G	29:01	9-20	5-11	1-2	3			3	3	14	3	0	4	0	0	35 21	2 <sup>n1</sup>	d FG%	9-18	50.0
	ne Howard anda Paschal	G	29:29	1-6	1-3	0-0	2		6	2	2	3	8	1	0	1	0	11		3PT%	3-10	30.
	r Green	G	26:15	3-9	1-5	5-8	1		2	2	5	12		3	2	0	1	3	ard	FT%	0-1	
	la Roper		24:17	3-9	1-3	0-0	l i		1	4	2	7	4	0	0	0	0	7	3,0	FG% 3PT%	8-17 4-8	47. 50.
	Nae Cole		09:38	0-4																		50.
					0-0	1-2	10	1	1	2	2	1		1		0	2	-6				
	ma King		08:55	0-4	0-0	0-0	0		1	2	2	1 0	0		0	0	2	-6 2	***	FT%	3.6	
34 Emr			08:55					0	0		0	1	0	1	0				4th	FG%	3-19	15.
34 Emr	ma King echi Anyagaligbo			0-4	0-3	0-0	0	0		2	0	1 0	0	1 0	0	0	0	2	4 <sup>th</sup>			
34 Emr				0-4	0-3	0-0	0	0	1 4	2	0	1 0 2	0 1 0	0 0	0	0	0	2	ľ	FG% 3PT% FT%	3-19 0-8	15. 0. 10
34 Emr 21 Oge Team				0-4	0-3	0-0	0	0 1	1 4	2	0	1 0 2	0 1 0	0 0	0 0 0	0	0	2 0 25	4 <sup>th</sup>	FG% 3PT% FT%	3-19 0-8 2-2	15. 0. 10 39.
34 Emr 21 Oge Team				0-4	0-3	0-0	0	0 1	1 4	2	0	1 0 2	0 1 0	0 0	0 0 0	0	0 0	2 0 25	ľ	FG% 3PT% FT%	3-19 0-8 2-2 29-73	15. 0. 10 39. 34.
34 Emr 21 Oge Team				0-4	0-3	0-0	0	0 1	1 4	2	0	1 0 2	0 1 0	0 0	0 0 0	0	0 0	2 0 25	ľ	FG% 3PT% FT% 4 FG% 3PT% FT%	3-19 0-8 2-2 29-73 11-32	15. 0. 10 39. 34. 52.
34 Emr 21 Oge Team				0-4 1-1 29-73	0-3 0-0	0-0 0-0	0 0 3	0 0 1 1 1 1 5 22	1 4 37	2 20	0 0 19	1 0 2 0 79	0 1 0 18 Te	1 0 0 0 6	0 0 0	0 0 <b>Fou</b>	0 0 4 Is: N	2 0 25	ľ	FG% 3PT% FT% 4 FG% 3PT% FT%	3-19 0-8 2-2 29-73 11-32 10-19	15. 0. 10 39. 34. 52.
34 Emr 21 Oge Team	echi Anyagaligbo	00) 3	09:52	0-4 1-1 29-73	0-3 0-0 11-32 Points	0-0 0-0	0 0 3	0 0 1 1 1 1 5 22	1 4 37	2 20	0 0 19	1 0 2 0 79	0 1 0 18 To	1 0 0 0 6 echn	0 0 0 7 ical	0 0 Fou	0 0 4 4 Is: N	2 0 25	ľ	FG% 3PT% FT% 4 FG% 3PT% FT%	3-19 0-8 2-2 29-73 11-32 10-19	15. 0. 10 39. 34. 52.
34 Emr 21 Oge Team Totals	MSU lead 0 (1 <sup>st</sup> 10:		09:52 UK	0-4 1-1 29-73	0-3 0-0 11-32 Points	0-0 0-0	0 0 3	0 0 1 1 1 1 5 22 MSU 9	1 4 37	2 2	0 0 19	1 0 2 0 79	0 1 0 18 Te	1 0 0 0 6 echn	0 0 0 7 ical	0 0 Fou	0 0 4 4 Is: N	2 0 25	ľ	FG% 3PT% FT% 4 FG% 3PT% FT%	3-19 0-8 2-2 29-73 11-32 10-19	15. 0. 10 39. 34. 52.
34 Emr 21 Oge Team Totals Biggest I	MSU lead 0 (1 <sup>st</sup> 10: uring Run 7(3 <sup>st</sup> 12:	25)	09:52 UK	0-4 1-1 29-73	0-3 0-0 11-32 Points Turno	0-0 0-0 10-19	0 0 3	0 0 1 1 5 22 MSU 9	1 4 37 UK 35 26	200	0 0 19	1 0 2 0 79	0 1 0 18 To	1 0 0 6 echn	0 0 0 7 ical	6 Fou	0 0 4 4 Is: N	2 0 25	ľ	FG% 3PT% FT% 4 FG% 3PT% FT%	3-19 0-8 2-2 29-73 11-32 10-19	15. 0. 10 39. 34. 52.
34 Emr 21 Oge Team Totals	MSU lead 0 (1 <sup>st</sup> 10: sring Run 7(3 <sup>st</sup> 1:2 anges		09:52 UK	0-4 1-1 29-73 :11)	0-3 0-0 11-32 Points Turno	0-0 0-0 10-19	0 0 3	0 0 1 1 1 1 5 22 MSU 9	1 4 37	2 20	0 0 19	1 0 2 0 79	0 1 0 18 To by F st 2r 3 1	0 0 0 6 echn	0 0 0 7 ical d Si	6 Fou	0 0 4 Is::N	2 0 25	ľ	FG% 3PT% FT% 4 FG% 3PT% FT%	3-19 0-8 2-2 29-73 11-32 10-19	15. 0. 10 39. 34. 52.

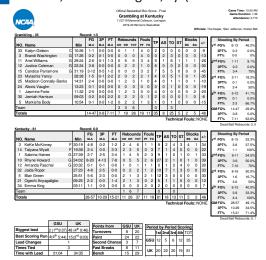
# EVENTATS

**Notables:** The Wildcats finished the win 50-47, marking the first time UK has scored 50 points or fewer in a win since defeating Louisville Dec. 2, 2012 ... UK forced 22 turnovers in the game and have forced 20 turnovers or more in every game this season ... This was the second all-time meeting between Kentucky and Virginia in women's basketball with UK holding a 2-0 lead ... The Wildcats lost the tip for the first time this season.

6

# KENTUCKY 81, GRAMBLING STATE 35 - FINAL

# Nov. 26, 2019 • Lexington, Ky. (Memorial Colisuem)



# ET LIVESTATS

Notables: This was the 37th all-time meeting between Kentucky and Morehead State in women's basketball ... UK leads the all-time series 32-5, including 22-1 in Lexington ... UK has won 15 games in a row against the Eagles ... UK scored a season high 79 points behind a season-high 39.7 percent from the field ... UK had a season-high 18 assists in the game and a season-low six turnovers

7

# KENTUCKY 81, AUSTIN PEAY 52 - FINAL

# Dec. 1, 2019 • Lexington, Ky. (Memorial Coliseum)

	,							٠,	_		,		•		•							
							Offici	ial Ba:	sketba	ell Bo	Score	e-Fi	inal								Game Tir	
							Au	stin	Pea	y at	Kent	tuci	ky								Game Du	ration: lance: 3
NCZZ											eum, L										Attend	lance: 2
W. Mary								2019-2	20 Wor	men's	Basket	but										
																	Offi	cials: F	elci	a Grinter, Eri	ic Baker, E	Sanca E
Austin Peay - 52			Rec	ord: 5-2	2																	
				FG	3P	FT	Rel	bour	nds	Fou	is _	р	AS	то	ST	Blo	cks	+/-	Г	Shootin	ng By Po	eriod
NO. Name		1	Min	M-A	M-A	M-A	OR	DR '	TOT	PF	FD	۲,	AS	10	51	BS	BA	+/-	1	st FG%	7-18	38.9
4 Arielle Gonz	alez-Varner	F 1	19:38	1-4	0-0	0-0	3	1	4	4	1 2	2	2	1	1	0	0	-27	П	3PT%	3-5	60.0
00 Tahanee Be	nnell	G 1	7:58	1-7	1-5	0-0	0	2	2	4	1 3	3	3	4	2	0	2	-20	П	FT%	0.0	
14 Ella Sawver		G 2	22:02	1-4	0-1	0-0	0	2	2	3	2 :	2	2	4	0	0	0	-16	,	nd FG%	3-16	18.
15 Kasev Kidw	ell	G 2	21:08	1-4	1-2	1-2	1	2	3	2	2 4	4	3	4	1	0	0	-20	1	3PT%	0.6	0.
23 Maggie Kno			23:49	4-6	3-4	0-0	0	2	2		0 1		0	2	1	0	0	-27	П	FT%	0.0	
11 D'Shara Boo		0	9:55	1-4	0-0	0-1	2	3	5	0	1 2		0	0	0	0	1	-7	Η.	nd FG%	3.13	23
22 Shav-Lee Ki			22-17	1-5	0-4	0-0	0	2	2		0 3		0	2	1	0	0	-14	3			
24 Kelen Kenni	iby		12:58	1-3	0-0	1-2	2	1	3		2 3		1	1	0	0	1	4	П	3PT%	2.9	22
33 Brandi Ferb			12:08	2-8	1-3	1-2	1	1	2	2	1 6		2	2	1	0	1	-6	L	FT%	2-4	5
2 Nieia Crawfe			16:28	1-3	0-0	0-0	0	0	0		0 2		0	1	0	0	0	-6 -7	4	th FG%	8-17	47.
				6-13				0	2			3	1						П	3PT%	2-6	33.
32 Brianah Fert			16:00		1-5	0-0	2			0				0	1	0	0	-6	П	FT%	1-3	33.
5 Myah Leflon	9	0	6:27	1-3	0-2	0-0	0	1	1	0			0	0	0	0	0	1	G	M FG%	21-64	32
Team							1	2	3					1					П	3PT%	7-26	26.
Totals				21-64	7-26	3-7	12	19	31	21	11 5	2	14	22	8	0	5	-29	П	FT%	3-7	42
entucky - 81			Rec	ord: 7-l	3P	FT	R	ebou	ınds	Fo	uls .	***		chn	_		ls::N		Г	Shootin	ng By Pe	
		Τ.		FG	3P							ΤP	AS	TO	ST	Blo	ocks	e/-	Е	Shootin	ng By Pe	eriod
NO. Name	meu		Min	FG M-A	3P M-A	M-A	OR	DR	тот	PF	FD		AS	то	ST	Blo	cks BA	4/-	1	Shootin	ng By Po	eriod 50
NO. Name 3 KeKe McKir		F 2	Min 28:30	FG M-A 5-7	3P M-A 0-2	M-A 2-5	OR 1	DR 3	тот	2	FD 5	12	AS 2	то	ST 1	Blo BS	BA 0	+/- 16	1	Shootin st FG% 3PT%	ng By Po 10-20 1-3	50. 33.
NO. Name 3 KeKe McKir 21 Ogechi Any:	agaligbo	F 2	Min 28:30 22:57	FG M-A 5-7 5-9	3P M-A 0-2 0-0	M-A 2-5 0-0	OR 1	3 7	4 8	2	5 0	12 10	<b>AS</b> 2 1	TO 3 4	ST 1	Blo BS 0	BA 0 0	+/- 16 20	ľ	Shootin st FG% 3PT% FT%	10-20 1-3 3-5	50. 33. 6
NO. Name 3 KeKe McKir 21 Ogechi Any: 1 Sabrina Hair	agaligbo nes	F 2	Min 28:30 22:57 28:28	FG M-A 5-7 5-9 4-7	3P M-A 0-2 0-0 1-3	M-A 2-5 0-0 1-2	1 1 3	3 7 6	4 8 9	2 1 1	5 0 3	12 10 10	AS 2 1 3	TO 3 4 2	ST 1 1 3	Blc 88 0 1	BA 0 0	4/- 16 20 34	ľ	Shootin #FG% 3PT% FT% and FG%	10-20 1-3 3-5 9-16	50. 33. 6
NO. Name 3 KeKe McKir 21 Ogechi Any: 1 Sabrina Hair 10 Rhyne How:	agaligbo nes ard	F 2 F 2 G 2 G 3	Min 28:30 22:57 28:28 90:03	FG M-A 5-7 5-9 4-7 6-14	3P M-A 0-2 0-0 1-3 2-6	M-A 2-5 0-0 1-2 0-0	1 1 3	3 7 6 3	4 8 9 4	2 1 1 1	5 0 3 2	12 10 10 14	2 1 3	TO 3 4 2 2	ST 1 1 3 2	Blc 88 0 1 0 3	0 0 0 0	+/- 16 20 34 22	ľ	Shootin st FG% 3PT% FT% and FG% 3PT%	10-20 1-3 3-5 9-16 2-5	50. 33. 6 56. 40.
NO. Name 3 KeKe McKir 21 Ogechi Any: 1 Sabrina Hair 10 Rhyne How: 12 Amanda Pa:	agaligbo nes ard	F 2 F 2 G 3 G 3	Min 28:30 22:57 28:28 90:03 28:14	FG M-A 5-7 5-9 4-7 6-14 2-8	3P M-A 0-2 0-0 1-3 2-6 0-1	M-A 2-5 0-0 1-2 0-0 3-4	1 1 3 1 3	3 7 6 3 6	4 8 9 4 9	2 1 1 1 0	5 0 3 2 3	12 10 10 14 7	2 1 3 3 6	3 4 2 2	ST 1 1 3 2 0	Blo 88 0 1 0 3	0 0 0 0 0	+/- 16 20 34 22 31	2	Shootin If FG% 3PT% FT% and FG% 3PT% FT%	10-20 1-3 3-5 9-16 2-5 1-1	50. 33. 6 56. 40.
NO. Name 3 KeKe McKir 21 Ogechi Any: 1 Sabrina Hair 10 Rhyne How: 12 Amanda Pa: 32 Jaida Roper	agaligbo nes ard	F 2 G 2 G 3 G 2	Min 28:30 22:57 28:28 90:03 28:14 23:57	FG M-A 5-7 5-9 4-7 6-14 2-8 4-4	3P M-A 0-2 0-0 1-3 2-6 0-1 1-1	M-A 2-5 0-0 1-2 0-0 3-4 1-3	1 1 3 1 3 0	3 7 6 3 6	4 8 9 4 9	2 1 1 1 0 1	5 0 3 2 3 4	12 10 10 14 7	2 1 3 6 4	3 4 2 2 0 3	ST 1 1 3 2 0	Bio 88 0 1 0 3 1	0 0 0 0 0 0	+/- 16 20 34 22 31 3	2	Shooting FG% SPT% FG% SPT% FG% SPT% FG% FG% FG% FG% FG% FG% FG% FG% FG% FG	10-20 1-3 3-5 9-16 2-5 1-1 6-12	50. 33. 6 56. 40. 10
NO. Name 3 KeKe McKir 21 Ogechi Any: 1 Sabrina Haii 10 Rhyne How: 12 Amanda Pa: 32 Jaida Roper 5 Blair Green	agaligbo nes ard schal	F 2 F 2 G 2 G 3 G 2	Min 28:30 22:57 28:28 30:03 28:14 23:57 22:31	FG M-A 5-7 5-9 4-7 6-14 2-8 4-4 4-6	3P M-A 0-2 0-0 1-3 2-6 0-1 1-1 0-0	M-A 2-5 0-0 1-2 0-0 3-4 1-3 0-0	1 1 3 1 3 0 0	3 7 6 3 6 1	4 8 9 4 9 1	2 1 1 1 0 1	5 0 3 2 3 4	12 10 10 14 7 10 8	2 1 3 6 4 2	TO 3 4 2 2 0 3 2	ST 1 1 3 2 0 1	Blo BS 0 1 0 3 1 0 0	0 0 0 0 0 0	4/- 16 20 34 22 31 3	2	Shooting FG% SPT% FT% SPT% FT% FG% SPT% SPT% SPT% SPT% SPT% SPT% SPT% SPT	10-20 1-3 3-5 9-16 2-5 1-1 6-12 1-4	50. 33. 6 56. 40. 10 50.
NO. Name 3 KeKe McKir 21 Ogechi Any: 1 Sabrina Hair 10 Rhyne How: 12 Amanda Pa: 32 Jaida Roper 5 Blair Green 44 Nae Nae Co	agaligbo nes ard schal	F 2 G 2 G 3 G 2 2	Min 28:30 22:57 28:28 90:03 28:14 23:57 22:31 17:45	FG M-A 5-7 5-9 4-7 6-14 2-8 4-4 4-6 3-4	3P M-A 0-2 0-0 1-3 2-6 0-1 1-1 0-0 0-0	M-A 2-5 0-0 1-2 0-0 3-4 1-3 0-0 1-2	08 1 1 3 1 3 0 0	3 7 6 3 6 1 1 1	4 8 9 4 9 1 1	2 1 1 1 0 1 1 3	5 0 3 2 3 4 2	12 10 10 14 7 10 8 7	2 1 3 3 6 4 2	TO 3 4 2 2 0 3 2	ST 1 1 3 2 0 1 0	Bic 88 0 1 0 3 1 0 0 0	0 0 0 0 0 0 0	+/- 16 20 34 22 31 3 9 6	3	Shooting FG% SPT% FT% SPT% FT% FG% SPT% FT% FG% SPT% FT% FF% FT% FT% FT% FT% FT% FT% FT% F	10-20 1-3 3-5 9-16 2-5 1-1 6-12	50. 33. 6 56. 40. 10 50.
NO. Name 3 KeKe McKir 21 Ogechi Any: 1 Sabrina Hai: 10 Rhyne How: 12 Amanda Pa: 32 Jaida Roper 5 Blair Green 44 Nae Nae Co 34 Emma King	agaligbo nes ard schal	F 2 G 2 G 3 G 2 2	Min 28:30 22:57 28:28 30:03 28:14 23:57 22:31	FG M-A 5-7 5-9 4-7 6-14 2-8 4-4 4-6	3P M-A 0-2 0-0 1-3 2-6 0-1 1-1 0-0	M-A 2-5 0-0 1-2 0-0 3-4 1-3 0-0	08 1 1 3 1 3 0 0 0	3 7 6 3 6 1 1 1 0	4 8 9 4 9 1 1 1 0	2 1 1 1 0 1	5 0 3 2 3 4 2 1 1	12 10 10 14 7 10 8 7	2 1 3 6 4 2	3 4 2 2 0 3 2 1	ST 1 1 3 2 0 1	Blo BS 0 1 0 3 1 0 0	0 0 0 0 0 0	4/- 16 20 34 22 31 3	3	Shooting FG% SPT% FT% SPT% FT% FG% SPT% SPT% SPT% SPT% SPT% SPT% SPT% SPT	10-20 1-3 3-5 9-16 2-5 1-1 6-12 1-4	50.1 33.1 6 56.1 40.1 10 50.1 25.1
NO. Name 3 KeKe McKir 21 Ogechi Any: 1 Sabrina Hai: 10 Rhyne How: 12 Amanda Pa: 32 Jaida Roper 5 Blair Green 44 Nae Nae Co 34 Emma King	agaligbo nes ard schal	F 2 G 2 G 3 G 2 2	Min 28:30 22:57 28:28 90:03 28:14 23:57 22:31 17:45	FG M-A 5-7 5-9 4-7 6-14 2-8 4-4 4-6 3-4 1-1	3P M-A 0-2 0-0 1-3 2-6 0-1 1-1 0-0 0-0	M-A 2-5 0-0 1-2 0-0 3-4 1-3 0-0 1-2 1-1	1 1 3 1 3 0 0 0 0	3 7 6 3 6 1 1 1 0	4 8 9 4 9 1 1 1 0	2 1 1 1 0 1 1 3	5 0 3 2 3 4 2 1 1	12 10 10 14 7 10 8 7 3	2 1 3 3 6 4 2 0 0	3 4 2 2 0 3 2 1 0	ST 1 1 3 2 0 1 0 0	Blo 85 0 1 0 3 1 0 0 0 0	0 0 0 0 0 0 0	+/- 16 20 34 22 31 3 9 6 4	3	Shootin  IFG%  3PT%  FT%  ad FG%  3PT%  FT%  d FG%  3PT%  FT%	10-20 1-3 3-5 9-16 2-5 1-1 6-12 1-4 3-7	50. 33. 6 56. 40. 10 50. 25. 42. 75.
NO. Name  3 KeKe McKir 21 Ogechi Any. 1 Sabrina Hair 10 Rhyne How: 12 Amanda Pa: 32 Jaida Roper 5 Blair Green 4 Nae Nae Co 34 Emma King	agaligbo nes ard schal	F 2 G 2 G 3 G 2 2	Min 28:30 22:57 28:28 90:03 28:14 23:57 22:31 17:45	FG M-A 5-7 5-9 4-7 6-14 2-8 4-4 4-6 3-4	3P M-A 0-2 0-0 1-3 2-6 0-1 1-1 0-0 0-0	M-A 2-5 0-0 1-2 0-0 3-4 1-3 0-0 1-2	1 1 3 1 3 0 0 0 0	3 7 6 3 6 1 1 1 0	4 8 9 4 9 1 1 1 0	2 1 1 1 0 1 1 3	5 0 3 2 3 4 2 1 1	12 10 10 14 7 10 8 7	2 1 3 3 6 4 2	3 4 2 2 0 3 2 1	ST 1 1 3 2 0 1 0	Bic 88 0 1 0 3 1 0 0 0	0 0 0 0 0 0 0	+/- 16 20 34 22 31 3 9 6	3	Shooting FG% SPT% FT% SPT% SPT% FT% SPT% SPT% FT% SPT% FT% SPT% FT% SPT% FT% SPT% SPT% FT% SPT% FT% SPT% FT% SPT% FT% SPT% FT% SPT% FT% SPT% SPT% SPT% FT% SPT% SPT% SPT% SPT% SPT% SPT% SPT% SP	10-20 1-3 3-5 9-16 2-5 1-1 6-12 1-4 3-7 9-12	50. 33. 6 56. 40. 10 50. 25. 42. 75.
NO. Name  3 KeKe McKir 21 Ogechi Any. 1 Sabrina Hair 10 Rhyne How: 12 Amanda Pa: 32 Jaida Roper 5 Blair Green 4 Nae Nae Co 34 Emma King	agaligbo nes ard schal	F 2 G 2 G 3 G 2 2	Min 28:30 22:57 28:28 90:03 28:14 23:57 22:31 17:45	FG M-A 5-7 5-9 4-7 6-14 2-8 4-4 4-6 3-4 1-1	3P M-A 0-2 0-0 1-3 2-6 0-1 1-1 0-0 0-0	M-A 2-5 0-0 1-2 0-0 3-4 1-3 0-0 1-2 1-1	1 1 3 1 3 0 0 0 0	3 7 6 3 6 1 1 1 0	4 8 9 4 9 1 1 1 0	2 1 1 1 0 1 1 3 1	5 0 3 2 3 4 2 1 1	12 10 10 14 7 10 8 7 3	2 1 3 3 6 4 2 0 0	TO 3 4 2 2 0 3 2 1 0 1 18	ST 1 1 3 2 0 1 0 0 0 0	Bic 88 0 1 0 3 1 0 0 0 0	0 0 0 0 0 0 0 0 0 0 0 0 0 0 0 0 0 0 0	+/- 16 20 34 22 31 3 9 6 4	3' 4'	Shootin  IF G%  3PT%  FT%  IN FT%	9-16 2-5 1-1 6-12 1-4 3-7 9-12 0-1	50. 33. 6 56. 40. 10 50. 25. 42. 75. 5
NO. Name  3 KeKe McKir 21 Ogechi Any. 1 Sabrina Hair 10 Rhyne How: 12 Amanda Pa: 32 Jaida Roper 5 Blair Green 4 Nae Nae Co 34 Emma King	agaligbo nes ard schal	F 2 G 2 G 3 G 2 2	Min 28:30 22:57 28:28 90:03 28:14 23:57 22:31 17:45	FG M-A 5-7 5-9 4-7 6-14 2-8 4-4 4-6 3-4 1-1	3P M-A 0-2 0-0 1-3 2-6 0-1 1-1 0-0 0-0	M-A 2-5 0-0 1-2 0-0 3-4 1-3 0-0 1-2 1-1	08 1 1 3 1 3 0 0 0 0	3 7 6 3 6 1 1 1 0	4 8 9 4 9 1 1 1 0	2 1 1 1 0 1 1 3 1	5 0 3 2 3 4 2 1 1	12 10 10 14 7 10 8 7 3	2 1 3 3 6 4 2 0 0	TO 3 4 2 2 0 3 2 1 0 1 18	ST 1 1 3 2 0 1 0 0 0 0	Bic 88 0 1 0 3 1 0 0 0 0	0 0 0 0 0 0 0 0 0 0 0 0 0 0 0 0 0 0 0	+/- 16 20 34 22 31 3 9 6 4	3' 4'	Shootin  IF G%  3PT%  FT%  IN FT%	ng By Pe 10-20 1-3 3-5 9-16 2-5 1-1 6-12 1-4 3-7 9-12 0-1 2-4	50. 33. 6 56. 40. 10 50. 25. 42. 75. 0.
NO. Name  3 KeKe McKir 21 Ogechi Any. 1 Sabrina Hair 10 Rhyne How: 12 Amanda Pa: 32 Jaida Roper 5 Blair Green 4 Nae Nae Co 34 Emma King	agaligbo nes ard schal	F 2 G 2 G 3 G 2 2	Min 28:30 22:57 28:28 90:03 28:14 23:57 22:31 17:45	FG M-A 5-7 5-9 4-7 6-14 2-8 4-4 4-6 3-4 1-1	3P M-A 0-2 0-0 1-3 2-6 0-1 1-1 0-0 0-0	M-A 2-5 0-0 1-2 0-0 3-4 1-3 0-0 1-2 1-1	08 1 1 3 1 3 0 0 0 0	3 7 6 3 6 1 1 1 0	4 8 9 4 9 1 1 1 0	2 1 1 1 0 1 1 3 1	5 0 3 2 3 4 2 1 1	12 10 10 14 7 10 8 7 3	2 1 3 3 6 4 2 0 0	TO 3 4 2 2 0 3 2 1 0 1 18	ST 1 1 3 2 0 1 0 0 0 0	Bic 88 0 1 0 3 1 0 0 0 0	0 0 0 0 0 0 0 0 0 0 0 0 0 0 0 0 0 0 0	+/- 16 20 34 22 31 3 9 6 4	3' 4'	Shootin  1 FG% 3PT% FT% 10 FG% 3PT% FT% 3PT% FT% 11 FG% 3PT% 5T% 15 FG% 3PT% 5T% 16 FG% 3PT% 17 FG% 3PT% 5T% 18 FG% 18 FG%	10-20 1-3 3-5 9-16 2-5 1-1 6-12 1-4 3-7 9-12 0-1 2-4 34-60	50. 33. 6 56. 40. 10 50. 25. 42 75. 0. 56. 30.
NO. Name 3 KeKe McKir 21 Ogechi Any. 1 Sabrina Hair 10 Rhyne How: 12 Amanda Pa: 32 Jaida Roper 5 Blair Green 44 Nae Nae Co 34 Emma King	agaligbo nes ard schal	F 2 G 2 G 3 G 2 2	Min 28:30 22:57 28:28 90:03 28:14 23:57 22:31 17:45	FG M-A 5-7 5-9 4-7 6-14 2-8 4-4 4-6 3-4 1-1	3P M-A 0-2 0-0 1-3 2-6 0-1 1-1 0-0 0-0	M-A 2-5 0-0 1-2 0-0 3-4 1-3 0-0 1-2 1-1	08 1 1 3 1 3 0 0 0 0	3 7 6 3 6 1 1 1 0	4 8 9 4 9 1 1 1 0	2 1 1 1 0 1 1 3 1	5 0 3 2 3 4 2 1 1	12 10 10 14 7 10 8 7 3	2 1 3 3 6 4 2 0 0	TO 3 4 2 2 0 3 2 1 0 1 18	ST 1 1 3 2 0 1 0 0 0 0	Bic 88 0 1 0 3 1 0 0 0 0	0 0 0 0 0 0 0 0 0 0 0 0 0 0 0 0 0 0 0	+/- 16 20 34 22 31 3 9 6 4	3' 4'	Shootin of FG% SPT% FT% SPT% FT% SPT% FT% SPT% FT% SPT% FT% SPT% FF% SPT% SPT% FT% SPT% FT% SPT% FT% SPT% FT% SPT% FT%	10-20 1-3 3-5 9-16 2-5 1-1 6-12 1-4 3-7 9-12 0-1 2-4 34-60 4-13	50. 33. 6 56. 40. 10 50. 25. 42. 75. 0. 56. 30. 52.
NO. Name 3 KeKe McKir 21 Ogechi Any. 1 Sabrina Hair 10 Rhyne How: 12 Amanda Pa: 32 Jaida Roper 5 Blair Green 44 Nae Nae Co 34 Emma King	agaligbo nes ard schal	F 2 G 2 G 3 G 2 2	Min 28:30 22:57 28:28 90:03 28:14 23:57 22:31 17:45	FG M-A 5-7 5-9 4-7 6-14 2-8 4-4 4-6 3-4 1-1	3P M-A 0-2 0-0 1-3 2-6 0-1 1-1 0-0 0-0 0-0	8-A 2-5 0-0 1-2 0-0 3-4 1-3 0-0 1-2 1-1	08 1 1 1 3 1 3 0 0 0 0 0	3 7 6 3 6 1 1 1 0 3	101 4 8 9 4 9 1 1 1 0 3 40	2 1 1 1 1 0 1 1 1 3 1	FD 5 0 3 2 3 4 2 1 1 1 21 1	12 10 10 14 7 10 8 7 3 0	AS 2 1 3 3 6 4 2 0 0 0	TO 3 4 2 2 0 3 2 1 0 1 18 echn	ST 1 1 3 2 0 1 0 0 0 0 8 ical	Bio 88 0 1 0 3 1 0 0 0 0 0 Foul	0 0 0 0 0 0 0 0 0 0 0 0 0	+/- 16 20 34 22 31 3 9 6 4	3' 4'	Shootin of FG% SPT% FT% SPT% FT% SPT% FT% SPT% FT% SPT% FT% SPT% FF% SPT% SPT% FT% SPT% FT% SPT% FT% SPT% FT% SPT% FT%	10-20 1-3 3-5 9-16 2-5 1-1 6-12 1-4 3-7 9-12 0-1 2-4 34-60 4-13 9-17	50.1 33.3 60.56.3 40.1 100.50.1 25.1 75.1 0.1 56.3 30.1,52.1
NO. Name  3 Keke McKir 21 Ogechi Any: 1 Sabrina Kinyane How: 10 Rityne How: 12 Amanda Pa: 23 Jaida Roper 5 Blair Green 4 Nae Nae Cd 34 Emma King Team Totals	agaligbo es ard schal	F 2: F 2: G 2: G 3: G 2: 2: 2: 0: 0: 0: 0: 0: 0: 0: 0: 0: 0: 0: 0: 0:	Min 28:30 22:57 28:28 30:03 28:14 23:57 22:31 17:45 17:35	FG M-A 5-7 5-9 4-7 6-14 2-8 4-4 4-6 3-4 1-1	3P M-A 0-2 0-0 1-3 2-6 0-1 1-1 0-0 0-0 0-0	8-A 2-5 0-0 1-2 0-0 3-4 1-3 0-0 1-2 1-1	08 1 1 1 3 1 3 0 0 0 0 0	3 7 6 3 6 1 1 1 0 3 3 31	101 4 8 9 4 9 1 1 1 0 3 40	PF 2 1 1 1 1 0 1 1 1 3 1 1 1 1 1 1 1 1 1 1 1	FD 5 0 3 2 2 3 4 2 1 1 1 Period	12 10 10 14 7 10 8 7 3 0	2 1 3 3 6 4 2 0 0 0 21 Te	TO 3 4 2 2 0 3 2 1 0 1 18 echn	ST 1 1 3 2 0 1 0 0 0 0 0 8 ical	Blo 88 0 1 0 3 1 0 0 0 0 Foul	0 0 0 0 0 0 0 0 0 0 0 0 0 0 0 0 0 0 0	+/- 16 20 34 22 31 3 9 6 4	3' 4'	Shootin of FG% SPT% FT% SPT% FT% SPT% FT% SPT% FT% SPT% FT% SPT% FF% SPT% SPT% FT% SPT% FT% SPT% FT% SPT% FT% SPT% FT%	10-20 1-3 3-5 9-16 2-5 1-1 6-12 1-4 3-7 9-12 0-1 2-4 34-60 4-13 9-17	50. 33. 6 56. 40. 10 50. 25. 42. 75. 0. 56. 30. 52.
NO. Name  3 Keke McKir 21 Ogechi Anyi 1 Sabrina Kiri 10 Rhyne Howi 12 Amanda Pai 23 Jaida Roper 5 Blair Green 41 Nae Nae Co 34 Emma King Team Totals	agaligbo ses and schal le  AP 0 (1st 10:00)	F 2 F 2 G 2 G 3 G 2 2 2 0 0	Min 28:30 22:57 28:28 30:03 28:14 33:57 22:31 17:45 17:45 17:45	FG M-A 5-7 5-9 4-7 6-14 2-8 4-4 4-6 3-4 1-1 34-60	3P M-A 0-2 0-0 1-3 2-6 0-1 1-1 0-0 0-0 0-0 4-13	8-A 2-5 0-0 1-2 0-0 3-4 1-3 0-0 1-2 1-1	08 1 1 1 3 1 3 0 0 0 0 0	3 7 6 3 6 1 1 1 0 3 3 31	101 4 8 9 4 9 1 1 1 1 0 3 40	2 1 1 1 1 0 1 1 3 1 1 1 1	FD 5 0 3 2 2 3 4 2 1 1 1 Period	12 10 10 14 7 10 8 7 3 0	AS 2 1 3 3 6 4 2 0 0 0	TO 3 4 2 2 0 3 2 1 0 1 18 echn	ST 1 1 3 2 0 1 0 0 0 0 8 ical	Bio 88 0 1 0 3 1 0 0 0 0 0 Foul	0 0 0 0 0 0 0 0 0 0 0 0 0 0 0 0 0 0 0	+/- 16 20 34 22 31 3 9 6 4	3' 4'	Shootin of FG% SPT% FT% SPT% FT% SPT% FT% SPT% FT% SPT% FT% SPT% FF% SPT% SPT% FT% SPT% FT% SPT% FT% SPT% FT% SPT% FT%	10-20 1-3 3-5 9-16 2-5 1-1 6-12 1-4 3-7 9-12 0-1 2-4 34-60 4-13 9-17	50.1 33.3 60.56.3 40.1 100.50.1 25.1 75.1 0.1 56.3 30.1,52.1
NO. Name  3 Kek'e McKir 21 Ogechi Any: 1 Sabrina Hill 10 Rhyne How: 12 Amanda Pa: 32 Jaida Roper 32 Jaida Roper 34 Nae Nae Ce 34 Emma King Totals  Biggest lead  Best Scoring Ru	AP 0 (1 <sup>41</sup> 10:00) 7 (3 <sup>61</sup> 5:19)	F 22 F 22 G 36 G 2 2 2 0 0 0	Min 28:30 22:57 28:28 30:03 28:14 23:57 22:31 17:45 17:35	FG M-A 5-7 5-9 4-7 6-14 2-8 4-4 4-6 3-4 1-1 34-60	3P M-A 0-2 0-0 1-3 2-6 0-1 1-1 0-0 0-0 0-0 4-13	M-A 2-5 0-0 1-2 0-0 3-4 1-3 0-0 1-2 1-1	088 1 1 3 1 3 0 0 0 0 0 0 0 0 0 0 0 0 0 0 0	3 7 6 3 6 1 1 1 0 3 3 31 AP	101 4 8 9 4 9 1 1 1 0 3 40	2 1 1 1 0 1 1 3 1 1 1 1 1 1 1 1 1 1 1 1 1	FD 5 0 3 2 2 3 4 2 1 1 1 Peri	12 10 10 14 7 10 8 7 3 0 81	2 1 3 3 6 4 2 0 0 0 21 Te	TO 3 4 2 2 0 3 3 2 1 0 1 18 echnological and a second a second and a second a second and a second a second a second a second a second and a second and a second and a second and a second a	ST 1 1 3 2 0 1 0 0 0 0 8 ical	885 0 1 0 0 3 1 0 0 0 0 0 0 0 0 0 0 0 0 0 0	0 0 0 0 0 0 0 0 0 0 0 0 0 0 0 0 0 0 0	+/- 16 20 34 22 31 3 9 6 4	3' 4'	Shootin of FG% SPT% FT% SPT% FT% SPT% FT% SPT% FT% SPT% FT% SPT% FF% SPT% SPT% FT% SPT% FT% SPT% FT% SPT% FT% SPT% FT%	10-20 1-3 3-5 9-16 2-5 1-1 6-12 1-4 3-7 9-12 0-1 2-4 34-60 4-13 9-17	50.1 33.3 60.56.3 40.1 100.50.1 25.1 75.1 0.1 56.3 30.1,52.1
NO. Name  3 Kek'e McKir 21 Ogechi Any: 1 Sabrina Hill 10 Rhyne How: 12 Amanda Pa: 32 Jaida Roper 32 Jaida Roper 34 Nae Nae Ce 34 Emma King Totals  Biggest lead  Best Scoring Ru	AP 0 (1 <sup>41</sup> 10:00) 7 (3 <sup>61</sup> 5:19)	F 2 F 2 G 2 G 3 G 2 2 2 0 0	Min 28:30 22:57 28:28 30:03 28:14 33:57 22:31 17:45 17:45 17:45	FG M-A 5-7 5-9 4-7 6-14 2-8 4-4 4-6 3-4 1-1 34-60	3P M-A 0-2 0-0 1-3 2-6 0-1 1-1 0-0 0-0 0-0 4-13	M-A 2-5 0-0 1-2 0-0 3-4 1-3 0-0 1-2 1-1	088 1 1 3 1 3 0 0 0 0 0 0 0 0 0 0 0 0 0 0 0	3 7 6 3 6 1 1 1 0 3 3 31	101 4 8 9 4 9 1 1 1 0 3 40	2 1 1 1 1 0 1 1 3 1 1 1 1	FD 5 0 3 2 2 3 4 2 1 1 1 Peri	12 10 10 14 7 10 8 7 3 0	2 1 3 3 6 4 2 0 0 0 21 Te	TO 3 4 2 2 0 3 2 1 0 1 18 echn	ST 1 1 3 2 0 1 0 0 0 0 0 8 ical	Bic 88 0 1 0 3 1 0 0 0 0 Foul	0 0 0 0 0 0 0 0 0 0 0 0 0 0 0 0 0 0 0	+/- 16 20 34 22 31 3 9 6 4	3' 4'	Shootin of FG% SPT% FT% SPT% FT% SPT% FT% SPT% FT% SPT% FT% SPT% FF% SPT% SPT% FT% SPT% FT% SPT% FT% SPT% FT% SPT% FT%	10-20 1-3 3-5 9-16 2-5 1-1 6-12 1-4 3-7 9-12 0-1 2-4 34-60 4-13 9-17	50.1 33.3 60.56.3 40.1 100.50.1 25.1 75.1 0.1 56.3 30.1,52.1
21 Ogechi Any: 1 Sabrina Hair 10 Rhyne How: 12 Amanda Pa: 32 Jaida Roper 5 Blair Green 44 Nae Nae Co	AP 0 (1 <sup>21</sup> 10:00) n 7 (3 <sup>22</sup> 5:19)	F 22 F 22 G 36 G 2 2 2 0 0 0	Min 28:30 22:57 28:28 30:03 28:14 33:57 22:31 17:45 17:45 17:45	FG M-A 5-7 5-9 4-7 6-14 2-8 4-4 4-6 3-4 1-1 34-60	3P M-A 0-2 0-0 1-3 2-6 0-1 1-1 0-0 0-0 0-0 4-13	M-A 2-5 0-0 1-2 0-0 3-4 1-3 0-0 1-2 1-1 9-17	088 1 1 3 3 0 0 0 0 0 0 0 0 0 0 0 0 0 0 0 0	3 7 6 3 6 1 1 1 0 3 3 31 AP	1 1 1 0 3 40 P U	2 1 1 1 1 0 1 1 1 3 1 1 1 1 1 1 1 1 1 1 1	5 0 3 2 3 4 2 1 1 1 Peri	12 10 10 14 7 10 8 7 3 0 81	2 1 3 3 6 4 2 0 0 0 21 Te	TO 3 4 2 2 0 3 3 2 1 0 1 18 echnological and a second a second and a second a second and a second a second a second a second a second and a second and a second and a second and a second a	ST 1 1 3 2 0 1 0 0 0 0 8 ical	885 0 1 0 0 3 1 0 0 0 0 0 0 0 0 0 0 0 0 0 0	0 0 0 0 0 0 0 0 0 0 0 0 0 0 0 0 0 0 0	+/- 16 20 34 22 31 3 9 6 4	3' 4'	Shootin of FG% SPT% FT% SPT% FT% SPT% FT% SPT% FT% SPT% FT% SPT% FF% SPT% SPT% FT% SPT% FT% SPT% FT% SPT% FT% SPT% FT%	10-20 1-3 3-5 9-16 2-5 1-1 6-12 1-4 3-7 9-12 0-1 2-4 34-60 4-13 9-17	50.0 33.3 60 56.3 40.0 50.0 50.0 42.9 75.0 50.0 50.0 50.0 50.0 50.0 50.0 50.0

## <u> LIVESTATS</u>

Notables: The Wildcats' 42-17 (+25) lead at halftime was its largest halftime lead of the season ... Kentucky took control of the game by outscoring the Tigers 22-5 in the second quarter ... Overall, UK ended the first half on a 21-2 run which was part of a 13-0 run ... The Tigers scored five points in the second quarter and six points in the third quarter, which was their second and third fewest points scoring in a quarter this season ... GSU's 35 points was a season low.

# ET CONTRACTOR

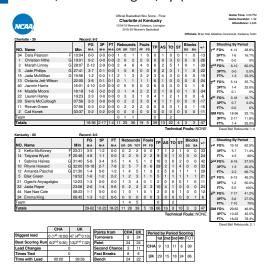
Notables: Kentucky scored 24 points in the first quarter, which was its second most first-quarter points this season ... Kentucky shot a season-high 56.7 percent from the field in the game, going 34-of-60 from the field ... UK had five players score in double figures in the game, which was a season high ... UK scored a season-high 48 points in the paint in the game ... UK took control of the game in the second quarter by starting the stanza on a 18-2 run.

# 2019-20 GAME REVIEWS

8

# KENTUCKY 86, CHARLOTTE 36 - FINAL

Dec. 4, 2019 • Lexington, Ky. (Memorial Coliseum)



G

# KENTUCKY 79, SAMFORD 49 - FINAL

Dec. 8, 2019 • Lexington, Ky. (Memorial Coliseum)

NC	'AA						St 2/08/	amfo 19 Me	ketball ord al morial ( 0 Wome	K	entu	Lexin	y				Windows.	e- De-re	Visinda I	Man D	Game Ti Game Du Attenda	ration: 1 fance: 3,
Samt	ord - 49		Re	cord: 3	-8											•		a. Doug	rengra, r	viesy U	10043, Dill	THII MICCI
				FG	3P	FT		nod		For		TP	AS	TΩ	ST	Blo		+/-			ng By Pi	
	Name		Min	M-A	M-A		OR				FD		,			BS	BA			G%	5-12	41.79
45	Natalie Armst			3-9	0-2	0-0	1	1	2	2	2	6	3	1	0	0	0	-8		PT%	4-8	50.09
3	Shauntai Battl			3-7	3-3	0-0	0	2	2	2	1	9	3	0	0	0	1	-23		Т%	0.0	09
11	Paige Serup	0		3-3	2-2	0-0	0	0	0	1	0	8	2	2	0	0	0	-11	2 <sup>nd</sup> F	G%	2-13	15.49
	Charity Brown			1-3	0-1	0-0	1	3	4	3	0	2	8	7	0	0	0	-15		PT%	0.4	0.09
25	Sarah Myers	C		3-9	1-4	0-4	1	5	6	2	3	7	0	2	0	0	1	-24		T%	2-4	509
32	Olivia Crozer		21:36	2-7	0-1	2-2	0	3	3	1	2	6	0	1	0	0	2	-24	3 <sup>rd</sup> F	G%	7-14	50.03
	Ta'Naisha Hill		13:26	0-2	0-2	5-6	0	0	0	1	3	5	0	1	0	0	0	-16	3	PT%	2-3	66.79
21	Katie Allen		11:54	0-2	0-2	0-0	0	1	1	1	1	0	0	0	0	1	0	-12	F	T%	0.2	09
	Samantha Fit	rgerald	09:48	2-3	1-2	0-0	0	2	2	1	2	5	0	1	0	0	0	-9	4th F	G%	3-7	42.99
4	Audra Leipold		03:51	0-1	0-0	0-0	0	1	1	2	0	0	0	3	0	0	0	-6	3	PT%	1-4	25.09
33	Makaila Wool	ard	03:05	0-0	0-0	1-4	0	1	1	0	2	1	0	0	1	0	0	-2	F	T%	6-10	609
Tear	n						2	2	4			0		0					GM F	G%	17-46	37.09
Tota	ıls			17-46	7-19	8-16	5	21	26	16	16	49	16	18	1	1	4	-30	3	PT%	7-19	36.8
	icky - 79			FG	3P	FT			ınds		uls	ТР	AS	то	ST		cks	4/-			ng By Pi	
	Name		Min	M-A	M-A	M-A	OR		TOT	PF	FD					BS	BA			G%	8-15	53.3
3	KeKe McKinn			3-5	1-2	0-0	1	2	3	1	0	7	3	2	1	2	0	21		PT%	6.9	66.7
	Tatyana Wyat			0-2	0-0	0-0	0	2	2	4	2	0	1	1	0	1	0	17		Т%	0.0	0
1	Sabrina Haine			3-10	2-6	4-4	1	3	4	2	2	12		3	2	0	0	10	2nd F		9-14	64.3
10	Rhyne Howar			11-19		3-4	1	5	6	1	5	30		1	3	0	1	19	3	PT%	0-3	0.0
12	Amanda Pasc	hal C		4-6	0-1	1-2	1	3	4	1	1	9	5	1	0	0	0	21		T%	1-4	25
5	Blair Green		20:57	4-6	1-2	0-0	1	3	4	2	0	9	1	0	1	0	0	19	3 <sup>rd</sup> F	G%	7-14	50.0
21	Ogechi Anyaç	aligbo	18:22	3-4	0-0	0-5	2	3	5	2	4	6	0	0	2	1	0	6	3	PT%	2-5	40.0
	Jaida Roper		28:45	1-4	1-3	0-0	0	6	6	1	2	3	7	1	1	0	0	23	F	T%	3-5	609
34	Emma King		10:22	1-1	1-1	0-0	0	0	0	2	0	3	2	1	0	0	0	14	4th F	G%	6-14	42.99
Tear	n						1	0	1			0		0					3	PT%	3-6	50.09
Tota	ıls			30-57	11-23	8-15	8	27	35	16	16	79	23	10	10	4	1	30	F	T%	4-6	66.79
													T	echr	nical	Foul	ls::N	ONE	GM F	G%	30-57	52.69
																			3	PT%	11-23	47.89
																			F	T%	8-15	53.39
		SAM	IIK	_																Dead	Ball Rebo	ounds: 3
Biac	jest lead	1 (1 <sup>st</sup> 3:32) 3			oints f			10	UK	] [	Peri		by Pe									
	Scoring Run		1(2 <sup>nd</sup> 9:		urnove aint	rs		10	21	4		15	t 2nc	i 3rc	d 4th	TOT	1					
	1 Ob		1(29:			Oh				4 I:	SAM	14	6	16	13	49						
	Changes	4	1(2***9:	S	econd			2	11	l	SAM	14	6	16	13	49	1					
Time	Changes es Tied		39:07	S			e.				UK	22	÷	+-	+-	49 79	ł					

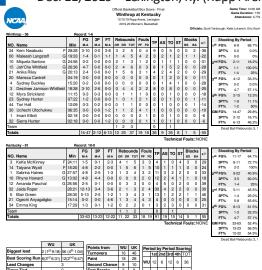
#### <u>LIVESTATS</u>

Notables: Kentucky ended the first quarter with a 29-9 lead, marking the most points it has scored in the first quarter of a game this season and the second most scored in any quarter this season ... UK has scored 80 or more points in three straight games for the first time since the 2015-16 squad accomplished the feat five straight times in late November and early December of 2015

10

# KENTUCKY 91, WINTHROP 36 - FINAL

# Dec. 11, 2019 • Lexington, Ky. (Rupp Arena)



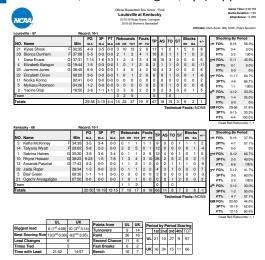
#### **UVESTATS**

Notables: It was a game of runs in the first quarter. Kentucky started with a 9-0 run hitting three straight 3s to start the game (two by Howard and one by Haines) but Samford followed with a 12-2 run to a 12-11 lead. UK ended the quarter on a 11-2 run to take a 22-14 lead after the first stanza ... UK recorded a season-best 23 assists in the game and have recorded 20 or more assists in two of its last three games.

11

# KENTUCKY 66, LOUISVILLE 67 - FINAL

# Dec. 15, 2018 • Lexington, Ky. (Rupp Arena)



# <u>LIVESTATS</u>

Notables: UK scored 32 points in the first quarter which was UK's most in any quarter this season ... Jaida Roper scored a career high and game-best 30 points in the game ... She finished 12-of-13 from the field, which is the third best field-goal percentage by a player in a single game in program history ... Kentucky scored a season high 91 points in the game, while its 55-point margin was its largest of the season.

<u>a Livestats</u>

Notables: UK took its biggest lead of the game at 55-45 with 3:14 to go in the third quarter, but UofL responded by ending the quarter on a 13-0 run ... UofL's 13 straight points was the most consecutive opponent points UK has allowed this season ... The run continued in the fourth quarter to 17-2 giving UofL a 62-57 lead with 5:21 to go in the game ... Louisville had 67 points in the game, which is the most points UK has allowed an opponent this season.



# 2019-20 Kentucky Women's Basketball Combined Team Statistics All games

Page 1/1 as of Dec 15, 2019

**Game Records** 

Record	Overall	Home	Away	Neutral
ALL GAMES	10-1	8-1	2-0	0-0
CONFERENCE	0-0	0-0	0-0	0-0
NON-CONFERENCE	10-1	8-1	2-0	0-0

Score by Periods						
Team	1st	2nd	3rd	4th	ОТ	ТОТ
Kentucky	221	196	204	193	0	814
Opponents	140	97	147	139	0	523

**Team Box Score** 

N.	Diaman				Tota	ıl	3-Poi	int	F-Thre	ow		Rebo	ounds	,								
NO.	Player	GP-GS	MIN	AVG	FG-FGA	FG%	3FG-FGA	3FG%	FT-FTA	FT%	OFF	DEF	TOT	AVG	PF	DQ	Α	то	BLK	STL	PTS	AVG
10	HOWARD, Rhyne	11-11	319:01	29.0	78-183	.426	31-83	.373	35-42	.833	18	42	60	5.5	25	0	27	26	11	25	222	20.2
1	HAINES, Sabrina	11-11	316:08	28.7	39-89	.438	24-51	.471	26-41	.634	17	35	52	4.7	18	0	23	11	0	19	128	11.6
32	ROPER, Jaida	11-0	284:23	25.9	34-74	.459	10-29	.345	18-29	.621	5	23	28	2.5	15	0	46	21	0	13	96	8.7
14	WYATT, Tatyana	10-10	187:10	18.7	32-73	.438	6-10	.600	9-14	.643	24	31	55	5.5	18	0	3	15	4	2	79	7.9
5	GREEN, Blair	11-0	239:04	21.7	33-77	.429	8-27	.296	11-16	.688	13	17	30	2.7	16	0	11	14	2	6	85	7.7
3	MCKINNEY, KeKe	11-11	307:22	27.9	31-63	.492	7-21	.333	8-14	.571	19	30	49	4.5	13	0	18	14	23	15	77	7.0
12	PASCHAL, Amanda	11-11	281:36	25.6	18-61	.295	2-11	.182	10-14	.714	14	30	44	4.0	16	0	44	16	4	13	48	4.4
21	ANYAGALIGBO, Ogechi	11-1	138:17	12.6	18-33	.545	0-0	.000	6-17	.353	11	27	38	3.5	14	0	3	10	3	7	42	3.8
44	COLE, Nae Nae	6-0	51:14	8.5	5-12	.417	0-0	.000	6-8	.750	3	2	5	0.8	12	0	0	6	0	1	16	2.7
34	KING, Emma	9-0	75:47	8.4	7-18	.389	4-12	.333	3-5	.600	0	2	2	0.2	8	0	5	4	0	0	21	2.3
Tea	ım										14	26	40					4				
Tot	:al	11	2200		295-683	.432	92-244	.377	132-200	.660	138	265	403	36.6	155	0	180	141	47	101	814	74.0
Op	ponents	11	2200		195-561	.348	44-180	.244	89-140	.636	107	272	379	34.5	208	-	115	256	32	68	523	47.5

# **Team Statistics**

	UK	OPF
Scoring	814	523
Points per game	74.0	47.5
Scoring margin	+26.5	-
Field goals-att	295-683	195-561
Field goal pct	.432	.348
3 point fg-att	92-244	44-180
3-point FG pct	.377	.244
3-pt FG made per game	8.4	4.0
Free throws-att	132-200	89-140
Free throw pct	.660	.636
F-Throws made per game	12.0	8.1
Rebounds	403	379
Rebounds per game	36.6	34.5
Rebounding margin	+2.2	-
Assists	180	115
Assists per game	16.4	10.5
Turnovers	141	256
Turnovers per game	12.8	23.3
Turnover margin	+10.5	-
Assist/turnover ratio	1.3	0.4
Steals	101	68
Steals per game	9.2	6.2
Blocks	47	32
Blocks per game	4.3	2.9
Winning streak	0	-
Home win streak	0	-
Attendance	42168	6316
Home games-Avg/Game	9-4685	2-3158
Neutral site-Avg/Game	- 1	0-0

# **Team Results**

i cuiii ilcouito				
Date	Opponent		Score	Att.
11/05/2019	Mount St. Mary's	W	67-44	3575
11/10/2019	at Middle Tenn.	W	67-52	3809
11/13/2019	Stetson	w	67-48	3573
11/16/2019	at Virginia	W	50-47	2507
11/21/2019	Morehead St.	w	79-54	3932
11/26/2019	Grambling	W	81-35	3710
12/01/2019	Austin Peay	w	81-52	3902
12/04/2019	Charlotte	W	86-39	4646
12/08/2019	Samford	w	79-49	3795
12/11/2019	Winthrop	W	91-36	3779
12/15/2019	Louisville	L	66-67	11256





# 2019-20 Kentucky Women's Basketball Team Game-by-Game All games

Page 1/1 **as of Dec 15, 2019** 

				Tota	I	3-Point	ers	Free thr	ows		Rebo	unds								
Opponent	Date	Score		FG-FGA	PCT	3FG-FGA	PCT	FT-FTA	PCT	OFF	DEF	TOT	AVG	PF	Α	то	BLK	STL	PTS	AVG
Mount St. Mary's	11/05/2019	67-44	W	22-66	.333	6-22	.273	17-24	.708	18	26	44	44.0	15	15	12	6	11	67	67.0
at Middle Tenn.	11/10/2019	67-52	W	25-64	.391	7-21	.333	10-14	.714	18	24	42	43.0	21	14	16	7	7	67	67.0
Stetson	11/13/2019	67-48	W	26-74	.351	4-20	.200	11-18	.611	19	22	41	42.3	9	18	12	4	9	67	67.0
at Virginia	11/16/2019	50-47	W	17-57	.298	6-20	.300	10-12	.833	11	27	38	41.3	20	7	23	0	7	50	62.8
Morehead St.	11/21/2019	79-54	W	29-73	.397	11-32	.344	10-19	.526	15	22	37	40.4	20	18	6	6	7	79	66.0
Grambling	11/26/2019	81-35	W	28-57	.491	10-29	.345	15-21	.714	11	26	37	39.8	11	18	13	5	11	81	68.5
Austin Peay	12/01/2019	81-52	W	34-60	.567	4-13	.308	9-17	.529	9	31	40	39.9	11	21	18	5	8	81	70.3
Charlotte	12/04/2019	86-39	W	29-62	.468	10-22	.455	18-23	.783	11	28	39	39.8	5	16	8	3	10	86	72.3
Samford	12/08/2019	79-49	W	30-57	.526	11-23	.478	8-15	.533	8	27	35	39.2	16	23	10	4	10	79	73.0
Winthrop	12/11/2019	91-36	W	33-63	.524	13-23	.565	12-22	.545	11	22	33	38.6	18	19	15	5	14	91	74.8
Louisville	12/15/2019	66-67	L	22-50	.440	10-19	.526	12-15	.800	7	10	17	36.6	9	11	8	2	7	66	74.0
Total		814		295-683	.432	92-244	.377	132-200	.660	138	265	403	36.6	155	180	141	47	101	814	74.0
Opponents		523		195-561	.348	44-180	.244	89-140	.636	107	272	379	34.5	208	115	256	32	68	523	47.5

**Kentucky Averages** 

Games Played	Points/ game	FG Pct	3FG Pct	FT Pct	Rebounds/ game	Assists/ game	Turnovers/ game	Assist/Turnover ratio	Steals/ game	Blocks/ game
11	74.0	43.2	37.7	66.0	36.6	16.4	12.8	1.3	9.2	4.3

