Kentucky Wildcats vs. Auburn Tigers Monday, Jan. 27 - 7 p.m. ET Memorial Coliseum (8,000) - Lexington, Ky.

UK Athletics Communication and Public Relations $\,\cdot\,$ (859) 257-3838 $\,\cdot\,$ ukathletics.com Evan Crane (wesley.crane@uky.edu) and Cami Moore (camiran.moore@uky.edu)

TV - SEC Network PBP: Brenda VanLengen Analyst: Christy Thomaskutty

WOMFN'

S

Radio - UK Sports Network **PBP: Darren Headrick** 630AM WLAP (Lexington)

Live Stats kentucky.statbroadcast.com Password: gocats1920 (home games only)

WOMEN'S BASKETBALL

Tickets (home games) UKathleticstix.com Reserved - \$10 General Admission - \$8 Kids/Seniors - \$5

Record: 15-3, 4-2 SEC

Follow the Cats Twitter: @KentuckyWBB Instagram: @KentuckyWBB Facebook: /KentuckyWBB

2019-20 KENTUCKY WBB SCHEDULE

BASKETBALL®

	E019-E0 KENTUCK		-	
Octol 30 5 10	ber/November 2019 SOUTHERN INDIANA [EXH] MOUNT ST. MARY'S at Middle Tennessee	SEC NETWORK+ ESPN+	W, 80-44 W, 67-44 W, 67-52	Home: 10-1 Away: 5-2 Neutral: 0-0 Ranking: No. 12 (AP)/No. 13 (Coaches) Last Game: L, 65-59 at LSU (1/19) Coach: Matthew Mitchell (Miss. State, '95)
13 16 21	STETSON at Virginia MOREHEAD STATE	SEC NETWORK+ ACCN Extra SEC NETWORK+	W, 67-48 W, 50-47 W, 79-54	Overall: 326-157 (.674) (15th season) (a) at UK: 296-128 (.698) (13th season)
26	GRAMBLING STATE	SEC NETWORK+	W, 81-35	Record: 7-10, 1-5 SEC Home: 5-4 Away: 1-4 Neutral: 1-2
Dece	mber 2019			Ranking: not ranked
1	AUSTIN PEAY	SEC NETWORK	W, 81-52	
4	CHARLOTTE	SEC NETWORK+	W, 86-39	Last Game: W, 59-43 vs. Ole Miss (1/23)
8	SAMFORD	SEC NETWORK+	W, 79-49	Coach: Terri Williams-Flournoy (Penn St, '91)
11	WINTHROP [®]	ESPN3	W, 91-36	Overall: 274-215 (.560) (16th season)
15	#7/7 LOUISVILLE [®]	ESPN	L, 67-66	at AU: 131-111 (.541) (8th season)
21	at California	Cal Live Stream	W, 63-61	QUICK NOTES
Janua	ary 2020			• Kentucky is in its 46th season with a 838-543 (.607) all-time record.
2	at #4/5 South Carolina*	SECN Whip.	L, 72-99	The Wildcats have had great success in Memorial Coliseum, sitting
5	#22/23 TENNESSEE*	ESPN2	W, 80-76	at 457-157 (.744) overall in the historic building, including a 170-31
9	at Alabama [*]	SEC Network+	W, 81-71	(.845) mark under head coach Matthew Mitchell.
12	at Florida [*]	ESPNU	W, 65-45	 For the fifth time under head coach Matthew Mitchell and the first
16	#12/12 TEXAS A&M*	SEC NETWORK	W, 76-54	since 2015-16, UK started its season with 10 straight wins. UK's best
19	at LSU*	SEC Network	L, 65-59	start under MM is 11-0 three times. The previous four times UK has
27	AUBURN*	SEC NETWORK	7 P.M.	
30	at Missouri*	SEC NETWORK	7 p.m.	won its first 10 games they have advanced to the NCAA Tournament Sweet 16 all four years and the NCAA Elite Eight twice.
Febru	uary 2020			 Kentucky is currently ranked No. 12 in the AP Top 25 after starting its
2	FLORIDA [*]	SEC NETWORK	1 P.M.	season ranked or receiving votes for the 11th time under Mitchell.
6	ALABAMA [*]	SEC NETWORK+	7 P.M.	• UK has played its best basketball this season at home, sitting 10-1 at
9	at Arkansas [*]	ESPN2	4 p.m.	home and 9-0 at Memorial Coliseum. In its 11 home games, UK is av-
16	MISSISSIPPI STATE*	ESPN2	5 P.M.	eraging 77.5 points per game, hitting 44.8 percent from the field and
20	at Ole Miss [*]	SEC Network+	8 p.m.	40 percent from 3. The Wildcats are limiting opponents to 50.4 points
23	SOUTH CAROLINA [*]	SECN/ESPN2	2 P.M.	per game at home and have a field-goal percentage defense of 36.1
27	GEORGIA [*]	SEC NETWORK+	7 P.M.	and forcing 22.6 turnovers per game with a +11.2 turnover margin.
Marc	h 2020			• Kentucky has hit 10 or more 3s in nine games this season, including a
1	at Vanderbilt [*]	SECN Whip.	2:05 p.m.	school record four straight games in December (Charlotte, Samford,
- 4-8	SEC Tournament (N1)	SECN/ESPNU/2	TBD	Winthrop, Louisville). For the year, UK is hitting 37.4 percent from 3
	3 NCAA First & Second Rounds (TBD	ranking top 20 nationally in 3PFG makes and 3PFG percentage.
) NCAA Regionals (N3)		TBD	• UK has forced 13 of its 18 opponents into 20+ turnovers. The Wild-
				cats have forced 388 turnovers this year and scored 431 points off
April	2020			those miscues amassing 33% of its total scoring. UK has scored 20+
	NCAA Final Four (N4)		TBA	points off turnovers in 14 games, including 31 vs. Florida.

* denotes SEC game; SEC Whip. = SEC Network Whiparound Coverage of all games (full game on SECN+); All game times are EST and subject to change due to TV selection; All home games are ALL CAPS and will be played at Memorial Coliseum unless noted otherwise; & denotes game at Rupp Arena; N1 – SEC Tournament – Greenville, S.C. (Bon Secours Wellness Arena); N2 – NCAA First & Second Rounds – TBD; N3 – NCAA Regionals – Greenville, S.C. (Bon Secours Wellness Arena), Fort Wayne, Ind. (Allen County War Memorial Coliseum), Portland, Ore. (Moda Center), Dallas, Texas (Moody Coliseum); N4 - NCAA Final Four - New Orleans, La. (Smoothie King Center)

- Rhyne Howard tied a school record with 43 points vs. Alabama. She is the first player in school history to score 37 or more points in consecutive games and the first UK player to score 25+ points in five straight games. Howard leads the nation in scoring with 431 points.
- In 45 years, Kentucky has 94 wins over ranked opponents, including 53 of those wins coming under Mitchell.

- sitting 10-1 at ames, UK is avm the field and s to 50.4 points efense of 36.1 over margin.
- on, including a otte, Samford, ercent from 3 centage.

The Wildcats rank 22nd nationally and second in the SEC in scoring defense, limiting opponents to 55.2 points per game. UK started the season by limiting 10 straight opponents to 54 points or less, which was a program record. UK limited Florida to 45 points in its last outing, which was a season low in points for the Gators.

2019-20 KENTUCKY WBB ROSTER

	NUMERICAL							
No.	Name	Pos.	Cl.	Ht.	Hometown/High School/Previous College			
1	Sabrina Haines	G	RSr.	5-10	Phoenix, Ariz./Desert Vista HS/Arizona State			
3	KeKe McKinney	F	Jr.	6-1	Knoxville, Tenn./Fulton HS			
5	Blair Green	G	So.	6-0	Harlan County, Ky./Harlan County HS			
10	Rhyne Howard	G	So.	6-2	Cleveland, Tenn./Bradley Central HS			
11	Deasia Merrill	F	Fr.	6-1	Villa Rica, Ga./Villa Rica HS			
12	Amanda Paschal	G	RSr.*	5-7	Brooklyn, N.Y./Chipley HS/Gulf Coast State			
14	Tatyana Wyatt	F	Jr.	6-2	Columbus, Ga./Columbus HS			
15	Chasity Patterson	G	Jr.	5-5	Houston, Texas/North Shore/Texas			
21	Ogechi Anyagaligbo	F	RSr.*	6-1	Miami, Fla./Miami Country Day/Stony Brook			
23	Kameron Roach	G	Jr.	5-6	Hopkins, S.C./Lower Richland HS			
32	Jaida Roper	G	Sr.	5-6	Memphis, Tenn./Houston HS			
34	Emma King	G	Fr.	5-10	Stanford, Ky./Lincoln County HS			
44	Nae Nae Cole	С	RSr.*	6-3	Gainesville, Va./Paul VI HS/NC State			
44%	Dre'una Edwards	F	So.	6-2	Las Vegas, Nev./Liberty HS/Utah			

ENTUCKY. 📼

	ALPHABETICAL							
No.	Name	Pos.	Cl.	Ht.	Hometown/High School/Previous College			
21	Ogechi Anyagaligbo	F	RSr.*	6-1	Miami, Fla./Miami Country Day/Stony Brook			
44	Nae Nae Cole	С	RSr.*	6-3	Gainesville, Va./Paul VI HS/NC State			
44%	Dre'una Edwards	F	So.	6-2	Las Vegas, Nev./Liberty HS/Utah			
5	Blair Green	G	So.	6-0	Harlan, Ky/Harlan County HS			
1	Sabrina Haines	G	RSr.	5-10	Phoenix, Ariz./Desert Vista HS/Arizona State			
10	Rhyne Howard	G	So.	6-2	Cleveland, Tenn./Bradley Central HS			
34	Emma King	G	Fr.	5-10	Stanford, Ky./Lincoln County HS			
3	KeKe McKinney	F	Jr.	6-1	Knoxville, Tenn./Fulton HS			
11	Deasia Merrill	F	Fr.	6-1	Villa Rica, Ga./Villa Rica HS			
12	Amanda Paschal	G	RSr.*	5-7	Brooklyn, N.Y./Chipley HS/Gulf Coast State			
15	Chasity Patterson	G	Jr.	5-5	Houston, Texas/North Shore/Texas			
23	Kameron Roach	G	Jr.	5-6	Hopkins, S.C./Lower Richland HS			
32	Jaida Roper	G	Sr.	5-6	Memphis, Tenn./Houston HS			
14	Tatyana Wyatt	F	Jr.	6-2	Columbus, Ga./Columbus HS			
o/ 1			~ ~					

% denotes player will sit out 2019-20 season due to NCAA transfer rules

* denotes player has already graduated from UK with a bachelor's degree

Coaching Staff

Head Coach: Matthew Mitchell (Mississippi State, 1995) – 15th season, 13th as Kentucky Head Coach Associate Head Coach: Kyra Elzy (Tennessee, 1999, 2001) – 4th season, 8th at Kentucky Assistant Coach: Niya Butts (Tennessee, 2000; Tennessee Tech, 2002) – 4th season, 9th at Kentucky Assistant Coach: Amber Smith (Kentucky, 2011) – 2nd season, 9th at Kentucky (player/support staff)

Support Staff

Assistant Athletics Director/Women's Basketball: Amy Tilley (Kentucky, 2007; EKU, 2011 & 2014) Special Assistant to the Head Coach: Lin Dunn (UT Martin, 1969) Sr. Associate AD/Women's Basketball Admin.: Rachel Baker (Berea College, 1999; Ohio State, 2001) Director of Recruiting: Aisha Foy (Radford, 2016; Southeast Missouri State, 2018) Recruiting Assistant: Jackie Clark (Kentucky, 2015; Kentucky, 2017) Director of Player Development: Daniel Boice (Arizona, 2014, 2016) Coaching Video Coordinator: Tony Nakashima (Pacific Union, 2010) Staff Support Associate: Carrie Marshall (Kentucky, 2003) Creative Director: Kim Troxall (SCAD, 1994) Senior Athletic Trainer: Courtney Jones (Purdue, 2001) Nutrition Coach: Monica Fowler (Kentucky, 2010) Team Physician: Dr. Robert Hosey (Virginia Tech, 1989) Strength & Conditioning Coach: John Spurlock (Hanover College, 2005) Academic Counselor: Tiffany Hayden (Kentucky, 2001; Louisville, 2009) Communications and PR Director: Evan Crane (Kentucky, 2010) Communications and PR Assistant: Cami Moore (Kentucky, 2018) Equipment Manager: Kortez Wilson (Kentucky, 2014)

BY CLASS

Seniors (5) Ogechi Anyagaligbo Nae Nae Cole Sabrina Haines Amanda Paschal Jaida Roper

Juniors (4)

KeKe McKinney Chasity Patterson Kameron Roach Tatyana Wyatt

Sophomores (3)

Dre'una Edwards Blair Green Rhyne Howard

Freshmen (2)

Emma King Deasia Merrill

BY HEIGHT

5-5	Chasity Patterson
5-6	Jaida Roper
	Kameron Roach
5-7	Amanda Paschal
5-10)Sabrina Haines
	Emma King
6-0	Blair Green
6-1	Ogechi Anyagaligbo
	KeKe McKinney
	Deasia Merrill
6-2	Tatyana Wyatt
	Rhyne Howard
	Dre'una Edwards
6-3	Nae Nae Cole

PRONUNCIATION

Ogechi Anyagaligbo (oh-GECH-ee on-ya-gull-LEE-bo)

Jaida Roper (JAY-duh)

Tatyana Wyatt (TOT-e-on-uh)

Amanda Paschal (PAS-kel)

Rhyne Howard (pronounced like RYAN)



2019-20 RADIO/TELEVISION CHART



5-10 – R-Sr. – TR – G Phoenix, Ariz. (Arizona St./Desert Vista HS)



6-1 – Jr. – F Knoxville, Tenn. (Fulton HS)



6-0 – So. – G Harlan County, Ky. (Harlan County HS)



6-2 – So. – G Cleveland, Tenn. (Bradley Central HS)



6-1 – Fr. – F Villa Rica, Ga. (Villa Rica HS)



5-7 – R-Sr. – G Brooklyn, N.Y. (Chipley HS/Gulf Coast St. JC)



6-2 – Jr. – F Columbus, Ga. (Columbus HS)



5-5 – Jr. – T – G Houston, Texas (North Shore HS/Texas)



6-1 – R-Sr. – F Miami, Fla. (Miami County Day HS/Stony Brook)



5-6 – Jr. – G Hopkins, S.C. (Lower Richland HS)



5-6 – Sr. – G Memphis, Tenn. (Houston HS)



5-10 – Fr. – G Stanford, Ky. (Lincoln County HS)



6-3 – R-Sr. – TR – C Gainesville, Va. (NC State/Paul VI HS)



6-2 – So. – F Las Vegas, Nev. * sitting out 2019-20 season due to NCAA transfer rules



Head Coach 13th Season Louisville, Miss.



Associate Head Coach (8th overall at UK) LaGrange, Ky.



Assistant Coach (9th overall at UK) Americus, Ga.



Assistant Coach (9th overall at UK) Winter Haven, Fla.



Asst. AD/Director of Ops. (10th overall at UK) Somerset, Ky.





RHYNE HOWARD · 6-2 · SOPHOMORE · GUARD · CLEVELAND, TENN.

- Only player in program history to record 25+ points in 5 straight games. Scored 37 vs. Tennessee and school-record tying 43 at Alabama.
- Hit seven 3s against UT and Alabama. First UK player to hit seven or more 3s in consecutive games. First UK player to score 37+ in consecutive games.
- Three-time SEC Player of the Week. Was espnW Player of the Week on Dec. 6. Ranks 1st nationally in total points and 3rd in points per game.



SABRINA HAINES · 5-10 · RS-JUNIOR · GUARD · PHOENIX, ARIZ.

- Is 36-of-84 from 3 this season, including hitting two or more 3s in 4 of last 5 games. Has 10+ points in 12 games. Has 3+ 3s in seven games.
- Led Kentucky in scoring in its win at Virginia with 17 points, adding three rebounds. Had 15 points with three 3s in Kentucky's win over Texas A&M.
 Played in 75 career games with 38 starts at Arizona State before her third season was cut short after only nine games due to injury.



JAIDA ROPER · 5-6 · SENIOR · GUARD · MEMPHIS, TENN.

- Amazing performance vs. Winthrop with a career-high 30 points, going 12-of-13 from the field and 3-of-4 from 3 with four assists.
- Came off the bench to score 13 points with two assists, two steals and one rebound against Mount St. Mary's. Went 6-of-8 from FT line in game.
- Career-high eight assists against Stetson and leads Kentucky with 58 assists this season, adding 17 steals. Scored 10+ in six games.



KEKE MCKINNEY · 6-1 · JUNIOR · FORWARD · KNOXVILLE, TENN.

- Hit two big 3s and went 3-of-4 from the field against Tennessee with four rebounds, a block, assist and steal. Is 10-of-27 from 3 this season.
- First career double-double against Stetson with 10 points and 10 rebounds in 32 minutes of play. Leads UK this season with 24 blocks.
- Seven points, six boards against SC, hitting one 3-pointer. Played 34 minutes against Middle Tenn. with 6 rebounds, 4 blocks and team-best 4 assist.



TATYANA WYATT · 6-2 · JUNIOR · FORWARD · COLUMBUS, GA.

- Started 17 games this season averaging 5.2 points and second with 4.8 rebounds. Career-high tying 10 rebounds against Stetson with nine points.
- Was 5-of-8 from the field and 2-of-3 from 3 against Louisville with 12 points and five rebounds in a season-high 28 minutes of play.
 - Strong performance against Winthrop with 10 points and six rebounds going 4-of-8 from the field and 2-of-2 from 3. Is 7-of-15 from 3 this year.



BLAIR GREEN · 6-0 · SOPHOMORE · GUARD · HARLAN COUNTY, KY.

- Has started last four games for McKinney and has played well. Best performance vs. TAMU with career-high tying 13 points hitting three 3s.
- Tied a career high in scoring against Winthrop with 13 points, going 5-of-13 from the field and 2-of-5 from 3 with four rebounds and two steals.
- Scored 12 points vs. Morehead State and Grambling State, marking the first time she has accomplished the feat in consecutive games in her career.



- Came off the bench to give UK a spark in the second quarter at Alabama, scoring 10 points in the stanza and added five assists in the game.
- Led Kentucky against Middle Tennessee scoring a team-high 16 points with six rebounds and three assists. Had career-high 8 assists against MSU.
- Off the bench to score 13 points with three steals at South Carolina. Has 58 assists this season and has led UK in assists five times this season.



EMMA KING · 5-10 · FRESHMAN · GUARD · STANFORD, KY.

- Played a season-high 17 minutes against Winthrop scoring three points with two rebounds and two assists. Has played in 9 games.
- Came off the bench to play 12 minutes and knocked down two 3s in the season opener vs. Mount St. Mary's. Hit a 3 against Charlotte.
- Led Lincoln County in scoring as a senior averaging 18.5 points and 7.3 rebounds while hitting 44.3 percent from the field and 38.2 percent from 3.



CHASITY PATTERSON · 5-6 · JUNIOR · GUARD · HOUSTON, TEXAS

- Career game at UF with 20 points hitting three 3s with five boards and four steals. Scored 15 points at South Carolina with two assists, three steals.
- First game at Kentucky was win at Cal, scoring nine points with four steals and four rebounds. First career shot was a made 3 in the first half.
 Mid-year transfer from Texas who missed the 2019 spring semester and 2019 fall semester due to NCAA transfer rules. Led UK in steals 3 times.



OGECHI ANYAGALIGBO · 6-1 · RS-SENIOR · FORWARD · MIAMI, FLA.

- Strong performance off the bench against Tennessee, playing 21 minutes with six points and five rebounds, playing great interior defense.
- Huge 22 minutes in the post at Middle Tennessee with 10 points and seven rebounds, going 5-of-7 from the field.
- Best game came at Tennessee last season, recording a season-high 13 points on 6-of-7 shooting with three rebounds and a steal.



NAE NAE COLE · 6-3 · RS-SENIOR · CENTER · GAINESVILLE, VA.

- Huge career-high 22 minutes against Texas A&M scoring four points with two rebounds a block and a steal. Played great interior defense vs. TAMU.
- Played six minutes against Austin Peay and scored seven points with a rebound going 3-of-4 from the field and 1-of-2 from the free-throw line.
- Played 11 minutes at Virginia her home state scoring four points with one rebound. Was a perfect 4-of-4 from the free-throw line in the game.



KAMERON ROACH · 5-6 · JUNIOR · GUARD · HOPKINS, S.C.

- Played in 13 games in 2018-19 seeing 4.2 minutes per game before she tore her Achilles towards the end of 2018-19.
- Is still recovering from the injury last season but should be available for Kentucky closer to league play.
- Saw six minutes in the 2018-19 season opener vs. Alabama State with three steals, four rebounds and recorded her first 3 in a game



DEASIA MERRILL · 6-1 · FRESHMAN · FORWARD · VILLA RICA, GA.

- Will miss the 2019-20 season due to an ACL injury in her right knee that she sustained in preseason practice.
- Was a three-time Atlanta Journal-Constitution First-Team All-State performer and was class 5A player of the year as a senior averaging 25.6 points, 15.4 rebounds, 6.3 assists, 5.2 steals and 4.2 blocks per game



DRE'UNA EDWARDS · 6-2 · SOPHOMORE · FORWARD · LAS VEGAS, NEV.

- Transfered to UK after her freshman season at Utah averaging 11.6 points and 6.7 rebounds en route to Pac-12 Freshman of the Year honors.
- Scored 20 or more points three times for the Utes, including 18 double-digit scoring games. Had 21 points vs. UCLA and Arizona.
- Will miss the 2019-20 season due to NCAA transfer rules and a torn ACL she sustained at the end of the 2019 season.



NATIONAL DOLL

	NATIONAL POLLS					
	THE ASSOCIATED PRESS	TOP 25				
1	South Carolina(22)	17-1	741			
2	Baylor(6)	15-1	725			
3	UConn	16-1	665			
4	Oregon	15-2	658			
5	Louisville(2)	18-1	641			
6	Stanford	16-2	599			
7	Oregon State	16-2	545			
8	NC State	17-1	530			
9	Mississippi State	16-2	504			
10	UCLA	16-1	497			
11	DePaul	17-2	425			
12	Kentucky	15-3	378			
13	Gonzaga	18-1	366			
14	Florida State	15-3	358			
15	Texas A&M	15-3	345			
16	Arizona State	15-4	297			
17	Indiana	14-4	221			
18	Arizona	15-3	214			
19	Iowa	15-3	186			
20	Maryland	13-4	184			
21	Arkansas	15-3	156			
22	Northwestern	16-2	118			
23	Tennessee	14-3	116			
24	South Dakota	17-2	110			
25	West Virginia	13-3	63			
Othe	er LIK opps receiving votes: ISU 5					

Other UK opps receiving votes: LSU 5

	USA TODAY/COACHES PRESEA	SON TOP 2	5
1	Baylor(20)	15-1	785
2	South Carolina(12)	18-1	771
3	Louisville	18-1	714
4	Oregon	15-2	701
5	UConn	16-1	696
6	Stanford	16-2	644
7	Oregon State	16-2	595
8	NC State	17-1	558
9	Mississippi State	16-3	507
10	UCLA	16-1	498
11	Gonzaga	18-1	445
12	DePaul	17-2	435
13	Kentucky	15-3	409
14	Florida State	15-3	355
15	Texas A&M	15-3	354
16	Arizona State	15-4	321
17	Maryland	14-4	273
18	South Dakota	17-2	199
19	Arizona	15-3	198
20	Arkansas	15-3	167
21	Iowa	15-3	161
22	Missouri State	14-3	122
23	Tennessee	15-3	106
24	Indiana	14-5	101
25	Northwestern	16-2	90
Othe	r UK opps receiving votes: LSU 5		

WEEK BY WEEK

	WEEK-BY-WEEK		
DATE		AP	COACHES
Preseason		13	16
Nov. 12		13	
Nov. 19		13	14
Nov. 26		14	14
Dec. 3		15	14
Dec. 10		14	11
Dec. 17		14	13
Dec. 24		13	13
Dec. 31		13	13
Jan. 7		14	14
Jan. 14		11	11
Jan. 21		12	13
Jan. 28			
Feb. 4			
Feb. 11			
Feb. 18			
Feb. 25			
March 4			
March 11			
March 18			

BY THE BIG BLUE NUMBERS

wins in Kentucky Women's Basketball history

career points for Rhyne Howard, needing 44 more to join 1K club

points for Rhyne Howard this season, ranking 1st nationally

wins by Coach Mitchell in his 13 seasons at Kentucky

3-pointers made this season which ranks 17th in the nation

percent graduation rate under Coach Mitchell

number of ranked teams UK had defeated under Coach Mitchell

players have received All-SEC honors under Coach Mitchell

straight semesters with a overall team GPA above a 3.0

straight seasons ranking top 25 in national attendance

NCAA Tournament appearances under Coach Mitchell

Sweet 16 appearances under Coach Mitchell

KENTUCKY

KENTUCKY'S RECORD WHEN...

SEC 3-0 1-2

0-0 0-0

4-2 2-0

2-2

4-1

0-1 0-1 0-1

4-1 3-1 2-0

0-0 0-0

0-0

0-0

1-0 2-0 2-1

4-1 2-2

2-1 0-1

0-1 2-0 2-2

4-1 0-0

0-1

1-0 2-1

1-0

4-2 0-0 0-0

4-2

2-1 1-0

1-1 0-0

2-1

0-0

4-2

1-0 1-0

1-0

0-0 1-2 0-0

0-0

2-1 0-1 1-0

3-2 0-0

3-2

1-0

4-1 0-1 0-0

3-0 1-2

0-0

1-1 3-1

0-0

0-0

2-0 2-2 0-0 0-0

0-0

0-0

0-0 0-0

0-0

0-0

2-1

0-0

2-1 0-0

0-0

4-2

0-0 0-0

0-0

	ALL
Leading or tied at halftime	12-1
Trailing at halftime	3-2
Shoot 50 percent or higher	3-0
Shoot 60 percent or higher	0-0
Shoot less than 50 percent	12-3
Shoot higher percentage than opp.	10-0
Shoot lower percentage than opp	5-3
Opp. shoot worse than 50 percent	15-1
Opp. shoot 50 percent or higher	0-2
Opp. shoot 60 percent or higher	0-1
Score less than 60 points	1-1
Score 60 or more points	14-2
Score 70 or more points	9-1
Score 80 or more points	6-0
Score 90 or more points	1-0
Score 100 or more points	0-0
Opp. score 30 or less points	0-0
Opp. score 40 or less points	3-0
Opp. score 50 or less points	8-0
Opp. score 60 or less points	12-0
Opp. score 70 or less points	13-2
Opp. score 80 or less points	15-2
Opp. score 60 or more points	3-3
Opp. score 70 or more points	2-1
Opp. score 80 or more points	
Opp. score 90 or more points	0-1 0-1
Outrebound or same as opponent	10-1
Outrebounded by opponent	5-3
Commit fewer turnovers than opp.	14-2
Commit same turnovers as opp.	0-0
	0-0 1-1
Commit more turnovers than opp. Commit single digit turnovers	1-1 3-1
	12-1
Force 20 or more turnovers Force 25 or more turnovers	
	4-0 13-3
Make 6 or more 3-pointers Make 5 or fewer 3-pointers	2-0
Opp. make 6 or more 3-pointers	3-0
Opp. make 5 or fewer 3-pointers	12-3
Came decided by 10 pts or loss:	4-2
Game decided by 10 pts or less: Game decided by 1-5 pts:	3-1
Game decided by 1-5 pts.	1-1
Game decided by 0-10 pts.	1-1
Game decided by 11-15 pts: Game decided by 16+ pts:	10-1
Overtime games:	0-0
Televised games:	13-3
SEC Network+	8-0
ESPNU	1-0
ESPN2	1-0
ESPN+	1-0
SEC Network	1-2
ESPN	0-1
ACC Network Extra	1-0
Games vs. AP ranked opponents:	2-2
Games vs. AP Top 10	0-2
Games following a loss:	2-0
Games following a win:	12-3
More points in the paint than opp.:	6-0
Fewer points in the paint than opp.:	5-3
Same points in the paint than opp.:	4-0
More points off turnovers:	14-2
Fewer points off turnovers:	1-1
Same points off turnovers:	0-0
More bench points than opp.:	9-0
Fewer bench points than opp.:	6-3
Same bench points as opp.:	0-0
More 2nd-chance points than opp.:	11-1
Fewer 2nd-chance points than opp.:	4-2
Same 2nd-chance points as opp.:	0-0
One UK player scores 10+:	1-0
Two UK players score 10+:	5-0
Three UK players score 10+	6-3
Four UK players score 10+:	1-0
Five UK players score 10+:	2-0
Six UK players score 10+:	0-0
Seven UK players score 10+:	0-0
Eight UK players score 10+:	0-0
On Monday:	0-0
On Tuesday:	2-0
On Wednesday:	4-0
On Thursday:	3-1
On Friday:	0-0
On Saturday:	2-0 4-2
On Sunday: In November:	4-2 6-0
In December:	6-0 5-1
In January:	4-2
In February:	0-0
In March:	0-0
In April:	0-0

GAME NOTES

SERIES HISTORY VS. AUBURN Auburn leads the all-time series in games played against Kentucky 26-23 with the series tied 10-10 in games played in Lexington. The Wildcats have won 11 of the last 12 meetings against the Tigers, including seven straight in Lexington.

- Auburn's last win against Kentucky came inside Auburn Arena on Jan. 3, 2016. The Tigers took down the Wildcats 66-61 that day. Last season, UK earned a 78-68 victory over the Tigers in Auburn. The last meeting between the two teams in Lexington was on Feb. 1, 2018 with UK earning a 65-48 decision.
- Matthew Mitchell is 13-3 all-time against Auburn. MM is 7-0 vs. Auburn at home.

CATS DOWN NO. 12 TEXAS A&M WITH BALANCED SCORING, DEFENSE

- It was an all-around great performance for the Wildcats against No. 12 Texas A&M with three players scoring in double figures including a career-high 13 points from Blair Green, who hit three 3s. Rhyne Howard led UK with 24 points - 10 in the 4th quarter - while Sabrina Haines hit three 3s and scored 15 points. Howard also had 11 rebounds for her third double-double of the season. TAMU's 54 points tied its fewest point total of the season.
- The second quarter was a bright spot in the game as Howard was sidelined most of the quarter with foul trouble but UK still scored 21 points with Green, Patterson and Haines combining for 14 points. Nae Nae Cole was huge defensively in the game, limiting TAMU's posts from scoring. Cole ended with four points in a career high 22 minutes of play.
- UK won the game 76-54 scoring 27 points in the 4th quarter marking back-to-back 20+ point wins in SEC play for the first time since 2012-13 when UK did it three times.
- The Aggies entered the game averaging 43.6 rebounds per game with a +11.9-rebounding margin but the Wildcats out rebounded TAMU 33-29. This is the second game in a row that the Wildcats have won the rebounding margin.

PATTERSON, DEFENSE SHINES IN ROAD WIN AT FLORIDA

- Chasity Patterson scored a career-high 20 points, including 13 in the first half when the Wildcats were struggling to score to lift the Wildcats past Florida, 65-45. Patterson hit two big 3s late in the second quarter to push UK into a 28-23 halftime lead it would not relinquish. Sabrina Haines had 12 points hitting two 3s while Rhyne Howard led UK with 22 scoring 18 points in the second half.
- The UK defense was superb in the game, limiting Florida to a season-low 45 points. The Gators did not score more than 12 points in a quarter marking the fourth time this season UK has limited an opponent to 12 points or less in every quarter and the first time UK has done that in a road game. The Gators were coming off scoring 83 points at Auburn and 68 points at home to Vanderbilt. UK went just 22-of-70 from the field in the game and 6-of-24 from 3, but forced 25 turnovers and had 31 points off those miscues to secure the win.

HOWARD TIES SCHOOL RECORD WITH 43 POINTS VS. ALABAMA

- Rhyne Howard tied the Kentucky women's record with 43 points as the Wildcats beat Alabama 81-71 Thursday night at Coleman Coliseum. Howard tied the school record of Jennifer O'Neill, who scored 43 points against Baylor on Dec. 6, 2013 in four overtimes.
- This night belonged to the sophomore as she played 39 minutes, making 14-of-21 from the floor, including 7-of-11 from behind the arc. The seven 3s tied her own school record as well. Howard also made 8-of-13 at the line and led the team with six rebounds.
- Howard became the first player in UK history to record five straight games with 25+ points. She also is the first player in program history to score 37+ points in consecutive games. The 43 points are the most scored by an SEC player this year and the third most nationally.
- As a team, Kentucky hit 16-of-31 from behind the arc, setting a school record for most 3s made in a game. The previous record was 14, set on January 8, 2012 against Miss. State.

HOWARD DAZZLES VS. TENNESSEE

- Rhyne Howard scored 37 points, which was the most points a UK player has ever scored against Tennessee, leading the Wildcats to a 80-76 win over Tennessee in Memorial.
- Howard's 37 points are the third most points scored in a game by an SEC player this season as she hit a school-record tying seven 3s in the game while leading Kentucky in rebounds (9), assists (5), steals (3) and blocks (2). Howard is the fifth UK player ever to score 37+ points.

• Sabrina Haines scored 11 points in the game while KeKe McKinney scored eight points with four rebounds. As a team, Kentucky hit a 13 3-pointers while scoring 28 points off 21 Tennessee turnovers. UK's 80 points were the most UT has allowed in a game this season.

 The win was only the 13th all-time for the Wildcats against Tennessee, including 10th alltime win in Lexington against the Lady Vols. It also marked back-to-back wins against UT, marking only the second time in program history UK has won consecutive meetings.



ROAD WINS PART OF STRONG NON-CONFERENCE RECORD

- Kentucky ended non-conference play with a 11-1 record, including three road wins at Middle Tennessee, Virginia and California. In all three games, the Wildcats struggled offensively in the first half scoring 22 points in the first half of all three games. But UK's offense awoke in each second half, scoring 45 second-half points at MTSU, 28 second-half points at UVA and most recently 41 in the second half at Cal.
- On the road this season, UK is averaging 66.3 points per game, hitting 36.9 percent from the field and 34.5 percent from 3. The Wildcats are forcing 19.8 turnovers per game on the road while committing 14.0 turnovers per game with a -2.2 rebounding margin.
- Against Cal, UK shot 43.3 percent from the field in the second half including 4-of-10 from 3. Rhyne Howard was the star, after scoring only five points in the first half, she had 24 in the second half including 19 in the fourth quarter. Howard's last bucket was the biggest, hitting a jumper with 3.0 second remaining to give Kentucky the 63-61 win.
- UK scored 81 points on the road at Alabama. After starting the first quarter just 3-of-17 from the field, UK went 24-of-41 the rest of the way. In five road games this season, UK is shooting 19-of-77 in the first quarter for 25 percent.

STRONG EFFORT VS. LOUISVILLE NOT ENOUGH

- In front of 11,256 fans at Rupp Arena, Kentucky put together a strong effort against No. 7 Louisville - including a 40-31 lead at halftime - before falling in the final seconds, 67-66.
- Rhyne Howard scored 26 points 20 in the first half to be the game's leading scorer. The sophomore guard had a 3 pointer at the buzzer that bounced off the back of the rim that would have won the game. Two other Wildcats scored in double figures with Sabrina Haines scoring 12 points and going 3-of-6 from 3, while Tatyana Wyatt also had 12 points going 5-of-8 from the field with two 3s.
- Kentucky had its biggest lead of the game at 55-45 with just over 3:00 to go in the third quarter before the Cardinals went on a 17-2 run over the next 8:00 of play to put them in the driver's seat for the win.

HISTORIC NIGHT IN A HISTORIC VENUE VS. WINTHROP

- It was the Jaida Roper show for Kentucky in its win vs. Winthrop in Rupp Arena as the senior guard scored a career high 30 points - doubling her previous high of 15. Roper went 12-of-13 from the field in the game for 92.3% which is the third best field-goal percentage by a player in a single game in program history. Roper is the first UK player to hit over 90 percent from the field in a game since Jennifer Humphrey vs. Mississippi State on Jan. 25, 2007.
- As a team, Kentucky scored a season-best 91 points and went 33-of-63 from the field and 13-of-23 from long range. UK hit 11 3-pointers in the first half which tied the program record for most 3s hit in the first half. UK also hit 11 3s against Detroit on Dec. 1, 1993.

DEPTH EVIDENT EARLY FOR WILDCATS

- In Kentucky's season opener against Mount St. Mary's, three Wildcats Rhyne Howard, Tatyana Wyatt and Jaida Roper - scored in double figures. Against Middle Tennessee, UK also had three players in double figures in Sabrina Haines, Amanda Paschal and Ogechi Anyagalgibo. It marked the first time since 2015-16 that the Wildcats have had three or more different players score in double figures in its first two games of the season.
- UK currently has 11 players who are healthy and eligible to play and all have scored a point in a game this season. Nine of the 11 have scored 10+ in at least one game.
- UK had five players score in double figures against Austin Peay and Winthrop and have had three or more players in double figures in nine of its 13 games this season.
- Roper was the second UK player this season to score 30 or more points after Howard scored a career-high 30 in Kentucky's win vs. Samford. It is the first time since 2009-2010 (Victoria Dunlap, Adia Mathies), that Kentucky has had at least two different players score at least 30 points in a game in the same season. It is the first time two different players have scored 30 points in consecutive games since Karen Mosley and Leslie Nichols in 1983.
- Kentucky scored 50 bench points against Winthrop marking the first time UK has scored 50 bench points in a game since it had 50 against East Tennessee State in the first round of the NCAA Tournament on March 20, 2015. UK is 9-0 this year when it has more bench points.

OFFENSE COMING TOGETHER AT RIGHT TIME

- The seven-game home stretch for Kentucky brought the Wildcat offense back to life after a slow start to the season offensively in its first four games. During the homestand, UK bested or tied its season high in points five times. The stretched started with 79 points against Morehead State before 81 points against Grambling State and Austin Peay. UK scored 86 points against Charlotte, who was 6-1 to start the game and has two wins over Power 5 schools in Boston College and Wake Forest, before 79 points against Samford. UK posted a season-high 91 points against Winthrop.
- Against Austin Peay, UK shot a season-best 56.7 percent from the field with 21 assists.

KENTUCKY UNDER COACH MITCHELL

KENTUCKY UNDER COACI	і мітсн	ELL
(2007-Present)		Total
(2007-Present) Home Games	17	9-41
Memorial Coliseum	17	0-31
Rupp Arena		
Road Games		
Neutral Sites SEC Games:		
Home		
Road		
Regular season, non-conference		3-34
Home		
Road	2	7-21
Neutral		
vs. ranked teams in non-conference		
SEC Tournament		6-12
NCAA Tournament WNIT		
Leading or tied at halftime		
Trailing at halftime		-102
Shoot 50 percent or higher		50-5
Shoot less than 50 percent		
Shoot higher percentage than opp		
Shoot lower percentage than opp		
Shooting same percentage as opp		. 2-2
Opp. shoots worse than 50 percent		6-8/
Opp. shoots 50 percent or higher Score fewer than 60 points	L1 כ	0-41 1 E1
Score 60 or more points	2	6-73
Score 70 or more points		
Score 80 or more points		
Score 90 or more points		44-1
Score 100 or more points		
Opp. scores 30 or fewer points		. 2-0
Opp. scores 40 or fewer points		
Opp. scores 50 or fewer points		
Opp. scores 60 or fewer points Opp. scores 70 or fewer points		
Opp. scores 80 or fewer points		
Opp. scores 60 or more points		
Opp. scores 70 or more points		
Opp. scores 80 or more points		
Opp. scores 90 or more points		
Outrebounds or same as opponent		
Outrebounded by opponent		
Commits fewer turnovers than opp		
Commits same turnovers as opp Commits more turnovers than opp	۸	4-10 8-51
Force 30 or more turnovers		
Makes 6 or more 3-pointers		
Makes 5 or fewer 3-pointers		
Game decided by 10 pts or fewer:	11	3-73
Game decided by 1-5 pts:	5	6-34
Game decided by 11-15 pts:		3-24
Game decided by 16+ pts:		6-23
Overtime games Televised games		5-05
Games vs. ranked opponents		3-71
Games vs. top 10 ranked opponents.		6-45
Games following a loss		
Games following a win		
More points in the paint than opp		
Fewer points in the paint than opp		
Same points in the paint than opp		
More bench points than opp.		
Fewer bench points than opp Same bench points as opp		
More 2nd-chance points than opp		
Fewer 2nd-chance points than opp		
Same 2nd-chance points as opp		22-8
On Monday		
On Tuesday		
On Wednesday		
On Thursday		
On Friday On Saturday		
On Sunday		
In November		
In December		
In January	7	0-39
In February		
In March		
In April		. 0-1

SEC STANDINGS (1/24/20)

Team	SEC	Pct.	All			
South Carolina	6-0	1.000	18-1			
Mississippi State	5-1	.833	17-3			
Tennessee	5-1	.833	15-4			
Texas A&M	4-2	.666	16-3			
Kentucky	4-2	.666	15-3			
LSU	4-2	.666	14-4			
Arkansas	3-3	.500	15-4			
Georgia	3-3	.500	12-7			
Vanderbilt	2-4	.333	12-7			
Florida	2-4	.333	11-8			
Missouri	2-4	.333	5-14			
Alabama	1-5	.166	11-8			
Auburn	1-5	.166	7-10			
Ole Miss	0-6	.000	7-12			
# Degular coosen chempions						

- Regular season champions^ - Tournament champions

CAREER DOUBLE-DOUBLES

TATYANA WYATT: 1 CAREER (0 SEASON)

2017-18 (1) 20 points, 10 rebounds vs. Evansville, 12-5-17

KEKE MCKINNEY: 1 CAREER (1 SEASON) 2019-20 (1)

10 points, 10 rebounds vs. Stetson, 11-13-19

RHYNE HOWARD: 9 CAREER (4 SEASON)

- 2019-20 (4)
- 14 points, 11 rebounds vs. Mount St. Mary's, 11-5-19
- 13 points, 11 rebounds at Virginia, 11-16-19
- 22 points, 11 rebounds vs. Texas A&M, 1-17-20
- 26 points, 12 rebounds at LSU, 1-19-20
- 2018-19 (5)
- 25 points, 12 rebounds vs. North Carolina, 11-24-18
- 17 points, 10 rebounds vs. Morehead State, 11-28-18
- 25 points, 10 rebounds at Louisville, 12-09-18
- 20 points, 11 rebounds vs. Ole Miss, 1-13-19 18 points, 14 rebounds vs. Arkansas, 2-17-19

Against Charlotte, UK scored 29 points in the first quarter, which was the most in a first quarter this season and the second most in any quarter this year before the Wildcats busted open the gates against Winthrop with 32 first-quarter points. The 32 points were the most in any quarter this season for UK. UK had a season-best 23 assists against Samford.

- UK scored 54 first-half points against Winthrop, which was a season high.
- In its last 56 quarters of play, the Wildcats have scored 20 or more points in 29 quarters.
 After averaging 62.8 points and hitting 34.5 percent from the field and 27.7 percent from 3 in its first four games, UK's offense has been much better of late. In six SEC games, UK is averaging 72.2 points per game, hitting 38.1 percent from the field and 38.3 percent from 3.
- Although UK lost by 20+ at South Carolina to start league play, the Wildcat offense played well. Kentucky scored 72 points, which was the most points it has scored on the road this season before 81 at Alabama. The previous high was 63 against Cal. UK also scored its third most points in a road game against an AP Poll Top 5 opponent in the Matthew Mitchell era (72) (83 at No. 3 Notre Dame, Dec. 18, 2011; 75 at No. 5 Louisville, Dec. 9, 2018). The 72 points were the most that South Carolina had allowed an opponent this season.
- UK's 80 points against UT was the most the Lady Vols had allowed in a game this season. UK scored a combined 233 points in its first three SEC games, which was the most points scored in the first three games of league action for Kentucky since scoring 252 in 1982-83.

IT'S RAINING 3S!

- After a slow start, UK has found its range from outside siting 157-for-420 from 3-point range this season for 37.4 percent. The 157 makes ranks top-20 nationally and second in the SEC, while the percentage ranks seconds in the league and 17th nationally.
- The Wildcats hit 10 or more 3s in four straight games for the first time in program history. The stretch started with 10 against Charlotte before 11 against Samford and a season-best 13 against Winthrop. Kentucky had 10 3s against UofL. UK has hit 10 or more 3s in nine games this season. Kentucky hit 10 or more 3s in seven games last season.
- Kentucky set a school record for most made 3s in a single game (16) at Alabama.
- UK made 13+ 3s in consecutive games (UT and Bama) for the first time in school history.
- Prior to this season, Kentucky made at least 13 3s in a single game three times in school history. Kentucky has now made at least 13 3s in a single game three times this year.
- In league play, UK is 59-of-154 from 3 for 38.3 percent. During that stretch, Howard is 25-of-57, Haines is 12-of-30, Patterson is 8-of-22 and Paschal is 4-of-9.
- Overall this year, Howard leads UK with 60 3s made for 40 percent. She ranks top-10 nationally and 2nd in the SEC in 3s made and 3s per game. She is 58th in 3PFG percentage.
- Kentucky shot 36.4 percent from 3 last season which was the fourth-best 3-point field goal
 percentage for a season in program history and the second best ever during Coach Mitchell's
 tenure. UK hit 234 3-pointers, which was the second most in a season in program history. If
 UK plays 30 games this season it is on pace to hit 261 3s, which would be a school record.

DEFENSE POWERING CATS

- Although SEC play has escalated UK's defensive numbers a bit especially South Carolina's 99 points, which was 32 points more than any team had scored against UK this season - UK has allowed just 55.2 points per game which ranks 22nd nationally and second in the SEC. UK limited its first 10 opponents to 54 points or less, which was a new program record.
- In 72 quarters of play this season, UK has limited its opponent to 10 points or less in 20 quarters and 12 points or less in 40 quarters.
- Teams are shooting just 25.0 percent from long range against the Wildcats, which ranks 7th nationally and second in the SEC in 3PFG percentage defense. UK has limited its opponents to four or less 3s made in 14 games this season.
- Against Grambling State, UK limited the Tigers to a season-low 35 points. The Tigers scored five points in the second quarter and six points in the third quarter, marking the second and third lowest quarter scoring output in a game this season.
- UK held Charlotte who has two wins over Power 5 schools and entered the game averaging 69 points per game - to a season-low 39 points. The Wildcats locked down Winthrop on defense, allowing just 36 points with the Eagles hitting just 29.8 percent from the field and 16.7 percent from long range. UofL's 67 points was its second fewest this season.

TURNOVERS TELL THE TALE

- In 18 games, Kentucky has forced 388 turnovers and scored 431 points off turnovers. The points off turnovers stats comprises 33 percent of UK's total points.
- UK ranks second nationally and first in the SEC in turnover margin at 9.33 per game while it is also top-15 nationally and second in the SEC in turnovers forced per game at 21.56.
- UK has scored 20+ points off turnovers in 14 games and forced 20+ turnovers in 13 games.
- Against Morehead State, UK forced 25 turnovers and scored 35 points off those miscues. The Wildcats forced 25 turnovers vs. Grambling State.
- Against Winthrop, UK forced a season-high 35 turnovers and scored a season-high 46 points

~ \



off turnovers. The 46 points scored off turnovers was the most for UK since scoring 51 points off turnovers vs. Alabama State in the season opener last year.

• UK forced Cal into a season-high tying 22 turnovers and scored 23 points off those miscues.

RHYNE HOWARD FOR NATIONAL PLAYER OF THE YEAR!

- It has been an amazing season for the reigning national freshman of the year as Rhyne Howard is averaging 23.9 points per game with 6.4 rebounds per game, 45 assists, 21 blocks and 42 steals. Howard is all over nearly every scoring category in the NCAA.
 - * Total Points: 1st nationally, 1st in SEC
 - * Points Per Game: 3rd nationally, 1st in SEC
 - * FG Made: 4th nationally, 1st in SEC
 - * FT Made: 33rd nationally, 2nd in SEC
 - * 3PFG Made: 9th nationally, 2nd in SEC
 - * 3PFG Per Game: 6th nationally, 2nd in SEC
- Howard has scored 20+ points 13 times this year and is currently on a stretch with 20+ in eight straight games. She is only the second UK player every to record 20+ in eight straight games. UK All-American Valerie Still accomplished the feat in a school-record 10 straight games in 1982-83.
- Howard has four double-doubles this season, including two straight. She had 14 points and 11 rebounds vs. The Mount, 13 points and 11 rebounds at UVA, 24 points and 11 rebounds against Texas A&M and 26 points and 12 rebounds against LSU. Howard is the first UK player since Evelyn Akhator in 2017 to record 10+ rebounds in back-to-back games. Howard is only the seventh player in program history to record back-to-back double-doubles scoring 20+ points in both games and the first since Akhator in 2017.
- Howard scored 29 points against Cal including 24 in the second half and 19 in the fourth quarter. The sophomore hit a jumper in the paint with 3.0 second remaining to give UK the 63-61 win. She was 5-of-5 from the free throw line and hit four 3-pointers.
- Howard scored 25 or more points in five straight games (UofL, Cal, South Carolina, Tennessee, Alabama) becoming the first player to accomplish that feat in program history.
- The guard scored an impressive 43 points at Alabama, tying the school record for most points in a game with Jennifer O'Neill, who did it vs. Baylor in a four-overtime game. Howard went 14-of-21 from the field, 7-of-11 from 3 and 8-of-13 from the free-throw line in the game adding six rebounds and five steals.
- Howard's 37 points vs. Tennessee marked the most points scored by a UK player against Tennessee in program history. The native of Cleveland, Tennessee, became the fifth UK player ever to score 37 or more points in the game and the first since Makayla Epps had 42 against Mississippi State on Feb. 12, 2015. Howard is the first UK player to post multiple 30+ point scoring games in the same season since Epps did it three times in 2016-17.
- The back-to-back career games for Howard make her the first player in program history to score 37 or more points in consecutive games. Howard is the first player in school history to have at least seven made three-point field goals in consecutive games.
- Howard has 956 career points, needing 44 more to join the 1,000 point club. Although she did not become the fastest to 1,000 career points in program history Valerie Still did it in 44 games (!!!) she needs to eclipse the 1,000 points mark in the next 15 games to become the second fastest to 1,000 career points (Leslie Nichols scored 1,000 in 66 games).
- In 50 career games (she missed one game last season due to injury), Howard is already the leading career point scorer on the team and also has recorded some impressive numbers:
 - * Hit at least one 3-pointer in 44 career games
 - * Made three or more 3-pointers in 22 games
 - * Made five or more 3-pointers in 9 games
 - * Scored 10+ points in 43 games
 - * Scored 15+ points in 35 games
 - * Scored 20+ points in 23 games
 - * Scored 25+ points in 15 games
 - * Scored 30+ points in 4 games
 - * Led UK in scoring in 31 games
 - * Led UK in rebounding in 28 games

HOWARD 3X SEC PLAYER OF THE WEEK, 1X ESPNW NATIONAL POW

- Rhyne Howard's strong start to the SEC season led her to being named espnW National Player of the Week while she earned her second and third SEC Player of the Week honors as well. The national honor came after Howard started the new year by scoring 28 points with six rebounds and two assists at South Carolina, which was the most points she had scored in a SEC game in her career. She bested that performance against Tennessee, hitting a school-record tying seven 3-pointers with a career-best 37 points against the Lady Vols. Howard led Kentucky in points, rebounds (9), assists (5), steals (3) and blocks (2).
- Howard earned her third SEC Player of the Week honor after her school-record tying perfor-

20-POINT SCORING GAMES

20	-POINT SCORING G	AMES					
RHYNE HO	RHYNE HOWARD 23						
29	vs. Southern	11/11/18					
20	vs. UCLA	11/23/18					
25	vs. North Carolina	11/24/18					
25	at Louisville	12/09/18					
25	vs. Murray State	12/21/18					
20	vs. Ole Miss	1/13/19					
21	at Texas A&M	1/27/19					
23	at Alabama	2/11/19					
25	vs. Missouri	3/8/19					
21	at NC State	3/25/19					
24	vs. Stetson	11/13/19					
24	vs. Morehead State	11/21/19					
27	vs. Grambling State	11/26/19					
29	vs. Charlotte	12/04/19					
30	vs. Samford	12/08/19					
26	vs. Louisville	12/15/19					
29	at California	12/21/19					
28	at South Carolina	01/02/20					
37	vs. Tennessee	01/05/20					
43	at Alabama	01/09/20					
22	at Florida	01/12/20					
24	vs. Texas A&M	01/16/20					
26	at LSU	1/19/20					
ΤΑΤΥΑΝΑ \	WYATT	1					
20	vs. Evansville	12/5/17					
JAIDA ROP	ER	1					
30	vs. Winthrop	12/11/19					
CHASITY P	ATTERSON	1					
20	at Florida	01/12/20					

2019-20 HONORS

RHYNE HOWARD

- Citizen Naismith Trophy Top 50 Watch List
- John R. Wooden Award Top 30 Watch List
- Cheryl Miller Award Preseason Watch List
- WBCA Preseason Wade Watch List
- Preseason All-SEC First Team (league media)
- Preseason All-SEC First Team (league coaches)
- USBWA Ann Meyers Drysdale Award Watch List
- SEC Player of the Week (12/10/19)
- SEC Player of the Week (1/07/20)
- SEC Player of the Week (1/12/20)
- espnW National Player of the Week (1/06/20)
- John R. Wooden Award Top-25 Midseason

KENTUCKY

		CTADT		DECODDC			
				RECORDS			
Team	G	G	G	F	F	Result	
Mt. St. Mary's	Paschal	Haines	Howard	McKinney	Wyatt	W, 67-44	
Middle Tenn.	Paschal	Haines	Howard	McKinney	Wyatt	W, 67-52	
Stetson	Paschal	Haines	Howard	McKinney	Wyatt	W, 67-48	
Virginia	Paschal	Haines	Howard	McKinney	Wyatt	W, 50-47	
Morehead St.	Paschal	Haines	Howard	McKinney	Wyatt	W, 79-54	
Grambling St.	Paschal	Haines	Howard	McKinney	Wyatt	W, 81-35	
Austin Peay	Paschal	Haines	Howard	McKinney	Anyagaligbo	W, 81-52	
Charlotte	Paschal	Haines	Howard	McKinney	Wyatt	W, 86-39	
Samford	Paschal	Haines	Howard	McKinney	Wyatt	W, 79-49	
Winthrop	Paschal	Haines	Howard	McKinney	Wyatt	W, 91-36	
Louisville	Paschal	Haines	Howard	McKinney	Wyatt	L, 67-66	
Cal	Roper	Haines	Howard	McKinney	Wyatt	W, 63-61	
S. Carolina	Roper	Haines	Howard	McKinney	Wyatt	L, 72-99	
Tennessee	Roper	Haines	Howard	McKinney	Wyatt	W, 80-76	
Alabama	Roper	Haines	Howard	Green	Wyatt	W, 81-71	
Florida	Roper	Haines	Howard	Green	Wyatt	W, 65-45	
Texas A&M	Roper	Haines	Howard	Green	Wyatt	W, 76-54	
LSU	Roper	Haines	Howard	Green	Wyatt	L, 65-59	
Auburn	·						
Missouri							
Florida							
Alabama							
Arkansas							
Miss. State							
Ole Miss							
S. Carolina							
Georgia							
Vanderbilt							
vanuerbitt							
Record by Line	ups:						
1.	Paschal	Haines	Howard	McKinney	Wyatt	9-1	
2.	Roper	Haines	Howard	McKinney	Wyatt	2-1	
3.	Paschal	Haines	Howard	McKinney	Anyagaligbo	1-0	
4.	Roper	Haines	Howard	Green	Wyatt	3-1	
bold indicates I	•	neup used			•		

mance at Alabama and team-high 22 points against Florida, helping UK win two road games.Howard shined against Charlotte and Samford earning SEC Player of the Week honors on

Dec. 10 for the first time in her career. After 29 against Charlotte, Howard scored 30 vs. Samford. Against Charlotte, Howard went 10-of-18 from the field and 7-of-8 from the free throw line, adding seven rebounds and four steals. She followed by going 11-of-19 from the field and 5-of-8 from 3 against Samford with six rebounds, three assists and three steals.

HOWARD ON WOODEN AWARD MIDSEASON TOP 25 WATCH LIST

- The national praise continues to come in for sophomore guard Rhyne Howard who has been named to the John R. Wooden Award Midseason Top 25 Watch List, establishing her as a top candidate for national player of the year.
- The players were chosen by a poll of national college basketball experts based on the first half of the season. The Wooden Award is considered the most prestigious honor in college basketball. The National Ballot consists of 15 top players who have proven to their universities that they meet or exceed the qualifications of the Wooden Award. Nearly 1,000 voters will rank in order 10 of those 15 players when voting opens prior to the NCAA Tournament and will allow voters to take into consideration performance during early round games. The Wooden Award All American Team™ will be announced the week of the Elite Eight round of the NCAA Tournament. The winner of the 2020 John R. Wooden Award will be presented by Wendy's during the ESPN College Basketball Awards on Friday, April 10, 2020.
- The reigning unanimous national freshman of the year last season, Howard has been tabbed to nearly every watch list for national honors, including the Citizen Naismith Trophy Top 50, John R. Wooden Award Top 30, Cheryl Miller Award Preseason Watch List, WBCA Preseason Wade Watch List, USBWA Ann Meyers Drysdale Watch List and was Preseason All-SEC First Team by both league coaches and league media.

MEDIA INFORMATION

CREDENTIAL REQUESTS

Requests for media credentials and parking passes for 2019-20 Kentucky WBB home games should be made to Evan Crane at wesley.crane@uky.edu. Requests for UK away games should go to the media relations office of the home team.

UK WEBSITE -- UKATHLETICS.COM

Visit the official University of Kentucky Athletics web site at ukathletics.com. The official Southeastern Conference web site is secsports.com.

GET LIVE STATS ON YOUR LAPTOP!

The University of Kentucky has partnered with StatBroadcast Systems to provide stats technologies, namely its StatMonitr wireless stat monitors and online media stats, at Kentucky home women's basketball games this season. To access live game stats on your personal laptop, go to: http://kentucky.statbroadcast. com.The password is gocats1920.

UK MEDIA CONFERENCE

Each game week in the UK Media Room head coach Matthew Mitchell will hold a press conference to discuss the upcoming game. Selected players are available following the press conference. Check with UK media relations for exact times and dates. Selected quotes from the media conference are available via ukathletics.com.

WEEKDAY INTERVIEWS

Interview Policies-General — All interviews with Kentucky women's basketball players or staff members must be arranged through the Athletics Communication and Public Relations office. Media should never contact a player or coach directly. In accordance with NCAA time management legislation, player interview requests must be submitted by Sunday at noon for the following week. Team locker rooms, and other team quarters are private team areas. Media members are not permitted in these areas unless accompanied by appropriate University personnel.

POST GAME INTERVIEWS

The visiting team coach and select players will be available in the Memorial Coliseum media room following a 10-minute cooling off period. UK's Matthew Mitchell will follow the visiting coach and UK players will be last. A member of the Athletics Communication and Public Relations staff will solicit media requests for players at the final media timeout. After the game, those players will be escorted to the interview area along with their coaches by a member of that school's media relations office as well as a representative of Athletics Communications and Public Relations. Quotes will be available for all working media in the Athletics Communications and Public Relations office and on the official UK web site, ukathletics.com.

PRACTICE SCHEDULE

Practice usually runs from 3:30 - 6 p.m. ET in the Joe Craft Center. Practices are open to the media. However, we ask you to please call in advance due to changing practice schedules during the season. Contact Evan Crane for further information.

MCKINNEY, WYATT KEY IN POST FOR UK

- UK's two junior posts KeKe McKinney and Tatyana Wyatt have been key to the Wildcats' success this season. McKinney is averaging 28.6 minutes while Wyatt is averaging 18.0.
- Both players have played great so far this season. McKinney is posting 6.7 points and 4.6 rebounds per game while she recorded her first career double-double against Stetson with 10 points and 10 rebounds. McKinney led Kentucky with four assists against Middle Tennessee. The forward missed the final minutes of the UVA game due to injury but returned and started against Morehead State. She has a team-best 24 blocks this season, which ranks high nationally and has recorded four or more blocks in three games. McKinney had seven points and six rebounds against South Carolina and hits two 3s vs. Tennessee. McKinney missed the last four games due to severe headaches is listed day-to-day.
- Wyatt scored 10 points in the opener with five rebounds and followed with seven points and five rebounds against Middle Tennessee. The junior nearly had a double-double against Stetson with 10 rebounds and nine points and Morehead with 10 points and eight rebounds. Wyatt has scored seven or more points in seven games and has five or more rebounds in nine games. Against UofL, she scored 12 points with five rebounds hitting two 3s. She is averaging 5.2 points and 4.8 rebounds per game this season.

HAINES FITTING RIGHT IN FOR CATS

- Sabrina Haines has been a perfect fit for the Wildcats so far, sitting second on the team with 10.6 points per game. Haines is 36-of-84 from long range for 42.9 percent, while she is averaging 4.4 rebounds per game with 32 assists. She has hit a 3 in 16 of her 18 games played.
- Haines ranks 28th nationally and third in the SEC in 3PFG percentage.
- Haines started her season with seven points and eight rebounds against Mount St. Mary's, while she had 12 points going 4-of-6 from the 3-point line against Middle Tennessee. After recording eight points and six rebounds against Stetson, Haines led Kentucky in scoring at Virginia with 17 points, going 6-of-12 from the field and 2-of-4 from long range. She had 14 points and five rebounds against Morehead State. Against Charlotte, Haines scored 16 points going 3-of-4 from long range with five rebounds and three assist. She had 12 points with four rebounds against Samford, going 4-of-4 from the free-throw line.
- After five straight games with 10+ points, Haines scored three combined points against Cal and South Carolina. That slow stretch didn't last long as she has scored 10+ in four of her last five games with 11 points and five rebounds vs. Tennessee, hitting three 3s. She also had 11 vs. Bama with three 3s and 5 boards. Haines scored 12 points at Florida with four rebounds and three steals and most recently had 15 points with three 3s and three assists vs. TAMU.

KENTUCKY IN THE SPECIALTY STATS

UK's success the past few seasons could be attributed to its edge in the specialty stats.
 Below is a look at how UK has used these typically very important stats to its advantage:

Points in the Paint	UK 432, Opps. 498
Points off Turnovers	UK 431, Opps. 220
Second-Chance Points	UK 210, Opps. 182
Fast Break Points	UK 139, Opps. 123
Bench Points	UK 371, Opps. 340

KENTUCKY RANKED INSIDE TOP 20 IN BOTH MAJOR POLLS

- For the 11th time under head coach Matthew Mitchell, UK began the season ranked or receiving votes in the Associated Press Top 25 and/or USA Today/Coaches' Top 25. The Wildcats sit at No. 12 in the AP listing while they are No. 13 in the coaches' poll.
- In the AP poll, UK will face No. 1 South Carolina, No. 9 Mississippi State, and No. 21 Arkansas. In the coaches' poll, UK is scheduled to play No. 2 South Carolina, No. 9 Mississippi State and No. 23 Arkansas.
- UK started the season ranked No. 13 in the AP poll and No. 16 in the coaches' poll, which was the highest preseason rankings for the Wildcats since the 2014-15 team started at No. 11 in the AP Top 25 and No. 10 in the Coaches' Top 25. UK has finished its season ranked in the top 25 of both major listings nine of the last 10 seasons under Mitchell.
- Kentucky has been a mainstay in the AP poll over the last 10 years. In the last 205 polls, the Wildcats have been ranked or receiving votes 188 times only being left out of 17 polls.
- Kentucky has 53 wins against ranked teams under Matthew Mitchell, including a 2-2 mark this season with both losses coming to current top-five ranked foes. The wins are vs. then-No. 22 Tennessee and No. 12 Texas A&M.

HOWARD WINS BACK-TO-BACK GOLDS FOR TEAM USA

- In the summers of 2018 and 2019, Rhyne Howard traded in her UK Blue and White for USA Red, White and Blue and shined on the international stage.
- In 2018, Howard played in the FIBA U18 Women's Americas Championship earning MVP honors for the event after averaging 8.5 points and 4.7 rebounds. Howard hit 45.5% from the field and 31.8 percent from long range in the event with 18 assists, 11 steals and 8 blocks.



UK IN NCAA/SEC STATS				
TEAM	I (AS C	F 1/24	/20)	
CATEGORY	NCAA		SEC	STAT
Ast/TO Ratio	29		2	1.16
Assists	111		7	255
Assists/game	108		4	14.2
Blocks	104		8	67
Blocks/game	110		8	3.7
Fewest Fouls	185		7	310
Fewest TOs	17		2	220
FG%	124		10	41.1
FG% defense	157		9	39.2
FT Attempts	93		8	336
FT Made	79		7	235
FT%	140		5	69.9
Personal Fouls/game	194		9	17.2
Rebound margin	210		11	-0.7
Rebounds	250		13	632
Rebounds/game	282		13	35.11
Scoring Defense	202		2	55.2
Scoring Margin	19		5	17.6
Scoring Offense	54		6	72.8
Steals	73		5	172
Steals/game	73		4	9.6
3FG% defense	74		2	25.0
3FG made	, 17		2	25.0 157
	17		2	8.7
3FG/game	18			-
3FG%			2	37.4
TO margin	2		1	9.33
TOs Forced	14		2	21.56
TOs/game	17		2	12.2
W-L%	25		4	83.3
	NDIVI			
CATEGORY		NCAA	SEC	STAT
Ast-TO ratio- Paschal		16	3	2.52
Roper		70	7	1.93
Blocks- McKinney		117	10	24
Blocks/gm- McKinney		66	7	1.71
Howard		158	13	1.17
Field Goals- Howard		4	1	146
FG%- Howard		176	12	44.6
Points- Howard		1	1	431
Points/gm- Howard		3	1	23.9
Free Throws- Howard		33	2	79
Free Throw%- Howard	d	116	3	79.0
Steals- Howard		59	5	42
Steals/gm- Howard		57	5	2.33
3PT FG Att Howard		13	1	150
3PT FG Made- Howar	d	9	2	60
3PT FG/gm- Howard		6	2	3.3
Haines		176	6	2.0
3PT FG %- Haines		28	3	42.9

58

Howard

40.0

KENTUCKY

STAT SUPERLATIVES

Here are some UK career statistical superlatives among current players:

Most Games Played: 113 Jaida Roper 80 Amanda Paschal 77 KeKe McKinney

Most Games Started: 59 KeKe McKinney 51 Rhyne Howard

Consecutive Games Started: 51 Rhyne Howard

Games with Double-F	igure Scoring:	
	2019-20	Career
Rhyne Howard	17	43
Tatyana Wyatt	4	19
Jaida Roper	6	19
Sabrina Haines	15	15
Amanda Paschal	2	8
KeKe McKinney	2	8
Blair Green	4	8
Ogechi Anyagaligbo	2	3
Chasity Patterson	2	2

Current Streak of Consecutive Games with Double-Figure Scoring:

- 15 by Rhyne Howard
- 5 by Sabrina Haines
- 1 by Jaida Roper

Games with Double-Figure Rebounding:

	2019-20	Career
Rhyne Howard	4	10
KeKe McKinney	1	3
Tatyana Wyatt	1	2
Ogechi Anyagaligbo	0	1

Consecutive Games with Double-Figure Rebounding: 2 by Rhyne Howard

Games with a Double-Double:

	<u>2019-20</u>	Career
Rhyne Howard	4	9
Tatyana Wyatt	0	1
KeKe McKinney	1	1

Consecutive Games with Double-Double: 2 by Rhyne Howard

40-point games:	<u>2019-20</u>	<u>Career</u>
Rhyne Howard	1	1
30-point games:	2019-20	Career
Rhyne Howard	3	3
Jaida Roper	1	1
20-point games:	2019-20	<u>Career</u>
Rhyne Howard	13	23
Tatyana Wyatt	0	1
Chasity Patterson	1	1

Consecutive 20-point games: 8 by Rhyne Howard

Consecutive Games with a 3-pointer:

- 5 by Sabrina Haines
- 2 by Rhyne Howard
- 2 by Jaida Roper

Consecutive Games with at least one steal: 6 by Rhyne Howard

2 by Chasity Patterson

1 by Sabrina Haines, Ogechi Anyagaligbo

• The following summer, Howard continued her successful stretch playing for Team USA as she led the Red, White and Blue in scoring on its way to winning the 2019 FIBA U19 World Cup championship in Bangkok, Thailand. For her efforts, Howard was tabbed to the all-tournament team. Howard, who had 10 points, seven rebounds, three assists, two steals and two blocks in the championship game, led the USA in scoring throughout the week averaging 13.1 points per game with 5.1 rebounds per game and hitting 44.7 percent from long range.

THE MAGIC "80"

• The Wildcats hold a remarkable 355-23 (.939) record since 1974 when scoring 80 points or more. The last loss came at South Carolina on Feb. 26, 2017 when the Cats fell 95-87 in the regular-season finale. UK is 109-5 (.956) under Mitchell when scoring 80 points or more.

UK IN OVERTIME

• UK is 30-27 all-time in overtime games, including a 11-5 mark under Mitchell, who is 13-6 in his 11-year career as a head coach in OT. UK is 0-0 this season.

KENTUCKY ALL-TIME

• Kentucky is 838-543 (.607) in its 46th year of varsity women's basketball, including 296-128 (.698) in 13 seasons under Matthew Mitchell.

KENTUCKY ALL-TIME AT HOME

- Kentucky is 485-174 all-time at home for a winning percentage of .735. UK is 457-157 (.744) all-time in Memorial Coliseum and 28-19 (.595) all-time in Rupp Arena.
- If you do the math, you will notice UK's losses in Memorial Coliseum and Rupp Arena are two more than UK has home losses. That reason is because UK's NCAA Tournament Sweet 16 game vs. Washington at Rupp Arena on March 25, 2016 and its NCAA Tournament game vs. Indiana on March 18, 1983 at Memorial Coliseum cannot count towards UK's home record.

MITCHELL MOVES INTO ELITE SEC COMPANY

- Kentucky's dominating 89-57 victory over Ole Miss on Jan. 26, 2017 was an historic one for Kentucky head coach Matthew Mitchell. The win was his 97th all-time in SEC play as a head coach, which ranked him 10th all-time on the SEC's career wins list. UK's win at Arkansas on Feb. 16 was Mitchell's 100th career SEC win.
- Since arriving in Lexington in 2007, Mitchell has led Kentucky to unprecedented success. On top of leading UK to its first SEC Regular Season Championship in 30 years in 2012, Mitchell has four SEC Tournament title game appearances, 10 top-four finishes in the league and has coached 21 all-conference performances, including four SEC Player of the Year honorees.

BEST STARTS UNDER MITCHELL

- Kentucky started its season with 10 straight wins for the fifth time under Matthew Mitchell. The best start to a season under Mitchell has been 11-0 three times. Below is a look at the best starts under Mitchell and how the season ended.
- 2019-20: UK started 10-0 before falling to Louisville at Rupp Arena.
- 2015-16: UK started 11-0 before falling to Auburn to start league play. The Wildcats finished 25-8, 10-6 SEC that season and lost to Washington in the Sweet 16 at Rupp Arena.
- 2013-14: UK started 11-0 before falling to No. 2/2 Duke at Rupp Arena. The Wildcats finished 26-9, 10-6 SEC that season and lost to Baylor in the Sweet 16 in South Bend.
- 2011-12: UK started 10-0 before falling to No. 3/3 Notre Dame on the road. The Wildcats finished 28-7, 13-3 SEC and won the league regular-season title before falling to UCONN in the Elite Eight in Kingston, R.I.
- 2009-10: UK started 11-0 before falling at Middle Tennessee. The Wildcats went 28-8, 11-5 SEC that season and lost to Oklahoma in the Elite Eight that year in Kansas City.

20+ WIN SEASONS UNDER MITCHELL

• The Wildcats have won 20 or more games 19 times in 46 years of varsity basketball, including a school-record eight in a row from 2010-2017. It's important to note that UK had just 10 20-win seasons in its first 33 years of varsity women's basketball, but has nine in 13 seasons of the Matthew Mitchell era.

THE KENTUCKY WBB COACHING STAFF HAS ...

- Combined the Kentucky women's basketball staff has compiled over 80 years of experience at the Division I level, including coaching or playing in a combined 42 NCAA Tournaments with eight Final Fours, four national championships and a WNBA Championship.
- Elzy and Butts are in their second stint in Lexington after serving on Mitchell's staffs before. Butts was an associate head coach on Mitchell's first staff at Kentucky before Elzy joined the staff for four successful seasons. Amber Smith is in her second year as an assistant coach but has been a part of the Kentucky program for nearly a decade.

2

MATHIES ENSHRINED IN HALL OF FAME CLASS OF 2019

- A'dia Mathies was enshrined in the UK Athletics Hall of Fame in September of 2019 becoming the second Matthew Mitchell coached player to be inducted into the prestigious hall of fame. Victoria Dunalp was the first. Below is a recap of Mathies career at Kentucky.
- AP All-American second team (2013) and third team (2012) ... Two-time finalist for the John R. Wooden Award and the Naismith Trophy ... SEC Player of the Year as a junior and senior ... UK's all-time leader in steals (320), games played (140) and started (139), while ranking second in scoring (2,014) and 3FG made (177), third in FG made (712), FT made (413) and ninth in assists (349) ... First player in UK history (men or women) to accumulate over 2,000 points, 600 rebounds, 300 assists and 300 steals in a career... Part of UK's all-time winningest class with an overall 111-30 (.787) record ... Helped UK claim an SEC regular-season title for the first time in 30 years in 2012 ... Advanced to four NCAA Tournament Sweet 16s and three Elite Eights.

CATS SHINE IN THE CLASSROOM

• Matthew Mitchell has put an emphasis on academics since arriving on campus as the Wildcats have had a 3.0 team GPA or better each of the last 13 semesters. In the fall of 2016, the Wildcats posted a 3.517 team GPA, which was the highest GPA for a semester in the Mitchell era. UK followed that with a 3.464 team GPA in the spring with four players earning 4.0s. Under Mitchell, 42 Wildcats have been tabbed to the SEC Academic Honor Roll and 100 percent of Mitchell's players have received their degrees.

EIGHT CATS PLAYING OVERSEAS

- Kentucky women's basketball currently has eight alumnae who signed professional contracts to play overseas for the 2019-20season.
 - Evelyn Akhator is playing for Avenida (Spain)
 - Azia Bishop is playing for Hume City B. (Australia)
 - Bria Goss is playing for Young Angels (Slovakia)
 - Maci Morris is playing for Empoli (Italy)
 - Taylor Murray is playing for Vasas Akademina (Hungary)
 - Jennifer O'Neill is playing for Artego Bydg. (Poland)
 - DeNesha Stallworth is playing for CCC Polkowice (Poland)
 - Janee Thompson is playing for Zabiny Brno (Czech Republic)

10 STRAIGHT YEARS TOP 20 IN ATTENDANCE

- Big Blue Nation has shown its support once again as UK ranked 18th nationally in average attendance during the 2018-19 season with 4,767 fans per game. This marks the 10th straight year the Wildcats have finished in the top 20 in NCAA national average attendance.
- Kentucky has averaged 4,500 or more fans every year since 2009-10. The Wildcats have continuously pushed the school's attendance numbers to new altitudes. Kentucky was a part of two of the top-15 most attended games in the nation during the 2018-19 season.
- The Wildcats attracted large crowds not only in Lexington, but all across the country. A total of 154,112 fans attended Kentucky games, ranking the team 15th nationally.

MITCHELLS DONATE \$1 MILLION TO UK ATHLETICS

- In June of 2014, Coach Matthew Mitchell and his wife, Jenna, pledged \$1 million over the next 10 years to UK Athletics. The donation will provide UK Athletics \$100,000 per year over the next 10 years to be used for a variety of capital projects. The donation is the largest ever given by a UK athletics employee to the athletics department.
- Matthew and Jenna have been very active in the Lexington community since arriving in Lexington. In October 2016, Matthew and Jenna were presented the Community Service Award by the Urban League of Lexington.

MITCHELL IN THE SEC

Kentucky women's basketball head

Southeastern Conference play. That

win total ranks him third amongst

career SEC head coaching wins and

top 10 all-time. An updated career

1. 306 - Pat Summitt, Tennessee

3. 141 - Van Chancellor, Ole Miss/LSU

6. 125 - Sharon Fanning, UK/Miss. St.

7. 135 - Gary Blair, A&M/Arkansas*

8. 128 - Dawn Staley, South Carolina* 9. 123 - Matthew Mitchell, Kentucky*

10. 120 - Melanie Balcomb, Vanderbilt

SEC Standings in the Mitchell Era:

2009: 10th (5-9), 3-4 (H), 2-5 (A)

2010: 2nd (11-5), 8-0 (H), 3-5 (A)

2011: 2nd (11-5), 6-2 (H), 5-3 (A)

2012: 1st (13-3), 8-0 (H), 5-3 (A)

2013: 2nd (13-3), 7-1 (H), 6-2 (A)

2014: 4th (10-6), 5-3 (H), 5-3 (A)

2015: t4th (10-6), 6-2 (H), 4-4 (A)

2016: t4th (10-6), 6-2 (H), 4-4 (A)

2017: t3rd (11-5), 6-2 (H), 5-3 (A)

2018: 9th (6-10), 3-5 (H), 3-5 (A)

2019: 4th (11-5), 5-3 (H), 6-2 (A)

2020: TBD (4-2), 2-0 (H), 2-2 (A)

SEC Champions

2008: 4th (8-6), 4-3 (H), 4-3 (A)

(100 - Ole Miss / 41 - LSU)

(29 – Kentucky / 96 – MSU)

(79 - A&M / 56 - Arkansas)

2. 273 - Andy Landers, Georgia

4. 139 - Joe Ciampi, Auburn

5. 132 - Sue Gunter, LSU

* denotes active coach

Home: 69-27 Away: 54-44

SEC Record: 123-71 (.634)

coach Matthew Mitchell has had

a great tenure with the Wildcats

and earned 122 career wins in

active coaches in the league in

win list is below.

SEC Coach of the Year: 2010, 2019

SEC Scholar-Athlete of the Year:

Chelsea Chowning: 2008 Alyssa Rice: 2018 (three-way tie) Maci Morris: 2019

SEC Player of the Year: Victoria Dunlap: 2010 and 2011 A'dia Mathies: 2012 and 2013

SEC Freshman of the Year: A'dia Mathies: 2010

Bria Goss: 2012 Rhyne Howard: 2019

SEC Defensive Player of the Year: Victoria Dunlap: 2011

SEC 6th Woman of the Year: Keyla Snowden: 2012 (Co-player) Jen O'Neill: 2015 and 2014 (Co-player)

All-SEC First Team Members: Victoria Dunlap: 2010 and 2011 A'dia Mathies: 2012 and 2013 DeNesha Stallworth: 2013 Makayla Epps: 2015, 2016 and 2017 Evelyn Akhator: 2017 Maci Morris: 2019

All-SEC Second Team Members:

Rhyne Howard: 2019

Sarah Elliott: 2008 Samantha Mahoney: 2008 Victoria Dunlap: 2009 Eleia Roddy: 2009 A'dia Mathies: 2010 Samarie Walker: 2013 Jennifer O'Neill: 2014 and 2015 DeNesha Stallworth: 2014 Janee Thompson: 2016 Evelyn Akhator: 2016 Maci Morris: 2018

All-SEC Freshman Team:

Victoria Dunlap: 2008 Amber Smith: 2008 A'dia Mathies: 2010 Bernisha Pinkett: 2011 Bria Goss: 2012 Linnae Harper: 2014 Alexis Jennings: 2015 Maci Morris: 2016 Rhyne Howard: 2019 Blair Green: 2019

SEC All-Defensive Team:

Victoria Dunlap: 2010 and 2011 A'dia Mathies: 2011 and 2012 Samarie Walker: 2013 Linnae Harper: 2015 Taylor Murray: 2018 and 2019

KENTUCKY

WHEN WAS THE LAST TIME ...

SCORING

A player scored 40+ points: 43, Rhyne Howard, at Alabama, 1-9-20 A player scored 30+ points: 43, Rhyne Howard, at Alabama, 1-9-20 A player scored 25+ points: 26, Rhyne Howard, at LSU, 1-19-20 A player scored 20+ points: 26, Rhyne Howard, at LSU, 1-19-20

Player came off the bench to score 20 or more points: 20 Chasity Patterson at Florida, 1-12-20

Two players score 20 or more points in a game: 22 Rhyne Howard and 20 Chasity Patterson at Florida, 1-12-20

Three players had 20 or more points in a game: vs. Morehead St., 11-18-15 (28, Alexis Jennings; 22, Janee Thompson; 21 Makayla Epps) Two players score 30 points or more in a game: n/a

A player record five or more consecutive 20-plus point games: 8 by Rhyne Howard (26 vs. UofL, 12-15-19; 29 at Cal, 12-21-19; 28 at South Carolina, 1-2-20; 37 vs. Tenn., 1-5-20; 43 at Alabama, 1-9-20; 22 at UF, 1-12-20; 24 vs. TAMU, 1-16-20; 26 at LSU, 1-19-20)

A player record four or more consecutive 20-plus point games: 8 by Rhyne Howard (26 vs. UofL, 12-15-19; 29 at Cal, 12-21-19; 28 at South Carolina, 1-2-20; 37 vs. Tenn., 1-5-20; 43 at Alabama, 1-9-20; 22 at UF, 1-12-20; 24 vs. TAMU, 1-16-20; 26 at LSU, 1-19-20)

A player record three or more consecutive 20-plus point games: 8 by Rhyne Howard (26 vs. UofL, 12-15-19; 29 at Cal, 12-21-19; 28 at South Carolina, 1-2-20; 37 vs. Tenn., 1-5-20; 43 at Alabama, 1-9-20; 22 at UF, 1-12-20; 24 vs. TAMU, 1-16-20; 26 at LSU, 1-19-20)

A player record back-to-back 20-plus point games: 8 by Rhyne Howard (26 vs. UofL, 12-15-19; 29 at Cal, 12-21-19; 28 at South Carolina, 1-2-20; 37 vs. Tenn., 1-5-20; 43 at Alabama, 1-9-20; 22 at UF, 1-12-20; 24 vs. TAMU, 1-16-20; 26 at LSU, 1-19-20)

A player record four or more consecutive 25-plus point games: 5 by Rhyne Howard (26 vs. UofL, 12-15-19; 29 at Cal, 12-21-19; 28 at South Carolina, 1-2-20; 37 vs. Tennessee, 1-5-20; 43 at Alabama, 1-9-20)

A player record back-to-back 30-plus point games: Rhyne Howard 37 vs. Tennessee, 1-5-20; 43 at Alabama, 1-9-20

A player score 15 or more points in the 1st half: 17, Rhyne Howard at Alabama, 1-9-20

A player score 15 or more points in the 2nd half and OT: 21, Rhyne Howard at LSU, 1-19-20

A player score 20+ points in the 1st half: 26, Rhyne Howard vs. Louisville, 12-15-19

A player score 20+ points in the 2nd half and OT: 21, Rhyne Howard at LSU, 1-19-20

A player hit a last-second shot to win the game: Rhyne Howard at Cal, 12-21-19 (hit the game-winning basket with 3.2 remaining in the contest to put Kentucky up 63-61)

A freshman score 25 points or more: 25, Rhyne Howard vs. Missouri, 3-8-19

All five starters in double figures: vs. Oklahoma, 3-21-16 No player scored in double figures: vs. LSU, 1-16-03

DOUBLE-DOUBLES

A player record a double-double: Rhyne Howard (26pts/12rebs) at LSU, 1-19-20

10-20 Game: Evelyn Akhator (14pts/23rebs), vs. Ohio State, 3-19-17
20-20 Game: Valerie Still (42 pts/20 rbs) vs. Charleston, 12-19-82
20-10 Game: Rhyne Howard (24pts/11rebs) vs. TAMU, 1-16-20
30-10 Game: Victoria Dunlap (33 pts/18 rbs) vs. Butler, 11-15-09

More than one player with a double-double in the same game: Taylor Murray (23pts/10asts) & Rhyne Howard (25pts/12rebs) vs. UNC, 11-24-18

Three players with a double-double in the same game: Alexis Jennings (28pts/13rebs), Evelyn Akhator (12pts, 16rebs), Makayla Epps (21pts, 11rebs,12asts) vs. Morehead State, 11-18-15 A player record back-to-back double-doubles: Rhyne Howard (2) (24pts/11rebs) vs. TAMU, 1-16-20; (26pts/12rebs) at LSU, 1-20-19

More than one player record back-to-back double-doubles: Victoria Dunlap (11 pts/12 rbs) and Eleia Roddy (13 pts/10 rbs) vs. NCAT, 1-1-09; Victoria Dunlap (20 pts/15 rbs) and Eleia Roddy (11 pts/10 rbs) vs. Miami (Ohio), 1-3-09

Double-Double in Points and Rebs: Rhyne Howard (26pts/12rebs) at LSU, 1-19-20

Double-Double in Points and Assists: Taylor Murray (23pts/10 ast) vs. UNC, 11-24-18

Double-Double in Points and Blocks: n/a

Double-Double in Points and Steals: Leslie Nichols (18 pts/11 steals) vs. Louisville, 2-14-86

A player record four or more consecutive double-doubles: 5 by Evelyn Akhator (10pts/14rebs) vs. Washington, 3-25-16, (18pts/10rebs) vs. Miami, 11-11-16, (28pts/13rebs) vs. Albany, 11-12-16, (17pts/11rebs) vs. New Hampshire, 11-17-16, (12pts/14rebs) at Colorado, 11-19-16

A player record five or more consecutive double-doubles: 5 by Evelyn Akhator (10pts/14rebs) vs. Washington, 3-25-16, (18pts/10rebs) vs. Miami, 11-11-16, (28pts/13rebs) vs. Albany, 11-12-16, (17pts/11rebs) vs. New Hampshire, 11-17-16, (12pts/14rebs) at Colorado, 11-19-16

A player record a triple-double in a game: (2nd in school history) Makayla Epps, vs. Morehead State, (21pts, 12ast, 11 rebs) 11-18-15

A player record a perfect game (at least five FGs made): Makayla Epps vs. Middle Tennessee, 12-12-14 (6-of-6 FGs)

5 or more players score in double figures: 5 vs. Winthrop (12-11-19) -Howard (12), Green (13), Wyatt (10), Haines (11), Roper (30)

6 or more players score in double figures: 6 vs. WCU (12-18-18) - Wyatt (16), Morris (13), Howard (18), Murray (11), Paschal (11), Roper (12)

7 or more players score in double figures: 8 vs. Lipscomb (11-21-13) - Stallworth (14), Walker (10), Thompson (16), Goss (18), Evans (12), O'Neill (11), Pinkett (15), Harper (12)

FIELD GOALS

Made 12 FG in a game: 14, Rhyne Howard at Alabama, 1-9-20 Made 13 FG in a game: 14, Rhyne Howard at Alabama, 1-9-20 Made 14 FG in a game: 14, Rhyne Howard at Alabama, 1-9-20 Made 15 FG in a game: 18, Makayla Epps vs. Mississippi State, 1-12-15 Made 16 FG in a game: 18, Makayla Epps vs. Mississippi State, 1-12-15 Made 17 FG in a game: 18, Makayla Epps vs. Mississippi State, 1-12-15 Made 18 FG in a game: 18, Makayla Epps vs. Mississippi State, 1-12-15

FIELD GOALS ATTEMPTED

Attempted 29 FG in a game: 30, Makayla Epps vs. Miss. State, 1-12-15 Attempted 28 FG in a game: 30, Makayla Epps vs. Miss. State, 1-12-15 Attempted 27 FG in a game: 27, Rhyne Howard vs. Tennessee, 1-5-20 Attempted 26 FG in a game: 27, Rhyne Howard vs. Tennessee, 1-5-20 Attempted 25 FG in a game: 27, Rhyne Howard vs. Tennessee, 1-5-20 Attempted 24 FG in a game: 27, Rhyne Howard vs. Tennessee, 1-5-20 Attempted 23 FG in a game: 27, Rhyne Howard vs. Tennessee, 1-5-20 Attempted 23 FG in a game: 27, Rhyne Howard vs. Tennessee, 1-5-20 Attempted 23 FG in a game: 27, Rhyne Howard vs. Tennessee, 1-5-20 Attempted 23 FG in a game: 22, Rhyne Howard at LSU, 1-19-20 Attempted 21 FG in a game: 22, Rhyne Howard at LSU, 1-19-20 Attempted 20 FG in a game: 22, Rhyne Howard at LSU, 1-19-20

THREE-POINTERS

A player with 5 in a game: *7, Rhyne Howard at Alabama, 1-9-20 A player with 6 in a game: *7, Rhyne Howard at Alabama, 1-9-20 A player with 7 in a game: *7, Rhyne Howard at Alabama, 1-9-20 Attempted 10 or more in a game: 14, Rhyne Howard at LSU, 1-19-20 Made 7+ in back-to-back games: *7, Rhyne Howard at Alabama, 1-9-20

14 📢



WHEN WAS THE LAST TIME ...

FREE THROWS

Made 10 FT in a game: 11, Taylor Murray vs. Florida, 2-3-19 Made 11 FT in a game: 11, Taylor Murray vs. Florida, 2-3-19 Made 12 FT or more in a game: 12, Makayla Epps at Ole Miss, 01-21-16 Attempted 10 FT in a game: 10, Rhyne Howard at LSU, 1-19-20 Attempted 11 FT in a game: 13, Taylor Murray vs. Florida, 2-3-19 Attempted 12 FT in a game: 13, Taylor Murray vs. Florida, 2-3-19 Attempted 15+ FTs in a game: 15, Makayla Epps vs. Miami,11-11-16 Hit 100% (10+ attempts): Jaida Roper, 11-28-18 (10-10) vs. Morehead St.

REBOUNDS

- A player with 10+ rebounds: 12, Rhyne Howard at LSU, 1-19-20 A player with 11+ rebounds: 12, Rhyne Howard at LSU, 1-19-20
- A player with 12+ rebounds: 12, Rhyne Howard at LSU, 1-19-20
- A player with 13+ rebounds: 14, Rhyne Howard vs. Arkansas, 2-17-19
- A player with 14+ rebounds: 14, Rhyne Howard vs. Arkansas, 2-17-19
- A player with 15+ rebounds: 15, Rhyne Howard vs. SHU, 12-29-18
- A player with 16+ rebounds: 23, Evelyn Akhator vs. Ohio St., 3-19-17
- A player with 17+ rebounds: 23, Evelyn Akhator vs. Ohio St., 3-19-17
- A player with 18+ rebounds: 23, Evelyn Akhator vs. Ohio St., 3-19-17
- A player with 19+ rebounds: 23, Evelyn Akhator vs. Ohio St., 3-19-17
- A player with 20+ rebounds: 23, Evelyn Akhator vs. Ohio St., 3-19-17 A player with 21+ rebounds: 23, Evelyn Akhator vs. Ohio St., 3-19-17
- A player with 25+ rebounds: *27, Valerie Still vs. National College, 2-9-82
- A player with back-to-back games with 15+ rebounds: Evelyn Akhator 15 rebs at Alabama (1-12-17); 16 rebs vs. Georgia (1-15-17)
- 10+ Rebs in 3 consecutive games: 2, Rhyne Howard (1-16 to 1-19-20)
- **10+ Rebs in four consecutive games:** 5, Evelyn Akhator (3-25-16 11-19-16)
- **10+ Rebs in five consecutive games:** 5, Evelyn Akhator (3-25-16 11-19-16)
- 10+ Rebs in six consecutive games: 7, Eleia Roddy (2008)
- Two players grab 10+ rebounds in a game: 10, McKinney/Wyatt vs. Stetson, 11-13-19
- Three players grab 10+ rebounds in a game: 16, Akhator; 13, Jennings; 11, Epps vs. Morehead State, 11-18-15

ASSISTS

- A player with 8+ assists in a game: 8, Amanda Paschal vs. Morehead State, 11-21-19
- A player with 9+ assists in a game: 10, Taylor Murray vs. UNC, 11-24-18
- A player with 10+ assists in a game: 10, Taylor Murray vs. UNC, 11-24-18
- A player with 11+ assists in a game: 11, Taylor Murray vs. UF, 2-19-17
- A player with 12+ assists in a game: 12, Makayla Epps vs. Morehead State, 11-18-15

BLOCKS

- A player with 5 or more blocks in a game: 5, KeKe McKinney vs. Middle Tennessee, 12-15-18
- A player with 6 or more blocks in a game: 6, Alexis Jennings vs. Oklahoma, 3-21-16
- A player with 7 or more blocks in a game: *7, DeNesha Stallworth vs. Texas A&M, 2-18-13

STEALS

A player with 5 steals in a game: 5, Rhyne Howard at LSU, 1-19-20 A player with 6 steals in a game: 6, Taylor Murray at Auburn, 2-7-19 A player with 7 steals in a game: 7, Rhyne Howard, vs. URI, 12-6-18 A player with 8 steals in a game: 9, A'dia Mathies vs. Neb.-Omaha, 11-23-11 A player with 9 steals in a game: 9, A'dia Mathies vs. Neb.-Omaha, 11-23-11 A player with 10 steals in a game: 10, Erica Jackson vs. EKU, 2-16-99

A player with 11 or more steals in a game: *11, Leslie Nichols vs. Louisville, 2-14-86

MINUTES

Played every minute of a game: 40 Taylor Murray vs. LSU, 2-4-18
Played over 40 minutes: 44, Taylor Murray vs. Missouri, 3-8-19
Played over 45 minutes: 45, Makayla Epps & Makenzie Cann at Louisville, 12-4-16

Played over 50 minutes: 51, Kastine Evans vs. Baylor - 40T, 12-6-13

FOULS

Four or more UK players foul out in a game: Jennifer Humphrey, Sarah Elliott, Chanté Bowman, Brittany Edelen vs. Louisville, 12-3-06

THE LAST TIME KENTUCKY...

Won a game by 20 or more pts: +22 (76-54) vs. Texas A&M, 1-16-20 Won an SEC game by 20 or more pts:

Won a game by 30 or more pts: +55 (91-36) vs. Winthrop, 12-11-19 Won an SEC game by 30 or more pts: +32 (89-57) vs. Ole Miss, 1-26-17 Won a game by 40 or more pts: +55 (91-36) vs. Winthrop, 12-11-19 Won an SEC game by 40 or more points: +44 (97-53) vs. Auburn, 1-20-13 Won a game by 50 or more pts: +55 (91-36) vs. Winthrop, 12-11-19 Won an SEC game by 50 or more pts: *55 (91-36) vs. Winthrop, 12-11-19 Won an SEC game by 50 or more pts: *55 (100-47) vs. Miss. St., 1-17-13 Won a game by 60 or more pts: +60 (99-39) vs. WCU, 12-18-18 Won a game by 70 or more pts: +75 (100-25) vs. Jacksonville St., 11-15-11

Scored 100 pts or more in a game: 100 vs. Evansville, 12-5-17 Scored 100 pts or more in an SEC game: 108 vs. Ole Miss, 2-13-14 Scored 90 points or more in a game: 91 vs. Winthrop, 12-11-19 Scored 90 points or more in three straight games: 96 vs. Wagner,

11-10-13; 103 vs. Georgia Southern, 11-13-13; 96 vs. Central Michigan, 11-17-13

Scored 90 points or more in four straight games: 4 - 96 vs. Wagner, 11-10-13; 103 vs. Georgia Southern, 11-13-13; 96 vs. Central Michigan, 11-17-13, 116 vs. Lipscomb 11-12-13

Scored 80 points or more in a game: 81 at Alabama, 1-9-20 Scored 50 points or more in the first half: 54 vs. Winthrop, 12-11-19 Scored 50 points or more in the second half: 50 vs. Florida, 3-4-16 Scored 60 points or more in first half: 60 vs. Grambling, 12-29-13 Scored 60 points or more in second half: 60 vs. Ole Miss, 2-13-14 Lost a game by 20 or more points: -27 (99-72) at S. Carolina, 1-2-20 Lost a game by 30 or more points: -30 (93-63) vs. South Carolina, 3-5-16 Lost a game by 40 or more points: -44 (39-83) vs. Tennessee, 1-27-2001 Lost an SEC game by 40 or more points: -72 (38-110) vs. Tennessee, 1-21-01 Lost a game by 60 or more points: -72 (38-110) vs. Tennessee, 1-21-01 Lost a game by 70 or more points: -72 (38-110) vs. Tennessee, 1-21-01 Allowed 100 points: 130 by Baylor, 12-6-13

Allowed 90 or more points: 99 by South Carolina, 1-2-20 Scored fewer than 50 points: 50 at Virginia, 11-16-19 Scored fewer than 40 points: 36 vs. LSU, 12-18-2005

- Scored fewer than 25 points in a half: 16 (1st) at LSU, 1-19-20
- Scored fewer than 20 points in a half: 16 (1st) at LSU, 1-19-20
- Held opponent to 50 points or fewer: 45 at Florida, 1-12-20
- Held opponent to 40 points or fewer: 36 vs. Winthrop, 12-11-19 Held opponent to 30 points or fewer: 24 by Jackson St., 11-29-15
- Held opponent to 20 pts or fewer in the 1st half: 18 vs. Winthrop, 12-11-19
- Held opponent to 20 pts or fewer in the 2nd half: 18 vs. Winthrop, 12-11-19
- Held SEC opp. to 20 pts or fewer in the 1st half: 15 vs. LSU, 2-24-19
- Held an opponent to 10 points or fewer in the first half: *9 by Charleston Southern, 12-10-04
- Held an opponent to 10 points or fewer in the second half: *7 by Jackson St., 11-29-15
- Won a game after trailing at the half: Tennessee, 1-5-20 (33-35)

KENTUCKY 📼

WHEN WAS THE LAST TIME ...

Won a game after trailing 10+ at the half: at Arizona St., 11-15-15 (29-17) Won an SEC game after trailing at the half: at Tenn., 1-5-20 (33-35) Won after trailing at the half at home: vs. Tennessee, 1-5-20 (33-35) Won after trailing at the half on the road: at Virginia, 11-16-19 (23-22) Scored 100 or more points and lost: n/a Scored 80 points or more and lost: at S. Carolina, 2-26-17 (95-87) Scored 50 points or fewer and won: 50 at Virginia, 11-16-19 Game decided by one point: vs. Louisville, 12-15-19 (L, 67-66) Game decided by two points: at Cal, 12-21-19 (63-61) Game decided by three points: at Virginia, 11-16-19 (50-47) Shot 50 percent or better vs. non-conference opponent: 52.4% (33of-63) vs. Winthrop, 12-11-19 Shot 50% or better vs. SEC opponent: 51.9% (28-of-54) at Auburn, 2-7-19 Shot 50 percent or better in consecutive games: two - Samford (52.6%)12-08-19; WCU (52.4%) 12-11-19 Shot 55 percent or better: 56.7 vs. Austin Peay, 12-1-19 Shot 60 percent or better: 64.7 vs. Alabama, 1-25-18 Shot 70 percent or higher in a half: 71.4 (1st half) vs. Middle Tenn., 12-15-18 Shot 60 percent or higher from 3: 60.0 vs. Middle Tenn., 12-15-18 Shot 30 percent or lower: 23.3 at LSU, (14-of-60), 1-19-20 Shot 20 percent or lower: 20.0 vs. Georgia, (12-of-60), 3-02-07 Shot 15% or lower in a half: 13.6 (1st half) vs. USC (3-of-22), 3-2-08 Held an opponent to lower than 30 percent: 29.8% (14-of-47) by Winthrop, 12-11-19 Held an opponent to lower than 20 percent: 15.6% (7-of-45) by Jackson State, 11-29-15 Held an opponent to lower than 15 percent in a half: 4.2% (2nd half) vs. Jackson State, 11-29-15 Opponent shot 50 percent or better: 61.0% by SC (36-of-59), 1-2-20 Opponent shot 60 percent or better: 61.0% by SC (36-of-59), 1-2-20 Opponent shot 50 percent or better in consecutive games: Two straight - Florida, 58.0% (29-of-50), 1-31-16; South Carolina, 52.0% (26-of-50), 2-4-16 Did not hit a 3-pointer: vs. Missouri, 3-8-19 (0-of-16) Held opponent without a 3-pointer: Grambling, 11-26-19 (0-of-8) Held consecutive opponents without a 3-pointer: Delaware State, 11-10-12 (0-of-0) and Baylor, 11-13-12 (0-3) Opponent hit 10 or more 3-pointers: 10 by Mount St. Mary's, 11-5-19 Hit 10 or more 3-pointers: 16 at Alabama, 1-9-20 Hit 11 or more 3-pointers: 16 at Alabama, 1-9-20 Hit 12 or more 3-pointers: 16 at Alabama, 1-9-20 Hit 13 or more 3-pointers: *16 at Alabama, 1-9-20 Hit 10+ 3s in three straight games: *Four straight - Charlotte 10 (12/04), Samford 11 (12/08), Winthrop 13 (12/11), UofL (12/15) Pulled down 60 or more rebounds: *67 vs. Morehead State, 11-18-15 Pulled down 65 or more rebounds: *67 vs. Morehead State, 11-18-15 Had 20 or more Reb. than Opp: 22 vs. SHU, 12-29-18 (57-35) Had 30 or more assists in a game: 32 vs. Morehead St., 11-18-15 Had 20 or more assists in a game: 23 vs. Samford, 12-8-19 Had 20 or more assists in three straight games: 4 - 32 vs. Morehead St.,11-18-15; 24 vs. Colorado 11-22-15; 26 vs. Eastern Michigan 11-25-15; 22 vs. Jackson State 11-29-15 Had 20 or more assists in four straight games: 32 vs. Morehead St., 11-18-15; 24 vs. Colorado 11-22-15; 26 vs. Eastern Michigan 11-25-15; 22 vs. Jackson State 11-29-15 Had 20 or more assists in five straight games: 26 vs. Louisville

(2/23/82); 25 vs. Alabama (2/26/82); 29 vs. LSU (2/27/82), 27 vs. Tennessee (2/28/82) and 24 vs. Illinois (3/14/82) Had 19 or more blocks in a game: *19 vs. North Carolina A&T, 12-6-05 Had 10 or more blocks in a game: 10 vs. Evansville, 12-5-17

Opponent had 10 or more blocks in a game: 12 vs. Tennessee, 1-5-20 Had 15 or more steals in a game: 15 at Alabama, 2-11-19

Had 20 or more steals in a game: 23 vs. Alabama State, 11-7-18 Had 25 or more steals in a game: *28 vs. West Virginia, 12-12-93 Opponent had 15 or more steals in a game: 17 by LSU, 1-17-19 Forced 30 or more turnovers in a game: 35 vs. Winthrop, 12-11-19 Forced 30 or more turnovers in an SEC game: 31 vs. Tennessee, 3-3-13 Forced 40 or more turnovers in a game: 43 vs. Alabama State, 11-7-18 Committed 30 or more turnovers in a game: 30 at Florida, 1-31-16 Committed 30 or more turnovers and won: 34 vs. Green Bay, 3-19-12 Committed five turnovers or fewer: 5 vs. NC State, 3-25-19 Committed 10 turnovers or fewer in a non-con game: 8 vs. UofL, 12-15-19 Committed 10 turnovers or fewer in an SEC game: 10 at LSU, 1-19-20 Opponent committed fewer than 10 turnovers: 7 by UofL, 12-9-18

Attempted 40 FT: 42 vs. Tennessee St., 3-20-15

Attempted fewer than five FT: 4 vs. South Carolina, 1-13-11

Made 30 FT: 31 vs. Tennessee St., 3-20-15

Made 40 FT: 49* vs. Baylor, 12-6-13

Hit 100 percent from the free-throw line (min. 10 made): *12-of-12 vs. Missouri, 1-13-13

Won an overtime game: vs. UCLA, 11-24-18, (75-74) (N) 10T Lost an overtime game: vs. Missouri, 3-8-19 (70-68) (N) 10T Played a double-overtime game: vs. Miss. State, 2-12-15 (92-90) (H) Played a triple-overtime game: vs. Baylor, 12-6-13 (133-130) (N) 40T Played a quadruple-overtime game: vs. Baylor, 12-6-13 (133-130) (N) 4OT Started three freshmen in a game: (Evans, Conwright, Drake) vs. UTC,

12-11-10

Started four freshmen in a game: (Mendeng, Helm, Hawthorne, Stoglin) vs. Tennessee, 1-27-2001

Defeated a Top-5 opponent: 2-23-17 - #22/rv UK 78 - #3/2 vs. Miss. State 75 (OT) (H)

Defeated a Top-10 opponent: 2-23-17 - #22/rv UK 78 - #3/2 vs. Miss. State 75 (OT) (H)

Defeated a Top-25 opponent: 1-16-20 - #11 UK 76 - #12 vs TAMU 54 (H) Defeated a Top-25 non-conference opponent at home: 12-1-16 - #17

UK 82 - #12 Oklahoma 68 (H)

- Defeated a Top-25 non-conference opponent on the road: 11-15-15 -#17/18 UK 68 - #15/15 Arizona State 64 (A)
- Defeated a Top-25 opponent at a neutral site: 11-22-18 #rv UK 85 -#17 vs. USF 63 (N) - 2018 Paradise Jam
- Defeated a Top-10 SEC opponent at home: 2-23-17 #22/rv UK 78 -#3/2 vs. Miss. State 75 (OT) (H)

Defeated a Top-25 SEC opponent at home: 1-16-20 - #11 UK 76 - #12 vs TAMU 54 (H)

Defeated a Top-25 opponent on the road: 2-21-19 - #16 UK 65 -#13 vs. South Carolina 57 (A)

Defeated a Top-25 SEC opponent on the road: 2-21-19 - #16 UK 65 -#13 vs. South Carolina 57 (A)

Defeated a Top-10 opponent on the road: 12-7-14 - UK 77 - #7/7 Louisville 68 (A)

- Defeated a Top-10 SEC opponent on the road: 2-16-14 UK 75 #8/8 Tennessee 71 (A)
- Was defeated by an unranked opp. (while ranked) at home: vs. Ole Miss (55-49), 1-13-19 (#16/16)

Was defeated by an unranked opp. (while ranked) on the road: at LSU (59-65), 1-19-20 (#11/11)

Was defeated by an unranked opp. (while ranked) at a neutral site: vs. Missouri (70-68), 3-8-19 (#13/14)

* Denotes a school record



TOP-10 HOME GAMES ATTENDANCES (! INCLUDES RUPP ARENA)

1.	23,705	Duke !	12/22/13
2.	22,075	Baylor !	11/17/14
3.	18,488	DePaul !	12/07/12
4.	17,150	Duke !	12/20/15
5.	14,508	Duke !	12/08/11
6.	14,425	Louisville !	12/10/15
7.	13,689	Tennessee !	01/26/06
8.	10,622	Old Dominion	02/05/83
9.	10,390	Rutgers !	01/12/80
10.	10,192	Louisville !	12/28/06

TOP-10 MEMORIAL COLISEUM ATTENDANCES

Old Dominion

Tennessee

Tennessee

Tennessee

Tennessee

Louisville

Tennessee

Louisville

Florida

Auburn

10.622

8,429

8,223

8,200

8,130

7,965

7,963

7,961

7,951

7,888

1.

2.

3.

4.

5.

6.

7.

8.

9.

10.

02/06/83

01/29/04

02/18/83

02/09/83

01/23/00

03/03/13

12/11/13

01/12/12

12/04/11

01/22/12



Memorial Coliseum (8,000)

- The Coliseum covers an entire city block and has as much space as a seven-story office building. It currently has a capacity of 8,000.
- The Coliseum was built in 1950 and serves as a memorial to every Kentuckian who lost their life serving their country.
- A massive new LED video board spanning approximately 1,800 square feet with dimensions of 30 feet by 60 feet was installed in Memorial Coliseum in 2018.
- Wildcat fans are passionate about their basketball, that's why UK has ranked in the nation's top 25 and in the SEC's top four in attendance 16 straight years.
- The Cats are 170-31 at Memorial in the Matthew Mitchell Era.
- UK averaged 5,186 fans per game in 2017-18 which ranked 15th nationally.
- UK drew 116,164 fans for its home games in 2015-16 the second-highest total attendance in school history.

HOME COURT	
WINNING STREAKS	
(INCLUDES RUPP ARENA)	
na Dama	F

	Games	Began	Ended
1.	34	Feb. 13, 2011	Feb. 3, 2013
2	30	Feb. 12, 1980	Jan. 31, 1982
3.	25	March 19, 2009	Jan. 9, 2010
4.	19	Feb. 23, 1982	Feb. 9, 1983
5.	14	Jan. 31, 1990	Jan. 27, 1991
6.	13	Jan. 30, 1984	Jan. 13, 1985
	13	March 2, 2014	Jan. 29, 2015
8.	11	Feb. 7, 1987	Jan. 7, 1988
	11	Feb. 10, 1979	Feb. 2, 1980
10.	10	Nov. 19, 2004	Jan. 27, 2005

Rupp Arena (20,500)

- Rupp Arena is entering its 44th season.
- An awesome structure in sight and scope, the arena is divided into two seating areas. The lower level features 10,000 cushioned theater seats while the upper arena has new chairback seats on the sidelines. The latter can be visually isolated to provide more natural setting for small shows.
- The Wildcats command an exclusive and updated state-of-the-art locker room, while other amenities include six team-size dressing rooms and eight smaller units.
- In 2013-14, UK set the new single-game attendance record when 23,706 fans saw UK face No. 2 Duke in Rupp Arena on Dec. 22, 2013. The attendance marked the largest crowd ever to see a college women's hoops game in the Commonwealth the previous mark was 22,152 for the first Kentucky-Louisville game played in the KFC Yum! Center on Dec. 5, 2010.
- In 2015-16, Kentucky packed 17,150 fans in Rupp Arena on Dec. 20 against Duke, which was the fourth-largest home crowd in program history. On Dec. 10, the Wildcats had 14,425 fans at the historic arena, which was the sixth-largest home crowd in school history.
- Kentucky will play two games inside Rupp Arena in 2019-20.

KENTU	CKY ATTENDAI	NCE
AVERAG	ES LAST 15 YE	ARS
Total	(Games) Rank	Av

Year	Total	(Games) Rank	Avg. PG
2003-04	72,533	(14 games) 16th	5,182
2004-05	90,663	(19 games) 20th	4,772
2005-06	77,411	(15 games) 20th	5,161
2006-07	87,943	(15 games) 13th	5,863
2007-08	85,769	(18 games) 23rd	4,756
2008-09	75,194	(17 games) 21st	4,423
2009-10	95,615	(17 games) 14th	5,624
2010-11	95,453	(15 games) 11th	6,364
2011-12	113,068	(18 games) 13th	6,282
2012-13	104,447	(17 games) 11th	6,144
2013-14	121,089*	(18 games) 9th	6,727*
2014-15	108,436	(17 games) 8th	6,379
2015-16	116,164	(18 games) 8th	6,454
2016-17	104,252	(20 games) 14th	5,213
2017-18	82,984	(16 games) 15th	5,187
2018-19	85,807	(18 games) 18th	4,767
* - SCHOO	L RECORD		



ENTUCKY 📼 WOMEN'S BASKETBAL

4

1

2

PP - Points in the paint; POT - Points off turnovers; 2nd - Second-chance points;

LEADING SCORER		SEASON DOUBLE-DOUBLES
Rhyne Howard	15	Rhyne Howard
Amanda Paschal	1	KeKe McKinney
Sabrina Haines	1	
Jaida Roper	1	TECHNICAL FOULS
		Kentucky
LEADING REBOUNDER	9	Opponent
Rhyne Howard Tatyana Wyatt	9 6	UK'S FIRST SUBSTITUTION
KeKe McKinney	3	Jaida Roper
Ogechi Anyagaligbo	1	Ogechi Anyagaligbo
Sabrina Haines	1	Chasity Patterson
Amanda Paschal	1	Nae Nae Cole
		Blair Green
LEADER IN ASSISTS		Amanda Paschal
Rhyne Howard	7	
Amanda Paschal	7	FIRST TO SCORE
Jaida Roper	5	Rhyne Howard
Sabrina Haines KeKe McKinney	2 1	Tatyana Wyatt Sabrina Haines
Chasity Patterson	2	KeKe McKinney
Blair Green	1	Jaida Roper
	-	Blair Green
CHARGES DRAWN		
Kentucky	37	JUMP BALLS CONTROLLED
Jaida Roper	11	Kentucky
Sabrina Haines	7	Rhyne Howard
Tatyana Wyatt	5	Tatyana Wyatt
Rhyne Howard	3	Opponent
KeKe McKinney	3	
Amanda Paschal Ogechi Anyagalgibo	3 3	RUNS OF 10 OR BETTER Kentucky
Nae Nae Cole	1	Opponent
Chasity Patterson	1	opponent
Opponents	10	LARGEST HALFTIME LEAD
		vs. Winthrop
10-SEC. BACKCOURT VIOLATION F	ORCED	
Kentucky	4	LARGEST HALFTIME LEAD (S
Opponent	0	at Alabama
5-SEC. OUT-OF-BOUNDS CALLS F		LARGEST HALFTIME DEFICIT
Kentucky	3	at South Carolina
Opponent	1	
		LARGEST HALFTIME DEFICIT
SHOT CLOCK VIOLATIONS FO	RCED	at South Carolina
Kentucky	15	
Opponent	9	LARGEST UK LEAD
		vs. Winthrop
20-POINT SCORING GAMES Rhyne Howard	13	LARGEST UK WIN
Jaida Roper	15	vs. Winthrop
Chasity Patterson	1	vs. wintinop
	-	LARGEST UK WIN (SEC)
30-POINT SCORING GAMES		vs. Texas A&M
Rhyne Howard	3	
Jaida Roper	1	LARGEST UK DEFICIT
		at South Carolina
40-POINT SCORING GAMES Rhyne Howard	1	LARGEST UK DEFICIT (SEC)
Righe Howard	T	at South Carolina
DOUBLE-FIGURE SCORING G	AMES	
Rhyne Howard	17	LARGEST UK LOSS
Sabrina Haines	13	at South Carolina
Jaida Roper	6	
Blair Green	4	LARGEST UK LOSS (SEC)
Tatyana Wyatt	4	at South Carolina
Ogechi Anyagaligbo	2	
KeKe McKinney	2	MOST CONSECUTIVE POINT
Amanda Paschal Chasity Patterson	2 2	vs. Mount St. Mary's vs. Grambling State
chasity ratterson	2	
DOUBLE-FIGURE REBOUND	SAMES	MOST CONSECUTIVE POINT
Rhyne Howard	4	vs. Tennessee
KeKe McKinney	1	vs. Texas A&M
Tatyana Wyatt	1	
		MOST CONSECUTIVE OPP P

Kentucky Opponent	2 0
UK'S FIRST SUBSTITUTION Jaida Roper Ogechi Anyagaligbo Chasity Patterson Nae Nae Cole Blair Green Amanda Paschal	9 7 3 1 1 1
FIRST TO SCORE Rhyne Howard Tatyana Wyatt Sabrina Haines KeKe McKinney Jaida Roper Blair Green	7 4 3 2 1 1
JUMP BALLS CONTROLLED Kentucky Rhyne Howard Tatyana Wyatt Opponent	9 6 3 9
RUNS OF 10 OR BETTER Kentucky Opponent	14 2
LARGEST HALFTIME LEAD vs. Winthrop	36
LARGEST HALFTIME LEAD (SE at Alabama	13
LARGEST HALFTIME DEFICIT at South Carolina	21
LARGEST HALFTIME DEFICIT	(SEC) 21
LARGEST UK LEAD vs. Winthrop	56
LARGEST UK WIN vs. Winthrop	55
LARGEST UK WIN (SEC) vs. Texas A&M	22
LARGEST UK DEFICIT at South Carolina	33
LARGEST UK DEFICIT (SEC)	
at South Carolina	33
at South Carolina	27
at South Carolina	27
MOST CONSECUTIVE POINTS vs. Mount St. Mary's vs. Grambling State	15 15
MOST CONSECUTIVE POINTS vs. Tennessee vs. Texas A&M	(SEC) 11 11
MOST CONSECUTIVE OPP. PC	DINTS

SPECIALTY STATS FB - Fast break points; BP - Bench points **KENTUCKY/OPPONENT** PP POT FB BP Opponent 2nd Mount St. Mary's 30/18 20/10 29/10 11/2 13/9 Middle Tennessee 34/34 22/13 20/14 8/13 21/8 Stetson 34/26 24/11 22/11 10/2 10/30 Virginia 18/16 15/18 10/4 0/13 10/16 35/9 15/10 Morehead State 26/26 5/4 22/32 20/8 11/8 22/24 29/15 Grambling State 7/3 22/10 10/22 28/30 Austin Peay 48/22 10/2<u>Charlotte</u> 24/24 24/8 11/36/8 22/24 Samford 22/14 21/10 11/2 1/4 21/17 Winthrop 28/18 46/16 10/9 8/3 50/12 14/9 Louisville 16/36 6/11 2/6 7/16 23/12 Cal 24/26 10/4 11/14 19/16 South Carolina 7/25 13/20 24/60 18/24 30/37 7/12 22/44 28/13 12/8 22/20 Tennessee 10/38 <u>Alabama</u> 20/18 8/11 4/0 16/19 15/5 <u>Florida</u> 26/26 31/5 13/5 27/12 23/13 Texas A&M 22/24 7/11 8/2 17/2 LSU 12/30 16/14 17/8 10/17 9/16 Auburn Missouri <u>Florida</u> <u>Alabama</u> <u>Arkansas</u> Mississippi State Ole Miss South Carolina Georgia Vanderbilt 432/498 431/220 210/182 139/123 371/340 Total **CLUTCH FREE THROWS - INDIVIDUAL/SEASON TOTALS** (final three minutes of regulation and overtime in a six-point game) Player FT-FTA Pct. 6-7 .857 Sabrina Haines Rhyne Howard 9-11 .900 Jaida Roper 2-2 1.000 TOTAL 17-20 .850 LARGEST LEAD IN 1ST HALF vs. Winthrop 36 LARGEST DEFICIT IN 1ST HALF 24 at South Carolina LARGEST LEAD IN 2ND HALF vs. Winthrop 56 LARGEST DEFICIT IN 2ND HALF 33 at South Carolina LARGEST LEAD IN LOSS vs. Louisville 10 LARGEST 1ST HALF DEFICIT IN WIN at Alabama LARGEST 2ND HALF DEFICIT IN WIN at Virginia 3

LARGEST 1ST HALF DEFICIT IN SEC WIN at Alabama

13

9

LARGEST 2ND HALF DEFICIT IN SEC WIN TBD

LONGEST WINNING ST	REAK
Nov. 5-Dec. 11	10
LONGEST SEC WINNIN	G STREAK
Jan. 5 - Pres.	4
LONGEST LOSING STR	ЕАК
Dec. 15	1
Jan. 2	1
LARGEST MEMORIAL	COL. CROWD
vs. Tennessee	5,516
LARGEST HOME CROW	/D
vs. Louisville	11,256
LARGEST ROAD CROW	′D
at South Carolina	12,261
LARGEST NEUTRAL CR	OWD

TBD

Louisville

Tennessee

MOST CONSECUTIVE OPP. PTS (SEC)

20-PLUS REBOUNDING GAMES

TBD



Head Coach Matthew Mitchell



@UKCoachMitchell

- **@UKCoachMitchell**
- Became UK's all-time winningest coach on March 3, 2013 with 139 wins in just six seasons.
- Including the storied history of the UK MBB program, he is the fifth Kentucky Basketball head coach to win 250 games with the Wildcats joining Adolph Rupp, Joe B Hall, Tubby Smith and John Calipari.
- Has 119 career SEC wins, which ranks 10th most in league history
- Two-time SEC Coach of the Year (2010 & 2019). Eighth coach in league history to win multiple honors.
- Led UK to postseason play in 11 of his 12 seasons. (2 WNIT, 9 NCAA)
- School-record eight consecutive NCAA Tournament appearances from 2010-2017.
- Three NCAA Elite Eight finishes. (2010, 2012 and 2013)
- Five Sweet 16 appearances. (2010, 2012, 2013, 2014, 2016)
- Led UK to its first SEC Regular Season Championship in 30 years during the 2011-12 season.
- Ten top-four finishes in the SEC in his 12 seasons.
- Four SEC Tournament title game appearances in the last six years. (2010, 2011, 2013, 2014)
- 132 consecutive appearances in the AP Top 25 poll from 2009-10 to 2017 (8th longest streak in poll history.)
- School-record eight straight 20-win seasons from 2010-2017.
- Compiled an impressive 179-41 (.814) mark at home (includes Rupp).
- Led UK to a school-record 30 wins in 2012-13.
- Led UK to a school-record 13 SEC wins in 2011-12 and 2012-13.
- Sixteen NCAA Tournament wins.
- Fifty-three wins over ranked opponents, including 16 over top 10.
- Ten top-20 recruiting classes, including the nation's fifth-ranked class in 2009-10 and 2012-13.
- Has coached 21 All-Conference Performers, including two who were named SEC Player of the Year in Victoria Dunlap (twice) and A'dia Mathies (twice), three who were SEC Freshman of the Year winners in Rhyne Howard, A'dia Mathies and Bria Goss, and two SEC (Co) 6th Women of the Year winners in Keyla Snowden and Jennifer O'Neill (2014 and 2015).
- A UK player won the AP SEC Player of the Year four straight years, the first SEC school to accomplish that feat.
- Under his leadership, 42 Wildcats have been SEC Academic Honor Roll members and 100 percent of Mitchell's players have received their degrees. UK has secured a team GPA of 3.0 or better for 13 straight semesters.
- Five WNBA draft picks, including three in the first round Dunlap was UK's first WNBA first round draft pick when she was chosen as the 11th overall pick in the 2011 WNBA Draft and A'dia Mathies was selected 10th overall by the Los Angeles Sparks in the 2013 draft. Last year, Evelyn Akhator became UK's highest ever pick when she went third overall to the Dallas Wings before Makayla Epps went 33rd overall to Chicago.

DID YOU KNOW?

- Coach Mitchell and his three brothers (David, Mark, Stephen) are all Eagle Scouts.
- Named an honorary Rotarian in the Lexington chapter in 2011.
- Has three daughters, Lacy Lea Arant, Saylor Rose and Presley Blue ... Lacy is a 2012 graduate of Mississippi State ... Daughter, Saylor Rose, is named after former Wildcat, Victoria Essence Rose Dunlap.
- Became a grandfather in October 2017 as Lacy and her husband Stephen had their first son.
- Used to be the lead singer of a band called "Coach Mitchell and the B Team" and is now the lead singer of "Matthew Mitchell and the Nashville All-Stars" which played prior to the football team's season opener at Kroger Field in 2015.
- Gave \$100,000 of his new seven-year contract (May, 2012) back to the University of Kentucky for academic purposes
- In 2014, pledged \$1 million over the next 10 years to UK Athletics through the Mitchell Family Foundation. In 2016, Matthew and Jenna were presented the Community Service Award by the Urban League of Lexington.

Year	School	Position	Record	SEC	Postseason
19-20	Kentucky	Head Coach	15-3	4-2	TBD
18-19	Kentucky	Head Coach	25-8	11-6	SEC Tournament QF/NCAA Second Round
17-18	Kentucky	Head Coach	15-17	6-10	SEC Tournament Quarterfinals
16-17	Kentucky	Head Coach	22-11	11-5	NCAA Second Round/SEC Semifinals
15-16	Kentucky	Head Coach	25-8	10-6	NCAA Sweet 16/SEC Semifinals
14-15	Kentucky	Head Coach	24-10	10-6	NCAA Second Round/SEC Semifinals
13-14	Kentucky	Head Coach	26-9	10-6	NCAA Sweet 16/SEC Tournament Finals
12-13	Kentucky	Head Coach	30-6	13-3	NCAA Elite Eight/SEC Tournament Finals
11-12	Kentucky	Head Coach	28-7	13-3	NCAA Elite Eight/SEC Regular Season Champions
10-11	Kentucky	Head Coach	25-9	11-5	NCAA Second Round/SEC Tournament Finals
09-10	Kentucky	Head Coach	28-8	11-5	NCAA Elite Eight/SEC Tournament Finals
08-09	Kentucky	Head Coach	16-16	5-9	WNIT Second Round
07-08	Kentucky	Head Coach	17-16	8-6	WNIT Quarterfinals/SEC Tournament Semifinals
06-07	Morehead St	. Head Coach	14-16		Third-place OVC finish
05-06	Morehead St	. Head Coach	16-13		OVC Tournament Semifinals
04-05	Kentucky	Asst. Coach	18-16		WNIT final four
03-04	Kentucky	Asst. Coach	11-17		-
02-03	Florida	Asst. Coach	9-19		-
01-02	Florida	Asst. Coach	18-11		NCAA Tournament
2000-01	Florida	Asst. Coach	24-6		NCAA Tournament
1999-00	Tennessee	Grad. Asst.	33-4		NCAA Runner-up
Total	at UK	Head Coach	296-128		
	vs. SEC	Head Coach	123-73 (
	Overall	Head Coach	326-157	(.675)	

MITCHELL VS. OPPONENTS

Alabama	υк	Overall
Alabama A&M	. 2-0	
Alabama State Albany	.1-0 1-0	
Albany Alcorn State Appalachian State	.1-0 1-0	
Arizona State Arkansas Arkansas Pine-Bluff	. 1-1 . 14-1	1-1 14-1
Arkansas Pine-Bluff Auburn	.2-0	2-0 13-3
Auburn Austin Peay Baylor	. 2-3	2-3
Belmont Binghamton Bradley	.2-0	2-0 1-0
Bradley Boston	.1-0	1-0 1-0
Boston	1-0 1-1	1-0 1-1
Centenary Central Michigan		
Charlotte	.1-0	1-0
Cincinati	.2-0	2-0 1-0
Colorado Connecticut	.1-1 .0-2	1-1 0-2
Colorado Connecticut Dayton Delaware	. 1-1 . 1-0	1-1 1-0
Delaware State DePaul	.1-0 2-0	1-0 2-0
Delaware State	.2-4	2-4 1-1
East reinlinois Eastern Illinois Eastern Michigan		3-1 3-1
Eastern Michigan Evansville	. 1-0 . 1-0	1-1 1-1
Florida	. 14-4	
Florida Atlantic Florida A&M	. 1-0	1-0
Furman Gardner-Webb	. 1-0	1-0
Georgia Georgia Southern	. 10-8 . 1-0	
George Washington Gonzaga Grambling State	1-1	
Grambling State Green Bay	. 2-0 1-0	
Green Bay	1-0 2-0	
Illinois IUPUI Jackson State	0-1	0-1
Jackson State Jacksonville State	.1-0	1-0 4-1
Jackson Jaac Jacksonville State James Madison Kentucky Christian. Liberty	. 1-0	1-0 1-0
Long Island	. 1-0 . 10-10	1-0 10-10
Louisville Marist	.6-7	6-7
Marshall Marquette	0-1	0-1
McNeese State Miami (Fla.)	.2-0	2-0 1-1
Miami Ohio Michigan	.4-0	
Michigan State Middle Tennessee	.1-0	
Minnesota Mississippi State Mississippi Valley State	.0-1 .12-5	0-1 12-6
Mississippi Valley State Missouri Montana	.2-0 .6-3	2-0 6-3
Morehead State	. 10-0	
Mount St. Mary's Murray State	2-0	3-3
NC State Navy	. 1-0	
Nebraska Nebraska Omaha	.1-0	1-0
New Hampshire Northeastern Northern Kentucky	.1-0 .1-0	1-0 1-0
North Carolina	. 1-1	1-1
North Carolina A&T Notre Dame	.1-0 .1-1	1-0 1-1
Ohio State Oklahoma	. 3-1	3-1
Ole Miss Old Dominion	.0-1	0-1
Pepperdine Pikeville College		
Princeton	. 1-0	1-0
Rhode Island Rice	. 1-0	1-0
Sacramento State Sacred Heart Samford	.1-0	
Samford Sam Houston State South Alabama	.1-0	
South Carolina	. 11-17	
South Carolina-Upstate South Florida Southeast Missouri	.2-0	
Southeast Missouri Southern Southern Miss	. 1-0	1-0
Stetson	.1-0	
Tennessee Tennessee-Chattanooga	.7-14	
Tennessee-Martin	2-0	5-2
Tennessee State Tennessee Tech Texas	.2-0	
Texas A&M	. 5-6	5-6
UC Santa Barbara	. 3-0	3-0
Vanderbilt	. 13-5	
Virginia		0-1
Washington Washington State	.0-1	0-1
Western Carolina	. 1-0	
William & Mary Winthrop	.1-0	
Wisconsin Wright State	.0-1	0-1
Wofford Xavier	. 1-0	
Yale	. 1-0	1-0
	140	

19





@triple_og



@Triple_Ogg



OGECHI ANYAGALIGBO #21 • FORWARD • RS-SR • 6-1

MIAMI, FLA./MIAMI COUNTRY DAY/STONY BROOK

GENERAL

Great athlete that is a physical player on both ends of the court ... Can finish around the basket and has strong rebounding skills ... Came to Kentucky after winning America East Conference Rookie of the Year honors at Stony Brook in 2016 ... Sat out the 2016-17 season due to NCAA transfer rules ... Graduated in May 2019.

- SEC Academic Honor Roll (2017, 2019)
- America East Conference Rookie of the Year (2016 at Stony Brook)

2019-20 (REDSHIRT SENIOR)

Collected 10 points on 5-of-7 shooting at Middle Tennessee, adding seven rebounds... Made her second career start at UK, scoring 10 points and grabbing eight boards against Austin Peay.

2018-19 (REDSHIRT JUNIOR)

Played in 28 games with one start in her first career action for Kentucky after missing the past two seasons due to injury and NCAA transfer rules ... Averaged 2.5 points and 3.0 rebounds per game ... Had three or more rebounds in 14 games and scored five or more points in six games ... Played big minutes down the stretch at Tennessee, recorded a season-high 13 points on 6-of-7 shooting, added three rebounds and a steal ... Provided a solid 25 minutes at LSU, led UK with six rebounds, posted five points and an assist ... Played 22 minutes vs. USF in the first game of the Paradise Jam, scoring six points on 3-of-3 shooting with three rebounds but got injured late in the game and did not play in the next four games ... Posted a career-high 10 rebounds against Murray State.

2017-18 (JUNIOR)

Played six minutes going 2-for-2 from the field with one rebound in the team's lone exhibition game vs. Southern Indiana before sustaining a season-ending knee injury.

CAREER HIGHS

POINTS:	23 vs. LIU, 12/21/15
FGM:	10 vs. LIU, 12/21/15
FGA:	16 vs. LIU, 12/21/15
FTM:	4(2x) last vs. Winthrop, 12/11/19
FTA:	6(2x) last vs. Winthrop, 12/11/19
3FGM:	-
3FGA:	-
O-REBOUNDS:	5(3x) last vs. Murray St., 12/21/18
D-REBOUNDS:	16 vs. Wagner, 12/18/15
TOTAL REBOUNDS:	19 vs. Wagner, 12/18/15
Assists:	3 vs. UMBC, 01/13/16
BLOCKS:	4 vs. New Hampshire, 01/16/16
STEALS:	3(2x) last vs. Alabama St., 11/07/18
MINUTES:	39 vs. St. Bonaventure, 12/01/15

SEASON HIGHS

POINTS:	10(2x) last vs. Austin Peay, 12/01/19
FGM:	5(2x) last vs. Austin Peay, 12/01/19
FGA:	9 vs. Austin Peay, 12/01/19
FTM:	4 vs. Winthrop, 12/11/19
FTA:	6 vs. Winthrop, 12/11/19
3FGM:	-
<u>3FGA:</u>	-
O-REBOUNDS:	3(2x) last vs. Tennessee, 1/5/20
D-REBOUNDS:	7 vs. Austin Peay, 12/01/19
TOTAL REBOUNDS:	8 vs. Austin Peay, 12/01/19
Assists:	1(5x) last vs. Texas A&M, 1/16/20
BLOCKS:	2 at Alabama, 1/9/20
Steals:	2(5x) last at Florida, 1/12/20
MINUTES:	24 at Florida, 1/12/20

	CAREER STATS															
Year	GP-GS	MIN	FG-FGA	РСТ	3FG-FGA	РСТ	FT-FTA	РСТ	OFF-DEF	TOT-AVG	PF-FO	Α	то	BLK	ST	PTS-AVG
*2015-1	6 32-31	916-28.6	135-243	.556	0-0	.000	54-89	.607	75-214	289-9.0	81-2	23	81	41	26	324-10.1
2016-17							DN	IP - Trans	fer							
2017-18							D	NP - Inju	ry							
2018-19	28-1	365-13.0	32-86	.372	0-0	.000	6-18	.333	33-50	83-3.0	45-0	9	23	7	11	70-2.5
2019-20	17-1	234-13.8	22-53	.415	0-0	.000	8-21	.381	18-39	57-3.4	28-0	5	16	6	13	52-3.1
TOTAL	77-33	1515-19.7	189-382	.495	0-0	.000	68-128	.531	126-303	429-5.6	154-2	37	120	54	50	446-5.8
*	. D I															

* at Stony Brook

2016-17 (SOPHOMORE)

Practiced with the team, but had to sit out from game action due to NCAA transfer rules.

AT STONY BROOK

Was the 2015-16 America East Conference Rookie of the Year after averaging 10.1 points and 9.0 rebounds per game ... Played in all 32 games during her freshman season at Stony Brook, finishing first on the team in rebounds and blocks, and second on the team in scoring and steals ... Led the AEC in rebounds and was named the AEC Rookie of the Week nine times during the season, just one honor short of the conference record ... Averaged 9.0 rebounds per game, 1.3 blocks per game and hit .556 from the field – all which ranked top 10 in Stony Brook's single-season rankings ... Finished the season by scoring in double figures 16 times, including nine double-doubles ... Best performances came against LIU Brooklyn, where she scored a careerhigh 23 points, before an impressive 19-rebound performance against Wagner, which was the best rebounding performance by a Stony Brook player since 2005-06.

HIGH SCHOOL

During her time at Miami Country Day High School, she was an all-state honoree and three-year captain ... She won two state championships and nearly averaged a double-double with 11.0 points and 9.6 rebounds ... Was named the DICK's Sporting Goods High School Nationals Most Valuable Player her senior season after leading the Spartans to the state title ... Helped Miami Country Day to a 29-4 record and runner-up finish in the state tournament her freshman season ... Was a two-sport athlete, lettering two years in volleyball ... Played AAU ball on the Nike EYBL Circuit for the Miami Suns Team Fowles under head coach Erika Haney.

PERSONAL

Place of Birth: Miami, Fla. ... Parent(s): Eucharia and Chris Anyagaligbo ... Siblings: Four sisters (Uchenna, Oluchi, Nikiru, Onyekachi) ... Major: Biology with a minor in Psychology ... Shooting Hand: Left.

GAME-BY-GAME STATS

(At Stony Brook - 2	2015-:	16)									
Opponent	Min	FG-A	3PT-A	FT-A	O-D-T	PF	Α	то	BS	ST	PTS
lona	33	4-5	0-0	1-2	1-6-7	2	1	3	2	0	9
at Hofstra	24	4-7	0-0	4-6	2-7-9	5	0	3	2	0	12
at Saint Peter's	25	4-9	0-0	1-2	1-8-9	3	0	1	0	2	9
at Columbia	27	5-7	0-0	1-2	3-7-10	2	2	1	1	0	11
Ole Miss	25	2-2	0-0	0-4	1-4-5	2	1	3	0	1	4
St. Bonaventure	39	4-6	0-0	1-2	5-10-15	4	2	4	0	2	9
at Cornell	34	6-8	0-0	0-2	3-7-10	3	0	4	1	0	12
at Syracuse	33	7-15	0-0	3-6	1-8-9	1	0	1	3	1	17
at Yale	31	6-10	0-0	2-3	4-4-8	3	0	2	1	2	14
Morgan St.	26	3-6	0-0	2-4	0-9-9	3	0	5	1	0	8
at Wagner	37	3-8	0-0	2-4	3-16-19	2	0	6	1	1	8
LIU Brooklyn	33	10-16	0-0	3-5	4-8-12	3	2	1	1	0	23
Harvard	31	5-8	0-0	1-3	5-9-14	3	1	3	1	1	11
Binghamton	34	7-9	0-0	1-1	4-10-14	1	1	3	1	1	15
at UMass Lowell	24	2-5	0-0	4-4	0-5-5	2	2	3	0	1	8
at UMBC	29	2-5	0-0	1-2	3-5-8	1	0	4	2	0	5
New Hampshire	28	5-10	0-0	3-3	2-9-11	3	1	2	2	3	13
Hartford	23	7-9	0-0	2-2	2-6-8	1	0	3	1	0	16
at Albany (NY)	23	-8	0-0	0-0	1-2-3	4	0	1	1	0	14
at Maine	30	2-4	0-0	1-2	0-8-8	2	0	3	0	2	5
Vermont	30	4-8	0-0	0-2	3-8-11	3	3	2	1	0	8
at Binghamton	19	2-2	0-0	0-2	1-4-5	1	0	3	0	1	4
UMASS Lowell	25	4-8	0-0	0-0	4-3-7	2	1	1	1	0	8
at Hartford	28	3-9	0-0	3-5	3-7-10	3	0	2	3	2	9
UMBC	18	2-4	0-0	3-3	3-3-6	5	3	2	1	0	7
at New Hampshire	31	4-8	0-0	3-3	2-4-6	3	1	6	4	1	11
Albany (NY)	29	4-7	0-0	3-3	2-5-7	2	0	2	2	1	11
Maine	26	1-5	0-0	0-0	3-5-8	1	0	1	3	0	2
at Vermont	30	4-13	0-0	2-4	4-7-11	1	0	2	1	2	10
Hartford	31	3-6	0-0	4-4	1-9-10	2	1	2	3	0	10
Maine	36	5-8	0-0	2-2	3-8-11	3	0	1	3	1	12
Youngstown St.	24	4-8	0-0	1-2	1-3-4	4	1	1	0	1	9

(RS-Junior - 2018-19) Opponent Alabama State Min FG-A 3PT-A FT-A O-D-T PF A TO BS ST PTS 16 1-6 0-0 0-0 3-1-4 3 0 1 0 12 3-4 0-0 0-1 1-2-3 0 1 0 0 outhern Virginia Hight Point vs. USF 1-4 0-0 0-2 2-1-3 3-3 vs. UCLA DNF vs. UNC Morehead St Rhode Island 0-0 0-0 0-0 0-0-0 1 0 0 0 DNP DNP at Louisville 0-0 0-0 0-0-0 0 0-0 0-0 0-0 0-0 0-0 0-0 0-0 0-2 0-0-0 1 1-3-4 1 5-5-10 3 MTSU 0-0 0 0 6 0 6 MTSU W. Carolina Murray St. Sacred Heart Vanderbilt at Miss. St. 3-4 1-4 2 0-4 0-0 0-0 3-4 0-0 0-0 1-4 0-0 2-2 10 3-5-8 3-4 13 0-0 0-3-3 at Tennessee 24 6-7 1-3 0 Ole Miss 0-0 0-0 0-0 1-2 0-0 0-0 1-3 0 1-0-1 0 at LSU Missouri 2-4 1-4 1-5-6 3-1-4 15 at Texas A&M 0-0 0-0 0-0-0 0 S. Carolina 16 1-2 0-0 0-2 1-5-6 Florida at Auburr DNP at Alabama 0-0-0 1-1-2 1-0-1 Arkansas at S. Carolina LSU 12 1-3-4 2 2 4 0 0-0 Texas A&M 1-3 2-7 0-0 1-1-2 0 0-0 1-1-2 1-2-3 at Georgia vs. Missouri 0-0 10 Princetor at NC State 0-2 0-0 0-0 0-2-2 1 0 0 9 0 (RS-Senior - 2019-20) Min FG-A 3PT-A FT-A O-D-T PF A TO BS 6 0-3 0-0 1-2 0-2-2 2 0 0 0 22 5-7 0-0 0-0 3-4-7 2 1 2 0 8 1-3 0-0 0-0 0-3-3 0 0 1 0 Opponent Mount St. Mary's ST PTS at MTSU 10 Stetson 0 0-1 0-0 0-0 0-0-0 at Virginia Moroboa 0

vioreneau st.	9	1-1	0-0	0-0	0-1-1	2	U	U	U	U	2
Grambling St.	9	2-2	0-0	1-4	2-1-3	0	1	1	0	0	5
Austin Peay	22	5-9	0-0	0-0	1-7-8	1	1	4	1	1	10
Charlotte	12	1-3	0-0	0-0	1-3-4	0	0	0	1	0	2
amford	18	3-4	0-0	0-5	2-3-5	2	0	0	1	2	6
Vinthrop	15	0-0	0-0	4-6	1-3-4	4	0	0	0	0	4
ouisville	7	0-0	0-0	0-0	1-0-1	0	0	1	0	2	0
it Cal	12	1-3	0-0	1-2	1-1-2	0	1	0	0	2	3
it S. Carolina	DNP										
ennessee	21	3-8	0-0	0-0	3-2-5	3	0	2	0	0	6
it Alabama	17	0-2	0-0	0-0	0-4-4	4	0	2	2	1	0
it Florida	24	0-3	0-0	1-2	2-2-4	3	0	1	0	2	1
'exas A&M	10	0-3	0-0	0-0	0-2-2	3	1	1	1	0	0
it LSU	11	0-1	0-0	0-0	1-1-2	1	0	0	0	1	0
Auburn											
it Missouri											
lorida											
Alabama											
it Arkansas											
Aiss. State											
it Ole Miss											
i. Carolina											
Georgia											

A

A

at Vandy

EXTRA STATS ...

	19-20	Career		19-20	Career
Scored 10+ Points	2	19	2+ Steals	5	13
Scored 15+ Points	-	4	Led UK in Scoring	-	-
Scored 20+ Points	-	1	Led UK in Rebounds	1	4
Made 3+ 3FG	-	-	Led UK in Assists	-	-
Double-figure Rebs.	-	13	Led UK in Steals	1	2
Double-doubles	-	9	Led UK in Blocks	2	4
3+ Assists	-	-			





@shesprettytall



@NaeNaeBaller44



#44 • CENTER • R5-SR • 6-3

GAINESVILLE, VA./PAUL VI HS/NC STATE

GENERAL

Transferred after three years at NC State in May 2018 and spent the summer impressing the coaching staff with her work ethic ... Strong, physical post player that will help give the Wildcats depth in practice as she sits out the 2018-19 year due to NCAA transfer rules ... Graduated in May.

• SEC Academic Honor Roll (2019)

2019-20 (REDSHIRT SENIOR)

Scored four points going 4-of-4 from the free-throw line in UK's win at Virginia ... Played 22 minutes off the bench against Texas A&M, scored four points, added two rebounds, a steal and a block.

2018-19 (REDSHIRT JUNIOR)

Practiced with the team but did not play due to NCAA transfer rules.

AT NC STATE

Played in 61 career games for the Wolfpack from 2015 to 2018 averaging 7.0 minutes per game during her career ... As a freshman, she played in 18 games averaging 1.8 points and 1.5 rebounds per game ... Had her best year in 2016-17, playing in 24 games and averaging 2.8 points and 1.3 rebounds per game while hitting 63 percent from the field ... Her final year at NC State, she played in 19 games averaging 3.9 minutes.

HIGH SCHOOL

Had a tremendous career at Paul VI Catholic High School, helping the Panthers win their ninth straight state championship title her senior season ... Was tabbed first-team All-Western Catholic Athletic Conference and a McDonald's All-American nominee as a senior ... ESPN HoopGurlz ranked her as the No. 100 overall prospect in the 2015 class as a four-star recruit and the 16th-best post player in the class ... Was second on her team in scoring as a senior averaging over 11 points per game ... Was ranked 33rd in the 2015 class by Blue Star Report.

CAREER HIGHS

POINTS:	9 vs. UAB, 11/27/15
FGM:	4(4x) last vs. Virginia Tech, 02/12/17
FGA:	11 vs. UAB, 11/27/15
FTM:	4 at Virginia, 11/16/19
FTA:	4(2x) last at Virginia, 11/16/19
3FGM:	-
3FGA:	1 vs. EKU, 12/20/15
O-REBOUNDS:	3 vs. High Point, 11/15/15
D-REBOUNDS:	3(4x) last vs. South Alabama, 12/19/16
TOTAL REBOUNDS:	5 vs. High Point, 11/15/15
Assists:	1(4x) last vs. North Carolina, 02/11/18
BLOCKS:	3 vs. North Florida, 12/04/16
Steals:	1(3x) LAST VS. TEXAS A&M, 1/16/20
Minutes:	22 vs. Texas A&M, 1/16/20

POINTS:	7 vs. Austin Peay, 12/01/19
FGM:	3 vs. Austin Peay, 12/01/19
FGA:	4(2x) last vs. Austin Peay, 12/01/19
FTM:	4 at Virginia, 11/16/19
FTA:	4 at Virginia, 11/16/19
3FGM:	
3FGA:	
O-REBOUNDS:	1(3x) last vs. Charlotte, 12/04/19
D-REBOUNDS:	2 vs. Texas A&M, 1/16/20
TOTAL REBOUNDS:	2 vs. Texas A&M, 1/16/20
Assists:	<u> </u>
BLOCKS:	1(2x) last at LSU, 1/19/20
STEALS:	1(2x) LAST VS. TEXAS A&M, 1/16/20
MINUTES:	22 vs. Texas A&M, 1/16/20_

SEASON HIGHS

CAREER STATS FT-FTA РСТ OFF-DEF TOT-AVG GP-GS MIN FG-FGA PCT 3FG-FGA PCT PF-FO Α то BLK ST PTS-AVG Year *2015-16 18-0 4-14 .286 11-16 27-1.5 134-7.4 14-36 .389 0-1 .000 15-01 14 1 3 32-1.8 *2016-17 24-0 222-9.3 29-46 .630 0-0 .000 10-23 .435 11-19 30-1.3 21-1 9 2 68-2.8 1 18 *2017-18 19-0 74-3.9 4-11 .364 0-0 .000 1-6 .167 5-5 10-0.5 6-0 2 9 1 1 9-0.5 2018-19 **DNP** - Transfer 6-8 2019-20 8-0 76-9.5 7-15 .467 0-0 .000 .750 3-5 8-1.0 14-0 0 8 20-2.5 Total 69-0 506-7.3 54-108 .500 0-1 .000 21-51 .412 30-45 75-1.1 56-1 4 49 13 8 129-1.9

* at NC State

PERSONAL

Place of Birth: Chicago, Ill. ... Parent(s): John Cole, Jr. and Demetrice Cole ... Siblings: One sister, Demariyah Cole ... Major: Social Work ... Shooting Hand: Right.

GAME-BY-GAME STATS

									-	-	
(Freshman - 2015- Opponent	16) Min	FG-A	3PT-A	FT-Δ	0-D-T	PF	А	то	BS	ST	PT
Villanova High Point	DNP 12	2-3	0-0	0-2	3-2-5	0	0	10	0	0	- 12
Radford	15	2-4	0-0	0-2	2-0-2	1 2	0	2	0	0	4
at Liberty Davidson	13 7	0-0 0-0	0-0	0-0	1-1-2 0-1-1	3	0	0	0	0	(
vs. Seton Hall vs. UAB	7	0-2 4-11	0-0	0-0	0-2-2 1-2-3	1	0	1	0	0	0
at Nebraska Charlotte	13	1-5	0-0	1-3 0-0	1-2-3 0-0-0	0	0	0	0	0	3
Elon	5	0-2	0-0	0-0	0-1-1	1	0	1	0	0	U, U
Western Carolina vs. EKU	7	4-4 1-2	0-0	0-0	3-1-4 0-3-3	0	1	1	1	1	8
at Florida at Miami	DNP 6	0-1	0-0	0-0	0-0-0	0	0	1	0	0	(
Wake Forest	7	0-0	0-0	1-2	0-0-0	1	0	0	0	0	1
Georgia Tech at Pittsburgh	DNP	0-0	0-0	0-0	0-0-0	0	0	0	0	0	(
at Duke Louisville	DNP DNP										
at Virginia Tech	2 DNP	0-0	0-0	0-0	0-0-0	0	0	0	0	0	(
Virginia North Carolina	1	0-0	0-0	0-0	0-1-1	1	0	0	0	0	0
at Notre Dame at Wake Forest	6 DNP	0-2	0-0	0-2	0-0-0	2	0	1	0	1	0
vs. Boston College Syracuse	DNP	0-0	0-0	0-0	0-0-0	0	0	0	0	0	(
at North Carolina	DNP										
Florida State at Clemson	DNP DNP										
vs. Boston College vs. Syracuse	DNP DNP										
(Sophomore - 201 Opponent	Min	FG-A	3PT-A	FT-A	O-D-T	PF	A	то	BS	ST	PTS
Wofford Hampton	13 8	2-2	0-0	2-4	1-3-4	2	0	1	1	0	- 4
College of Char. MDES	11	2-3	0-0	1-2 0-0	1-1-2	0	0	0	2	1	5
VS. K-STATE	9	0-0	0-0	1-2	0-0-0	1	0	1	0	0	1
vs. UTEP vs. LSU	8 20	0-1 4-4	0-0	0-0 0-0	0-0-0 2-1-3	0	0	0	0	1	2
Indiana North Florida	7	1-1 2-3	0-0	0-0	0-1-1	1	0	1	0	0	2
UNCW	13	1-1	0-0	1-2	0-1-1	1	Ō	1	0	Ō	3
N.C. Central at Tulane	15 12	3-7 2-7	0-0	1-2 0-0	0-0-0 1-0-1	0	0	0	0	0	4
at South Alabama Notre Dame	9	1-2 2-2	0-0	1-2 0-0	0-3-3	1	0	1	0	0	3
Miami	7	0-0	0-0	0-2	0-1-1	0	0	0	0	0	(
at Wake Forest at Syracuse	2 DNP	0-0	0-0	0-0	0-0-0	1	0	0	0	0	(
Duke Clemson	DNP DNP										
Pittsburgh	4	1-2	0-0	0-1	0-0-0	0	0	2	0	0	1
at North Carolina at Louisville	DNP DNP										
at Georgia Tech Virginia Tech	DNP 16	4-5	0-0	0-2	2-0-2	1	1	2	1	0	5
at Boston College	4	1-2	0-0	0-0	1-1-2	0	0	0	0	Ō	- 3
Wake Forest North Carolina	1 12	0-0 1-1	0-0	0-0 1-2	0-0-0 0-2-2	1	0	0	0	0	0
at Virginia vs. Louisville	5 DNP	0-1	0-0	0-0	1-0-1	1	0	0	0	0	(
vs. Auburn	2	0-0	0-0	2-2	0-1-1	0	0	0	0	0	2
vs. Texas	/	0-0	U-U	0-0	0-0-0	0	0	1	0	0	(
(Junior - 2017-18) Opponent	Min	FG-A	3PT-A	FT-A	0-D-T	PF	Α	то	BS		PT:
Jacksonville Davidson	5 9	0-0	0-0	0-0	1-2-3	0	0	0	0	0	(
UNC Asheville	11	0-1	0-0	0-0	0-0-0	1	Ō	1	Ō	Ō	(
South Alabama at Old Dominion	8	1-4 0-0	0-0	0-0 1-2	1-1-2 1-0-1	1	0	0	0	0	
vs. Alabama	3 DNP	0-0	0-0	0-0	0-0-0	0	0	1	0	0	(
at Rutgers	DNP	0.0	0.0	0.0	011	0	0	0	1	0	_,
Georgetown	6	0-0	0-0	0-0	0-1-1 0-0-0	0	0	0	0	0	(
ETSU Elon	2 DNP	0-2	0-0	0-0	0-0-0	0	0	0	0	0	(
at Vanderbilt	DNP										
at Virginia Tech Louisville	DNP										_
Virginia at Duke	DNP 2	0-0	0-0	0-0	0-1-1	0	0	0	0	0	0
Georgia Tech	2	0-0	0-0	0-0	0-0-0	1	Ö	Ő	0	Ö	-0
Syracuse at North Carolina	DNP DNP					_	_		_	_	_
at Wake Forest at Clemson	DNP 5	0-0	0-0	0-0	0-0-0	1	0	3	0	0	(
Florida State	DNP 1							-			
Boston College at Miami	DNP	0-0	0-0	0-0	0-0-0	0	1	0	0	0	(
North Carolina Wake Forest	3 DNP	0-0	0-0	0-2	0-0-0	0	1	1	0	0	(
at Pitt	DNP 2	0.0	0.0	0.0	0-0-0	~	~	~	~	~	(
at Notre Dame vs. North Carolina	1	0-0 0-0	0-0	0-0 0-0	0-0-0	0	0	0	0	0	- (
vs. Duke vs. Louisville	DNP DNP				_	_	_		_	_	_
Elon	4	1-2	0-0	0-0	1-0-1	2	0	1	0	0	2
Maryland vs. Miss. State	2	0-0 2-2	0-0 0-0	0-0 0-0	0-0-0 1-0-1	0 0	0	0	0	0	(
(RS-Senior - 2019-	20)										
Opponent Mount St. Mary's	<u>Min</u> 7	FG-A 1-1	3PT-A 0-0	FT-A 0-0	0-D-T 1-0-1	PF 3	A	<u>то</u> 2	BS 0	ST 0	PT5
at MTSU	DNP					-					
Stetson at Virginia	6 11	0-1	0-0	0-0 4-4	0-0-0 1-0-1	1	0	1	0	0	2
Morehead St.	9 DNP	0-4	0-0	1-2	0-1-1	2	0	1	0	0	1
Grambling Ct	DNP 7	3-4	0-0	1-2	0-1-1	3	0	1	0	0	7
Grambling St. Austin Peay			0-0	0-0	1-0-1	0	0	0	0	1	2
Grambling St.	8 DNP	1-1									
Grambling St. Austin Peay Charlotte Samford Winthrop	8 DNP DNP	1-1									_
Grambling St. Austin Peay Charlotte Samford Winthrop Louisville at Cal	8 DNP DNP DNP DNP	1-1									
Grambling St. Austin Peay Charlotte Samford Winthrop Louisville	8 DNP DNP DNP DNP DNP DNP	1-1									_
Grambling St. Austin Peay Charlotte Samford Winthrop Louisville at Cal at S. Carolina Tennessee at Alabama	8 DNP DNP DNP DNP DNP DNP DNP	1-1									
Grambling St. Austin Peay Charlotte Samford Winthrop Louisville at Cal at S. Carolina Tennessee at Alabama at Florida Texas A&M	8 DNP DNP DNP DNP DNP DNP DNP DNP 22	2-3	0-0	0-0	0-2-2	2	0	2	1	1	
Grambling St. Austin Peay Charlotte Samford Winthrop Louisville at Cal at S. Carolina Tennessee at Alabama at Florida Texas A&M at ISU Auburn	8 DNP DNP DNP DNP DNP DNP DNP DNP DNP		0-0	0-0 0-0	0-2-2 0-1-1	2	0	2	1 1	1 0	
Grambling St. Austin Peay Charlotte Samford Winthrop Louisville at Cal at S. Carolina Tennessee at Alabama at Florida Texas A&M at LSU Auburn at Missouri	8 DNP DNP DNP DNP DNP DNP DNP DNP 22	2-3			0-2-2 0-1-1						4
Grambling St. Austin Peay Charlotte Samford Winthrop Louisville at Cal at S. Carolina at S. Carolina Tennessee at Alabama at Florida Texas A&M at LSU Auburn at Missouri Florida Alabama	8 DNP DNP DNP DNP DNP DNP DNP DNP 22	2-3			0-2-2 0-1-1						
Grambling St. Austin Peay Charlotte Samford Winthrop Louisville at Cal Tennessee at Alabama at Florida Texas A&M at ISU Auburn Auburn Alburn at Missouri Florida Alabama at Arkansas	8 DNP DNP DNP DNP DNP DNP DNP DNP 22	2-3			0-2-2 0-1-1						
Grambling St. Austin Peay Charlotte Samford Winthrop Louisville at Cal at Cal a	8 DNP DNP DNP DNP DNP DNP DNP DNP 22	2-3			0-2-2 0-1-1						

EXTRA STATS ...

	19-20	Career
Scored 10+ Points	-	-
Scored 15+ Points	-	-
Scored 20+ Points	-	-
Made 3+ 3FG	-	-
Double-figure Rebs	-	-
Double-doubles	-	-
3+ Assists	-	-

	19-20	Career
2+ Steals	-	-
Led UK in Scoring	-	-
Led UK in Rebounds	-	-
Led UK in Assists	-	-
Led UK in Steals	-	-
Led UK in Blocks	1	1





@bigdawg_dree



@lhoopDrea44



DRE'UNA EDWARDS #44 • FORWARD • SOPH • 6-2

LAS VEGAS, NEV./LIBERTY HS/UTAH

GENERAL

The 2019 Pac-12 Freshman of the Year after an incredible rookie season at Utah ... Transferred to Kentucky in the spring of 2019 and will sit out the 2019-20 season due to NCAA transfer rules ... Sustained a torn ACL at the end of the 2019 season and is currently recovering from injury ... When healthy, is a difference marker all over the floor for the Wildcats ... Loves to be physical on the inside and can also run the floor and be dynamic on the fast break.

2019-20 (SOPHOMORE)

Will practice with the team but miss the 2019-20 season due to NCAA transfer rules.

AT UTAH

Outstanding freshman season at Utah starting in 26 games and averaging 11.6 points and 6.7 rebounds per game en route to Pac-12 Freshman of the Year honors ... Scored 20 or more points three times for the Utes, including 18 double-digit scoring games ... Top performance on the year came against UCLA, scoring a career-high tying 21 points while shooting 50 percent from the field and a perfect 9-of-9 from the free-throw line ... Also had 21 points against Arizona and recorded a career-high 15 rebounds twice on the year ... Shot 54 percent from the field and 76.3 percent from the free-throw line ... Ranked as one of the best freshman in the nation in 2018-19 as evident by her earning six Pac-12 Freshman of the Week honors ... Strong field-goal percentage would have ranked second nationally among freshmen had she not missed the team's final four games due to injury ... Shot 50 percent or better from the field in 17 games and had five or more rebounds in 20 games ... Added 40 steals, 36 assists and 29 blocks.

<u>HIGH SCHOOL</u>

Was a two-time Southwest League Player of the Year for Liberty High School in Las Vegas averaging 18.4 points, 10.3 rebounds, 3.9 steals and 1.7 blocks per game as a senior ... Averaged 16.8 points and 14.0 rebounds per game as a junior ... Led her team to four straight regional championships and a state championship game appearance in 2018 ... Named Las Vegas Review-Journal First-Team All-State in 2018 and was a two-time USA Today All-USA Nevada Girls Basketball First-Team selection ... As a senior, she was tabbed to the Naismith Trophy Girls High

CAREER HIGHS

POINTS:	21 vs. Arizona, 02/15/19
FGM:	9 AT WASHINGTON ST., 12/08/18
FGA:	17 at Arizona, 02/15/19
FTM:	9 vs. UCLA, 02/10/19
FTA:	9 vs. UCLA, 02/10/19
3FGM:	
<u>3FGA:</u>	1 at Oregon, 02/01/19
O-REBOUNDS:	8 vs. BYU, 12/08/18
D-REBOUNDS:	11 vs. Arizona, 01/06/19
TOTAL REBOUNDS:	15 vs. BYU, 12/08/19
Assists:	4 vs. Cal, 01/25/19
BLOCKS:	3 vs. Hawaii, 12/21/18
STEALS:	4 vs. Seattle, 11/26/18
MINUTES:	35 vs. BYU, 12/08/18

SEASON HIGHS POINTS: FGM: FGA: FTM: FTA: 3FGM: -3FGA: O-REBOUNDS: D-REBOUNDS: TOTAL REBOUNDS: Assists: BLOCKS: STEALS: MINUTES:

	CAREER STATS															
Year	GP-GS	MIN	FG-FGA	РСТ	3FG-FGA	РСТ	FT-FTA	РСТ	OFF-DEF	TOT-AVG	PF-FO	Α	то	BLK	ST	PTS-AVG
*2018-	19 26-26	597-23.0	128-237	.540	0-1	.000	45-59	.763	66-109	175-6.7	63-1	36	58	29	40	301-11.6
2019-2	0						DI	NP-Trans	fer							
Total	26-26	597-23.0	128-237	.540	0-1	.000	45-59	.763	66-109	175-6.7	63-1	36	58	29	40	301-11.6
* at Uta	ah															

School Player of the Year watch list.

PERSONAL

Place of Birth: Compton, Calif. ... Parent(s): Shonnise Harston and Andre Edwards ... Siblings: Has nine brothers and sisters ... Major: Pre-Social Work ... Shooting Hand: Right.

GAME-BY-GAME STATS

(Free character 2010)	10)										
(Freshman - 2018											
Opponent	Min		3PT-A		O-D-T	PF	A	TO			PTS
at Nevada	24	6-16	0-0	4-5	6-9-15	3	1	2	1	0	16
Alabama	32	4-9	0-0	2-2	3-7-10	2	2	3	3	3	10
Long Beach St.	24	6-8	0-0	1-2	1-5-6	2	1	1	1	1	13
Idaho St.	18	2-6	0-0	2-2	0-1-1	2	0	2	1	3	6
at E. Washington	27	8-11	0-0	3-4	2-7-9	1	2	6	2	3	19
Seattle U	20	5-11	0-0	2-2	3-2-5	0	1	1	1	4	12
Utah Valley	18	2-8	0-0	3-4	4-2-6	4	2	2	3	3	7
BYU	35	6-11	0-0	0-2	8-7-15	1	1	2	1	3	12
Weber St.	24	9-13	0-0	1-2	6-6-12	3	1	2	1	2	19
Florida	32	6-10	0-0	0-0	5-3-8	1	2	3	2	2	12
Hawaii	24	4-9	0-0	2-2	2-3-5	3	0	3	3	0	10
at Colorado	20	7-14	0-0	0-0	4-2-6	4	2	1	1	1	14
Arizona St.	26	5-6	0-0	0-0	0-2-2	4	3	4	0	0	14
		4-7					-		-		10
Arizona	21		0-0	3-4	1-11-12		1	0	0	0	
at Washington St.		9-15	0-0	2-4	1-5-6	4	2	3	1	2	20
at Washington	31	7-9	0-0	0-0	2-8-10	2	4	3	2	2	14
Colorado	13	1-3	0-0	0-0	1-2-3	1	1	1	1	0	2
California	28	6-9	0-0	3-4	2-0-2	2	4	0	0	2	15
Stanford	23	1-5	0-0	2-2	2-3-5	1	1	2	1	2	4
at Oregon	16	4-6	0-1	1-2	0-1-1	5	1	2	0	1	9
at Oregon St.	12	2-4	0-0	0-0	2-4-6	4	1	4	2	0	4
Southern Californi	ia 25	5-9	0-0	0-0	0-7-7	2	2	3	1	1	10
UCLA	28	6-12	0-0	9-9	4-2-6	3	1	1	0	1	21
at Arizona	24	8-17	0-0	5-7	5-5-10	1	0	1	1	2	21
at Arizona State	16	4-7	0-0	0-0	1-5-6	4	0	4	0	1	- 21
Washington	7	1-2	0-0	0-0	1-0-1	0		2	0	1	2
	.9-20)			00	101	0	0	2		1	
(Sophomore - 201 Opponent Mount St. Mary's	Min DNP				0-D-T	-			-		
(Sophomore - 201 Opponent Mount St. Mary's at MTSU	Min DNP DNP					-			-		
(Sophomore - 201 Opponent Mount St. Mary's at MTSU Stetson	Min DNP DNP DNP					-			-		
(Sophomore - 201 Opponent Mount St. Mary's at MTSU Stetson at Virginia	Min DNP DNP DNP DNP					-			-		
(Sophomore - 201 Opponent Mount St. Mary's at MTSU Stetson at Virginia Morehead St.	Min DNP DNP DNP DNP DNP					-			-		
(Sophomore - 201 Opponent Mount St. Mary's at MTSU Stetson at Virginia	Min DNP DNP DNP DNP					-			-		
(Sophomore - 201 Opponent Mount St. Mary's at MTSU Stetson at Virginia Morehead St.	Min DNP DNP DNP DNP DNP					-			-		
(Sophomore - 201 Opponent Mount St. Mary's at MTSU Stetson at Virginia Morehead St. Grambling St.	Min DNP DNP DNP DNP DNP DNP					-			-		
(Sophomore - 201 Opponent Mount St. Mary's at MTSU Stetson at Virginia Morehead St. Grambling St. Austin Peay	Min DNP DNP DNP DNP DNP DNP DNP					-			-		
(Sophomore - 201 Opponent Mount St. Mary's at MTSU Stetson at Virginia Morehead St. Grambling St. Austin Peay Charlotte	Min DNP DNP DNP DNP DNP DNP DNP DNP					-			-		
(Sophomore - 201 Opponent Mount St. Mary's at MTSU Stetson at Virginia Morehead St. Grambling St. Austin Peay Charlotte Samford	Min DNP DNP DNP DNP DNP DNP DNP DNP DNP					-			-		
(Sophomore - 201 Opponent Mount St. Mary's at MTSU Stetson at Virginia Morehead St. Grambling St. Austin Peay Charlotte Samford Winthrop	Min DNP DNP DNP DNP DNP DNP DNP DNP DNP DNP					-			-		
(Sophomore - 201 Opponent Mount St. Mary's at MTSU Stetson At Virginia Morehead St. Grambling St. Austin Peay Charlotte Samford Winthrop Louisville	Min DNP DNP DNP DNP DNP DNP DNP DNP DNP DNP					-			-		
Gophomore - 201 Opponent Mount St. Mary's at MTSU Stetson at Virginia Morehead St. Grambling St. Austin Peay Charlotte Samford Winthrop Louisville at Cal at S. Carolina	Min DNP DNP DNP DNP DNP DNP DNP DNP DNP DNP					-			-		
(Sophomore - 201 Opponent Mount St. Mary's at MTSU Stetson at Virginia Morehead St. Grambling St. Austin Peay Charlotte Samford Winthrop Louisville at Cal at S. Carolina Tennessee	Min DNP DNP DNP DNP DNP DNP DNP DNP DNP DNP					-			-		
(Sophomore - 201 Opponent Mount St. Mary's at MTSU Stetson at Virginia Morehead St. Grambling St. Austin Peay Charlotte Samford Winthrop Louisville at Cal at S. Carolina Tennessee at Alabama	Min DNP					-			-		
(Sophomor - 201 Opponent Mount St. Mary's At MTSU Stetson at Virginia Morehead St. Grambling St. Austin Peay Charlotte Samford Winthrop Louisville at Cal at S. Carolina Tennessee at Alabama at Florida	Min DNP					-			-		
(Sophomore - 201 Opponent Mount St. Mary's at MTSU Stetson at Virginia Morehead St. Grambling St. Austin Peay Charlotte Samford Winthrop Louisville at Cal at S. Carolina Tennessee at Alabama at Florida Texas A&M	Min DNP DNP					-			-		
(Sophomore - 201 Opponent Mount St. Mary's at MTSU Stetson at Virginia Morehead St. Grambling St. Austin Peay Charlotte Samford Winthrop Louisville at Cal at S. Carolina Tennessee at Alabama at Florida Texas A&M at LSU	Min DNP					-			-		
(Sophomore - 201 Opponent Mount St. Mary's at MTSU Stetson at Virginia Morehead St. Grambling St. Austin Peay Charlotte Samford Winthrop Louisville at Cal at Cal at Calonia at Calonia at Calonia at Calonia at Florida Texas A&M at ISU Auburn	Min DNP DNP					-			-		
(Sophomore - 201 Opponent Mount St. Mary's at MTSU Stetson at Virginia Morehead St. Grambling St. Austin Peay Charlotte Samford Winthrop Louisville at Cal at S. Carolina Tennessee at Alabama at Florida Texas A&M at LSU Auburn at Missouri	Min DNP DNP					-			-		
(Sophomore - 201 Opponent Mount St. Mary's At MTSU Stetson at Virginia Morehead St. Grambling St. Grambling St. Austin Peay Charlotte Samford Winthrop Louisville at Cal at S. Carolina Texas A&M at Florida Texas A&M at LSU Auburn at Mournia at Missouri Florida	Min DNP DNP					-			-		
(Sophomore - 201 Opponent Mount St. Mary's at MTSU Stetson at Virginia Morehead St. Grambling St. Austin Peay Charlotte Samford Winthrop Louisville at Cal at S. Carolina Tennessee at Alabama at Florida Texas A&M at LSU Auburn at Missouri	Min DNP DNP					-			-		
(Sophomore - 201 Opponent Mount St. Mary's At MTSU Stetson at Virginia Morehead St. Grambling St. Grambling St. Austin Peay Charlotte Samford Winthrop Louisville at Cal at S. Carolina Texas A&M at Florida Texas A&M at LSU Auburn at Mournia at Missouri Florida	Min DNP DNP					-			-		
(Sophomore - 201 Opponent Mount St. Mary's at MTSU Stetson at Virginia Morehead St. Grambling St. Austin Peay Charlotte Samford Winthrop Louisville at Cal at Cal A	Min DNP DNP					-			-		
(Sophomore - 201 Opponent Mount St. Mary's At MTSU Stetson at Virginia Morehead St. Grambling St. Austin Peay Charlotte Samford Winthrop Louisville at Cal at S. Carolina Tennessee at Alabama at Florida Texas A&M at LSU Auburn at Missouri Florida Alabama at Arkansas	Min DNP DNP					-			-		
(Sophomore - 201 Opponent Mount St. Mary's at MTSU Stetson at Virginia Morehead St. Grambling St. Austin Peay Charlotte Samford Winthrop Louisville at Cal at S. Carolina Tennessee at Cala at S. Carolina Tennessee at Alabama at Florida Texas A&M at LSU Auburn at Missouri Florida Alabama at Alransas Miss. State at Ole Miss	Min DNP DNP					-			-		
(Sophomore - 201 Opponent Mount St. Mary's at MTSU Stetson at Virginia Morehead St. Grambling St. Austin Peay Charlotte Samford Winthrop Louisville at Cal at Cal a	Min DNP DNP					-			-		
(Sophomore - 201 Opponent Mount St. Mary's at MTSU Stetson at Virginia Morehead St. Grambling St. Austin Peay Charlotte Samford Winthrop Louisville at Cal at S. Carolina Tennessee at Cala at S. Carolina Tennessee at Alabama at Florida Texas A&M at LSU Auburn at Missouri Florida Alabama at Alransas Miss. State at Ole Miss	Min DNP DNP					-			-		

EXTRA STATS ...

	19-20	Career	
Scored 10+ Points	-	18	2+ Steals
Scored 15+ Points	-	7	Led UK i
Scored 20+ Points	-	3	Led UK i
Made 3+ 3FG	-	-	Led UK i
Double-figure Rebs	-	7	Led UK i
Double-doubles	-	7	Led UK i
3+ Assists	-	3	

	19-20	Career
eals	-	12
K in Scoring	-	-
K in Rebounds	-	-
K in Assists	-	-
K in Steals	-	-
K in Blocks	-	-





@blairgreen32



@greenblair32



BLAIR GREEN #5 • GUARD • SOPH • 6-0

HARLAN, KY./HARLAN COUNTY HS

GENERAL

Impressive in-state prospect that has a strong motor and high basketball IQ ... Athletic, versatile guard that can score from the perimeter but also create off the dribble ... Was named 2018 Naismith High School All-America Honorable Mention after scoring 93 points in three games to lead Harlan County to the KHSAA State Tournament ... Picked Kentucky over Louisville, Dayton, Tennessee and UCLA.

- SEC Academic Honor Roll (2019)
- SEC All-Freshman Team (2019)

2019-20 (SOPHOMORE)

Played 20+ minutes in both games scoring 13 points with 10 rebounds and two assists... Scored a season-best 12 points against Morehead State, adding two rebounds and two steals... Recorded her second straight double-digit game scoring 12 points against Grambling State on 5-of-6 from the field and 2-of-3 from long range, adding three rebounds and three assists... Tied her career-high 13 points against Winthrop, adding four rebounds and two steals... Tied a career high with 13 points against Texas A&M, going 5-of-8 from the field and 3-of-5 from the arc.

2018-19 (FRESHMAN)

Played in all 33 games for the Wildcats, averaging 5.3 points and 2.0 rebounds per game ... Played 17.6 minutes per game hitting .426 from the field and .364 from long range ... Scored 10 or more points in four games, including a season best 13 points with three rebounds, one assist and one steal in 22 minutes against Alabama State ... That performance in her varsity debut marked the seventh best scoring performance by a UK player in their first varsity game in program history ... Had four or more rebounds in five games including a season best six boards against Murray State with nine points ... Went 3-of-3 from long range against Middle Tennessee ... Rallied nine points at LSU going 4-of-7 from the field with a 3 and two rebounds ... Added defensive energy and intensity vs. Florida, earning eight points, five rebounds and led UK with two steals ... Scored 12 points at Auburn on a perfect 5-of-5 from the field and 2-of-2 from long range, adding three rebounds.

CAREER HIGHS

Points:	13(3x) last vs. TEXAS A&M, 1/16/20
FGM:	5(6x) last vs. TEXAS A&M, 1/16/20
FGA:	13 vs. Winthrop, 12/11/19
FTM:	5 vs. Morehead, 11/21/19
FTA:	8 vs. Morehead, 11/21/19
3FGM:	3(2x) last vs. TEXAS A&M, 1/16/20
3FGA:	5(4x) last vs. Texas A&M, 1/16/20
O-Rebounds:	3(2x) last at Florida, 1/12/20
D-Rebounds:	4 vs. Murray St., 12/21/18
Total Rebounds:	6 vs. Murray St., 12/21/18
Assists:	5 at Alabama, 1/9/20
Blocks:	2 vs. Virginia, 11/15/18
Steals:	3 vs. Virginia, 11/15/18
Minutes:	33 vs. Florida, 01/03/19

	JEAJON MIGHJ
POINTS:	13(2x) LAST VS. TEXAS A&M, 1/16/20
FGM:	5(3x) LAST VS. TEXAS A&M, 1/16/20
FGA:	13 vs. Winthrop, 12/11/19
FTM:	5 vs. Morehead, 11/21/19
FTA:	8 vs. Morehead, 11/21/19
3FGM:	3 vs. Texas A&M, 1/16/20
<u>3FGA:</u>	5(4x) LAST VS. TEXAS A&M, 1/16/20
O-REBOUNDS:	3(2x) last at Florida, 1/12/20
D-REBOUNDS:	3(3x) last vs. Winthrop, 12/11/19
TOTAL REBOUNDS:	5(3x) last at LSU, 1/19/20
Assists:	5 ат Аlabama, 1/9/20
BLOCKS:	1(4x) last vs. Tennessee, 1/5/20
STEALS:	2(2x) last vs. Winthrop, 12/11/19
MINUTES:	31 vs. Texas A&M, 1/16/20

SEASON HIGHS

	CAREER STATS															
Year	GP-GS	MIN	FG-FGA	РСТ	3FG-FGA	РСТ	FT-FTA	РСТ	OFF-DEF	TOT-AVG	PF-FO	Α	то	BLK	ST	PTS-AVG
2018-19	33-0	582-17.6	72-169	.426	16-44	.364	15-17	.882	14-52	66-2.0	48-1	13	41	8	20	175-5.3
2019-20	18-4	383-21.3	47-127	.370	13-47	.277	15-22	.682	19-27	46-2.6	34-0	20	18	4	10	122-6.8
TOTAL	51-4	965-18.9	119-296	.402	29-91	.319	30-39	.769	33-79	112-2.2	82-1	33	59	12	30	297-5.8

HIGH SCHOOL

Shinned as a senior at Harlan County High School helping the Black Bears to the KHSAA State Tournament ... Impressive performance in the regional tournament starting with 23 points and five rebounds against Pineville before 38 points, eight rebounds, four assists and two steals vs. South Laurel in the semifinals ... In the regional championship against North Laurel, she had 32 points, six assists, five steals and four rebounds, shooting 12-of-19 from the field ... Averaged 26.0 points per game and 6.5 rebounds per game as a senior, hitting 59.3 percent from the field and was an impressive 157-of-186 (84.4 percent) from the free-throw line ... Strong senior campaign led her to be a McDonald's All-America nominee and a member of the Naismith Trophy Preseason Watch List ... Was a finalist for Kentucky Miss Basketball ... Four-star prospect according to ESPN.com and ProspectsNation.com ... ESPN.com ranked her as the ninth best wing in the 2018 class and praised her long-range shooting, ability to exploit mismatches, rebound, handle and pass in transition ... ProspectsNation.com ranked her as the 46th best player overall in the 2018 class ... Incredible junior season averaging 23.1 points per game with 7.2 rebounds per game ... Shot 53.8 percent from the floor as a junior, including 43.8 percent (39-for-89) from 3 and 77.2 percent from the free throw line ... The strong season paced Harlan County to a 28-3 record and a appearance in the regional championship game ... Averaged over 18 points per game with eight rebounds per game for the Black Bears as a sophomore, hitting over 50 percent from the field ... Coached in high school by her mother, Debbie Green, who was also a letterwinner one season at Kentucky ... Was named a first-team all-state performer by both the Lexington Herald-Leader and Louisville Courier-Journal in 2017 and 2018 ... Was second-team all-state by the Louisville Courier-Journal and Lexington Herald Leader in 2016 ... Honorable mention allstate as a freshman by multiple outlets ... Played for the AAU Kentucky Premier team coached by Jarrad Parmley.

PERSONAL

Place of Birth: Knoxville, Tenn. ... Parent(s): Debbie and Elgin Green ... Siblings: One brother, Blaine Green ... Major: Kinesiology ... Shooting Hand: Right.

GAME-BY-GAME STATS

(Freshman - 2018-	19)										
Opponent	Min	FG-A	3PT-A	FT-A	O-D-T	PF	Α	то	BS	ST	PTS
Alabama State	22	5-10	1-3	2-2	1-2-3	1	1	1	0	1	13
Southern	18	1-9	1-4	0-0	0-1-1	4	1	1	0	2	3
Virginia	17	3-5	1-2	2-2	0-1-1	1	0	2	2	3	9
Hight Point	28	5-10	0-1	0-0	1-3-4	0	3	1	1	0	10
vs. USF	12	2-3	0-1	0-0	0-1-1	5	0	1	0	0	4
vs. UCLA	24	2-6	0-1	2-2	0-2-2	2	1	0	0	1	6
vs. UNC	6	0-2	0-0	2-2	1-0-1	1	0	2	0	1	2
Morehead St.	32	33-9	0-1	2-2	2-3-5	4	0	5	0	1	8
Rhode Island	21	1-8	0-0	0-0	0-2-2	1	0	0	0	0	2
at Louisville	13	0-2	0-0	0-0	0-1-1	1	0	0	0	0	0
MTSU	21	3-5	3-3	2-2	0-1-1	2	1	2	0	0	11
W. Carolina	22	2-6	0-2	0-0	0-3-3	3	1	3	1	1	4
Murray St.	19	4-6	1-1	0-0	2-4-6	3	0	3	1	0	9
Sacred Heart	19	4-9	0-0	0-0	0-3-3	1	0	0	0	0	8
Vanderbilt	18	4-5	0-0	1-1	2-0-2	2	1	2	0	2	9
at Miss. St.	6	1-2	0-0	0-0	0-0-0	1	0	1	0	0	2
at Tennessee	12	1-1	0-0	0-0	0-1-1	0	1	1	0	1	2
Ole Miss	26	4-9	1-3	0-0	0-3-3	0	1	0	0	0	9
at LSU	24	4-7	1-3	0-0	0-2-2	3	0	3	0	0	9
Missouri	17	2-4	0-1	0-0	1-1-2	0	0	1	1	1	4
at Texas A&M	10	2-3	1-1	0-0	0-0-0	0	1	3	0	0	5
S. Carolina	13	0-3	0-1	0-0	0-1-1	1	0	0	0	0	0
Florida	33	3-11	1-3	1-2	2-3-5	2	0	2	0	2	8
at Auburn	19	5-5	2-2	0-0	0-3-3	1	1	2	1	0	12
at Alabama	19	2-4	2-3	0-0	0-2-2	0	0	0	0	1	6
Arkansas	24	2-5	0-0	0-0	2-3-5	1	0	2	0	0	4
at S. Carolina	18	2-5	0-1	0-0	0-0-0	1	0	1	0	2	4
LSU	13	0-2	0-0	1-2	0-0-0	2	0	0	0	0	1
Texas A&M	16	1-3	0-2	0-0	0-1-1	1	0	1	1	0	2
at Georgia	18	2-4	1-2	0-0	0-3-3	0	0	1	0	1	5
vs. Missouri	11	0-0	0-0	0-0	1-2-3	1	0	1	0	0	0
vs. Princeton	2	1-1	0-0	0-0	0-0-0	1	1	0	0	0	2
at NC State	6	0-2	0-2	0-0	0-1-1	2	0	0	0	0	0

(Sophomore - 2019-20)

(sobuounoic ror	5 201										
Opponent	Min	FG-A	3PT-A	FT-A	O-D-T	PF	Α	TO	BS	ST	PTS
Mount St. Mary's	22	3-10	0-3	1-2	2-3-5	0	1	1	0	0	7
at MTSU	23	3-9	0-3	0-0	3-2-5	3	1	1	0	0	6
Stetson	22	3-8	0-2	2-2	1-1-2	2	0	1	0	0	8
at Virginia	16	1-3	0-1	0-0	1-0-1	0	0	3	0	0	2
Morehead St.	26	3-9	1-5	5-8	1-1-2	2	1	3	0	2	12
Grambling St.	25	5-6	2-3	0-0	2-1-3	2	3	0	0	0	12
Austin Peay	22	4-6	0-0	0-0	0-1-1	1	2	2	0	0	8
Charlotte	19	1-6	1-2	2-2	1-2-3	1	1	1	1	1	5
Samford	20	4-6	1-2	0-0	1-3-4	2	1	0	0	1	9
Winthrop	28	5-13	2-5	1-2	1-3-4	3	1	2	1	2	13
Louisville	9	1-1	1-1	0-0	0-0-0	0	0	0	0	0	3
at Cal	11	2-5	1-2	0-0	1-0-1	3	0	0	1	0	5
at S. Carolina	15	1-7	0-3	0-0	0-1-1	1	1	0	0	1	2
Tennessee	15	2-6	0-1	1-2	0-1-1	1	1	1	1	1	5
at Alabama	27	2-7	1-3	2-2	1-1-2	4	5	2	0	1	7
at Florida	26	1-11	0-5	0-0	3-1-4	2	1	0	0	0	2
Texas A&M	31	5-8	3-5	0-0	0-2-2	4	0	0	0	1	13
LSU	18	1-6	0-1	1-2	1-4-5	3	1	1	0	0	3
Auburn											
at Missouri											
Florida											
Alabama											
at Arkansas											
Miss. State											
at Ole Miss											
S. Carolina											
Georgia											
at Vandy											

EXTRA STATS ...

	19-20	Career		19-20	Career
Scored 10+ Points	3	7	2+ Steals	1	6
Scored 15+ Points	-	-	Led UK in Scoring	-	-
Scored 20+ Points	-	-	Led UK in Rebounds	-	-
Made 3+ 3FG	1	2	Led UK in Assists	1	2
Double-figure Rebs	-	-	Led UK in Steals	-	2
Double-doubles	-	-	Led UK in Blocks	1	5
3+ Assists	2	3			





@sabrinahaines



@sabrinahaines



SABRINA HAINES #1 • GUARD • RS-SR • 5-10

PHOENIX, ARIZ./DESERT VISTA HS/ARIZONA STATE

GENERAL

Electric guard that will be a scoring threat when she returns to the court after sitting out the 2018-19 season due to NCAA transfer rules ... Transferred to Kentucky from Arizona State in June of 2018 and spent the summer working out with the team as she returns from a knee injury ... Played in Rupp Arena in 2016-17 for the Sun Devils against the Wildcats, scoring nine points with four rebounds and two assists.

SEC Academic Honor Roll (2019)

2019-20 (REDSHIRT SENIOR)

In her Kentucky debut against Mount St. Mary's, scored seven points and added eight rebounds... Recorded a game-high and career-high four steals at Middle Tennessee, while leading the team in 3FGM with a game-high and career-high four 3-pointers for 12 points... Led Kentucky in scoring at Virginia with 17 points on 6-of-12 shooting, adding three rebounds and two assists... Scored 14 points against Morehead State, adding six rebounds and four steals... Scored 10 points and posted nine rebounds against Austin Peay, while dishing out three assists... Scored 16 points with five rebounds and two steals against Charlotte... Recorded 12 points against Samford, went 4-of-4 from the line, added four boards... Scored 12 points against Louisville, including hitting three 3s, and led Kentucky with four assists... Scored 11 points against Tennessee going 3-of-6 from long range, added four assists... Scored 11 points at Alabama and hit three 3s in the game... Scored 12 points at Florida with four rebounds... Scored 15 points against Texas A&M on 5-of-8 from the field and 3-of-5 from the arc, added five rebounds and three assists.

2018-19 (REDSHIRT JUNIOR)

Practiced with the team but did not play due to NCAA transfer rules.

AT ARIZONA STATE

Played in 75 career games with 38 starts at Arizona State before her third season was cut short after only nine games due to injury ... Shined on and off the court in Tempe, earning Pac-12 All-Freshman honorable mention honors in 2016, while she was Pac-12 All-Academic honorable

CAREER HIGHS

POINTS:	19(2x) last vs. Sacramento St., 11/18/17
FGM:	6(2x) last at Virginia, 11/16/197
FGA:	12(2x) last at Alabama, 1/9/20
FTM:	7 AT WASHINGTON STATE, 01/10/16
FTA:	9(2x) last vs. Stetson, 11/13/19
3FGM:	4(2x) last at Middle Tennessee, 11/10/19
<u>3FGA:</u>	8 at Alabama, 1/9/20
O-REBOUNDS:	4(2x) LAST VS. TEXAS A&M, 1/16/20
D-REBOUNDS:	8 AT FRESNO STATE, 11/15/17
TOTAL REBOUNDS:	9(2x) last vs. Austin Peay, 12/01/19
Assists:	6(2x) last at USC, 01/29/17
BLOCKS:	1(5x) last vs. Illinois State, 11/11/16
STEALS:	4(3x) last at Middle Tennessee, 11/10/19
MINUTES:	35(4x) last at LSU, 1/19/20

SEASON HIGHS

POINTS:	17 at Virginia, 11/16/19
FGM:	6 AT VIRGINIA, 11/16/19
FGA:	12(2x) last at Alabama, 1/9/20
FTM:	6 AT LSU, 1/19/20
FTA:	9 vs. Stetson, 11/13/19
3FGM:	4 at Middle Tennessee, 11/10/19
3FGA:	8 at Alabama, 1/9/20
O-REBOUNDS:	4(2x) last vs. Texas A&M, 1/16/20
D-REBOUNDS:	6(2x) last vs. Austin Peay, 12/01/19
TOTAL REBOUNDS:	9 vs. Austin Peay, 12/01/19
Assists:	4(2x) last vs. Tennessee, 1/5/20
BLOCKS:	<u> </u>
STEALS:	4 at Middle Tennessee, 11/10/19
MINUTES:	35(3x) last at LSU, 1/19/20_

CAREER STATS

																/
Year	GP-GS	MIN	FG-FGA	РСТ	3FG-FGA	РСТ	FT-FTA	РСТ	OFF-DEF	TOT-AVG	PF-FO	Α	то	BLK	ST	PTS-AVG
*2015-2	16 33-0	574-17.4	60-144	.416	15-47	.319	39-45	.867	25-47	72-2.2	53-0	27	24	4	23	174-5.2
*2016-2	17 33-32	896-27.2	70-195	.359	29-75	.387	58-67	.866	18-66	84-2.5	73	79	55	1	32	227-6.9
*2017-2	18 9-6	220-24.4	29-72	.403	8-28	.286	26-30	.867	9-25	34-3.8	20-1	8	17	0	11	92-10.2
2018-19	Э						DN	P - Trans	fer							
2019-20) 18-18	513-28.5	57-140	.407	36-84	.429	41-59	.695	28-52	80-4.4	39-0	32	19	0	26	191-10.6
TOTAL	93-56	2203-23.7	216-551	.392	88-234	.376	164-201	.816	80-190	270-2.9	185-2	146	115	5	92	684-7.4

* at Arizona State

mention in 2017 and second-team in 2018 ... As a freshman in 2015-16, she played in every game and led the team in free-throw percentage and was second in 3-point field-goal percentage and fourth in 3-pointers ... Best performance as a rookie was a season-high 19 points - including 14 in the second half - on 5-of-7 shooting against Washington State ... Added six rebounds against the Cougars ... Scored in double figures against Hawaii, Columbia and Oregon during the year on her way to Pac-12 All-Freshman honors ... Blossomed as a sophomore, playing in every game with 32 starts leading the team in 3s and free-throw percentage while sitting second in assists and fourth in scoring and steals ... Scored in double figures nine times during the 2016-17 season, including a season-best 17 against Washington State ... Was a star in Arizona State's four postseason games in 2016-17, averaging 13.3 points per game on 48 percent shooting from the field, including 50 percent from long range ... In the Pac-12 Tournament, she scored 12 points against Utah and 14 against UCLA and continued that hot scoring in the NCAA Tournament with 15 points in the opener vs. Michigan State before 12 points and three 3s against eventual national champion South Carolina in the second round ... Prior to her injury in 2017-18, she played in all nine of ASU's games and had scored in double figures five times, including a career-high tying 19 points against Sacramento State ... At the time of her injury, she was averaging 10.2 points per game, which ranked second on the team and had been named to the ASU Classic All-Tournament Team after averaging 14.5 points, shooting 56 percent from the field in wins over Buffalo and UC Riverside.

HIGH SCHOOL

A 2015 graduate of Desert Vista High School in Phoenix where she averaged 10.8 points, 4.5 rebounds, 2.5 assists and 2.5 steals during her high school career ... Was one of five players named to The Arizona Republic's All-Arizona girls basketball team in addition to earning All-Tribune First-Team honors following a senior season in which she averaged 15.1 points, 5.4 rebounds, 4.3 assists and 3.3 steals ... A participant in USA Basketball's 16-under National team trials in May of 2013 and the USA Basketball Women's U17 World Championship Team Trials in April 2014, she was a top-100 player in the class of 2015 out of high school.

PERSONAL

Place of Birth: Colorado Springs, Colo. ... Parent(s): Ryan Haines and Sharon Valdivia ... Major: Journalism with a minor in Sociology ... Shooting Hand: Right.

EXTRA STATS ...

	19-20	Career		19-20	Career
Scored 10+ Points	12	28	2+ Steals	7	24
Scored 15+ Points	3	9	Led UK in Scoring	1	1
Scored 20+ Points	-	-	Led UK in Rebounds	1	1
Made 3+ 3FG	7	11	Led UK in Assists	2	2
Double-figure Rebs	-	-	Led UK in Steals	2	2
Double-doubles	-	-	Led UK in Blocks	-	-
3+ Assists	6	23			

GAME-BY-GAME STATS

(Freshman - 2015- Opponent Kentucky	Min 3	FG-A	3PT-A 0-1	FT-A	0-D-T	PF	A 0	TO	BS 0	0	PT
at SMU South Carolina at Hawaii	15 11 29	0-3 2-2 3-7	0-1 2-2 0-2	0-0 0-0 5-5	0-2-2 2-1-3 0-4-4	2 0 3	2 0 0	0 1 0	0	1 0 0	1
CSU Bakersfield	23 18	3-6	1-3	0-0	0-2-2	4	0	2	0	0	-
Columbia at Syracuse	22	3-5	3-4	2-2	1-1-2	1 2	0	0	1	1	1
at Hartford Marguette	22	2-4	0-0	2-2	0-1-1	0	0	0	0	2	_
Florida St. CSUN	12	2-5	2-2	0-0	1-1-2 3-1-4	4	0	0	0	0	
California Stanford	14	1-5	0-2	0-0	0-0-0	0	1	0	0	0	
at Washington at Washington St.	14	2-6	0-4	0-0	0-1-1 3-3-6	1	1	0	0	0	1
Colorado Utah	18	2-6	0-0	0-0	1-0-1	1	0	1 0	0	2	_
Arizona at Arizona	28 16	2-5	0-1	2-2	1-2-3	1	4	0	0	1	
at Oregon at Oregon St.	24	2-4	1-1 0-0	5-6	2-2-4	0	1	1	0	0	1
UCLA	12	1-5	0-2	0-0	0-2-2	1	0	1	0	0	
at California at Stanford	13	1-2	0-1	2-2	0-0-0	2	0	2	0	0	
Washington St.	19	1-5	0-1	0-0	1-2-3	2	2	1	0	3	
Washington at USC at UCLA	10 19 10	2-4	0-0	3-4	1-3-4	2	2	1 0	0	1	
vs. California vs. New Mexico St	20	3-5	1-2	0-0	0-1-1 0-5-5	3	0	0	0	3	
vs. Tennessee	9	0-2	0-1	0-0	0-1-1	1	1	1	0	0	
(Sophomore - 201	6-17) Min	FC 4	207.4	FT A				-	DC	ст	от
Opponent Illinois State San Jose State	18	FG-A 1-5 3-5	3PT-A 0-1 1-2	FT-A 2-2 0-0	0-D-T 1-3-4 0-2-2	PF 0	A 2 6	<u>3</u>	BS 1 0	5T 4 0	PT
at Marquette	21 22 24	2-8	1-2 1-3 1-2	0-0	0-2-2 0-1-1	2	2	0	0	1	
vs UMD vs SJU	24 28 21	2-4	0-0	0-0	0-0-0	2	2	1 4	0	1	
Boston University Florida	21 26 24	0-5	0-2	4-5 3-3 2-2	0-3-3	3	4	4 4 2	0	2	1
at KENTUCKY at Middle Tenness		3-6	1-1	1-2	0-2-2	2	4	3	0	2	
Oral Roberts Holy Cross	24	2-5 1-5	0-1	0-0	0-1-1 1-2-3	3	5	1	0	0	
Stanford California	30 28	4-10 0-5 1-5	0-3	0-0	1-2-3 0-3-3 1-1-2	2	3	2	0	0	
at Utah at Colorado	26 30	2-7	1-2 1-4	4-4 3-3	0-7-7	4	0	1	0	1	
Washington State Washington	33 35	2-7 4-8	1-2 1-1	2-2 0-0	1-4-5 1-4-5	3	2	3	0	1	_
at California at Stanford	29 30	1-8 0-4	0-1 0-0	4-4 4-5	1-4-5 1-1-2	2	0	0	0	1	_
at #13 UCLA at USC	28 27	1-5 1-3	0-2 1-2	0-0 0-0	1-3-4 1-0-1	1	1	2	0	0	_
Oregon State Oregon	25 26	1-4 5-8	0-1 4-5	0-0 0-0	1-1-2 2-3-5	0 3	3 0	0	0	0	1
at Washington St. at Washington	30 27	5-8 1-5	2-4 0-2	5-6 0-0	0-3-3 1-0-1	2	3 2	1	0	0	1
at Arizona Arizona	27 25	0-6 4-4	0-1 2-2	0-0 3-6	1-2-3 0-2-2	2	0	2	0	1	1
USC UCLA	32 27	0-3 3-6	0-2	2-2 4-4	0-1-1	0	3	1	0	4	1
											1
vs Utah vs #13 UCLA	29 31	3-8 4-9	0-1 2-7	6-6 4-4	1-3-4 0-2-2	3 4	2	0	0	2	1
		3-8	0-1 2-7 3-4 3-4	6-6 4-4 2-4 3-3							1 1 1
vs #13 UCLA vs Michigan State	31 30	3-8 4-9 5-10	2-7 3-4	4-4 2-4	0-2-2	4	2	0	0	0	1
vs #13 UCLA vs Michigan State at South Carolina (Junior - 2017-18) Opponent UTSA	31 30 29 <u>Min</u> 23	3-8 4-9 5-10 3-4 FG-A 5-8	2-7 3-4 3-4 3-4 3PT-A 2-3	4-4 2-4 3-3 FT-A 4-5	0-2-2 0-2-2 0-0-0 0-0-0 0-D-T 0-3-3	4	2 4 0 A 3	0 2 3 TO 2	0 0 0 BS 0	0 0 0 5T 0	1 1 1 PT
vs #13 UCLA vs Michigan State at South Carolina (Junior - 2017-18) Opponent UTSA at Fresno St.	31 30 29 Min	3-8 4-9 5-10 3-4	2-7 3-4 3-4 3PT-A	4-4 2-4 3-3 FT-A 4-5 3-4 6-7	0-2-2 0-2-2 0-0-0 0-0-0	4 1 3 PF	2 4 0 A	0 2 3 TO	0 0 0 BS	0 0 0 ST	1
vs #13 UCLA vs Michigan State at South Carolina (Junior - 2017-18) Opponent UTSA at Fresno St. Sacramento St. Colgate vs. Mississippi St.	31 30 29 <u>Min</u> 23 27 23 27 23 27 29	3-8 4-9 5-10 3-4 FG-A 5-8 1-7 6-10 0-6 3-11	2-7 3-4 3-4 3PT-A 2-3 0-3	4-4 2-4 3-3 FT-A 4-5 3-4	0-2-2 0-2-2 0-0-0 0-0-0 0-0-0 0-0-0 0-3-3 1-8-9	4 1 3 PF 1 2 1 1 2	2 4 0 A 3 1	0 2 3 TO 2 1	0 0 0 BS 0	0 0 0 ST 0	1 1 1 1 1
vs #13 UCLA vs Michigan State at South Carolina (Junior - 2017-18) Opponent UTSA at Fresno St. Sacramento St. Colgate vs. Mississippi St. vs. Green Bay	31 30 29 <u>Min</u> 23 27 23 27 29 21 25	3-8 4-9 5-10 3-4 FG-A 5-8 1-7 6-10 0-6	2-7 3-4 3-4 2-3 0-3 1-5 0-1	4-4 2-4 3-3 FT-A 4-5 3-4 6-7 0-0	0-2-2 0-2-2 0-0-0 0-D-T 0-3-3 1-8-9 0-1-1 3-1-4	4 1 3 PF 1 2 1	2 4 0 A 3 1 2 0	0 2 3 TO 2 1 2 0	0 0 0 BS 0 0 0 0	0 0 0 ST 0 1 1 2	1 1 1 1 1
vs #13 UCLA vs Michigan State at South Carolina (Junior - 2017-18) Opponent UTSA at Fresno St. Sacramento St. Colgate vs. Mississippi St. vs. Green Bay vs. Columbia Buffalo	31 30 29 <u>Min</u> 23 27 23 27 29 21 25 32	3-8 4-9 5-10 3-4 FG-A 5-8 1-7 6-10 0-6 3-11 2-7 3-7 4-8	2-7 3-4 3-4 2-3 0-3 1-5 0-1 0-3 0-4	4-4 2-4 3-3 FT-A 4-5 3-4 6-7 0-0 4-4 1-2 2-2 6-6	0-2-2 0-2-2 0-0-0 0-3-3 1-8-9 0-1-1 3-1-4 0-3-3 2-2-4 1-3-4 0-3-3	4 1 3 PFF 1 2 1 1 2 5 4 4 4	2 4 0 3 1 2 0 0 0 1 1	0 2 3 7 2 1 2 0 4 1	0 0 0 0 0 0 0 0 0 0 0 0 0 0 0 0	0 0 0 ST 1 1 2 1 1 2 3	1 1 1 1 1
vs #13 UCLA vs Michigan State at South Carolina (Junior - 2017-18) Opponent UTSA at Fresno St. Sacramento St. Colgate vs. Mississippi St. vs. Green Bay vs. Golumbia Buffalo UC Riverside at Florida St.	31 30 29 <u>Min</u> 23 27 23 27 29 21 25	3-8 4-9 5-10 3-4 FG-A 5-8 1-7 6-10 0-6 3-11 2-7 3-7	2-7 3-4 3-4 2-3 0-3 1-5 0-1 0-3 0-4 0-2 3-4	4-4 2-4 3-3 FT-A 4-5 3-4 6-7 0-0 4-4 1-2 2-2	0-2-2 0-2-2 0-0-0 0-3-3 1-8-9 0-1-1 3-1-4 0-3-3 2-2-4 1-3-4	4 1 3 PF 1 2 1 1 2 5 4	2 4 0 3 1 2 0 0 0 1	0 2 3 7 2 1 2 0 4 1 2 3	0 0 0 0 0 0 0 0 0 0 0 0 0 0	0 0 0 ST 0 1 1 2 1 1 2	1 1 1 1 1
vs #13 UCIA vs Michigan State at South Carolina (Junior - 2017-18) Opponent UTSA at Fresno St. Sacramento St. Colgate vs. Mississippi St. vs. Golumbia Buffaio UC Riverside at Florida St. Idaho Arkanasa	31 30 29 23 27 23 27 23 27 29 21 25 32 13 DNP DNP DNP	3-8 4-9 5-10 3-4 FG-A 5-8 1-7 6-10 0-6 3-11 2-7 3-7 4-8	2-7 3-4 3-4 2-3 0-3 1-5 0-1 0-3 0-4 0-2 3-4	4-4 2-4 3-3 FT-A 4-5 3-4 6-7 0-0 4-4 1-2 2-2 6-6	0-2-2 0-2-2 0-0-0 0-3-3 1-8-9 0-1-1 3-1-4 0-3-3 2-2-4 1-3-4 0-3-3	4 1 3 PFF 1 2 1 1 2 5 4 4 4	2 4 0 3 1 2 0 0 0 1 1	0 2 3 7 2 1 2 0 4 1 2 3	0 0 0 0 0 0 0 0 0 0 0 0 0 0 0 0	0 0 0 ST 1 1 2 1 1 2 3	1 1 1 1 1
vs #13 UCLA vs #13 UCLA vs Michigan State at South Carolina (Unior - 2017-18) Opponent UTSA Deponent UTSA Sacramento St. Sacramento St. Colgate vs. Mississippi St. Vs. Green Bay vs. Columbia Buffalo UC Riverside at Florida St. Idaho Arkansas at Colorado at Utah	31 30 29 23 27 23 27 29 21 25 32 13 DNP DNP DNP DNP DNP DNP	3-8 4-9 5-10 3-4 FG-A 5-8 1-7 6-10 0-6 3-11 2-7 3-7 4-8	2-7 3-4 3-4 2-3 0-3 1-5 0-1 0-3 0-4 0-2 3-4	4-4 2-4 3-3 FT-A 4-5 3-4 6-7 0-0 4-4 1-2 2-2 6-6	0-2-2 0-2-2 0-0-0 0-3-3 1-8-9 0-1-1 3-1-4 0-3-3 2-2-4 1-3-4 0-3-3	4 1 3 PFF 1 2 1 1 2 5 4 4 4	2 4 0 3 1 2 0 0 0 1 1	0 2 3 7 2 1 2 0 4 1 2 3	0 0 0 0 0 0 0 0 0 0 0 0 0 0 0 0	0 0 0 ST 1 1 2 1 1 2 3	1 1 1 1 1
vs #13 UCIA vs #13 UCIA vs Michigan State at South Carolina (Unior - 2017-18) UTSA at Fresno St. Sacramento St. Colgate vs. Mississippi St. vs. Green Bay vs. Columbia Buffaio UC Riverside at Florida St. Arkansas at Colorado at California Stanford St. Orgen St.	31 30 29 23 27 23 27 29 21 25 32 13 DNP DNP DNP DNP	3-8 4-9 5-10 3-4 FG-A 5-8 1-7 6-10 0-6 3-11 2-7 3-7 4-8	2-7 3-4 3-4 2-3 0-3 1-5 0-1 0-3 0-4 0-2 3-4	4-4 2-4 3-3 FT-A 4-5 3-4 6-7 0-0 4-4 1-2 2-2 6-6	0-2-2 0-2-2 0-0-0 0-3-3 1-8-9 0-1-1 3-1-4 0-3-3 2-2-4 1-3-4 0-3-3	4 1 3 PFF 1 2 1 1 2 5 4 4 4	2 4 0 3 1 2 0 0 0 1 1	0 2 3 7 2 1 2 0 4 1 2 3	0 0 0 0 0 0 0 0 0 0 0 0 0 0 0 0	0 0 0 ST 1 1 2 1 1 2 3	1 1 1 1 1
vs #13 UCLA vs #13 UCLA vs Michigan State at South Carolina (Junior - 2017-18) Opponent UTSA at Fresno St. Sacramento St. Colgate vs. Mississippi St. vs. Green Bay vs. Columbia Buffalo UC Riverside at Florida St. Idaho Arkansas at Colorado at Utah California	31 30 29 27 23 27 29 21 25 32 32 13 DNP DNP DNP DNP DNP DNP DNP DNP DNP DNP	3-8 4-9 5-10 3-4 FG-A 5-8 1-7 6-10 0-6 3-11 2-7 3-7 4-8	2-7 3-4 3-4 2-3 0-3 1-5 0-1 0-3 0-4 0-2 3-4	4-4 2-4 3-3 FT-A 4-5 3-4 6-7 0-0 4-4 1-2 2-2 6-6	0-2-2 0-2-2 0-0-0 0-3-3 1-8-9 0-1-1 3-1-4 0-3-3 2-2-4 1-3-4 0-3-3	4 1 3 PFF 1 2 1 1 2 5 4 4 4	2 4 0 3 1 2 0 0 0 1 1	0 2 3 7 2 1 2 0 4 1 2 3	0 0 0 0 0 0 0 0 0 0 0 0 0 0 0 0	0 0 0 ST 1 1 2 1 1 2 3	1 1 1 1 1
vs #13 UCLA vs #13 UCLA vs Michigan State at South Carolina (Unior - 2017-18) Opponent UTSA Deponent UTSA Sacramento St. Sacramento St. Colgate vs. Mississippi St. Vs. Green Bay vs. Columbia Buffalo UC Riverside at Florida St. Idaho UC Riverside at Colorado at Oregon St. at Oregon St. at Oregon St. at Oregon St.	31 30 29 23 27 23 27 27 29 21 25 32 27 29 21 25 32 32 DNP DNP DNP DNP DNP DNP DNP DNP	3-8 4-9 5-10 3-4 FG-A 5-8 1-7 6-10 0-6 3-11 2-7 3-7 4-8	2-7 3-4 3-4 2-3 0-3 1-5 0-1 0-3 0-4 0-2 3-4	4-4 2-4 3-3 FT-A 4-5 3-4 6-7 0-0 4-4 1-2 2-2 6-6	0-2-2 0-2-2 0-0-0 0-3-3 1-8-9 0-1-1 3-1-4 0-3-3 2-2-4 1-3-4 0-3-3	4 1 3 PFF 1 2 1 1 2 5 4 4 4	2 4 0 3 1 2 0 0 0 1 1	0 2 3 7 2 1 2 0 4 1 2 3	0 0 0 0 0 0 0 0 0 0 0 0 0 0 0 0	0 0 0 ST 1 1 2 1 1 2 3	1 1 1 1 1
vs #13 UCA vs #13 UCA vs Michigan State at South Carolina (Unior - 2017-18) Opponent UTSA dat Fresno St. Sacramento St. Colgate vs. Mississippi St. vs. Green Bay vs. Columbia Buffalo UC Riverside at Florida St. Idaho UC Riverside at Colorado at Oregon St. at Oregon St. at Oregon Utah Colorado at Stanford at Stanford at California	31 30 29 23 27 23 27 29 21 25 32 32 32 32 32 32 0NP DNP DNP DNP DNP DNP DNP DNP DNP DNP D	3-8 4-9 5-10 3-4 FG-A 5-8 1-7 6-10 0-6 3-11 2-7 3-7 4-8	2-7 3-4 3-4 2-3 0-3 1-5 0-1 0-3 0-4 0-2 3-4	4-4 2-4 3-3 FT-A 4-5 3-4 6-7 0-0 4-4 1-2 2-2 6-6	0-2-2 0-2-2 0-0-0 0-3-3 1-8-9 0-1-1 3-1-4 0-3-3 2-2-4 1-3-4 0-3-3	4 1 3 PFF 1 2 1 1 2 5 4 4 4	2 4 0 3 1 2 0 0 0 1 1	0 2 3 7 2 1 2 0 4 1 2 3	0 0 0 0 0 0 0 0 0 0 0 0 0 0 0 0	0 0 0 ST 1 1 2 1 1 2 3	1 1 1 1 1
vs #13 UCA vs #13 UCA vs Michigan State at South Carolina (Unior - 2017-18) Opponent UTSA dar Fresno St. Sacramento St. Colgate vs. Mississippi St. vs. Green Bay vs. Columbia Buffalo UC Riverside at Florida St. Idaho UC Riverside at Colorado at Oregon St. at Oregon Utah Colorado at Stafford at	31 30 29 23 27 23 27 29 21 32 32 32 32 32 32 32 32 0NP DNP DNP DNP DNP DNP DNP DNP DNP DNP D	3-8 4-9 5-10 3-4 FG-A 5-8 1-7 6-10 0-6 3-11 2-7 3-7 4-8	2-7 3-4 3-4 2-3 0-3 1-5 0-1 0-3 0-4 0-2 3-4	4-4 2-4 3-3 FT-A 4-5 3-4 6-7 0-0 4-4 1-2 2-2 6-6	0-2-2 0-2-2 0-0-0 0-3-3 1-8-9 0-1-1 3-1-4 0-3-3 2-2-4 1-3-4 0-3-3	4 1 3 PFF 1 2 1 1 2 5 4 4 4	2 4 0 3 1 2 0 0 0 1 1	0 2 3 7 2 1 2 0 4 1 2 3	0 0 0 0 0 0 0 0 0 0 0 0 0 0 0 0	0 0 0 ST 1 1 2 1 1 2 3	1 1 1 1 1
vs #13 UCLA vs #13 UCLA vs Michigan State at South Carolina (Unior - 2017-18) Opponent UTSA at Fresno St. Sacramento St. Colgate vs. Mississippi St. vs. Green Bay vs. Columbia Buffalo UC Riverside at Florida St. Idaho UC Riverside at Colorado at Oregon St. at Colorado at Stanford at UCLA	31 30 29 23 27 23 27 29 21 25 32 27 29 DNP DNP DNP DNP DNP DNP DNP DNP DNP DNP	3-8 4-9 5-10 3-4 FG-A 5-8 1-7 6-10 0-6 3-11 2-7 3-7 4-8	2-7 3-4 3-4 2-3 0-3 1-5 0-1 0-3 0-4 0-2 3-4	4-4 2-4 3-3 FT-A 4-5 3-4 6-7 0-0 4-4 1-2 2-2 6-6	0-2-2 0-2-2 0-0-0 0-3-3 1-8-9 0-1-1 3-1-4 0-3-3 2-2-4 1-3-4 0-3-3	4 1 3 PFF 1 2 1 1 2 5 4 4 4	2 4 0 3 1 2 0 0 0 1 1	0 2 3 7 2 1 2 0 4 1 2 3	0 0 0 0 0 0 0 0 0 0 0 0 0 0 0 0	0 0 0 ST 1 1 2 1 1 2 3	1 1 1 1 1
vs #13 UCLA vs #13 UCLA vs Michigan State at South Carolina (Unior - 2017-18) Opponent UTSA Deponent UTSA Sacramento St. Sacramento St. Colgate vs. Mississippi St. Vs. Green Bay vs. Columbia Buffalo UC Riverside at Florida St. Idaho UC Riverside at Coregon St. at Oregon St. at UCCA At Oregon St. at USC at UCLA Arizona at Arizona	31 30 29 23 27 27 27 29 21 25 27 29 21 32 32 13 DNP DNP DNP DNP DNP DNP DNP DNP DNP DNP	3-8 4-9 5-10 3-4 FG-A 5-8 1-7 6-10 0-6 3-11 2-7 3-7 4-8	2-7 3-4 3-4 2-3 0-3 1-5 0-1 0-3 0-4 0-2 3-4	4-4 2-4 3-3 FT-A 4-5 3-4 6-7 0-0 4-4 1-2 2-2 6-6	0-2-2 0-2-2 0-0-0 0-3-3 1-8-9 0-1-1 3-1-4 0-3-3 2-2-4 1-3-4 0-3-3	4 1 3 PFF 1 2 1 1 2 5 4 4 4	2 4 0 3 1 2 0 0 0 1 1	0 2 3 7 2 1 2 0 4 1 2 3	0 0 0 0 0 0 0 0 0 0 0 0 0 0 0 0	0 0 0 ST 1 1 2 1 1 2 3	1 1 1 1 1
vs #13 UCLA vs #13 UCLA vs Michigan State at South Carolina (Unior - 2017-18) Opponent UTSA at Fresno St. Sacramento St. Colgate vs. Mississippi St. Vs. Green Bay vs. Columbia Buffalo UC Riverside at Florida St. Idaho UC Riverside at Coregon St. at Oregon at Coregon St. Colorado at Coregon St. at Oregon at Stanford at Coregon at Stanford at UCLA Arizona at Arizona Arizona St.	31 30 29 27 27 27 27 27 29 21 32 32 32 32 32 32 32 32 32 32 32 32 32	3-8 4-9 5-10 3-4 FG-A 5-8 1-7 6-10 0-6 3-11 2-7 3-7 4-8	2-7 3-4 3-4 2-3 0-3 1-5 0-1 0-3 0-4 0-2 3-4	4-4 2-4 3-3 FT-A 4-5 3-4 6-7 0-0 4-4 1-2 2-2 6-6	0-2-2 0-2-2 0-0-0 0-3-3 1-8-9 0-1-1 3-1-4 0-3-3 2-2-4 1-3-4 0-3-3	4 1 3 PFF 1 2 1 1 2 5 4 4 4	2 4 0 3 1 2 0 0 0 1 1	0 2 3 7 2 1 2 0 4 1 2 3	0 0 0 0 0 0 0 0 0 0 0 0 0 0 0 0	0 0 0 ST 1 1 2 1 1 2 3	1 1 1 1 1
vs #13 UCLA vs #13 UCLA vs Michigan State at South Carolina (funior - 2017-18) Opponent UTSA At Fresno St. Sacramento St. Colgate vs. Mississippi St. vs. Green Bay vs. Columbia Buffalo UC Riverside at Florida St. Idaho UC Riverside at Colorado at Oregon St. at Colorado at Stanford at Oregon Utah Colorado at Stanford at California Stanford at California Stanford at California Stanford at California Vashington St. at UCLA Arizona at Arizona St. Oregon St. vs. Oregon St.	31 30 29 27 27 27 27 27 27 27 27 27 27	3-8 4-9 5-10 3-4 FG-A 5-8 1-7 6-10 0-6 3-11 2-7 3-7 4-8	2-7 3-4 3-4 2-3 0-3 1-5 0-1 0-3 0-4 0-2 3-4	4-4 2-4 3-3 FT-A 4-5 3-4 6-7 0-0 4-4 1-2 2-2 6-6	0-2-2 0-2-2 0-0-0 0-3-3 1-8-9 0-1-1 3-1-4 0-3-3 2-2-4 1-3-4 0-3-3	4 1 3 PFF 1 2 1 1 2 5 4 4 4	2 4 0 3 1 2 0 0 0 1 1	0 2 3 7 2 1 2 0 4 1 2 3	0 0 0 0 0 0 0 0 0 0 0 0 0 0 0 0	0 0 0 ST 1 1 2 1 1 2 3	1 1 1 1 1
vs #13 UCLA vs #13 UCLA vs Michigan State at South Carolina (Unior - 2017-18) Opponent UTSA Deponent UTSA Sacramento St. Sacramento St. Colgate vs. Mississippi St. vs. Green Bay vs. Columbia Buffalo UC Riverside at Florida St. Idaho UC Riverside at Florida St. Idaho UC Riverside at Colorado at Oregon St. at Oregon St. at UCLA Arizona at UCLA Arizona at Arizona ta Arizona St. Oregon St. vs. Oregon St. vs. Oregon St. vs. Oregon St. vs. Oregon St. vs. St. St. St. St. St. St. St. St. St. St	31 30 29 29 27 27 27 27 27 29 21 27 29 21 32 DNP DNP DNP DNP DNP DNP DNP DNP DNP DNP	3-8 4-9 5-10 3-4 FG-A 5-8 1-7 6-10 0-6 3-11 2-7 3-7 4-8	2-7 3-4 3-4 2-3 0-3 1-5 0-1 0-3 0-4 0-2 3-4	4-4 2-4 3-3 FT-A 4-5 3-4 6-7 0-0 4-4 1-2 2-2 6-6	0-2-2 0-2-2 0-0-0 0-3-3 1-8-9 0-1-1 3-1-4 0-3-3 2-2-4 1-3-4 0-3-3	4 1 3 PFF 1 2 1 1 2 5 4 4 4	2 4 0 3 1 2 0 0 0 1 1	0 2 3 7 2 1 2 0 4 1 2 3	0 0 0 0 0 0 0 0 0 0 0 0 0 0 0 0	0 0 0 ST 1 1 2 1 1 2 3	1 1 1 1 1
vs #13 UCLA vs #13 UCLA vs Michigan State at South Carolina (funior - 2017-18) Opponent UTSA Deponent UTSA Sacramento St. Sacramento St. Colgate vs. Mississippi St. vs. Green Bay vs. Columbia Buffalo UC Riverside at Florida St. Idaho UC Riverside at Coregon St. at Oregon St. at Utah Colorado at Stanford at Oregon St. Stanford at Stanford at Stanford st ULCA Arizona at Arizona St. Oregon St. vs. Oregon St. vs. Stanford vs. S. Nebraska at Texas	31 30 29 27 27 27 27 29 21 32 27 29 21 32 32 32 32 32 32 0NP 0NP 0NP 0NP 0NP 0NP 0NP 0NP 0NP 0NP	3-8 4-9 5-10 3-4 FG-A 5-8 1-7 6-10 0-6 3-11 2-7 3-7 4-8	2-7 3-4 3-4 2-3 0-3 1-5 0-1 0-3 0-4 0-2 3-4	4-4 2-4 3-3 FT-A 4-5 3-4 6-7 0-0 4-4 1-2 2-2 6-6	0-2-2 0-2-2 0-0-0 0-3-3 1-8-9 0-1-1 3-1-4 0-3-3 2-2-4 1-3-4 0-3-3	4 1 3 PFF 1 2 1 1 2 5 4 4 4	2 4 0 3 1 2 0 0 0 1 1	0 2 3 7 2 1 2 0 4 1 2 3	0 0 0 0 0 0 0 0 0 0 0 0 0 0 0 0	0 0 0 ST 1 1 2 1 1 2 3	1 1 1 1 1
vs #13 UCLA vs #13 UCLA vs Michigan State at South Carolina (Unior - 2017-18) during - 2017-18) during - 2017-2017 Variant - 2017-2017 Sacramento St. Sacramento St. Sacramento St. Sacramento St. Sacramento St. Golgate vs. Golgate vs. Golgate vs. Golgate during - 2017 Varianto St. during - 2	31 30 29 27 27 27 27 27 27 27 27 27 27	3-8 4-9 5-10 3-4 FG-A FG-A FG-A	2-7 3-4 3-4 3-4 3-4 3-4 3-4 2-3 0-3 1-5 0-1 0-3 0-4 2-3 -2 3-4 2-3	4-4 2-4 3-3 3-3 7-2 4-5 3-4 4-5 3-4 6-7 0-0 4-4 1-2 2-2 2-2 2-2 2-2 2-2 2-2 2-2 2-2 1-2 1	0-D-T 0-2-2 0-0-0 0-D-T 0-3-3 1-8-9 0-1-1 3-1-4 0-3-3 2-1-3 2-1-3 2-1-3	4 1 3 7 1 2 2 1 1 1 2 2 5 4 4 0 0	2 4 0 0 0 0 0 1 1 1 0 0 0 0 0 1 1 1 0 0 0	0 2 3 3 2 2 1 2 2 0 4 4 1 2 2 2 2 2 0 0 4 1 2 2 0 0 4 1 2 2 2 0 0 4 4 1 2 2 2 2 1 2 2 0 4 4 1 2 2 1 2 2 1 2 1 2 1 2 1 2 1 2 1 1 2 1 2 1 2 1 1 2 1 1 2 1 1 2 1 1 2 1 1 1 1 1 2 1	0 0 0 0 0 0 0 0 0 0 0 0 0 0 0 0 0 0 0	0 0 0 1 1 1 1 2 2 3 3 0 0	
vs #13 UCLA vs #13 UCLA vs Michigan State at South Carolina (Unior - 2017-18) dupon - 2017-18) dupon - 2017-2017 dupon -	31 30 29 27 27 27 27 27 27 27 27 27 27	3-8 4-9 5-10 3-4 5-8 1-7 6-10 0-6 3-11 2-7 3-7 4-8 5-8 5-8 1-7 6-10 0-6 3-11 2-7 3-7 4-8 5-8 5-8 1-7 4-9 4-9 5-8 1-7 4-9 5-8 1-7 4-9 5-8 1-7 4-9 5-8 1-7 4-9 5-8 1-7 4-9 5-8 1-7 4-9 5-8 1-7 4-9 5-8 1-7 4-9 5-8 1-7 4-9 5-8 1-7 4-9 5-8 1-7 4-9 5-8 1-7 4-9 5-8 1-7 1-7 1-7 5-8 1-7 1-7 1-7 1-7 1-7 1-7 1-7 1-7 1-7 1-7	2-7 3-4 3-4 3-4 3-4 3-4 3-4 3-4 2-3 0-3 0-3 0-2 0-2 3-4 2-3 3-4 2-3 3-4 2-3 3-4 2-3 3-4 2-3 3-4 2-3 3-4 2-3 3-4 2-3 3-4 2-3 3-4 2-3 3-4 3-4 3-4 3-4 3-4 3-4 3-4 3-4 3-4 3	4-4 2-4 3-3 FT-A 4-5 3-4 4-5 3-4 6-7 0-0 0-0 -0 -0 -0 -0 -0 -0 -0 -0 -0 -0 -	0-D-I 0-2-2 0-0-0 0-D-I 0-3-3 0-1-1 0-3-3 0-1-1 0-3-3 0-1-1 0-3-3 0-1-1 0-3-3 0-1-1 0-3-3 0-1-1 0-2-2 0-1-2 0-3-3 0-	4 1 3 PF 1 2 1 2 5 4 0	2 4 0 0 0 0 1 1 0 0 0 1 1 0 0 0 1 1 0 0 0 0 1 1 0 0 0 0 1 1 0 0 0 0 0 1 1 1 0 0 0 0 0 0 0 0 1 1 1 0 0 0 0 0 0 1 0	0 2 3 3 2 1 2 2 1 2 2 0 4 4 1 2 2 0 0 4 1 2 2 0	0 0 0 0 0 0 0 0 0 0 0 0 0 0 0 0 0 0 0	0 0 0 1 1 1 2 2 3 3 0 0 0 0 1 1 1 1 1 1 1 2 2 3 0 0	1 1 1 1 1 1 1 1 1 1 1 1 1 1 1 1 1 1 1
vs #13 UCLA vs #13 UCLA vs Michigan State at South Carolina (Unior - 2017-18) duple control and the control opponent UTSA at Fresno St. Sacramento St. Sacramento St. Sacramento St. Sacramento St. Sacramento St. Vs. Green Bay vs. Columbia UC Riverside at Florida St. didho Arkansas at Colorado at UIAh Colorado at UIAh Colorado at UIAh Colorado at Stanford at Stanford at Stanford at USC at Stanford at USC at UCLA Arizona at USC Coregon St. at USC Sanford at Texas at Texas at Texas at Texas at Texas at MTSU	31 30 29 27 27 27 27 27 27 27 27 27 27	3-8 4-9 5-10 3-4 5-8 1-7 6-10 0-6 3-11 7-7 6-10 0-6 3-11 2-7 3-7 4-8 5-8 5-8 5-8 5-8 5-8 5-8 5-8 5-8 5-8 5	2-7 3-4 3-4 3-4 3-4 3-4 3-4 3-3 0-3 0-3 0-3 0-2 0-2 0-2 0-2 0-2 0-2 3-4 2-3 	4-4 2-4 3-3 FT-A 4-5 3-4 4-5 3-4 6-7 0-0 0-0 -0 -0 -0 -0 -0 -0 -0 -0 -0 -0 -	0-D-T 0-2-2 0-0-0 0-2-2 0-0-0 0-2-2 0-1-2 0-3-3 0-1-3 1-8-9 0-1-3 1-8-9 0-1-3 1-8-9 0-3-3 2-2-4 0-3-3 2-2-4 0-3-3 2-2-4 0-3-3 2-2-4 0-3-3 2-2-4 0-3-3 2-2-4 0-3-3 2-2-4 0-3-3 2-2-4 0-3-3 2-2-4 0-3-3 2-2-4 0-3-3 2-2-4 0-3-3 2-1-3 0-3-4 0-3-3 2-1-3 0-3-4 0-3-3 2-1-3 0-3-4 0-3-3 2-1-3 0-3-4 0-3-3 2-1-3 0-3-4 0-	4 1 1 3 PF 1 2 1 1 2 5 4 0 0	2 4 0 3 1 1 2 0 0 0 1 1 1 0 0 0 1 1 1 0 0 0 1 1 1 0 0 0 2	0 2 3 3 2 1 2 2 1 2 2 0 0 4 4 1 2 2 3 2 2 0 0 0 1	0 0 0 0 0 0 0 0 0 0 0 0 0 0 0 0 0 0 0	0 0 0 0 1 1 1 1 1 1 1 1 2 2 3 0 0	1 1 1 1 1 1 1 1 1 1 1 1 1 1 1 1 1 1 1
vs #13 UCLA vs #13 UCLA vs Michigan State at South Carolina Uturior - 2017-183 (unior - 2017-183 At Fresno St. Sacramento St. Colgate vs. Mississippi St. vs. Green Bay vs. Columbia Buffaio UC Riverside utifaio UC Riverside utifaio UC Riverside utifaio UC Riverside at Colorado at Colorado at California Stanford at Colorado at California Stanford at Colorado at California Stanford at California Stanford at California Stanford at California Mashington St. at Oregon Utah Colorado at California Stanford at California Colorado at California Stanford at California Colorado at California Colorado at California Colorado at California Stanford at California Stanford at California Stanford at UCLA Arizona Oregon St. vs. Stanford at Texas at Texas at Texas at Texas at Texas at Texas at MTSU	31 30 29 Min 23 27 23 27 23 27 32 37 32 37 39 21 32 32 32 32 32 32 32 32 33 34 35 26 27 35 26 27	3-8 4-9 5-10 3-4 FG-A 5-8 5-8 5-8 5-8 5-8 5-8 5-8 5-8 5-8 5-8	2-7 3-4 3-4 3-4 3-4 3-4 3-4 3-4 2-3 3-5 0-1 0-3 0-4 0-2 2-3 3-4 2-3 3-4 2-3 3-4 2-3 3-4 2-3 2-4 6 1-3 2-4 2-5 2-5 2-5 2-5 2-5 2-5 2-5 2-5 2-5 2-5	4-4 2-4 3-3 3-3 FT-A 4-5 3-4 6-7 0-0 4-4 1-2 2-2 6-6 0-0 0-0 0-0 0-0 0-0 0-0 0-0 0-0 0-0	0-D-T 0-2-2 0-0-0 0-2-2 0-1-3 0-1-3 1-3-9 1-3-9 1-3-14 0-3-3 2-2-4 0-3-3 2-2-4 0-3-3 2-2-4 0-3-3 2-1-3 0-3-3 0-3-3 2-1-3 0-3-3 0	4 1 3 PFF 1 2 1 1 1 2 5 4 4 0 0 0 0 2 1 2	2 4 0 3 1 1 2 0 0 0 1 1 1 0 0 0 1 1 1 0 0 0 1 1 1 0 0 0 1 1 1 0 0 0 1 1 1 1 0 0 0 0 1 1 1 1 0 0 0 0 1	0 2 3 3 7 0 2 1 1 2 2 0 4 4 1 2 2 3 3 2 2 7 7 0 0 1 1 1 0 0 0 0 1 1 1 0	0 0 0 0 0 0 0 0 0 0 0 0 0 0 0 0 0 0 0	0 0 0 0 1 1 1 1 1 1 1 1 1 1 1 1 1 1 1 1	1 1 1 1 1 1 1 1 1 1 1 1 1 1 1 1 1 1 1
vs #13 UCLA vs #13 UCLA vs Michigan State at South Carolina (Unior - 2017-18) dt Fresno St. Sacramento St. Colgate vs. Mississippi St. vs. Green Bay vs. Columbia Buffaio UC Riverside UC Riverside UC Riverside UC Riverside UC Riverside UC Riverside UC Riverside UC Riverside Colorado at California Stanford at Oregon St. at Oregon St. at Oregon St. at USC California dt Stanford at California dt Stanford at California dt Stanford at California Stafford at California Stafford at California Colorado at California Colorado at California Stafford at California Coregon St. vs. Stafford at USC at UCLA Arizona Oregon St. vs. Stafford at Texas at Hexas at Hexas at Hexas at Hexas at MTSU Stetson at Virginia Morehead St. Grambling St. Austin Peay Charlotte	31 30 29 Min 23 27 23 27 23 27 32 37 29 21 32 32 32 32 32 32 32 33 DNP DNP<	3-8 4-9 5-10 3-4 FG-A 5-8 1-7 5-8 5-8 5-8 5-8 5-8 5-8 5-8 5-8 5-8 5-8	2-7 3-4 3-4 3-4 3-4 3-4 3-4 3-4 2-3 1-5 0-1 0-3 0-4 0-2 2-3 3-4 2-3 3-4 2-3 3-4 3-4 3-4 3-4 3-4 3-4 3-4 3-4 3-4 3	4-4 2-4 3-3 3-3 FT-A 4-5 3-4 6-7 0-0 4-4 1-2 2-2 6-6 0-0 0-0 0-0 0-0 0-0 0-0 0-0 0-0 0-0	0-D-T 0-2-2 0-0-0 0-2-2 0-1-3 1-3-1 1-3-1 1-3-1 1-3-1 1-3-1 1-3-1 1-3-1 2-2-4 0-3-3 2-1-3 2-1-3 2-2-4 0-3-3 2-1-3 2-1-3 0-3-3 2-1-3 2-1-3 0-3-3 0-3-3 2-1-3 0-3-3 0-3-3 2-1-3 0-3-3 0-	4 1 1 3 PF 1 2 1 1 2 5 4 4 0	2 4 0 0 1 1 1 0 0 0 0 0 0 1 1 1 0 0 0 0 0	0 2 3 3 1 2 2 0 4 4 1 2 2 2 0 0 4 4 1 2 2 0 0 0 1 1 1 1 2 2 0 0 0 0 1 1 1 2 2 0 0 0 0	0 0 0 0 0 0 0 0 0 0 0 0 0 0 0 0 0 0 0	0 0 0 1 1 1 2 1 1 1 2 2 3 0 0 0 0 0 1 1 1 1 1 2 1 1 1 1 2 2 1 1 1 1	1 1 1 1 1 1 1 1 1 1 1 1 1 1 1 1 1 1 1
vs #13 UCLA vs #13 UCLA vs Michigan State at South Carolina (unior - 2017-18) dt Fresno St. Sacramento St. Colgate vs. Mississippi St. vs. Green Bay vs. Columbia Buffaio UC Riverside at Florida St. Arinonas at Colorado at Urah Colorado at Colorado at Colorado at California Sianford at Oregon St. at Oregon St. at Stanford at USC California Statord Arinona at USC Colorado at California Statord Arinonas at Colorado at California Statord Arinona at California Statord Arinona at California Sianford at California Statord Colorado at California Colorado at California Colorado at California Colorado at California Statord Coregon St. vs. Stationa Oregon St. vs. Stationa St. Stationa St. St. Stationa St. St. Stationa St. St. Stationa St. St. Stationa St. St. Stationa St. St. Stationa St. St. Stationa St. St. Stationa St. St. Stationa St. St. Stationa St. St. Stationa St. St. Stationa St. St. Stationa St. St. Stationa St. Stationa St. Stationa St. Stationa St. Stationa St. Stationa St. Stationa St. Stationa St. Stationa St. Stationa St. Stationa St. Stationa St. Stationa St. Stationa St. St. Stationa St.	31 30 29 Min 23 27 28 27 27 28 29 20 21 23 27 21 DNP DNP <t< td=""><td>3-8 4-9 5-10 3-4 5-8 1-7 6-10 0-6 6-10 0-6 6-10 0-6 6-10 0-6 6-10 0-6 4-8 5-8 5-8 5-8 5-8 5-8 5-8 5-8 5-8 5-10 5-10 5-10 5-10 5-10 5-10 5-10 5-10</td><td>2-7 3-4 3-4 3-4 2-3 0-3 1-5 0-1 0-3 0-4 0-2 0-2 3-4 2-3 1-5 0-4 0-2 2-3 1-2 1-2 1-2 1-2 1-2 1-2 1-2 1-2 1-2 1-2</td><td>4-4 2-4 3-3 FT-A 4-5 3-4 6-7 0-0 0-0 6-7 0-0 2-2 6-6 0-0 FT-A 2-2 6-6 0-0 FT-A 2-2 3-4 4-4 4-4 4-4 4-4 2-2 2-2 6-6 0-0 FT-A 3-9 3-4 4-5 3-1 3-1 3-1 3-1 3-1 3-1 3-1 3-1 3-1 3-1</td><td>0-2-2 0-2-2 0-0-0 0-2-2 0-0-0 0-2-2-2 0-2 0</td><td>4 1 1 3 PF 1 2 1 1 1 2 3 4 4 0 - - -</td><td>2 4 0 0 0 0 0 0 0 0 0 0 0 1 1 1 0 0 0 0 0</td><td>0 2 3 3 7 0 2 1 1 2 2 0 4 4 1 2 2 0 0 0 0 1 1 1 0 0 0 0 0 0 0 0 0 0</td><td>0 0 0 0 0 0 0 0 0 0 0 0 0 0 0 0 0 0 0</td><td>0 0 0 0 1 1 1 1 1 1 1 1 1 1 1 1 1 1 1 1</td><td>1 1 1 1 1 1 1 1 1 1 1 1 1 1 1 1 1 1 1</td></t<>	3-8 4-9 5-10 3-4 5-8 1-7 6-10 0-6 6-10 0-6 6-10 0-6 6-10 0-6 6-10 0-6 4-8 5-8 5-8 5-8 5-8 5-8 5-8 5-8 5-8 5-10 5-10 5-10 5-10 5-10 5-10 5-10 5-10	2-7 3-4 3-4 3-4 2-3 0-3 1-5 0-1 0-3 0-4 0-2 0-2 3-4 2-3 1-5 0-4 0-2 2-3 1-2 1-2 1-2 1-2 1-2 1-2 1-2 1-2 1-2 1-2	4-4 2-4 3-3 FT-A 4-5 3-4 6-7 0-0 0-0 6-7 0-0 2-2 6-6 0-0 FT-A 2-2 6-6 0-0 FT-A 2-2 3-4 4-4 4-4 4-4 4-4 2-2 2-2 6-6 0-0 FT-A 3-9 3-4 4-5 3-1 3-1 3-1 3-1 3-1 3-1 3-1 3-1 3-1 3-1	0-2-2 0-2-2 0-0-0 0-2-2 0-0-0 0-2-2-2 0-2 0	4 1 1 3 PF 1 2 1 1 1 2 3 4 4 0 - - -	2 4 0 0 0 0 0 0 0 0 0 0 0 1 1 1 0 0 0 0 0	0 2 3 3 7 0 2 1 1 2 2 0 4 4 1 2 2 0 0 0 0 1 1 1 0 0 0 0 0 0 0 0 0 0	0 0 0 0 0 0 0 0 0 0 0 0 0 0 0 0 0 0 0	0 0 0 0 1 1 1 1 1 1 1 1 1 1 1 1 1 1 1 1	1 1 1 1 1 1 1 1 1 1 1 1 1 1 1 1 1 1 1
vs #13 UCLA vs #13 UCLA vs Michigan State at South Carolina (Unior - 2017-18) Opponent UTSA at Fresno St. Sacramento St. Colgate vs. Mississippi St. vs. Green Bay vs. Columbia Buffalo UC Riverside at Florida St. Iddaho UC Riverside at Florida St. Iddaho Arkansas at Colorado at Oregon St. Visantord at Oregon St. vs. Stantord at California st. Stantord at California st. Stantord at California st. Colorado Colorado Colorado Colorado Colorado Colorado Colorado Colorado Colorado Colorado Colorado St. Visantord at California at California at Stantord at Stantord St. Stantord vs. Netraska at Texas (RS-Sentor - 2019 Opponent Mouch St. Mary's at MTSU Stetson at Virginia Morehead St. Grambling St. Austin Peay Charlotte	31 30 29 23 23 23 27 23 27 27 27 27 29 0NP DNP Z11 35 35	3-8 4-9 5-10 3-4 5-8 1-7 6-10 0-6 6-10 0-6 6-10 0-6 6-10 0-6 6-10 0-6 4-8 5-8 1-7 4-8 5-8 1-7 4-9 2-7 4-9 2-4 9 2-7 4-9 2-4 9 2-7 5-8 3-10 1-10 1-10 1-10 1-10 1-10 1-10 1-10	2-7 3-4 3-4 3-4 3-4 2-3 0-3 1-5 0-1 0-3 0-4 0-2 0-2 3-4 2-3 3-4 2-3 3-4 1-2 1-2 3-4 1-2 3-7 2-5 1-3 3-2-4 2-6	4-4 2-4 3-3 3-4 4-5 3-4 4-5 7 0-0 0-0 1-2 2-2 2-2 2-2 2-2 2-2 2-2 2-2 2-2 2-2	0-D-I 0-2-2 0-0-0 0-0-1 1-8-9 0-1-1 1-8-9 0-1-1 1-3-4 0-3-3 2-1-3 2-1-3 2-1-3 2-1-3 2-1-3 2-1-3 2-1-3 2-1-3 2-1-3 2-1-3 2-1-3 2-1-3 2-1-2 2-2 2-2 2-2 2-2 2-2 2-2 2-2 2-2 2	4 1 1 3 PF 1 2 1 1 2 4 0	2 4 0 0 0 0 0 0 0 0 0 0 0 0 0 0 0 0 0 0	0 2 3 3 7 0 2 1 1 2 2 0 4 4 1 1 2 2 3 3 2 2 	0 0 0 0 0 0 0 0 0 0 0 0 0 0 0 0 0 0 0	0 0 0 0 1 1 1 2 1 1 1 1 2 2 0 0 0 0 1 1 1 2 2 0 0 0 0	1 1 1 1 1 1 1 1 1 1 1 1 1 1 1 1 1 1 1
vs #13 UCLA vs #13 UCLA vs Michigan State at South Carolina (Unior - 2017-18) Opponent UTSA at Fresno St. Sacramento St. Colgate vs. Mississippi St. vs. Green Bay vs. Columbia Buffalo UC Riverside at Florida St. didaho uC Riverside at Florida St. didaho at Colgate at Colorado at Oregon St. didaho at Oregon St. vs. Stanford at Stanford at Stanford at Stanford at Collorado Colorado Colorado Colorado Colorado Colorado Colorado Colorado at California Stanford at California Stanford at Stanford at California Stanford at Colorado Colorado Colorado Colorado Colorado Colorado Colorado Colorado Colorado Colorado Colorado Colorado Colorado Stanford at Stanford at Stanford Stanford Stanford Stanford Stanford Stanford Stanford Stanford Stanford Stanford Stanford Stanford Stanford at Norehead St. Grambling St. Austin Peay Charlotte Samford Winthrop Louisville at SC Carolina	31 30 29 Min 23 27 23 27 23 27 32 32 32 32 31 32 32 32 32 32 32 32 32 32 33 34 35 35 36 37 38 39 39 31 35 36 31 32 31 32 31 32 31 32 31 32	3-83 4-9 5-100 3-4 3-4 3-4 5-8 1-7 3-7 3-7 4-8 5-8 5-8 1-7 4-8 5-8 5-8 5-8 5-8 5-8 5-8 5-8 5-8 5-8 5	2-7 3-4 3-4 3-4 2-3 0-3 1-5 0-1 0-3 0-4 0-2 0-2 3-4 2-3 3-4 2-3 3-4 2-4 6 1-3 2-4 1-2 1-3 2-4 1-2 3-7 2-5 2-5 3-6 3-6 3-6 3-6 3-6 3-7 3-7 3-7 3-7 3-7 3-7 3-7 3-7 3-7 3-7	4-4 2-4 3-3 3-3 FT-A 4-5 7 -0-0 4-4 4-5 -7 -0-0 -0-4 -1-2 -2-2 -2-2 -2-2 -2-6-6 0-0 -0-0 	0-2-1 0-2-2 0-0-0 0-2-2 0-0-0 0-2-2 0-0-0 1-8-9 0-1-1 1-8-9 0-1-1 1-3-4 0-3-3 2-1-3	4 1 1 3 PF 1 1 2 1 1 2 3 2 3	2 4 0 0 3 1 2 0 0 0 1 1 1 0 0 0 0 1 1 1 0 0 0 0 1 1 1 0 0 0 0 0 1 1 1 0 0 0 0 0 1 1 1 3 1 2 2 0 0 0 0 0 1 1 1 1 2 2 0 0 0 0 1 1 1 1	0 2 3 3 7 0 2 1 1 2 2 0 0 4 1 1 2 2 2 2 0 0 0 0 0 1 1 1 0 0 2 2 0 0 0 0	0 0 0 0 0 0 0 0 0 0 0 0 0 0 0 0 0 0 0	0 0 0 0 1 1 1 2 1 1 1 1 2 3 0 0 0 1 1 1 2 1 1 1 2 2 3 4 4 1 1 0 0 0 1 1 1 2 2 2 2 2 1	1 1 1 1 1 1 1 1 1 1 1 1 1 1 1 1 1 1 1
vs #13 UCLA vs #13 UCLA vs Michigan State at South Carolina (Unior - 2017-18) Opponent UTSA at Fresno St. Sacramento St. Colgate vs. Missispip St. Vs. Green Bay vs. Columbia Buffalo UC Riverside at Florida St. Idaho UC Riverside at Florida St. Idaho Arkanasa at Colorado at Urah California Stanford at Oregon St. vs. Stanford at Stanford at Stanford at Stanford at California Stanford at California Stanford at Stanford at California Stanford at Stanford at Stanford Stanfor	31 30 29 23 27 27 27 27 27 27 27 27 27 27	3-83 4-9 5-100 3-4 3-4 5-8 1-7 5-8 1-7 4-8 5-8 5-8 1-7 4-8 5-8 5-8 5-8 5-8 5-8 5-8 5-8 5-8 5-8 5	2-7 3-4 3-4 3-4 3-4 2-3 0-3 1-5 0-1 0-3 0-4 0-2 0-4 0-2 3-4 2-3 3-4 2-3 3-4 2-3 3-4 2-3 3-4 2-3 3-4 2-3 3-4 3-4 2-3 3-4 3-7 2-5 2-5 2-5 2-5 3-6 3-7 3-7 3-7 3-7 3-7 3-7 3-7 3-7 3-7 3-7	4-4 2-4 3-3 3-3 FT-A 4-5 0-0 4-4 4-5 0-0 4-4 4-2 2-2 2-2 2-2 0-0 0-0 -0 -0 -0 -0 -0 -0 -0 -0 -0 -0 -	0-2-1 0-2-2 0-0-0 0-2-2 0-0-0 0-2-2 0-0-0 1-3-3 1-8-9 0-1-1 1-3-4 0-3-3 2-1-3	PF P 1 1 2 1 1 1 2 2 1 1 1 2 2 4 0	2 4 0 0 1 1 2 0 0 0 1 1 1 0 0 0 1 1 1 0 0 0 1 1 1 0 0 0 1 1 1 0 0 0 0 1 1 1 2 0 0 0 0	0 2 3 3 1 2 2 1 1 2 2 3 3 2 2 0 0 4 4 1 1 2 2 3 2 2 0 0 0 4 1 1 2 2 2 0 0 4 1 1 2 2 0 0 4 1 1 2 2 0 0 4 1 2 2 1 2 2 0 4 0 1 2 2 2 1 2 2 2 1 2 2 1 2 2 1 2 2 1 2 2 1 2 2 1 2 2 1 2 2 1 2 2 1 2 2 1 1 2 1 2 2 1 1 2 2 1 2 2 1 1 2 1 2 2 1 1 2 1 1 2 1 1 2 1 1 2 1 1 2 1 1 1 1 1 1 1 1 1 2 1	0 0 0 0 0 0 0 0 0 0 0 0 0 0 0 0 0 0 0	0 0 0 1 1 1 2 2 3 0 0 0 1 1 1 2 2 2 1 1 1 1 1 2 2 2 1 1 0 0 0 1 1 3 3 4 1 1 1 1 2 2 2 2 1 1 1 0 0 0 0 0 0 0 0 0	1 1 1 1 1 1 1 1 1 1 1 1 1 1 1 1 1 1 1
vs #13 UCLA vs #13 UCLA vs Michigan State at South Carolina (Unior - 2017-18) Opponent UTSA at Fresno St. Sacramento St. Colgate vs. Missispip St. Vs. Green Bay vs. Columbia Buffalo UC Riverside at Florida St. Idaho UC Riverside at Florida St. Idaho Arkanasa at Colorado at Urah California Stanford at Oregon St. vs. Stanford at Stanford at Stanford at Stanford at California Stanford at California Stanford at Stanford at California Stanford at Stanford at Stanford S	31 30 29 Min 23 27 27 27 27 27 27 27 27 27 27	3-8 4-9 5-10 3-4 3-4 5-8 1-7 5-8 1-7 3-7 3-7 3-7 3-7 4-8 5-8 5-8 5-8 1-7 4-8 5-8 5-8 5-8 1-7 4-8 5-8 5-8 5-8 5-8 5-8 1-7 4-9 5-8 5-8 1-7 5-8 5-8 1-7 5-8 5-8 1-7 5-8 5-8 1-7 5-8 5-8 1-7 5-8 5-8 1-7 5-8 5-8 1-7 5-8 5-8 5-8 5-8 5-8 5-8 5-8 5-8 5-8 5-8	2-7 3-4 3-4 3-4 3-4 2-3 0-3 0-3 0-5 0-1 0-3 0-4 0-2 0-2 3-4 2-3 3-4 2-3 3-4 2-3 3-4 2-3 3-4 2-3 3-4 2-3 3-4 2-3 3-4 2-3 3-4 2-3 3-4 3-7 2-5 2-5 2-5 2-5 3-6 3-7 3-7 3-7 3-7 3-7 3-7 3-7 3-7 3-7 3-7	4-4 2-4 3-3 3-3 FT-A 4-5 0-0 4-4 4-5 0-0 4-4 4-2 2-2 2-2 2-6-6 0-0 0-0 -0 -0 -0 -0 -0 -0 -0 -0 -0 -0 -	0-2-1 0-2-2 0-0-0 0-2-2 0-0-0 0-2-2 0-0-0 1-3-3 1-8-9 0-1-1 1-3-4 0-3-3 2-1-3	PF P 1 1 2 2 1 1 1 2 2 3 3 P	2 2 4 0 A 3 1 2 0 0 0 1 1 0 A 3 2 1 1 A <	0 2 3 3 1 2 2 2 1 2 2 0 0 4 1 1 2 2 0 0 0 4 1 1 2 2 0 0 0 1 1 1 0 0 0 0 0 1 1 1 0 0 0 0	0 0 0 0 0 0 0 0 0 0 0 0 0 0 0 0 0 0 0	0 0 0 1 1 1 1 1 1 2 2 3 0 0 0 0 1 1 1 1 1 2 2 0 0 0 1 1 1 1 1 1	1 1 1 1 1 1 1 1 1 1 1 1 1 1
vs #13 UCLA vs #13 UCLA vs Michigan State at South Carolina (Unior - 2017-18) Opponent UTSA at Fresno St. Sacramento St. Colgate vs. Missispipi St. vs. Green Bay vs. Columbia Buffalo UC Riverside at Florida St. didaho uC Riverside at Florida St. didaho at Colorado at Urah Califormia Stanford at Oregon St. di Califormia Stanford at Oregon St. vs. Stanford at Stanford at Stanford at Stanford at California Stanford at California Stanford at Stanford at Stanford Stanford Stanford Stanford Stanford at Texas Stanford Stanford Stanford at Texas Stanford at Stanford at Stanford stanford at Stanford at Stanford stanf	31 30 29 Min 23 27 29 27 29 27 29 27 29 27 29 27 29 27 29 29 29 29 29 29 29 29 29 29	3-83 4-9 5-100 3-4 3-4 3-4 5-8 1-7 5-8 1-7 4-8 5-8 5-8 1-7 4-8 5-8 5-8 1-7 4-8 5-8 5-8 1-7 4-8 5-8 5-8 1-7 4-8 5-8 5-8 1-7 4-9 5-8 2-7 4-9 5-8 2-7 4-9 5-8 2-7 4-9 5-8 3-4 4-9 5-8 3-4 4-9 5-8 3-4 4-9 5-8 3-4 4-9 5-8 3-4 4-9 5-8 3-4 4-9 5-8 3-4 3-4 5-8 5-8 1-7 5-8 5-8 1-7 5-8 5-8 1-7 5-7 5-8 5-8 1-7 5-8 5-8 1-7 5-8 5-8 1-7 5-7 5-8 5-8 1-7 5-7 5-8 5-8 5-8 1-7 5-7 5-8 5-8 1-7 5-7 5-8 5-8 1-7 5-7 5-8 5-8 1-7 5-7 5-8 5-8 5-8 5-8 5-8 5-8 5-8 5-8 5-8 5-8	2-7 3-4 3-4 3-4 2-3 0-3 1-5 0-3 0-4 0-2 0-4 0-2 2-3 3-4 2-3 3-4 2-3 3-4 2-3 3-4 2-5 3-6 0-3 3-4 2-5 3-6 3-8 4 2-5 3-6 3-8 4 2-5 3-6 3-8 4 2-3 3-4 4 2-3 3-4 4 3-4 2-3 3-4 3-4 3-4 3-4 3-4 3-4 3-4 3-4 3-4 3	4-4 2-4 3-3 3-3 FT-A 4-5 6-7 0-0 4-4 2-2 2-2 2-2 6-6 6-0 0-0 1-2 1-2 2-2 2-6 6 6-0 0-0 1-2 1-2 2-2 2-2 0-0 0-0 1-2 1-2 1-2 1-2 1-2 1-2 1-2 1-2 1-2 1-2	0.0.0.1 0.2.2 0.0.0 0.2.2 0.0.0 0.2.2 0.0.0 0.2.2 0.2.0 0.2.2 0.2.0 0.2.2 0.2.0 0.2.2 0.2.0 0.2.2 0.2.0 0.2.2 0.2.0 0.2.2 0.2.0 0.2.2 0.2.0 0.2.2 0.2.0 0.2.2 0.2.0 0.2.2 0.2.0 0.2.2 0.2.0 0.2.2 0.2.0 0.2.2 0.2.0 0.2.2 0.2.0 0.2.2 0.2.0 0.2.2 0.2.0 0.0.0 0.3.3 1.3.14 0.3.3 2.2.4 1.3.44 0.3.3 2.2.4 1.3.44 0.3.3 2.2.4 1.3.44 0.3.3 2.2.4 1.3.44 0.3.3 2.1.3 0.3.4 2.2.4 1.3.44 0.3.3 2.1.3 0.3.4 2.2.4 1.3.44 0.3.3 2.1.3 0.3.4 2.2.4 1.3.44 0.3.3 2.1.3 0.3.4 2.1.3 0.3.4 2.1.3 0.3.4 2.1.3 0.3.4 2.1.3 0.3.4 2.1.3 0.3.4 2.1.3 0.3.4 2.1.3 0.3.4 2.1.3 0.3.4 2.1.3 0.3.4 2.1.3 0.3.4 2.1.3 0.3.4 2.1.3 0.3.4 2.1.3 0.3.4 2.1.4 0.3.3 2.1.4 0.3.3 2.1.4 0.3.3 2.1.4 0.3.3 2.1.4 0.3.3 2.1.4 0.3.3 2.1.4 0.3.3 2.1.4 0.3.4 0.4 0.3.4 0.4 0.5.5 0.4 0.4 0.5.5 0.4 0.5.5 0.4 0.5.5 0.4 0.5.5 0.5.	PF 1 2 1 1 2 2 1 1 1 2 2 1 1 1 2 2 3 2 4 4 0 0 1 1 1 2 3 1 1 1 2 2 3 1 1 1 2 2 3 1 1 1 2 2 3 2 1 1 1 2 2 2 3 2 1 1 2 2 2 3 3 2 2 2 3	2 4 0 A 3 1 1 2 0 0 0 0 0 1 1 0 0 2 1 1 3 3 1 3 3 4 0 0 4 1	0 2 3 3 1 2 2 1 1 2 2 0 0 4 4 1 1 2 2 2 0 0 4 4 1 1 2 2 2 0 0 0 1 1 1 1 0 0 0 0 0 0 0 0	0 0 0 85 0 0 0 0 0 0 0 0 0 0 0 0 0 0 0 0	0 0 0 1 1 1 2 2 3 3 0 0 0 1 1 1 1 1 2 2 3 3 4 4 1 1 0 0 0 1 1 1 1 2 2 2 1 1 0 0 0 0 1 1 1 1	1 1 1 1 1 1 1 1 1 1 1 1 1 1
vs #13 UCLA vs #13 UCLA vs Michigan State at South Carolina (Junior - 2017-18) dumon - 2017-18) dumon - 2017-18) different - 2017-2017 vs. Green Bay vs. Green St. at Colorado at California Stanford at California Stanford at California du USC at UCLA Arizona da California da USC vs. Strona vs.	31 30 29 Min 23 27 27 27 27 27 27 27 27 27 27	3-8 4-9 5-10 3-4 3-4 5-8 1-7 5-8 1-7 3-7 3-7 3-7 3-7 4-8 5-8 5-8 5-8 1-7 4-8 5-8 5-8 5-8 1-7 4-8 5-8 5-8 5-8 5-8 5-8 1-7 4-9 5-8 5-8 1-7 5-8 5-8 1-7 5-8 5-8 1-7 5-8 5-8 1-7 5-8 5-8 1-7 5-8 5-8 1-7 5-8 5-8 1-7 5-8 5-8 5-8 5-8 5-8 5-8 5-8 5-8 5-8 5-8	2-7 3-4 3-4 3-4 3-4 2-3 0-3 0-3 0-5 0-1 0-3 0-4 0-2 0-2 3-4 2-3 3-4 2-3 3-4 2-3 3-4 2-3 3-4 2-3 3-4 2-3 3-4 2-3 3-4 2-3 3-4 2-3 3-4 3-7 2-5 2-5 2-5 2-5 3-6 3-7 3-7 3-7 3-7 3-7 3-7 3-7 3-7 3-7 3-7	4-4 2-4 3-3 3-3 FT-A 4-5 0-0 4-4 4-5 0-0 4-4 4-2 2-2 2-2 2-6-6 0-0 0-0 -0 -0 -0 -0 -0 -0 -0 -0 -0 -0 -	0-2-1 0-2-2 0-0-0 0-2-2 0-0-0 0-2-2 0-0-0 1-3-3 1-8-9 0-1-1 1-3-4 0-3-3 2-1-3	PF P 1 1 2 2 1 1 1 2 2 3 3 P	2 2 4 0 A 3 1 2 0 0 0 1 1 0 A 3 2 1 1 A <	0 2 3 3 1 2 2 2 1 2 2 0 0 4 1 1 2 2 0 0 0 4 1 1 2 2 0 0 0 1 1 1 0 0 0 0 0 1 1 1 0 0 0 0	0 0 0 0 0 0 0 0 0 0 0 0 0 0 0 0 0 0 0	0 0 0 1 1 1 1 1 1 2 2 3 0 0 0 0 1 1 1 1 1 2 2 0 0 0 1 1 1 1 1 1	1 1 1 1 1
vs #13 UCLA vs #13 UCLA vs #13 UCLA vs Michigan State at South Carolina Higher State at South Carolina Higher State Sacramento St. Sacramento St. Colgate vs. Mississippi St. vs. Green Bay vs. Columbia UC Riverside at Florida St. Higher Arkansas at Colorado at Utah California Stanford at Oregon Utah Colorado at Utah California Stanford at Coregon Utah Colorado at Stanford at Stanford at Stanford at Stanford at USC at Stanford at USC at UCLA Arizona Oregon St. at USC at UCLA Arizona At Arizona Oregon St. at USC at ULA Arizona At USC at USC at ULA Arizona At Arizona At At At Arizona At At At Arizona At At A	31 30 29 Min 23 27 27 27 27 27 27 27 27 27 27	3-8 4-9 5-10 3-4 3-4 5-8 1-7 5-8 1-7 3-7 3-7 3-7 3-7 4-8 5-8 5-8 5-8 1-7 4-8 5-8 5-8 5-8 1-7 4-8 5-8 5-8 5-8 5-8 5-8 1-7 4-9 5-8 5-8 1-7 5-8 5-8 1-7 5-8 5-8 1-7 5-8 5-8 1-7 5-8 5-8 1-7 5-8 5-8 1-7 5-8 5-8 1-7 5-8 5-8 5-8 5-8 5-8 5-8 5-8 5-8 5-8 5-8	2-7 3-4 3-4 3-4 3-4 2-3 0-3 0-3 0-5 0-1 0-3 0-4 0-2 0-2 3-4 2-3 3-4 2-3 3-4 2-3 3-4 2-3 3-4 2-3 3-4 2-3 3-4 2-3 3-4 2-3 3-4 2-3 3-4 3-7 2-5 2-5 2-5 2-5 3-6 3-7 3-7 3-7 3-7 3-7 3-7 3-7 3-7 3-7 3-7	4-4 2-4 3-3 3-3 FT-A 4-5 0-0 4-4 4-5 0-0 4-4 4-2 2-2 2-2 2-6-6 0-0 0-0 -0 -0 -0 -0 -0 -0 -0 -0 -0 -0 -	0-2-1 0-2-2 0-0-0 0-2-2 0-0-0 0-2-2 0-0-0 1-3-3 1-8-9 0-1-1 1-3-4 0-3-3 2-1-3	PF P 1 1 2 2 1 1 1 2 2 3 3 P	2 2 4 0 A 3 1 2 0 0 0 1 1 0 A 3 2 1 1 A <	0 2 3 3 1 2 2 2 1 2 2 0 0 4 1 1 2 2 0 0 0 4 1 1 2 2 0 0 0 1 1 1 0 0 0 0 0 1 1 1 0 0 0 0	0 0 0 0 0 0 0 0 0 0 0 0 0 0 0 0 0 0 0	0 0 0 1 1 1 1 1 1 2 2 3 0 0 0 0 1 1 1 1 1 2 2 0 0 0 1 1 1 1 1 1	1 1 1 1 1 1 1 1 1 1 1 1 1 1
vs #13 UCLA vs #13 UCLA vs Michigan State at South Carolina (unior - 2017-18) Apponent UTSA at Fresno St. Sacramento St. Colgate vs. Mississippi St. vs. Green Bay vs. Columbia Buffalo UC Riverside at Florida St. Idaho UC Riverside at Florida St. Idaho UC Riverside at Florida St. Idaho Arkansas at Florida St. Idaho Arkansa at Oregon St. at Oregon St. at Stanford at USC at USCA at USC at USCA at USC at UCLA Arizona at Arizona Oregon St. vs. Stanford at Texas at Carolina at Carolina Statord at Texas at Texas at Texas at Carolina at Susuri Aubum at Missouri Florida Alabama	31 30 29 Min 23 27 27 27 27 27 27 27 27 27 27	3-8 4-9 5-10 3-4 3-4 5-8 1-7 5-8 1-7 3-7 3-7 3-7 3-7 4-8 5-8 5-8 5-8 1-7 4-8 5-8 5-8 5-8 1-7 4-8 5-8 5-8 5-8 5-8 5-8 1-7 4-9 5-8 5-8 1-7 5-8 5-8 1-7 5-8 5-8 1-7 5-8 5-8 1-7 5-8 5-8 1-7 5-8 5-8 1-7 5-8 5-8 1-7 5-8 5-8 5-8 5-8 5-8 5-8 5-8 5-8 5-8 5-8	2-7 3-4 3-4 3-4 3-4 2-3 0-3 0-3 0-5 0-1 0-3 0-4 0-2 0-2 3-4 2-3 3-4 2-3 3-4 2-3 3-4 2-3 3-4 2-3 3-4 2-3 3-4 2-3 3-4 2-3 3-4 2-3 3-4 3-7 2-5 2-5 2-5 2-5 3-6 3-7 3-7 3-7 3-7 3-7 3-7 3-7 3-7 3-7 3-7	4-4 2-4 3-3 3-3 FT-A 4-5 0-0 4-4 4-5 0-0 4-4 4-2 2-2 2-2 2-6-6 0-0 0-0 -0 -0 -0 -0 -0 -0 -0 -0 -0 -0 -	0-2-1 0-2-2 0-0-0 0-2-2 0-0-0 0-2-2 0-0-0 1-3-3 1-8-9 0-1-1 1-3-4 0-3-3 2-1-3	PF P 1 1 2 2 1 1 1 2 2 3 3 P	2 2 4 0 A 3 1 2 0 0 0 1 1 0 A 3 2 1 1 A <	0 2 3 3 1 2 2 2 1 2 2 0 0 4 1 1 2 2 0 0 0 4 1 1 2 2 0 0 0 1 1 1 0 0 0 0 0 1 1 1 0 0 0 0	0 0 0 0 0 0 0 0 0 0 0 0 0 0 0 0 0 0 0	0 0 0 1 1 1 1 1 1 2 2 3 0 0 0 0 1 1 1 1 1 2 2 0 0 0 1 1 1 1 1 1	1 1 1 1 1 1 1 1 1 1 1 1 1 1





@rhyne.howard

@howard_rhyne



RHYNE HOWARD #10 • GUARD • SOPH • 6-2

CLEVELAND, TENN./BRADLEY CENTRAL HS

GENERAL

Started her time in Lexington as a highly touted recruit from Bradley Central High School in Cleveland, Tenn. ... Spent time in the summer of 2018 playing for USA Basketball's U18 National Team, helping USA win gold and was named the tournament's MVP ... Unanimous national freshman of the year in 2019 after making an immediate impact with her ability to score and incredible size at guard ... Was the 2018 Tennessee Gatorade Player of the Year and Tennessee Miss Basketball ... Picked Kentucky over South Carolina and Purdue.

- 2x SEC Player of the Week
- espnW National Player of the Week
- 8X SEC Freshman of the Week
- USBWA National Freshman of the Week
- SEC Freshman of the Year by league coaches (2019)
- All-SEC First Team by league coaches (2019)
- All-SEC Second Team by Associated Press (2019) SEC All-Freshman Team by league coaches (2019)
- SEC Newcomer of the Year by Associated Press (2019) espnW National Freshman of the Year (2019) WBCA National Freshman of the Year (2019)

- USBWA National Freshman of the Year (2019)
- WBCA All-America Honorable Mention (2019)

2019-20 (SOPHOMORE)

In season opener against Mount St. Mary's, recorded a team-high 14 points, 11 rebounds, five assists and five steals, tabbing her sixth double-double of her career... Scored a game-high 24 points with five rebounds against Stetson, including 12 of UK's first 13 points in the first quarter... Howard recorded her second double-double of the season at Virginia, scoring 13 points, including 10 in the second half, and 11 rebounds... Posted a season-high 27 points against Grambling State, including recording four 3-pointers, added five rebounds and two assists... Tied a career-high with 29 points against Austin Peay, adding seven rebounds and four steals... Scored a career-high 30 points against Samford on 11-of-19 shoooting and 5-of-8 3FG, added six rebounds three assists and three steals... Scored a game-high 26 points against Louisville, including 20 points in the first half, added four rebounds... Scored a game-high 29 points at Cal, including 24 points in the second half, added five rebounds and three assists... Recorded a game-high 28 points at South Carolina and led UK with six rebounds, two assists and one block... Scored a career high 37 points against Tennessee on 12-of-27 shooting, including seven 3-pointers, adding team highs with nine rebounds, five assists, three steals and two blocks... Scored a school-record tying 43 points at Alabama on 7-of-11 3FG and 14-of-21 FG, while also leading the team with six rebounds, five steals and two blocks... Logged her third double-double of the season with a game-high 24 points and 11 rebounds against Texas A&M... Scored a game-high 26 points at LSU, adding 12 rebounds and five steals.

2018-19 (FRESHMAN)

POINTS:	43 ат Аlabama, 1/9/20
FGM:	14 ат Аlabama, 1/9/20
FGA:	27 vs. Tennessee, 1/5/20
FTM:	8(3x) lst at LSU, 1/19/20
FTA:	13 ат Агавама, 1/9/20
3FGM:	7(3x) last at Alabama, 1/9/20
3FGA:	14 at LSU, 1/19/20
O-REBOUNDS:	8 at LSU, 1/19/20
D-REBOUNDS:	8(4x) last vs. Texas A&M, 1/16/20
TOTAL REBOUNDS:	15 vs. Sacred Heart, 12/29/18
Assists:	7 vs. Vanderbilt, 01/03/19
BLOCKS:	3(3x) last vs. Austin Peay, 12/01/19
STEALS:	7 vs. Rhode Island, 12/06/18
MINUTES:	39 vs. UCLA, 11/23/18

CAREER HIGHS

SEASON HIGHS

Points:	43 at Alabama, 1/9/20
FGM:	14 at Alabama, 1/9/20
FGA:	27 vs. Tennessee, 1/5/20
FTM:	8(3x) last at LSU, 1/19/20
FTA:	13 at Alabama, 1/9/20
3FGM:	7(2x) last at Alabama, 1/9/20
<u>3FGA:</u>	14 at LSU, 1/19/20
O-REBOUNDS:	8 at LSU, 1/19/20
D-REBOUNDS:	8(2x) last vs. Texas A&M, 1/16/20
TOTAL REBOUNDS:	12 AT LSU, 1/19/20
Assists:	5(2x) last vs. Tennessee, 1/5/20
BLOCKS:	3(2x) last vs. Austin Peay, 12/01/19
STEALS:	5(3x) last at LSU, 1/19/20
MINUTES:	38(2x) last at Alabama, 1/9/20

	CAREER STATS															
Year	ear GP-GS MIN FG-FGA PCT 3FG-FGA PCT FT-FTA PCT OFF-DEF TOT-AVG PF-FO A TO BLK ST PTS-AVG															PTS-AVG
2018-19	32-32	990-30.9	190-426	.446	74-191	.387	71-105	.676	81-131	212-6.6	86-2	75	78	22	68	525-16.4
2019-20	18-18	557-30.9	146-327	.446	60-150	.400	79-100	.790	45-70	115-6.4	44-0	45	41	21	42	431-23.9
TOTAL	50-50	1547-30.9	336-753	446	134-341	393	150-205	732	126-201	327-6.5	130-2	120	119	43	110	956-19.1

30

Unanimous national freshman of the year after one of the best rookie seasons in program history ... Averaged a team-best 16.4 points and 6.6 rebounds per game while she ranked second with 74 3s made and 68 steals and third with 75 assists and 22 blocks ... Earned countless honors during the year, including setting the school and league record for most SEC Freshman of the Week honors in a season ... put herself in elite company this season as she is only the second freshman in program history to lead the Wildcats in scoring and rebounding as a rookie, joining UK All-American Valerie Still ... Scored in double figures in 26 games with 20 or more points in 10 games and five double-doubles while she was the only freshman in the country with 500+ points, 70+ 3s, 75+ assists and 65+ steals ... Ranked third among freshmen nationally in points and points per game ... All over nearly every UK freshman single-season record, sitting second in points, second in points per game, fourth in rebounds per game, first in 3-pointers made, third in 3-point field goal percentage, third in steals, second in double-figure scoring games and fifth in double-figure rebounding games ... The first UK freshman in the Matthew Mitchell era to score at least 10 points in each of her first 10 games ... Had a four-game stretch of scoring 17+ points with 19 points and five 3s against Auburn before 23 points and four 3s vs. Alabama ... Followed with 18 points and 14 rebounds against Arkansas, hitting the game-winning shot with 1.3 second left and then getting a steal to clinch the win ... Had 17 points with four rebounds and three steals in Kentucky's win at top-15 ranked South Carolina ... Against Missouri in the SEC Tournament, scored 21 points after halftime to charge a UK comeback finishing the game with 11 made field goals and 25 points ... In season opener vs. Alabama State scored 15 points which was fifth most by a player in their varsity debut in program history ... Led the team with 29 points vs. Southern, the first time a freshman scored as many since 2014, while she went 7-of-11 from 3, which tied program leader Sara Potts for most 3s scored in a game ... Played key role in Paradise Jam, earned MVP of the Island Division... Played 23 minutes vs. USF, led UK with 18 points on 7-of-11 shooting, including two 3s while she played 39 minutes vs. UCLA with 20 points, seven rebounds, six steals ... In final game of the Paradise Jam vs. UNC, led UK with 25 points, including 4-of-6 from long range, 12 rebounds, which marked her first career double-double ... Had five double-doubles on the year ... Played 38 minutes at Louisville, led UK in scoring, rebounds and assists, with 25, 10 and six, respectively ... Hit three 3s and scored 15 points in her first NCAA Tournament game vs. Princeton leading UK with five rebounds and had four assists ... Led UK with 21 points at NC State in the NCAA Second Round, 15 of her 21 points were recorded in the first half with seven rebounds and three steals to lead the team in both.

HIGH SCHOOL

Named 2018 Tennessee Gatorade Player of the Year and Tennessee Miss Basketball after a brilliant senior season at Bradley Central High School ... Was tabbed one of 24 players to the 2018 Jordan Brand Classic game, scoring 13 points to lead the White team ... Was a McDonald's All-America Game nominee and was named to 2018 Naismith Trophy Preseason and Midseason Watch Lists ... All-Star Girl's Report ranked her as the eighth best player overall in the 2018 class evaluating her as "super athletic, leaper, strong, explosive in open court, finishes in traffic, likes up tempo game" ... Five-star prospect according to ESPN.com, which ranked her as the 10th best guard and 31st best overall player in the 2018 class ... ESPN.com evaluates her as, "athletic, versatile combo-guard that brings size to the back court; explosive in up-tempo game, attacks rim off dribble; elevates in mid-range game; quick-leaper, active on glass, mismatch producer; an elite prospect in the class of 2018" ... ProspectsNation com ranked her as the 18th best player in the 2018 class ... Helped Bradley Central to over 30 wins as a senior including a appearance in the Class AA State Tournament ... Was brilliant in leading the Bearettes to the state tournament, scoring 41 points on 16-of-25 shooting in the District 5-AAA championship before scoring 32 points on 14-of-17 shooting with six steals, five assists, four rebounds and two blocks in the Region 1-AAA quarterfinal ... Also helped the Bearettes clinch the sectional championship with 27 points and 15 rebounds for her 11th double-double of the season ... Posted 22.2 points per game, 7.7 rebounds per game, 5.3 steals per game and 4.1 assists per game as a senior shooting 54 percent from the field with 758 total points ... Averaged 19.6 points per game, 7.2 rebounds per game, 4.6 steals per game, 3.8 assists per game and 1.2 blocks per game as a junior ... Scored 647 points in 2016-17 for the Bears, hitting 55 percent from the field, 40 percent from 3 and 74 percent from the free throw line ... Her 153 steals as a junior ranked third overall in the state of Tennessee ... Was named 2017 TSSAA Class AAA Miss Basketball runner up ... Unanimous District 5 AAA Player of the Year in 2016 and 2017 and two-time Tennessee Sports Writer's Association All-State honoree ... Led Bradley Central to an undefeated regular season and state tournament appearance in 2016 averaging 18.5 points per game ... Added 233 rebounds (6.8 per game), 154 assists, 117 steals and 47 blocks her sophomore year, hitting 56 percent from the field and 40 percent from long range ... Named the Region 3-AAA MVP as a sophomore and junior ... Played AAU basketball with the FBC United under coach Keisha Hunt.

PERSONAL

Place of Birth: Chattanooga, Tenn. ... Parent(s): Rhvonja "RJ" Avery and James Howard ... Siblings: Two brothers, RaShawn Avery and James Howard, Jr.; Two sisters, Love Howard and Takema Sexton ... Major: Pre-Civil Engineering ... Shooting Hand: Right.

GAME-BY-GAME STATS

(Freshman - 2018-	-19)										
Opponent	Min	FG-A	3PT-A	FT-A	O-D-T	PF	Α	то	BS	ST	PTS
Alabama State	20	5-11	3-5	2-2	3-3-6	3	3	3	3	3	15
Southern	28	10-17	7-11	2-2	1-3-4	1	4	4	1	1	29
Virginia	27	3-10	1-5	4-5	1-6-7	1	2	1	2	1	11
Hight Point	25	4-12	2-5	0-0	2-4-6	4	2	3	2	0	10
vs. USF	23	7-11	2-3	2-5	0-3-3	3	0	3	0	0	18
vs. UCLA	39	8-17	2-5	2-5	3-4-7	3	1	4	1	6	20
vs. UNC	33	8-16	4-6	5-7	5-7-12	2	1	4	1	3	25
Morehead St.	30	5-10	2-5	5-7	3-7-10	4	2	2	2	4	17
Rhode Island	30	7-15	2-5	3-3	4-3-7	0	1	1	0	7	19
at Louisville	38	9-17	1-2	6-7	2-8-10	4	6	5	0	1	25
MTSU	26	3-4	0-0	2-2	1-3-4	1	3	1	1	1	8
W. Carolina	29	6-14	3-10	3-4	4-4-8	1	3	0	0	3	18
Murray St.	24	9-13	5-8	2-2	2-2-4	1	2	0	0	1	25
Sacred Heart	31	2-15	0-6	3-4	7-8-15	2	4	2	0	1	7
Vanderbilt	29	5-12	2-9	4-5	3-1-4	2	7	1	1	1	16
at Miss. St.	33	6-14	2-7	1-2	2-3-5	3	4	4	2	6	15
at Tennessee	14	3-8	0-1	0-0	4-1-5	5	1	3	0	1	6
Ole Miss	35	7-20	5-13	1-1	5-6-11	4	4	5	0	1	20
at LSU	DNP										
Missouri	32	1-8	1-4	1-4	3-5-8	1	1	3	0	2	4
at Texas A&M	36	7-15	5-10	2-3	4-4-8	4	2	1	0	4	21
S. Carolina	32	7-18	2-8	0-0	1-2-3	3	0	3	1	0	16
Florida	36	7-17	0-5	2-4	3-2-5	3	1	1	0	1	16
at Auburn	34	6-12	5-7	2-2	0-4-4	4	6	2	0	3	19
at Alabama	33	9-14	4-6	1-2	0-3-3	3	1	2	1	3	23
Arkansas	35	7-15	3-8	1-2	7-7-14	4	4	1	1	3	18
at S. Carolina	37	6-12	2-4	3-3	1-3-4	3	2	7	0	3	17
LSU	34	4-10	1-3	3-3	1-4-5	4	1	3	1	2	12
Texas A&M	22	3-11	1-5	0-0	0-3-3	5	0	2	1	1	7
at Georgia	34	3-9	1-4	0-3	2-7-9	1	2	3	0	2	7
vs. Missouri	38	11-19	0-6	3-4	4-2-6	4	0	1	0	0	25
vs. Princeton	36	4-9	3-6	4-8	1-4-5	2	4	1	1	1	15
at NC State	37	8-21	3-9	2-4	2-5-7	1	1	2	0	3	21

(Sophomore - 2019-20)

Opponent	Min	FC 4	3PT-A	FT A	O-D-T	PF	А	то	BS	ст	PTS
				4-5	4-7-11	3	5	2	2	5	
Mount St. Mary's	31	4-16	2-8			-	-			-	14
at MTSU	26	2-10	2-7	3-4	0-1-1	4	1	2	3	0	9
Stetson	34	11-21	2-8	0-0	3-2-5	3	2	2	1	1	24
at Virginia	25	4-14	2-6	3-3	3-8-11	3	2	6	0	3	13
Morehead St.	21	9-20	5-11	1-2	3-3-6	3	3	0	0	4	24
Grambling St.	34	8-20	4-13	7-8	0-5-5	2	2	1	1	0	27
Austin Peay	30	6-14	2-6	0-0	1-3-4	1	3	2	3	2	14
Charlotte	32	10-18	2-7	7-8	2-5-7	0	2	1	0	4	29
Samford	31	11-19	5-8	3-4	1-5-6	1	3	1	0	3	30
Winthrop	13	4-8	4-4	0-0	0-0-0	2	2	4	1	1	12
Louisville	38	9-23	1-5	7-8	1-3-4	3	2	5	0	2	26
at Cal	30	10-24	4-10	5-5	3-2-5	3	3	1	1	0	29
at S. Carolina	37	8-17	4-8	8-11	3-3-6	4	2	6	1	1	28
Tennessee	35	12-27	7-13	6-9	5-4-9	1	5	2	2	3	37
at Alabama	38	14-21	7-11	8-13	2-4-6	3	1	3	2	5	43
at Florida	31	8-14	0-1	6-6	3-3-6	3	1	2	1	2	22
Texas A&M	29	9-19	3-10	3-4	3-8-11	2	4	1	2	1	24
at LSU	37	7-22	4-14	8-10	8-4-12	3	2	0	1	5	26
Auburn											
at Missouri											
Florida											
Alabama											
at Arkansas											
Miss. State											
at Ole Miss											
S. Carolina											
Georgia											
at Vandy											

31

		EX.	TRA STATS			
	19-20	Career		19-20	Career	
Scored 10+ Points	16	42	Double-doubles	4	9	
Scored 15+ Points	13	35	3+ Assists	7	19	
Scored 20+ Points	13	23	2+ Steals	11	26	
Scored 25+ Points	9	14	Led UK in Scoring	15	31	
Scored 30+ Points	3	3	Led UK in Rebounds	9	28	
Scored 35+ Points	2	2	Led UK in Assists	7	13	
Scored 40+ Points	1	1	Led UK in Steals	9	17	
Made 3+ 3FG	9	21	Led UK in Blocks	6	15	
Double-figure Rebs	4	10				





@emma_king34



@emma_king34



EMMA KING #34 • GUARD • FR • 5-10 STANFORD, KY./LINCOLN COUNTY HS

GENERAL

Impressive shooting guard that will come to Lexington with a reputation as a sharp shooter from long range and bring instant offense to the Wildcats ... Can also create off the dribble and score in a variety of ways ... Born and raised in the Commonwealth of Kentucky and has always been a Kentucky fan, dreaming of playing for the Wildcats ... Chose Kentucky over Wisconsin, Florida, Dayton and Louisville.

2019-20 (FRESHMAN)

In her career debut against Mount St. Mary's, scored seven points, hitting two 3s.

HIGH SCHOOL

A three-star prospect by ESPN.com and ProspectsNation.com ... Led Lincoln County in scoring as a senior averaging 18.5 points per game and 7.3 rebounds per game while hitting 44.3 percent from the field and 38.2 percent from long range ... Was an 83.9 percent free-throw shooter as a senior, hitting 104 of 124 from the charity stripe ... Strong senior campaign led her to 2018-19 ALL-USA Kentucky Girls Basketball Team and was named to the Kentucky-Indiana All-Star Classic roster ... Played in all 32 games her junior year for Cassandra McWhorter at Lincoln County High School ... Led the Patriots to the 12th Region championship game as a junior and regional semifinal as a senior ... Averaged 20.6 points with 5.0 rebounds per game as a junior and showed off her impressive shooting skills, hitting 45.6 percent from the field and 37.3 percent from long range with a team-best 60 made 3s ... Strong junior season led her to be named all-state second-team by the Lexington Herald-Leader and Associated Press ... Averaged 17.9 points and 4.5 rebounds per game as a sophomore hitting 38.1 percent from the field and 30.5 percent from long range with a team-best 58 makes from long range ... Scored her 1,000 career point in high school as a sophomore where she averaged 15.2 points per game and hit 39.9 percent from the field ... Ended her high school career with over 2,500 career points and 750 rebounds ... Played for Kentucky Premier and helped the U17 Team win the Nike National Championship in July ... ESPN.com evaluated her at the Nike Tournament as a "agile off-guard who brings smooth release on jumper with range behind the arm; creates off the dribble, penetrates and passes in traffic; knocks down the jumper off of screens".

PERSONAL

Place of Birth: Danville, Ky. ... Parent(s): Eric and Nancy King ... Siblings: Two older sisters, Katie and Jenna ... Major: Pre-Clinical Laboratory Sciences ... Shooting Hand: Right

CAREER HIGHS

POINTS:	7 vs. Mount St. Mary's, 11/05/19
FGM:	2 vs. Mount St. Mary's, 11/05/19
FGA:	5 vs. Mount St. Mary's, 11/05/19
FTM:	1(3x) last vs. Winthrop, 12/11/19
FTA:	2(2x) last vs. Winthrop, 12/11/19
3FGM:	2 vs. Mount St. Mary's, 11/05/19
<u>3FGA:</u>	5 vs. Mount St. Mary's, 11/05/19
O-REBOUNDS:	
D-REBOUNDS:	2 vs. Winthrop, 12/11/19
TOTAL REBOUNDS:	2 vs. Winthrop, 12/11/19
Assists:	2(2x) last vs. Winthrop, 12/11/19
BLOCKS:	
STEALS:	
MINUTES:	17 vs. Winthrop, 12/11/19

SEASON HIGHS

POINTS:	7 vs. Mount St. Mary's, 11/05/19
FGM:	2 vs. Mount St. Mary's, 11/05/19
FGA:	5 vs. Mount St. Mary's, 11/05/19
FTM:	1(3x) last vs. Winthrop, 12/11/19
FTA:	2(2x) last vs. Winthrop, 12/11/19
3FGM:	2 vs. Mount St. Mary's, 11/05/19
3FGA:	5 vs. Mount St. Mary's, 11/05/19
O-REBOUNDS:	
D-REBOUNDS:	2 vs. Winthrop, 12/11/19
TOTAL REBOUNDS:	2 vs. Winthrop, 12/11/19
Assists:	2(2x) last vs. Winthrop, 12/11/19
BLOCKS:	
STEALS:	
MINUTES:	17 vs. Winthrop, 12/11/19

							CARE	ER 9	STATS							
Year	GP-GS	MIN	FG-FGA	РСТ	3FG-FGA	РСТ	FT-FTA	РСТ	OFF-DEF	TOT-AVG	PF-FO	А	то	BLK	ST	PTS-AVG
2019-20	10-0	78-7.8	7-19	.368	4-13	.308	3-5	.600	0-2	2-0.2	8-0	5	4	0	0	21-2.1
TOTAL	10-0	78-7.8	7-19	.368	4-13	.308	3-5	.600	0-2	2-0.2	8-0	5	4	0	0	21-2.1

GAME-BY-GAME STATS

(Freshman - 2019-20)											
Opponent	Min	FG-A	3PT-A	FT-Δ	O-D-T	PF	А	то	BS	sт	PTS
Mount St. Mary's	12	2-5	2-5	1-2	0-0-0	1	0	0	0	0	7
at MTSU	1	0-0	0-0	0-0	0-0-0	0	0	0	0	0	0
Stetson	5	0-0	0-0	0-0	0-0-0	0	0	0	0	0	0
at Virginia	DNP										
Morehead St.	8	0-4	0-3	0-0	0-0-0	2	1	0	0	0	0
Grambling St.	5	1-1	0-0	0-0	0-0-0	2	0	0	0	0	2
Austin Peay	7	1-1	0-0	1-1	0-0-0	1	0	0	0	0	3
Charlotte	6	1-3	1-2	0-0	0-0-0	0	0	0	0	0	3
Samford	10	1-1	1-1	0-0	0-0-0	2	2	1	0	0	3
Winthrop	17	1-3	0-1	1-2	0-2-2	0	2	3	0	0	3
Louisville	DNP										
at Cal	DNP										
at S. Carolina	DNP										
Tennessee	DNP										
at Alabama	DNP										
at Florida	1	0-1	0-1	0-0	0-0-0	0	0	0	0	0	0
Texas A&M	DNP										
at LSU	DNP										
Auburn											
at Missouri											
Florida											
Alabama											
at Arkansas											
Miss. State											
at Ole Miss											
S. Carolina											
Georgia											
at Vandy											

EXTRA STATS ...

	19-20	Career		19-20	Career
Scored 10+ Points	-	-	3+ Assists	-	-
Scored 15+ Points	-	-	2+ Steals	-	-
Scored 20+ Points	-	-	Led UK in Scoring	-	-
Scored 25+ Points	-	-	Led UK in Rebounds	-	-
Made 3+ 3FG	-	-	Led UK in Assists	-	-
Double-figure Rebs	-	-	Led UK in Steals	-	-
Double-doubles	-	-	Led UK in Blocks	-	-





@ke_mckinney





KEKE MCKINNEY #3 • FORWARD • JR • 6-1

KNOXVILLE, TENN./FULTON HS

GENERAL

All-around athlete that can play multiple positions and really defend the post or the perimeter ... Loves to play fast and get up and down the floor ... Became a vocal leader on the team in her rookie season ... Very active on the glass and can finish through contact in the post ... Chose Kentucky over Tennessee and Mississippi State.

• SEC Academic Honor Roll (2018, 2019)

2019-20 (JUNIOR)

Led Kentucky with a career-high four assists and four blocked shots at Middle Tennessee, added six rebounds ... Had recorded six or more rebounds in both games this season... Recorded her first double-double in her career with 10 points and 10 rebounds against Stetson, added four assists and two blocks... Scored nine points with six rebounds, three steals and four blocks against Grambling State... Scored 12 points against Austin Peay going 5-of-7 from the field, add-ing four rebounds... Recorded nine points against Louisville, went 3-of-5 from long range.

2018-19 (SOPHOMORE)

Played in 31 of the team's 33 games missing two due to injury ... Started 28 games averaging 4.3 points and 4.9 rebounds per game while earning a team-best 29 blocks with 33 steals and 34 assists ... Recorded five or more rebounds in 18 games while she had seven or more in nine games ... Posted a season-best 10 rebounds against South Carolina ... Scored five or more points in 15 games with two double-digit scoring performances ... Had three or more blocks in four games including a season-best five blocks against Middle Tennessee ... Hit 33.1 percent from the field knocking down 11 3s ... Led UK in rebounding nine times during the season and in blocks 13 times ... Scored 10 points vs. USF in first game of Paradise Jam, including two 3s ... Posted five rebounds in final game of Paradise Jam vs. UNC ... Played 27 minutes vs. MTSU, scored a careerhigh 13 points on 6-of-10 shooting and a 3, recorded a career-high five blocks, charted three boards, two assists and a steal ... Led the Wildcats with three steals and one block at LSU, posted five boards and six points, including a 3 in the final 20 seconds to secure a Kentucky win.

CAREER HIGHS

POINTS:	13 vs. MTSU, 12/15/18
FGM:	6(2x) last vs. MTSU, 12/15/18
FGA:	12 vs. South Carolina, 01/21/18
FTM:	4(2x) last vs. Alabama St., 11/07/18
FTA:	5 vs. Austin Peay, 12/01/19
3FGM:	3 vs. Louisville, 12/15/19
<u>3FGA:</u>	5 vs. USF, 11/22/18
O-REBOUNDS:	6 vs. Virginia, 11/15/18
D-REBOUNDS:	9 at Arkansas, 01/29/18
TOTAL REBOUNDS:	12 AT ARKANSAS, 01/29/18
Assists:	4(3) last vs. Stetson, 11/13/19
BLOCKS:	5 vs. MTSU, 12/15/18
STEALS:	4 vs. Winthrop, 12/11/19
MINUTES:	36 at South Carolina, 1/2/20

POINTS:	12 vs. Austin Peay, 12/01/19
FGM:	5 vs. Austin Peay, 12/01/19
FGA:	8(2x) last vs. Grambling State, 11/26/19
FTM:	3 vs. Stetson, 11/13/19
FTA:	5 vs. Austin Peay, 12/01/19
3FGM:	3 vs. Louisville, 12/15/19
<u>3FGA:</u>	4 vs. Louisville, 12/15/19
O-REBOUNDS:	5 at South Carolina, 1/2/20
D-REBOUNDS:	6 vs. Stetson, 11/13/19
TOTAL REBOUNDS:	10 vs. Stetson, 11/13/19
Assists:	4(2x) last vs. Stetson, 11/13/19
BLOCKS:	4(3x) last vs. Grambling State, 11/26/19
Steals:	4 vs. Winthrop, 12/11/19
MINUTES:	36 at South Carolina, 1/2/20

SEASON HIGHS

CAREER STATS

Year	GP-GS	MIN	FG-FGA	РСТ	3FG-FGA	РСТ	FT-FTA	РСТ	OFF-DEF	TOT-AVG	PF-FO	Α	то	BLK	ST	PTS-AVG
2017-18	30-17	601-20.0	52-136	.382	13-48	.271	23-30	.767	45-65	110-3.7	61-2	20	45	14	20	140-4.7
2018-19	31-28	754-24.3	52-157	.331	11-55	.200	18-32	.563	62-90	152-4.9	62-0	34	40	29	33	133-4.3
2019-20	14-14	399-28.5	38-76	.500	10-27	.370	8-14	.571	27-37	64-4.6	22-0	21	21	24	17	94-6.7
TOTAL	75-59	1754-23.4	142-369	.385	34-130	.262	49-76	.645	134-192	326-4.3	145-2	75	106	67	70	367-4.9

2017-18 (FRESHMAN)

Played in 30 games with 17 starts averaging 20 minutes per game ... Averaged 4.7 points and 3.7 rebounds per game ... Added 13 3-pointers, 20 assists, 20 steals and 14 blocks ... Scored 10 or more points four times all during conference play ... Led Kentucky in rebounding six times, in blocks six times and in steals three times ... Had five or more rebounds in 13 games and scored seven or more points 12 times ... First double-figure performance was 12 points with seven rebounds against South Carolina before 12 points and five rebounds against Alabama ... Had 10 points, including two 3s, against LSU ... Scored 11 points going 4-for-4 from the charity stripe against Arkansas at home ... Had a season-best 12 rebounds at Arkansas adding six points ... Missed both games in the SEC Tournament due to injury ... Averaged 6.0 points and 4.6 rebounds per game during league play ... Recorded a career-high four assists vs. Auburn to go with nine points and seven boards ... Strong from the free-throw line going 23-for-30 during the year.

HIGH SCHOOL

An impressive wing that led Fulton High School to a state tournament berth and 27 wins her senior season, averaging a double-double with over 16 points and 11 rebounds per game ... Also averaged two rebounds, two steals and three blocks per game as a senior for the Falcons ... Was named to the 2016-17 PrepXtra Girls Basketball Team and to the Tennessee Sports Writers Association All-State team as a senior ... Averaged 18 points, 11 rebounds, three assists and three blocks per game her junior season under head coach John Fisher ... Her strong junior season led Fulton High School to the Class AA state sectional for the third consecutive season ... Was named the District 3 AA Co-Most Valuable Player and a Class AA All-State honoree by the TSWA as a junior ... Helped the Falcons to a state runner-up showing in 2013-14 ... Named a 2017 McDonald's All-America nominee ... Ranked as a four-star wing by ProspectsNation.com, which listed her the 62nd best player in the nation and the 11th best wing ... Also a four-star prospect by ESPN.com, which tabbed her the 88th overall player in the 2017 class, including the 17th best wing ... Shined over the summer on the AAU circuit with the Tennessee Fight under head coach Tom Insell ... All-around athlete as she played volleyball for three years and was a two-year all-district honoree in volleyball ... Active outside of sports a member of the National Honors Society while also active in her school's theatre and community service.

PERSONAL

Place of Birth: Knoxville, Tenn. ... Parent(s): Shauna McKinney ... Siblings: One brother, Dashaun McKinney, three sisters, Alexondria McKinney, Nana Francis and DaiAunna Dover ... Major: Social Work with a minor in Psychology ... Shooting Hand: Right

GAME-BY-GAME STATS

(Freshman - 2017-	-18)										
Opponent	Min	FG-A	3PT-A	FT-A	O-D-T	PF	Α	то	BS	ST	PTS
Sacramento St.	12	1-5	0-3	1-2	1-1-2	1	0	1	0	2	3
Gardner-Webb	18	3-9	1-3	0-0	5-2-7	1	0	1	0	0	7
at Montana	15	0-2	0-1	0-0	0-2-2	4	1	0	0	1	0
at Washington St.	12	0-1	0-1	0-0	0-0-0	1	0	0	0	0	0
Morehead St.	20	2-5	0-1	1-2	3-3-6	3	0	2	3	1	5
Marshall	23	2-6	1-1	2-4	2-3-5	2	1	2	1	1	7
at Baylor	15	0-2	0-1	0-0	0-1-1	2	1	0	0	0	0
Tennessee Tech	21	4-5	1-1	0-0	1-4-5	0	1	0	2	0	9
Evansville	15	1-4	0-2	0-0	3-1-4	2	1	2	0	0	2
at FGCU	5	0-2	0-0	0-0	0-0-0	1	0	1	0	0	0
at Miami (Fla.)	4	0-1	0-0	0-0	0-1-1	0	0	1	0	1	0
Louisville	8	1-2	1-1	0-0	0-1-1	4	0	3	0	0	3
California	15	0-3	0-1	0-0	0-0-0	0	0	1	0	1	0
at MTSU	19	2-4	2-4	2-2	0-2-2	2	0	2	0	0	8
Tennessee	16	0-5	0-2	0-0	0-0-0	0	1	3	1	1	0
at TAMU	22	1-4	0-2	0-0	1-4-5	3	0	1	0	2	2
Georgia	20	1-6	1-3	0-0	0-2-2	2	0	2	1	1	3
at Florida	7	0-2	0-1	0-0	1-0-1	0	0	1	0	0	0
at Vanderbilt	26	3-6	1-3	2-2	3-3-6	3	0	2	0	1	9
South Carolina	32	5-12	1-3	1-1	5-2-7	3	1	2	2	1	12
Alabama	35	6-7	0-1	0-0	2-3-5	1	1	2	0	0	12
at Arkansas	27	3-5	0-0	0-0	3-9-12	4	2	3	1	2	6
Auburn	35	3-9	0-2	3-4	4-3-7	1	4	2	1	2	9
LSU	34	4-5	2-3	0-0	1-2-3	5	2	3	1	0	10
at Missouri	27	3-6	0-1	1-1	1-2-3	5	0	1	0	1	7
at Mississippi St.	29	1-3	1-3	0-0	1-4-5	3	1	3	0	0	3
Arkansas	21	3-6	1-2	4-4	4-0-4	0	0	1	0	1	11
at South Carolina	18	0-2	0-1	1-2	1-4-5	4	0	1	1	1	1
at Ole Miss	22	3-7	0-1	3-4	3-3-6	2	2	0	0	0	9
Mississippi St.	29	0-0	0-0	2-2	0-3-3	2	1	2	0	0	2
vs. Alabama	DNP										_

vs. Miss. State

DNF

(Sophomore - 2018-19) Opponent Alabama State Min FG-A 3PT-A FT-A O-D-T PF TO BS ST PTS 1-4 1-3 4-4 2-4 0-1 1-2 3-4-7 3 0-5-5 0 outhern Virginia Hight Point vs. USF 0-2 0-0 26 1-4 2-2 0-0 3-6-9 3-7 10 2 0 2 2 2 vs. UCLA 0-0 1-4 1-2-3 0-1 0-0 0-3 vs. UNC Morehead St. Rhode Island 28 0-4 0-0 3-2-5 1-1 1-5 0-0 0-1-1 at Louisville 32 2-8 1-4 0-0 5-3-8 1-4 1-2 0-1 0-1 MTSU 6-10 0-1 0-3-3 13 6 1 9 W. Carolin 3-7 0-3 0-1
0-0
1-2 2-3-5 0-4-4 Murray St. Sacred Heart Vanderbilt at Miss. St. 0-1 1-2 1-2 0-0 1-1 0-0 0-3 0-0 23 4-8 2-3-5 0-3-3 3-1-4 26 4-7 4-1-5 at Tennessee 0 Ole Miss 0-0 1-3 0-2 30 3-10 0-2 2-6-8 6 6 3 at LSU Missouri 1-2 0-5-5 at Texas A&M 32 4-8 1-1 5-2-7 S. Carolina 0-1 0-1 3-5 0-0 5-5-10 1-4 1-3 2-2-4 2-6-8 Florida at Auburr 1-1 at Alabama 0-4 0-3 Arkansas at S. Carolina 1-9 0-2 3-3-6 0-0 0-2 Texas A&M 29 1-6 0-3 1-2 1-1-2 at Georgia vs. Missouri DNF 0-0-0 at NC State 18 0-3 0-2 0-0 2-3-5 1 (Junior - 2019-20)

Opponent	Min	FG-A	3PT-A	FT-A	O-D-T	PF	Α	то	BS	ST	PTS
Mount St. Mary's	27	3-6	0-1	0-0	4-3-7	0	1	1	3	0	6
at MTSU	34	1-5	0-2	0-0	1-5-6	2	4	1	4	1	2
Stetson	32	3-8	1-3	3-4	4-6-10	0	4	0	2	0	10
at Virginia	23	2-5	1-2	0-0	1-2-3	2	0	1	0	2	5
Morehead St.	21	3-4	0-0	0-0	1-1-2	1	0	0	4	1	6
Grambling St.	30	4-8	0-2	1-2	2-4-6	1	2	4	4	3	9
Austin Peay	28	5-7	0-2	2-5	1-3-4	2	2	3	0	1	12
Charlotte	23	3-5	1-2	0-0	0-2-2	0	1	2	0	1	7
Samford	26	3-5	1-2	0-0	1-2-3	1	3	2	2	1	7
Winthrop	24	1-5	0-1	2-3	4-1-5	3	1	0	4	3	4
Louisville	34	3-5	3-4	0-0	0-1-1	1	0	0	1	1	9
at Cal	30	1-4	0-2	0-0	0-5-5	1	1	4	0	1	2
at S. Carolina	36	3-5	1-2	0-0	5-1-6	4	1	2	0	0	7
Tennessee	27	3-4	2-2	0-0	3-1-4	4	1	1	1	1	8
at Alabama	DNP										
at Florida	DNP										
Texas A&M	DNP										
at LSU	DNP										
Auburn											
at Missouri											
Florida											
Alabama											
at Arkansas											
Miss. State											
at Ole Miss											
S. Carolina											
Georgia											
at Vandy											

		EX	FRA STATS			
	19-20	Career		19-20	Career	
Scored 10+ Points	2	8	2+ Steals	3	15	
Scored 15+ Points	-	-	Led UK in Scoring	-	-	
Scored 20+ Points	-	-	Led UK in Rebounds	3	18	
Made 3+ 3FG	1	1	Led UK in Assists	1	1	
Double-figure Rebs	1	3	Led UK in Steals	1	7	
Double-doubles	1	1	Led UK in Blocks	8	27	
3+ Assists	3	7				





@deasiamerrill



@deasia_merrill



DEASIA MERRILL #11 • FORWARD • FR • 6-1

VILLA RICA, GA./VILLA RICA HS

GENERAL

A skilled and physical inside player that should provide immediate depth at forward ... Coaching staff loves her versatility and ability to score all over the floor ... Picked Kentucky over Duke, Pittsburgh, Miami (Fla.), NC State, Rutgers, St. John's, Virginia, Ole Miss and Georgia Tech

2019-20 (FRESHMAN)

Will miss the 2019-20 season after sustaining a torn ACL during preseason practice.

HIGH SCHOOL

Is a four-star prospect according to ESPN.com, ProspectsNation.com and All-Star Girls Report ... ESPN.com ranks her as the 66th best player in the 2019 class and the eighth best at the forward position ... ESPN.com evaluated her as a "strong front court prospect that rebounds, handles and passes in transition; offensive game stretches the defense to the arc; hands that can catch and finish plays in traffic; agile stretch-4 performer with deceptive quickness on the perimeter and physical in the paint; rebounds and attacks coast-to-coast in up-tempo game; deep range threat complemented by dribble-drive attack; exploits mismatches" ... Has been a star at Villa Rica High School under Tammy Norred as a three-time Atlanta Journal Constitution First-Team All-State selection while she was honorable mention in 2016 ... Earned Class 5A Player of the Year honors as a senior averaging 25.6 points per game with 15.4 rebounds per game, 6.3 assists per game, 4.2 blocks per game and 5.2 steals per game ... Averaged 16.2 points and 10.5 rebounds per game as a junior adding 3.4 assists and 2.7 steals per game ... Shined her sophomore season with 22.8 points, 10.4 rebounds, 5.8 assists and 1.8 steals per game ... Busted onto the scene with a dominating freshman season, averaging 25.8 points, 13.0 rebounds, 3.1 assists and 1.8 steals per game ... Was named the Georgia AAAAA Regional Player of the Year three times ... Helped guide Villa Rica to the GHSA Girls State Final Four her junior and senior years while the team made state tournament appearances her freshman and sophomore seasons.

PERSONAL

Place of Birth: Carrollton, Ga. ... Parent(s): Cornelius and Veronica Merrill ... Siblings: Dessiah and Ladarius Merrill ... Major: Undeclared/Exploratory Studies in AS ... Shooting Hand: Right

CAREER HIGHS

POINTS:	-
FGM:	-
FGA:	-
FTM:	_
FTA:	-
3FGM:	-
<u>3FGA:</u>	-
O-REBOUNDS:	_
D-REBOUNDS:	-
TOTAL REBOUNDS:	-
Assists:	-
BLOCKS:	-
STEALS:	-
MINUTES:	-

SEASON HIGHS	
POINTS:	-
FGM:	-
FGA:	-
FTM:	-
FTA:	
3FGM:	-
3FGA:	-
O-REBOUNDS:	-
D-Rebounds:	-
TOTAL REBOUNDS:	-
Assists:	-
BLOCKS:	-
STEALS:	-
MINUTES:	-

CAREER STATS																
Year	GP-GS	MIN	FG-FGA	РСТ	3FG-FGA	РСТ	FT-FTA	РСТ	OFF-DEF	TOT-AVG	PF-FO	Α	то	BLK	ST	PTS-AVG
2019-20 DNP - Injury																
TOTAL																

GAME-BY-GAME STATS

(Freshman - 2019-	20)									
Opponent	Min	FG-A	3PT-A	FT-A	O-D-T	PF	Α	то	BS	ST PTS
Mount St. Mary's	DNP									
at MTSU	DNP									
Stetson	DNP									
at Virginia	DNP									
Morehead St.	DNP									
Grambling St.	DNP									
Austin Peay	DNP									
Charlotte	DNP									
Samford	DNP									
Winthrop	DNP									
Louisville	DNP									
at Cal	DNP									
at S. Carolina	DNP									
Tennessee	DNP									
at Alabama	DNP									
at Florida	DNP									
Texas A&M	DNP									
at LSU	DNP									
Auburn										
at Missouri										
Florida										
Alabama										
at Arkansas										
Miss. State										
at Ole Miss										
S. Carolina										
Georgia										
at Vandy										

EXTRA STATS ...

19-20 Career

	19-20	Career	
Scored 10+ Points	-	-	3+ Assists
Scored 15+ Points	-	-	2+ Steals
Scored 20+ Points	-	-	Led UK in Scoring
Scored 25+ Points	-	-	Led UK in Rebounds
Made 3+ 3FG	-	-	Led UK in Assists
Double-figure Rebs	-	-	Led UK in Steals
Double-doubles	-	-	Led UK in Blocks





@aboogie_nohoodi



@RiP_MoneyDart



AMANDA PASCHAL #12 · GUARD · RS-SR · 5-7

BROOKLYN, N.Y./CHIPLEY HS/GULF STATE COLLEGE

GENERAL

Experienced player that won a junior college national championship ... Missed her second year of junior college with an injury ... Athletic guard that can create for herself and her teammates ... Strong finisher in traffic around the rim ... Hardnosed, tough guard that is strong on both ends of the court ... Choose Kentucky over Wichita State ... Graduated in May of 2019.

• SEC Academic Honor Roll (2019)

2019-20 (REDSHIRT SENIOR)

Led Kentucky in points scored for the first time in her career with a career-high 16 points at Middle Tennessee on a career-high five FGM and a career-high five FTM, added three assists and two steals...Dished out a career-high eight assists against Morehead State... Recorded a team-high five assists against Austin Peay, leading UK in assists four times this season... Scored 13 points at South Carolina and led UK with three steals... Scored 10 points at Alabama with all 10 points coming in the second guarter, went 4-of-6 FG and 2-of-3 3FG.

2018-19 (REDSHIRT JUNIOR)

Played in all 33 of the team's games with six starts averaging 17.8 minutes per game ... Averaged 3.6 points and 2.3 rebounds per game with 45 assists and 26 steals ... Led UK in assists three times and rebounding twice ... Played 18 minutes vs. Southern, posting five points leading Kentucky with three steals ... Played 24 minutes in first game of Paradise Jam vs. USF with five points, three rebounds and career-high five assists, shot 12-of-13 from the line in the three-day span ... Played 20 minutes vs. WCU, scoring 11 points on 4-of-6 shooting, including 3-of-3 from the arc, a career-high 3-point makes ... Came out with a lot of energy vs. Florida, grabbed a career-high nine rebounds, scored six points on two 3s, logged a block, a steal and an assist ... Started vs. Princeton with six points, three rebounds and three assists in the NCAA Tournament.

2017-18 (REDSHIRT SOPHOMORE)

Played in 30 of the team's 32 games with two starts ... Averaged 4.7 points per game, 2.1 rebounds per game and had 40 assists during the season ... Shot 44.5 percent from the field and

CAREER HIGHS

POINTS:	16 at Middle Tennessee, 11/10/19
FGM:	5(5x) last at Middle Tennessee, 11/10/19
FGA:	11 vs. Missouri, 03/08/19
FTM:	5(3x) last at Middle Tennessee, 11/10/19
FTA:	7 vs. Mississippi State, 02/25/18
3FGM:	3 vs. WCU, 12/18/18
<u>3FGA:</u>	4(2x) last at Florida, 1/12/20
O-REBOUNDS:	4(3x) LAST vs. Florida, 01/03/19
D-REBOUNDS:	6 vs. Austin Peay, 12/01/19
TOTAL REBOUNDS:	9(2x) last vs. Austin Peay, 12/01/19
Assists:	8 vs. Morehead, 11/21/19
BLOCKS:	1(5x) last vs. Louisville, 12/15/19
STEALS:	4 vs. Grambling State, 11/26/19
MINUTES:	36(3x) last vs. Missouri, 03/08/19

POINTS: 16 AT MIDDLE TENNESSEE, 11/10/19 5 AT MIDDLE TENNESSEE, 11/10/19 FGM: FGA: 9 VS. STETSON, 11/13/19 FTM: 5 AT MIDDLE TENNESSEE, 11/10/19 6 AT MIDDLE TENNESSEE, 11/10/19 FTA: 3FGM: 2 AT ALABAMA, 1/9/20 3FGA: 4 AT FLORIDA, 1/12/20 **O-REBOUNDS:** 3 vs. Austin Peay, 12/01/19 **D-REBOUNDS:** 6 VS. AUSTIN PEAY, 12/01/19 TOTAL REBOUNDS: 9 vs. Austin Peay, 12/01/19 8 vs. Morehead, 11/21/19 ASSISTS: BLOCKS: 1(4x) LAST VS. LOUISVILLE, 12/15/19 STEALS: 4 vs. Grambling State, 11/26/19 34(2x) LAST AT ALABAMA, 1/9/20 MINUTES:

SEASON HIGHS

CAREER STATS FT-FTA РСТ OFF-DEF TOT-AVG GP-GS MIN FG-FGA PCT 3FG-FGA PCT PF-FO Α то BLK ST PTS-AVG Year .445 2017-18 30-2 501-16.7 53-119 7-23 .304 27-43 .628 29-34 63-2.1 20-0 40 23 0 11 140-4.7 589-17.8 7-24 .292 38-49 .776 30-45 75-2.3 36-0 39 2 119-3.6 2018-19 33-6 37-123 .301 45 26 24-30 .800 17-37 2019-20 18-11 466-25.9 33-93 .355 6-20 .300 54-3.0 32-0 58 23 4 25 96-5.3 TOTAL 81-19 1556-19.2 123-335 .367 20-67 .299 89-122 .730 76-116 192-2.4 88-0 143 85 6 62 355-4.4

30.4 percent from long range during the year ... Score in double figures five times during the season ... Had three or more assists in four games and two or more steals in three games while leading UK in steals twice ... Made her first career start in the opening game of the SEC Tournament vs. Alabama with six points, three rebounds and two assists ... Provided important minutes on both ends of the court against Washington State, posting eight points with three assists and three rebounds ... Came in clutch off the bench in the win over Florida, adding 12 points, 10 of which were in the second half ... First player off the bench for the Wildcats vs. Ole Miss, adding six points, four assists ... Scored 11 points vs. Mississippi State in the quarterfinals of the SEC Tournament with two assists ... Really started to play good ball the last few weeks of the season with two or more assists in each of her last four games ... Also went 11-of-20 from the field during that stretch, including 3-of-4 from long range with 15 rebounds.

AT GULF COAST STATE COLLEGE

Shined at Gulf Coast State College, where she helped the Commodores to the 2016 National Junior College Athletic Association National Championship, 2016 Panhandle Conference Championship and 2016 Florida College System Activities Association/NJCAA State Championship ... Started all 33 games her first season at GCSC, which went 32-1 overall to achieve one of the best winning percentages in school history ... Averaged 11.2 points per game as a freshman, hitting at a .469 clip from the field and .267 clip from beyond the arc ... Also averaged 3.9 rebounds per game and 2.5 assists per game ... Scored in double-digits 20 times during the season, including a season-best 19 points in three games ... Shined down the stretch for GCSC, scoring in double-digits in five of the team's seven postseason games, adding six or more assists in two games ... Season best in assists came against Pensacola State with seven, while she had a season-best 10 rebounds against Tallahassee ... Injured her knee and missed her sophomore season at GCSC, which also won the 2017 NJCAA National Championship.

HIGH SCHOOL

Strong high school career at Chipley High School in Florida where she was a five-year starter, leading the Tigers to 20 or more wins every season ... Averaged 22.6 points, 8.7 rebounds, 5.2 assists and 4.5 steals per game as a senior ... Also averaged over 20 points per game, seven rebounds per game and five assists per game as a junior ... Helped Chipley advance to two class A state championship games ... Was named Class A All-State First Team her senior year by the Florida Association of High School Coaches ... Was named to her high school honor roll and was very active in community service.

PERSONAL

Place of Birth: Brooklyn, N.Y. ... Parent(s): Stacy Paschal-Bragman and Darwin Bragman ... Siblings: Three sisters, Kendra Paschal, Crystal Bragman and Kayla Bragman ... Major: Psychology ... Shooting Hand: Left

GAME-BY-GAME STATS

(RS-Sophomore -	2017-1	.8)									
Opponent	Min	FG-A	3PT-A	FT-A	O-D-T	PF	А	то	BS	ST	PTS
Sacramento St.	17	1-2	0-1	3-4	0-0-0	0	2	0	0	0	5
Gardner-Webb	15	2-4	0-1	0-0	1-4-5	1	2	0	0	0	4
at Montana	8	0-2	0-1	0-0	0-1-1	1	1	1	0	0	0
at Washington St.	15	4-7	0-1	0-0	2-1-3	0	3	1	0	0	8
Morehead St.	20	5-8	0-1	1-3	1-1-2	0	2	0	0	0	11
Marshall	11	0-4	0-0	2-2	4-1-5	0	0	1	0	0	2
at Baylor	17	0-2	0-0	0-2	2-1-3	1	3	0	0	0	0
Tennessee Tech	15	1-2	0-0	1-2	1-1-2	1	2	2	0	0	3
Evansville	8	2-3	1-1	0-0	0-2-2	0	0	0	0	0	5
at FGCU	9	1-5	0-1	0-0	0-1-1	0	0	0	0	0	2
at Miami (Fla.)	20	1-3	0-1	2-2	1-1-2	3	1	0	0	1	4
Louisville	4	0-1	0-0	1-2	0-0-0	1	0	0	0	0	1
California	DNP										
at MSU	10	1-2	0-0	0-0	0-2-2	1	0	0	0	0	2
Tennessee	DNP										
at TAMU	3	0-1	0-0	0-0	0-0-0	0	0	1	0	0	0
Georgia	4	0-0	0-0	1-2	0-0-0	0	0	0	0	0	1
at Florida	21	5-8	2-3	0-0	0-0-0	1	1	1	0	2	12
at Vanderbilt	31	1-8	0-2	0-2	2-0-2	1	2	2	0	0	2
South Carolina	4	0-0	0-0	0-0	1-0-1	0	0	0	0	0	0
Alabama	10	1-1	0-0	0-0	1-0-1	0	2	0	0	0	2
at Arkansas	22	5-10	0-1	0-0	1-2-3	2	0	1	0	2	10
Auburn	28	2-4	0-2	1-1	1-2-3	0	2	2	0	1	5
LSU	26	4-6	1-2	1-3	2-2-4	1	4	1	0	1	10
at Missouri	13	1-3	0-1	0-0	1-0-1	0	0	0	0	1	2
at Mississippi St.	24	2-5	0-0	3-3	1-1-2	1	1	2	0	0	7
Arkansas	23	2-6	0-0	0-0	0-4-4	0	1	1	0	0	4
at South Carolina	18	1-2	0-0	0-0	0-0-0	0	1	1	0	1	2
at Ole Miss	21	1-4	0-0	4-4	4-1-5	1	4	1	0	2	6
Mississippi St.	22	3-6	0-0	5-7	2-1-3	1	2	2	0	0	11
vs. Alabama	26	2-4	1-2	1-2	1-2-3	3	2	1	0	0	6
vs. Miss. State	36	5-6	2-2	1-2	1-3-4	0	2	2	0	0	13

(RS-Junior - 2018-19) **Opponent** Alabama State Min FG-A 3PT-A FT-A O-D-T PF A TO BS ST PTS 2-5 0-1 3-5 3-2-5 1 3 0 1-1 0-0 3-4 0-1-1 1 4 0 outhern Virginia Hight Point vs. USF 0-1-1 1-2 0-0 0-2 0-1-1 1-3 0-0 4-4 1-2-2 1-3 0-0 3-3 0-3-3 0-2 0-0 5-6 1-2-3 vs. UCLA 19 vs. UNC Morehead St. Rhode Island 0-0 4-4 0-0 0-2 0-0 2-2 0-4 0-0-0 1-2 3-3-6 at Louisville 2-5 0-1 0-0 0-0-0 0-0 3-3 0-1 MTSU 0-1 0-0 3-0-3 0 W. Carolin 0-0 2-2-4 11 4 2 4 5 4 Murray St. Sacred Heart Vanderbilt at Miss. St. 0-1 0-0 2-2 0-0 0-0 0-0 1-2 0-1 2-3 0-0 0-0-0 16 0-3 0-0-0 at Tennessee 1-8 0-3-3 0-2 1-2 0-0 Ole Miss 0-5 0-0 0 3 0 0 6 4 0-3-3 at LSU Missouri 0-0 at Texas A&M 0-0 0-0 0-0-0 0-0 0-1 2-3 0-0 1-0-1 4-5-9 S. Carolina 0-1 0-0 0-0 Florida 0-1-1 at Auburn 0-0 at Alabama 0-1 0-0 0-0-0 0 2 2 2 Arkansas at S. Carolina 0-0 0-0-0 0-0 2-2 0-1 0-0-0 Texas A&M 2-5 0-1 2-3 1-3-4 3-8 1-1 1-1 0-3-3 2-11 0-4 0-0 1-1-2 1-3-4 0 0-3-3 1 6 8 4 at Georgia vs. Missouri 0-1 at NC State 15 1-4 0-2 0-0 2-1-3 0 1 0

(RS-Senior - 2019-20)											
Opponent	20) Min	FG-A	3PT-A	FT-A	O-D-T	PF	А	то	BS	ST	PTS
Mount St. Mary's	25	0-7	0-1	0-0	0-1-1	2	3	0	0	1	0
at MTSU	34	5-8	1-1	5-6	2-4-6	3	3	5	0	2	16
Stetson	24	3-9	0-0	0-0	1-0-1	2	4	1	0	2	6
at Virginia	31	0-5	0-2	0-0	2-3-5	3	2	5	0	0	0
Morehead St.	29	1-6	1-3	0-0	2-5-7	2	8	1	1	0	3
Grambling St.	20	0-1	0-1	0-0	1-0-1	1	1	2	0	4	0
Austin Peay	28	2-8	0-1	3-4	3-6-9	0	6	0	0	1	7
Charlotte	21	1-4	0-0	1-2	1-4-5	1	3	5	1	0	3
Samford	21	4-6	0-1	1-2	1-3-4	1	5	1	0	0	9
Winthrop	26	2-5	0-1	0-0	0-3-3	0	5	0	0	2	4
Louisville	17	0-2	0-0	0-0	1-1-2	1	2	1	1	1	0
at Cal	19	1-3	0-0	0-0	0-1-1	1	2	1	0	2	2
at S. Carolina	30	4-6	1-1	4-4	0-0-0	4	1	1	0	3	13
Tennessee	24	3-6	0-1	2-2	0-1-1	3	2	2	0	1	8
at Alabama	34	4-6	2-3	0-0	0-2-2	2	5	0	0	2	10
at Florida	22	1-7	1-4	3-4	1-1-2	2	0	0	0	2	6
Texas A&M	23	1-2	0-0	2-2	2-0-2	0	3	0	0	2	4
at LSU	27	1-2	0-0	3-4	0-2-2	4	1	3	0	0	5
Auburn											
at Missouri											
Florida											
Alabama											
at Arkansas											
Miss. State											
at Ole Miss											
S. Carolina											
Georgia											
at Vandy											

EXTRA STATS								
	19-20	Career		19-20	Career			
Scored 10+ Points	3	10	2+ Steals	9	18			
Scored 15+ Points	1	1	Led UK in Scoring	1	1			
Scored 20+ Points	-	-	Led UK in Rebounds	1	5			
Double-figure Rebs	-	-	Led UK in Assists	6	9			
Made 3+ 3FG	-	1	Led UK in Steals	3	6			
Double-doubles	-	-	Led UK in Blocks	2	4			
3+ Assists	10	21						







@Chazzthereal



@Chazzthereal



CHASITY PATTERSON #15 • GUARD • JR • 5-5

HOUSTON, TEXAS/NORTH SHORE HS/TEXAS

GENERAL

The top ranked point guard in the class of 2017 according to ESPN.com and the Big 12 Preseason Freshman of the Year at Texas in 2017-18 ... Elite guard who can score multiple ways and also defend ... Fast and explosive on both ends of the court ... Will sit out the spring and fall semesters of 2019 and be eligible to compete for Kentucky after the fall semester next December ... Joined the team in December 2018 and practiced with the team in the spring of 2019.

2019-20 (JUNIOR)

Saw her first career playing time for the Wildcats at Cal, coming off the bench to play 24 minutes, scoring nine points and leading the team with four steals... Scored a career high 15 points at South Carolina and led UK with two assists and three steals... Scored a career-high 20 pointsat Florida, going 7-of-14 from the field and 3-of-7 from 3, also leading UK with four steals and two assists.

2018-19 (SOPHOMORE)

Played one game at Texas before transferring to Kentucky in January 2019.

AT TEXAS

Spent her freshman season at Texas, helping the Longhorns to the NCAA Tournament Sweet 16 by averaging 2.8 points in 7.6 minutes per game ... Played in one game during the 2018-19 season at Texas, scoring six points in nine minutes going 2-of-4 from the field and 1-of-2 from long range with two rebounds.

HIGH SCHOOL

Had an incredible high school career at North Shore High School in Houston where she finished as the school's all-time leading scorer with 3,177 points ... Participated in the 2017 McDonald's All-American Game and won the 3-point shooting contest at the event ... Was ranked as the top point guard and the fourth-best player overall in the 2017 class according to ESPN.com after averaging 28.7 points per game, 6.1 rebounds per game and 4.9 assists per game as a senior

CAREER HIGHS

POINTS:	20 at Florida, 1/12/20
FGM:	7 at Florida, 1/12/20
FGA:	14 at Florida, 1/12/20
FTM:	4 at South Carolina, 1/2/20
FTA:	4(4x) last at LSU, 1/19/20
3FGM:	3 at Florida, 1/12/20
<u>3FGA:</u>	7 at Florida, 1/12/20
O-REBOUNDS:	3 at Florida, 1/12/20
D-REBOUNDS:	5 vs. Northwestern State, 12/13/17
TOTAL REBOUNDS:	5(2x) last at Florida, 1/12/20
Assists:	4 vs. McNeese State, 11/15/17
BLOCKS:	1(3x) last vs. Northwestern State, 12/13/17
STEALS:	4(2x) last at Florida, 1/12/20
MINUTES:	28 at Florida, 1/12/20

JEA	
POINTS:	20 at Florida, 1/12/20
FGM:	7 at Florida, 1/12/20
FGA:	14 at Florida, 1/12/20
FTM:	4 at South Carolina, 1/2/20
FTA:	4(3x) last at LSU, 1/19/20
3FGM:	3 at Florida, 1/12/20
3FGA:	7 at Florida, 1/12/20
O-REBOUNDS:	3 at Florida, 1/12/20
D-REBOUNDS:	3 at Cal, 12/21/19
TOTAL REBOUNDS:	5 at Florida, 1/12/20
Assists:	2(3x) last at LSU, 1/19/20
BLOCKS:	-
STEALS:	4(2x) last at Florida, 1/12/20
MINUTES:	28 at Florida, 1/12/20

SEASON HIGHS

							CARE	ER 9	STATS							
Year	GP-GS	MIN	FG-FGA	РСТ	3FG-FGA	РСТ	FT-FTA	РСТ	OFF-DEF	TOT-AVG	PF-FO	Α	то	BLK	ST	PTS-AVG
*2017-1	8 24-0	182-7.6	25-61	.410	6-27	.222	11-17	.647	2-26	28-1.2	19-0	15	14	3	5	67-2.8
*2018-1	9 1-0	9-9.0	2-4	.500	1-2	.500	1-2	.500	0-2	2-2.0	0-0	1	0	0	1	6-6.0
2019-20	7-0	142-20.3	22-57	.386	9-27	.333	13-16	.813	5-12	17-2.4	12-0	7	10	0	14	66-9.4
TOTAL	32-0	333-10.4	49-122	.402	16-56	.286	25-35	.714	7-40	47-1.5	31-0	23	24	3	20	139-4.3
* at Texa	as															

... Her senior season was full of honors as she was named a Naismith Trophy Second-Team All-American, a WBCA Coaches All-American and a semifinalist for the Naismith High School Player of the Year award ... As a junior in 2015-16, Patterson averaged 24.5 points per game, 5.4 steals per game and 4.8 assists per game ... On top of being a Texas Association of Basketball Coaches All-State selection, she was the District 21-6A Most Valuable Player and was tabbed to the all-tournament team of the state tournament ... Led her team to the state semifinals with a 36-2 overall record as a junior. In a game against West Brook her junior season, she recorded a triple-double with 24 points, 12 assists and 11 steals.

PERSONAL

Place of Birth: Houston, Texas ... Parent(s): Greg and Sonya Patterson ... Siblings: Two sisters - Destiny and Makayla; Destiny played volleyball at the University of Houston. ... Major: Media arts and studies ... Shooting Hand: Right

GAME-BY-GAME STATS

(Freshman - 2017-											
Opponent	Min	FG-A	3PT-A		O-D-T	PF	Α	то	BS	ST	PTS
Stetson	12	0-7	0-3	0-2	1-3-4	3	0	3	1	1	0
McNeese State	15	3-7	0-2	0-0	0-3-3	3	4	0	0	0	6
UTSA vs. LSU	11 DNP	5-7	1-1	2-4	0-1-1	0	2	0	0	0	13
vs WASHINGTON	11	2-3	0-1	2-2	0-2-2	0	2	0	0	0	6
Louisiana Tech	10	2-3	1-1	0-0	0-1-1	1	2	2	1	1	5
at Georgia	2	0-0	0-0	0-0	0-1-1	0	0	0	0	0	0
at Tennessee	DNP	00	00	00	011	-	-		-		
Northwestern Stat		2-5	1-4	3-4	0-5-5	2	0	0	1	1	8
Florida State	DNP						-				
at Oklahoma	2	0-0	0-0	0-0	0-0-0	0	1	0	0	1	0
West Virginia	6	1-4	0-2	1-1	0-0-0	0	0	0	0	0	3
Oklahoma State	DNP										
at Kansas State	4	0-1	0-1	0-0	0-1-1	0	0	2	0	0	0
at TCU	DNP										
Kansas	11	1-5	0-3	0-0	0-1-1	1	0	0	0	0	2
UCONN	DNP										
at Texas Tech	16	1-5	0-3	0-0	0-3-3	2	1	2	0	0	2
at Baylor	DNP										
lowa State	DNP										
at Kansas	DNP	0.0	0.0	4.2	0.0.0	4	_				-
TCU at West Virgina	3 DNP	0-0	0-0	1-2	0-0-0	1	0	0	0	0	1
	4 2	0-0	0-0	0-0	0-0-0	0	0	0	0	1	0
Kansas State	13	3-4		0-0	0-0-0	1	0	2	0	0	7
Texas Tech at Oklahoma State		2-2	1-2	0-0	0-0-0	1	2	2	0	0	4
Baylor	4	0-0	0-0	0-0	0-0-0	2	0	0	0	0	
at Iowa State	1	0-0	0-0	0-0	0-0-0	0	0	0	0	0	0
Oklahoma	2	0-1	0-1	0-0	0-0-0	1	0	0	0	0	0
vs Iowa State	6	1-2	1-1	0-0	0-0-0	0	1	0	0	0	3
vs West Virginia	4	0-1	0-1	2-2	0-0-0	0	0	0	0	0	2
Maine	16	2-5	1-1	0-0	1-4-5	1	0	1	0	0	5
Arizona State	2	0-0	0-0	0-0	0-0-0	0	0	0	0	0	0
vs UCLA	0	0-0	0-0	0-0	0-0-0	0	0	0	0	0	0
						-	-	-	-	-	
(Sophomore- 2018	8-19)										
	8-19) Min	FG-A	3PT-A	FT-A	O-D-T	PF	A	то	BS	-	PTS
(Sophomore- 201		FG-A 2-4	3PT-A 1-2	FT-A 1-2	0-D-T 0-2-2			то 0	BS 0	-	
(Sophomore- 2013 Opponent Duquesne	Min					PF	A			ST	PTS
(Sophomore- 2018 Opponent Duquesne (Junior - 2019-20)	9	2-4	1-2	1-2	0-2-2	PF	A	0	0	ST	<u>РТS</u> 6
(Sophomore- 2018 Opponent Duquesne (Junior - 2019-20) Opponent	Min 9 Min	2-4		1-2		PF	A		0	ST	PTS
(Sophomore- 2018 Opponent Duquesne (Junior - 2019-20) Opponent Mount St. Mary's	Min 9 Min DNP	2-4	1-2	1-2	0-2-2	PF	A	0	0	ST	<u>РТS</u> 6
(Sophomore- 2013 Opponent Duquesne (Junior - 2019-20) Opponent Mount St. Mary's at MTSU	Min 9 Min DNP DNP	2-4	1-2	1-2	0-2-2	PF	A	0	0	ST	<u>РТS</u> 6
(Sophomore- 2014) Opponent Duquesne (Junior - 2019-20) Opponent Mount St. Mary's at MTSU Stetson	Min 9 Min DNP DNP DNP	2-4	1-2	1-2	0-2-2	PF	A	0	0	ST	<u>РТS</u> 6
(Sophomore- 2011) Opponent Duquesne (Junior - 2019-20) Opponent Mount St. Mary's at MTSU Stetson at Virginia	Min 9 Min DNP DNP DNP DNP	2-4	1-2	1-2	0-2-2	PF	A	0	0	ST	<u>РТS</u> 6
(Sophomore- 2011) Opponent Duquesne (Junior - 2019-20) Opponent Mount St. Mary's at MTSU Stetson at Virginia Morehead St.	Min 9 Min DNP DNP DNP DNP DNP	2-4	1-2	1-2	0-2-2	PF	A	0	0	ST	<u>РТS</u> 6
(Sophomore- 2011 Opponent Duquesne (Junior - 2019-20) Opponent Mount St. Mary's at MTSU Stetson at Virginia Morehead St. Grambling St.	Min 9 Min DNP DNP DNP DNP DNP DNP DNP	2-4	1-2	1-2	0-2-2	PF	A	0	0	ST	<u>РТS</u> 6
(Sophomore- 2010 Opponent Duquesne (Junior - 2019-20) Opponent Mount St. Mary's at MTSU Stetson at Virginia Morehead St. Grambling St. Austin Peay	Min 9 Min DNP DNP DNP DNP DNP DNP DNP DNP	2-4	1-2	1-2	0-2-2	PF	A	0	0	ST	<u>РТS</u> 6
(Sophomore-2011 Opponent Duquesne (Junior - 2019-20) Opponent Mount St. Mary's At MTSU Stetson at Virginia Morehead St. Grambling St. Austin Peay Charlotte	Min 9 DNP DNP DNP DNP DNP DNP DNP DNP DNP	2-4	1-2	1-2	0-2-2	PF	A	0	0	ST	<u>РТS</u> 6
(Sophomore-2011 Opponent Duquesne (Junior - 2019-20) Opponent Mount St. Mary's at MTSU Stetson at Virginia Morehead St. Grambling St. Austin Peay Charlotte Samford	Min 9 Min DNP DNP DNP DNP DNP DNP DNP DNP	2-4	1-2	1-2	0-2-2	PF	A	0	0	ST	<u>РТS</u> 6
(Sophomore-2011 Opponent Duquesne (Junior - 2019-20) Opponent Mount St. Mary's At MTSU Stetson at Virginia Morehead St. Grambling St. Austin Peay Charlotte	Min 9 DNP DNP DNP DNP DNP DNP DNP DNP DNP DNP	2-4	1-2	1-2	0-2-2	PF	A	0	0	ST	<u>РТS</u> 6
(Sophomore-2011 Opponent Duquesne (Junior - 2019-20) Opponent Mount St. Mary's at MTSU Stetson at Wirginia Morehead St. Grambling St. Austin Peay Charlotte Samford Winthrop	Min 9 Min DNP DNP DNP DNP DNP DNP DNP DNP DNP DNP	2-4	1-2	1-2	0-2-2	PF	A	0	0	ST	<u>РТS</u> 6
(Sophomore-2011 Opponent Duquesne (Junior - 2019-20) Opponent Mount St. Mary's at MTSU Stetson at Virginia Morehead St. Grambling St. Austin Peay Charlotte Samford Winthrop Louisville	Min 9 DNP DNP DNP DNP DNP DNP DNP DNP DNP DNP	2-4 FG-A	1-2 3PT-A	1-2 FT-A	0-2-2 0-D-T	PF	A 1	0 TO	BS	ST 1 ST	PTS
(Junior - 2011 Opponent Duquesne (Junior - 2019-20) Opponent Mount St. Mary's at MTSU Stetson at Virginia tt Virginia tt Virginia St. Austin Peay Charlotte Samford Winthrop Louisville at Cal at S. Carolina Tennessee	Min 9 Min DNP DNP DNP DNP DNP DNP DNP DNP DNP DNP	2-4 FG-A	1-2 3PT-A	1-2 FT-A	0-2-2 0-D-T	PF 0 PF	A 1 A	0 TO	0 BS	ST 1 ST	PTS 6 PTS
(Sophomore-2011 Opponent Duquesne (Junior - 2019-20) Opponent Mourt St. Mary's at MTSU Stetson at Vrignia Morehead St. Grambling St. Austin Peay Charlotte Samford Winthrop Louisville at S. Carolina	Min 9 MIn DNP 200 24 25	2-4 FG-A	1-2 3PT-A	1-2 FT-A	0-2-2 0-D-T	PF 0 PF	A 1 A 0 2	0 TO 3 1	0 BS	<u>ST</u> 1 ST	PTS 6 PTS
(Junior - 2011 Opponent Duquesne (Junior - 2019-20) Opponent Mount St. Mary's at MTSU Stetson at Virginia tt Virginia tt Virginia St. Austin Peay Charlotte Samford Winthrop Louisville at Cal at S. Carolina Tennessee	Min 9 DNP 200 24 25 9	2-4 FG-A 3-11 5-12 1-3	1-2 3PT-A 1-5 1-5 1-2	1-2 FT-A	0-2-2 O-D-T 1-3-4 0-1-1 0-1-1	PF 0 PF 2 1	A 1 A 0 2 0	0 TO 3 1 1	0 BS	ST 1 ST	PTS 6 PTS 9 15 3
Sophomore- 2011 Opponent Duquesne (Junior - 2019-20) Opponent Mount St. Mary's at MTSU Stetson at Wirginia Morehead St. Grambling St. Austin Peay Charlotte Samford Winthrop Louisville at Carolina Tennessee at Alabama at Alabama at Florida	Min 9 DNP DNP DNP DNP DNP DNP DNP DNP DNP 2000 24 25 9 6	2-4 FG-A 3-11 5-12 1-3 2-3	1-2 3PT-A 1-5 1-5 1-2 2-2 3-7 1-4	1-2 FT-A	0-2-2 0-D-T 1-3-4 0-1-1 1-1-2	PF 0 PF	A 1 A 0 2 0 0	0 TO 3 1 1 0	0 BS 0 0 0 0	ST 1 ST 4 3 1 0	PTS 6 PTS 9 15 3 6 6 20 9
(Sophomore-2011 Opponent Duquesne (Junior - 2019-20) Opponent Mount St. Mary's at MTSU Stetson at Virginia Morehead St. Grambling St. Austin Peay Charlotte Samford Winthrop Louisville at Cal at S. Carolina Tennessee at Alabama at Florida	Min 9 MIn DNP 24 25 9 6 28	2-4 FG-A 3-11 5-12 1-3 2-3 7-14	1-2 3PT-A 1-5 1-5 1-5 1-2 2-2 3-7	1-2 FT-A 2-2 4-4 0-0 0-0 3-4	0-2-2 0-D-T 1-3-4 0-1-1 0-1-1 1-1-2 3-2-5	PF 0 PF 2 1 1 4 1	A 1 A 0 2 0 0 2	0 TO 3 1 1 0 0	0 BS 0 0 0 0 0 0	<u>ST</u> 1 <u>ST</u> 4 3 1 0 4	PTS 6 PTS 9 15 3 6 20
(Sophomore- 2011 Opponent Duquesne (Junior - 2019-20) Opponent Mount St. Mary's at MTSU Stetson at MTSU Stetson Austin Peay Austin Peay Austin Peay Charlotte Samford Winthrop Louisville at Call at Florida Texas A&M at LSU Auburn	Min 9 Min DNP DNP DNP DNP DNP DNP DNP DNP Q Min DNP DNP DNP Q	2-4 FG-A 3-11 5-12 1-3 2-3 7-14 3-8	1-2 3PT-A 1-5 1-5 1-2 2-2 3-7 1-4	1-2 FT-A 2-2 4-4 0-0 0-0 3-4 2-2	0-2-2 0-D-T 1-3-4 0-1-1 0-1-1 1-1-2 3-2-5 0-2-2	PF 0 PF 2 1 1 4 1 0	A 1 A 0 2 0 0 2 1	0 TO 3 1 1 1 0 0 3	0 BS 0 0 0 0 0 0 0 0	ST 1 ST 4 3 1 0 4 0	PTS 6 PTS 9 15 3 6 6 20 9
(Sophomore-2011 Opponent Duquesne (Junior - 2019-20) Opponent Mourt St. Mary's at MTSU Stetson at Virginia Morehead St. Grambling St. Austin Peay Charlotte Samford Winthrop Louisville at S. Carolina Tennessee at Alabama at Florida Texas A&M at ISU	Min 9 Min DNP DNP DNP DNP DNP DNP DNP DNP Q Min DNP DNP DNP Q	2-4 FG-A 3-11 5-12 1-3 2-3 7-14 3-8	1-2 3PT-A 1-5 1-5 1-2 2-2 3-7 1-4	1-2 FT-A 2-2 4-4 0-0 0-0 3-4 2-2	0-2-2 0-D-T 1-3-4 0-1-1 0-1-1 1-1-2 3-2-5 0-2-2	PF 0 PF 2 1 1 4 1 0	A 1 A 0 2 0 0 2 1	0 TO 3 1 1 1 0 0 3	0 BS 0 0 0 0 0 0 0 0	ST 1 ST 4 3 1 0 4 0	PTS 6 PTS 9 15 3 6 6 20 9
(Sophomore-2011 Opponent Duquesne (Junior - 2019-20) Opponent Mount St. Mary's at MTSU Stetson at Virginia Morehead St. Grambling St. Austin Peay Charlotte Samford Winthrop Louisville at S. Carolina Tennessee at Horida Texas A&M at LSU Auburn at Missouri Florida	Min 9 Min DNP DNP DNP DNP DNP DNP DNP DNP Q Min DNP DNP DNP Q	2-4 FG-A 3-11 5-12 1-3 2-3 7-14 3-8	1-2 3PT-A 1-5 1-5 1-2 2-2 3-7 1-4	1-2 FT-A 2-2 4-4 0-0 0-0 3-4 2-2	0-2-2 0-D-T 1-3-4 0-1-1 0-1-1 1-1-2 3-2-5 0-2-2	PF 0 PF 2 1 1 4 1 0	A 1 A 0 2 0 0 2 1	0 TO 3 1 1 1 0 0 3	0 BS 0 0 0 0 0 0 0 0	ST 1 ST 4 3 1 0 4 0	PTS 6 PTS 9 15 3 6 20 9
(Sophomore- 2011 Opponent Duquesne (Junior - 2019-20) Opponent Mount St. Mary's at MTSU Stetson at Virginia Morehead St. Grambling St. Austin Peay Charlotte Samford Winthrop Louisville at Cal at Alabama at Missouri Florida Alabama	Min 9 Min DNP DNP DNP DNP DNP DNP DNP DNP Q Min DNP DNP DNP Q	2-4 FG-A 3-11 5-12 1-3 2-3 7-14 3-8	1-2 3PT-A 1-5 1-5 1-2 2-2 3-7 1-4	1-2 FT-A 2-2 4-4 0-0 0-0 3-4 2-2	0-2-2 0-D-T 1-3-4 0-1-1 0-1-1 1-1-2 3-2-5 0-2-2	PF 0 PF 2 1 1 4 1 0	A 1 A 0 2 0 0 2 1	0 TO 3 1 1 1 0 0 3	0 BS 0 0 0 0 0 0 0 0	ST 1 ST 4 3 1 0 4 0	PTS 6 PTS 9 15 3 6 20 9
(Sophomore-2011 Opponent Duquesne (Junior - 2019-20) Opponent Mount St. Mary's at MTSU Stetson at Virginia Morehead St. Grambling St. Austin Peay Charlotte Samford Winthrop Louisville at S. Carolina Tenessee at Mabama at St. Auburn at Missouri <t>Florida Alabama at Arkansas</t>	Min 9 Min DNP DNP DNP DNP DNP DNP DNP DNP Q Min DNP DNP DNP Q	2-4 FG-A 3-11 5-12 1-3 2-3 7-14 3-8	1-2 3PT-A 1-5 1-5 1-2 2-2 3-7 1-4	1-2 FT-A 2-2 4-4 0-0 0-0 3-4 2-2	0-2-2 0-D-T 1-3-4 0-1-1 0-1-1 1-1-2 3-2-5 0-2-2	PF 0 PF 2 1 1 4 1 0	A 1 A 0 2 0 0 2 1	0 TO 3 1 1 1 0 0 3	0 BS 0 0 0 0 0 0 0 0	ST 1 ST 4 3 1 0 4 0	PTS 6 PTS 9 15 3 6 6 20 9
(Sophomore- 2011 Opponent Duquesne (Junior - 2019-20) Opponent Mount St. Mary's at MTSU Stetson at WTSU Stetson at Winginia Morehead St. Grambling St. Austin Peay Louisville at Cal at Cal at Cal at Cal at Cal at Alabama at ISU Auburn at Masouri Florida Florida Alabama at Akanasa Miss. State	Min 9 Min DNP DNP DNP DNP DNP DNP DNP DNP Q Min DNP DNP DNP Q	2-4 FG-A 3-11 5-12 1-3 2-3 7-14 3-8	1-2 3PT-A 1-5 1-5 1-2 2-2 3-7 1-4	1-2 FT-A 2-2 4-4 0-0 0-0 3-4 2-2	0-2-2 0-D-T 1-3-4 0-1-1 0-1-1 1-1-2 3-2-5 0-2-2	PF 0 PF 2 1 1 4 1 0	A 1 A 0 2 0 0 2 1	0 TO 3 1 1 1 0 0 3	0 BS 0 0 0 0 0 0 0 0	ST 1 ST 4 3 1 0 4 0	PTS 6 PTS 9 15 3 6 20 9
(Sophomore-2011 Opponent Duquesne (Junior - 2019-20) Opponent Mourti St. Mary's at MTSU Stetson at Virginia Morehead St. Grambling St. Austin Peay Charlotte Samford Winthrop Louisville at Alabama at TISU Auburn at Missouri Florida Alabama at Arkansas Miss. State at Ole Miss	Min 9 Min DNP DNP DNP DNP DNP DNP DNP DNP Q Min DNP DNP DNP Q	2-4 FG-A 3-11 5-12 1-3 2-3 7-14 3-8	1-2 3PT-A 1-5 1-5 1-2 2-2 3-7 1-4	1-2 FT-A 2-2 4-4 0-0 0-0 3-4 2-2	0-2-2 0-D-T 1-3-4 0-1-1 0-1-1 1-1-2 3-2-5 0-2-2	PF 0 PF 2 1 1 4 1 0	A 1 A 0 2 0 0 2 1	0 TO 3 1 1 1 0 0 3	0 BS 0 0 0 0 0 0 0 0	ST 1 ST 4 3 1 0 4 0	PTS 6 PTS 9 15 3 6 20 9
(Sophomore-2011 Opponent Duquesne (Junior - 2019-20) Opponent Mount St. Mary's at MTSU Stetson at Virginia Morehead St. Grambling St. Austin Peay Charlotte Samford Winthrop Louisville at S. Carolina Texas A&M at ISU Auburn at Alabama at Arkansas Miss. State at Ole Miss S. Carolina	Min 9 Min DNP DNP DNP DNP DNP DNP DNP DNP Q Min DNP DNP DNP Q	2-4 FG-A 3-11 5-12 1-3 2-3 7-14 3-8	1-2 3PT-A 1-5 1-5 1-2 2-2 3-7 1-4	1-2 FT-A 2-2 4-4 0-0 0-0 3-4 2-2	0-2-2 0-D-T 1-3-4 0-1-1 0-1-1 1-1-2 3-2-5 0-2-2	PF 0 PF 2 1 1 4 1 0	A 1 A 0 2 0 0 2 1	0 TO 3 1 1 1 0 0 3	0 BS 0 0 0 0 0 0 0 0	ST 1 ST 4 3 1 0 4 0	PTS 6 PTS 9 15 3 6 6 20 9
(Sophomore- 2011 Opponent Duquesne (Junior - 2019-20) Opponent Mount St. Mary's at MTSU Stetson at Virginia Morehead St. Grambling St. Austin Peay Charlotte Samford Winthrop Louisville at S. Carolina Texas A&M at INsouri Florida Alabama at Akisoari Miss. State at Ole Miss S. Carolina	Min 9 Min DNP DNP DNP DNP DNP DNP DNP DNP Q Min DNP DNP DNP Q	2-4 FG-A 3-11 5-12 1-3 2-3 7-14 3-8	1-2 3PT-A 1-5 1-5 1-2 2-2 3-7 1-4	1-2 FT-A 2-2 4-4 0-0 0-0 3-4 2-2	0-2-2 0-D-T 1-3-4 0-1-1 0-1-1 1-1-2 3-2-5 0-2-2	PF 0 PF 2 1 1 4 1 0	A 1 A 0 2 0 0 2 1	0 TO 3 1 1 1 0 0 3	0 BS 0 0 0 0 0 0 0 0	ST 1 ST 4 3 1 0 4 0	PTS 6 PTS 9 15 3 6 6 20 9
(Sophomore-2011 Opponent Duquesne (Junior - 2019-20) Opponent Mount St. Mary's at MTSU Stetson at Virginia Morehead St. Grambling St. Austin Peay Charlotte Samford Winthrop Louisville at S. Carolina Texas A&M at ISU Auburn at Alabama at Arkansas Miss. State at Ole Miss S. Carolina	Min 9 Min DNP DNP DNP DNP DNP DNP DNP DNP Q Min DNP DNP DNP Q </td <td>2-4 FG-A 3-11 5-12 1-3 2-3 7-14 3-8</td> <td>1-2 3PT-A 1-5 1-5 1-2 2-2 3-7 1-4</td> <td>1-2 FT-A 2-2 4-4 0-0 0-0 3-4 2-2</td> <td>0-2-2 0-D-T 1-3-4 0-1-1 0-1-1 1-1-2 3-2-5 0-2-2</td> <td>PF 0 PF 2 1 1 4 1 0</td> <td>A 1 A 0 2 0 0 2 1</td> <td>0 TO 3 1 1 1 0 0 3</td> <td>0 BS 0 0 0 0 0 0 0 0</td> <td>ST 1 ST 4 3 1 0 4 0</td> <td>PTS 6 PTS 9 15 3 6 6 20 9</td>	2-4 FG-A 3-11 5-12 1-3 2-3 7-14 3-8	1-2 3PT-A 1-5 1-5 1-2 2-2 3-7 1-4	1-2 FT-A 2-2 4-4 0-0 0-0 3-4 2-2	0-2-2 0-D-T 1-3-4 0-1-1 0-1-1 1-1-2 3-2-5 0-2-2	PF 0 PF 2 1 1 4 1 0	A 1 A 0 2 0 0 2 1	0 TO 3 1 1 1 0 0 3	0 BS 0 0 0 0 0 0 0 0	ST 1 ST 4 3 1 0 4 0	PTS 6 PTS 9 15 3 6 6 20 9

EXTRA STATS ...

19-20

4

-

-

3

3

Career

4

_

3

3

	19-20	Career	
Scored 10+ Points	2	3	2+ Steals
Scored 15+ Points	2	2	Led UK in Scoring
Scored 20+ Points	1	1	Led UK in Rebounds
Double-figure Rebs	-	-	Led UK in Assists
Made 3+ 3FG	1	1	Led UK in Steals
Double-doubles	-	-	Led UK in Blocks
3+ Assists	-	1	





@kyr.23



@kameron_roach



KAMERON ROACH #23 · GUARD · JR · 5-6

HOPKINS, S.C./LOWER RICHLAND HS

GENERAL

Physical guard that has great court vision and a skilled passer ... Missed her senior year of high school with an injury, but performed well during summer conditioning and workouts ... Tore her Achilles towards the end of 2018-19 ... Choose Kentucky over Clemson, UNC Charlotte, Furman and South Carolina.

• SEC Academic Honor Roll (2018, 2019)

2019-20 (JUNIOR)

Still recovering from an injury sustained at the end of 2019, but slowly getting back to full speed.

2018-19 (SOPHOMORE)

Played in 13 games averaging 4.2 minutes per game ... Saw six minutes in the season opener vs. Alabama State with three steals, four rebounds and reported her first 3 in a game ... Played five minutes vs. Southern, recorded two points on her only attempt and added a rebound ... Recorded seven minutes vs. High Point, tallied one rebound, one assist and one steal ... Saw eight minutes vs. Morehead State and charted three rebounds ... Played seven minutes vs. WCU, scored two points, charted one rebound and an assist.

2017-18 (FRESHMAN)

Played in 15 games during the season averaging 7.3 minutes per game ... Saw a season-high 16 minutes against Sacramento State with three assists, one steal and six points going 4-of-4 from the charity stripe ... Had four points on 2-of-2 shooting and added two defensive boards in nine minutes vs. Gardner-Webb. ... Also had four points against Evansville and Miami (Fla.).

HIGH SCHOOL

A four-year letterwinner and two-year starter for Lower Richland High School under head coach Deborah Wardlaw, helping the Diamond Hornets to a 26-0 record in 2012-13 and a regional and state championship ... Averaged over 10 points with 2.2 rebounds, 2.9 assists, and 2.9 steals per game as a junior, helping the team to the state playoffs where she scored 16 points in the

CAREER HIGHS

POINTS:	6 vs. Sacramento St., 11/10/17
FGM:	2(3x) last at Miami, 12/10/17
FGA:	6(2x) last vs. Alabama St., 11/07/18
FTM:	4 vs. Sacramento St., 11/10/17
FTA:	4 vs. Sacramento St., 11/10/17
3FGM:	1 vs. Alabama St., 11/07/18
<u>3FGA:</u>	2(2x) last vs. Alabama St., 11/07/18
O-REBOUNDS:	2 vs. Alabama St., 11/07/18
D-REBOUNDS:	2(3x) last vs. Alabama St., 11/07/18
TOTAL REBOUNDS:	4 vs. Alabama St., 11/07/18
Assists:	3 vs. Sacramento St., 11/10/17
BLOCKS:	1 vs. Sacramento St., 11/10/17
Steals:	3 vs. Alabama St., 11/07/18
Minutes:	16 vs. Sacramento St., 11/10/17

SEASON HIGHSPOINTS:-FGM:-FGA:-FTM:-FTA:-3FGM:-3FGA:-O-REBOUNDS:-D-REBOUNDS:-TOTAL REBOUNDS:-ASSISTS:-BLOCKS:-STEALS:-MINUTES:-

	CAREER STATS															
Year	GP-GS	MIN	FG-FGA	РСТ	3FG-FGA	РСТ	FT-FTA	РСТ	OFF-DEF	TOT-AVG	PF-FO	Α	то	BLK	ST	PTS-AVG
2017-18	15-0	109-7.3	10-26	.385	0-4	.000	4-4	1.000	1-6	7-0.5	13-0	4	15	1	3	24-1.6
2018-19	13-0	54-4.2	4-19	.211	1-2	.500	1-2	.500	5-5	10-0.8	8-0	5	7	0	5	10-0.8
2019-20	0-0	0-0	0-0	.000	0-0	.000	0-0	.000	0-0	0-0	0-0	0	0	0	0	0-0
TOTAL	28-0	163-5.8	14-45	.311	1-6	.167	5-6	.833	6-11	17-0.6	21-0	9	22	1	8	34-1.2

team's first-round win ... Had 11.5 points, 2.2 rebounds, 3.7 assists and 2.1 steals per game as a sophomore, earning South Carolina Basketball Coaches Association All-State and All-Region honors ... Strong shooter that hit 41 percent from the field as a sophomore and 45 percent from the field as a junior ... Also played for Lower Richland's varsity team as a freshman and eighth grader, averaging 6.4 points, 2.5 steals and 2.3 assists per game as a freshman and 4.3 points, 1.6 steals and 1.6 assists per game as an eighth grader ... Named a 2017 McDonald's All-America nominee ... Was a four-star prospect according to ProspectsNation.com and three-star guard by ESPN.com ... Tabbed as the 87th best prospect overall and 22nd best guard in the class by ProspectsNation.com and the 23rd best guard by ESPN.com ... Played on the AAU circuit for Arne Morris and the Carolina Flames ... Participated in 2016 USA Basketball Women's U17 World Championship Team Trials ... Also played tennis and ran track in high school ... Very active outside of sports as a member of the student council, Fellowship of Christian Athletes, National Honor Society, National Technical Honor Society and Future Business Leaders of America ... Was tabbed a high school scholar and Urban League academic honoree ... Won her high school poetry contest in honor of Black History Month.

PERSONAL

Place of Birth: Hopkins, S.C. ... Parent(s): Kendrick Roach, Sr. and Yolande Roach ... Siblings: One brother, Kendrick Roach, Jr. ... Major: Kinesiology and Health Promotion ... Shooting Hand: Right ... Father, Kendrick, ran track at Clemson and brother, Kendrick, Jr., played football at Charleston Southern.

GAME-BY-GAME STATS

(Freshman - 2017-											
Opponent	Min	FG-A	3PT-A		0-D-T	PF	A	TO	BS		PTS
Sacramento St. Gardner-Webb	16 9	1-5 2-2	0-0	4-4 0-0	1-1-2 0-2-2	0	3	2	1	1	6
at Montana	4	0-0	0-0	0-0	0-0-0	1	0	0	0	0	0
at Washington St.	DNP										
Morehead St.	14	1-3	0-0	0-0	0-0-0	2	0	1	0	0	2
Marshall at Baylor	6 DNP	0-0	0-0	0-0	0-1-1	0	1	0	0	0	0
Tennessee Tech	14	1-6	0-2	0-0	0-2-2	3	0	1	0	1	2
Evansville	11	2-3	0-0	0-0	0-0-0	2	0	0	0	1	4
at FGCU at Miami (Fla.)	DNP 15	2-4	0-1	0-0	0-0-0	0	0	4	0	0	4
Louisville	DNP	2-4	0-1	0-0	0-0-0	0	0	4	0	0	
California	8	0-1	0-0	0-0	0-0-0	1	0	0	0	0	0
at MTSU	1	0-0	0-0	0-0	0-0-0	1	0	0	0	0	0
Tennessee at TAMU	DNP										
Georgia	DNP										_
at Florida	DNP										
at Vanderbilt	4	1-1	0-0	0-0	0-0-0	0	0	2	0	0	2
South Carolina Alabama	DNP 2	0-0	0-0	0-0	0-0-0	0	0	0	0	0	0
at Arkansas	DNP			00	000		-	-	-		
Auburn	2	0-0	0-0	0-0	0-0-0	1	0	1	0	0	0
LSU	DNP										
at Missouri at Mississippi St.	DNP DNP										_
Arkansas	2	0-0	0-0	0-0	0-0-0	1	0	0	0	0	0
at South Carolina	DNP					_	_		_		_
at Ole Miss	DNP 1	0.0	0.0	0.0	0.0.0	~	0	1	~		
Mississippi St. vs. Alabama	1 DNP	0-0	0-0	0-0	0-0-0	0	0	1	0	0	0
vs. Miss. State	DNP										
(Sophomore - 201 Opponent	.8-19) Min	FG. A	3PT-A	FT-A	0-D T	PF	А	то	BS	ST	PTS
Alabama State	6	FG-A 1-6	1-2	FT-A 1-2	0-D-T 2-2-4	1	A 1	10	0	3	4
Southern	5	1-1	0-0	0-0	0-1-1	0	0	0	0	0	2
Virginia	DNP										_
Hight Point vs. USF	7	0-1	0-0	0-0	0-1-1	3	1	0	0	1	0
vs. UCLA	DNP	0-0	0-0	0-0	0-0-0	0	0	0	0	0	
vs. UNC	DNP										
Morehead St.	8	0-3	0-0	0-0	1-0-1	1	0	3	0	0	0
Rhode Island at Louisville	3 DNP	0-1	0-0	0-0	1-0-1	0	0	0	0	0	0
MTSU	1	0-0	0-0	0-0	0-0-0	1	0	0	0	0	0
W. Carolina	7	1-3	0-0	0-0	0-1-1	1	1	1	0	0	2
Murray St.	4	0-1	0-0	0-0	0-0-0	0	0	1	0	1	0
Sacred Heart Vanderbilt	2	0-0	0-0	0-0	0-0-0	0	0	0	0	0	0
at Miss. St.	DNP	0-1	0-0	0-0	1-0-1	0	0	1	0	0	
at Tennessee	DNP										
Ole Miss	5	0-1	0-0	0-0	0-0-0	0	2	0	0	0	0
at LSU Missouri	2 DNP	1-1	0-0	0-0	0-0-0	1	0	0	0	0	2
at Texas A&M	DNP										_
S. Carolina	DNP										
Florida	DNP										
at Auburn	DNP										_
at Auburn at Alabama Arkansas at S. Carolina	DNP DNP DNP DNP										_
at Auburn at Alabama Arkansas at S. Carolina LSU	DNP DNP DNP DNP DNP										
at Auburn at Alabama Arkansas at S. Carolina LSU Texas A&M	DNP DNP DNP DNP DNP DNP										
at Auburn at Alabama Arkansas at S. Carolina LSU	DNP DNP DNP DNP DNP										
at Auburn at Alabama Arkansas at S. Carolina LSU Texas A&M at Georgia vs. Missouri vs. Princeton	DNP DNP DNP DNP DNP DNP DNP DNP DNP										
at Auburn at Alabama Arkansas at S. Carolina LSU Texas A&M at Georgia vs. Missouri	DNP DNP DNP DNP DNP DNP DNP DNP										
at Auburn at Alabama Arkansas at S. Carolina LSU Texas A&M at Georgia vs. Missouri vs. Princeton	DNP DNP DNP DNP DNP DNP DNP DNP DNP										
at Auburn at Alabama Arkansas at S. Carolina LSU TExas A&M at Georgia vs. Missouri vs. Princeton at NC State (Junior - 2019-20) Opponent	DNP DNP DNP DNP DNP DNP DNP DNP DNP DNP	FG-A	3PT-A	FT-A	O-D-T	PF		то	BS	ST	
at Alabarna Arkansas Ats. Carolina LSU Texas A&M at Georgia vs. Princeton at NC State (Junior - 2019-20) Opponent Mount St. Mary's	DNP DNP DNP DNP DNP DNP DNP DNP DNP DNP	FG-A	3PT-A	FT-A	O-D-T	PF		то	BS	ST	
at Auburn at Alabama Arkansas at S. Carolina LSU TExas A&M at Georgia vs. Missouri vs. Princeton at NC State (Junior - 2019-20) Opponent	DNP DNP DNP DNP DNP DNP DNP DNP DNP DNP	FG-A	3PT-A	FT-A	0-D-T	PF		то	BS	ST	PTS
at Auburn at Alabama Arkansas at S. Carolina LSU Texas A&M at Georgia vs. Missouri vs. Princeton at NC State (Junior - 2019-20) Opponent Mount St. Mary's at MTSU	DNP DNP DNP DNP DNP DNP DNP DNP DNP DNP	FG-A	3PT-A	FT-A	0-D-T	PF			BS	ST	PTS
at Auburn at Alabama Arkansas at S. Carolina ISU Texas A&M at Georgia vs. Missouri vs. Princeton at NC State (Junior - 2019-20) Opponent Mount St. Mary's at MTSU Stetson at Virginia Morehead St.	DNP DNP DNP DNP DNP DNP DNP DNP DNP DNP	FG-A	3PT-A	FT-A	O-D-T	PF		TO	BS	ST	PTS
at Auburn at Alabama Arkansas at S. Carolina LSU Texas A&M at Georgia vs. Missouri vs. Princeton at NC State (Junior - 2019-20) Opponent Mount St. Mary's at MTSU Stetson Morehead St. Grambling St.	DNP DNP DNP DNP DNP DNP DNP DNP DNP DNP	FG-A	3PT-A	FT-A	O-D-T	PF		то	BS	ST	PTS
at Auburn at Alabama Arkansas at S. Carolina ISU Texas A&M at Georgia vs. Missouri vs. Princeton at NC State (Junior - 2019-20) Opponent Mount St. Mary's at MTSU Stetson at Virginia Morehead St.	DNP DNP DNP DNP DNP DNP DNP DNP DNP DNP	FG-A	3PT-A	FT-A	0-D-T	PF			BS	ST	PTS
at Auburn at Alabama Arkansas at S. Carolina LSU Texas A&M at Georgia vs. Missouri vs. Princeton at NC State (Junior - 2019-20) Opponent Mount St. Mary's Stetson at Virginia Morehead St. Grambling St. Grambling St. Grambling St. Samford	DNP DNP DNP DNP DNP DNP DNP DNP DNP DNP	FG-A	3PT-A	FT-A	0-D-T	PF		TO	BS	ST	PTS
at Auburn at Alabama Arkansas at S. Carolina ISU Texas A&M at Georgia vs. Missouri vs. Princeton at NC State (Junior - 2019-20) Opponent Mount St. Mary's at MTSU Stetson at Virginia At MTSU Stetson at Virginia Morehead St. Grambling St. Austin Peay Charlotte Samford Winthrop	DNP DNP DNP DNP DNP DNP DNP DNP DNP DNP	FG-A	3PT-A	FT-A	O-D-T	PF		то	BS	ST	PTS
at Auburn at Alabama Arkansas at S. Carolina LSU Texas A&M at Georgia vs. Missouri vs. Princeton at NC State (Junior - 2019-20) Opponent Mourt St. Mary's at MTSU Stetson at Virginia Morehead St. Grambling St. Austin Peay Charlotte Samford Winthrop Louisville	DNP DNP DNP DNP DNP DNP DNP DNP DNP DNP	FG-A	3PT-A	FT-A	0-D-T	PF		TO	BS	ST	PTS
at Auburn at Alabama Arkansas at S. Carolina LSU Texas A&M at Georgia vs. Missouri vs. Princeton at NC State (Junior - 2019-20) Opponent Mount St. Mary's at MTSU Stetson at Virginia Morehead St. Grambling St. Austin Peay Charlotte Samford Winthrop Louisville at Cal	DNP DNP DNP DNP DNP DNP DNP DNP DNP DNP	FG-A	3PT-A	FT-A	0-D-T	PF	A		BS	ST	PTS
at Auburn at Alabama Arkansas at S. Carolina LSU Texas A&M at Georgia vs. Missouri vs. Princeton at NC State (Unior - 2019-20) Opponent Mount St. Mary's Austin Peay Charlotte Samford Winthrop Louisville at Cal at Cal at Cal at Cal at Cal at Cal	DNP DNP DNP DNP DNP DNP DNP DNP DNP DNP	FG-A	3PT-A	FT-A	O-D-T	PF	A		BS	ST	PTS
at Auburn at Alabama Arkansas at S. Carolina LSU Texas A&M at Georgia vs. Missouri vs. Princeton at NC State (Junior - 2019-20) Opponent Mount St. Mary's at MTSU Stetson at Virginia Morehead St. Grambling St. Austin Peay Charlotte Samford Winthrop Louisville at Cal at S. Carolina Tennessee at Alabama	DNP DNP	FG-A	3PT-A	FT-A	0-D-T	PF	A		BS	ST	PTS
at Auburn at Alabama Arkansas at S. Carolina USU Texas A&M at Georgia vs. Missouri vs. Princeton at NC State (Junior - 2019-20) Opponent Mount St. Mary's at NTSU Stetson at Virginia Morehead St. Grambling St. Austin Peay Charlotte Samford Winthrop Louisville at S. Carolina Tennessee at Florida	DNP DNP DNP DNP DNP DNP DNP DNP DNP DNP	FG-A	3PT-A	FT-A	0-D-T	PF	A		BS	ST	PTS
at Auburn at Alabama Arkansas at S. Carolina LSU Texas A&M at Georgia vs. Missouri vs. Princeton at NC State (Junior - 2019-201) Opponent Mount St. Mary's at MTSU Stetson at Wirginia Morehead St. Grambling St. Austin Peay Charlotte Samford Winthrop Louisville at Cal at Cal at Cal at Cal at Cal Tennessee at Alabama at Florida Texas A&M	DNP DNP DNP DNP DNP DNP DNP DNP DNP DNP	FG-A	3PT-A	FT-A	0-D-T	PF	A		BS	ST	PTS
at Auburn at Alabama Arkansas at S. Carolina LSU Texas A&M at Georgia vs. Missouri vs. Princeton at NC State (Junior - 2019-20) Opponent Mount St. Mary's Austin Peay Charlotte Samford Winthrop Louisville at Carolina Texas A&M at Carolina Tennessee at Alabama at Holda Texas A&M at LSU Auburn	DNP DNP DNP DNP DNP DNP DNP DNP DNP DNP	FG-A	3PT-A	FT-A	0-D-T	PF	A		BS	ST	PTS
at Auburn at Alabama Arkansas at S. Carolina LSU Texas A&M at Georgia vs. Missouri vs. Princeton at NC State (Junior - 2019-20) Opponent Mount St. Mary's at MTSU Stetson at Virginia Morehead St. Grambling St. Austin Peay Charlotte Samford Winthrop Louisville at S. Carolina Tennessee at Alabama at Florida Texas A&M at LSU Auburn at Missouri	DNP DNP DNP DNP DNP DNP DNP DNP DNP DNP	FG-A	3PT-A	FT-A	0-D-T	PF	A	TO	BS	ST	PTS
at Auburn at Alabama Arkansas at S. Carolina LSU Texas A&M st Georgia vs. Missouri vs. Princeton at NC State (Junior - 2019-20) Opponent Mount St. Mary's At NTSU Stetson at Virginia Morehead St. Austin Peay Charlotte Samford Winthrop Louisville at S. Carolina Texas A&M at Horida Texas A&M at USU	DNP DNP DNP DNP DNP DNP DNP DNP DNP DNP	FG-A	3PT-A	FT-A	0-D-T	PF	A	TO	BS	ST	PTS
at Auburn at Alabama Arkansas at S. Carolina LSU Texas A&M at Georgia vs. Missouri vs. Princeton at NC State (Junior - 2019-20) Opponent Mount St. Mary's at MTSU Stetson at Virginia Morehead St. Grambling St. Austin Peay Charlotte Samford Winthrop Louisville at Cal at Cal at Cal at Cal Tennessee at Alabama at Florida Texas A&M at LSU Auburn at Missouri Florida	DNP DNP DNP DNP DNP DNP DNP DNP DNP DNP	FG-A	3PT-A	FT-A	0-D-T	PF	A	TO	BS	ST	PTS
at Auburn at Alabama Arkansas at S. Carolina LSU Texas A&M st Georgia vs. Missouri vs. Princeton at NC State (Junior - 2019-20) Opponent Mount St. Mary's At NTSU Stetson at Virginia Morehead St. Austin Peay Charlotte Samford Winthrop Louisville at S. Carolina Texas A&M at Horida Texas A&M at USU	DNP DNP DNP DNP DNP DNP DNP DNP DNP DNP	FG-A	3PT-A	FT-A	0-D-T	PF	A	TO	BS	ST	PTS
at Auburn at Alabama Arkansas at S. Carolina USU Texas A&M at Georgia vs. Missouri vs. Princeton at NC State (Junior - 2019-20) Opponent Mount St. Mary's at MTSU Stetson Mourt St. Mary's at MTSU Stetson Mourt St. Mary's at WTSU Stetson Grambling St. Austin Peay Charlotte Samford Winthrop Louisville at Cal at S. Carolina Texas A&M at Florida Alabama at Arkansas Miss. State at Ole Miss	DNP DNP DNP DNP DNP DNP DNP DNP DNP DNP	FG-A	3PT-A	FT-A	0-D-T	PF	A	TO	BS	ST	PTS
at Auburn at Alabama Arkansas at S. Carolina LSU Texas A&M at Georgia vs. Missouri vs. Princeton at NC State (Junior - 2019-20) Opponent Mount St. Mary's At NTSU Stetson at Virginia Morehead St. Austin Peay Charlotte Samford Winthrop Louisville at Cal at S. Carolina Texas A&M at LSU Auburn at Missouri Florida Texas A&M at LSU Auburn at Missouri Florida Alabama at Arkansas Miss. State at Oli Miss S. Carolina	DNP DNP DNP DNP DNP DNP DNP DNP DNP DNP	FG-A	3PT-A	FT-A	0-D-T	PF	A		BS	ST	PTS
at Auburn at Alabama Arkansas at S. Carolina USU Texas A&M at Georgia vs. Missouri vs. Princeton at NC State (Junior - 2019-20) Opponent Mount St. Mary's at MTSU Stetson Mourt St. Mary's at MTSU Stetson Mourt St. Mary's at WTSU Stetson Grambling St. Austin Peay Charlotte Samford Winthrop Louisville at Cal at S. Carolina Texas A&M at Florida Alabama at Arkansas Miss. State at Ole Miss	DNP DNP DNP DNP DNP DNP DNP DNP DNP DNP	FG-A	3PT-A	FT-A	0-D-T	PF	A	TO	BS	ST	PTS

EXTRA STATS ...

	19-20	Career		19-20	Career
Scored 10+ Points	-	-	2+ Steals	-	-
Scored 15+ Points	-	-	Led UK in Scoring	-	-
Scored 20+ Points	-	-	Led UK in Rebounds	-	-
Made 3+ 3FG	-	-	Led UK in Assists	-	1
Double-figure Rebs	-	-	Led UK in Steals	-	1
Double-doubles	-	-	Led UK in Blocks	-	1
3+ Assists	-	1			





@jkr_



@jaida_roper



JAIDA ROPER #32 • GUARD • SR • 5-6

MEMPHIS, TENN./HOUSTON HS

GENERAL

Very athletic and fast guard who contributed right away in her first year on campus ... Loves to push the tempo and play in transition ... Always looking for the open teammate, but can score as well ... Incredible interior passer ... One of the more vocal players on the team that is a big/ fun personality in the locker room.

• SEC Academic Honor Roll (2017, 2018, 2019)

2019-20 (SENIOR)

In season opener against Mount St. Mary's, scored 13 points going 3-of-3 from the field, 1-of-1 from the 3 and 6-of-8 from the line... Recorded a career-high eight assists against Stetson, including tying a career-high four steals... Scored 10 points against Grambling State, adding seven assists and three steals... Posted 10 points against Austin Peay, dishing out four assists... Scored 10 points against Austin Peay, adding four steals... Led the team with seven assists against Samford... Led UK in points for the first time in her career against Winthrop, doubling her career high to score 30 points on 12-of-13 FG, including 3-of-4 3FG, which is the third-best FG percentage by a player in a single game in program history, added four assists and two steals.

2018-19 (JUNIOR)

Played in all 33 of the team's games with two starts averaging 20.8 minutes per game ... Averaged 6.8 points per game finishing second on the team with 77 assists ... Also added 27 steals and 1.9 rebounds per game ... Hit 39.7 percent from the field, 34.6 percent from long range and 83.1 percent from the free-throw line ... Scored 10 or more points in eight games with one 15+ point performance ... Had three or more assists in 11 games and two or steals in six games ... Led UK in assists nine times during the year ... Hit at least one three in 20 of her 33 games played and had at least one assist in 29 games ... Led Kentucky in assists with six in season opener vs. Alabama State, scoring eight points with four steals in 22 minutes ... Played 24 minutes vs. USF in first game of Paradise Jam, scoring 13 points on 5-of-9 shooting with two 3s ... In second game of Paradise Jam vs. UCLA she went 3-of-4 from long range for nine points ... Shined vs. Murray State scoring a career-high 15 points on 5-of-8 shooting and led UK with six assists ...

CAREER HIGHS

POINTS:	30 vs. Winthrop, 12/11/19
FGM:	12 vs. Winthrop, 12/11/19
FGA:	13 vs. Winthrop, 12/11/19
FTM:	10 vs. MSU, 11/28/18
FTA:	10 vs. MSU, 11/28/18
3FGM:	3(3x) last vs. Winthrop, 12/11/19
<u>3FGA:</u>	5(2x) last vs. Grambling State, 11/26/19
O-REBOUNDS:	3(3x) last at LSU, 1/19/20
D-REBOUNDS:	6 vs. Samford, 12/08/19
TOTAL REBOUNDS:	6(2x) last vs. Samford, 12/08/19
Assists:	8 vs. Stetson, 11/13/19
BLOCKS:	2 vs. Marshall, 11/26/17
STEALS:	4(3x) last vs. Stetson, 11/13/19
MINUTES:	33 AT LSU, 01/17/19

POINTS:	30 vs. Winthrop, 12/11/19
FGM:	12 vs. Winthrop, 12/11/19
FGA:	13 vs. Winthrop, 12/11/19
FTM:	6 vs. Mount St. Mary's, 11/05/19
FTA:	8 vs. Mount St. Mary's, 11/05/19
<u>3FGM:</u>	3 vs. Winthrop, 12/11/19
<u>3FGA:</u>	5 vs. Grambling State, 11/26/19
O-REBOUNDS:	3 at LSU, 1/19/20
D-REBOUNDS:	6 vs. Samford, 12/08/19
TOTAL REBOUNDS:	6 vs. Samford, 12/08/19
Assists:	8 vs. Stetson, 11/13/19
BLOCKS:	-
Steals:	4 vs. Stetson, 11/13/19
Minutes:	31 at Virginia, 11/16/19

SEASON HIGHS

CAREER STATS FT-FTA РСТ TOT-AVG GP-GS MIN FG-FGA PCT 3FG-FGA PCT OFF-DEF PF-FO то BLK ST PTS-AVG Year Α 2016-17 32-2 385-12.0 28-88 .318 10-32 .313 17-21 .810 11-18 29-0.9 35-0 39 29 1 12 83-2.6 33-50 55-1.8 7 146-4.9 2017-18 30-2 538-17.9 49-135 .363 15-41 .366 .660 10-45 49-1 57 46 16 685-20.8 27-78 59-71 .831 20-42 62-1.9 77 27 224-6.8 2018-19 33-2 69-174 .397 .346 58-1 42 1 2019-20 18-7 443-24.6 44-106 .415 12-37 .324 29-43 .674 14-28 42-2.3 36-2 58 30 0 18 129-7.2 .746 188-1.7 9 TOTAL 113-13 2051-18.2 190-503 .378 64-188 .340 138-185 55-133 178-4 231 147 73 582-5.2

Played an instrumental role in win at Tennessee, scoring 10 points, including a 3 in the final minute to stretch Kentucky's lead by five ... Scored eight of Kentucky's last nine points in the game and led Wildcats with three assists ... Made her second start of the season at LSU, adding a valuable statline with 10 points, three assists, two steals and a rebound ... Huge minutes vs. Princeton in the NCAA Tournament playing 30 minutes with seven points, one 3, three rebounds, five assists and two steals.

2017-18 (SOPHOMORE)

Played in 30 games with two starts ... Averaged 17.9 minutes per game ... Posted 4.9 points per game and finished second on the team with 57 assists during the year ... Hit 36.6 percent from long range ... Scored 10 or more points in six games ... Led Kentucky in rebounding once with a career-high six rebounds at Florida ... Paced the Wildcats in assists seven times and in steals four times ... Set career highs during the season in points scored, field-goals made, free-throws made, 3-pointers made, offensive rebounds, defensive rebounds, total rebounds, assists, blocks, steals and minutes ... Started the season by setting back-to-back-to-back career-high scoring performances with nine points against Sacramento State and 10 points vs. Gardner-Webb before 14 at Montana ... Added five rebounds and three assists against Montana ... Dished out five assists against Marshall with five rebounds ... Had back-to-back games with six assists against Tennessee Tech and Evansville adding 10 points against the Aces with twp rebounds ... Had two or more assists in 18 games ... Played a career-high 32 minutes vs. Georgia with eight points.

2016-17 (FRESHMAN)

Played in 32 of the team's 33 games with two starts ... Averaged 12.0 minutes per game, 2.6 points per game and 1.2 assists per game with 12 steals ... First career start came against Radford when she played a season-best 25 minutes, scoring two points with four assists ... Also started against Washington State ... Showed her ability as an interior passer with three or more assists in five games, while leading Kentucky in assists three times ... Career-high eight points against Georgia, going 2-for-3 from long range with one assist ... Followed that performance with six points against Arkansas, hitting two 3s ... Scored seven points four times, including seven points and five assists against Ole Miss and seven points and four assists against Georgia ... Had a season-best six assists against New Hampshire.

HIGH SCHOOL

A four-star prospect according ProspectsNation.com and three-star guard according to ESPN. com ... Earned high praise for her performance in the 2015 EBA Super 64 Camp, as ProspectsNation.com listed her strengths as slasher, distributor and coachable ... Played in the Basketball Coach Association of Tennessee East-West All-Star game in 2016 ... Shined in her team's 15-AAA championship game last season, scoring 22 points to earn the tournament most valuable player award ... Scored over 1,500 career points for Houston High School under head coach Chad Becker ... Averaged 13.2 points per game, 5.2 assists per game, 4.1 rebounds per game and 2.8 steals per game her senior season ... The Commercial Appeal Best of Preps Class AAA honors fourth straight seasons ... Helped Houston High School to several championships ... As a sophomore, she led the team to the Division I Class AAA State Tournament, where she posted a team-high nine points in the team's loss to Blackman ... Was named the district most valuable player as a sophomore as Houston High finished with a 26-8 record and won a district and regional championship ... Was one of 17 Class AAA players to be named to the Tennessee Sports Writers Association All-State Team her sophomore year ... Averaged 17.8 points per game, 5.7 assists per game, 3.9 steals per game and 3.6 rebounds per game, shooting 40 percent from 3-point land as a sophomore Was named to the all-region tournament team her junior and sophomore seasons.

PERSONAL

Place of Birth: Chicago, III. ... Parent(s): John and Kina Roper ... Siblings: One brother (John) ... Major: Psychology ... Shooting Hand: Right

		EX	FRA STATS			
	19-20	Career		19-20	Career	
Scored 10+ Points	6	20	3+ Assists	10	30	
Scored 15+ Points	1	2	2+ Steals	5	14	
Scored 20+ Points	1	1	Led UK in Scoring	1	1	
Scored 25+ Points	1	1	Led UK in Rebounds	1	2	
Scored 30+ Points	1	1	Led UK in Assists	5	24	
Made 3+ 3FG	1	3	Led UK in Steals	1	7	
Double-figure Rebs	-	-	Led UK in Blocks	-	5	
Double-doubles	-	-				

GAME-BY-GAME STATS

(Freshman - 2016- Opponent	Min	FG-A	3PT-A		0-D-T	PF	A	то	BS		PTS
Miami (Fla.) Albany	4 14	0-0 0-2	0-0 0-0	0-0 0-0	0-0-0	0	1 1	1	0	0	0
New Hampshire at Colorado	21 10	1-5	0-0	0-0	0-1-1	0	6	1	0	0	2
MSU Samford	9	0-2	0-0	2-4	0-0-0	1	0	3	0	0	2
Oklahoma	2	0-0	0-0	0-0	0-0-0	0	0	0	0	0	0
at Louisville MTSU	DNP 18	2-3	0-0	3-4	1-2-3	1	3	1	0	0	7
Arizona St. Radford	5 25	0-1 1-5	0-0 0-2	0-0 0-0	0-0-0 0-1-1	0	0	0	0	1	0
Washington St. at Duke	16 6	0-0	0-0	0-0	0-0-0	2	1	2	0	1	0
at Tennessee	9	1-3	0-1	0-0	0-0-0	2	1	1	Ō	0	2
Mizzou TAMU	21 11	2-7 1-3	1-3 0-1	0-0 0-0	1-2-3 1-0-1	1	2 0	1	0	0	5
at Alabama Georgia	16 24	1-6 2-4	0-2	0-0 2-2	1-1-2 0-2-2	2	1 4	0	0	0	2
at LSU at Auburn	16 9	2-5 0-2	1-2 0-2	0-0 0-0	3-0-3 0-1-1	0	1	3 3	0	0	5
Ole Miss	18	2-4	1-1	2-2	1-0-1 2-1-3	4 2	5	1	0	0	7
at Mizzou USC	16 13	0-1	0-1	2-2 1-2	0-1-1	1	1	1	0	1	1
Vandy at Georgia	10 14	0-4	0-2 2-3	0-0 0-0	0-0-0 0-1-1	0	0	0	1	2	0
at Arkansas Florida	7	2-2	2-2	0-0	0-0-0	0	0	0	0	0	6
Miss. St. at USC	17	2-6	0-1	0-0	1-2-3 0-0-0	2	1 1	1 0	0	0	4
vs. Alabama	6	0-1	0-0	0-0	0-0-0	1	0	0	0	0	0
vs. USC Belmont	15 5	0-1	0-1	0-0	0-1-1	1	2	0	0	1	0
Ohio State	3	0-1	0-1	0-0	0-0-0	1	1	0	0	0	0
(Sophomore - 201	7-18)	FC 4			0.0.7	05		70		67	DTO
Opponent Sacramento St.	Min 21	FG-A 3-6	3PT-A 1-2	2-2	0-D-T 2-0-2	PF 2	A 3	T0 1	BS 1	0	PTS 9
Gardner-Webb at Montana	25 26	5-5 5-10	0-0 1-5	0-0 3-3	0-1-1 1-4-5	3	2	0	0	0	10 14
at Washington St. Morehead St.	21 25	1-6 3-6	0-1	2-3 4-7	2-1-3	1 4	2	2	1	0	4
Marshall	22	0-5	0-1 0-1 3-4	1-2	0-5-5	0	5	1	2	0	1
at Baylor Tennessee Tech	24	1-5	1-3	4-6	0-0-0 1-3-4	3	1 6	2	1	1	12
Evansville at FGCU	23 29	4-8 5-8	0-1 1-1	2-5 0-0	1-1-2 1-3-4	3 3	6 2	1	1	1	10 11
at Miami (Fla.) Louisville	DNP 24	3-5	1-2	2-2	0-1-1	2	2	3	0	0	9
California	25	2-10	1-2	1-2	0-1-1	2	2	3	Ō	2	9 6 4
at Middle Tenn. Tennessee	21 32	1-3 2-7	1-2 1-4	1-2 0-0	0-1-1 0-4-4	1 4	1	3	0	1	5
at TAMU Georgia	5 32	1-3 2-6	1-1 0-1	0-0 4-4	0-0-0 0-4-4	2	1	0	0	0	3
at Florida at Vanderbilt	24	1-7	1-2	0-0	1-5-6	1	1 2	2	0	0	3
South Carolina	12	1-1	0-0	0-0	0-0-0	1	3	1	Ō	0	2
Alabama at Arkansas	12 14	1-3 1-2	0-1 0-0	0-0 3-4	0-0-0 0-2-2	0	2	3	0	1	2
Auburn	7 DNP	0-2	0-0	0-0	0-0-0	0	2	0	0	1	0
at Missouri	8	0-2 1-1	0-1 1-1	0-0 0-0	0-0-0 1-1-2	0	0	0	0	0	0
at Mississippi St. Arkansas	13	1-4	0-1	0-0	0-1-1	1	1	0	0	0	2
at South Carolina at Ole Miss	6	0-0	0-0	0-0 0-0	0-2-2 0-1-1	1	1	3	0	0	0
Mississippi St.	5	0-1	0-1	0-0	0-0-0	0	0	1	0	0	0
vs. Alabama	14	0-2	0-0	0-0	0-0-0	2	0	0	0	0	0
vs. Alabama vs. Miss. State	14 9	0-2 1-5	0-0 1-3	0-0 0-0			0	0	0 0	0	3
vs. Alabama	9	1-5	1-3	0-0	0-0-0 0-0-0	2		0	0	0	3
vs. Alabama vs. Miss. State (Junior - 2018-19) Opponent Alabama State	9 Min 22	1-5 FG-A 3-6	1-3 3PT-A 1-3	0-0 FT-A 1-2	0-0-0 0-0-0 0-D-T 1-2-3	2 2 PF 0	0 A 6	0 TO 2	0 BS 0	0 ST 4	3 PTS 8
vs. Alabama vs. Miss. State (Junior - 2018-19) Opponent Alabama State Southern Virginia	9 Min 22 18 19	FG-A 3-6 3-6 4-7	3PT-A 1-3 2-3 1-2	0-0 FT-A 1-2 0-0 2-2	0-0-0 0-0-0 0-D-T 1-2-3 0-2-2 0-0-0	2 2 PF 0 1	0 A 6 2 3	0 TO 2 0 1	0 BS 0 0 0	0 ST 4 0 0	3 PTS 8 11
vs. Alabama vs. Miss. State (Junior - 2018-19) Opponent Alabama State Southern Virginia Hight Point vs. USF	9 Min 22 18 19 23 24	FG-A 3-6 3-6 4-7 1-6 5-9	3PT-A 1-3 2-3 1-2 1-2 2-3	0-0 FT-A 1-2 0-0 2-2 0-0 1-1	0-0-0 0-0-0 1-2-3 0-2-2 0-0-0 0-1-1 1-2-3	2 2 PF 0 1 1 1 2	0 A 6 2 3 2 2 2	0 TO 2 0 1 2 0	0 BS 0 0 0 0 1 0	0 ST 4 0 0 0 0	3 PTS 8 11 3 13
vs. Alabama vs. Miss. State (Junior - 2018-19) Opponent Alabama State Southern Virginia Hight Point vs. USF vs. UCLA vs. UUCA	9 Min 22 18 19 23 24 26 17	FG-A 3-6 3-6 4-7 1-6 5-9 3-5 1-4	1-3 3PT-A 1-3 2-3 1-2 1-2	0-0 FT-A 1-2 0-0 2-2 0-0	0-0-0 0-0-0 1-2-3 0-2-2 0-0-0 0-1-1 1-2-3 0-0-0 0-1-1	2 2 PF 0 1	0 A 6 2 3 2	0 TO 2 0 1 2	0 BS 0 0 0 1	0 ST 4 0 0 0	3 PTS 8 11
vs. Alabama vs. Miss. State (Junior - 2018-19) Opponent Alabama State Southern Virginia Hight Point vs. USF vs. UCLA vs. UNC Morehead St.	9 Min 22 18 19 23 24 26 17 26	FG-A 3-6 3-6 4-7 1-6 5-9 3-5 1-4 2-8	1-3 3PT-A 1-3 2-3 1-2 1-2 2-3 3-4 1-2 0-4	0-0 FT-A 1-2 0-0 2-2 0-0 1-1 0-0 3-4 10-10	0-0-0 0-0-0 1-2-3 0-2-2 0-0-0 0-1-1 1-2-3 0-0-0 0-1-1 2-2-4	2 2 0 1 1 1 2 4 4 3	0 A 6 2 3 2 2 1 0 1	0 TO 2 0 1 2 0 0 1 3	0 BS 0 0 0 1 0 0 0 0 0 0	0 ST 4 0 0 0 0 1 1 2	3 PTS 8 11 3 13 9 6 14
vs. Alabama vs. Miss. State (Junior - 2018-19) Opponent Alabama State Southern Virginia Hight Point vs. USF vs. UCLA vs. UCLA vs. UCLA vs. UCLA to USF Morehead St. Rhode Island at Louisville	9 Min 22 18 19 23 24 26 17 26 20 11	1-5 FG-A 3-6 3-6 4-7 1-6 5-9 3-5 1-4 2-8 0-5 2-3	1-3 3PT-A 1-3 2-3 1-2 1-2 2-3 3-4 1-2 0-4 0-0 1-2	FT-A 1-2 0-0 2-2 0-0 1-1 0-0 3-4 10-10 4-5 0-1	0-0-0 0-0-0 1-2-3 0-2-2 0-0-0 0-1-1 1-2-3 0-0-0 0-1-1 1-2-3 0-0-0 0-1-1 2-2-4 3-0-3 0-2-2	2 2 PF 0 1 1 1 2 4 4	0 A 6 2 3 2 2 1 0 1 3 0	0 2 0 1 2 0 0 1 3 0 1 3 0 1	0 BS 0 0 0 0 1 0 0 0 0 0 0 0 0 0	0 ST 4 0 0 0 1 1 2 0 0 0	3 8 8 11 3 13 9 6 14 4 5
vs. Alabama vs. Miss. State (Junior - 2018-19) Opponent Alabama State Southern Virginia Hight Point vs. USF vs. UCLA vs. UNC Morehead St. Rhode Island at Louisville MTSU W. Carolina	9 Min 22 18 19 23 24 26 17 26 20 11 17 23	1-5 FG-A 3-6 3-6 4-7 1-6 5-9 3-5 1-4 2-8 0-5 2-3 2-3 5-8	3PT-A 1-3 2-3 1-2 1-2 2-3 3-4 1-2 0-4 0-0 1-2 0-0 2-4	FT-A 1-2 0-0 2-2 0-0 1-1 0-0 3-4 10-10 4-5 0-1 2-2 0-0	0-0-0 0-0-0 1-2-3 0-2-2 0-0-0 0-1-1 1-2-3 0-0-0 0-1-1 2-2-4 3-0-3 0-2-2 0-2-2 0-2-2 0-1-1 1-2-3	2 2 PF 0 1 1 1 2 4 4 3 1 3 2 1	0 A 6 2 3 2 2 1 0 1 3 0 1 7	0 2 0 1 2 0 1 2 0 1 3 0 1 3 0 1 4 1	0 BS 0 0 0 0 0 0 0 0 0 0 0 0 0 0 0 0 0 0	0 ST 4 0 0 0 0 0 1 1 1 2 0 0 0 0 1	3 PTS 8 8 11 3 13 9 6 14 4 4 5 6 6 12
vs. Alabama vs. Miss. State (Junior - 2018-19) Opponent Alabama State Southern Vriginia Hight Point vs. USF vs. UNC Morehead St. Morehead St. Mrode Island at Louisville MTSU W. Carolina Murray St.	9 Min 22 18 19 23 24 26 17 26 20 11 17 23 23 25	FG-A 3-6 3-6 3-6 4-7 1-6 5-9 3-5 1-4 2-8 0-5 2-3 2-3 2-3 5-8 5-8 5-8	3PT-A 1-3 2-3 1-2 1-2 2-3 3-4 1-2 0-4 0-0 1-2 0-0 2-4 1-4 2-4	FT-A 1-2 0-0 2-2 0-0 1-1 0-0 3-4 10-10 4-5 0-1 2-2	0-0-0 0-0-0 1-2-3 0-2-2 0-0-0 0-1-1 1-2-3 0-0-0 0-1-1 2-2-4 3-0-3 0-2-2 0-1-1 1-2-3 0-2-2 0-1-1 1-2-3	2 2 PF 0 1 1 1 2 4 4 3 1 3 2 1 1 2 2	0 A 6 2 3 2 2 1 0 1 3 0 1 7 6 5	0 TO 2 0 1 2 0 0 1 1 3 0 1 1 4 1 0 3 3	0 BS 0 0 0 1 0 0 0 0 0 0 0 0 0 0 0 0	0 ST 4 0 0 0 0 1 1 2 0 0 0 0 0	3 PTS 8 8 111 3 133 133 9 9 6 14 4 4 5 6 6 12 15 12
vs. Alabama vs. Miss. State (Junior - 2018-19) Opponent Alabama State Southern Virginia Hight Point vs. USF vs. UCLA vs. USF vs. UCLA vs. UCLA vs. UCLA vs. UCLA vs. UCLA vs. UCLA vs. UNCLA MTSU MTSU MTSU MTSU Vanderbilt	9 Min 22 18 19 23 24 26 17 26 20 11 17 23 23 25 24	FG-A 3-6 3-7 1-6 5-9 3-5 1-4 2-8 0-5 2-3 2-3 2-3 5-8 5-8 5-8 5-8 2-6	3PT-A 1-3 2-3 1-2 1-2 2-3 3-4 1-2 0-4 0-0 1-2 0-0 2-4 1-4 2-4 1-4	FT-A 1-2 0-0 2-2 0-0 1-1 0-0 3-4 10-10 4-5 0-1 2-2 0-0 3-4 10-10 4-5 0-1 2-2 0-0 4-5 0-0 3-4	0-0-0 0-D-T 1-2-3 0-2-2 0-0-0 0-1-1 1-2-3 0-0-0 0-1-1 2-2-4 3-0-3 0-2-2 0-1-1 1-2-3 0-2-2 0-1-1 1-2-3 0-2-2 1-2-3 0-2-2	2 2 PF 0 1 1 1 2 4 4 3 1 3 2 1	0 A 6 2 3 2 2 2 1 0 1 3 0 1 7 6 5 5	0 2 0 1 2 0 0 1 2 0 0 1 1 3 0 0 1 1 4 1 0 3 3 2	0 BS 0 0 0 0 0 0 0 0 0 0 0 0 0 0 0 0 0 0	0 ST 4 0 0 0 0 1 1 2 0 0 0 1 1 1 1 1 1 1 1 1 1	3 PTS 8 8 11 3 13 9 6 14 4 4 5 6 6 12
vs. Alabama vs. Miss. State (Junior - 2018-19) Opponent Alabama State Southern Virginia Hight Point vs. USF vs. UCLA vs. USF ws. UCLA vs. UCLA vs. UNC Morehead St. Rhode Island at Louisville MTSU W. Carolina Murray St. Sacred Heart Vanderbilt at Tennessee	9 Min 22 18 19 23 24 26 17 26 17 26 20 11 17 23 20 11 17 23 23 25 24 22 27	FG-A 3-6 3-6 4-7 1-6 5-9 3-5 1-4 2-8 0-5 2-3 2-3 5-8 5-8 5-8 5-8 5-8 2-6 2-5 3-8	3PT-A 1-3 2-3 1-2 1-2 2-3 3-4 1-2 0-4 0-4 0-0 1-2 0-0 1-2 0-0 1-2 0-4 1-4 1-4 1-4 1-3	P-0 1-2 0-0 2-2 0-0 1-1 0-0 3-4 10-10 4-5 0-0 3-4 0-0 3-4 0-1 2-2 0-0 3-4 0-0 3-4	0-0-0 0-0-1 1-2-3 0-2-2 0-0-0 0-1-1 1-2-3 0-0-0 0-1-1 1-2-4 3-0-3 0-2-2 0-1-1 1-2-3 0-2-2 1-2-3 0-2-2 1-2-3 0-2-2 0-0-0 1-0-1	2 2 PF 0 1 1 1 2 4 4 3 1 3 2 1 1 2 2 3 3	A 6 2 2 2 2 1 0 1 3 0 1 7 6 5 5 1 3	0 2 0 1 2 2 0 0 0 1 1 3 0 0 1 1 4 4 1 0 0 3 2 2 4 4	0 BS 0 0 0 0 0 0 0 0 0 0 0 0 0 0 0 0 0 0	0 ST 4 0 0 0 0 1 1 2 0 0 0 0 1 1 1 1 1 1 1 1 1 1 1 1 1	3 PTS 8 8 111 133 9 9 6 14 4 4 5 6 6 122 15 122 8 5 10
vs. Alabama vs. Miss. State (Junior - 2018-19) Opponent Alabama State Southern Virginia Hight Point vs. USF vs. UCLA vs. USF vs. UCLA vs. UCK Morehead St. Morde Island at Louisville MTSU W. Carolina Murray St. Sacred Heart Vanderbilt at Tennessee Ole Miss at LSU	9 Min 22 18 19 23 24 26 17 26 20 11 17 23 23 25 24 22 27 25 33	FG-A 3-6 3-6 4-7 1-6 5-9 3-5 1-4 2-8 0-5 2-3 2-3 5-8 5-8 5-8 5-8 5-8 5-8 5-8 5-8	3PT-A 1-3 2-3 1-2 2-3 3-4 1-2 0-4 0-0 1-2 0-4 0-0 2-4 1-4 1-4 1-4 1-3 0-2 0-3	0-0 FT-A 1-2 0-0 2-2 0-0 3-4 10-10 4-5 0-0 3-4 0-0 3-4 0-0 3-4 0-0 3-4 0-0 3-4 0-0 3-4 0-0 3-4 0-0 3-4 0-0 3-4 0-0 3-4 0-2	0-0-0 0-0-1 1-2-3 0-2-2 0-0-0 0-1-1 1-2-3 0-0-1 1-2-3 0-0-1 1-2-3 0-2-2 0-1-1 1-2-3 0-2-2 1-2-3 0-2-2 1-2-3 0-2-2 0-0-0 1-0-1 0-1-1 0-1-1	2 2 0 1 1 1 2 4 4 3 1 1 2 2 2 3 3 4 1	A 6 2 3 2 2 1 0 1 3 0 1 7 6 5 5 1 3 4 3	0 2 0 1 2 0 0 0 1 1 3 0 0 1 1 4 4 1 0 0 3 2 2 4 4 4 3 3 4	0 BS 0 0 0 0 0 0 0 0 0 0 0 0 0	0 ST 4 0 0 0 0 1 1 2 0 0 0 0 1 1 1 1 1 1 1 2 2 2	3 PTS 8 8 8 11 3 3 3 9 9 6 14 4 4 5 6 6 14 12 15 12 8 8 5 5 10 7 7 10
vs. Alabama vs. Miss. State (Junior - 2018-19) Opponent Alabama State Southern Virginia Hight Point vs. USC vs. USC vs. USC vs. USC vs. USC vs. USC vs. USC Microsoft Vs. USC Microsoft Vs. USC vs. US	9 Min 22 18 19 23 24 26 17 26 20 11 17 23 25 24 22 27 25 33 18	FG-A 3-6 3-6 4-7 1-6 5-9 3-5 1-4 2-3 0-5 2-3 2-3 2-3 2-3 5-8 5-8 5-8 5-8 5-8 5-8 5-8 5-8	3 3 7 3 7 1 3 1 2 3 3 4 1 2 3 3 4 1 2 3 3 4 1 2 3 3 4 1 2 3 3 4 1 2 3 3 4 1 1 2 3 3 4 1 1 2 3 3 4 1 1 2 3 3 4 1 1 2 3 3 4 1 1 2 3 3 4 1 1 2 3 3 4 1 1 2 3 3 4 1 1 2 3 3 4 1 1 2 0 0 0 1 1 2 0 0 0 1 1 2 0 0 0 1 1 2 0 0 0 1 1 2 0 0 0 1 1 2 4 1 1 2 1 1 2 1 1 2 1 1 2 1 1 2 1 1 2 1 1 2 1 1 2 1 1 1 2 1 1 1 1 2 1 1 1 1 1 1 1 1 1 1	0-0 FT-A 1-2 0-0 2-2 0-0 1-1 0-0 3-4 10-10 4-5 0-0 3-4 0-0 3-4 0-1 2-2 0-0 3-4 5-7 2-2 0-0 3-4 5-7 2-2 0-0	0-0-0 0-0-1 1-2-3 0-2-2 0-0-0 0-1-1 1-2-3 0-0-0 0-1-1 1-2-3 0-2-2 0-1-1 1-2-3 0-2-2 0-2-2 1-2-3 0-2-2 1-2-3 0-2-2 1-2-3 0-2-2 0-0-0 1-0-1 1 0-1-1 0-1-1 0-1-1 0-1-1 0-1-1 0-1-1 0-2-2 0-2-2 0-0-0 0-0 0-1 0-1 0-1 0-1 0-1 0-1 0-1 0	2 2 0 1 1 1 2 4 4 4 3 1 3 2 1 1 2 2 3 3 4	A 6 2 2 2 1 0 1 3 0 1 7 6 5 5 1 3 4	0 2 0 1 2 2 0 0 0 1 1 3 0 0 1 1 4 4 1 0 0 3 2 2 4 4 4 3	0 BS 0 0 0 0 0 0 0 0 0 0 0 0 0	0 ST 4 0 0 0 0 1 1 2 0 0 0 0 1 1 1 1 1 1 1 1 1 1 1 1 1	3 8 8 111 3 133 133 9 9 6 6 14 4 4 5 5 12 122 122 125 125 100 7 7 00 3
vs. Alabama vs. Miss. State (Junior - 2018-19) Opponent Alabama State Southern Virginia Hight Point vs. USF vs. USLA vs. USF Workhold Morchesland At 200 Wit Carolina Murray St. Sacred Heart Vanderbilt at Miss at ESU Missouri at ESU Missouri at ESU Missouri at State Sacred Heart Vanderbilt at Miss St. St. Sacred Heart Sacred Heart Vanderbilt at Miss St. St. Sacred Heart Sacred Heart Sacred Heart Sacred Heart Sacred Heart Sacred Heart Sacred Heart Sacred Heart Sacred Heart Sacred Heart Missouri At Sacred Heart Sacred Hear	9 Min 22 18 19 23 24 26 17 26 17 20 11 77 23 24 25 24 27 25 33 18 19 20	1.5 FG-A 3-6 3-6 3-6 3-6 3-6 3-6 3-6 3-6 3-6 3-6 3-6 3-6 3-6 3-6 3-6 3-6 3-6 3-5 3-8 2-6 2-3 2-3 2-3 2-3 5-8 2-6 2-5 3-8 1-3 4-9 1-5 1-6	3PT-A 1-3 2-3 1-2 1-2 1-2 2-3 3-4 1-2 0-0 1-2 0-0 1-2 0-0 1-2 0-0 1-2 1-4 1-4 1-4 1-4 1-3 0-2 0-3 1-3 0-1 1-2	0-0 FT-A 1-2 0-0 2-2 0-0 1-1 0-0 3-4 10-10 3-4 0-0 3-4 0-0 3-4 0-0 3-4 0-0 3-4 0-0 3-4 0-0 3-4 0-0 3-4 0-0 3-4 0-0 3-4 0-0 3-4 0-0 3-4 0-0 3-4 0-0 3-4 0-0 2-2	0-0-0 0-0-0 1-2-3 0-2-2 0-0-0 0-1-1 1-2-3 0-2-2 0-1-1 1-2-3 0-2-2 0-1-1 1-2-3 0-2-2 0-1-1 1-2-3 0-2-2 0-2-2 0-0-0 1-0-1 1-2-3 0-2-2 0-0-0 1-0-1 1-2-3 0-2-2 0-0-0 0-1-1 1-2-3 0-2-2	2 2 PF 0 1 1 1 2 4 4 4 3 1 2 2 1 1 2 2 3 3 4 4 1 1 3 2 2 3 3 4 1 1 2 2 2 3 3 2 4 2 2 2 3 3 3 4 4 1 1 2 2 2 2 3 3 3 4 4 1 1 2 2 2 2 3 3 3 3 4 4 1 2 2 2 2 3 3 3 4 3 1 2 2 2 2 3 3 3 3 3 3 4 2 2 3 3 3 3 3 3 3	A 6 2 2 2 2 1 0 1 3 0 1 7 6 5 5 5 1 3 4 3 0 1 1 7 1 3 4 3 0 1 1 3	0 TO 2 0 1 2 0 0 1 2 0 0 1 1 3 0 0 1 1 4 4 1 0 3 2 4 4 4 4 3 3 0 0 1 1 0 0 0 0 0 0 0 0 0 0 0 0 0	BS 0	0 ST 4 0 0 0 0 1 1 1 2 0 0 0 1 1 1 1 1 1 1 1 2 0 0 0 0 2 0 0 0 0 0 0 0 0 0 0 0 0 0	3 PTS 8 8 11 3 3 9 9 6 14 4 4 4 5 5 12 12 12 12 12 12 12 12 12 10 10 17 12 12 13 13 13 13 13 13 13 13 13 13
vs. Alabama vs. Miss. State (Junior - 2018-19) Opponent Alabama State Southern Virginia Hight Point vs. USC vs. USC vs. USC vs. USC vs. USC vs. USC Micholand Mirray St. Sacred Heart Vanderbilt at Miss vir at Miss. St. at Tennessee Ole Miss at SU Missouri at Texas A&M S. Carolina Florida at Auburn	9 Min 22 18 19 23 24 26 17 26 17 26 20 11 17 23 23 23 24 26 17 26 20 17 26 20 21 26 20 20 21 26 20 20 20 20 20 20 20 20 20 20	1-5 FG-A 3-6 3-6 3-6 3-6 3-6 3-6 3-6 3-6 3-6 3-6 3-6 3-6 3-6 3-7 1-6 5-8 5-8 5-8 5-8 5-8 5-8 2-6 2-5 3-8 1-3 4-9 1-5 1-6 1-6 1-6 1-6 0-2	1-3 3PT-A 1-3 2-3 1-2 2-3 1-2 2-3 3-4 1-2 2-3 3-4 1-2 2-3 3-4 1-2 0-0 1-2 0-0 1-2 0-3 1-3 1-3 1-3 1-3 1-4 1-3 1-4 1-3 1-4 1-4 1-3 1-3 1-3 1-4 1-3 1-3 1-3 1-3 1-4 1-3 1-3 1-3 1-4 1-5 1-7 1-7 1-7 1-7 1-7 1-7	0-0 FT-A 1-2 0-0 2-2 0-0 1-1 0-0 3-4 10-10 2-2 0-0 3-4 0-0 3-4 0-0 3-4 0-0 3-4 0-0 3-4 0-0 3-4 5-7 2-2 0-0 3-4 5-7 2-2 0-0 3-4 5-7 2-2 0-0 3-4 5-7 2-2 3-3 4-5	0-0-0 0-0-0 1-2-3 0-2-2 0-0-0 0-1-1 1-2-3 0-2-2 0-0-1 1-2-3 0-2-2 0-1-1 1-2-3 0-2-2 0-1-1 1-2-3 0-2-2 1-2-3 0-2-2 0-0-0 1-0-1 1-0-1 0-1-1 0-1-1 2-0-2 2-3-5 3-2-5 3-2-5 1-1-2 0-1-1	2 2 1 1 1 1 1 1 1 1 1 1	0 A 6 2 3 2 2 1 0 1 3 0 1 7 6 5 5 1 3 4 3 0 1 1 3 0 1 7 6 5 1 1 3 0 1 1 1 1 1 1 1 1 1 1	TO 2 0 1 2 0 1 3 2 4 4 3 2 4 0 1 0 1 0 1 0 1 0 1 0 1 0 1	BS 0	0 ST 4 0 0 0 0 1 1 1 2 0 0 0 1 1 1 1 1 1 1 2 0 0 0 0 0 0 0 0 0 0 0 0 0	3 PTS 8 8 11 13 13 9 9 6 14 4 4 5 6 12 15 12 15 12 12 15 12 15 12 15 12 15 10 7 7 10 10 15 15 12 15 15 15 15 15 15 15 15 15 15
vs. Alabama vs. Miss. State (Junior - 2018-19) Opponent Alabama State Southern Virginia Hight Point vs. USF vs. USC Worchead St. Morchead St. Sacred Heart Vanderbilt at Miss. St. at Sun Missouri at St. Scarolina Florida at Auburn at Alabama Arkansas	9 22 18 19 23 24 26 17 26 20 11 77 23 25 24 22 27 25 24 22 27 25 33 18 19 20 18 17 12 14	I-5 FG-A 3-6 4-7 1-6 5-9 3-5 1-4 2-8 0-5 2-3 5-8 5-8 2-3 5-8 2-3 5-8 1-3 4-9 1-5 1-6 0-7 2-3 1-6 0-7 2-3	13 3PT-A 1-3 2-3 1-2 2-3 3-4 0-0 2-3 1-2 0-4 0-0 2-4 1-4 1-4 1-4 0-3 1-3 0-1 1-2 0-2 0-3 0-3 0-1 1-2 0-2 0-3 0-1 1-2 0-2 0-3 0-1 1-2 0-2 0-2 0-2 0-2 0-2 0-2 0-2 0-3	0-0 FT-A 1-2 0-0 2-2 0-0 3-4 10-10 3-4 0-1 2-2 0-0 3-4 0-1 2-2 0-0 3-4 5-7 0-0 3-4 5-7 0-0 3-4 5-7 0-0 3-4 5-7 0-0 3-4 5-7 0-0 3-4 5-7 0-0 3-4 5-7 0-0 2-2 > 3-3 4-5 0-0 2-2	0-0-0 0-0-0 0-0-1 1-2-3 0-2-2 0-0-1 1-2-3 0-2-2 0-1-1 1-2-3 0-2-2 0-1-1 1-2-3 0-2-2 0-1-1 1-2-3 0-2-2 0-1-1 0-	2 2 1 1 1 1 1 1 1 1 1 1	A 623221001300177655513343001111131	TO 2 0 1 2 0 1 3 0 1 4 4 4 4 0 1 0 1 0 0 1 0 0 0 0 0 0 0 0 0	BS 0	O ST 4 0 0 1 2 0 1 1 1 1 1 1 2 0 0 1 1 1 1 2 0 0 0 1 1 1 1 1 1 1 0 0 1 1 1 1 1 1 1 1 1 1 2 0 0 0 0 1	975 88 88 1113 33 99 66 144 4 4 55 122 155 122 155 122 122 155 120 100 77 100 33 22 55 55 55 44 4 4 4
vs. Alabama vs. Miss. State (Junior - 2018-19) Opponent Alabama State Southern Virginia Hight Point vs. USF vs. UCLA vs. USC Morehead St. Morehead St. Morehead St. Morehead St. Sacred Heart Vanderbilt at Louisville Miss Miss St. at Tennessee Ole Miss at Texas A&M S. Carolina Horida at Alabama Arkansas at S. Carolina	9 Min 22 18 19 23 26 17 26 17 26 17 26 17 23 23 23 24 25 33 18 19 20 18 17 12 14 11	1-5 FG-A 3-6 3-7 1-6 5-9 3-5 1-4 2-8 2-3 2-3 2-3 2-3 2-3 2-3 2-3 2-3 2-3 2-3 2-3 2-3 2-3 2-3 2-3 3-8 5-8 5-8 5-8 5-8 5-8 5-8 5-8 5-8 5-8 5-8 5-8 5-8 5-8 1-3 4-9 1-5 1-6 1-6 1-6 1-6 1-6 1-6 1-6 1-6 1-6 1-6	13 3PT-A 1-3 2-3 1-2 2-3 1-2 2-3 1-2 0-4 0-24 1-4 1-4 1-4 1-3 0-3 0-3 0-1 1-2 0-3 0-3 0-1 1-2 0-3 0-3 0-1 1-2 0-3 0-4 0-5 0-6 0-7	0-0 FT-A 1-2 0-0 2-2 0-0 1-1 0-0 3-4 0-0 3-4 0-0 3-4 0-0 3-4 0-0 3-4 0-0 3-4 0-0 3-4 0-0 3-4 0-0 2-2 0-0 2-3 3-3 4-5 0-0 2-2 0-0 2-2 0-0 2-2 3-3 4-5 0-0 2-4 0-0	0-0-0 0-0-0 0-0-0 0-0-0 0-2-2 0-2-2 0-1-1 2-2-4 3-0-3 0-2-2 0-1-1 2-2-4 3-0-3 0-2-2 0-1-1 2-2-4 0-1-1 2-2-2 0-1-1 0-2-2 0-1-1 0-2-2 0-10 0-1-1 0-1-2 0-2-2 0-0-1 0-1-1 <td>2 2 1 1 1 1 1 2 4 4 4 3 1 1 2 2 3 3 3 4 1 1 1 2 2 3 3 4 1 1 1 1 1 1 1 1 1 1</td> <td>0 A 6 2 3 2 2 1 0 1 3 0 1 7 6 5 5 1 3 4 3 0 1 1 7 6 5 5 1 1 3 0 1 1 1 1 1 1 1 1 1 1</td> <td>TO 2 0 1 2 0 1 4 1 0 3 2 4 4 0 1 0 1 0 1 0 1 0 0 1 0 0 1 0 0 1 0 0 1 0 0 0 0 0 0 0 0 0 0 0 0 0</td> <td>BS 0</td> <td>O ST 4 0 0 1 2 0 0 1 1 1 1 1 1 1 1 2 0 0 1 1 1 1 2 0 0 1 1 1 1 1 1 1 0 0 0 0 0 0 1</td> <td>3 8 8 111 3 3 3 3 3 9 9 6 14 4 4 5 5 102 15 122 155 122 155 122 155 122 155 122 155 122 125 122 125 122 125 122 125 122 125 122 125 125</td>	2 2 1 1 1 1 1 2 4 4 4 3 1 1 2 2 3 3 3 4 1 1 1 2 2 3 3 4 1 1 1 1 1 1 1 1 1 1	0 A 6 2 3 2 2 1 0 1 3 0 1 7 6 5 5 1 3 4 3 0 1 1 7 6 5 5 1 1 3 0 1 1 1 1 1 1 1 1 1 1	TO 2 0 1 2 0 1 4 1 0 3 2 4 4 0 1 0 1 0 1 0 1 0 0 1 0 0 1 0 0 1 0 0 1 0 0 0 0 0 0 0 0 0 0 0 0 0	BS 0	O ST 4 0 0 1 2 0 0 1 1 1 1 1 1 1 1 2 0 0 1 1 1 1 2 0 0 1 1 1 1 1 1 1 0 0 0 0 0 0 1	3 8 8 111 3 3 3 3 3 9 9 6 14 4 4 5 5 102 15 122 155 122 155 122 155 122 155 122 155 122 125 122 125 122 125 122 125 122 125 122 125 125
vs. Alabama vs. Miss. State (Junior - 2018-19) Opponent Alabama State Southern Virginia Hight Point vs. USF vs. UCLA vs. USF Workenaad St. Morchead St. Morchead St. Morchead St. Morchead St. Morchead St. Morchead St. Morchead St. Morchead St. Sacred Heart Vanderbilt at Tennessee Ole Miss at Texas A&M S. Carolina Pickas St. Carolina Arkansas at St. Carolina Arkansas at St. Carolina Faxas A&M	9 Min 22 18 19 23 24 26 17 23 23 23 23 23 23 23 23 24 25 33 18 17 20 18 177 12 18 177 12 14 11 16	1-5 FG-A 3-6 3-7 5-9 3-5 3-6 4-7 5-9 3-5 3-6 2-3 5-8 5-8 5-8 5-8 2-5 3-8 4-9 1-5 1-6 0-2 1-1 0-1 2-6	397-A 1-3 2-3 1-2 2-3 3-4 1-2 1-2 2-3 3-4 1-2 0-0 0-0 0-0 0-0 0-0 0-0 0-0 0-2-4 1-4 1-4 1-3 0-2 0-1 1-2 0-2 0-0 0-0 0-0 0-0 0-0 0-0 0-0 0-0 0	0-0 FT-A 1-2 0-0 2-2 0-0 3-4 0-0 3-4 0-0 3-4 0-0 3-4 0-0 3-4 0-0 3-4 0-0 3-3 4-5 0-0 3-4 0-0 0-0 2-2 0-0 0-0 0-0	0-0-0 0-0-0 0-0-0 0-0-0 0-2-2 0-0-0 0-1-1 1-2-3 0-0-0 0-1-1 2-2-4 0-0-0 0-1-1 2-2-4 0-1-2 1-2-3 0-2-2 1-2-3 0-2-2 1-2-3 0-2-2 1-1-1 2-2-2 3-2-5 1-1-1 0-0-0 0-0-0 0-0-0 0-0-0 0-0-0 0-0-1 1-1-1 0-0-0 0-0-0 0-0-0 0-0-0 0-0-1 0-1-1 0-1-1 0-1-1 0-1-1 0-1-1 0-1-1 0-1-1 0-1-1 0-1-0 0-0 0-0 0-0	2 2 0 1 1 1 2 4 4 4 3 1 1 2 2 3 3 4 1 1 2 2 2 3 3 4 1 1 1 2 2 0 0 0 0 1 0 1 0 1 0 1 0 1 1 1 2 2 2 3 3 3 4 0 0 0 0 1 1 1 1 2 2 0 0 0 1 1 1 1 1 1 2 2 0 1 1 1 1	A 6 2 3 2 2 1 0 1 7 6 5 5 1 3 0 1	TO 2 0 1 2 0 1 3 0 1 4 4 3 2 4 3 4 0	BS 0 0 0 0 0 0 0 0 0 0 0 0 0 0 0 0 0 0 0	ST 4 0 0 1 1 2 0 0 1	3 8 8 11 13 3 9 6 6 14 4 4 5 5 5 12 12 12 12 12 5 5 5 5 5 5 5 5 5
vs. Alabama vs. Miss. State (Junior - 2018-19) Opponent Alabama State Southern Virginia Hight Point vs. USF vs. UCLA vs. USC Morehead St. Morehead St. Morehead St. Morehead St. Morehead St. More Heart Vanderbilt at Louisville Missouri at Texas A&M S. Carolina Missouri at Texas A&M S. Carolina Florida at Alabama Arkansas at S. Carolina Florida at Alabama Arkansas at S. Carolina Florida at S. Carolina Florida at Alabama Arkansas at S. Carolina Florida at S. Carolina Vs. Missouri At S. Carolina Vs. Missouri At S. Carolina Vs. Missouri At S. Carolina Vs. Missouri	9 Min 22 18 19 23 24 26 20 17 26 20 11 17 26 20 11 23 24 25 33 18 19 20 18 19 20 18 19 20 18 19 20 18 19 20 18 17 12 14 11 16 26 26 27 28 29 20 12 14 11 16	I-5 FG-A 3-6 3-7 1-6 0-5 2-3 2-3 2-3 2-3 2-3 2-3 2-3 2-3 2-3 2-3 2-3 2-3 2-3 2-3 2-3 2-3 2-3 3-5 3-6 2-3 3-6 2-3 3-5 3-6 2-3 3-6 2-3 3-5 3-6 2-5 1-5 1-5 1-6 0-2 2-3 1-1 2-6 2-6 2-6 2-6	397-A 397-A 1-3 2-3 1-2 2-3 3-4 1-2 2-3 3-4 1-2 2-3 3-4 1-2 1-2 1-2 1-2 1-2 1-2 1-2 1-2 1-2 1-2 1-2 1-2 1-2 1-2 1-2 1-2 1-2 1-2 1-2 1-2 1-2 1-2 1-2 1-2 1-2 1-2 1-2 1-2 1-2 1-2 1-2 1-2 1-2 1-2 1-2 1-2 1-2 1-2 1-2 1-2 1-2 1-2 1-2 1-2 1-2 1-2 1-2 1-2 1-2 1-2 1-2 1-2 1-2 1-2 1-2 1-2 1-2 1-2 1-2 1-2 1-2 1-2 1-2 1-2 1-2 1-2 1-2 1-2 1-2 1-2 1-2 1-2 1-2 1-2 1-2 1-2 1-2 1-2 1-2 1-2 1-2 1-2 1-2 1-2 1-2 1-2 1-2 1-2 1-2 1-2 1-2 1-2 1-2 1-2 1-2 1-2 1-2 1-2 1-2 1-2 1-2 1-2 1-2 1-2 1-3 1-3 1-3 1-3 1-3 1-2 1-2 1-2 1-2 1-2 1-2 1-2 1-2 1-2 1-2 1-2 1-2 1-2 1-2 1-2 1-2 1-2 1-2 1-2 1-2 1-2 1-2 1-2 1-2 1-2 1-2 1-2 1-2 1-2 1-2 1-2 1-2 1-2 1-2 1-2 1-2 1-2 1-2 1-2 1-2 1-2 1-2 1-2 1-2 1-2 1-2 1-2 1-2 1-2 1-2 1-2 1-2 1-2 1-2 1-2 1-2 1-2 1-2 1-2 1-2 1-2 1-2 1-2 1-2 1-2 1-2 1-2 1-2 1-2 1-2 1-2 1-2 1-2 1-2 1-2 1-2 1-2 1-2 1-211-21111111111111	0-0 FT-A 1-2 0-0 1-1 0-0 1-1 0-0 1-1 0-0 1-1 0-0 1-1 0-0 3-4 0-0 4-5 0-0 3-4 0-0 3-4 0-0 3-4 0-0 2-2 0-0 0-0 0-0 0-0 0-0 0-0 0-0 0-0 0-0 0-0 0-0 0-0 0-0	0-0-0 0-0-T 1-2-3 0-2-2 0-0-0 0-1-1 1-2-3 3-0-3 0-0-0 0-1-1 1-2-3 3-0-3 0-0-0 0-1-1 0-2-2 0-0-0 1-0-1-1 0-2-2 0-0-0 1-2-3 3-2-5 1-1-2 0-1-1 0-1-1 0-1-1 0-1-1 0-1-1 0-1-1 0-1-1 0-1-1 0-1-1 0-1-1 0-1-1 0-1-1 0-1-1 0-1-1 0-1-1 0-1-1 0-1-1	2 2 0 1 1 1 2 4 4 3 3 2 1 1 2 2 3 3 4 1 1 2 2 3 3 4 1 1 2 2 3 3 4 1 1 2 2 3 3 4 1 1 2 2 3 3 4 1 1 1 2 2 3 3 4 1 1 1 2 2 3 3 4 1 1 1 2 2 3 3 4 1 1 1 2 2 3 3 4 1 1 1 2 2 3 3 4 1 1 1 1 2 2 3 3 4 1 1 1 1 2 2 3 3 4 1 1 1 1 2 2 3 3 4 1 1 1 1 1 2 2 3 3 4 1 1 1 1 2 2 3 3 4 1 1 1 1 1 2 2 2 3 3 4 1 1 1 1 2 2 3 3 3 4 1 1 1 5 2 0 0 0 0 0 0 0 0 0 0 0 0 0	A 6 2 3 2 2 1 0 1	TO 2 0 1 2 0 1 3 2 4 4 3 2 4 0 1 0 0 1 0	BS 0 0 0 0 0 0 0 0 0 0 0 0 0 0 0 0 0 0 0	ST 4 0 0 1 1 2 0 1 1 1 1 1 1 1 1 1 1 1 1 1 1 1 0 0 0 0 0 0 1 1 1	9 9 9 9 9 9 9 9
vs. Alabama vs. Miss. State (Junior - 2018-19) Opponent Alabama State Southern Virginia Hight Point vs. USF vs. UCLA vs. USF Ws. UCLA Ws. USF Morehead St. Morehead St. Sacred Heart Vanderbilt at Texnessee Ort SUS Carolina Florida at Auburn at Alabama Arkansas at S. Carolina SU Texas A&M at Georeia	9 Min 22 18 19 23 24 26 20 11 177 23 24 26 20 11 177 23 24 25 33 18 19 20 18 19 20 18 19 20 18 19 20 18 19 20 11 16 26	1-5 FG-A 3-6 4-7 1-6 5-9 3-5 2-3 2-3 2-3 2-3 2-3 2-3 2-3 2-3 2-5 3-8 1-3 1-4 2-3 1-5 1-6 1-6 1-6 1-6 1-6 2-3 1-2-3 1-2-3	397-A 1-3 2-3 1-2 2-3 3-4 1-2 1-2 2-3 3-4 1-2 1-2 0-0 0-0 1-2 2-4 1-4 1-4 1-4 1-4 1-4 1-4 1-4 1-2 0-2 0-2 0-2 0-2 0-0 0-0 0-0 0-0 0-0 0	0-0 FT-A 1-2 0-0 2-2 0-0 3-4 10-10 3-4 0-0 3-4 0-0 3-4 0-0 3-4 0-0 3-4 0-0 3-4 0-0 3-4 0-0 3-4 0-0 3-4 0-0 2-2 0-0 2-2 0-0 2-2 0-0 2-4 0-0 2-2 0-0 2-4 0-0 0-0 0-0 0-0 0-0 0-0 0-0	0-0-0 0-0-0 0-0-0 0-2-2 0-0-0 0-2-2 0-0-0 0-1-1 1-2-3 0-0-1 1-2-3 0-1-1 1-2-3 0-1-1 1-2-3 0-1-1 1-2-3 0-2-2 0-0-1 1-2-3 0-1-1 1-2-3 0-1-2 1-2-3 2-3-5 3-2-5 1-2-2 0-1-1 </td <td>2 2 PF 0 1 1 1 2 4 4 4 4 3 1 1 2 2 3 3 4 1 1 2 2 3 3 4 1 1 2 2 3 3 4 1 1 2 2 3 3 4 1 1 2 2 1 1 1 2 2 3 3 4 1 1 2 2 2 3 3 4 1 1 2 2 2 3 3 4 1 1 2 2 2 3 3 4 1 1 2 2 2 3 3 4 1 1 2 2 2 3 3 4 1 1 2 2 2 3 3 4 1 1 2 2 2 2 3 3 4 1 1 2 2 2 2 3 3 4 1 1 2 2 2 2 3 3 4 1 1 1 2 2 2 2 3 3 4 1 1 2 2 2 2 3 3 4 1 1 1 2 2 2 3 3 4 1 1 1 3 2 2 0 0 0 0 0 0 0 0 0 0 0 0 0</td> <td>A 6 2 3 2 2 1 0 1 7 6 5 5 1 3 4 3 0 1</td> <td>TO 2 0 1 2 0 1 3 0 1 4 4 3 4 3 4 0</td> <td>BS 0 0 0 0 0 0 0 0 0 0 0 0 0 0 0 0 0 0 0</td> <td>ST 4 0 0 1 1 2 0 0 1 1 1 1 1 1 2 0 0 1 1 1 1 1 1 2 0 0 0 1 1 1 0 1 1 0 0 0 0 1 1 4 1</td> <td>3 PTS 8 8 111 3 133 9 9 6 6 14 4 4 5 5 122 152 122 152 122 152 122 152 122 152 122 155 122 155 122 155 122 122</td>	2 2 PF 0 1 1 1 2 4 4 4 4 3 1 1 2 2 3 3 4 1 1 2 2 3 3 4 1 1 2 2 3 3 4 1 1 2 2 3 3 4 1 1 2 2 1 1 1 2 2 3 3 4 1 1 2 2 2 3 3 4 1 1 2 2 2 3 3 4 1 1 2 2 2 3 3 4 1 1 2 2 2 3 3 4 1 1 2 2 2 3 3 4 1 1 2 2 2 3 3 4 1 1 2 2 2 2 3 3 4 1 1 2 2 2 2 3 3 4 1 1 2 2 2 2 3 3 4 1 1 1 2 2 2 2 3 3 4 1 1 2 2 2 2 3 3 4 1 1 1 2 2 2 3 3 4 1 1 1 3 2 2 0 0 0 0 0 0 0 0 0 0 0 0 0	A 6 2 3 2 2 1 0 1 7 6 5 5 1 3 4 3 0 1	TO 2 0 1 2 0 1 3 0 1 4 4 3 4 3 4 0	BS 0 0 0 0 0 0 0 0 0 0 0 0 0 0 0 0 0 0 0	ST 4 0 0 1 1 2 0 0 1 1 1 1 1 1 2 0 0 1 1 1 1 1 1 2 0 0 0 1 1 1 0 1 1 0 0 0 0 1 1 4 1	3 PTS 8 8 111 3 133 9 9 6 6 14 4 4 5 5 122 152 122 152 122 152 122 152 122 152 122 155 122 155 122 155 122 122
vs. Alabama vs. Miss. State (Junior - 2018-19) Opponent Alabama State Southern Virginia Hight Point vs. USF vs. UCLA vs. USF vs. UCLA vs. USF Morehead St. Morehead St. Morehead St. Morehead St. Morehead St. Morehead St. Maray St. Sacred Heart Varias at Louisville Missouri at Ress A&M Missouri at Ress A&M Missouri at Alabama Arkansas at S. Carolina SU Texas A&M at Georgia vs. Missouri at Georgia vs. Pinceton at NC State	9 Min 22 18 19 23 24 26 20 17 26 20 11 17 23 25 24 25 33 18 19 20 18 19 20 18 19 20 18 19 20 11 16 17 12 14 11 16 26 30	I-5 FG-A 3-6 3-7 3-8 3-8 3-8 3-8 3-8 3-8 3-8 3-8 3-8 3-8 3-8 3-8 3-8 3-8 3-8 3-8 3-8 3-8	3977-A 3977-A 1-3 3-2 3 3-2 3-4 1-2 1-2 2-3 3-4 1-2 1-2 3-4 1-2 1-2 1-2 1-2 1-2 1-2 1-2 1-2 1-2 1-2 1-2 1-2 1-2 1-2 1-2 1-2 1-2 1-2 1-2 1-2 1-2 1-2 1-2 1-2 1-2 1-2 1-2 1-2 1-2 1-2 1-2 1-2 1-2 1-2 1-2 1-2 1-2 1-2 1-2 1-2 1-2 1-2 1-2 1-2 1-2 1-2 1-2 1-2 1-2 1-2 1-2 1-2 1-2 1-2 1-2 1-2 1-2 1-2 1-2 1-2 1-2 1-2 1-2 1-2 1-2 1-2 1-2 1-2 1-2 1-2 1-2 1-2 1-2 1-2 1-2 1-2 1-2 1-2 1-2 1-2 1-2 1-2 1-2 1-2 1-2 1-2 1-2 1-2 1-2 1-2 1-2 1-2 1-2 1-2 1-2 1-2 1-2 1-2 1-2 1-2 1-2 1-2 1-2 1-2 1-2 1-2 1-2 1-2 1-2 1-2 1-2 1-2 1-2 1-2 1-2 1-2 1-2 1-2 1-2 1-2 1-2 1-2 1-2 1-2 1-2 1-2 1-2 1-2 1-2 1-2 1-2 1-2 1-2 1-2 1-2 1-2 1-2 1-2 1-2 1-2 1-2 1-2 1-2 1-2 1-2 1-2 1-2 1-2 1-2 1-2 1-2 1-2 1-2 1-2 1-2 1-2 1-2 1-2 1-2 1-2 1-2 1-2 1-2 1-2 1-2 1-2 1-2 1-2 1-2 1-2 1-2 1-2 1-2 1-2 1-2 1-2 1-2 1-2 1-2 1-2 1-2 1-2 1-2 1-2 1-2 1-2 1-2 1-2 1-2 1-2 1-2 1-2 1-2 1-2 1-2 1-2 1-2 1-2 1-2 1-2 1-2 1-2 1-2 1-2 1-2 1-2 1-2 1-2 1-2 1-2 1-2 1-2 1-2 1-2 1-2 1-2 1-2 1-2 1-2 1-2 1-2 1-2 1-2 1-2 1-2 1-2 1-2 1-2 1-2 1-2 1-2 1-2 1-2 1-2 1-2 1-2 1-2 1-2 1-2 1-2 1-21-2 1-2 1-2 1-2 1-2 1-2 1-2 1-2 1-2 1-2 1-2 1-2 1-2 1-2 1-2 1-2 1-2 1-2 1-2 1-2 1-2 1-2 1-2 1-2 1-2 1-2 1-21-21-21-21-211-211-211-211-211-211-211-211-211-2111-21111111111111	0-0 FT-A 1-2 0-0 2-2 0-0 1-1 0-0 3-4 10-10 0-1 2-2 0-0 3-4 0-1 2-2 0-0 3-4 0-0 3-4 0-0 3-4 0-0 3-4 0-0 2-2 0-0 2-3 3-4 0-0 2-4 0-0 2-2 2-2	0-0-0 0-D-T 1-2:3 0-2:2 0-1:1 1-2:3 0-0:0 0-1:1 1-2:3 0-2:2 0-1:1 1-2:3 0-2:2 0-1:1 1-2:3 2:3:2:5 0-1:1	2 2 PF 0 1 1 1 2 4 4 3 1 1 2 2 3 3 4 1 1 2 2 3 3 4 1 1 2 2 3 3 4 1 1 2 2 3 3 4 1 1 1 2 2 3 3 4 4 1 1 2 2 2 3 3 4 1 1 1 2 2 2 3 3 4 1 1 1 2 2 2 3 3 4 1 1 1 2 2 2 3 3 4 1 1 1 2 2 2 3 3 4 1 1 1 2 2 2 3 3 4 1 1 1 2 2 2 3 3 4 1 1 1 2 2 2 2 2 3 3 4 1 1 1 2 2 2 2 3 3 4 1 1 1 2 2 2 0 0 0 0 0 1 1 1 1 2 2 0 0 0 0 0 1 1 1 1 2 2 0 0 0 0 0 1 1 1 1 1 2 2 0 0 0 0 0 1 1 1 1 1 1 2 2 0 0 0 0 0 1 1 1 1 1 1 1 1 1 1 1 1 1	A 6 2 3 2 2 1 0 1 7 1	TO 2 0 1 2 0 1 3 0 1 4 4 4 4 4 0 1 0	BS 0 0 0 0 0 0 0 0 0 0 0 0 0 0 0 0 0 0 0	ST 4 0 0 1 1 2 0 0 1 1 1 1 1 1 1 1 1 2 0 0 0 1 1 1 1 2 0 0 0 1 1 2 0 0 0 1 1 2 1	3 PTS 8 8 8 11 3 3 3 9 9 6 14 4 4 5 6 6 14 12 15 12 8 8 5 5 10 7 7 10
vs. Alabama vs. Miss. State (Junior - 2018-19) Opponent Alabama State Southern Virginia Hight Point vs. USF vs. USC Worehead St. Morehead St. Sacred Heart Vandee St. Sacred Heart Vandee St. Sacred Heart Vandee St. St. Garolina Florida at Auburn at Alabama Arkansas at S. Carolina St. St. St. St. St. St. St. St. St. St.	9 Min 22 18 19 23 24 19 23 24 26 17 26 20 11 23 23 24 25 24 22 27 25 24 22 27 25 24 22 23 33 33 39 20 18 17 12 20 18 17 12 11 16 16 16 16 16 16 16 17 17 17	I-5 FG-A 3-6 3-6 3-6 3-6 3-7 3-6 5-9 3-5 3-5 3-7 3-8 5-8 5-8 5-8 5-8 5-8 5-8 1-3 4-9 1-5 1-6 1-6 1-6 1-6 1-6 1-6 1-6 1-6 1-6 1-6 1-6 1-6 1-6 1-6 1-6 1-6 1-6 1-7 2-6 2-5 1-5 1-5 1-5 1-6 1-7 1-7 1-8 1-7 1-7 <td>1.3 3PT.A. 1.3 2.3 1.2 1.2 2.3 3.4 1.2 1.3 1.2 3.4 1.2 0.4 1.2 0.4 1.2 0.4 1.2 0.4 1.2 0.4 1.2 0.4 1.4 0.5 0.6 0.7 0.7 0.8 0.1 1.2 0.2 0.2 0.2 0.2 0.2 0.2 0.2 0.1 1.3 1.4 3 3 1.4 3</td> <td>0-0 FT-A 1-2 0-0 2-2 0-0 1-1 0-0 3-4 10-10 4-5 0-0 3-4 0-0 3-4 0-0 3-4 0-0 3-3 4-5 0-0 3-4 0-0 2-2 2-3 3-3 4-5 0-0 2-2 <</td> <td>0-0-0 0-0-0 0-0-1 1-2-3 1-2-3 0-0-2 0-2-2 0-0-0 1-1 1-2-3 0-0-0 0-1-1 1-2-3 0-0-2 0-11 1-2-3 1-2-3 0-2-2 0-1-1 0-1-1 0-2-2 1-2-3 0-2-2 1-1-2 1-1 0-1-1 0-1-1 0-1-1 0-1-1 0-1-1 0-1-1 0-0-0 0-3-3 1-1-1 0-1-1 0-1-1 0-1-1 0-1-1 0-1-1 0-1-1 0-1-1 0-1-1</td> <td>2 2 PF 0 1 1 1 2 4 4 3 1 1 2 2 2 3 3 4 1 1 2 2 3 3 4 1 1 1 2 2 3 3 4 4 1 1 1 2 2 3 3 4 4 5 2 2 1 1 1 1 2 2 3 3 4 4 5 2 2 1 1 1 1 2 2 3 3 3 2 2 1 1 1 1 2 2 3 3 3 4 4 1 1 1 1 2 2 3 3 3 4 4 1 1 1 1 2 2 3 3 3 4 4 1 1 1 1 2 2 3 3 3 4 4 1 1 1 2 2 2 3 3 3 4 4 1 1 1 2 2 2 3 3 3 4 4 1 1 1 2 2 2 3 3 3 4 4 1 1 1 2 2 2 3 3 3 4 4 1 1 1 2 2 2 3 3 3 4 4 1 1 1 2 2 0 0 0 0 1 1 2 2 2 3 3 3 3 4 4 1 1 2 2 0 0 0 0 0 1 2 2 2 2 3 3 3 3 2 4 4 1 1 2 2 0 0 0 0 0 1 2 2 2 2 2 3 3 3 2 2 2 2 2 2 2 3 3 3 2 2 2 2 2 2 2 2 2 2 2 2 2</td> <td>A 6 2 2 1 0 7 6 5 5 1 1 1 1 2 5 1 1 2 5 1 1 2 5 1 1 3 2 5 1</td> <td>TO 2 0 1 2 0 1 1 1 1 0 1 1 1 1 0 1 1 0</td> <td>BS 0 0 0 0 0 0 0 0 0 0 0 0 0 0 0 0 0 0 0</td> <td>O 4 0 0 1 2 0 1 1 1 1 1 1 1 1 1 1 1 1 1 2 0 0 0 0 0 0 1 2 0</td> <td>3 PTS 8 8 8 3 3 3 9 9 6 6 12 12 12 12 12 12 12 12 12 12</td>	1.3 3PT.A. 1.3 2.3 1.2 1.2 2.3 3.4 1.2 1.3 1.2 3.4 1.2 0.4 1.2 0.4 1.2 0.4 1.2 0.4 1.2 0.4 1.2 0.4 1.4 0.5 0.6 0.7 0.7 0.8 0.1 1.2 0.2 0.2 0.2 0.2 0.2 0.2 0.2 0.1 1.3 1.4 3 3 1.4 3	0-0 FT-A 1-2 0-0 2-2 0-0 1-1 0-0 3-4 10-10 4-5 0-0 3-4 0-0 3-4 0-0 3-4 0-0 3-3 4-5 0-0 3-4 0-0 2-2 2-3 3-3 4-5 0-0 2-2 <	0-0-0 0-0-0 0-0-1 1-2-3 1-2-3 0-0-2 0-2-2 0-0-0 1-1 1-2-3 0-0-0 0-1-1 1-2-3 0-0-2 0-11 1-2-3 1-2-3 0-2-2 0-1-1 0-1-1 0-2-2 1-2-3 0-2-2 1-1-2 1-1 0-1-1 0-1-1 0-1-1 0-1-1 0-1-1 0-1-1 0-0-0 0-3-3 1-1-1 0-1-1 0-1-1 0-1-1 0-1-1 0-1-1 0-1-1 0-1-1 0-1-1	2 2 PF 0 1 1 1 2 4 4 3 1 1 2 2 2 3 3 4 1 1 2 2 3 3 4 1 1 1 2 2 3 3 4 4 1 1 1 2 2 3 3 4 4 5 2 2 1 1 1 1 2 2 3 3 4 4 5 2 2 1 1 1 1 2 2 3 3 3 2 2 1 1 1 1 2 2 3 3 3 4 4 1 1 1 1 2 2 3 3 3 4 4 1 1 1 1 2 2 3 3 3 4 4 1 1 1 1 2 2 3 3 3 4 4 1 1 1 2 2 2 3 3 3 4 4 1 1 1 2 2 2 3 3 3 4 4 1 1 1 2 2 2 3 3 3 4 4 1 1 1 2 2 2 3 3 3 4 4 1 1 1 2 2 2 3 3 3 4 4 1 1 1 2 2 0 0 0 0 1 1 2 2 2 3 3 3 3 4 4 1 1 2 2 0 0 0 0 0 1 2 2 2 2 3 3 3 3 2 4 4 1 1 2 2 0 0 0 0 0 1 2 2 2 2 2 3 3 3 2 2 2 2 2 2 2 3 3 3 2 2 2 2 2 2 2 2 2 2 2 2 2	A 6 2 2 1 0 7 6 5 5 1 1 1 1 2 5 1 1 2 5 1 1 2 5 1 1 3 2 5 1	TO 2 0 1 2 0 1 1 1 1 0 1 1 1 1 0 1 1 0	BS 0 0 0 0 0 0 0 0 0 0 0 0 0 0 0 0 0 0 0	O 4 0 0 1 2 0 1 1 1 1 1 1 1 1 1 1 1 1 1 2 0 0 0 0 0 0 1 2 0	3 PTS 8 8 8 3 3 3 9 9 6 6 12 12 12 12 12 12 12 12 12 12
vs. Alabama vs. Miss. State (Junior - 2018-19) Opponent Alabama State Southern Virginia Hight Point vs. USF vs. USC Worehead St. Morehead St. Sacred Heart Vanderbit at Missouri at Reas A&M Missouri at Alabama Arkansas at S. Carolina St. St. St. St. St. St. St. St. St. St.	9 Min 22 18 19 23 24 19 23 24 25 23 24 20 11 22 23 24 20 11 23 23 23 23 23 23 24 25 33 318	I-5 FG-A 3-6 3-6 3-6 3-6 3-7 3-5 3-7 3-7 3-7 3-7 3-8 3-8 3-8 3-8 3-8 3-8 3-8 3-8 3-9 4-9 3-15 1-5 1-5 1-5 1-6 1-6 1-6 1-6 1-6 1-6 1-6 1-6 1-6 1-6 1-6 1-6 1-6 1-6 1-6 1-6 1-6 1-6 1-7 2-7 1-7	1.3 3PT.A. 1.3 2.3 1.2 1.2 2.3 3.4 1.2 1.3 1.2 3.4 1.2 0.4 1.2 0.4 1.2 0.4 1.2 0.4 1.2 0.4 1.4 1.3 0.4 1.3 0.4 1.3 0.4 1.3 0.4 1.3 0.4 1.3 0.4 1.3 0.4 1.3 1.4 3PT-A	0-0 FT-A 1-2 0-0 2-2 0-0 1-1 0-0 3-4 0-0 3-4 0-0 3-4 0-0 3-4 0-0 3-4 0-0 3-4 0-0 3-4 0-0 3-4 0-0 2-2	0-0-0 0-0-T 1-2-3 0-2-2 0-0-1 1-2-3 0-0-0 0-1-1 1-2-3 0-0-0 0-1-1 1-2-3 0-0-0 0-1-1 1-2-3 0-1-1 0-2-2 1-0-1 0-0-0 0-1-1 0-1-2 1-2-3 2-2-4 0-1-1 </td <td>2 2 0 1 1 1 2 4 4 3 1 2 2 4 4 3 1 1 2 2 2 3 3 4 1 1 2 2 2 3 3 4 1 1 2 2 2 0 0 0 1 1 1 1 2 4 4 5 1 1 1 2 2 2 1 1 1 1 2 2 4 4 5 1 1 1 1 2 2 2 1 1 1 1 2 2 2 1 1 1 1 2 2 2 1 1 1 1 2 2 1 1 1 1 1 2 2 1 2 1 1 1 1 1 2 2 2 1 1 1 1 1 2 2 2 1 1 1 1 1 2 2 2 1 1 1 1 1 1 2 2 1 1 1 1 1 1 1 1 1 1 1 2 2 1</td> <td>A 6 2 2 1 3 0 1 7 6 5 5 1 3 0 1 1 1 3 1 1 1 3 1 1 1 2 5 1 1 2 5 1 1 2 5 1 2</td> <td>TO 2 0 1 2 0 1 1 0 1 4 3 4 3 4 0 0 1 0</td> <td>BS 0</td> <td>o ST 4 0 0 1 1 1 1 1 1 1 1 1 1 1 1 2 0 0 1 1 2 0 0 0 1 2 0 0 1 2 0 0 0 0 0 1 2 0 ST 2 0</td> <td>3 PTS 8 8 8 8 9 9 6 6 13 3 9 9 6 6 14 4 4 5 5 12 12 8 5 12 12 8 5 5 12 12 8 5 5 12 12 8 5 5 12 12 8 5 5 12 12 12 15 12 12 12 15 12 12 12 12 12 12 12 12 12 12</td>	2 2 0 1 1 1 2 4 4 3 1 2 2 4 4 3 1 1 2 2 2 3 3 4 1 1 2 2 2 3 3 4 1 1 2 2 2 0 0 0 1 1 1 1 2 4 4 5 1 1 1 2 2 2 1 1 1 1 2 2 4 4 5 1 1 1 1 2 2 2 1 1 1 1 2 2 2 1 1 1 1 2 2 2 1 1 1 1 2 2 1 1 1 1 1 2 2 1 2 1 1 1 1 1 2 2 2 1 1 1 1 1 2 2 2 1 1 1 1 1 2 2 2 1 1 1 1 1 1 2 2 1 1 1 1 1 1 1 1 1 1 1 2 2 1	A 6 2 2 1 3 0 1 7 6 5 5 1 3 0 1 1 1 3 1 1 1 3 1 1 1 2 5 1 1 2 5 1 1 2 5 1 2	TO 2 0 1 2 0 1 1 0 1 4 3 4 3 4 0 0 1 0	BS 0	o ST 4 0 0 1 1 1 1 1 1 1 1 1 1 1 1 2 0 0 1 1 2 0 0 0 1 2 0 0 1 2 0 0 0 0 0 1 2 0 ST 2 0	3 PTS 8 8 8 8 9 9 6 6 13 3 9 9 6 6 14 4 4 5 5 12 12 8 5 12 12 8 5 5 12 12 8 5 5 12 12 8 5 5 12 12 8 5 5 12 12 12 15 12 12 12 15 12 12 12 12 12 12 12 12 12 12
vs. Alabama vs. Miss. State (Junior - 2018-19) Opponent Alabama State Southern Virginia Hight Point vs. USF vs. USC Morehead St. Morehead St. Sacred Heart Vanderbilt at Tenassee Ole Miss at Tenassee Ole Miss at Tenas A&M St. Carolina Carolina St. Carolina St. Carol	9 Min 22 18 23 24 26 17 26 17 23 24 22 23 24 22 23 24 22 23 24 22 27 25 33 18 26 31	1-5 FG.A. 3-6 3-6 3-6 3-6 3-6 5-9 3-5 2-3 2-3 2-3 2-3 2-5 3-8 5-9 5-1-5 1-5 1-2 2-7 70-7 7 7-10-7	1.3 3971-A 1.3 23 1.2 1.2 1.2 1.2 1.2 1.2 1.2 1.2 1.2 2.3 2.4 3.4 0.0 0.0 0.0 0.4 1.4 1.3 0.3 0.4 1.4 1.3 1.3 1.3 1.3 1.3 1.3 1.3 1.3 1.3 1.3 1.3 1.3 1.4 1.1 0.2 0.3	0-0 FT-A 1-2 0-0 3-4 0-1 2-2 0-0 3-4 0-0 3-4 0-0 3-3 0-0 3-3 0-0 3-3 0-0 3-3 0-0 2-2 3-3 4-5 0-0 0-0 2-2 3-3 4-5 0-0 2-2 3-3 4-5 0-0 0-0 2-2 2-2 2-2 2-2 2-2 2-2 2-2 2-2 2-2 2-2 2-2 2-2 2-2 2-2 2-2 2-2 2-2 2-2	0-0-0 0-0-T 12-3 0-2-2 0-2-2 0-2-2 0-2-2 0-0-0 0-11 12-3 0-0-0 0-11 2-2-4 0-12 0-11 2-2-4 0-12 0-12 0-12 0-12 0-12 0-12 0-12 0-12 0-12 0-13 10-11 0-12 0-12 0-13 10-11 0-12 0-13 0-10-1 0-11 0-12 0-12	2 2 PF 0 1 1 1 2 4 4 3 2 1 1 2 2 3 3 4 1 1 2 2 3 3 4 1 1 2 2 2 3 3 4 1 1 2 2 2 3 3 4 1 1 2 2 2 3 3 4 1 1 2 2 2 3 3 4 4 1 1 2 2 2 3 3 4 1 1 2 2 2 3 3 4 1 1 2 2 2 3 3 4 4 1 1 2 2 2 3 3 4 4 1 1 2 2 2 3 3 4 4 1 1 2 2 2 3 3 4 4 1 1 2 2 2 2 3 3 4 4 1 1 2 2 2 2 3 3 4 4 1 1 2 2 2 2 3 3 4 4 1 1 2 2 2 2 3 3 3 4 4 1 1 2 2 2 2 3 3 3 4 4 1 1 2 2 2 2 3 3 3 4 4 1 1 2 2 2 3 3 3 4 4 1 1 2 2 2 3 3 3 4 4 1 1 2 2 2 2 3 3 3 4 4 1 1 2 2 2 2 3 3 3 4 4 1 1 2 2 2 2 3 3 3 4 4 1 1 2 2 2 3 3 3 4 4 1 1 2 2 2 2 3 3 3 4 4 1 2 2 2 2 3 3 3 4 4 1 2 2 2 5 5 5 5 5 5 5 5 5 5 5 5 5	A 6 2 2 1 3 0 1 7 6 5 5 1 3 0 1 1 1 2 2 5 1 3 0 1 1 1 1 2 2 5 1	TO 2 0 1 2 0 1 3 2 4 4 4 4 4 4 0 0 1 0 1 0 0 0 0 0 0 0 0	BS 0	ST 4 0 0 1 2 0 0 1 1 1 1 1 1 1 1 1 1 1 1 1 1 1 1 2 0 0 0 1 2 0 0 1 2 0 0 1 2 0 ST 2 0 4 0	3 888 899 996 111 133 133 133 133 144 44 255 555 100 332 225 555 100 332 255 555 100 332 77 100 332 555 555 100 100 332 555 555 100 100 100 100 100 100 100 100
vs. Alabama vs. Miss. State (Junior - 2018-19) Opponent Alabama State Southern Virginia Hight Point vs. USF vs. USF vs. UNC vs. USF Norchead St. Rhode Island at Louisville Wr.Carolina Murray St. Sacred Heart Vanderbilt at Miss. St. at Tennessee Ole Miss at SUU Missouri at Miss. St. at Tennessee Ole Miss at SUU Missouri at Alabama Arkansas at S. Carolina Elorida at Abbum at Alabama Arkansas at S. Carolina Elorida at Abbum at Satae USU (Senior - 2019-20) Opponent Mourt St. Kary's at Miss Laryis Stetson at Virginia Morehead St.	9 Min 22 18 23 24 26 17 23 23 23 23 23 23 24 26 21 22 23 30 27 26 31 16 16 16 16 16 16 16 16 26 30 27 18 17 12 14 15 26 31 24	1-5 FG-A 3-6 3-6 3-6 3-6 3-6 3-7 1-6 5-9 3-5 3-8 2-3 2-3 2-3 2-3 2-3 2-3 2-3 2-3 2-3 3-5 8 5-8 5-8 2-5 3-5 1-5 1-5 1-6 0-2 2-10 1-1 0-1 0-1 0-1 0-1 2-6 1-5 1-5 1-5 1-6 0-2 2-7 1-15 1-6 0-2 1-7 2-5 1-5 1-5 F6-A 3-3 3-9 3-9	1.3 3PT-A 3.2 3.2 3.2 1.2 2.3 3.4 1.2 2.3 3.4 1.2 0.0 0.0 0.2 0.4 1.4 1.4 1.4 1.4 1.4 1.4 1.4 1	0-0 FT-A 0-0 2-2 0-0 3-4 10-10 3-4 0-0 3-4 0-0 3-4 0-0 3-4 0-0 3-4 0-0 3-3 4-5 0-0 3-4 0-0 2-2	0.0.0 0.0.0 0.0.0 0.0.0 1.2.3 0.0.0 0.1 1.2.3 0.0.0 0.1.1 1.2.3 0.0.0 0.1.1 1.2.3 0.2.2 0.0.0 0.1.1 1.2.3 0.2.2 0.0.0 0.1.1 1.2.3 2.3.2 0.2.2 0.0.0 0.1.1 0.1.2 1.2.3 2.3.2 3.2.5 1.1.2 2.3.4 0.0.3 0.3.3 0.3.3 1.1.2 0.1.1 1.2.3 0.1.1 1.2.3 0.1.1 1.3.1 0.1.1 1.3.1 0.3.3 1.1.2 0.3.3 1.1.2 0.4.4 0.3.3 0.4.4 0.3.3	2 2 PF 0 1 1 2 4 4 4 3 2 1 1 2 2 3 3 4 1 1 2 2 3 3 4 1 1 2 2 2 3 3 4 1 1 2 2 2 1 1 2 2 2 1 1 2 2 2 3 3 4 4 1 2 2 1 1 2 2 2 3 3 4 4 1 1 2 2 2 1 1 2 2 2 2 2 2 2 2 2 2 2 2 2	A 6 2 2 1 3 1 7 6 5 5 1 3 0 1 1 3 1 1 1 3 2 5 1 3 2 5 1 4 3 0 1 1 1 2 2 8 2	TO 2 0 1 2 0 1 1 1 1 1 2 3 2 4 4 4 4 4 0 1 0 1 0 0 0 0 0 0 0 0	BS 0	o ST 4 0 0 1 2 0 0 1 1 1 1 1 1 1 1 2 0 0 0 0 0 0 0 0 0 1 2 0 0 1 2 0 1 2 0 5 5 2 0 4	3 88 88 89 99 96 66 121 121 122 155 55 55 55 55 55 55 55 55 55 55 55 55
vs. Alabama vs. Miss. State (Junior - 2018-19) Opponent Alabama State Southern Virginia Hight Point vs. USF Association Southern vs. UNC vs. UNC vs. UNC vs. UNC vs. UNC vs. UNC NTSU Norchead St. Rhode Island at Louisville MUrary St. Sacred Heart Vanderbilt at Missouri at Miss Vs. Carolina Murary St. Sacred Heart Vanderbilt at Miss Vanderbilt at Miss St. Carolina Florida at Auburn at Alabama Arkansas at S. Carolina Florida at Auburn at Alabama Arkansas at S. Carolina Florida at Auburn at Georgia at Scared Heart Vanderbilt at Georgia at State (Senior - 2019-20) Opponent Mourt St. Mary's at Mirsheit Morehead St. Grambing St. Austin Peay	9 Min 22 18 23 24 26 17 23 25 24 27 23 33 31 16 16 16 16 16 16 16 16 26 30 27 28 18 10 12 14 15 16 16 16 16 16 16 12 12 14 27 23 18 24 27	1-5 FG-A 3-6 3-6 3-6 3-6 3-6 3-6 3-6 3-6	1.3 3971-A 1-3 23 1-2 2.3 1-2 2.4 1-2 0-4 0-2 0-4 1-2 0-4 1-2 0-4 1-4 1-3 1-3 1-4 1-2 0-3 0-1 0-2 0-3 0-1 1-2 0-3 0-3 0-1 1-2 0-3 0-1 1-2 0-2 0-2 0-3 0-1 1-4 1-1 0-3 0-3 1-3 1-4	0-0 FT-A 0-0 2-2 0-0 3-4 10-10 3-4 5-7 2-2 0-0 3-4 5-7 2-2 0-0 3-3-3 4-5 0-0 3-4 5-7 2-2 0-0 2-2	0-0-0 0-0-1 0-0-1 1-2-3 0-2-2 0-0-0 0-1-1 1-2-3 0-2-2 0-0-0 0-1-1 0-0-0 1-2-3 0-2-2 0-1-2 0-0-0 1-2-3 0-2-2 0-1-1 0-1-1 0-1-1 0-0-1 0-1-1 0-0-1 0-0-1 1-0-1 0-1-1 0-1-1 0-1-1 0-44 0-3-3 1-0-1 0-1-1 0-44 0-3-3 1-0-1	2 2 2 PF 0 1 1 1 2 2 3 3 4 4 3 2 2 3 3 4 1 1 2 2 2 3 3 4 1 1 2 2 2 3 3 4 4 3 2 2 1 1 1 2 2 2 3 3 4 4 3 2 2 1 1 1 2 2 2 3 3 4 4 1 1 2 2 2 3 3 4 4 1 1 2 2 2 3 3 4 4 1 1 1 2 2 2 3 3 4 4 1 1 1 2 2 2 3 3 4 4 1 1 1 2 2 2 3 3 4 4 1 1 1 2 2 2 3 3 4 4 1 1 2 2 2 3 3 4 4 1 1 2 2 2 3 3 4 1 1 2 2 2 3 3 4 1 1 2 2 2 3 3 4 4 1 1 2 2 0 0 0 0 0 0 1 1 2 2 2 3 3 4 4 1 1 2 2 0 0 0 0 0 0 0 0 1 1 2 2 0 0 0 0 0 0 1 1 2 2 2 3 3 4 4 1 1 2 2 0 0 0 0 0 0 0 0 1 1 0 0 0 0 0 0 0 0 0 0 0 0 0	A 6 2 2 1 0 1 7 6 5 5 1 3 4 3 0 1 1 1 1 2 2 5 1 3 4 3 0 1 1 1 1 2 2 8 1 4 7	IO 2 0 1 2 0 1 2 0 1 3 3 2 4 4 3 2 4 4 0 1 0 0 1 0	BS 0	o ST 4 0 0 1 1 1 1 1 1 1 1 1 1 1 1 1 1 1 1 1 1 2 0 4 0 0 0 1	3 88 81 11 33 99 66 12 15 15 15 15 15 15 15 15 15 15 15 15 15
vs. Alabama vs. Miss. State (Junior - 2018-19) Opponent Alabama State Southern Virginia Hight Point vs. USF vs. USC vs. USC ws. USC ws. USC ws. USC vs. USC ws. USC vs. USC ws. USC vs. USC ws. USC ws. USC ws. USC ws. USC vs. Vs. Vs. USC vs. Vs. Vs. Vs. Vs. Vs. Vs. Vs. Vs. Vs. V	9 Minn 22 18 19 23 24 26 17 26 20 11 17 23 25 24 27 25 33 31 20 24 22 24 22 24 22 24 22 23 33 18 19 23 24 24 26 27 26 27 27 26 27 27 26 27 27 27 27 27 27 27 27 27 27	1-5 F6-A 3-6 3-6 3-6 3-6 3-6 3-6 3-6 3-6 3-6 3-6 3-7 3-5 3-5 3-5 3-5 3-5 3-5 3-5 3-5 3-5 3-5 3-3 2-7 1-5 1-5 1-5 1-5 1-5 1-5 1-5 1-5 1-5 1-5 1-5 1-5 1-5 1-5 1-5 1-6 1-7 2-10 1-3 3-3 2-70 3-7 3-7 3-7 3-7 3-7 <	1.3 3971-A 1-3 23 1-2 2.3 1-2 2.3 1-2 2.4 1-2 3-4 1-2 0-4 0-4 1-4 1-3 1-3 1-4 1-3 1-3 1-4 1-3 1-3 1-4 1-4 1-7 0-2 0-3 0-3 0-1 0-2 0-2 0-3 0-1 1-2 0-3 0-1 1-4 1-1 1-3	0-0 FT-A 1-2 0-0 0-2,2 0-0 1-1 0-0 3-4 10-10 3-4 0-0 3-4 0-0 3-4 0-0 3-4 0-0 3-4 0-0 0-1 2-2 3-3 3-4 0-0 0-2 2-2	0-0-0 0-0-1 0-0-1 1-2-3 0-2-2 0-0-0 0-1 1-2-3 0-2-2 0-0-0 0-1 1-2-3 0-2-2 0-0-0 1-2-3 0-2-2 0-2-2 0-0-0 1-0-1 0-1-1 0-1-1 0-0-0 1-2-3 3-2-5 1-1-2 0-0-0 0-3-3 1-0-1 0-1-1 0-0-1 1-0-1 1-2-2 0-0-1 0-3-3 1-0-1 0-1-1 0-2-2 0-1-1 0-1-1 0-2-2 0-1-1 0-2-2 0-1-1 0-2-2 0-1-1 0-2-2 0-1-1 0-2-2 0-1-1 0-2-2 0-1-1 0-2-2 0-1-1 0-2-2 0-1-1 0-2-2 0-1-1 0-2-2 0-1-1 0-2-2 0-1-1 0-2-2 0-1-1	2 2 2 PF 0 1 1 1 2 4 4 3 3 2 1 1 2 2 3 3 4 1 1 2 2 3 3 4 4 1 1 2 2 3 3 4 4 1 1 2 2 3 3 4 4 1 1 2 2 3 3 4 4 1 1 2 2 2 3 3 4 4 1 1 2 2 3 3 4 4 1 1 2 2 3 3 4 4 1 1 2 2 2 3 3 4 4 1 1 1 2 2 2 3 3 4 4 1 1 1 2 2 2 3 3 4 4 1 1 1 2 2 2 3 3 4 4 1 1 1 2 2 2 3 3 4 4 1 1 1 2 2 2 3 3 4 4 1 1 1 2 2 2 3 3 4 4 1 1 1 2 2 2 3 3 4 4 1 1 1 2 2 2 3 3 4 4 1 1 1 1 2 2 2 3 3 4 4 1 1 1 2 2 2 3 3 4 4 1 1 1 2 2 2 3 3 4 4 1 1 1 2 2 2 3 4 4 1 1 1 2 2 2 2 3 4 4 1 1 1 2 2 2 2 3 4 4 1 1 1 2 2 2 2 3 4 4 1 1 1 2 2 2 2 3 4 4 1 1 1 2 2 2 2 3 4 4 1 1 1 2 2 2 5 5 5 1 1 1 1 2 2 2 2 5 5 5 5 5 5 5 5 5 5 5 5 5	A 6 2 3 2 1	O 1 2 0 1 2 0 1 3 0 1 1 3 0 1 1 1 1 0 0 1 0	BS 0	o ST 4 0 0 1 2 0 1 1 1 1 1 1 1 1 1 2 0 0 0 0 0 0 0 0 1 2 0 0 1 2 0 0 0 1 2 0 0 1 1	3 88 88 111 113 133 133 133 133 133 133
vs. Alabama vs. Miss. State (Junior - 2018-19) Opponent Alabama State Southern Virginia Hight Point vs. USF vs. UCLA vs. USF Ws. UCLA vs. USF Morehead St. Morehead St. Morehead St. Morehead St. Maray St. Sacred Heart Vanderbilt at Tennessee Ott Süss at Tennessee Ott Süss at Tennessee Ott Süss at Carolina Missouri Arkancia at Sus Carolina Texas A&M at Georgia vs. Princeton at NC State (Senon - 2019-20) Opponent Mount St. Mary's at Virginia Morehead St. Starton at Virginia Morehead St. Starton St. Starton St. Starton Mount St. Mary's at Virginia Morehead St. Carolina at Virginia Morehead St. Carolina at Virginia Morehead St. Carolina at Virginia Morehead St. Carolina at Virginia Morehead St. Carolina at Virginia Morehead St. Carolina St. Starton St. Starton St. Starton St. St. St. St. St. St. St. St. St. St.	9 Min 22 18 19 23 24 26 27 17 27 23 18 17 27 25 24 27 27 25 23 18 19 20 117 17 23 23 22 27 25 24 25 24 25 24 25 24 25 24 25 24 25 25 24 25 25 26 27 25 26 27 27 25 26 27 27 27 25 26 27 27 27 27 27 27 27 27 27 27	1-5 FG.A. 3-6 3-6 3-6 3-6 3-6 5-9 3-5 5-8 5-1-5 1-5 1-5 1-5 1-5 1-5 1-5	1.3 3PT-A 1-3 23 1-2 2-3 1-2 3-4 1-2 3-4 1-2 3-4 1-2 3-4 1-2 3-4 1-2 0-4 0-4 1-4 1-2 0-2 0-3 1-1 1-2 0-2 0-3 1-1 1-2 0-2 0-3 1-4 1-1 0-2 0-3 1-3 1-4 1-1 1-1 1-1 1-1 1-1 1-1 1-1 1-1 1-1	0-0 FT-A 1-2 0-0 2-2 0-0 3-4 10-10 4-5 0-0 3-4 2-2 0-0 3-4 2-2 0-0 3-4 0-0 3-4 0-0 3-4 0-0 3-4 0-0 3-4 0-0 2-2 2-2 2-2 <td>0-0-0 0-0-T 1-2-3 0-2-2 0-0-0 1-2-3 0-0-0 1-1 2-2-4 0-0-0 0-11 2-2-4 0-0-0 0-11 2-2-4 0-11 2-2-2 0-0-0 0-11 1-2-3 2-2-2 0-11 0-12 0-11 2-3 2-2-2 0-11 0-12 0-12 0-13 1-2-2 0-14 0-15 0-17 0-18 0-19 0-11 0-11 0-11 0-11 0-11 0-11 0-11 0-11 0-11 0-11 0-11 0-11 0-11 0-11</td> <td>2 2 2 PF 0 1 1 1 2 2 4 4 3 2 2 2 3 3 4 1 1 2 2 3 3 4 4 1 1 2 2 3 3 3 4 4 1 1 2 2 3 3 3 4 1 1 2 2 3 3 3 4 1 1 2 2 3 3 3 4 1 1 1 2 2 3 3 3 4 1 1 1 2 2 3 3 3 4 1 1 1 2 2 3 3 3 4 1 1 1 2 2 3 3 3 4 1 1 1 2 2 3 3 3 4 1 1 1 2 2 3 3 3 4 1 1 1 2 2 3 3 3 4 1 1 1 2 2 3 3 3 3 4 1 1 1 2 2 3 3 3 3 4 1 1 1 2 2 3 3 3 3 4 1 1 2 2 0 0 0 0 1 1 1 2 2 3 3 3 3 3 4 1 1 2 2 0 0 0 0 1 1 2 2 2 3 3 3 3 3 3 4 1 1 2 2 0 0 0 0 1 1 2 2 2 0 0 0 0 1 1 2 2 0 0 0 0 1 1 2 2 0 0 0 0 1 1 1 2 2 0 0 0 0 0 1 1 0 0 0 0 0 0 0 0 0 0 0 0 0</td> <td>A 6 2 3 2 2 1 0 1 1 3 0 1 1 1 1 3 1 1 1 2 5 1 1 2 5 1 4</td> <td>O 1 2 0 1 2 0 1 2 0 1 2 3 3 3 4 4 4 4 0</td> <td>BS 0</td> <td>o ST 4 0 0 1 1 1 1 1 1 1 1 1 1 1 1 1 1 1 1 1 2 0 0 0 1 2 0 0 1 2 0 0 1 2 0 0 1 2 0 3 1 2 0 0 1 2 0 1 2 1 2 1</td> <td>3 88 88 111 33 133 133 99 66 66 66 67 155 55 55 55 55 55 55 55 55 55 55 55 55</td>	0-0-0 0-0-T 1-2-3 0-2-2 0-0-0 1-2-3 0-0-0 1-1 2-2-4 0-0-0 0-11 2-2-4 0-0-0 0-11 2-2-4 0-11 2-2-2 0-0-0 0-11 1-2-3 2-2-2 0-11 0-12 0-11 2-3 2-2-2 0-11 0-12 0-12 0-13 1-2-2 0-14 0-15 0-17 0-18 0-19 0-11 0-11 0-11 0-11 0-11 0-11 0-11 0-11 0-11 0-11 0-11 0-11 0-11 0-11	2 2 2 PF 0 1 1 1 2 2 4 4 3 2 2 2 3 3 4 1 1 2 2 3 3 4 4 1 1 2 2 3 3 3 4 4 1 1 2 2 3 3 3 4 1 1 2 2 3 3 3 4 1 1 2 2 3 3 3 4 1 1 1 2 2 3 3 3 4 1 1 1 2 2 3 3 3 4 1 1 1 2 2 3 3 3 4 1 1 1 2 2 3 3 3 4 1 1 1 2 2 3 3 3 4 1 1 1 2 2 3 3 3 4 1 1 1 2 2 3 3 3 4 1 1 1 2 2 3 3 3 3 4 1 1 1 2 2 3 3 3 3 4 1 1 1 2 2 3 3 3 3 4 1 1 2 2 0 0 0 0 1 1 1 2 2 3 3 3 3 3 4 1 1 2 2 0 0 0 0 1 1 2 2 2 3 3 3 3 3 3 4 1 1 2 2 0 0 0 0 1 1 2 2 2 0 0 0 0 1 1 2 2 0 0 0 0 1 1 2 2 0 0 0 0 1 1 1 2 2 0 0 0 0 0 1 1 0 0 0 0 0 0 0 0 0 0 0 0 0	A 6 2 3 2 2 1 0 1 1 3 0 1 1 1 1 3 1 1 1 2 5 1 1 2 5 1 4	O 1 2 0 1 2 0 1 2 0 1 2 3 3 3 4 4 4 4 0	BS 0	o ST 4 0 0 1 1 1 1 1 1 1 1 1 1 1 1 1 1 1 1 1 2 0 0 0 1 2 0 0 1 2 0 0 1 2 0 0 1 2 0 3 1 2 0 0 1 2 0 1 2 1 2 1	3 88 88 111 33 133 133 99 66 66 66 67 155 55 55 55 55 55 55 55 55 55 55 55 55
vs. Alabama vs. Miss. State (Junior - 2018-19) Opponent Alabama State Southern Virginia Hight Point vs. USF vs. UCLA vs. USF Ws. UCLA vs. USF Morchead St. Morchead St. Morchead St. Morchead St. Maray St. Saered Heart Vanderbilt at Tennessee Ole Miss at Tennessee Ole Miss at Teas A&M St. Carolina Missouri at Teas A&M St. Carolina Horida St. Carolina Carolina Carolina At Teas A&M St. Carolina Carol	9 Min 22 18 23 24 25 26 27 26 27 23 24 25 26 27 23 23 24 25 26 33 19 20 18 17 12 14 16 26 16 26 18 18 26 21 22 23 23 23 23 23 23 24 27 23 28 28 28 28 28 28	1-5 FG-A 3-6 3-6 3-6 3-7 1-6 3-5 3-5 3-5 3-5 3-5 3-5 3-5 3-5	1.3 3PT-A 1-3 2-3 1-2 2-3 1-2 3-4 1-2 3-4 1-2 3-4 1-2 2-3 3-4 1-2 2-3 3-4 1-2 2-3 3-4 1-2 0-0 0-1 1-2 0-2 0-2 0-2 0-2 0-2 0-2 0-2 0-2 0-2 0-2 0-2 0-3 1-3 1-3 1-3 1-3 1-3 1-3 1-3 1-3 1-4 1-3 1-3 1-4 1-3 1-4	0.0 FT-A 1-2 0-0 2-2 0-0 10-10 0-0 3-4 4-5 0-0 3-4 4-5 0-0 3-4 4-5 0-0 2-2 0-0 2-2 0-0 2-2 3-3 4-5 0-0 2-2 3-3 4-5 0-0 2-2 2-2 2-2 2-2 2-2 2-2 2-2 2-2 2-2 2-2 2-2 2-2 2-2 2-2	0-0-0 0-D-T 1-2-3 0-2-2 0-0-1 1-2-3 0-0-1 1-2-3 0-1-1 1-2-3 1-2-3 1-2-3 1-2-3 1-2-2 0-0-0 0-1-1 2-2-4 0-0-1 2-2-5 3-2-5 3-2-5 3-2-5 3-2-5 3-2-5 3-2-5 3-2-5 3-2-5 3-2-5 3-2-5 3-2-5 3-2-5 3-2-5 3-1-1 0-1-1 0-1-1 0-1-1 0-1-1 0-1-1 0-1-1 0-1-1 0-1-1 0-1-1 0-1-1 0-1-1 0-1-1 0-1-1 0-1-1 0-1-1 0-1-1 </td <td>2 2 2 2 2 2 4 4 3 1 1 2 2 4 4 4 3 2 1 1 2 2 3 3 4 1 1 2 2 3 3 4 4 1 1 2 2 2 3 3 4 4 1 1 2 2 2 3 3 4 4 1 1 2 2 2 2 2 2 2 2 2 2 2 2 2</td> <td>A 6 2 3 2 2 1 1 7 6 5 5 1 7 6 5 5 1 1 1 1 1 2 2 5 1 3 4 3 0 1 1 1 1 2 2 5 1 3 4 4 7 4 4 7 4 3 3 3 3</td> <td>O TO 2 0 1 2 0 0 1 2 3 0 1 0 3 4 4 4 4 4 4 0 0 0 0 0 0 0 0 0 0 0 0 1 0 0</td> <td>BS 0</td> <td>O ST 4 0 0 1 1 1 1 1 1 1 1 1 1 1 2 0 0 0 0 0 0 0 0 1 2 0 0 1 2 0 0 1 2 0 1 2 0 1 2 0 1 2 4 0 1 2 0 1 2 0 1 2</td> <td>PTS 88 88 111 31 31 31 31 31 31 31 31 31 31 31 31</td>	2 2 2 2 2 2 4 4 3 1 1 2 2 4 4 4 3 2 1 1 2 2 3 3 4 1 1 2 2 3 3 4 4 1 1 2 2 2 3 3 4 4 1 1 2 2 2 3 3 4 4 1 1 2 2 2 2 2 2 2 2 2 2 2 2 2	A 6 2 3 2 2 1 1 7 6 5 5 1 7 6 5 5 1 1 1 1 1 2 2 5 1 3 4 3 0 1 1 1 1 2 2 5 1 3 4 4 7 4 4 7 4 3 3 3 3	O TO 2 0 1 2 0 0 1 2 3 0 1 0 3 4 4 4 4 4 4 0 0 0 0 0 0 0 0 0 0 0 0 1 0 0	BS 0	O ST 4 0 0 1 1 1 1 1 1 1 1 1 1 1 2 0 0 0 0 0 0 0 0 1 2 0 0 1 2 0 0 1 2 0 1 2 0 1 2 0 1 2 4 0 1 2 0 1 2 0 1 2	PTS 88 88 111 31 31 31 31 31 31 31 31 31 31 31 31
vs. Alabama vs. Miss. State (Junior - 2018-19) Opponent Alabama State Southern Virginia Hight Point vs. USF vs. USC Morehead St. Morehead St. Morehead St. Morehead St. Morehead St. Murray St. Sacred Heart Vanderbilt at Tennessee Ole Miss at LSU Vanderbilt at St. Sacred Heart Vanderbilt at Tennessee Ole Miss at Carolina St. Socred Heart Vanderbilt at St. St. Sacred Heart Vanderbilt at St. Sacred Heart Vanderbilt St. Sacred Heart Vissen Sacred Heart Vissen Heart Vi	9 Min 22 18 23 24 25 26 27 26 27 23 24 25 26 27 23 23 24 22 23 24 22 23 23 24 22 23 33 19 20 18 111 16 26 18 26 11 16 26 31 24 27 23 28 28 28 29	1.5 FG-A 3-6 3-6 4-7 1-6 5-9 3-5 1-4 2-8 2-3 2-3 2-3 2-3 2-3 2-3 2-3 2-3 2-3 2-3	1.3 3PT-A 1-3 2-3 1-2 2-3 1-2 3-4 1-2 3-4 1-2 3-4 1-2 2-3 3-4 1-2 2-3 3-4 1-2 2-3 3-4 1-2 0-4 0-2 2-4 1-2 0-4 1-2 0-3 0-1 1-2 0-2 0-3 0-4 1-3 0-3 0-3 0-3 1-3 1-3 1-4 1-3 1-3 1-3 1-4 1-3 1-3 1-4 1-3 1-4 1-3	0.0 FT-A 1-2 0-0 2-2 0-0 3-4 10-10 3-4 2-2 0-0 3-4 5-7 0-0 2-2 0-0 2-2 0-0 2-2 0-0 2-2 0-0 0-0 0-0 0-0 0-0 0-0 0-0 0-0 0-0 0-0 0-0 0-0 0-0 0-0 0-0 0-0 0-0 0-0 0-0 0-1 0-0 1-3 0-1 0-0 0-1 0-0 0-1 0-0 0-1 0-2 <	0-0-0 0-0-T 1-2-3 0-2-2 0-0-0 1-2-3 0-0-0 1-1 2-2-4 0-0-0 0-11 2-2-4 0-0-0 0-11 2-2-4 0-0-0 0-11 2-2-2 0-0-0 0-11 2-2-2 0-0-0 0-11 2-3-3 3-2-2 0-0-1 0-11 0-3-3 1-2-1 0-3-3 1-2-2 0-11 0-3-3 1-3-1 0-3-3 1-0-1 0-1-1 0-1-1 0-1-1 0-1-1 0-1-1 0-1-1 0-1-1	2 2 2 7 7 7 7 7 7 7 7 7 7 7 7 7 7 7 7 7	A 6 2 3 2 1	0 TO 2 0 1 2 0 1 1 1 1 1 1 1 1 1 1 1 1 1 1 1 1 0 0 0 0 0 0 0 0 0 0 0 0 0 0 0 0 0 1 1 1 1 1 1 1 1 1 1 1 1 1 1	0 BSS 0	o SI 4 0 0 1 1 1 1 1 1 1 1 1 1 1 1 2 0 0 0 0 0 0 0 0 1 2 0 0 1 2 0 0 1 2 0 1 2 0 1 2 0 1 2 0 1 1 1 1 1	3 PTS 8 8 111 3 3 9 9 6 6 4 4 4 4 5 5 5 7 7 7 7 7 7 7 7 7 7 7 7 7
vs. Alabama vs. Miss. State (Junior - 2018-19) Opponent Alabama State Southern Virginia Hight Point vs. USF vs. USC Morehead State Southern Vs. USC Morehead St. Morehead St. Morehead St. Morehead St. Morehead St. Alabama At Miss St. Carolina Wirds VS. St. Carolina Missouri at Alabama Atkansas at S. Carolina St. Carolina St. Carolina Texas A&M St. Carolina St. State St. Carolina St. Missouri vs. Missouri v	9 Min 22 19 22 18 19 23 24 25 23 24 25 24 25 24 25 26 11 12 18 19 20 20 20 212 18 18 11 16 16 26 30 27 23 24 27 23 24 27 23 24 27 23 24 27 23 24 27 23 24 27	1.5 FG-A 3-6 3-7 3-6 3-7 3-6 3-6 3-6 3-7 3-8 3-8 3-8 3-8 3-8 3-8 3-8 3-8 3-8 3-8 3-8 3-8 3-8 3-15 1-5 1-6 1-6 1-6 1-7 1-6 1-7 1-7 2-10 1-7 2-10 1-7 2-10 1-7 2-10 1-7 2-10 3-3 3-3 3-3 3-3 2-4 2-4 2-4 2-4 2-4 1-7 <td>1.3 3PT-A 1-3 2-3 1-2 2-3 1-2 3-4 1-2 3-4 1-2 3-4 1-2 2-3 1-2 3-4 1-2 2-3 1-2 2-4 1-4 1-2 0-3 0-1 1-2 0-3 0-1 1-2 0-3 0-1 1-1 0-3 0-3 0-3 1-3 1-4 1-1 1-3 3-4 0-1 1-1 1-3 1-4 1-3 1-4 1-3 1-4 1-3 1-4 1-3 1-4</td> <td>0-0 FT-A 1-2 0-0 0-2 0-0 0-1 1-1 0-0 0-0 0-1 1-2 0-0 0-0 0-1 1-2 0-0 0-0 0-1 0-1 0-2 0-2 0-2 0-2 0-2 0-2 0-2 0-2</td> <td>0-0-0 0-D-T 0-D-T 12-3 0-2-2 0-11 12-2 12-3 0-2-0 0-11 12-3 0-2-0 0-11 12-3 0-2-0 12-3 0-2-0 12-3 0-2-0 12-3 0-2-0 12-3 0-2-0 12-3 0-2-1 0-2-2 2-3-5 1-2-2 3-2-5 1-2-2 3-2-5 1-2-2 3-2-5 1-2-2 3-3 1-10-1 0-11 0-11 0-11 0-12 0-11 0-12 0-11 0-12 0-11 0-12 0-11 0-12 0-11</td> <td>2 2 2 2 2 2 2 4 4 3 2 2 2 3 3 4 1 1 2 2 3 3 4 1 1 2 2 3 3 4 1 1 2 2 3 3 4 4 4 3 2 2 2 3 3 3 4 4 4 4 5 2 2 2 3 3 3 4 4 4 5 2 2 2 3 3 3 4 4 4 5 2 2 2 3 3 3 4 4 4 5 2 2 2 3 3 3 4 4 1 1 2 2 3 3 3 4 4 1 1 2 2 3 3 3 4 1 1 1 2 2 3 3 3 4 1 1 1 2 2 2 3 3 3 4 1 1 1 2 2 2 3 3 3 4 1 1 1 2 2 2 3 3 3 4 1 1 1 2 2 2 3 3 3 4 1 1 1 2 2 2 3 3 3 4 1 1 1 2 2 2 3 3 3 4 1 1 1 2 2 2 3 3 3 4 1 1 1 2 2 2 3 3 3 4 1 1 1 2 2 2 3 3 3 1 1 2 2 2 2 3 3 3 1 1 2 2 2 2 3 3 3 1 1 2 2 2 2 3 3 4 1 1 2 2 2 2 3 3 3 1 1 2 2 2 3 3 3 1 1 2 2 2 3 3 3 1 1 2 2 2 3 3 3 1 1 2 2 2 3 3 3 3 3 3 3 3 3 3 3 3 3</td> <td>A 6 2 3 2 1</td> <td>O TO 2 0 1 2 0 1 3 2 4 4 4 4 4 4 4 0 0 0 0 0 0 0 0 0 0 0 0 0 2 3 5 2 3 1 1 2 3 1 1 1 1 1 1 1 1 1 1 1 1 1 1 1</td> <td>BS 0</td> <td>O ST 4 0 0 1 1 1 1 1 1 1 1 1 1 1 1 1 1 1 1 1 2 0 0 0 0 0 0 0 0 0 0 0 0 0 0 1 1 1 1</td> <td>PTS 88 81 11 3 3 9 6 6 4 4 4 5 5 5 10 7 7 10 2 2 5 5 5 5 5 5 5 5 5 5 5 5 5 5 5 5 5</td>	1.3 3PT-A 1-3 2-3 1-2 2-3 1-2 3-4 1-2 3-4 1-2 3-4 1-2 2-3 1-2 3-4 1-2 2-3 1-2 2-4 1-4 1-2 0-3 0-1 1-2 0-3 0-1 1-2 0-3 0-1 1-1 0-3 0-3 0-3 1-3 1-4 1-1 1-3 3-4 0-1 1-1 1-3 1-4 1-3 1-4 1-3 1-4 1-3 1-4 1-3 1-4	0-0 FT-A 1-2 0-0 0-2 0-0 0-1 1-1 0-0 0-0 0-1 1-2 0-0 0-0 0-1 1-2 0-0 0-0 0-1 0-1 0-2 0-2 0-2 0-2 0-2 0-2 0-2 0-2	0-0-0 0-D-T 0-D-T 12-3 0-2-2 0-11 12-2 12-3 0-2-0 0-11 12-3 0-2-0 0-11 12-3 0-2-0 12-3 0-2-0 12-3 0-2-0 12-3 0-2-0 12-3 0-2-0 12-3 0-2-1 0-2-2 2-3-5 1-2-2 3-2-5 1-2-2 3-2-5 1-2-2 3-2-5 1-2-2 3-3 1-10-1 0-11 0-11 0-11 0-12 0-11 0-12 0-11 0-12 0-11 0-12 0-11 0-12 0-11	2 2 2 2 2 2 2 4 4 3 2 2 2 3 3 4 1 1 2 2 3 3 4 1 1 2 2 3 3 4 1 1 2 2 3 3 4 4 4 3 2 2 2 3 3 3 4 4 4 4 5 2 2 2 3 3 3 4 4 4 5 2 2 2 3 3 3 4 4 4 5 2 2 2 3 3 3 4 4 4 5 2 2 2 3 3 3 4 4 1 1 2 2 3 3 3 4 4 1 1 2 2 3 3 3 4 1 1 1 2 2 3 3 3 4 1 1 1 2 2 2 3 3 3 4 1 1 1 2 2 2 3 3 3 4 1 1 1 2 2 2 3 3 3 4 1 1 1 2 2 2 3 3 3 4 1 1 1 2 2 2 3 3 3 4 1 1 1 2 2 2 3 3 3 4 1 1 1 2 2 2 3 3 3 4 1 1 1 2 2 2 3 3 3 4 1 1 1 2 2 2 3 3 3 1 1 2 2 2 2 3 3 3 1 1 2 2 2 2 3 3 3 1 1 2 2 2 2 3 3 4 1 1 2 2 2 2 3 3 3 1 1 2 2 2 3 3 3 1 1 2 2 2 3 3 3 1 1 2 2 2 3 3 3 1 1 2 2 2 3 3 3 3 3 3 3 3 3 3 3 3 3	A 6 2 3 2 1	O TO 2 0 1 2 0 1 3 2 4 4 4 4 4 4 4 0 0 0 0 0 0 0 0 0 0 0 0 0 2 3 5 2 3 1 1 2 3 1 1 1 1 1 1 1 1 1 1 1 1 1 1 1	BS 0	O ST 4 0 0 1 1 1 1 1 1 1 1 1 1 1 1 1 1 1 1 1 2 0 0 0 0 0 0 0 0 0 0 0 0 0 0 1 1 1 1	PTS 88 81 11 3 3 9 6 6 4 4 4 5 5 5 10 7 7 10 2 2 5 5 5 5 5 5 5 5 5 5 5 5 5 5 5 5 5
vs. Alabama vs. Miss. State (Junior - 2018-19) Opponent Alabama State Southern Virginia Hight Point vs. USF vs. USC Morehead State Southern Vs. USC Morehead St. Morehead St. Morehead St. Morehead St. Morehead St. Vanderbilt at Miss. St. at Tennessee Vanderbilt at Alabama Atkansas at LSU Missouri at Alabama Atkansas at S. Carolina US Vs. Princeton at Ceorgia vs. Missouri at Ceorgia vs. Princeton at Missouri at Ceorgia vs. Missouri at Missouri at Ceorgia vs. Missouri at Ceorgia vs. Missouri at Ceorgia vs. Missouri at Norehead State State State (Senior - 2019-20) Opponent Virgine State Senior State Virgine State S	9 Min 22 18 19 23 24 25 27 23 24 27 23 24 27 33 18 19 20 21 22 20 21 22 20 21 23 23 23 23 23 24 25 23 24 25 29 20 21 22 28 28 28 29 20 217 22	1.5 FG-A 3-6 3-6 3-6 4-7 7-6 5-8 3-8 5-8 5-8 2-3 2-3 2-3 2-3 2-3 2-3 2-3 2-3 2-3 2-3 2-3 2-3 2-3 2-3 2-3 2-3 2-5 3-8 5-8 5-8 5-8 5-8 5-8 5-8 5-8 5-8 5-8 5-8 5-8 5-8 5-8 5-8 5-8 5-8 5-8 5-8 5-8 5-8 5-8 5-8 5-8 5-8 5-8 5-8 5-8 5-8 5-8 5-8 5-8 5-8 5-8 5-8 5-8 5-8 5-8 5-8	1.3 3PT-A 1-3 2-3 1-2 2-3 1-2 2-3 1-2 3-4 1-2 3-4 1-2 2-3 1-2 2-3 1-2 2-3 1-2 2-4 1-4 1-2 2-3 0-1 0-2 2-4 1-4 1-3 1-3 1-3 1-4 1-1 1-3 3-4 1-1 1-3 3-4 1-1 1-3 3-4 0-0 0-0 1-1 1-3 3-4 1-1 1-3 3-4 0-0 0-0 0-1	0-0 FT-A 1-2 0-0 0-2 0-0 1-1 0-0 1-2 0-0 1-1 0-0 1-1 0-0 1-1 0-0 3-4 5-7 2-2 0-0 0-0 2-2 1-2 0-0 0-0 3-4 0-0 3-4 0-0 0-0	0-0-0 0-D-T 12-33 0-2-2 0-2-3 12-3 12-3 0-2-2 12-3 <td>2 2 2 2 3 4 4 4 3 2 2 3 3 2 2 3 3 4 1 1 2 2 3 3 4 4 1 1 2 2 3 3 3 4 4 1 1 2 2 3 3 3 2 4 4 4 4 4 4 4 4 4 4 4 4 4</td> <td>A 6 2 3 2 2 1 0 1</td> <td>O TO 2 0 1 2 0 1 3 2 0 1 3 2 4 4 4 4 4 4 0 0 0 0 0 0 0 0 0 0 0 0 0 2 3 5 2 0 0 1 1 1 0</td> <td>0 BS 0</td> <td>O ST 4 0 0 1 1 1 1 1 1 1 1 1 1 1 1 2 0 0 0 0 0 0 0 0 0 0 1 2 0 0 0 0 0 0 0 1 2 0 1 2 0 1 2 0 1 2 0 1 2 0 </td> <td>3 3 8 8 8 8 8 8 9 9</td>	2 2 2 2 3 4 4 4 3 2 2 3 3 2 2 3 3 4 1 1 2 2 3 3 4 4 1 1 2 2 3 3 3 4 4 1 1 2 2 3 3 3 2 4 4 4 4 4 4 4 4 4 4 4 4 4	A 6 2 3 2 2 1 0 1	O TO 2 0 1 2 0 1 3 2 0 1 3 2 4 4 4 4 4 4 0 0 0 0 0 0 0 0 0 0 0 0 0 2 3 5 2 0 0 1 1 1 0	0 BS 0	O ST 4 0 0 1 1 1 1 1 1 1 1 1 1 1 1 2 0 0 0 0 0 0 0 0 0 0 1 2 0 0 0 0 0 0 0 1 2 0 1 2 0 1 2 0 1 2 0 1 2 0	3 3 8 8 8 8 8 8 9 9
vs. Alabama vs. Miss. State (Junior - 2018-19) Opponent Alabama State Southern Virginia Hight Point vs. USF vs. USF vs. UCLA vs. USF Morehead St. Morehead St. Morehead St. Morehead St. Morehead St. Vanderbilt at Miss. St. at Tennessee at Miss. St. at Tennessee at Auburn at Rasa A&M St. Carolina Wirsouri at Rasa A&M St. Carolina Component St. Carolina Charlotte St. Carolina St. Carolina Charlotte St. Carolina St. Carolina St. Carolina Charlotte St. Carolina St. Carolin	9 Min 22 19 22 19 23 24 19 23 24 17 26 20 11 17 23 24 25 24 22 27 23 23 18 26 31 27 23 28 28 28 28 28 29 17 20	1.5 FG-A 3-6 3-6 3-7 3-6 3-6 3-7 3-6 3-7 3-6 3-8 3-5 3-8 3-5 3-8 3-8 3-8 3-8 3-8 3-8 3-8 3-8 3-8 3-8 3-8 3-8 3-8 3-8 3-8 3-8 3-15 1-6 0-2 3-3 1-5 1-6 0-2 2-3 1-7 2-10 1-7 0-2 1-7 0-2 1-5 1-5	1.3 3PT-A 1-3 2-3 1-2 2-3 1-2 3-4 1-2 3-4 1-2 3-4 1-2 2-3 3-4 1-2 2-3 3-4 1-2 2-3 3-4 1-2 0-4 0-2 2-4 1-2 0-4 1-2 0-3 0-1 1-2 0-2 0-3 0-1 1-2 0-2 0-3 0-3 1-3 1-3 1-4 1-3 1-3 1-3 1-4 1-3 1-3 1-4 1-3 1-4 1-3	0.0 FT-A 1-2 0-0 2-2 0-0 3-4 10-10 3-4 0-0 3-4 0-0 3-4 0-0 3-4 0-0 3-4 0-0 2-2 -2-2 2-2 2-2 2-2 2-2 2-2 2-2 2-2 2-2 2-2 2-3-3 4 0-0	0-0-0 0-0-T 1-2-3 0-2-2 0-0-0 1-12-3 0-0-0 1-12-3 0-0-0 1-12-3 0-0-0 1-12-3 0-0-0 1-12-3 0-0-0 0-11 1-22-24 0-0-0 0-11 2-22 0-0-0 0-11 2-35 3-25 0-11 2-35 3-25 0-11 2-35 3-25 0-11 2-35 3-25 0-11 0-33 0-11 0-33 10-11 0-12 0-11 0-12 0-12 0-12 0-12 0-12 0-11 2-24 0-10-1 0-11 <tr< td=""><td>2 2 2 2 2 2 2 4 4 3 2 2 2 3 3 4 1 1 2 2 3 3 4 1 1 2 2 3 3 4 1 1 2 2 3 3 4 4 4 3 2 2 2 3 3 3 4 4 4 4 3 2 2 3 3 3 4 4 4 4 5 2 2 3 3 3 4 4 4 4 5 2 2 3 3 3 4 4 4 5 2 2 3 3 3 4 4 4 5 2 2 3 3 3 4 4 1 1 3 2 2 3 3 3 4 4 1 1 1 2 2 3 3 3 4 1 1 1 2 2 3 3 3 4 1 1 1 2 2 3 3 3 4 1 1 1 2 2 3 3 3 4 1 1 1 2 2 2 3 3 3 4 1 1 1 2 2 2 3 3 3 4 1 1 1 2 2 2 3 3 3 4 1 1 1 2 2 2 3 3 3 4 1 1 1 2 2 2 3 3 3 4 1 1 1 2 2 2 3 3 3 4 1 1 2 2 2 2 3 3 3 1 1 2 2 2 2 3 3 3 1 1 2 2 2 2 3 3 4 1 1 1 2 2 2 3 3 3 4 1 1 2 2 2 3 3 3 1 1 2 2 2 3 3 3 1 1 2 2 2 3 3 3 3 1 1 2 2 3 3 3 3 3 3 3 3 3 3 3 3 3</td><td>A 6 2 3 2 1</td><td>O TO 2 0 1 2 0 1 3 0 1 4 3 2 4 3 2 4 4 3 2 4 4 4 0 0 0 0 0 0 0 0 0 0 0 0 0 0 2 1 1 1 1 1 1 1 1</td><td>0 BSS 0</td><td>o ST 4 0 0 1 1 1 1 1 1 1 1 1 1 1 1 1 1 1 1 2 0 0 0 0 1 2 0 1 2 0 0 1 2 0 1 2 0 1 2 0 1 1 1 2 0 1 1 1 1 1 1 1</td><td>3 88 88 111 31 31 31 31 31 31 31 31 31 31 31 31</td></tr<>	2 2 2 2 2 2 2 4 4 3 2 2 2 3 3 4 1 1 2 2 3 3 4 1 1 2 2 3 3 4 1 1 2 2 3 3 4 4 4 3 2 2 2 3 3 3 4 4 4 4 3 2 2 3 3 3 4 4 4 4 5 2 2 3 3 3 4 4 4 4 5 2 2 3 3 3 4 4 4 5 2 2 3 3 3 4 4 4 5 2 2 3 3 3 4 4 1 1 3 2 2 3 3 3 4 4 1 1 1 2 2 3 3 3 4 1 1 1 2 2 3 3 3 4 1 1 1 2 2 3 3 3 4 1 1 1 2 2 3 3 3 4 1 1 1 2 2 2 3 3 3 4 1 1 1 2 2 2 3 3 3 4 1 1 1 2 2 2 3 3 3 4 1 1 1 2 2 2 3 3 3 4 1 1 1 2 2 2 3 3 3 4 1 1 1 2 2 2 3 3 3 4 1 1 2 2 2 2 3 3 3 1 1 2 2 2 2 3 3 3 1 1 2 2 2 2 3 3 4 1 1 1 2 2 2 3 3 3 4 1 1 2 2 2 3 3 3 1 1 2 2 2 3 3 3 1 1 2 2 2 3 3 3 3 1 1 2 2 3 3 3 3 3 3 3 3 3 3 3 3 3	A 6 2 3 2 1	O TO 2 0 1 2 0 1 3 0 1 4 3 2 4 3 2 4 4 3 2 4 4 4 0 0 0 0 0 0 0 0 0 0 0 0 0 0 2 1 1 1 1 1 1 1 1	0 BSS 0	o ST 4 0 0 1 1 1 1 1 1 1 1 1 1 1 1 1 1 1 1 2 0 0 0 0 1 2 0 1 2 0 0 1 2 0 1 2 0 1 2 0 1 1 1 2 0 1 1 1 1 1 1 1	3 88 88 111 31 31 31 31 31 31 31 31 31 31 31 31
vs. Alabama vs. Miss. State (Junior - 2018-19) Opponent Alabama State Southern Virginia Hight Point vs. USF vs. UCLA vs. USF Ws. UCLA vs. USF Morchead St. Morchead St. Morchead St. Morchead St. Missouri at Louisville Missouri at Calina Missouri at Texas A&M S. Carolina Missouri at Calina Control Control Missouri at Calina Control State Carolina Control State Carolina Carolina State Carolina Carolina State Carolina Carolina State Carolina Carolina State Carolina Carolina State Carolina Carolina State Carolina Carolina Carolina Sanford Winthrop Couisville at Calina Alabama at State Carolina	9 Min 22 18 19 23 24 25 27 23 24 27 33 18 19 20 21 23 24 25 23 33 18 11 16 16 26 30 27 23 33 18 11 16 26 30 27 23 24 27 23 24 27 23 24 27 23 24 27 23 24 27	1.5 FG-A 3-6 3-6 3-6 4-7 7-6 5-8 3-8 5-8 5-8 2-3 2-3 2-3 2-3 2-3 2-3 2-3 2-3 2-3 2-3 2-3 2-3 2-3 2-3 2-3 2-3 2-5 3-8 5-8 5-8 5-8 5-8 5-8 5-8 5-8 5-8 5-8 5-8 5-8 5-8 5-8 5-8 5-8 5-8 5-8 5-8 5-8 5-8 5-8 5-8 5-8 5-8 5-8 5-8 5-8 5-8 5-8 5-8 5-8 5-8 5-8 5-8 5-8 5-8 5-8 5-8	1.3 3PT-A 1-3 2-3 1-2 2-3 1-2 2-3 1-2 3-4 1-2 3-4 1-2 2-3 1-2 2-3 1-2 2-3 1-2 2-4 1-4 1-2 2-3 0-1 0-2 2-4 1-4 1-3 1-3 1-3 1-4 1-1 1-3 3-4 1-1 1-3 3-4 1-1 1-3 3-4 0-0 0-0 1-1 1-3 3-4 1-1 1-3 3-4 0-0 0-0 0-1	0-0 FT-A 1-2 0-0 0-2 0-0 0-1 1-1 0-0 0-0 1-1 1-2 0-0 0-0 1-1 1-2 0-0 0-0 1-1 1-2 0-0 0-0 1-1 1-2 0-0 0-0 0-0 1-1 1-2 0-0 0-0 0-0 1-1 1-2 0-0 0-0 0-0 1-1 1-2 0-0 0-0 0-0 1-1 1-2 0-0 0-0 0-0 1-1 1-2 0-0 0-0 0-0 1-1 1-2 0-0 0-0 0-0 1-1 1-2 0-0 0-0 0-0 1-1 1-2 0-0 0-0 0-0 1-1 1-2 0-0 0-0 0-0 1-2 0-0 0-0 0-0 1-2 1-2 0-0 0-0 0-0 0-0 1-2 0-0 0-0 0-0 0-0 0-0 0-0 0-0 0	0-0-0 0-D-T 12-33 0-2-2 0-2-3 12-3 12-3 0-2-2 12-3 <td>2 2 2 2 3 4 4 4 3 2 2 3 3 2 2 3 3 4 1 1 2 2 3 3 4 4 1 1 2 2 3 3 3 4 4 1 1 2 2 3 3 3 2 4 4 4 4 4 4 4 4 4 4 4 4 4</td> <td>A 6 2 3 2 2 1 0 1</td> <td>O TO 2 0 1 2 0 1 3 2 0 1 3 2 4 4 4 4 4 4 0 0 0 0 0 0 0 0 0 0 0 0 0 2 3 5 2 0 0 1 1 1 0</td> <td>0 BS 0</td> <td>O ST 4 0 0 1 1 1 1 1 1 1 1 1 1 1 1 2 0 0 0 0 0 0 0 0 0 0 1 2 0 0 0 0 0 0 0 1 2 0 1 2 0 1 2 0 1 2 0 1 2 0 </td> <td>3 3 8 8 8 8 8 8 9 9</td>	2 2 2 2 3 4 4 4 3 2 2 3 3 2 2 3 3 4 1 1 2 2 3 3 4 4 1 1 2 2 3 3 3 4 4 1 1 2 2 3 3 3 2 4 4 4 4 4 4 4 4 4 4 4 4 4	A 6 2 3 2 2 1 0 1	O TO 2 0 1 2 0 1 3 2 0 1 3 2 4 4 4 4 4 4 0 0 0 0 0 0 0 0 0 0 0 0 0 2 3 5 2 0 0 1 1 1 0	0 BS 0	O ST 4 0 0 1 1 1 1 1 1 1 1 1 1 1 1 2 0 0 0 0 0 0 0 0 0 0 1 2 0 0 0 0 0 0 0 1 2 0 1 2 0 1 2 0 1 2 0 1 2 0	3 3 8 8 8 8 8 8 9 9
vs. Alabama vs. Miss. State (Junior - 2018-19) Opponent Alabama State Southern Virginia Hight Point vs. USF vs. USC Morchead St. Morchead St. Morchead St. Morchead St. Morchead St. Morchead St. Missouri at Louisville Missouri at Carolina Murray St. Saered Heart Vanderbilt at Tennessee Ole Miss at Teasa A&M St. Garolina Carolina Missouri at Casa Arkanca at St. State Corolina at Carolina C	9 Min 22 18 19 23 24 25 27 23 24 27 33 18 19 20 21 23 24 25 23 33 18 11 16 16 26 30 27 23 33 18 11 16 26 30 27 23 24 27 23 24 27 23 24 27 23 24 27 23 24 27	1.5 FG-A 3-6 3-6 3-6 4-7 7-6 5-8 3-8 5-8 5-8 2-3 2-3 2-3 2-3 2-3 2-3 2-3 2-3 2-3 2-3 2-3 2-3 2-3 2-3 2-3 2-3 2-5 3-8 5-8 5-8 5-8 5-8 5-8 5-8 5-8 5-8 5-8 5-8 5-8 5-8 5-8 5-8 5-8 5-8 5-8 5-8 5-8 5-8 5-8 5-8 5-8 5-8 5-8 5-8 5-8 5-8 5-8 5-8 5-8 5-8 5-8 5-8 5-8 5-8 5-8 5-8	1.3 3PT-A 1-3 2-3 1-2 2-3 1-2 2-3 1-2 3-4 1-2 3-4 1-2 2-3 1-2 2-3 1-2 2-3 1-2 2-4 1-4 1-2 2-3 0-1 0-2 2-4 1-4 1-3 1-3 1-3 1-4 1-1 1-3 3-4 1-1 1-3 3-4 1-1 1-3 3-4 0-0 0-0 1-1 1-3 3-4 1-1 1-3 3-4 0-0 0-0 0-1	0-0 FT-A 1-2 0-0 0-2 0-0 0-1 1-1 0-0 0-0 1-1 1-2 0-0 0-0 1-1 1-2 0-0 0-0 1-1 1-2 0-0 0-0 1-1 1-2 0-0 0-0 0-0 1-1 1-2 0-0 0-0 0-0 1-1 1-2 0-0 0-0 0-0 1-1 1-2 0-0 0-0 0-0 1-1 1-2 0-0 0-0 0-0 1-1 1-2 0-0 0-0 0-0 1-1 1-2 0-0 0-0 0-0 1-1 1-2 0-0 0-0 0-0 1-1 1-2 0-0 0-0 0-0 1-1 1-2 0-0 0-0 0-0 1-2 0-0 0-0 0-0 1-2 1-2 0-0 0-0 0-0 0-0 1-2 0-0 0-0 0-0 0-0 0-0 0-0 0-0 0	0-0-0 0-D-T 12-33 0-2-2 0-2-3 12-3 12-3 0-2-2 12-3 <td>2 2 2 2 3 4 4 4 3 2 2 3 3 2 2 3 3 4 1 1 2 2 3 3 4 4 1 1 2 2 3 3 3 4 4 1 1 2 2 3 3 3 2 4 4 4 4 4 4 4 4 4 4 4 4 4</td> <td>A 6 2 3 2 2 1 0 1</td> <td>O TO 2 0 1 2 0 1 3 2 0 1 3 2 4 4 4 4 4 4 0 0 0 0 0 0 0 0 0 0 0 0 0 2 3 5 2 0 0 1 1 1 0</td> <td>0 BS 0</td> <td>O ST 4 0 0 1 1 1 1 1 1 1 1 1 1 1 1 2 0 0 0 0 0 0 0 0 0 0 1 2 0 0 0 0 0 0 0 1 2 0 1 2 0 1 2 0 1 2 0 1 2 0 </td> <td>3 8 8 8 111 3 3 9 9 6 6 7 12 15 5 12 15 15 12 15 15 12 15 15 12 15 15 12 15 15 12 15 5 5 5</td>	2 2 2 2 3 4 4 4 3 2 2 3 3 2 2 3 3 4 1 1 2 2 3 3 4 4 1 1 2 2 3 3 3 4 4 1 1 2 2 3 3 3 2 4 4 4 4 4 4 4 4 4 4 4 4 4	A 6 2 3 2 2 1 0 1	O TO 2 0 1 2 0 1 3 2 0 1 3 2 4 4 4 4 4 4 0 0 0 0 0 0 0 0 0 0 0 0 0 2 3 5 2 0 0 1 1 1 0	0 BS 0	O ST 4 0 0 1 1 1 1 1 1 1 1 1 1 1 1 2 0 0 0 0 0 0 0 0 0 0 1 2 0 0 0 0 0 0 0 1 2 0 1 2 0 1 2 0 1 2 0 1 2 0	3 8 8 8 111 3 3 9 9 6 6 7 12 15 5 12 15 15 12 15 15 12 15 15 12 15 15 12 15 15 12 15 5 5 5
vs. Alabama vs. Miss. State (Junior - 2018-19) Opponent Alabama State Southern Virginia Hight Point vs. UVT Vs. UVT Vs	9 Min 22 18 19 23 24 25 27 23 24 27 33 18 19 20 21 23 24 25 23 33 18 11 16 16 26 30 27 23 33 18 11 16 26 30 27 23 24 27 23 24 27 23 24 27 23 24 27 23 24 27	1.5 FG-A 3-6 3-6 3-6 4-7 7-6 5-8 3-8 5-8 5-8 2-3 2-3 2-3 2-3 2-3 2-3 2-3 2-3 2-3 2-3 2-3 2-3 2-3 2-3 2-3 2-3 2-5 3-8 5-8 5-8 5-8 5-8 5-8 5-8 5-8 5-8 5-8 5-8 5-8 5-8 5-8 5-8 5-8 5-8 5-8 5-8 5-8 5-8 5-8 5-8 5-8 5-8 5-8 5-8 5-8 5-8 5-8 5-8 5-8 5-8 5-8 5-8 5-8 5-8 5-8 5-8	1.3 3PT-A 1-3 2-3 1-2 2-3 1-2 2-3 1-2 3-4 1-2 3-4 1-2 2-3 1-2 2-3 1-2 2-3 1-2 2-4 1-4 1-2 2-3 0-1 0-2 2-4 1-4 1-3 1-3 1-3 1-4 1-1 1-3 3-4 1-1 1-3 3-4 1-1 1-3 3-4 0-0 0-0 1-1 1-3 3-4 1-1 1-3 3-4 0-0 0-0 0-1	0-0 FT-A 1-2 0-0 0-2 0-0 0-1 1-1 0-0 0-0 1-1 1-2 0-0 0-0 1-1 1-2 0-0 0-0 1-1 1-2 0-0 0-0 1-1 1-2 0-0 0-0 0-0 1-1 1-2 0-0 0-0 0-0 1-1 1-2 0-0 0-0 0-0 1-1 1-2 0-0 0-0 0-0 1-1 1-2 0-0 0-0 0-0 1-1 1-2 0-0 0-0 0-0 1-1 1-2 0-0 0-0 0-0 1-1 1-2 0-0 0-0 0-0 1-1 1-2 0-0 0-0 0-0 1-1 1-2 0-0 0-0 0-0 1-2 0-0 0-0 0-0 1-2 1-2 0-0 0-0 0-0 0-0 1-2 0-0 0-0 0-0 0-0 0-0 0-0 0-0 0	0-0-0 0-D-T 12-33 0-2-2 0-2-3 12-3 12-3 0-2-2 12-3 <td>2 2 2 2 3 4 4 4 3 2 2 3 3 2 2 3 3 4 1 1 2 2 3 3 4 4 1 1 2 2 3 3 3 4 4 1 1 2 2 3 3 3 2 4 4 4 4 4 4 4 4 4 4 4 4 4</td> <td>A 6 2 3 2 2 1 0 1</td> <td>O TO 2 0 1 2 0 1 3 2 0 1 3 2 4 4 4 4 4 4 0 0 0 0 0 0 0 0 0 0 0 0 0 2 3 5 2 0 0 1 1 1 0</td> <td>0 BS 0</td> <td>O ST 4 0 0 1 1 1 1 1 1 1 1 1 1 1 1 2 0 0 0 0 0 0 0 0 0 0 1 2 0 0 0 0 0 0 0 1 2 0 1 2 0 1 2 0 1 2 0 1 2 0 </td> <td>3 8 8 8 111 3 3 9 9 6 6 7 12 15 5 12 15 15 12 15 15 12 15 15 12 15 15 12 15 15 12 15 5 5 5</td>	2 2 2 2 3 4 4 4 3 2 2 3 3 2 2 3 3 4 1 1 2 2 3 3 4 4 1 1 2 2 3 3 3 4 4 1 1 2 2 3 3 3 2 4 4 4 4 4 4 4 4 4 4 4 4 4	A 6 2 3 2 2 1 0 1	O TO 2 0 1 2 0 1 3 2 0 1 3 2 4 4 4 4 4 4 0 0 0 0 0 0 0 0 0 0 0 0 0 2 3 5 2 0 0 1 1 1 0	0 BS 0	O ST 4 0 0 1 1 1 1 1 1 1 1 1 1 1 1 2 0 0 0 0 0 0 0 0 0 0 1 2 0 0 0 0 0 0 0 1 2 0 1 2 0 1 2 0 1 2 0 1 2 0	3 8 8 8 111 3 3 9 9 6 6 7 12 15 5 12 15 15 12 15 15 12 15 15 12 15 15 12 15 15 12 15 5 5 5
vs. Alabama vs. Miss. State (Junior - 2018-19) Opponent Alabama State Southern Virginia Hight Point vs. USF vs. USC Morehead St. Morehead St. Morehead St. Morehead St. Morehead St. Morehead St. Morehead St. Murray St. Sacred Heart Vanderbilt at Louisville Wirdson St. Carolina Wirsouri at Nissouri at Nissouri at Alabama Arkansas at S. Carolina St. St. Carolina VS. Carolina St. St. Carolina St. St. Carolina St. St. Carolina Vissouri at Alabama Arkansas at S. Carolina St. St. St. St. St. St. St. St. St. St.	9 Min 22 18 19 23 24 25 27 23 24 27 33 18 19 20 21 23 24 25 23 33 18 11 16 16 26 30 27 23 33 18 11 16 26 30 27 23 24 27 23 24 27 23 24 27 23 24 27 23 24 27	1.5 FG-A 3-6 3-6 3-6 4-7 7-6 5-8 3-8 5-8 5-8 2-3 2-3 2-3 2-3 2-3 2-3 2-3 2-3 2-3 2-3 2-3 2-3 2-3 2-3 2-3 2-3 2-5 3-8 5-8 5-8 5-8 5-8 5-8 5-8 5-8 5-8 5-8 5-8 5-8 5-8 5-8 5-8 5-8 5-8 5-8 5-8 5-8 5-8 5-8 5-8 5-8 5-8 5-8 5-8 5-8 5-8 5-8 5-8 5-8 5-8 5-8 5-8 5-8 5-8 5-8 5-8	1.3 3PT-A 1-3 2-3 1-2 2-3 1-2 2-3 1-2 3-4 1-2 3-4 1-2 2-3 1-2 2-3 1-2 2-3 1-2 2-4 1-4 1-2 2-3 0-1 0-2 2-4 1-4 1-3 1-3 1-4 1-5 0-7 0-7 0-7 0-7 0-7 0-7 0-7 0-7 0-7 0-7 0-7 1-1 1-3 3-4 0-7 0-7 0-7 0-7 0-7 0-7	0-0 FT-A 1-2 0-0 0-2 0-0 0-1 1-1 0-0 0-0 1-1 1-2 0-0 0-0 1-1 1-2 0-0 0-0 1-1 1-2 0-0 0-0 1-1 1-2 0-0 0-0 0-0 1-1 1-2 0-0 0-0 0-0 1-1 1-2 0-0 0-0 0-0 1-1 1-2 0-0 0-0 0-0 1-1 1-2 0-0 0-0 0-0 1-1 1-2 0-0 0-0 0-0 1-1 1-2 0-0 0-0 0-0 1-1 1-2 0-0 0-0 0-0 1-1 1-2 0-0 0-0 0-0 1-1 1-2 0-0 0-0 0-0 1-2 0-0 0-0 0-0 1-2 1-2 0-0 0-0 0-0 0-0 1-2 0-0 0-0 0-0 0-0 0-0 0-0 0-0 0	0-0-0 0-D-T 12-33 0-2-2 0-2-3 12-3 12-3 0-2-2 12-3 <td>2 2 2 2 3 4 4 4 3 2 2 3 3 2 2 3 3 4 1 1 2 2 3 3 4 4 1 1 2 2 3 3 3 4 4 1 1 2 2 3 3 3 2 4 4 4 4 4 4 4 4 4 4 4 4 4</td> <td>A 6 2 3 2 2 1 0 1</td> <td>O TO 2 0 1 2 0 1 3 2 0 1 3 2 4 4 4 4 4 4 0 0 0 0 0 0 0 0 0 0 0 0 0 2 3 5 2 0 0 1 1 1 0</td> <td>0 BS 0</td> <td>O ST 4 0 0 1 1 1 1 1 1 1 1 1 1 1 1 2 0 0 0 0 0 0 0 0 0 0 1 2 0 0 0 0 0 0 0 1 2 0 1 2 0 1 2 0 1 2 0 1 2 0 </td> <td>3 8 8 8 111 3 3 9 9 6 6 7 12 15 5 12 15 15 12 15 15 12 15 15 12 15 15 12 15 15 12 15 5 5 5</td>	2 2 2 2 3 4 4 4 3 2 2 3 3 2 2 3 3 4 1 1 2 2 3 3 4 4 1 1 2 2 3 3 3 4 4 1 1 2 2 3 3 3 2 4 4 4 4 4 4 4 4 4 4 4 4 4	A 6 2 3 2 2 1 0 1	O TO 2 0 1 2 0 1 3 2 0 1 3 2 4 4 4 4 4 4 0 0 0 0 0 0 0 0 0 0 0 0 0 2 3 5 2 0 0 1 1 1 0	0 BS 0	O ST 4 0 0 1 1 1 1 1 1 1 1 1 1 1 1 2 0 0 0 0 0 0 0 0 0 0 1 2 0 0 0 0 0 0 0 1 2 0 1 2 0 1 2 0 1 2 0 1 2 0	3 8 8 8 111 3 3 9 9 6 6 7 12 15 5 12 15 15 12 15 15 12 15 15 12 15 15 12 15 15 12 15 5 5 5
vs. Alabama vs. Miss. State (Junior - 2018-19) Opponent Alabama State Southern Virginia Hight Point vs. UVT Vs. UVT Vs	9 Min 22 18 19 23 24 25 27 23 24 27 33 18 19 20 21 23 24 25 23 33 18 11 16 16 26 30 27 23 33 18 11 16 26 30 27 23 24 27 23 24 27 23 24 27 23 24 27 23 24 27	1.5 FG-A 3-6 3-6 3-6 4-7 7-6 5-8 3-8 5-8 5-8 2-3 2-3 2-3 2-3 2-3 2-3 2-3 2-3 2-3 2-3 2-3 2-3 2-3 2-3 2-3 2-3 2-5 3-8 5-8 5-8 5-8 5-8 5-8 5-8 5-8 5-8 5-8 5-8 5-8 5-8 5-8 5-8 5-8 5-8 5-8 5-8 5-8 5-8 5-8 5-8 5-8 5-8 5-8 5-8 5-8 5-8 5-8 5-8 5-8 5-8 5-8 5-8 5-8 5-8 5-8 5-8	1.3 3PT-A 1-3 2-3 1-2 2-3 1-2 2-3 1-2 3-4 1-2 3-4 1-2 2-3 1-2 2-3 1-2 2-3 1-2 2-4 1-4 1-2 2-3 0-1 0-2 2-4 1-4 1-3 1-3 1-4 1-5 0-7 0-7 0-7 0-7 0-7 0-7 0-7 0-7 0-7 0-7 0-7 1-1 1-3 3-4 0-7 0-7 0-7 0-7 0-7 0-7	0-0 FT-A 1-2 0-0 2-2 0-0 1-1 0-0 1-2 0-0 1-1 0-0 1-1 0-0 1-1 0-0 3-4 5-7 2-2 0-0 0-0 2-2 1-2 0-0 0-0 3-4 0-0 3-4 0-0 0-0	0-0-0 0-D-T 12-33 0-2-2 0-2-3 12-3 12-3 0-2-2 12-3 <td>2 2 2 2 3 4 4 4 3 2 2 3 3 2 2 3 3 4 1 1 2 2 3 3 4 4 1 1 2 2 3 3 3 4 4 1 1 2 2 3 3 3 2 4 4 4 4 4 4 4 4 4 4 4 4 4</td> <td>A 6 2 3 2 2 1 0 1</td> <td>O TO 2 0 1 2 0 1 3 2 0 1 3 2 4 4 4 4 4 4 0 0 0 0 0 0 0 0 0 0 0 0 0 2 3 5 2 0 0 1 1 1 0</td> <td>0 BS 0</td> <td>O ST 4 0 0 1 1 1 1 1 1 1 1 1 1 1 1 2 0 0 0 0 0 0 0 0 0 0 1 2 0 0 0 0 0 0 0 1 2 0 1 2 0 1 2 0 1 2 0 1 2 0 </td> <td>3 8 8 8 111 3 3 9 9 6 6 7 12 15 5 12 15 15 12 15 15 12 15 15 12 15 15 12 15 15 12 15 5 5 5</td>	2 2 2 2 3 4 4 4 3 2 2 3 3 2 2 3 3 4 1 1 2 2 3 3 4 4 1 1 2 2 3 3 3 4 4 1 1 2 2 3 3 3 2 4 4 4 4 4 4 4 4 4 4 4 4 4	A 6 2 3 2 2 1 0 1	O TO 2 0 1 2 0 1 3 2 0 1 3 2 4 4 4 4 4 4 0 0 0 0 0 0 0 0 0 0 0 0 0 2 3 5 2 0 0 1 1 1 0	0 BS 0	O ST 4 0 0 1 1 1 1 1 1 1 1 1 1 1 1 2 0 0 0 0 0 0 0 0 0 0 1 2 0 0 0 0 0 0 0 1 2 0 1 2 0 1 2 0 1 2 0 1 2 0	3 8 8 8 111 3 3 9 9 6 6 7 12 15 5 12 15 15 12 15 15 12 15 15 12 15 15 12 15 15 12 15 5 5 5







TATYANA WYATT #14 • FORWARD • JR • 6-2

COLUMBUS, GA./COLUMBUS HS

GENERAL

Explosive athlete that was a star volleyball player and won a volleyball and basketball state championship in high school ... Very versatile player that can play outside the post and is very physical when she plays in the post ... Won a state championship in basketball her senior year by hitting a 3 late in overtime coming out of the post position ... Chose Kentucky over Georgetown, Vanderbilt and North Carolina.

• SEC Academic Honor Roll (2018, 2019)

2019-20 (JUNIOR)

In season opener against Mount St. Mary's, scored 10 points and added five rebounds ... Has started both games and had five rebounds in each of the first two games... Scored nine points and 10 rebounds, adding a block, against Stetson... Recorded 10 points and led Kentucky with eight rebounds against Morehead State... Posted nine points with five rebounds against Austin Peay... Scored 10 points and six rebounds against Winthrop, and went 2-of-2 from long range... Scored 12 points with five rebounds against Louisville, went 2-of-3 from long range... Led Kentucky with eight rebounds at Cal.

2018-19 (SOPHOMORE)

Played and started 32 of the Wildcats' 33 games averaging 20.2 minutes per game ... Posted 6.9 points per game with 3.8 rebounds per game ... Added 38 assists, 17 blocks and 16 steals ... Had 10 or more points in eight games and 15 or more points in two games ... Led UK in scoring once during the year, scoring 17 points at Georgia, while she led UK in rebounding three times and in blocks eight times ... Had five or more rebounds in 13 games including accomplishing the feat in four of her last six games ... Hit nine 3s during the year and shot 40.6 percent from the field overall ... Shined vs. WCU, playing 20 minutes with 16 points on 8-of-10 from the field and six rebounds ... Added to Kentucky's rebounding success vs. Sacred Heart, charting seven boards, while also posting five points and two blocks ... Contributed nine points and a 3 on her only attempt at LSU adding three rebounds and a block ... Followed with 10 points vs. Texas A&M

CAREER HIGHS

POINTS:	20 vs. Evansville, 12/05/17
FGM:	8(2x) last vs. WCU, 12/18/18
FGA:	15 vs. Missouri, 03/08/19
FTM:	5(2x) LAST at Georgia, 03/03/19
FTA:	8 vs. MTSU, 12/15/18
3FGM:	3 vs. Arkansas, 02/15/18
3FGA:	4 at Miami, 12/10/17
O-REBOUNDS:	8 vs. Evansville, 12/05/17
D-REBOUNDS:	6(2x) last vs. Morehead, 11/21/19
TOTAL REBOUNDS:	10(2x) last vs. Stetson, 11/13/19
Assists:	2(2x) last at Louisville, 12/10/18
BLOCKS:	3 vs. Tennessee Tech, 12/03/17
STEALS:	3 at Cal, 12/21/19
MINUTES:	33(2x) vs. Missouri, 03/08/19

POINTS:	12 vs. Louisville, 12/15/19
FGM:	5(2x) last vs. Louisville, 12/15/19
FGA:	13 vs. Stetson, 11/13/19
FTM:	3(2x) last vs. Grambling State, 11/26/19
FTA:	4 at Cal, 12/21/19
3FGM:	2(2x) last vs. Louisville, 12/15/19
<u>3FGA:</u>	3(2x) last at Alabama, 1/9/20
O-REBOUNDS:	6 vs. Stetson, 11/13/19
D-REBOUNDS:	6 vs. Morehead, 11/21/19
TOTAL REBOUNDS:	10 vs. Stetson, 11/13/19
Assists:	1(4x) last at South Carolina, 1/2/20
BLOCKS:	1(6x) last at Alabama, 1/9/20
STEALS:	3 at Cal, 12/21/19
MINUTES:	28 vs. Louisville, 12/15/19

SEASON HIGHS

CAREER STATS

Year	GP-GS	MIN	FG-FGA	РСТ	3FG-FGA	РСТ	FT-FTA	РСТ	OFF-DEF	TOT-AVG	PF-FO	Α	то	BLK	ST	PTS-AVG
2017-18	24-4	404-16.8	57-135	.422	15-46	.326	30-43	.698	35-48	83-3.5	49-1	7	21	8	8	159-6.6
2018-19	32-32	645-20.2	82-202	.406	9-32	.281	48-72	.667	49-73	122-3.8	99-4	5	38	17	16	221-6.9
<u>2019-20</u>	17-17	309-18.2	36-105	.343	7-15	.467	9-18	.500	34-47	81-4.8	41-2	4	22	6	5	88-5.2
TOTAL	73-53	1358-18.6	175-442	.396	31-93	.333	87-133	.654	118-168	286-3.9	189-7	16	81	31	29	468-6.4

marking back-to-back double-figure games for the first time this season ... Led UK in scoring at Georgia with 17 points, the only Wildcat in doubles figures ... Had UK's only block in the game and grabbed four rebounds ... Had 12 points going 4-of-4 from the field against Princeton in the NCAA Tournament with five boards.

2017-18 (FRESHMAN)

Missed eight games due to injury during the season but played in 24 games with four starts throughout the season ... Averaged 6.6 points and 3.5 rebounds per game ... Shot 42.2 percent from the field and 32.6 percent from long range hitting 15 3-pointers ... Scored 10 or more points seven times leading Kentucky in scoring once ... Led UK in rebounding four times, in steals once and in blocks twice ... Had five or more rebounds seven times Started the year with 13 points on 5-of-6 shooting against Sacrament State ... Had 12 points against Tennessee Tech with three blocks and two assists ... Recorded her first career double-double against Evansville with 20 points and 10 rebounds, which was the first 20-10 game of the year for UK ... Had 11 points in her first career start at FGCU ... Made her third career start at Florida, adding six points and a career-high six defensive rebounds ... Came off the bench to score 11 points and hit a season-best three 3s against Arkansas with all three 3s coming in the second half after the Razorbacks had tied the game ... Hit a 3 in 11 games and scored at least one point in every game she played but one.

HIGH SCHOOL

A four-year starter for the Columbus High School, leading the Blue Devils to four straight 20-win seasons ... Scored 27 points and hit a buzzer-beating 3 to lift Columbus to the Class AAAA State Championship as a senior ... Averaged 22.2 points per game, 6.7 rebounds per game, 1.0 assists per game, 2.0 steals per game and 1.6 blocks per game as a senior to earn Region 1-4A Player of the Year and all-state by the Atlanta Journal-Constitution ... Earned the Sue Walton Outstanding Athlete of the Year Award at the 2017 Sportsvisions Female Athletes of the Year banquet ... Helped Columbus High School make the state quarterfinals last season, averaging over 20 points per game with 8.9 rebounds, 1.7 steals and 1.3 blocks per game, hitting an impressive 49% from the field ... Hit 48% from the field as a sophomore, averaging 18.8 points, 6.3 rebounds, 1.8 steals and 2.3 blocks ... Was a key player on Columbus High School's state runner-up team as a freshman, averaging 11.2 points, 4.5 rebounds and 1.0 blocks per game ... Was named Georgia Sportswriters Association Class AAAA Second-Team All-State as a junior ... All-around athlete that was a star volleyball player at Columbus High School, where she had over 1,000 career kills leading the team to a state championship title her junior year, state runner-up title her sophomore season and a state semifinal appearance her senior season ... Named a 2017 McDonald's All-America nominee ... A skilled post player that is ranked as the 63rd overall player in this class and 12th best forward by ProspectsNation.com ... A three-star prospect by ESPN.com ... Played AAU for FBC under head coach Alfred Motton ... Stellar volleyball career letting all four years as an outside hitter helping her team win multiple state championships ... Was a member of the National Honor Society and Spanish Honor Society ... Was named to her high school's honor roll.

PERSONAL

Place of Birth: Columbus, Ga. ... Parent(s): Tim and Nancy Wyatt ... Siblings: Two brothers, Quintavius Wyatt and Tim Wyatt, Jr., and one sister, Cierra Stokes ... Brother, Quintavius played basketball at Concordia College ... Major: Psychology ... Shooting Hand: Right

GAME-BY-GAME STATS

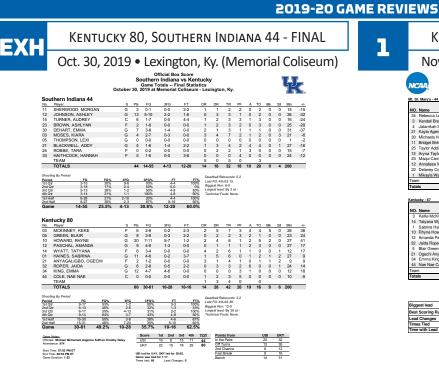
(Freshman - 2017-	-18)										
Opponent	Min	FG-A	3PT-A	FT-A	O-D-T	PF	Α	то	BS	ST	PTS
Sacramento St.	15	5-6	1-2	2-3	0-2-2	2	0	1	0	1	13
Gardner-Webb	DNP										
at Montana	DNP										
at Washington St.	DNP										
Morehead St.	DNP										
Marshall	DNP										
at Baylor	13	1-7	1-3	0-2	3-1-4	4	0	2	0	0	3
Tennessee Tech	16	6-9	0-1	0-1	2-1-3	3	2	2	3	0	12
Evansville	19	8-11	1-2	3-4	8-2-10	0	0	2	1	1	20
at FGCU	20*	5-12	0-2	1-1	5-3-8	4	1	4	1	1	11
at Miami (Fla.)	20*	2-8	2-4	0-0	1-1-2	2	0	1	0	0	6
Louisville	19	3-6	1-2	3-4	0-2-2	2	0	0	0	0	10
California	23	3-7	2-3	2-2	4-2-6	4	1	1	0	1	10
at Middle Tenn.	22	2-4	1-3	4-4	0-2-2	3	1	2	1	0	9
Tennessee	18	2-5	0-1	0-0	1-5-6	0	0	0	0	1	4
at TAMU	12	2-2	0-0	2-2	0-1-1	1	0	0	0	0	6
Georgia	10	0-4	0-0	2-4	0-1-1	1	0	1	1	0	2
at Florida	33*	3-11	0-2	0-0	0-6-6	2	0	2	0	0	6
at Vanderbilt	18*	1-8	0-1	0-0	0-4-4	5	0	1	0	1	2
South Carolina	DNP										
Alabama	DNP										
at Arkansas	DNP										
Auburn	1	0-0	0-0	0-0	0-1-1	0	0	0	0	0	0
LSU	8	1-1	0-0	0-0	1-2-3	2	1	0	0	0	2
at Missouri	18	1-3	1-3	3-3	1-0-1	4	0	0	0	1	6
at Mississippi St.	16	1-5	0-2	1-2	4-3-7	3	0	0	0	0	3
Arkansas	17	3-5	3-5	2-2	0-2-2	0	1	1	0	0	11
at South Carolina	21	2-7	0-5	4-5	3-2-5	1	0	1	0	0	8
at Ole Miss	21	3-5	1-1	1-4	1-0-1	3	0	0	0	1	8
Mississippi St.	9	1-3	0-1	0-0	1-2-3	0	0	0	0	0	2
vs. Alabama	16	1-5	0-2	0-0	0-1-1	1	0	0	1	0	2
vs. Miss. State	19	1-1	1-1	0-0	0-2-2	2	0	0	0	0	3

(Sophomore - 20	018-19)										
Opponent	Min	FG-A	3PT-A	FT-A	O-D-T	PF	Α	TO	BS	ST	PTS
Alabama State	17	1-7	0-1	2-2	4-2-6	2	0	2	0	0	4
Southern	23	2-6	0-0	4-6	4-1-5	2	0	1	0	2	8
Virginia	22	2-11	1-3	0-0	3-1-4	2	0	0	1	2	5
Hight Point	DNP										
vs. USF	19	2-9	0-2	0-0	1-4-5	3	0	1	0	1	4
vs. UCLA	1	0-0	0-0	0-0	0-0-0	0	0	0	0	0	0
vs. UNC	22	3-5	0-0	1-4	0-2-2	3	0	0	0	1	7
Morehead St.	13	0-2	0-0	0-2	1-2-3	3	0	0	0	0	0
Rhode Island	26	1-5	0-0	2-3	1-3-4	4	0	2	0	2	4
at Louisville	24	2-3	1-2	2-2	1-0-1	5	2	3	0	0	7
MTSU	23	2-5	1-2	3-8	2-3-5	2	0	0	0	0	8
W. Carolina	20	8-10	0-0	0-0	1-5-6	3	1	1	1	0	16
Murray St.	17	2-5	0-0	1-2	3-1-4	2	0	2	0	1	5
Sacred Heart	19	1-7	0-2	3-4	2-5-7	3	0	1	2	0	5
Vanderbilt	15	2-2	0-0	0-0	1-2-3	4	1	1	0	0	4
at Miss. St.	21	3-5	1-1	2-2	0-1-1	5	0	1	1	1	9
at Tennessee	19	1-2	0-1	0-0	0-2-2	4	0	1	1	0	2
Ole Miss	17	1-5	0-0	1-4	3-2-5	4	0	3	0	0	3
at LSU	15	4-5	1-1	0-1	2-1-3	5	0	1	1	0	9
Missouri	20	3-7	1-2	4-6	3-3-6	2	0	0	1	0	11
at Texas A&M	23	1-4	0-1	2-2	2-4-6	3	0	4	0	0	4
S. Carolina	19	3-6	1-3	1-1	1-3-4	3	1	1	0	0	8
Florida	11	1-2	0-0	0-0	0-2-2	2	0	3	0	0	2
at Auburn	23	4-5	0-0	1-2	1-2-3	5	0	0	0	1	9
at Alabama	30	4-9	0-1	2-2	0-2-2	2	0	2	0	2	10
Arkansas	16	2-7	0-2	0-0	0-1-1	3	0	2	1	0	4
at S. Carolina	12	2-9	0-1	0-0	1-3-4	4	0	0	1	0	4
LSU	28	3-12	1-3	5-6	0-5-5	3	0	1	2	0	12
Texas A&M	23	5-9	0-1	0-0	1-4-5	4	0	1	3	1	10
at Georgia	24	6-10	0-0	5-6	1-3-4	3	0	1	1	0	17
vs. Missouri	33	4-15	0-1	3-3	3-1-4	2	0	1	0	0	11
vs. Princeton	25	4-4	0-0	4-4	3-2-5	3	0	2	0	0	12
at NC State	25	3-0	1-2	0-0	4-1-5	Λ	0	0	1	2	7

(Junior - 2019-20)											
Opponent	Min	FG-A	3PT-A	FT-A	O-D-T	PF	А	то	BS	ST	PTS
Mount St. Mary's	16	4-8	0-1	2-3	3-2-5	3	0	2	1	0	10
at MTSU	16	3-9	0-0	1-2	4-1-5	3	0	2	0	0	7
Stetson	17	3-13	0-1	3-3	6-4-10	1	0	1	1	1	9
at Virginia	18	2-6	1-2	0-0	0-4-4	3	0	3	0	0	5
Morehead St.	19	5-7	0-0	0-3	2-6-8	1	0	0	1	0	10
Grambling St.	19	2-4	0-0	3-3	2-3-5	0	1	4	0	0	7
Austin Peay	DNP										
Charlotte	20	4-8	1-1	0-0	3-2-5	2	0	1	0	0	9
Samford	12	0-2	0-0	0-0	0-2-2	4	1	1	1	0	0
Winthrop	18	4-8	2-2	0-0	1-5-6	1	1	1	0	1	10
Louisville	28	5-8	2-3	0-0	3-2-5	0	0	0	0	0	12
at Cal	27	2-5	0-0	0-4	3-5-8	5	0	1	0	3	4
at S. Carolina	15	0-4	0-1	0-0	2-0-2	5	1	1	0	0	0
Tennessee	10	0-2	0-0	0-0	0-1-1	3	0	1	1	0	0
at Alabama	27	1-5	1-3	0-0	2-2-4	4	0	3	1	0	3
at Florida	15	0-9	0-1	0-0	2-5-7	2	0	0	0	0	0
Texas A&M	7	1-2	0-0	0-0	1-2-3	3	0	0	0	0	2
at LSU	15	0-5	0-0	0-0	0-1-1	1	0	1	0	0	0
Auburn											
at Missouri											
Florida											
Alabama											
at Arkansas											
Miss. State											
at Ole Miss											
S. Carolina											
Georgia											
at Vandy											

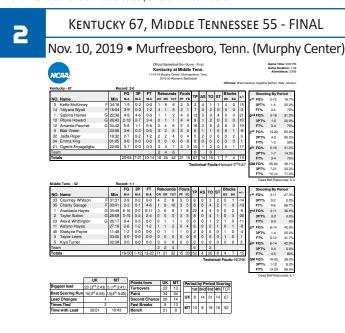
		EXT	'RA STATS			
	19-20	Career		19-20	Career	
Scored 10+ Points	2	19	2+ Steals	1	6	
Scored 15+ Points	-	3	Led UK in Scoring	-	2	
Scored 20+ Points	-	1	Led UK in Rebounds	6	13	
Made 3+ 3FG	-	1	Led UK in Assists	-	-	
Double-figure Rebs	1	2	Led UK in Steals	-	1	
Double-doubles	-	1	Led UK in Blocks	-	10	
3+ Assists	-	-				

WOMEN'S BASKETBA



KENTUCKY 67, MOUNT ST. MARY'S 44 - FINAL Nov. 5, 2019 • Lexington, Ky. (Memorial Coliseum) Game Time: 12:02 AV Game Duration: 2:01 Attendence: 2:57 Official Basketball Box Score - Final Mt. St. Mary's at Kentucky КĄ 33.3% 40.0% 100% 23.1% 30.0% 50.0% 50.0% 50.0% 50.0% 50.0% 50.% 50% 50% 50% 50% FG% 3PT% FT% FG% 3PT% FG% 3PT% FT% FG% 3PT% FT% 4FG% 3PT% 4.12 2.5 2.2 3.13 3.10 0.0 4.14 2.4 1.1 4.15 3.8 1.2 15.54 10.27 Rebecca Lee Kendal Bresee Jatarrikah Settle Kayla Agentowicz Michaela Harrisor Bridget Birkhead Taylor Addison Aryna Taylor Maqui Carrillo Add Annaliese Watkin 3-9 2-3 2-13 1-3 1-2 3-5 1-2 2-3 2-9 0-2 0-0 2-4 0-0 0-2 Mikavla Watkins 4 FG% 3PT% FT% 4 FG% 3PT% FT% 4 FG% 3PT% FT% M FG% 3PT% FT% 35.0% 33.3% 0% 33.3% 0.0% 50% 28.6% 50.0% 77.8% 35.3% 33.3% 72.7% 33.3% 27.3% Name KeKe N 1.3 0.0 5.15 0.6 2.4 4.14 2.4 7.9 6.17 3.9 8.11 22.66 6.22 2-2 4-5 0-0 6-8 1-2 1-2 Period by Period Scorin 1st 2nd 3rd 4th T MOUNT 12 9 11 12 44 UK

Notables: This was the second all-time meeting in an exhibition game between Kentucky and Southern Indiana. The Wildcats and Screaming Eagles also played in 2017 with the Wildcats earning a 87-56 win ... Kentucky used a 12-0 run over five minutes of play to end the first quarter on a 18-6 run and take a 22-10 lead into the first quarter break ... The Wildcats forced Southern Indiana into 20 turnovers and scored 35 points off those miscues.



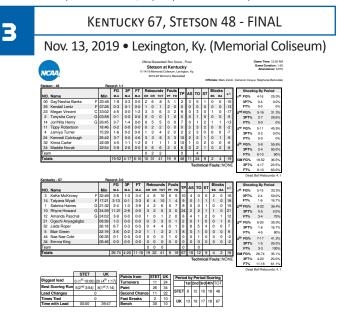
S LIVESTATS

Notables: This was the 22nd all-time meeting between and Middle Tennessee in women's basketball with UK leading the all-time series in games played, 17-5 ... The Wildcats started the third quarter on a 13-0 run (15-0 counting the final two points of the second quarter), which was UK's biggest of the season and the second run of 10-0 or better this season ... Sabrina Haines hit four 3-pointers in the game tying a career high she set back at Arizona State vs. Oregon.

👝 LIVESTATS

1

Notables: After Mount St. Mary's tied the game 18-18 midway through the second quarter, UK went on a 9-0 run to open up the lead before Mount St. Mary's hit a 3-pointer at the buzzer to end the quarter with UK up 27-21 ... Kentucky's 27 points in the first half was its fewest in the first half against a non-conference team since it had 21 against Virginia last season inside Rupp Arena ... UK finished with 29 points off turnovers, 20 paint points and 30 bench points.



😄 LIVESTATS

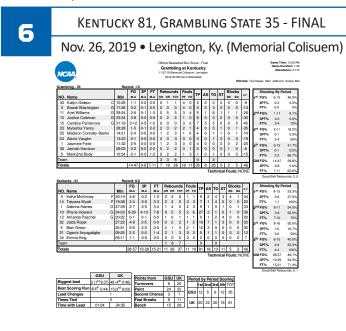
Notables: The Wildcats scored the first eight points of the game - including the first seven from Rhyne Howard ... Kentucky has scored exactly 67 points in each of its first three games this sea-son ... UK had two players grab 10 or more rebounds tonight – McKinney with 10 and Wyatt with 10 - marking the first time UK has had two players record double-digit rebounds since Evelyn Akhator and Taylor Murray accomplished the feat at LSU in January 2017.



																					<u>.</u>
N	K ov. 1								_	_	_	_		_	- F /a. (e	na)	
NCAA		-				John Pa	ucky Jones	at Virg	inia		Va.			-		Game D	ne: 10:00 f uration: 2: dance: 2,5 Officia	05 07			
Kentucky - 50		Be	cord: 4	-0													Omena				
NO. Name 3 Kekke McKinne 14 Tatyana Wyati 1 Sabrina Haines 10 Rhyne Howard 12 Amanda Pascl 32 Jaida Roper 21 Ogechi Anyagi 5 Blair Green 44 Nae Nae Cole Team Totals	F S G J G hal G	18:25 35:45 25:54	FG M-A 2-5 2-6 6-12 4-14 0-5 2-10 0-1 1-3 0-1 17-57	3P M-A 1-2 2-4 2-6 0-2 0-3 0-0 0-1 0-0 6-20	FT MA 0-0 3-4 3-3 0-0 0-1 0-0 0-0 4-4	Rebo on on on 1 2 0 4 1 2 3 8 2 3 0 3 0 0 1 0 1 0 2 5 11 27	TOT 3 4 3 11 5 3 0 1 1 7	Fouls PF FD 2 2 3 2 2 3 3 8 3 1 3 4 1 0 0 0 3 2 0 0 3 2	TP 5 5 17 13 0 4 0 2 4 0	0 2 2 2 1 0 0 0	1 3 1 6 5 2 1 3 1 0	2 0 3 0 2 0 2 0	Blocks BS BA 0 0 0 1 0 2 0 0 1 0 1 0 1 0 1 0 0 0 0 0 0	+/- 7 -2 6 -2 -2 2 1 -6 11	1 ⁸¹ FG% 3PT% FT% 2 nd FG% 3PT% FT% 3 rd FG% 3PT% FT% 4 th FG% 3PT%	2.2 4.14 2.5 2.2 5.14 1.4	40.0% 40.0% 50% 14.3% 16.7% 100% 28.6% 40.0% 100% 35.7% 25.0%				
			17.57	0 20	10 12	11 2/	30	20 22	50				0 5 ouls::1		FT% GM FG% 3PT%	5-6 17-57 6-20	83.3% 29.8% 30.0%				
		_			10 12	11_2/	30	20_22	50						GM FG% 3PT% FT%	17-57	29.8% 30.0% 83.3%	0			
Virginia - 47			cord: 2	-2 3P	FT	Rebo	unds	Fouls	50 TP	Те		al F	Blocks	IONE	GM FG% 3PT% FT% Dea Shoo	17-57 6-20 10-12 d Ball Reb	29.8% 30.0% 83.3% ounds: 1, eriod	0			
Virginia - 47 NO. Name 21 Dani Lawson	F	Min	cord: 2	2	•	•	unds			Те	chnic TO S	al F	ouls::1	IONE	GM FG% 3PT% FT% Dea	17-57 6-20 10-12 d Ball Reb	29.8% 30.0% 83.3% ounds: 1,	0			
NO. Name 21 Dani Lawson 4 Dominique Tou	ussaint G	Min 08:36 37:11	cord: 2 FG M-A 0-0 3-14	-2 3P M-A 0-0 0-3	FT M-A 0-0 1-2	Rebo or DR 0 1 1 4	unds TOT 1 5	Fouls PF FD 2 0 2 1	TP 0 7	Te AS 0 2	TO S	st 0	Blocks BS BA 0 0 0 0	IONE +/- -2 -6	GM FG% 3PT% FT% Dea \$hoo 1 st FG% 3PT% FT%	17-57 6-20 10-12 d Ball Reb ting By P 3-12 0-2 6-7	29.8% 30.0% 83.3% ounds: 1, eriod 25.0% 0.0% 85.7%	0			
NO. Name 21 Dani Lawson 4 Dominique Tou 13 Jocelyn Willou	ussaint G ghby G	Min 08:36 37:11 40:00	FG M-A 0-0 3-14 4-10	-2 3P M-A 0-0 0-3 1-4	FT M-A 0-0 1-2 9-9	Rebo on on 0 1 1 4 1 10	unds TOT 1 5 11	Fouls PF FD 2 0 2 1 3 8	TP 0 7 18	Te AS 0 2 1	TO S 0 6 3	st 0 4	Blocks BS BA 0 0 0 0 0 0	+/- -2 -6 -3	GM FG% 3PT% FT% Dea \$hoo 1 st FG% 3PT% FT% 2 nd FG%	17-57 6-20 10-12 d Ball Reb ding By P 3-12 0-2 6-7 2-9	29.8% 30.0% 83.3% ounds: 1, eriod 25.0% 0.0% 85.7% 22.2%	0			
NO. Name 21 Dani Lawson 4 Dominique Tou	ussaint G ghby G	Min 08:36 37:11 40:00 36:49	cord: 2 FG M-A 0-0 3-14	-2 3P M-A 0-0 0-3	FT M-A 0-0 1-2	Rebo or DR 0 1 1 4	unds TOT 1 5	Fouls PF FD 2 0 2 1	TP 0 7	Te AS 0 2	TO 5 0 3 3	ST 0 4 3	Blocks BS BA 0 0 0 0	IONE +/- -2 -6	GM FG% 3PT% FT% Dea \$hoo 1 st FG% 3PT% FT%	17-57 6-20 10-12 d Ball Reb d Ball Reb 3-12 0-2 6-7 2-9	29.8% 30.0% 83.3% ounds: 1, eriod 25.0% 0.0% 85.7%	0			
NO. Name 21 Dani Lawson 4 Dominique Tou 13 Jocelyn Wilou 14 Lisa Jablonows 23 Amandine Toi 1 Carole Miller	ussaint G ghby G ski G G	Min 08:36 37:11 40:00 36:49 15:30 31:44	FG M-A 0-0 3-14 4-10 0-3 0-2 2-6	-2 3P M-A 0-0 0-3 1-4 0-0 0-2 0-1	FT MA 0-0 1-2 9-9 6-8 0-0 1-2	Rebo on pn 0 1 1 4 1 10 2 3 0 0 0 6	unds 1 5 11 5 0 6	Fouls PF FD 2 0 2 1 3 8 5 4 4 1 1 4	TP 0 7 18 6 0 5	Te AS 0 2 1 1 0 0	TO 5 0 3 3 1	cal F ST 0 4 3 0 3	Blocks BS BA 0 0 0 0 0 0 1 0 0 0 1 0	+/- -2 -6 -3 4 1 0	GM FG% 3PT% FT% Dea Shoo 1 st FG% 3PT% FT% 2 nd FG% 3PT%	17-57 6-20 10-12 d Ball Reb 3-12 0-2 6-7 2-9 1-6	29.8% 30.0% 83.3% ounds: 1, eriod 25.0% 0.0% 85.7% 22.2% 16.7%	0			
NO. Name 21 Dani Lawson 4 Dominique Tot 13 Jocelyn Willou 14 Lisa Jablonow 23 Amandine Toi 1 Carole Miller 15 Kylie Kornegay	ussaint G ghby G ski G G	Min 08:36 37:11 40:00 36:49 15:30 31:44 18:33	Cord: 2 FG M-A 0-0 3-14 4-10 0-3 0-2 2-6 3-5	2 3P M-A 0-0 0-3 1-4 0-0 0-2 0-1 1-1	FT M-A 0-0 1-2 9-9 6-8 0-0 1-2 1-2	Rebo on on 0 1 1 4 1 10 2 3 0 0 0 6 0 5	unds TOT 1 5 11 5 0 6 5	Fouls PF FD 2 0 2 1 3 8 5 4 4 1 1 4 5 1	TP 0 7 18 6 0 5 8	Te AS 0 2 1 1 0 0 0	TO 5 0 6 3 3 1 4	ST 0 4 3 0 3 3	Blocks BS BA 0 0 0 0 1 0 0 0 1 0 3 0	+/- -2 -6 -3 4 1 0 -1	GM FG% 3PT% FT% Daa 5hoo 1 st FG% 3PT% 2 nd FG% 3 rd FG% 3 rd FG%	17-57 6-20 10-12 d Ball Reb 3-12 0-2 6-7 2-9 1-6 6-8 2-8 1-1	29.8% 30.0% 83.3% ounds: 1, eriod 25.0% 0.0% 85.7% 22.2% 16.7% 75% 25.0% 100.0%				
NO. Name 21 Dani Lawson 4 Dominique Tou 13 Jocelyn Wilou 14 Lisa Jablonow 23 Amardine Toi 1 Carole Miller 15 Kylie Kornegay 0 Dylan Horton	ussaint G ghby G ski G G	Min 08:36 37:11 40:00 36:49 15:30 31:44	Cord: 2 FG M-A 0-0 3-14 4-10 0-3 0-2 2-6	-2 3P M-A 0-0 0-3 1-4 0-0 0-2 0-1	FT MA 0-0 1-2 9-9 6-8 0-0 1-2	Rebo on pn 0 1 1 4 1 10 2 3 0 0 0 6	unds 1 5 11 5 0 6	Fouls PF FD 2 0 2 1 3 8 5 4 4 1 1 4	TP 0 7 18 6 0 5	Te AS 0 2 1 1 0 0	TO 5 0 3 3 1 4 0	ST 0 4 3 0 3 3	Blocks BS BA 0 0 0 0 0 0 1 0 0 0 1 0	+/- -2 -6 -3 4 1 0	GM FG% 3PT% FT% Dea Shoo 1 ⁴¹ FG% 3PT% 2 nd FG% 3 rd FG% 3PT% FT%	17-57 6-20 10-12 d Ball Reb 3-12 0-2 6-7 2-9 1-6 6-8 2-8 1-1 2-2	29.8% 30.0% 83.3% ounds: 1, eriod 25.0% 0.0% 85.7% 16.7% 75% 22.2% 16.7% 75% 25.0% 100.0%				
NO. Name 21 Dani Lawson 4 Dominique Tot 13 Jocelyn Willou 14 Liss Jabionow 23 Amardine Toi 1 Carole Miller 15 Kylie Kornegay 0 Dylan Horton 12 Meg Jetferson Team	ussaint G ghby G ski G G	Min 08:36 37:11 40:00 36:49 15:30 31:44 18:33 08:49	Cord: 2 FG M-A 0-0 3-14 4-10 0-3 0-2 2-6 3-5 1-2 0-0	-2 3P M-A 0-0 0-3 1-4 0-0 0-2 0-1 1-1 1-2 0-0	FT M-A 0-0 1-2 9-9 6-8 0-0 1-2 1-2 1-2 0-0 0-0	Rebo on on 0 1 1 4 1 10 2 3 0 0 0 6 0 5 0 0 0 0 0 0 0 1	unds 1 5 11 5 0 6 5 0 0 0	Fouls PF FD 2 0 2 1 3 8 5 4 4 1 1 4 5 1 0 0 0 1	TP 0 7 18 6 0 5 8 3 0 0	AS 0 2 1 1 0 0 0 0 0 0	TO 5 0 6 3 3 3 1 4 0 1 1	ST 0 0 4 3 0 3 0 0	Blocks BS BA 0 0 0 0 1 0 1 0 3 0 0 0 0 0 0 0 0 0 0 0 0 0 0	+/- -2 -6 -3 4 1 0 -1 0 -8	GM FG% 3PT% FT% Daa 1 st FG% 3PT% FT% 2 nd FG% 3 rd FG% 3 rd FG%	17-57 6-20 10-12 d Ball Reb ting By P 3-12 0-2 6-7 2-9 1-6 6-8 2-8 1-1 2-2 6-13	29.8% 30.0% 83.3% ounds: 1, eriod 25.0% 0.0% 85.7% 22.2% 16.7% 75% 25.0% 100.0%	0			
NO. Name 21 Dani Lawson 4 Dominique Tou 13 Jocelyn Wilouy 14 Lisa Jablonow 23 Amardine Toi 1 Carole Miller 15 Kylie Kornegay 0 Dylan Horton 12 Meg Jefferson	ussaint G ghby G ski G G	Min 08:36 37:11 40:00 36:49 15:30 31:44 18:33 08:49	FG M-A 0-0 3-14 4-10 0-3 0-2 2-6 3-5 1-2	-2 3P M-A 0-0 0-3 1-4 0-0 0-2 0-1 1-1 1-2 0-0	FT M-A 0-0 1-2 9-9 6-8 0-0 1-2 1-2 1-2 0-0	Rebo on on 0 1 1 4 1 10 2 3 0 0 0 6 0 5 0 0 0 0 0 0	unds 1 5 11 5 0 6 5 0 0 0	Fouls pr po 2 0 2 1 3 8 5 4 4 1 1 4 5 1 0 0	TP 0 7 18 6 0 5 8 3 0	AS 0 2 1 1 0 0 0 0 0 4	TO 5 0 6 3 3 3 1 4 1 1 22 1	sal F ST 0 4 3 0 3 3 0 0 13	Blocks BS BA 0 0 0 0 1 0 1 0 1 0 1 0 0 0 1 0 3 0 0 0 0 0 1 0 5 0	+/- -2 -6 -3 4 1 0 -1 0 -8	GM FG% 3PT% FT% Dea 5hoo 1 ⁴¹ FG% 3PT% FT% 2 ⁴⁴ FG% 3PT% FT% 4 ^{4h} FG% 3PT% FT%	17-57 6-20 10-12 d Ball Reb 10-2 6-7 2-9 1-6 6-8 2-8 1-1 2-2 6-13 1-4 4-6	29.8% 30.0% 83.3% ounds: 1, eriod 25.0% 0.0% 85.7% 22.2% 16.7% 25.0% 100.% 100.% 462.% 66.7%	0			
NO. Name 21 Dani Lawson 4 Dominique Tot 13 Jocelyn Willou 14 Liss Jabionow 23 Amardine Toi 1 Carole Miller 15 Kylie Kornegay 0 Dylan Horton 12 Meg Jetferson Team	ussaint G ghby G ski G G	Min 08:36 37:11 40:00 36:49 15:30 31:44 18:33 08:49	Cord: 2 FG M-A 0-0 3-14 4-10 0-3 0-2 2-6 3-5 1-2 0-0	-2 3P M-A 0-0 0-3 1-4 0-0 0-2 0-1 1-1 1-2 0-0	FT M-A 0-0 1-2 9-9 6-8 0-0 1-2 1-2 1-2 0-0 0-0	Rebo on on 0 1 1 4 1 10 2 3 0 0 0 6 0 5 0 0 0 0 0 0 0 1	unds 1 5 11 5 0 6 5 0 0 0	Fouls PF FD 2 0 2 1 3 8 5 4 4 1 1 4 5 1 0 0 0 1	TP 0 7 18 6 0 5 8 3 0 0	AS 0 2 1 1 0 0 0 0 0 4	TO 5 0 6 3 3 3 1 4 1 1 22 1	sal F ST 0 4 3 0 3 3 0 0 13	Blocks BS BA 0 0 0 0 1 0 1 0 3 0 0 0 0 0 0 0 0 0 0 0 0 0 0	+/- -2 -6 -3 4 1 0 -1 0 -8	GM FG% 3PT% FT% Dea 5hoo 1 ⁴¹ FG% 3PT% FT% 2 nd FG% 3PT% FT% 3 rd FG% 3PT% FT% GM FG% 3PT% FT%	17-57 6-20 10-12 d Ball Reb ting By P 3-12 0-2 6-7 2-9 1-6 6-8 2-8 1-1 2-2 6-13 1-4 2-4 6-13 1-4-6 13-42	29.8% 30.0% 83.3% ounds: 1, eriod 25.0% 10.0% 100.0				

😄 LIVESTATS

Notables: The Wildcats finished the win 50-47, marking the first time UK has scored 50 points or fewer in a win since defeating Louisville Dec. 2, 2012 ... UK forced 22 turnovers in the game and have forced 20 turnovers or more in every game this season ... This was the second all-time meeting between Kentucky and Virginia in women's basketball with UK holding a 2-0 lead ... The Wildcats lost the tip for the first time this season.



S LIVESTATS

Notables: The Wildcats' 42-17 (+25) lead at halftime was its largest halftime lead of the season ... Kentucky took control of the game by outscoring the Tigers 22-5 in the second quarter ... Overall, UK ended the first half on a 21-2 run which was part of a 13-0 run ... The Tigers scored five points in the second quarter and six points in the third quarter, which was their second and third fewest points scoring in a quarter this season ... GSU's 35 points was a season low.

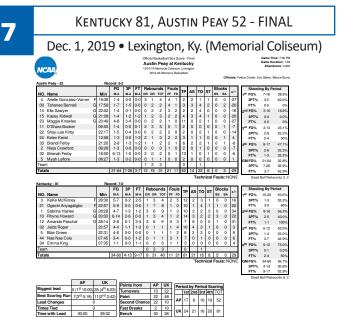
2019-20 GAME REVIEWS

5

KENTUCKY 79, MOREHEAD STATE 54 - FINAL Nov. 21, 2019 • Lexington, Ky. (Memorial Coliseum) Official Basketball Box Score Morehead St. at Kent NC AL 2:9 1:4 8:9 3:8 0:2 5:6 7:16 2:5 3:3 4:14 0:3 3:6 16:47 3:14 22.29 25.09 88.99 37.59 43.89 43.89 40.09 1009 28.69 0.09 509 34.09 21.49 3PT% FT% 3PT% FT% FG% 3PT% FT% FG% 3PT% FT% AFG% 3PT% 6-6 4-4 1-1 0-0 3-4 3-3 0-0 1-4 0-0)-3 3-9 1-3 0-0 4-9 -10 zmyn Els 47.49 66.79 50.09 30.09 47.19 50.09 509 15.89 0.09 1009 39.79 34.49 FG% 3PT% 9-19 4-6 5-10 9-18 3-10 0-1 8-17 4-8 3-6 3-19 0-8 2-2 29-73 11-22 0-3 3-4 1-2 0-0 5-8 0-0 1-2 MSU) (1st 10:00) 34 (3rd 4:11) (3rd 1:25) 10(1st 1:56)

😄 LIVESTATS

Notables: This was the 37th all-time meeting between Kentucky and Morehead State in women's basketball ... UK leads the all-time series 32-5, including 22-1 in Lexington ... UK has won 15 games in a row against the Eagles ... UK scored a season high 79 points behind a season-high 39.7 percent from the field ... UK had a season-high 18 assists in the game and a season-low six turnovers.



😓 LIVESTATS

Notables: Kentucky scored 24 points in the first quarter, which was its second most first-quarter points this season ... Kentucky shot a season-high 56.7 percent from the field in the game, going 34-of-60 from the field ... UK had five players score in double figures in the game, which was a season high ... UK scored a season-high 48 points in the paint in the game ... UK took control of the game in the second quarter by starting the stanza on a 18-2 run.

KENTUCKY

8

2019-20 GAME RI

9

KENTUCKY 86, CHARLOTTE 36 - FINAL

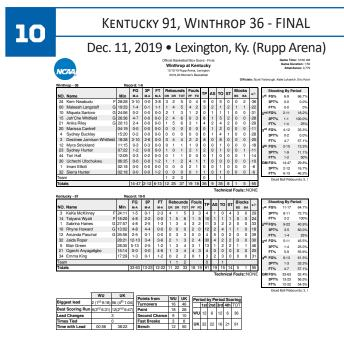
Dec. 4, 2019 • Lexington, Ky. (Memorial Coliseum)

×	ZAA)							Charl M/19 M	sketts lotte lemoria 20 Wor	at K Cols	ent	icky .exing				omi	cials:	Drian Hi	ell, Meadow Ov	Game Du Attend	me: 4:00 PV iration: 1:43 lance: 4,646 rieens Tobin
har	otte - 39		Re	cord: 6-			_						_					_			
				FG	3P	FT M-A		bour	nds	Fou		TP .	AS	то	ST	Blo	cks	+/-		ing By Pe	
	Name Dara Pearson	F	Min 10:04	M-A 0-0	M-A 0-0	M-A		0			0	-					0		1 st FG%	4-14	28.6%
34	Dara Pearson Christian Hithe	G	10:04	0-0	0-0	0-0	1	0	1		0	0	1	0	0	1	0	-13	3PT% FT%	1-6	16.7%
3	Mariah Linney	G	28:07	2-12	2.9	0-0	2	4	6		0		2	3	1	0	1	-20	and EGS		
		G	28:07	3.7	0-1	0-0	2	4	6		0		2	3	1	1	1	-39		6-10	60.0%
5	Jade Philips Jada McMilian	G	19:56	3-7	0-1	1-1	2	1	3		2		4	3	0	0	0	-19	3PT% FT%	0-0	0.0%
13	Octavia Jett-Wilson	G	22:00	3.6	0.0	0-1	0	1	1		1		1	0	0	0	0	-24			00.074
40	Jazmin Harris		16:01	4-10	0-0	0-0	0	5	5		0		0	0	0	0	1	-8	3 rd FG%	5-14	35.7%
14	Maddie Moore		18-18	1-6	0.2	0-2	3	1	4		2	2	1	0	0	1	0	-34	3PT%	1-4	25.0%
14	Lauren Harley		19:23	2-3	0-2	0-2	3	3	4		2	2	1	2	1	1	0	-34	FT%		
20	Sierra McCullough		07:56	2.3	0-0	0-0	0	2	2		0	4	1	1	0	0	0	-17	4 th FG%	3-18	16.7%
11	Rinnah Green		07:56	0-3	0.2	0-0	0	2	2		0		0	3	1	0	1	-16	3PT%	0-7	0.0%
2	Cali Konek		03:37	0-2	0.2	0-0	0	0	0		0		0	0	0	0	0	-11	FT%	0-0	0%
Tear		-	00.07	02	0.2	0.0	0	1	1	v		0	~	2	v			200	GM FG%	18-56	32.1%
Tota		-		10.50	2-17	1-4		25		19	5		13	22	4	0	3	-47	3PT%	2-17	11.8%
	IŞ.			18-56			11		36			39				3			FT%	1.4	25.0%
enti	icky - 86		Re	cord: 8-	3P	F	т	Rebo	ound		ouls		Te				lls::N	ONE	Dead		ounds: 1, 0
NO.	Name		Min	FG M-A	3P M-A	м.	A	OR D	я то	Fi Pf	ouls	ТР	Te AS	тс	ST	Blo	ocks	+/-	Dead Shoot 1# FG%	Ball Reb: ing By Po 10-16	ariod 62.5%
NO. 3	Name KeKe McKinney	F	Min 23:31	FG M-A 3-5	3P M-A 1-2	M-	A 0	0R D	я то 2 2	Fi Pf	ouls	TP 7	Te AS	2 TC	ST 1	Blo	ocks BA 0	+/- 33	Dead Shoot 1 st FG% 3PT%	Ball Reb: ing By Pc 10-16 5-7	ariod 62.5% 71.4%
NO. 3 14	Name KeKe McKinney Tatyana Wyatt	F	Min 23:31 20:48	FG M-A 3-5 4-8	3P M-A 1-2 1-1	M- 0-	A 0 0	0 1 D	я то 2 2 2 5	5 Fr 1 PT 0 2	ouls rp 0	TP 7 9	Te AS 1 0	2 1	ST 1 0	Blo BS 0 0	ocks BA 0 0	+/- 33 24	Dead Shoot 1# FG% 3PT% FT%	Ball Reb: ing By Po 10-16 5-7 4-5	ariod 62.5% 71.4% 80%
NO. 3 14 1	Name KeKe McKinney Tatyana Wyatt Sabrina Haines	F	Min 23:31 20:48 31:40	FG M-A 3-5 4-8 5-8	3P M-A 1-2 1-1 3-4	M- 0- 3-	A 0 0 5	0 2 3 2 1 4	я то 2 2 2 5 4 5	6 Fr PT 0 2 1	0uls	TP 7 9 16	AS	2 1 0	1 0 2	Blc 85 0 0 0	ocks BA 0 0 0	+/- 33 24 42	Shoot 1# FG% 3PT% FT% 2nd FG%	Ball Reb: 10-16 5-7 4-5 6-16	ariod 62.5% 71.4% 80% 37.5%
NO. 3 14 1 10	Name KeKe McKinney Tatyana Wyatt Sabrina Haines Rhyne Howard	F G G	Min 23:31 20:48 31:40 32:00	FG M-A 3-5 4-8 5-8 10-18	3P M-A 1-2 1-1 3-4 2-7	M- 0- 3- 7-	A 0 0 5 8	0 2 3 2 1 4 2 5	я то 2 2 2 5 4 5 5 7	Fr PT 0 2 1	0uls 0 2 2	TP 7 9 16 29	AS	2 1 0	1 0 2 4	Blc 85 0 0 0 0	ocks BA 0 0 0 0	+/- 33 24 42 33	Dead Shoot 1# FG% 3PT% FT% 2nd FG% 3PT%	Ball Reb: 10-16 5-7 4-5 6-16 1-5	eriod 62.5% 71.4% 80% 37.5% 20.0%
NO. 3 14 1 10 12	Name KeKe McKinney Tatyana Wyatt Sabrina Haines Rhyne Howard Amanda Paschal	F	Min 23:31 20:48 31:40 32:00 21:30	FG M-A 3-5 4-8 5-8 10-18 1-4	3P M-A 1-2 1-1 3-4 2-7 0-0	M- 0- 3- 7- 1-	A 0 5 8 2	0 2 3 2 1 4 2 5 1 4	я то 2 2 2 5 4 5 5 7 4 5	6 Fr PT 0 2 1	ouls 1 10 2 2 2 6 3	TP 7 9 16 29 3	AS 1 0 3 2 5	2 1 0	1 0 2 4 1	Blc 85 0 0 0 0 1	0 0 0 0 0 0 0 1	+/- 33 24 42 33 29	Dead Shoot 1# FG% 3PT% FT% 2nd FG% 3PT% FT%	Ball Rebo 10-16 5-7 4-5 6-16 1-5 2-3	eriod 62.5% 71.4% 80% 37.5% 20.0% 68.7%
NO. 3 14 1 10 12 5	Name KeKe McKinney Tatyana Wyatt Sabrina Haines Rhyne Howard Amanda Paschal Blair Green	F G G	Min 23:31 20:48 31:40 32:00 21:30 19:52	FG M-A 3-5 4-8 5-8 10-18 1-4 1-6	3P M-A 1-2 1-1 3-4 2-7 0-0 1-2	M- 0- 3- 7- 1- 2-	A 0 0 5 8 2 2	0 2 3 2 1 4 2 5 1 4 1 2	n to 2 2 2 5 4 5 5 7 4 5 2 3	F PT 0 2 1 0 1 1	001s 0 2 2 6 3 1	TP 7 9 16 29 3 5	AS 1 0 3 2 5 1	2 1 0 1 0	1 0 2 4 1 1	Blc 85 0 0 0 0 1 1	0 0 0 0 1 1	+/- 33 24 42 33 29 21	Dead Shoot 1 st FG% 3PT% FT% 2 nd FG% 3PT% FT% 3 rd FG%	Ball Reb: ing By Pe 10-16 5-7 4-5 6-16 1-5 2-3 6-13	eriod 62.5% 71.4% 80% 37.5% 20.0% 66.7% 46.2%
NO. 3 14 1 10 12 5 21	Name KeKe McKinney Tatyana Wyatt Sabrina Haines Rhyne Howard Amanda Paschal Blair Green Ogechi Aryagaligbo	F G G	Min 23:31 20:48 31:40 32:00 21:30 19:52 12:23	FG M-A 3-5 4-8 5-8 10-18 1-4 1-6 1-3	3P MA 1-2 1-1 3-4 2-7 0-0 1-2 0-0	M- 0- 3- 7- 1- 2- 0-	A 0 0 5 8 2 2 0	0R D 0 2 3 2 1 4 2 5 1 4 1 2 1 3	n to 2 2 2 5 4 5 5 7 4 5 2 3 8 4	Fr PPT 0 2 1 0 1 1 0 1 0	0uls 0 2 2 6 3 1	TP 7 9 16 29 3 5 2	AS 1 0 3 2 5 1 0	2 1 0 1 0 1 0	ST 1 0 2 4 1 1 0	Blc 85 0 0 0 1 1 1	000ks 000ks 000000000000000000000000000	+/- 33 24 42 33 29 21 11	Dead Shoot 1# FG% 3PT% FT% 2nd FG% 3PT% 5T% 3PT% 3PT%	Ball Reb: 10-16 5-7 4-5 6-16 1-5 2-3 6-13 1-2	ariod 62.5% 71.4% 80% 37.5% 20.0% 66.7% 46.2% 50.0%
NO. 3 14 1 10 12 5 21	Name KeKe McKinney Tatyana Wyatt Sabrina Haines Rhyne Howard Amanda Paschal Blair Green Ogechi Anyagaligbo Jaida Roper	F G G	Min 23:31 20:48 31:40 32:00 21:30 19:52 12:23 23:08	FG M-A 3-5 4-8 5-8 10-18 1-4 1-6	3P M-A 1-2 1-1 3-4 2-7 0-0 1-2	M- 0- 3- 7- 1- 2-	A 0 5 8 2 2 0 6	0R D 0 2 3 2 1 4 2 5 1 4 1 2 1 3 0 2	n to 2 2 5 4 5 5 7 4 5 2 3 8 4 2 2	Fr PP 0 2 1 1 0 1 1 0 0 0 0	0uls 0 2 2 6 3 1 1 3	TP 7 9 16 29 3 5 2 10	AS 1 0 3 2 5 1 0 4	5 TC 2 1 0 1 0 1 0 1 0	1 0 2 4 1 1	Blc 85 0 0 0 1 1 1 0	000ks 00 0 0 0 1 1 0 0 0 0 0 0 0 0 0 0 0 0 0	+/- 33 24 42 33 29 21 11 24	Dead Shoot 1 st FG% 3PT% FT% 2 nd FG% 3 rd FG% 3PT% FT%	Ball Reb: 10-16 5-7 4-5 6-16 1-5 2-3 6-13 1-2 5-5	ariod 62.5% 71.4% 80% 37.5% 66.7% 46.2% 50.0% 100%
NO. 3 14 10 12 5 21 32 44	Name KeKe McKinney Tatyana Wyatt Sabrina Haines Rhyne Howard Amanda Paschal Blair Green Ogechi Anyagaligbo Jaida Roper Nae Nae Cole	F G G	Min 23:31 20:48 31:40 32:00 21:30 19:52 12:23 23:08 08:23	FG M-A 3-5 4-8 5-8 10-18 1-4 1-6 1-3 2-6	3P M-A 1-2 1-1 3-4 2-7 0-0 1-2 0-0 1-4	M- 0- 3- 7- 1- 2- 0- 5-	A 0 0 5 8 2 2 0 6 0	0R D 0 2 3 2 1 4 2 5 1 4 1 2 1 3 0 2	R TO 2 2 2 5 4 5 5 7 4 5 2 3 8 4 2 2 1 5 2 3 8 4 2 2 1 5 1 5 2 3 8 4 2 2 1 5 1 5 2 3 8 4 2 1 1 5 1 5 1 5 1 5 1 5 1 5 1 5 1	Fr PPT 0 2 1 0 1 1 0 1 0	ouls 7 PD 2 2 2 3 1 1 1 3 1 1	TP 7 9 16 29 3 5 2 10 2	AS 1 0 3 2 5 1 0	2 1 0 1 0 1 0	ST 1 2 4 1 1 0 0	Blc 0 0 0 1 1 1 0 0 0 0 0 0 0 0 0 0 0 0 0	000ks 000ks 000000000000000000000000000	+/- 33 24 42 33 29 21 11 24 12	Dead Shoot 1 st FG% 3PT% FT% 2 nd FG% 3PT% FT% 3 rd FG% 5T% 4 th FG%	Ball Reb: 10-16 5-7 4-5 6-16 1-5 2-3 6-13 1-2 5-5 7-17	ariod 62.5% 71.4% 80% 37.5% 68.7% 46.2% 50.0% 100% 41.2%
NO. 3 14 1 10 12 5 21 32 44 34	Name KeKe McKinney Tatyana Wyatt Sabrina Haines Bhyne Howard Amanda Paschal Blair Green Ogochi Anyagaligbo Jaida Roper Nae Nae Cole Emma King	F G G	Min 23:31 20:48 31:40 32:00 21:30 19:52 12:23 23:08	FG 11-A 3-5 4-8 5-8 10-18 1-4 1-6 1-3 2-6 1-1	3P M-A 1-2 1-1 3-4 2-7 0-0 1-2 0-0 1-2 0-0 1-4 0-0	M- 0- 3- 7- 1- 2- 0- 5- 0-	A 0 0 5 8 2 2 0 6 0	0 2 3 2 1 4 2 5 1 4 1 2 1 3 0 2 1 0	R TO 2 2 5 4 5 5 7 4 5 2 3 4 5 2 3 4 2 2 3 4 2 2 1 0 0	F PP 0 2 1 0 1 1 0 0 0 0 0 0 0 0 0	ouls 7 PD 2 2 2 3 1 1 1 3 1 1	TP 7 9 16 29 3 5 2 10	AS 1 0 3 2 5 1 0 4 0	2 1 0 1 0 1 0 1 0	ST 1 2 4 1 1 0 0 1	Blc 85 0 0 0 1 1 1 0	000ks 00 0 0 0 1 1 0 0 0 0 0 0 0 0 0 0 0 0 0	+/- 33 24 42 33 29 21 11 24	Dead Shoot 1# FG% 3PT% FT% 2rd FG% 3PT% 3rd FG% 3PT% FT% 4 th FG% 3PT%	Ball Reb: 10-16 5-7 4-5 6-16 1-5 2-3 6-13 1-2 5-5 7-17 3-8	arted 62.5% 71.4% 80% 37.5% 66.7% 46.2% 50.0% 100% 41.2% 37.5%
NO. 3 14 1 10 12 5 21 32 44 34 Tea	Name KacKe McKinney Tatyana Wyatt Sabrian Haines Rhyne Howard Amanda Paschal Blair Green Digechi Anyagaligbo Jaida Roper Nae Nae Cole Emma King n	F G G	Min 23:31 20:48 31:40 32:00 21:30 19:52 12:23 23:08 08:23	FG M-A 3-5 4-8 5-8 10-18 1-4 1-6 1-3 2-6 1-1 1-3	3P M-A 1-2 1-1 3-4 2-7 0-0 1-2 0-0 1-2 0-0 1-4 0-0 1-2	M- 0- 3- 7- 1- 2- 0- 5- 0- 0- 0-	A 0 0 5 8 2 2 2 0 6 0 0 0	0	R TO 2 2 2 5 4 5 5 7 4 5 2 3 4 2 2 3 4 2 2 1 0 1 0 0 4 5	Fr PH 0 2 1 0 1 1 0 0 0 0 0 0 0 0 0	ouls 0 2 2 6 3 1 1 3 1 0	TP 7 9 16 29 3 5 2 10 2 3 0	AS 1 0 3 2 5 1 0 4 0 0	5 TC 2 1 0 1 0 1 0 1 0 1 0 2	ST 1 0 2 4 1 1 0 0 1 0	Blc BS 0 0 0 0 1 1 1 0 0 0 0 0 0 0 0 0 0 0 0 0	00000000000000000000000000000000000000	+/- 33 24 42 33 29 21 11 24 12 6	Dead Shoot 14 FG% 3PT% 2nd FG% 3PT% 5T% 37 FG% 3PT% 5T% 39T% 5T%	Ball Reb: 10-16 5-7 4-5 6-16 1-5 2-3 6-13 1-2 5-5 7-17 3-8 7-10	artiod 62.5% 71.4% 80% 37.5% 66.7% 46.2% 50.0% 100% 41.2% 37.5% 70%
NO. 3 14 1 10 12 5 21 32 44 34	Name KacKe McKinney Tatyana Wyatt Sabrian Haines Rhyne Howard Amanda Paschal Blair Green Digechi Anyagaligbo Jaida Roper Nae Nae Cole Emma King n	F G G	Min 23:31 20:48 31:40 32:00 21:30 19:52 12:23 23:08 08:23	FG M-A 3-5 4-8 5-8 10-18 1-4 1-6 1-3 2-6 1-1 1-3	3P M-A 1-2 1-1 3-4 2-7 0-0 1-2 0-0 1-2 0-0 1-4 0-0	M- 0- 3- 7- 1- 2- 0- 5- 0-	A 0 0 5 8 2 2 2 0 6 0 0 0	0 2 3 2 3 2 3 2 4 4 2 5 1 4 4 1 2 5 1 4 4 1 2 5 1 3 0 2 1 0 2 1 0 0 0 0 0 0 0 0 0 0 0 0 0 0	R TO 2 2 2 5 4 5 5 7 4 5 2 3 4 2 2 3 4 2 2 1 0 1 0 0 4 5	Fr PH 0 2 1 0 1 1 0 0 0 0 0 0 0 0 0	ouls 0 2 2 6 3 1 1 3 1 0	TP 7 9 16 29 3 5 2 10 2 3	ASS 1 0 3 2 5 1 0 4 0 0 1 6	5 TC 2 1 0 1 0 1 0 1 0 0 2 8	5 ST 1 0 2 4 1 1 0 0 1 0 10 10	Bld ps 0 0 0 0 0 1 1 1 0 0 0 1 1 3	00000000000000000000000000000000000000	+/- 33 24 42 33 29 21 11 24 12 6 47	Dead Shoot 14 F0% 3PT% 2rd F0% 3PT% 3rd F0% 3PT% 5rT% 4 th F0% 3PT% 5rT% GM F0%	Ball Rebs ing By Pe 10-16 5-7 4-5 6-16 1-5 2-3 6-13 1-2 5-5 7-17 3-8 7-10 29-62	ariod 62.5% 71.4% 80% 37.5% 20.0% 66.7% 46.2% 50.0% 100% 41.2% 37.5% 70% 46.8%
NO. 3 14 1 10 12 5 21 32 44 34 Tea	Name KacKe McKinney Tatyana Wyatt Sabrian Haines Rhyne Howard Amanda Paschal Blair Green Digechi Anyagaligbo Jaida Roper Nae Nae Cole Emma King n	F G G	Min 23:31 20:48 31:40 32:00 21:30 19:52 12:23 23:08 08:23	FG M-A 3-5 4-8 5-8 10-18 1-4 1-6 1-3 2-6 1-1 1-3	3P M-A 1-2 1-1 3-4 2-7 0-0 1-2 0-0 1-2 0-0 1-4 0-0 1-2	M- 0- 3- 7- 1- 2- 0- 5- 0- 0- 0-	A 0 0 5 8 2 2 2 0 6 0 0 0	0	R TO 2 2 2 5 4 5 5 7 4 5 2 3 4 2 2 3 4 2 2 1 0 1 0 0 4 5	Fr PH 0 2 1 0 1 1 0 0 0 0 0 0 0 0 0	ouls 0 2 2 6 3 1 1 3 1 0	TP 7 9 16 29 3 5 2 10 2 3 0	ASS 1 0 3 2 5 1 0 4 0 0 1 6	5 TC 2 1 0 1 0 1 0 1 0 0 2 8	5 ST 1 0 2 4 1 1 0 0 1 0 10 10	Bld ps 0 0 0 0 0 1 1 1 0 0 0 1 1 3	00000000000000000000000000000000000000	+/- 33 24 42 33 29 21 11 24 12 6 47	Dead Shoot 14" FG% 39T% FT% 204 FG% 39T% 37% FT% 39T% 39T% 39T% 39T%	Ball Rebs ing By Pe 10-16 5-7 4-5 6-16 1-5 2-3 6-13 1-2 5-5 7-17 3-8 7-10 29-62 10-22	ariod 62.5% 71.4% 80% 37.5% 20.0% 66.7% 66.7% 46.2% 50.0% 100% 41.2% 37.5% 70% 46.8%
NO. 3 14 1 10 12 5 21 32 44 34 Tea	Name KacKe McKinney Tatyana Wyatt Sabrian Haines Rhyne Howard Amanda Paschal Blair Green Digechi Anyagaligbo Jaida Roper Nae Nae Cole Emma King n	F G G	Min 23:31 20:48 31:40 32:00 21:30 19:52 12:23 23:08 08:23	FG M-A 3-5 4-8 5-8 10-18 1-4 1-6 1-3 2-6 1-1 1-3	3P M-A 1-2 1-1 3-4 2-7 0-0 1-2 0-0 1-2 0-0 1-4 0-0 1-2	M- 0- 3- 7- 1- 2- 0- 5- 0- 0- 0-	A 0 0 5 8 2 2 2 0 6 0 0 0	0	R TO 2 2 2 5 4 5 5 7 4 5 2 3 4 2 2 3 4 2 2 1 0 1 0 0 4 5	Fr PH 0 2 1 0 1 1 0 0 0 0 0 0 0 0 0	ouls 0 2 2 6 3 1 1 3 1 0	TP 7 9 16 29 3 5 2 10 2 3 0	ASS 1 0 3 2 5 1 0 4 0 0 1 6	5 TC 2 1 0 1 0 1 0 1 0 0 2 8	5 ST 1 0 2 4 1 1 0 0 1 0 10 10	Bld ps 0 0 0 0 0 1 1 1 0 0 0 1 1 3	00000000000000000000000000000000000000	+/- 33 24 42 33 29 21 11 24 12 6 47	Dead Shoot 1# 50% 3PT% FT% 2rd F0% 3PT% FT% 4 th 50% 3PT% FT% GM F0% 3PT% FT%	Ball Rebs ing By Pc 10-16 5-7 4-5 6-16 1-5 2-3 6-13 1-2 5-5 7-17 3-8 7-10 29-62 10-22 18-23	ariod 62.5% 71.4% 80% 37.5% 20.0% 66.7% 66.7% 66.7% 46.2% 50.0% 100% 41.2% 37.5% 70% 76% 45.5% 78.3%
NO. 3 14 1 10 12 5 21 32 44 34 Tea	Name KacKe McKinney Tatyana Wyatt Sabrian Haines Rhyne Howard Amanda Paschal Blair Green Digechi Anyagaligbo Jaida Roper Nae Nae Cole Emma King n	F G G	Min 23:31 20:48 31:40 32:00 21:30 19:52 12:23 23:08 08:23	FG 8-A 3-5 4-8 5-8 10-18 1-4 1-6 1-3 2-6 1-1 1-3 2-6 1-1 1-3 29-62	3P M-A 1-2 1-1 3-4 2-7 0-0 1-2 0-0 1-2 0-0 1-2 0-0 1-2 10-22	M. 0- 0- 3- 7- 1- 2- 0- 5- 0- 0- 18-	A 0 0 5 8 2 2 0 6 0 0 0 2 3	0 2 3 2 5 1 4 2 5 1 4 1 2 5 1 4 1 2 5 1 4 1 2 5 1 4 1 2 5 1 4 1 2 5 1 4 1 1 2 5 1 1 4 1 1 2 5 1 1 2 5 1 1 4 1 1 2 5 1 1 1 2 5 1 1 1 2 5 1 1 1 1	n to 2 2 2 2 5 4 5 5 7 4 5 2 3 4 5 7 4 5 2 3 4 5 3 4 5 2 3 4 5 3 4 5 2 3 4 5 3 4 5 3 5 4 5 5 7 5 7 5 7 5 7 5 7 5 7 5 7 5	F PP 0 2 1 0 1 1 0 0 0 0 0 0 0	ouls	TP 7 9 16 29 3 5 2 10 2 3 0 86	AS 1 0 3 2 5 1 0 4 0 0 16 Te	2 1 0 1 0 1 0 1 0 2 8 echr	ST 1 0 2 4 1 1 0 0 1 0 10 10 10	Blc 85 0 0 0 0 1 1 1 0 0 0 0 1 1 1 5 5 5 5 5 5 5 5 5 5 5 5 5	ls::N ocks 0 0 0 0 1 1 0 0 0 1 1 3 lls::N	+/- 33 24 42 33 29 21 11 24 12 6 47	Dead Shoot 1# 50% 3PT% FT% 2rd F0% 3PT% FT% 4 th 50% 3PT% FT% GM F0% 3PT% FT%	Ball Rebs ing By Pc 10-16 5-7 4-5 6-16 1-5 2-3 6-13 1-2 5-5 7-17 3-8 7-10 29-62 10-22 18-23	ariod 62.5% 71.4% 80% 37.5% 20.0% 66.7% 66.7% 46.2% 50.0% 100% 41.2% 37.5% 70% 46.8%
NO. 3 14 1 10 12 5 21 32 44 34 Tear Totz	Kefe McKinney Kefe McKinney Tatyana Wyatt Sabrina Haines Rhyne Howard Amanda Paschal Biar Green Ogochi Anyagaligbo Jaida Roper Nae Nae Cole Emma King th	FGGG	Min 23:31 20:48 31:40 32:00 21:30 19:52 12:23 23:08 08:23 06:45	FG 88-A 3-5 4-8 5-8 10-18 1-4 1-6 1-3 2-6 1-1 1-3 29-62	3P M-A 1-2 1-1 3-4 2-7 0-0 1-2 0-0 1-2 0-0 1-4 0-0 1-2	M. 0- 0- 3- 7- 1- 2- 0- 5- 0- 0- 0- 18- from	A 0 0 5 8 2 2 0 6 0 0 0 2 3	0	n to 2 2 2 5 4 5 7 5 3 4 2 2 2 3 4 5	F PF 0 2 1 1 0 1 1 1 0 0 0 0 0 0 0 1 5 5	ouls	TP 7 9 16 29 3 5 2 10 2 3 0 86	AS 1 0 3 2 5 1 0 4 0 0 16 Te	5 TC 2 1 0 1 0 1 0 1 0 1 0 1 0 2 8 echr	ST 1 0 2 4 1 1 0 0 1 0 10 10 10 10 10	Blo 85 0 0 0 0 1 1 1 0 0 0 0 1 1 1 5 5 5 5 5 5 5 5 5 5 5 5 5	IS:N 00CKS 00 0 0 0 0 0 1 1 0 0 0 1 1 0 0 0 1 1 3 als:N	+/- 33 24 42 33 29 21 11 24 12 6 47	Dead Shoot 1# 50% 3PT% FT% 2rd F0% 3PT% FT% 4 th 50% 3PT% FT% GM F0% 3PT% FT%	Ball Rebs ing By Pc 10-16 5-7 4-5 6-16 1-5 2-3 6-13 1-2 5-5 7-17 3-8 7-10 29-62 10-22 18-23	ariod 62.5% 71.4% 80% 37.5% 20.0% 66.7% 66.7% 66.7% 46.2% 50.0% 100% 41.2% 37.5% 70% 76% 45.5% 78.3%
NO. 3 14 1 10 12 5 21 32 44 34 Teau Tota Bigg	Name KeKe McKinney Talyana Wyati Sakina Nanos Rhyne Howard Amarda Pazchal Biar Green Ogech Anyagaligho Jadia Roper Nae Nae Cole Emma King 1 s	F G G G	Min 23:31 20:48 31:40 32:00 21:30 19:52 12:23 23:08 08:23 06:45	FG B-A 3-5 4-8 5-8 10-18 1-4 1-6 1-3 2-6 1-1 1-3 29-62 F 1-1 1-3 29-62 F F F F F F F F F F F F F	3P M-A 1-2 1-1 3-4 2-7 0-0 1-2 0-0 1-2 10-22 toints	M. 0- 0- 3- 7- 1- 2- 0- 5- 0- 0- 0- 18- from	A 0 0 5 8 2 2 0 6 0 0 0 2 3	0 2 3 2 1 4 2 5 1 4 2 5 1 4 1 2 1 3 0 2 1 0 0 0 1 4 1 2 1 0 0 0 2 1 0 0 0 2 5 1 4 2 5 1 4 1 2 5 1 4 1 2 5 1 4 1 4 2 5 1 4 1 4 1 4 1 4 1 4 1 4 1 4 1 4 1 4 1 4	n to 2 2 2 2 2 5 7 5 7 4 5 7 1 5 2 3 4 2 2 2 3 4 2 2 3 4 2 2 1 1 0 0 4 5 8 3 4 3 3 4 4 5 8 3 4 3 4 3 4 3 4 5 3 4 4 5 3 4 4 3 4 3 3 4 3 3 4 3 3 4 3 3 4 3 3 4 3 3 4 3 3 4 3 3 4 3 3 4 3 3 4 3 3 4 3 3 3 4 3 3 3 4	F PP 02 1 0 1 1 0 0 0 0 0 0 0 0 0 0 0 0 0 0	0001s 10 22 2 10 3 11 10 19 19 19	TP 7 9 16 29 3 5 2 10 2 3 0 86 15	AS 1 0 3 2 5 1 0 4 0 0 16 Te by P	TC 2 1 0 1 0 1 0 1 0 0 2 8 echr eric	ST 1 0 2 4 1 1 0 0 1 0 1 0 1 0 1 0 1 0 1 0 1 0 1 0 0 1 0 0 1 0 0 1 0 0 1 0 0 0 0 1 0 0 0 0 0 0 0 0 0 0 0 0 0	Bic ss 0 0 0 0 1 1 1 1 0 0 0 1 1 1 0 0 0 0 1 1 1 5 Foul Scrint Foul Scrint Foul Scrint S	Is:N ocks BA 0 0 0 0 0 0 1 1 0 0 0 1 1 3 Is:N N 1 1 0 0 0 0 0 0 0 0 0 0 0 0 0	+/- 33 24 42 33 29 21 11 24 12 6 47	Dead Shoot 1# 50% 3PT% FT% 2rd F0% 3PT% FT% 4 th 50% 3PT% FT% GM F0% 3PT% FT%	Ball Rebs ing By Pc 10-16 5-7 4-5 6-16 1-5 2-3 6-13 1-2 5-5 7-17 3-8 7-10 29-62 10-22 18-23	ariod 62.5% 71.4% 80% 37.5% 20.0% 66.7% 66.7% 66.7% 46.2% 50.0% 100% 41.2% 37.5% 70% 76% 45.5% 78.3%
NO. 3 14 1 10 12 5 21 32 44 34 Tota Bigg Bes	Name Kinde McKinney Tahyna Wyatt Sabriah Hannes Haryne Hoxerd Annarda Paschal Biar Gisen Ogent Anyagaligo Jadda Roper In Be est lead 0 (1 ⁴⁴ 100	F G G G	Min 23:31 20:48 31:40 32:00 21:30 19:52 12:23 23:08 08:23 06:45 06:45	FG B-A 3-5 4-8 5-8 5-8 10-18 1-4 1-6 1-3 2-6 1-1 1-3 1-1 1-3 1-1 1-3 1-1 1-1	3P MA 1-2 1-1 3-4 2-7 0-0 1-2 0-0 1-2 0-0 1-2 0-0 1-2 10-22 10-22	M- 0- 0- 3- 7- 1- 2- 0- 5- 0- 0- 0- 18- 18-	A 0 0 5 8 2 2 2 0 6 0 0 0 2 3	0 2 3 2 1 4 2 5 1 4 2 5 1 4 1 2 5 1 4 1 2 5 1 4 1 2 1 3 3 0 2 1 1 0 0 0 1 4 1 1 2 1 1 1 2 1 1 1 2 1 1 1 2 1 1 1 2 1 1 1 2 1 1 1 2 1 1 1 2 1 1 1 2 1 1 1 2 1 1 1 2 1 1 1 2 1 1 1 2 1 1 1 2 1 1 1 1 2 1 1 1 2 1 1 1 1 2 1 1 1 1 2 1 1 1 1 2 1 1 1 1 2 1 1 1 1 1 2 1 1 1 1 1 2 1	n to 2 2 2 2 2 5 7 5 7 4 5 7 1 5 2 3 4 2 2 2 3 4 2 2 3 4 2 2 1 1 0 0 4 5 8 3 4 3 3 4 4 5 8 3 4 3 4 3 4 3 4 5 3 4 4 5 3 4 4 3 4 3 3 4 3 3 4 3 3 4 3 3 4 3 3 4 3 3 4 3 3 4 3 3 4 3 3 4 3 3 4 3 3 4 3 3 3 4 3 3 3 4	F PF 0 2 1 0 2 1 1 0 0 0 0 0 0 0 0 0 0 0 0 0	ouls	TP 7 9 16 29 3 5 2 10 2 3 0 86 15	AS 1 0 3 2 5 1 0 4 0 0 16 Te	TC 2 1 0 1 0 1 0 1 0 0 2 8 echr eric	st 1 0 2 4 1 1 0 0 1 0 0 1 0 0 1 0 0 1 0 0 1 0 0 1 0 0 1 0 0 1 0 0 0 1 0 0 0 1 0 0 0 0 1 0	Bic ss 0 0 0 0 1 1 1 1 0 0 0 1 1 1 0 0 0 0 1 1 1 5 Foul Scrint Foul Scrint Foul Scrint S	Is:N ocks BA 0 0 0 0 0 0 1 1 0 0 0 1 1 3 Is:N N 1 1 0 0 0 0 0 0 0 0 0 0 0 0 0	+/- 33 24 42 33 29 21 11 24 12 6 47	Dead Shoot 1# 50% 3PT% FT% 2rd F0% 3PT% FT% 4 th 50% 3PT% FT% GM F0% 3PT% FT%	Ball Rebs ing By Pc 10-16 5-7 4-5 6-16 1-5 2-3 6-13 1-2 5-5 7-17 3-8 7-10 29-62 10-22 18-23	ariod 62.5% 71.4% 80% 37.5% 20.0% 66.7% 66.7% 66.7% 46.2% 50.0% 100% 41.2% 37.5% 70% 76% 45.5% 78.3%
NO. 3 14 1 10 12 5 21 32 44 34 Totz Bigg Bes	Name Kefe McKinney Tatyana Wyatt Sabria Hanes Rhyne Howard Annarda Paschal Bia' Green Ogech Aryagaigto Jadia Roger In Be Eest lead 0,11 ⁴¹ 0,01 ⁴¹	F G G G 0) 4	Min 23:31 20:48 31:40 32:00 21:30 19:52 12:23 23:08 08:23 06:45 06:45	FG M-A 3-5 4-8 5-8 10-18 1-4 1-6 1-3 2-6 1-1 1-3 29-62	3P MA 1-2 1-1 3-4 2-7 0-0 1-2 0-0 1-2 0-0 1-2 0-0 1-2 10-22 10-22 10-22	0- 0- 3- 7- 1- 2- 0- 5- 0- 5- 0- 0- 18- 18- from	A 0 0 5 8 2 2 0 6 0 0 0 2 3 2 3	0 2 3 2 1 4 2 5 1 4 2 5 1 4 1 2 5 1 4 1 2 5 1 4 1 2 1 3 3 0 2 1 1 0 0 0 1 4 1 1 2 1 1 1 2 1 1 1 2 1 1 1 2 1 1 1 2 1 1 1 2 1 1 1 2 1 1 1 2 1 1 1 2 1 1 1 2 1 1 1 2 1 1 1 2 1 1 1 2 1 1 1 2 1 1 1 1 2 1 1 1 2 1 1 1 1 2 1 1 1 1 2 1 1 1 1 2 1 1 1 1 2 1 1 1 1 1 2 1 1 1 1 1 2 1	n to 2 2 2 2 4 5 7 1 5 5 7 1 5 2 3 4 2 2 2 1 1 0 0 1 0 0 1 1 0 0 0 1 0 0 1 1 5 4 5 8 35 3 4 1 2 0 1 0 0 0 1 1 1 0 2 2 3 3 4 1	F PF 02211 01110000000000000000000000000000	0001s 10 22 2 10 3 11 10 19 19 19	TP 7 9 16 29 3 5 2 10 2 3 0 86 10 86 11 86	AS 1 0 3 2 5 1 0 4 0 0 16 Te by P 13	TC 2 1 0 1 0 1 0 1 0 1 0 1 0 2 8 echr echr 3 1	ST 1 0 2 4 1 1 0 0 1 0 1 0 1 0 1 0 1 0 1 0 1 0 1 0 1 0 1 0 1 0 0 1 1 0 0 1 0 0 1 0 0 1 0 0 0 1 0 0 0 0 0 0 0 0 0 0 0 0 0	Blc ss 0 0 0 0 0 0 0 1 1 1 1 1 0 0 0 0 0 0 0 0 0 0 0 0 0	ls::N ocks 0 0 0 0 0 0 0 1 1 0 0 0 1 1 0 0 0 1 1 0 0 0 0 1 1 0 0 0 0 0 0 0 0 0 0 0 0 0	+/- 33 24 42 33 29 21 11 24 12 6 47	Dead Shoot 1# 50% 3PT% FT% 2rd F0% 3PT% FT% 4 th 50% 3PT% FT% GM F0% 3PT% FT%	Ball Rebs ing By Pc 10-16 5-7 4-5 6-16 1-5 2-3 6-13 1-2 5-5 7-17 3-8 7-10 29-62 10-22 18-23	ariod 62.5% 71.4% 80% 37.5% 20.0% 66.7% 66.7% 66.7% 46.2% 50.0% 41.2% 37.5% 70% 46.8% 70% 45.5% 78.3%

EWS		
	Kentucky 79, Samford 49 - FINAL	
Dec. 8,	, 2019 • Lexington, Ky. (Memorial Colise	eum)
NCAA	Official Basketsal Bior Score, Final Caren Time: 200 MJ Samford at Kentucky Care Duralismi 1, 200 12011/3 Mannail Caleuru, Langton 2019-20 Women's Baskattal Officiale: Doug Vietrit, Mary Broka, Darren McCure	
Samford - 49	Record: 3-8	
	Min MA MA MA OR DR TOT PF FD AS TO ST Blocks +/- Shooting By Period	
45 Natalie Armstrong	Min M-A M-A M-A OR DR TOT PF FD	
3 Shauntai Battle	G 29:34 3-7 3-3 0-0 0 2 2 2 1 9 3 0 0 0 1 -23 FT% 0-0 0%	
11 Paige Serup	G 24:13 3-3 2-2 0-0 0 0 0 1 0 8 2 2 0 0 0 -11 2nd FG% 2-13 15.4%	
12 Charity Brown 25 Sarah Myers	G 31:30 1·3 0·1 0·0 1 3 4 3 0 2 8 7 0 0 0 1·5 3PT% 0.4 0.0% G 31:53 3·9 1·4 0·4 1 5 6 2 3 7 0 2 0 0 1 -24 FT% 2.4 50%	
32 Olivia Crozer	G 31:53 3-9 1-4 0-4 1 5 6 2 3 7 0 2 0 0 1 -24 FT% 2.4 50% 21:36 2-7 0-1 2-2 0 3 3 1 2 6 0 1 0 0 2 -24 3 rd FG% 7.14 50.0%	
15 Ta'Naisha Hill	13:26 0-2 0-2 5-6 0 0 0 1 3 5 0 1 0 0 0 -16 3PT% 2.3 66.7%	
21 Katie Allen	11:54 0-2 0-2 0-0 0 1 1 1 1 0 0 0 0 1 0 -12 FT% 0-2 0%	
35 Samantha Fitzgerald 4 Audra Leipold	09:48 2-3 1-2 0-0 0 2 2 1 2 5 0 1 0 0 0 -9 4th FG% 3-7 42.9% 03:51 0-1 0-0 0-0 0 1 1 2 0 0 0 3 0 0 0 -6	
4 Audra Leipoid 33 Makaila Woolard	20005 0.0 0.0 1.1 0 0.1 0 0.1 0 0.0 3P1% 1.4 25.0%	
Team	2 2 4 0 0 GM FG% 17.46 37.0%	
Totals	17-46 7-19 8-16 5 21 26 16 16 49 16 18 1 1 4 -30 3PT% 7-19 36.8%	
	Technical Fouls::NONE FT% 8-16 50.0%	
Kentucky - 79	Dead Ball Rebounds: 5, 2 Record: 9-0	
	FG 3P FT Rebounds Fouls TD AR TO RT Blocks , Shooting By Period	
NO. Name	Min M-A M-A M-A OR DR TOT PF FD BS BA 1 st FG% 8-15 53.3%	
3 KeKe McKinney 14 Tatvana Wyatt	F 26:07 3-5 1-2 0-0 1 2 3 1 0 7 3 2 1 2 0 21 3PT% 69 66.7% F 12:22 0-2 0-0 0-0 0 2 2 4 2 0 1 1 0 1 0 17 FT% 0-0 0%	
1 Sahrina Haines	G 2954 3-10 2-6 4-4 1 3 4 2 2 12 1 3 2 0 0 10 2nd FG% 9-14 64.3%	
10 Rhyne Howard	G 31:13 11-19 5-8 3-4 1 5 6 1 5 30 3 1 3 0 1 19 3PT% 0.3 0.0%	
12 Amanda Paschal	G 21:58 4-6 0-1 1-2 1 3 4 1 1 9 5 1 0 0 0 21 FT% 1-4 25% 20:57 4-6 1-2 0-0 1 3 4 2 0 9 1 0 1 0 0 19 eff 56% 7.14 50.00	
5 Blair Green 21 Ogechi Anyagaligbo		
32 Jaida Roper	18:22 3-4 0-0 0-5 2 3 5 2 4 6 0 0 2 1 0 6 3PT% 2.5 40.0% 28:45 1-4 1-3 0-0 0 6 6 1 2 3 7 1 1 0 0 23 FT% 3.5 60%	
34 Emma King	10:22 1-1 1-1 0-0 0 0 0 2 0 3 2 1 0 0 0 14 4th FG% 6-14 42.9%	
Team	1 0 1 0 0 3PT% 3.6 50.0%	
Totals	30-57 11-23 8-15 8 27 35 16 16 79 23 10 10 4 1 30 FT% 4-6 66.7%	
	Technical Fouls::NONE GM FG% 30-57 52.6% 3PT% 11-23 47.8%	
	FT% 8-15 53.3%	
	Dead Ball Rebounds: 3, 0	
SAM		
Biggest lead 1 (1 st 3.2	132) 31 (4 th 2:05) Turnovers 10 21 1st[2nd]3rd 4th TOT	
Best Scoring Run 6(1 st 6:2		
Lead Changes Times Tied	4 Second Chance 2 11	
Times Tied Time with Lead 00:45		
00.43		

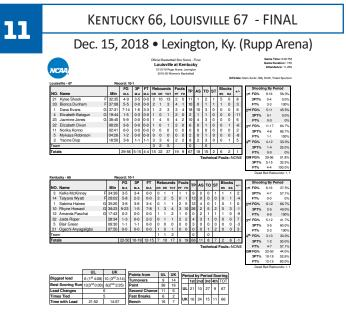
😎 LIVESTATS

Notables: Kentucky ended the first quarter with a 29-9 lead, marking the most points it has scored in the first quarter of a game this season and the second most scored in any quarter this season ... UK has scored 80 or more points in three straight games for the first time since the 2015-16 squad accomplished the feat five straight times in late November and early December of 2015.



😓 LIVESTATS

Notables: It was a game of runs in the first quarter. Kentucky started with a 9-0 run hitting three straight 3s to start the game (two by Howard and one by Haines) but Samford followed with a 12-2 run to a 12-11 lead. UK ended the quarter on a 11-2 run to take a 22-14 lead after the first stanza... UK recorded a season-best 23 assists in the game and have recorded 20 or more assists in two of its last three games.



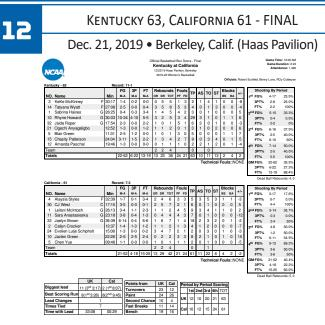
😞 LIVESTATS

Notables: UK scored 32 points in the first quarter which was UK's most in any quarter this season ... Jaida Roper scored a career high and game-best 30 points in the game ... She finished 12-of-13 from the field, which is the third best field-goal percentage by a player in a single game in program history ... Kentucky scored a season high 91 points in the game, while its 55-point margin was its largest of the season.

Notables: UK took its biggest lead of the game at 55-45 with 3:14 to go in the third quarter, but Uoft responded by ending the quarter on a 13-0 run ... Uoft's 13 straight points was the most consecutive opponent points UK has allowed this season ... The run continued in the fourth quarter to 17-2 giving UofL a 62-57 lead with 5:21 to go in the game ... Louisville had 67 points in the game, which is the most points UK has allowed an opponent this season.

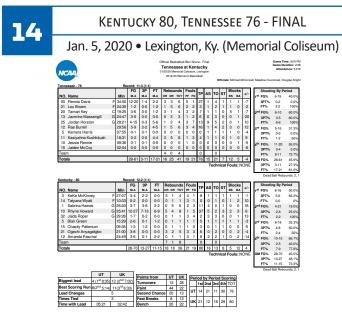
😓 LIVESTATS





😓 LIVESTATS

Notables: Kentucky was up 55-44 with 4:57 left in the game but Cal answered with a 17-6 run to tie the game 61-61 with 9.0 seconds remaining ... Howard hit a jumper with just over :03 remaining to win the game. UK hit six 3s in the game, ending a streak of four straight games with 10 or more 3s made ... Kentucky went 5-of-5 from the free throw line in the fourth quarter to help seal the win.



SIVESTATS

Notables: Howard's 37 points is the most a UK player has ever scored against Tennessee ... Kentucky started the third quarter on a 11-0 run to take back control of the game and after backto-back Rhyne Howard 3s, UK had a 50-37 lead with 3:13 to go in the third quarter ... Kentucky is 5-0 this season when it scores 80 or more points ... Howard is the fifth player in program history to score 37 or more points in a game.

2019-20 GAME REVIEWS

13

KENTUCKY 72, SOUTH CAROLINA 99 - FINAL

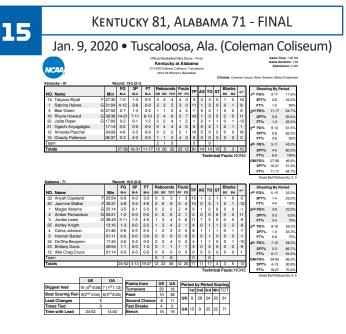
Jan. 2, 2020 • Columbia, S.C. (Colonial Life Arena)

Official Basketball Box Score -- Game Totals -- Final Statistics Kentucky vs South Carolina 01/02/20 7 p.m. at Columbia, S.C./Colonial Life Arena

Kentucky 72

Ke	ntucky 72															
			Tot	al	3-Ptr		Ret	ooun	ds							
**	Player		FG-F	GA	FG-FGA	FT-FTA	Off	Def	Tot	PF	TP	Α	то	Blk	Stl	Min
03	McKinney, KeKe	f	3-	5	1-2	0-0	5	1	6	4	7	1	2	0	0	36
14	Wyatt, Tatyana	f	0-	4	0-1	0-0	2	0	2	5	0	1	1	0	0	15
01	Haines, Sabrina	9	0-	3	0-1	0-0	1	0	1	2	0	0	0	0	0	17
10	Howard, Rhyne	9	8-:	17	4-8	8-11	3	3	6	4	28	2	6	1	1	37
32	Roper, Jaida	q	2-	4	0-0	3-4	0	1	1	3	7	0	3	0	1	25
05	Green, Blair		1-	7	0-3	0-0	0	1	1	1	2	1	0	0	1	15
12	Paschal, Amanda		4-	6	1-1	4-4	0	0	0	4	13	1	1	0	3	30
15	Patterson, Chasity		5-3	12	1-5	4-4	0	1	1	1	15	2	1	0	3	25
	Team						0	2	2		-					
	Totals		23-	58	7-21	19-23	11	9	20	24	72	8	14	1	9	200
1st	3FG %: 2-7 28.6%	7-17 2-4	41.2 50.0	%	3rd: 5-10 2-5	40.0%	4th:	7-1	2	6.7% 0.0%	Gami	2: 23 7-:	21	39.7% 33.3%	B	eadball ebounds
	FT %: 2-2 100.0%	0-1	0.0	%	12-1	3 92.3%		5-7	7	1.4%		19	23	82.6%		4
So	uth Carolina 99															
			Tot		3-Ptr		Ret	ooun	ds .							
22	Player		FG-F	GA	FG-FGA	FT-FTA	Off	Def	Tot	PF	TP	Α	то	Blk	Stl	Min
04	BOSTON, Aliyah	f	5-	7	0-0	4-4	4	2	6	1	14	2	1	1	0	23
21	HERBERT HARRIGAN,	f	3-	5	0-1	2-2	0	3	3	3	8	0	2	0	0	22
01	COOKE, Zia	9	6-3	12	1-1	2-2	1	2	3	2	15	4	0	0	2	29
12	BEAL, Brea	9	7-:	11	0-0	1-4	3	2	5	3	15	1	2	1	3	23
52	HARRIS, Tyasha	q	4-	8	0-1	2-2	1	4	5	2	10	3	4	0	0	26
00	THOMPSON, Olivia		0-	0	0-0	0-0	0	0	0	0	0	0	1	0	0	1
03	HENDERSON, Destann	ni	1-	4	0-2	2-4	0	1	1	1	4	8	3	0	3	23
05	SAXTON, Victaria		2-	2	0-0	7-8	0	4	4	2	11	0	0	0	1	19
15	AMIHERE, Laeticia		6-	8	0-1	2-3	2	2	4	2	14	1	0	1	0	17
24	GRISSETT, LeLe		2-	2	0-0	4-4	1	2	3	3	8	0	0	0	0	15
32	WESOLEK, Elysa		0-	0	0-0	0-0	0	0	0	1	0	0	0	0	0	2
	Team						5	1	6							
	Totals		36-	59	1-6	26-33	17	23	40	20	99	19	13	3	9	200
				. '												eadball
150	3FG %: 1-2 50.0%	10-17 0-2	58.8	%	3rd: 8-14 0-2	0.0%	4th:	8-1	i 1	1.5% 0.0%	Gami	2: 36	6	61.0% 16.7%		ebounds
	FT %: 3-4 75.0%	5-6	83.3	%	14-1	7 82.4%		4-€	6	6.7%		26	33	78.8%		4,1
Offic	cials: Tina Napier, Angelica S	Suffrei	٦, Kev	rin Pe	thtel											
	nnical fouls: Kentucky-Pasch	al, An	nanda	. Sou	th Caroli	na-COOK	E, Zia									
Atte	ndance: 12261															
Sco	re by periods	1st	2nd	3rd	4th	Total										
	itucky	12	16	24	20	72										
Sou	th Carolina	24	25	30	20	99										

Notables: This was the first time that Kentucky has allowed 90 or more points since Baylor scored 90 on Nov. 30, 2017 ... Kentucky scored 72 points, which is its most points scored on the road this season. The previous high was 63 against Cal ... The 72 points were the most that South Carolina has allowed an opponent this season ... The Gamecocks shot 61.0 percent from the field in the game, which is their highest percentage from the field in a game this season



😓 LIVESTATS

Notables: The Wildcats hit 16 3s in the game, which is the most 3s hit in a game in program history for UK ... Sophomore guard Rhyne Howard scored a school-record tying 43 points in the game ... Howard's 14 field-goals made were the most for a UK player since Makayla Epps hit 18 field goals against Mississippi State in 2015 ... Howard is the first UK player ever with 25 or more points in five straight games and 37+ in consecutive games.

51

KENTUCKY

1(5

	K	ΕN	τι	JC	KY	(65	j,	F	L	01	RI	D	A	2	15	- F	IN	Αl	-
Jan. 1	12, 2	202	20	•	G	ai	ne	29	sv	ill	e	, F	=l;	a.	. (0	ʹСοι	nn	ell	Center
NCAA				01/120	C 20 Exacte	K Ich Are	I Baske entuc ena at Si 219-20 V	ky sphe	at Fl	orid: Corne	a I Certe	r, Gair	wy					Game Di Attens	dance: 1,	55 51
Kentucky - 65			cord: 1													Officia	ls: Eric Brewton	n, Eric Bak	er, Eric K	sch
Centucky - 65		ne	FG	3P	FT	Re	boun	ds	Fou	ь т	AS	-	ST	Blo	ocks		Shooti	ing By P	eriod	7
NO. Name		Min	M-A	M-A	M-A		DR T		PF 1	° ''			51	85		+/-	1 st FG%	4-17	23.55	-
14 Tatyana Wyatt	F		0-9	0-1	0-0	2		7	2			0	0	0	0	5	3PT%	2.9	22.25	<u> </u>
1 Sabrina Haines			4-6	2.3	2.2	0		4	3			1	3	0	1	22	FT%	3-4	759	
5 Blair Green 10 Rhyne Howard	G		1-11 8-14	0-5	0-0	3		4 6		0 2		0	0	0	0	-1	2 nd FG%	5-17	29.41	
	I G		8-14			2		2	3			1	2	0	1	18	3PT%	2-6	33.35	
32 Jaida Roper 12 Amanda Pasch		20:43 22:44	1-5	0-2	0-0	1		2		4 6		0	2	0	0	14	FT% a rd FG%	3.4	75%	
15 Chasity Patters		28-23	7-14	3.7	3-4	3		6		3 20		0	4	0	0	21	3 ¹⁰ FG%	4-16 0-2	25.05	
		24:54	0-3	0-0	1.2	2		4	3		0	1	2	0	0	15	SPT% ET%	6-7	85.75	
					0-0							0	0	0	0	0	ath EQ%	9-20	45.05	
21 Ogechi Anyaga 34 Emma King																				
21 Ogechi Anyaga 34 Emma King Team		01:51	0-1	0-1	0-0	0		0	0	0 0		1					20716	2.7	20.01	
34 Emma King		01:51			15-18	3	1	4	0	0		1	15	1	2	20	3PT% FT%	2.7	28.65	
34 Emma King Team		01:51				3	1	4		0	5 7	1 6				20 IONE	GM FG% 3PT% FT%	3-3 22-70 6-24 15-18	1009 31.49 25.09 83.39	
34 Emma King Team			22-70	6-24	15-18	3 19	1 19 3	4	17	6 6	5 7	1 6		Foul	ls:N		FT% GM FG% 3PT% FT% Dead	3-3 22-70 6-24 15-18 Ball Reb	1009 31.49 25.09 83.39 ounds: 2	
34 Emma King Team Totals		Re	22-70	6-24 1-6 (2-2 3P	15-18	3 19 Ret	1 19 3	4 18	17	0 6 6	5 7	1 6 echn		Foul	ils::N		FT% GM FG% 3PT% FT% Dead Shooti	3-3 22-70 6-24 15-18 Ball Reb	1009 31.49 25.09 83.39 ounds: 2 eriod	
34 Emma King Team Totals	F	Re	22-70	6-24 1-6 (2-2 3P M-A	15-18 FT M-A	3 19 Retor	1 19 3	4 18	17 1 Foul:	0 6 65	5 7 T	1 6 echn	ical ST	Foul Blor BS	IS:N	+/•	FT% GM FG% 3PT% FT% Dead	3-3 22-70 6-24 15-18 Ball Reb	1009 31.49 25.09 83.39 ounds: 2	
34 Emma King Team Totals	F	Re	22:70 cord: 1 FG M-A	6-24 1-6 (2-2 3P	15-18	3 19 Reb on 1	1 19 3	4 18	17 1 Foul:	0 6 6	5 7 T	1 6 echn	ical	Foul	ils::N		FT% GM FG% SPT% FT% Dead Shooti 1 st FG%	3-3 22-70 6-24 15-18 Ball Reb ing By Pr 6-10	1009 31.49 25.09 83.39 ounds: 2 eriod 60.09	•
34 Emma King Team Totals Florida - 45 NO. Name 12 Zada Williams 1 Kiara Smith	G	Re Min 23:24	22-70 cord: 1 FG M-A 1-2	6-24 1-6 (2-2 3P M-A 0-0	15-18 FT M-A 3-7	3 19 Ret on 1 1 0	1	4 18	Foul:	0 6 6 5 16	5 7 T AS 0	1 6 echn TO 2	st 0	Foul Blor BS 0	ils:N icks BA 0	+/- -5	FT% GM FG% 3PT% FT% Dead Shooti 1 st FG% 3PT%	3-3 22-70 6-24 15-18 Ball Reb ing By P 6-10 0-1	1009 31.49 25.09 83.39 ounds: 2 eriod 60.09 0.09	
34 Emma King Team Totals Florida - 45 NO. Name 12 Zada Williams 1 Kiara Smith 3 Lavender Brigg 14 Kristina Moore	چ G	Re Min 23:24 35:28 33:20 19:06	22-70 cord: 1 FG M-A 1-2 7-12 1-8 2-6	6-24 1-6 (2-2 3P M-A 0-0 1-2 0-2 1-3	15-18 FT M-A 3-7 1-1 0-0 0-0	3 19 0 1 0 0 0	1 19 3 19 3 5 5 5	4 18	Foul: pr n 2 7 2 1 3 2 3 1	0 6 6 5 16 2 5	AS 0 2 0 1	1 6 echn 2 6 7 1	ST 0 0 0	Bloo BS 0 0 0 0	ecks BA 0 0 1	*/* -5 -16	571% FT% 3PT% FT% Dead 3hooti 1# FG% 3PT% FT%	3-3 22-70 6-24 15-18 Ball Reb ing By P 6-10 0-1 0-1	1009 31.49 25.09 83.39 ounds: 2 eriod 60.09 0.09 0.09	0 0
34 Emma King Team Totals Florida - 45 NO. Name 12 Zada Williams 1 Kiara Smith 3 Lavender Brigg 14 Kirstina Moore 15 Nina Rickards	G ≇ G G	Re 23:24 35:28 33:20 19:06 28:20	22:70 FG M-A 1:2 7-12 1:8 2:6 2:6	6-24 1-6 (2-2 3P M-A 0-0 1-2 0-2 1-3 0-1	15-18 FT M-A 3-7 1-1 0-0 0-0 1-2	3 19 Ret 0 1 0 0 0 0	1 19 3 19 3 00und 08 TO 4 5 5 5 2 2 3 3 1 1	4 88 7 7	Foul: pr m 2 7 2 1 3 2 3 1 1 2	0 6 6 5 16 2 5 5	AS 0 2 0 1 0	1 6 echn 2 6 7 1 3	st 0 0 0	Blos 85 0 0 0 0 0 0	0 0 0 0 0 0	+/- -5 -16 -18 -9 -14	571% GM FG% 397% FT% Dead Shooti 1# FG% 397% FT% 2nd FG%	3.3 22.70 6.24 15.18 Ball Reb 6.10 0.1 0.1 4.13	1009 31.49 25.09 83.39 ounds: 2 eriod 60.09 0.09 01 30.89	0 0
34 Emma King Team Totals Rorida - 45 NO. Name 12 Zada Willams 1 Kiran Smån 3 Lavender Brigg 14 Kristina Moore 15 Nina Rickards 11 Emanualy de O	G ≇ G G	Re 23:24 35:28 33:20 19:06 28:20 14:50	22:70 FG M-A 1-2 7-12 1-8 2-6 2-6 0-1	6-24 1-6 (2-2 3P M-A 0-0 1-2 0-2 1-3 0-1 0-0	15-18 FT M-A 3-7 1-1 0-0 0-0 1-2 0-0	3 19 000 1 1 0 0 0 0 0 0	1 19 3 19 3 00 und 0 7 10 4 5 5 5 2 2 3 3 1 1 5 5	4 18 18	Foul: Foul: PF PI 2 7 2 1 3 2 3 1 1 2 1 1	0 6 6 5 16 2 5 5 0	AS 0 2 0 1 0 0	1 6 echn 2 6 7 1 3 0	5T 0 0 0 0	Blos 85 0 0 0 0 0 1	cks BA 0 0 1 0 0	+/- -5 -16 -18 -9 -14 -8	511% GM FG% 3PT% FT% Dead Shooti 1# FG% 3PT% FT% 2nd FG% 3PT%	3.3 22.70 6.24 15.18 Ball Reb 6-10 0.1 0.1 4.13 1.4	1009 31.49 25.09 83.39 ounds: 2 eriod 60.09 0.09 09 30.89 25.09	•
34 Emma King Team Totals Rorida - 45 NO. Name 12 Zoda Wilams 1 Kiara Smith 3 Luvender Rigg 14 Kristina Moore 15 Nina Rickards 11 Emanuely de O 2 Antel Johnson	G gs G G Diveira	Re 23:24 35:28 33:20 19:06 28:20 14:50 19:22	22:70 FG M-A 1-2 7-12 1-8 2-6 2-6 0-1 4-6	6-24 1-6 (2-2 3P M-A 0-0 1-2 0-2 1-3 0-1 0-0 0-2	15-18 FT M-A 3-7 1-1 0-0 0-0 1-2 0-0 2-2	3 19 08 1 0 0 0 0 0 0 0 0 0	1	4 18	Foul: Foul: PF n 2 7 2 1 3 2 3 1 1 2 1 1 3 2	0 6 6 5 16 2 5 5 5 0 10	AS 0 2 0 1 0 0 1	1 6 echn 2 6 7 1 3 0 4	ST 0 0 0 0 0 1	Blor 8 0 0 0 0 0 1 1	ecks BA 0 0 1 0 0 0 0 0	+/- -5 -16 -18 -9 -14 -8 -9	57% GM FG% 3PT% FT% Dead 3PT% FT% 2nd FG% 3PT% 57% 3 rd FG% 3PT%	3-3 22-70 6-24 15-18 Ball Reb 6-10 0-1 0-1 0-1 4-13 1-4 2-3 4-10 1-2	1009 31.49 25.09 83.39 eriod 60.09 0.09 0.09 30.89 25.09 66.79 40.09 50.09	0 0 0
34 Emma King Team Totals NO. Name 12 Zada Wiliams 1 Kiara Smith 3 Lavender Brigg 14 Kristina Moore 15 Nina Rekards 14 Emanuely de O 32 Antel Johnson 44 Paige Robinsor	G gs G G Diveira n	Re 2324 3528 3320 19:06 28:20 14:50 19:22 08:53	22-70 FG M-A 1-2 7-12 1-8 2-6 2-6 0-1 4-6 0-0	6-24 1-6 (2-2 3P M-A 0-0 1-2 0-2 1-3 0-1 0-0 0-2 0-0 0-2 0-0	15-18 FT M-A 3-7 1-1 0-0 1-2 0-0 2-2 0-0	3 19 08 1 0 0 0 0 0 0 0 0 2	1 19 3 19 3 5 5 5 2 2 3 3 1 1 5 5 5 5 2 4	4 18	Foul: Foul: Front: 1 2 7 2 1 3 2 1 1 3 2 1 1 3 2 1 1 1 2 1 1	0 6 6 5 16 2 5 5 0 10 0 0	AS 0 2 0 1 0 0 1 0 0	1 6 echn 2 6 7 1 3 0 4 0	ST 0 0 0 0 0 0 1	Bloo 85 0 0 0 0 0 1 1 0	ecks BA 0 0 1 0 0 0 0 0 0 0 0	+/- -5 -16 -18 -9 -14 -8 -9 -11	57% GM FG% 3PT% FT% Dead 3PT% 3PT% 2rd FG% 3PT% 3rd FG% 3PT% FT%	3-3 22-70 6-24 15-18 Ball Reb 6-10 0-1 0-1 0-1 4-13 1-4 2-3 4-10 1-2 2-4	1009 31.49 25.09 83.39 ounds: 2 eriod 60.09 0.09 0.09 30.89 25.09 68.79 40.09 50.09 50.9	0
34 Emma King Team Totals No. Name 12 Zada Wilams 1 Kira Smith 3 Lavende Rigg 14 Kristina Moore 15 Nina Rickards 11 Emanuely do O 2 Artel Johnson 44 Paige Robinson 22 Brylee Bartram	G gs G G Diveira n	Re 23:24 35:28 33:20 19:06 28:20 14:50 19:22 08:53 15:26	22-70 FG M-A 1-2 7-12 1-8 2-6 2-6 0-1 4-6 0-0 0-0	6-24 1-6 (2-2 3P M-A 0-0 1-2 0-2 1-3 0-1 0-0 0-2 0-0 0-0 0-0	15-18 FT M-A 3-7 1-1 0-0 1-2 0-0 2-2 0-0 0-0	3 19 00 1 1 0 0 0 0 0 0 0 0 0 0 0 0 0 0 0 0	1 19 20 00 19 2 5 5 5 5 5 5 5 5 5 5 5 5 5	4 18	Foul: Foul: Fr n 2 7 2 1 3 2 1 1 3 2 1 1 0 0	0 6 6 5 16 2 5 5 0 10 0 0 0	AS 0 2 0 1 0 0 1 0 1 0 1	1 6 echn 2 6 7 1 3 0 4 0 1	ST 0 0 0 0 0 0 1 0 0 0 0 0 0 0 0 0 0 0 0	Blos 0 0 0 0 1 1 0 0 0	ecks BA 0 0 1 0 0 0 0 0 0 0 0 0 0 0 0	+/- -5 -16 -18 -9 -14 -8 -9 -11 -10	57% GM FG% 3PT% FT% Dead 3PT% 3PT% 3PT% 3PT% 3PT% 3PT% 3PT% 4 th FG%	3.3 22.70 6.24 15.18 Ball Reb 6-10 0-1 4.13 1.4 2.3 4.10 1.2 2.4 4.9	1009 31.41 25.01 83.31 ounds: 2 eriod 60.09 0.09 30.89 25.09 66.79 40.09 50.09 50.09 50.9	0 0 0
34 Emma King Team Totals NO. Name 12 Zada Wiliams 1 Kara Smith 3 Lavende Brag 14 Kristina Moore 15 Nina Rickards 15 Nina Rickards 15 Nina Rickards 15 Nina Rickards 16 Nina Rickards 16 Nina Rickards 17 Piece Bartan 25 Faith Dut	G gs G G Diveira n	Re 2324 3528 3320 19:06 28:20 14:50 19:22 08:53	22-70 FG M-A 1-2 7-12 1-8 2-6 2-6 0-1 4-6 0-0	6-24 1-6 (2-2 3P M-A 0-0 1-2 0-2 1-3 0-1 0-0 0-2 0-0 0-2 0-0	15-18 FT M-A 3-7 1-1 0-0 1-2 0-0 2-2 0-0	3 19 0 1 0 0 0 0 0 0 0 0 0 0 0 0 1	1 19 3 0000000 000 TC 4 5 5 5 5 5 5 5 5 5 5 5 5 5 5 5 2 4 0 0 0 1	4 18	Foul: Fo	0 6 65 7 7 7 7 7 7 7 7 7 7 7 7 7 7 7 7 7 7 7	AS 0 2 0 1 0 0 1 0 0	1 6 echn 2 6 7 1 3 0 4 0 1 0	ST 0 0 0 0 0 0 1	Bloo 85 0 0 0 0 0 1 1 0	ecks BA 0 0 1 0 0 0 0 0 0 0 0	+/- -5 -16 -18 -9 -14 -8 -9 -11	FT% GM FG% 3PT% FT% Dead Shooti 1** FG% 3PT% FT% 3** FT% 3** FT% 4** FG% 3PT% 5PT%	3-3 22-70 6-24 15-18 Ball Reb ing By P. 6-10 0-1 0-1 4-13 1-4 2-3 4-10 1-2 2-4 4-9 0-3	1009 31.44 25.09 83.39 ounds: 2 eriod 60.09 0.09 30.89 25.09 66.79 40.09 50.9 509 509 509	0 0 1 1 1 1 1 1 1 1 1 1 1 1 1 1 1 1 1 1
34 Emma King Team Totals Rerida - 45 NO. Name 12 Zada Williams 1 Kara Smith 3 Lavende Brägg 14 Kristina Moore 15 Nina Rickards 11 Emanuely de O 15 Nina Rickards 11 Emanuely de O 28 Artiel Johnson 44 Pääge Robinson 28 Artiel Johnson 44 Pääge Robinson 42 Brytee Bartram 25 Faith Dut	G gs G G Diveira n	Re 23:24 35:28 33:20 19:06 28:20 14:50 19:22 08:53 15:26	22-70 FG MA 1-2 7-12 1-8 2-6 2-6 2-6 0-1 4-6 0-0 0-0 1-1	6-24 1-6 (2-2 3P 5-A 0-0 1-2 0-2 1-3 0-1 0-2 1-3 0-1 0-0 0-2 0-0 0-0 0-0 0-0 0-0 0-0	15-18 FT M-A 3-7 1-1 0-0 0-0 1-2 0-0 0-0 0-0 0-0 0-0 0-0	3 19 001 1 0 0 0 0 0 0 0 0 0 0 0 0 0 0 0	1 19 20 00 00 19 2 2 2 3 3 3 1 1 5 5 5 5 5 2 4 5 5 5 5 5 5 5 5 5 5 5 5 5	4 18 17	Foul: Foul: Front:	0 6 6 5 7 7 7 7 7 7 7 7 7 7 7 7 7 7 7 7 7 7	5 7 T AS 0 2 0 1 0 0 1 0 1 0 1 0	1 6 echn 2 6 7 1 3 0 4 0 1 0 1	ST 0 0 0 0 0 0 0 0 0 0 0 0 0 0 0 0 0 0 0	Bloo BS 0 0 0 0 0 0 0 1 1 0 0 0 0 0 0 0 0 0 0 0 0 0	ecks BA 0 0 1 0 0 0 0 0 0 0 0 0 0 0 0	+/- -5 -16 -18 -9 -14 -8 -9 -11 -10 0	Shooti Shooti 1 ⁴⁴ FO% 3PT% FT% 2nd FO% 3PT% FT% 3 rd FO% 3PT% FT% 4 th FO% 3PT% FT%	3-3 22-70 6-24 15-18 Ball Reb ing By P. 6-10 0-1 0-1 4-13 1-4 2-3 4-10 1-2 2-4 4-9 0-3 3-4	1009 31.44 25.09 83.39 ounds: 2 eriod 60.09 0.9 30.89 25.09 66.79 40.09 509 509 509 509 509	· · · · · · · · · · · · · · · · · · ·
34 Emma King Team Totals NO. Name 12 Zada Wiliams 1 Kara Smith 3 Lavende Brag 14 Kristina Moore 15 Nina Rickards 15 Nina Rickards 15 Nina Rickards 15 Nina Rickards 16 Nina Rickards 16 Nina Rickards 17 Piece Bartan 25 Faith Dut	G gs G G Diveira n	Re 23:24 35:28 33:20 19:06 28:20 14:50 19:22 08:53 15:26	22-70 FG M-A 1-2 7-12 1-8 2-6 2-6 0-1 4-6 0-0 0-0	6-24 1-6 (2-2 3P 5-A 0-0 1-2 0-2 1-3 0-1 0-2 1-3 0-1 0-0 0-2 0-0 0-0 0-0 0-0 0-0 0-0	15-18 FT M-A 3-7 1-1 0-0 0-0 1-2 0-0 0-0 0-0 0-0 0-0 0-0	3 19 001 1 0 0 0 0 0 0 0 0 0 0 0 0 0 0 0	1 19 3 0000000 000 TC 4 5 5 5 5 5 5 5 5 5 5 5 5 5 5 5 2 4 0 0 0 1	4 18 17	Foul: Foul: Fr n 2 7 2 1 3 2 1 1 3 2 1 1 0 0	0 6 6 5 7 7 7 7 7 7 7 7 7 7 7 7 7 7 7 7 7 7	5 7 T AS 0 2 0 1 0 1 0 1 0 1 0 5	1 6 echn 2 6 7 1 3 0 4 0 1 0 1 2 5	ST 0 0 0 0 0 0 0 0 0 0 0 1 0 0 0 1 0 0 0	Bloo BS 0 0 0 0 0 0 0 1 1 0 0 0 2	ecks BA 0 0 0 0 0 0 0 0 0 0 0 0 0	+/- -5 -16 -18 -9 -14 -10 0	57% GM FG% 3PT% FT% Dead 3PT% FT% 3PT% FT% 3PT% FT% 3PT% FT% 3PT% FT% 3PT% SPT% SPT% SPT% SPT% SPT% SPT% SPT% S	3-3 22-70 6-24 15-18 Ball Rob 6-10 0-1 0-1 0-1 0-1 0-1 0-1 0-1 0-1 0-1	1009 31.41 25.09 83.39 ounds: 2 eriod 60.09 0.09 0.09 30.89 25.09 66.79 40.09 50.09 50.910	•
34 Emma King Team Totals Rerida - 45 NO. Name 12 Zada Williams 1 Kara Smith 3 Lavende Brägg 14 Kristina Moore 15 Nina Rickards 11 Emanuely de O 15 Nina Rickards 11 Emanuely de O 28 Artiel Johnson 44 Pääge Robinson 28 Artiel Johnson 44 Pääge Robinson 42 Brytee Bartram 25 Faith Dut	G gs G G Diveira n	Re 23:24 35:28 33:20 19:06 28:20 14:50 19:22 08:53 15:26	22-70 FG MA 1-2 7-12 1-8 2-6 2-6 2-6 0-1 4-6 0-0 0-0 1-1	6-24 1-6 (2-2 3P 5-A 0-0 1-2 0-2 1-3 0-1 0-2 1-3 0-1 0-0 0-2 0-0 0-0 0-0 0-0 0-0 0-0	15-18 FT M-A 3-7 1-1 0-0 0-0 1-2 0-0 0-0 0-0 0-0 0-0 0-0	3 19 001 1 0 0 0 0 0 0 0 0 0 0 0 0 0 0 0	1 19 20 00 00 19 2 2 2 3 3 3 1 1 5 5 5 5 5 2 4 5 5 5 5 5 5 5 5 5 5 5 5 5	4 18 17	Foul: Foul: Front:	0 6 6 5 7 7 7 7 7 7 7 7 7 7 7 7 7 7 7 7 7 7	5 7 T AS 0 2 0 1 0 1 0 1 0 1 0 5	1 6 echn 2 6 7 1 3 0 4 0 1 0 1 2 5	ST 0 0 0 0 0 0 0 0 0 0 0 1 0 0 0 1 0 0 0	Bloo BS 0 0 0 0 0 0 0 1 1 0 0 0 2	ecks BA 0 0 0 0 0 0 0 0 0 0 0 0 0	+/- -5 -16 -18 -9 -14 -8 -9 -11 -10 0	Shooti Shooti 1 ⁴⁴ FO% 3PT% FT% 2nd FO% 3PT% FT% 3 rd FO% 3PT% FT% 4 th FO% 3PT% FT%	3-3 22-70 6-24 15-18 Ball Reb ing By P. 6-10 0-1 0-1 4-13 1-4 2-3 4-10 1-2 2-4 4-9 0-3 3-4	1009 31.44 25.09 83.39 ounds: 2 eriod 60.09 0.9 30.89 25.09 66.79 40.09 509 509 509 509 509	•
34 Emma King Team Totals Rerida - 45 NO. Name 12 Zada Williams 1 Kara Smith 3 Lavende Brägg 14 Kristina Moore 15 Nina Rickards 11 Emanuely de O 15 Nina Rickards 11 Emanuely de O 28 Artiel Johnson 44 Pääge Robinson 28 Artiel Johnson 44 Pääge Robinson 42 Brytee Bartram 25 Faith Dut	G gs G G Diveira n	Re 23:24 35:28 33:20 19:06 28:20 14:50 19:22 08:53 15:26	22-70 FG MA 1-2 7-12 1-8 2-6 2-6 2-6 0-1 4-6 0-0 0-0 1-1	6-24 1-6 (2-2 3P 5-A 0-0 1-2 0-2 1-3 0-1 0-2 1-3 0-1 0-0 0-2 0-0 0-0 0-0 0-0 0-0 0-0	15-18 FT M-A 3-7 1-1 0-0 0-0 1-2 0-0 0-0 0-0 0-0 0-0 0-0	3 19 001 1 0 0 0 0 0 0 0 0 0 0 0 0 0 0 0	1 19 20 00 00 19 2 2 2 3 3 3 1 1 5 5 5 5 5 2 4 5 5 5 5 5 5 5 5 5 5 5 5 5	4 18 17	Foul: Foul: Front:	0 6 6 5 7 7 7 7 7 7 7 7 7 7 7 7 7 7 7 7 7 7	5 7 T AS 0 2 0 1 0 1 0 1 0 1 0 5	1 6 echn 2 6 7 1 3 0 4 0 1 0 1 2 5	ST 0 0 0 0 0 0 0 0 0 0 0 1 0 0 0 1 0 0 0	Bloo BS 0 0 0 0 0 0 0 1 1 0 0 0 2	ecks BA 0 0 0 0 0 0 0 0 0 0 0 0 0	+/- -5 -16 -18 -9 -14 -10 0	57% GM FG% 397% FT% Dead 397% 397% 397% 397% 397% 397% 397% 397% 397% 397% 397% 397% 397%	3-3 22-70 6-24 15-18 Ball Reb 6-10 0-1 0-1 0-1 0-1 0-1 1-2 2-3 4-10 1-2 2-4 4-9 0-3 3-4 18-42 2-10	100 31.41 25.01 83.31 60.01 0.01 0.01 0.01 0.01 0.01 0.01 0.	•
34 Emma King Team Totals Rerida - 45 NO. Name 12 Zada Williams 1 Kara Smith 3 Lavende Brägg 14 Kristina Moore 15 Nina Rickards 11 Emanuely de O 15 Nina Rickards 11 Emanuely de O 28 Artiel Johnson 44 Pääge Robinson 28 Artiel Johnson 44 Pääge Robinson 42 Brytee Bartram 25 Faith Dut	G gs G G Diveira n	Re 23:24 35:28 33:20 19:06 28:20 14:50 19:22 08:53 15:26	22-70 ord: 1 FG M-A 1-2 7-12 1-8 2-6 0-1 4-6 0-0 0-0 1-1 18-42	6-24 1-6 (2-2 3P M-A 0-0 1-2 0-2 0-0 0-0 0-0 0-0 0-0 0-0 2-10	15-18 FT M-A 3-7 1-1 0-0 0-0 2-2 0-0 0-0 0-0 0-0 7-12	3 19 0 0 0 0 0 0 0 0 0 0 0 0 0 0 0 0 0 0	0000000 00000000000000000000000000000	4 18 5 7 7	Foul: Front:	0 6 6 5 16 2 5 5 16 2 5 5 0 10 0 0 2 0 7 45	AS 0 2 0 1 0 1 0 1 0 5 T	1 6 echn 2 6 7 1 3 0 4 0 1 2 5 echn	ST 0 0 0 0 0 0 0 0 0 0 0 0 0 0 0 0 0 0 0	Bloo Bloo 0 0 0 0 1 1 0 0 1 1 0 0 1 1 5 Foul	ecks BA 0 0 0 0 0 0 0 0 0 0 0 0 0	+/- -5 -16 -18 -9 -14 -10 0	57% GM FG% 397% FT% Dead 397% 397% 397% 397% 397% 397% 397% 397% 397% 397% 397% 397% 397%	3-3 22-70 6-24 15-18 Ball Rob 6-10 0-1 0-1 4-13 1-4 2-3 4-10 1-2 2-4 4-9 0-3 3-4 18-42 2-210 7-12	100 31.41 25.01 83.31 60.01 0.01 0.01 0.01 0.01 0.01 0.01 0.	•
34 Emma King Team Totals NO. Name 12 Zada Wiliams 1 Kara Smith 3 Lavende Wiliams 3 Lavende Riss 3 Lavende Riss 14 Kristina Moore 23 Andrij Johnson 24 Andrij Johnson 24 Andrij Johnson 25 Andrij Johnson 25 Faith Dut Team	G gs G Diveira n t KEN	Re Min 2324 3528 3320 1936 2820 1936 2820 1952 0853 1526 0151	22-70 FG M-A 1-2 2-6 2-6 0-1 1-8 2-6 0-1 1-1 18-42 F	6-24 16 (2-2 3P M-A 0-0 1-2 0-2 1-3 0-1 0-0 0-2 0-0 0-0 0-0 0-0 0-0 0-0	15-18 FT M-A 3-7 1-1 0-0 0-0 1-2 0-0 0-0 0-0 0-0 0-0 0-0 7-12 from	3 19 0 0 1 0 0 0 0 0 0 0 0 0 0 0 0 0 0 0	Dound DR TO 4 5 5 5 2 2 3 3 3 5 5 5 5 5 5 5 2 4 0 0 0 1 3 5 5 30 30 30 30	4 88 5 7 7 8 8 8 8 8 8 8 8 8 8 8 8 8 8 8	Foul: Front:	0 6 6 5 16 2 5 5 16 2 5 5 16 2 5 5 0 10 0 0 2 0 7 45 erret	AS 0 2 0 1 0 1 0 1 0 1 0 1 0 1 0 1 0 1 0 1	1 6 6 7 1 3 0 4 0 1 0 1 2 5 echn	ST 0 0 0 0 0 0 0 0 0 0 0 0 0 0 0 0 0 0 0	Bloo Bloo 0 0 0 0 1 1 0 0 0 1 1 0 0 0 0 0 0 0 0 0 0 0 0 0	ecks 8A 0 0 0 0 0 0 0 0 0 0 0 0 0	+/- -5 -16 -18 -9 -14 -10 0	57% GM FG% 397% FT% Dead 397% 397% 397% 397% 397% 397% 397% 397% 397% 397% 397% 397% 397%	3-3 22-70 6-24 15-18 Ball Rob 6-10 0-1 0-1 4-13 1-4 2-3 4-10 1-2 2-4 4-9 0-3 3-4 18-42 2-210 7-12	100 31.41 25.01 83.31 60.01 0.01 0.01 0.01 0.01 0.01 0.01 0.	•
34 Emna Krg Total Total Total Total Total Total Total Total To Zazh Williams 1 Karsanit 1 Karsanit 1 Sana Robino 1 Januard Bigg Robino 2 Ariel Johns 2 Ariel	G ps G G Oliveira n KEN 20 (4 th 2.26) (2	Re Min 2324 3528 3320 1936 2820 1936 2820 1952 0853 1526 0151 1526 0151	22-70 FG M-A 1-2 7-12 1-8 2-6 0-1 1-1 18-42 FG 0-0 0-1 1-1 18-42 FG 0-1 1-1 18-42 FG 0-1 1-1 1-1 1-1 1-1 1-1 1-1 1-1	6-24 1-6 (2-2 3P M-A 0-0 0-2 0-2 1-3 0-1 0-2 0-2 0-2 0-2 0-2 0-2 0-2 0-2	15-18 FT M-A 3-7 1-1 0-0 0-0 1-2 0-0 0-0 0-0 0-0 0-0 0-0 7-12 from	3 19 0 0 1 0 0 0 0 0 0 0 0 0 0 0 0 0 0 0	19 3 19 3 5 5 2 2 3 3 1 1 5 5 5 5 2 4 0 0 0 1 3 5 30 34 CEN I 31	4 88 5 FLA	Foul: Front:	0 6 6 5 16 2 5 5 16 2 5 5 16 2 5 5 0 10 0 0 2 0 7 45 erret	AS 0 2 0 1 0 1 0 1 0 5 T	1 6 echn 2 6 7 1 3 0 4 0 1 0 1 2 5 echn	ST 0 0 0 0 0 0 0 0 0 0 0 0 0 0 0 0 0 0 0	Bloo Bloo 0 0 0 0 1 1 0 0 0 1 1 0 0 0 0 0 0 0 0 0 0 0 0 0	ecks 8A 0 0 0 0 0 0 0 0 0 0 0 0 0	+/- -5 -16 -18 -9 -14 -10 0	57% GM FG% 397% FT% Dead 397% 397% 397% 397% 397% 397% 397% 397% 397% 397% 397% 397% 397%	3-3 22-70 6-24 15-18 Ball Rob 6-10 0-1 0-1 4-13 1-4 2-3 4-10 1-2 2-4 4-9 0-3 3-4 18-42 2-210 7-12	100 31.41 25.01 83.31 60.01 0.01 0.01 0.01 0.01 0.01 0.01 0.	•
34 Emna Kroj Tean Totals Nor. Name 1 Zasta Water 1 Kara Smith 3 Laverde Rigs 14 Kristina Moore 2 Arbit Johan Gelande 2 Arbit Johan Gelande 2 Arbit Johan Gelande 2 Berly Bortan 2 Statu Johan Statu 2 Statu Johan Statu Johan Statu 2 Statu Johan Statu 2 Statu Johan Statu 2 Statu Johan Statu Johan Statu Johan Statu Johan Statu 2 Statu Johan Statu Johan Statu Johan Statu Johan Statu Johan Statu Johan Statu 2 Statu Johan Stat	G ps G G Oliveira n KEN 20 (4 th 2.26) (2	Re Min 2324 3528 3320 1936 2820 1936 2820 1952 0853 1526 0151	22-70 FG M-A 2-6 0-1 4-6 0-0 0-0 1-1 18-42 18-42 FG 0-1 1-1 18-42 FG 0-1 1-1 18-42 FG 0-1 1-1 1-1 1-1 1-1 1-1 1-1 1-1	6-24 1-6 (2-2 3P 5-A 0-0 1-2 0-2 1-3 0-1 0-0 0-2 0-0 0-0 0-0 0-0 0-0 0-0	15-18 FT M-A 3-7 1-1 0-0 0-0 0-0 0-0 0-0 0-0 0-0	3 19 19 0 0 0 0 0 0 0 0 0 0 0 0 0 0 0 0 0	19 3 19 3 10 1 10 10 10 10 10 10 10 10 10 10 10 10 10 10 1	4 88 5 7 7 8 8 8 8 8 8 8 8 8 8 8 8 8 8 8	Foul: Fo	0 6 6 7 7 7 45 7 7 45	AS 0 2 0 1 0 1 0 1 0 1 0 1 0 1 0 1 0 1 0 1	1 6 7 1 3 0 4 0 1 2 5 echn 2 6 7 1 3 0 4 0 1 2 5 echn 3 0 4 0 1 2 5 6 7 1 3 0 1 2 5 6 7 1 3 0 1 2 5 6 7 7 1 1 5 7 7 1 1 5 7 7 1 1 1 1 2 5 1 1 1 1 1 1 1 1 1 1 1 1 1 1	ST 0 0 0 0 0 0 0 0 0 0 0 0 0 0 0 0 0 0 0	Bloo Bloo 0 0 0 0 1 1 0 0 0 1 1 0 0 0 0 0 0 0 0 0 0 0 0 0	ecks BA 0 0 0 0 0 0 0 0 0 0 0 0 0 0 0 0 0 0	+/- -5 -16 -18 -9 -14 -10 0	57% GM FG% 397% FT% Dead 397% 397% 397% 397% 397% 397% 397% 397% 397% 397% 397% 397% 397%	3-3 22-70 6-24 15-18 Ball Rob 6-10 0-1 0-1 4-13 1-4 2-3 4-10 1-2 2-4 4-9 0-3 3-4 18-42 2-210 7-12	100 31.41 25.01 83.31 60.01 0.01 0.01 0.01 0.01 0.01 0.01 0.	•
34 Emna Krg Tosta Tosta Not. Name 12 Zada Willams 1 Kara Schhi ky 1 Kara Schi ky 1 Kara Schi ky 2 Fah Du Tosta Tosta Statu Bigget tead 2 Best Schi Ra	G F G G Diveira n N KEN (4 th 2:26) 8(2 nd 0:32) 7	Re Min 2324 3528 3320 1936 2820 1936 2820 1952 0853 1526 0151 1526 0151	22-70 FG MA 1-2 2-6 0-1 4-6 0-0 0-0 1-1 18-42 FG 2-6 0-1 18-42 FG 520 FG FG 520 FG FG FG FG FG FG FG FG FG FG	6-24 1-6 (2-2 3P M-A 0-0 1-2 0-2 1-3 0-1 0-2 0-0 0-0 0-0 0-0 0-0 0-0 0-0	15-18 FT MA 3-7 1-1 0-0 0-0 0-0 0-0 0-0 0-0 0-0	3 19 19 10 0 0 0 0 0 0 0 0 0 0 0 0 0 0 0	1 0000000 00000000000000000000000000000	4 88 5 5 5 5	Foul: Frou: Fr	0 6 6 7 7 8 7 8 7 8 7 8 7 8 7 8 7 8 7 8 7	AS 0 2 0 1 1 0 1 1 1 1 1 1 1 1 1 1 1 1 1	1 6 6 7 1 2 6 7 1 3 0 4 0 1 2 5 6 7 1 3 0 4 0 1 2 5 6 7 1 3 0 4 0 1 2 5 5 6 7 1 3 0 4 0 1 1 2 5 5 6 7 7 1 1 9 7 9 1 9 1 9 1 9 1 9 1 9 1 9 1	ST 0 0 0 0 0 0 0 0 0 0 0 0 0 0 0 0 0 0 0	Bloo BS 0 0 0 0 0 0 0 0 0 0 0 0 0	eks BA 0 0 0 0 0 0 0 0 0 0 0 0 0	+/- -5 -16 -18 -9 -14 -10 0	57% GM FG% 397% FT% Dead 397% 397% 397% 397% 397% 397% 397% 397% 397% 397% 397% 397% 397%	3-3 22-70 6-24 15-18 Ball Rob 6-10 0-1 0-1 4-13 1-4 2-3 4-10 1-2 2-4 4-9 0-3 3-4 18-42 2-210 7-12	100 31.41 25.01 83.31 60.01 0.01 0.01 0.01 0.01 0.01 0.01 0.	•
34 Emna Kroj Tean Totals Nor. Name 1 Zasta Water 1 Kara Smith 3 Laverde Rigs 14 Kristina Moore 2 Arbit Johan Gelande 2 Arbit Johan Gelande 2 Arbit Johan Gelande 2 Berly Bortan 2 Statu Johan Statu 2 Statu Johan Statu Johan Statu 2 Statu Johan Statu 2 Statu Johan Statu 2 Statu Johan Statu Johan Statu Johan Statu Johan Statu 2 Statu Johan Statu Johan Statu Johan Statu Johan Statu Johan Statu Johan Statu 2 Statu Johan Stat	G ps G G Oliveira n KEN 20 (4 th 2.26) (2	Re Min 2324 3528 3320 1936 2820 1936 2820 1952 0853 1526 0151 1526 0151	22-70 FG MAA 1-2 7-12 1-8 2-6 0-1 4-6 0-0 0-0 1-1 18-42 26 FG FG FG 0-1 18-42 FG	6-24 1-6 (2-2 3P 5-A 0-0 1-2 0-2 1-3 0-1 0-0 0-2 0-0 0-0 0-0 0-0 0-0 0-0	15-18 FT MA 3-7 1-1 0-0 0-0 0-0 0-0 0-0 0-0 0-0	3 19 001 1 0 0 0 0 0 0 0 0 0 0 0 0 0 0 0	19 3 19 3 10 1 10 10 10 10 10 10 10 10 10 10 10 10 10 10 1	4 88 5 7 7 8 8 8 8 8 8 8 8 8 8 8 8 8 8 8	Foul: Frou: Fr	0 6 6 7 7 8 7 8 7 8 7 8 7 8 7 8 7 8 7 8 7	AS 0 2 0 1 0 1 0 1 0 1 0 1 0 1 0 1 0 1 0 1	1 6 7 7 1 3 0 4 0 1 2 5 echn 2 6 7 1 3 0 4 0 1 2 5 echn 3 0 4 0 1 2 5 5 1 1 1 2 5 5 1 1 1 2 5 5 1 1 1 1	ST 0 0 0 0 0 0 0 0 0 0 0 0 0 0 0 0 0 0 0	Foul Bloc ms 0 0 0 1 1 0 0 7 Foul TO	eks BA 0 0 0 0 0 0 0 0 0 0 0 0 0	+/- -5 -16 -18 -9 -14 -10 0	57% GM FG% 397% FT% Dead 397% 397% 397% 397% 397% 397% 397% 397% 397% 397% 397% 397% 397%	3-3 22-70 6-24 15-18 Ball Rob 6-10 0-1 0-1 4-13 1-4 2-3 4-10 1-2 2-4 4-9 0-3 3-4 18-42 2-210 7-12	100 31.41 25.01 83.31 60.01 0.01 0.01 0.01 0.01 0.01 0.01 0.	•

/	EWS																		
	Ke	NT	υск	(7	76,	T	ΈX	A	S	A	8	M	5	4 - F	IN	IAL	-		
	Jan. 16,	20	20•			_				ý.	(ľ	Ne	em				eun	า)	
	NCAA				Texas	A&M Iemorial	II Box So at Kei Colseum ren's Basi	tuc	ky			Offic	ials: Tiru	G	ame Dura Attenda	: 11:30 PM ation: 1:45 mos: 3,885 an Garland			
2	Texas A&M - 54	Rec	ord: 14-3 (2-2)																
			FG 3P	FT	Rebou		Fouls	ΤР	AS	то		Blocks	+/-	Shooting					
	NO. Name 31 Nidea Jones	Min F 32:26	M-A M-A 3-8 0-0	M-A 4-4	OR DR	12 12	PF FD 3 5	10	1	4		BS BA	-16		4-13 0.0	30.8%			
		C 37:20		6-14	2 3	5	3 5	18	1			1 1	- 16		5.7	71.4%			
		3 34:31	2-6 0-1	0-0	0 1	1	2 2	4	2	0		0 0	-16	2nd FG%	2-11	18.2%			
		3 37:11	1-6 0-2	0-0	0 1	1	1 3	2	10	1		0 1	-20		2-4	50.0%			
		G 40:00	6-17 3-5	3-4	2 1	3	3 2	18	1	3		0 1	-22		2-4	50%			
	12 Cheah Rael-Whitsitt 1 Aahiyah Jackson	05:52	0-1 0-0	0-0	1 0	1	0 0	0	0	0		0 0	-2 -9		6-11	54.5%			
	23 McKinzie Green	02:49	0-0 0-0	0-0	0 0	0	0 0	0	0			0 0	-2		1-2	50.0% 75%			
	15 Jasmine Williams	03:29	0-1 0-0	0-0	0 0	0	0 0	0	0	0	0	0 0	-2		7.16	43.8%			
	33 Anna Dreimane	01:59	1-1 0-0	0-0	1 0	1	0 0	2	0	0	0	0 0	0	3PT%	0.2	0.0%			
	Team				1 4	5		0		0	_				0-3	0%			
	Totals		19-51 3-8	3-22	12 17	29	12 20	54	15	14		1 4	-22		9-51 3-8	37.3% 37.5%			
									Te	echni	ical I	Fouls::	ONE		3-8	37.5%			
														Dead Ba	I Rebou	ands: 6, 1			
1	Kentucky - 76	Rec	FG 3P	FT	Rebo		Fouls	-	-	_	_	Blocks	_						
	NO. Name	Min	FG 3P	MA	OR DI		PF FC		AS	то	ST	BIOCKS BS BA		Shooting	4-16	25.0%			
		F 07:40	1-2 0-0	0-0	1 2	3	3 1	2	0	0	0	0 0	2		1.9	11.1%			
		G 32:05	5-8 3-5	2.2	4 1	5	3 2		3	3	0	0 0	25		3-3	100%			
		3 31:30	5-8 3-5	0-0	0 2		4 0	13	0	0	1	0 0	20		8-14	57.1%			
		3 29:20	9-19 3-10	3-4	3 8		2 4	24	4	1	1	2 0	14		5-7 0-0	71.4%			
	15 Chasity Patterson	20:25	3-8 1-4	2-2	0 2		0 2		1	3	0	0 1	6		6.15	40.0%			
	21 Ogechi Anyagaligbo	10:06	0-3 0-0	0-0	0 2		3 1	0	1	1	0	1 0	1		0-3	40.0%			
	12 Amanda Paschal	23:48	1-2 0-0	2.2	2 0		0 1	4	3	0	2	0 0	8		4-4	100%			
	44 Nae Nae Cole	22:14	2-3 0-0	0-0	0 2		2 1	4	0	2	1	1 0	19		10-12	83.3%			
	Team		00.57 44.00	0.40	0 2		00.40	0		1	-		1.00		5-6	83.3%			
	Totals		28-57 11-25	9-10	11 2	2 33	20 12	76	14	11	5	4 1 Fouls: 1	22		2-3	66.7% 49.1%			
									16	ecnni	ical I	rouis::/	NOWE		1-25	49.1%			
															9-10	90.0%			
			_											Dead Ba	II Rebou	ands: 1, 1			
r	TAM	UK	Points f	rom	TAN	UK	Per	iod b	v Pe	riod	Sco	rina							
		4 (4 th 2:5		rs	13	23				3rd									
						22													
		11(4 th 2:5			24		TAP	4 13	8	10	14	54							
t	Lead Changes 5		Second		ce 11	7	TAI	A 13	8	19	14	54							
							TA)	-	8 21		14 27	54 76							

😄 LIVESTATS

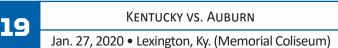
Notables: Two Wildcats scored 20+ points in the game marking the first time UK has accomplished that since Maci Morris and Rhyne Howard each had 20+ at Texas A&M on Jan. 27, 2019 ... UK scored 31 points off Florida turnovers, marking the 13th time this season UK has scored 20 or more points off opponent turnovers. UK has forced Florida into 25 turnovers, marking the 12th time UK has forced 20 or more turnovers.

		K	ΕN	11	υ)9,			0	`			I IIN	AL	•	
	Jan. 19, 1	202	0	•	Ba	nto	n	Rc	bu	ge	e,	L	a.	(N	Лага	avi	ch	Center)
	NCAA					Ke Maravic	ntuc	all Box So ky at L toby Cente men's Basi	SU , Baton		LA			Winters 1	larik Zentz, Luis	Game Da Attent	ime: 7:00 P unation: 2:1 dance: 2,50	10
К	antucky - 59	Re	cord: 1	5-3 (4-	2)									mcais: v	urk Zentz, Lus	Gorgaez,	Any bonn	*
			FG	3P	FT		ounds		TP	AS	то		Block			ng By Pi		
	IO. Name	Min F 15:27	M-A 0-5	M-A 0-0	M-A 0-0	0 1	R TOT	PF FD	0	0	-		0 2	A ··· 2 -5	1 ^{#1} FG% 3PT%	3-13	23.1%	
	14 Tatyana Wyatt 1 Sabrina Haines	G 35:12	2-11	1.7	6-8	3 0		4 4	11				0 .		SP1%	0-4 3-4	0.0%	
	5 Blair Green	G 18:38	1-6	0-1	1.2	1 4		3 1	3	1			0 0		and FG%	2.13	15.4%	
	10 Rhyne Howard	G 37:47	7-22	4-14		8 4		3 7	26				1		3PT%	1-5	20.0%	
	32 Jaida Roper	G 25:07	2.7	1-2	5-6	3 0		5 6	10				0 0		FT%	2-4	50%	
	21 Ogechi Anyagaligbo	11:05	0-1	0-0	0-0	1 1		1 0	0				0 0		3 rd FG%	1-12	8.3%	
	15 Chasity Patterson 12 Amanda Paschal	26:41 27:36	1-6	0-2	2-4	0 2		3 3	4				0 .		3PT%	1-4	25.0%	
		02:27	0-0	0-0	0-0	0 1		0 0	0				1 0		FT% ath FG%	8-12 8-22	66.7% 36.4%	
	44 Nae Nae Cole eam	04.4.7	00	0.0	00	2 1	3	0 0	0		2	- 1				4.12		
T		UL.L.			25-34	2 1	3	24 24	0				<u> </u>	3 -6	3PT% FT%	4-13 12-14	30.8%	
Т	eam	VEL				2 1	3		0	6	10	11	2 6		3PT%		30.8%	
T	eam	ULL?				2 1	3		0	6	10	11	2 6	3 -6	3PT% FT% GM FG% 3PT%	12-14 14-60 6-26	30.8% 85.7% 23.3% 23.1%	
T	eam	(Mc.L.)				2 1	3		0	6	10	11	2 6	3 -6	3PT% FT% GM FG% 3PT% FT%	12-14 14-60 6-26 25-34	30.8% 85.7% 23.3% 23.1% 73.5%	
T	eam			6-26	25-34	2 1	3		0	6	10	11	2 6	3 -6	3PT% FT% GM FG% 3PT% FT%	12-14 14-60 6-26 25-34	30.8% 85.7% 23.3% 23.1%	
T	eam otais 3U - 65	Re	14-60	6-26 4-4 (4- 3P	25-34	2 1 18 10 Rebo	unds	24 24 Fouls	0	6 Ter	10 chni	11 cal F	2 (Fouls:	3 -6 NONE	3PT% FT% GM FG% 3PT% FT% Dead	12-14 14-60 6-26 25-34	30.8% 85.7% 23.3% 23.1% 73.5% ounds: 5.1	
T T	eam otais 30 - 65 40. Name	Re	14-60 cord: 1- FG M-A	6-26 4-4 (4- 3P M-A	25-34 2) FT M-A	2 1 18 1 Rebo on pr	unds 1 TOT	24 24 Fouls	0 59 TP	6 Ter	10 chni	11 cal F	2 (fouls: Block	3 -6 :NONE	3PT% FT% GM FG% 3PT% FT% Dead Shooti 1 st FG%	12-14 14-60 6-26 25-34 Ball Reb ng By Pr 7-11	30.8% 85.7% 23.3% 23.1% 73.5% ounds: 5.1 eriod 63.6%	
T T	eam otals 30 - 65 40. Name 5. Ayana Mitchel	Re Min F 24:54	14-60 cord: 1- FG M-A 6-8	6-26 4-4 (4- 3P M-A 0-0	25-34 2) FT M-A 3-6	2 1 18 11 Rebo on pr 2 4	unds t TOT 6	24 24 Fouls PF FD 4 3	0 59 TP 15	6 Ter	10 chnie TO	11 cal F ST	2 (fouls: Block	3 -6 :NONE (5 +/- 0 -6	3PT% FT% GM FG% 3PT% FT% Dead Shooti 1 ⁴¹ FG% 3PT%	12-14 14-60 6-26 25-34 Ball Reb ng By P 7-11 0-1	30.8% 85.7% 23.3% 23.1% 73.5% ounds: 5.1 eriod 63.6% 0.0%	
T T	eam otals 30 - 65 40. Name 5 Ayana Mitchel 24 Faustine Arluwa	Re Min F 24:54 C 35:48	14-60 cord: 1- FG M-A 6-8 4-11	6-26 4-4 (4- 3P M-A 0-0 0-0	25-34 FT M-A 3-6 2-4	2 1 18 11 Rebo on pr 2 4 4 9	unds t ToT 6 13	24 24 Fouls pr rD 4 3 4 3	0 59 15 10	6 Ter AS	10 chnie 1 3	11 cal F ST 0 0	2 0 Fouls: Block BS 1 3	3 -6 NONE	3PT% FT% GM FG% 3PT% FT% Dead Shooti 1 ⁴¹ FG% 3PT% FT%	12-14 14-60 6-26 25-34 Ball Reb ng By P 7-11 0-1 2-4	30.8% 85.7% 23.3% 23.1% 73.5% ounds: 5.1 eriod 63.6% 0.0% 50%	
T T	eam otals 3U - 65 4O. Name 5 Ayana Mitchel 24 Faustine Alfuwa 2 Tiara Young	Re Min F 24:54 G 35:48 G 09:56	14-60 FG M-A 6-8 4-11 0-2	6-26 4-4 (4- 3P M-A 0-0 0-0 0-0 0-0	25-34 FT M-A 3-6 2-4 1-2	2 1 18 10 08 07 2 4 4 9 0 2	unds t ToT 6 13 2	24 24 Fouls pr rD 4 3 4 3 0 1	0 59 15 10 1	6 Ter 0 0 0	10 chni 1 3 3	11 cal F ST 0 0	2 0 Fouls: Block BS 1 3 0	s -6 NONE s +/- 0 -6 2 11 0 -1	3PT% FT% GM FG% 3PT% FT% Dead Shooti 1 ⁴¹ FG% 3PT% FT% 2nd FG%	12-14 14-60 6-26 25-34 Ball Reb 7-11 0-1 2-4 4-10	30.8% 85.7% 23.3% 73.5% ounds: 5.1 eriod 63.6% 0.0% 50%	
	eam otals 30 - 65 40. Name 5 Ayana Mitchel 24 Faustine Arluwa	Re Min F 24:54 C 35:48	14-60 cord: 1- FG M-A 6-8 4-11	6-26 4-4 (4- 3P M-A 0-0 0-0	25-34 FT M-A 3-6 2-4	2 1 18 11 18 11 18 11	unds t tot 6 13 2 6	24 24 Fouls pr rD 4 3 4 3	0 59 15 10	6 Ter 0 0 7	10 chni 1 3 4	11 cal F 0 0 2	2 (Fouls: Block Block Block Block Block Block Block Block Block Block Block Block Block Block Block	3 -6 NONE	3PT% FT% GM FG% 3PT% FT% Dead Shooti 1 ⁴¹ FG% 3PT% FT%	12-14 14-60 6-26 25-34 Ball Reb ng By P 7-11 0-1 2-4	30.8% 85.7% 23.3% 23.1% 73.5% ounds: 5.1 eriod 63.6% 0.0% 50%	
	eam otals 30 - 65 40. Name 5 Ayana Mitchel 24 Faustine Aifuwa 2 Tiara Young 3 Khayla Pointer	Re Min F 24:54 C 35:48 G 09:56 G 32:05	14-60 FG M-A 6-8 4-11 0-2 3-4	6-26 4-4 (4- 3P M-A 0-0 0-0 0-0 0-0 0-0	25-34 FT M-A 3-6 2-4 1-2 6-10	2 1 18 11 18 11 2 4 4 9 0 2 0 6	unds t ToT 6 13 2 6 5	24 24 Fouls PF FD 4 3 4 3 0 1 4 9	0 59 15 10 1 12	6 Ter 0 0 7 2	10 chnii 1 3 4 3	11 cal F 0 0 2 2	2 (Fouls: Block BS E 1 3 0 0	s -6 NONE 10 -6 2 11 0 -1 0 7	3PT% FT% GM FG% 3PT% FT% Dead 1 ⁴¹ FG% 3PT% FT% 2 nd FG% 3PT%	12-14 14-60 6-26 25-34 Ball Reb 7-11 0-1 2-4 4-10 0-0	30.8% 85.7% 23.3% 73.5% ounds: 5.1 eriod 63.6% 0.0% 50% 40.0% 0.0%	
	eam otals 3U-65 C. Name 5 Ayana Mitchel 24 Fautine Altiwa 24 Fautine Altiwa 24 Tarat Young 3 Khajiya Pointer 13 Jaelyn Richard-Harris 0 Awa Trasi 1 Jailen Cherry	Re Min F 24:54 C 35:48 G 09:56 G 32:05 G 38:13 18:49 23:03	14-60 FG M-A 6-8 4-11 0-2 3-4 2-5 0-3 4-7	6-26 4-4 (4-3 3P M-A 0-0 0-0 0-0 1-1 0-1 0-0	25-34 FT M-A 3-6 2-4 1-2 6-10 6-6 3-4 5-6	2 1 18 1 18 1 2 4 4 9 0 2 0 6 0 5 1 0 2 4	unds t tot 6 13 2 6 5 1 6	24 24 Fouls pr ro 4 3 4 3 0 1 4 9 2 3 3 2 3 3	0 59 15 10 1 12 11 3 13	6 Ter AS 0 0 0 7 2 1 1	10 chnia 1 3 4 3 3 2	11 cal F 0 0 0 2 2 2 0	2 0 Fouls: Block B	s +/- NONE 0 -6 2 11 0 -1 0 -7 0 6 0 11 0 1	3PT% FT% GM FG% 3PT% FT% Dead Shooti 1 ⁴¹ FG% 3PT% FT% 2 nd FG% 3PT% FT%	12-14 14-60 6-26 25-34 Ball Reb 7-11 0-1 2-4 4-10 0-0 4-4	30.8% 85.7% 23.3% 23.1% 73.5% ounds: 5.1 eriod 63.6% 0.0% 50% 40.0% 100%	
TT T	eam otals 30 - 65 30 - 765 3 Ayana Mitchell 24 Faustine Arlbuna 2 Tiara Young 3 Kabyla Poniter 13 Jashyn Richard-Harris 0 Awa Trasi 1 Jašin Chenry 1 Jain Chenry	Re F 24:54 G 35:48 G 09:56 G 32:05 G 38:13 18:49 23:03 11:31	14-60 FG M-A 6-8 4-11 0-2 3-4 2-5 0-3 4-7 0-0	6-26 4-4 (4- 3P M-A 0-0 0-0 0-0 0-0 0-0 0-0 0-0 0-0 0-0 0	25-34 FT M-A 3-6 2-4 1-2 6-10 6-6 3-4 5-6 0-0	2 1 18 1 1	unds t tot 6 13 2 6 1 3 2 6 5 1 6 5 1 1 6	PF PD 4 3 4 3 0 1 4 9 3 2 3 3 1 0	0 59 15 10 1 12 11 3 13 0	6 Ter 0 0 0 0 7 2 1 1 0	10 chnie 1 3 4 3 4 3 2 1	111 cal F 0 0 0 2 2 2 0 1	2 (Fouls: Block Block 1 3 0 0 1 1 0 0 0	s -6 NONE 0 -6 2 11 0 -1 0 -6 0 11 0 -6 0 11 0 -6 0 11 0 -6 0 11 0 -6	3PT% FT% GM FG% 3PT% FT% Dead 5hooti 1 ⁴¹ FG% 2 nd FG% 3PT% FT% 3 ⁴¹ FG%	12-14 14-60 6-26 25-34 Ball Reb 7-11 0-1 2-4 4-10 0-0 4-4 6-15	30.8% 85.7% 23.3% 23.1% 73.5% ounds: 5.1 eriod 63.6% 0.0% 50% 40.0% 100% 40.0%	
	eam otals 3U-65 5 Ayana Mitchel 24 Faustine Mitwa 24 Faustine Mitwa 25 Tiara Young 3 Khajika Pointer 13 Jaelyn Richard-Harris 0 Awa Trasi 1 Jailer Cherry 12 Mercedes Brooks 20 Karl Say	Re Min F 24:54 C 35:48 G 09:56 G 32:05 G 38:13 18:49 23:03	14-60 FG M-A 6-8 4-11 0-2 3-4 2-5 0-3 4-7	6-26 4-4 (4-3 3P M-A 0-0 0-0 0-0 1-1 0-1 0-0	25-34 FT M-A 3-6 2-4 1-2 6-10 6-6 3-4 5-6	2 1 18 1 1	unds t tot 6 13 2 6 1 3 2 6 5 1 6 5 1 0	24 24 Fouls pr ro 4 3 4 3 0 1 4 9 2 3 3 2 3 3	0 59 15 10 1 12 11 3 13 0 0	6 Ter 0 0 0 7 2 1 1 0 0 0	10 chni 1 3 3 4 3 3 4 3 2 1 0	111 cal F 0 0 0 2 2 2 0 1	2 (Fouls: Block Block 1 3 0 0 1 1 0 0 0	s +/- NONE 0 -6 2 11 0 -1 0 -7 0 6 0 11 0 1	3PT% FT% GM F0% 3PT% FT% 2nd F0% 3PT% FT% 3 rd F0% 3 rd F0% 4 th F0%	12-14 14-60 6-26 25-34 Ball Reb ng By P 7-11 0-1 2-4 4-10 0-0 4-4 6-15 1-1 4-8 2-4	30.8% 85.7% 23.3% 23.1% 73.5% ounds: 5.1 eriod 63.6% 0.0% 50% 40.0% 100% 40.0% 50% 50% 50%	
T I I I I I I I I I I I I I I I I I I I	eam otals 30 - 65 40. Name 5 Ayana Michai 5 Ayana Michai 2 Sarah Yong 2 Sarah Yong 3 Khayla Porider 13 Jashy Richard-Harris 0 Awa Trasi 1 Jasin Cheny 1 Jain Cheny 1 Jain Cheny 2 Marcdas Books 23 Kafa Seay eam	Re F 24:54 G 35:48 G 09:56 G 32:05 G 38:13 18:49 23:03 11:31	14-60 FG M-A 6-8 4-11 0-2 3-4 2-5 0-3 4-7 0-0 0-0	6-26 4-4 (4: 3P M-A 0-0 0-0 0-0 0-0 0-0 1-1 0-1 0-0 0-0 0-0	25-34 FT 3-6 2-4 1-2 6-10 6-6 3-4 5-6 0-0 0-0	2 1 18 1 1	unds a tor 6 13 2 6 5 1 6 1 3 2 6 5 1 6 1 0 2	PF PD PF PD 4 3 4 3 0 1 4 9 2 3 3 2 3 1 0 3	0 59 15 10 1 12 11 3 13 0 0 0	6 Ter 0 0 0 7 2 1 1 0 0 0	10 chnie 1 3 3 4 3 3 2 1 0 0	11 cal F 0 0 0 2 2 2 0 1 0	2 (souls: Block BS t 1 3 0 0 1 1 0 0 0 0 1 1 0 0 0 0 0 1 1 0 0 0 0 0 1 1 0 0 0 0 0 0 0 0 0 0 0 0 0	3 -6 :NONE 0 -6 2 11 0 -1 0 10 0 11 0 11 0 10 0 10 0 10 0 -5	3PT% FT% 3PT% FT% Dead 5hooli 1 ⁴¹ FG% 3PT% 2 ⁴⁴ FG% 3PT% 3 ⁴⁴ FG% 3PT% 3 ⁴⁴ FG% 3PT% 5PT%	12-14 14-60 6-26 25-34 Ball Reb 7-11 0-1 2-4 4-10 0-0 4-4 6-15 1-1 4-8 2-4 0-0	30.8% 85.7% 23.3% 23.3% 23.1% 23.1% 23.5% 0.0% 63.6% 0.0% 50% 50% 40.0% 100% 40.0% 100% 40.0% 50% 50% 50% 50.0%	
	eam otals 3U-65 5 Ayana Mitchel 24 Faustine Mitwa 24 Faustine Mitwa 25 Tiara Young 3 Khajika Pointer 13 Jaelyn Richard-Harris 0 Awa Trasi 1 Jailer Cherry 12 Mercedes Brooks 20 Karl Say	Re F 24:54 G 35:48 G 09:56 G 32:05 G 38:13 18:49 23:03 11:31	14-60 FG M-A 6-8 4-11 0-2 3-4 2-5 0-3 4-7 0-0 0-0	6-26 4-4 (4: 3P M-A 0-0 0-0 0-0 0-0 0-0 1-1 0-1 0-0 0-0 0-0	25-34 FT M-A 3-6 2-4 1-2 6-10 6-6 3-4 5-6 0-0	2 1 18 1 1	unds a tor 6 13 2 6 5 1 6 1 3 2 6 5 1 6 1 0 2	PF PD PF PD 4 3 4 3 0 1 4 9 2 3 3 2 3 1 0 3	0 59 15 10 1 12 11 3 13 0 0 0	6 Ter AS 0 0 0 0 7 2 1 1 0 0 1 1	10 chni 1 3 3 4 3 3 2 1 0 0 20	11 cal F 0 0 0 2 2 2 0 1 0 7	2 6 Fouls: Block BB 1 3 0 0 1 1 0 0 0 1 1 0 0 0 1 1 6	5 -6 NONE 0 -6 2 11 0 -1 0 -1 0 -1 0 -1 0 -1 0 -1 0 -1 0	3PT% FT% GM F0% 3PT% FT% Dead SPT% FT% 2rd F0% 3PT% FT% 3PT% FT% 4 th F0% 3PT% FT%	12-14 14-60 6-26 25-34 Ball Reb ng By P 7-11 0-1 2-4 4-10 0-0 4-4 6-15 1-1 4-8 2-4 0-0 16-22	30.8% 85.7% 23.3% 23.1% 73.5% ounds: 5.1 eriod 63.6% 0.0% 50% 40.0% 100% 40.0% 100% 50% 50% 50% 50% 50% 50% 50% 50% 50%	
T T	eam otals 30 - 65 40. Name 5 Ayana Michai 5 Ayana Michai 2 Sarah Yong 2 Sarah Yong 3 Khayla Porider 13 Jashy Richard-Harris 0 Awa Trasi 1 Jasin Cheny 1 Jain Cheny 1 Jain Cheny 2 Marcdas Books 23 Kafa Seay eam	Re F 24:54 G 35:48 G 09:56 G 32:05 G 38:13 18:49 23:03 11:31	14-60 FG M-A 6-8 4-11 0-2 3-4 2-5 0-3 4-7 0-0 0-0	6-26 4-4 (4: 3P M-A 0-0 0-0 0-0 0-0 0-0 1-1 0-1 0-0 0-0 0-0	25-34 FT 3-6 2-4 1-2 6-10 6-6 3-4 5-6 0-0 0-0	2 1 18 1 1	unds a tor 6 13 2 6 5 1 6 1 3 2 6 5 1 6 1 0 2	PF PD PF PD 4 3 4 3 0 1 4 9 2 3 3 2 3 1 0 3	0 59 15 10 1 12 11 3 13 0 0 0	6 Ter AS 0 0 0 0 7 2 1 1 0 0 1 1	10 chni 1 3 3 4 3 3 2 1 0 0 20	11 cal F 0 0 0 2 2 2 0 1 0 7	2 6 Fouls: Block BB 1 3 0 0 1 1 0 0 0 1 1 0 0 0 1 1 6	3 -6 :NONE 0 -6 2 11 0 -1 0 10 0 11 0 11 0 10 0 10 0 10 0 -5	3PT% FT% 3PT% FT% Dead 5hooli 1 ⁴¹ FG% 3PT% 2 ⁴⁴ FG% 3PT% 3 ⁴⁴ FG% 3PT% 3 ⁴⁴ FG% 3PT% 5PT%	12-14 14-60 6-26 25-34 Ball Reb 7-11 0-1 2-4 4-10 0-0 4-4 6-15 1-1 4-8 2-4 0-0 16-22 19-40	30.8% 85.7% 23.3% 23.3% 23.3% 23.5% 25% 25% 25% 25% 25% 25% 25% 25% 25% 2	
	eam otals 30 - 65 40. Name 5 Ayana Michai 5 Ayana Michai 2 Sarah Yong 2 Sarah Yong 3 Khayla Porider 13 Jashy Richard-Harris 0 Awa Trasi 1 Jasin Cheny 1 Jain Cheny 1 Jain Cheny 2 Marcdas Books 23 Kafa Seay eam	Re F 24:54 G 35:48 G 09:56 G 32:05 G 38:13 18:49 23:03 11:31	14-60 FG M-A 6-8 4-11 0-2 3-4 2-5 0-3 4-7 0-0 0-0	6-26 4-4 (4: 3P M-A 0-0 0-0 0-0 0-0 0-0 1-1 0-1 0-0 0-0 0-0	25-34 FT 3-6 2-4 1-2 6-10 6-6 3-4 5-6 0-0 0-0	2 1 18 1 1	unds a tor 6 13 2 6 5 1 6 1 3 2 6 5 1 6 1 0 2	PF PD PF PD 4 3 4 3 0 1 4 9 2 3 3 2 3 1 0 3	0 59 15 10 1 12 11 3 13 0 0 0	6 Ter AS 0 0 0 0 7 2 1 1 0 0 1 1	10 chni 1 3 3 4 3 3 2 1 0 0 20	11 cal F 0 0 0 2 2 2 0 1 0 7	2 6 Fouls: Block BB 1 3 0 0 1 1 0 0 0 1 1 0 0 0 1 1 6	5 -6 NONE 0 -6 2 11 0 -1 0 -1 0 -1 0 -1 0 -1 0 -1 0 -1 0	3PT% FT% OM F0% 3PT% FT% Dead Shooti 1 ⁴¹ F6% 3PT% 2 ⁴⁴ F6% 3PT% 5T% 4 ⁴⁵ F6% 3PT% 5PT% 60M F6%	12-14 14-60 6-26 25-34 Ball Reb ng By P 7-11 0-1 2-4 4-10 0-0 4-4 6-15 1-1 4-8 2-4 0-0 16-22	30.8% 85.7% 23.3% 23.1% 73.5% ounds: 5.1 eriod 63.6% 0.0% 50% 40.0% 100% 40.0% 100% 50% 50% 50% 50% 50% 50% 50% 50% 50%	
	eam Otals 30 - 66 30 - Natura 30 - Natura 30 - Natura 30 - Royak Ponter 31 - Royak Ponter 32 - Royak Ponter 33 - Royak Ponter 34 - Royak P	Re Min F 24:54 C 35:48 G 09:56 G 32:05 G 38:13 18:49 23:03 11:31 10:541	14-60 cord: 1 FG M-A 6-8 4-11 0-2 3-4 2-5 0-3 4-7 0-0 0-0 19-40	6-26 4-4 (4: 3P M-A 0-0 0-0 0-0 0-0 0-0 1-1 0-1 0-0 0-0 0-0	25-34 FT 3-6 2-4 1-2 6-10 6-6 3-4 5-6 0-0 0-0	2 1 18 1 1	unds a tor 6 13 2 6 5 1 6 1 3 2 6 5 1 6 1 0 2	PF PD PF PD 4 3 4 3 0 1 4 9 2 3 3 2 3 1 0 3	0 59 15 10 1 12 11 3 13 0 0 0	6 Ter AS 0 0 0 0 7 2 1 1 0 0 1 1	10 chni 1 3 3 4 3 3 2 1 0 0 20	11 cal F 0 0 0 2 2 2 0 1 0 7	2 6 Fouls: Block BB 1 3 0 0 1 1 0 0 0 1 1 0 0 0 1 1 6	5 -6 NONE 0 -6 2 11 0 -1 0 -1 0 -1 0 -1 0 -1 0 -1 0 -1 0	3PT% FT% 3PT% 3PT% 5hooli 1 ⁴¹ FG% 3PT% 2 ^{ed} FG% 3PT% 3 ^{ed} FG% 3PT% 4 th FG% 3PT% 5PT% 3 ^{ed} FG% 3PT% 5PT%	12-14 14-60 6-26 25-34 Ball Reb 7-11 0-1 1-1 0-0 4-4 4-10 0-0 4-4 6-15 1-1 4-8 2-4 0-0 16-22 19-40 16-22 19-40 16-24 1-2 26-38	30.8% 85.7% 23.3% 23.3% 23.3% 23.3% 23.5% 0.0% 63.6% 0.0% 50% 40.0% 100.0% 50% 50.0% 50.0% 50.0% 50.0% 50.0%	
	een otals 30 - 66 40, Name 5 Ayran Micchel 24 Fauster Alluna 24 Fauster Alluna 25 Janey Richard Harris 13 Janey Richard Harris 14 Jane Richard Harris 14 Janey Richard Harris	Re Min F 24:54 C 35:48 G 92:65 G 32:05 G 32:05	14-60 FG M-A 6-8 4-11 0-2 0-3 4-7 0-0 0-0 19-40	6-26 4-4 (4: 3P 0-0 0-0 0-0 0-0 0-0 0-0 0-0 0-	25-34 FT 3-6 2-4 1-2 6-10 6-6 3-4 5-6 0-0 0-0	2 1 18 11 18 11 2 4 4 9 0 2 4 4 9 0 2 4 1 0 2 0 6 0 5 1 0 2 4 1 0 0 0 2 4 1 0 10 1 0 32 1 0	unds t tor 6 13 2 6 5 1 6 5 1 6 5 1 6 2 2 42	24 24 Fouls PF FD 4 3 4 3 3 2 3 3 2 3 3 0 1 0 3 0 24 24	0 59 15 10 1 12 11 13 0 0 0 65	6 Ter 0 0 0 7 2 1 1 0 0 0 7 2 1 1 1 0 0 0 7 2 1 1 1 0 0 0 7 2 1 1 1 1 0 0 0 7 2 1 1 1 1 1 1 1 1 1 1 1 1 1 1 1 1 1 1	10 chnie 1 3 3 4 3 3 2 1 0 0 0 20 chnie	111 cal F 0 0 0 2 2 2 0 1 0 7 cal F	2 6 Fouls: Block 1 3 0 0 1 1 0 0 0 1 1 0 0 0 5 0 1 5 0 0 0 1 1 0 0 0 1 1	5 -6 NONE 0 -6 2 11 0 -1 0 -1 0 -1 0 -1 0 -1 0 -1 0 -1 0	3PT% FT% 3PT% 3PT% 5hooli 1 ⁴¹ FG% 3PT% 2 ^{ed} FG% 3PT% 3 ^{ed} FG% 3PT% 4 th FG% 3PT% 5PT% 3 ^{ed} FG% 3PT% 5PT%	12-14 14-60 6-26 25-34 Ball Reb 7-11 0-1 1-1 0-0 4-4 4-10 0-0 4-4 6-15 1-1 4-8 2-4 0-0 16-22 19-40 16-22 19-40 16-24 1-2 26-38	30.8% 85.7% 23.3% 23.1% 73.5% ounds: 5.1 eriod 63.6% 0.0% 50% 100% 100% 100% 50% 50% 50% 50% 50% 50% 50% 50% 68.4%	
	eam Otals 30 - 66 30 - Natura 30 - Natura 30 - Natura 30 - Royak Ponter 31 - Royak Ponter 32 - Royak Ponter 33 - Royak Ponter 34 - Royak P	Re Min F 24:54 C 35:48 G 92:65 G 32:05 G 32:05	14-60 FG MA 6-8 4-11 0-2 3-4 2-5 0-3 4-7 0-0 0-0 19-40	6-26 4-4 (4: 3P 0-0 0-0 0-0 0-0 0-0 0-0 0-0 0-	25-34 FT M-A 3-6 2-4 1-2 6-10 6-6 3-4 5-6 0-0 0-0 26-38 s from	2 1 18 11 18 11 18 11 2 4 4 9 0 2 4 4 9 0 2 4 4 9 0 2 0 6 0 5 1 0 0 2 4 1 0 0 0 0 2 10 32 UI	unds 1 ToT 6 34 1 ToT 6 13 2 6 5 1 6 5 1 6 1 6 2 2 42 KY LS	24 24 Fouls PF FD 4 3 4 3 3 2 3 3 2 3 3 0 1 0 3 0 24 24	0 59 15 10 1 12 11 13 0 0 0 65	6 Ter 0 0 0 7 2 1 1 0 0 7 2 1 1 0 0 7 7 2 1 1 0 0 0 7 7 2 1 1 7 7 9 0 0 0 7 7 2 1 1 0 0 0 0 7 7 9 0 0 0 0 0 0 0 0 0 0 0 0 0	10 chnie 1 3 3 4 3 3 2 1 0 0 20 chnie	111 cal F 0 0 0 2 2 2 0 1 0 7 cal F	2 6 Fouls: Block 1 3 0 0 1 1 0 0 0 1 1 0 0 0 1 5 0 0 0 1 5 0 0 0 1 1 1 0 0 0 1 5 1 0 1 5 1 1 1 1	5 -6 NONE 0 -6 2 11 0 -1 0 -1 0 -1 0 -1 0 -1 0 -1 0 -1 0	3PT% FT% 3PT% 3PT% 5hooli 1 ⁴¹ FG% 3PT% 2 ^{ed} FG% 3PT% 3 ^{ed} FG% 3PT% 4 th FG% 3PT% 5PT% 3 ^{ed} FG% 3PT% 5PT%	12-14 14-60 6-26 25-34 Ball Reb 7-11 0-1 1-1 0-0 4-4 4-10 0-0 4-4 6-15 1-1 4-8 2-4 0-0 16-22 19-40 16-22 19-40 16-24 1-2 26-38	30.8% 85.7% 23.3% 23.1% 73.5% ounds: 5.1 eriod 63.6% 0.0% 50% 100% 100% 100% 50% 50% 50% 50% 50% 50% 50% 50% 68.4%	
	een otals 30 - 66 40, Name 5 Ayran Micchel 24 Fauster Alluna 24 Fauster Alluna 25 Janey Richard Harris 13 Janey Richard Harris 14 Jane Richard Harris 14 Janey Richard Harris	Re Min F 24:54 G 32:05 G 3	14-60 FG M-A 6-8 4-11 0-2 3-4 2-5 0-3 4-7 0-0 0-0 19-40	6-26 4-4 (4: 3P 0-0 0-0 0-0 0-0 0-0 0-0 0-0 0-	25-34 FT M-A 3-6 2-4 1-2 6-10 6-6 3-4 5-6 0-0 0-0 26-38 s from	2 1 18 11 18 11 18 11 2 4 4 9 0 2 0 6 0 5 1 0 2 4 1 0 0 2 10 32 10 32 1	3 6 34 9 100 6 34 13 2 6 5 1 1 6 5 1 6 1 2 2 42 1 8 100 2 2 42	24 24 Fouls PF FD 4 3 0 1 4 9 2 3 3 3 0 1 0 3 0 24 24 SU PF 6 0 0 0 0 0 0 0 0 0 0 0 0 0	0 59 15 10 1 12 11 3 13 0 0 65	6 Ter 0 0 0 7 2 1 1 0 0 0 7 2 1 1 1 0 0 0 7 2 1 1 1 0 0 0 7 2 1 1 1 0 0 0 0 7 2 1 1 1 0 0 0 0 7 2 1 1 1 0 0 0 0 0 0 0 0 0 0 0 0 0 0 0 0	10 chnii 1 3 3 4 3 3 2 1 0 0 20 chnii 3 rd	111 cal F 0 0 2 2 2 0 1 0 7 cal F 7 cal F	2 6 Fouls: Block Block 1 3 0 0 1 1 0 0 0 0 0 0 0 0 0 0 0 0 0	5 -6 NONE 0 -6 2 11 0 -1 0 -1 0 -1 0 -1 0 -1 0 -1 0 -1 0	3PT% FT% 3PT% 3PT% 5hooli 1 ⁴¹ FG% 3PT% 2 ^{ed} FG% 3PT% 3 ^{ed} FG% 3PT% 4 th FG% 3PT% 5PT% 3 ^{ed} FG% 3PT% 5PT%	12-14 14-60 6-26 25-34 Ball Reb ng By P 7-11 0-1 1-1 0-0 4-4 4-10 0-0 4-4 6-15 1-1 4-8 2-4 0-0 16-22 19-40 16-22 19-40 1-2 26-38	30.8% 85.7% 23.3% 23.1% 73.5% ounds: 5.1 eriod 63.6% 0.0% 50% 100% 100% 100% 50% 50% 50% 50% 50% 50% 50% 50% 68.4%	
	eem otals 30 - 65 30 - 65 30 - Marched 34 - Factor Allward 34 - Factor Allward 34 - Rayton Allward 34 - Rayton Allward Harris 30 - Allward Harris	Re Min F 24:54 G 32:05 G 3	14-60 FG M-A 6-8 4-11 0-2 3-4 2-5 0-3 4-7 0-0 0-0 19-40 19-40	6-26 4-4 (4: 3P M-A 0-0 0-0 0-0 0-0 0-0 0-0 0-0 0	25-34 FT M-A 3-6 2-4 1-2 6-10 6-6 3-4 5-6 0-0 0-0 26-38 s from	2 1 18 11 18 11 18 11 18 11 2 4 4 9 0 2 0 6 0 5 1 0 0 2 4 1 0 2 2 4 1 0 0 2 1 0 1 0 1 0 1 0 1 0 1 0 1 0 1 0	unds t Tor 6 34 4 13 2 6 5 1 6 5 1 0 2 42 KY LS 6 1 2 4 2 42 KY LS 6 1 2 4 2 4 2 4 2 4 2 4 2 4 2 4 2 4 4 4 4 4 4 4 4 4 4 4 4 4	24 24 Fouls pr rb 4 3 4 3 4 3 4 3 3 2 2 3 3 1 0 3 0 24 24 50 1 0 24 24 50 1 0 24 24 50 1 0 1 0 2 0 3 0 1 0 1 0 1 0 1 0 1 0 1 0 1 0 1	0 59 15 10 1 12 11 3 13 0 0 65	6 Ter 0 0 0 7 2 1 1 0 0 7 2 1 1 0 0 7 7 2 1 1 0 0 0 7 7 2 1 1 7 7 9 0 0 0 7 7 2 1 1 0 0 0 0 7 7 9 0 0 0 0 0 0 0 0 0 0 0 0 0	10 chnie 1 3 3 4 3 3 2 1 0 0 20 chnie	111 cal F 0 0 0 2 2 2 0 1 0 7 cal F	2 6 Fouls: Block 1 3 0 0 1 1 0 0 0 1 1 0 0 0 1 5 0 0 0 1 5 0 0 0 1 1 1 0 0 0 1 5 1 0 1 5 1 1 1 1	5 -6 NONE 0 -6 2 11 0 -1 0 -1 0 -1 0 -1 0 -1 0 -1 0 -1 0	3PT% FT% 3PT% 3PT% 5hooli 1 ⁴¹ FG% 3PT% 2 ^{ed} FG% 3PT% 3 ^{ed} FG% 3PT% 4 th FG% 3PT% 5PT% 3 ^{ed} FG% 3PT% 5PT%	12-14 14-60 6-26 25-34 Ball Reb ng By P 7-11 0-1 1-1 0-0 4-4 4-10 0-0 4-4 6-15 1-1 4-8 2-4 0-0 16-22 19-40 16-22 19-40 1-2 26-38	30.8% 85.7% 23.3% 23.1% 73.5% ounds: 5.1 eriod 63.6% 0.0% 50% 100% 100% 100% 50% 50% 50% 50% 50% 50% 50% 50% 68.4%	
· · · · · · · · · · · · · · · · · · ·	ean totals totals totals 50-65 50 Agran Michel 24 Faster Allwa 24 Faster Allwa 25 Jane Yorg 25 Jane Yorg 25 Jane Yorg 26 J	Re Min F 24:54 G 35:48 G 09:56 G 38:13 18:49 23:03 11:31 05:41 05:41 05:41 05:41 05:41 05:41 05:41 05:41 05:41 05:41 05:41 05:41 05:41 05:45	14-60 FG M-A 6-8 4-11 0-2 3-4 2-5 0-3 3-4 2-5 0-3 4-7 0-0 0-0 19-40	6-26 4-4 (4: 3P M-A 0-0 0-0 0-0 0-0 0-0 0-0 0-0 0-0 0-0 0	2) FT MA 3-6 2-4 1-2 6-10 6-6 3-4 5-6 0-0 0-0 26-38 s from wers ad Chas Breaks	2 1 18 10 0 0 0 0 0 0 2 4 4 9 0 2 4 9 0 2 0 6 0 5 2 4 1 0 0 2 2 4 1 0 0 0 2 4 1 0 0 0 2 4 1 0 0 1 0 2 1 0 1 0 1 0 1 0 1 0 1 0 1 0 1 0	unds 1 Tor 6 34 1 Tor 6 13 2 6 1 0 2 42 KY LS 6 1 2 42 KY LS 6 1 7 1 0 0 1 7 1 0 1 0 1 0 1 0 1 0 1 0 1 0 1 0	24 24 Fouls PF FD 4 3 3 0 1 4 9 3 2 3 3 3 2 3 3 1 0 3 0 24 24 50 FF FD FD FD FD FD FD FD FD FD	0 59 15 10 1 12 11 3 13 0 0 65	6 Ter 0 0 0 7 2 1 1 0 0 0 7 2 1 1 0 0 0 7 2 1 1 0 0 7 7 7	TO 3 1 3 3 4 3 3 2 1 0 0 0 20 chnii 3rd 11	111 cal F 0 0 2 2 2 0 1 0 7 cal F 7 cal F	2 6 Fouls: Block Block 1 3 0 0 1 1 0 0 0 0 0 0 0 0 0 0 0 0 0	5 -6 NONE 0 -6 2 11 0 -1 0 -1 0 -1 0 -1 0 -1 0 -1 0 -1 0	3PT% FT% 3PT% 3PT% 5hooli 1 ⁴¹ FG% 3PT% 2 ^{ed} FG% 3PT% 3 ^{ed} FG% 3PT% 4 th FG% 3PT% 5PT% 3 ^{ed} FG% 3PT% 5PT%	12-14 14-60 6-26 25-34 Ball Reb ng By P 7-11 0-1 1-1 0-0 4-4 4-10 0-0 4-4 6-15 1-1 4-8 2-4 0-0 16-22 19-40 16-22 19-40 1-2 26-38	30.8% 85.7% 23.3% 23.1% 73.5% ounds: 5.1 eriod 63.6% 0.0% 50% 100% 100% 100% 50% 50% 50% 50% 50% 50% 50% 50% 60.4%	

e LIVESTATS

2019-20 GAME R

Notables: Thursday's win was UK's first over a top-12 ranked team since defeating No. 11 Texas A&M on Feb. 28, 2016 in College Station ... Kentucky hit 11 3-pointers in the game, marking the ninth time this season UK has hit 10 or more 3s in a game with UK sitting 8-1 in those games ... The Aggies entered the game averaging 43.6 rebounds per game with a +11.9-rebounding margin but the Wildcats out rebounded TAMU 33-29.



😞 LIVESTATS

Notables: UK scored just 16 points in the first half, its fewest since scoring 16 against LSU on March 3, 2012 in the SEC Tournament in Nashville, Tenn ... Kentucky went the final 8:39 in the third quarter without a field goal ... Kentucky went just 14-of-60 from the field in the game, which was its lowest percentage this season from the field ... UK hit a season high 25 free throws in the game.

Notables:



2019-20 Kentucky Women's Basketball Combined Team Statistics All games

Game Records					Score by Periods						
Record	Overall	Home	Away	Neutral	Team	1st	2nd	3rd	4th	ОТ	тот
ALL GAMES	15-3	10-1	5-2	0-0	Kentucky	325	333	307	345	0	1310
CONFERENCE	4-2	2-0	2-2	0-0	Kentucky					-	
NON-CONFERENCE	11-1	8-1	3-0	0-0	Opponents	269	220	245	260	0	994

Team Box Score

No	Blaver				Tota	l	3-Poi	nt	F-Thre	ow		Rebo	ounds	;								
NO.	Player	GP-GS	MIN	AVG	FG-FGA	FG%	3FG-FGA	3FG%	FT-FTA	FT%	OFF	DEF	тот	AVG	PF	DQ	Α	то	BLK	STL	PTS	AVG
10	HOWARD, Rhyne	18-18	558:33	31.0	146-327	.446	60-150	.400	79-100	.790	45	70	115	6.4	44	0	45	41	21	42	431	23.9
1	HAINES, Sabrina	18-18	512:31	28.5	57-140	.407	36-84	.429	41-59	.695	28	52	80	4.4	39	0	32	19	0	26	191	10.6
15	PATTERSON, Chasity	7-0	140:45	20.1	22-57	.386	9-27	.333	13-16	.813	5	12	17	2.4	12	0	7	10	0	14	66	9.4
32	ROPER, Jaida	18-7	442:25	24.6	44-106	.415	12-37	.324	29-43	.674	14	28	42	2.3	36	2	58	30	0	18	129	7.2
5	GREEN, Blair	18-4	385:59	21.4	47-127	.370	13-47	.277	15-22	.682	19	27	46	2.6	34	0	20	18	4	10	122	6.8
3	MCKINNEY, KeKe	14-14	400:46	28.6	38-76	.500	10-27	.370	8-14	.571	27	37	64	4.6	22	0	21	21	24	17	94	6.7
12	PASCHAL, Amanda	18-11	464:28	25.8	33-93	.355	6-20	.300	24-30	.800	17	37	54	3.0	32	0	58	23	4	25	96	5.3
14	WYATT, Tatyana	17-17	305:35	18.0	36-105	.343	7-15	.467	9-18	.500	34	47	81	4.8	41	2	4	22	6	5	88	5.2
21	ANYAGALIGBO, Ogechi	17-1	235:26	13.8	22-53	.415	0-0	.000	8-21	.381	18	39	57	3.4	28	0	5	16	6	13	52	3.1
44	COLE, Nae Nae	8-0	75:54	9.5	7-15	.467	0-0	.000	6-8	.750	3	5	8	1.0	14	0	0	8	2	2	20	2.5
34	KING, Emma	10-0	77:38	7.8	7-19	.368	4-13	.308	3-5	.600	0	2	2	0.2	8	0	5	4	0	0	21	2.1
Tea	im										30	36	66					8				
Tot	al	18	3600		459-1118	.411	157-420	.374	235-336	.699	240	392	632	35.1	310	4	255	220	67	172	1310	72.8
Op	ponents	18	3600		360-918	.392	62-248	.250	212-318	.667	193	451	644	35.8	332	5	202	388	63	105	994	55.2

Team Statistics

	UK	OPP	
Scoring	1310	994	
Points per game	72.8	55.2	
Scoring margin	+17.6	-	
Field goals-att	459-1118	360-918	
Field goal pct	.411	.392	
3 point fg-att	157-420	62-248	
3-point FG pct	.374	.250	
3-pt FG made per game	8.7	3.4	
Free throws-att	235-336	212-318	
Free throw pct	.699	.667	
F-Throws made per game	13.1	11.8	
Rebounds	632	644	
Rebounds per game	35.1	35.8	
Rebounding margin	-0.7	-	
Assists	255	202	
Assists per game	14.2	11.2	
Turnovers	220	388	
Turnovers per game	12.2	21.6	
Turnover margin	+9.3	-	
Assist/turnover ratio	1.2	0.5	
Steals	172	105	
Steals per game	9.6	5.8	
Blocks	67	63	
Blocks per game	3.7	3.5	
Winning streak	0	-	
Home win streak	2	-	
Attendance	51570	26293	
Home games-Avg/Game	11-4688	7-3756	
Neutral site-Avg/Game	-	0-0	

Team Results				
Date	Opponent		Score	Att.
11/05/2019	Mount St. Mary's	W	67-44	3575
11/10/2019	at Middle Tenn.	w	67-52	3809
11/13/2019	Stetson	w	67-48	3573
11/16/2019	at Virginia	w	50-47	2507
11/21/2019	Morehead St.	W	79-54	3932
11/26/2019	Grambling	w	81-35	3710
12/01/2019	Austin Peay	w	81-52	3902
12/04/2019	Charlotte	w	86-39	4646
12/08/2019	Samford	w	79-49	3795
12/11/2019	Winthrop	w	91-36	3779
12/15/2019	Louisville	L	66-67	11256
12/21/2019	at California	w	63-61	1426
01/02/2020	at South Carolina	L	72-99	12261
01/05/2020	Tennessee	w	80-76	5516
01/09/2020	at Alabama	w	81-71	2322
01/12/2020	at Florida	W	65-45	1431
01/16/2020	Texas A&M	W	76-54	3886
01/19/2020	at LSU	L	59-65	2537





2019-20 Kentucky Women's Basketball Combined Team Statistics In Conference games

Game Records					_ Score by Periods								
Record	Overall	Home	Away	Neutral	Team	1st	2nd	3rd	4th	ОТ	тот		
ALL GAMES	4-2	2-0	2-2	0-0	Kentucky	92	127	83	101	0	433		
CONFERENCE	4-2	2-0	2-2	0-0			127		151	-			
NON-CONFERENCE	0-0	0-0	0-0	0-0	Opponents	119	111	83	97	0	410		

Team Box Score

	Player				Tota	I	3-Poi	nt	F-Thre	ow		Rebo	ounds	5								
NO.	Flayer	GP-GS	MIN	AVG	FG-FGA	FG%	3FG-FGA	3FG%	FT-FTA	FT%	OFF	DEF	тот	AVG	PF	DQ	Α	то	BLK	STL	PTS	AVG
10	HOWARD, Rhyne	6-6	209:29	34.9	58-120	.483	25-57	.439	39-53	.736	24	26	50	8.3	16	0	15	14	9	17	180	30.0
1	HAINES, Sabrina	6-6	169:58	28.3	18-47	.383	12-30	.400	12-14	.857	10	13	23	3.8	17	0	9	7	0	7	60	10.0
15	PATTERSON, Chasity	6-0	116:41	19.4	19-46	.413	8-22	.364	11-14	.786	4	9	13	2.2	10	0	7	7	0	10	57	9.5
12	PASCHAL, Amanda	6-0	163:06	27.2	14-29	.483	4-9	.444	14-16	.875	3	6	9	1.5	15	0	12	6	0	10	46	7.7
3	MCKINNEY, KeKe	2-2	63:08	31.6	6-9	.667	3-4	.750	0-0	.000	8	2	10	5.0	8	0	2	3	1	1	15	7.5
5	GREEN, Blair	6-4	135:24	22.6	12-45	.267	4-18	.222	4-6	.667	5	10	15	2.5	15	0	9	4	1	4	32	5.3
32	ROPER, Jaida	6-6	140:08	23.4	8-29	.276	2-8	.250	9-12	.750	8	5	13	2.2	16	1	9	9	0	4	27	4.5
44	COLE, Nae Nae	2-0	24:41	12.3	2-3	.667	0-0	.000	0-0	.000	0	3	3	1.5	2	0	0	2	2	1	4	2.0
21	ANYAGALIGBO, Ogechi	5-0	84:18	16.9	3-17	.176	0-0	.000	1-2	.500	6	11	17	3.4	14	0	1	6	3	4	7	1.4
14	WYATT, Tatyana	6-6	91:16	15.2	2-27	.074	1-5	.200	0-0	.000	7	11	18	3.0	18	1	1	6	2	0	5	0.8
34	KING, Emma	1-0	01:51	1.9	0-1	.000	0-1	.000	0-0	.000	0	0	0	0.0	0	0	0	0	0	0	0	0.0
Теа	am										14	8	22					4				
Tot	tal	6	1200		142-373	.381	59-154	.383	90-117	.769	89	104	193	32.2	131	2	65	68	18	58	433	72.2
Op	ponents	6	1200		144-305	.472	14-50	.280	108-153	.706	73	150	223	37.2	103	1	76	110	27	31	410	68.3

	UK	OPP
Scoring	433	410
Points per game	72.2	68.3
Scoring margin	+3.8	-
Field goals-att	142-373	144-305
Field goal pct	.381	.472
3 point fg-att	59-154	14-50
3-point FG pct	.383	.280
3-pt FG made per game	9.8	2.3
Free throws-att	90-117	108-153
Free throw pct	.769	.706
F-Throws made per game	15.0	18.0
Rebounds	193	223
Rebounds per game	32.2	37.2
Rebounding margin	-5.0	-
Assists	65	76
Assists per game	10.8	12.7
Turnovers	68	110
Turnovers per game	11.3	18.3
Turnover margin	+7.0	-
Assist/turnover ratio	1.0	0.7
Steals	58	31
Steals per game	9.7	5.2
Blocks	18	27
Blocks per game	3.0	4.5
Winning streak	0	-
Home win streak	2	-
Attendance	9402	18551
Home games-Avg/Game	2-4701	4-4638
Neutral site-Avg/Game		0-0

Team Results

Date	Opponent	Score	Att.	
01/02/2020	at South Carolina	L	72-99	12261
01/05/2020	Tennessee	W	80-76	5516
01/09/2020	at Alabama	W	81-71	2322
01/12/2020	at Florida	W	65-45	1431
01/16/2020	Texas A&M	W	76-54	3886
01/19/2020	at LSU	L	59-65	2537





2019-20 Kentucky Women's Basketball Team Game-by-Game All games

				Total		3-Point	ers	Free th	ows		Rebo	ounds								
Opponent	Date	Score		FG-FGA		3FG-FGA	PCT	FT-FTA	PCT	OFF		тот	AVG	PF	Α	то	BLK	STL	PTS	AVG
Mount St. Mary's	11/05/2019	67-44	W	22-66	.333	6-22	.273	17-24	.708	18	26	44	44.0	15	15	12	6	11	67	67.0
at Middle Tenn.	11/10/2019	67-52	w	25-64	.391	7-21	.333	10-14	.714	18	24	42	43.0	21	14	16	7	7	67	67.0
Stetson	11/13/2019	67-48	w	26-74	.351	4-20	.200	11-18	.611	19	22	41	42.3	9	18	12	4	9	67	67.0
at Virginia	11/16/2019	50-47	w	17-57	.298	6-20	.300	10-12	.833	11	27	38	41.3	20	7	23	0	7	50	62.8
Morehead St.	11/21/2019	79-54	W	29-73	.397	11-32	.344	10-19	.526	15	22	37	40.4	20	18	6	6	7	79	66.0
Grambling	11/26/2019	81-35	W	28-57	.491	10-29	.345	15-21	.714	11	26	37	39.8	11	18	13	5	11	81	68.5
Austin Peay	12/01/2019	81-52	w	34-60	.567	4-13	.308	9-17	.529	9	31	40	39.9	11	21	18	5	8	81	70.3
Charlotte	12/04/2019	86-39	w	29-62	.468	10-22	.455	18-23	.783	11	28	39	39.8	5	16	8	3	10	86	72.3
Samford	12/08/2019	79-49	W	30-57	.526	11-23	.478	8-15	.533	8	27	35	39.2	16	23	10	4	10	79	73.0
Winthrop	12/11/2019	91-36	w	33-63	.524	13-23	.565	12-22	.545	11	22	33	38.6	18	19	15	5	14	91	74.8
Louisville	12/15/2019	66-67	L	22-50	.440	10-19	.526	12-15	.800	7	10	17	36.6	9	11	8	2	7	66	74.0
at California	12/21/2019	63-61	w	22-62	.355	6-22	.273	13-19	.684	13	23	36	36.6	24	10	11	2	13	63	73.1
at South Carolina	01/02/2020	72-99	L	23-58	.397	7-21	.333	19-23	.826	11	9	20	35.3	24	8	14	1	9	72	73.0
Tennessee	01/05/2020	80-76	w	28-70	.400	13-27	.481	11-15	.733	18	18	36	35.4	21	16	13	5	8	80	73.5
at Alabama	01/09/2020	81-71	w	27-58	.466	16-31	.516	11-17	.647	12	20	32	35.1	25	14	14	5	10	81	74.0
at Florida	01/12/2020	65-45	W	22-70	.314	6-24	.250	15-18	.833	19	19	38	35.3	17	7	6	1	15	65	73.4
Texas A&M	01/16/2020	76-54	W	28-57	.491	11-25	.440	9-10	.900	11	22	33	35.2	20	14	11	4	5	76	73.6
at LSU	01/19/2020	59-65	L	14-60	.233	6-26	.231	25-34	.735	18	16	34	35.1	24	6	10	2	11	59	72.8
Total		1310		459-1118	.411	157-420	.374	235-336	.699	240	392	632	35.1	310	255	220	67	172	1310	72.8
Opponents		994		360-918	.392	62-248	.250	212-318	.667	193	451	644	35.8	332	202	388	63	105	994	55.2

Kentucky Averages

Games Played	Points/ game	FG Pct	3FG Pct	FT Pct	Rebounds/ game	Assists/ game	Turnovers/ game	Assist/Turnover ratio	Steals/ game	Blocks/ game
18	72.8	41.1	37.4	69.9	35.1	14.2	12.2	1.2	9.6	3.7

