



TV - SEC Network PBP: Brenda VanLengen Analyst: Andraya Carter

Radio - UK Sports Network

PBP: Darren Headrick 630AM WLAP (Lexington)

000

Live Stats

kentucky.statbroadcast.com Password: gocats1920 (home games only)

Tickets (home games) UKathleticstix.com

Reserved - \$10 General Admission - \$8 Kids/Seniors - \$5

Follow the Cats

Twitter: @KentuckyWBB Instagram: @KentuckyWBB Facebook: /KentuckyWBB

	2019-20 KENTUCKY WBB SCHEDULE					
Octob	er/November 2019					
30	SOUTHERN INDIANA [EXH]		W, 80-44			
5	MOUNT ST. MARY'S	SEC NETWORK+	W, 67-44			
10	at Middle Tennessee	ESPN+	W, 67-52			
13	STETSON	SEC NETWORK+	W, 67-48			
16	at Virginia	ACCN Extra	W, 50-47			
21	MOREHEAD STATE	SEC NETWORK+	W, 79-54			
26	GRAMBLING STATE	SEC NETWORK+	W, 81-35			
Decen	nber 2019					
1	AUSTIN PEAY	SEC NETWORK	W, 81-52			
4	CHARLOTTE	SEC NETWORK+	W, 86-39			
8	SAMFORD	SEC NETWORK+	W, 79-49			
11	WINTHROP [®]	ESPN3	W, 91-36			
15	#7/7 LOUISVILLE [®]	ESPN	L, 67-66			
21	at California	Cal Live Stream	W, 63-61			
Januai	ry 2020					
2	at #4/5 South Carolina*	SECN Whip.	L, 72-99			
5	#22/23 TENNESSEE*	ESPN2	W, 80-76			
9	at Alabama*	SEC Network+	W, 81-71			
12		ESPNU	W, 65-45			
16	#12/12 TEXAS A&M*	SEC NETWORK	W, 76-54			

at LSU*

AUBURN*

at Missouri*

19

27

30

rebiu	al y 2020		
2	FLORIDA*	SEC NETWORK	1 P.M.
6	ALABAMA*	SEC NETWORK+	7 P.M.
9	at Arkansas*	ESPN2	4 p.m.
16	MISSISSIPPI STATE*	ESPN2	5 P.M.
20	at Ole Miss*	SEC Network+	8 p.m.
23	SOUTH CAROLINA*	SECN/ESPN2	2 P.M.
27	GEORGIA*	SEC NETWORK+	7 P.M.

SEC Network

SEC NETWORK

SEC NETWORK

L, 65-59

W. 68-61

W, 61-47

March 2020

1	at Vanderbilt*	SECN Whip.	2:05 p.m.
4-8	SEC Tournament (N1)	SECN/ESPNU/2	TBD
20-23	NCAA First & Second Rounds (1	N2)	TBD
27-30	NCAA Regionals (N3)		TBD

April 2020

3 & 5 NCAA Final Four (N4) TBA

* denotes SEC game; SEC Whip. = SEC Network Whiparound Coverage of all games (full game on SECN+); All game times are EST and subject to change due to TV selection; All home games are ALL CAPS and will be played at Memorial Coliseum unless noted otherwise; & denotes game at Rupp Arena; N1 – SEC Tournament – Greenville, S.C. (Bon Secours Wellness Arena); N2 – NCAA First & Second Rounds – TBD; N3 – NCAA Regionals – Greenville, S.C. (Bon Secours Wellness Arena), Fort Wayne, Ind. (Allen County War Memorial Coliseum), Portland, Ore. (Moda Center), Dallas, Texas (Moody Coliseum); N4 - NCAA Final Four - New Orleans, La. (Smoothie King Center)



Record: 17-3, 6-2 SEC

Home: 11-1 | Away: 6-2 | Neutral: 0-0 Ranking: No. 13 (AP)/No. 13 (Coaches) Last Game: W, 62-47 at Missouri (1/30) Coach: Matthew Mitchell (Miss. State, '95) Overall: 328-157 (.676) (15th season) R at UK: 298-128 (.699) (13th season)



Record: 11-10, 2-6 SEC

Home: 7-5 | Away: 3-4 | Neutral: 1-1

Ranking: not ranked

Last Game: L, 77-68 vs. LSU (1/30) Coach: Cameron Newbauer (IUPUFW, '01) Overall: 109-102 (.516) (7th season) at UF: 30-52 (.365) (3rd season)

QUICK NOTES

- Kentucky is in its 46th season with a 840-543 (.607) all-time record.
- The Wildcats have had great success in Memorial Coliseum, sitting at 458-157 (.744) overall in the historic building, including a 171-31 (.846) mark under head coach Matthew Mitchell.
- For the fifth time under head coach Matthew Mitchell and the first since 2015-16, UK started its season with 10 straight wins. UK's best start under MM is 11-0 three times. The previous four times UK has won its first 10 games they have advanced to the NCAA Tournament Sweet 16 all four years and the NCAA Elite Eight twice.
- Kentucky is currently ranked No. 13 in the AP Top 25 after starting its season ranked or receiving votes for the 11th time under Mitchell.
- UK has played its best basketball this season at home, sitting 11-1 at home and 10-0 at Memorial Coliseum. In its 12 home games, UK is averaging 76.8 points per game, hitting 44.7 percent from the field and 40 percent from 3. The Wildcats are limiting opponents to 51.3 points per game at home and have a field-goal percentage defense of 36.9 forcing 22.9 turnovers per game with a +10.8 turnover margin.
- Kentucky has hit 10 or more 3s in 10 games this season, including a school record four straight games in December (Charlotte, Samford, Winthrop, Louisville). For the year, UK is hitting 37.5 percent from 3 ranking top 20 nationally in 3PFG makes and 3PFG percentage.
- UK has forced 15 of its 20 opponents into 20+ turnovers. The Wildcats have forced 434 turnovers this year and scored 478 points off those miscues amassing 33% of its total scoring. UK has scored 20+ points off turnovers in 16 games, including 31 vs. Florida.
- The Wildcats rank 17th nationally and first in the SEC in scoring defense, limiting opponents to 55.1 points per game. UK started the season by limiting 10 straight opponents to 54 points or less, which was a program record.
- Rhyne Howard tied a school record with 43 points vs. Alabama. She is the first player in school history to score 37 or more points in consecutive games and the first UK player to score 25+ points in five straight games. Howard leads the nation in scoring with 441 points. Howard is out with a fractured finger until mid-February.
- In 45 years, Kentucky has 94 wins over ranked opponents, including 53 of those wins coming under Mitchell.





2019-20 KENTUCKY WBB ROSTER

NUMERICAL						
No.	Name	Pos.	CI.	Ht.	Hometown/High School/Previous College	
1	Sabrina Haines	G	RSr.	5-10	Phoenix, Ariz./Desert Vista HS/Arizona State	
3	KeKe McKinney	F	Jr.	6-1	Knoxville, Tenn./Fulton HS	
5	Blair Green	G	So.	6-0	Harlan County, Ky./Harlan County HS	
10	Rhyne Howard	G	So.	6-2	Cleveland, Tenn./Bradley Central HS	
11	Deasia Merrill	F	Fr.	6-1	Villa Rica, Ga./Villa Rica HS	
12	Amanda Paschal	G	RSr.*	5-7	Brooklyn, N.Y./Chipley HS/Gulf Coast State	
14	Tatyana Wyatt	F	Jr.	6-2	Columbus, Ga./Columbus HS	
15	Chasity Patterson	G	Jr.	5-5	Houston, Texas/North Shore/Texas	
21	Ogechi Anyagaligbo	F	RSr.*	6-1	Miami, Fla./Miami Country Day/Stony Brook	
23	Kameron Roach	G	Jr.	5-6	Hopkins, S.C./Lower Richland HS	
32	Jaida Roper	G	Sr.	5-6	Memphis, Tenn./Houston HS	
34	Emma King	G	Fr.	5-10	Stanford, Ky./Lincoln County HS	
44	Nae Nae Cole	C	RSr.*	6-3	Gainesville, Va./Paul VI HS/NC State	
44%	Dre'una Edwards	F	So.	6-2	Las Vegas, Nev./Liberty HS/Utah	

ALPHABETICAL						
No.	Name	Pos.	Cl.	Ht.	Hometown/High School/Previous College	
21	Ogechi Anyagaligbo	F	RSr.*	6-1	Miami, Fla./Miami Country Day/Stony Brook	
44	Nae Nae Cole	С	RSr.*	6-3	Gainesville, Va./Paul VI HS/NC State	
44%	Dre'una Edwards	F	So.	6-2	Las Vegas, Nev./Liberty HS/Utah	
5	Blair Green	G	So.	6-0	Harlan, Ky/Harlan County HS	
1	Sabrina Haines	G	RSr.	5-10	Phoenix, Ariz./Desert Vista HS/Arizona State	
10	Rhyne Howard	G	So.	6-2	Cleveland, Tenn./Bradley Central HS	
34	Emma King	G	Fr.	5-10	Stanford, Ky./Lincoln County HS	
3	KeKe McKinney	F	Jr.	6-1	Knoxville, Tenn./Fulton HS	
11	Deasia Merrill	F	Fr.	6-1	Villa Rica, Ga./Villa Rica HS	
12	Amanda Paschal	G	RSr.*	5-7	Brooklyn, N.Y./Chipley HS/Gulf Coast State	
15	Chasity Patterson	G	Jr.	5-5	Houston, Texas/North Shore/Texas	
23	Kameron Roach	G	Jr.	5-6	Hopkins, S.C./Lower Richland HS	
32	Jaida Roper	G	Sr.	5-6	Memphis, Tenn./Houston HS	
14	Tatyana Wyatt	F	Jr.	6-2	Columbus, Ga./Columbus HS	
0/ -1	0/ denotes places will sit aut 2010-20 seeses due to NCAA transfer vules					

[%] denotes player will sit out 2019-20 season due to NCAA transfer rules

Coaching Staff

Head Coach: Matthew Mitchell (Mississippi State, 1995) – 15th season, 13th as Kentucky Head Coach **Associate Head Coach:** Kyra Elzy (Tennessee, 1999, 2001) – 4th season, 8th at Kentucky

Assistant Coach: Niya Butts (Tennessee, 2000; Tennessee Tech, 2002) – 4th season, 9th at Kentucky **Assistant Coach:** Amber Smith (Kentucky, 2011) – 2nd season, 9th at Kentucky (player/support staff)

Support Staff

Assistant Athletics Director/Women's Basketball: Amy Tilley (Kentucky, 2007; EKU, 2011 & 2014)

Special Assistant to the Head Coach: Lin Dunn (UT Martin, 1969)

Sr. Associate AD/Women's Basketball Admin.: Rachel Baker (Berea College, 1999; Ohio State, 2001)

Director of Recruiting: Aisha Foy (Radford, 2016; Southeast Missouri State, 2018)

Recruiting Assistant: Jackie Clark (Kentucky, 2015; Kentucky, 2017) Director of Player Development: Daniel Boice (Arizona, 2014, 2016) Coaching Video Coordinator: Tony Nakashima (Pacific Union, 2010)

Staff Support Associate: Carrie Marshall (Kentucky, 2003)

Creative Director: Kim Troxall (SCAD, 1994)

Senior Athletic Trainer: Courtney Jones (Purdue, 2001) Nutrition Coach: Monica Fowler (Kentucky, 2010) Team Physician: Dr. Robert Hosey (Virginia Tech, 1989)

Strength & Conditioning Coach: John Spurlock (Hanover College, 2005) Academic Counselor: Tiffany Hayden (Kentucky, 2001; Louisville, 2009) Communications and PR Director: Evan Crane (Kentucky, 2010) Communications and PR Assistant: Cami Moore (Kentucky, 2018)

Equipment Manager: Kortez Wilson (Kentucky, 2014)

BY CLASS

Seniors (5)

Ogechi Anyagaligbo Nae Nae Cole Sabrina Haines Amanda Paschal Jaida Roper

Juniors (4)

KeKe McKinney Chasity Patterson Kameron Roach Tatyana Wyatt

Sophomores (3)

Dre'una Edwards Blair Green Rhyne Howard

Freshmen (2)

Emma King Deasia Merrill

BY HEIGHT

5-5	Chasity Patterson
5-6	Jaida Roper
	Kameron Roach
5-7	Amanda Paschal
5-10)Sabrina Haines
	Emma King
6-0	Blair Green
6-1	Ogechi Anyagaligbo
	KeKe McKinney
	Deasia Merrill
6-2	Tatyana Wyatt
	Rhyne Howard
	Dre'una Edwards
6-3	Nae Nae Cole

PRONUNCIATION

Ogechi Anyagaligbo

(oh-GECH-ee on-ya-gull-LEE-bo)

Jaida Roper (JAY-duh)

Tatyana Wyatt (TOT-e-on-uh)

Amanda Paschal (PAS-kel)

Rhyne Howard (pronounced like RYAN)

^{*} denotes player has already graduated from UK with a bachelor's degree



2019-20 RADIO/TELEVISION CHART



5-10 - R-Sr. - TR - G Phoenix, Ariz. (Arizona St./Desert Vista HS)



6-1 – Jr. – F Knoxville, Tenn. (Fulton HS)



6-0 - So. - GHarlan County, Ky. (Harlan County HS)



6-2 – So. – G Cleveland, Tenn. (Bradley Central HS)



6-1 – Fr. – F Villa Rica, Ga. (Villa Rica HS)



5-7 – R-Sr. – G Brooklyn, N.Y. (Chipley HS/Gulf Coast St. JC)



6-2 – Jr. – F Columbus, Ga. (Columbus HS)



5-5 – Jr. – T – G Houston, Texas (North Shore HS/Texas)



6-1 - R-Sr. - F Miami, Fla. (Miami County Day HS/Stony Brook)



5-6 – Jr. – G Hopkins, S.C. (Lower Richland HS)



5-6 – Sr. – G Memphis, Tenn. (Houston HS)



5-10 – Fr. – G Stanford, Ky. (Lincoln County HS)



6-3 – R-Sr. – TR – C Gainesville, Va. (NC State/Paul VI HS)



6-2 – So. – F Las Vegas, Nev. (Liberty HS/Utah)



* sitting out 2019-20 season due to NCAA transfer rules



Head Coach 13th Season Louisville, Miss.



Associate Head Coach (8th overall at UK) LaGrange, Ky.



Assistant Coach (9th overall at UK) Americus, Ga.



Assistant Coach (9th overall at UK) Winter Haven, Fla.



Asst. AD/Director of Ops. (10th overall at UK) Somerset, Ky.





RHYNE HOWARD · 6-2 · SOPHOMORE · GUARD · CLEVELAND, TENN.

- Only player in program history to record 25+ points in 5 straight games. Scored 37 vs. Tennessee and school-record tying 43 at Alabama.
- Hit seven 3s against UT and Alabama, First UK player to hit seven or more 3s in consecutive games, First UK player to score 37+ in consecutive games.
- Three-time SEC Player of the Week. Was espnW Player of the Week on Dec. 6. Out until mid-February due to a fractured finger she sustained vs. AU.



SABRINA HAINES · 5-10 · RS-JUNIOR · GUARD · PHOENIX, ARIZ.

- Is 40-of-96 from 3 this season, including hitting two or more 3s in 5 of last 7 games. Has 10+ points in 13 games. Has 3+ 3s in eight games.
- Clutch for Kentucky against Auburn with season-high tying 17 points hitting four 3s with five rebounds. Had 15 points vs. TAMU with three 3s.
- Played in 75 career games with 38 starts at Arizona State before her third season was cut short after only nine games due to injury.



JAIDA ROPER \cdot 5-6 \cdot SENIOR \cdot GUARD \cdot MEMPHIS, TENN.

- Amazing performance vs. Winthrop with a career-high 30 points, going 12-of-13 from the field and 3-of-4 from 3 with four assists.
- Came off the bench to score 13 points with two assists, two steals and one rebound against Mount St. Mary's. Went 6-of-8 from FT line in game.
- Career-high eight assists against Stetson and leads Kentucky with 58 assists this season, adding 17 steals. Scored 10+ in six games.



KEKE MCKINNEY · 6-1 · JUNIOR · FORWARD · KNOXVILLE. TENN.

- Missed 4 games due to severe headaches but returned vs. Auburn with 13 points (6-6 FG, 1-1 3FG) with eight rebounds and a block.
- Hit two big 3s and went 3-of-4 from the field against Tennessee with four rebounds, a block, assist and steal. Is 10-of-27 from 3 this season. First career double-double against Stetson with 10 points and 10 rebounds in 32 minutes of play. Leads UK this season with 25 blocks.



TATYANA WYATT · 6-2 · JUNIOR · FORWARD · COLUMBUS. GA.

- Started 19 games this season averaging 5.1 points and second with 4.4 rebounds. Career-high tying 10 rebounds against Stetson with nine points.
- Was 5-of-8 from the field and 2-of-3 from 3 against Louisville with 12 points and five rebounds in a season-high 28 minutes of play.
- Strong performance against Winthrop with 10 points and six rebounds going 4-of-8 from the field and 2-of-2 from 3. Is 8-of-17 from 3 this year.



BLAIR GREEN · 6-0 · SOPHOMORE · GUARD · HARLAN COUNTY. KY.

- Has started last 6 games. Best game vs. TAMU with career-high tying 13 points hitting three 3s. Led UK in rebs vs. Mizzou for 1st time in career.
- Tied a career high in scoring against Winthrop with 13 points, going 5-of-13 from the field and 2-of-5 from 3 with four rebounds and two steals.
- Scored 12 points vs. Morehead State and Grambling State, marking the first time she has accomplished the feat in consecutive games in her career.



AMANDA PASCHAL · 5-7 · RS-SENIOR · GUARD · BROOKLYN. N.Y.

- Started against Missouri and scored a career-high 18 points going 8-of-14 from the field with a 3-pointer, five rebounds, three assists.
- Led Kentucky against Middle Tennessee scoring a team-high 16 points with six rebounds and three assists. Had career-high 8 assists against MSU.
- Off the bench to score 13 points with three steals at South Carolina. Has 64 assists this season and has led UK in assists six times this season.



EMMA KING · 5-10 · FRESHMAN · GUARD · STANFORD, KY.

- Played a season-high 17 minutes against Winthrop scoring three points with two rebounds and two assists. Has played in 11 games.
- Came off the bench to play 12 minutes and knocked down two 3s in the season opener vs. Mount St. Mary's. Hit a 3 against Charlotte.
- Led Lincoln County in scoring as a senior averaging 18.5 points and 7.3 rebounds while hitting 44.3 percent from the field and 38.2 percent from 3.



CHASITY PATTERSON · 5-6 · JUNIOR · GUARD · HOUSTON, TEXAS

- Career game at UF with 20 points hitting three 3s with five boards and four steals. Scored 15 points at South Carolina with two assists, three steals.
- First game at Kentucky was win at Cal, scoring nine points with four steals and four rebounds. Had 12 points vs. Mizzou, including 10pts in 2nd qtr.
- Mid-year transfer from Texas who missed the 2019 spring semester and 2019 fall semester due to NCAA transfer rules. Led UK in steals 3 times.



OGECHI ANYAGALIGBO · 6-1 · RS-SENIOR · FORWARD · MIAMI. FLA.

- Strong performance off the bench against Tennessee, playing 21 minutes with six points and five rebounds, playing great interior defense.
- Huge 22 minutes in the post at Middle Tennessee with 10 points and seven rebounds, going 5-of-7 from the field.
- Best game came at Tennessee last season, recording a season-high 13 points on 6-of-7 shooting with three rebounds and a steal.



NAE NAE COLE · 6-3 · RS-SENIOR · CENTER · GAINESVILLE, VA.

- Huge career-high 22 minutes against Texas A&M scoring four points with two rebounds a block and a steal. Played great interior defense vs. TAMU.
- Played six minutes against Austin Peay and scored seven points with a rebound going 3-of-4 from the field and 1-of-2 from the free-throw line.
- Played 11 minutes at Virginia her home state scoring four points with one rebound. Was a perfect 4-of-4 from the free-throw line in the game.



KAMERON ROACH · 5-6 · JUNIOR · GUARD · HOPKINS. S.C.

- Played in 13 games in 2018-19 seeing 4.2 minutes per game before she tore her Achilles towards the end of 2018-19.
- Is still recovering from the injury last season but should be available for Kentucky closer to league play.
- Saw six minutes in the 2018-19 season opener vs. Alabama State with three steals, four rebounds and recorded her first 3 in a game



DEASIA MERRILL · 6-1 · FRESHMAN · FORWARD · VILLA RICA. GA.

- Will miss the 2019-20 season due to an ACL injury in her right knee that she sustained in preseason practice.
- Was a three-time Atlanta Journal-Constitution First-Team All-State performer and was class 5A player of the year as a senior averaging 25.6 points, 15.4 rebounds, 6.3 assists, 5.2 steals and 4.2 blocks per game



DRE'UNA EDWARDS · 6-2 · SOPHOMORE · FORWARD · LAS VEGAS. NEV.

- Transfered to UK after her freshman season at Utah averaging 11.6 points and 6.7 rebounds en route to Pac-12 Freshman of the Year honors.
- Scored 20 or more points three times for the Utes, including 18 double-digit scoring games. Had 21 points vs. UCLA and Arizona.
- Will miss the 2019-20 season due to NCAA transfer rules and a torn ACL she sustained at the end of the 2019 season.



NATIONAL POLLS

THE ASSOCIATED PRESS TOP 25 South Carolina(26) 19-1 746 Baylor(3) 17-1 716 17-2 671 Oregon UConn 18-1 665 Louisville(1) 20-1 643 Stanford 18-2 599 NC State 19-1 552 UCLA 18-1 528 500 9 Mississippi State 18-3 10 Oregon State 16-4 479 437 DePaul 19-2 11 Gonzaga 20-1 382 12 15-3 380 13 Kentucky Florida State 17-3 379 15 Texas A&M 17-3 352 Arizona 16-3 288 16 273 17 Maryland 16-4 240 18 Iowa 17-3 19 Arizona State 15-5 212 20 Indiana 15-5 152 South Dakota 19-2 127 21 16-4 125 22 Tennessee 23 Northwestern 17-3 111 Missouri State 73 25 Arkansas 16-4 56

Other UK opps receiving votes: LSU 2

	USA TODAY/COACHES PRESEA	SON TOP	25
1	Baylor(18)	17-1	761
2	South Carolina(12)	19-1	745
3	Oregon	17-2	693
4	Louisville(1)	20-1	690
5	UConn	18-1	667
6	Stanford	18-2	620
7	NC State	19-1	566
8	Mississippi State	18-3	539
9	UCLA	18-1	509
10	Oregon State	16-4	501
11	Gonzaga	20-1	444
12	DePaul	19-2	435
13	Kentucky	16-3	392
14	Florida State	17-3	362
15	Texas A&M	17-3	339
16	Maryland	16-4	298
17	Arizona	16-3	266
18	South Dakota	19-2	225
19	Iowa	17-3	207
20	Arizona State	15-5	182
21	Missouri State	16-3	131
22	Tennessee	16-4	115
23	Indiana	16-5	86
24	Florida Gulf Coast	20-2	76
25	Arkansas	16-4	75
Othe	er LIK onns receiving votes: ISII 5		

Other UK opps receiving votes: LSU 5

Feb. 25 March 4 March 11

March 18

WEEK-BY-W	EEI	<
-----------	-----	---

	WELLIN DI WELLIN		
DATE		AΡ	COACHES
Preseason		13	16
Nov. 12		13	
Nov. 19		13	14
Nov. 26		14	14
Dec. 3		15	14
Dec. 10		14	11
Dec. 17		14	13
Dec. 24		13	13
Dec. 31		13	13
Jan. 7		14	14
Jan. 14		11	11
Jan. 21		12	13
Jan. 28		13	13
Feb. 4			
Feb. 11			
Feb. 18			

BY THE BIG BLUE NUMBERS

wins in Kentucky Women's Basketball history

career points for Rhyne Howard, needing 34 more to join 1K club

points for Rhyne Howard this season, ranking top-10 nationally

wins by Coach Mitchell in his 13 seasons at Kentucky

3-pointers made this season which ranks 15th in the nation

percent graduation rate under Coach Mitchell

number of ranked teams UK had defeated under Coach Mitchell

players have received All-SEC honors under Coach Mitchell

straight semesters with a overall team GPA above a 3.0

straight seasons ranking top 25 in national attendance

NCAA Tournament appearances under Coach Mitchell

Sweet 16 appearances under Coach Mitchell





WOMEN'S BASKETBALL

KENTUCKY'S RECORD WHEN...

KENTUCKY S RECURD	WHEN	•••
	ALL	SEC
Leading or tied at halftime	14-1	5-0
Trailing at halftime	3-2	1-2
Shoot 50 percent or higher	3-0	0-0
Shoot 60 percent or higher	0-0	0-0
Shoot less than 50 percent	14-3	6-2
Shoot higher percentage than opp.	11-0	3-0
Shoot lower percentage than opp	6-3	3-2
Opp. shoot worse than 50 percent	17-1	6-1
Opp. shoot 50 percent or higher	0-2	0-1
Opp. shoot 60 percent or higher	0-1	0-1
Score less than 60 points	1-1	0-1
Score 60 or more points	16-2	6-1
Score 70 or more points	9-1 6-0	3-1
Score 80 or more points		2-0
Score 90 or more points	1-0	0-0
Score 100 or more points	0-0 0-0	0-0
Opp. score 30 or less points	3-0	0-0 0-0
Opp. score 40 or less points Opp. score 50 or less points	9-0	2-0
Opp. score 60 or less points	13-0	3-0
Opp. score 70 or less points	15-2	4-1
Opp. score 80 or less points	17-2	6-1
Opp. score 60 or more points	4-3	3-2
Opp. score 70 or more points	2-1	2-1
Opp. score 80 or more points	0-1	0-1
Opp. score 90 or more points	0-1	0-1
Outrebound or same as opponent	10-0	2-0
Outrebounded by opponent	7-3	4-2
Commit fewer turnovers than opp.	16-2	6-1
Commit same turnovers as opp.	0-0	0-0
Commit more turnovers than opp.	1-1	0-1
Commit single digit turnovers	3-1	1-0
Force 20 or more turnovers	14-1	4-1
Force 25 or more turnovers	5-0	2-0
Make 6 or more 3-pointers	14-3	5-2
Make 5 or fewer 3-pointers	3-0	1-0
Opp. make 6 or more 3-pointers	3-0	0-0
Opp. make 5 or fewer 3-pointers	13-3	5-2
Game decided by 10 pts or less:	5-2	3-1
Game decided by 1-5 pts:	3-1	1-0
Game decided by 6-10 pts:	2-1	2-1
Game decided by 11-15 pts:	2-0	1-0
Game decided by 16+ pts:	10-1	2-1
Overtime games:	0-0	0-0
Televised games:	15-3	6-2
SEC Network+	8-0	1-0
ESPNU	1-0	1-0
ESPN2	1-0	1-0
ESPN+ SEC Network	1-0 3-2	0-0
ESPN	0-1	3-2 0-0
ACC Network Extra	1-0	0-0
Games vs. AP ranked opponents:	2-2	2-1
Games vs. AP Top 10	0-2	0-1
Games following a loss:	3-0	2-0
Games following a win:	13-3	4-2
More points in the paint than opp.:	6-0	0-0
Fewer points in the paint than opp.:	6-3	4-2
Same points in the paint than opp.:	5-0	2-0
More points off turnovers:	16-2	6-1
Fewer points off turnovers:	1-1	0-1
Same points off turnovers:	0-0	0-0
More bench points than opp.:	11-0	5-0
Fewer bench points than opp.:	6-3	1-2
Same bench points as opp.:	0-0	0-0
More 2nd-chance points than opp.:	11-1	1-1
Fewer 2nd-chance points than opp.:	6-2	5-1
Same 2nd-chance points as opp.:	0-0	0-0
One UK player scores 10+:	1-0	0-0
Two UK players score 10+:	5-0	2-0
Three UK players score 10+	8-3 1-0	4-2 0-0
Four UK players score 10+: Five UK players score 10+:	2-0	0-0
Six UK players score 10+:	0-0	0-0
Seven UK players score 10+:	0-0	0-0
Eight UK players score 10+:	0-0	0-0
On Monday:	1-0	1-0
On Tuesday:	2-0	0-0
On Wednesday:	4-0	0-0
On Thursday:	4-1	3-1
On Friday:	0-0	0-0
On Saturday:	2-0	0-0
On Sunday:	4-2	2-1
In November:	6-0	0-0
In December:	5-1	0-0
In January:	6-2	6-2
In February:	0-0	0-0
In March:	0-0	0-0
In April:	0-0	0-0

SERIES HISTORY VS. FLORIDA

- Kentucky and Florida will meet for the 58th time in program history Sunday with UK leading the all-time series 32-25. The Wildcats hold a 16-10 mark in games played in Lexington.
- The Wildcats have won five straight games in the series and won three straight at home. The Gators' last win in Lexington was a 83-73 decision on Jan. 5, 2014.
- Matthew Mitchell is 14-4 against the Gators as a head coach at Kentucky. Mitchell served
 as an assistant coach at Florida under Carol Ross beginning in 2000. He stayed at Florida to
 serve under then-new UF Coach Carolyn Peck during the 2002-03 season.

TOTAL TEAM EFFORT IN WIN AT MISSOURI

- Playing without the nation's leading scorer for the first time this year, the Kentucky women's
 basketball team put together an impressive overall team performance in its 62-47 win at
 Missouri. UK shot 45.5 percent from the field its second-best FG percentage in a road game
 this season while forcing Missouri into 20 turnovers and scored 21 points off those TOs.
- Senior guard Amanda Paschal put together a career-high 18 points with five rebounds and three assists going 8-of-14 from the field. Junior guard Chasity Patterson scored 12 points including 10 in the second quarter - while sophomore Blair Green scored 11 points and led UK in rebounding for the first time in her career with seven boards.

KENTUCKY HANGS ON LATE VS. AUBURN

- It looked to be another impressive SEC victory in the making Monday vs. Auburn with Kentucky up 42-22 with 3:02 to go in the second quarter but things turned quickly as Auburn got hot from the field and the Wildcats got cold. The Tigers went on a 29-9 run over the next 14 minutes of the game spanning three quarters to tie the game 51-51 with 8:40 to go. UK would end on a 17-10 run to secure the win.
- Sabrina Haines was the bright spot for Kentucky in the third quarter. The guard hit a free
 throw with 2:28 remaining in the quarter which was UK's first point of the stanza and
 followed by back-to-back 3s to propel UK to a 51-47 lead at the end of the quarter. Haines
 finished with a season-high tying 17 points, hitting four 3s with five rebounds.
- Howard, who left the game in the third quarter with a dislocated finger, provided heroics for Kentucky when she returned with just over four minutes remaining. The guard scored in the paint, hit two clutch free throws, got a steal and sunk another free throw and then went and got a block on the other end to secure the win.
- KeKe McKinney playing for the first time since UK's win vs. Tennessee due to severe headaches was huge in the game. The forward went 6-of-6 from the field, 1-of-1 from 3 for 13 points and eight rebounds, adding a steal and block. She played a team-high 29 minutes.

CATS DOWN NO. 12 TEXAS A&M WITH BALANCED SCORING, DEFENSE

- It was an all-around great performance for the Wildcats against No. 12 Texas A&M with three players scoring in double figures including a career-high 13 points from Blair Green, who hit three 3s. Rhyne Howard led UK with 24 points 10 in the 4th quarter while Sabrina Haines hit three 3s and scored 15 points. Howard also had 11 rebounds for her third double-double of the season. TAMU's 54 points tied its fewest point total of the season.
- The second quarter was a bright spot in the game as Howard was sidelined most of the
 quarter with foul trouble but UK still scored 21 points with Green, Patterson and Haines
 combining for 14 points. Nae Nae Cole was huge defensively in the game, limiting TAMU's
 posts from scoring. Cole ended with four points in a career high 22 minutes of play.
- UK won the game 76-54 scoring 27 points in the 4th quarter marking back-to-back 20+ point wins in SEC play for the first time since 2012-13 when UK did it three times.
- The Aggies entered the game averaging 43.6 rebounds per game with a +11.9-rebounding margin but the Wildcats out rebounded TAMU 33-29. This is the second game in a row that the Wildcats have won the rebounding margin.

PATTERSON, DEFENSE SHINES IN ROAD WIN AT FLORIDA

- Chasity Patterson scored a career-high 20 points, including 13 in the first half when the
 Wildcats were struggling to score to lift the Wildcats past Florida, 65-45. Patterson hit two
 big 3s late in the second quarter to push UK into a 28-23 halftime lead it would not relinquish. Sabrina Haines had 12 points hitting two 3s while Rhyne Howard led UK with 22 scoring 18 points in the second half.
- The UK defense was superb in the game, limiting Florida to a then-season-low 45 points. The Gators did not score more than 12 points in a quarter marking the fourth time this season UK has limited an opponent to 12 points or less in every quarter and the first time UK has done that in a road game. The Gators were coming off scoring 83 points at Auburn and 68 points at home to Vanderbilt. UK went just 22-of-70 from the field in the game and 6-of-24 from 3, but forced 25 turnovers and had 31 points off those miscues to secure the win.



HOWARD TIES SCHOOL RECORD WITH 43 POINTS VS. ALABAMA

- Rhyne Howard tied the Kentucky women's record with 43 points as the Wildcats beat Alabama 81-71 Thursday night at Coleman Coliseum. Howard tied the school record of Jennifer O'Neill, who scored 43 points against Baylor on Dec. 6, 2013 in four overtimes.
- This night belonged to the sophomore as she played 39 minutes, making 14-of-21 from the floor, including 7-of-11 from behind the arc. The seven 3s tied her own school record as well.
 Howard also made 8-of-13 at the line and led the team with six rebounds.
- Howard became the first player in UK history to record five straight games with 25+ points. She also is the first player in program history to score 37+ points in consecutive games. The 43 points are the most scored by an SEC player this year and the third most nationally.
- As a team, Kentucky hit 16-of-31 from behind the arc, setting a school record for most 3s made in a game. The previous record was 14, set on January 8, 2012 against Miss. State.

HOWARD DAZZLES VS. TENNESSEE

- Rhyne Howard scored 37 points, which was the most points a UK player has ever scored against Tennessee, leading the Wildcats to a 80-76 win over Tennessee in Memorial.
- Howard's 37 points are the third most points scored in a game by an SEC player this season
 as she hit a school-record tying seven 3s in the game while leading Kentucky in rebounds (9),
 assists (5), steals (3) and blocks (2). Howard is the fifth UK player ever to score 37+ points.
- Sabrina Haines scored 11 points in the game while KeKe McKinney scored eight points with four rebounds. As a team, Kentucky hit a 13 3-pointers while scoring 28 points off 21 Tennessee turnovers. UK's 80 points were the most UT has allowed in a game this season.
- The win was only the 13th all-time for the Wildcats against Tennessee, including 10th alltime win in Lexington against the Lady Vols. It also marked back-to-back wins against UT, marking only the second time in program history UK has won consecutive meetings.

ROAD WINS PART OF STRONG NON-CONFERENCE RECORD

- Kentucky ended non-conference play with a 11-1 record, including three road wins at Middle Tennessee, Virginia and California. In all three games, the Wildcats struggled offensively in the first half scoring 22 points in the first half of all three games. But UK's offense awoke in each second half, scoring 45 second-half points at MTSU, 28 second-half points at UVA and 41 in the second half at Cal.
- On the road this season, UK is averaging 64.9 points per game, hitting 36.2 percent from the field and 32.0 percent from 3. The Wildcats are forcing 19.9 turnovers per game on the road while committing 13.4 turnovers per game with a -3.5 rebounding margin.
- Against Cal, UK shot 43.3 percent from the field in the second half including 4-of-10 from 3.
 Rhyne Howard was the star, after scoring only five points in the first half, she had 24 in the
 second half including 19 in the fourth quarter. Howard's last bucket was the biggest, hitting a
 jumper with 3.0 second remaining to give Kentucky the 63-61 win.
- UK scored 81 points on the road at Alabama. After starting the first quarter just 3-of-17 from the field, UK went 24-of-41 the rest of the way. In five road games this season, UK is shooting 19-of-77 in the first quarter for 25 percent.

HISTORIC NIGHT IN A HISTORIC VENUE VS. WINTHROP

- It was the Jaida Roper show for Kentucky in its win vs. Winthrop in Rupp Arena as the senior guard scored a career high 30 points doubling her previous high of 15. Roper went 12-of-13 from the field in the game for 92.3% which is the third best field-goal percentage by a player in a single game in program history. Roper is the first UK player to hit over 90 percent from the field in a game since Jennifer Humphrey vs. Mississippi State on Jan. 25, 2007.
- As a team, Kentucky scored a season-best 91 points and went 33-of-63 from the field and 13-of-23 from long range. UK hit 11 3-pointers in the first half which tied the program record for most 3s hit in the first half. UK also hit 11 3s against Detroit on Dec. 1, 1993.

DEPTH EVIDENT EARLY FOR WILDCATS

- In Kentucky's season opener against Mount St. Mary's, three Wildcats Rhyne Howard,
 Tatyana Wyatt and Jaida Roper scored in double figures. Against Middle Tennessee, UK
 also had three players in double figures in Sabrina Haines, Amanda Paschal and Ogechi
 Anyagalgibo. It marked the first time since 2015-16 that the Wildcats have had three or more
 different players score in double figures in its first two games of the season.
- UK currently has 11 players available to play and all have scored a point in a game this season. Nine of the 11 have scored 10+ in at least one game.
- UK had five players score in double figures against Austin Peay and Winthrop and have had three or more players in double figures in nine of its 13 games this season.
- Roper was the second UK player this season to score 30 or more points after Howard scored
 a career-high 30 in Kentucky's win vs. Samford. It is the first time since 2009-2010 (Victoria
 Dunlap, Adia Mathies), that Kentucky has had at least two different players score at least 30
 points in a game in the same season. It is the first time two different players have scored 30

KENTUCKY UNDER COACH MITCHELL

(2007.8	
(2007-Present) Home Games	Total
Memorial Coliseum	1/1-31
Rupp Arena	9-10
Road Games	
Neutral Sites	
SEC Games:	
Home	
Road	55-44
Regular season, non-conference	
Home	
Road	27-21
Neutral	
vs. ranked teams in non-conference	
SEC Tournament	16-12
NCAA Tournament	17-9
WNIT	
Leading or tied at halftime	242-29
Trailing at halftime	
Shoot 50 percent or higher	50-5
Shoot less than 50 percent	
Shoot higher percentage than opp	164-17
Shoot lower percentage than opp	78-109
Shooting same percentage as opp	
Opp. shoots worse than 50 percent	288-87
Opp. shoots 50 percent or higher	10-41
Score fewer than 60 points	24-51
Score 60 or more points	268-73
Score 70 or more points	103_31
Score 80 or more points	
Score 90 or more points	
Score 100 or more points	
Opp. scores 30 or fewer points	
Opp. scores 40 or fewer points	
Opp. scores 50 or fewer points	
Opp. scores 60 or fewer points	
Opp. scores 70 or fewer points	
Opp. scores 80 or fewer points	
Opp. scores 60 or more points	
Opp. scores 70 or more points	
Opp. scores 80 or more points	
Opp. scores 90 or more points	2-11
Outrebounds or same as opponent	197-44
Outrebounded by opponent	101-84
Commits fewer turnovers than opp	246-67
Commits same turnovers as opp	
Commits more turnovers than opp	
Force 30 or more turnovers	
Makes 6 or more 3-pointers	
Makes 5 or fewer 3-pointers	
Game decided by 10 pts or fewer:	114-73
Game decided by 1-5 pts:	56-34
Game decided by 11-15 pts:	44-24
Game decided by 16+ pts:	136-23
Overtime games	
Televised games	
Games vs. ranked opponents	
Games vs. top 10 ranked opponents	
Games following a loss	
Games following a win	203-93
More points in the paint than opp	
Fewer points in the paint than opp	78-86
Same points in the paint than opp	17-10
More bench points than opp	221-56
Fewer bench points than opp	73-69
Same bench points as opp	
More 2nd-chance points than opp	
Fewer 2nd-chance points than opp	80-58
Same 2nd-chance points as opp	22-8
On Monday	
On Tuesday	
On Wednesday	
On Thursday	
On Friday	
On Saturday	
On Sunday	
In November	
In December	
In January	
In February	
In March	
In April	
г	5 1



WOMEN'S BASKETBALI

SEC STA	NDINGS	(1/31/2	OJ .		
Team	SEC	Pct.	All		
South Carolina	8-0	1.000	20-1		
Mississippi State	7-1	.875	19-3		
Tennessee	7-1	.875	17-4		
Texas A&M	6-2	.750	18-3		
Kentucky	6-2	.750	17-3		
Arkansas	5-3	.625	17-4		
LSU	5-3	.625	15-5		
Georgia	3-5	.375	12-9		
Alabama	2-6	.250	12-9		
Vanderbilt	2-6	.250	12-9		
Florida	2-6	.250	11-10		
Missouri	2-6	.250	5-16		
Auburn	1-7	.125	7-12		
Ole Miss	0-8	.000	7-14		
# - Regular season champions					

CAREER DOUBLE-DOUBLES

TATYANA WYATT: 1 CAREER (0 SEASON)

^ - Tournament champions

2017-18 (1)

20 points, 10 rebounds vs. Evansville, 12-5-17

KEKE MCKINNEY: 1 CAREER (1 SEASON)

2019-20 (1)

10 points, 10 rebounds vs. Stetson, 11-13-19

RHYNE HOWARD: 9 CAREER (4 SEASON) 2019-20 (4)

2019-20 (4) 14 points, 11 rebounds vs. Mount St. Mary's, 11-5-19

13 points, 11 rebounds at Virginia, 11-16-19 22 points, 11 rebounds vs. Texas A&M, 1-17-20

26 points, 12 rebounds at LSU, 1-19-20 2018-19 (5)

25 points, 12 rebounds vs. North Carolina, 11-24-18 17 points, 10 rebounds vs. Morehead State, 11-28-18

25 points, 10 rebounds at Louisville, 12-09-18

20 points, 11 rebounds vs. Ole Miss, 1-13-19

18 points, 14 rebounds vs. Arkansas, 2-17-19

- points in consecutive games since Karen Mosley and Leslie Nichols in 1983.
- Kentucky scored 50 bench points against Winthrop marking the first time UK has scored 50 bench points in a game since it had 50 against East Tennessee State in the first round of the NCAA Tournament on March 20, 2015. UK is 9-0 this year when it has more bench points.
- UK has won the bench-point battle in 11 games, including five SEC games.

OFFENSE COMING TOGETHER

- The seven-game home stretch for Kentucky brought the Wildcat offense back to life after a slow start to the season offensively in its first four games. During the homestand, UK bested or tied its season high in points five times. The stretched started with 79 points against Morehead State before 81 points against Grambling State and Austin Peay. UK scored 86 points against Charlotte, who was 6-1 to start the game and has two wins over Power 5 schools in Boston College and Wake Forest, before 79 points against Samford. UK posted a season-high 91 points against Winthrop.
- Against Austin Peay, UK shot a season-best 56.7 percent from the field with 21 assists.
 Against Charlotte, UK scored 29 points in the first quarter, which was the most in a first quarter this season and the second most in any quarter this year before the Wildcats busted open the gates against Winthrop with 32 first-quarter points. The 32 points were the most in any quarter this season for UK. UK had a season-best 23 assists against Samford.
- UK scored 54 first-half points against Winthrop, which was a season high.
- In its last 64 quarters of play, the Wildcats have scored 20 or more points in 32 quarters.
- After averaging 62.8 points and hitting 34.5 percent from the field and 27.7 percent from 3 in its first four games, UK's offense has been much better of late. In 8 SEC games, UK is averaging 70.4 points per game, hitting 39.5 percent from the field and 37.4 percent from 3.
- Although UK lost by 20+ at South Carolina to start league play, the Wildcat offense played well. Kentucky scored 72 points, which was the most points it has scored on the road this season before 81 at Alabama. The previous high was 63 against Cal. UK also scored its third most points in a road game against an AP Poll Top 5 opponent in the Matthew Mitchell era (72) (83 at No. 3 Notre Dame, Dec. 18, 2011; 75 at No. 5 Louisville, Dec. 9, 2018). The 72 points were the most that South Carolina had allowed an opponent this season.
- UK's 80 points against UT was the most the Lady Vols had allowed in a game this season. UK
 scored a combined 233 points in its first three SEC games, which was the most points scored
 in the first three games of league action for Kentucky since scoring 252 in 1982-83.

IT'S RAINING 3S!

- After a slow start, UK has found its range from outside siting 172-for-464 from 3-point range
 this season for 37.1 percent. The 172 makes ranks top-15 nationally and second in the SEC,
 while the percentage ranks seconds in the league and 19th nationally.
- The Wildcats hit 10 or more 3s in four straight games for the first time in program history. The stretch started with 10 against Charlotte before 11 against Samford and a season-best 13 against Winthrop. Kentucky had 10 3s against UofL. UK has hit 10 or more 3s in 10 games this season. Kentucky hit 10 or more 3s in seven games last season.
- Kentucky set a school record for most made 3s in a single game (16) at Alabama.
- UK made 13+ 3s in consecutive games (UT and Bama) for the first time in school history.
- Prior to this season, Kentucky made at least 13 3s in a single game three times in school history. Kentucky has now made at least 13 3s in a single game three times this year.
- Overall this year, Howard leads UK with 61 3s made for 39 percent. She ranks top-15 nationally and 2nd in the SEC in 3s made and 3s per game. She is 62nd in 3PFG percentage.
- Kentucky shot 36.4 percent from 3 last season which was the fourth-best 3-point field goal
 percentage for a season in program history and the second best ever during Coach Mitchell's
 tenure. UK hit 234 3-pointers, which was the second most in a season in program history. If
 UK plays 30 games this season it is on pace to hit 258 3s, which would be a school record.
- Against Auburn, seven different UK players hit a 3. UK has had seven or more players hit a 3 in two games this season.

DEFENSE POWERING CATS

- Although SEC play has escalated UK's defensive numbers a bit especially South Carolina's 99 points, which was 32 points more than any team had scored against UK this season UK has allowed just 55.1 points per game which ranks 17th nationally and first in the SEC. UK limited its first 10 opponents to 54 points or less, which was a new program record.
- In 80 quarters this season, UK has limited its opponent to 12 points or less in 42 quarters.
- Teams are shooting just 24.1 percent from long range against the Wildcats, which ranks 6th nationally and second in the SEC in 3PFG percentage defense. UK has limited its opponents to four or less 3s made in 15 games this season.
- Against Grambling State, UK limited the Tigers to a season-low 35 points. The Tigers scored
 five points in the second quarter and six points in the third quarter, marking the second and
 third lowest quarter scoring output in a game this season.

 UK held Charlotte to a season-low 39 points. The Wildcats locked down Winthrop on defense, allowing just 36 points with the Eagles hitting just 29.8 percent from the field and 16.7 percent from long range. UofL's 67 points was its second fewest this season.

TURNOVERS TELL THE TALE

- In 20 games, Kentucky has forced 434 turnovers and scored 477 points off turnovers. The points off turnovers stats comprises 33 percent of UK's total points.
- UK ranks second nationally and first in the SEC in turnover margin at 9.05 per game while it is also top-15 nationally and second in the SEC in turnovers forced per game at 21.7.
- UK has scored 20+ points off turnovers in 15 games and forced 20+ turnovers in 14 games.
- Against Morehead State, UK forced 25 turnovers and scored 35 points off those miscues. The Wildcats forced 25 turnovers vs. Grambling State.
- Against Winthrop, UK forced a season-high 35 turnovers and scored a season-high 46 points
 off turnovers. The 46 points scored off turnovers was the most for UK since scoring 51 points
 off turnovers vs. Alabama State in the season opener last year.
- UK forced Cal into a season-high tying 22 turnovers and scored 23 points off those miscues.
- Auburn turned it over 26 times vs. UK with the Cats scoring 25 points off those turnovers.

RHYNE HOWARD FOR NATIONAL PLAYER OF THE YEAR!

- It has been an amazing season for the reigning national freshman of the year as Rhyne Howard is averaging 23.2 points per game with 6.3 rebounds per game, 49 assists, 22 blocks and 45 steals. Howard is out until mid-February with a fractured finger on her left hand. At the time of her injury she ranked high nationally in several categories:
 - * Total Points: 1st nationally, 1st in SEC
 - * Points Per Game: 3rd nationally, 1st in SEC
 - * FG Made: 6th nationally, 1st in SEC
 - * 3PFG Made: 12th nationally, 2nd in SEC
 - * 3PFG Per Game: 6th nationally, 2nd in SEC
- Howard has scored 20+ points 13 times this year and vs. Auburn snapped a stretch with 20+
 in eight straight games. She is only the second UK player every to record 20+ in eight straight
 games. Valerie Still accomplished the feat in a school-record 10 straight games in 1982-83.
- Howard has four double-doubles this season. She had 14 points and 11 rebounds vs. The
 Mount, 13 points and 11 rebounds at UVA, 24 points and 11 rebounds against Texas A&M
 and 26 points and 12 rebounds against LSU. Howard is the first UK player since Evelyn
 Akhator in 2017 to record 10+ rebounds in back-to-back games. Howard is only the seventh
 player in program history to record back-to-back double-doubles scoring 20+ points in both
 games and the first since Akhator in 2017.
- Howard scored 29 points against Cal including 24 in the second half and 19 in the fourth quarter. The sophomore hit a jumper in the paint with 3.0 second remaining to give UK the 63-61 win. She was 5-of-5 from the free throw line and hit four 3-pointers.
- Howard scored 25 or more points in five straight games (UofL, Cal, South Carolina, Tennessee, Alabama) becoming the first player to accomplish that feat in program history.
- The guard scored an impressive 43 points at Alabama, tying the school record for most
 points in a game with Jennifer O'Neill, who did it vs. Baylor in a four-overtime game. Howard
 went 14-of-21 from the field, 7-of-11 from 3 and 8-of-13 from the free-throw line in the
 game adding six rebounds and five steals.
- Howard's 37 points vs. Tennessee marked the most points scored by a UK player against
 Tennessee in program history. The native of Cleveland, Tennessee, became the fifth UK
 player ever to score 37 or more points in the game and the first since Makayla Epps had 42
 against Mississippi State on Feb. 12, 2015. Howard is the first UK player to post multiple 30+
 point scoring games in the same season since Epps did it three times in 2016-17.
- The back-to-back career games for Howard make her the first player in program history to score 37 or more points in consecutive games. Howard is the first player in school history to have at least seven made three-point field goals in consecutive games.
- Howard has 966 career points, needing 34 more to join the 1,000 point club. She needs to eclipse the 1,000 points mark in the next 14 games played to become the second fastest to 1,000 career points (Leslie Nichols scored 1,000 in 66 games).
- In 51 career games, Howard has ...
 - * Hit at least one 3-pointer in 45 career games
 - * Made three or more 3-pointers in 22 games
 - * Made five or more 3-pointers in 9 games
 - * Scored 10+ points in 44 games
 - * Scored 15+ points in 35 games
 - * Scored 20+ points in 23 games
 - * Scored 25+ points in 15 games
 - * Scored 30+ points in 4 games* Led UK in scoring in 31 games
 - * Led UK in rebounding in 28 games



20-	POINT SCORING	GAMES
RHYNE HOW	/ARD	23
29	vs. Southern	11/11/18
20	vs. UCLA	11/23/18
25	vs. North Carolina	11/24/18
25	at Louisville	12/09/18
25	vs. Murray State	12/21/18
20	vs. Ole Miss	1/13/19
21	at Texas A&M	1/27/19
23	at Alabama	2/11/19
25	vs. Missouri	3/8/19
21	at NC State	3/25/19
24	vs. Stetson	11/13/19
24	vs. Morehead State	11/21/19
27	vs. Grambling State	11/26/19
29	vs. Charlotte	12/04/19
30	vs. Samford	12/08/19
26	vs. Louisville	12/15/19
29	at California	12/21/19
28	at South Carolina	01/02/20
37	vs. Tennessee	01/05/20
43	at Alabama	01/09/20
22	at Florida	01/12/20
24	vs. Texas A&M	01/16/20
26	at LSU	1/19/20
TATYANA W	YATT	1
20	vs. Evansville	12/5/17
JAIDA ROPE	R	1
30	vs. Winthrop	12/11/19
CHASITY PA	TTERSON	1
20	at Florida	01/12/20

2019-20 HONORS

RHYNE HOWARD

- Citizen Naismith Trophy Top 50 Watch List
- John R. Wooden Award Top 30 Watch List
- Cheryl Miller Award Preseason Watch List
- WBCA Preseason Wade Watch List
- Preseason All-SEC First Team (league media)
- Preseason All-SEC First Team (league coaches)
- USBWA Ann Meyers Drysdale Award Watch List
- SEC Player of the Week (12/10/19)
- SEC Player of the Week (1/07/20)
- SEC Player of the Week (1/12/20)
- espnW National Player of the Week (1/06/20)
- John R. Wooden Award Top-25 Midseason



		STARTI	ING LINEUF	RECORDS		
Team	G	G	G	F	F	Result
Mt. St. Mary's	Paschal	Haines	Howard	McKinney	Wyatt	W, 67-44
Middle Tenn.	Paschal	Haines	Howard	McKinney	Wyatt	W, 67-52
Stetson	Paschal	Haines	Howard	McKinney	Wyatt	W, 67-48
Virginia	Paschal	Haines	Howard	McKinney	Wyatt	W, 50-47
Morehead St.	Paschal	Haines	Howard	McKinney	Wyatt	W, 79-54
Grambling St.	Paschal	Haines	Howard	McKinney	Wyatt	W, 81-35
Austin Peay	Paschal	Haines	Howard	McKinney	Anyagaligbo	W, 81-52
Charlotte	Paschal	Haines	Howard	McKinney	Wyatt	W, 86-39
Samford	Paschal	Haines	Howard	McKinney	Wyatt	W, 79-49
Winthrop	Paschal	Haines	Howard	McKinney	Wyatt	W, 91-36
Louisville	Paschal	Haines	Howard	McKinney	Wyatt	L, 67-66
Cal	Roper	Haines	Howard	McKinney	Wyatt	W, 63-61
S. Carolina	Roper	Haines	Howard	McKinney	Wyatt	L, 72-99
Tennessee	Roper	Haines	Howard	McKinney	Wyatt	W, 80-76
Alabama	Roper	Haines	Howard	Green	Wyatt	W, 81-71
Florida	Roper	Haines	Howard	Green	Wyatt	W, 65-45
Texas A&M	Roper	Haines	Howard	Green	Wyatt	W, 76-54
LSU	Roper	Haines	Howard	Green	Wyatt	L, 65-59
Auburn	Roper	Haines	Howard	Green	Wyatt	W, 68-61
Missouri	Roper	Haines	Paschal	Green	Wyatt	W, 62-47
Florida						
Alabama						
Arkansas						
Miss. State						
Ole Miss						
S. Carolina						
Georgia						
Vanderbilt						
Record by Line	•					
1.	Paschal	Haines	Howard	McKinney	Wyatt	9-1
2.	Roper	Haines	Howard	McKinney	Wyatt	2-1
3.	Paschal	Haines	Howard	McKinney	Anyagaligbo	1-0
4.	Roper	Haines	Howard	Green	Wyatt	4-1
5.	Roper	Haines	Paschal	Green	Wyatt	1-0
bold indicates I	ast starting li	neup used				

HOWARD 3X SEC PLAYER OF THE WEEK, 1X ESPNW NATIONAL POW

- Rhyne Howard's strong start to the SEC season led her to being named espnW National Player of the Week while she earned her second and third SEC Player of the Week honors as well. The national honor came after Howard started the new year by scoring 28 points with six rebounds and two assists at South Carolina, which was the most points she had scored in a SEC game in her career. She bested that performance against Tennessee, hitting a school-record tying seven 3-pointers with a career-best 37 points against the Lady Vols. Howard led Kentucky in points, rebounds (9), assists (5), steals (3) and blocks (2).
- Howard earned her third SEC Player of the Week honor after her school-record tying performance at Alabama and team-high 22 points against Florida, helping UK win two road games.
- Howard shined against Charlotte and Samford earning SEC Player of the Week honors on Dec. 10 for the first time in her career. After 29 against Charlotte, Howard scored 30 vs. Samford. Against Charlotte, Howard went 10-of-18 from the field and 7-of-8 from the free throw line, adding seven rebounds and four steals. She followed by going 11-of-19 from the field and 5-of-8 from 3 against Samford with six rebounds, three assists and three steals.

HOWARD ON WOODEN AWARD MIDSEASON TOP 25 WATCH LIST

- The national praise continues to come in for Rhyne Howard who has been named to the John R. Wooden Award Midseason Top 25 Watch List.
- The players were chosen by a poll of national college basketball experts based on the first half of the season. The Wooden Award is considered the most prestigious honor in college basketball. The National Ballot consists of 15 top players who have proven to their universities that they meet or exceed the qualifications of the Wooden Award. The Wooden Award All American Team™ will be announced the week of the Elite Eight round of the NCAA Tournament. The winner of the 2020 John R. Wooden Award will be presented by Wendy's during the ESPN College Basketball Awards on Friday, April 10, 2020.
- The reigning unanimous national freshman of the year last season, Howard has been tabbed
 to nearly every watch list for national honors, including the Citizen Naismith Trophy Top 50,
 John R. Wooden Award Top 30, Cheryl Miller Award Preseason Watch List, WBCA Preseason
 Wade Watch List, USBWA Ann Meyers Drysdale Watch List and was Preseason All-SEC First
 Team by both league coaches and league media.

MEDIA INFORMATION

CREDENTIAL REQUESTS

Requests for media credentials and parking passes for 2019-20 Kentucky WBB home games should be made to Evan Crane at wesley.crane@uky.edu. Requests for UK away games should go to the media relations office of the home team.

UK WEBSITE -- UKATHLETICS.COM

Visit the official University of Kentucky Athletics web site at ukathletics.com. The official Southeastern Conference web site is secsports.com.

GET LIVE STATS ON YOUR LAPTOP!

The University of Kentucky has partnered with StatBroadcast Systems to provide stats technologies, namely its StatMonitr wireless stat monitors and online media stats, at Kentucky home women's basketball games this season. To access live game stats on your personal laptop, go to: http://kentucky.statbroadcast.com.The password is gocats1920.

UK MEDIA CONFERENCE

Each game week in the UK Media Room head coach Matthew Mitchell will hold a press conference to discuss the upcoming game. Selected players are available following the press conference. Check with UK media relations for exact times and dates. Selected quotes from the media conference are available via ukathletics.com.

WEEKDAY INTERVIEWS

Interview Policies-General — All interviews with Kentucky women's basketball players or staff members must be arranged through the Athletics Communication and Public Relations office. Media should never contact a player or coach directly. In accordance with NCAA time management legislation, player interview requests must be submitted by Sunday at noon for the following week. Team locker rooms, and other team quarters are private team areas. Media members are not permitted in these areas unless accompanied by appropriate University personnel.

POST GAME INTERVIEWS

The visiting team coach and select players will be available in the Memorial Coliseum media room following a 10-minute cooling off period. UK's Matthew Mitchell will follow the visiting coach and UK players will be last. A member of the Athletics Communication and Public Relations staff will solicit media requests for players at the final media timeout. After the game, those players will be escorted to the interview area along with their coaches by a member of that school's media relations office as well as a representative of Athletics Communications and Public Relations. Quotes will be available for all working media in the Athletics Communications and Public Relations office and on the official UK web site, ukathletics.com.

PRACTICE SCHEDULE

Practice usually runs from 3:30 - 6 p.m. ET in the Joe Craft Center. Practices are open to the media. However, we ask you to please call in advance due to changing practice schedules during the season. Contact Evan Crane for further information.



MCKINNEY, WYATT KEY IN POST FOR UK

- UK's two junior posts KeKe McKinney and Tatyana Wyatt have been key to the Wildcats' success this season. McKinney is averaging 28.8 minutes while Wyatt is averaging 17.7.
- Both players have played great so far this season. McKinney is posting 6.8 points and 4.9 rebounds per game while she recorded her first career double-double against Stetson with 10 points and 10 rebounds. McKinney led Kentucky with four assists against Middle Tennessee. The forward missed the final minutes of the UVA game due to injury but returned and started against Morehead State. She has a team-best 25 blocks this season, which ranks high nationally and has recorded four or more blocks in three games. McKinney had seven points and six rebounds against South Carolina and hits two 3s vs. Tennessee. McKinney missed four games in SEC play due to severe headaches but returned vs. Auburn and played a team-high 29 minutes with 13 points and eight rebounds going 6-of-6 from the field and 1-of-1 from 3.
- Wyatt scored 10 points in the opener with five rebounds and followed with seven points
 and five rebounds against Middle Tennessee. The junior nearly had a double-double against
 Stetson with 10 rebounds and nine points and Morehead with 10 points and eight rebounds.
 Wyatt has scored seven or more points in seven games and has five or more rebounds in
 nine games. Against UofL, she scored 12 points with five rebounds hitting two 3s. She is averaging 5.4 points and 4.4 rebounds per game this season.

HAINES FITTING RIGHT IN FOR CATS

- Sabrina Haines has been a perfect fit for the Wildcats so far, sitting second on the team with 10.9 points per game. Haines is 40-of-96 from long range for 41.7 percent, while she is averaging 4.3 rebounds per game with 35 assists. She has hit a 3 in 17 of her 20 games played.
- Haines ranks 35th nationally and third in the SEC in 3PFG percentage.
- Haines started her season with seven points and eight rebounds against Mount St. Mary's, while she had 12 points going 4-of-6 from the 3-point line against Middle Tennessee. After recording eight points and six rebounds against Stetson, Haines led Kentucky in scoring at Virginia with 17 points, going 6-of-12 from the field and 2-of-4 from long range. She had 14 points and five rebounds against Morehead State. Against Charlotte, Haines scored 16 points going 3-of-4 from long range with five rebounds and three assist. She had 12 points with four rebounds against Samford, going 4-of-4 from the free-throw line.
- After five straight games with 10+ points, Haines scored three combined points against Cal
 and South Carolina. That slow stretch didn't last long as she has scored 10+ in five of her
 last seven games with 11 points and five rebounds vs. Tennessee, hitting three 3s. She also
 had 11 vs. Bama with three 3s and 5 boards. Haines scored 12 points at Florida with four
 rebounds and three steals and most recently had 15 points with three 3s and three assists
 vs. TAMU. Haines was UK's lead scorer vs. Auburn, posting a season-high tying 17 points with
 four 3s.

KENTUCKY IN THE SPECIALTY STATS

UK's success the past few seasons could be attributed to its edge in the specialty stats.
 Below is a look at how UK has used these typically very important stats to its advantage:

Points in the Paint UK 474, Opps. 558
Points off Turnovers UK 477, Opps. 243
Second-Chance Points UK 222, Opps. 201
Fast Break Points UK 154, Opps. 141
Bench Points UK 409, Opps. 356

KENTUCKY RANKED INSIDE TOP 20 IN BOTH MAJOR POLLS

- For the 11th time under head coach Matthew Mitchell, UK began the season ranked or receiving votes in the Associated Press Top 25 and/or USA Today/Coaches' Top 25. The Wildcats sit at No. 13 in the AP listing while they are No. 13 in the coaches' poll.
- In the AP poll, UK will face No. 1 South Carolina, No. 9 Miss. State, and No. 25 Arkansas. In the coaches' poll, UK will play No. 2 South Carolina, No. 8 Miss. State and No. 25 Arkansas.
- UK started the season ranked No. 13 in the AP poll and No. 16 in the coaches' poll, which
 was the highest preseason rankings for the Wildcats since the 2014-15 team started at No.
 11 in the AP Top 25 and No. 10 in the Coaches' Top 25. UK has finished its season ranked in
 the top 25 of both major listings nine of the last 10 seasons under Mitchell.
- Kentucky has been a mainstay in the AP poll over the last 10 years. In the last 206 polls, the Wildcats have been ranked or receiving votes 189 times only being left out of 17 polls.
- Kentucky has 53 wins against ranked teams under Matthew Mitchell, including a 2-2 mark
 this season with both losses coming to current top-five ranked foes. The wins are vs. thenNo. 22 Tennessee and No. 12 Texas A&M.

HOWARD WINS BACK-TO-BACK GOLDS FOR TEAM USA

• In the summers of 2018 and 2019, Rhyne Howard traded in her UK Blue and White for USA Red, White and Blue and shined on the international stage.

UK IN NO	AA/	SEC!	STATS	
TEAM	(AS C	OF 2/1/	20)	
CATEGORY	NCAA		SEC	STAT
Ast/TO Ratio	41		4	1.11
Assists	106		6	282
Assists/game	104		4	14.1
Blocks	126		9	71
Blocks/game	135		8	3.6
Fewest Fouls	182		8	341
Fewest TOs	23		2	253
FG%	108		9	41.3
FG% defense	153		9	39.1
FT Attempts	112		9	360
FT Made	98		8	252
FT%	144		4	70.0
Personal Fouls/game	177		7	17.1
Rebound margin	223		11	-1.3
Rebounds	255		14	692
Rebounds/game	297		13	34.6
Scoring Defense	17		1	55.1
Scoring Margin	21		5	16.9
Scoring Offense	58		6	72.0
Steals	56		5	196
Steals/game	58		2	9.8
3FG% defense	4		2	24.1
3FG made	15		2	172
3FG/game	15		2	8.6
3FG%	19		2	37.1
TO margin	2		1	9.05
TOs Forced	13		2	21.7
TOs/game	20		2	12.7
W-L%	21		4	85.0
11	IDIVI	DUAL		
CATEGORY		NCAA	SEC	STAT
Ast-TO ratio- Paschal		23	4	2.37
Roper		110	7	1.71
Blocks- McKinney		134	10	25
Blocks/gm- McKinney		86	8	1.56
Howard		169	13	1.16
Field Goals- Howard		11	1	149
FG%- Howard		192	12	43.8
Points- Howard		3	1	441
Points/gm- Howard		3	1	23.2
Free Throws- Howard		47	4	82
Free Throw%- Howard		123	3	78.8
Steals- Howard		62	5	45
Steals/gm- Howard		53	4	2.37
3PT FG Att Howard		20	1	157
3PT FG Made- Howard		15	2	61
Haines		147	6	40

3PT FG/gm- Howard

3PT FG %- Haines

Haines

Howard

6

161

35

61

2

3

5

3.21

2.00

41.7

38.9



STAT SUPERLATIVES

Here are some UK career statistical superlatives among current players:

Most Games Played: 115 Jaida Roper 82 Amanda Paschal 79 KeKe McKinney

Most Games Started: 60 KeKe McKinney 52 Rhyne Howard

Consecutive Games Started: 20 Sabrina Haines

Games with Double-Figure Scoring:

	2019-20	Career
Rhyne Howard	18	44
Tatyana Wyatt	4	19
Jaida Roper	6	19
Sabrina Haines	17	17
Amanda Paschal	3	9
KeKe McKinney	3	9
Blair Green	5	9
Ogechi Anyagaligbo	2	3
Chasity Patterson	2	2

Current Streak of Consecutive Games with Double-Figure Scoring:

- 16 by Rhyne Howard
- 7 by Sabrina Haines
- 1 by Blair Green, Amanda Paschal

Games with Double-Figure Rebounding:

	2019-20	Career
Rhyne Howard	4	10
KeKe McKinney	1	3
Tatyana Wyatt	1	2
Ogechi Anyagaligbo	0	1

Consecutive Games with Double-Figure Rebounding:

Games with a Double-Double:

	<u>2019-20</u>	Career
Rhyne Howard	4	9
Tatyana Wyatt	0	1
KeKe McKinney	1	1

Consecutive Games with Double-Double:

40-point games:	2019-20	Career
Rhyne Howard	1	1
30-point games:	2019-20	Career
Rhyne Howard	3	3
Jaida Roper	1	1
20-point games:	2019-20	Career
Rhyne Howard	13	23
Tatyana Wyatt	0	1
Chasity Patterson	1	1

Consecutive 20-point games:

Consecutive Games with a 3-pointer:

- 2 by Amanda Paschal
- 2 by Blair Green
- 1 by Jaida Roper

Consecutive Games with at least one steal:

- 7 by Rhyne Howard
- 4 by Chasity Patterson
- 3 by Sabrina Haines
- 2 by Blair Green, Jaida Roper
- 1 by Tatyana Wyatt
- 1 by Emma King

- In 2018, Howard played in the FIBA U18 Women's Americas Championship earning MVP honors for the event after averaging 8.5 points and 4.7 rebounds. Howard hit 45.5% from the field and 31.8 percent from long range in the event with 18 assists, 11 steals and 8 blocks.
- The following summer, Howard continued her successful stretch playing for Team USA as she led the Red, White and Blue in scoring on its way to winning the 2019 FIBA U19 World Cup championship in Bangkok, Thailand. For her efforts, Howard was tabbed to the all-tournament team. Howard, who had 10 points, seven rebounds, three assists, two steals and two blocks in the championship game, led the USA in scoring throughout the week averaging 13.1 points per game with 5.1 rebounds per game and hitting 44.7 percent from long range.

THE MAGIC "80"

• The Wildcats hold a remarkable 355-23 (.939) record since 1974 when scoring 80 points or more. The last loss came at South Carolina on Feb. 26, 2017 when the Cats fell 95-87 in the regular-season finale. UK is 109-5 (.956) under Mitchell when scoring 80 points or more.

UK IN OVERTIME

• UK is 30-27 all-time in overtime games, including a 11-5 mark under Mitchell, who is 13-6 in his 11-year career as a head coach in OT. UK is 0-0 this season.

KENTUCKY ALL-TIME

 Kentucky is 840-543 (.607) in its 46th year of varsity women's basketball, including 298-128 (.699) in 13 seasons under Matthew Mitchell.

KENTUCKY ALL-TIME AT HOME

- Kentucky is 486-174 all-time at home for a winning percentage of .736. UK is 458-157 (.744) all-time in Memorial Coliseum and 28-19 (.595) all-time in Rupp Arena.
- If you do the math, you will notice UK's losses in Memorial Coliseum and Rupp Arena are two more than UK has home losses. That reason is because UK's NCAA Tournament Sweet 16 game vs. Washington at Rupp Arena on March 25, 2016 and its NCAA Tournament game vs. Indiana on March 18, 1983 at Memorial Coliseum cannot count towards UK's home record.

MITCHELL MOVES INTO ELITE SEC COMPANY

- Kentucky's dominating 89-57 victory over Ole Miss on Jan. 26, 2017 was an historic one for Kentucky head coach Matthew Mitchell. The win was his 97th all-time in SEC play as a head coach, which ranked him 10th all-time on the SEC's career wins list. UK's win at Arkansas on Feb. 16 was Mitchell's 100th career SEC win.
- Since arriving in Lexington in 2007, Mitchell has led Kentucky to unprecedented success. On top of leading UK to its first SEC Regular Season Championship in 30 years in 2012, Mitchell has four SEC Tournament title game appearances, 10 top-four finishes in the league and has coached 21 all-conference performances, including four SEC Player of the Year honorees.

BEST STARTS UNDER MITCHELL

- Kentucky started its season with 10 straight wins for the fifth time under Matthew Mitchell. The best start to a season under Mitchell has been 11-0 three times. Below is a look at the best starts under Mitchell and how the season ended.
- 2019-20: UK started 10-0 before falling to Louisville at Rupp Arena.
- 2015-16: UK started 11-0 before falling to Auburn to start league play. The Wildcats finished 25-8, 10-6 SEC that season and lost to Washington in the Sweet 16 at Rupp Arena.
- 2013-14: UK started 11-0 before falling to No. 2/2 Duke at Rupp Arena. The Wildcats finished 26-9, 10-6 SEC that season and lost to Baylor in the Sweet 16 in South Bend.
- 2011-12: UK started 10-0 before falling to No. 3/3 Notre Dame on the road. The Wildcats finished 28-7, 13-3 SEC and won the league regular-season title before falling to UCONN in the Elite Eight in Kingston, R.I.
- 2009-10: UK started 11-0 before falling at Middle Tennessee. The Wildcats went 28-8, 11-5 SEC that season and lost to Oklahoma in the Elite Eight that year in Kansas City.

20+ WIN SEASONS UNDER MITCHELL

• The Wildcats have won 20 or more games 19 times in 46 years of varsity basketball, including a school-record eight in a row from 2010-2017. It's important to note that UK had just 10 20-win seasons in its first 33 years of varsity women's basketball, but has nine in 13 seasons of the Matthew Mitchell era.

THE KENTUCKY WBB COACHING STAFF HAS ...

- Combined the Kentucky women's basketball staff has compiled over 80 years of experience at the Division I level, including coaching or playing in a combined 42 NCAA Tournaments with eight Final Fours, four national championships and a WNBA Championship.
- Elzy and Butts are in their second stint in Lexington after serving on Mitchell's staffs before.





Butts was an associate head coach on Mitchell's first staff at Kentucky before Elzy joined the staff for four successful seasons. Amber Smith is in her second year as an assistant coach but has been a part of the Kentucky program for nearly a decade.

MATHIES ENSHRINED IN HALL OF FAME CLASS OF 2019

- A'dia Mathies was enshrined in the UK Athletics Hall of Fame in September of 2019 becoming the second Matthew Mitchell coached player to be inducted into the prestigious hall of fame. Victoria Dunalp was the first. Below is a recap of Mathies career at Kentucky.
- AP All-American second team (2013) and third team (2012) ... Two-time finalist for the John R. Wooden Award and the Naismith Trophy ... SEC Player of the Year as a junior and senior ... UK's all-time leader in steals (320), games played (140) and started (139), while ranking second in scoring (2,014) and 3FG made (177), third in FG made (712), FT made (413) and ninth in assists (349) ... First player in UK history (men or women) to accumulate over 2,000 points, 600 rebounds, 300 assists and 300 steals in a career... Part of UK's all-time winningest class with an overall 111-30 (.787) record ... Helped UK claim an SEC regular-season title for the first time in 30 years in 2012 ... Advanced to four NCAA Tournament Sweet 16s and three Elite Eights.

CATS SHINE IN THE CLASSROOM

 Matthew Mitchell has put an emphasis on academics since arriving on campus as the Wildcats have had a 3.0 team GPA or better each of the last 13 semesters. In the fall of 2016, the Wildcats posted a 3.517 team GPA, which was the highest GPA for a semester in the Mitchell era. UK followed that with a 3.464 team GPA in the spring with four players earning 4.0s. Under Mitchell, 42 Wildcats have been tabbed to the SEC Academic Honor Roll and 100 percent of Mitchell's players have received their degrees.

EIGHT CATS PLAYING OVERSEAS

- Kentucky women's basketball currently has eight alumnae who signed professional contracts to play overseas for the 2019-20season.
 - Evelyn Akhator is playing for Avenida (Spain)
 - Azia Bishop is playing for Hume City B. (Australia)
 - Bria Goss is playing for Young Angels (Slovakia)
 - Maci Morris is playing for Empoli (Italy)
 - Taylor Murray is playing for Vasas Akademina (Hungary)
 - Jennifer O'Neill is playing for Artego Bydg. (Poland)
 - DeNesha Stallworth is playing for CCC Polkowice (Poland)
 - Janee Thompson is playing for Zabiny Brno (Czech Republic)

10 STRAIGHT YEARS TOP 20 IN ATTENDANCE

- Big Blue Nation has shown its support once again as UK ranked 18th nationally in average attendance during the 2018-19 season with 4,767 fans per game. This marks the 10th straight year the Wildcats have finished in the top 20 in NCAA national average attendance.
- Kentucky has averaged 4,500 or more fans every year since 2009-10.
 The Wildcats have continuously pushed the school's attendance numbers to new altitudes. Kentucky was a part of two of the top-15 most attended games in the nation during the 2018-19 season.
- The Wildcats attracted large crowds not only in Lexington, but all across the country. A total of 154,112 fans attended Kentucky games, ranking the team 15th nationally.

MITCHELLS DONATE \$1 MILLION TO UK ATHLETICS

- In June of 2014, Coach Matthew Mitchell and his wife, Jenna, pledged \$1 million over the next 10 years to UK Athletics. The donation will provide UK Athletics \$100,000 per year over the next 10 years to be used for a variety of capital projects. The donation is the largest ever given by a UK athletics employee to the athletics department.
- Matthew and Jenna have been very active in the Lexington community since arriving in Lexington. In October 2016, Matthew and Jenna were presented the Community Service Award by the Urban League of Lexington.

MITCHELL IN THE SEC

Kentucky women's basketball head coach Matthew Mitchell has had a great tenure with the Wildcats and earned 125 career wins in Southeastern Conference play. That win total ranks him third amongst active coaches in the league in career SEC head coaching wins and top 10 all-time. An updated career win list is below.

1. 306 - Pat Summitt, Tennessee

2. 273 - Andy Landers, Georgia

3. 141 - Van Chancellor, Ole Miss/LSU (100 – Ole Miss / 41 – LSU)

4. 139 - Joe Ciampi, Auburn

5. 132 - Sue Gunter, LSU

6. 125 - Sharon Fanning, UK/Miss. St. (29 – Kentucky / 96 – MSU)

7. 138 - Gary Blair, A&M/Arkansas* (82 – A&M / 56 – Arkansas)

8. 130 - Dawn Staley, South Carolina*

9. 125 - Matthew Mitchell, Kentucky*
10. 120 - Melanie Balcomb, Vanderbilt
* denotes active coach

SEC Record: 125-71 (.635)

Home: 70-27 Away: 55-44

SEC Standings in the Mitchell Era:

2008: 4th (8-6), 4-3 (H), 4-3 (A) 2009: 10th (5-9), 3-4 (H), 2-5 (A) 2010: 2nd (11-5), 8-0 (H), 3-5 (A) 2011: 2nd (11-5), 6-2 (H), 5-3 (A) 2012: 1st (13-3), 8-0 (H), 5-3 (A)

SEC Champions 2013: 2nd (13-3), 7-1 (H), 6-2 (A) 2014: 4th (10-6), 5-3 (H), 5-3 (A) 2015: t4th (10-6), 6-2 (H), 4-4 (A) 2016: t4th (10-6), 6-2 (H), 4-4 (A) 2017: t3rd (11-5), 6-2 (H), 5-3 (A)

2018: 9th (6-10), 3-5 (H), 3-5 (A) 2019: 4th (11-5), 5-3 (H), 6-2 (A) 2020: TBD (6-2), 3-0 (H), 3-2 (A) SEC Coach of the Year: 2010, 2019

SEC Scholar-Athlete of the Year:

Chelsea Chowning: 2008 Alyssa Rice: 2018 (three-way tie)

Maci Morris: 2019

SEC Player of the Year:

Victoria Dunlap: 2010 and 2011 A'dia Mathies: 2012 and 2013

SEC Freshman of the Year:

A'dia Mathies: 2010 Bria Goss: 2012 Rhyne Howard: 2019

SEC Defensive Player of the Year:

Victoria Dunlap: 2011

SEC 6th Woman of the Year:

Keyla Snowden: 2012 (Co-player) Jen O'Neill: 2015 and 2014 (Co-player)

All-SEC First Team Members:

Victoria Dunlap: 2010 and 2011 A'dia Mathies: 2012 and 2013 DeNesha Stallworth: 2013 Makayla Epps: 2015, 2016 and 2017

Evelyn Akhator: 2017 Maci Morris: 2019 Rhyne Howard: 2019

All-SEC Second Team Members:

Sarah Elliott: 2008 Samantha Mahoney: 2008 Victoria Dunlap: 2009 Eleia Roddy: 2009 A'dia Mathies: 2010 Samarie Walker: 2013

Jennifer O'Neill: 2014 and 2015 DeNesha Stallworth: 2014 Janee Thompson: 2016 Evelyn Akhator: 2016 Maci Morris: 2018

All-SEC Freshman Team:

Victoria Dunlap: 2008 Amber Smith: 2008 A'dia Mathies: 2010 Bernisha Pinkett: 2011 Bria Goss: 2012 Linnae Harper: 2014 Alexis Jennings: 2015 Maci Morris: 2016 Rhyne Howard: 2019 Blair Green: 2019

SEC All-Defensive Team:

Victoria Dunlap: 2010 and 2011 A'dia Mathies: 2011 and 2012 Samarie Walker: 2013 Linnae Harper: 2015

Taylor Murray: 2018 and 2019



WHEN WAS THE LAST TIME ...

SCORING

A player scored 40+ points: 43, Rhyne Howard, at Alabama, 1-9-20
A player scored 30+ points: 43, Rhyne Howard, at Alabama, 1-9-20
A player scored 25+ points: 26, Rhyne Howard, at LSU, 1-19-20
A player scored 20+ points: 26, Rhyne Howard, at LSU, 1-19-20
Player came off the bench to score 20 or more points: 20 Chasity
Patterson at Florida, 1-12-20

Two players score 20 or more points in a game: 22 Rhyne Howard and 20 Chasity Patterson at Florida, 1-12-20

Three players had 20 or more points in a game: vs. Morehead St., 11-18-15 (28, Alexis Jennings; 22, Janee Thompson; 21 Makayla Epps)

Two players score 30 points or more in a game: n/a

A player record five or more consecutive 20-plus point games: 8 by Rhyne Howard (26 vs. UofL, 12-15-19; 29 at Cal, 12-21-19; 28 at South Carolina, 1-2-20; 37 vs. Tenn., 1-5-20; 43 at Alabama, 1-9-20; 22 at UF, 1-12-20; 24 vs. TAMU, 1-16-20; 26 at LSU, 1-19-20)

A player record four or more consecutive 20-plus point games: 8 by Rhyne Howard (26 vs. UofL, 12-15-19; 29 at Cal, 12-21-19; 28 at South Carolina, 1-2-20; 37 vs. Tenn., 1-5-20; 43 at Alabama, 1-9-20; 22 at UF, 1-12-20; 24 vs. TAMU, 1-16-20; 26 at LSU, 1-19-20)

A player record three or more consecutive 20-plus point games: 8 by Rhyne Howard (26 vs. UofL, 12-15-19; 29 at Cal, 12-21-19; 28 at South Carolina, 1-2-20; 37 vs. Tenn., 1-5-20; 43 at Alabama, 1-9-20; 22 at UF, 1-12-20; 24 vs. TAMU, 1-16-20; 26 at LSU, 1-19-20)

A player record back-to-back 20-plus point games: 8 by Rhyne Howard (26 vs. UofL, 12-15-19; 29 at Cal, 12-21-19; 28 at South Carolina, 1-2-20; 37 vs. Tenn., 1-5-20; 43 at Alabama, 1-9-20; 22 at UF, 1-12-20; 24 vs. TAMU, 1-16-20; 26 at LSU, 1-19-20)

A player record four or more consecutive 25-plus point games: 5 by Rhyne Howard (26 vs. UofL, 12-15-19; 29 at Cal, 12-21-19; 28 at South Carolina, 1-2-20; 37 vs. Tennessee, 1-5-20; 43 at Alabama, 1-9-20)

A player record back-to-back 30-plus point games: Rhyne Howard 37 vs. Tennessee, 1-5-20; 43 at Alabama, 1-9-20

A player score 15 or more points in the 1st half: 17, Rhyne Howard at Alabama, 1-9-20

A player score 15 or more points in the 2nd half and OT: 21, Rhyne Howard at LSU, 1-19-20

A player score 20+ points in the 1st half: 26, Rhyne Howard vs. Louisville, 12-15-19

A player score 20+ points in the 2nd half and OT: 21, Rhyne Howard at LSU, 1-19-20

A player hit a last-second shot to win the game: Rhyne Howard at Cal, 12-21-19 (hit the game-winning basket with 3.2 remaining in the contest to put Kentucky up 63-61)

A freshman score 25 points or more: 25, Rhyne Howard vs. Missouri, 3-8-19

All five starters in double figures: vs. Oklahoma, 3-21-16 No player scored in double figures: vs. LSU, 1-16-03

DOUBLE-DOUBLES

A player record a double-double: Rhyne Howard (26pts/12rebs) at LSU, 1-19-20

10-20 Game: Evelyn Akhator (14pts/23rebs), vs. Ohio State, 3-19-17 20-20 Game: Valerie Still (42 pts/20 rbs) vs. Charleston, 12-19-82 20-10 Game: Rhyne Howard (24pts/11rebs) vs. TAMU, 1-16-20 30-10 Game: Victoria Dunlap (33 pts/18 rbs) vs. Butler, 11-15-09

More than one player with a double-double in the same game: Taylor Murray (23pts/10asts) & Rhyne Howard (25pts/12rebs) vs. UNC, 11-24-18

Three players with a double-double in the same game: Alexis
Jennings (28pts/13rebs), Evelyn Akhator (12pts, 16rebs),
Makayla Epps (21pts, 11rebs,12asts) vs. Morehead State, 11-18-15

A player record back-to-back double-doubles: Rhyne Howard (2) (24pts/11rebs) vs. TAMU, 1-16-20; (26pts/12rebs) at LSU, 1-20-19

More than one player record back-to-back double-doubles: Victoria Dunlap (11 pts/12 rbs) and Eleia Roddy (13 pts/10 rbs) vs. NCAT, 1-1-09; Victoria Dunlap (20 pts/15 rbs) and Eleia Roddy (11 pts/10 rbs) vs. Miami (Ohio), 1-3-09

Double-Double in Points and Rebs: Rhyne Howard (26pts/12rebs) at LSU, 1-19-20

Double-Double in Points and Assists: Taylor Murray (23pts/10 ast) vs. UNC, 11-24-18

Double-Double in Points and Blocks: n/a

Double-Double in Points and Steals: Leslie Nichols (18 pts/11 steals) vs. Louisville, 2-14-86

A player record four or more consecutive double-doubles: 5 by Evelyn Akhator (10pts/14rebs) vs. Washington, 3-25-16, (18pts/10rebs) vs. Miami, 11-11-16, (28pts/13rebs) vs. Albany, 11-12-16, (17pts/11rebs) vs. New Hampshire, 11-17-16, (12pts/14rebs) at Colorado, 11-19-16

A player record five or more consecutive double-doubles: 5 by Evelyn Akhator (10pts/14rebs) vs. Washington, 3-25-16, (18pts/10rebs) vs. Miami, 11-11-16, (28pts/13rebs) vs. Albany, 11-12-16, (17pts/11rebs) vs. New Hampshire, 11-17-16, (12pts/14rebs) at Colorado, 11-19-16

A player record a triple-double in a game: (2nd in school history)
Makayla Epps, vs. Morehead State, (21pts, 12ast, 11 rebs) 11-18-15

A player record a perfect game (at least five FGs made): Makayla Epps vs. Middle Tennessee, 12-12-14 (6-of-6 FGs)

5 or more players score in double figures: 5 vs. Winthrop (12-11-19) - Howard (12), Green (13), Wyatt (10), Haines (11), Roper (30)

6 or more players score in double figures: 6 vs. WCU (12-18-18) - Wyatt (16), Morris (13), Howard (18), Murray (11), Paschal (11), Roper (12)

7 or more players score in double figures: 8 vs. Lipscomb (11-21-13) - Stallworth (14), Walker (10), Thompson (16), Goss (18), Evans (12), O'Neill (11), Pinkett (15), Harper (12)

FIELD GOALS

Made 12 FG in a game: 14, Rhyne Howard at Alabama, 1-9-20
Made 13 FG in a game: 14, Rhyne Howard at Alabama, 1-9-20
Made 14 FG in a game: 14, Rhyne Howard at Alabama, 1-9-20
Made 15 FG in a game: 18, Makayla Epps vs. Mississippi State, 1-12-15
Made 16 FG in a game: 18, Makayla Epps vs. Mississippi State, 1-12-15
Made 17 FG in a game: 18, Makayla Epps vs. Mississippi State, 1-12-15
Made 18 FG in a game: 18, Makayla Epps vs. Mississippi State, 1-12-15

FIELD GOALS ATTEMPTED

Attempted 29 FG in a game: 30, Makayla Epps vs. Miss. State, 1-12-15 Attempted 28 FG in a game: 30, Makayla Epps vs. Miss. State, 1-12-15 Attempted 27 FG in a game: 27, Rhyne Howard vs. Tennessee, 1-5-20 Attempted 26 FG in a game: 27, Rhyne Howard vs. Tennessee, 1-5-20 Attempted 25 FG in a game: 27, Rhyne Howard vs. Tennessee, 1-5-20 Attempted 24 FG in a game: 27, Rhyne Howard vs. Tennessee, 1-5-20 Attempted 23 FG in a game: 27, Rhyne Howard vs. Tennessee, 1-5-20 Attempted 22 FG in a game: 22, Rhyne Howard at LSU, 1-19-20 Attempted 21 FG in a game: 22, Rhyne Howard at LSU, 1-19-20 Attempted 20 FG in a game: 22, Rhyne Howard at LSU, 1-19-20

THREE-POINTERS

A player with 5 in a game: *7, Rhyne Howard at Alabama, 1-9-20 A player with 6 in a game: *7, Rhyne Howard at Alabama, 1-9-20 A player with 7 in a game: *7, Rhyne Howard at Alabama, 1-9-20 Attempted 10 or more in a game: 14, Rhyne Howard at LSU, 1-19-20 Made 7+ in back-to-back games: *7, Rhyne Howard at Alabama, 1-9-20



WHEN WAS THE LAST TIME ...

FREE THROWS

Made 10 FT in a game: 11, Taylor Murray vs. Florida, 2-3-19
Made 11 FT in a game: 11, Taylor Murray vs. Florida, 2-3-19
Made 12 FT or more in a game: 12, Makayla Epps at Ole Miss, 01-21-16
Attempted 10 FT in a game: 10, Rhyne Howard at LSU, 1-19-20
Attempted 11 FT in a game: 13, Taylor Murray vs. Florida, 2-3-19
Attempted 12 FT in a game: 13, Taylor Murray vs. Florida, 2-3-19
Attempted 15+ FTs in a game: 15, Makayla Epps vs. Miami,11-11-16
Hit 100% (10+ attempts): Jaida Roper, 11-28-18 (10-10) vs. Morehead St.

REBOUNDS

A player with 10+ rebounds: 12, Rhyne Howard at LSU, 1-19-20 A player with 11+ rebounds: 12, Rhyne Howard at LSU, 1-19-20 A player with 12+ rebounds: 12, Rhyne Howard at LSU, 1-19-20 A player with 13+ rebounds: 14, Rhyne Howard vs. Arkansas, 2-17-19 A player with 14+ rebounds: 14, Rhyne Howard vs. Arkansas, 2-17-19 A player with 15+ rebounds: 15, Rhyne Howard vs. SHU, 12-29-18 A player with 16+ rebounds: 23, Evelyn Akhator vs. Ohio St., 3-19-17 A player with 17+ rebounds: 23, Evelyn Akhator vs. Ohio St., 3-19-17 A player with 18+ rebounds: 23, Evelyn Akhator vs. Ohio St., 3-19-17 A player with 19+ rebounds: 23, Evelyn Akhator vs. Ohio St., 3-19-17 A player with 20+ rebounds: 23, Evelyn Akhator vs. Ohio St., 3-19-17 A player with 21+ rebounds: 23, Evelyn Akhator vs. Ohio St., 3-19-17 A player with 25+ rebounds: *27, Valerie Still vs. National College, 2-9-82 A player with back-to-back games with 15+ rebounds: Evelyn Akhator 15 rebs at Alabama (1-12-17); 16 rebs vs. Georgia (1-15-17) 10+ Rebs in 3 consecutive games: 2, Rhyne Howard (1-16 to 1-19-20)

10+ Rebs in five consecutive games: 5, Evelyn Akhator (3-25-16 - 11-19-16)

10+ Rebs in four consecutive games: 5, Evelyn Akhator (3-25-16 -

10+ Rebs in six consecutive games: 7, Eleia Roddy (2008)
Two players grab 10+ rebounds in a game: 10, McKinney/Wyatt
vs. Stetson, 11-13-19

Three players grab 10+ rebounds in a game: 16, Akhator; 13, Jennings; 11, Epps vs. Morehead State, 11-18-15

ASSISTS

11-19-16)

A player with 8+ assists in a game: 8, Amanda Paschal vs. Morehead State. 11-21-19

A player with 9+ assists in a game: 10, Taylor Murray vs. UNC, 11-24-18
A player with 10+ assists in a game: 10, Taylor Murray vs. UNC, 11-24-18
A player with 11+ assists in a game: 11, Taylor Murray vs. UF, 2-19-17
A player with 12+ assists in a game: 12, Makayla Epps vs. Morehead
State, 11-18-15

BLOCKS

A player with 5 or more blocks in a game: 5, KeKe McKinney vs. Middle Tennessee, 12-15-18

A player with 6 or more blocks in a game: 6, Alexis Jennings vs. Oklahoma, 3-21-16

A player with 7 or more blocks in a game: *7, DeNesha Stallworth vs. Texas A&M, 2-18-13

STEALS

A player with 5 steals in a game: 5, Rhyne Howard at LSU, 1-19-20
A player with 6 steals in a game: 6, Taylor Murray at Auburn, 2-7-19
A player with 7 steals in a game: 7, Rhyne Howard, vs. URI, 12-6-18
A player with 8 steals in a game: 9, A'dia Mathies vs. Neb.-Omaha, 11-23-11
A player with 9 steals in a game: 9, A'dia Mathies vs. Neb.-Omaha, 11-23-11
A player with 10 steals in a game: 10, Erica Jackson vs. EKU, 2-16-99
A player with 11 or more steals in a game: *11, Leslie Nichols vs.
Louisville, 2-14-86

MINUTES

Played every minute of a game: 40 Taylor Murray vs. LSU, 2-4-18 Played over 40 minutes: 44, Taylor Murray vs. Missouri, 3-8-19 Played over 45 minutes: 45, Makayla Epps & Makenzie Cann at Louisville, 12-4-16

Played over 50 minutes: 51, Kastine Evans vs. Baylor - 4OT, 12-6-13

FOULS

Four or more UK players foul out in a game: Jennifer Humphrey, Sarah Elliott, Chanté Bowman, Brittany Edelen vs. Louisville, 12-3-06

THE LAST TIME KENTUCKY...

Won a game by 20 or more pts: +22 (76-54) vs. Texas A&M, 1-16-20 Won an SEC game by 20 or more pts:

Won a game by 30 or more pts: +55 (91-36) vs. Winthrop, 12-11-19 Won an SEC game by 30 or more pts: +32 (89-57) vs. Ole Miss, 1-26-17 Won a game by 40 or more pts: +55 (91-36) vs. Winthrop, 12-11-19 Won an SEC game by 40 or more points: +44 (97-53) vs. Auburn, 1-20-13 Won a game by 50 or more pts: +55 (91-36) vs. Winthrop, 12-11-19 Won an SEC game by 50 or more pts: *+53 (100-47) vs. Miss. St., 1-17-13 Won a game by 60 or more pts: +60 (99-39) vs. WCU, 12-18-18 Won a game by 70 or more pts: +75 (100-25) vs. Jacksonville St., 11-15-11

Scored 100 pts or more in a game: 100 vs. Evansville, 12-5-17
Scored 100 pts or more in an SEC game: 108 vs. Ole Miss, 2-13-14
Scored 90 points or more in a game: 91 vs. Winthrop, 12-11-19
Scored 90 points or more in three straight games: 96 vs. Wagner, 11-10-13; 103 vs. Georgia Southern, 11-13-13; 96 vs. Central Michigan, 11-17-13

Scored 90 points or more in four straight games: 4 - 96 vs. Wagner, 11-10-13; 103 vs. Georgia Southern, 11-13-13; 96 vs. Central Michigan, 11-17-13, 116 vs. Lipscomb 11-12-13

Scored 80 points or more in a game: 81 at Alabama, 1-9-20
Scored 50 points or more in the first half: 54 vs. Winthrop, 12-11-19
Scored 50 points or more in the second half: 50 vs. Florida, 3-4-16
Scored 60 points or more in first half: 60 vs. Grambling, 12-29-13
Scored 60 points or more in second half: 60 vs. Ole Miss, 2-13-14
Lost a game by 20 or more points: -27 (99-72) at S. Carolina, 1-2-20
Lost a game by 30 or more points: -30 (93-63) vs. South Carolina, 3-5-16
Lost a game by 40 or more points: -44 (39-83) vs. Tennessee, 1-27-201
Lost a game by 40 or more points: -72 (38-110) vs. Tennessee, 1-21-01
Lost a game by 60 or more points: -72 (38-110) vs. Tennessee, 1-21-01
Lost a game by 70 or more points: -72 (38-110) vs. Tennessee, 1-21-01
Allowed 100 points: 130 by Baylor, 12-6-13

Allowed 100 points: 130 by Baylor, 12-6-13
Allowed 90 or more points: 99 by South Carolina, 1-2-20
Scored fewer than 50 points: 50 at Virginia, 11-16-19
Scored fewer than 40 points: 36 vs. LSU, 12-18-2005
Scored fewer than 25 points in a half: 16 (1st) at LSU, 1-19-20
Scored fewer than 20 points in a half: 16 (1st) at LSU, 1-19-20
Held opponent to 50 points or fewer: 47 at Missouri, 1-30-20
Held opponent to 40 points or fewer: 36 vs. Winthrop, 12-11-19
Held opponent to 30 points or fewer: 24 by Jackson St., 11-29-15
Held opponent to 20 pts or fewer in the 1st half: 17 at Missouri, 1-30-20

Held opponent to 20 pts or fewer in the 1st nair: 17 at Missouri, Held opponent to 20 pts or fewer in the 2nd half: 18 vs. Winthrop,

12-11-19

Held SEC opp. to 20 pts or fewer in the 1st half: 17 at Missouri, 1-30-20 Held an opponent to 10 points or fewer in the first half: *9 by Charleston Southern, 12-10-04

Held an opponent to 10 points or fewer in the second half: *7 by Jackson St., 11-29-15

Won a game after trailing at the half: Tennessee, 1-5-20 (33-35)
Won a game after trailing 10+ at the half: at Arizona St., 11-15-15 (29-17)



WHEN WAS THE LAST TIME ...

Won an SEC game after trailing at the half: at Tenn., 1-5-20 (33-35) Won after trailing at the half at home: vs. Tennessee, 1-5-20 (33-35) Won after trailing at the half on the road: at Virginia, 11-16-19 (23-22) Scored 100 or more points and lost: n/a Scored 80 points or more and lost: at S. Carolina, 2-26-17 (95-87)

Scored 50 points or fewer and won: 50 at Virginia, 11-16-19 Game decided by one point: vs. Louisville, 12-15-19 (L, 67-66)

Game decided by two points: at Cal, 12-21-19 (63-61)

Game decided by three points: at Virginia, 11-16-19 (50-47)

Shot 50 percent or better vs. non-conference opponent: 52.4% (33of-63) vs. Winthrop, 12-11-19

Shot 50% or better vs. SEC opponent: 51.9% (28-of-54) at Auburn, 2-7-19 Shot 50 percent or better in consecutive games: two - Samford (52.6%)12-08-19; WCU (52.4%) 12-11-19

Shot 55 percent or better: 56.7 vs. Austin Peay, 12-1-19 Shot 60 percent or better: 64.7 vs. Alabama, 1-25-18

Shot 70 percent or higher in a half: 71.4 (1st half) vs. Middle Tenn., 12-15-18

Shot 60 percent or higher from 3: 60.0 vs. Middle Tenn., 12-15-18 **Shot 30 percent or lower:** 23.3 at LSU, (14-of-60), 1-19-20 Shot 20 percent or lower: 20.0 vs. Georgia, (12-of-60), 3-02-07

Shot 15% or lower in a half: 13.6 (1st half) vs. USC (3-of-22), 3-2-08 Held an opponent to lower than 30 percent: 29.8% (14-of-47) by Winthrop, 12-11-19

Held an opponent to lower than 20 percent: 15.6% (7-of-45) by Jackson State, 11-29-15

Held an opponent to lower than 15 percent in a half: 4.2% (2nd half) vs. Jackson State, 11-29-15

Opponent shot 50 percent or better: 61.0% by SC (36-of-59), 1-2-20 Opponent shot 60 percent or better: 61.0% by SC (36-of-59), 1-2-20 Opponent shot 50 percent or better in consecutive games: Two

straight - Florida, 58.0% (29-of-50), 1-31-16; South Carolina, 52.0% (26-of-50), 2-4-16

Did not hit a 3-pointer: vs. Missouri, 3-8-19 (0-of-16) Held opponent without a 3-pointer: Grambling, 11-26-19 (0-of-8)

Held consecutive opponents without a 3-pointer: Delaware State,

11-10-12 (0-of-0) and Baylor, 11-13-12 (0-3)

Opponent hit 10 or more 3-pointers: 10 by Mount St. Mary's, 11-5-19

Hit 10 or more 3-pointers: 11 vs. Auburn, 1-27-20 Hit 11 or more 3-pointers: 11 vs. Auburn, 1-27-20

Hit 12 or more 3-pointers: 16 at Alabama, 1-9-20

Hit 13 or more 3-pointers: *16 at Alabama, 1-9-20

Hit 10+ 3s in three straight games: *Four straight - Charlotte 10

(12/04), Samford 11 (12/08), Winthrop 13 (12/11), UofL (12/15)

Pulled down 60 or more rebounds: *67 vs. Morehead State, 11-18-15 Pulled down 65 or more rebounds: *67 vs. Morehead State, 11-18-15

Had 20 or more Reb. than Opp: 22 vs. SHU, 12-29-18 (57-35)

Had 30 or more assists in a game: 32 vs. Morehead St., 11-18-15

Had 20 or more assists in a game: 23 vs. Samford, 12-8-19

Had 20 or more assists in three straight games: 4 - 32 vs. Morehead St.,11-18-15; 24 vs. Colorado 11-22-15; 26 vs. Eastern Michigan 11-25-15; 22 vs. Jackson State 11-29-15

Had 20 or more assists in four straight games: 32 vs. Morehead St., 11-18-15; 24 vs. Colorado 11-22-15; 26 vs. Eastern Michigan 11-25-15; 22 vs. Jackson State 11-29-15

Had 20 or more assists in five straight games: 26 vs. Louisville (2/23/82); 25 vs. Alabama (2/26/82); 29 vs. LSU (2/27/82), 27 vs. Tennessee (2/28/82) and 24 vs. Illinois (3/14/82)

Had 19 or more blocks in a game: *19 vs. North Carolina A&T, 12-6-05 Had 10 or more blocks in a game: 10 vs. Evansville, 12-5-17

Opponent had 10 or more blocks in a game: 12 vs. Tennessee, 1-5-20

Had 15 or more steals in a game: 15 at Alabama, 2-11-19 Had 20 or more steals in a game: 23 vs. Alabama State, 11-7-18 Had 25 or more steals in a game: *28 vs. West Virginia, 12-12-93

Opponent had 15 or more steals in a game: 17 by LSU, 1-17-19

Forced 30 or more turnovers in a game: 35 vs. Winthrop, 12-11-19

Forced 30 or more turnovers in an SEC game: 31 vs. Tennessee, 3-3-13

Forced 40 or more turnovers in a game: 43 vs. Alabama State, 11-7-18

Committed 30 or more turnovers in a game: 30 at Florida, 1-31-16 Committed 30 or more turnovers and won: 34 vs. Green Bay, 3-19-12

Committed five turnovers or fewer: 5 vs. NC State, 3-25-19

Committed 10 turnovers or fewer in a non-con game: 8 vs. UofL, 12-15-19

Committed 10 turnovers or fewer in an SEC game: 10 at LSU, 1-19-20

Opponent committed fewer than 10 turnovers: 7 by UofL, 12-9-18

Attempted 40 FT: 42 vs. Tennessee St., 3-20-15

Attempted fewer than five FT: 4 vs. South Carolina, 1-13-11

Made 30 FT: 31 vs. Tennessee St., 3-20-15

Made 40 FT: 49* vs. Baylor, 12-6-13

Hit 100 percent from the free-throw line (min. 10 made): *12-of-12 vs. Missouri, 1-13-13

Won an overtime game: vs. UCLA, 11-24-18, (75-74) (N) 10T

Lost an overtime game: vs. Missouri, 3-8-19 (70-68) (N) 10T

Played a double-overtime game: vs. Miss. State, 2-12-15 (92-90) (H) Played a triple-overtime game: vs. Baylor, 12-6-13 (133-130) (N) 4OT

Played a quadruple-overtime game: vs. Baylor, 12-6-13 (133-130) (N) 4OT Started three freshmen in a game: (Evans, Conwright, Drake) vs. UTC, 12-11-10

Started four freshmen in a game: (Mendeng, Helm, Hawthorne, Stoglin) vs. Tennessee, 1-27-2001

Defeated a Top-5 opponent: 2-23-17 - #22/rv UK 78 - #3/2 vs. Miss. State 75 (OT) (H)

Defeated a Top-10 opponent: 2-23-17 - #22/rv UK 78 - #3/2 vs. Miss. State 75 (OT) (H)

Defeated a Top-25 opponent: 1-16-20 - #11 UK 76 - #12 vs TAMU 54 (H) Defeated a Top-25 non-conference opponent at home: 12-1-16 - #17 UK 82 - #12 Oklahoma 68 (H)

Defeated a Top-25 non-conference opponent on the road: 11-15-15 -#17/18 UK 68 - #15/15 Arizona State 64 (A)

Defeated a Top-25 opponent at a neutral site: 11-22-18 - #rv UK 85 -#17 vs. USF 63 (N) - 2018 Paradise Jam

Defeated a Top-10 SEC opponent at home: 2-23-17 - #22/rv UK 78 -#3/2 vs. Miss. State 75 (OT) (H)

Defeated a Top-25 SEC opponent at home: 1-16-20 - #11 UK 76 - #12 vs TAMU 54 (H)

Defeated a Top-25 opponent on the road: 2-21-19 - #16 UK 65 -#13 vs. South Carolina 57 (A)

Defeated a Top-25 SEC opponent on the road: 2-21-19 - #16 UK 65 -#13 vs. South Carolina 57 (A)

Defeated a Top-10 opponent on the road: 12-7-14 - UK 77 - #7/7 Louisville 68 (A)

Defeated a Top-10 SEC opponent on the road: 2-16-14 - UK 75 - #8/8 Tennessee 71 (A)

Was defeated by an unranked opp. (while ranked) at home: vs. Ole Miss (55-49), 1-13-19 (#16/16)

Was defeated by an unranked opp. (while ranked) on the road: at LSU (59-65), 1-19-20 (#11/11)

Was defeated by an unranked opp. (while ranked) at a neutral site: vs. Missouri (70-68), 3-8-19 (#13/14)

* Denotes a school record





TOP-10 HOME GAMES ATTENDANCES (! INCLUDES RUPP ARENA)

1.	23,705	Duke!	12/22/13
2.	22,075	Baylor!	11/17/14
3.	18,488	DePaul!	12/07/12
4.	17,150	Duke!	12/20/15
5.	14,508	Duke!	12/08/11
6.	14,425	Louisville!	12/10/15
7.	13,689	Tennessee!	01/26/06
8.	10,622	Old Dominion	02/05/83
9.	10,390	Rutgers!	01/12/80
10.	10,192	Louisville!	12/28/06

COLOR WITH THE PARTY OF THE PAR

Memorial Coliseum (8.000)

- The Coliseum covers an entire city block and has as much space as a seven-story office building. It currently has a capacity of 8,000.
- The Coliseum was built in 1950 and serves as a memorial to every Kentuckian who lost their life serving their country.
- A massive new LED video board spanning approximately 1,800 square feet with dimensions of 30 feet by 60 feet was installed in Memorial Coliseum in 2018.
- Wildcat fans are passionate about their basketball, that's why UK has ranked in the nation's top 25 and in the SEC's top four in attendance 16 straight years.
- The Cats are 171-31 at Memorial in the Matthew Mitchell Era.
- UK averaged 5,186 fans per game in 2017-18 which ranked 15th nationally.
- UK drew 116,164 fans for its home games in 2015-16 the second-highest total attendance in school history.

TOP-10 MEMORIAL COLISEUM ATTENDANCES

1.	10,622	Old Dominion	02/06/83
2.	8,429	Tennessee	01/29/04
3.	8,223	Auburn	02/18/83
4.	8,200	Tennessee	02/09/83
5.	8,130	Tennessee	01/23/00
6.	7,965	Tennessee	03/03/13
7.	7,963	Louisville	12/11/13
8.	7,961	Tennessee	01/12/12
9.	7,951	Louisville	12/04/11
10.	7,888	Florida	01/22/12

HOME COURT WINNING STREAKS (INCLUDES RUPP ARENA)

	Games	Began	Ended
1.	34	Feb. 13, 2011	Feb. 3, 2013
2	30	Feb. 12, 1980	Jan. 31, 1982
3.	25	March 19, 2009	Jan. 9, 2010
4.	19	Feb. 23, 1982	Feb. 9, 1983
5.	14	Jan. 31, 1990	Jan. 27, 1991
6.	13	Jan. 30, 1984	Jan. 13, 1985
	13	March 2, 2014	Jan. 29, 2015
8.	11	Feb. 7, 1987	Jan. 7, 1988
	11	Feb. 10, 1979	Feb. 2, 1980
10.	. 10	Nov. 19, 2004	Jan. 27, 2005

KENTUCKY ATTENDANCE AVERAGES LAST 15 YEARS

2002 04 72 F22 /14 gamas\ 16th	5,182
2003-04 72,533 (14 games) 16th	3,102
2004-05 90,663 (19 games) 20th	4,772
2005-06 77,411 (15 games) 20th	5,161
2006-07 87,943 (15 games) 13th	5,863
2007-08 85,769 (18 games) 23rd	4,756
2008-09 75,194 (17 games) 21st	4,423
2009-10 95,615 (17 games) 14th	5,624
2010-11 95,453 (15 games) 11th	6,364
2011-12 113,068 (18 games) 13th	6,282
2012-13 104,447 (17 games) 11th	6,144
2013-14 121,089* (18 games) 9th	6,727*
2014-15 108,436 (17 games) 8th	6,379
2015-16 116,164 (18 games) 8th	6,454
2016-17 104,252 (20 games) 14th	5,213
2017-18 82,984 (16 games) 15th	5,187
2018-19 85,807 (18 games) 18th	4,767
* - SCHOOL RECORD	



Rupp Arena (20,500)

- Rupp Arena is entering its 44th season.
- An awesome structure in sight and scope, the arena is divided into two seating
 areas. The lower level features 10,000 cushioned theater seats while the upper
 arena has new chairback seats on the sidelines. The latter can be visually isolated
 to provide more natural setting for small shows.
- The Wildcats command an exclusive and updated state-of-the-art locker room, while other amenities include six team-size dressing rooms and eight smaller units.
- In 2013-14, UK set the new single-game attendance record when 23,706 fans saw UK face No. 2 Duke in Rupp Arena on Dec. 22, 2013. The attendance marked the largest crowd ever to see a college women's hoops game in the Commonwealth the previous mark was 22,152 for the first Kentucky-Louisville game played in the KFC Yum! Center on Dec. 5, 2010.
- In 2015-16, Kentucky packed 17,150 fans in Rupp Arena on Dec. 20 against Duke, which was the fourth-largest home crowd in program history. On Dec. 10, the Wildcats had 14,425 fans at the historic arena, which was the sixth-largest home crowd in school history.
- Kentucky will play two games inside Rupp Arena in 2019-20.



		MISCELLANE	OUS AN	ID SPECIALTY ST	ATS				
LEADING SCORER		SEASON DOUBLE-DOUBLES	;		SE	ECIALTY S	ZTATS		
Rhyne Howard	15	Rhyne Howard	4	PP - Points in the pair				Socond ch	anco noin
Sabrina Haines	2	KeKe McKinney	1				iovers, ziiu -	- Second-cn	ance poin
Amanda Paschal	2		-	FB - Fast break points	, or - bench	μυπιτς			
laida Roper	1	TECHNICAL FOULS				HCW/CC	DONENT		
lalua Kopel	1		2			UCKY/OP			
		Kentucky		Opponent	PP	POT	<u> 2nd</u>	FB	BP
LEADING REBOUNDER		Opponent	0	Mount St. Mary's	20/10	29/10	13/9	11/2	30/18
Rhyne Howard	9			Middle Tennessee	34/34	22/13	20/14	8/13	21/8
Гatyana Wyatt	6	UK'S FIRST SUBSTITUTION		Stetson	34/26	24/11	22/11	10/2	10/30
KeKe McKinney	4	Jaida Roper	9	Virginia	18/16	15/18	10/4	0/13	10/16
Ogechi Anyagaligbo	1	Ogechi Anyagaligbo	7	Morehead State	26/26	35/9	15/10	5/4	22/32
Sabrina Haines	1	Chasity Patterson	3	Grambling State	22/24	20/8	7/3	11/8	29/15
Amanda Paschal	1	KeKe McKinney	2	Austin Peay	48/22	22/10	10/22	10/2	28/30
Blair Green	1	Nae Nae Cole	1	Charlotte	24/24	24/8	11/3	6/8	22/24
olali Green	1			Samford					
		Blair Green	1		22/14	21/10	11/2	1/4	21/17
EADER IN ASSISTS		Amanda Paschal	1	Winthrop	28/18	46/16	10/9	8/3	50/12
Rhyne Howard	8			Louisville	16/36	14/9	6/11	2/6	7/16
Amanda Paschal	8	FIRST TO SCORE		Cal	24/26	23/12	10/4	11/14	19/16
aida Roper	7	Rhyne Howard	7	South Carolina	24/60	18/24	7/25	7/12	30/37
Sabrina Haines	2	Tatyana Wyatt	4	Tennessee	22/44	28/13	13/20	12/8	22/20
KeKe McKinney	1	Sabrina Haines	4	Alabama	10/38	20/18	8/11	4/0	16/19
		KeKe McKinnev		Florida	26/26	31/5	13/5	15/5	27/12
hasity Patterson	2		2	Texas A&M	22/24	23/13	7/11	8/2	17/2
lair Green	1	Blair Green	2	LSU			17/8		9/16
		Jaida Roper	1		12/30	16/14		10/17	
HARGES DRAWN				Auburn	20/38	25/16	9/13	7/12	25/5
Centucky	38	JUMP BALLS CONTROLLED		Missouri	22/22	21/7	3/6	8/6	13/11
Jaida Roper	11	Kentucky	10	<u>Florida</u>					
Sabrina Haines	7	Rhyne Howard	7	Alabama					
	5		3	Arkansas					
Tatyana Wyatt		Tatyana Wyatt		Mississippi State					
Amanda Paschal	4	Opponent	10	Ole Miss					
Rhyne Howard	3			South Carolina					
KeKe McKinney	3	RUNS OF 10 OR BETTER		Georgia					
Ogechi Anyagalgibo	3	Kentucky	15						
Nae Nae Cole	1	Opponent	3	Vanderbilt		/	/		/
Chasity Patterson	1	орронене	J	Total	474/558	477/243	222/201	154/141	409/356
Opponents	12	LARGEST HALFTIME LEAD							
pponents	12			CLUTCH F	REE THROV	VS - INDIV	IDUAL/SEA		
		vs. Winthrop	36				l overtime ir	n a six-point	game)
		•		(final three mir		ulation and	l overtime ir		game)
	FORCED 4	vs. Winthrop LARGEST HALFTIME LEAD ((final three mir Player		ulation and FT-FTA	l overtime ir	Pct.	game)
IO-SEC. BACKCOURT VIOLATION F Kentucky Opponent		•		(final three mir Player Sabrina Haines		ulation and FT-FTA 8-9	l overtime ir	Pct. .888	game)
	4	LARGEST HALFTIME LEAD (SEC)	(final three mir Player Sabrina Haines Rhyne Howard		ulation and FT-FTA 8-9 12-15	l overtime ir	.888 .800	game)
Centucky Opponent	4	LARGEST HALFTIME LEAD (at Missouri	SEC) 17	(final three mir Player Sabrina Haines Rhyne Howard Jaida Roper		ulation and FT-FTA 8-9 12-15 4-4	l overtime ir	.888 .800 1.000	game)
Kentucky Opponent G-SEC. OUT-OF-BOUNDS CALLS F	4 1	LARGEST HALFTIME LEAD (at Missouri LARGEST HALFTIME DEFICE	SEC) 17	(final three mir Player Sabrina Haines Rhyne Howard		ulation and FT-FTA 8-9 12-15	l overtime ir	.888 .800	game)
Kentucky Opponent I-SEC. OUT-OF-BOUNDS CALLS F Kentucky	4 1 FORCED 5	LARGEST HALFTIME LEAD (at Missouri	SEC) 17	(final three mir Player Sabrina Haines Rhyne Howard Jaida Roper		ulation and FT-FTA 8-9 12-15 4-4	l overtime ir	.888 .800 1.000	game)
Kentucky Opponent I-SEC. OUT-OF-BOUNDS CALLS F Kentucky	4 1	LARGEST HALFTIME LEAD (at Missouri LARGEST HALFTIME DEFICI at South Carolina	SEC) 17 T 21	(final three mir Player Sabrina Haines Rhyne Howard Jaida Roper		ulation and FT-FTA 8-9 12-15 4-4	l overtime ir	.888 .800 1.000	game)
Centucky Opponent SEC. OUT-OF-BOUNDS CALLS F Centucky Opponent	4 1 FORCED 5 2	LARGEST HALFTIME LEAD (at Missouri LARGEST HALFTIME DEFICI at South Carolina LARGEST HALFTIME DEFICI	SEC) 17 T 21 T (SEC)	(final three mir Player Sabrina Haines Rhyne Howard Jaida Roper		ulation and FT-FTA 8-9 12-15 4-4	l overtime ir	.888 .800 1.000	game)
entucky Opponent SEC. OUT-OF-BOUNDS CALLS F entucky Opponent -HOT CLOCK VIOLATIONS FO	4 1 FORCED 5 2	LARGEST HALFTIME LEAD (at Missouri LARGEST HALFTIME DEFICI at South Carolina	SEC) 17 T 21	(final three mir Player Sabrina Haines Rhyne Howard Jaida Roper		ulation and FT-FTA 8-9 12-15 4-4	l overtime ir	.888 .800 1.000	game)
Kentucky Opponent F-SEC. OUT-OF-BOUNDS CALLS F Kentucky Opponent SHOT CLOCK VIOLATIONS FO	4 1 5 2 DRCED 16	LARGEST HALFTIME LEAD (at Missouri LARGEST HALFTIME DEFICI at South Carolina LARGEST HALFTIME DEFICI at South Carolina	SEC) 17 T 21 T (SEC)	(final three mir Player Sabrina Haines Rhyne Howard Jaida Roper		ulation and FT-FTA 8-9 12-15 4-4	l overtime ir	.888 .800 1.000	game)
entucky Opponent -SEC. OUT-OF-BOUNDS CALLS F entucky Opponent -HOT CLOCK VIOLATIONS FO entucky	4 1 FORCED 5 2	LARGEST HALFTIME LEAD (at Missouri LARGEST HALFTIME DEFICI at South Carolina LARGEST HALFTIME DEFICI	SEC) 17 T 21 T (SEC)	(final three mir Player Sabrina Haines Rhyne Howard Jaida Roper		ulation and FT-FTA 8-9 12-15 4-4	l overtime ir	.888 .800 1.000	game)
entucky Opponent -SEC. OUT-OF-BOUNDS CALLS F entucky Opponent -HOT CLOCK VIOLATIONS FO entucky	4 1 5 2 DRCED 16	LARGEST HALFTIME LEAD (at Missouri LARGEST HALFTIME DEFICI at South Carolina LARGEST HALFTIME DEFICI at South Carolina LARGEST UK LEAD	SEC) 17 T 21 T (SEC)	(final three mir Player Sabrina Haines Rhyne Howard Jaida Roper		ulation and FT-FTA 8-9 12-15 4-4	l overtime ir	.888 .800 1.000	game)
entucky Opponent -SEC. OUT-OF-BOUNDS CALLS F entucky Opponent HOT CLOCK VIOLATIONS FO entucky Opponent	4 1 5 2 DRCED 16	LARGEST HALFTIME LEAD (at Missouri LARGEST HALFTIME DEFICI at South Carolina LARGEST HALFTIME DEFICI at South Carolina	17 T 21 T (SEC) 21	(final three mir Player Sabrina Haines Rhyne Howard Jaida Roper		ulation and FT-FTA 8-9 12-15 4-4	l overtime ir	.888 .800 1.000	game)
entucky Opponent -SEC. OUT-OF-BOUNDS CALLS F Ientucky Opponent HOT CLOCK VIOLATIONS FC Ientucky Opponent O-POINT SCORING GAMES	4 1 5 2 0RCED 5 2 0RCED 16 9	LARGEST HALFTIME LEAD (at Missouri LARGEST HALFTIME DEFICI at South Carolina LARGEST HALFTIME DEFICI at South Carolina LARGEST UK LEAD vs. Winthrop	17 T 21 T (SEC) 21	(final three mir Player Sabrina Haines Rhyne Howard Jaida Roper		ulation and FT-FTA 8-9 12-15 4-4	l overtime ir	.888 .800 1.000	game)
entucky Opponent -SEC. OUT-OF-BOUNDS CALLS F Ientucky Opponent HOT CLOCK VIOLATIONS FC Ientucky Opponent O-POINT SCORING GAMES Hyne Howard	4 1 5 2 DRCED 16 9	LARGEST HALFTIME LEAD (at Missouri LARGEST HALFTIME DEFICI at South Carolina LARGEST HALFTIME DEFICI at South Carolina LARGEST UK LEAD vs. Winthrop LARGEST UK WIN	17 T 21 T (SEC) 21	(final three mir Player Sabrina Haines Rhyne Howard Jaida Roper		ulation and FT-FTA 8-9 12-15 4-4	l overtime ir	.888 .800 1.000	game)
entucky Opponent -SEC. OUT-OF-BOUNDS CALLS Frentucky Opponent HOT CLOCK VIOLATIONS FOR Entucky Opponent O-POINT SCORING GAMES Chyne Howard Baida Roper	4 1 5 2 DRCED 16 9	LARGEST HALFTIME LEAD (at Missouri LARGEST HALFTIME DEFICI at South Carolina LARGEST HALFTIME DEFICI at South Carolina LARGEST UK LEAD vs. Winthrop	17 T 21 T (SEC) 21	(final three mir Player Sabrina Haines Rhyne Howard Jaida Roper		ulation and FT-FTA 8-9 12-15 4-4	l overtime ir	.888 .800 1.000	game)
entucky Opponent -SEC. OUT-OF-BOUNDS CALLS Frentucky Opponent HOT CLOCK VIOLATIONS FOR Entucky Opponent O-POINT SCORING GAMES Chyne Howard Baida Roper	4 1 5 2 DRCED 16 9	LARGEST HALFTIME LEAD (at Missouri LARGEST HALFTIME DEFICI at South Carolina LARGEST HALFTIME DEFICI at South Carolina LARGEST UK LEAD vs. Winthrop LARGEST UK WIN vs. Winthrop	17 T 21 T (SEC) 21	(final three mir Player Sabrina Haines Rhyne Howard Jaida Roper TOTAL	nutes of regu	### Interest of the image of th		Pct. .888 .800 1.000 .857	
Kentucky Deponent F-SEC. OUT-OF-BOUNDS CALLS F Kentucky Deponent SHOT CLOCK VIOLATIONS FO Kentucky Deponent CO-POINT SCORING GAMES Rhyne Howard aida Roper Chasity Patterson	4 1 5 2 DRCED 16 9	LARGEST HALFTIME LEAD (at Missouri LARGEST HALFTIME DEFICI at South Carolina LARGEST HALFTIME DEFICI at South Carolina LARGEST UK LEAD vs. Winthrop LARGEST UK WIN vs. Winthrop LARGEST UK WIN (SEC)	5EC) 17 T 21 T (SEC) 21 56	(final three mir Player Sabrina Haines Rhyne Howard Jaida Roper TOTAL	nutes of regu	### Institute of the image of t	RGEST 2ND	Pct. .888 .800 1.000 .857	
Kentucky Opponent FSEC. OUT-OF-BOUNDS CALLS F Kentucky Opponent SHOT CLOCK VIOLATIONS FO Kentucky Opponent CO-POINT SCORING GAMES Hynne Howard Laida Roper Chasity Patterson	4 1 5 2 DRCED 16 9	LARGEST HALFTIME LEAD (at Missouri LARGEST HALFTIME DEFICI at South Carolina LARGEST HALFTIME DEFICI at South Carolina LARGEST UK LEAD vs. Winthrop LARGEST UK WIN vs. Winthrop	17 T 21 T (SEC) 21	(final three mir Player Sabrina Haines Rhyne Howard Jaida Roper TOTAL	nutes of regu	### Interest of the image of th	RGEST 2ND	Pct. .888 .800 1.000 .857	
entucky Opponent -SEC. OUT-OF-BOUNDS CALLS F Ientucky Opponent HOT CLOCK VIOLATIONS FO Ientucky Opponent O-POINT SCORING GAMES Ithyne Howard aida Roper Ithasity Patterson O-POINT SCORING GAMES	4 1 5 2 DRCED 16 9	LARGEST HALFTIME LEAD (at Missouri LARGEST HALFTIME DEFICI at South Carolina LARGEST HALFTIME DEFICI at South Carolina LARGEST UK LEAD vs. Winthrop LARGEST UK WIN vs. Winthrop LARGEST UK WIN (SEC)	5EC) 17 T 21 T (SEC) 21 56	(final three mir Player Sabrina Haines Rhyne Howard Jaida Roper TOTAL	nutes of regu	### Institute of the image of t	RGEST 2ND	Pct. .888 .800 1.000 .857	
Kentucky Opponent	4 1 5 2 DRCED 16 9	LARGEST HALFTIME LEAD (at Missouri LARGEST HALFTIME DEFICI at South Carolina LARGEST HALFTIME DEFICI at South Carolina LARGEST UK LEAD vs. Winthrop LARGEST UK WIN vs. Winthrop LARGEST UK WIN (SEC) vs. Texas A&M	5EC) 17 T 21 T (SEC) 21 56	(final three min Player Sabrina Haines Rhyne Howard Jaida Roper TOTAL MOST CONSECUTIVE Auburn 14	OPP. PTS (S	### Interest	RGEST 2ND	Pct888 .800 1.000 .857	IT IN SEC V
Kentucky Opponent F-SEC. OUT-OF-BOUNDS CALLS F Kentucky Opponent SHOT CLOCK VIOLATIONS FC Kentucky Opponent O-POINT SCORING GAMES Chasity Patterson O-POINT SCORING GAMES Chasity Patterson O-POINT SCORING GAMES Chasity Patterson O-POINT SCORING GAMES Chasity Patterson O-POINT SCORING GAMES Chasity Patterson	4 1 5 2 DRCED 16 9	LARGEST HALFTIME LEAD (at Missouri LARGEST HALFTIME DEFICI at South Carolina LARGEST HALFTIME DEFICI at South Carolina LARGEST UK LEAD vs. Winthrop LARGEST UK WIN vs. Winthrop LARGEST UK WIN (SEC) vs. Texas A&M LARGEST UK DEFICIT	SEC) 17 T 21 T (SEC) 21 56 55	(final three mines) Player Sabrina Haines Rhyne Howard Jaida Roper TOTAL MOST CONSECUTIVE Auburn 14 LARGEST LEAD IN 1S	OPP. PTS (S	### SEC) LA	RGEST 2ND	Pct888 .800 1.000 .857	IT IN SECV
Kentucky Deponent SESEC. OUT-OF-BOUNDS CALLS F Kentucky Deponent SHOT CLOCK VIOLATIONS FO Kentucky Deponent CO-POINT SCORING GAMES Rhyne Howard aida Roper Chasity Patterson SO-POINT SCORING GAMES Rhyne Howard aida Roper Rhyne Howard aida Roper	4 1 5 2 DRCED 16 9	LARGEST HALFTIME LEAD (at Missouri LARGEST HALFTIME DEFICI at South Carolina LARGEST HALFTIME DEFICI at South Carolina LARGEST UK LEAD vs. Winthrop LARGEST UK WIN vs. Winthrop LARGEST UK WIN (SEC) vs. Texas A&M	5EC) 17 T 21 T (SEC) 21 56	(final three min Player Sabrina Haines Rhyne Howard Jaida Roper TOTAL MOST CONSECUTIVE Auburn 14	OPP. PTS (S	### SEC) LA	RGEST 2ND	Pct888 .800 1.000 .857	IT IN SECV
Kentucky Deponent F-SEC. OUT-OF-BOUNDS CALLS F Kentucky Deponent SHOT CLOCK VIOLATIONS FO Kentucky Deponent CO-POINT SCORING GAMES Chasity Patterson SO-POINT SCORING GAMES Chyne Howard aida Roper Chasity Patterson SO-POINT SCORING GAMES CHYPOINT SCORING GAMES	4 1 5 6 7 7 7 8 7 8 7 8 9 13 1 1	LARGEST HALFTIME LEAD (at Missouri LARGEST HALFTIME DEFICI at South Carolina LARGEST HALFTIME DEFICI at South Carolina LARGEST UK LEAD vs. Winthrop LARGEST UK WIN vs. Winthrop LARGEST UK WIN (SEC) vs. Texas A&M LARGEST UK DEFICIT at South Carolina	SEC) 17 T 21 T (SEC) 21 56 55	(final three mines) Player Sabrina Haines Rhyne Howard Jaida Roper TOTAL MOST CONSECUTIVE Auburn 14 LARGEST LEAD IN 1S vs. Winthrop	OPP. PTS (S	### SEC) LA TB SEC LA TB SEC LA TB SEC No. Calcal Calcal	RGEST 2ND D DNGEST WI DN. 5-Dec. 11	Pct888 .800 1.000 .857	IT IN SECV
Kentucky Deponent SESEC. OUT-OF-BOUNDS CALLS F Kentucky Deponent SHOT CLOCK VIOLATIONS FO Kentucky Deponent CO-POINT SCORING GAMES Rhyne Howard aida Roper Chasity Patterson SO-POINT SCORING GAMES Rhyne Howard aida Roper Rhyne Howard aida Roper	4 1 5 2 DRCED 16 9	LARGEST HALFTIME LEAD (at Missouri LARGEST HALFTIME DEFICI at South Carolina LARGEST HALFTIME DEFICI at South Carolina LARGEST UK LEAD vs. Winthrop LARGEST UK WIN vs. Winthrop LARGEST UK WIN (SEC) vs. Texas A&M LARGEST UK DEFICIT at South Carolina LARGEST UK DEFICIT	SEC) 17 T 21 T (SEC) 21 56 55 22	(final three mines) Player Sabrina Haines Rhyne Howard Jaida Roper TOTAL MOST CONSECUTIVE Auburn 14 LARGEST LEAD IN 1S vs. Winthrop LARGEST DEFICIT IN	OPP. PTS (S	### SEC) LA SEC) LA TE Column	RGEST 2ND DD DNGEST WI DNGEST SEC	Pct	IT IN SECV
Kentucky Deponent SESEC. OUT-OF-BOUNDS CALLS F Kentucky Deponent SHOT CLOCK VIOLATIONS FO Kentucky Deponent CO-POINT SCORING GAMES Rhyne Howard aida Roper Chasity Patterson SO-POINT SCORING GAMES Rhyne Howard aida Roper BO-POINT SCORING GAMES Rhyne Howard aida Roper SO-POINT SCORING GAMES Rhyne Howard AID SCORING GAMES Rhyne Howard AID SCORING GAMES Rhyne Howard	4 1 5 2 DRCED 16 9 13 1 1	LARGEST HALFTIME LEAD (at Missouri LARGEST HALFTIME DEFICI at South Carolina LARGEST HALFTIME DEFICI at South Carolina LARGEST UK LEAD vs. Winthrop LARGEST UK WIN vs. Winthrop LARGEST UK WIN (SEC) vs. Texas A&M LARGEST UK DEFICIT at South Carolina	SEC) 17 T 21 T (SEC) 21 56 55	(final three mines) Player Sabrina Haines Rhyne Howard Jaida Roper TOTAL MOST CONSECUTIVE Auburn 14 LARGEST LEAD IN 1S vs. Winthrop	OPP. PTS (S	### SEC) LA SEC) LA TE Column	RGEST 2ND D DNGEST WI DN. 5-Dec. 11	Pct	IT IN SEC V
Kentucky Deponent FSEC. OUT-OF-BOUNDS CALLS F Kentucky Deponent SHOT CLOCK VIOLATIONS FO Kentucky Deponent CO-POINT SCORING GAMES Chasity Patterson SO-POINT SCORING GAMES CHAPLE HOWARD AND ADDRESS CHAPLE HOWARD A	4 1 5 2 DRCED 16 9 13 1 1	LARGEST HALFTIME LEAD (at Missouri LARGEST HALFTIME DEFICI at South Carolina LARGEST HALFTIME DEFICI at South Carolina LARGEST UK LEAD vs. Winthrop LARGEST UK WIN vs. Winthrop LARGEST UK WIN (SEC) vs. Texas A&M LARGEST UK DEFICIT at South Carolina LARGEST UK DEFICIT	SEC) 17 T 21 T (SEC) 21 56 55 22	(final three mines) Player Sabrina Haines Rhyne Howard Jaida Roper TOTAL MOST CONSECUTIVE Auburn 14 LARGEST LEAD IN 1S vs. Winthrop LARGEST DEFICIT IN	OPP. PTS (S	### SEC) LA SEC) LA TE Column	RGEST 2ND DD DNGEST WI DNGEST SEC	Pct	IT IN SEC V
Kentucky Opponent FSEC. OUT-OF-BOUNDS CALLS F Kentucky Opponent GHOT CLOCK VIOLATIONS FC Kentucky Opponent CO-POINT SCORING GAMES Chasity Patterson CO-POINT SCORING GAMES Chasity Patterson CO-POINT SCORING GAMES CHAPTER HOWARD AND CORING GAMES CHAPTER HOWARD CO-POINT SCORING GAMES CHAPTER HOWARD COUDLE-FIGURE SCORING GOUNG COUNTY COUNTY COUNTY COUNTY COUNTY COUNTY COUNTY COUNTY COUNTY COUNTY COUNTY COUNTY COUNTY COUNTY COUNTY COUNTY COUNTY COUNTY COUNTY COUNTY	4 1 5 2 DRCED 16 9 13 1 1	LARGEST HALFTIME LEAD (at Missouri LARGEST HALFTIME DEFICI at South Carolina LARGEST HALFTIME DEFICI at South Carolina LARGEST UK LEAD vs. Winthrop LARGEST UK WIN vs. Winthrop LARGEST UK WIN (SEC) vs. Texas A&M LARGEST UK DEFICIT at South Carolina LARGEST UK DEFICIT	SEC) 17 T 21 T (SEC) 21 56 55 22	(final three mines) Player Sabrina Haines Rhyne Howard Jaida Roper TOTAL MOST CONSECUTIVE Auburn 14 LARGEST LEAD IN 1S vs. Winthrop LARGEST DEFICIT IN	OPP. PTS (S	### SEC) LA SEC LA Column	RGEST 2ND DD DNGEST WI DNGEST SEC	Pct	IT IN SEC V
Kentucky Opponent SEC. OUT-OF-BOUNDS CALLS F Kentucky Opponent SHOT CLOCK VIOLATIONS FO Kentucky Opponent O-POINT SCORING GAMES Chasity Patterson O-POINT SCORING GAMES Chyne Howard aida Roper Chasity Patterson O-POINT SCORING GAMES Chyne Howard A COPOINT SCORING GAMES CHYNE HOWARD COUBLE-FIGURE SCORING G CHYNE HOWARD COUBLE-FIGURE SCORING G CHYPOINT SCORING GAMES CHYNE HOWARD	4 1 5 6 6 7 7 7 7 8 7 8 7 8 7 8 7 8 7 8 7 8 7	LARGEST HALFTIME LEAD (at Missouri LARGEST HALFTIME DEFICI at South Carolina LARGEST HALFTIME DEFICI at South Carolina LARGEST UK LEAD vs. Winthrop LARGEST UK WIN vs. Winthrop LARGEST UK WIN (SEC) vs. Texas A&M LARGEST UK DEFICIT at South Carolina LARGEST UK DEFICIT (SEC) at South Carolina LARGEST UK LOSS	SEC) 17 T 21 T (SEC) 21 56 55 22 33	(final three mines) Player Sabrina Haines Rhyne Howard Jaida Roper TOTAL MOST CONSECUTIVE Auburn 14 LARGEST LEAD IN 1S vs. Winthrop LARGEST DEFICIT IN at South Carolina LARGEST LEAD IN 2N	OPP. PTS (S T HALF 1ST HALF	### SEC) LA ### SEC) LA ### SEC) LA ### SEC) LA ### SEC LC ##	IRGEST 2ND DNGEST WI DV. 5-Dec. 11 DNGEST SEC n. 05 - Jan. 1	Pct	IT IN SEC V
Kentucky Opponent PSEC. OUT-OF-BOUNDS CALLS F Kentucky Opponent SHOT CLOCK VIOLATIONS FC Kentucky Opponent O-POINT SCORING GAMES Chasity Patterson O-POINT SCORING GAMES Chappen Chasity Patterson CO-POINT SCORING GAMES Chappen CHAPPEN CHAPPEN COPOINT SCORING GAMES CHAPPEN CHAPPEN COPOINT SCORING GAMES CHAPPEN CHAPP	4 1 50RCED 5 2 0RCED 16 9 13 1 1 1 1 1 1 1 1 1	LARGEST HALFTIME LEAD (at Missouri LARGEST HALFTIME DEFICI at South Carolina LARGEST HALFTIME DEFICI at South Carolina LARGEST UK LEAD vs. Winthrop LARGEST UK WIN vs. Winthrop LARGEST UK WIN (SEC) vs. Texas A&M LARGEST UK DEFICIT at South Carolina LARGEST UK DEFICIT (SEC) at South Carolina	SEC) 17 T 21 T (SEC) 21 56 55 22	(final three mines) Player Sabrina Haines Rhyne Howard Jaida Roper TOTAL MOST CONSECUTIVE Auburn 14 LARGEST LEAD IN 1S vs. Winthrop LARGEST DEFICIT IN at South Carolina	OPP. PTS (S T HALF 1ST HALF	SEC LA TB	NGEST 2ND DNGEST WI DNGEST SEC n. 05 - Jan. 1	Pct	IT IN SEC V
Sentucky Opponent	4 1 20RCED 5 2 2 2 2 2 2 16 9 13 1 1 1 1 1 4 4 6	LARGEST HALFTIME LEAD (at Missouri LARGEST HALFTIME DEFICI at South Carolina LARGEST HALFTIME DEFICI at South Carolina LARGEST UK LEAD vs. Winthrop LARGEST UK WIN vs. Winthrop LARGEST UK WIN (SEC) vs. Texas A&M LARGEST UK DEFICIT at South Carolina LARGEST UK DEFICIT (SEC) at South Carolina LARGEST UK LOSS at South Carolina	SEC) 17 T 21 T (SEC) 21 56 55 22 33	(final three mines) Player Sabrina Haines Rhyne Howard Jaida Roper TOTAL MOST CONSECUTIVE Auburn 14 LARGEST LEAD IN 1S vs. Winthrop LARGEST DEFICIT IN at South Carolina LARGEST LEAD IN 2N vs. Winthrop	OPP. PTS (ST HALF	### SEC) LA TB ### SEC) LA TB ### SEC	DNGEST 2ND DNGEST WI DN. 5-Dec. 11 DNGEST SEC n. 05 - Jan. 1 DNGEST LOS DNGEST LOS DNGEST LOS	Pct	IT IN SEC V
Sentucky Deponent FSEC. OUT-OF-BOUNDS CALLS F Sentucky Deponent SHOT CLOCK VIOLATIONS FO Sentucky Deponent SO-POINT SCORING GAMES ST	13 1 1 1 AMES 18 14 6 5 5	LARGEST HALFTIME LEAD (at Missouri LARGEST HALFTIME DEFICI at South Carolina LARGEST HALFTIME DEFICI at South Carolina LARGEST UK LEAD vs. Winthrop LARGEST UK WIN vs. Winthrop LARGEST UK WIN (SEC) vs. Texas A&M LARGEST UK DEFICIT at South Carolina LARGEST UK DEFICIT (SEC) at South Carolina LARGEST UK LOSS at South Carolina LARGEST UK LOSS (SEC)	SEC) 17 T 21 T (SEC) 21 56 55 22 33 33	(final three mines) Player Sabrina Haines Rhyne Howard Jaida Roper TOTAL MOST CONSECUTIVE Auburn 14 LARGEST LEAD IN 1S vs. Winthrop LARGEST DEFICIT IN at South Carolina LARGEST LEAD IN 2N vs. Winthrop LARGEST DEFICIT IN ARGEST LEAD IN 2N vs. Winthrop	OPP. PTS (ST HALF 1ST HALF ND HALF 2ND HALF	### SEC) LA SEC) LA 24-28	NGEST 2ND DNGEST WI DNGEST SEC n. 05 - Jan. 1	Pct	IT IN SEC V REAK 1
entucky Opponent -SEC. OUT-OF-BOUNDS CALLS F entucky Opponent HOT CLOCK VIOLATIONS FO entucky Opponent O-POINT SCORING GAMES thyne Howard aida Roper thasity Patterson O-POINT SCORING GAMES thyne Howard aida Roper Shyne Howard aida Roper O-POINT SCORING GAMES thyne Howard aida Roper O-POINT SCORING GAMES thyne Howard aida Roper Ithyne Howard aida Roper Ithyne Howard abrina Haines aida Roper Ithaires aida Roper Ithaires	13 1 1 1 AMES 18 14 6 5 4	LARGEST HALFTIME LEAD (at Missouri LARGEST HALFTIME DEFICI at South Carolina LARGEST HALFTIME DEFICI at South Carolina LARGEST UK LEAD vs. Winthrop LARGEST UK WIN vs. Winthrop LARGEST UK WIN (SEC) vs. Texas A&M LARGEST UK DEFICIT at South Carolina LARGEST UK DEFICIT (SEC) at South Carolina LARGEST UK LOSS at South Carolina	SEC) 17 T 21 T (SEC) 21 56 55 22 33	(final three mines) Player Sabrina Haines Rhyne Howard Jaida Roper TOTAL MOST CONSECUTIVE Auburn 14 LARGEST LEAD IN 1S vs. Winthrop LARGEST DEFICIT IN at South Carolina LARGEST LEAD IN 2N vs. Winthrop	OPP. PTS (ST HALF 1ST HALF ND HALF 2ND HALF	### SEC) LA SEC LA 24-28 SEC LA 24-28 SEC LA 24-28 SEC LA	RGEST 2ND DNGEST WI DNGEST SEC n. 05 - Jan. 1 DNGEST LOS ec. 15 n. 2 n. 19	Pct888 .800 1.000 .857 HALF DEFICE NNING STE L C WINNING L6 SING STRE	TIN SEC V
entucky Opponent -SEC. OUT-OF-BOUNDS CALLS F entucky Opponent HOT CLOCK VIOLATIONS FO entucky Opponent O-POINT SCORING GAMES thyne Howard aida Roper thasity Patterson O-POINT SCORING GAMES thyne Howard aida Roper Shyne Howard aida Roper O-POINT SCORING GAMES thyne Howard aida Roper O-POINT SCORING GAMES thyne Howard aida Roper Ithyne Howard aida Roper Ithyne Howard abrina Haines aida Roper Ithaires aida Roper Ithaires	13 1 1 1 AMES 18 14 6 5 5	LARGEST HALFTIME LEAD (at Missouri LARGEST HALFTIME DEFICI at South Carolina LARGEST HALFTIME DEFICI at South Carolina LARGEST UK LEAD vs. Winthrop LARGEST UK WIN vs. Winthrop LARGEST UK WIN (SEC) vs. Texas A&M LARGEST UK DEFICIT at South Carolina LARGEST UK DEFICIT (SEC) at South Carolina LARGEST UK LOSS at South Carolina LARGEST UK LOSS (SEC)	SEC) 17 T 21 T (SEC) 21 56 55 22 33 33	(final three mines) Player Sabrina Haines Rhyne Howard Jaida Roper TOTAL MOST CONSECUTIVE Auburn 14 LARGEST LEAD IN 1S vs. Winthrop LARGEST DEFICIT IN at South Carolina LARGEST LEAD IN 2N vs. Winthrop LARGEST DEFICIT IN ARGEST LEAD IN 2N vs. Winthrop	OPP. PTS (ST HALF 1ST HALF ND HALF 2ND HALF	### SEC) LA SEC LA 24-28 SEC LA 24-28 SEC LA 24-28 SEC LA	PRGEST 2ND DOMGEST WIDON, 5-Dec. 11 DNGEST SEC. 1. 05 - Jan. 1 DNGEST LOS. 15 or. 2	Pct888 .800 1.000 .857 HALF DEFICE NNING STE L C WINNING L6 SING STRE	TIN SEC V
entucky pponent -SEC. OUT-OF-BOUNDS CALLS F entucky pponent HOT CLOCK VIOLATIONS FC entucky pponent 0-POINT SCORING GAMES hyne Howard aida Roper hasity Patterson 0-POINT SCORING GAMES hyne Howard aida Roper 1-POINT SCORING GAMES hyne Howard aida Roper 1-POINT SCORING GAMES hyne Howard aida Roper 1-POINT SCORING GAMES hyne Howard abrina Haines aida Roper lair Green atyana Wyatt legechi Anyagaligbo	13 1 1 1 AMES 18 14 6 5 5 4 2 2	LARGEST HALFTIME LEAD (at Missouri LARGEST HALFTIME DEFICI at South Carolina LARGEST HALFTIME DEFICI at South Carolina LARGEST UK LEAD vs. Winthrop LARGEST UK WIN vs. Winthrop LARGEST UK WIN (SEC) vs. Texas A&M LARGEST UK DEFICIT at South Carolina LARGEST UK DEFICIT (SEC) at South Carolina LARGEST UK LOSS at South Carolina LARGEST UK LOSS at South Carolina	SEC) 17 T 21 T (SEC) 21 56 55 22 33 33 27	(final three min Player Sabrina Haines Rhyne Howard Jaida Roper TOTAL MOST CONSECUTIVE Auburn 14 LARGEST LEAD IN 1S vs. Winthrop LARGEST DEFICIT IN at South Carolina LARGEST LEAD IN 2N vs. Winthrop LARGEST DEFICIT IN at South Carolina	OPP. PTS (S T HALF 1ST HALF ND HALF	### SEC) LA SEC LA TE	RGEST 2ND DNGEST WI DNGEST SEC n. 05 - Jan. 1 DNGEST LOS ec. 15 n. 2 n. 19	Pct888 .800 1.000 .857 HALF DEFICE NNING STE L C WINNING L6 SING STRE	REAK G STREAK AK OL. CROV
entucky Opponent -SEC. OUT-OF-BOUNDS CALLS F entucky Opponent HOT CLOCK VIOLATIONS FC entucky Opponent O-POINT SCORING GAMES Thyne Howard aida Roper Thasity Patterson O-POINT SCORING GAMES Thyne Howard aida Roper O-POINT SCORING GAMES Thyne Howard abrina Haines aida Roper Idair Green Tatyana Wyatt Ugechi Anyagaligbo Teke McKinney	4 1 5 6 7 2 2 2 2 2 2 2 2 16 9 13 1 1 1 1 1 1 1 1 1 1 1 1 1 1 1 1 1	LARGEST HALFTIME LEAD (at Missouri LARGEST HALFTIME DEFICI at South Carolina LARGEST HALFTIME DEFICI at South Carolina LARGEST UK LEAD vs. Winthrop LARGEST UK WIN vs. Winthrop LARGEST UK WIN (SEC) vs. Texas A&M LARGEST UK DEFICIT at South Carolina LARGEST UK DEFICIT (SEC) at South Carolina LARGEST UK LOSS at South Carolina LARGEST UK LOSS (SEC) at South Carolina	SEC) 17 T 21 T (SEC) 21 56 55 22 33 33 27 27	(final three min Player Sabrina Haines Rhyne Howard Jaida Roper TOTAL MOST CONSECUTIVE Auburn 14 LARGEST LEAD IN 1S vs. Winthrop LARGEST DEFICIT IN at South Carolina LARGEST LEAD IN 2N vs. Winthrop LARGEST LEAD IN 2N vs. Winthrop LARGEST LEAD IN 1S LARGEST LEAD IN 1S LARGEST LEAD IN 1S LARGEST LEAD IN 1S LARGEST LEAD IN 1C	OPP. PTS (S T HALF 1ST HALF ND HALF 2ND HALF	SEC LA	PRGEST 2ND DNGEST WI DV. 5-Dec. 11 DNGEST SEC n. 05 - Jan. 1 DNGEST LOS ec. 15 n. 2 n. 19	Pct888 .800 1.000 .857 HALF DEFICE NNING STE L C WINNING L6 SING STRE	REAK G STREAK AK OL. CROV
Sentucky Opponent FSEC. OUT-OF-BOUNDS CALLS F Gentucky Opponent HOT CLOCK VIOLATIONS FO Gentucky Opponent O-POINT SCORING GAMES Chyne Howard aida Roper Chasity Patterson O-POINT SCORING GAMES Chyne Howard aida Roper O-POINT SCORING GAMES Chyne Howard COUBLE-FIGURE SCORING G Chyne Howard Chyne Chyn Howard Chyn	4 1 50RCED 5 2 2 DRCED 16 9 13 1 1 1 1 AMES 18 14 6 5 4 2 3 3 3	LARGEST HALFTIME LEAD (at Missouri LARGEST HALFTIME DEFICI at South Carolina LARGEST HALFTIME DEFICI at South Carolina LARGEST UK LEAD vs. Winthrop LARGEST UK WIN vs. Winthrop LARGEST UK WIN (SEC) vs. Texas A&M LARGEST UK DEFICIT at South Carolina LARGEST UK DEFICIT (SEC) at South Carolina LARGEST UK LOSS at South Carolina LARGEST UK LOSS (SEC) at South Carolina MOST CONSECUTIVE POINT vs. Mount St. Mary's	SEC) 17 T 21 T (SEC) 21 56 55 22 33 33 27 75 15	(final three min Player Sabrina Haines Rhyne Howard Jaida Roper TOTAL MOST CONSECUTIVE Auburn 14 LARGEST LEAD IN 1S vs. Winthrop LARGEST DEFICIT IN at South Carolina LARGEST LEAD IN 2N vs. Winthrop LARGEST DEFICIT IN at South Carolina	OPP. PTS (S T HALF 1ST HALF ND HALF 2ND HALF	SEC LA	DNGEST VI DNGEST SEC n. 05 - Jan. 1 DNGEST LOS ec. 15 n. 2 n. 19 NRGEST ME	Pct	TIN SEC V REAK G STREAK AK OL. CROV
Kentucky Opponent FSEC. OUT-OF-BOUNDS CALLS F Kentucky Opponent GHOT CLOCK VIOLATIONS FO Kentucky Opponent CO-POINT SCORING GAMES Chasity Patterson CO-POINT SCORING GAMES Chasity Point SCORING GAMES Chasity Point SCORING GAMES Chasity Point SCORING GAMES CO-POINT SCORING	4 1 5 6 7 2 2 2 2 2 2 2 2 16 9 13 1 1 1 1 1 1 1 1 1 1 1 1 1 1 1 1 1	LARGEST HALFTIME LEAD (at Missouri LARGEST HALFTIME DEFICI at South Carolina LARGEST HALFTIME DEFICI at South Carolina LARGEST UK LEAD vs. Winthrop LARGEST UK WIN vs. Winthrop LARGEST UK WIN (SEC) vs. Texas A&M LARGEST UK DEFICIT at South Carolina LARGEST UK DEFICIT (SEC) at South Carolina LARGEST UK LOSS at South Carolina LARGEST UK LOSS (SEC) at South Carolina	SEC) 17 T 21 T (SEC) 21 56 55 22 33 33 27 27	(final three min Player Sabrina Haines Rhyne Howard Jaida Roper TOTAL MOST CONSECUTIVE Auburn 14 LARGEST LEAD IN 1S vs. Winthrop LARGEST DEFICIT IN at South Carolina LARGEST LEAD IN 2N vs. Winthrop LARGEST LEAD IN 2N vs. Winthrop LARGEST LEAD IN 1S vs. LARGEST LEAD IN 1S vs. LARGEST LEAD IN 1S vs. LOUISVILLE LARGEST LEAD IN LO vs. Louisville	OPP. PTS (ST HALF 1ST HALF ND HALF 2ND HALF	### SEC) LA TB ### SEC) LA TB ### SEC LC S	DNGEST 2ND DNGEST WI DN. 5-Dec. 11 DNGEST SEC n. 05 - Jan. 1 DNGEST LOS ec. 15 n. 2 n. 19 NRGEST ME Tennessee	Pct	TIN SECN REAK G STREAK AK OL. CRON 5,52
Kentucky Deponent FSEC. OUT-OF-BOUNDS CALLS F Kentucky Deponent GHOT CLOCK VIOLATIONS FO Kentucky Deponent CO-POINT SCORING GAMES Rhyne Howard aida Roper Chasity Patterson CO-POINT SCORING GAMES Rhyne Howard aida Roper COUBLE-FIGURE SCORING G Rhyne Howard aida Roper Couble-Figure SCORING G Chair Haines aida Roper Catyana Wyatt Decchi Anyagaligbo CEKE McKinney CHASITY PATTERSON	4 1 5 2 DRCED 16 9 13 1 1 1 1 1 AMES 18 14 6 5 4 2 3 3 3 3	LARGEST HALFTIME LEAD (at Missouri LARGEST HALFTIME DEFICI at South Carolina LARGEST HALFTIME DEFICI at South Carolina LARGEST UK LEAD vs. Winthrop LARGEST UK WIN vs. Winthrop LARGEST UK WIN (SEC) vs. Texas A&M LARGEST UK DEFICIT at South Carolina LARGEST UK LOSS at South Carolina LARGEST UK LOSS at South Carolina LARGEST UK LOSS (SEC) at South Carolina MOST CONSECUTIVE POINT vs. Mount St. Mary's vs. Grambling State	SEC) 17 T 21 T (SEC) 21 56 55 22 33 33 27 TS 15 15	(final three min Player Sabrina Haines Rhyne Howard Jaida Roper TOTAL MOST CONSECUTIVE AUBURN 14 LARGEST LEAD IN 1S vs. Winthrop LARGEST DEFICIT IN at South Carolina LARGEST DEFICIT IN at South Carolina LARGEST DEFICIT IN at South Carolina LARGEST LEAD IN LO vs. Winthrop LARGEST LEAD IN LO vs. Louisville LARGEST 1ST HALF DE	OPP. PTS (ST HALF 1ST HALF ND HALF 2ND HALF	SEC LA	DNGEST VI DNGEST SEC n. 05 - Jan. 1 DNGEST LOS ec. 15 n. 2 n. 19 NRGEST ME	Pct	TIN SECN REAK G STREAK AK OL. CRON 5,52
Kentucky Deponent F-SEC. OUT-OF-BOUNDS CALLS F Kentucky Deponent GHOT CLOCK VIOLATIONS FO Kentucky Deponent CO-POINT SCORING GAMES Chasity Patterson CO-POINT SCORING GAMES Chasity Patterson CO-POINT SCORING GAMES Chayne Howard aida Roper CO-POINT SCORING GAMES Chayne Howard aida Roper CO-POINT SCORING GAMES CO-POINT SCORING GAMES	4 1 5 2 DRCED 16 9 13 1 1 1 1 1 AMES 18 14 6 5 4 2 3 3 3 3	LARGEST HALFTIME LEAD (at Missouri LARGEST HALFTIME DEFICI at South Carolina LARGEST HALFTIME DEFICI at South Carolina LARGEST UK LEAD vs. Winthrop LARGEST UK WIN vs. Winthrop LARGEST UK WIN (SEC) vs. Texas A&M LARGEST UK DEFICIT at South Carolina LARGEST UK DEFICIT (SEC) at South Carolina LARGEST UK LOSS at South Carolina LARGEST UK LOSS (SEC) at South Carolina MOST CONSECUTIVE POINT vs. Mount St. Mary's	SEC) 17 T 21 T (SEC) 21 56 55 22 33 33 27 TS 15 15	(final three min Player Sabrina Haines Rhyne Howard Jaida Roper TOTAL MOST CONSECUTIVE Auburn 14 LARGEST LEAD IN 1S vs. Winthrop LARGEST DEFICIT IN at South Carolina LARGEST LEAD IN 2N vs. Winthrop LARGEST LEAD IN 2N vs. Winthrop LARGEST LEAD IN 1S vs. LARGEST LEAD IN 1S vs. LARGEST LEAD IN 1S vs. LOUISVILLE LARGEST LEAD IN LO vs. Louisville	OPP. PTS (ST HALF 1ST HALF ND HALF 2ND HALF	### SEC) LA TB ### SEC) LA TB ### SEC LC S	DNGEST 2ND DNGEST WI DN. 5-Dec. 11 DNGEST SEC n. 05 - Jan. 1 DNGEST LOS ec. 15 n. 2 n. 19 NRGEST ME Tennessee	Pct	T IN SEC V REAK G STREAK AK OL. CROV
Kentucky Deponent FSEC. OUT-OF-BOUNDS CALLS F Kentucky Deponent GHOT CLOCK VIOLATIONS FO Kentucky Deponent CO-POINT SCORING GAMES Rhyne Howard aida Roper Chasity Patterson CO-POINT SCORING GAMES Rhyne Howard aida Roper COUBLE-FIGURE SCORING G Rhyne Howard aida Roper Couble-Figure SCORING G Chair Haines aida Roper Catyana Wyatt Decchi Anyagaligbo CEKE McKinney CHASITY PATTERSON	4 1 5 2 DRCED 16 9 13 1 1 1 1 1 AMES 18 14 6 5 4 2 3 3 3 3	LARGEST HALFTIME LEAD (at Missouri LARGEST HALFTIME DEFICI at South Carolina LARGEST HALFTIME DEFICI at South Carolina LARGEST UK LEAD vs. Winthrop LARGEST UK WIN vs. Winthrop LARGEST UK WIN (SEC) vs. Texas A&M LARGEST UK DEFICIT at South Carolina LARGEST UK LOSS at South Carolina LARGEST UK LOSS at South Carolina LARGEST UK LOSS (SEC) at South Carolina MOST CONSECUTIVE POINT vs. Mount St. Mary's vs. Grambling State	SEC) 17 T 21 T (SEC) 21 56 55 22 33 33 27 TS 15 15	(final three min Player Sabrina Haines Rhyne Howard Jaida Roper TOTAL MOST CONSECUTIVE AUBURN 14 LARGEST LEAD IN 1S vs. Winthrop LARGEST DEFICIT IN at South Carolina LARGEST DEFICIT IN at South Carolina LARGEST DEFICIT IN at South Carolina LARGEST LEAD IN LO vs. Winthrop LARGEST LEAD IN LO vs. Louisville LARGEST 1ST HALF DE	OPP. PTS (ST HALF 1ST HALF ND HALF 2ND HALF	SEC LA	DNGEST 2ND DNGEST WI DN. 5-Dec. 11 DNGEST SEC n. 05 - Jan. 1 DNGEST LOS ec. 15 n. 2 n. 19 NRGEST ME Tennessee	Pct	G STREAM OL. CROV 5,53 D 11,25
Sentucky Opponent	4 1 5 6 6 7 16 9 13 1 1 1 1 1 1 1 1 1 1 1 1 1 1 1 1 1	LARGEST HALFTIME LEAD (at Missouri LARGEST HALFTIME DEFICI at South Carolina LARGEST HALFTIME DEFICI at South Carolina LARGEST UK LEAD vs. Winthrop LARGEST UK WIN vs. Winthrop LARGEST UK WIN (SEC) vs. Texas A&M LARGEST UK DEFICIT at South Carolina LARGEST UK DEFICIT (SEC) at South Carolina LARGEST UK LOSS at South Carolina LARGEST UK LOSS (SEC) at South Carolina MOST CONSECUTIVE POINT vs. Mount St. Mary's vs. Grambling State MOST CONSECUTIVE POINT vs. Tennessee	SEC) 17 T 21 T (SEC) 21 56 55 22 33 33 27 75 15 15 TS (SEC) 11	(final three min Player Sabrina Haines Rhyne Howard Jaida Roper TOTAL MOST CONSECUTIVE AUBURN 14 LARGEST LEAD IN 1S vs. Winthrop LARGEST DEFICIT IN at South Carolina LARGEST DEFICIT IN at South Carolina LARGEST LEAD IN LC vs. Louisville LARGEST 1ST HALF C at Alabama	OPP. PTS (S T HALF 1ST HALF ND HALF 2ND HALF OSS	SEC LA	DNGEST LOS DNGEST LOS DNGEST LOS DNGEST LOS DNGEST LOS DNGEST LOS DNGEST ME Tennessee NRGEST ME Tennessee	Pct	REAK G STREAK OL. CROV 5,52 D 11,25
entucky Opponent -SEC. OUT-OF-BOUNDS CALLS F entucky Opponent HOT CLOCK VIOLATIONS FO entucky Opponent O-POINT SCORING GAMES Thyne Howard aida Roper Thasity Patterson O-POINT SCORING GAMES Thyne Howard aida Roper O-POINT SCORING GAMES Thyne Howard abrina Haines aida Roper O-POINT SCORING GAMES Thyne Howard abrina Haines aida Roper O-POINT SCORING GAMES Thyne Howard abrina Haines aida Roper O-POINT SCORING GAMES Thyne Howard	4 1 2 3 2 2 2 2 2 2 2 2 3 1 1 1 1 1 4 6 5 1 8 1 4 2 3 3 3 3 3 3 3 3 4 4 4 6 5 4 4 6 5 4 6 5 4 6 5 6 7 8 7 8 8 7 8 8 7 8 7 8 8 8 8 8 7 8	LARGEST HALFTIME LEAD (at Missouri LARGEST HALFTIME DEFICI at South Carolina LARGEST HALFTIME DEFICI at South Carolina LARGEST UK LEAD vs. Winthrop LARGEST UK WIN vs. Winthrop LARGEST UK WIN (SEC) vs. Texas A&M LARGEST UK DEFICIT at South Carolina LARGEST UK DEFICIT (SEC) at South Carolina LARGEST UK LOSS at South Carolina LARGEST UK LOSS (SEC) at South Carolina MOST CONSECUTIVE POINT vs. Mount St. Mary's vs. Grambling State	SEC) 17 T 21 T (SEC) 21 56 55 22 33 33 27 TS 15 15 15 TS (SEC)	(final three min Player Sabrina Haines Rhyne Howard Jaida Roper TOTAL MOST CONSECUTIVE Auburn 14 LARGEST LEAD IN 1S vs. Winthrop LARGEST DEFICIT IN at South Carolina LARGEST LEAD IN 2N vs. Winthrop LARGEST LEAD IN LO vs. Louisville LARGEST 1ST HALF C at Alabama LARGEST 2ND HALF C	OPP. PTS (S T HALF 1ST HALF ND HALF 2ND HALF OSS	SEC LA	DNGEST WIDOW. 5-Dec. 12 DNGEST LOS DNGEST LOS DNGEST LOS DNGEST LOS DNGEST LOS DNGEST LOS DNGEST ME TENNESSEE TENNESSEE URGEST HO LOUISVILLE	Pct	REAK G STREAK OL. CROV 5,52 D 11,25
entucky Opponent SEC. OUT-OF-BOUNDS CALLS F entucky Opponent	4 1 5 6 6 7 16 9 13 1 1 1 1 1 1 1 1 1 1 1 1 1 1 1 1 1	LARGEST HALFTIME LEAD (at Missouri LARGEST HALFTIME DEFICI at South Carolina LARGEST HALFTIME DEFICI at South Carolina LARGEST UK LEAD vs. Winthrop LARGEST UK WIN vs. Winthrop LARGEST UK WIN (SEC) vs. Texas A&M LARGEST UK DEFICIT at South Carolina LARGEST UK DEFICIT (SEC) at South Carolina LARGEST UK LOSS at South Carolina LARGEST UK LOSS (SEC) at South Carolina MOST CONSECUTIVE POINT vs. Mount St. Mary's vs. Grambling State MOST CONSECUTIVE POINT vs. Tennessee vs. Texas A&M	SEC) 17 T 21 T (SEC) 21 56 55 22 33 33 27 TS 15 15 15 15 11 11	(final three min Player Sabrina Haines Rhyne Howard Jaida Roper TOTAL MOST CONSECUTIVE AUBURN 14 LARGEST LEAD IN 1S vs. Winthrop LARGEST DEFICIT IN at South Carolina LARGEST DEFICIT IN at South Carolina LARGEST LEAD IN LC vs. Louisville LARGEST 1ST HALF C at Alabama	OPP. PTS (S T HALF 1ST HALF ND HALF 2ND HALF OSS	SEC LA	DNGEST VIDONGEST SECONDO SOLUTION OF Jan. 19 NGEST ME CONGEST LOS CONGEST LOS CONGEST LOS CONGEST ME CONGEST ME CONGEST ME CONGEST ME CONGEST ME CONGEST MO CONGEST	Pct	OL. CRON 5,51 D 11,25
entucky Opponent -SEC. OUT-OF-BOUNDS CALLS F entucky Opponent HOT CLOCK VIOLATIONS FO entucky Opponent O-POINT SCORING GAMES Thyne Howard aida Roper Thasity Patterson O-POINT SCORING GAMES Thyne Howard aida Roper O-POINT SCORING GAMES Thyne Howard abrina Haines aida Roper O-POINT SCORING GAMES Thyne Howard abrina Haines aida Roper O-POINT SCORING GAMES Thyne Howard abrina Haines aida Roper O-POINT SCORING GAMES Thyne Howard	4 1 20RCED 5 2 2 DRCED 16 9 13 1 1 1 1 AMES 18 14 6 5 4 2 3 3 3 3 3	LARGEST HALFTIME LEAD (at Missouri LARGEST HALFTIME DEFICI at South Carolina LARGEST HALFTIME DEFICI at South Carolina LARGEST UK LEAD vs. Winthrop LARGEST UK WIN vs. Winthrop LARGEST UK WIN (SEC) vs. Texas A&M LARGEST UK DEFICIT at South Carolina LARGEST UK DEFICIT (SEC) at South Carolina LARGEST UK LOSS at South Carolina LARGEST UK LOSS (SEC) at South Carolina MOST CONSECUTIVE POINT vs. Mount St. Mary's vs. Grambling State MOST CONSECUTIVE POINT vs. Tennessee	SEC) 17 T 21 T (SEC) 21 56 55 22 33 33 27 TS 15 15 15 15 11 11	(final three min Player Sabrina Haines Rhyne Howard Jaida Roper TOTAL MOST CONSECUTIVE Auburn 14 LARGEST LEAD IN 1S vs. Winthrop LARGEST DEFICIT IN at South Carolina LARGEST LEAD IN 2N vs. Winthrop LARGEST LEAD IN LO vs. Louisville LARGEST 1ST HALF C at Alabama LARGEST 2ND HALF C	OPP. PTS (SET HALF 1ST HALF 2ND HALF 2ND HALF DEFICIT IN V	SEC LA	DNGEST 2ND DNGEST WI DN. 5-Dec. 11 DNGEST SEC n. 05 - Jan. 1 DNGEST LOS ec. 15 n. 2 n. 19 ARGEST ME Tennessee ARGEST HO LOUISVIlle ARGEST RO South Carol	Pct	OL. CRON 5,51 D 11,25



Head Coach Matthew Mitchell



@UKCoachMitchell



@UKCoachMitchell

- Became UK's all-time winningest coach on March 3, 2013 with 139 wins in just six seasons.
- · Including the storied history of the UK MBB program, he is the fifth Kentucky Basketball head coach to win 250 games with the Wildcats joining Adolph Rupp, Joe B Hall, Tubby Smith and John Calipari.
- Has 125 career SEC wins, which ranks 9th most in league history
- Two-time SEC Coach of the Year (2010 & 2019). Eighth coach in league history to win multiple honors.
- Led UK to postseason play in 11 of his 12 seasons. (2 WNIT, 9 NCAA)
 School-record eight consecutive NCAA Tournament appearances from 2010-2017.
- Three NCAA Elite Eight finishes. (2010, 2012 and 2013)
- Five Sweet 16 appearances. (2010, 2012, 2013, 2014, 2016)
- Led UK to its first SEC Regular Season Championship in 30 years during the 2011-12 season.
- Ten top-four finishes in the SEC in his 12 seasons.
- Four SEC Tournament title game appearances in the last six years. (2010, 2011, 2013, 2014)
- 132 consecutive appearances in the AP Top 25 poll from 2009-10 to 2017 (8th longest streak in poll history.)
- School-record eight straight 20-win seasons from 2010-2017.
- Compiled an impressive 180-41 (.814) mark at home (includes Rupp).
- Led UK to a school-record 30 wins in 2012-13.
- Led UK to a school-record 13 SEC wins in 2011-12 and 2012-13.
- · Sixteen NCAA Tournament wins.
- Fifty-three wins over ranked opponents, including 16 over top 10.
- Ten top-20 recruiting classes, including the nation's fifth-ranked class in 2009-10 and 2012-13.
- Has coached 21 All-Conference Performers, including two who were named SEC Player of the Year in Victoria Dunlap (twice) and A'dia Mathies (twice), three who were SEC Freshman of the Year winners in Rhyne Howard, A'dia Mathies and Bria Goss, and two SEC (Co) 6th Women of the Year winners in Keyla Snowden and Jennifer O'Neill (2014 and 2015).
- A UK player won the AP SEC Player of the Year four straight years, the first SEC school to accomplish that
- Under his leadership, 42 Wildcats have been SEC Academic Honor Roll members and 100 percent of Mitchell's players have received their degrees. UK has secured a team GPA of 3.0 or better for 13 straight semesters.
- Five WNBA draft picks, including three in the first round Dunlap was UK's first WNBA first round draft pick when she was chosen as the 11th overall pick in the 2011 WNBA Draft and A'dia Mathies was selected 10th overall by the Los Angeles Sparks in the 2013 draft. Last year, Evelyn Akhator became UK's highest ever pick when she went third overall to the Dallas Wings before Makayla Epps went 33rd overall to Chicago.

DID YOU KNOW?

- Coach Mitchell and his three brothers (David, Mark, Stephen) are all Eagle Scouts.
- Named an honorary Rotarian in the Lexington chapter in 2011.
- Has three daughters, Lacy Lea Arant, Saylor Rose and Presley Blue ... Lacy is a 2012 graduate of Mississippi State ... Daughter, Saylor Rose, is named after former Wildcat, Victoria Essence Rose Dunlap.
- Became a grandfather in October 2017 as Lacy and her husband Stephen had their first son.
- · Used to be the lead singer of a band called "Coach Mitchell and the B Team" and is now the lead singer of "Matthew Mitchell and the Nashville All-Stars" which played prior to the football team's season opener at Kroger Field in 2015.
- Gave \$100,000 of his new seven-year contract (May, 2012) back to the University of Kentucky for academic purposes
- In 2014, pledged \$1 million over the next 10 years to UK Athletics through the Mitchell Family Foundation.
- In 2016, Matthew and Jenna were presented the Community Service Award by the Urban League of

V	Cabaal	Davidan	Danaud	CEC	Destances
Year	School	Position	Record	SEC	Postseason
19-20	Kentucky	Head Coach	17-3	6-2	TBD
18-19	Kentucky	Head Coach	25-8	11-6	NCAA Second Round/SEC Tournament QF
17-18	Kentucky	Head Coach	15-17	6-10	SEC Tournament Quarterfinals
16-17	Kentucky	Head Coach	22-11	11-5	NCAA Second Round/SEC Semifinals
15-16	Kentucky	Head Coach	25-8	10-6	NCAA Sweet 16/SEC Semifinals
14-15	Kentucky	Head Coach	24-10	10-6	NCAA Second Round/SEC Semifinals
13-14	Kentucky	Head Coach	26-9	10-6	NCAA Sweet 16/SEC Tournament Finals
12-13	Kentucky	Head Coach	30-6	13-3	NCAA Elite Eight/SEC Tournament Finals
11-12	Kentucky	Head Coach	28-7	13-3	NCAA Elite Eight/SEC Regular Season Champions
10-11	Kentucky	Head Coach	25-9	11-5	NCAA Second Round/SEC Tournament Finals
09-10	Kentucky	Head Coach	28-8	11-5	NCAA Elite Eight/SEC Tournament Finals
08-09	Kentucky	Head Coach	16-16	5-9	WNIT Second Round
07-08	Kentucky	Head Coach	17-16	8-6	WNIT Quarterfinals/SEC Tournament Semifinals
06-07	Morehead St.	. Head Coach	14-16		Third-place OVC finish
05-06	Morehead St.	. Head Coach	16-13		OVC Tournament Semifinals
04-05	Kentucky	Asst. Coach	18-16		WNIT final four
03-04	Kentucky	Asst. Coach	11-17		-
02-03	Florida	Asst. Coach	9-19		-
01-02	Florida	Asst. Coach	18-11		NCAA Tournament
2000-01	Florida	Asst. Coach	24-6		NCAA Tournament
1999-00	Tennessee	Grad. Asst.	33-4		NCAA Runner-up
Total	at UK	Head Coach	298-128	(.699)	•
	vs. SEC	Head Coach	125-73		
	Overall	Head Coach	328-157		

MITCHELL VS. OPPONENTS

Alabama	UK	Overall
Alabama A&M	2-0	2-0
Alabama State	1-0	1-0
Annalachian State	1-0	1-0
Arizona State Arkansas Arkansas Pine-Bluff Auburn.	1-1 14-1	1-1 14-1
Arkansas Pine-Bluff	2-0 14-3	2-0 14-3
Austin Peay		
Belmont	2-0 	2-0
Bradley	1-0 1-0	1-0
Cal	1-1	1-1
Centenary	2-0	1-0
Charlotte	1-0	1-0
Chattanooga Cincinnati College of Charleston Colorado	2-0	2-0
Connecticut	0-2	0-2
Dayton Delaware	1-1	1-1
Delaware State	1-0	1-0
Duke	2-4	2-4
Eastern Illinois Eastern Kentucky	-	3-1
Fastern Michigan	1-0	1-1
Evansville	0-1	0-1
Florida Atlantic	1-0	1-0
Furman	1-0	1-0
Gardner-Webb	10-8	10-8
Georgia Southern George Washington Gonzaga Grambling State	1-0	1-0
Grambling State	2-0	3-0
Green Bay	1-0 1-0	1-0
High PointIllinois	0-1	0-1
IUPUI	1-0	1-0
Jacksonville State	1-0 1-0	4-1 1-0
James Madison Kentucky Christian Liberty		1-0
Lipscomb Long Island LSU	2-0	2-0
LSU	10-10	10-10
Louisville	1-0	1-2
Marquette	0-1	0-1
Miami (Fla.)	1-1	1-1
Miami Ohio. Michigan. Michigan State	0-2	0-2
Middle Tennessee	9-3	9-3 0-1
Mississippi State	12-5	12-6
Missouri Montana	7-3	7-3
Morehead State	10-0	10-0
Mount St. Mary's	0-1	0-1
Navy Nebraska	1-0	1-0
Nebraska Omaha New Hampshire	1-0	1-0
Northeastern	1-0	1-0
North Carolina	1-1	1-1
North Carolina A&T	1-0	1-1
Ohio StateOklahoma	3-1	3-1
Ole MissOld Dominion	0-1	0-1
Pepperdine		1-0
Princeton	1-0	1-C
Rhode Island	1-0	1-0
Sacramento StateSacred Heart	1-0	1-0
Samford	1-0	1-0
South Alabama	11-17	11-17
South Carolina-Upstate South Florida	2-0	2-C
Southeast Missouri		1-3
Southern Miss	2-0	2-C
Syracuse Tennessee	1-0	1-0
Tennessee-Chattanooga	2-0	2-C
Tennessee State Tennessee Tech	3-0	3-0
Texas Texas A&M	0-1	0-1
UCLA	1-0	1-0
UNC AshevilleVanderbilt	1-0	1-C
Virginia	2-0	2-0
Virginia Tech	1-0	
Washington	2-0	2-C
Western Carolina Western Kentucky	0-2	0-3
William & Mary Winthrop	1-0	1-C
Wisconsin	1-0	1-0
WoffordXavier	0-2	0-3
Yale Total	1-0 298-12 8	1-0





(O)

@triple_og



@Triple_Ogg



OGECHI ANYAGALIGBO

#21 • FORWARD • RS-SR • 6-1

MIAMI, FLA./MIAMI COUNTRY DAY/STONY BROOK

GENERAL

Great athlete that is a physical player on both ends of the court ... Can finish around the basket and has strong rebounding skills ... Came to Kentucky after winning America East Conference Rookie of the Year honors at Stony Brook in 2016 ... Sat out the 2016-17 season due to NCAA transfer rules ... Graduated in May 2019.

- SEC Academic Honor Roll (2017, 2019)
- America East Conference Rookie of the Year (2016 at Stony Brook)

2019-20 (REDSHIRT SENIOR)

Collected 10 points on 5-of-7 shooting at Middle Tennessee, adding seven rebounds... Made her second career start at UK, scoring 10 points and grabbing eight boards against Austin Peay ... Missed the Auburn and Missouri game due to being in concussion protocol.

2018-19 (REDSHIRT JUNIOR)

Played in 28 games with one start in her first career action for Kentucky after missing the past two seasons due to injury and NCAA transfer rules ... Averaged 2.5 points and 3.0 rebounds per game ... Had three or more rebounds in 14 games and scored five or more points in six games ... Played big minutes down the stretch at Tennessee, recorded a season-high 13 points on 6-of-7 shooting, added three rebounds and a steal ... Provided a solid 25 minutes at LSU, led UK with six rebounds, posted five points and an assist ... Played 22 minutes vs. USF in the first game of the Paradise Jam, scoring six points on 3-of-3 shooting with three rebounds but got injured late in the game and did not play in the next four games ... Posted a career-high 10 rebounds against Murray State.

2017-18 (JUNIOR)

Played six minutes going 2-for-2 from the field with one rebound in the team's lone exhibition game vs. Southern Indiana before sustaining a season-ending knee injury.

CA	REER HIGHS
POINTS:	23 vs. LIU, 12/21/15
FGM:	10 vs. LIU, 12/21/15
FGA:	16 vs. LIU, 12/21/15
FTM:	4(2x) LAST VS. WINTHROP, 12/11/19
FTA:	6(2x) LAST VS. WINTHROP, 12/11/19
3FGM:	<u>-</u>
3FGA:	
O-REBOUNDS:	5(3x) last vs. Murray St., 12/21/18
D-REBOUNDS:	16 vs. Wagner, 12/18/15
TOTAL REBOUNDS:	19 vs. Wagner, 12/18/15
Assists:	3 vs. UMBC, 01/13/16
BLOCKS:	4 vs. New Hampshire, 01/16/16
Steals:	3(2x) last vs. Alabama St., 11/07/18
MINUTES:	39 vs. St. Bonaventure, 12/01/15

	SEASON HIGHS
POINTS:	10(2x) last vs. Austin Peay, 12/01/19
FGM:	5(2x) last vs. Austin Peay, 12/01/19
FGA:	9 vs. Austin Peay, 12/01/19
FTM:	4 vs. Winthrop, 12/11/19
FTA:	6 vs. Winthrop, 12/11/19
3FGM:	<u>-</u>
3FGA:	<u>-</u> _
O-REBOUNDS:	3(2x) last vs. Tennessee, 1/5/20
D-REBOUNDS:	7 vs. Austin Peay, 12/01/19
TOTAL REBOUNDS:	8 vs. Austin Peay, 12/01/19
Assists:	1(5x) last vs. Texas A&M, 1/16/20
BLOCKS:	2 at Alabama, 1/9/20
STEALS:	2(5x) last at Florida, 1/12/20
MINUTES:	24 AT FLORIDA, 1/12/20

	CAREER STATS															
Year	GP-GS	MIN	FG-FGA	PCT	3FG-FGA	PCT	FT-FTA	PCT	OFF-DEF	TOT-AVG	PF-FO	Α	то	BLK	ST	PTS-AVG
*2015-1	6 32-31	916-28.6	135-243	.556	0-0	.000	54-89	.607	75-214	289-9.0	81-2	23	81	41	26	324-10.1
2016-17	2016-17 DNP - Transfer															
2017-18							D	NP - Inju	ry							
2018-19	28-1	365-13.0	32-86	.372	0-0	.000	6-18	.333	33-50	83-3.0	45-0	9	23	7	11	70-2.5
2019-20	17-1	234-13.8	22-53	.415	0-0	.000	8-21	.381	18-39	57-3.4	28-0	5	16	6	13	52-3.1
TOTAL	77-33	1515-19.7	189-382	.495	0-0	.000	68-128	.531	126-303	429-5.6	154-2	37	120	54	50	446-5.8
* at Stor	ny Brook															

2016-17 (SOPHOMORE)

Practiced with the team, but had to sit out from game action due to NCAA transfer rules.

AT STONY BROOK

Was the 2015-16 America East Conference Rookie of the Year after averaging 10.1 points and 9.0 rebounds per game ... Played in all 32 games during her freshman season at Stony Brook, finishing first on the team in rebounds and blocks, and second on the team in scoring and steals ... Led the AEC in rebounds and was named the AEC Rookie of the Week nine times during the season, just one honor short of the conference record ... Averaged 9.0 rebounds per game, 1.3 blocks per game and hit .556 from the field – all which ranked top 10 in Stony Brook's single-season rankings ... Finished the season by scoring in double figures 16 times, including nine double-doubles ... Best performances came against LIU Brooklyn, where she scored a careerhigh 23 points, before an impressive 19-rebound performance against Wagner, which was the best rebounding performance by a Stony Brook player since 2005-06.

HIGH SCHOOL

During her time at Miami Country Day High School, she was an all-state honoree and three-year captain ... She won two state championships and nearly averaged a double-double with 11.0 points and 9.6 rebounds ... Was named the DICK's Sporting Goods High School Nationals Most Valuable Player her senior season after leading the Spartans to the state title ... Helped Miami Country Day to a 29-4 record and runner-up finish in the state tournament her freshman season ... Was a two-sport athlete, lettering two years in volleyball ... Played AAU ball on the Nike EYBL Circuit for the Miami Suns Team Fowles under head coach Erika Haney.

PERSONAL

Place of Birth: Miami, Fla. ... Parent(s): Eucharia and Chris Anyagaligbo ... Siblings: Four sisters (Uchenna, Oluchi, Nikiru, Onyekachi) ... Major: Biology with a minor in Psychology ... Shooting Hand: Left.

		EXTRA S	TATS		
	19-20	Career		19-20	Career
Scored 10+ Points	2	19	2+ Steals	5	13
Scored 15+ Points	-	4	Led UK in Scoring	-	-
Scored 20+ Points	-	1	Led UK in Rebounds	1	4
Made 3+ 3FG	-	-	Led UK in Assists	-	-
Double-figure Rebs.	-	13	Led UK in Steals	1	2
Double-doubles	-	9	Led UK in Blocks	2	4
3+ Assists	-	-			

GAME-BY-GAME STATS

Opponent	Min	FG-A	3PT-A	FT-A	O-D-T	PF	Α	TO	BS	ST	PTS
Iona	33	4-5	0-0	1-2	1-6-7	2	1	3	2	0	9
at Hofstra	24	4-7	0-0	4-6	2-7-9	5	0	3	2	0	12
at Saint Peter's	25	4-9	0-0	1-2	1-8-9	3	0	1	0	2	9
at Columbia	27	5-7	0-0	1-2	3-7-10	2	2	1	1	0	11
Ole Miss	25	2-2	0-0	0-4	1-4-5	2	1	3	0	1	4
St. Bonaventure	39	4-6	0-0	1-2	5-10-15	4	2	4	0	2	9
at Cornell	34	6-8	0-0	0-2	3-7-10	3	0	4	1	0	12
at Syracuse	33	7-15	0-0	3-6	1-8-9	1	0	1	3	1	17
at Yale	31	6-10	0-0	2-3	4-4-8	3	0	2	1	2	14
Morgan St.	26	3-6	0-0	2-4	0-9-9	3	0	5	1	0	8
at Wagner	37	3-8	0-0	2-4	3-16-19	2	0	6	1	1	8
LIU Brooklyn	33	10-16	0-0	3-5	4-8-12	3	2	1	1	0	23
Harvard	31	5-8	0-0	1-3	5-9-14	3	1	3	1	1	11
Binghamton	34	7-9	0-0	1-1	4-10-14	1	1	3	1	1	15
at UMass Lowell	24	2-5	0-0	4-4	0-5-5	2	2	3	0	1	8
at UMBC	29	2-5	0-0	1-2	3-5-8	1	0	4	2	0	5
New Hampshire	28	5-10	0-0	3-3	2-9-11	3	1	2	2	3	13
Hartford	23	7-9	0-0	2-2	2-6-8	1	0	3	1	0	16
at Albany (NY)	23	-8	0-0	0-0	1-2-3	4	0	1	1	0	14
at Maine	30	2-4	0-0	1-2	0-8-8	2	0	3	0	2	5
Vermont	30	4-8	0-0	0-2	3-8-11	3	3	2	1	0	8
at Binghamton	19	2-2	0-0	0-2	1-4-5	1	0	3	0	1	4
UMASS Lowell	25	4-8	0-0	0-0	4-3-7	2	1	1	1	0	8
at Hartford	28	3-9	0-0	3-5	3-7-10	3	0	2	3	2	9
UMBC	18	2-4	0-0	3-3	3-3-6	5	3	2	1	0	7
at New Hampshire	31	4-8	0-0	3-3	2-4-6	3	1	6	4	1	11
Albany (NY)	29	4-7	0-0	3-3	2-5-7	2	0	2	2	1	11
Maine	26	1-5	0-0	0-0	3-5-8	1	0	1	3	0	2
at Vermont	30	4-13	0-0	2-4	4-7-11	1	0	2	1	2	10
Hartford	31	3-6	0-0	4-4	1-9-10	2	1	2	3	0	10
Maine	36	5-8	0-0	2-2	3-8-11	3	0	1	3	1	12
Youngstown St.	24	4-8	0-0	1-2	1-3-4	4	1	1	0	1	9

Youngstown St.	24	4-8	0-0	1-2	1-3-4	4	1	1	0	1	9
(RS-Junior - 2018	10)										
Opponent	Min	FG-A	3PT-A	FT-A	O-D-T	PF	Α	то	BS	ST	PTS
Alabama State	16	1-6	0-0	0-0	3-1-4	3	0	1	0	3	2
Southern	12	3-4	0-0	0-1	1-2-3	0	1	0	0	0	6
Virginia	15	1-4	0-0	0-0	3-5-8	1	0	1	0	1	2
Hight Point	19	0-1	0-0	0-0	0-1-1	3	2	1	0	0	0
vs. USF	22	3-3	0-0	0-2	2-1-3	3	0	2	0	0	6
vs. UCLA	DNP										
vs. UNC	2	0-0	0-0	0-0	0-0-0	1	0	0	0	0	0
Morehead St.	DNP										
Rhode Island	DNP										
at Louisville	3	0-2	0-0	0-0	0-0-0	0	0	0	0	0	0
MTSU	4	0-0	0-0	0-0	0-0-0	1	0	0	0	0	0
W. Carolina	18	3-4	0-0	0-0	1-3-4	1	2	0	0	1	6
Murray St.	19	1-4	0-0	0-2	5-5-10	3	0	0	0	0	2
Sacred Heart	10	0-4	0-0	0-0	3-5-8	1	0	1	2	0	0
Vanderbilt	11	3-4	0-0	0-0	1-1-2	2	0	2	1	1	6
at Miss. St.	21	1-4	0-0	2-2	2-1-3	2	1	2	1	1	4
at Tennessee	24	6-7	0-0	1-3	0-3-3	4	0	0	0	1	13
Ole Miss	7	1-3	0-0	0-0	1-0-1	0	0	1	1	0	2
at LSU	25	2-4	0-0	1-2	1-5-6	2	1	5	0	0	5
Missouri	15	1-4	0-0	0-0	3-1-4	0	1	3	1	0	2
at Texas A&M	5	0-3	0-0	0-0	0-0-0	2	0	0	0	0	0
S. Carolina	16	1-2	0-0	0-2	1-5-6	3	0	0	1	0	2
Florida	DNP										
at Auburn	DNP										
at Alabama	6	0-0	0-0	0-0	0-0-0	0	0	0	0	0	0
Arkansas	6	0-3	0-0	0-0	1-1-2	0	0	0	0	0	0
at S. Carolina	10	0.1	0.0	2.2	1 0 1	4	Λ	0	0	0	2

Texas A&M at Georgia vs. Missouri vs. Princeto at NC State

Opponent	Min	FG-A	3PT-A	FT-A	O-D-T	PF	Α	TO	BS	ST	PTS
Mount St. Mary's	6	0-3	0-0	1-2	0-2-2	2	0	0	0	0	- 1
at MTSU	22	5-7	0-0	0-0	3-4-7	2	1	2	0	0	10
Stetson	8	1-3	0-0	0-0	0-3-3	0	0	1	0	0	- 2
at Virginia	5	0-1	0-0	0-0	0-0-0	1	0	1	0	2	(
Morehead St.	9	1-1	0-0	0-0	0-1-1	2	0	0	0	0	- 2
Grambling St.	9	2-2	0-0	1-4	2-1-3	0	1	1	0	0	5
Austin Peay	22	5-9	0-0	0-0	1-7-8	1	1	4	1	1	10
Charlotte	12	1-3	0-0	0-0	1-3-4	0	0	0	1	0	2
Samford	18	3-4	0-0	0-5	2-3-5	2	0	0	1	2	е
Winthrop	15	0-0	0-0	4-6	1-3-4	4	0	0	0	0	4
Louisville	7	0-0	0-0	0-0	1-0-1	0	0	1	0	2	(
at Cal	12	1-3	0-0	1-2	1-1-2	0	1	0	0	2	3
at S. Carolina	DNP										
Tennessee	21	3-8	0-0	0-0	3-2-5	3	0	2	0	0	е
at Alabama	17	0-2	0-0	0-0	0-4-4	4	0	2	2	1	(
at Florida	24	0-3	0-0	1-2	2-2-4	3	0	1	0	2	1
Texas A&M	10	0-3	0-0	0-0	0-2-2	3	1	1	1	0	(
at LSU	11	0-1	0-0	0-0	1-1-2	1	0	0	0	1	(
Auburn	DNP										
at Missouri	DNP										
Florida											
Alabama											
at Arkansas											
Miss. State											
at Ole Miss											
S. Carolina											
Georgia											
at Vandy											

0-0 0-0 0-2-2



NAE NAE COLE

#44 • CENTER • RS-SR • 6-3

GAINESVILLE, VA./PAUL VI HS/NC STATE

GENERAL

Transferred after three years at NC State in May 2018 and spent the summer impressing the coaching staff with her work ethic ... Strong, physical post player that will help give the Wildcats depth in practice as she sits out the 2018-19 year due to NCAA transfer rules ... Graduated in

SEC Academic Honor Roll (2019)

2019-20 (REDSHIRT SENIOR)

Scored four points going 4-of-4 from the free-throw line in UK's win at Virginia ... Played 22 minutes off the bench against Texas A&M, scored four points, added two rebounds, a steal and a block.

2018-19 (REDSHIRT JUNIOR)

Practiced with the team but did not play due to NCAA transfer rules.

AT NC STATE

Played in 61 career games for the Wolfpack from 2015 to 2018 averaging 7.0 minutes per game during her career ... As a freshman, she played in 18 games averaging 1.8 points and 1.5 rebounds per game ... Had her best year in 2016-17, playing in 24 games and averaging 2.8 points and 1.3 rebounds per game while hitting 63 percent from the field ... Her final year at NC State, she played in 19 games averaging 3.9 minutes.

HIGH SCHOOL

Had a tremendous career at Paul VI Catholic High School, helping the Panthers win their ninth straight state championship title her senior season ... Was tabbed first-team All-Western Catholic Athletic Conference and a McDonald's All-American nominee as a senior ... ESPN HoopGurlz ranked her as the No. 100 overall prospect in the 2015 class as a four-star recruit and the 16th-best post player in the class ... Was second on her team in scoring as a senior averaging over 11 points per game ... Was ranked 33rd in the 2015 class by Blue Star Report.



@shesprettytall



@NaeNaeBaller44



	CAREER HIGHS
POINTS:	9 vs. UAB, 11/27/15
FGM:	4(4x) last vs. Virginia Tech, 02/12/17
FGA:	11 vs. UAB, 11/27/15
FTM:	4 AT VIRGINIA, 11/16/19
FTA:	4(2x) last at Virginia, 11/16/19
3FGM:	<u> </u>
3FGA:	1 vs. EKU, 12/20/15
O-REBOUNDS:	3 vs. High Point, 11/15/15
D-REBOUNDS:	3(4x) last vs. South Alabama, 12/19/16
TOTAL REBOUNDS:	5 vs. High Point, 11/15/15
ASSISTS:	1(4x) LAST VS. NORTH CAROLINA, 02/11/18
BLOCKS:	3 vs. North Florida, 12/04/16
STEALS:	1(4x) last vs. Auburn, 1/27/20
MINUTES:	22 vs. Texas A&M, 1/16/20

	SEASON HIGHS
POINTS:	7 vs. Austin Peay, 12/01/19
FGM:	3 vs. Austin Peay, 12/01/19
FGA:	4(2x) last vs. Austin Peay, 12/01/19
FTM:	4 AT VIRGINIA, 11/16/19
FTA:	4 AT VIRGINIA, 11/16/19
3FGM:	<u>-</u>
3FGA:	<u> </u>
O-REBOUNDS:	1(4x) last vs. Missouri, 1/30/20
D-REBOUNDS:	2 vs. Texas A&M, 1/16/20
TOTAL REBOUNDS:	2 (2x) LAST VS. MISSOURI, 1/30/20
ASSISTS:	<u> </u>
Вьоскя:	1(2x) LAST AT LSU, 1/19/20
STEALS:	1(3x) LAST VS. AUBURN, 1/27/20
MINUTES:	22 vs. Texas A&M, 1/16/20

	CAREER STATS															
Year	GP-GS	MIN	FG-FGA	PCT	3FG-FGA	PCT	FT-FTA	PCT	OFF-DEF	TOT-AVG	PF-FO	Α	то	BLK	ST	PTS-AVG
*2015-1	6 18-0	134-7.4	14-36	.389	0-1	.000	4-14	.286	11-16	27-1.5	15-0	1	14	1	3	32-1.8
*2016-1	7 24-0	222-9.3	29-46	.630	0-0	.000	10-23	.435	11-19	30-1.3	21-1	1	18	9	2	68-2.8
*2017-1	8 19-0	74-3.9	4-11	.364	0-0	.000	1-6	.167	5-5	10-0.5	6-0	2	9	1	1	9-0.5
2018-19)						DN	IP - Trans	sfer							
2019-20	10-0	93-9.3	7-16	.438	0-0	.000	6-8	.750	4-6	10-1.0	16-0	0	8	2	3	20-2.0
Total	71-0	523-7.4	54-109	.495	0-1	.000	21-51	.412	31-46	77-1.1	58-1	4	49	13	9	129-1.8
* at NC	State															

PERSONAL

Place of Birth: Chicago, Ill. ... Parent(s): John Cole, Jr. and Demetrice Cole ... Siblings: One sister, Demariyah Cole ... Major: Social Work ... Shooting Hand: Right.

EXTRA STATS ... 19-20 Career 19-20 Career Scored 10+ Points 2+ Steals Led UK in Scoring Scored 15+ Points Scored 20+ Points Led UK in Rebounds Made 3+ 3FG Led UK in Assists Double-figure Rebs Led UK in Steals Double-doubles Led UK in Blocks 3+ Assists

GAME-BY-GAME STATS

GA	M	5	BY	-0	A	M	Ε	E	Ц	A	I	5
(Freshmar Opponent		Min	FG-A	3PT-A	FT-A	0-0)-T I	PF /	ı T	О В	ST	PTS
Villanova High Point Radford		DNP 12 15	2-3	0-0	0-2 0-0	3-2 2-0		0 (0	4
at Liberty Davidson		13	0-0	0-0 0-0	0-0	1-1 0-1	-2 -1	2 () 3	3 0	0	0
vs. Seton I vs. UAB at Nebrasi		7 17 13	0-2 4-11 1-5	0-0 0-0 0-0	0-0 1-3 1-3	0-2 1-2 1-2	-3	1 (2 (0 () 1	1 0	0	9
Charlotte Elon		4	0-0	0-0	0-0	0-0 0-1	-0 -1	0 () (0 0	0	0
Western C vs. EKU	arolina	7	4-4 1-2	0-0 0-1	0-0 1-2	3-1 0-3	-4 -3	0 1 1 (0	8 3
at Florida at Miami Wake Fore	act .	DNP 6 7	0-1 0-0	0-0	0-0 1-2	0-0		0 (0	0
Georgia Te at Pittsbur	ech	2 DNP	0-0	0-0	0-0	0-0		0 (0	0
at Duke Louisville		DNP DNP 2										_
at Virginia Virginia North Care		DNP 1	0-0	0-0	0-0	0-0		0 (0	0
at Notre D at Wake F	ame orest	6 DNP	0-2	0-0	0-2	0-0	-0	2 () 1	1 0	1	0
vs. Boston Syracuse at North C		DNP DNP	0-0	0-0	0-0	0-0	-0	0 () (0 0	0	0
Florida Sta at Clemson	ite n	DNP DNP										_
vs. Boston vs. Syracu	College se	DNP DNP										
(Sophomo		16-17) Min	FG-A	3PT-A	FT-A	0-0)-T I	PF A	L T	О В	ST	PTS
Wofford Hampton		13	2-2	0-0	2-4 0-0	1-3 1-3	-4 -4	1 (2 () 1	1 1	0	- 6 - 4
College of MDES vs. K-STAT	Char.	11 4	2-3 0-0 0-0	0-0 0-0 0-0	1-2 0-0 1-2	1-1 0-0 0-0	-0	0 (0 () () 1	0	5 0 1
vs. UTEP vs. LSU		8	0-0 0-1 4-4	0-0	0-0	0-0 2-1	-0 -3	0 () (0	1 0	8
Indiana North Flor	ida	7 16	1-1 2-3	0-0	0-0 0-0	0-1 1-1	-2	1 () 1	1 3	0	4
N.C. Centrat Tulane	al	13 15 12	1-1 3-7 2-7	0-0 0-0 0-0	1-2 1-2 0-0	0-1 0-0 1-0	-0	1 (0 (2 () (0 0	0	3 7 4
at South A Notre Dan		9	1-2	0-0	1-2	0-3	-3	1 () 1	1 0	0	3
Miami at Wake F	orest	7	0-0 0-0	0-0 0-0	0-2 0-0	0-1 0-0		0 (1 (0	0
at Syracus Duke Clemson	e	DNP DNP DNP										
Pittsburgh at North C	arolina	4 DNP	1-2	0-0	0-1	0-0	-0	0 () 2	2 0	0	2
at Louisvill at Georgia	e Tech	DNP DNP										_
Virginia Te at Boston Wake Fore	College	16 4 1	4-5 1-2 0-0	0-0 0-0 0-0	0-2 0-0 0-0	2-0 1-1 0-0	-2	1 1 0 (0	8 2 0
North Card at Virginia	olina	12	1-1 0-1	0-0	1-2 0-0	0-2	-2	2 (1	1 0	0	3
vs. Louisvi vs. Auburr vs. Texas	lle	DNP 2 7	0-0	0-0 0-0	2-2 0-0	0-1 0-0		0 (0	2
(Junior - 2	017-18)	0-0			0-0						
Opponent Jacksonvill		Min 5	FG-A 0-0	0-0 0-0	0-0	0-D 1-2 0-0	-3	0 () (0 (0	0
Davidson UNC Ashe South Alab	ville	11	0-0 0-1 1-4	0-0	0-2 0-0 0-0	0-0 0-0 1-1	-0	0 (1 (1 () 1	1 0	0	0 0 2
at Old Dor vs. Alaban	ninion na	3	0-0 0-0	0-0 0-0	1-2 0-0	1-0 0-0	-1 -0	0 0) (0	1 0
vs .SD Stat at Rutgers Tulane	e	DNP DNP	0-0	0-0	0-0	0-1	-1	0 () () 1	0	0
Georgetov ETSU	vn	1 2	0-0 0-2	0-0	0-0	0-0	-0	0 0) (0 (0	0
Elon at Vanderl	oilt	DNP										
at Virginia Louisville Virginia	Tech	DNP DNP DNP										
at Duke Georgia Te	ech	2	0-0 0-0	0-0	0-0 0-0	0-1 0-0	-1 -0	0 () (0 0	0	0
Syracuse at North C at Wake F	arolina	DNP DNP DNP										
at Clemsor	n ite	5 DNP	0-0	0-0	0-0	0-0	-0	1 () 3	3 0	0	0
Boston Co at Miami	llege	1 DNP	0-0	0-0	0-0	0-0		0 1			0	0
North Care Wake Fore at Pitt		DNP DNP	0-0	0-0	0-2	0-0	-0	0 1	. 1	1 0	0	0
at Notre D vs. North (ame Carolina	2	0-0 0-0	0-0 0-0	0-0	0-0	-0 -0	0 0			0	0
vs. Duke vs. Louisvi Elon	lle	DNP DNP 4	1-2	0-0	0-0	1-0	1	2 () 1	1 0	0	
Maryland vs. Miss. S	tate	2 4	0-0 2-2	0-0	0-0	0-0 1-0	-0	0 0) 1	1 0	0	0 4
(RS-Senior	- 2019	-20)	FC A	2DT A	FT A	0.5		or /		0 00		
Opponent Mount St. at MTSU	Mary's	7 DNP	FG-A 1-1	3PT-A 0-0	FT-A 0-0	0-D	-1	3 (0 0	PTS 2
Stetson at Virginia		6 11	0-1 0-1	0-0	0-0 4-4	0-0 1-0	-1	1 () 1	1 0	0	0 4
Morehead Grambling Austin Pea	St.	9 DNP 7	0-4 3-4	0-0	1-2	0-1		2 (0	7
Charlotte Samford	.,	8 DNP	1-1	0-0	0-0	1-0		0 (1	2
Winthrop		DNP										
at Cal at S. Carol Tennessee	ina	DNP DNP										
at Alabam at Florida	а	DNP										_
Texas A&N at LSU	Л	22	2-3 0-0	0-0	0-0	0-2 0-1	-1	2 (0 () () 1	0	4 0 0
Auburn at Missour Florida	i	3 13	0-0 0-1	0-0 0-0	0-0	0-0 1-1		1 (0	0
Alabama at Arkansa												
Miss. State at Ole Mis	e S											Ξ
S. Carolina Georgia at Vandy												_





@bigdawg_dree



@lhoopDrea44



DRE'UNA EDWARDS

#44 • FORWARD • SOPH • 6-2 LAS VEGAS, NEV./LIBERTY HS/UTAH

GENERAL

The 2019 Pac-12 Freshman of the Year after an incredible rookie season at Utah ... Transferred to Kentucky in the spring of 2019 and will sit out the 2019-20 season due to NCAA transfer rules ... Sustained a torn ACL at the end of the 2019 season and is currently recovering from injury ... When healthy, is a difference marker all over the floor for the Wildcats ... Loves to be physical on the inside and can also run the floor and be dynamic on the fast break.

2019-20 (SOPHOMORE)

Will practice with the team but miss the 2019-20 season due to NCAA transfer rules.

AT UTAH

Outstanding freshman season at Utah starting in 26 games and averaging 11.6 points and 6.7 rebounds per game en route to Pac-12 Freshman of the Year honors ... Scored 20 or more points three times for the Utes, including 18 double-digit scoring games ... Top performance on the year came against UCLA, scoring a career-high tying 21 points while shooting 50 percent from the field and a perfect 9-of-9 from the free-throw line ... Also had 21 points against Arizona and recorded a career-high 15 rebounds twice on the year ... Shot 54 percent from the field and 76.3 percent from the free-throw line ... Ranked as one of the best freshman in the nation in 2018-19 as evident by her earning six Pac-12 Freshman of the Week honors ... Strong field-goal percentage would have ranked second nationally among freshmen had she not missed the team's final four games due to injury ... Shot 50 percent or better from the field in 17 games and had five or more rebounds in 20 games ... Added 40 steals, 36 assists and 29 blocks.

HIGH SCHOOL

Was a two-time Southwest League Player of the Year for Liberty High School in Las Vegas averaging 18.4 points, 10.3 rebounds, 3.9 steals and 1.7 blocks per game as a senior ... Averaged 16.8 points and 14.0 rebounds per game as a junior ... Led her team to four straight regional championships and a state championship game appearance in 2018 ... Named Las Vegas Review-Journal First-Team All-State in 2018 and was a two-time USA Today All-USA Nevada Girls Basketball First-Team selection ... As a senior, she was tabbed to the Naismith Trophy Girls High

	CAREER HIGHS
POINTS:	21 vs. Arizona, 02/15/19
FGM:	9 AT WASHINGTON ST., 12/08/18
FGA:	17 AT ARIZONA, 02/15/19
FTM:	9 vs. UCLA, 02/10/19
FTA:	9 vs. UCLA, 02/10/19
3FGM:	<u> </u>
3FGA:	1 AT OREGON, 02/01/19
O-REBOUNDS:	8 vs. BYU, 12/08/18
D-REBOUNDS:	11 vs. Arizona, 01/06/19
TOTAL REBOUNDS:	15 vs. BYU, 12/08/19
ASSISTS:	4 vs. Cal, 01/25/19
Вьоскя:	3 vs. Hawaii, 12/21/18
STEALS:	4 vs. Seattle, 11/26/18
MINUTES:	35 vs. BYU, 12/08/18

SEASON HIGHS
POINTS: -
FGM:
FGA:
FTM:
FTA:
<u>3FGM:</u> -
<u>3FGA:</u> -
O-REBOUNDS:
D-REBOUNDS: -
TOTAL REBOUNDS: -
ASSISTS: -
BLOCKS:
STEALS: -
MINUTES: -

	CAREER STATS															
Year	GP-GS	MIN	FG-FGA	PCT	3FG-FGA	PCT	FT-FTA	PCT	OFF-DEF	TOT-AVG	PF-FO	Α	то	BLK	ST	PTS-AVG
*2018-	19 26-26	597-23.0	128-237	.540	0-1	.000	45-59	.763	66-109	175-6.7	63-1	36	58	29	40	301-11.6
2019-20	0						DI	NP-Trans	fer							
Total * at Uta	26-26 ah	597-23.0	128-237	.540	0-1	.000	45-59	.763	66-109	175-6.7	63-1	36	58	29	40	301-11.6



School Player of the Year watch list.

PERSONAL

Place of Birth: Compton, Calif. ... Parent(s): Shonnise Harston and Andre Edwards ... Siblings: Has nine brothers and sisters ... Major: Pre-Social Work ... Shooting Hand: Right.

GAME-BY-GAME STATS

(Freshman - 2018-19)											
Opponent	Min	FG-A	3PT-A	FT-A	O-D-T	PF	Α	то	BS	ST	PTS
at Nevada	24	6-16	0-0	4-5	6-9-15	3	1	2	1	0	16
Alabama	32	4-9	0-0	2-2	3-7-10	2	2	3	3	3	10
Long Beach St.	24	6-8	0-0	1-2	1-5-6	2	1	1	1	1	13
Idaho St.	18	2-6	0-0	2-2	0-1-1	2	0	2	1	3	6
at E. Washington	27	8-11	0-0	3-4	2-7-9	1	2	6	2	3	19
Seattle U	20	5-11	0-0	2-2	3-2-5	0	1	1	1	4	12
Utah Valley	18	2-8	0-0	3-4	4-2-6	4	2	2	3	3	7
BYU	35	6-11	0-0	0-2	8-7-15	1	1	2	1	3	12
Weber St.	24	9-13	0-0	1-2	6-6-12	3	1	2	1	2	19
Florida	32	6-10	0-0	0-0	5-3-8	1	2	3	2	2	12
Hawaii	24	4-9	0-0	2-2	2-3-5	3	0	3	3	0	10
at Colorado	20	7-14	0-0	0-0	4-2-6	4	2	1	1	1	14
Arizona St.	26	5-6	0-0	0-0	0-2-2	4	3	4	0	0	10
Arizona	21	4-7	0-0	3-4	1-11-12	4	1	0	0	0	11
at Washington St.	29	9-15	0-0	2-4	1-5-6	4	2	3	1	2	20
at Washington	31	7-9	0-0	0-0	2-8-10	2	4	3	2	2	14
Colorado	13	1-3	0-0	0-0	1-2-3	1	1	1	1	0	2
California	28	6-9	0-0	3-4	2-0-2	2	4	0	0	2	15
Stanford	23	1-5	0-0	2-2	2-3-5	1	1	2	1	2	4
at Oregon	16	4-6	0-1	1-2	0-1-1	5	1	2	0	1	9
at Oregon St.	12	2-4	0-0	0-0	2-4-6	4	1	4	2	0	4
Southern California	25	5-9	0-0	0-0	0-7-7	2	2	3	1	1	10
UCLA	28	6-12	0-0	9-9	4-2-6	3	1	1	0	1	21
at Arizona	24	8-17	0-0	5-7	5-5-10	1	0	1	1	2	21
at Arizona State	16	4-7	0-0	0-0	1-5-6	4	0	4	0	1	8
Washington	7	1-2	0-0	0-0	1-0-1	0	0	2	0	1	2

Opponent	Min	FG-A	3PT-A	FT-A	O-D-T	PF	Α	то	BS	ST	PTS
Mount St. Mary's	DNP										
at MTSU	DNP										
Stetson	DNP										
at Virginia	DNP										
Morehead St.	DNP										
Grambling St.	DNP										
Austin Peay	DNP										
Charlotte	DNP										
Samford	DNP										
Winthrop	DNP										
Louisville	DNP										
at Cal	DNP										
at S. Carolina	DNP										
Tennessee	DNP										
at Alabama	DNP										
at Florida	DNP										
Texas A&M	DNP										
at LSU	DNP										
Auburn	DNP										
at Missouri	DNP										
Florida											
Alabama											
at Arkansas											
Miss. State											
at Ole Miss											
S. Carolina											
Georgia											
at Vandy											

		EXT	'RA STATS			
	19-20	Career		19-20	Career	
Scored 10+ Points	-	18	2+ Steals	-	12	
Scored 15+ Points	-	7	Led UK in Scoring	-	-	
Scored 20+ Points	-	3	Led UK in Rebounds	-	-	
Made 3+ 3FG	-	-	Led UK in Assists	-	-	
Double-figure Rebs	-	7	Led UK in Steals	-	-	
Double-doubles	-	7	Led UK in Blocks	-	-	
3+ Assists	-	3				





@blairgreen32



@greenblair32



BLAIR GREEN

#5 • GUARD • SOPH • 6-0

HARLAN, KY./HARLAN COUNTY HS

GENERAL

Impressive in-state prospect that has a strong motor and high basketball IQ ... Athletic, versatile guard that can score from the perimeter but also create off the dribble ... Was named 2018 Naismith High School All-America Honorable Mention after scoring 93 points in three games to lead Harlan County to the KHSAA State Tournament ... Picked Kentucky over Louisville, Dayton, Tennessee and UCLA.

- SEC Academic Honor Roll (2019)
- SEC All-Freshman Team (2019)

2019-20 (SOPHOMORE)

Played 20+ minutes in both games scoring 13 points with 10 rebounds and two assists... Scored a season-best 12 points against Morehead State, adding two rebounds and two steals... Recorded her second straight double-digit game scoring 12 points against Grambling State on 5-of-6 from the field and 2-of-3 from long range, adding three rebounds and three assists... Tied her career-high 13 points against Winthrop, adding four rebounds and two steals... Tied a career high with 13 points against Texas A&M, going 5-of-8 from the field and 3-of-5 from the arc ... Led Kentucky in rebounding for the first time in her career against Missouri with seven boards while adding 11 points hitting two 3s.

2018-19 (FRESHMAN)

Played in all 33 games for the Wildcats, averaging 5.3 points and 2.0 rebounds per game ... Played 17.6 minutes per game hitting .426 from the field and .364 from long range ... Scored 10 or more points in four games, including a season best 13 points with three rebounds, one assist and one steal in 22 minutes against Alabama State ... That performance in her varsity debut marked the seventh best scoring performance by a UK player in their first varsity game in program history ... Had four or more rebounds in five games including a season best six boards against Murray State with nine points ... Went 3-of-3 from long range against Middle Tennessee ... Rallied nine points at LSU going 4-of-7 from the field with a 3 and two rebounds ... Added defensive energy and intensity vs. Florida, earning eight points, five rebounds and led UK with

	CAREER HIGHS
Points:	13(3x) last vs. Texas A&M, 1/16/20
FGM:	5(6x) last vs. TEXAS A&M, 1/16/20
FGA:	13 vs. Winthrop, 12/11/19
FTM:	5 vs. Morehead, 11/21/19
FTA:	8 vs. Morehead, 11/21/19
3FGM:	3(2x) last vs. TEXAS A&M, 1/16/20
3FGA:	5(4x) last vs. Texas A&M, 1/16/20
O-Rebounds:	3(2x) last at Florida, 1/12/20
D-REBOUNDS:	5 AT MISSOURI, 1/30/20
TOTAL REBOUNDS:	7 AT MISSOURI, 1/30/20
Assists:	5 AT ALABAMA, 1/9/20
Blocks:	2 vs. Virginia, 11/15/18
Steals:	3 (2x) last at Missouri, 1/30/20
Minutes:	33 vs. Florida, 01/03/19

	SEASON HIGHS
POINTS:	13(2x) last vs. Texas A&M, 1/16/20
FGM:	5(3x) last vs. Texas A&M, 1/16/20
FGA:	13 vs. Winthrop, 12/11/19
FTM:	5 vs. Morehead, 11/21/19
FTA:	8 vs. Morehead, 11/21/19
3FGM:	3 vs. Texas A&M, 1/16/20
3FGA:	5(4x) last vs. Texas A&M, 1/16/20
O-REBOUNDS:	3(2x) last at Florida, 1/12/20
D-REBOUNDS:	5 AT MISSOURI, 1/30/20
TOTAL REBOUNDS:	7 AT MISSOURI, 1/30/20
ASSISTS:	5 at Alabama, 1/9/20
Вьоскя:	1(5x) last at Missouri, 1/30/20
STEALS:	3 AT MISSOURI, 1/30/20
MINUTES:	31 (2x) AT MISSOURI, 1/30/20
1	

	CAREER STATS															
Year	GP-GS	MIN	FG-FGA	PCT	3FG-FGA	PCT	FT-FTA	PCT	OFF-DEF	TOT-AVG	PF-FO	Α	то	BLK	ST	PTS-AVG
2018-19	33-0	582-17.6	72-169	.426	16-44	.364	15-17	.882	14-52	66-2.0	48-1	13	41	8	20	175-5.3
2019-20	20-6	442-22.1	53-141	.376	17-54	.315	17-26	.654	21-32	53-2.7	36-0	23	19	5	14	140-7.0
TOTAL	53-6	1024-19.3	125-310	.403	33-98	.337	32-43	.744	35-84	119-2.2	84-1	36	60	13	34	315-5.9



two steals ... Scored 12 points at Auburn on a perfect 5-of-5 from the field and 2-of-2 from long range, adding three rebounds.

HIGH SCHOOL

Shinned as a senior at Harlan County High School helping the Black Bears to the KHSAA State Tournament ... Impressive performance in the regional tournament starting with 23 points and five rebounds against Pineville before 38 points, eight rebounds, four assists and two steals vs. South Laurel in the semifinals ... In the regional championship against North Laurel, she had 32 points, six assists, five steals and four rebounds, shooting 12-of-19 from the field ... Averaged 26.0 points per game and 6.5 rebounds per game as a senior, hitting 59.3 percent from the field and was an impressive 157-of-186 (84.4 percent) from the free-throw line ... Strong senior campaign led her to be a McDonald's All-America nominee and a member of the Naismith Trophy Preseason Watch List ... Was a finalist for Kentucky Miss Basketball ... Four-star prospect according to ESPN.com and ProspectsNation.com ... ESPN.com ranked her as the ninth best wing in the 2018 class and praised her long-range shooting, ability to exploit mismatches, rebound, handle and pass in transition ... ProspectsNation.com ranked her as the 46th best player overall in the 2018 class ... Incredible junior season averaging 23.1 points per game with 7.2 rebounds per game ... Shot 53.8 percent from the floor as a junior, including 43.8 percent (39-for-89) from 3 and 77.2 percent from the free throw line ... The strong season paced Harlan County to a 28-3 record and a appearance in the regional championship game ... Averaged over 18 points per game with eight rebounds per game for the Black Bears as a sophomore, hitting over 50 percent from the field ... Coached in high school by her mother, Debbie Green, who was also a letterwinner one season at Kentucky ... Was named a first-team all-state performer by both the Lexington Herald-Leader and Louisville Courier-Journal in 2017 and 2018 ... Was second-team all-state by the Louisville Courier-Journal and Lexington Herald Leader in 2016 ... Honorable mention allstate as a freshman by multiple outlets ... Played for the AAU Kentucky Premier team coached by Jarrad Parmley.

PERSONAL

Place of Birth: Knoxville, Tenn. ... Parent(s): Debbie and Elgin Green ... Siblings: One brother, Blaine Green ... Major: Kinesiology ... Shooting Hand: Right.

GAME-BY-GAME STATS

Opponent	Min	FG-A	3PT-A	FT-A	O-D-T	PF	Α	TO	BS	ST	PTS
Alabama State	22	5-10	1-3	2-2	1-2-3	1	1	1	0	1	13
Southern	18	1-9	1-4	0-0	0-1-1	4	1	1	0	2	3
Virginia	17	3-5	1-2	2-2	0-1-1	1	0	2	2	3	9
Hight Point	28	5-10	0-1	0-0	1-3-4	0	3	1	1	0	10
vs. USF	12	2-3	0-1	0-0	0-1-1	5	0	1	0	0	4
vs. UCLA	24	2-6	0-1	2-2	0-2-2	2	1	0	0	1	6
vs. UNC	6	0-2	0-0	2-2	1-0-1	1	0	2	0	1	2
Morehead St.	32	33-9	0-1	2-2	2-3-5	4	0	5	0	1	8
Rhode Island	21	1-8	0-0	0-0	0-2-2	1	0	0	0	0	2
at Louisville	13	0-2	0-0	0-0	0-1-1	1	0	0	0	0	0
MTSU	21	3-5	3-3	2-2	0-1-1	2	1	2	0	0	11
W. Carolina	22	2-6	0-2	0-0	0-3-3	3	1	3	1	1	4
Murray St.	19	4-6	1-1	0-0	2-4-6	3	0	3	1	0	9
Sacred Heart	19	4-9	0-0	0-0	0-3-3	1	0	0	0	0	8
Vanderbilt	18	4-5	0-0	1-1	2-0-2	2	1	2	0	2	9
at Miss. St.	6	1-2	0-0	0-0	0-0-0	1	0	1	0	0	2
at Tennessee	12	1-1	0-0	0-0	0-1-1	0	1	1	0	1	2
Ole Miss	26	4-9	1-3	0-0	0-3-3	0	1	0	0	0	9
at LSU	24	4-7	1-3	0-0	0-2-2	3	0	3	0	0	9
Missouri	17	2-4	0-1	0-0	1-1-2	0	0	1	1	1	4
at Texas A&M	10	2-3	1-1	0-0	0-0-0	0	1	3	0	0	5
S. Carolina	13	0-3	0-1	0-0	0-1-1	1	0	0	0	0	0
Florida	33	3-11	1-3	1-2	2-3-5	2	0	2	0	2	8
at Auburn	19	5-5	2-2	0-0	0-3-3	1	1	2	1	0	12
at Alabama	19	2-4	2-3	0-0	0-2-2	0	0	0	0	1	6
Arkansas	24	2-5	0-0	0-0	2-3-5	1	0	2	0	0	4
at S. Carolina	18	2-5	0-1	0-0	0-0-0	1	0	1	0	2	4
LSU	13	0-2	0-0	1-2	0-0-0	2	0	0	0	0	1
Texas A&M	16	1-3	0-2	0-0	0-1-1	1	0	1	1	0	2
at Georgia	18	2-4	1-2	0-0	0-3-3	0	0	1	0	1	5
vs. Missouri	11	0-0	0-0	0-0	1-2-3	1	0	1	0	0	0
vs. Princeton	2	1-1	0-0	0-0	0-0-0	1	1	0	0	0	2
at NC State	6	0-2	0-2	0-0	0-1-1	2	0	0	0	0	0

Opponent	Min	FG-A	3PT-A	FT-A	O-D-T	PF	Α	TO	BS	ST	PTS
Mount St. Mary's	22	3-10	0-3	1-2	2-3-5	0	1	1	0	0	7
at MTSU	23	3-9	0-3	0-0	3-2-5	3	1	1	0	0	6
Stetson	22	3-8	0-2	2-2	1-1-2	2	0	1	0	0	8
at Virginia	16	1-3	0-1	0-0	1-0-1	0	0	3	0	0	2
Morehead St.	26	3-9	1-5	5-8	1-1-2	2	1	3	0	2	12
Grambling St.	25	5-6	2-3	0-0	2-1-3	2	3	0	0	0	12
Austin Peay	22	4-6	0-0	0-0	0-1-1	1	2	2	0	0	8
Charlotte	19	1-6	1-2	2-2	1-2-3	1	1	1	1	1	5
Samford	20	4-6	1-2	0-0	1-3-4	2	1	0	0	1	9
Winthrop	28	5-13	2-5	1-2	1-3-4	3	1	2	1	2	13
Louisville	9	1-1	1-1	0-0	0-0-0	0	0	0	0	0	3
at Cal	11	2-5	1-2	0-0	1-0-1	3	0	0	1	0	5
at S. Carolina	15	1-7	0-3	0-0	0-1-1	1	1	0	0	1	2
Tennessee	15	2-6	0-1	1-2	0-1-1	1	1	1	1	1	5
at Alabama	27	2-7	1-3	2-2	1-1-2	4	5	2	0	1	7
at Florida	26	1-11	0-5	0-0	3-1-4	2	1	0	0	0	2
Texas A&M	31	5-8	3-5	0-0	0-2-2	4	0	0	0	1	13
LSU	18	1-6	0-1	1-2	1-4-5	3	1	1	0	0	3
Auburn	28	2-8	2-4	1-2	0-0-0	1	2	1	0	1	7
at Missouri	31	4-6	2-3	1-2	2-5-7	1	1	0	1	3	11
Florida											
Alabama											
at Arkaneae											

Miss. State at Ole Miss S. Carolina

		EXTRA 9	STATS			
	19-20	Career		19-20	Career	
Scored 10+ Points	5	8	2+ Steals	1	6	
Scored 15+ Points	-	-	Led UK in Scoring	-	-	
Scored 20+ Points	-	-	Led UK in Rebounds	1	1	
Made 3+ 3FG	1	2	Led UK in Assists	1	2	
Double-figure Rebs	-	-	Led UK in Steals	-	2	
Double-doubles	-	-	Led UK in Blocks	2	6	
3+ Assists	2	3				





@sabrinahaines



@sabrinahaines



SABRINA HAINES

#1 • GUARD • RS-SR • 5-10

PHOENIX, ARIZ./DESERT VISTA HS/ARIZONA STATE

GENERAL

Electric guard that will be a scoring threat when she returns to the court after sitting out the 2018-19 season due to NCAA transfer rules ... Transferred to Kentucky from Arizona State in June of 2018 and spent the summer working out with the team as she returns from a knee injury ... Played in Rupp Arena in 2016-17 for the Sun Devils against the Wildcats, scoring nine points with four rebounds and two assists.

SEC Academic Honor Roll (2019)

2019-20 (REDSHIRT SENIOR)

In her Kentucky debut against Mount St. Mary's, scored seven points and added eight rebounds... Recorded a game-high and career-high four steals at Middle Tennessee, while leading the team in 3FGM with a game-high and career-high four 3-pointers for 12 points... Led Kentucky in scoring at Virginia with 17 points on 6-of-12 shooting, adding three rebounds and two assists... Scored 14 points against Morehead State, adding six rebounds and four steals... Scored 10 points and posted nine rebounds against Austin Peay, while dishing out three assists... Scored 16 points with five rebounds and two steals against Charlotte... Recorded 12 points against Samford, went 4-of-4 from the line, added four boards... Scored 12 points against Tennessee going 3-of-6 from long range, added four assists... Scored 11 points at Alabama and hit three 3s in the game... Scored 12 points at Florida with four rebounds... Scored 15 points against Texas A&M on 5-of-8 from the field and 3-of-5 from the arc, added five rebounds and three assists... Scored a team-high 17 points against Auburn, including hitting four 3s, added five rebounds.

2018-19 (REDSHIRT JUNIOR)

Practiced with the team but did not play due to NCAA transfer rules.

AT ARIZONA STATE

Played in 75 career games with 38 starts at Arizona State before her third season was cut short after only nine games due to injury ... Shined on and off the court in Tempe, earning Pac-12

	CAREER HIGHS
POINTS:	19(2x) last vs. Sacramento St., 11/18/17
FGM:	6(2x) last at Virginia, 11/16/197
FGA:	12(2x) last at Alabama, 1/9/20
FTM:	7 AT WASHINGTON STATE, 01/10/16
FTA:	9(2x) last vs. Stetson, 11/13/19
3FGM:	4(3x) LAST VS. AUBURN, 1/27/20
3FGA:	8(2x) LAST VS. AUBURN, 1/27/20
O-REBOUNDS:	4(2x) last vs. Texas A&M, 1/16/20
D-REBOUNDS:	8 AT FRESNO STATE, 11/15/17
TOTAL REBOUNDS:	9(2x) last vs. Austin Peay, 12/01/19
ASSISTS:	6(2x) last at USC, 01/29/17
Вьоскя:	1(6x) LAST VS. AUBURN, 1/27/20
STEALS:	4(4x) last at Missouri, 1/30/20
MINUTES:	35(4x) last at LSU, 1/19/20

	SEASON HIGHS
POINTS:	17(2x) last vs. Auburn, 1/27/20
FGM:	6 AT VIRGINIA, 11/16/19
FGA:	12(2x) last at Alabama, 1/9/20
FTM:	6 AT LSU, 1/19/20
FTA:	9 vs. Stetson, 11/13/19
3FGM:	4(2x) last vs. Auburn, 1/27/20
3FGA:	8(2x) last vs. Auburn, 1/27/20
O-REBOUNDS:	4(2x) last vs. Texas A&M, 1/16/20
D-REBOUNDS:	6(2x) LAST VS. AUSTIN PEAY, 12/01/19
TOTAL REBOUNDS:	9 vs. Austin Peay, 12/01/19
ASSISTS:	4(2x) last vs. Tennessee, 1/5/20
Вьоскя:	1 vs. Auburn, 1/27/20
STEALS:	4 (2x) last at Missouri, 1/30/20
MINUTES:	35(3x) last at LSU, 1/19/20

	CAREER STATS															
Year	GP-GS	MIN	FG-FGA	PCT	3FG-FGA	PCT	FT-FTA	PCT	OFF-DEF	TOT-AVG	PF-FO	Α	то	BLK	ST	PTS-AVG
*2015-1	6 33-0	574-17.4	60-144	.416	15-47	.319	39-45	.867	25-47	72-2.2	53-0	27	24	4	23	174-5.2
*2016-1	7 33-32	896-27.2	70-195	.359	29-75	.387	58-67	.866	18-66	84-2.5	73	79	55	1	32	227-6.9
*2017-1	8 9-6	220-24.4	29-72	.403	8-28	.286	26-30	.867	9-25	34-3.8	20-1	8	17	0	11	92-10.2
2018-19)						DN	P - Trans	fer							
2019-20	20-20	562-28.1	66-159	.415	40-96	.417	45-64	.703	29-56	85-4.3	44-0	35	25	1	31	217-10.9
TOTAL	95-58	2252-23.7	225-570	.395	92-246	.374	168-206	.816	81-194	275-2.9	190-2	149	121	6	97	710-7.5
* at Ariz	zona State	9														

All-Freshman honorable mention honors in 2016, while she was Pac-12 All-Academic honorable mention in 2017 and second-team in 2018 ... As a freshman in 2015-16, she played in every game and led the team in free-throw percentage and was second in 3-point field-goal percentage and fourth in 3-pointers ... Best performance as a rookie was a season-high 19 points – including 14 in the second half – on 5-of-7 shooting against Washington State ... Added six rebounds against the Cougars ... Scored in double figures against Hawaii, Columbia and Oregon during the year on her way to Pac-12 All-Freshman honors ... Blossomed as a sophomore, playing in every game with 32 starts leading the team in 3s and free-throw percentage while sitting second in assists and fourth in scoring and steals ... Scored in double figures nine times during the 2016-17 season, including a season-best 17 against Washington State ... Was a star in Arizona State's four postseason games in 2016-17, averaging 13.3 points per game on 48 percent shooting from the field, including 50 percent from long range ... In the Pac-12 Tournament, she scored 12 points against Utah and 14 against UCLA and continued that hot scoring in the NCAA Tournament with 15 points in the opener vs. Michigan State before 12 points and three 3s against eventual national champion South Carolina in the second round ... Prior to her injury in 2017-18, she played in all nine of ASU's games and had scored in double figures five times, including a career-high tying 19 points against Sacramento State ... At the time of her injury, she was averaging 10.2 points per game, which ranked second on the team and had been named to the ASU Classic All-Tournament Team after averaging 14.5 points, shooting 56 percent from the field in wins over Buffalo and UC Riverside.

HIGH SCHOOL

A 2015 graduate of Desert Vista High School in Phoenix where she averaged 10.8 points, 4.5 rebounds, 2.5 assists and 2.5 steals during her high school career ... Was one of five players named to The Arizona Republic's All-Arizona girls basketball team in addition to earning All-Tribune First-Team honors following a senior season in which she averaged 15.1 points, 5.4 rebounds, 4.3 assists and 3.3 steals ... A participant in USA Basketball's 16-under National team trials in May of 2013 and the USA Basketball Women's U17 World Championship Team Trials in April 2014, she was a top-100 player in the class of 2015 out of high school.

PERSONAL

Place of Birth: Colorado Springs, Colo. ... Parent(s): Ryan Haines and Sharon Valdivia ... Major: Journalism with a minor in Sociology ... Shooting Hand: Right.

		EXTRA	STATS		
	19-20	Career		19-20	Career
Scored 10+ Points	13	29	2+ Steals	8	25
Scored 15+ Points	4	10	Led UK in Scoring	2	2
Scored 20+ Points	-	-	Led UK in Rebounds	1	1
Made 3+ 3FG	8	12	Led UK in Assists	2	2
Double-figure Rebs	-	-	Led UK in Steals	3	3
Double-doubles	-	-	Led UK in Blocks	1	1
3+ Assists	6	23			

GAME-BY-GAME STATS

Opponent	Min	FG-A	3PT-A	FT-A	O-D-T	PF	Α	TO	BS	ST	PTS
Kentucky	3	0-1	0-1	0-0	0-0-0	1	0	1	0	0	0
at SMU	15	0-3	0-1	0-0	0-2-2	2	2	0	0	1	0
South Carolina	11	2-2	2-2	0-0	2-1-3	0	0	1	0	0	6
at Hawaii	29	3-7	0-2	5-5	0-4-4	3	0	0	1	0	11
CSU Bakersfield	23	3-6	1-3	0-0	0-2-2	4	0	2	0	0	7
VCU	18	3-4	1-1	0-0	1-3-4	1	1	3	0	0	7
Columbia	22	3-5	3-4	2-2	1-1-2	1	0	0	1	1	11
at Syracuse	22	0-3	0-2	0-0	1-2-3	2	1	0	1	0	0
at Hartford	22	2-4	0-0	2-2	0-1-1	0	0	0	0	2	6
Marquette	13	3-6	1-3	0-1	1-0-1	2	1	1	0	1	7
Florida St.	12	2-5	2-2	0-0	1-1-2	4	0	0	0	0	6
CSUN	18	2-5	0-0	2-2	3-1-4	1	2	1	0	3	6
California	14	1-5	0-2	0-0	0-0-0	0	1	0	0	0	2
Stanford	16	1-3	0-0	2-2	0-0-0	2	0	0	0	1	4
at Washington	14	2-6	0-4	0-0	0-1-1	1	1	0	0	0	4
at Washington St.	25	5-7	2-3	7-9	3-3-6	1	0	1	0	1	19
Colorado	18	2-6	0-0	0-0	1-0-1	1	0	1	0	2	4
Jtah	25-2	4-1	2-1	2-0	2-2-1	1	0	0	0	0	6
Arizona	28	2-5	0-1	2-2	1-2-3	1	4	0	0	1	6
at Arizona	16	1-4	0-1	0-0	1-0-1	4	2	0	0	1	2
at Oregon	24	2-4	1-1	5-6	2-2-4	0	1	1	0	0	10
at Oregon St.	20	2-5	0-0	0-0	1-1-2	2	0	1	0	0	4
UCLA	12	1-5	0-2	0-0	0-2-2	1	0	1	0	0	2
USC	14	2-4	0-0	2-2	1-1-2	1	0	1	1	1	6
at California	13	1-2	0-1	2-2	0-0-0	2	0	2	0	0	4
at Stanford	19	4-8	0-1	0-0	1-1-2	2	3	2	0	1	8
Washington St.	19	1-5	0-1	0-0	1-2-3	2	2	1	0	3	2
Washington	10	0-0	0-0	2-2	1-2-3	1	0	1	0	0	2
at USC	19	2-4	0-0	3-4	1-3-4	2	2	1	0	1	7
at UCLA	10	0-3	0-2	0-0	1-0-1	1	1	0	0	0	0
vs. California	20	3-5	1-2	0-0	0-1-1	3	0	0	0	3	7
vs. New Mexico St.		3-6	0-2	2-2	0-5-5	3	1	1	0	0	8
vs. Tennessee	9	0-2	0-1	0-0	0-1-1	1	1	1	0	0	0

(Sophomore - 201											
Opponent	Min		3PT-A		O-D-T	PF	Α	TO	BS		PTS
Illinois State	18	1-5	0-1	2-2	1-3-4	0	2	3	1	4	4
San Jose State	21	3-5	1-2	0-0	0-2-2	1	6	3	0	0	7
at Marquette	22	2-8	1-3	0-0	0-1-1	2	2	0	0	1	5 3
vs UMD	24	1-8	1-2	0-0	0-1-1	2	2	2	0	0	3
vs SJU	28	2-4	0-0	0-0	0-0-0	2	2	1	0	1	4
Boston University	21	3-5	2-4	4-5	0-3-3	3	5	4	0	0	12
Florida	26	0-5	0-2	3-3	0-0-0	3	4	4	0	2	3
at KENTUCKY	24	3-6	1-2	2-2	2-2-4	5	2	2	0	2	9
at Middle Tenness		2-2	1-1	1-2	0-2-2	2	4	3	0	2	6
Oral Roberts	25	2-5	0-1	0-0	0-1-1	2	5	1	0	0	4
Holy Cross	24	1-5	0-1	0-0	1-2-3	3	3	2	0	0	2
Stanford	30	4-10	0-3	0-0	1-2-3	2	3	2	0	0	8
California	28	0-5	0-3	0-0	0-3-3	2	0	2	0	0	0
at Utah	26	1-5	1-2	4-4	1-1-2	3	0	1	0	1	7
at Colorado	30	2-7	1-4	3-3	0-7-7	4	1	1	0	3	8
Washington State	33	2-7	1-2	2-2	1-4-5	3	2	3	0	1	7
Washington	35	4-8	1-1	0-0	1-4-5	3	3	1	0	0	9
at California	29	1-8	0-1	4-4	1-4-5	2	0	0	0	1	6
at Stanford	30	0-4	0-0	4-5	1-1-2	3	1	1	0	1	4
at #13 UCLA	28	1-5	0-2	0-0	1-3-4	1	1	2	0	0	2
at USC	27	1-3	1-2	0-0	1-0-1	2	6	0	0	0	3
Oregon State	25	1-4	0-1	0-0	1-1-2	0	3	0	0	0	2
Oregon	26	5-8	4-5	0-0	2-3-5	3	0	2	0	1	14
at Washington St.	30	5-8	2-4	5-6	0-3-3	2	3	1	0	0	17
at Washington	27	1-5	0-2	0-0	1-0-1	1	2	2	0	2	2
at Arizona	27	0-6	0-1	0-0	1-2-3	2	0	2	0	1	0
Arizona	25	4-4	2-2	3-6	0-2-2	1	4	4	0	2	13
USC	32	0-3	0-2	2-2	0-1-1	0	3	1	0	4	2
UCLA	27	3-6	1-3	4-4	0-1-1	3	2	0	0	1	11
vs Utah	29	3-8	0-1	6-6	1-3-4	3	2	0	0	2	12
vs #13 UCLA	31	4-9	2-7	4-4	0-2-2	4	2	0	0	0	14
vs Michigan State	30	5-10	3-4	2-4	0-2-2	1	4	2	0	0	15
at South Carolina	29	3-4	3-4	3-3	0-0-0	3	0	3	0	0	12

орронене			31 1 74				~				
UTSA	23	5-8	2-3	4-5	0-3-3	1	3	2	0	0	16
at Fresno St.	27	1-7	0-3	3-4	1-8-9	2	1	1	0	1	5
Sacramento St.	23	6-10	1-5	6-7	0-1-1	1	2	2	0	1	19
Colgate	27	0-6	0-1	0-0	3-1-4	1	0	0	0	2	0
vs. Mississippi St.	29	3-11	0-3	4-4	0-3-3	2	0	4	0	1	10
vs. Green Bay	21	2-7	0-4	1-2	2-2-4	5	0	1	0	1	5
vs. Columbia	25	3-7	0-2	2-2	1-3-4	4	1	2	0	2	8
Buffalo	32	4-8	3-4	6-6	0-3-3	4	1	3	0	3	17
UC Riverside	13	5-8	2-3	0-0	2-1-3	0	0	2	0	0	12
at Florida St.	DNP										
Idaho	DNP										
Arkansas	DNP										
at Colorado	DNP										
at Utah	DNP										
California	DNP										
Stanford	DNP										
at Oregon St.	DNP										
at Oregon	DNP										
Utah	DNP										
Colorado	DNP										
at Stanford	DNP										
at California	DNP										
Washington	DNP										
Washington St.	DNP										
at USC	DNP										
at UCLA	DNP										
Arizona	DNP										
at Arizona	DNP										
Oregon	DNP										
Oregon St.	DNP										
vs. Arizona	DNP										
vs. Oregon St.	DNP										
vs. Stanford	DNP										
vs. Nebraska	DNP										
at Texas	DNP										
											_

Min FG-A 3PT-A FT-A O-D-T PF A TO BS ST PTS

Opponent	Min		3PT-A		O-D-T	PF	Α	TO	BS		PTS
Mount St. Mary's	26	2-7	1-2	2-2	2-6-8	0	3	2	0	3	7
at MTSU	22	4-9	4-6	0-0	1-1-2	4	2	0	0	4	12
Stetson	21	2-4	1-3	3-9	4-2-6	0	0	0	0	1	8
at Virginia	35	6-12	2-4	3-4	1-2-3	2	2	1	0	0	17
Morehead St.	29	4-9	3-7	3-4	2-3-5	1	1	1	0	0	14
Grambling St.	27	2-7	2-5	3-4	1-4-5	2	1	0	0	1	9
Austin Peay	28	4-7	1-3	1-2	3-6-9	1	3	2	0	3	10
Charlotte	31	5-8	3-4	3-5	1-4-5	1	3	0	0	2	16
Samford	29	3-10	2-6	4-4	1-3-4	2	1	3	0	2	12
Winthrop	27	4-8	2-5	1-3	1-3-4	3	3	2	0	2	11
Louisville	35	3-8	3-6	3-4	0-1-1	2	4	0	0	1	12
at Cal	26	0-4	0-3	3-4	1-4-5	4	0	1	0	0	3
at S. Carolina	17	0-3	0-1	0-0	1-0-1	2	0	0	0	0	0
Tennessee	26	3-7	3-6	2-2	0-5-5	2	4	0	0	1	11
at Alabama	31	4-12	3-8	0-0	2-3-5	3	1	3	0	0	11
at Florida	28	4-6	2-3	2-2	0-4-4	3	1	1	0	3	12
Texas A&M	32	5-8	3-5	2-2	4-1-5	3	3	3	0	0	15
at LSU	35	2-11	1-7	6-8	3-0-3	4	0	0	0	3	11
Auburn	27	5-10	4-8	3-4	1-4-5	2	1	3	1	1	17
at Missouri	22	4-9	0-4	1-1	0-0-0	3	2	3	0	4	9
Florida											
Alabama											
at Arkansas											
Miss. State											
at Ole Miss											
S. Carolina											
Georgia											





@rhyne.howard



@howard_rhyne



RHYNE HOWARD

#10 • GUARD • SOPH • 6-2

CLEVELAND, TENN./BRADLEY CENTRAL HS

GENERAL

Started her time in Lexington as a highly touted recruit from Bradley Central High School in Cleveland, Tenn. ... Spent time in the summer of 2018 playing for USA Basketball's U18 National Team, helping USA win gold and was named the tournament's MVP ... Unanimous national freshman of the year in 2019 after making an immediate impact with her ability to score and incredible size at guard ... Was the 2018 Tennessee Gatorade Player of the Year and Tennessee Miss Basketball ... Picked Kentucky over South Carolina and Purdue.

- 2x SEC Player of the Week
- espnW National Player of the Week
 - 8X SEC Freshman of the Week
- USBWA National Freshman of the Week
- SEC Freshman of the Year by league coaches (2019)
- All-SEC First Team by league coaches (2019)
- All-SEC Second Team by Associated Press (2019)
- SEC All-Freshman Team by league coaches (2019)
- SEC Newcomer of the Year by Associated Press (2019) espnW National Freshman of the Year (2019) WBCA National Freshman of the Year (2019)
- USBWA National Freshman of the Year (2019)
- WBCA All-America Honorable Mention (2019)

2019-20 (SOPHOMORE)

In season opener against Mount St. Mary's, recorded a team-high 14 points, 11 rebounds, five assists and five steals, tabbing her sixth double-double of her career... Scored a game-high 24 points with five rebounds against Stetson, including 12 of UK's first 13 points in the first quarter... Howard recorded her second double-double of the season at Virginia, scoring 13 points, including 10 in the second half, and 11 rebounds... Posted a season-high 27 points against Grambling State, including recording four 3-pointers, added five rebounds and two assists... Tied a career-high with 29 points against Austin Peay, adding seven rebounds and four steals... Scored a career-high 30 points against Samford on 11-of-19 shoooting and 5-of-8 3FG, added six rebounds three assists and three steals... Scored a game-high 26 points against Louisville, including 20 points in the first half, added four rebounds... Scored a game-high 29 points at Cal, including 24 points in the second half, added five rebounds and three assists... Recorded a game-high 28 points at South Carolina and led UK with six rebounds, two assists and one block... Scored a career high 37 points against Tennessee on 12-of-27 shooting, including seven 3-pointers, adding team highs with nine rebounds, five assists, three steals and two blocks... Scored a school-record tying 43 points at Alabama on 7-of-11 3FG and 14-of-21 FG, while also leading the team with six rebounds, five steals and two blocks... Logged her third double-double of the season with a game-high 24 points and 11 rebounds against Texas A&M... Scored a game-high 26 points at LSU, adding 12 rebounds and five steal ... Fractured her left pinky finger vs. Auburn and is out until mid-February.

	CAREER HIGHS
POINTS:	43 AT ALABAMA, 1/9/20
FGM:	14 at Alabama, 1/9/20
FGA:	27 vs. Tennessee, 1/5/20
FTM:	8(3x) LST AT LSU, 1/19/20
FTA:	13 at Alabama, 1/9/20
3FGM:	7(3x) last at Alabama, 1/9/20
3FGA:	14 AT LSU, 1/19/20
O-REBOUNDS:	8 AT LSU, 1/19/20
D-REBOUNDS:	8(4x) last vs. Texas A&M, 1/16/20
TOTAL REBOUNDS:	15 vs. Sacred Heart, 12/29/18
ASSISTS:	7 vs. Vanderbilt, 01/03/19
BLOCKS:	3(3x) LAST VS. AUSTIN PEAY, 12/01/19
STEALS:	7 vs. Rhode Island, 12/06/18
MINUTES:	39 vs. UCLA, 11/23/18

SE	ASON HIGHS
POINTS:	43 ат Аlabama, 1/9/20
FGM:	14 AT ALABAMA, 1/9/20
FGA:	27 vs. Tennessee, 1/5/20
FTM:	8(3x) last at LSU, 1/19/20
FTA:	13 AT ALABAMA, 1/9/20
3FGM:	7(2x) last at Alabama, 1/9/20
3FGA:	14 AT LSU, 1/19/20
O-REBOUNDS:	8 AT LSU, 1/19/20
D-REBOUNDS:	8(2x) last vs. Texas A&M, 1/16/20
TOTAL REBOUNDS:	12 AT LSU, 1/19/20
Assists:	5(2x) last vs. Tennessee, 1/5/20
BLOCKS:	3(2x) LAST VS. AUSTIN PEAY, 12/01/19
STEALS:	5(3x) last at LSU, 1/19/20
MINUTES:	38(2x) last at Alabama, 1/9/20

	CAREER STATS															
Year	GP-GS	MIN	FG-FGA	PCT	3FG-FGA	PCT	FT-FTA	PCT	OFF-DEF	TOT-AVG	PF-FO	Α	то	BLK	ST	PTS-AVG
2018-19	32-32	990-30.9	190-426	.446	74-191	.387	71-105	.676	81-131	212-6.6	86-2	75	78	22	68	525-16.4
2019-20	19-19	587-30.9	149-340	.438	61-157	.389	82-104	.788	48-72	120-6.3	46-0	49	41	22	45	441-23.2
TOTAL	51-51	1577-30.9	339-766	.443	135-348	.388	153-209	.732	129-203	332-6.5	132-2	124	119	44	113	966-18.9



2018-19 (FRESHMAN)

Unanimous national freshman of the year after one of the best rookie seasons in program history ... Averaged a team-best 16.4 points and 6.6 rebounds per game while she ranked second with 74 3s made and 68 steals and third with 75 assists and 22 blocks ... Earned countless honors during the year, including setting the school and league record for most SEC Freshman of the Week honors in a season ... put herself in elite company this season as she is only the second freshman in program history to lead the Wildcats in scoring and rebounding as a rookie, joining UK All-American Valerie Still ... Scored in double figures in 26 games with 20 or more points in 10 games and five double-doubles while she was the only freshman in the country with 500+ points, 70+ 3s, 75+ assists and 65+ steals ... Ranked third among freshmen nationally in points and points per game ... All over nearly every UK freshman single-season record, sitting second in points, second in points per game, fourth in rebounds per game, first in 3-pointers made, third in 3-point field goal percentage, third in steals, second in double-figure scoring games and fifth in double-figure rebounding games ... The first UK freshman in the Matthew Mitchell era to score at least 10 points in each of her first 10 games ... Had a four-game stretch of scoring 17+ points with 19 points and five 3s against Auburn before 23 points and four 3s vs. Alabama ... Followed with 18 points and 14 rebounds against Arkansas, hitting the game-winning shot with 1.3 second left and then getting a steal to clinch the win ... Had 17 points with four rebounds and three steals in Kentucky's win at top-15 ranked South Carolina ... Against Missouri in the SEC Tournament, scored 21 points after halftime to charge a UK comeback finishing the game with 11 made field goals and 25 points ... In season opener vs. Alabama State scored 15 points which was fifth most by a player in their varsity debut in program history ... Led the team with 29 points vs. Southern, the first time a freshman scored as many since 2014, while she went 7-of-11 from 3, which tied program leader Sara Potts for most 3s scored in a game ... Played key role in Paradise Jam, earned MVP of the Island Division... Played 23 minutes vs. USF, led UK with 18 points on 7-of-11 shooting, including two 3s while she played 39 minutes vs. UCLA with 20 points, seven rebounds, six steals ... In final game of the Paradise Jam vs. UNC, led UK with 25 points, including 4-of-6 from long range, 12 rebounds, which marked her first career double-double ... Had five double-doubles on the year ... Played 38 minutes at Louisville, led UK in scoring, rebounds and assists, with 25, 10 and six, respectively ... Hit three 3s and scored 15 points in her first NCAA Tournament game vs. Princeton leading UK with five rebounds and had four assists ... Led UK with 21 points at NC State in the NCAA Second Round, 15 of her 21 points were recorded in the first half with seven rebounds and three steals to lead the team in both.

HIGH SCHOOL

Named 2018 Tennessee Gatorade Player of the Year and Tennessee Miss Basketball after a brilliant senior season at Bradley Central High School ... Was tabbed one of 24 players to the 2018 Jordan Brand Classic game, scoring 13 points to lead the White team ... Was a McDonald's All-America Game nominee and was named to 2018 Naismith Trophy Preseason and Midseason Watch Lists ... All-Star Girl's Report ranked her as the eighth best player overall in the 2018 class evaluating her as "super athletic, leaper, strong, explosive in open court, finishes in traffic, likes up tempo game" ... Five-star prospect according to ESPN.com, which ranked her as the 10th best guard and 31st best overall player in the 2018 class ... ESPN.com evaluates her as, "athletic, versatile combo-guard that brings size to the back court; explosive in up-tempo game, attacks rim off dribble; elevates in mid-range game; quick-leaper, active on glass, mismatch producer; an elite prospect in the class of 2018" ... ProspectsNation.com ranked her as the 18th best player in the 2018 class .. Helped Bradley Central to over 30 wins as a senior including a appearance in the Class AA State Tournament .. Was brilliant in leading the Bearettes to the state tournament, scoring 41 points on 16-of-25 shooting in the District 5-AAA championship before scoring 32 points on 14-of-17 shooting with six steals, five assists, four rebounds and two blocks in the Region 1-AAA quarterfinal ... Also helped the Bearettes clinch the sectional championship with 27 points and 15 rebounds for her 11th double-double of the season ... Posted 22.2 points per game, 7.7 rebounds per game, 5.3 steals per game and 4.1 assists per game as a senior shooting 54 percent from the field with 758 total points ... Averaged 19.6 points per game, 7.2 rebounds per game, 4.6 steals per game, 3.8 assists per game and 1.2 blocks per game as a junior ... Scored 647 points in 2016-17 for the Bears, hitting 55 percent from the field, 40 percent from 3 and 74 percent from the free throw line ... Her 153 steals as a junior ranked third overall in the state of Tennessee ... Was named 2017 TSSAA Class AAA Miss Basketball runner up ... Unanimous District 5 AAA Player of the Year in 2016 and 2017 and two-time Tennessee Sports Writer's Association All-State honoree ... Led Bradley Central to an undefeated regular season and state tournament appearance in 2016 averaging 18.5 points per game ... Added 233 rebounds (6.8 per game), 154 assists, 117 steals and 47 blocks her sophomore year, hitting 56 percent from the field and 40 percent from long range ... Named the Region 3-AAA MVP as a sophomore and junior ... Played AAU basketball with the FBC United under coach Keisha Hunt.

PERSONAL

Place of Birth: Chattanooga, Tenn. ... Parent(s): Rhvonja "RJ" Avery and James Howard ... Siblings: Two brothers, RaShawn Avery and James Howard, Jr.; Two sisters, Love Howard and Takema Sexton ... Major: Pre-Civil Engineering ... Shooting Hand: Right.

EXTRA STATS.

	19-20	Career		19-20	Career
Scored 10+ Points	17	43	Double-doubles	4	9
Scored 15+ Points	13	35	3+ Assists	8	20
Scored 20+ Points	13	23	2+ Steals	12	27
Scored 25+ Points	9	14	Led UK in Scoring	15	31
Scored 30+ Points	3	3	Led UK in Rebounds	9	28
Scored 35+ Points	2	2	Led UK in Assists	8	14
Scored 40+ Points	1	1	Led UK in Steals	10	18
Made 3+ 3FG	9	21	Led UK in Blocks	7	16
Double-figure Rebs	4	10			

GAME-BY-GAME STATS

Opponent	Min	FG-A	3PT-A	FT-A	O-D-T	PF	Α	TO	BS	ST	PTS
Alabama State	20	5-11	3-5	2-2	3-3-6	3	3	3	3	3	15
Southern	28	10-17	7-11	2-2	1-3-4	1	4	4	1	1	29
Virginia	27	3-10	1-5	4-5	1-6-7	1	2	1	2	1	11
Hight Point	25	4-12	2-5	0-0	2-4-6	4	2	3	2	0	10
vs. USF	23	7-11	2-3	2-5	0-3-3	3	0	3	0	0	18
vs. UCLA	39	8-17	2-5	2-5	3-4-7	3	1	4	1	6	20
vs. UNC	33	8-16	4-6	5-7	5-7-12	2	1	4	1	3	25
Morehead St.	30	5-10	2-5	5-7	3-7-10	4	2	2	2	4	17
Rhode Island	30	7-15	2-5	3-3	4-3-7	0	1	1	0	7	19
at Louisville	38	9-17	1-2	6-7	2-8-10	4	6	5	0	1	25
MTSU	26	3-4	0-0	2-2	1-3-4	1	3	1	1	1	8
W. Carolina	29	6-14	3-10	3-4	4-4-8	1	3	0	0	3	18
Murray St.	24	9-13	5-8	2-2	2-2-4	1	2	0	0	1	25
Sacred Heart	31	2-15	0-6	3-4	7-8-15	2	4	2	0	1	7
Vanderbilt	29	5-12	2-9	4-5	3-1-4	2	7	1	1	1	16
at Miss. St.	33	6-14	2-7	1-2	2-3-5	3	4	4	2	6	15
at Tennessee	14	3-8	0-1	0-0	4-1-5	5	1	3	0	1	6
Ole Miss	35	7-20	5-13	1-1	5-6-11	4	4	5	0	1	20
at LSU	DNP										
Missouri	32	1-8	1-4	1-4	3-5-8	1	1	3	0	2	4
at Texas A&M	36	7-15	5-10	2-3	4-4-8	4	2	1	0	4	21
S. Carolina	32	7-18	2-8	0-0	1-2-3	3	0	3	1	0	16
Florida	36	7-17	0-5	2-4	3-2-5	3	1	1	0	1	16
at Auburn	34	6-12	5-7	2-2	0-4-4	4	6	2	0	3	19
at Alabama	33	9-14	4-6	1-2	0-3-3	3	1	2	1	3	23
Arkansas	35	7-15	3-8	1-2	7-7-14	4	4	1	1	3	18
at S. Carolina	37	6-12	2-4	3-3	1-3-4	3	2	7	0	3	17
LSU	34	4-10	1-3	3-3	1-4-5	4	1	3	1	2	12
Texas A&M	22	3-11	1-5	0-0	0-3-3	5	0	2	1	1	7
at Georgia	34	3-9	1-4	0-3	2-7-9	1	2	3	0	2	7
vs. Missouri	38	11-19	0-6	3-4	4-2-6	4	0	1	0	0	25
vs. Princeton	36	4-9	3-6	4-8	1-4-5	2	4	1	1	1	15
at NC State	37	8-21	3-9	2-4	2-5-7	1	1	2	0	3	21

(Sophomore	-	2019-	2
------------	---	-------	---

(Sophomore - 201	.9-20)										
Opponent	Min	FG-A	3PT-A	FT-A	O-D-T	PF	Α	TO	BS	ST	PTS
Mount St. Mary's	31	4-16	2-8	4-5	4-7-11	3	5	2	2	5	14
at MTSU	26	2-10	2-7	3-4	0-1-1	4	1	2	3	0	9
Stetson	34	11-21	2-8	0-0	3-2-5	3	2	2	1	1	24
at Virginia	25	4-14	2-6	3-3	3-8-11	3	2	6	0	3	13
Morehead St.	21	9-20	5-11	1-2	3-3-6	3	3	0	0	4	24
Grambling St.	34	8-20	4-13	7-8	0-5-5	2	2	1	1	0	27
Austin Peay	30	6-14	2-6	0-0	1-3-4	1	3	2	3	2	14
Charlotte	32	10-18	2-7	7-8	2-5-7	0	2	1	0	4	29
Samford	31	11-19	5-8	3-4	1-5-6	1	3	1	0	3	30
Winthrop	13	4-8	4-4	0-0	0-0-0	2	2	4	1	1	12
Louisville	38	9-23	1-5	7-8	1-3-4	3	2	5	0	2	26
at Cal	30	10-24	4-10	5-5	3-2-5	3	3	1	1	0	29
at S. Carolina	37	8-17	4-8	8-11	3-3-6	4	2	6	1	1	28
Tennessee	35	12-27	7-13	6-9	5-4-9	1	5	2	2	3	37
at Alabama	38	14-21	7-11	8-13	2-4-6	3	1	3	2	5	43
at Florida	31	8-14	0-1	6-6	3-3-6	3	1	2	1	2	22
Texas A&M	29	9-19	3-10	3-4	3-8-11	2	4	1	2	1	24
at LSU	37	7-22	4-14	8-10	8-4-12	3	2	0	1	5	26
Auburn	29	3-13	1-7	3-4	3-2-5	2	4	0	1	3	10
at Missouri	DNP										
Florida											

Florida Alabama at Arkansas

Miss. State at Ole Miss S. Carolina Georgia at Vandy





@emma_king34



@emma_king34



EMMA KING

#34 • GUARD • FR • 5-10

STANFORD, KY./LINCOLN COUNTY HS

GENERAL

Impressive shooting guard that will come to Lexington with a reputation as a sharp shooter from long range and bring instant offense to the Wildcats ... Can also create off the dribble and score in a variety of ways ... Born and raised in the Commonwealth of Kentucky and has always been a Kentucky fan, dreaming of playing for the Wildcats ... Chose Kentucky over Wisconsin, Florida, Dayton and Louisville.

2019-20 (FRESHMAN)

In her career debut against Mount St. Mary's, scored seven points, hitting two 3s.

HIGH SCHOOL

A three-star prospect by ESPN.com and ProspectsNation.com ... Led Lincoln County in scoring as a senior averaging 18.5 points per game and 7.3 rebounds per game while hitting 44.3 percent from the field and 38.2 percent from long range ... Was an 83.9 percent free-throw shooter as a senior, hitting 104 of 124 from the charity stripe ... Strong senior campaign led her to 2018-19 ALL-USA Kentucky Girls Basketball Team and was named to the Kentucky-Indiana All-Star Classic roster ... Played in all 32 games her junior year for Cassandra McWhorter at Lincoln County High School ... Led the Patriots to the 12th Region championship game as a junior and regional semifinal as a senior ... Averaged 20.6 points with 5.0 rebounds per game as a junior and showed off her impressive shooting skills, hitting 45.6 percent from the field and 37.3 percent from long range with a team-best 60 made 3s ... Strong junior season led her to be named all-state second-team by the Lexington Herald-Leader and Associated Press ... Averaged 17.9 points and 4.5 rebounds per game as a sophomore hitting 38.1 percent from the field and 30.5 percent from long range with a team-best 58 makes from long range ... Scored her 1,000 career point in high school as a sophomore where she averaged 15.2 points per game and hit 39.9 percent from the field ... Ended her high school career with over 2,500 career points and 750 rebounds ... Played for Kentucky Premier and helped the U17 Team win the Nike National Championship in July ... ESPN.com evaluated her at the Nike Tournament as a "agile off-guard who brings smooth release on jumper with range behind the arm; creates off the dribble, penetrates and passes in traffic; knocks down the jumper off of screens".

PERSONAL

Place of Birth: Danville, Ky. ... Parent(s): Eric and Nancy King ... Siblings: Two older sisters, Katie and Jenna ... Major: Pre-Clinical Laboratory Sciences ... Shooting Hand: Right

	CAREER HIGHS
POINTS:	7 vs. Mount St. Mary's, 11/05/19
FGM:	2 vs. Mount St. Mary's, 11/05/19
FGA:	5(2x) last at Missouri, 1/30/20
FTM:	1(3x) LAST VS. WINTHROP, 12/11/19
FTA:	2(2x) LAST VS. WINTHROP, 12/11/19
3FGM:	2 vs. Mount St. Mary's, 11/05/19
3FGA:	5 vs. Mount St. Mary's, 11/05/19
O-REBOUNDS:	<u>-</u>
D-REBOUNDS:	2 vs. Winthrop, 12/11/19
TOTAL REBOUNDS:	2 vs. Winthrop, 12/11/19
ASSISTS:	2(2x) LAST VS. WINTHROP, 12/11/19
BLOCKS:	<u>-</u>
STEALS:	<u> </u>
MINUTES:	17 vs. Winthrop, 12/11/19

	SEASON HIGHS
POINTS:	7 vs. Mount St. Mary's, 11/05/19
FGM:	2 vs. Mount St. Mary's, 11/05/19
FGA:	5(2x) last at Missouri, 1/30/20
FTM:	1(3x) LAST VS. WINTHROP, 12/11/19
FTA:	2(2x) LAST VS. WINTHROP, 12/11/19
3FGM:	2 vs. Mount St. Mary's, 11/05/19
3FGA:	5 vs. Mount St. Mary's, 11/05/19
O-REBOUNDS:	<u> </u>
D-REBOUNDS:	2 vs. Winthrop, 12/11/19
TOTAL REBOUNDS:	2 vs. Winthrop, 12/11/19
ASSISTS:	2(2x) last vs. Winthrop, 12/11/19
Вьоскя:	<u> </u>
STEALS:	
MINUTES:	17 vs. Winthrop, 12/11/19

	CAREER STATS															
Year	GP-GS	MIN	FG-FGA	PCT	3FG-FGA	PCT	FT-FTA	PCT	OFF-DEF	TOT-AVG	PF-FO	Α	то	BLK	ST	PTS-AVG
2019-20	11-0	90-8.2	7-24	.292	4-15	.267	3-5	.600	0-3	3-0.3	8-0	5	4	0	1	21-1.9
TOTAL	11-0	90-8.2	7-24	.292	4-15	.267	3-5	.600	0-3	3-0.3	8-0	5	4	0	1	21-1.9



GAME-BY-GAME STATS

(Freshman - 2019-	(Freshman - 2019-20)													
Opponent	Min	FG-A	3PT-A	FT-A	O-D-T	PF	Α	TO	BS	ST	PTS			
Mount St. Mary's	12	2-5	2-5	1-2	0-0-0	1	0	0	0	0	7			
at MTSU	1	0-0	0-0	0-0	0-0-0	0	0	0	0	0	0			
Stetson	5	0-0	0-0	0-0	0-0-0	0	0	0	0	0	0			
at Virginia	DNP													
Morehead St.	8	0-4	0-3	0-0	0-0-0	2	1	0	0	0	0			
Grambling St.	5	1-1	0-0	0-0	0-0-0	2	0	0	0	0	2			
Austin Peay	7	1-1	0-0	1-1	0-0-0	1	0	0	0	0	3			
Charlotte	6	1-3	1-2	0-0	0-0-0	0	0	0	0	0	3			
Samford	10	1-1	1-1	0-0	0-0-0	2	2	1	0	0	3			
Winthrop	17	1-3	0-1	1-2	0-2-2	0	2	3	0	0	3			
Louisville	DNP													
at Cal	DNP													
at S. Carolina	DNP													
Tennessee	DNP													
at Alabama	DNP													
at Florida	1	0-1	0-1	0-0	0-0-0	0	0	0	0	0	0			
Texas A&M	DNP													
at LSU	DNP													
Auburn	DNP													
at Missouri	12	0-5	0-2	0-0	0-1-1	0	0	0	0	1	0			
Florida														
Alabama														
at Arkansas														
Miss. State														
at Ole Miss														
S. Carolina														
Georgia														
at Vandy														

EXTRA STATS ...

	19-20	Career		19-20	Career
Scored 10+ Points	-	-	3+ Assists	-	-
Scored 15+ Points	-	-	2+ Steals	-	-
Scored 20+ Points	-	-	Led UK in Scoring	-	-
Scored 25+ Points	-	-	Led UK in Rebounds	-	-
Made 3+ 3FG	-	-	Led UK in Assists	-	-
Double-figure Rebs	-	-	Led UK in Steals	-	-
Double-doubles	-	-	Led UK in Blocks	-	-





@ke_mckinney



@ke_baby05



KEKE MCKINNEY

#3 • FORWARD • JR • 6-1

KNOXVILLE, TENN./FULTON HS

GENERAL

All-around athlete that can play multiple positions and really defend the post or the perimeter ... Loves to play fast and get up and down the floor ... Became a vocal leader on the team in her rookie season ... Very active on the glass and can finish through contact in the post ... Chose Kentucky over Tennessee and Mississippi State.

SEC Academic Honor Roll (2018, 2019)

2019-20 (JUNIOR)

Led Kentucky with a career-high four assists and four blocked shots at Middle Tennessee, added six rebounds ... Had recorded six or more rebounds in both games this season... Recorded her first double-double in her career with 10 points and 10 rebounds against Stetson, added four assists and two blocks... Scored nine points with six rebounds, three steals and four blocks against Grambling State... Scored 12 points against Austin Peay going 5-of-7 from the field, adding four rebounds... Recorded nine points against Louisville, went 3-of-5 from long range... McKinney played 29 minutes scoring a career-high 13 points on 6-of-6 from the field and 1-of-1 from the arc, adding a team-high eight rebounds.

2018-19 (SOPHOMORE)

Played in 31 of the team's 33 games missing two due to injury ... Started 28 games averaging 4.3 points and 4.9 rebounds per game while earning a team-best 29 blocks with 33 steals and 34 assists ... Recorded five or more rebounds in 18 games while she had seven or more in nine games ... Posted a season-best 10 rebounds against South Carolina ... Scored five or more points in 15 games with two double-digit scoring performances ... Had three or more blocks in four games including a season-best five blocks against Middle Tennessee ... Hit 33.1 percent from the field knocking down 11 3s ... Led UK in rebounding nine times during the season and in blocks 13 times ... Scored 10 points vs. USF in first game of Paradise Jam, including two 3s ... Posted five rebounds in final game of Paradise Jam vs. UNC ... Played 27 minutes vs. MTSU, scored a careerhigh 13 points on 6-of-10 shooting and a 3, recorded a career-high five blocks, charted three boards, two assists and a steal ... Led the Wildcats with three steals and one block at LSU, post-

	CAREER HIGHS
POINTS:	13(2x) last vs. Auburn, 1/27/20
FGM:	6(3x) last vs. Auburn, 1/27/20
FGA:	12 vs. South Carolina, 01/21/18
FTM:	4(2x) last vs. Alabama St., 11/07/18
FTA:	5 vs. Austin Peay, 12/01/19
3FGM:	3 vs. Louisville, 12/15/19
3FGA:	5 vs. USF, 11/22/18
O-REBOUNDS:	6 vs. Virginia, 11/15/18
D-REBOUNDS:	9 AT ARKANSAS, 01/29/18
TOTAL REBOUNDS:	12 AT ARKANSAS, 01/29/18
ASSISTS:	4(3) LAST VS. STETSON, 11/13/19
BLOCKS:	5 vs. MTSU, 12/15/18
STEALS:	4 vs. Winthrop, 12/11/19
MINUTES:	36 AT SOUTH CAROLINA, 1/2/20

	SEASON HIGHS
POINTS:	13 vs. Auburn, 1/27/20
FGM:	6 vs. Auburn, 1/27/20
FGA:	8(2x) last vs. Grambling State, 11/26/19
FTM:	3 vs. Stetson, 11/13/19
FTA:	5 vs. Austin Peay, 12/01/19
3FGM:	3 vs. Louisville, 12/15/19
3FGA:	4 vs. Louisville, 12/15/19
O-REBOUNDS:	5 AT SOUTH CAROLINA, 1/2/20
D-REBOUNDS:	6(2x) LAST VS. AUBURN, 1/27/20
TOTAL REBOUNDS:	10 vs. Stetson, 11/13/19
ASSISTS:	4(2x) LAST VS. STETSON, 11/13/19
BLOCKS:	4(3x) last vs. Grambling State, 11/26/19
STEALS:	4 vs. Winthrop, 12/11/19
MINUTES:	36 AT SOUTH CAROLINA, 1/2/20

	CAREER STATS															
Year	GP-GS	MIN	FG-FGA	PCT	3FG-FGA	PCT	FT-FTA	PCT	OFF-DEF	TOT-AVG	PF-FO	Α	то	BLK	ST	PTS-AVG
2017-18	30-17	601-20.0	52-136	.382	13-48	.271	23-30	.767	45-65	110-3.7	61-2	20	45	14	20	140-4.7
2018-19	31-28	754-24.3	52-157	.331	11-55	.200	18-32	.563	62-90	152-4.9	62-0	34	40	29	33	133-4.3
2019-20	16-14	458-28.6	44-86	.512	11-30	.367	9-16	.563	30-48	78-4.9	27-0	23	26	25	18	108-6.8
TOTAL	77-59	1813-23.5	148-379	.391	35-133	.263	50-78	.641	137-203	340-4.4	150-2	77	111	68	71	381-4.9

ed five boards and six points, including a 3 in the final 20 seconds to secure a Kentucky win.

2017-18 (FRESHMAN)

Played in 30 games with 17 starts averaging 20 minutes per game ... Averaged 4.7 points and 3.7 rebounds per game ... Added 13 3-pointers, 20 assists, 20 steals and 14 blocks ... Scored 10 or more points four times all during conference play ... Led Kentucky in rebounding six times, in blocks six times and in steals three times ... Had five or more rebounds in 13 games and scored seven or more points 12 times ... First double-figure performance was 12 points with seven rebounds against South Carolina before 12 points and five rebounds against Alabama ... Had 10 points, including two 3s, against LSU ... Scored 11 points going 4-for-4 from the charity stripe against Arkansas at home ... Had a season-best 12 rebounds at Arkansas adding six points ... Missed both games in the SEC Tournament due to injury ... Averaged 6.0 points and 4.6 rebounds per game during league play ... Recorded a career-high four assists vs. Auburn to go with nine points and seven boards ... Strong from the free-throw line going 23-for-30 during the year.

HIGH SCHOOL

An impressive wing that led Fulton High School to a state tournament berth and 27 wins her senior season, averaging a double-double with over 16 points and 11 rebounds per game ... Also averaged two rebounds, two steals and three blocks per game as a senior for the Falcons ... Was named to the 2016-17 PrepXtra Girls Basketball Team and to the Tennessee Sports Writers Association All-State team as a senior ... Averaged 18 points, 11 rebounds, three assists and three blocks per game her junior season under head coach John Fisher ... Her strong junior season led Fulton High School to the Class AA state sectional for the third consecutive season ... Was named the District 3 AA Co-Most Valuable Player and a Class AA All-State honoree by the TSWA as a junior ... Helped the Falcons to a state runner-up showing in 2013-14 ... Named a 2017 McDonald's All-America nominee ... Ranked as a four-star wing by ProspectsNation.com, which listed her the 62nd best player in the nation and the 11th best wing ... Also a four-star prospect by ESPN.com, which tabbed her the 88th overall player in the 2017 class, including the 17th best wing ... Shined over the summer on the AAU circuit with the Tennessee Fight under head coach Tom Insell ... All-around athlete as she played volleyball for three years and was a two-year all-district honoree in volleyball ... Active outside of sports a member of the National Honors Society while also active in her school's theatre and community service.

PERSONAL

Place of Birth: Knoxville, Tenn. ... Parent(s): Shauna McKinney ... Siblings: One brother, Dashaun McKinney, three sisters, Alexondria McKinney, Nana Francis and DaiAunna Dover ... Major: Social Work with a minor in Psychology ... Shooting Hand: Right

EXTRA STATS ... 19-20 Career 19-20 Career Scored 10+ Points 3 9 2+ Steals 3 15 Scored 15+ Points 1 1 Led UK in Scoring Scored 20+ Points Led UK in Rebounds 19 4 Made 3+ 3FG 1 1 Led UK in Assists 1 1 3 Led UK in Steals Double-figure Rebs 1 1 Double-doubles Led UK in Blocks 28 1 9 7 3+ Assists 3

GAME-BY-GAME STATS

Opponent	Min	FG-A	3PT-A	FT-A	O-D-T	PF	Α	TO	BS	ST	PTS
Sacramento St.	12	1-5	0-3	1-2	1-1-2	1	0	1	0	2	3
Gardner-Webb	18	3-9	1-3	0-0	5-2-7	1	0	1	0	0	7
at Montana	15	0-2	0-1	0-0	0-2-2	4	1	0	0	1	0
at Washington St.	12	0-1	0-1	0-0	0-0-0	1	0	0	0	0	0
Morehead St.	20	2-5	0-1	1-2	3-3-6	3	0	2	3	1	5
Marshall	23	2-6	1-1	2-4	2-3-5	2	1	2	1	1	7
at Baylor	15	0-2	0-1	0-0	0-1-1	2	1	0	0	0	0
Tennessee Tech	21	4-5	1-1	0-0	1-4-5	0	1	0	2	0	9
Evansville	15	1-4	0-2	0-0	3-1-4	2	1	2	0	0	2
at FGCU	5	0-2	0-0	0-0	0-0-0	1	0	1	0	0	0
at Miami (Fla.)	4	0-1	0-0	0-0	0-1-1	0	0	1	0	1	0
Louisville	8	1-2	1-1	0-0	0-1-1	4	0	3	0	0	3
California	15	0-3	0-1	0-0	0-0-0	0	0	1	0	1	0
at MTSU	19	2-4	2-4	2-2	0-2-2	2	0	2	0	0	8
Tennessee	16	0-5	0-2	0-0	0-0-0	0	1	3	1	1	0
at TAMU	22	1-4	0-2	0-0	1-4-5	3	0	1	0	2	2
Georgia	20	1-6	1-3	0-0	0-2-2	2	0	2	1	1	3
at Florida	7	0-2	0-1	0-0	1-0-1	0	0	1	0	0	0
at Vanderbilt	26	3-6	1-3	2-2	3-3-6	3	0	2	0	1	9
South Carolina	32	5-12	1-3	1-1	5-2-7	3	1	2	2	1	12
Alabama	35	6-7	0-1	0-0	2-3-5	1	1	2	0	0	12
at Arkansas	27	3-5	0-0	0-0	3-9-12	4	2	3	1	2	6
Auburn	35	3-9	0-2	3-4	4-3-7	1	4	2	1	2	9
LSU	34	4-5	2-3	0-0	1-2-3	5	2	3	1	0	10
at Missouri	27	3-6	0-1	1-1	1-2-3	5	0	1	0	1	7
at Mississippi St.	29	1-3	1-3	0-0	1-4-5	3	1	3	0	0	3
Arkansas	21	3-6	1-2	4-4	4-0-4	0	0	1	0	1	11
at South Carolina	18	0-2	0-1	1-2	1-4-5	4	0	1	1	1	1
at Ole Miss	22	3-7	0-1	3-4	3-3-6	2	2	0	0	0	9
Mississippi St.	29	0-0	0-0	2-2	0-3-3	2	1	2	0	0	2
vs. Alabama	DNP										
vs. Miss. State	DNP										

Opponent	Min	FG-A	3PT-A	FT-A	O-D-T	PF	Α	TO	BS	ST	PTS
Alabama State	24	1-4	1-3	4-4	3-4-7	3	2	3	3	2	7
Southern	24	2-4	0-1	1-2	0-5-5	0	3	1	2	3	5
Virginia	26	1-5	0-2	0-0	6-1-7	3	0	3	0	1	2
Hight Point	24	2-4	1-1	1-4	3-6-9	2	0	1	3	1	6
vs. USF	22	3-7	2-5	2-2	1-1-2	1	0	1	0	0	10
vs. UCLA	35	1-4	0-0	0-0	1-2-3	3	1	2	1	2	2
vs. UNC	28	0-4	0-1	0-0	3-2-5	3	1	1	0	1	0
Morehead St.	16	1-1	0-0	0-0	0-1-1	1	0	1	1	1	2
Rhode Island	22	1-5	0-3	0-0	2-5-7	0	1	2	0	3	2
at Louisville	32	2-8	1-4	0-0	5-3-8	4	0	1	1	0	5
MTSU	27	6-10	1-2	0-1	0-3-3	1	2	0	5	1	13
W. Carolina	17	3-7	0-1	0-0	2-3-5	0	1	2	1	1	6
Murray St.	22	0-3	0-1	1-2	0-4-4	0	3	2	0	3	1
Sacred Heart	23	4-8	0-1	1-2	2-3-5	4	0	2	0	0	9
Vanderbilt	26	4-7	1-2	0-0	0-3-3	2	1	2	0	0	9
at Miss. St.	18	2-2	1-1	0-0	3-1-4	4	0	2	1	1	5
at Tennessee	27	0-4	0-3	0-0	4-1-5	1	2	2	0	1	0
Ole Miss	30	3-10	0-0	0-2	2-6-8	2	1	3	3	0	6
at LSU	30	2-5	1-3	1-2	0-5-5	3	3	1	1	3	6
Missouri	24	1-3	0-2	1-2	2-1-3	4	1	0	1	1	3
at Texas A&M	32	4-8	0-2	1-1	5-2-7	2	1	0	1	0	9
S. Carolina	27	3-5	0-1	0-0	5-5-10	2	0	0	1	0	6
Florida	12	1-4	0-1	0-0	2-2-4	4	1	1	0	2	2
at Auburn	26	1-3	1-1	2-2	2-6-8	4	2	3	0	1	5
at Alabama	25	0-4	0-2	2-2	2-1-3	2	1	2	1	2	2
Arkansas	27	1-9	0-3	0-2	3-3-6	0	1	1	1	1	2
at S. Carolina	23	2-4	1-2	0-0	1-2-3	0	2	0	0	1	5
LSU	27	0-3	0-2	0-0	0-5-5	2	0	1	0	0	0
Texas A&M	29	1-6	0-3	1-2	1-1-2	3	1	0	1	1	3
at Georgia	DNP										
vs. Missouri	DNP										
vs. Princeton	11	0-3	0-0	0-0	0-0-0	1	1	0	0	0	0

18 0-3 0-2 0-0 2-3-5 1 2

at NC State

Opponent	Min	EG-A	3PT-A	ET-A	O-D-T	PF	Α	то	BS	ST	PTS
Mount St. Marv's	27	3-6	0-1	0-0	4-3-7	0	1	1	3	0	6
at MTSU	34	1-5	0-2	0-0	1-5-6	2	4	1	4	1	2
Stetson	32	3-8	1-3	3-4	4-6-10	0	4	0	2	0	10
at Virginia	23	2-5	1-2	0-0	1-2-3	2	0	1	0	2	5
Morehead St.	21	3-4	0-0	0-0	1-1-2	1	0	0	4	1	6
Grambling St.	30	4-8	0-2	1-2	2-4-6	1	2	4	4	3	9
Austin Peay	28	5-7	0-2	2-5	1-3-4	2	2	3	0	1	12
Charlotte	23	3-5	1-2	0-0	0-2-2	0	1	2	0	1	7
Samford	26	3-5	1-2	0-0	1-2-3	1	3	2	2	1	7
Winthrop	24	1-5	0-1	2-3	4-1-5	3	1	0	4	3	4
Louisville	34	3-5	3-4	0-0	0-1-1	1	0	0	1	1	9
at Cal	30	1-4	0-2	0-0	0-5-5	1	1	4	0	1	2
at S. Carolina	36	3-5	1-2	0-0	5-1-6	4	1	2	0	0	7
Tennessee	27	3-4	2-2	0-0	3-1-4	4	1	1	1	1	8
at Alabama	DNP										
at Florida	DNP										
Texas A&M	DNP										
at LSU	DNP										
Auburn	29	6-6	1-1	0-0	2-6-8	1	1	3	1	1	13
at Missouri	30	0-4	0-2	1-2	1-5-6	4	1	2	0	0	1
Florida											
Alabama											
at Arkansas											
Miss. State											
at Ole Miss											
S. Carolina											
Georgia											
at Vandy											





@deasiamerrill



@deasia_merrill



DEASIA MERRILL

#11 • FORWARD • FR • 6-1

VILLA RICA, GA./VILLA RICA HS

GENERAL

A skilled and physical inside player that should provide immediate depth at forward ... Coaching staff loves her versatility and ability to score all over the floor ... Picked Kentucky over Duke, Pittsburgh, Miami (Fla.), NC State, Rutgers, St. John's, Virginia, Ole Miss and Georgia Tech

2019-20 (FRESHMAN)

Will miss the 2019-20 season after sustaining a torn ACL during preseason practice.

HIGH SCHOOL

Is a four-star prospect according to ESPN.com, ProspectsNation.com and All-Star Girls Report ... ESPN.com ranks her as the 66th best player in the 2019 class and the eighth best at the forward position ... ESPN.com evaluated her as a "strong front court prospect that rebounds, handles and passes in transition; offensive game stretches the defense to the arc; hands that can catch and finish plays in traffic; agile stretch-4 performer with deceptive quickness on the perimeter and physical in the paint; rebounds and attacks coast-to-coast in up-tempo game; deep range threat complemented by dribble-drive attack; exploits mismatches" ... Has been a star at Villa Rica High School under Tammy Norred as a three-time Atlanta Journal Constitution First-Team All-State selection while she was honorable mention in 2016 ... Earned Class 5A Player of the Year honors as a senior averaging 25.6 points per game with 15.4 rebounds per game, 6.3 assists per game, 4.2 blocks per game and 5.2 steals per game ... Averaged 16.2 points and 10.5 rebounds per game as a junior adding 3.4 assists and 2.7 steals per game ... Shined her sophomore season with 22.8 points, 10.4 rebounds, 5.8 assists and 1.8 steals per game ... Busted onto the scene with a dominating freshman season, averaging 25.8 points, 13.0 rebounds, 3.1 assists and 1.8 steals per game ... Was named the Georgia AAAAA Regional Player of the Year three times ... Helped guide Villa Rica to the GHSA Girls State Final Four her junior and senior years while the team made state tournament appearances her freshman and sophomore seasons.

PERSONAL

Place of Birth: Carrollton, Ga. ... Parent(s): Cornelius and Veronica Merrill ... Siblings: Dessiah and Ladarius Merrill ... Major: Undeclared/Exploratory Studies in AS ... Shooting Hand: Right

CAREER HIGHS	
POINTS:	_
FGM:	_
FGA:	_
FTM:	_
FTA:	_
3FGM:	_
<u>3FGA:</u>	_
O-REBOUNDS:	_
D-REBOUNDS:	_
TOTAL REBOUNDS:	_
ASSISTS:	_
BLOCKS:	_
STEALS:	_
MINUTES:	_

SEASON HIGHS
POINTS: -
FGM:
FGA:
FTM: -
FTA:
3FGM: -
3FGA: -
O-REBOUNDS: -
D-Rebounds: -
TOTAL REBOUNDS: -
ASSISTS: -
BLOCKS: -
STEALS: -
MINUTES: -

CAREER STATS																
Year	GP-GS	MIN	FG-FGA	PCT	3FG-FGA	PCT	FT-FTA	PCT	OFF-DEF	TOT-AVG	PF-FO	Α	то	BLK	ST	PTS-AVG
2019-2	0						D	NP - Inju	ry							
TOTAL																



GAME-BY-GAME STATS

(Freshman - 2019-	-20)										
Opponent	Min	FG-A	3PT-A	FT-A	O-D-T	PF	Α	TO	BS	ST	PTS
Mount St. Mary's	DNP										
at MTSU	DNP										
Stetson	DNP										
at Virginia	DNP										
Morehead St.	DNP										
Grambling St.	DNP										
Austin Peay	DNP										
Charlotte	DNP										
Samford	DNP										
Winthrop	DNP										
Louisville	DNP										
at Cal	DNP										
at S. Carolina	DNP										
Tennessee	DNP										
at Alabama	DNP										
at Florida	DNP										
Texas A&M	DNP										
at LSU	DNP										
Auburn	DNP										
at Missouri	DNP										
Florida											
Alabama											
at Arkansas											
Miss. State											
at Ole Miss											
S. Carolina											
Georgia											
at Vandy											_

EXTRA STATS ...

	19-20	Career		19-20	Career
Scored 10+ Points	-	-	3+ Assists	-	-
Scored 15+ Points	-	-	2+ Steals	-	-
Scored 20+ Points	-	-	Led UK in Scoring	-	-
Scored 25+ Points	-	-	Led UK in Rebounds	-	-
Made 3+ 3FG	-	-	Led UK in Assists	-	-
Double-figure Rebs	-	-	Led UK in Steals	-	-
Double-doubles	-	-	Led UK in Blocks	-	-





@aboogie_nohoodi



@RiP_MoneyDart



AMANDA PASCHAL

#12 • GUARD • RS-SR • 5-7

BROOKLYN, N.Y./CHIPLEY HS/GULF STATE COLLEGE

GENERAL

Experienced player that won a junior college national championship ... Missed her second year of junior college with an injury ... Athletic guard that can create for herself and her teammates ... Strong finisher in traffic around the rim ... Hardnosed, tough guard that is strong on both ends of the court ... Choose Kentucky over Wichita State ... Graduated in May of 2019.

SEC Academic Honor Roll (2019)

2019-20 (REDSHIRT SENIOR)

Led Kentucky in points scored for the first time in her career with a career-high 16 points at Middle Tennessee on a career-high five FGM and a career-high five FTM, added three assists and two steals...Dished out a career-high eight assists against Morehead State... Recorded a team-high five assists against Austin Peay, leading UK in assists four times this season... Scored 13 points at South Carolina and led UK with three steals... Scored 10 points at Alabama with all 10 points coming in the second quarter, went 4-of-6 FG and 2-of-3 3FG ... Career night against Missouri with 18 points, five rebounds and three assists going 8-of-14 from the field and 1-of-2 from 3.

2018-19 (REDSHIRT JUNIOR)

Played in all 33 of the team's games with six starts averaging 17.8 minutes per game ... Averaged 3.6 points and 2.3 rebounds per game with 45 assists and 26 steals ... Led UK in assists three times and rebounding twice ... Played 18 minutes vs. Southern, posting five points leading Kentucky with three steals ... Played 24 minutes in first game of Paradise Jam vs. USF with five points, three rebounds and career-high five assists, shot 12-of-13 from the line in the three-day span ... Played 20 minutes vs. WCU, scoring 11 points on 4-of-6 shooting, including 3-of-3 from the arc, a career-high 3-point makes ... Came out with a lot of energy vs. Florida, grabbed a career-high nine rebounds, scored six points on two 3s, logged a block, a steal and an assist ... Started vs. Princeton with six points, three rebounds and three assists in the NCAA Tournament.

	CAREER HIGHS
POINTS:	18 AT MISSOURI, 1/30/20
FGM:	8 AT MISSOURI, 1/30/20
FGA:	14 AT MISSOURI, 1/30/20
FTM:	5(3x) last at Middle Tennessee, 11/10/19
FTA:	7 vs. Mississippi State, 02/25/18
3FGM:	3 vs. WCU, 12/18/18
3FGA:	4(2x) last at Florida, 1/12/20
O-REBOUNDS:	4(3x) LAST vs. Florida, 01/03/19
D-REBOUNDS:	6 vs. Austin Peay, 12/01/19
TOTAL REBOUNDS:	9(2x) last vs. Austin Peay, 12/01/19
ASSISTS:	8 vs. Morehead, 11/21/19
BLOCKS:	1(5x) last vs. Louisville, 12/15/19
STEALS:	4 vs. Grambling State, 11/26/19
MINUTES:	36(3x) last vs. Missouri, 03/08/19

	SEASON HIGHS
POINTS:	18 AT MISSOURI, 1/30/20
FGM:	8 AT MISSOURI, 1/30/20
FGA:	14 AT MISSOURI, 1/30/20
FTM:	5 AT MIDDLE TENNESSEE, 11/10/19
FTA:	6 AT MIDDLE TENNESSEE, 11/10/19
3FGM:	2 at Alabama, 1/9/20
3FGA:	4 AT FLORIDA, 1/12/20
O-REBOUNDS:	3 vs. Austin Peay, 12/01/19
D-REBOUNDS:	6 vs. Austin Peay, 12/01/19
TOTAL REBOUNDS:	9 vs. Austin Peay, 12/01/19
ASSISTS:	8 vs. Morehead, 11/21/19
Вьоскя:	1(4x) last vs. Louisville, 12/15/19
STEALS:	4 vs. Grambling State, 11/26/19
MINUTES:	34(2x) last at Alabama, 1/9/20

	CAREER STATS															
Year	GP-GS	MIN	FG-FGA	PCT	3FG-FGA	PCT	FT-FTA	PCT	OFF-DEF	TOT-AVG	PF-FO	Α	то	BLK	ST	PTS-AVG
2017-18	30-2	501-16.7	53-119	.445	7-23	.304	27-43	.628	29-34	63-2.1	20-0	40	23	0	11	140-4.7
2018-19	33-6	589-17.8	37-123	.301	7-24	.292	38-49	.776	30-45	75-2.3	36-0	45	39	2	26	119-3.6
2019-20	20-12	527-26.4	43-111	.387	8-23	.348	25-32	.781	18-41	59-3.0	35-0	64	27	4	25	119-6.0
TOTAL	83-20	1617-19.5	133-353	.377	22-70	.314	90-124	.726	77-120	197-2.4	91-0	149	89	6	62	378-4.6

2017-18 (REDSHIRT SOPHOMORE)

Played in 30 of the team's 32 games with two starts ... Averaged 4.7 points per game, 2.1 rebounds per game and had 40 assists during the season ... Shot 44.5 percent from the field and 30.4 percent from long range during the year ... Score in double figures five times during the season ... Had three or more assists in four games and two or more steals in three games while leading UK in steals twice ... Made her first career start in the opening game of the SEC Tournament vs. Alabama with six points, three rebounds and two assists ... Provided important minutes on both ends of the court against Washington State, posting eight points with three assists and three rebounds ... Came in clutch off the bench in the win over Florida, adding 12 points, 10 of which were in the second half ... First player off the bench for the Wildcats vs. Ole Miss, adding six points, four assists ... Scored 11 points vs. Mississippi State in the quarterfinals of the SEC Tournament with two assists ... Really started to play good ball the last few weeks of the season with two or more assists in each of her last four games ... Also went 11-of-20 from the field during that stretch, including 3-of-4 from long range with 15 rebounds.

AT GULF COAST STATE COLLEGE

Shined at Gulf Coast State College, where she helped the Commodores to the 2016 National Junior College Athletic Association National Championship, 2016 Panhandle Conference Championship and 2016 Florida College System Activities Association/NJCAA State Championship ... Started all 33 games her first season at GCSC, which went 32-1 overall to achieve one of the best winning percentages in school history ... Averaged 11.2 points per game as a freshman, hitting at a .469 clip from the field and .267 clip from beyond the arc ... Also averaged 3.9 rebounds per game and 2.5 assists per game ... Scored in double-digits 20 times during the season, including a season-best 19 points in three games ... Shined down the stretch for GCSC, scoring in double-digits in five of the team's seven postseason games, adding six or more assists in two games ... Season best in assists came against Pensacola State with seven, while she had a season-best 10 rebounds against Tallahassee ... Injured her knee and missed her sophomore season at GCSC, which also won the 2017 NJCAA National Championship.

HIGH SCHOOL

Strong high school career at Chipley High School in Florida where she was a five-year starter, leading the Tigers to 20 or more wins every season ... Averaged 22.6 points, 8.7 rebounds, 5.2 assists and 4.5 steals per game as a senior ... Also averaged over 20 points per game, seven rebounds per game and five assists per game as a junior ... Helped Chipley advance to two class A state championship games ... Was named Class A All-State First Team her senior year by the Florida Association of High School Coaches ... Was named to her high school honor roll and was very active in community service.

PERSONAL

Place of Birth: Brooklyn, N.Y. ... Parent(s): Stacy Paschal-Bragman and Darwin Bragman ... Siblings: Three sisters, Kendra Paschal, Crystal Bragman and Kayla Bragman ... Major: Psychology ... Shooting Hand: Left

EXTRA STATS ... 19-20 Career 19-20 Career Scored 10+ Points 4 11 2+ Steals 9 18 Scored 15+ Points 2 2 Led UK in Scoring 2 2 Scored 20+ Points Led UK in Rebounds 1 5 Double-figure Rebs Led UK in Assists 7 10 Made 3+ 3FG Led UK in Steals 3 1 6 Double-doubles Led UK in Blocks 2 4 12 23 3+ Assists

GAME-BY-GAME STATS

Opponent	Min	FG-A	3PT-A	FT-A	O-D-T	PF	Α	TO	BS	ST	PTS
Sacramento St.	17	1-2	0-1	3-4	0-0-0	0	2	0	0	0	5
Gardner-Webb	15	2-4	0-1	0-0	1-4-5	1	2	0	0	0	4
at Montana	8	0-2	0-1	0-0	0-1-1	1	1	1	0	0	(
at Washington St.	15	4-7	0-1	0-0	2-1-3	0	3	1	0	0	8
Morehead St.	20	5-8	0-1	1-3	1-1-2	0	2	0	0	0	1:
Marshall	11	0-4	0-0	2-2	4-1-5	0	0	1	0	0	
at Baylor	17	0-2	0-0	0-2	2-1-3	1	3	0	0	0	(
Tennessee Tech	15	1-2	0-0	1-2	1-1-2	1	2	2	0	0	3
Evansville	8	2-3	1-1	0-0	0-2-2	0	0	0	0	0	
at FGCU	9	1-5	0-1	0-0	0-1-1	0	0	0	0	0	- 2
at Miami (Fla.)	20	1-3	0-1	2-2	1-1-2	3	1	0	0	1	-
Louisville	4	0-1	0-0	1-2	0-0-0	1	0	0	0	0	
California	DNP										
at MSU	10	1-2	0-0	0-0	0-2-2	1	0	0	0	0	
Tennessee	DNP										
at TAMU	3	0-1	0-0	0-0	0-0-0	0	0	1	0	0	- (
Georgia	4	0-0	0-0	1-2	0-0-0	0	0	0	0	0	
at Florida	21	5-8	2-3	0-0	0-0-0	1	1	1	0	2	1.
at Vanderbilt	31	1-8	0-2	0-2	2-0-2	1	2	2	0	0	
South Carolina	4	0-0	0-0	0-0	1-0-1	0	0	0	0	0	- (
Alabama	10	1-1	0-0	0-0	1-0-1	0	2	0	0	0	
at Arkansas	22	5-10	0-1	0-0	1-2-3	2	0	1	0	2	10
Auburn	28	2-4	0-2	1-1	1-2-3	0	2	2	0	1	
LSU	26	4-6	1-2	1-3	2-2-4	1	4	1	0	1	10
at Missouri	13	1-3	0-1	0-0	1-0-1	0	0	0	0	1	
at Mississippi St.	24	2-5	0-0	3-3	1-1-2	1	1	2	0	0	
Arkansas	23	2-6	0-0	0-0	0-4-4	0	1	1	0	0	-
at South Carolina	18	1-2	0-0	0-0	0-0-0	0	1	1	0	1	
at Ole Miss	21	1-4	0-0	4-4	4-1-5	1	4	1	0	2	-
Mississippi St.	22	3-6	0-0	5-7	2-1-3	1	2	2	0	0	1:
vs. Alabama	26	2-4	1-2	1-2	1-2-3	3	2	1	0	0	
vs. Miss. State	36	5-6	2-2	1-2	1-3-4	0	2	2	0	0	13

Opponent	Min	FG-A	3PT-A	FT-A	O-D-T	PF	Α	TO	BS	ST	PTS
Alabama State	19	2-5	0-1	3-5	3-2-5	1	3	0	0	1	7
Southern	18	1-1	0-0	3-4	0-1-1	1	4	0	0	3	5
Virginia	13	1-2	0-0	0-2	0-1-1	0	1	0	0	0	2
Hight Point	19	1-3	0-0	4-4	1-2-2	1	3	0	0	1	6
vs. USF	24	1-3	0-0	3-3	0-3-3	1	5	0	0	1	5
vs. UCLA	19	0-2	0-0	5-6	1-2-3	1	2	2	0	0	5
vs. UNC	22	0-4	0-0	4-4	0-0-0	0	1	2	0	1	4
Morehead St.	11	1-2	0-0	0-2	3-3-6	0	1	2	0	2	2
Rhode Island	21	1-3	0-0	2-2	2-1-3	1	1	3	0	0	4
at Louisville	17	2-5	0-1	0-0	0-0-0	1	1	0	0	0	4
MTSU	17	0-1	0-0	0-0	3-0-3	1	0	1	0	1	0
W. Carolina	20	4-6	3-3	0-0	2-2-4	0	3	1	0	0	11
Murray St.	19	2-5	0-1	0-0	1-1-2	1	1	0	1	1	4
Sacred Heart	16	0-3	0-0	2-2	0-0-0	1	0	0	0	0	2
Vanderbilt	16	2-4	0-0	0-0	0-0-0	1	0	1	0	0	4
at Miss. St.	19	2-5	0-0	1-2	1-1-2	0	2	2	0	0	5
at Tennessee	30	1-8	0-1	2-3	0-3-3	2	2	2	0	2	4
Ole Miss	20	0-5	0-2	0-0	0-3-3	3	1	1	0	0	0
at LSU	36	1-6	1-2	0-0	3-1-4	2	4	5	0	2	3
Missouri	3	0-0	0-0	0-0	0-0-0	0	0	1	0	0	0
at Texas A&M	2	0-2	0-0	0-0	0-0-0	1	0	1	0	0	0
S. Carolina	5	0-1	0-1	0-0	1-0-1	0	1	1	0	0	0
Florida	27	2-6	2-3	0-0	4-5-9	3	1	0	1	1	6
at Auburn	19	2-3	0-0	0-0	0-1-1	2	0	3	0	0	4
at Alabama	13	0-1	0-0	0-0	0-0-0	2	0	1	0	1	0
Arkansas	9	1-1	0-0	0-0	0-0-0	2	0	0	0	0	2
at S. Carolina	17	0-2	0-0	2-2	0-3-3	2	1	2	0	1	2
LSU	9	0-1	0-0	2-2	0-0-0	0	0	2	0	0	2
Texas A&M	17	2-5	0-1	2-3	1-3-4	0	3	1	0	0	6
at Georgia	22	3-8	1-1	1-1	0-3-3	1	2	2	0	1	8
vs. Missouri	36	2-11	0-4	0-0	1-1-2	4	1	3	0	3	4
us Deinastan	10	2.5	0.1	2.2	1 2 2	-1	^	0	0	2	

Opponent	Min	FG-A	3PT-A	FT-A	O-D-T	PF	Α	TO	BS	ST	PT:
Mount St. Mary's	25	0-7	0-1	0-0	0-1-1	2	3	0	0	1	(
at MTSU	34	5-8	1-1	5-6	2-4-6	3	3	5	0	2	16
Stetson	24	3-9	0-0	0-0	1-0-1	2	4	1	0	2	- (
at Virginia	31	0-5	0-2	0-0	2-3-5	3	2	5	0	0	- (
Morehead St.	29	1-6	1-3	0-0	2-5-7	2	8	1	1	0	3
Grambling St.	20	0-1	0-1	0-0	1-0-1	1	1	2	0	4	- (
Austin Peay	28	2-8	0-1	3-4	3-6-9	0	6	0	0	1	7
Charlotte	21	1-4	0-0	1-2	1-4-5	1	3	5	1	0	3
Samford	21	4-6	0-1	1-2	1-3-4	1	5	1	0	0	9
Winthrop	26	2-5	0-1	0-0	0-3-3	0	5	0	0	2	-
Louisville	17	0-2	0-0	0-0	1-1-2	1	2	1	1	1	- (
at Cal	19	1-3	0-0	0-0	0-1-1	1	2	1	0	2	
at S. Carolina	30	4-6	1-1	4-4	0-0-0	4	1	1	0	3	13
Tennessee	24	3-6	0-1	2-2	0-1-1	3	2	2	0	1	- 1
at Alabama	34	4-6	2-3	0-0	0-2-2	2	5	0	0	2	10
at Florida	22	1-7	1-4	3-4	1-1-2	2	0	0	0	2	6
Texas A&M	23	1-2	0-0	2-2	2-0-2	0	3	0	0	2	- 4
at LSU	27	1-2	0-0	3-4	0-2-2	4	1	3	0	0	
Auburn	23	2-4	1-1	0-0	0-0-0	0	3	2	0	0	
at Missouri	37	8-14	1-2	1-2	1-4-5	3	3	2	0	0	18
Florida											
Alabama											
at Arkansas											
Miss. State											
at Ole Miss											
S. Carolina											
Georgia											
at Vandv											

2-5 0-1 2-2 1-2-3 1 0 0 0 1-4 0-2 0-0 2-1-3 0 1 0 0

at NC State





@Chazzthereal



@Chazzthereal



CHASITY PATTERSON

#15 • GUARD • JR • 5-5

HOUSTON, TEXAS/NORTH SHORE HS/TEXAS

GENERAL

The top ranked point guard in the class of 2017 according to ESPN.com and the Big 12 Preseason Freshman of the Year at Texas in 2017-18 ... Elite guard who can score multiple ways and also defend ... Fast and explosive on both ends of the court ... Will sit out the spring and fall semesters of 2019 and be eligible to compete for Kentucky after the fall semester next December ... Joined the team in December 2018 and practiced with the team in the spring of

2019-20 (JUNIOR)

Saw her first career playing time for the Wildcats at Cal, coming off the bench to play 24 minutes, scoring nine points and leading the team with four steals... Scored a career high 15 points at South Carolina and led UK with two assists and three steals... Scored a career-high 20 pointsat Florida, going 7-of-14 from the field and 3-of-7 from 3, also leading UK with four steals and two assists.

2018-19 (SOPHOMORE)

Played one game at Texas before transferring to Kentucky in January 2019.

AT TEXAS

Spent her freshman season at Texas, helping the Longhorns to the NCAA Tournament Sweet 16 by averaging 2.8 points in 7.6 minutes per game ... Played in one game during the 2018-19 season at Texas, scoring six points in nine minutes going 2-of-4 from the field and 1-of-2 from long range with two rebounds.

HIGH SCHOOL

Had an incredible high school career at North Shore High School in Houston where she finished as the school's all-time leading scorer with 3,177 points ... Participated in the 2017 McDonald's All-American Game and won the 3-point shooting contest at the event ... Was ranked as the top point guard and the fourth-best player overall in the 2017 class according to ESPN.com after averaging 28.7 points per game, 6.1 rebounds per game and 4.9 assists per game as a senior

	CAREER HIGHS
POINTS:	20 at Florida, 1/12/20
FGM:	7 AT FLORIDA, 1/12/20
FGA:	14 AT FLORIDA, 1/12/20
FTM:	4 AT SOUTH CAROLINA, 1/2/20
FTA:	4(4x) last at LSU, 1/19/20
3FGM:	3 AT FLORIDA, 1/12/20
3FGA:	7 AT FLORIDA, 1/12/20
O-REBOUNDS:	3 AT FLORIDA, 1/12/20
D-REBOUNDS:	5 vs. Northwestern State, 12/13/17
TOTAL REBOUNDS:	5(2x) last at Florida, 1/12/20
ASSISTS:	4 vs. McNeese State, 11/15/17
BLOCKS:	1(3x) last vs. Northwestern State, 12/13/17
STEALS:	4(2x) last at Florida, 1/12/20
MINUTES:	28 at Florida, 1/12/20

SEAS	ON HIGHS
POINTS:	20 AT FLORIDA, 1/12/20
FGM:	7 AT FLORIDA, 1/12/20
FGA:	14 AT FLORIDA, 1/12/20
FTM:	4 AT SOUTH CAROLINA, 1/2/20
FTA:	4(3x) last at LSU, 1/19/20
3FGM:	3 AT FLORIDA, 1/12/20
3FGA:	7 at Florida, 1/12/20
O-REBOUNDS:	3 AT FLORIDA, 1/12/20
D-REBOUNDS:	3 AT CAL, 12/21/19
TOTAL REBOUNDS:	5 AT FLORIDA, 1/12/20
ASSISTS:	2(3x) last at LSU, 1/19/20
BLOCKS:	<u> </u>
STEALS:	4(2x) last at Florida, 1/12/20
MINUTES:	28 AT FLORIDA, 1/12/20

	CAREER STATS															
Year	GP-GS	MIN	FG-FGA	PCT	3FG-FGA	PCT	FT-FTA	PCT	OFF-DEF	TOT-AVG	PF-FO	Α	то	BLK	ST	PTS-AVG
*2017-1	8 24-0	182-7.6	25-61	.410	6-27	.222	11-17	.647	2-26	28-1.2	19-0	15	14	3	5	67-2.8
*2018-1	9 1-0	9-9.0	2-4	.500	1-2	.500	1-2	.500	0-2	2-2.0	0-0	1	0	0	1	6-6.0
2019-20	9-0	178-19.8	30-73	.411	10-33	.303	15-18	.833	5-16	21-2.3	18-0	9	16	0	17	85-9.4
TOTAL	34-0	369-10.9	57-138	.413	17-62	.274	27-37	.730	7-44	51-1.5	37-0	25	30	3	23	158-4.6
* at Texa	as															

... Her senior season was full of honors as she was named a Naismith Trophy Second-Team All-American, a WBCA Coaches All-American and a semifinalist for the Naismith High School Player of the Year award ... As a junior in 2015-16, Patterson averaged 24.5 points per game, 5.4 steals per game and 4.8 assists per game ... On top of being a Texas Association of Basketball Coaches All-State selection, she was the District 21-6A Most Valuable Player and was tabbed to the all-tournament team of the state tournament ... Led her team to the state semifinals with a 36-2 overall record as a junior. In a game against West Brook her junior season, she recorded a triple-double with 24 points, 12 assists and 11 steals.

PERSONAL

Place of Birth: Houston, Texas ... Parent(s): Greg and Sonya Patterson ... Siblings: Two sisters - Destiny and Makayla; Destiny played volleyball at the University of Houston. ... Major: Media arts and studies ... Shooting Hand: Right

GAME-BY-GAME STATS

Opponent	Min	FG-A	3PT-A	FT-A	O-D-T	PF	Α	TO	BS	ST	PT:
Stetson	12	0-7	0-3	0-2	1-3-4	3	0	3	1	1	- (
McNeese State	15	3-7	0-2	0-0	0-3-3	3	4	0	0	0	
UTSA	11	5-7	1-1	2-4	0-1-1	0	2	0	0	0	1
vs. LSU	DNP										
vs WASHINGTON	11	2-3	0-1	2-2	0-2-2	0	2	0	0	0	
Louisiana Tech	10	2-2	1-1	0-0	0-1-1	1	2	2	1	1	
at Georgia	2	0-0	0-0	0-0	0-1-1	0	0	0	0	0	
at Tennessee	DNP										
Northwestern Stat	e 18	2-5	1-4	3-4	0-5-5	2	0	0	1	1	
Florida State	DNP										
at Oklahoma	2	0-0	0-0	0-0	0-0-0	0	1	0	0	1	
West Virginia	6	1-4	0-2	1-1	0-0-0	0	0	0	0	0	
Oklahoma State	DNP										
at Kansas State	4	0-1	0-1	0-0	0-1-1	0	0	2	0	0	
at TCU	DNP										
Kansas	11	1-5	0-3	0-0	0-1-1	1	0	0	0	0	
UCONN	DNP										
at Texas Tech	16	1-5	0-3	0-0	0-3-3	2	1	2	0	0	
at Baylor	DNP										
Iowa State	DNP										
at Kansas	DNP										
TCU	3	0-0	0-0	1-2	0-0-0	1	0	0	0	0	
at West Virgina	DNP										
Kansas State	4	0-0	0-0	0-0	0-0-0	0	0	0	0	1	
Texas Tech	13	3-4	1-2	0-0	0-0-0	1	0	2	0	0	
at Oklahoma State	9	2-2	0-0	0-0	0-1-1	1	2	2	0	0	
Baylor	4	0-0	0-0	0-0	0-0-0	2	0	0	0	0	
at Iowa State	1	0-0	0-0	0-0	0-0-0	0	0	0	0	0	
Oklahoma	2	0-1	0-1	0-0	0-0-0	1	0	0	0	0	
vs Iowa State	6	1-2	1-1	0-0	0-0-0	0	1	0	0	0	
vs West Virginia	4	0-1	0-1	2-2	0-0-0	0	0	0	0	0	
Maine	16	2-5	1-1	0-0	1-4-5	1	0	1	0	0	
Arizona State	2	0-0	0-0	0-0	0-0-0	0	0	0	0	0	
vs UCLA	0	0-0	0-0	0-0	0-0-0	0	0	0	0	0	

(Sophomore- 2018-19

 Opponent
 Min
 FG-A
 3PT-A
 FT-A
 O-D-T
 PF
 A
 TO
 BS
 ST PTS

 Duquesne
 9
 2-4
 1-2
 1-2
 0-2-2
 0
 1
 0
 0
 1
 6

(Junior - 2019-20)											
Opponent	Min	FG-A	3PT-A	FT-A	O-D-T	PF	Α	TO	BS	ST	PTS
Mount St. Mary's	DNP										
at MTSU	DNP										
Stetson	DNP										
at Virginia	DNP										
Morehead St.	DNP										
Grambling St.	DNP										
Austin Peay	DNP										
Charlotte	DNP										
Samford	DNP										
Winthrop	DNP										
Louisville	DNP										
at Cal	24	3-11	1-5	2-2	1-3-4	2	0	3	0	4	9
at S. Carolina	25	5-12	1-5	4-4	0-1-1	1	2	1	0	3	15
Tennessee	9	1-3	1-2	0-0	0-1-1	1	0	1	0	1	3
at Alabama	6	2-3	2-2	0-0	1-1-2	4	0	0	0	0	6
at Florida	28	7-14	3-7	3-4	3-2-5	1	2	0	0	4	20
Texas A&M	20	3-8	1-4	2-2	0-2-2	0	1	3	0	0	9
at LSU	26	1-6	0-2	2-4	0-2-2	3	2	2	0	2	4
Auburn	15	3-7	1-4	0-0	0-2-2	2	1	4	0	2	7
at Missouri	20	5-9	0-2	2-2	0-2-2	4	1	2	0	1	12
Florida											
Alabama											
at Arkansas											
Miss. State											
at Ole Miss											
S. Carolina											

		EX	TRA STATS			
	19-20	Career		19-20	Career	
Scored 10+ Points	3	4	2+ Steals	5	5	
Scored 15+ Points	2	2	Led UK in Scoring	-	-	
Scored 20+ Points	1	1	Led UK in Rebounds	-	-	
Double-figure Rebs	-	-	Led UK in Assists	3	3	
Made 3+ 3FG	1	1	Led UK in Steals	3	3	
Double-doubles	-	-	Led UK in Blocks	-	-	
3+ Assists	-	1				





@kyr.23



@kameron_roach



KAMERON ROACH

#23 • GUARD • JR • 5-6

HOPKINS, S.C./LOWER RICHLAND HS

GENERAL

Physical guard that has great court vision and a skilled passer ... Missed her senior year of high school with an injury, but performed well during summer conditioning and workouts ... Tore her Achilles towards the end of 2018-19 ... Choose Kentucky over Clemson, UNC Charlotte, Furman and South Carolina.

SEC Academic Honor Roll (2018, 2019)

20<u>19-20 (JUNIOR)</u>

Still recovering from an injury sustained at the end of 2019, but slowly getting back to full speed.

2018-19 (SOPHOMORE)

Played in 13 games averaging 4.2 minutes per game ... Saw six minutes in the season opener vs. Alabama State with three steals, four rebounds and reported her first 3 in a game ... Played five minutes vs. Southern, recorded two points on her only attempt and added a rebound ... Recorded seven minutes vs. High Point, tallied one rebound, one assist and one steal ... Saw eight minutes vs. Morehead State and charted three rebounds ... Played seven minutes vs. WCU, scored two points, charted one rebound and an assist.

2017-18 (FRESHMAN)

Played in 15 games during the season averaging 7.3 minutes per game ... Saw a season-high 16 minutes against Sacramento State with three assists, one steal and six points going 4-of-4 from the charity stripe ... Had four points on 2-of-2 shooting and added two defensive boards in nine minutes vs. Gardner-Webb. ... Also had four points against Evansville and Miami (Fla.).

HIGH SCHOOL

A four-year letterwinner and two-year starter for Lower Richland High School under head coach Deborah Wardlaw, helping the Diamond Hornets to a 26-0 record in 2012-13 and a regional and state championship ... Averaged over 10 points with 2.2 rebounds, 2.9 assists, and 2.9 steals per game as a junior, helping the team to the state playoffs where she scored 16 points in the

	CAREER HIGHS
POINTS:	6 vs. Sacramento St., 11/10/17
FGM:	2(3x) last at Miami, 12/10/17
FGA:	6(2x) last vs. Alabama St., 11/07/18
FTM:	4 vs. Sacramento St., 11/10/17
FTA:	4 vs. Sacramento St., 11/10/17
3FGM:	1 vs. Alabama St., 11/07/18
3FGA:	2(2x) last vs. Alabama St., 11/07/18
O-REBOUNDS:	2 vs. Alabama St., 11/07/18
D-REBOUNDS:	2(3x) last vs. Alabama St., 11/07/18
TOTAL REBOUNDS:	4 vs. Alabama St., 11/07/18
ASSISTS:	3 vs. Sacramento St., 11/10/17
Вьоскя:	1 vs. Sacramento St., 11/10/17
STEALS:	3 vs. Alabama St., 11/07/18
MINUTES:	16 vs. Sacramento St., 11/10/17

SEASON HIGHS
POINTS: -
FGM:
<u>FGA: -</u>
FTM: -
FTA:
<u>3FGM: -</u>
<u>3FGA: -</u>
O-REBOUNDS: -
D-REBOUNDS: -
TOTAL REBOUNDS: -
ASSISTS: -
BLOCKS: -
Steals: -
MINUTES: -

	CAREER STATS															
Year	GP-GS	MIN	FG-FGA	PCT	3FG-FGA	PCT	FT-FTA	PCT	OFF-DEF	TOT-AVG	PF-FO	Α	то	BLK	ST	PTS-AVG
2017-18	15-0	109-7.3	10-26	.385	0-4	.000	4-4	1.000	1-6	7-0.5	13-0	4	15	1	3	24-1.6
2018-19	13-0	54-4.2	4-19	.211	1-2	.500	1-2	.500	5-5	10-0.8	8-0	5	7	0	5	10-0.8
2019-20	0-0	0-0	0-0	.000	0-0	.000	0-0	.000	0-0	0-0	0-0	0	0	0	0	0-0
TOTAL	28-0	163-5.8	14-45	.311	1-6	.167	5-6	.833	6-11	17-0.6	21-0	9	22	1	8	34-1.2

team's first-round win ... Had 11.5 points, 2.2 rebounds, 3.7 assists and 2.1 steals per game as a sophomore, earning South Carolina Basketball Coaches Association All-State and All-Region honors ... Strong shooter that hit 41 percent from the field as a sophomore and 45 percent from the field as a junior ... Also played for Lower Richland's varsity team as a freshman and eighth grader, averaging 6.4 points, 2.5 steals and 2.3 assists per game as a freshman and 4.3 points, 1.6 steals and 1.6 assists per game as an eighth grader ... Named a 2017 McDonald's All-America nominee ... Was a four-star prospect according to ProspectsNation.com and three-star guard by ESPN.com ... Tabbed as the 87th best prospect overall and 22nd best guard in the class by ProspectsNation.com and the 23rd best guard by ESPN.com ... Played on the AAU circuit for Arne Morris and the Carolina Flames ... Participated in 2016 USA Basketball Women's U17 World Championship Team Trials ... Also played tennis and ran track in high school ... Very active outside of sports as a member of the student council, Fellowship of Christian Athletes, National Honor Society, National Technical Honor Society and Future Business Leaders of America ... Was tabbed a high school scholar and Urban League academic honoree ... Won her high school poetry contest in honor of Black History Month.

PERSONAL

Place of Birth: Hopkins, S.C. ... Parent(s): Kendrick Roach, Sr. and Yolande Roach ... Siblings: One brother, Kendrick Roach, Jr. ... Major: Kinesiology and Health Promotion ... Shooting Hand: Right ... Father, Kendrick, ran track at Clemson and brother, Kendrick, Jr., played football at Charleston Southern.

EXTRA STATS ... 19-20 Career 19-20 Career Scored 10+ Points 2+ Steals Scored 15+ Points Led UK in Scoring Scored 20+ Points Led UK in Rebounds Made 3+ 3FG Led UK in Assists 1 Double-figure Rebs Led UK in Steals 1 Double-doubles Led UK in Blocks 3+ Assists

					ME		_	ш.	_	<u> </u>	2
(Freshman - 2017 Opponent	-18) Min	EG A	3PT-A	ET A	O-D-T	PF	Α	то	BS	ст	PT:
Sacramento St.	16	1-5	0-0	4-4	1-1-2	0	3	2	1	1	
Gardner-Webb	9	2-2	0-0	0-0	0-2-2	1	0	2	0	0	
at Montana	4	0-0	0-0	0-0	0-0-0	1	0	- 0	0	0	_
at Washington St.		0.0	0.0	0.0	0.0.0		_			_	
Morehead St.	14	1-3	0-0	0-0	0-0-0	2	0	1	0	0	
Marshall	6	0-0	0-0	0-0	0-1-1	0	1	0	0	0	
at Baylor	DNP	0.0	0.0	0.0	0-1-1						
Tennessee Tech	14	1-6	0-2	0-0	0-2-2	3	0	1	0	1	
Evansville	11	2-3	0-0	0-0	0-0-0	2	0	0	0	1	
at FGCU	DNP	2-3	0.0	0.0	0.0.0						_
at Miami (Fla.)	15	2-4	0-1	0-0	0-0-0	0	0	4	0	0	_
Louisville	DNP	2-4	0-1	0-0	0-0-0	-	-	-	-	- 0	_
California	8	0-1	0-0	0-0	0-0-0	1	0	0	0	0	-
at MTSU	1	0-0	0-0	0-0	0-0-0	1	0	0	0	0	
Tennessee	DNP	0-0	0-0	0-0	0-0-0		-	- 0	- 0	- 0	
at TAMU	DNP						_			_	_
Georgia	DNP					_	_		_	_	_
at Florida	DNP					_	_		_	_	_
at Vanderbilt	4	1-1	0-0	0-0	0.0.0	0	0	2	0	0	
South Carolina	DNP	1-1	0-0	0-0	0-0-0	U	U		U	U	
	2	0-0	0-0	0.0	0.0.0	_	0	0	0	0	- (
Alabama	DNP	0-0	0-0	0-0	0-0-0	0	U	U	U	U	- (
at Arkansas	2	0-0		0.0	0.0.0	-	_	-	_	_	
Auburn LSU	DNP	0-0	0-0	0-0	0-0-0	1	0	1	0	0	(
							_			_	_
at Missouri	DNP										
at Mississippi St.	DNP					_	_	_	_	_	_
Arkansas	2	0-0	0-0	0-0	0-0-0	1	0	0	0	0	(
at South Carolina	DNP										
at Ole Miss	DNP					_	_		_	_	_
Mississippi St.	1	0-0	0-0	0-0	0-0-0	0	0	1	0	0	(
vs. Alabama	DNP										
vs. Miss. State	DNP										_
(Sophomore - 201 Opponent	.8-19) Min	FG-A	3PT-A	FT-A	O-D-T	PF	А	то	BS	ST	PT:
Alabama State	6	1-6	1-2	1-2	2-2-4	1	1	1	0	3	- 4
Southern	5	1-1	0-0	0-0	0-1-1	0	0	0	0	0	- 2
Virginia	DNP										_
Hight Point	7	0-1	0-0	0-0	0-1-1	3	1	0	0	1	(
vs. USF	2	0-0	0-0	0-0	0-0-0	0	0	0	0	0	
vs. UCLA	DNP	- 0 0		- 0 0	000	_	Ť		_	_	`
vs. UNC	DNP						_			_	_
Morehead St.	8	0-3	0-0	0-0	1-0-1	1	0	3	0	0	-
Rhode Island	3	0-1	0-0	0-0	1-0-1	0	0	0	0	0	_
at Louisville	DNP	0.1	0.0	0.0	1-0-1	-			-		
MTSU	1	0-0	0-0	0-0	0-0-0	1	0	0	0	0	-
W. Carolina	7	1-3	0-0	0-0	0-0-0	1	1	1	0	0	_
					O-T-T	1	1	1	U	U	- 4
			0.0	0.0	0.0.0	0	0	- 1	0	- 1	_
Murray St. Sacred Heart	4 2	0-1	0-0	0-0	0-0-0	0	0	1	0	1	(

vs. USF	2	0-0	0-0	0-0	0-0-0	0	0	0	0	0	0
vs. UCLA	DNP										
vs. UNC	DNP										
Morehead St.	8	0-3	0-0	0-0	1-0-1	1	0	3	0	0	0
Rhode Island	3	0-1	0-0	0-0	1-0-1	0	0	0	0	0	0
at Louisville	DNP										
MTSU	1	0-0	0-0	0-0	0-0-0	1	0	0	0	0	0
W. Carolina	7	1-3	0-0	0-0	0-1-1	1	1	1	0	0	0
Murray St.	4	0-1	0-0	0-0	0-0-0	0	0	1	0	1	
Sacred Heart	2	0-0	0-0	0-0	0-0-0	0	0	0	0	0	0
Vanderbilt	2	0-1	0-0	0-0	1-0-1	0	0	1	0	0	0
at Miss. St.	DNP										
at Tennessee	DNP										
Ole Miss	5	0-1	0-0	0-0	0-0-0	0	2	0	0	0	0
at LSU	2	1-1	0-0	0-0	0-0-0	1	0	0	0	0	2
Missouri	DNP										
at Texas A&M	DNP										
S. Carolina	DNP										
Florida	DNP										
at Auburn	DNP										
at Alabama	DNP										
Arkansas	DNP										
at S. Carolina	DNP										
LSU	DNP										
Texas A&M	DNP										
at Georgia	DNP										
vs. Missouri	DNP										
vs. Princeton	DNP										
at NC State	DNP										
(Junior - 2019-2	0)										

(Julior - 2013-20)											
Opponent	Min	FG-A	3PT-A	FT-A	O-D-T	PF	Α	TO	BS	ST	PTS
Mount St. Mary's	DNP										
at MTSU	DNP										
Stetson	DNP										
at Virginia	DNP										
Morehead St.	DNP										
Grambling St.	DNP										
Austin Peay	DNP										
Charlotte	DNP										
Samford	DNP										
Winthrop	DNP										
Louisville	DNP										
at Cal	DNP										
at S. Carolina	DNP										
Tennessee	DNP										
at Alabama	DNP										
at Florida	DNP										
Texas A&M	DNP										
at LSU	DNP										
Auburn	DNP										
at Missouri	DNP										
Florida											
Alabama											
at Arkansas											
Miss. State											
at Ole Miss											
S. Carolina											
Georgia											
at Vandy											





@jkr_



@jaida_roper



JAIDA ROPER

#32 • GUARD • SR • 5-6

MEMPHIS, TENN./HOUSTON HS

GENERAL

Very athletic and fast guard who contributed right away in her first year on campus ... Loves to push the tempo and play in transition ... Always looking for the open teammate, but can score as well ... Incredible interior passer ... One of the more vocal players on the team that is a big/fun personality in the locker room.

SEC Academic Honor Roll (2017, 2018, 2019)

2019-20 (SENIOR)

In season opener against Mount St. Mary's, scored 13 points going 3-of-3 from the field, 1-of-1 from the 3 and 6-of-8 from the line... Recorded a career-high eight assists against Stetson, including tying a career-high four steals... Scored 10 points against Grambling State, adding seven assists and three steals... Posted 10 points against Austin Peay, dishing out four assists... Scored 10 points against Austin Peay, adding four steals... Led the team with seven assists against Samford... Led UK in points for the first time in her career against Winthrop, doubling her career high to score 30 points on 12-of-13 FG, including 3-of-4 3FG, which is the third-best FG percentage by a player in a single game in program history, added four assists and two steals.

2018-19 (JUNIOR)

Played in all 33 of the team's games with two starts averaging 20.8 minutes per game ... Averaged 6.8 points per game finishing second on the team with 77 assists ... Also added 27 steals and 1.9 rebounds per game ... Hit 39.7 percent from the field, 34.6 percent from long range and 83.1 percent from the free-throw line ... Scored 10 or more points in eight games with one 15+ point performance ... Had three or more assists in 11 games and two or steals in six games ... Led UK in assists nine times during the year ... Hit at least one three in 20 of her 33 games played and had at least one assist in 29 games ... Led Kentucky in assists with six in season opener vs. Alabama State, scoring eight points with four steals in 22 minutes ... Played 24 minutes vs. USF in first game of Paradise Jam, scoring 13 points on 5-of-9 shooting with two 3s ... In second game of Paradise Jam vs. UCLA she went 3-of-4 from long range for nine points ... Shined vs. Murray State scoring a career-high 15 points on 5-of-8 shooting and led UK with six assists ...

	CAREER HIGHS
POINTS:	30 vs. Winthrop, 12/11/19
FGM:	12 vs. Winthrop, 12/11/19
FGA:	13 vs. Winthrop, 12/11/19
FTM:	10 vs. MSU, 11/28/18
FTA:	10 vs. MSU, 11/28/18
3FGM:	3(3x) LAST VS. WINTHROP, 12/11/19
3FGA:	5(2x) last vs. Grambling State, 11/26/19
O-REBOUNDS:	3(4x) LAST VS. AUBURN, 1/27/20
D-REBOUNDS:	6 vs. Samford, 12/08/19
TOTAL REBOUNDS:	6(2x) last vs. Samford, 12/08/19
ASSISTS:	8 vs. Stetson, 11/13/19
BLOCKS:	2 vs. Marshall, 11/26/17
STEALS:	4(3x) last vs. Stetson, 11/13/19
MINUTES:	33 AT LSU, 01/17/19

	SEASON HIGHS
POINTS:	30 vs. Winthrop, 12/11/19
FGM:	12 vs. Winthrop, 12/11/19
FGA:	13 vs. Winthrop, 12/11/19
FTM:	6 vs. Mount St. Mary's, 11/05/19
FTA:	8 vs. Mount St. Mary's, 11/05/19
3FGM:	3 vs. Winthrop, 12/11/19
3FGA:	5 vs. Grambling State, 11/26/19
O-REBOUNDS:	3(2x) LAST VS. AUBURN, 1/27/20
D-REBOUNDS:	6 vs. Samford, 12/08/19
TOTAL REBOUNDS:	6 vs. Samford, 12/08/19
ASSISTS:	8 vs. Stetson, 11/13/19
Вьоскя:	<u> </u>
STEALS:	4 vs. Stetson, 11/13/19
MINUTES:	31 at Virginia, 11/16/19

	CAREER STATS															
Year	GP-GS	MIN	FG-FGA	PCT	3FG-FGA	PCT	FT-FTA	PCT	OFF-DEF	TOT-AVG	PF-FO	Α	то	BLK	ST	PTS-AVG
2016-17	32-2	385-12.0	28-88	.318	10-32	.313	17-21	.810	11-18	29-0.9	35-0	39	29	1	12	83-2.6
2017-18	30-2	538-17.9	49-135	.363	15-41	.366	33-50	.660	10-45	55-1.8	49-1	57	46	7	16	146-4.9
2018-19	33-2	685-20.8	69-174	.397	27-78	.346	59-71	.831	20-42	62-1.9	58-1	77	42	1	27	224-6.8
2019-20	20-9	490-24.5	48-116	.414	13-39	.333	31-45	.689	18-32	50-2.5	39-2	65	38	0	23	140-7.0
TOTAL	115-15	2098-18.2	194-513	.378	65-190	.342	140-187	.749	59-137	196-1.7	181-4	238	155	9	78	593-5.2

Played an instrumental role in win at Tennessee, scoring 10 points, including a 3 in the final minute to stretch Kentucky's lead by five ... Scored eight of Kentucky's last nine points in the game and led Wildcats with three assists ... Made her second start of the season at LSU, adding a valuable statline with 10 points, three assists, two steals and a rebound ... Huge minutes vs. Princeton in the NCAA Tournament playing 30 minutes with seven points, one 3, three rebounds, five assists and two steals.

2017-18 (SOPHOMORE)

Played in 30 games with two starts ... Averaged 17.9 minutes per game ... Posted 4.9 points per game and finished second on the team with 57 assists during the year ... Hit 36.6 percent from long range ... Scored 10 or more points in six games ... Led Kentucky in rebounding once with a career-high six rebounds at Florida ... Paced the Wildcats in assists seven times and in steals four times ... Set career highs during the season in points scored, field-goals made, free-throws made, 3-pointers made, offensive rebounds, defensive rebounds, total rebounds, assists, blocks, steals and minutes ... Started the season by setting back-to-back-to-back career-high scoring performances with nine points against Sacramento State and 10 points vs. Gardner-Webb before 14 at Montana ... Added five rebounds and three assists against Montana ... Dished out five assists against Marshall with five rebounds ... Had back-to-back games with six assists against Tennessee Tech and Evansville adding 10 points against the Aces with twp rebounds ... Had two or more assists in 18 games ... Played a career-high 32 minutes vs. Georgia with eight points.

2016-17 (FRESHMAN)

Played in 32 of the team's 33 games with two starts ... Averaged 12.0 minutes per game, 2.6 points per game and 1.2 assists per game with 12 steals ... First career start came against Radford when she played a season-best 25 minutes, scoring two points with four assists ... Also started against Washington State ... Showed her ability as an interior passer with three or more assists in five games, while leading Kentucky in assists three times ... Career-high eight points against Georgia, going 2-for-3 from long range with one assist ... Followed that performance with six points against Arkansas, hitting two 3s ... Scored seven points four times, including seven points and five assists against Ole Miss and seven points and four assists against Georgia ... Had a season-best six assists against New Hampshire.

HIGH SCHOOL

A four-star prospect according ProspectsNation.com and three-star guard according to ESPN. com ... Earned high praise for her performance in the 2015 EBA Super 64 Camp, as ProspectsNation.com listed her strengths as slasher, distributor and coachable ... Played in the Basketball Coach Association of Tennessee East-West All-Star game in 2016 ... Shined in her team's 15-AAA championship game last season, scoring 22 points to earn the tournament most valuable player award ... Scored over 1,500 career points for Houston High School under head coach Chad Becker ... Averaged 13.2 points per game, 5.2 assists per game, 4.1 rebounds per game and 2.8 steals per game her senior season ... The Commercial Appeal Best of Preps Class AAA honors fourth straight seasons ... Helped Houston High School to several championships ... As a sophomore, she led the team to the Division I Class AAA State Tournament, where she posted a team-high nine points in the team's loss to Blackman ... Was named the district most valuable player as a sophomore as Houston High finished with a 26-8 record and won a district and regional championship ... Was one of 17 Class AAA players to be named to the Tennessee Sports Writers Association All-State Team her sophomore year ... Averaged 17.8 points per game, 5.7 assists per game, 3.9 steals per game and 3.6 rebounds per game, shooting 40 percent from 3-point land as a sophomore Was named to the all-region tournament team her junior and sophomore seasons.

PERSONAL

Place of Birth: Chicago, Ill. ... Parent(s): John and Kina Roper ... Siblings: One brother (John) ... Major: Psychology ... Shooting Hand: Right

EXTRA STATS												
	19-20	Career		19-20	Career							
Scored 10+ Points	6	20	3+ Assists	12	32							
Scored 15+ Points	1	2	2+ Steals	7	16							
Scored 20+ Points	1	1	Led UK in Scoring	1	1							
Scored 25+ Points	1	1	Led UK in Rebounds	1	2							
Scored 30+ Points	1	1	Led UK in Assists	7	26							
Made 3+ 3FG	1	3	Led UK in Steals	2	8							
Double-figure Rebs	-	-	Led UK in Blocks	-	5							
Double-doubles	-	-										

GAME-BY-GAME STATS

(Freshman - 2016	-17)										
Opponent	Min	FG-A	3PT-A		O-D-T	PF	Α	TO	BS		
Miami (Fla.)	4	0-0	0-0	0-0	0-0-0	0	1	1	0	0	0
Albany	14	0-2	0-0	0-0	0-0-0	1	1	1	0	1	0
New Hampshire	21	1-5	0-0	0-0	0-1-1	0	6	1	0	0	2
at Colorado	10	1-3	0-1	2-2	0-1-1	2	0	3	0	0	4
MSU	9	0-2	0-0	2-4	0-0-0	1	0	3	0	0	2
Samford	4	0-0	0-0	0-0	0-0-0	1	0	0	0	0	0
Oklahoma	2	0-0	0-0	0-0	0-0-0	0	0	0	0	0	0
at Louisville	DNP										
MTSU	18	2-3	0-0	3-4	1-2-3	1	3	1	0	0	7
Arizona St.	5	0-1	0-0	0-0	0-0-0	0	0	0	0	1	0
Radford	25	1-5	0-2	0-0	0-1-1	1	4	2	0	2	2
Washington St.	16	0-0	0-0	0-0	0-0-0	2	1	2	0	1	0
at Duke	6	1-2	0-1	0-0	0-0-0	1	0	0	0	1	2
at Tennessee	9	1-3	0-1	0-0	0-0-0	2	1	1	0	0	2
Mizzou	21	2-7	1-3	0-0	1-2-3	1	2	1	0	0	5
TAMU	11	1-3	0-1	0-0	1-0-1	0	0	2	0	1	2
at Alabama	16	1-6	0-2	0-0	1-1-2	2	1	0	0	0	2
Georgia	24	2-4	1-1	2-2	0-2-2	2	4	1	0	0	7
at LSU	16	2-5	1-2	0-0	3-0-3	0	1	3	0	0	5
at Auburn	9	0-2	0-2	0-0	0-1-1	1	1	3	0	0	0
Ole Miss	18	2-4	1-1	2-2	1-0-1	4	5	1	0	0	7
at Mizzou	16	2-4	1-2	2-2	2-1-3	2	0	0	0	1	7
USC	13	0-1	0-1	1-2	0-1-1	1	1	1	0	1	1
Vandy	10	0-4	0-2	0-0	0-0-0	0	0	0	1	2	0
at Georgia	14	3-5	2-3	0-0	0-1-1	0	1	0	0	0	8
at Arkansas	7	2-2	2-2	0-0	0-0-0	0	0	0	0	0	6
Florida	12	1-2	1-1	2-2	0-0-0	3	0	1	0	0	5
Miss. St.	17	2-6	0-1	0-0	1-2-3	2	1	1	0	0	4
at USC	9	1-4	0-1	1-1	0-0-0	1	1	0	0	0	3
vs. Alabama	6	0-1	0-0	0-0	0-0-0	1	0	0	0	0	0
vs. USC	15	0-1	0-1	0-0	0-1-1	1	2	0	0	1	0
Belmont	5	0-0	0-0	0-0	0-1-1	1	1	0	0	0	0
Ohio State	3	0-1	0-1	0-0	0-0-0	1	1	0	0	0	0
(Sophomore - 20:											
Onnonent	B dia	FC A	2DT A	FT A	O D T	DE	^	TO	DC	СТ	DTC

(Sophomore - 201											
Opponent	Min	FG-A	3PT-A		O-D-T	PF	Α	TO	BS	ST	PTS
Sacramento St.	21	3-6	1-2	2-2	2-0-2	2	3	1	1	0	9
Gardner-Webb	25	5-5	0-0	0-0	0-1-1	3	2	0	0	0	10
at Montana	26	5-10	1-5	3-3	1-4-5	1	3	3	0	1	14
at Washington St.	21	1-6	0-1	2-3	2-1-3	1	2	2	1	0	4
Morehead St.	25	3-6	0-1	4-7	0-2-2	4	3	2	0	1	10
Marshall	22	0-5	0-1	1-2	0-5-5	0	5	1	2	0	1
at Baylor	24	4-7	3-4	1-4	0-0-0	0	1	1	0	1	12
Tennessee Tech	24	1-5	1-3	4-6	1-3-4	3	6	2	1	1	7
Evansville	23	4-8	0-1	2-5	1-1-2	3	6	1	1	1	10
at FGCU	29	5-8	1-1	0-0	1-3-4	3	2	5	0	2	11
at Miami (Fla.)	DNP										
Louisville	24	3-5	1-2	2-2	0-1-1	2	2	3	0	0	9
California	25	2-10	1-2	1-2	0-1-1	2	2	3	0	2	6
at Middle Tenn.	21	1-3	1-2	1-2	0-1-1	1	1	3	0	1	4
Tennessee	32	2-7	1-4	0-0	0-4-4	4	2	2	0	1	5
at TAMU	5	1-3	1-1	0-0	0-0-0	2	1	0	0	0	3
Georgia	32	2-6	0-1	4-4	0-4-4	5	0	2	0	1	8
at Florida	24	1-7	1-2	0-0	1-5-6	1	1	2	0	0	3
at Vanderbilt	18	0-4	0-0	3-4	0-2-2	0	2	1	0	1	3
South Carolina	12	1-1	0-0	0-0	0-0-0	1	3	1	0	0	2
Alabama	12	1-3	0-1	0-0	0-0-0	0	2	3	0	1	2
at Arkansas	14	1-2	0-0	3-4	0-2-2	2	2	1	0	1	5
Auburn	7	0-2	0-0	0-0	0-0-0	0	2	0	0	1	0
LSU	DNP										
at Missouri	8	0-2	0-1	0-0	0-0-0	0	0	0	0	0	0
at Mississippi St.	11	1-1	1-1	0-0	1-1-2	2	2	1	0	0	3
Arkansas	13	1-4	0-1	0-0	0-1-1	1	1	0	0	0	2
at South Carolina	6	0-0	0-0	0-0	0-2-2	1	1	3	0	0	0

(Junior - 2018-19)											
Opponent	Min	FG-A			O-D-T	PF	Α	TO	BS	ST	PTS
Alabama State	22	3-6	1-3	1-2	1-2-3	0	6	2	0	4	8
Southern	18	3-6	2-3	0-0	0-2-2	1	2	0	0	0	8
Virginia	19	4-7	1-2	2-2	0-0-0	1	3	1	0	0	11
Hight Point	23	1-6	1-2	0-0	0-1-1	1	2	2	`1	0	3
vs. USF	24	5-9	2-3	1-1	1-2-3	2	2	0	0	0	13
vs. UCLA	26	3-5	3-4	0-0	0-0-0	4	1	0	0	1	9
vs. UNC	17	1-4	1-2	3-4	0-1-1	4	0	1	0	1	6
Morehead St.	26	2-8	0-4	10-10	2-2-4	3	1	3	0	2	14
Rhode Island	20	0-5	0-0	4-5	3-0-3	1	3	0	0	0	4
at Louisville	11	2-3	1-2	0-1	0-2-2	3	0	1	0	0	5
MTSU	17	2-3	0-0	2-2	0-1-1	2	1	4	0	0	6
W. Carolina	23	5-8	2-4	0-0	1-2-3	1	7	1	0	1	12
Murray St.	23	5-8	1-4	4-5	0-2-2	1	6	0	0	1	15
Sacred Heart	25	5-8	2-4	0-0	1-2-3	2	5	3	0	1	12
Vanderbilt	24	2-6	1-4	3-4	0-2-2	2	5	2	0	1	8
at Miss. St.	22	2-5	1-4	0-0	0-0-0	3	1	4	0	0	5
at Tennessee	27	3-8	1-3	3-4	1-0-1	3	3	4	0	1	10
Ole Miss	25	1-3	0-2	5-7	0-1-1	4	4	3	0	1	7
at LSU	33	4-9	0-3	2-2	0-1-1	1	3	4	0	2	10
Missouri	18	1-5	1-3	0-0	2-0-2	1	0	0	0	0	3
at Texas A&M	19	1-5	0-1	0-0	2-3-5	3	1	1	0	2	2
S. Carolina	20	1-6	1-2	2-2	3-2-5	2	1	0	0	0	5
Florida	18	1-6	0-2	3-3	1-1-2	0	1	0	0	0	5
at Auburn	17	0-2	0-2	4-5	0-1-1	0	1	1	0	0	4
at Alabama	12	2-3	0-0	0-0	0-0-0	0	3	0	0	1	4
Arkansas	14	1-2	0-0	2-4	0-0-0	1	1	0	0	0	4
at S. Carolina	11	1-1	0-0	0-0	0-3-3	0	1	2	0	0	2
LSU	16	0-1	0-0	0-0	0-3-3	3	2	0	0	0	0
Texas A&M	16	2-6	1-4	0-0	1-1-2	0	0	0	0	1	5
at Georgia	26	2-6	2-3	2-2	0-1-1	1	3	2	0	4	8
vs. Missouri	16	1-4	0-1	2-2	0-1-1	5	2	1	0	1	4
vs. Princeton	30	2-5	1-3	2-2	0-3-3	1	5	0	0	2	7
at NC State	27	1-5	1-4	2-2	1-0-1	2	1	0	0	0	5

(Senior - 2019-20)											
Opponent	Min	FG-A	3PT-A	FT-A	O-D-T	PF	Α	TO	BS	ST	PTS
Mount St. Mary's	23	3-3	1-1	6-8	0-1-1	1	2	2	0	2	13
at MTSU	18	2-7	0-2	1-2	2-2-4	0	2	3	0	0	5
Stetson	26	0-7	0-3	0-0	0-4-4	0	8	5	0	4	0
at Virginia	31	2-10	0-3	0-1	0-3-3	3	1	2	0	0	4
Morehead St.	24	3-9	1-3	0-0	1-0-1	4	4	0	0	0	7
Grambling St.	27	4-8	2-5	0-0	0-2-2	1	7	1	0	3	10
Austin Peay	23	4-4	1-1	1-3	0-1-1	1	4	3	0	1	10
Charlotte	23	2-6	1-4	5-6	0-2-2	0	4	1	0	0	10
Samford	28	1-4	1-3	0-0	0-6-6	1	7	1	0	1	3
Winthrop	28	12-13	3-4	3-6	2-1-3	2	4	2	0	2	30
Louisville	28	1-3	0-0	2-3	0-1-1	2	3	1	0	0	4
at Cal	17	2-3	0-0	2-2	1-0-1	5	3	0	0	1	6
at S. Carolina	25	2-4	0-0	3-4	0-1-1	3	0	3	0	1	7
Tennessee	29	1-7	0-2	0-0	0-1-1	3	3	3	0	0	2
at Alabama	17	0-2	0-1	1-2	2-2-4	1	2	1	0	1	1
at Florida	20	1-5	0-2	0-0	2-0-2	1	2	1	0	2	2
Texas A&M	22	2-4	1-1	0-0	1-1-2	3	2	0	0	0	5
at LSU	25	2-7	1-2	5-6	3-0-3	5	0	1	0	0	10
Auburn	26	1-5	0-1	2-2	3-1-4	0	4	4	0	3	13
at Missouri	21	3-5	1-1	0-0	1-3-4	3	3	4	0	2	7
Florida											
Alabama											
at Arkansas											
Miss. State											
at Ole Miss											
S. Carolina											
Georgia											

at Vandy







TATYANA WYATT

#14 • FORWARD • JR • 6-2

COLUMBUS, GA./COLUMBUS HS

GENERAL

Explosive athlete that was a star volleyball player and won a volleyball and basketball state championship in high school ... Very versatile player that can play outside the post and is very physical when she plays in the post ... Won a state championship in basketball her senior year by hitting a 3 late in overtime coming out of the post position ... Chose Kentucky over Georgetown, Vanderbilt and North Carolina.

SEC Academic Honor Roll (2018, 2019)

2019-20 (JUNIOR)

In season opener against Mount St. Mary's, scored 10 points and added five rebounds ... Has started both games and had five rebounds in each of the first two games... Scored nine points and 10 rebounds, adding a block, against Stetson... Recorded 10 points and led Kentucky with eight rebounds against Morehead State... Posted nine points with five rebounds against Austin Peay... Scored 10 points and six rebounds against Winthrop, and went 2-of-2 from long range... Scored 12 points with five rebounds against Louisville, went 2-of-3 from long range... Led Kentucky with eight rebounds at Cal.

2018-19 (SOPHOMORE)

Played and started 32 of the Wildcats' 33 games averaging 20.2 minutes per game ... Posted 6.9 points per game with 3.8 rebounds per game ... Added 38 assists, 17 blocks and 16 steals ... Had 10 or more points in eight games and 15 or more points in two games ... Led UK in scoring once during the year, scoring 17 points at Georgia, while she led UK in rebounding three times and in blocks eight times ... Had five or more rebounds in 13 games including accomplishing the feat in four of her last six games ... Hit nine 3s during the year and shot 40.6 percent from the field overall ... Shined vs. WCU, playing 20 minutes with 16 points on 8-of-10 from the field and six rebounds ... Added to Kentucky's rebounding success vs. Sacred Heart, charting seven boards, while also posting five points and two blocks ... Contributed nine points and a 3 on her only attempt at LSU adding three rebounds and a block ... Scored in double figures vs. LSU with 12 points adding five defensive rebounds and two blocks ... Followed with 10 points vs. Texas A&M

	CAREER HIGHS
POINTS:	20 vs. Evansville, 12/05/17
FGM:	8(2x) last vs. WCU, 12/18/18
FGA:	15 vs. Missouri, 03/08/19
FTM:	5(2x) LAST at Georgia, 03/03/19
FTA:	8 vs. MTSU, 12/15/18
3FGM:	3 vs. Arkansas, 02/15/18
3FGA:	4 at Miami, 12/10/17
O-REBOUNDS:	8 vs. Evansville, 12/05/17
D-REBOUNDS:	6(2x) last vs. Morehead, 11/21/19
TOTAL REBOUNDS:	10(2x) LAST VS. STETSON, 11/13/19
ASSISTS:	2(2x) last at Louisville, 12/10/18
BLOCKS:	3 vs. Tennessee Tech, 12/03/17
STEALS:	3 AT CAL, 12/21/19
MINUTES:	33(2x) vs. Missouri, 03/08/19

	SEASON HIGHS
POINTS:	12 vs. Louisville, 12/15/19
FGM:	5(2x) last vs. Louisville, 12/15/19
FGA:	13 vs. Stetson, 11/13/19
FTM:	3(2x) last vs. Grambling State, 11/26/19
FTA:	4 AT CAL, 12/21/19
3FGM:	2(2x) last vs. Louisville, 12/15/19
3FGA:	3(2x) last at Alabama, 1/9/20
O-REBOUNDS:	6 vs. Stetson, 11/13/19
D-REBOUNDS:	6 vs. Morehead, 11/21/19
TOTAL REBOUNDS:	10 vs. Stetson, 11/13/19
ASSISTS:	1(4x) last at South Carolina, 1/2/20
BLOCKS:	1(6x) last at Alabama, 1/9/20
STEALS:	3 AT CAL, 12/21/19
MINUTES:	28 vs. Louisville, 12/15/19

							CARE	ER S	STATS							
Year	GP-GS	MIN	FG-FGA	PCT	3FG-FGA	PCT	FT-FTA	PCT	OFF-DEF	TOT-AVG	PF-FO	Α	то	BLK	ST	PTS-AVG
2017-18	24-4	404-16.8	57-135	.422	15-46	.326	30-43	.698	35-48	83-3.5	49-1	7	21	8	8	159-6.6
2018-19	32-32	645-20.2	82-202	.406	9-32	.281	48-72	.667	49-73	122-3.8	99-4	5	38	17	16	221-6.9
2019-20	19-19	339-17.8	39-110	.355	8-17	.471	11-21	.524	34-50	84-4.4	44-2	4	23	6	6	97-5.1
TOTAL	75-55	1388-18.5	178-447	.398	32-95	.337	89-136	.654	118-171	289-3.9	192-7	16	82	31	30	477-6.4

marking back-to-back double-figure games for the first time this season ... Led UK in scoring at Georgia with 17 points, the only Wildcat in doubles figures ... Had UK's only block in the game and grabbed four rebounds ... Had 12 points going 4-of-4 from the field against Princeton in the NCAA Tournament with five boards.

2017-18 (FRESHMAN)

Missed eight games due to injury during the season but played in 24 games with four starts throughout the season ... Averaged 6.6 points and 3.5 rebounds per game ... Shot 42.2 percent from the field and 32.6 percent from long range hitting 15 3-pointers ... Scored 10 or more points seven times leading Kentucky in scoring once ... Led UK in rebounding four times, in steals once and in blocks twice ... Had five or more rebounds seven times Started the year with 13 points on 5-of-6 shooting against Sacrament State ... Had 12 points against Tennessee Tech with three blocks and two assists ... Recorded her first career double-double against Evansville with 20 points and 10 rebounds, which was the first 20-10 game of the year for UK ... Had 11 points in her first career start at FGCU ... Made her third career start at Florida, adding six points and a career-high six defensive rebounds ... Came off the bench to score 11 points and hit a season-best three 3s against Arkansas with all three 3s coming in the second half after the Razor-backs had tied the game ... Hit a 3 in 11 games and scored at least one point in every game she played but one.

HIGH SCHOOL

A four-year starter for the Columbus High School, leading the Blue Devils to four straight 20-win seasons ... Scored 27 points and hit a buzzer-beating 3 to lift Columbus to the Class AAAA State Championship as a senior ... Averaged 22.2 points per game, 6.7 rebounds per game, 1.0 assists per game, 2.0 steals per game and 1.6 blocks per game as a senior to earn Region 1-4A Player of the Year and all-state by the Atlanta Journal-Constitution ... Earned the Sue Walton Outstanding Athlete of the Year Award at the 2017 Sportsvisions Female Athletes of the Year banquet ... Helped Columbus High School make the state quarterfinals last season, averaging over 20 points per game with 8.9 rebounds, 1.7 steals and 1.3 blocks per game, hitting an impressive 49% from the field ... Hit 48% from the field as a sophomore, averaging 18.8 points, 6.3 rebounds, 1.8 steals and 2.3 blocks ... Was a key player on Columbus High School's state runner-up team as a freshman, averaging 11.2 points, 4.5 rebounds and 1.0 blocks per game ... Was named Georgia Sportswriters Association Class AAAA Second-Team All-State as a junior ... All-around athlete that was a star volleyball player at Columbus High School, where she had over 1,000 career kills leading the team to a state championship title her junior year, state runner-up title her sophomore season and a state semifinal appearance her senior season ... Named a 2017 McDonald's All-America nominee ... A skilled post player that is ranked as the 63rd overall player in this class and 12th best forward by ProspectsNation.com ... A three-star prospect by ESPN.com ... Played AAU for FBC under head coach Alfred Motton ... Stellar volleyball career letting all four years as an outside hitter helping her team win multiple state championships ... Was a member of the National Honor Society and Spanish Honor Society ... Was named to her high school's honor roll.

PERSONAL

Place of Birth: Columbus, Ga. ... Parent(s): Tim and Nancy Wyatt ... Siblings: Two brothers, Quintavius Wyatt and Tim Wyatt, Jr., and one sister, Cierra Stokes ... Brother, Quintavius played basketball at Concordia College ... Major: Psychology ... Shooting Hand: Right

EXTRA STATS ... 19-20 Career 19-20 Career Scored 10+ Points 2 19 2+ Steals 1 6 Scored 15+ Points 3 Led UK in Scoring 2 Scored 20+ Points Led UK in Rebounds 6 13 Made 3+ 3FG 1 Led UK in Assists 2 Led UK in Steals Double-figure Rebs 1 1 Double-doubles Led UK in Blocks 1 10 3+ Assists

GAME-BY-GAME STATS

Opponent	Min	FG-A	3PT-A	FT-A	O-D-T	PF	Α	TO	BS	ST	PT:
Sacramento St.	15	5-6	1-2	2-3	0-2-2	2	0	1	0	1	13
Gardner-Webb	DNP										
at Montana	DNP										
at Washington St.	DNP										
Morehead St.	DNP										
Marshall	DNP										
at Baylor	13	1-7	1-3	0-2	3-1-4	4	0	2	0	0	
Tennessee Tech	16	6-9	0-1	0-1	2-1-3	3	2	2	3	0	1
Evansville	19	8-11	1-2	3-4	8-2-10	0	0	2	1	1	2
at FGCU	20*	5-12	0-2	1-1	5-3-8	4	1	4	1	1	1
at Miami (Fla.)	20*	2-8	2-4	0-0	1-1-2	2	0	1	0	0	
Louisville	19	3-6	1-2	3-4	0-2-2	2	0	0	0	0	1
California	23	3-7	2-3	2-2	4-2-6	4	1	1	0	1	1
at Middle Tenn.	22	2-4	1-3	4-4	0-2-2	3	1	2	1	0	
Tennessee	18	2-5	0-1	0-0	1-5-6	0	0	0	0	1	
at TAMU	12	2-2	0-0	2-2	0-1-1	1	0	0	0	0	_
Georgia	10	0-4	0-0	2-4	0-1-1	1	0	1	1	0	
at Florida	33*	3-11	0-2	0-0	0-6-6	2	0	2	0	0	
at Vanderbilt	18*	1-8	0-1	0-0	0-4-4	5	0	1	0	1	
South Carolina	DNP										
Alabama	DNP										
at Arkansas	DNP										
Auburn	1	0-0	0-0	0-0	0-1-1	0	0	0	0	0	
LSU	8	1-1	0-0	0-0	1-2-3	2	1	0	0	0	
at Missouri	18	1-3	1-3	3-3	1-0-1	4	0	0	0	1	
at Mississippi St.	16	1-5	0-2	1-2	4-3-7	3	0	0	0	0	
Arkansas	17	3-5	3-5	2-2	0-2-2	0	1	1	0	0	1
at South Carolina	21	2-7	0-5	4-5	3-2-5	1	0	1	0	0	
at Ole Miss	21	3-5	1-1	1-4	1-0-1	3	0	0	0	1	
Mississippi St.	9	1-3	0-1	0-0	1-2-3	0	0	0	0	0	
vs. Alabama	16	1-5	0-2	0-0	0-1-1	1	0	0	1	0	
vs. Miss. State	19	1-1	1-1	0-0	0-2-2	2	0	0	0	0	

(Sophomore - 20	Min	FC A	20T A	FT A	0.0.7	DE		то.	DC	ст	PTS
Opponent			3PT-A		O-D-T	PF	Α_	TO	BS		
Alabama State	17	1-7	0-1	2-2	4-2-6	2	0	2	0	0	4
Southern	23	2-6	0-0	4-6	4-1-5	2	0	1	0	2	8
Virginia	22	2-11	1-3	0-0	3-1-4	2	0	0	1	2	5
Hight Point	DNP										
vs. USF	19	2-9	0-2	0-0	1-4-5	3	0	1	0	1	4
vs. UCLA	1	0-0	0-0	0-0	0-0-0	0	0	0	0	0	0
vs. UNC	22	3-5	0-0	1-4	0-2-2	3	0	0	0	1	7
Morehead St.	13	0-2	0-0	0-2	1-2-3	3	0	0	0	0	0
Rhode Island	26	1-5	0-0	2-3	1-3-4	4	0	2	0	2	4
at Louisville	24	2-3	1-2	2-2	1-0-1	5	2	3	0	0	7
MTSU	23	2-5	1-2	3-8	2-3-5	2	0	0	0	0	8
W. Carolina	20	8-10	0-0	0-0	1-5-6	3	1	1	1	0	16
Murray St.	17	2-5	0-0	1-2	3-1-4	2	0	2	0	1	5
Sacred Heart	19	1-7	0-2	3-4	2-5-7	3	0	1	2	0	5
Vanderbilt	15	2-2	0-0	0-0	1-2-3	4	1	1	0	0	4
at Miss. St.	21	3-5	1-1	2-2	0-1-1	5	0	1	1	1	9
at Tennessee	19	1-2	0-1	0-0	0-2-2	4	0	1	1	0	2
Ole Miss	17	1-5	0-0	1-4	3-2-5	4	0	3	0	0	3
at LSU	15	4-5	1-1	0-1	2-1-3	5	0	1	1	0	9
Missouri	20	3-7	1-2	4-6	3-3-6	2	0	0	1	0	11
at Texas A&M	23	1-4	0-1	2-2	2-4-6	3	0	4	0	0	4
S. Carolina	19	3-6	1-3	1-1	1-3-4	3	1	1	0	0	8
Florida	11	1-2	0-0	0-0	0-2-2	2	0	3	0	0	2
at Auburn	23	4-5	0-0	1-2	1-2-3	5	0	0	0	1	9
at Alabama	30	4-9	0-1	2-2	0-2-2	2	0	2	0	2	10
Arkansas	16	2-7	0-2	0-0	0-1-1	3	0	2	1	0	4
at S. Carolina	12	2-9	0-1	0-0	1-3-4	4	0	0	1	0	4
LSU	28	3-12	1-3	5-6	0-5-5	3	0	1	2	0	12
Texas A&M	23	5-9	0-1	0-0	1-4-5	4	0	1	3	1	10
at Georgia	24	6-10	0-0	5-6	1-3-4	3	0	1	1	0	17
vs. Missouri	33	4-15	0-1	3-3	3-1-4	2	0	1	0	0	11
vs. Princeton	25	4-4	0-0	4-4	3-2-5	3	0	2	0	0	12
et NC Ctete	25	2.0	4.2	0.0	445	_	÷	-	-	-	

(Junior - 2019-20)											
Opponent	Min	FG-A	3PT-A	FT-A	O-D-T	PF	Α	TO	BS	ST	PTS
Mount St. Mary's	16	4-8	0-1	2-3	3-2-5	3	0	2	1	0	10
at MTSU	16	3-9	0-0	1-2	4-1-5	3	0	2	0	0	7
Stetson	17	3-13	0-1	3-3	6-4-10	1	0	1	1	1	9
at Virginia	18	2-6	1-2	0-0	0-4-4	3	0	3	0	0	5
Morehead St.	19	5-7	0-0	0-3	2-6-8	1	0	0	1	0	10
Grambling St.	19	2-4	0-0	3-3	2-3-5	0	1	4	0	0	7
Austin Peay	DNP										
Charlotte	20	4-8	1-1	0-0	3-2-5	2	0	1	0	0	9
Samford	12	0-2	0-0	0-0	0-2-2	4	1	1	1	0	0
Winthrop	18	4-8	2-2	0-0	1-5-6	1	1	1	0	1	10
Louisville	28	5-8	2-3	0-0	3-2-5	0	0	0	0	0	12
at Cal	27	2-5	0-0	0-4	3-5-8	5	0	1	0	3	4
at S. Carolina	15	0-4	0-1	0-0	2-0-2	5	1	1	0	0	0
Tennessee	10	0-2	0-0	0-0	0-1-1	3	0	1	1	0	0
at Alabama	27	1-5	1-3	0-0	2-2-4	4	0	3	1	0	3
at Florida	15	0-9	0-1	0-0	2-5-7	2	0	0	0	0	0
Texas A&M	7	1-2	0-0	0-0	1-2-3	3	0	0	0	0	2
at LSU	15	0-5	0-0	0-0	0-1-1	1	0	1	0	0	0
Auburn	16	2-3	1-2	0-0	0-3-3	3	0	1	0	0	5
at Missouri	14	1-2	0-0	2-3	0-0-0	0	0	0	0	1	4
Florida											
Alabama											
at Arkansas											
Miss. State											
at Ole Miss											
S. Carolina											
Georgia											
at Vandy											

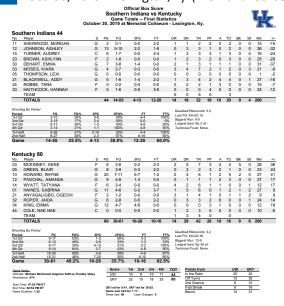


EXH

2

KENTUCKY 80, SOUTHERN INDIANA 44 - FINAL

Oct. 30, 2019 • Lexington, Ky. (Memorial Coliseum)



KENTUCKY 67, MOUNT ST. MARY'S 44 - FINAL

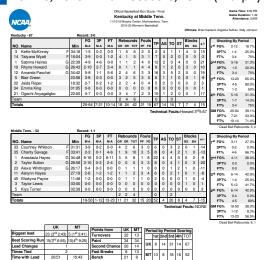
Nov. 5, 2019 • Lexington, Ky. (Memorial Coliseum)

							MIL.	St. Ma Memor	d Colis	st Ke									Game Du Attend	fance: 3
W	дд					11.		2019-20	Vomen			ori, Ky								
														Off	idals	: Jess	e Dicke	rson, Amy Bonn	ner, Meado	w Overs
At. St	t. Mary's - 44		В	ecord: 0	4															
				FG	3P	FT		bound	s F	ouls	ΤP	AS	то	ST	Blo	icks	+/-	Shooti	ing By P	eriod
NO.	Name		Min	M-A	M-A	M-A	OR	DR T	T P	FD		МЭ	10	31	88	BA	***	1st FG%	4-12	33.3
34	Rebecca Lee		21:39		0-0	1-2	0	5			1	1	4	0	3	1	-14	3PT%	2-5	40.0
3	Kendal Brese		3 23:10		1-3	0-0	2	3		4	3	3	4	2	0	3	-5	FT%	2.2	100
	Jatarrikah Set		32:1		2-3	2-2	1	5 (10	5	4	1	0	2	-17	2nd FG%	3-13	23.1
	Kayla Agentov		3 26:24		2-3	0-0	3	3 1			6	0	2	0	1	0	-15	3PT%	3-10	30.0
	Michaela Harr		33:53		2-9	0-0	0	1 '			6	1	5	0	0	0	-18	FT%	0.0	
	Bridget Birkhe		13:33		0-2	1-1	0	1 1	3		3	1	2	0	0	0	-6	3rd FG%	4-14	28.6
	Taylor Addisor	n	11:39		0-0	0-0	0	2 :		0	2	1	1	1	0	0	-11	3PT%	2-4	50.0
	Aryna Taylor		18:45		2-4	0-0	0	2 :			8	0	2	0	0	0	-19	FT%	1-1	100
23	Maqui Carrillo		09:5		0-0	0-0	1	2 :			2	1	2	0	0	0	-14	4th FG%	4-15	26.7
12	Annaliese Wat		04:09		0-2	0-0	0	0 1			0	0	1	0	0	0	0	3PT%	3-8	37.5
22	Delaney Conn	nors	04:0		1-1	0-0	1	2 :			3	0	0	1	0	0	2	FT%	1-2	50
1	Mikayla Watki	inson	00:42	0-0	0-0	0-0	0	0 1		0	0	0	0	0	0	0	2	GM FG%	15-54	27.8
Tear	n						2	0 :			0		1					3PT%	10-27	37.0
Tota	ıls			15-54	10-27	4.5	10	26 3				13								
	ocky - 67			FG	0 3P	FT	R	ebour		ouls		T			ВІ	ocks	-23 ONE	Shooti	4-5 Ball Rebi	ounds:
	icky - 67 Name		Min			FT M-A	R	ebour	ds I		то		echr	ical	Fou	ocks		Dead	Ball Reb	ounds:
NO.	Name KeKe McKinn		Min F 27:46	FG M-A 3-6	3P M-A 0-1	M-A 0-0	R or	ebour 1 DR 1	ds I	ouls F FC	TP 6	AS 1	TO 1	ST 0	BI BS	ocks BA	+/- 21	Shooti 1 st FG% 3PT%	Ing By Po	arlod 35.0 33.3
NO.	Name KeKe McKinn Tatyana Wyat	tt	Min F 27:46 F 16:33	FG M-A 3-6 4-8	3P M-A 0-1 0-1	M-A 0-0 2-3	R oi 4	ebour 1 DR 1	ds I or i	Fouls	TP 6 10	AS 1 0	TO 1 2	ST 0 0	Bi ss	ocks BA 0	4/- 21 21	Shooti	Ing By Po	arlod 35.0 33.3
NO. 3 14 1	Name KeKe McKinn Tatyana Wyat Sabrina Haine	it is	Min F 27:46 F 16:33	FG M-A 3-6 4-8 2-7	3P M-A 0-1 0-1 1-2	M-A 0-0 2-3 2-2	R 01 4 3 2	ebour 3 2 6	ds I or i	Fouls	6 10 7	AS 1 0 3	TO 1 2 2	ST 0 0 3	Bi ss	ocks BA 0 0	4/- 21 21 14	Shooti 1 st FG% 3PT%	Ing By Po	35.0 33.3
NO. 3 14 1	Name KeKe McKinn Tatyana Wyat Sabrina Haine Rhyne Howan	it es	Min F 27:46 F 16:33 3 26:14 3 31:25	FG M-A 3-6 4-8 2-7 4-16	3P M-A 0-1 0-1 1-2 2-8	0-0 2-3 2-2 4-5	R 01 4 3 2 4	ebour 3 2 6 7	ds I or i 7 5 8	0 0 0 3 4 0 1 3 6	6 10 7	1 0 3 5	TO 1 2 2 2	ST 0 0 3 5	BI 85 3 1 0 2	ocks BA 0 0 0	+/- 21 21 14 22	Shooti 1 st FG% 3PT% FT%	Ing By Po 7-20 1-3 0-0	ariod 35.0 33.3 0
NO. 3 14 1 10 12	Name KeKe McKinn Tatyana Wyat Sabrina Haine Rhyne Howan Amanda Pasc	it es	Min F 27:46 F 16:33 3 26:14 3 31:29 3 25:16	FG M-A 3-6 4-8 2-7 4-16 0-7	3P M-A 0-1 0-1 1-2 2-8 0-1	M-A 0-0 2-3 2-2 4-5 0-0	R 0# 4 3 2 4 0	ebour 3 2 6 7	ds I or i 7 5 8 11	Fouls F FC 0 0 3 4 0 1 3 6 2 0	6 10 7 14 0	AS 1 0 3 5	TO 1 2 2 2 0	ST 0 0 3 5 1	BI 88 3 1 0 2 0	ocks BA 0 0 0 2	4/- 21 21 14 22 -1	Shooti 1st FG% 3PT% FT% 2nd FG%	7-20 1-3 0-0 5-15	35.0 33.3 0 33.3
NO. 3 14 1 10 12 32	Name KeKe McKinn Tatyana Wyat Sabrina Haine Rhyne Howan Amanda Pasc Jaida Roper	it es	Min F 27:46 F 16:33 3 26:14 3 31:25 3 25:16 23:40	FG M-A 3-6 4-8 2-7 4-16 0-7 3-3	3P M-A 0-1 0-1 1-2 2-8 0-1 1-1	M-A 0-0 2-3 2-2 4-5 0-0 6-8	8 4 3 2 4 0	ebour 3 2 6 7	dis II 7 5 8 11	Fouls F FE 0 0 0 3 4 0 1 3 6 2 0 1 6	6 10 7 14 0	1 0 3 5 3 2	1 2 2 2 0 2	ST 0 0 3 5 1 2	Bi BS 3 1 0 2 0 0	0 0 0 0 2 1	+/- 21 21 14 22 -1	Shooti 1st FG% 3PT% FT% 2nd FG% 3PT%	Ing By Po 7-20 1-3 0-0 5-15 0-6	35.0 33.3 0.0 50
NO. 3 14 1 10 12 32 5	Name KeKe McKinn Tatyana Wyat Sabrina Haine Rhyne Howan Amanda Pasc Jaida Roper Blair Green	tt es d	Min F 27:46 F 16:33 3 26:14 3 31:25 3 25:16 23:40 22:43	FG M-A 3-6 4-8 2-7 4-16 0-7 3-3 3-10	3P M-A 0-1 0-1 1-2 2-8 0-1 1-1 0-3	M-A 0-0 2-3 2-2 4-5 0-0 6-8 1-2	R 01 4 3 2 4 0 0	ebourn 3 2 6 7 1 1	ds I or i 7 5 8 11 1	Fouls F FC 0 0 0 3 4 0 1 3 6 2 0 1 6 0 1	6 10 7 14 0 13 7	1 0 3 5 3 2 1	1 2 2 2 0 2 1	ST 0 0 3 5 1 2 0	Bi 88 3 1 0 2 0 0 0	0 0 2 1 0 1	4/- 21 21 14 22 -1 11	Dead Shooti 1st FG% 3PT% FT% 2nd FG% 3PT% FT%	7-20 1-3 0-0 5-15 0-6 2-4	35.0 33.3 0.0 50 28.6
NO. 3 14 1 10 12 32 5 21	Name KeKe McKinn Tatyana Wyat Sabrina Haine Rhyne Howan Amanda Pasc Jaida Roper Blair Green Ogechi Anyag	tt es d	Min F 27:46 F 16:33 3 26:14 3 31:25 3 25:16 23:40 22:43 06:24	FG M-A 3-6 4-8 2-7 4-16 0-7 3-3 3-10 0-3	3P M-A 0-1 0-1 1-2 2-8 0-1 1-1 0-3 0-0	M-A 0-0 2-3 2-2 4-5 0-0 6-8 1-2 1-2	R of 4 3 2 4 0 0 0 2 0 0	eboun 3 2 6 7 1 1 3 2	ds I or i 7 5 8 11 1 1 5	Fouls 0 0 0 3 4 0 1 3 6 2 0 1 6 0 1 2 1	6 10 7 14 0 13 7	1 0 3 5 3 2 1 0	1 2 2 2 0 2 1 0	ST 0 0 3 5 1 2 0 0	Bil 88 3 1 0 2 0 0 0 0 0	0 0 0 2 1 0 1 0	+/- 21 21 14 22 -1 11 10 1	Dead Shooti 1st FG% 3PT% FT% 2nd FG% 3PT% FT% 3PT% FT%	7-20 1-3 0-0 5-15 0-6 2-4 4-14	35.0 33.3 0.0 50 28.6 50.0
NO. 3 14 1 10 12 32 5 21 34	Name KeKe McKinn Tatyana Wyat Sabrina Haine Rhyne Howan Amanda Pasc Jaida Roper Blair Green Ogechi Anyag Emma King	tt es d chal	Min F 27:46 F 16:33 3 26:14 3 31:25 3 25:16 23:40 22:43 06:24 12:35	FG M-A 3-6 4-8 2-7 4-16 0-7 3-3 3-10 0-3 2-5	3P M-A 0-1 0-1 1-2 2-8 0-1 1-1 0-3 0-0 2-5	M-A 0-0 2-3 2-2 4-5 0-0 6-8 1-2 1-2 1-2	R 44 3 2 4 0 0 2 0 0	ebourn 3 2 6 7 1 1 3 2 0	ds I or i 7 5 8 11 1 1 5 2	Fouls F FC 0 0 0 3 4 0 1 3 6 2 0 1 6 0 1 2 1 1 1	6 10 7 14 0 13 7	AS 1 0 3 5 3 2 1 0 0	1 2 2 2 0 2 1 0 0	ST 0 0 3 5 1 2 0 0 0	Bi es 3 1 0 2 0 0 0 0 0 0 0	0 0 0 2 1 0 0 0 0 0 0 0 0 0 0 0 0 0 0 0	+/- 21 21 14 22 -1 11 10 1 13	Shooti 1st FG% 3PT% FT% 2nd FG% 3PT% FT% 3PT% 3PT% 3PT%	7-20 1-3 0-0 5-15 0-6 2-4 4-14 2-4	35.0 33.3 0.0 50 28.6 50.0 77.8
NO. 3 14 1 10 12 32 5 21 34 44	Name KeKe McKinn Tatyana Wyat Sabrina Haine Rhyne Howan Amanda Pasc Jaida Roper Blair Green Ogechi Anyag Emma King Nae Nae Cole	tt es d chal	Min F 27:46 F 16:33 3 26:14 3 31:25 3 25:16 23:40 22:43 06:24	FG M-A 3-6 4-8 2-7 4-16 0-7 3-3 3-10 0-3 2-5	3P M-A 0-1 0-1 1-2 2-8 0-1 1-1 0-3 0-0	M-A 0-0 2-3 2-2 4-5 0-0 6-8 1-2 1-2	R 08 4 3 2 4 0 0 0 2 0 0 0 1 1	ebourn 3 2 6 7 1 1 3 2 0 0	ds 7 7 7 5 8 11 1 1 5 2 0 1	Fouls 0 0 0 3 4 0 1 3 6 2 0 1 6 0 1 2 1	6 10 7 14 0 13 7 1 7	1 0 3 5 3 2 1 0	1 2 2 2 0 2 1 0 0 2 2	ST 0 0 3 5 1 2 0 0	Bil 88 3 1 0 2 0 0 0 0 0	0 0 0 2 1 0 1 0	+/- 21 21 14 22 -1 11 10 1	Dead Shooti 1st FG% 3PT% FT% 2nd FG% 3PT% FT% 3rd FG% 3PT% FT%	7-20 1-3 0-0 5-15 0-6 2-4 4-14 2-4 7-9	35.0 33.3 0.0 50 28.6 50.0 77.8
NO. 3 14 1 10 12 32 5 21 34 44 Tear	Name KeKe McKinn Tatyana Wyat Sabrina Haine Rhyne Howan Amanda Pasc Jaida Roper Blair Green Ogechi Anyag Nae Nae Cole n	tt es d chal	Min F 27:46 F 16:33 3 26:14 3 31:25 3 25:16 23:40 22:43 06:24 12:35	FG M-A 3-6 4-8 2-7 4-16 0-7 3-3 3-10 0-3 2-5 1-1	3P M-A 0-1 0-1 1-2 2-8 0-1 1-1 0-3 0-0 2-5 0-0	M-A 0-0 2-3 2-2 4-5 0-0 6-8 1-2 1-2 1-2 0-0	R 0# 4 3 2 4 0 0 0 0 0 1 1 2	ebourn 3 2 6 7 1 1 3 2 0 0 0 1	7 7 5 8 8 11 1 1 5 2 0 1 1 3	Fouls FC 0 0 0 0 0 0 0 0 0 0 0 0 0 0 0 0 0 0	6 100 7 144 0 133 7 1 7 2	AS 1 0 3 5 3 2 1 0 0 0 0	TO 1 2 2 2 0 2 1 0 0 0 2 0	ST 0 0 3 5 1 2 0 0 0 0	Bil BS 3 1 0 2 0 0 0 0 0 0 0 0	0 0 0 2 1 0 0 0	4/- 21 21 14 22 -1 11 10 1 13 3	Dead Shooti 1st FG% 3PT% FT% 2nd FG% 3PT% FT% 3rd FG% 3PT% FT% 4th FG%	Ing By Pi 7-20 1-3 0-0 5-15 0-6 2-4 4-14 2-4 7-9 6-17	35.0 33.3 0.0 50 28.6 50.0 77.8 35.3 33.3
NO. 3 14 1 10 12 32 5 21 34 44	Name KeKe McKinn Tatyana Wyat Sabrina Haine Rhyne Howan Amanda Pasc Jaida Roper Blair Green Ogechi Anyag Nae Nae Cole n	tt es d chal	Min F 27:46 F 16:33 3 26:14 3 31:25 3 25:16 23:40 22:43 06:24 12:35	FG M-A 3-6 4-8 2-7 4-16 0-7 3-3 3-10 0-3 2-5	3P M-A 0-1 0-1 1-2 2-8 0-1 1-1 0-3 0-0 2-5 0-0	M-A 0-0 2-3 2-2 4-5 0-0 6-8 1-2 1-2 1-2	R 0# 4 3 2 4 0 0 0 0 0 1 1 2	ebourn 3 2 6 7 1 1 3 2 0 0 0 1	7 7 5 8 8 11 1 1 5 2 0 1 1 3	Fouls F FC 0 0 0 3 4 0 1 3 6 2 0 1 6 0 1 2 1 1 1	6 100 7 144 0 133 7 1 7 2	ASS 1 0 3 5 3 2 1 0 0 0 0 15	1 2 2 2 0 0 2 1 0 0 0 2 0 12	ST 0 0 3 5 1 2 0 0 0 0 0 11	Bi BS 3 1 0 2 0 0 0 0 0 0 0 0	0 0 0 2 1 0 0 0 0 0 0 0 0 0 0 0 0 0 0 0	+/- 21 21 14 22 -1 11 10 1 13 3	Dead Shootil 1st FG% 3PT% FT% 2nd FG% 3PT% 5rd FG% 3PT% 5rt% 4st FG% 3PT% 6M FG% GM FG%	Ing By Pr 7-20 1-3 0-0 5-15 0-6 2-4 4-14 2-4 7-9 6-17 3-9 8-11 22-66	35.0 33.3 0.0 50 28.6 50.0 77.8 35.3 33.3 72.7
NO. 3 14 1 10 12 32 5 21 34 44 Tear	Name KeKe McKinn Tatyana Wyat Sabrina Haine Rhyne Howan Amanda Pasc Jaida Roper Blair Green Ogechi Anyag Nae Nae Cole n	tt es d chal	Min F 27:46 F 16:33 3 26:14 3 31:25 3 25:16 23:40 22:43 06:24 12:35	FG M-A 3-6 4-8 2-7 4-16 0-7 3-3 3-10 0-3 2-5 1-1	3P M-A 0-1 0-1 1-2 2-8 0-1 1-1 0-3 0-0 2-5 0-0	M-A 0-0 2-3 2-2 4-5 0-0 6-8 1-2 1-2 1-2 0-0	R 0# 4 3 2 4 0 0 0 0 0 1 1 2	ebourn 3 2 6 7 1 1 3 2 0 0 0 1	7 7 5 8 8 11 1 1 5 2 0 1 1 3	Fouls FC 0 0 0 0 0 0 0 1 0 0 1 0 0 1 0 0 1 0 0 1 0 0 1 0 1 0 0 1 0 0 1 0	6 100 7 144 0 133 7 1 7 2	ASS 1 0 3 5 3 2 1 0 0 0 0 15	1 2 2 2 0 0 2 1 0 0 0 2 0 12	ST 0 0 3 5 1 2 0 0 0 0 0 11	Bi BS 3 1 0 2 0 0 0 0 0 0 0 0	0 0 0 2 1 0 0 0 0 0 0 0 0 0 0 0 0 0 0 0	4/- 21 21 14 22 -1 11 10 1 13 3	Dead Shooti 1st FG% 3PT% FT% 2md FG% 3PT% FF% 3rd FG% 3PT% 4sh FG% 3PT% FF% 4m FG% 3PT% GM FG% 3PT%	Ing By Pi 7-20 1-3 0-0 5-15 0-6 2-4 4-14 2-4 7-9 6-17 3-9 8-11 22-66 6-22	35.0 33.3 33.3 0.0 50 50 50 77.6 35.3 33.3 72.7 33.3 27.2
NO. 3 14 1 10 12 32 5 21 34 44 Tear	Name KeKe McKinn Tatyana Wyat Sabrina Haine Rhyne Howan Amanda Pasc Jaida Roper Blair Green Ogechi Anyag Nae Nae Cole n	tt es d chal	Min F 27:46 F 16:33 3 26:14 3 31:25 3 25:16 23:40 22:43 06:24 12:35	FG M-A 3-6 4-8 2-7 4-16 0-7 3-3 3-10 0-3 2-5 1-1	3P M-A 0-1 0-1 1-2 2-8 0-1 1-1 0-3 0-0 2-5 0-0	M-A 0-0 2-3 2-2 4-5 0-0 6-8 1-2 1-2 1-2 0-0	R 0# 4 3 2 4 0 0 0 0 0 1 1 2	ebourn 3 2 6 7 1 1 3 2 0 0 0 1	7 7 5 8 8 11 1 1 5 2 0 1 1 3	Fouls FC 0 0 0 0 0 0 0 1 0 0 1 0 0 1 0 0 1 0 0 1 0 0 1 0 1 0 0 1 0 0 1 0	6 100 7 144 0 133 7 1 7 2	ASS 1 0 3 5 3 2 1 0 0 0 0 15	1 2 2 2 0 0 2 1 0 0 0 2 0 12	ST 0 0 3 5 1 2 0 0 0 0 0 11	Bi BS 3 1 0 2 0 0 0 0 0 0 0 0	0 0 0 2 1 0 0 0 0 0 0 0 0 0 0 0 0 0 0 0	+/- 21 21 14 22 -1 11 10 1 13 3	Dead Shooti 14 FG% 3PT% FT% 2nd FG% 3PT% FT% 3rd FG% 3PT% FT% 4th FG% 3PT% FT% GM FG% 3PT% FT%	Ing By Pi 7-20 1-3 0-0 5-15 0-6 2-4 4-14 2-4 7-9 6-17 3-9 8-11 22-66 6-22 17-24	35.0 33.3 33.3 0.0 50 50.0 77.8 35.3 33.3 72.7 37.8 77.8
NO. 3 14 1 10 12 32 5 21 34 44 Tear	Name KeKe McKinn Tatyana Wyat Sabrina Haine Rhyne Howan Amanda Pasc Jaida Roper Blair Green Ogechi Anyag Nae Nae Cole n	tt es d d chal	Min F 27:46 F 16:33 3 26:14 3 31:25 3 25:16 23:40 22:43 06:24 12:35 07:16	FG M-A 3-6 4-8 2-7 4-16 0-7 3-3 3-10 0-3 2-5 1-1	3P M-A 0-1 0-1 1-2 2-8 0-1 1-1 0-3 0-0 2-5 0-0	M-A 0-0 2-3 2-2 4-5 0-0 6-8 1-2 1-2 1-2 0-0	R 0# 4 3 2 4 0 0 0 0 0 1 1 2	ebourn 3 2 6 7 1 1 3 2 0 0 0 1	7 7 5 8 8 11 1 1 5 2 0 1 1 3	Fouls FC 0 0 0 0 0 0 0 1 0 0 1 0 0 1 0 0 1 0 0 1 0 0 1 0 1 0 0 1 0 0 1 0	6 100 7 144 0 133 7 1 7 2	ASS 1 0 3 5 3 2 1 0 0 0 0 15	1 2 2 2 0 0 2 1 0 0 0 2 0 12	ST 0 0 3 5 1 2 0 0 0 0 0 11	Bi BS 3 1 0 2 0 0 0 0 0 0 0 0	0 0 0 2 1 0 0 0 0 0 0 0 0 0 0 0 0 0 0 0	+/- 21 21 14 22 -1 11 10 1 13 3	Dead Shooti 14 FG% 3PT% FT% 2nd FG% 3PT% FT% 3rd FG% 3PT% FT% 4th FG% 3PT% FT% GM FG% 3PT% FT%	Ing By Pi 7-20 1-3 0-0 5-15 0-6 2-4 4-14 2-4 7-9 6-17 3-9 8-11 22-66 6-22	35.0 33.3 0.0 50 28.6 50.0 77.8 35.3 33.3 72.1 30.3 77.8
NO. 3 14 1 10 12 32 5 21 34 44 Tear Tota	Name KeKe McKinn Tatyana Wyat Sabrina Haine Rhyne Howan Amanda Paso Jaida Roper Blair Green Ogechi Anyag Emma King Nae Nae Cole n	tt is did in the chall is a spaligbo	Min F 27:46 F 16:33 3 26:14 3 31:22 3 25:16 23:40 22:43 06:24 12:33 07:16	FG M-A 3-6 4-8 2-7 4-16 0-7 3-3 3-3 0-3 2-5 1-1	3P M-A 0-1 0-1 1-2 2-8 0-1 1-1 0-3 0-0 2-5 0-0	M-A 0-0 2-3 2-2 4-5 0-0 6-8 1-2 1-2 0-0	R 000 4 3 2 4 0 0 0 0 0 1 1 2 1 1 1 1 1 1 1 1 1 1 1 1	ebourn 3 2 6 7 1 1 3 2 0 0 0 1	7 5 8 8 11 1 1 5 5 2 0 0 1 1 3 3 44 1 1	Fouls Fo	6 100 7 14 0 133 7 1 7 2 0 0 67	AS 1 0 3 5 3 2 1 0 0 0 0 15 T	TO 1 2 2 2 0 2 1 0 0 2 2 0 12 echr	ST 0 0 3 5 1 2 0 0 0 0 0 11 ical	Bil 88 3 1 0 2 0 0 0 0 0 0 0 Fou	0 0 0 0 0 0 0 0 0 0 0 0 0 0 0 0 0 0 0	21 21 14 22 -1 11 10 1 3 23	Dead Shooti 14 FG% 3PT% FT% 2nd FG% 3PT% FT% 3rd FG% 3PT% FT% 4th FG% 3PT% FT% GM FG% 3PT% FT%	Ing By Pi 7-20 1-3 0-0 5-15 0-6 2-4 4-14 2-4 7-9 6-17 3-9 8-11 22-66 6-22 17-24	35.0 33.3 0.0 50 50.7 77.8 35.3 33.3 72.7 35.3 72.7
NO. 3 14 1 10 12 32 5 21 34 44 Tear Tota	Name KeKe McKinn Tatyana Wyat Sabrina Haine Rhyne Howan Amanda Pasc Jaida Roper Blair Green Ogechi Anyag Nae Nae Cole n	tt is did in the chall is a spaligbo	Min F 27:46 F 16:33 3 26:14 3 31:25 3 25:16 23:40 22:43 06:24 12:35 07:16	FG M-A 3-6 4-8 2-7 4-16 0-7 3-3 3-10 0-3 2-5 1-1	3P M-A 0-1 1-2 2-8 0-1 1-1 0-3 0-0 2-5 0-0	M-A 0-0 2-3 2-2 4-5 0-0 6-8 1-2 1-2 1-2 0-0 17-24	R 000 4 3 2 4 0 0 0 0 0 1 1 2 1 1 1 1 1 1 1 1 1 1 1 1	ebourn 3	7 5 8 8 11 1 1 5 5 2 0 0 1 1 3 3 44 1 1	Fouls Fo	6 100 7 14 0 133 7 1 7 2 0 0 67	AS 1 0 3 5 3 2 1 0 0 0 0 T 15 T	TO 1 2 2 2 0 0 2 1 0 0 2 0 12 echr	ST 0 0 3 5 1 2 0 0 0 0 0 111 iical	Bis 88 3 1 0 2 0 0 0 0 0 0 0 0 Four	0 0 0 0 0 0 0 0 0 0 0 0 0 0 0 0 0 0 0	0NE 21 21 14 22 -1 11 10 1 13 3 23 ONE	Dead Shooti 14 FG% 3PT% FT% 2nd FG% 3PT% FT% 3rd FG% 3PT% FT% 4th FG% 3PT% FT% GM FG% 3PT% FT% FT% FT%	Ing By Pi 7-20 1-3 0-0 5-15 0-6 2-4 4-14 2-4 7-9 6-17 3-9 8-11 22-66 6-22 17-24	35.0 33.3 0.0 50 50.7 77.8 35.3 33.3 72.7 35.3 72.7
NO. 3 14 1 10 12 32 5 21 34 44 Tear Tota	Name KeKe McKinn Tatyana Wyat Sabrina Haine Rhyne Howan Amanda Paso Jaida Roper Blair Green Ogechi Anyag Emma King Nae Nae Cole n	MOUNT 1 (1st 2:04)	Min F 27:46 F 16:33 3 26:14 3 31:22 3 25:16 23:40 22:43 06:24 12:33 07:16	FG M-A 3-6 4-8 2-7 4-16 0-7 3-3 3-3 3-10 0-3 2-5 1-1	3P M-A 0-1 0-1 1-2 2-8 0-1 1-1 0-3 0-0 2-5 0-0 6-22	M-A 0-0 2-3 2-2 4-5 0-0 6-8 1-2 1-2 1-2 0-0 17-24	R 000 4 3 2 4 0 0 0 0 0 1 1 2 1 1 1 1 1 1 1 1 1 1 1 1	ebourn 8 DR 1 3 2 6 7 1 1 3 2 0 0 1 1 3 2 0 0 1 1 1 1 1 1 1 1 1 1 1 1 1	7 5 8 8 11 1 1 5 5 2 0 0 1 1 3 3 14 1 1	Fouls 0 0 0 0 1 0 1 0 1 0 1 0 1 0 1 0 1 0 1 0	6 100 7 144 0 133 7 1 7 2 0 0 67	ASS 1 0 3 5 3 2 1 0 0 0 0 15 T	TO 1 2 2 2 0 2 1 0 0 2 2 1 12 echr	ST 0 0 3 5 1 2 0 0 0 0 0 111 iical	Bil	0 0 0 0 0 0 0 0 0 0 0 0 0 0 0 0 0 0 0	4/- 21 21 14 22 -1 11 10 1 13 3 23 ONE	Dead Shooti 14 FG% 3PT% FT% 2nd FG% 3PT% FT% 3rd FG% 3PT% FT% 4th FG% 3PT% FT% GM FG% 3PT% FT% FT% FT%	Ing By Pi 7-20 1-3 0-0 5-15 0-6 2-4 4-14 2-4 7-9 6-17 3-9 8-11 22-66 6-22 17-24	35.0 33.3 0.0 50 50.7 77.8 35.3 33.3 72.7 35.3 72.7
NO. 3 14 1 10 12 32 5 21 34 44 Tear Tota	Name KeKe McKinn Tatyana Wyat Sabiria Haine Rityen Howan Amanda Pasc Jaida Roper Biair Green Ogechi Anyag Emma King Nae Nae Cole n Jaida Roper Biair Green Nae Nae Cole n	MOUNT 1 (1st 2:04)	Min F 27:46 F 16:33 3 25:16 23:40 22:43 06:24 12:33 07:16 UK	FG M-A 3 - 6 4 - 8 2 - 7 4 - 16 6 0 - 7 3 - 3 3 - 10 0 - 3 2 - 5 1 1 - 1 22 - 66	3P M-A 0-1 0-1 1-2 2-8 0-1 1-1 0-3 0-0 2-5 0-0 6-22	M-A 0-0 2-3 2-2 4-5 0-0 6-8 1-2 1-2 0-0 17-24	R 08 4 4 3 2 4 4 0 0 2 0 0 1 1 2 1 1 1 1 1 1 1 1 1 1 1 1	ebourn to pit 1 3 2 6 6 7 1 1 3 2 0 0 0 1 3 26 WOUN 10	7 5 8 11 1 1 5 2 0 0 1 1 3 44 1 1	Fouls Frouls Fro	6 100 7 14 0 133 7 1 7 2 0 0 67	ASS 1 0 3 5 3 2 1 0 0 0 0 15 T	TO 1 2 2 2 0 2 1 0 0 2 2 1 12 echr	ST 0 0 3 5 1 2 0 0 0 0 0 111 iical	Bil	0 0 0 0 0 0 0 0 0 0 0 0 0 0 0 0 0 0 0	0NE 21 21 14 22 -1 11 10 1 13 3 23 ONE	Dead Shooti 14 FG% 3PT% FT% 2nd FG% 3PT% FT% 3rd FG% 3PT% FT% 4th FG% 3PT% FT% GM FG% 3PT% FT% FT% FT%	Ing By Pi 7-20 1-3 0-0 5-15 0-6 2-4 4-14 2-4 7-9 6-17 3-9 8-11 22-66 6-22 17-24	35.0 33.3 0.0 50 50.7 77.8 35.3 33.3 72.7 35.3 72.7
NO. 3 14 1 10 12 32 5 21 34 44 Tear Tota	Name Kerke McKinn Talyana Wyat Sabrina Halieu Rityne Howan Amanda Pasc Jaida Roper Blair Green Ogechi Anyag Emma King Nae Nae Cole nise Scoring Run Scoring Run	MOUNT 1 (1812:04) 6(1812:04)	Min F 27:46 F 16:33 3 25:16 23:40 22:43 06:24 12:33 07:16 UK	FG M-A i 3-6 i 4-8 i 2-7 i 4-16 i 0-7 3-3 3-10 3-10 2-5 i 1-1 22-66	3P M-A 0-1 0-1 1-2 2-8 0-1 1-1 0-3 0-0 2-5 0-0 6-22	M-A 0-0 2-3 2-2 4-5 0-0 6-8 1-2 1-2 0-0 17-24	R 08 4 4 3 2 4 4 0 0 2 0 0 1 1 2 1 1 1 1 1 1 1 1 1 1 1 1	ebourn to pit 1 3 2 6 6 7 1 1 3 2 0 0 0 1 1 3 2 6 0 0 1 1 0 1 0 1 0 1 0 1 0 1 0 1 0 1 0	7 5 8 8 11 1 1 5 2 0 0 1 1 3 3 4 4 1 1	Fouls F F F F F F F F F F F F F F F F F F F	6 100 7 144 0 133 7 1 7 2 0 0 67	AS 1 0 3 3 5 3 2 1 1 0 0 0 1 15 T	TO 1 2 2 2 0 0 2 1 0 0 0 12 echr	ST 0 0 0 3 5 1 2 0 0 0 0 0 11 iical erio	Bi B	0 0 0 2 1 0 0 0 0 0 0 0 0 0 0 0 0 0 0 0	4/- 21 21 14 22 -1 11 10 1 13 3 23 ONE	Dead Shooti 14 FG% 3PT% FT% 2nd FG% 3PT% FT% 3rd FG% 3PT% FT% 4th FG% 3PT% FT% GM FG% 3PT% FT% FT% FT%	Ing By Pi 7-20 1-3 0-0 5-15 0-6 2-4 4-14 2-4 7-9 6-17 3-9 8-11 22-66 6-22 17-24	35.0 33.3 0.0 50 50.7 77.8 35.3 33.3 72.7 35.3 72.7

Notables: This was the second all-time meeting in an exhibition game between Kentucky and Southern Indiana. The Wildcats and Screaming Eagles also played in 2017 with the Wildcats earning a 87-56 win ... Kentucky used a 12-0 run over five minutes of play to end the first quarter on a 18-6 run and take a 22-10 lead into the first quarter break ... The Wildcats forced Southern Indiana into 20 turnovers and scored 35 points off those miscues.

KENTUCKY 67, MIDDLE TENNESSEE 55 - FINAL

Nov. 10, 2019 • Murfreesboro, Tenn. (Murphy Center)



ELIVESTATS

Notables: After Mount St. Mary's tied the game 18-18 midway through the second quarter, UK went on a 9-0 run to open up the lead before Mount St. Mary's hit a 3-pointer at the buzzer to end the quarter with UK up 27-21 ... Kentucky's 27 points in the first half was its fewest in the first half against a non-conference team since it had 21 against Virginia last season inside Rupp Arena ... UK finished with 29 points off turnovers, 20 paint points and 30 bench points.

3

KENTUCKY 67, STETSON 48 - FINAL

Nov. 13, 2019 • Lexington, Ky. (Memorial Coliseum)

						Official	Baskett	all Bo	x Sco	re - F	inal								Game Tim	
							etson												Game Du	ration: I
NCAA					11		Vernorial				on, Ky.								ALUMIN	
						20	19-20 W	men's	Bask	etball			01	Tirlata	- Mark	Zantr	Corr	neron Inquir	a Stanbar	in Barker
Stetson - 48		Re	cord: 1-	1																
			FG	3P	FT	Reb	ounds	Fo	uls	TP	ΔS	то	ST	Blo	cks		Г	Shootin	ng By Po	eriod
NO. Name		Min	M-A	M-A	M-A	OR E		PF	FD				5	ß	BA	+/-	13	t FG%	4-16	25.0
00 Day'Neshia			1-8	0.3	0-0	2 1		5	1	2	3	5	1	0	0	-15	П	3PT%	0-4	0.0
35 Kendall Lent			0-3	0-1	0-0	1 1		2	0	0	0	0	0	0	0	-13	L	FT%	0-0	01
23 Megan Vince			4-5	0-0	1-2		3 6	3	2	9	0	3	0	1	0	-17	2^{t}	nd FG%	5-16	31.3
2 Tonysha Cu			0-1	0-0	0-0	0 1		1	0	0	0	1	0	0	0	-5	П	3PT%	2-7	28.6
14 Jon'Nita Her			3-7	1-4	0-0		5 5	0	0	7	0	1	2	1	1	-13	П	FT%	0-0	09
11 Tippy Robert		18:46	0-2	0-0	0-0		2 2	0	0	0	3	3	2	0	0	-2	3"	d FG%	5-11	45.55
4 Jamiya Turn		15:29	1-6	0-2	0-0		3 4	2	0	2	2	3	0	0	0	-7	П	3PT%	0.2	0.09
24 Kennedi Colo		25:42	3-7	0-0	4-6		3 6	3	3	10	2	2	1	0	1	-9	П	FT%	0-0	09
32 Kimia Carter		22:09	4-5	1-1	1-2		1 1	1	3	10	1	0	2	0	0	-6	41	h FG%	5-9	55.69
34 Maddie Nova	ak	22:54	3-8	2-6	0-0		6 6	2	0	8	0	2	1	0	2	-8	П	3PT%	2-4	50.09
Team						0 :	2 2			0		4					П	FT%	6-10	609
Totals			19-52	4-17	6-10	10 3	31 41	19	9	48	11	24	9	2	4	-19	GI	M FG%	19-52	36.51
				_	_	_		_	_	_	T	echr	leair	E					4.17	23.59
															ls::N	ONE		3PT%		
Sentucky - 67		Re	cord: 34		ET	D.		. I e.								ONE	L	FT% Dead	6-10 Ball Rebo	unds: 4
			FG	3P	FT		bound		ouls	ТР				Ble	ocks		L	FT% Dead I	6-10 Ball Rebo	unds: 4
NO. Name		Min	FG M-A	3P M-A	M-A	OR	DR TO	T PE	FD		AS	то	ST	Ble	ocks BA	+./-	,	Dead I Shootin	6-10 Ball Rebo ng By Po 5-15	unds: 4 ariod 33.3
NO. Name 3 KeKe McKin		Min 32:49	FG M-A 3-8	3P M-A 1-3	M-A 3-4	on 4	6 10	T PE	FD 5	10	AS 4	то	ST	Ble ss	ocks BA 0	+/-	,,	Shootin # FG% 3PT%	6-10 Ball Rebo ng By Pe 5-15 2-4	33.35 50.05
NO. Name 3 KeKe McKin 14 Tatyana Wya	att f	Min 32:49 17:21	FG M-A 3-8 3-13	3P M-A 1-3 0-1	M-A 3-4 3-3	on 4 6	6 10 4 10	0 0 1 1	5 4	10 9	AS 4 0	TO 0 1	ST 0 1	Ble BS	ocks BA 0	+/- 16 19	Ľ	Dead I Shootin FG% 3PT% FT%	6-10 Ball Rebo ng By Pe 5-15 2-4 1-6	33.3 50.0 16.7
NO. Name 3 KeKe McKin 14 Tatyana Wy: 1 Sabrina Hair	att I	Min 32:49 17:21 21:32	FG M-A 3-8 3-13 2-4	3P M-A 1-3 0-1 1-3	M-A 3-4 3-3 3-9	on 4 6 4	6 10 4 10 2 6	0 0 0 1 0 0	5 4 7	10 9 8	4 0 0	0 1 0	ST 0 1 1	Blo 85 2 1 0	DCKS BA 0 0	+/- 16 19 15	Ľ	Dead I Shooting FG% SPT% FT% FT%	6-10 Ball Rebo ng By Pe 5-15 2-4 1-6 8-22	33.39 50.09 16.79 36.49
NO. Name 3 KeKe McKin 14 Tatyana Wy: 1 Sabrina Hair 10 Rhyne Howa	att li nes C ard C	Min 32:49 17:21 21:32 34:39	FG M-A 3-8 3-13 2-4 11-21	3P M-A 1-3 0-1 1-3 2-8	M-A 3-4 3-3 3-9 0-0	om 4 6 4 3	6 10 4 10 2 6 2 5	0 0 0 1 0 3	5 4 7 0	10 9 8 24	4 0 0 2	0 1 0 2	0 1 1	Ble 85 2 1 0 1	0 0 0 0	+/- 16 19 15 21	Ľ	Shootin Shootin FG% 3PT% FT% 3PT% 3PT%	6-10 Ball Rebo ng By Pe 5-15 2-4 1-6 8-22 0-5	33.3 50.0 16.7 36.4 0.0
NO. Name 3 KeKe McKin 14 Tatyana Wy: 1 Sabrina Hair 10 Rhyne Howa 12 Amanda Pas	att fines Coard Coschal Co	Min 32:49 17:21 21:32 34:39 24:02	FG M-A 3-8 3-13 2-4 11-21 3-9	3P M-A 1-3 0-1 1-3 2-8 0-0	M-A 3-4 3-3 3-9 0-0 0-0	OR 4 6 4 3 1	6 10 4 10 2 6 2 5 0 1	T PF	5 4 7 0	10 9 8 24 6	4 0 0 2 4	0 1 0 2	0 1 1 1 2	Ble 85 2 1 0 1 0	0 0 0 0 0	+/- 16 19 15 21	2"	Shooter Shooter FG% 3PT% FT% 4 FG% 3PT% FT%	6-10 Ball Rebo ng By Pe 5-15 2-4 1-6 8-22 0-5 3-4	33.31 50.01 16.71 36.41 0.01
NO. Name 3 KeKe McKin 14 Tatyana Wy: 1 Sabrina Hair 10 Rhyne Howa 12 Amanda Pas 21 Ogechi Anya	att fines Coard Coschal Co	Min 32:49 17:21 21:32 34:39 24:02 08:39	FG M-A 3-8 3-13 2-4 11-21 3-9 1-3	3P M-A 1-3 0-1 1-3 2-8 0-0 0-0	M-A 3-4 3-3 3-9 0-0 0-0 0-0	0R 4 6 4 3 1	6 10 4 10 2 6 2 5 0 1 3 3	0 0 0 1 0 3 2 0 0	5 4 7 0 0	10 9 8 24 6 2	4 0 0 2 4 0	0 1 0 2 1	0 1 1 1 2 0	Ble 85 2 1 0 1 0	0 0 0 0 1	+/- 16 19 15 21 12 0	2"	Shooting FG% SPT% FT% SPT% FT% SPT% FT% FF% SPT% FT%	6-10 Ball Rebo ng By Pv 5-15 2-4 1-6 8-22 0-5 3-4 6-20	33.39 50.09 16.79 36.49 0.09 759
NO. Name 3 KeKe McKin 14 Tatyana Wy: 1 Sabrina Hair 10 Rhyne Howa 12 Amanda Pas 21 Ogechi Anya 32 Jaida Roper	att fines Coard Coschal Co	Min 32:49 17:21 21:32 34:39 24:02 08:39 26:18	FG M-A 3-8 3-13 2-4 11-21 3-9 1-3 0-7	3P M-A 1-3 0-1 1-3 2-8 0-0 0-0 0-3	8-A 3-4 3-3 3-9 0-0 0-0 0-0	0R 4 6 4 3 1 0 0	6 10 4 10 2 6 2 5 0 1 3 3 4 4	0 0 0 1 0 3 2 0 0 0	5 4 7 0 0 1 1	10 9 8 24 6 2	4 0 0 2 4 0 8	0 1 0 2 1 1 5	ST 0 1 1 1 2 0 4	Bis 2 1 0 1 0 0 0 0	0 0 0 0 1 1	+/- 16 19 15 21 12 0 7	2"	FT% Dead I Shootin FG% SPT% FT% SPT% FT% SPT% FT% SPT% SPT% FT% SPT% SPT% SPT% SPT% SPT% SPT% SPT% SP	6-10 Ball Rebo ng By Pv 5-15 2-4 1-6 8-22 0-5 3-4 6-20 1-6	33.31 50.01 16.71 36.41 0.01 751 30.01 16.71
NO. Name 3 KeKe McKin 14 Tatyana Wy: 1 Sabrina Hair 10 Rhyne Howa 12 Amanda Pas 21 Ogechi Anya 32 Jaida Roper 5 Blair Green	att II nes C ard C schal C agaligbo	Min 32:49 17:21 21:32 34:39 24:02 08:39 26:18 22:19	FG 8-A 3-8 3-13 2-4 11-21 3-9 1-3 0-7 3-8	3P M-A 1-3 0-1 1-3 2-8 0-0 0-0 0-3 0-2	M-A 3-4 3-3 3-9 0-0 0-0 0-0 0-0 2-2	0R 4 6 4 3 1 0 0	6 10 4 10 2 6 2 5 0 1 3 3 4 4 1 2	0 0 0 1 0 0 3 2 0 0 0 2	5 4 7 0 0 1 1	10 9 8 24 6 2 0 8	4 0 0 2 4 0 8 0	TO 0 1 0 2 1 1 5	STT 0 1 1 1 2 0 4 0	Bli ss 2 1 0 1 0 0 0 0 0 0	0 0 0 0 0 1 1 0	+/- 16 19 15 21 12 0 7	2 ^r	Dead I Shootin FG% SPT% FT% SPT% FT% FT% FT% FT% FT% FT% FT% FT% FT% F	6-10 Ball Rebo ng By Po 5-15 2-4 1-6 8-22 0-5 3-4 6-20 1-6 4-5	33.31 50.01 16.71 36.41 0.01 751 30.01 801
NO. Name 3 KeKe McKin 14 Tatyana Wyr 1 Sabrina Hair 10 Rhyne Howa 12 Amanda Pas 21 Ogechi Anya 32 Jaida Rope 5 Blair Green 44 Nae Nae Co	att II nes C ard C schal C agaligbo	Min 32:49 17:21 21:32 34:39 24:02 08:39 26:18 22:19 06:35	FG M-A 3-8 3-13 2-4 11-21 3-9 1-3 0-7 3-8 0-1	3P MA 1-3 0-1 1-3 2-8 0-0 0-0 0-3 0-2 0-0	M-A 3-4 3-3 3-9 0-0 0-0 0-0 0-0 2-2 0-0	0R 4 6 4 3 1 0 0 1	DR TO 6 10 4 10 2 6 2 5 0 1 3 3 3 4 4 4 1 2 0 0	0 0 0 0 0 0 0 0 0 0 0 0 0 0 0 0 0 0 0	5 4 7 0 0 1 1 1	10 9 8 24 6 2 0 8	4 0 0 2 4 0 8 0 0	TO 0 1 0 2 1 1 5 1	0 1 1 1 1 2 0 4 0 0	Bli ss 2 1 0 1 0 0 0 0 0 0 0	0 0 0 0 1 1 0 0	+/- 16 19 15 21 12 0 7 9	2 ^r	Dead I Shootin FG% SPT% FT% SPT% FT% FT% FT% FT% FT% FT% FT% FT% FF% FF	6-10 Ball Rebo ng By Pe 5-15 2-4 1-6 8-22 0-5 3-4 6-20 1-6 4-5 7-17	33.31 50.01 16.71 36.41 0.01 751 30.01 16.71 801
NO. Name 3 KeKe McKin 14 Tatyana Wy: 1 Sabrina Hair 10 Rhyne Howa 12 Amanda Pas 21 Ogechi Anya 32 Jaida Roper 5 Blair Green 4 Nae Nae Co 34 Emma King	att II nes C ard C schal C agaligbo	Min 32:49 17:21 21:32 34:39 24:02 08:39 26:18 22:19	FG 8-A 3-8 3-13 2-4 11-21 3-9 1-3 0-7 3-8	3P M-A 1-3 0-1 1-3 2-8 0-0 0-0 0-3 0-2	M-A 3-4 3-3 3-9 0-0 0-0 0-0 0-0 2-2	0R 4 6 4 3 1 0 0 0	DR TO 6 10 4 10 2 6 2 5 0 1 3 3 4 4 1 2 0 0 0 0	0 0 0 1 0 0 3 2 0 0 0 2	5 4 7 0 0 1 1	10 9 8 24 6 2 0 8 0	4 0 0 2 4 0 8 0	TO 0 1 0 2 1 1 5 1 1 0	STT 0 1 1 1 2 0 4 0	Bli ss 2 1 0 1 0 0 0 0 0 0	0 0 0 0 0 1 1 0	+/- 16 19 15 21 12 0 7	2 ^r	FT% Dead I Shootin I FG% 3PT% FT% SPT% FT% SPT% SPT% SPT% SPT% SPT% SPT% SPT% SP	6-10 Ball Rebo ng By Pe 5-15 2-4 1-6 8-22 0-5 3-4 6-20 1-6 4-5 7-17 1-5	33.31 50.01 16.71 36.41 0.01 751 30.01 16.71 801 41.21
NO. Name 3 KeKe McKin 14 Tatyana Wy. 1 Sabrina Hair 10 Rhyne Howe 12 Amanda Paz 21 Ogechi Anya 32 Jaida Roper 5 Blair Green 4 Nae Nae Co 34 Emma King	att II nes C ard C schal C agaligbo	Min 32:49 17:21 21:32 34:39 24:02 08:39 26:18 22:19 06:35	FG M-A 3-8 3-13 2-4 11-21 3-9 1-3 0-7 3-8 0-1 0-0	3P M-A 1-3 0-1 1-3 2-8 0-0 0-0 0-3 0-2 0-0 0-0	M-A 3-4 3-3 3-9 0-0 0-0 0-0 2-2 0-0 0-0	OR 4 6 4 3 1 0 0 0 1 0 0 0 0	DR TO 6 10 4 10 2 6 2 5 0 1 3 3 4 4 1 2 0 0 0 0 0 0	0 0 0 1 0 3 2 0 0 0 2 1 0 0	7 0 0 1 1 1 0 0	10 9 8 24 6 2 0 8 0	AS 4 0 0 2 4 0 0 8 0 0 0 0	TO 0 1 0 2 1 1 5 1 1 0 0 0 0 0 0 0 0 0 0 0 0 0 0 0	ST 0 1 1 1 2 0 4 0 0 0 0	Bli 85 2 1 0 1 0 0 0 0 0 0 0 0	0 0 0 0 1 1 0 0 0	+/- 16 19 15 21 12 0 7 9 -2 -2	2" 3" 4 ^t	FT% Dead I Shootin I FG% 3PT% FT% SPT% FT% SPT% SPT% SPT% SPT% SPT% FF% SPT% FF% SPT% FT% FF% SPT% FT% FT% FT% SPT% FT% SPT% FT% SPT% SPT% SPT% FT% SPT% SPT% FT% SPT% SPT% FT% SPT% SPT% FT% SPT% SPT% FT% FT% SPT% FT% FT% FT% FT% FT% FT% FT% FT% FT% F	6-10 Ball Rebo ng By Pe 5-15 2-4 1-6 8-22 0-5 3-4 6-20 1-6 4-5 7-17 1-5 3-3	33.3° 50.0° 16.7° 38.4° 0.0° 75° 30.0° 16.7° 80° 41.2° 20.0° 100°
NO. Name 3 KeKe McKin 14 Tatyana Wy: 1 Sabrina Hair 10 Rhyne Howa 12 Amanda Pas 21 Ogechi Anya 32 Jaida Roper 5 Blair Green 4 Nae Nae Co 34 Emma King	att II nes C ard C schal C agaligbo	Min 32:49 17:21 21:32 34:39 24:02 08:39 26:18 22:19 06:35	FG M-A 3-8 3-13 2-4 11-21 3-9 1-3 0-7 3-8 0-1	3P MA 1-3 0-1 1-3 2-8 0-0 0-0 0-3 0-2 0-0	M-A 3-4 3-3 3-9 0-0 0-0 0-0 0-0 2-2 0-0	OR 4 6 4 3 1 0 0 0 1 0 0 0 0	DR TO 6 10 4 10 2 6 2 5 0 1 3 3 4 4 1 2 0 0 0 0	0 0 0 1 0 3 2 0 0 0 2 1 0 0	5 4 7 0 0 1 1 1	10 9 8 24 6 2 0 8 0	AS 4 0 0 2 4 0 8 0 0 0	TO 0 1 0 2 1 1 5 1 1 0 0 0 2 1 1 1 5 1 1 1 0 0 1 1 1 1 1 1 1 1 1 1 1	ST 0 1 1 1 2 0 4 0 0 0 0 9	Ble 85 2 1 0 0 1 0 0 0 0 0 0 0 0 0	0 0 0 0 0 1 1 0 0 0	+/- 16 19 15 21 12 0 7 9 -2 -2	2" 3" 4 ^t	FT% Dead! Shoote # FG% 3PT% FT% FT% # FG% 3PT% FT% # FG% 3PT% FT% # FG% 3PT% FT% M FG% M FG%	6-10 Ball Rebo 5-15 2-4 1-6 8-22 0-5 3-4 6-20 1-6 4-5 7-17 1-5 3-3 26-74	33.31 50.01 16.71 36.41 0.01 751 30.01 16.71 801 41.21 20.01 1001 35.11
NO. Name 3 KeKe McKin 14 Tatyana Wy. 1 Sabrina Hair 10 Rhyne Howe 12 Amanda Paz 21 Ogechi Anya 32 Jaida Roper 5 Blair Green 4 Nae Nae Co 34 Emma King	att II nes C ard C schal C agaligbo	Min 32:49 17:21 21:32 34:39 24:02 08:39 26:18 22:19 06:35	FG M-A 3-8 3-13 2-4 11-21 3-9 1-3 0-7 3-8 0-1 0-0	3P M-A 1-3 0-1 1-3 2-8 0-0 0-0 0-3 0-2 0-0 0-0	M-A 3-4 3-3 3-9 0-0 0-0 0-0 2-2 0-0 0-0	OR 4 6 4 3 1 0 0 0 1 0 0 0 0	DR TO 6 10 4 10 2 6 2 5 0 1 3 3 4 4 1 2 0 0 0 0 0 0	0 0 0 1 0 3 2 0 0 0 2 1 0 0	7 0 0 1 1 1 0 0	10 9 8 24 6 2 0 8 0	AS 4 0 0 2 4 0 8 0 0 0	TO 0 1 0 2 1 1 5 1 1 0 0 0 2 1 1 1 5 1 1 1 0 0 1 1 1 1 1 1 1 1 1 1 1	ST 0 1 1 1 2 0 4 0 0 0 0 9	Ble 85 2 1 0 0 1 0 0 0 0 0 0 0 0 0	0 0 0 0 0 1 1 0 0 0	+/- 16 19 15 21 12 0 7 9 -2 -2	2" 3" 4 ^t	FT% Dead! Shoode FG% SPT% SPT%	6-10 Ball Rebo 5-15 2-4 1-6 8-22 0-5 3-4 6-20 1-6 4-5 7-17 1-5 3-3 26-74 4-20	33.31 50.01 16.71 36.41 0.01 751 30.01 16.71 801 41.21 20.01 1001 35.11
NO. Name 3 KeKe McKin 14 Tatyana Wy. 1 Sabrina Hair 10 Rhyne Howe 12 Amanda Paz 21 Ogechi Anya 32 Jaida Roper 5 Blair Green 4 Nae Nae Co 34 Emma King	att II nes C ard C schal C agaligbo	Min 32:49 17:21 21:32 34:39 24:02 08:39 26:18 22:19 06:35	FG M-A 3-8 3-13 2-4 11-21 3-9 1-3 0-7 3-8 0-1 0-0	3P M-A 1-3 0-1 1-3 2-8 0-0 0-0 0-3 0-2 0-0 0-0	M-A 3-4 3-3 3-9 0-0 0-0 0-0 2-2 0-0 0-0	OR 4 6 4 3 1 0 0 0 1 0 0 0 0	DR TO 6 10 4 10 2 6 2 5 0 1 3 3 4 4 1 2 0 0 0 0 0 0	0 0 0 1 0 3 2 0 0 0 2 1 0 0	7 0 0 1 1 1 0 0	10 9 8 24 6 2 0 8 0	AS 4 0 0 2 4 0 8 0 0 0	TO 0 1 0 2 1 1 5 1 1 0 0 0 2 1 1 1 5 1 1 1 0 0 1 1 1 1 1 1 1 1 1 1 1	ST 0 1 1 1 2 0 4 0 0 0 0 9	Ble 85 2 1 0 0 1 0 0 0 0 0 0 0 0 0	0 0 0 0 0 1 1 0 0 0	+/- 16 19 15 21 12 0 7 9 -2 -2	2" 3" 4 ^t	FT% Dead Shootin FG% SPT% FT% FG% SPT% FT% FG% SPT% FT% FT% M FG% SPT% FT% M FG% SPT% FT% FT%	6-10 Ball Rebo ng By Pe 5-15 2-4 1-6 8-22 0-5 3-4 6-20 1-6 4-5 7-17 1-5 3-3 26-74 4-20 11-18	33.31 50.01 16.77 36.41 0.01 751 30.01 16.77 801 41.21 20.01 1001 35.11 20.01 61.11
NO. Name 3 KeKe McKin 14 Tatyana Wy. 1 Sabrina Hair 10 Rhyne Howe 12 Amanda Paz 21 Ogechi Anya 32 Jaida Roper 5 Blair Green 4 Nae Nae Co 34 Emma King	att II nes C ard C schal C agaligbo	Min 32:49 17:21 21:32 34:39 24:02 08:39 26:18 22:19 06:35	FG M-A 3-8 3-13 2-4 11-21 3-9 1-3 0-7 3-8 0-1 0-0	3P MA 1-3 0-1 1-3 2-8 0-0 0-0 0-3 0-2 0-0 0-0 4-20	M-A 3-4 3-3 3-9 0-0 0-0 0-0 2-2 0-0 0-0	OR 4 6 4 3 1 0 0 0 1 0 0 0 0 1 9 19	DR TO 6 10 4 10 2 6 2 5 0 1 3 3 3 4 4 1 2 0 0 0 0 0 0 22 4	T PF 0 0 0 0 1 0 0 3 3 2 0 0 0 0 2 1 1 0 0 0 0 0 0 0 0 0 0 0 0	5 4 7 0 0 1 1 1 0 0	10 9 8 24 6 2 0 8 0 0 67	AS 4 0 0 2 4 4 0 0 0 0 0 18 Te	0 1 0 2 1 1 5 1 1 0 0 0	ST 0 1 1 1 2 0 4 0 0 0 0 9 mical	Bli 85 2 1 0 1 0 0 0 0 0 4	0 0 0 0 1 1 0 0 0 0 0 2	+/- 16 19 15 21 12 0 7 9 -2 -2	2" 3" 4 ^t	FT% Dead Shootin FG% SPT% FT% FG% SPT% FT% FG% SPT% FT% FT% M FG% SPT% FT% M FG% SPT% FT% FT%	6-10 Ball Rebo 5-15 2-4 1-6 8-22 0-5 3-4 6-20 1-6 4-5 7-17 1-5 3-3 26-74 4-20	33.31 50.01 16.71 36.41 0.01 751 30.01 16.71 801 41.21 20.01 1001 35.11 20.01 61.11
NO. Name 3 Keke McKin 14 Tatyara Wyi. 15 Sabrina Hair 10 Rityne Howe 12 Amanda Pas 21 Ogechi Anya 32 Jaida Roper 5 Blair Green 44 Nae Nae Co 34 Emma King. Totalts	att in it is seen of the interest of the inter	Min 32:49 17:21 21:32 34:39 24:02 08:39 26:18 22:19 06:35 05:46	FG M-A 3-8 3-13 2-4 11-21 3-9 1-3 0-7 3-8 0-1 0-0	3P MA 1-3 0-1 1-3 2-8 0-0 0-0 0-3 0-2 0-0 0-0 0-0	M-A 3-4 3-3 3-9 0-0 0-0 0-0 2-2 0-0 0-0 11-18	OR 4 6 4 3 1 0 0 0 1 0 0 0 0 1 9 19	08 TO 6 10 4 10 2 6 2 5 0 1 3 3 3 4 4 4 1 2 0 0 0 0 0 0 22 4	T PF 0 0 0 0 1 0 0 3 3 2 2 0 0 0 2 2 1 1 0 0 0 0 0 0 0 0 0 0 0	5 4 7 0 0 1 1 1 0 0	10 9 8 24 6 2 0 8 0 0 0 67	AS 4 0 0 2 4 4 0 0 0 0 0 18 Te	0 1 0 2 1 1 5 1 1 0 0 12 echr	ST 0 1 1 1 2 0 4 0 0 0 0 9 mical	Bli	0 0 0 0 0 0 0 0 0 0 0 0 0 0 0 0 0 0 0	+/- 16 19 15 21 12 0 7 9 -2 -2	2" 3" 4 ^t	FT% Dead Shootin FG% SPT% FT% FG% SPT% FT% FG% SPT% FT% FT% M FG% SPT% FT% M FG% SPT% FT% FT%	6-10 Ball Rebo ng By Pe 5-15 2-4 1-6 8-22 0-5 3-4 6-20 1-6 4-5 7-17 1-5 3-3 26-74 4-20 11-18	33.31 50.01 16.71 36.41 0.01 751 30.01 16.71 801 41.21 20.01 1001 35.11 20.01 61.11
NO. Name 3 Keke McKin 14 Tatyana Wyi. 1 Sabrina Hair 10 Rhyne Howa 12 Amanda Pat 21 Ogechi Anya 22 Jaida Roper 5 Blair Green 44 Nae Nae Co 34 Emma King Totals Biggest lead	att in the second of the secon	Min 32:49 17:21 21:32 34:39 24:02 08:39 26:19 06:35 05:46	FG M-A 3-8 3-13 2-4 11-21 3-9 1-3 0-7 3-8 0-1 0-0 26-74	3P MA 1-3 0-1 1-3 2-8 0-0 0-0 0-3 0-2 0-0 0-0 0-0 0-0 0-0 0-0 0-0	M-A 3-4 3-3 3-9 0-0 0-0 0-0 2-2 0-0 0-0 11-18	OR 4 6 4 3 1 0 0 0 1 0 0 0 0 1 9 19	08 TO 6 10 4 10 2 6 2 5 0 1 3 3 4 4 1 2 0 0 0 0 0 0 22 4	T PF 0 0 0 0 1 1 0 3 2 2 0 0 0 2 1 1 0 0	5 4 7 0 0 1 1 1 0 0	10 9 8 24 6 2 0 8 0 0 0 67	AS 4 0 0 2 4 4 0 0 0 0 0 18 Te	0 1 0 2 1 1 5 1 1 0 0 0	ST 0 1 1 1 2 0 4 0 0 0 0 9 mical	Bli 85 2 1 0 1 0 0 0 0 0 4	0 0 0 0 0 0 0 0 0 0 0 0 0 0 0 0 0 0 0	+/- 16 19 15 21 12 0 7 9 -2 -2	2" 3" 4 ^t	FT% Dead Shootin FG% SPT% FT% FG% SPT% FT% FG% SPT% FT% FT% M FG% SPT% FT% M FG% SPT% FT% FT%	6-10 Ball Rebo ng By Pe 5-15 2-4 1-6 8-22 0-5 3-4 6-20 1-6 4-5 7-17 1-5 3-3 26-74 4-20 11-18	33.3° 50.0° 16.7° 36.4° 0.0° 75° 30.0° 16.7° 80° 11.2° 20.0° 100° 35.1° 20.0° 61.1°
14 Tatyana Wyr 1 Sabrina Hair 10 Rhyne Howa 12 Amanda Pas 21 Ogechi Anya 32 Jaida Roper 5 Blair Green 44 Nae Nae Co 34 Emma King	att in the second of the secon	Min 32:49 17:21 21:32 34:39 24:02 08:39 26:18 22:19 06:35 05:46	FG M-A 3-8 3-13 2-4 111-21 3-9 1-3 0-7 3-8 0-1 0-0 26-74	3P MA 1-3 0-1 1-3 2-8 0-0 0-0 0-3 0-2 0-0 0-0 0-0	M-A 3-4 3-3 3-9 0-0 0-0 0-0 0-0 2-2 0-0 0-0 11-18	0m 4 6 4 3 1 0 0 0 1 1 0 0 0 0 S 8 19	DR TO 6 10 4 10 2 6 2 5 0 1 3 3 3 4 4 4 1 2 0 0 0 0 0 0 22 4	T PF 0 0 0 0 1 0 0 3 3 2 2 0 0 0 2 2 1 1 0 0 0 0 0 0 0 0 0 0 0	5 4 7 0 0 1 1 1 0 0	10 9 8 24 6 2 0 8 0 0 0 67	AS 4 0 0 2 4 0 8 0 0 0 0 18 To	0 1 0 2 1 1 5 1 1 0 0 12 echr	ST 0 1 1 1 2 0 4 4 0 0 0 0 9 9 inical	88 2 1 0 0 0 0 0 0 0 0 0 0 0 0 0 0 0 0 0 0	0 0 0 0 0 0 0 0 0 0 0 0 0 0 0 0 0 0 0	+/- 16 19 15 21 12 0 7 9 -2 -2	2" 3" 4 ^t	FT% Dead Shootin FG% SPT% FT% FG% SPT% FT% FG% SPT% FT% FT% M FG% SPT% FT% M FG% SPT% FT% FT%	6-10 Ball Rebo ng By Pe 5-15 2-4 1-6 8-22 0-5 3-4 6-20 1-6 4-5 7-17 1-5 3-3 26-74 4-20 11-18	33.31 50.01 16.71 36.41 0.01 751 30.01 16.71 801 41.21 20.01 1001 35.11 20.01 61.11
NO. Name 3 Keke McKin 14 Tatyana Wiy- 1 Sabrina Hair 10 Rhyne Hows 12 Amanda Pas 21 Ogechi Anys 23 Jaida Roper 5 Blair Green 44 Nao Nao Co 34 Emma King Team Totals Biggest lead Best Scoring Rui	STET 0 (1st 10:00) 15 (2nd 3:54)	Min 32:49 17:21 21:32 34:39 24:02 08:39 26:19 06:35 05:46	FG M-A 3-8 3-13 2-4 11-21 3-9 1-3 0-7 3-8 0-1 0-0 26-74	3P MA 1-3 0-1 1-3 2-8 0-0 0-0 0-3 0-2 0-0 0-0 0-0 0-0 0-0 0-0 0-0	M-A 3-4 3-3 3-9 0-0 0-0 0-0 0-0 0-0 11-18 from yers	0m 4 6 4 3 1 0 0 0 1 1 0 0 0 0 S 8 19	DR TO 6 10 4 10 2 6 2 5 0 1 3 3 4 4 4 2 0 0 0 0 0 0 22 4 STET 11 26 11	T PP PP 0 0 0 0 1 0 0 0 0 0 0 0 0 0 0 0 0	7 0 0 1 1 1 0 0 19	10 9 8 24 6 2 0 8 0 0 0 67	AS 4 0 0 2 4 0 8 0 0 0 18 Tell 1st 2	TO 0 1 0 2 1 1 5 1 1 0 0 12 echr	ST 0 1 1 1 2 0 4 0 0 0 0 9 mical sod Strict	Bli ss 2 1 0 0 0 0 0 0 0 0 0 0 Four icorii sth T 18	0 0 0 0 1 1 0 0 0 0 0 0 0 0 0 0 0 0 0 0	+/- 16 19 15 21 12 0 7 9 -2 -2	2" 3" 4 ^t	FT% Dead I Shootin FG% SPT% FT% FG% SPT% FT% FG% SPT% FT% FG% SPT% FT% M FG% SPT% FT% M FG% SPT% FT%	6-10 Ball Rebo ng By Pe 5-15 2-4 1-6 8-22 0-5 3-4 6-20 1-6 4-5 7-17 1-5 3-3 26-74 4-20 11-18	33.31 50.01 16.71 36.41 0.01 751 30.01 16.71 801 41.21 20.01 1001 35.11 20.01 61.11

LIVESTATS

Notables: This was the 22nd all-time meeting between and Middle Tennessee in women's basketball with UK leading the all-time series in games played, 17-5 ... The Wildcats started the third quarter on a 13-0 run (15-0 counting the final two points of the second quarter), which was UK's biggest of the season and the second run of 10-0 or better this season ... Sabrina Haines hit four 3-pointers in the game tying a career high she set back at Arizona State vs. Oregon.

<u>LIVESTATS</u>

Notables: The Wildcats scored the first eight points of the game – including the first seven from Rhyne Howard ... Kentucky has scored exactly 67 points in each of its first three games this season ... UK had two players grab 10 or more rebounds tonight – McKinney with 10 and Wyatt with 10 – marking the first time UK has had two players record double-digit rebounds since Evelyn Akhator and Taylor Murray accomplished the feat at LSU in January 2017.



4

KENTUCKY 50, VIRGINIA 47 - FINAL

Nov. 16, 2019 • Charlottesville, Va. (JPJ Arena)

| County | C

E

KENTUCKY 79, MOREHEAD STATE 54 - FINAL

Nov. 21, 2019 • Lexington, Ky. (Memorial Coliseum)

							9 Men	d St.												Atten	anation:
												gton									
MCAA					11																
						20	19-20	Wome	n's B	lasketi	ball									rinter. He	
Morehead St 54		D.	cord: 2-												Ome	###: D	rveriy r	opens, re	nea G	inteer, ine	yvna c
MOTERICAL OL - 54		ne ne	FG.	3P	FT	Ret	oour	de	Fou	ıle					Blo	nke		Sh	ootin	na By P	eriod
NO. Name		Min	M-A	M-A	M-A					FD	ΓP	AS	то	ST	BS	BA	+/-	ast FC		2.9	22
2 Ellie Johnson	F		1-3	0-0	1-2		5				3	0	3	0	0	1	-19		T%	1.4	25
10 Jaleesa Avery	, F		0-3	0-0	6-6	3	5	8	1		6	1	0	1	1	0	-15	FT	%	8-9	88.
1 Breuna Jacks			3-9	0-4	4-4		4		2		10	1	3	0	0	3	-18	and FG	3%	3-8	37.
11 Ariel Kirkwood			1-3	0-0	1-1	2	6				3	0	6	1	2	0	-13		T%.	0.2	0
25 Lakeita Chapp			0-0	0-0	0-0		0	0			0	1	2	0	0	0	-7	FT		56	83.
4 Tomiyah Alfor	d	29:55	4-9	0-0	3-4	3	5	8	1	5	11	1	2	1	0	1	-18	ard FC		7.16	43
00 Alyssa Nieves	3	21:40	2-10	1-5	3-3	0	1	1	2	1	8	1	0	1	0	0	-13	39	T%.	2.5	40.
5 Mackenzie Sc	chwarber	20:23	0-1	0-0	0-0	0	3	3	2	2	0	0	5	0	0	0	-11	FT	%	3-3	10
24 Jazzmyn Elst	on	17:49	4-8	2-5	1-4	1	0	1	2	2	11	0	2	1	0	1	-2	eth FC	3%	4:14	28.
23 Orlandra Hum	phries	10:22	1-1	0-0	0-0		4	5			2	0	1	0	1	0	-9	30	T%.	0.3	-0
3 Mchale Grant		00:01	0-0	0-0	0-0	0	0	0	0	0	0	0	0	0	0	0	0	FT		3-6	5
Team						0	0	0			0		1					GM FG	3%	16-47	34.
Totals			16-47	3-14	19-24	10	33	43	19 :	20 8	54	5	25	5	4	6				3-14	21.
																	-25	3P			
Kentucky - 79			FG	3P	FT		ebou			uls	TP		TO		Fou	ls::N		FT	% Dead E	19-24 Ball Reb	ounds:
NO. Name		Min	FG M-A	3P M-A	M-A	OR	DR	тот	PF	FD		AS	то	ST	Ble 88	ls::N	e/-	Sh 1 st FG	% Dead E nootin	19-24 Ball Reb ng By P 9-19	eriod 47.
NO. Name 3 KeKe McKinn		Min 21:21	FG M-A 3-4	3P M-A 0-0	M-A 0-0	OR 1	DR 1	тот	pF 1	FD 0	6	AS 0	TO 0	ST 1	Bli BS	ocks BA	•/- 31	Sh 1 st FG 3P	ead F lootings	19-24 Ball Reb 19 By P 9-19 4-6	eriod 47. 66.
NO. Name 3 KeKe McKinn 14 Tatyana Wyat	t F	Min 21:21 19:37	FG M-A 3-4 5-7	3P M-A 0-0 0-0	M-A 0-0 0-3	0R 1 2	DR 1 6	тот 2 8	1 1	0 1	6	AS 0 0	TO 0 0	ST 1 0	Ble BS 4	ocks BA 0	#/- 31 21	Sh 1 st FG 3P FT	Dead E nootin T%	19-24 Ball Rebi ng By Pi 9-19 4-6 5-10	eriod 47. 66.
NO. Name 3 KeKe McKinn 14 Tatyana Wyat 1 Sabrina Haine	t F	Min 21:21 19:37 29:01	FG M-A 3-4 5-7 4-9	3P M-A 0-0 0-0 3-7	M-A 0-0 0-3 3-4	0R 1 2 2	1 6 3	2 8 5	1 1 1	0 1 4	6 10 14	0 0 1	0 0 1	ST 1 0	Ble BS 4 1 0	DCKS BA 0 0	*/- 31 21 35	Sh 1 st FG 3P FT 2 nd FG	Dead F nootin 1% T% %	19-24 Ball Reb 9-19 4-6 5-10 9-18	eriod 47. 66. 5
NO. Name 3 KeKe McKinn 14 Tatyana Wyat 1 Sabrina Haine 10 Rhyne Howan	t F	Min 21:21 19:37 29:01 21:35	FG M-A 3-4 5-7 4-9 9-20	3P M-A 0-0 0-0 3-7 5-11	M-A 0-0 0-3 3-4 1-2	0R 1 2 2 3	1 6 3	2 8 5 6	1 1 1 3	0 1 4 3	6 10 14 24	0 0 1 3	0 0 1	ST 1 0 4	Ble BS 4 1 0	DCKS BA 0 0 0	#/- 31 21 35 21	Sh 1 st FG 3P FT 2 nd FG	% Dead E	19-24 Ball Rebi 9-19 4-6 5-10 9-18 3-10	eriod 47. 66. 50. 30.
NO. Name 3 KeKe McKinn 14 Tatyana Wyat 1 Sabrina Haine 10 Rhyne Howan 12 Amanda Pasc	t F	Min 21:21 19:37 29:01 21:35 29:29	FG M-A 3-4 5-7 4-9 9-20 1-6	3P M-A 0-0 0-0 3-7 5-11 1-3	0-0 0-3 3-4 1-2 0-0	0R 1 2 2 3 2	1 6 3 3 5	2 8 5 6 7	1 1 1 3 2	0 1 4 3 2	6 10 14 24 3	0 0 1 3 8	0 0 1 0	ST 1 0 0 4 0	Ble BS 4 1 0 0	DCKS BA 0 0 0 1	*/- 31 21 35 21 11	Sh 1 st FG 3P FT 2 nd FG 3P	oead E nootin T% % 3% T%	19:24 Ball Reb 9:19 4:6 5:10 9:18 3:10 0:1	eriod 47. 66. 50. 30.
NO. Name 3 KeKe McKinn 14 Tatyana Wyat 1 Sabrina Haine 10 Rhyne Howan 12 Amanda Pasc 5 Blair Green	t F	Min 21:21 19:37 29:01 21:35 29:29 26:15	FG M-A 3-4 5-7 4-9 9-20 1-6 3-9	3P M-A 0-0 0-0 3-7 5-11 1-3 1-5	M-A 0-0 0-3 3-4 1-2 0-0 5-8	0R 1 2 2 3 2	1 6 3 3 5	2 8 5 6	1 1 1 3 2 2	0 1 4 3 2 5	6 10 14 24 3 12	0 0 1 3 8	0 0 1 0 1 3	ST 1 0 0 4 0 2	Ble 88 4 1 0 0 1 0	0 0 0 1 0	*/- 31 21 35 21 11 3	Sh 1 st FG 3P FT 2 nd FG 3P FT 3 rd FG	Dead F nootin 1% 1% 1% 1% 1%	19:24 Ball Reb 9:19 4:6 5:10 9:18 3:10 0:1 8:17	eriod 47. 66. 50. 30.
NO. Name 3 KeKe McKinn 14 Tatyana Wyat 1 Sabrina Haine 10 Rhyne Howan 12 Amanda Pasc 5 Blair Green 32 Jaida Roper	t F s G d G thal G	Min 21:21 19:37 29:01 21:35 29:29	FG M-A 3-4 5-7 4-9 9-20 1-6	3P M-A 0-0 0-0 3-7 5-11 1-3	0-0 0-3 3-4 1-2 0-0	0R 1 2 2 3 2 1	1 6 3 3 5	7 2 2 2 2 2 2 2 2 2 2 2 2 2 2 2 2 2 2 2	1 1 1 3 2 4	0 1 4 3 2 5	6 10 14 24 3	0 0 1 3 8 1	0 0 1 0	ST 1 0 0 4 0 2 0	Ble 88 4 1 0 0 1 0 0 0	0 0 0 1 0 1	+/- 31 21 35 21 11 3	Sh 1 st FG 3P FT 2 nd FG 3P TT 3 rd FG	Dead Foodings	19-24 Ball Reb 19-19 4-6 5-10 9-18 3-10 0-1 8-17 4-8	eriod 47. 66. 50. 30. 47.
NO. Name 3 KeKe McKinn 14 Tatyana Wyat 1 Sabrina Haine 10 Rhyne Howan 12 Amanda Pasc 5 Blair Green 32 Jaida Roper 44 Nae Nae Cole	t F s G d G thal G	Min 21:21 19:37 29:01 6 21:35 29:29 26:15 24:17 09:38	FG M-A 3-4 5-7 4-9 9-20 1-6 3-9 3-9	3P M-A 0-0 0-0 3-7 5-11 1-3 1-5 1-3	M-A 0-0 0-3 3-4 1-2 0-0 5-8 0-0	0R 1 2 2 3 2 1 1	1 6 3 3 5 1	7 2 2 2 2 2 2 2 2 2 2 2 2 2 2 2 2 2 2 2	1 1 1 3 2 4 2	0 1 4 3 2 5 2	6 10 14 24 3 12 7	0 0 1 3 8	0 0 1 0 1 3 0	ST 1 0 0 4 0 2 0 0	Ble 88 4 1 0 0 1 1 0 0 0 0	0 0 0 1 0 1 0 2	4/- 31 21 35 21 11 3 7	Sh 1 st FG 3P FT 2 nd FG 3P 3rd FG 3P FT	Dead E nootin 1% 17% 17% 17% 17% 17%	19-24 Sall Reb 9-19 4-6 5-10 9-18 3-10 0-1 8-17 4-8 3-6	eriod 47. 66. 50. 30. 47. 50.
NO. Name 3 KeKe McKinn 14 Tatyana Wyat 1 Sabrina Haine 10 Rhyne Howan 12 Amanda Pasc 5 Blair Green 32 Jaida Roper 44 Nae Nae Cole 34 Emma King	t F s G d G thal G	Min 21:21 19:37 29:01 21:35 29:29 26:15 24:17	FG M-A 3-4 5-7 4-9 9-20 1-6 3-9 3-9 0-4	3P M-A 0-0 0-0 3-7 5-11 1-3 1-5 1-3 0-0	M-A 0-0 0-3 3-4 1-2 0-0 5-8 0-0 1-2	0R 1 2 2 3 2 1	DR 1 6 3 3 5 1 0 1	2 8 5 6 7 2 1	1 1 1 3 2 4	0 1 4 3 2 5	6 10 14 24 3 12	0 0 1 3 8 1 4	0 0 1 0 1 3	ST 1 0 0 4 0 2 0	Ble 88 4 1 0 0 1 0 0 0	0 0 0 1 0 1	*/- 31 21 35 21 11 3 7	Sh 1st FG 3P 2nd FG 3P 5T 3rd FG 3P 5T 4th FG	% Dead in the continue of the	19-24 Sall Reb 9-19 4-6 5-10 9-18 3-10 0-1 8-17 4-8 3-6 3-19	eriod 47. 66. 50. 30. 47. 50. 55.
NO. Name 3 KeKe McKinn 14 Tatyana Wyat 1 Sabrina Haine 10 Rhyne Howan 12 Amanda Pasc 5 Blair Green 32 Jaida Roper 44 Nae Nae Cole 34 Emma King	t F s G d G thal G	Min 19:37 29:01 21:35 29:29 26:15 24:17 09:38 08:55	FG M-A 3-4 5-7 4-9 9-20 1-6 3-9 3-9 0-4 0-4	3P M-A 0-0 0-0 3-7 5-11 1-3 1-5 1-3 0-0 0-3	M-A 0-0 0-3 3-4 1-2 0-0 5-8 0-0 1-2 0-0	0R 1 2 2 3 2 1 1 0 0	1 6 3 3 5 1 0	2 8 5 6 7 2 1 1	1 1 1 3 2 2 4 2	0 1 4 3 2 5 2 0	6 10 14 24 3 12 7 1	0 0 1 3 8 1 4 0	TO 0 0 1 0 1 3 0 1 0 0	ST 1 0 0 4 0 2 0 0 0 0	Ble 88 4 1 0 0 1 0 0 0 0 0 0	0 0 1 0 1 0 2 0	*/- 31 21 35 21 11 3 7 -6	Sh 1st FG 3P 2nd FG 3P 5T 3rd FG 3P 5T 4th FG	Dead Encoding	19-24 Sall Reb 9-19 4-6 5-10 9-18 3-10 0-1 8-17 4-8 3-6	96. 50. 30. 47. 50. 5
NO. Name 3 KeKe McKinn 14 Tatyana Wyat 1 Sabrina Haine 10 Rhyne Howan 12 Amanda Pasc 5 Blair Green 32 Jaida Roper 44 Nae Nae Cole 34 Emma King 21 Ogechi Anyag	t F s G d G thal G	Min 19:37 29:01 21:35 29:29 26:15 24:17 09:38 08:55	FG M-A 3-4 5-7 4-9 9-20 1-6 3-9 3-9 0-4 0-4	3P M-A 0-0 0-0 3-7 5-11 1-3 1-5 1-3 0-0 0-3 0-0	M-A 0-0 0-3 3-4 1-2 0-0 5-8 0-0 1-2 0-0 0-0	0R 1 2 2 3 2 1 1 0 0 0	1 6 3 3 5 1 0 1 0	2 8 5 6 7 2 1 1 0	1 1 1 3 2 2 4 2 2 2 2	FD 0 1 4 3 2 5 2 2 0 0	6 10 14 24 3 12 7 1 0 2	0 0 1 3 8 1 4 0	TO 0 0 1 0 1 3 0 1 0 0 0	ST 1 0 0 4 0 2 0 0 0 0	Ble 88 4 1 0 0 1 0 0 0 0 0 0	0 0 1 0 1 0 2 0	*/- 31 21 35 21 11 3 7 -6	Sh 1st FG 3P 2nd FG 3P FT 3rd FG 3P FT 4th FG	Ocad E cootin The The The The The The The The The The	19-24 3all Rebi 9-19 4-6 5-10 9-18 3-10 0-1 8-17 4-8 3-6 3-19 0-8	seriod 47. 66. 50. 30. 47. 50. 5. 15. 0.
NO. Name 3 KeKe McKinn 14 Tatyana Wyat 1 Sabrina Haine 10 Rhyne Howan 12 Amanda Pasc 5 Blair Green 32 Jaida Roper 44 Nae Nae Cole 34 Emma King 21 Ogechi Anyag	t F s G d G thal G	Min 19:37 29:01 21:35 29:29 26:15 24:17 09:38 08:55	FG M-A 3-4 5-7 4-9 9-20 1-6 3-9 3-9 0-4 0-4 1-1	3P M-A 0-0 0-0 3-7 5-11 1-3 1-5 1-3 0-0 0-3 0-0	M-A 0-0 0-3 3-4 1-2 0-0 5-8 0-0 1-2 0-0 0-0	0R 1 2 2 3 2 1 1 0 0 0	DR 1 6 3 5 1 0 1 0 1	7 2 1 1 0 1 4	1 1 1 3 2 2 4 2 2 2 2	FD 0 1 4 3 2 5 2 2 0 0	6 10 14 24 3 12 7 1 0 2	AS 0 0 1 3 8 1 4 0 1 0	TO 0 0 1 1 3 0 1 0 0 0 0 6	ST 1 0 0 4 0 2 0 0 0 0 7	Blid BS 4 1 0 0 1 0 0 0 0 0 0	0 0 0 1 0 1 0 2 0	#/- 31 21 35 21 11 3 7 -6 2 0	Sh 1st FG 3P FT 2nd FG 3P FT 3rd FG 3P FT 4th FG 3P FT GM FG	Ocad E cootin The The The The The The The The The The	19:24 3all Rebr 9:19 4:6 5:10 9:18 3:10 0:1 8:17 4:8 3:6 3:19 0:8 2:2	eriod 47. 66. 50. 30. 47. 50. 50. 15. 0.
NO. Name 3 KeKe McKinn 14 Tatyana Wyat 1 Sabrina Haine 10 Rhyne Howan 12 Amanda Pasc 5 Blair Green 32 Jaida Roper 44 Nae Nae Cole 34 Emma King 21 Ogechi Anyag	t F s G d G thal G	Min 19:37 29:01 21:35 29:29 26:15 24:17 09:38 08:55	FG M-A 3-4 5-7 4-9 9-20 1-6 3-9 3-9 0-4 0-4 1-1	3P M-A 0-0 0-0 3-7 5-11 1-3 1-5 1-3 0-0 0-3 0-0	M-A 0-0 0-3 3-4 1-2 0-0 5-8 0-0 1-2 0-0 0-0	0R 1 2 2 3 2 1 1 0 0 0	DR 1 6 3 5 1 0 1 0 1	7 2 1 1 0 1 4	1 1 1 3 2 2 4 2 2 2 2	FD 0 1 4 3 2 5 2 2 0 0	6 10 14 24 3 12 7 1 0 2	AS 0 0 1 3 8 1 4 0 1 0	TO 0 0 1 1 3 0 1 0 0 0 0 6	ST 1 0 0 4 0 2 0 0 0 0 7	Blid BS 4 1 0 0 1 0 0 0 0 0 0	0 0 0 1 0 0 0 0 0 0 0 0 0 0 0 0 0 0 0 0	#/- 31 21 35 21 11 3 7 -6 2 0	Sh 1st FG 3P FT 2nd FG 3P FT 3rd FG 3P FT 4th FG 3P FT GM FG	ocad E cootin co	19-24 3all Reb 9-19 4-6 5-10 9-18 3-10 0-1 8-17 4-8 3-6 3-19 0-8 2-2 29-73	eriod 47. 66. 50. 30. 47. 50. 50. 15. 0. 10.
NO. Name 3 KeKe McKinn 14 Tatyana Wyat 1 Sabrina Haine 10 Rhyne Howan 12 Amanda Pasc 5 Blair Green 32 Jaida Roper 44 Nae Nae Cole 34 Emma King 21 Ogechi Anyag	t F s G d G thal G	Min 19:37 29:01 21:35 29:29 26:15 24:17 09:38 08:55	FG M-A 3-4 5-7 4-9 9-20 1-6 3-9 3-9 0-4 0-4 1-1	3P M-A 0-0 0-0 3-7 5-11 1-3 1-5 1-3 0-0 0-3 0-0	M-A 0-0 0-3 3-4 1-2 0-0 5-8 0-0 1-2 0-0 0-0	0R 1 2 2 3 2 1 1 0 0 0	DR 1 6 3 5 1 0 1 0 1	7 2 1 1 0 1 4	1 1 1 3 2 2 4 2 2 2 2	FD 0 1 4 3 2 5 2 2 0 0	6 10 14 24 3 12 7 1 0 2	AS 0 0 1 3 8 1 4 0 1 0	TO 0 0 1 1 3 0 1 0 0 0 0 6	ST 1 0 0 4 0 2 0 0 0 0 7	Blid BS 4 1 0 0 1 0 0 0 0 0 0	0 0 0 1 0 0 0 0 0 0 0 0 0 0 0 0 0 0 0 0	#/- 31 21 35 21 11 3 7 -6 2 0	Sh 1st FG 3P FT 2nd FG 3P 3rd FG 3P 4th FG 3P FT GM FG	ocad E cootin	19-24 3all Reb 9-19 4-6 5-10 9-18 3-10 0-1 8-17 4-8 3-6 3-19 0-8 2-2 29-73 11-32	eriod 47. 66. 50. 30. 47. 50. 50. 15. 0. 10. 39. 34. 52.
NO. Name 3 KeKe McKinn 14 Tatyana Wyat 1 Sabrina Haine 10 Rhyne Howan 12 Amanda Pasc 5 Blair Green 32 Jaida Roper 44 Nae Nae Cole 34 Emma King 21 Ogechi Anyag	t F s G d G thal G	Min 19:37 29:01 21:35 29:29 26:15 24:17 09:38 08:55	FG M-A 3-4 5-7 4-9 9-20 1-6 3-9 3-9 0-4 0-4 1-1	3P M-A 0-0 0-0 3-7 5-11 1-3 1-5 1-3 0-0 0-3 0-0	M-A 0-0 0-3 3-4 1-2 0-0 5-8 0-0 1-2 0-0 0-0	0R 1 2 2 3 2 1 1 0 0 0 3 3 1 15	DR 1 6 3 3 5 1 0 1 1 1 222	2 8 5 6 7 2 1 1 0 1 4 37	1 1 1 1 3 2 2 4 2 2 2 2 2 2	0 1 4 3 2 5 2 2 0 0	6 10 14 3 12 7 1 0 2 0 79	AS 0 0 1 3 8 1 4 0 1 0 1 8 Te	0 0 1 0 1 3 0 1 0 0 0 6 schn	ST 1 0 0 4 0 0 0 0 0 0 7	Bid BS 4 1 0 0 0 0 0 0 0 0 0 0	0 0 0 1 0 0 0 0 0 0 0 0 0 0 0 0 0 0 0 0	#/- 31 21 35 21 11 3 7 -6 2 0	Sh 1st FG 3P FT 2nd FG 3P 3rd FG 3P 4th FG 3P FT GM FG	ocad E cootin	19:24 3all Reb 9:19 4:6 5:10 9:18 3:10 0:1 8:17 4:8 3:6 3:19 0:8 2:2 29:73 11:32 10:19	eriod 47. 66. 50. 30. 47. 50. 50. 15. 0. 10. 39. 34. 52.
NO. Name 3 KeKe McKinn 14 Talyana Wyst 1 Sabrina Haine 10 Rityne Howan 12 Amanda Pasc 5 Blair Green 32 Jaida Roper 44 Nae Nae Cole 34 Emma King 21 Ogechi Anyag Team Totals	t Fes God Godhal Godhal God	Min 21:21 19:37 6 29:01 26:15 24:17 09:38 08:55 09:52	FG M-A 3-4 5-7 4-9 9-20 1-6 3-9 3-9 0-4 0-4 1-1	3P M-A 0-0 0-0 3-7 5-11 1-3 1-5 1-3 0-0 0-3 0-0	M-A 0-0 0-3 3-4 1-2 0-0 5-8 0-0 1-2 0-0 0-0	0R 1 2 2 3 2 1 1 0 0 0 3 3 1 15	1 6 3 3 5 1 0 1 1 1 1 22	2 8 5 6 7 2 1 1 0 1 4 37	1 1 1 1 3 2 2 4 2 2 2 2 2 2	0 1 4 3 2 5 2 2 0 0	6 10 14 24 3 12 7 1 0 2 0 79	AS 0 0 1 3 8 1 4 0 1 0 1 8 Te	TO 0 0 1 0 1 3 0 0 0 6 echn	ST 1 0 0 4 0 2 0 0 0 0 0 7 ical	Ble 88 4 1 0 0 0 0 0 0 0 0 Four	0 0 0 1 0 0 0 0 0 0 0 0 0 0 0 0 0 0 0 0	#/- 31 21 35 21 11 3 7 -6 2 0	Sh 1st FG 3P FT 2nd FG 3P 3rd FG 3P 4th FG 3P FT GM FG	ocad E cootin	19:24 3all Reb 9:19 4:6 5:10 9:18 3:10 0:1 8:17 4:8 3:6 3:19 0:8 2:2 29:73 11:32 10:19	eriod 47. 66. 50. 30. 47. 50. 50. 15. 0. 10. 39. 34. 52.
NO. Name 3 KeKe McKinn 14 Tatyana Wyat 15 Sabrina Hyat 10 Ribyne Howa 10 Ribyne Howa 12 Amanda Pasc 5 Blair Green 22 Jaida Roper 44 Nae Nae Cole 34 Emma King 21 Ogechi Anyag Teann Totals	t F ss G d G chal G hal G MSU 0 (1 st 10:00)	Min 21:21 19:37 6 29:01 6 21:35 6 29:29 26:15 24:17 09:38 08:55 09:52 UK	FG M-A 3-4 5-7 4-9 9-20 1-6 3-9 0-4 0-4 1-1 29-73	3P M-A 0-0 0-0 3-7 5-11 1-3 1-5 1-3 0-0 0-3 0-0 11-32	M-A 0-0 0-3 3-4 1-2 0-0 5-8 0-0 1-2 0-0 0-0	0R 1 2 2 3 2 1 1 0 0 0 0 3 3 15 15	1 6 3 3 5 1 0 1 1 1 22 2 4 SU 9	2 8 5 6 7 2 1 1 0 1 4 37	1 1 1 1 3 2 2 4 2 2 2 2 2 2	0 1 4 3 2 5 2 2 0 0	6 10 14 24 3 12 7 1 0 2 0 79	AS 0 0 1 3 8 1 4 0 1 0 1 8 Te	TO 0 0 1 0 1 3 0 0 0 6 echn	ST 1 0 0 4 0 2 0 0 0 0 0 7 ical	Ble 88 4 1 0 0 0 0 0 0 0 0 Four	0 0 0 1 0 0 0 0 0 0 0 0 0 0 0 0 0 0 0 0	#/- 31 21 35 21 11 3 7 -6 2 0	Sh 1st FG 3P FT 2nd FG 3P 3rd FG 3P 4th FG 3P FT GM FG	ocad E cootin	19:24 3all Reb 9:19 4:6 5:10 9:18 3:10 0:1 8:17 4:8 3:6 3:19 0:8 2:2 29:73 11:32 10:19	eriod 47. 66. 50. 30. 47. 50. 50. 15. 0. 10. 39. 34. 52.
NO. Name 3 KeKe McKinn 14 Tatyana Wyst 1 Sabrina Haine 10 Rityne Howan 12 Amanda Pasc 5 Blair Green 32 Jarda Roper 44 Nae Nae Cole 34 Emma King 10 Ogechi Anyag Team Totals Biggest lead Best Scoring Run	t F F F F F F F F F F F F F F F F F F F	Min 21:21 19:37 29:01 21:35 29:29 26:15 24:17 09:38 08:55 09:52 UK	FG M-A 3-4 5-7 4-9 9-20 1-6 3-9 3-9 0-4 0-4 1-1 29-73	3P M-A 0-0 0-0 3-7 5-11 1-3 1-5 1-3 0-0 0-3 0-0 11-32	M-A 0-0 0-3 3-4 1-2 0-0 5-8 0-0 1-2 0-0 0-0 10-19	0R 1 2 2 3 2 1 1 1 0 0 0 3 3 1 1 1 1 1 1 1 1 1 1 1 1	1 6 3 3 5 1 0 1 1 1 22 4 MSU 9 26	2 8 5 6 7 2 1 1 0 1 4 37	1 1 1 3 2 2 4 4 2 2 2 2 2 2 2 2 2 2 2 2 2 2 2	0 1 4 3 2 5 2 2 0 0	6 10 14 24 3 12 7 1 0 2 0 79	AS 0 0 1 3 8 1 4 0 1 0 18 Te	0 0 1 0 1 3 0 1 0 0 0 0 0 0 0 0 0 0 0 0	ST 1 0 0 4 0 0 0 0 0 0 0 0 0 0 0 0 0 0 0 0	Ble 88 4 1 0 0 0 0 0 0 0 0 0 Fou	0 0 0 0 1 0 0 0 0 0 0 0 0 0 0 0 0 0 0 0	#/- 31 21 35 21 11 3 7 -6 2 0	Sh 1st FG 3P FT 2nd FG 3P 3rd FG 3P 4th FG 3P FT GM FG	ocad E cootin	19:24 3all Reb 9:19 4:6 5:10 9:18 3:10 0:1 8:17 4:8 3:6 3:19 0:8 2:2 29:73 11:32 10:19	eriod 47. 66. 50. 30. 47. 50. 50. 15. 0. 10. 39. 34. 52.
NO. Name 3 KeKe McKinn 14 Tatyana Wyat 15 Sabrina Hyain 10 Rityne Howa 10 Rityne Howa 12 Amanda Pasc 5 Blair Green 22 Jaida Roper 44 Nae Nae Cole 34 Emma King 21 Ogechi Anyag Totals Biggest lead Best Scoring Run Lead Changes	t F ss G d G chal G hal G MSU 0 (1 st 10:00)	Min 19:37 29:01 29:01 29:01 29:02 26:15 24:17 09:38 08:55 09:52 UK 34 (3 rd 4 10(1 st 1)	FG M-A 3-4 5-7 4-9 9-20 1-6 3-9 0-4 0-4 1-1 29-73	3P M-A 0-0 0-0 3-7 5-11 1-3 1-5 1-3 0-0 0-3 0-0 11-32 Points Turnov	M-A 0-0 0-3 3-4 1-2 0-0 5-8 0-0 1-2 0-0 0-0 1-2 0-0 0-0	0R 1 2 2 3 2 1 1 1 0 0 0 3 3 1 1 1 1 1 1 1 1 1 1 1 1	1 6 3 3 5 1 0 1 1 1 22 4 MSU 9 26 10	2 8 5 6 6 7 2 1 1 0 1 4 37 UK 35 26 15	1 1 1 3 2 2 4 4 2 2 2 2 2 2 2 2 2 2 2 2 2 2 2	FD 0 1 4 3 2 5 2 2 0 0 0 19 Peri	6 10 14 24 3 12 7 1 0 2 0 79	AS 0 0 1 3 8 1 4 0 1 0 18 Te	TO 0 0 0 1 1 3 0 0 0 0 6 sechn	ST 1 0 0 4 0 2 0 0 0 0 0 7 ical	Bile 88 4 1 0 0 0 0 0 0 0 0 Four corir	0 0 0 1 0 0 0 0 0 0 0 0 0 0 0 0 0 0 0 0	#/- 31 21 35 21 11 3 7 -6 2 0	Sh 1st FG 3P FT 2nd FG 3P 3rd FG 3P 4th FG 3P FT GM FG	ocad E cootin	19:24 3all Reb 9:19 4:6 5:10 9:18 3:10 0:1 8:17 4:8 3:6 3:19 0:8 2:2 29:73 11:32 10:19	950.0 47.7 96.3 90.0 47.7 50.0 15.0 10.0 39.0 34.4 52.1
NO. Name 3 KeKe McKinn 14 Tatyana Wyst 1 Sabrina Haine 10 Rityne Howan 12 Amanda Pasc 5 Blair Green 32 Jarda Roper 44 Nae Nae Cole 34 Emma King 10 Ogechi Anyag Team Totals Biggest lead Best Scoring Run	t F F S S G G G G G G G G G G G G G G G G	Min 19:37 29:01 29:01 29:01 29:02 26:15 24:17 09:38 08:55 09:52 UK 34 (3 rd 4 10(1 st 1)	FG M-A 3-4 5-7 4-9 9-20 1-6 3-9 0-4 0-4 1-1 29-73	3P M-A 0-0 0-0 3-7 5-11 1-3 1-5 1-3 0-0 0-3 0-0 11-32	M-A 0-0 0-3 3-4 1-2 0-0 5-8 0-0 1-2 0-0 0-0 1-2 0-0 0-0	0R 1 2 2 3 2 1 1 0 0 0 0 3 3 1 1 5	1 6 3 3 5 1 0 1 1 1 22 4 MSU 9 26	2 8 5 6 7 2 1 1 0 1 4 37	1 1 1 3 2 2 4 4 2 2 2 2 2 2 2 2 2 2 2 2 2 2 2	5 2 2 0 0 Peri	6 10 14 24 3 12 7 1 0 2 0 79	AS 0 0 1 3 8 1 4 0 1 0 18 Te	TO 0 0 0 1 1 3 0 0 0 0 6 sechn	ST 1 0 0 4 0 2 0 0 0 0 0 7 ical	Bile 88 4 1 0 0 0 0 0 0 0 0 Four corir	0 0 0 1 0 0 0 0 0 0 0 0 0 0 0 0 0 0 0 0	#/- 31 21 35 21 11 3 7 -6 2 0	Sh 1st FG 3P FT 2nd FG 3P 3rd FG 3P 4th FG 3P FT GM FG	ocad E cootin	19:24 3all Reb 9:19 4:6 5:10 9:18 3:10 0:1 8:17 4:8 3:6 3:19 0:8 2:2 29:73 11:32 10:19	50. 10 10 39. 34. 52.

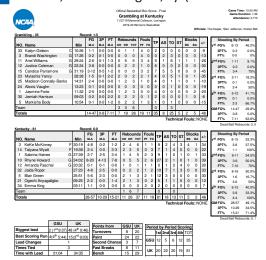
EVENTATS

Notables: The Wildcats finished the win 50-47, marking the first time UK has scored 50 points or fewer in a win since defeating Louisville Dec. 2, 2012 ... UK forced 22 turnovers in the game and have forced 20 turnovers or more in every game this season ... This was the second all-time meeting between Kentucky and Virginia in women's basketball with UK holding a 2-0 lead ... The Wildcats lost the tip for the first time this season.

6

KENTUCKY 81, GRAMBLING STATE 35 - FINAL

Nov. 26, 2019 • Lexington, Ky. (Memorial Colisuem)



ET LIVESTATS

Notables: This was the 37th all-time meeting between Kentucky and Morehead State in women's basketball ... UK leads the all-time series 32-5, including 22-1 in Lexington ... UK has won 15 games in a row against the Eagles ... UK scored a season high 79 points behind a season-high 39.7 percent from the field ... UK had a season-high 18 assists in the game and a season-low six turnovers

7

KENTUCKY 81, AUSTIN PEAY 52 - FINAL

Dec. 1, 2019 • Lexington, Ky. (Memorial Coliseum)

	,							٠,	_			,			•							
							Offic	ial Bas	ketba	all Box	s Sco	re - F	inal								Game Ti	
							Au	stin	Pear	v at	Ken	ituc	kv								Game Du	
NCAA								1/19 M													Attend	lance:
إملاء								2019-2	to Wor	men's	Baske	that										
																	Offi	cials: F	elci	a Grinter, Eri	ic Baker, 8	Stanca I
iustin Peay - 52			Rec	ord: 5-2	2																	
				FG	3P	FT	Re	bour	ds	Fou	ıls .					Blo	cks		Г	Shootin	ng By Po	eriod
NO. Name		M	in	M-A	M-A	M-A	OR	DR '	тот	PF	FD	TP	AS	то	ST	BS	BA	+/-	١,	st FG%	7-18	38.
4 Arielle Gonz	alez-Varner	F 19	38	1-4	0-0	0-0	3	1	4	4	1	2	2	1	1	0	0	-27	П	3PT%	3.5	60
00 Tahanee Ber	nell	G 17:	58	1-7	1-5	0-0	0	2	2	4		3	3	4	2	0	2	-20	П	FT%	0.0	
14 Ela Sawyer		3 22	02	1-4	0-1	0-0	0	2	2			2	2	4	0	0	0	-16	L	nd FG%	3.16	18
15 Kasev Kidwe		G 21:		1-4	1-2	1-2	1	2	3			4	3	4	1	0	0	-20	12	3PT%	0.6	0.
23 Maggie Know		G 23		4-6	3-4	0-0	0	2	2			11	0	2	1	0	0	-27	П	SPI%	0.6	0.
11 D'Shara Boo		09:		1-4	0-0	0-1	2	3	5			2	0	0	0	0	1	-7	н	rine		
22 Shav-Lee Ki		22		1-5	0-4	0-1	0	2	2			2	0	2	1	0	0	-14	3		3-13	23.
24 Kelen Kenni	Dy	12		1-3	0-0	1-2	2	1	3			3	1	1	0	0	1	4	П	3PT%	2-9	22
		21		2-8	1-3	1-2	1	1	2				2			0	1		ш	FT%	2-4	
		06		1-3	0-0			0	0	2		6	0	2	1	0	0	-6	4	th FG%	8-17	47.
Nieja Crawfo						0-0	0					2			0			-7	П	3PT%	2-6	33.
32 Brianah Fert		16:		6-13	1-5	0-0	2	0	2	0		13	1	0	1	0	0	-6	П	FT%	1-3	33.
5 Myah Leflore		06:	27	1-3	0-2	0-0	0	1	1	0		2	0	0	0	0	0	1	G	M FG%	21-64	32
Team							-	2	3			0		1					П	3PT%	7-26	26.
Totals				21-64	7-26	3-7	12	19	31	21	11	52	14	22	8	0	5	-29	П	FT%	3-7	42
entucky - 81			Rec	ord: 7-0	3P	FT	R	ebou	nds	Fo	uls	70	_	_	_		s::N		_	-	ng By Pe	
						FT		ebou	nds		uls	TP	AS	TO	ST			e/-		Shootin	ng By Po	eriod
NO. Name		м	in	FG M-A	3P M-A	M-A	OF	DR	тот	Fo	FD		AS	то	ST	Blo	cks BA	4/-	[Shootin	ng By Po	orlod 50.
NO. Name 3 KeKe McKin		M F 28:	in :30	FG M-A 5-7	3P M-A 0-2	M-A 2-5	08	DR 3	тот	Fo pr	FD 5	12	AS 2	то	ST 1	Blo BS	cks BA	+/- 16	Į,	Shootin st FG% 3PT%	10-20 1-3	50. 33.
NO. Name 3 KeKe McKin 21 Ogechi Anya	galigbo	M F 28: F 22:	in :30 :57	FG M-A 5-7 5-9	3P M-A 0-2 0-0	M-A 2-5 0-0	1 1	3 7	тот 4 8	Fo pr 2	5 0	12	AS 2 1	TO 3 4	ST 1	Blo BS 0	BA 0	+/- 16 20	ľ	Shootin st FG% 3PT% FT%	10-20 1-3 3-5	50. 33.
NO. Name 3 KeKe McKin 21 Ogechi Anya 1 Sabrina Hair	galigbo es	M F 28: F 22: G 28:	in 30 57 28	FG M-A 5-7 5-9 4-7	3P M-A 0-2 0-0 1-3	M-A 2-5 0-0 1-2	1 1 3	3 7 6	тот 4 8 9	Fo pr 2 1 1	5 0 3	12 10 10	AS 2 1 3	TO 3 4 2	ST 1 1 3	Blc 88 0 1	BA 0 0	4/- 16 20 34	ľ	Shootin #FG% 3PT% FT% and FG%	10-20 1-3 3-5 9-16	50. 33. 6
NO. Name 3 KeKe McKin 21 Ogechi Anya 1 Sabrina Hair 10 Rhyne Howa	galigbo es rd	F 28: F 22: G 28: G 30:	in :30 :57 :28 :03	FG M-A 5-7 5-9 4-7 6-14	3P M-A 0-2 0-0 1-3 2-6	M-A 2-5 0-0 1-2 0-0	1 1 3 1	3 7 6 3	4 8 9 4	Fo pr 2 1 1	5 0 3 2	12 10 10 14	2 1 3 3	TO 3 4 2 2	ST 1 1 3 2	Blc 88 0 1 0 3	0 0 0 0	+/- 16 20 34 22	ľ	Shootin st FG% 3PT% FT% and FG% 3PT%	10-20 1-3 3-5 9-16 2-5	50. 33. 6 56. 40.
NO. Name 3 KeKe McKin 21 Ogechi Anya 1 Sabrina Hair 10 Rhyne Howa 12 Amanda Pas	galigbo es rd	F 28: F 22: G 28: G 30: G 28:	in 30 57 28 03	FG M-A 5-7 5-9 4-7 6-14 2-8	3P M-A 0-2 0-0 1-3 2-6 0-1	M-A 2-5 0-0 1-2 0-0 3-4	1 1 3 1 3	3 7 6 3 6	4 8 9 4 9	Fo pr 2 1 1 1 0	5 0 3 2 3	12 10 10 14 7	2 1 3 3 6	TO 3 4 2 2	ST 1 1 3 2 0	Blo 88 0 1 0 3	0 0 0 0 0	+/- 16 20 34 22 31	2	Shootin If FG% 3PT% FT% and FG% 3PT% FT%	10-20 1-3 3-5 9-16 2-5 1-1	50. 33. 6 56. 40.
NO. Name 3 KeKe McKin 21 Ogechi Anya 1 Sabrina Hair 10 Rhyne Howa 12 Amanda Pas 32 Jaida Roper	galigbo es rd	M F 28: F 22: G 28: G 30: G 28: 23:	in :57 :28 :03 :14 :57	FG M-A 5-7 5-9 4-7 6-14 2-8 4-4	3P M-A 0-2 0-0 1-3 2-6 0-1 1-1	M-A 2-5 0-0 1-2 0-0 3-4 1-3	1 1 3 1 3 0	3 7 6 3 6	# 8 9 4 9 1	Fo pp 2 1 1 1 0 1	5 0 3 2 3 4	12 10 10 14 7	2 1 3 3 6 4	TO 3 4 2 2 0 3	ST 1 1 3 2 0	Bio 88 0 1 0 3 1	0 0 0 0 0 0	+/- 16 20 34 22 31 3	2	Shooting FG% SPT% FG% SPT% FG% SPT% FG% FG% FG% FG% FG% FG% FG% FG% FG% FG	10-20 1-3 3-5 9-16 2-5 1-1 6-12	50. 33. 6 56. 40. 10
NO. Name 3 KeKe McKin 21 Ogechi Anya 1 Sabrina Hair 10 Rhyne Howa 12 Amanda Pas 32 Jaida Roper 5 Blair Green	galigbo es rd chal	M F 28: F 22: G 28: G 30: G 28: 23:	in 30 57 28 03 14 57	FG M-A 5-7 5-9 4-7 6-14 2-8 4-4 4-6	3P M-A 0-2 0-0 1-3 2-6 0-1 1-1 0-0	M-A 2-5 0-0 1-2 0-0 3-4 1-3 0-0	1 1 3 1 3 0 0	3 7 6 3 6 1	4 8 9 4 9 1	Fo pp 2 1 1 1 0 1	5 0 3 2 3 4 2	12 10 10 14 7 10 8	2 1 3 3 6 4 2	TO 3 4 2 2 0 3 2	ST 1 1 3 2 0 1	Blo BS 0 1 0 3 1 0 0	0 0 0 0 0 0	4/- 16 20 34 22 31 3	2	Shooting FG% SPT% FT% SPT% FT% FG% SPT% SPT% SPT% SPT% SPT% SPT% SPT% SPT	10-20 1-3 3-5 9-16 2-5 1-1 6-12 1-4	50. 33. 6 56. 40. 10 50.
NO. Name 3 KeKe McKin 21 Ogechi Anya 1 Sabrina Hair 10 Rhyne Howa 12 Amanda Pas 32 Jaida Roper 5 Blair Green 44 Nae Nae Co	galigbo es rd chal	M F 28: F 22: G 28: G 30: G 28: 23: 22: 07:	in 30 57 28 03 14 57 31	FG M-A 5-7 5-9 4-7 6-14 2-8 4-4 4-6 3-4	3P M-A 0-2 0-0 1-3 2-6 0-1 1-1 0-0 0-0	M-A 2-5 0-0 1-2 0-0 3-4 1-3 0-0 1-2	1 1 3 1 3 0 0	3 7 6 3 6 1 1 1	4 8 9 4 9 1 1	Fo pr 2 1 1 1 0 1 1 3	5 0 3 2 3 4 2	12 10 10 14 7 10 8 7	2 1 3 3 6 4 2 0	TO 3 4 2 2 0 3 2	ST 1 1 3 2 0 1 0	Bic 88 0 1 0 3 1 0 0 0	0 0 0 0 0 0 0	+/- 16 20 34 22 31 3 9 6	2	Shooting FG% SPT% FT% SPT% FT% FG% SPT% FT% FG% SPT% FT% FF% FT% FT% FT% FT% FT% FT% FT% F	10-20 1-3 3-5 9-16 2-5 1-1 6-12	50. 33. 6 56. 40. 10 50.
NO. Name 3 KeKe McKin 21 Ogechi Anya 1 Sabrina Hair 10 Rhyne Howa 12 Amanda Pas 32 Jaida Roper 5 Blair Green 44 Nae Nae Co 34 Emma King	galigbo es rd chal	M F 28: F 22: G 28: G 30: G 28: 23:	in 30 57 28 03 14 57 31	FG M-A 5-7 5-9 4-7 6-14 2-8 4-4 4-6	3P M-A 0-2 0-0 1-3 2-6 0-1 1-1 0-0	M-A 2-5 0-0 1-2 0-0 3-4 1-3 0-0	1 1 3 1 3 0 0 0	3 7 6 3 6 1 1 1 0	4 8 9 4 9 1 1 1 0	Fo pp 2 1 1 1 0 1	5 0 3 2 3 4 2	12 10 10 14 7 10 8 7 3	2 1 3 3 6 4 2	TO 3 4 2 2 0 3 2 1	ST 1 1 3 2 0 1	Blo BS 0 1 0 3 1 0 0	0 0 0 0 0 0	4/- 16 20 34 22 31 3	2	Shooting FG% SPT% FT% SPT% FT% FG% SPT% SPT% SPT% SPT% SPT% SPT% SPT% SPT	10-20 1-3 3-5 9-16 2-5 1-1 6-12 1-4	50. 33. 6 56. 40. 10 50. 25.
NO. Name 3 KeKe McKin 21 Ogechi Anya 1 Sabrina Hair 10 Rhyne Howa 12 Amanda Pas 32 Jaida Roper 5 Blair Green 44 Nae Nae Co 34 Emma King	galigbo es rd chal	M F 28: F 22: G 28: G 30: G 28: 23: 22: 07:	in 30 57 28 03 14 57 31	FG M-A 5-7 5-9 4-7 6-14 2-8 4-4 4-6 3-4 1-1	3P M-A 0-2 0-0 1-3 2-6 0-1 1-1 0-0 0-0	M-A 2-5 0-0 1-2 0-0 3-4 1-3 0-0 1-2 1-1	1 1 3 1 3 0 0 0 0	3 7 6 3 6 1 1 1 0	4 8 9 4 9 1 1 1 0	Fo pr 2 1 1 1 0 1 1 3	5 0 3 2 3 4 2 1	12 10 10 14 7 10 8 7 3	AS 2 1 3 3 6 4 2 0 0	TO 3 4 2 2 0 3 2 1 0	ST 1 1 3 2 0 1 0 0	Blo 88 0 1 0 3 1 0 0 0 0	0 0 0 0 0 0 0	+/- 16 20 34 22 31 3 9 6 4	2	Shootin IFG% 3PT% FT% ad FG% 3PT% FT% d FG% 3PT% FT%	10-20 1-3 3-5 9-16 2-5 1-1 6-12 1-4 3-7	50. 33. 6 56. 40. 10 50. 25. 42. 75.
NO. Name 3 KeKe McKin 21 Ogechi Anya 1 Sabrina Hair 10 Rhyne Howa 12 Amanda Pas 32 Jaida Roper 5 Blair Green 4 Nae Nae Co 34 Emma King	galigbo es rd chal	M F 28: F 22: G 28: G 30: G 28: 23: 22: 07:	in 30 57 28 03 14 57 31	FG M-A 5-7 5-9 4-7 6-14 2-8 4-4 4-6 3-4	3P M-A 0-2 0-0 1-3 2-6 0-1 1-1 0-0 0-0	M-A 2-5 0-0 1-2 0-0 3-4 1-3 0-0 1-2	1 1 3 1 3 0 0 0 0	3 7 6 3 6 1 1 1 0	4 8 9 4 9 1 1 1 0	Fo pr 2 1 1 1 0 1 1 3	5 0 3 2 3 4 2	12 10 10 14 7 10 8 7 3	2 1 3 3 6 4 2 0	TO 3 4 2 2 0 3 2 1	ST 1 1 3 2 0 1 0	Bic 88 0 1 0 3 1 0 0 0	0 0 0 0 0 0 0	+/- 16 20 34 22 31 3 9 6	2	Shooting FG% SPT% FT% SPT% SPT% FT% SPT% SPT% FT% SPT% FT% SPT% FT% SPT% FT% SPT% SPT% FT% SPT% FT% SPT% FT% SPT% FT% SPT% FT% SPT% FT% SPT% SPT% SPT% FT% SPT% SPT% SPT% SPT% SPT% SPT% SPT% SP	10-20 1-3 3-5 9-16 2-5 1-1 6-12 1-4 3-7 9-12	50. 33. 6 56. 40. 10 50. 25. 42. 75.
NO. Name 3 KeKe McKin 21 Ogechi Anya 1 Sabrina Hair 10 Rhyne Howa 12 Amanda Pas 32 Jaida Roper 5 Blair Green 4 Nae Nae Co 34 Emma King	galigbo es rd chal	M F 28: F 22: G 28: G 30: G 28: 23: 22: 07:	in 30 57 28 03 14 57 31	FG M-A 5-7 5-9 4-7 6-14 2-8 4-4 4-6 3-4 1-1	3P M-A 0-2 0-0 1-3 2-6 0-1 1-1 0-0 0-0	M-A 2-5 0-0 1-2 0-0 3-4 1-3 0-0 1-2 1-1	1 1 3 1 3 0 0 0 0	3 7 6 3 6 1 1 1 0	4 8 9 4 9 1 1 1 0	Fo pr 2 1 1 1 0 1 1 3 1	5 0 3 2 3 4 2 1	12 10 10 14 7 10 8 7 3	AS 2 1 3 3 6 4 2 0 0 0	TO 3 4 2 2 0 3 2 1 0 1 18	ST 1 1 3 2 0 1 0 0 0 0	Bic 88 0 1 0 3 1 0 0 0 0	0 0 0 0 0 0 0 0	+/- 16 20 34 22 31 3 9 6 4	3	Shootin IF G% 3PT% FT% IN FT%	10-20 1-3 3-5 9-16 2-5 1-1 6-12 1-4 3-7 9-12 0-1	50. 33. 56. 40. 10. 55. 42. 75. 0.
NO. Name 3 KeKe McKin 21 Ogechi Anya 1 Sabrina Hair 10 Rhyne Howa 12 Amanda Pas 32 Jaida Roper 5 Blair Green 4 Nae Nae Co 34 Emma King	galigbo es rd chal	M F 28: F 22: G 28: G 30: G 28: 23: 22: 07:	in 30 57 28 03 14 57 31	FG M-A 5-7 5-9 4-7 6-14 2-8 4-4 4-6 3-4 1-1	3P M-A 0-2 0-0 1-3 2-6 0-1 1-1 0-0 0-0	M-A 2-5 0-0 1-2 0-0 3-4 1-3 0-0 1-2 1-1	1 1 3 1 3 0 0 0 0	3 7 6 3 6 1 1 1 0	4 8 9 4 9 1 1 1 0	Fo pr 2 1 1 1 0 1 1 3 1	5 0 3 2 3 4 2 1	12 10 10 14 7 10 8 7 3	AS 2 1 3 3 6 4 2 0 0 0	TO 3 4 2 2 0 3 2 1 0 1 18	ST 1 1 3 2 0 1 0 0 0 0	Bic 88 0 1 0 3 1 0 0 0 0	0 0 0 0 0 0 0 0	+/- 16 20 34 22 31 3 9 6 4	3	Shootin 1 FG% 3PT% FT% 10 FG% 3PT% FT% 10 FG% 3PT% FT% 11 FG% 3PT%	10-20 1-3 3-5 9-16 2-5 1-1 6-12 1-4 3-7 9-12 0-1 2-4 34-60 4-13	50. 33. 6 56. 40. 10 50. 25. 42 75. 0. 56. 30.
NO. Name 3 KeKe McKin 21 Ogechi Anya 1 Sabrina Hair 10 Rhyne Howa 12 Amanda Pas 32 Jaida Roper 5 Blair Green 4 Nae Nae Co 34 Emma King	galigbo es rd chal	M F 28: F 22: G 28: G 30: G 28: 23: 22: 07:	in 30 57 28 03 14 57 31	FG M-A 5-7 5-9 4-7 6-14 2-8 4-4 4-6 3-4 1-1	3P M-A 0-2 0-0 1-3 2-6 0-1 1-1 0-0 0-0	M-A 2-5 0-0 1-2 0-0 3-4 1-3 0-0 1-2 1-1	1 1 3 1 3 0 0 0 0	3 7 6 3 6 1 1 1 0	4 8 9 4 9 1 1 1 0	Fo pr 2 1 1 1 0 1 1 3 1	5 0 3 2 3 4 2 1	12 10 10 14 7 10 8 7 3	AS 2 1 3 3 6 4 2 0 0 0	TO 3 4 2 2 0 3 2 1 0 1 18	ST 1 1 3 2 0 1 0 0 0 0	Bic 88 0 1 0 3 1 0 0 0 0	0 0 0 0 0 0 0 0	+/- 16 20 34 22 31 3 9 6 4	3	Shootin 1 FG% 3PT% FT% 10 FG% 3PT% FT% 11 FG% 3PT% FT% 12 FG% 3PT% FT% 13 FG% 14 FG% 15 FG% 16 FG% 16 FG% 17 FG% 18 FG% 18 FG%	ng By Pe 10-20 1-3 3-5 9-16 2-5 1-1 6-12 1-4 3-7 9-12 0-1 2-4 34-60	50. 33. 6 56. 40. 10 50. 25. 42 75. 0. 56. 30.
NO. Name 3 KeKe McKin 21 Ogechi Anya 1 Sabrina Hair 10 Rhyne Howa 12 Amanda Pas 32 Jaida Roper 5 Blair Green 4 Nae Nae Co 34 Emma King	galigbo es rd chal	M F 28: F 22: G 28: G 30: G 28: 23: 22: 07:	in 30 57 28 03 14 57 31	FG M-A 5-7 5-9 4-7 6-14 2-8 4-4 4-6 3-4 1-1	3P M-A 0-2 0-0 1-3 2-6 0-1 1-1 0-0 0-0	M-A 2-5 0-0 1-2 0-0 3-4 1-3 0-0 1-2 1-1	1 1 3 1 3 0 0 0 0	3 7 6 3 6 1 1 1 0	4 8 9 4 9 1 1 1 0	Fo pr 2 1 1 1 0 1 1 3 1	5 0 3 2 3 4 2 1	12 10 10 14 7 10 8 7 3	AS 2 1 3 3 6 4 2 0 0 0	TO 3 4 2 2 0 3 2 1 0 1 18	ST 1 1 3 2 0 1 0 0 0 0	Bic 88 0 1 0 3 1 0 0 0 0	0 0 0 0 0 0 0 0	+/- 16 20 34 22 31 3 9 6 4	3	Shootin of FG% SPT% FT% SPT% FT% SPT% FT% SPT% FT% SPT% FT% SPT% FF% SPT% SPT% FT% SPT% FT% SPT% FT% SPT% FT% SPT% FT%	10-20 1-3 3-5 9-16 2-5 1-1 6-12 1-4 3-7 9-12 0-1 2-4 34-60 4-13	50. 33. 6 56. 40. 10 50. 25. 42. 75. 0. 56. 30. 52.
NO. Name 3 KeKe McKin 21 Ogechi Anya 1 Sabrina Hair 10 Rhyne Howa 12 Amanda Pas 32 Jaida Roper 5 Blair Green 4 Nae Nae Co 34 Emma King	galigbo es rd chal	M F 28 F 22: G 28 G 30: G 28: 23: 22: 07: 07:	in 30 57 28 03 14 57 31	FG M-A 5-7 5-9 4-7 6-14 2-8 4-4 4-6 3-4 1-1 34-60	3P M-A 0-2 0-0 1-3 2-6 0-1 1-1 0-0 0-0 0-0	M-A 2-5 0-0 1-2 0-0 3-4 1-3 0-0 1-2 1-1	0# 1 1 3 3 1 3 0 0 0 0 0 0 0 0 0 0 0 0 0 0	3 7 6 3 6 1 1 1 0 3	101 4 8 9 4 9 1 1 1 0 3 40	Fo pr 2 1 1 1 0 1 1 3 1 1 1 1 1 1 1 1 1 1 1 1 1	5 0 3 2 3 4 2 1 1 21	12 10 10 14 7 10 8 7 3 0 81	AS 2 1 3 3 6 4 2 0 0 To	TO 3 4 2 2 0 3 2 1 0 1 18 echr	ST 1 1 3 2 0 1 0 0 0 0 8 ical	Bio 88 0 1 0 3 1 0 0 0 0 0 Foul	0 0 0 0 0 0 0 0 0 0 0 0 0 0 0	+/- 16 20 34 22 31 3 9 6 4	3	Shootin of FG% SPT% FT% SPT% FT% SPT% FT% SPT% FT% SPT% FT% SPT% FF% SPT% SPT% FT% SPT% FT% SPT% FT% SPT% FT% SPT% FT%	10-20 1-3 3-5 9-16 2-5 1-1 6-12 1-4 3-7 9-12 0-1 2-4 34-60 4-13 9-17	50. 33. 6 56. 40. 10 50. 25. 42. 75. 0. 56. 30. 52.
NO. Name 3 Kerke McKin 21 Ogechi Anya 1 Sabrina Hiyne Howa 10 Rityne Howa 12 Amanda Pas 32 Jaida Roper 5 Blair Green 4 Nae Nae Co 34 Emma King Team Totals	galigbo es er echal e	M F 28: F 22: G 28: G 30: G 28: G 20: G 20	in 30 57 28 03 14 57 31 45 35	FG M-A 5-7 5-9 4-7 6-14 2-8 4-4 4-6 3-4 1-1	3P M-A 0-2 0-0 1-3 2-6 0-1 1-1 0-0 0-0 0-0	8-A 2-5 0-0 1-2 0-0 3-4 1-3 0-0 1-2 1-1	0# 1 1 3 3 1 3 0 0 0 0 0 0 0 0 0 0 0 0 0 0	3 7 6 3 6 1 1 1 0 3 3 31	101 4 8 9 4 9 1 1 1 0 3 40	Fo pr 2 1 1 1 0 1 1 3 1 1 1 1 1 1 1 1 1 1 1 1 1	5 0 3 2 3 4 2 1 1 21	12 10 10 14 7 10 8 7 3 0 81	AS 2 1 3 3 6 4 2 0 0 1 To	TO 3 4 2 2 0 3 2 1 0 1 18 echr	ST 1 1 3 2 0 1 0 0 0 0 0 8 ical	Blo 88 0 1 0 3 1 0 0 0 0 Foul	0 0 0 0 0 0 0 0 0 0 0 0 0	+/- 16 20 34 22 31 3 9 6 4	3	Shootin of FG% SPT% FT% SPT% FT% SPT% FT% SPT% FT% SPT% FT% SPT% FF% SPT% SPT% FT% SPT% FT% SPT% FT% SPT% FT% SPT% FT%	10-20 1-3 3-5 9-16 2-5 1-1 6-12 1-4 3-7 9-12 0-1 2-4 34-60 4-13 9-17	50. 33. 6 56. 40. 10 50. 25. 42. 75. 0. 56. 30. 52.
NO. Name 3 Keke McKin 21 Ogechi Anya 1 Sabrina Kin 10 Rhyne Howa 12 Amanda Pat 32 Jaida Roper 5 Blair Green 44 Nae Nae Co 34 Emma King Team Totals	galigbo es ord ochal e	M F F 28. F F 22. G 28. G 30. G 28. 23. 22. 07. 07.	in 30 :57 28 :03 :14 :57 :31 :45 :35	FG M-A 5-7 5-9 4-7 6-14 2-8 4-4 4-6 3-4 1-1 34-60	3P M-A 0-2 0-0 1-3 2-6 0-1 1-1 0-0 0-0 0-0 4-13	8-A 2-5 0-0 1-2 0-0 3-4 1-3 0-0 1-2 1-1	0# 1 1 3 3 1 3 0 0 0 0 0 0 0 0 0 0 0 0 0 0	3 7 6 3 6 1 1 1 0 3 3 31	101 4 8 9 4 9 1 1 1 0 3 40	Fo pp 2 1 1 1 1 0 1 1 1 3 1 1 1 1 1 1 1 1 1 1 1	5 0 3 2 3 4 2 1 1 21	12 10 10 14 7 10 8 7 3 0 81	AS 2 1 3 3 6 4 2 0 0 To	TO 3 4 2 2 0 3 2 1 0 1 18 echr	ST 1 1 3 2 0 1 0 0 0 0 8 ical	Bio 88 0 1 0 3 1 0 0 0 0 0 Foul	0 0 0 0 0 0 0 0 0 0 0 0 0	+/- 16 20 34 22 31 3 9 6 4	3	Shootin of FG% SPT% FT% SPT% FT% SPT% FT% SPT% FT% SPT% FT% SPT% FF% SPT% SPT% FT% SPT% FT% SPT% FT% SPT% FT% SPT% FT%	10-20 1-3 3-5 9-16 2-5 1-1 6-12 1-4 3-7 9-12 0-1 2-4 34-60 4-13 9-17	50. 33. 6 56. 40. 10 50. 25. 42. 75. 0. 56. 30. 52.
21 Ogechi Anyı 1 Sabrina Hair 1 Rhyne Hows 12 Amanda Pas 22 Jaida Roper 5 Blair Green 44 Nae Nae Co 34 Emma King Team Totals Biggest lead Best Scoring Rui	galigbo es es rrd chall e P	M F 288 F 222 G 288 G 300 G 288 233 222 07: 07: 07:	in 30 :57 28 :03 :14 :57 :31 :45 :35	FG M-A 5-7 5-9 4-7 6-14 2-8 4-4 4-6 4-6 1-1 34-60	3P M-A 0-2 0-0 1-3 2-6 0-1 1-1 0-0 0-0 0-0 4-13	9-17 0-0 1-2 0-0 3-4 1-3 0-0 1-2 1-1	0# 1 1 3 1 3 1 3 0 0 0 0 0 0 0 0 0 0 0 0 0	3 7 6 3 6 1 1 1 0 3 3 31 AP	101 4 8 9 4 9 1 1 1 1 0 3 3 40	Fo pr 2 1 1 1 0 1 1 3 1 1 1 1 1 1 1 1 1 1 1 1 1	5 0 3 2 3 4 2 1 1	12 10 10 14 7 10 8 7 3 0 81	AS 2 1 3 3 6 4 2 0 0 0 21 To	TO 3 4 2 2 0 3 2 1 0 1 18 echr	ST 1 1 3 2 0 1 0 0 0 0 8 ical	885 0 1 0 0 3 1 0 0 0 0 0 0 0 0 0 0 0 0 0 0	0 0 0 0 0 0 0 0 0 0 0 0 0	+/- 16 20 34 22 31 3 9 6 4	3	Shootin of FG% SPT% FT% SPT% FT% SPT% FT% SPT% FT% SPT% FT% SPT% FF% SPT% SPT% FT% SPT% FT% SPT% FT% SPT% FT% SPT% FT%	10-20 1-3 3-5 9-16 2-5 1-1 6-12 1-4 3-7 9-12 0-1 2-4 34-60 4-13 9-17	50. 33. 6 56. 40. 10 50. 25. 42. 75. 0. 56. 30. 52.
NO. Name 3 KeKe McKin 21 Ogechi Anya 1 Sabrina Hari 10 Rhyne Howa 12 Amanda Pas 32 Jaida Roper 5 Blair Green 44 Nae Nae Co 34 Emma King Totals Biggest lead Best Scoring Rui Lead Changes	galigbo es rid chal e e AP 0 (1 st 10:00) 7 (3 ^{sd} 5:19)	M F 28: 28: 28: 28: 28: 23: 22: 07: 07: 07: 07: 07: 07: 07: 07: 07: 07	in 30 :57 28 :03 :14 :57 :31 :45 :35	FG M-A 5-7 5-9 4-7 6-14 2-8 4-4 4-6 3-4 1-1 34-60 P T P S	3P M-A 0-2 0-0 1-3 2-6 0-1 1-1 0-0 0-0 0-0 4-13	9-17 M-A 2-5 0-0 1-2 0-0 3-4 1-3 0-0 1-2 1-1	1 1 3 1 3 0 0 0 0 0 0 0 0 0 0 0 0 0 0 0	3 7 6 3 6 6 1 1 1 0 0 3 3 31 APP 100 222 1 22	4 8 9 4 9 1 1 1 0 3 40	Fo pr 2 1 1 1 0 1 1 3 1 1 1 1 1 1 1 1 1 1 1 1 1	5 0 3 2 3 4 2 1 1 21	12 10 10 14 7 10 8 7 3 0 81	AS 2 1 3 3 6 4 2 0 0 1 To	TO 3 4 2 2 0 3 2 1 0 1 18 echr	ST 1 1 3 2 0 1 0 0 0 0 0 8 ical	Blo 88 0 1 0 3 1 0 0 0 0 Foul	0 0 0 0 0 0 0 0 0 0 0 0 0	+/- 16 20 34 22 31 3 9 6 4	3	Shootin of FG% SPT% FT% SPT% FT% SPT% FT% SPT% FT% SPT% FT% SPT% FF% SPT% SPT% FT% SPT% FT% SPT% FT% SPT% FT% SPT% FT%	10-20 1-3 3-5 9-16 2-5 1-1 6-12 1-4 3-7 9-12 0-1 2-4 34-60 4-13 9-17	50.1 33.3 60.56.3 40.1 100.50.1 25.1 75.1 0.1 56.3 30.1,52.1
NO. Name 3 KeiKe McKin 21 Ogechi Anya 1 Sabrina Hair 10 Rhyne How 12 Amanda Pas 32 Jaida Roper 32 Jaida Roper 34 Nae Nae Co 34 Emma King Totals Biggest lead Best Scoring Rui	galigbo es rid chal e e AP 0 (1 st 10:00) 7 (3 ^{sd} 5:19)	M F 28: G 28: G 30: G 28: 23: 22: 07: 07:	in 30 :57 28 :03 :14 :57 :31 :45 :35	5-7 5-9 4-7 6-14 2-8 4-4 4-6 3-4 1-1 34-60	3P M-A 0-2 0-0 1-3 2-6 0-1 1-1 0-0 0-0 0-0 4-13	9-17 M-A 2-5 0-0 1-2 0-0 3-4 1-3 0-0 1-2 1-1	1 1 3 1 3 0 0 0 0 0 0 0 0 0 0 0 0 0 0 0	3 7 6 3 6 1 1 1 0 3 3 31 AP	101 4 8 9 4 9 1 1 1 1 0 3 3 40	Fo pr 2 1 1 1 1 1 1 3 1 1 1 1 1 1 1 1 1 1 1 1	5 0 3 2 3 4 2 1 1	12 10 10 14 7 10 8 7 3 0 81	AS 2 1 3 3 6 4 2 0 0 0 21 To	TO 3 4 2 2 0 3 2 1 0 1 18 echr	ST 1 1 3 2 0 1 0 0 0 0 8 ical	885 0 1 0 0 3 1 0 0 0 0 0 0 0 0 0 0 0 0 0 0	0 0 0 0 0 0 0 0 0 0 0 0 0	+/- 16 20 34 22 31 3 9 6 4	3	Shootin of FG% SPT% FT% SPT% FT% SPT% FT% SPT% FT% SPT% FT% SPT% FF% SPT% SPT% FT% SPT% FT% SPT% FT% SPT% FT% SPT% FT%	10-20 1-3 3-5 9-16 2-5 1-1 6-12 1-4 3-7 9-12 0-1 2-4 34-60 4-13 9-17	50.1 33.3 60.56.3 40.1 100.50.1 25.1 75.1 0.1 56.3 30.1,52.1

<u> LIVESTATS</u>

Notables: The Wildcats' 42-17 (+25) lead at halftime was its largest halftime lead of the season ... Kentucky took control of the game by outscoring the Tigers 22-5 in the second quarter ... Overall, UK ended the first half on a 21-2 run which was part of a 13-0 run ... The Tigers scored five points in the second quarter and six points in the third quarter, which was their second and third fewest points scoring in a quarter this season ... GSU's 35 points was a season low.

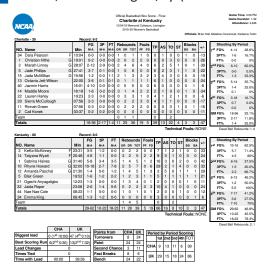
EVESTATS

Notables: Kentucky scored 24 points in the first quarter, which was its second most first-quarter points this season ... Kentucky shot a season-high 56.7 percent from the field in the game, going 34-of-60 from the field ... UK had five players score in double figures in the game, which was a season high ... UK scored a season-high 48 points in the paint in the game ... UK took control of the game in the second quarter by starting the stanza on a 18-2 run.

8

KENTUCKY 86, CHARLOTTE 36 - FINAL

Dec. 4, 2019 • Lexington, Ky. (Memorial Coliseum)



G

KENTUCKY 79, SAMFORD 49 - FINAL

Dec. 8, 2019 • Lexington, Ky. (Memorial Coliseum)

NC	'AA						Sa 12/08/	amfo	ketball ord at morial to 0 Woma	t Ke	ntu um, L	cky	,				Windows.	. 0	Veint	st, Missay B		ration: 1 fance: 3,7
Samt	ord - 49		Re	cord: 3	8											•		a. Doug	resp	s, masy u	30KS, DW	THII MILLON
				FG	3P	FT		bour		Fou		TΡ	AS	D.	ST	Blo		+/-	Г		ng By Po	
	Name		Min	M-A	M-A	M-A	OR				FD		-	-	-	BS	BA		180		5-12	41.79
45	Natalie Armst			3-9	0-2	0-0	1	1	2			6	3	1	0	0	0	-8		3PT%	4-8	50.09
3	Shauntai Battl		29:34	3-7	3-3	0-0	0	2	2			9	3	0	0	0	1	-23		FT%	0.0	09
11	Paige Serup	G		3-3	2-2	0-0	0	0	0			8	2	2	0	0	0	-11	211	d FG%	2-13	15.49
	Charity Brown			1-3	0-1	0-0	1	3	4			2	8	7	0	0	0	-15		3PT%	0.4	0.09
25	Sarah Myers	G		3-9	1-4	0-4	1	5	6			7	0	2	0	0	1	-24		FT%	2-4	509
32	Olivia Crozer		21:36	2-7	0-1	2-2	0	3	3			6	0	1	0	0	2	-24	3**	FG%	7-14	50.03
	Ta'Naisha Hill		13:26	0-2	0-2	5-6	0	0	0			5	0	1	0	0	0	-16		3PT%	2-3	66.79
21	Katie Allen		11:54	0-2	0-2	0-0	0	1	1			0	0	0	0	1	0	-12		FT%	0.2	09
	Samantha Fit	rgerald	09:48	2-3	1-2	0-0		2	2			5	0	1	0	0	0	-9	411	FG%	3-7	42.99
4	Audra Leipold		03:51	0-1	0-0	0-0	0	1	1			0	0	3	0	0	0	-6		3PT%	1-4	25.09
33	Makaila Wool	ard	03:05	0-0	0-0	1-4	0	1	1	0		1	0	0	1	0	0	-2		FT%	6-10	609
Tear	n						2	2	4		Т	0		0					GN	4 FG%	17-46	37.09
Tota	ıls			17-46	7-19	8-16	5	21	26	16	16	49	16	18	1	1	4	-30	П	3PT%	7-19	36.89
	icky - 79			FG	3P	FT		ebou		Fo		TP	AS	то	ST		cks	4/-			ng By Po	
	Name		Min	M-A	M-A	M-A	OR		TOT		FD					BS	BA		180		8-15	53.3
3	KeKe McKinn			3-5	1-2	0-0	1	2	3	1	0	7	3	2	1	2	0	21		3PT%	6-9	66.79
	Tatyana Wyat			0-2	0-0	0-0	0	2	2	4	2	0	1	1	0	1	0	17		FT%	0.0	0
1	Sabrina Haine			3-10	2-6	4-4	1	3	4	2	2	12	1	3	2	0	0	10	211	d FG%	9-14	64.3
10	Rhyne Howar			11-19	5-8	3-4	1	5	6	1	5	30	3	1	3	0	1	19		3PT%	0-3	0.0
12	Amanda Pasc	hal G		4-6	0-1	1-2	1	3	4	1	1	9				0	0	21		FT%	1-4	25
5	Blair Green		20:57	4-6	1-2	0-0							5	1	0							
21	Ogechi Anyaç	aligbo					1	3	4	2	0	9	1	0	1	0	0	19	3**	FG%	7-14	50.0
			18:22	3-4	0-0	0-5	2	3	5	2	4	9	1 0	0	1 2	0	0	19 6	3**		7-14 2-5	
34	Jaida Roper		28:45	1-4	1-3	0-0	2 0	3 6	5	2	4	9 6 3	1 0 7	0 0 1	1 2 1	0 1 0	0	19 6 23	3**	FG%		40.09
	Emma King						2 0 0	3 6 0	5 6 0	2	4	9633	1 0	0 0 1	1 2	0	0	19 6	Ĺ	FG% 3PT%	2-5	40.0°
Tear	Emma King		28:45	1-4	1-3	0-0 0-0	0 0	3 6 0	5 6 0	2 1 2	4 2 0	9 6 3 3	1 0 7 2	0 0 1 1	1 2 1	0 1 0	0	19 6 23 14	Ĺ	FG% 3PT% FT%	2-5 3-5	40.0° 60° 42.9°
Tear Tota	Emma King n		28:45	1-4	1-3	0-0 0-0	0 0	3 6 0	5 6 0	2 1 2	4 2 0	9633	1 0 7	0 0 1	1 2 1	0 1 0	0	19 6 23	Ĺ	FG% 3PT% FT% FG%	2-5 3-5 6-14	40.0° 60° 42.9° 50.0°
	Emma King n		28:45	1-4	1-3	0-0 0-0	0 0	3 6 0	5 6 0	2 1 2	4 2 0	9 6 3 3	1 0 7 2	0 0 1 1 0	1 2 1 0	0 1 0 0	0 0	19 6 23 14	411	FG% 3PT% FT% FG% 3PT%	2-5 3-5 6-14 3-6	40.05 605 42.95 50.05 66.75
	Emma King n		28:45	1-4	1-3	0-0 0-0	0 0	3 6 0	5 6 0	2 1 2	4 2 0	9 6 3 3	1 0 7 2	0 0 1 1 0	1 2 1 0	0 1 0 0	0 0	19 6 23 14	411	FG% 3PT% FT% FG% 3PT% FT%	2-5 3-5 6-14 3-6 4-6	40.0° 60° 42.9° 50.0° 66.7° 52.6°
	Emma King n		28:45	1-4	1-3	0-0 0-0	0 0	3 6 0	5 6 0	2 1 2	4 2 0	9 6 3 3	1 0 7 2	0 0 1 1 0	1 2 1 0	0 1 0 0	0 0	19 6 23 14	411	FG% 3PT% FT% FG% 3PT% FT%	2-5 3-5 6-14 3-6 4-6 30-57	40.0° 60° 42.9° 50.0° 66.7° 52.6° 47.8°
	Emma King n	CAM	28:45 10:22	1-4	1-3	0-0 0-0	0 0	3 6 0	5 6 0	2 1 2	4 2 0	9 6 3 3	1 0 7 2	0 0 1 1 0	1 2 1 0	0 1 0 0	0 0	19 6 23 14	411	FG% 3PT% FT% FG% 3PT% FT% 4 FG% 3PT% FT%	2.5 3.5 6.14 3.6 4.6 30.57 11.23	40.0° 60° 42.9° 50.0° 66.7° 52.6° 47.8° 53.3°
Tota	Emma King n	SAM 1,181 2,920,131	28:45 10:22 UK	1-4 1-1 30-57	1-3 1-1 11-23	0-0 0-0 8 8-15	0 0 1 8	3 6 0 0 27	5 6 0 1 35	2 1 2	4 2 0	9 6 3 3 0 79	1 0 7 2 23 To	0 0 1 1 0 10 echr	1 2 1 0 10 ical	0 1 0 0 4 Foul	0 0 0 1 1s::N	19 6 23 14	411	FG% 3PT% FT% FG% 3PT% FT% 4 FG% 3PT% FT%	2-5 3-5 6-14 3-6 4-6 30-57 11-23 8-15	40.0 60 42.9 50.0 66.7 52.6 47.8 53.3
Tota	Emma King	1 (1 st 3:32) 31	28:45 10:22 UK (4 th 2:1	1-4 1-1 30-57	1-3 1-1 11-23 oints f	0-0 0-0 8 8-15	2 0 0 1 8	3 6 0 0 27	5 6 0 1 35 UK 21	2 1 2	4 2 0	9 6 3 3 0 79	1 0 7 2 23 To	0 0 1 1 0 10 echr	1 2 1 0 10 ical	0 1 0 0 4 Foul	0 0 0 1 1s::N	19 6 23 14	411	FG% 3PT% FT% FG% 3PT% FT% 4 FG% 3PT% FT%	2-5 3-5 6-14 3-6 4-6 30-57 11-23 8-15	40.0° 60° 42.9° 50.0° 66.7° 52.6° 47.8° 53.3°
Tota Bigg Best	Emma King n sls gest lead Scoring Run	1 (1 st 3:32) 31 6(1 st 6:26) 11	28:45 10:22 UK	1-4 1-1 30-57	1-3 1-1 11-23 oints furnove	0-0 0-0 8 8-15	2 0 0 1 8	3 6 0 0 27 27	5 6 0 1 35 UK 21 22	2 1 2	4 2 0	9 6 3 3 0 79	1 0 7 2 23 To	0 0 1 1 0 10 echr	1 2 1 0 10 ical	0 1 0 0 4 Foul	0 0 0 1 1s::N	19 6 23 14	411	FG% 3PT% FT% FG% 3PT% FT% 4 FG% 3PT% FT%	2-5 3-5 6-14 3-6 4-6 30-57 11-23 8-15	40.0° 60° 42.9° 50.0° 66.7° 52.6° 47.8° 53.3°
Bigg Best Lead	Emma King n ils jest lead Scoring Run	1 (1 st 3:32) 31 6(1 st 6:26) 11	28:45 10:22 UK (4 th 2:1	1-4 1-1 30-57 30-57	1-3 1-1 11-23 oints f urnove aint econd	0-0 0-0 8 8-15	2 0 0 1 8	3 6 0 27 27 10 14 2	5 6 0 1 35 UK 21 22	2 1 2	4 2 0	9 6 3 3 0 79	1 0 7 2 23 To 23 2nc	0 0 1 1 0 10 echr	1 2 1 0 10 iical 4th	0 1 0 0 Foul	0 0 0 1 1s::N	19 6 23 14	411	FG% 3PT% FT% FG% 3PT% FT% 4 FG% 3PT% FT%	2-5 3-5 6-14 3-6 4-6 30-57 11-23 8-15	50.03 40.03 603 42.93 50.03 66.73 52.63 47.83 53.33 ounds: 3,
Bigg Best Lead	Emma King n sls gest lead Scoring Run	1 (1 st 3:32) 31 6(1 st 6:26) 11	28:45 10:22 UK (4 th 2:1	1-4 1-1 30-57 26) T 48) P S	1-3 1-1 11-23 oints furnove	0-0 0-0 8 8-15	2 0 0 1 1 8	3 6 0 0 27 27	5 6 0 1 35 UK 21 22	2 1 2 16	4 2 0	9 6 3 3 0 79	1 0 7 2 23 To 23 2nc	0 0 1 1 0 10 echr	1 2 1 0 10 iical 4th	0 1 0 0 Foul	0 0 0 1 1s::N	19 6 23 14	411	FG% 3PT% FT% FG% 3PT% FT% 4 FG% 3PT% FT%	2-5 3-5 6-14 3-6 4-6 30-57 11-23 8-15	40.0 60 42.9 50.0 66.7 52.6 47.8 53.3

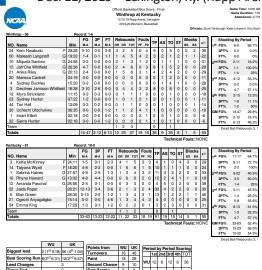
<u>LIVESTATS</u>

Notables: Kentucky ended the first quarter with a 29-9 lead, marking the most points it has scored in the first quarter of a game this season and the second most scored in any quarter this season ... UK has scored 80 or more points in three straight games for the first time since the 2015-16 squad accomplished the feat five straight times in late November and early December of 2015

10

KENTUCKY 91, WINTHROP 36 - FINAL

Dec. 11, 2019 • Lexington, Ky. (Rupp Arena)



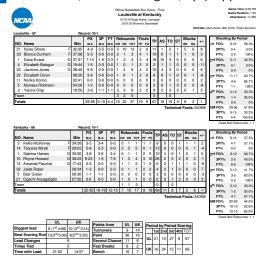
LIVESTATS

Notables: It was a game of runs in the first quarter. Kentucky started with a 9-0 run hitting three straight 3s to start the game (two by Howard and one by Haines) but Samford followed with a 12-2 run to a 12-11 lead. UK ended the quarter on a 11-2 run to take a 22-14 lead after the first stanza ... UK recorded a season-best 23 assists in the game and have recorded 20 or more assists in two of its last three games.

11

KENTUCKY 66, LOUISVILLE 67 - FINAL

Dec. 15, 2018 • Lexington, Ky. (Rupp Arena)



<u>LIVESTATS</u>

Notables: UK scored 32 points in the first quarter which was UK's most in any quarter this season ... Jaida Roper scored a career high and game-best 30 points in the game ... She finished 12-of-13 from the field, which is the third best field-goal percentage by a player in a single game in program history ... Kentucky scored a season high 91 points in the game, while its 55-point margin was its largest of the season.

<u>a Livestats</u>

Notables: UK took its biggest lead of the game at 55-45 with 3:14 to go in the third quarter, but UofL responded by ending the quarter on a 13-0 run ... UofL's 13 straight points was the most consecutive opponent points UK has allowed this season ... The run continued in the fourth quarter to 17-2 giving UofL a 62-57 lead with 5:21 to go in the game ... Louisville had 67 points in the game, which is the most points UK has allowed an opponent this season.



KENTUCKY 63, CALIFORNIA 61 - FINAL

Dec. 21, 2019 • Berkeley, Calif. (Haas Pavilion)

NCA	A.							9 Haas I 20 Wom	avic	on, Be	rkeley				Off	ficials	: Robe	rt Sco	field, Benn	Attend y Luna, RC	
Centucky	r - 63		Re	cord: 11					_	_	_	_	_	_			_	_			
				FG	3P	FT		unds		uls	ΤP	AS	то	ST	Blo		4/-			ng By Po	
NO. Na			Min	M-A	M-A	M-A	OR DI		PF						BS	BA		131	FG%	4-17	23.55
	Ke McKinney			1-4	0-2	0-0	0 5	- 5	1	3	2	1	4	1	0	0	-8	ı	3PT%	2-8	25.0
	ityana Wyatt	F	27:08	2-5	0-0	0-4	3 5	8	5	3	4	0	1	3	0	0	-4	_	FT%	2-2	100
	brina Haines	G		0-4	0-3	3-4	1 4	- 5	4	2	3	0	1	0	0	0	5	2 th	FG%	5-15	33.3
	nyne Howard	G		10-24	4-10	5-5	3 2	5	3	4	29	3	1	0	1	1	6		3PT%	0-4	0.0
	ida Roper	G	17:54	2-3	0-0	1-2	1 0	1 2	5	1	6	3	0	1	0	0	-3		FT%	0-2	01
	gechi Anyagal	ligbo					1 1		0	1			0	2		0	6	3,0	FG%	6-16	37.5
	air Green		11:31	2-5	1-2	0-0	1 0	- 1	3	0	5	0	0	0	1	1	7	1	3PT%	2.5	40.0
	nasity Pattersonanda Pascha		24:04	3-11	1-5	2-2	1 3	4	2	7	9	0	3	2	0	1	5	L	FT%	6-10	60
	nanda Paschi	aı	19:46	1-3	0-0	0-0	0 1	1	1	0		2		2	0	1	-4	4th	FG%	7-14	50.0
Team							2 2	4			0	_	0				_		3PT%	2-5	40.09
Totals				22-62	6-22	13-19	13 2	36	24	21	63	10	11	13	2	4	2		FT%	5-5	1009
												Te	echn	ical	Foul:	s::N	ONE		IFG%	22-62	35.5
																			3PT%	6-22	
alifornia	a - 61		Re	cord: 7-		ET	Raho	unde	Fo	ule					Rlov	nke l			3PT% FT% Dead	13-19 Ball Rebo	68.4° unds: 4
	-		Re	FG M-A	3 M-A	FT M-A	Rebo on or		Fo	uls FD	TP	AS	то	ST	Bloc	cks BA	+/-	121	3PT% FT% Dead	13-19	68.4° unds: 4
NO. Na	-	F		FG	3P						TP 5	AS 3	TO	ST 3			*/- -3		3PT% FT% Dead	13-19 Ball Rebo	68.4° unds: 4 riod 17.6°
NO. Na 4 Ala	ame	F	Min	FG M-A	3P M-A	M-A	OR DE	тот	PF	FD					BS	BA			3PT% FT% Dead Shooti FG%	13-19 Ball Rebo ng By Pe 3-17	68.4° unds: 4 riod 17.6° 0.0°
NO. Na 4 Ala 30 CJ 1 Lei	ame aysia Styles I West ilani McIntosh	n G	Min 32:39	FG M-A 1-7 3-5 3-4	3P M-A 0-1 0-0 1-1	M-A 3-4 0-1 2-3	2 4 2 5 1 1	6 7 2	3 2 4	3 1 5	5 6 9	3 0 3	5 1 4	3 0	1 0 1	BA 1 0 0	-3 5 2	188	3PT% FT% Dead Shooti FG% 3PT%	13-19 Ball Rebo ng By Po 3-17 0-7	68.4° unds: 4 riod 17.6° 0.0° 100°
NO. Na 4 Ala 30 CJ 1 Lei	ame aysia Styles I West	n G ska G	Min 32:39 17:10 26:13 23:18	FG M-A 1-7 3-5 3-4 3-8	3P M-A 0-1 0-0 1-1 0-4	M-A 3-4 0-1 2-3 1-3	2 4 2 5 1 1 0 4	6 7 2 4	PF 3 2 4 4	FD 3	5 6 9 7	3 0 3 0	5 1 4	3 0 1	1 0 1 0	BA 1 0	-3 5 2 -12	188	3PT% FT% Dead Shooti FG% 3PT% FT%	13-19 Ball Rebo ng By Pe 3-17 0-7 4-4	68.45 unds: 4 riod 17.65 0.05 1005 35.75
NO. Na 4 Ala 30 CJ 1 Lei 11 Sar 33 Jac	ame aysia Styles I West ilani McIntosh ra Anastasies elyn Brown	n G	Min 32:39 17:10 26:13 23:18 39:39	FG M-A 1-7 3-5 3-4 3-8 6-14	3P M-A 0-1 0-0 1-1 0-4 0-4	M-A 3-4 0-1 2-3 1-3 6-6	2 4 2 5 1 1 0 4 1 6	6 7 2 4 7	3 2 4 4	3 1 5 3 4	5 6 9 7	3 0 3 0 2	5 1 4 1 3	3 0 1 0 2	1 0 1 0 0	0 0 0 1	-3 5 2 -12 -2	188	Shooti FG% 3PT% FT% FF%	13-19 Ball Rebo ng By Pe 3-17 0-7 4-4 5-14	68.4° unds: 4 riod 17.6° 0.0° 100° 35.7° 0.0°
NO. Na 4 Ala 30 CJ 1 Lei 11 Sa 33 Jac 2 Ca	ame aysia Styles I West ilani McIntosh ra Anastasies elyn Brown allyn Crocker	n G ska G	Min 32:39 17:10 26:13 23:18 39:39 13:37	FG M-A 1-7 3-5 3-4 3-8 6-14 1-4	3P M-A 0-1 0-0 1-1 0-4 0-4 1-3	M-A 3-4 0-1 2-3 1-3 6-6 1-2	2 4 2 5 1 1 0 4 1 6 1 1	6 7 2 4 7	3 2 4 4 1	3 1 5 3 4 3	5 6 9 7 18 4	3 0 3 0 2	5 1 4 1 3 2	3 0 1 0 2	85 1 0 1 0 0 0	BA 1 0 0 0 1 0 0 1	-3 5 2 -12 -2 -7	1 ³¹	3PT% FT% Dead Shooti FG% 3PT% FT% d FG% 3PT%	13-19 Ball Rebo ng By Pe 3-17 0-7 4-4 5-14 0-3	68.4° unds: 4 riod 17.6° 0.0° 100° 35.7° 0.0° 50°
NO. Na 4 Ala 30 CJ 1 Lei 11 Sa 33 Jac 2 Ca 24 Eve	ame aysia Styles I West ilani McIntosh ara Anastasies elyn Brown allyn Crocker relien Lutje Sc	n G ska G	Min 32:39 17:10 26:13 23:18 39:39 13:37 15:08	FG M-A 1-7 3-5 3-4 3-8 6-14 1-4 1-3	3P M-A 0-1 0-0 1-1 0-4 0-4 1-3 0-0	M-A 3-4 0-1 2-3 1-3 6-6 1-2 0-2	2 4 2 5 1 1 0 4 1 6 1 1 3 4	6 7 2 4 7 2 7	3 2 4 4 1 1 2	3 1 5 3 4 3	5 6 9 7 18 4	3 0 3 0 2 1	5 1 4 1 3 2 3	3 0 1 0 2 0	85 1 0 1 0 0 0 0	BA 1 0 0 0 1 0 0 0 0 0 0 0 0 0 0 0 0 0 0	-3 5 2 -12 -2 -7 -3	1 ³¹	3PT% FT% Dead Shooti FG% 3PT% FT% 4 FG% 3PT% FT%	13-19 Ball Rebo ng By Pr 3-17 0-7 4-4 5-14 0-3 2-4	68.4° unds: 4 riod 17.6° 0.0° 100° 35.7° 0.0° 50°
NO. Na 4 Ala 30 CJ 1 Lei 11 Sa 33 Jac 2 Ca 24 Evi 10 Jaz	ame aysia Styles I West ilani McIntosh ara Anastasies elyn Brown allyn Crocker relien Lutje Sc zlen Green	n G ska G	Min 32:39 17:10 26:13 23:18 39:39 13:37 15:08 22:28	FG M-A 1-7 3-5 3-4 3-8 6-14 1-4 1-3 2-6	3P M-A 0-1 0-0 1-1 0-4 0-4 1-3 0-0 2-5	M-A 3-4 0-1 2-3 1-3 6-6 1-2 0-2 2-4	2 4 2 5 1 1 0 4 1 6 1 1 3 4 0 2	6 7 2 4 7 2 7 2	3 2 4 4 1 1 2 3	FD 3 1 5 3 4 3 1 3	5 6 9 7 18 4 2 8	3 0 3 0 2 1 0 2	5 1 4 1 3 2 3	3 0 1 0 2 0 0	85 1 0 1 0 0 0 0 1 1	BA 1 0 0 0 1 0 0 0 0 0	-3 5 2 -12 -2 -7 -3 15	1 ³¹	3PT% FT% Dead Shooti FG% 3PT% FT% 4 FG% 3PT% FT% FF%	13-19 Ball Rebo 3-17 0-7 4-4 5-14 0-3 2-4 4-8	68.4° unds: 4 17.6° 0.0° 100° 35.7° 0.0° 50.0° 50.0°
NO. Na 4 Ala 30 CJ 1 Lei 11 Sa 33 Jac 2 Ca 24 Ev 10 Jau 5 Ch	ame aysia Styles I West ilani McIntosh ara Anastasies elyn Brown allyn Crocker relien Lutje Sc	n G ska G	Min 32:39 17:10 26:13 23:18 39:39 13:37 15:08	FG M-A 1-7 3-5 3-4 3-8 6-14 1-4 1-3	3P M-A 0-1 0-0 1-1 0-4 0-4 1-3 0-0	M-A 3-4 0-1 2-3 1-3 6-6 1-2 0-2	2 4 2 5 1 1 0 4 1 6 1 1 3 4 0 2 1 0	6 7 2 4 7 2 7 2 7	3 2 4 4 1 1 2	3 1 5 3 4 3	5 6 9 7 18 4 2 8 2	3 0 3 0 2 1	5 1 4 1 3 2 3 1	3 0 1 0 2 0	85 1 0 1 0 0 0 0	BA 1 0 0 0 1 0 0 0 0 0 0 0 0 0 0 0 0 0 0	-3 5 2 -12 -2 -7 -3	1 ¹¹	3PT% FT% Dead Shooti FG% 3PT% FG% 3PT% FF% FG% 3PT%	13-19 Ball Rebo 3-17 0-7 4-4 5-14 0-3 2-4 4-8 1-2	68.49 unds: 4 17.69 0.09 1009 35.79 0.09 50.09 50.09 54.59
NO. Na 4 Ala 30 CJ 1 Lei 11 Sa 33 Jaa 2 Ca 24 Ev 10 Jaa 5 Ch Team	ame aysia Styles I West ilani McIntosh ara Anastasies elyn Brown allyn Crocker relien Lutje Sc zlen Green	n G ska G	Min 32:39 17:10 26:13 23:18 39:39 13:37 15:08 22:28	FG M-A 1-7 3-5 3-4 3-8 6-14 1-4 1-3 2-6 1-1	3P M-A 0-1 0-0 1-1 0-4 0-4 1-3 0-0 2-5 0-0	M-A 3-4 0-1 2-3 1-3 6-6 1-2 0-2 2-4 0-0	2 4 2 5 1 1 0 4 1 6 1 1 3 4 0 2 1 0 2 2	6 7 2 4 7 2 7 2 7 2 1	9F 3 2 4 4 1 1 2 3	3 1 5 3 4 3 1 3	5 6 9 7 18 4 2 8 2	3 0 3 0 2 1 0 2 0	5 1 4 1 3 2 3 1 1	3 0 1 0 2 0 0 0	85 1 0 1 0 0 0 0 1 1 1	8A 1 0 0 0 1 0 0 0 0	-3 5 2 -12 -2 -7 -3 15 -5	1 ¹¹	3PT% FT% Dead Shooti FG% 3PT% FT% 4FG% 3PT% FT% FG% 3PT% FG% 3PT% FG% 3PT%	13-19 Ball Rebo ng By Pr 3-17 0-7 4-4 5-14 0-3 2-4 4-8 1-2 6-11 9-13 3-6	68.4° unds: 4 riod 17.6° 0.0° 100° 35.7° 0.0° 50.0° 50.0° 54.5° 69.2° 50.0°
NO. Na 4 Ala 30 CJ 1 Lei 11 Sa 33 Jac 2 Ca 24 Ev 10 Jau 5 Ch	ame aysia Styles I West ilani McIntosh ara Anastasies elyn Brown allyn Crocker relien Lutje Sc zlen Green	n G ska G	Min 32:39 17:10 26:13 23:18 39:39 13:37 15:08 22:28	FG M-A 1-7 3-5 3-4 3-8 6-14 1-4 1-3 2-6	3P M-A 0-1 0-0 1-1 0-4 0-4 1-3 0-0 2-5 0-0	M-A 3-4 0-1 2-3 1-3 6-6 1-2 0-2 2-4 0-0	2 4 2 5 1 1 0 4 1 6 1 1 3 4 0 2 1 0	6 7 2 4 7 2 7 2 7 2 1	9F 3 2 4 4 1 1 2 3	FD 3 1 5 3 4 3 1 3	5 6 9 7 18 4 2 8 2	3 0 3 0 2 1 0 2 0	5 1 4 1 3 2 3 1 1 1 1	3 0 1 0 2 0 0 0	85 1 0 1 0 0 0 0 1 1 1 0	BA 1 0 0 0 1 0 0 0 0 0 0 0 0	-3 5 2 -12 -2 -7 -3 15 -5	1 ²¹	3PT% FT% Dead Shooti FG% 3PT% FT% FG% 3PT% FT% FG% 3PT% FT% FG% 3PT% FT%	13-19 Ball Rebo ng By Pr 3-17 0-7 4-4 5-14 0-3 2-4 4-8 1-2 6-11 9-13 3-6 3-6	68.4° unds: 4 riod 17.6° 0.0° 100° 50.0° 50.0° 54.5° 69.2° 50.0° 5
NO. Na 4 Ala 30 CJ 1 Lei 11 Sa 33 Jaa 2 Ca 24 Ev 10 Jaa 5 Ch Team	ame aysia Styles I West ilani McIntosh ara Anastasies elyn Brown allyn Crocker relien Lutje Sc zlen Green	n G ska G	Min 32:39 17:10 26:13 23:18 39:39 13:37 15:08 22:28	FG M-A 1-7 3-5 3-4 3-8 6-14 1-4 1-3 2-6 1-1	3P M-A 0-1 0-0 1-1 0-4 0-4 1-3 0-0 2-5 0-0	M-A 3-4 0-1 2-3 1-3 6-6 1-2 0-2 2-4 0-0	2 4 2 5 1 1 0 4 1 6 1 1 3 4 0 2 1 0 2 2	6 7 2 4 7 2 7 2 7 2 1	9F 3 2 4 4 1 1 2 3	3 1 5 3 4 3 1 3	5 6 9 7 18 4 2 8 2	3 0 3 0 2 1 0 2 0	5 1 4 1 3 2 3 1 1 1 1	3 0 1 0 2 0 0 0	85 1 0 1 0 0 0 0 1 1 1	BA 1 0 0 0 1 0 0 0 0 0 0 0 0	-3 5 2 -12 -2 -7 -3 15 -5	1 ²¹	3PT% FT% Dead Shoots FG% 3PT% FG% 3PT% FG% 3PT% FG% 3PT% FG% 3PT% FG% 3PT%	13-19 Ball Rebo ng By Pe 3-17 0-7 4-4 5-14 0-3 2-4 4-8 1-2 6-11 9-13 3-6 3-6 21-52	68.4° unds: 4 riod 17.6° 0.0° 100° 50.0° 50.0° 54.5° 69.2° 50.0
NO. Na 4 Ala 30 CJ 1 Lei 11 Sa 33 Jaa 2 Ca 24 Ev 10 Jaa 5 Ch Team	ame aysia Styles I West ilani McIntosh ara Anastasies elyn Brown allyn Crocker relien Lutje Sc zlen Green	n G ska G	Min 32:39 17:10 26:13 23:18 39:39 13:37 15:08 22:28	FG M-A 1-7 3-5 3-4 3-8 6-14 1-4 1-3 2-6 1-1	3P M-A 0-1 0-0 1-1 0-4 0-4 1-3 0-0 2-5 0-0	M-A 3-4 0-1 2-3 1-3 6-6 1-2 0-2 2-4 0-0	2 4 2 5 1 1 0 4 1 6 1 1 3 4 0 2 1 0 2 2	6 7 2 4 7 2 7 2 7 2 1	9F 3 2 4 4 1 1 2 3	3 1 5 3 4 3 1 3	5 6 9 7 18 4 2 8 2	3 0 3 0 2 1 0 2 0	5 1 4 1 3 2 3 1 1 1 1	3 0 1 0 2 0 0 0	85 1 0 1 0 0 0 0 1 1 1 0	BA 1 0 0 0 1 0 0 0 0 0 0 0 0	-3 5 2 -12 -2 -7 -3 15 -5	1 ²¹	3PT% FT% Dead Shooti FG% 3PT% FT% FG% 3PT% FG% 3PT% FG% 3PT% FG% 3PT% FG% 3PT%	13-19 Ball Rebo ng By Pe 3-17 0-7 4-4 5-14 0-3 2-4 4-8 1-2 6-11 9-13 3-6 3-6 21-52 4-18	68.41 unds: 4 17.61 0.01 1001 35.71 0.01 50.01 50.01 50.01 50.01 50.01 50.01 50.01 50.01 50.01 50.01 50.01 50.01 50.01
NO. Na 4 Ala 30 CJ 1 Lei 11 Sa 33 Jaa 2 Ca 24 Ev 10 Jaa 5 Ch Team	ame aysia Styles I West ilani McIntosh ara Anastasies elyn Brown allyn Crocker relien Lutje Sc zlen Green	n G ska G	Min 32:39 17:10 26:13 23:18 39:39 13:37 15:08 22:28	FG M-A 1-7 3-5 3-4 3-8 6-14 1-4 1-3 2-6 1-1	3P M-A 0-1 0-0 1-1 0-4 0-4 1-3 0-0 2-5 0-0	M-A 3-4 0-1 2-3 1-3 6-6 1-2 0-2 2-4 0-0	2 4 2 5 1 1 0 4 1 6 1 1 3 4 0 2 1 0 2 2	6 7 2 4 7 2 7 2 7 2 1	9F 3 2 4 4 1 1 2 3	3 1 5 3 4 3 1 3	5 6 9 7 18 4 2 8 2	3 0 3 0 2 1 0 2 0	5 1 4 1 3 2 3 1 1 1 1	3 0 1 0 2 0 0 0	85 1 0 1 0 0 0 0 1 1 1 0	BA 1 0 0 0 1 0 0 0 0 0 0 0 0	-3 5 2 -12 -2 -7 -3 15 -5	1 ²¹	3PT% FT% Dead Shooti FG% 3PT% FT% FG% 3PT% FG% 3PT% FT% FF% 3PT% FT% FT% FT% FT% FT% FT%	13.19 Ball Rebo ng By Pe 3.17 0.7 4.4 5.14 0.3 2.4 4.8 1.2 6.11 9.13 3.6 3.6 21.52 4.18 15.25	50.09 50.09 50.09 50.09 50.09 54.59 50.09 50.09 50.09 50.09 50.09 50.09 50.09 50.09 50.09 50.09 50.09
NO. Na 4 Ala 30 CJ 1 Lei 11 Sa 33 Jaa 2 Ca 24 Ev 10 Jaa 5 Ch Team	ame aysia Styles I West ilani McIntosh ara Anastasies elyn Brown allyn Crocker relien Lutje Sc zlen Green	n G ska G chipholt	Min 32:39 17:10 26:13 23:18 39:39 13:37 15:08 22:28 09:48	FG M-A 1-7 3-5 3-4 3-8 6-14 1-4 1-3 2-6 1-1	3P M-A 0-1 0-0 1-1 0-4 0-4 1-3 0-0 2-5 0-0	M-A 3-4 0-1 2-3 1-3 6-6 1-2 0-2 2-4 0-0	2 4 2 5 1 1 0 4 1 6 1 1 3 4 0 2 1 0 2 2	6 7 2 4 7 2 7 2 7 2 1	9F 3 2 4 4 1 1 2 3	3 1 5 3 4 3 1 3	5 6 9 7 18 4 2 8 2	3 0 3 0 2 1 0 2 0	5 1 4 1 3 2 3 1 1 1 1	3 0 1 0 2 0 0 0	85 1 0 1 0 0 0 0 1 1 1 0	BA 1 0 0 0 1 0 0 0 0 0 0 0 0	-3 5 2 -12 -2 -7 -3 15 -5	1 ²¹	3PT% FT% Dead Shooti FG% 3PT% FT% FG% 3PT% FG% 3PT% FT% FF% 3PT% FT% FT% FT% FT% FT% FT%	13-19 Ball Rebo ng By Pe 3-17 0-7 4-4 5-14 0-3 2-4 4-8 1-2 6-11 9-13 3-6 3-6 21-52 4-18	68.41 unds: 4 riod 17.61 0.01 1007 35.71 0.05 50.01 50.01 50.01 50.01 50.01 60.01
NO. Na 4 Ala 30 CJ 1 Lei 11 Sa 33 Jae 2 Ca 24 Evi 10 Jau 5 Ch Team Totals	ame aysia Styles aysia Styles I West illani McIntosh ra Anastasie eliyn Brown ailyn Crocker elien Lutje Sc allen Green	n G ska G Shipholt	Min 32:39 17:10 26:13 23:18 39:39 13:37 15:08 22:28 09:48	FG M-A 1-7 3-5 3-4 3-8 6-14 1-3 2-6 1-1	3P M-A 0-1 0-0 1-1 0-4 1-3 0-0 2-5 0-0 4-18	M-A 3-4 0-1 2-3 1-3 6-6 1-2 0-2 2-4 0-0 15-25	0R DB	7 2 4 7 2 7 2 1 4 42 Cal	3 2 4 4 1 1 2 3 1 1 21	70 3 1 5 3 4 3 1 3 1 24	5 6 9 7 18 4 2 8 2 0 61	3 0 3 0 2 1 0 2 0	5 1 4 1 3 2 3 1 1 1 1	3 0 1 0 2 0 0 0 0	85 1 0 1 0 0 0 0 1 1 0 4	BA 1 0 0 0 1 0 0 0 0 0 0 0 0	-3 5 2 -12 -2 -7 -3 15 -5	1 ²¹	3PT% FT% Dead Shooti FG% 3PT% FT% FG% 3PT% FG% 3PT% FT% FF% 3PT% FT% FT% FT% FT% FT% FT%	13.19 Ball Rebo ng By Pe 3.17 0.7 4.4 5.14 0.3 2.4 4.8 1.2 6.11 9.13 3.6 3.6 21.52 4.18 15.25	68.41 unds: 4 riod 17.61 0.01 1007 35.71 0.05 50.01 50.01 50.01 50.01 50.01 60.01
NO. Na 4 Ala 30 CJ 1 Lei 11 Sa 33 Jae 2 Ca 24 Evi 10 Jaa 5 Ch Team Totals	ame aysin Styles y West West stain McIntoshrar A nastasise elyn Brown silyn Crocker elein Lutje Sc zien Green en Yue	n G n G siska G G chipholt	Min 32:39 17:10 26:13 23:18 39:39 13:37 15:08 22:28 09:48	FG MA 1-7 3-5 3-4 3-8 6-14 1-4 1-3 2-6 1-1	3P M-A 0-1 0-0 1-1 0-4 0-4 1-3 0-0 2-5 0-0 4-18	M-A 3-4 0-1 2-3 1-3 6-6 1-2 0-2 2-4 0-0 15-25	0R DIFF	1 TOT 6 7 2 4 7 7 2 7 2 1 4 4 4 4 2	3 2 4 4 1 1 2 3 1 1 21	70 3 1 5 3 4 3 1 3 1 24	5 6 9 7 18 4 2 8 2 0 61	3 0 3 0 2 1 0 2 0	5 1 4 1 3 2 3 1 1 1 1 22 echn	3 0 1 0 2 0 0 0 0 0	85 1 0 1 0 0 0 0 1 1 0 4	BA 1 0 0 0 1 0 0 0 0 0 0 0 0	-3 5 2 -12 -2 -7 -3 15 -5	1 ²¹	3PT% FT% Dead Shooti FG% 3PT% FT% FG% 3PT% FG% 3PT% FT% FF% 3PT% FT% FT% FT% FT% FT% FT%	13.19 Ball Rebo ng By Pe 3.17 0.7 4.4 5.14 0.3 2.4 4.8 1.2 6.11 9.13 3.6 3.6 21.52 4.18 15.25	68.41 unda: 4 riod 17.61 0.01 1000 35.71 0.01 50.01 50.01 50.01 50.01 50.01 60
NO. Na	ame aysia Styles West ilani McIntoshir ar Anastasise elyn Brown allyn Crocker elien Lutje So, zien Green een Yue	n G n G siska G G chipholt	Min 32:39 17:10 26:13 23:18 39:39 13:37 15:08 22:28 09:48	FG M-A 1-7 3-5 3-4 3-8 6-14 1-4 1-3 2-6 1-1 21-52	3P M-A 0-1 0-0 1-1 0-4 1-3 0-0 2-5 0-0 4-18	M-A 3-4 0-1 2-3 1-3 6-6 1-2 0-2 2-4 0-0 15-25	08 bill 2 4 4 2 5 5 1 1 1 0 4 4 1 6 6 1 1 1 3 4 4 0 2 2 1 1 3 25 1 1 3 25 1 1 3 25 1 1 3 25 1 2 4 1 2 1 2 1 2 1 2 1 3 2 1 2 1 2 1 3 2 1 2 1	1 TOT 6 7 2 4 4 7 7 2 7 1 4 4 4 4 2	3 2 4 4 1 1 2 3 1 21	70 3 1 5 3 4 3 1 3 1 24	5 6 9 7 18 4 2 8 2 0 61	3 0 3 0 2 1 0 2 0	5 1 4 1 3 2 3 1 1 1 2 2 2 2 3 7 1 1 2 2 2 2 2 2 2 2 2 2 2 2 2 2 2 2 2	3 0 1 0 2 0 0 0 0 0 0 0	85 1 0 1 0 0 0 0 1 1 0 0 4 Foul:	BA 1 0 0 0 1 0 0 0 0 0 0 0 0	-3 5 2 -12 -2 -7 -3 15 -5	1 ²¹	3PT% FT% Dead Shooti FG% 3PT% FT% FG% 3PT% FG% 3PT% FT% FF% 3PT% FT% FT% FT% FT% FT% FT%	13.19 Ball Rebo ng By Pe 3.17 0.7 4.4 5.14 0.3 2.4 4.8 1.2 6.11 9.13 3.6 3.6 21.52 4.18 15.25	68.41 unds: 4 riod 17.61 0.01 1007 35.71 0.05 50.01 50.01 50.01 50.01 50.01 60.01
NO. Na 4 Ala 30 CJ 1 Lei 11 Sa 33 Jaa 2 Ca 24 Ev 10 Jaa 5 Ch Team Totals Biggest Best So Lead Ch	ame aysia Styles I West ilani McIntosh iani	Ch G G G G G G G G G G G G G G G G G G G	Min 32:39 17:10 26:13 23:18 39:39 13:37 15:08 22:28 09:48	FG M-A 1-7 3-5 3-4 3-8 6-14 1-3 2-6 1-1 21-52 PF 1 F 1 F 1 F 1 F 1 F 1 F 1 F 1 F 1 F	3P M-A 0-1 0-0 1-1 0-4 0-4 1-3 0-0 0-0 2-5 0-0 4-18	M-A 3-4 0-1 2-3 1-3 6-6 1-2 0-2 2-4 0-0 15-25	2 4 2 5 1 1 0 4 1 6 1 1 0 2 2 2 1 1 3 25 1 1 3 25 1 1 1 2 2 1 1 2 2 2 2 1 3 2 5 1 1 2 2 2 2 1 3 2 5 1 2 5 1 1 2 5 1 1 2 5 1 1 1 2 5 1 1 1 2 5 1 1 1 2 5 1 1 1 2 5 1 1 1 2 5 1 1 1 2 5 1 1 1 1	1 TOT 6 7 2 4 4 7 7 2 7 1 4 4 4 4 2 1 2 6 4 4	3 2 4 4 1 1 2 3 1 21	70 3 1 5 3 4 3 1 3 1 24	5 6 9 7 18 4 2 8 2 0 61	3 0 3 0 2 1 0 2 0	5 1 4 1 3 2 3 1 1 1 2 2 2 2 3 7 1 1 2 2 2 2 2 2 2 2 2 2 2 2 2 2 2 2 2	3 0 1 0 2 0 0 0 0 0	85 1 0 1 0 0 0 0 1 1 0 0 4 Foul:	BA 1 0 0 0 1 0 0 0 0 0 0 0 0	-3 5 2 -12 -2 -7 -3 15 -5	1 ²¹	3PT% FT% Dead Shooti FG% 3PT% FT% FG% 3PT% FG% 3PT% FT% FF% 3PT% FT% FT% FT% FT% FT% FT%	13.19 Ball Rebo ng By Pe 3.17 0.7 4.4 5.14 0.3 2.4 4.8 1.2 6.11 9.13 3.6 3.6 21.52 4.18 15.25	68.41 unds: 4 riod 17.61 0.01 1007 35.71 0.05 50.01 50.01 50.01 50.01 50.01 60.01
NO. Na	ame aysia Styles aysian Melantoche aysian Green aysian Gr	n G n G siska G G chipholt	Min 32:39 17:10 26:13 23:18 39:39 13:37 15:08 22:28 09:48	FG MAA 1-7 3-5 3-4 3-8 6-14 1-4 1-3 2-6 1-1 21-52 07) P1 70 8 8 Fi	3P M-A 0-1 0-0 1-1 0-4 1-3 0-0 2-5 0-0 4-18	M-A 3-4 0-1 2-3 1-3 6-6 1-2 0-2 2-4 0-0 15-25	08 bill 2 4 4 2 5 5 1 1 1 0 4 4 1 6 6 1 1 1 3 4 4 0 2 2 1 1 3 25 1 1 3 25 1 1 3 25 1 1 3 25 1 2 4 1 2 1 2 1 2 1 2 1 3 2 1 2 1 2 1 3 2 1 2 1	1 TOT 6 7 2 4 4 7 7 2 7 1 4 4 4 4 2	3 2 4 4 1 1 2 3 1 21	9 3 1 5 3 4 3 1 1 3 1 1 24 UK	5 6 9 7 18 4 2 8 2 0 61	3 0 3 0 2 1 0 2 0	5 1 4 1 3 2 3 1 1 1 1 2 2 ecchn	3 0 1 0 2 0 0 0 0 0 0 0	85 1 0 1 0 0 0 0 1 1 0 0 4 Foul:	BA 1 0 0 0 1 0 0 0 0 0 0 0 0	-3 5 2 -12 -2 -7 -3 15 -5	1 ²¹	3PT% FT% Dead Shooti FG% 3PT% FT% FG% 3PT% FG% 3PT% FT% FF% 3PT% FT% FT% FT% FT% FT% FT%	13-19 Ball Rebo ng By Pe 3-17 0-7 4-4 5-14 0-3 2-4 4-8 1-2 6-11 9-13 3-6 3-6 21-52 4-18 15-25	68.41 unds: 4 riod 17.61 0.01 1007 35.71 0.05 50.01 50.01 50.01 50.01 50.01 60.01

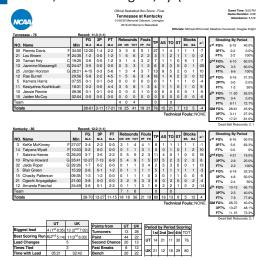
DIVESTATS

Notables: Kentucky was up 55-44 with 4:57 left in the game but Cal answered with a 17-6 run to tie the game 61-61 with 9.0 seconds remaining ... Howard hit a jumper with just over :03 remaining to win the game ... UK hit six 3s in the game, ending a streak of four straight games with 10 or more 3s made ... Kentucky went 5-of-5 from the free throw line in the fourth quarter to help seal the win.

14

KENTUCKY 80, TENNESSEE 76 - FINAL

Jan. 5, 2020 • Lexington, Ky. (Memorial Coliseum)



<u>LIVESTATS</u>

Notables: Howard's 37 points is the most a UK player has ever scored against Tennessee .. Kentucky started the third quarter on a 11-0 run to take back control of the game and after backto-back Rhyne Howard 3s, UK had a 50-37 lead with 3:13 to go in the third quarter ... Kentucky is 5-0 this season when it scores 80 or more points ... Howard is the fifth player in program history to score 37 or more points in a game.

13

KENTUCKY 72, SOUTH CAROLINA 99 - FINAL

Jan. 2, 2020 • Columbia, S.C. (Colonial Life Arena)

Official Basketball Box Score -- Game Totals -- Final Statistics Kentucky vs South Carolina

%: 2-7 28.6% %: 2-2 100.0% a Carolina 99	f f g g g	3-5 0-4 0-3 8-17 2-4 1-7 4-6 5-12 23-58 41.2% 50.0% 0.0%	3-Ptr FG-FGA 1-2 0-1 0-1 4-8 0-0 0-3 1-1 1-5 7-21 3rd: 5-16 2-5 12-1:	0-0 0-0 0-0 8-11 3-4 0-0 4-4 4-4 19-23 50.0% 92.3%	Off 5 2 1 3 0 0 0 0 0 0 11	7-15 1-5 5-7	Tot Pi 6 4 2 5 1 2 6 4 1 3 1 1 2 1 2 20 24 46.79 20.09 71.49	7 0 0 1 28 7 2 13 15 72 Gam	1 1 0 2 0 1 1 1 2	2 1 0 6 3 0 1 1 14	Blk 0 0 0 1 0 0 0 0 0 1 39.7% 33.3% 82.6%	0 0 0 1 1 1 3 3	36 15 17 37 25 15 30 25 20 20 Deadba
cKinney, KeKe yatt, Tatyana lines, Sabrina ward, Rhyne per, Jaida een, Blair schal, Amanda ttterson, Chasity am ttals with 24.0% 20.0% with 24.00% with 24.00% with 24.00% carolina 99	f g g g	3-5 0-4 0-3 8-17 2-4 1-7 4-6 5-12 23-58 41.2% 50.0% 0.0%	1-2 0-1 0-1 4-8 0-0 0-3 1-1 1-5 7-21 3rd: 5-10 2-5 12-1:	0-0 0-0 0-0 8-11 3-4 0-0 4-4 4-4 19-23 50.0% 92.3%	5 2 1 3 0 0 0 0 0 11	1 0 0 3 1 1 0 1 2 9	6 4 2 5 1 2 6 4 1 3 1 1 2 2 20 24 46.79 20.09 71.49	7 0 0 1 28 7 2 13 15 72 Gam	1 1 0 2 0 1 1 1 2	2 1 0 6 3 0 1 1 14	0 0 0 1 0 0 0 0 0	0 0 0 1 1 1 3 3	36 15 17 37 25 15 30 25 20 20 Deadba
yatt, Tatyana aiines, Sabrina ward, Rhyne per, Jaida een, Blair een, Blair een, Blair een, Shair ee	f g g g	0-4 0-3 8-17 2-4 1-7 4-6 5-12 23-58 41.2% 50.0% 0.0%	0-1 0-1 4-8 0-0 0-3 1-1 1-5 7-21 3rd: 5-10 2-5 12-1:	0-0 0-0 8-11 3-4 0-0 4-4 4-4 19-23 50.0% 40.0% 92.3%	2 1 3 0 0 0 0 0 0 11	0 0 3 1 1 0 1 2 9	2 5 6 4 1 5 1 1 1 1 1 1 1 1 1 1 1 1 1 1 1 1 1	0 0 28 28 7 2 13 15 72 Gam	1 0 2 0 1 1 2 8 e: 23	1 0 6 3 0 1 1	0 0 1 0 0 0 0 0	0 0 1 1 1 3 3	15 17 37 25 15 30 25 200 Deadba
sines, Sabrina wward, Rhyne ward, Rhyne poper, Jalda reen, Blair schal, Amanda ttterson, Chasity am ttals ttals ws. 2-17 28.6% 2nd: ws. 2-7 28.6% 2nd: a Carolina 99	9 9 9	0-3 8-17 2-4 1-7 4-6 5-12 23-58 41.2% 50.0% 0.0%	0-1 4-8 0-0 0-3 1-1 1-5 7-21 3rd: 5-10 2-5 12-1:	0-0 8-11 3-4 0-0 4-4 4-4 19-23 50.0% 40.0% 92.3%	1 3 0 0 0 0 0 11 4th:	0 3 1 1 0 1 2 9	1 2 6 4 1 3 1 1 2 2 20 24 46.79 20.09 71.49	2 0 28 7 2 2 1 13 1 15	0 2 0 1 1 2 8 e: 23:7:	0 6 3 0 1 1	0 1 0 0 0 0 1 39.7%	0 1 1 3 3 3	17 37 25 15 30 25 200 Deadba
oward, Rhyne opper, Jaida een, Blair schal, Amanda ttterson, Chasity am titerson, Chasity italis (%: 27 28.6% 27 28.6% 22 20.00% 20 Carolina 99	9 9	8-17 2-4 1-7 4-6 5-12 23-58 41.2% 50.0% 0.0%	4-8 0-0 0-3 1-1 1-5 7-21 3rd: 5-16 2-5 12-1:	8-11 3-4 0-0 4-4 4-4 19-23 50.0% 40.0% 92.3%	3 0 0 0 0 0 11 4th:	3 1 0 1 2 9	6 4 1 3 1 1 2 2 20 24 46.79 20.09 71.49	28 7 2 13 15 72	2 0 1 1 2 8 e: 23-7-3	6 3 0 1 1 14	1 0 0 0 0 1 39.7%	1 1 3 3	37 25 15 30 25 200 Deadba
oper, Jaida een, Blair schal, Amanda ttterson, Chasity tals tals %: 2-7 26-5% %: 2-7 26-5% %: 2-7 26-5% %: 2-7 20-5% 0 Carolina 99	7-17 2-4	2-4 1-7 4-6 5-12 23-58 41.2% 50.0% 0.0%	0-0 0-3 1-1 1-5 7-21 3rd: 5-10 2-5 12-1:	3-4 0-0 4-4 4-4 19-23 50.0% 40.0% 92.3%	0 0 0 0 0 11 4th:	1 0 1 2 9	1 1 1 1 1 1 1 1 1 1 1 1 1 1 1 1 1 1 1	7 2 13 15 72 Gam	0 1 1 2 8 e: 23-7-5	3 0 1 1 14	0 0 0 0 1 39.7%	1 1 3 3	25 15 30 25 200 Deadbaeboun 4
een, Blair schal, Amanda ttterson, Chasity am stals %: 4-16 25.0% 2nd: %: 2-7 28.6% %: 2-2 100.0% a Carolina 99	7-17 2-4	1-7 4-6 5-12 23-58 41.2% 50.0% 0.0%	0-3 1-1 1-5 7-21 3rd: 5-10 2-5 12-1:	0-0 4-4 4-4 19-23 50.0% 40.0% 92.3%	0 0 0 0 11 4th:	1 0 1 2 9 7-15 1-5 5-7	1 1 0 4 1 1 2 20 24 46.79 20.09 71.49	2 13 15 72	1 1 2 8 e: 23-7-3	0 1 1 14	0 0 0 1 39.7%	1 3 3	15 30 25 200 Deadbaeboun 4
schal, Amanda tterson, Chasity kam stals %: 4-16 25.0% %: 2-7 28.6% %: 2-2 100.0% a Carolina 99	2-4	4-6 5-12 23-58 41.2% 50.0% 0.0%	1-1 1-5 7-21 3rd: 5-10 2-5 12-1:	4-4 4-4 19-23 50.0% 40.0% 92.3%	0 0 0 11 4th:	0 1 2 9 7-15 1-5 5-7	0 4 1 1 2 20 24 46.79 20.09 71.49	13 15 72 Gam	1 2 8 e: 23-7-	1 1 14	0 0 1 39.7% 33.3%	3 3	200 25 200 Deadbaeboun 4
teterson, Chasity tam trails %: 4-16 25.0% 2nd: %: 4-7 28.6% %: 2-2 100.0% a Carolina 99	2-4	5-12 23-58 41.2% 50.0% 0.0%	1-5 7-21 3rd: 5-10 2-5 12-1: 3-Ptr	4-4 19-23 50.0% 40.0% 92.3%	0 0 11 4th:	1 2 9 7-15 1-5 5-7	1 1 2 20 24 46.79 20.09 71.49	. 15	8 e: 23-	14	0 1 39.7% 33.3%	9	200 Deadbaeboun 4
eam stals %: 4-16	2-4	23-58 41.2% 50.0% 0.0%	7-21 3rd: 5-10 2-5 12-1: 3-Ptr	19-23 50.0% 40.0% 92.3%	0 11 4th:	9 7-15 1-5 5-7	2 20 24 46.79 20.09 71.49	72 Gam	8 e: 23-	14	1 39.7% 33.3%	9	200 Deadba eboun 4
%: 4-16 25.0% 2nd: %: 2-7 28.6% %: 2-2 100.0% a Carolina 99	2-4	41.2% 50.0% 0.0%	3rd: 5-10 2-5 12-1: 3-Ptr	50.0% 40.0% 3 92.3%	11 4th:	7-15 1-5 5-7	20 24 46.79 20.09 71.49	Gam	e: 23-	58	39.7% 33.3%	E	Deadba eboun 4
%: 4-16 25.0% 2nd: %: 2-7 28.6% %: 2-2 100.0% a Carolina 99	2-4	41.2% 50.0% 0.0%	3rd: 5-10 2-5 12-1: 3-Ptr	50.0% 40.0% 3 92.3%	4th:	7-15 1-5 5-7	46.79 20.09 71.49	Gam	e: 23-	58	33.3%	E	Deadba eboun 4
					Reb								
		FG=FGA	FG-FGA	FT-FTA	Off I	Def :					Blk		
OSTON, Aliyah	f	5-7	0-0	4-4	4	2	6 1		2	1	1	0	23
RBERT HARRIGAN,	f	3-5	0-1	2-2	0	3	3 3		0	2	0	0	22
	g												29
	g												23
	g												26
													_ 1
	11												23
													19
													17
													15
		0-0	0-0	0-0				. 0	0	0	0	0	2
		26.50		26.22					40	4.5	_		200
itals		30-59	1-6	20-33	11/	23	40 20	, 99	19	13	3	9	200
%: 1-2 50.0% %: 3-4 75.0% : Tina Napier, Angelica S	0-2 5-6 Suffrer		0-2 14-1 ethtel	0.0% 7 82.4%		0-0 4-6	0.09		1.	6	16.7%	B	Deadb ebour 4,1
	XTON, Victaria MIHERE, Laeticia IISSETT, LeLe ESOLEK, Elysa am tals 10-15 66.7% 2nd: 10-15 66.7% 2nd: 10-15	AL, Brea RIRIS, Tyasha 9 OMPSON, Olivia OMPSON, Olivia NIDERSON, Victaria IHHERE, Leaticia ISSETT, LeLe SOLEK, Elysa am Tals ***L1956 64.7% 20d: 10-17 ***L1956 1-12 500.0% 0-2 ***Si 1-2 500.0% 0-2 **Si 1-2 500.0% 0-2 ***Si 1-2 5	AL, Brea 9 7-11 RRIS, Tyasha 9 0-0 OMPSON, Olivia NIDERSON, Destanni AXTON, Victaria 2-2 ESOLEK, Elysa 0-0 am am Sin 1-2 50.0 1-2 50.0 50.0 50.0 50.0 50.0 50.0 50.0 50.	AL, Brea 7-11 0-0 RIKIS, Tyssha 9 4-8 0-1 OMPSON, Olivia 0-0 0-0 OMPSON, Olivia 0-0 0-0 NDERSON, Ostanni 1-4 0-2 XTON, Victaria 1-4 0-2 XTON, Victaria 2-2 0-0 IHERE, Laeticia 6-8 0-1 ISSETT, LeLe 2-2 0-0 O 0-0 am 10-15 66-7% 2-06: 10-17 58-8% 366: 18-18 Win 10-15 66-7% 0-2 0-0% 0-2 0-0% 1	AL, Brea 9 7-11 0-0 1-4 RRIS, Tyasha 9 4-8 0-1 2-2 OMPSON, Olivia 0-0 0-0 0-0 NDERSON, Destanni 1-4 0-2 2-4 XTON, Victaria 2-2 0-0 7-8 HIHERE, Leaticia 6-8 0-1 2-7 SOLEK, Elysa 0-0 0-0 0-0 am tals 36-59 1-6 26-33 w: 10-15 66-7% 20nd 10-15 58.8% 20nd 10-15 14-17 26.4% w: 10-15 66-7% 20nd 10-15 58.8% 20nd 10-15 14-17 26.4% ris 1-2 500% 50-5 81.3% 10-14 14-17 26.4% ris 1-2 500% xertucky-Paschal, Amanda. South Carolina-COOKleen 12201	AL, Brea 9 7-11 0-0 1-4 2 3 RMIS, Tyssha 9 4-8 0-1 2-2 3 1 OMPSON, Olivia 9 0-0 0-0 0-0 0-0 1 OMPSON, Olivia 9 0-0 0-0 0-0 0-0 0-0 0-0 0-0 0-0 0-0 0	AL, Brea 9 7-11 0-0 1-4 3 2 2 1 4 6 1 1 2-7 1 1 0-1 1 1 0 1 1 1 1 0 1 1 1 1 1 1 1 1	AL, Brea 9 7-11 0-0 1-4 3 2 5 5 5 5 5 5 5 5 5 5 5 5 5 5 5 5 5 5	AL, Brea 7-11 0-0 1-4 3 2 5 3 15 RIRIS, Tyasha 9 4-8 0-1 2-2 1 4 5 2 10 OMPSON, Olivia 0-0 0-0 0-0 0 0 0 0 OMPSON, Olestanni 1-4 0-2 2-4 0 1 1 1 XTON, Victaria 2-2 0-0 7-8 0 4 2 1 IHHERE, Leatticia 6-8 0-1 2-3 2 2 4 2 1 ISSETT, LeLe 2-2 0-0 4-4 1 2 3 3 SOLEK, Elysa 0-0 0-0 0-0 0 0 1 am 10-15 1-5 1-5 1 Tals 36-59 1-6 26-33 17 23 40 20 *** 10-15 64-7% 20th 19-17 58-8% 32th 19-18 22th 19-18 32th 19-18 31 **** 10-15 1-5 1-5 1 Tina Napler, Angelica Suffren, Kevin Petthel 10 10 10 If fouls: Kentucky-Paschal, Amanda. South Carolina-COKE, Zia.	AL, Bree	AL, Brea 9 7-11 0-0 1-4 3 2 5 3 15 1 2 SRISIS, Tyssha 9 48 0-1 2-2 1 4 5 2 10 3 4 OMPSON, Olivia 0-0 0-0 0-0 0 0 0 0 0 0 0 0 0 0 1 NORESON, Olivia 0-0 0-0 0-0 0-0 0 0 0 0 0 0 0 0 1 NORESON, Olivia 0-0 0-0 0-0 0-0 0 0 0 0 0 0 0 1 NORESON, Olivia 0-0 0-0 0-0 0-0 0 0 0 0 0 0 1 NORESON, Olivia 0-0 0-0 0-0 0-0 0 0 0 0 0 0 0 0 0 NORESON, OLIVIA 0-0 0-0 0-0 0-0 0-0 0 0 0 0 0 0 0 0 0	AL, Brea 9 7-11 0-0 1-4 3 2 5 3 15 1 2 1 0 1 MRIST, Tysaha 9 4-8 0-1 2-2 1 4 5 2 10 3 4 0 0 MPSON, Olivia 0-0 0-0 0-0 0-0 0 0 0 0 0 0 0 1 1 4 8 3 0 0 0 0 0 0 0 0 0 0 0 0 0 0 0 0 0 0	AL, Brea 7-11 0-0 1-4 3 2 5 3 15 1 2 1 3 1 3 3 3 5 3 3 5 1 2 1 3 3 3 3 3 3 3 3 3

24 25 30 20 **99**

Notables: This was the first time that Kentucky has allowed 90 or more points since Baylor scored 90 on Nov. 30, 2017 ... Kentucky scored 72 points, which is its most points scored on the road this season. The previous high was 63 against Cal ... The 72 points were the most that South Caro-

lina has allowed an opponent this season ... The Gamecocks shot 61.0 percent from the field in

the game, which is their highest percentage from the field in a game this season $% \left(1\right) =\left(1\right) \left(1\right)$

KENTUCKY 81, ALABAMA 71 - FINAL

Jan. 9, 2020 • Tuscaloosa, Ala. (Coleman Coliseum)

мсаа						Ken	tucky toleman 3-20 Wor	at A	laba m, Ti	ama	3		01	ficials	ı: Carr	seron In	cuye,	Brian Gari	Atten	ime: 1:00 A uration: 1:5 dance: 2,33 a Christensi
Centucky - 81		Re	cord: 1	3-2 (2-1))															
			FG	3P	FT	Reb	ound:	Fo	uls	ΤP	ΔS	TΩ	ST	Blo	cks	,		Shooti	ng By P	eriod
NO. Name		Min	M-A	M-A	M-A	OR I	OR TO	PF	FD	IP	AS	10	51	BS	BA	+/-	197	FG%	3-17	17.6%
14 Tatyana Wya	stt F	27:30	1-5	1-3	0-0	2	2 4	4	0	3	0	3	0	1	0	16	Ш	3PT%	2.9	22.2%
1 Sabrina Hain	es G		4-12	3-8	0-0	2	3 5	3	0	11	1	3	0	0	1	8	Ш	FT%	1-2	50%
5 Blair Green	G	27:50	2-7	1-3	2-2	1	1 2	4	2	7	5	2	1	0	0	8	200	d FG%	11-17	64.7%
10 Rhyne Howa			14-21	7-11	8-13		4 6	3	7	43	1	3	5	2	0	11	Ш	3PT%	5-9	55.6%
32 Jaida Roper	G	17:00	0-2	0-1	1-2	2	2 4	1	2	1	2	1	1	0	1	-12	Ш	FT%	1-3	33.3%
21 Ogechi Anya	galigbo	17:14	0-2	0-0	0-0	0	4 4	4	0	0	0	2	1	2	1	1	and	FG%	8-13	61.5%
12 Amanda Pas	chal	34:09	4-6	2-3	0-0	0	2 2	2	1	10	5	0	2	0	0	18	Ш	3PT%	5-8	62.5%
15 Chasity Patte	erson	06:37	2-3	2-2	0-0	1	1 2	4	0	6	0	0	0	0	0	0	Ш	FT%	3-6	50%
Team						2	1 3	Т		0		0					ath	FG%	5-11	45.5%
Totals			27-58	16-31	11-17	12 2	20 32	25	12	81	14	14	10	5	3	10	Ш	3PT%	4.5	80.0%
			•	•	•						Tr	chn	ical	Fou	le::N	ONE	1	FT%	6-6	100%
																	GN	#FG%	27-58	46.6%
																	П	3PT%	16-31	51.6%
																	L	FT%	11-17 Rall Reh	64.7% nunds: 2 (
Jabama - 71		Ro	cord: 1	0-6 (0-3)												L			64.7% ounds: 2,1
labama - 71		Re	cord: 1	0-6 (0-3 3P	FT	Rebi	ounds	Fo	uls	T D		**	0.4	Blo	cks			Dead		ounds: 2, 0
NO. Name		Min	FG M-A	3P M-A	FT M-A	OR D	R TOT	Fo	FD	TP	AS	то	ST	Blo	ВА	+/-	125	Shooti FG%	Ball Reb	ounds: 2, 0
	land F	Min	FG	3P	FT		R TOT			15	AS 1	2	ST 1			+/-	131	Dead	Ball Reb	ounds: 2, i
NO. Name 22 Ariyah Copel 40 Jasmine Wal	ker F	Min 25:54 35:31	FG M-A 6-8 4-8	3P M-A 0-0 3-4	FT M-A 3-5 4-6	0 3 2 6	R TOT	1 0	3 4	15 15	1	2	1	88 1 0	BA 0 1	-5 -12	ľ	Shooti FG% 3PT% FT%	ng By P 5-15	ounds: 2, 6 eriod 33.3%
NO. Name 22 Ariyah Copel	ker F	Min 25:54 35:31	FG M-A 6-8	3P M-A 0-0	FT M-A 3-5	OR D	R TOT	1 0 2	FD 3	15 15 9	1	2	1	88	BA 0	-5	ľ	Shooti FG% 3PT%	ng By P 5-15 1-4	ounds: 2, 0 erlod 33.3% 25.0%
NO. Name 22 Ariyah Copel 40 Jasmine Wal 1 Megan Abrar 2 Amber Richa	lker F ms G ardson G	Min 25:54 35:31 25:14 09:21	FG M-A 6-8 4-8 3-5 1-2	3P M-A 0-0 3-4 0-1 0-0	FT M-A 3-5 4-6 3-3 0-0	0 3 2 6 0 2	8 TOT 3 3 8 8 2 2 0 0	1 0 2 2	3 4 4 1	15 15 9 2	1 0 1 0	2 3 2 0	1 0 0	85 1 0 0	0 1 0 0	-5 -12 -1 11	ľ	Shooti FG% 3PT% FT%	ng By P 5-15 1-4 4-4	eriod 33.3% 25.0% 100%
NO. Name 22 Ariyah Copel 40 Jasmine Wal 1 Megan Abrar 2 Amber Richa 3 Jordan Lewis	lker F ms G erdson G	Min 25:54 35:31 25:14 09:21 38:49	FG M-A 6-8 4-8 3-5 1-2 3-11	3P M-A 0-0 3-4 0-1 0-0 1-3	FT M-A 3-5 4-6 3-3 0-0 4-5	0 0 2 0 0 0 1 3	8 TOT 3 3 8 8 2 2 0 0 8 4	1 0 2 2 2	3 4 4 1 6	15 15 9 2 11	1 0 1 0 7	2 2 0 3	1 0 0 0	0 0 0 0	0 1 0 0 0	-5 -12 -1 11 -9	ľ	Shooti FG% 3PT% FT%	Ball Reb ng By P 5-15 1-4 4-4 3-9	eriod 33.3% 25.0% 100% 33.3%
NO. Name 22 Ariyah Copel 40 Jasmine Wal 1 Megan Abrar 2 Amber Richa 3 Jordan Lewis 25 Ashley Knigh	lker F ms G ardson G s G	Min 25:54 35:31 25:14 09:21 38:49 13:19	FG M-A 6-8 4-8 3-5 1-2 3-11 1-3	3P M-A 0-0 3-4 0-1 0-0 1-3 0-0	FT M-A 3-5 4-6 3-3 0-0 4-5 2-2	0 0 0 0 0 0 0 0 0 0 0 0 0 0 0 0 0 0 0	R TOT 3 3 6 8 2 2 0 0 3 4 3 4	1 0 2 2 2 2	3 4 4 1 6	15 15 9 2 11 4	1 0 1 0 7	2 3 2 0 3 1	1 1 0 0 0	1 0 0 0 0 2	0 1 0 0 0 0	-5 -12 -1 11 -9 -8	201	Shooti FG% 3PT% FT% d FG% 3PT%	Ball Reb ng By P 5-15 1-4 4-4 3-9 0-3	eriod 33.3% 25.0% 100% 33.3% 0.0%
NO. Name 22 Ariyah Copel 40 Jasmine Wal 1 Megan Abre 2 Amber Richa 3 Jordan Lewis 25 Ashley Knigh 4 Cierra Johns	ker F ms G andson G i G it on	Min 25:54 35:31 25:14 09:21 38:49 13:19 21:48	FG M-A 6-8 4-8 3-5 1-2 3-11 1-3 3-8	3P M-A 0-0 3-4 0-1 0-0 1-3 0-0 0-3	FT M-A 3-5 4-6 3-3 0-0 4-5 2-2 2-4	0 0 0 0 0 0 0 0 0 0 0 0 0 0 0 0 0 0 0	8 TOT 3 3 8 8 2 2 0 0 3 4 3 4 2 3	1 0 2 2 2 2 2	3 4 4 1 6 1 5	15 15 9 2 11 4 8	1 0 1 0 7 0	2 3 2 0 3 1	1 1 0 0 0 1 1	85 1 0 0 0 0 2 0	0 1 0 0 0 2	-5 -12 -1 11 -9 -8 -7	201	Shooti FG% 3PT% FT% d FG% 3PT% FT%	Ball Reb 5-15 1-4 4-4 3-9 0-3 3-4	ounds: 2, 6 eriod 33.3% 25.0% 100% 33.3% 0.0% 75%
NO. Name 22 Ariyah Copel 40 Jasmine Wal 11 Megan Abrar 22 Amber Richa 33 Jordan Lewis 25 Ashley Knigh 4 Cierra Johns 25 Hannah Barb	ker F ms G ardson G it on on	Min 25:54 35:31 25:14 09:21 38:49 13:19 21:48 01:11	FG M-A 6-8 4-8 3-5 1-2 3-11 1-3 3-8 0-0	3P M-A 0-0 3-4 0-1 0-0 1-3 0-0 0-3 0-0	FT M-A 3-5 4-6 3-3 0-0 4-5 2-2 2-4 0-0	0 0 0 0 0 0 0 0 0 0 0 0 0 0 0 0 0 0 0	8 TOT 3 3 8 8 2 2 0 0 3 4 3 4 2 3 0 0	1 0 2 2 2 2 2 2	3 4 4 1 6 1 5	15 15 9 2 11 4 8 0	1 0 1 0 7 0 1	2 3 2 0 3 1 1	1 1 0 0 0 1 1	85 1 0 0 0 0 2 0	BA 0 1 0 0 0 2 1 0 0	-5 -12 -1 11 -9 -8 -7 -1	201	Dead Shooti FG% 3PT% FG% 3PT% FT%	Ball Reb 5-15 1-4 4-4 3-9 0-3 3-4 9-16	eriod 33.3% 25.0% 100% 33.3% 0.0% 75% 56.3%
NO. Name 22 Ariyah Copel 40 Jasmine Wal 1 Megan Abrar 2 Amber Richa 3 Jordan Lewis 25 Ashley Knigh 4 Cierra Johns 5 Hannah Barb 24 De'Sha Benja	ker F ms G erdson G t t on ber amin	Min 25:54 35:31 25:14 09:21 38:49 13:19 21:48 01:11 17:45	FG M-A 6-8 4-8 3-5 1-2 3-11 1-3 3-8 0-0 2-6	3P M-A 0-0 3-4 0-1 0-0 1-3 0-0 0-3 0-0 0-2	FT M-A 3-5 4-6 3-3 0-0 4-5 2-2 2-4 0-0 0-0	0 0 0 0 0 0 0 0 0 0 0 0 0 0 0 0 0 0 0	8 TOT 3 3 3 8 2 2 0 0 3 4 3 4 2 3 0 0 2 4	1 0 2 2 2 2 2 2 0 0	3 4 4 1 6 1 5 0	15 15 9 2 11 4 8 0 4	1 0 1 0 7 0 1 0	2 3 2 0 3 1 1 1	1 1 0 0 1 1 0 0	85 1 0 0 0 0 2 0 0	BA 0 1 0 0 0 2 1 0	-5 -12 -1 11 -9 -8 -7 -1 -10	2 ^m	Dead Shootil FG% 3PT% FG% 3PT% FT% FG% 3PT%	Ball Reb 5-15 1-4 4-4 3-9 0-3 3-4 9-16 1-3	ounds: 2, 4 eriod 33.3% 25.0% 100% 33.3% 0.0% 75% 56.3% 33.3%
NO. Name 22 Ariyah Copel 40 Jasmine Wal 1 Megan Abrar 2 Amber Richa 3 Jordan Lewis 25 Ashley Knigh 4 Cierra Johns 5 Hannah Barb 2 De Sha Benj 23 Brittany Davi	ker F ms G ardson G ardson G ardson ardson armin is	Min 25:54 35:31 25:14 09:21 38:49 13:19 21:48 01:11 17:45 09:54	FG M-A 6-8 4-8 3-5 1-2 3-11 1-3 3-8 0-0 2-6 1-1	3P M-A 0-0 3-4 0-1 0-0 1-3 0-0 0-3 0-0 0-2 0-0	FT M-A 3-5 4-6 3-3 0-0 4-5 2-2 2-4 0-0 0-0 1-2	OR D 0 3 2 6 0 4 1 3 1 4 0 6 2 4 0 7	8 TOT 3 3 8 2 2 0 0 3 4 3 4 2 3 0 0 2 4 1 1	1 0 2 2 2 2 2 2 0 0	3 4 4 1 6 1 5 0 1	15 15 9 2 11 4 8 0 4 3	1 0 1 0 7 0 1 0 1	2 3 2 0 3 1 1 1 1 3	1 1 0 0 0 1 1 0 0	0 0 0 0 0 0 0 0 0	0 1 0 0 0 2 1 0 1 0	-5 -12 -1 11 -9 -8 -7 -1 -10 -9	2 ^m	Dead Shooti FG% 3PT% FG% 3PT% FT% FG% 3PT% FT%	Ball Reb ng By P 5-15 1-4 4-4 3-9 0-3 3-4 9-16 1-3 6-8	eriod 33.3% 25.0% 100% 33.3% 0.0% 75% 56.3% 33.3%
NO. Name 22 Ariyah Copel 40 Jasmine Wal 1 Megan Abrar 2 Amber Richa 3 Jordan Lewis 25 Ashley Knigh 4 Cierra Johns 5 Hannah Bart 24 De'Sha Benji 23 Brittany Davi 12 Allie Craig Cr	ker F ms G ardson G ardson G ardson ardson armin is	Min 25:54 35:31 25:14 09:21 38:49 13:19 21:48 01:11 17:45	FG M-A 6-8 4-8 3-5 1-2 3-11 1-3 3-8 0-0 2-6	3P M-A 0-0 3-4 0-1 0-0 1-3 0-0 0-3 0-0 0-2	FT M-A 3-5 4-6 3-3 0-0 4-5 2-2 2-4 0-0 0-0	OR D 0 3 2 6 0 4 1 3 1 4 0 6 2 4 0 7 0 7 0 7 0 7 0 7 0 7 0 7 0	R TOT 3 3 3 8 2 2 0 0 3 4 3 4 2 3 0 0 2 4 1 1 0 0	1 0 2 2 2 2 2 2 0 0	3 4 4 1 6 1 5 0	15 15 9 2 11 4 8 0 4 3	1 0 1 0 7 0 1 0	2 3 2 0 3 1 1 1 1 3 0	1 1 0 0 1 1 0 0	85 1 0 0 0 0 2 0 0	BA 0 1 0 0 0 2 1 0	-5 -12 -1 11 -9 -8 -7 -1 -10	2 ^m	Dead Shootil FG% 3PT% FG% 3PT% FG% 3PT% FG% 3PT% FG%	Ball Reb ng By P 5-15 1-4 4-4 3-9 0-3 3-4 9-16 1-3 6-8 7-12	eriod 33.3% 25.0% 100% 33.3% 0.0% 75% 56.3% 33.3% 75%
NO. Name 22 Ariyah Copel 40 Jasmine Wal 1 Megan Abrar 2 Amber Richa 3 Jordan Lewis 25 Ashley Knigh 4 Cierra Johns 5 Hannah Bart 24 De'Sha Benj; 23 Brittany Davi 12 Allie Craig Cri	ker F ms G ardson G ardson G ardson ardson armin is	Min 25:54 35:31 25:14 09:21 38:49 13:19 21:48 01:11 17:45 09:54	FG M-A 6-8 4-8 3-5 1-2 3-11 1-3 3-8 0-0 2-6 1-1 0-0	3P M-A 0-0 3-4 0-1 0-0 1-3 0-0 0-3 0-0 0-2 0-0 0-0	FT M-A 3-5 4-6 3-3 0-0 4-5 2-2 2-4 0-0 0-0 1-2 0-0	OR D 0 3 2 6 0 4 1 3 1 4 0 6 2 4 0 7 0 7 0 7 0 7 0 7 0 7 0 7 0	R TOT 3 3 8 8 2 2 0 0 3 4 3 4 2 3 0 0 2 4 1 1 0 0	1 0 2 2 2 2 2 2 0 0 1 0	3 4 4 1 6 1 5 0 0 1 0	15 15 9 2 11 4 8 0 4 3 0	1 0 1 0 7 0 1 0 1 0	2 3 2 0 3 1 1 1 1 3 0	1 1 0 0 0 1 1 1 0 0 0	85 1 0 0 0 0 2 0 0 0 0 0	BA 0 1 0 0 0 2 1 0 0 1 0 0 0 0 0 0 0 0 0 0	-5 -12 -1 11 -9 -8 -7 -1 -10 -9 1	2 nd 3 nd	Dead Shooti FG% 3PT% FT% 3PT% FG% 3PT% FG% 3PT% FG% 3PT%	9 16 1-3 68 7-12 2-3	eriod 33.3%, 25.0%, 100%, 33.3%, 75%, 56.3%, 75%, 66.7%,
NO. Name 22 Ariyah Copel 40 Jasmine Wal 1 Megan Abrar 2 Amber Richa 3 Jordan Lewis 25 Ashley Knigh 4 Cierra Johns 5 Hannah Bart 24 De'Sha Benj; 23 Brittany Davi 12 Allie Craig Cri	ker F ms G ardson G ardson G ardson ardson armin is	Min 25:54 35:31 25:14 09:21 38:49 13:19 21:48 01:11 17:45 09:54	FG M-A 6-8 4-8 3-5 1-2 3-11 1-3 3-8 0-0 2-6 1-1	3P M-A 0-0 3-4 0-1 0-0 1-3 0-0 0-3 0-0 0-2 0-0 0-0	FT M-A 3-5 4-6 3-3 0-0 4-5 2-2 2-4 0-0 0-0 1-2 0-0	OR D 0 3 2 6 0 4 1 3 1 4 0 6 2 4 0 7 0 7 0 7 0 7 0 7 0 7 0 7 0	R TOT 3 3 8 8 2 2 0 0 3 4 3 4 2 3 0 0 2 4 1 1 0 0	1 0 2 2 2 2 2 2 0 0	3 4 4 1 6 1 5 0 0 1 0	15 15 9 2 11 4 8 0 4 3	1 0 1 0 7 0 1 0 1	2 3 2 0 3 1 1 1 1 3 0	1 1 0 0 0 1 1 0 0	0 0 0 0 0 0 0 0 0	0 1 0 0 0 2 1 0 1 0	-5 -12 -1 11 -9 -8 -7 -1 -10 -9	2 nd 3 nd	Dead Shooti FG% 3PT% FT% 3PT% FG% 3PT% FG% 3PT% FG% 3PT% FT%	ng By P 5-15 1-4 4-4 3-9 0-3 3-4 9-16 1-3 6-8 7-12 2-3 6-11	eriod 33.3% 25.0% 100% 33.3% 0.0% 75% 56.3% 33.3% 75% 58.3% 66.7%
NO. Name 22 Ariyah Copel 40 Jasmine Wal 1 Megan Abrar 2 Amber Richa 3 Jordan Lewis 25 Ashley Knigh 4 Cierra Johns 5 Hannah Bart 24 De'Sha Benj; 23 Brittany Davi 12 Allie Craig Cri	ker F ms G ardson G ardson G ardson ardson armin is	Min 25:54 35:31 25:14 09:21 38:49 13:19 21:48 01:11 17:45 09:54	FG M-A 6-8 4-8 3-5 1-2 3-11 1-3 3-8 0-0 2-6 1-1 0-0	3P M-A 0-0 3-4 0-1 0-0 1-3 0-0 0-3 0-0 0-2 0-0 0-0	FT M-A 3-5 4-6 3-3 0-0 4-5 2-2 2-4 0-0 0-0 1-2 0-0	OR D 0 3 2 6 0 4 1 3 1 4 0 6 2 4 0 7 0 7 0 7 0 7 0 7 0 7 0 7 0	R TOT 3 3 8 8 2 2 0 0 3 4 3 4 2 3 0 0 2 4 1 1 0 0	1 0 2 2 2 2 2 2 0 0 1 0	3 4 4 1 6 1 5 0 0 1 0	15 15 9 2 11 4 8 0 4 3 0	1 0 1 0 7 0 1 0 1 0 0	2 3 2 0 3 1 1 1 1 3 0 0	1 1 0 0 0 1 1 0 0 0 0	8S 1 0 0 0 0 0 2 0 0 0 0 0	BA 0 1 0 0 0 2 1 0 0 0 0 0 0 0 0 0 0 0 0 0	-5 -12 -1 11 -9 -8 -7 -1 -10 -9 1	2 nd 3 nd	Dead Shootil FG% 3PT% FF% 4 FG% 3PT% FF% FF% 1 FG% 3PT% FF% FF% 1 FG% 3PT% FF% 1 FG% 3PT% FF% 1 FG% 3PT%	9-16 1-3 6-8 7-12 2-3 6-11 24-52 4-13 19-27	eriod 33.3%, 25.0%, 100%, 33.3%, 0.0%, 75%, 56.3%, 75%, 66.7%, 54.5%, 70.4%, 70.4%, 70.4%, 70.4%, 70.4%, 70.4%, 70.4%, 70.4%, 70.4%, 70.4%, 70.4%, 70.4%, 70.4%, 70.4%
NO. Name 22 Ariyah Copel 40 Jasmine Wal 1 Megan Abrar 2 Amber Richa 3 Jordan Lewis 25 Ashley Knigh 4 Cierra Johns 5 Hannah Bart 24 De'Sha Benj; 23 Brittany Davi 12 Allie Craig Cri	liker F ms G mrdson G t t t on eer meer mamin ss muce	Min 25:54 35:31 25:14 09:21 38:49 13:19 21:48 01:11 17:45 09:54 01:14	FG M-A 6-8 4-8 3-5 1-2 3-11 1-3 3-8 0-0 2-6 1-1 0-0	3P M-A 0-0 3-4 0-1 0-0 1-3 0-0 0-3 0-0 0-2 0-0 0-0	FT M-A 3-5 4-6 3-3 0-0 4-5 2-2 2-4 0-0 0-0 1-2 0-0	OR D 0 3 2 6 0 4 1 3 1 4 0 6 2 4 0 7 0 7 0 7 0 7 0 7 0 7 0 7 0	R TOT 3 3 8 8 2 2 0 0 3 4 3 4 2 3 0 0 2 4 1 1 0 0	1 0 2 2 2 2 2 2 0 0 1 0	3 4 4 1 6 1 5 0 0 1 0	15 15 9 2 11 4 8 0 4 3 0	1 0 1 0 7 0 1 0 1 0 0	2 3 2 0 3 1 1 1 1 3 0 0	1 1 0 0 0 1 1 0 0 0 0	8S 1 0 0 0 0 0 2 0 0 0 0 0	BA 0 1 0 0 0 2 1 0 0 0 0 0 0 0 0 0 0 0 0 0	-5 -12 -1 11 -9 -8 -7 -1 -10 -9 1	2 nd 3 nd	Dead Shootil FG% 3PT% FF% 4 FG% 3PT% FF% FF% 1 FG% 3PT% FF% FF% 1 FG% 3PT% FF% 1 FG% 3PT% FF% 1 FG% 3PT%	9-16 1-3 6-8 7-12 2-3 6-11 24-52 4-13 19-27	eriod 33.3% 25.0% 100% 33.3% 0.0% 75% 56.3% 33.3% 75% 58.3% 66.7% 46.2% 30.8%
NO. Name 22 Ariyah Copel 40 Jasmine Wal 41 Megan Abrar 2 Amber Richa 3 Jordan Lewis 25 Ashley Knigh 4 Cierra Johns 5 Hannah Bart 24 De'Sha Benj 23 Brittany David 12 Allie Craig Crieam Totals	liker F ms G ms G gradon G gradon G gradon G gradon	Min 25:54 35:31 25:14 09:21 38:49 13:19 21:48 01:11 17:45 09:54 01:14	FG M-A 6-8 4-8 3-5 1-2 3-11 1-3 3-8 0-0 2-6 1-1 0-0	3P M-A 0-0 3-4 0-1 0-0 1-3 0-0 0-3 0-0 0-2 0-0 0-0	FT M-A 3-5 4-6 3-3 0-0 4-5 2-2 2-4 0-0 0-0 1-2 0-0 19-27	OR D O 3 2 6 O 4 O 5 1 3 1 4 O 6 O 7 O 7 O 7 O 7 O 7 O 7 O 7	8 TOT 3 3 3 8 2 2 0 0 3 4 3 4 2 3 0 0 2 4 1 1 0 0 1 6 3 35	1 0 2 2 2 2 2 2 0 0 1 1 0 12	3 4 4 1 6 1 5 0 0 1 0	15 15 9 2 11 4 8 0 4 3 0 71	1 0 1 0 7 0 1 0 0 0 0 Te	2 3 2 0 3 1 1 1 1 3 0 0 17	1 1 0 0 0 1 1 0 0 0 0 0 4 ical	0 0 0 0 0 0 0 0 0 0 0 0 7	BA 0 1 0 0 0 2 1 0 0 0 0 0 0 0 0 0 0 0 0 0	-5 -12 -1 11 -9 -8 -7 -1 -10 -9 1	2 nd 3 nd	Dead Shootil FG% 3PT% FF% 4 FG% 3PT% FF% FF% 1 FG% 3PT% FF% FF% 1 FG% 3PT% FF% 1 FG% 3PT% FF% 1 FG% 3PT%	9-16 1-3 6-8 7-12 2-3 6-11 24-52 4-13 19-27	eriod 33.3%, 25.0%, 100%, 33.3%, 0.0%, 75%, 56.3%, 75%, 66.7%, 54.5%, 70.4%, 70.4%, 70.4%, 70.4%, 70.4%, 70.4%, 70.4%, 70.4%, 70.4%, 70.4%, 70.4%, 70.4%, 70.4%, 70.4%
NO. Name 22 Ariyah Copel 40 Jasmine Wal 41 Megan Abrar 2 Amber Richa 3 Jordan Lewis 25 Ashley Knigh 4 Cierra Johns 5 Hannah Bart 24 De'Sha Benj 23 Brittany David 12 Allie Craig Crieam Totals	liker F ms G ms G gradon G s G t t on eer amin is ruce	Min 25:54 35:31 25:14 09:21 38:49 13:19 21:48 01:11 17:45 09:54 01:14	FG M-A 6-8 4-8 3-5 1-2 3-11 1-3 3-8 0-0 2-6 1-1 0-0	3P M-A 0-0 3-4 0-1 0-0 1-3 0-0 0-3 0-0 0-2 0-0 0-0	FT M-A 3-5 4-6 3-3 0-0 4-5 2-2 2-4 0-0 0-0 1-2 0-0 19-27	OR D 0 0 2 0 0 1 1 3 1 1 2 2 1 1 2 2 1 1 1 1 2 2 1 1 1 1 2 2 1	8 TOT 3 3 3 8 2 2 0 0 3 4 3 4 2 3 0 0 1 1 0 0 1 6	1 0 2 2 2 2 2 2 0 0 1 1 0 12	90 3 4 4 4 1 6 1 5 0 0 1 0 25	15 15 9 2 11 4 8 0 4 3 0 71	1 0 1 0 7 0 1 0 0 0 1 Te	2 3 2 0 3 1 1 1 1 3 0 0 17 rechn	1 1 0 0 0 1 1 1 0 0 0 0 4 ical	88 1 0 0 0 0 0 0 0 0 0 0 0 0 0 0 0 0 0 0 0	BA 0 1 0 0 0 2 1 0 0 0 0 0 0 0 0 0 0 0 0 0	-5 -12 -1 11 -9 -8 -7 -1 -10 -9 1	2 nd 3 nd	Dead Shootil FG% 3PT% FF% 4 FG% 3PT% FF% FF% 1 FG% 3PT% FF% FF% 1 FG% 3PT% FF% 1 FG% 3PT% FF% 1 FG% 3PT%	9-16 1-3 6-8 7-12 2-3 6-11 24-52 4-13 19-27	eriod 33.3%, 25.0%, 100%, 33.3%, 0.0%, 75%, 56.3%, 75%, 66.7%, 54.5%, 70.4%, 70.4%, 70.4%, 70.4%, 70.4%, 70.4%, 70.4%, 70.4%, 70.4%, 70.4%, 70.4%, 70.4%, 70.4%, 70.4%
NO. Name 22 Ariyah Copel 40 Jasmine Wal 1 Megan Abrar 2 Amber Richa 3 Jordan Lewis 55 Ashley Knigh 4 Cierra Johns 5 Hannah Bart 24 De Sha Benj 23 Brittany Dawi 12 Alile Craig Cr Team Totals	Iker F ms G rdson G s G t t oon ber amin is ruce UK 15 (4 th 9:36)	Min 25:54 35:31 25:14 09:21 38:49 13:19 21:48 01:11 17:45 09:54 01:14	FG M-A 6-8 4-8 3-5 1-2 3-11 1-3 3-8 0-0 2-6 1-1 0-0	3P M-A 0-0 3-4 0-1 0-0 1-3 0-0 0-3 0-0 0-2 0-0 0-0	FT M-A 3-5 4-6 3-3 0-0 4-5 2-2 2-4 0-0 0-0 1-2 0-0 19-27	OR D O 3 2 6 O 4 O 5 1 3 1 4 O 6 O 7 O 7 O 7 O 7 O 7 O 7 O 7	R TOTT R TOTT	1 0 2 2 2 2 2 2 2 0 0 1 1 0 0 12	3 4 4 1 6 1 5 0 0 1 0 25	15 15 9 2 11 4 8 0 4 3 0 71	1 0 1 0 7 0 1 0 0 0 0 TT Te	2 3 2 0 3 1 1 1 1 3 0 0 17 echn	1 1 0 0 0 1 1 1 0 0 0 0 0 4 ical	88 1 0 0 0 0 0 0 0 0 0 0 0 0 0 0 0 0 0 0 0	BA 0 1 0 0 0 2 1 0 0 0 0 0 0 0 0 0 0 0 0 0	-5 -12 -1 11 -9 -8 -7 -1 -10 -9 1	2 nd 3 nd	Dead Shootil FG% 3PT% FF% 4 FG% 3PT% FF% FF% 1 FG% 3PT% FF% FF% 1 FG% 3PT% FF% 1 FG% 3PT% FF% 1 FG% 3PT%	9-16 1-3 6-8 7-12 2-3 6-11 24-52 4-13 19-27	eriod 33.3%, 25.0%, 100%, 33.3%, 0.0%, 75%, 56.3%, 75%, 66.7%, 54.5%, 70.4%, 70.4%, 70.4%, 70.4%, 70.4%, 70.4%, 70.4%, 70.4%, 70.4%, 70.4%, 70.4%, 70.4%, 70.4%, 70.4%
NO. Name 22 Ariyah Copel 40 Jasmine Wal 41 Megan Abrar 2 Amber Richa 3 Jordan Les 25 Ashley Knigh 4 Cierra Johns 5 Hannah Bart 24 De Sha Benj 23 Brittany Davi 12 Alilie Craig Cri Feam Totals Biggest lead Sest Scoring Rur	lker F ms G gradon G t t on on oer amin is ruce UK 15 (4 th 9:36) 9 (2 rd 0:04)	Min 25:54 35:31 25:14 09:21 38:49 13:19 21:48 01:11 17:45 09:54 01:14	FG MA 6-8 4-8 3-5 1-2 3-11 1-3 3-8 0-0 2-6 1-1 0-0 24-52 T12) P	3P M-A 0-0 3-4 0-1 0-0 1-3 0-0 0-2 0-0 0-0 0-0 1-3 0-0 0-2 0-0 0-0 0-0 0-0 0-0 0-0	FT M-A 3-5 4-6 3-3 0-0 4-5 2-2 2-4 0-0 0-0 1-2 0-0 19-27	OR DO 0 3 2 6 6 6 6 6 6 6 6 6 6 6 6 6 6 6 6 6 6	R TOTAL T	1 0 2 2 2 2 2 2 2 0 0 1 1 0 12	3 4 4 1 6 1 5 0 0 1 0 25	15 15 9 2 11 4 8 0 4 3 0 71	1 0 1 0 7 0 1 0 0 0 0 TT Te	2 3 2 0 3 1 1 1 1 3 0 0 17 echn	1 1 0 0 0 1 1 1 0 0 0 0 4 ical	88 1 0 0 0 0 0 0 0 0 0 0 0 0 0 0 0 0 0 0 0	BA 0 1 0 0 0 2 1 0 0 0 0 0 0 0 0 0 0 0 0 0	-5 -12 -1 11 -9 -8 -7 -1 -10 -9 1	2 nd 3 nd	Dead Shootil FG% 3PT% FF% 4 FG% 3PT% FF% FF% 1 FG% 3PT% FF% FF% 1 FG% 3PT% FF% 1 FG% 3PT% FF% 1 FG% 3PT%	9-16 1-3 6-8 7-12 2-3 6-11 24-52 4-13 19-27	eriod 33.3%, 25.0%, 100%, 33.3%, 0.0%, 75%, 56.3%, 75%, 66.7%, 54.5%, 70.4%, 70.4%, 70.4%, 70.4%, 70.4%, 70.4%, 70.4%, 70.4%, 70.4%, 70.4%, 70.4%, 70.4%, 70.4%, 70.4%
40 Jasmine Wal 1 Megan Abrar 2 Amber Richa 3 Jordan Lewis 25 Ashley Knij 4 Cierra Johns 5 Hannah Barb 24 De'Sha Benji 23 Brittany Davis	Iker F ms G rdson G s G t t oon ber amin is ruce UK 15 (4 th 9:36)	Min 25:54 35:31 25:14 09:21 38:49 13:19 21:48 01:11 17:45 09:54 01:14	FG M-A 6-8 4-8 3-5 1-2 3-11 1-3 3-8 0-0 2-6 1-1 0-0 24-52 PT 12) PT 120 PT 120 PT 150	3P M-A 0-0 3-4 0-1 0-0 1-3 0-0 0-2 0-0 0-0 0-0 1-3 0-0 0-2 0-0 0-0 0-0 0-0 0-0 0-0	FT M-A 3-5 4-6 3-3 0-0 4-5 2-2 2-4 0-0 1-2 0-0 1-2 0-0 1-2 0-0 1-2 0-0 Type FF S Chance	OR DO 0 3 2 6 6 6 6 6 6 6 6 6 6 6 6 6 6 6 6 6 6	R TOTT R TOTT	1 0 2 2 2 2 2 2 2 2 0 0 1 1 0 0 12	70 3 4 4 4 1 6 1 5 0 0 1 0 25 Perio	15 15 9 2 11 4 8 0 4 3 0 71	1 0 1 0 7 0 1 0 0 0 0 1 1 Te	2 3 2 0 3 1 1 1 1 1 3 0 0 17 echn	1 1 0 0 0 1 1 1 0 0 0 0 0 4 ical	88 1 0 0 0 0 0 0 0 0 0 0 0 0 0 0 0 0 0 0 0	BA 0 1 0 0 0 2 1 0 0 0 0 0 0 0 0 0 0 0 0 0	-5 -12 -1 11 -9 -8 -7 -1 -10 -9 1	2 nd 3 nd	Dead Shootil FG% 3PT% FF% 4 FG% 3PT% FF% FF% 1 FG% 3PT% FF% FF% 1 FG% 3PT% FF% 1 FG% 3PT% FF% 1 FG% 3PT% FF%	9-16 1-3 6-8 7-12 2-3 6-11 24-52 4-13 19-27	eriod 33.3%, 25.0%, 100%, 33.3%, 0.0%, 75%, 56.3%, 75%, 66.7%, 54.5%, 70.4%, 70.4%, 70.4%, 70.4%, 70.4%, 70.4%, 70.4%, 70.4%, 70.4%, 70.4%, 70.4%



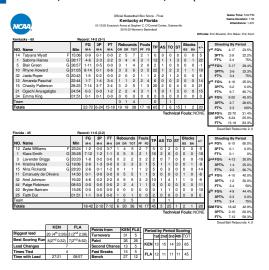
Notables: The Wildcats hit 16 3s in the game, which is the most 3s hit in a game in program history for UK ... Sophomore guard Rhyne Howard scored a school-record tying 43 points in the game ... Howard's 14 field-goals made were the most for a UK player since Makayla Epps hit 18 field goals against Mississippi State in 2015 ... Howard is the first UK player ever with 25 or more points in five straight games and 37+ in consecutive games.



16

KENTUCKY 65, FLORIDA 45 - FINAL

Jan. 12, 2020 • Gainesville, Fla. (O'Connell Center)



17

KENTUCKY 76, TEXAS A&M 54 - FINAL

Jan. 16, 2020 • Lexington, Ky. (Memorial Coliseum)

								A&M mortel													dance: 3,8
NC44																					
WC44						2	019-2		en's E	laske	flects										
																Officia	da: Ti	na Nap	ier, Denise	Brooks, 8	drian Garls
exas A&M - 54		Re	cord: 14															_			
			FG	3P	FT		bou		Fou		тр	AS	то	ST	Blo		+/-	ш	Shootin		
NO. Name		Min	M-A	M-A	M-A	OR		TOT		FD		-	-	-	BS	BA		12		4-13	30.89
31 N'dea Jones	F	32:26	3-8	0-0	4-4	5	7	12			10	1	4	2	0	1	-16	Ш	3PT%	0.0	0.09
40 Ciera Johnson	С	37:20	6-11	0-0	6-14	2	3	5			18	1	5	0	1	1	-21	ш	FT%	5-7	71.49
2 Aaliyah Wilson	G	34:31	2-6	0-1	0-0	0	1	1		2	4	2	0	0	0	0	-16	2 ⁿ	d FG%	2-11	18.29
4 Shambria Washin			1-6	0-2	0-0	0	1	1		3	2	10	1	0	0	1	-20	Ш	3PT%	2-4	50.09
11 Kayla Wells	G	40:00	6-17	3-5	3-4	2	1	3			18	1	3	0	0	1	-22	ш	FT%	2-4	509
12 Cheah Rael-Whits		05:52	0-1	0-0	0-0	1	0	1 0		0	0	0	0	1	0	0	-2	310	FG%	6-11	54.59
1 Aahliyah Jackson			0-0		0-0	0		0				0	1	0			-9	Ш	3PT%	1-2	50.09
23 McKinzie Green 15 Jasmine Williams		02:49	0-0	0-0	0-0	0	0	0		0	0	0	0	0	0	0	-2	ш	FT%	6-8	759
33 Anna Dreimane		01:59	1-1	0-0	0-0	1	0	1		0	2	0	0	0	0	0	0	411	FG%	7-16	43.89
00 1110 210110		01.05	111	0.0	0.0	1	4	5	U	U	0	U	0	U	U	U	U	Ш	3PT%	0.2	0.09
Team				11									-		_	-		ш	FT%	0-3	09
Totals			19-51	3-8	13-22	12	1/	29	12 :	20	54		14	3	1	4	-22		M FG%	19-51	37.39
													chr	iical			ONE			3-8	37.59
																			3PT%		
																		L	FT%	13-22	
				- 0 / 4 4														L	FT%	13-22	
ientucky - 76		Re	cord: 1			D.	ahoi	ınde	Fo	ule					RL	neke		L	FT% Dead	13-22 Ball Reb	ounds: 6,
		Re	FG M-A	5-2 (4-1 3P M-A	FT M-A	Re		inds	For	uls	ΤP	AS	то	ST	Blo	ocks BA	4/-		FT% Dead i	13-22 Ball Reb	ounds: 6, eriod
	F		FG	3P	FT						TP 2	AS 0	TO	ST			*/- 2	L	FT% Dead	13-22 Ball Reb ng By P	ounds: 6, eriod
NO. Name	F	Min 07:40	FG M-A	3P M-A	FT M-A	OR	DR	тот	PF	FD		_		٠.	BS	BA		L	FT% Dead I Shootii	13-22 Ball Reb ng By P 4-16	ounds: 6, eriod 25.09
NO. Name 14 Tatyana Wyatt		Min 07:40	FG M-A	3P M-A 0-0	FT M-A 0-0	on 1	DR 2	тот	3	FD 1	2	0	0	0	0	BA O	2	18	FT% Dead	13-22 Ball Reb 1g By P 4-16 1-9	eriod 25.09 11.19 1009
NO. Name 14 Tatyana Wyatt 1 Sabrina Haines	G	Min 07:40 32:05 31:30	FG M-A 1-2 5-8	3P M-A 0-0 3-5	FT M-A 0-0 2-2 0-0	0R 1 4	2 1	3 5	3 3 4 2	1 2	2 15 13 24	0	0	0	0	0	2 25	18	Shootii FG% 3PT% FT%	13-22 Ball Reb ng By P 4-16 1-9 3-3	eriod 25.09 11.19 1009
NO. Name 14 Tatyana Wyatt 1 Sabrina Haines 5 Blair Green	G	Min 07:40 32:05 31:30	FG M-A 1-2 5-8 5-8	3P M-A 0-0 3-5 3-5	FT M-A 0-0 2-2 0-0	1 4 0	2 1 2	3 5 2	3 3 4	1 2 0	2 15 13 24 5	0 3 0	0 3 0	0 0 1	0 0 0	0 0 0	2 25 20	18	Dead I Shootin FG% 3PT% FT%	13-22 Ball Reb 19 By P 4-16 1-9 3-3 8-14	25.09 11.19 1009 57.19
NO. Name 14 Tatyana Wyatt 1 Sabrina Haines 5 Blair Green 10 Rhyne Howard 32 Jaida Roper 15 Chasity Patterson	G G G	Min 07:40 32:05 31:30 29:20 22:52 20:25	FG M-A 1-2 5-8 5-8 9-19 2-4 3-8	3P M-A 0-0 3-5 3-5 3-10 1-1 1-4	FT M-A 0-0 2-2 0-0 1 3-4 0-0 2-2	0R 1 4 0 3 1	2 1 2 8 1 2	3 5 2 11 2 2	3 3 4 2 3 0	1 2 0 4 0 2	2 15 13 24 5 9	0 3 0 4 2	0 3 0 1	0 0 1 1 0 0	0 0 0 2 0	0 0 0 0 0	2 25 20 14	18	Shootii FG% 3PT% FT% d FG% 3PT% FT%	13-22 Ball Reb 19 By P 4-16 1-9 3-3 8-14 5-7	25.09 11.19 1009 57.19 71.49
NO. Name 14 Tatyana Wyatt 1 Sabrina Haines 5 Blair Green 10 Rhyne Howard 32 Jaida Roper 15 Chasity Patterson 21 Ogechi Anyagaligi	G G G	Min 07:40 32:05 31:30 29:20 22:52 20:25 10:06	FG M-A 1-2 5-8 5-8 9-19 2-4 3-8 0-3	3P M-A 0-0 3-5 3-5 3-10 1-1 1-4 0-0	FT M-A 0-0 2-2 0-0 3-4 0-0 2-2 0-0	0R 1 4 0 3 1 0	2 1 2 8 1 2	3 5 2 11 2 2 2	3 3 4 2 3 0 3	1 2 0 4 0	2 15 13 24 5 9	0 3 0 4 2 1	0 3 0 1 0 3 1	0 0 1 1 0 0	0 0 0 2 0 0	0 0 0 0 0 1	2 25 20 14 15 6	1 ²⁰	Shootii FG% 3PT% FT% d FG% 3PT% FT%	13-22 Ball Reb ng By P 4-16 1-9 3-3 8-14 5-7 0-0	25.09 11.19 1009 57.19 71.49
NO. Name 14 Tatyana Wyatt 1 Sabrina Haines 5 Blair Green 10 Rhyne Howard 32 Jaida Roper 21 Ogechi Anyagalig 12 Amanda Paschal	G G G	Min 07:40 32:05 31:30 29:20 22:52 20:25 10:06 23:48	FG M-A 1-2 5-8 5-8 9-19 2-4 3-8 0-3 1-2	3P M-A 0-0 3-5 3-5 3-10 1-1 1-4 0-0	FT M-A 0-0 2-2 0-0 3-4 0-0 2-2 0-0 2-2	1 4 0 3 1 0 0 2	2 1 2 8 1 2 2 0	3 5 2 11 2 2 2 2	3 3 4 2 3 0 3	1 2 0 4 0 2 1	2 15 13 24 5 9 0 4	0 3 0 4 2 1 1 3	0 3 0 1 0 3 1	0 0 1 1 0 0 0 2	0 0 0 2 0 1	0 0 0 0 0 1 0	2 25 20 14 15 6 1 8	1 ²⁰	Dead I FG% 3PT% FT% 3PT% FT% I FG% 3PT% FT% I FG% 3PT% FT% I FG% 3PT% FT% I FG% I FG	13-22 Ball Reb ng By P 4-16 1-9 3-3 8-14 5-7 0-0 6-15	25.09 11.19 1009 57.19 71.49 09
NO. Name 14 Tatyana Wyatt 1 Sabrina Haines 5 Blair Green 10 Rhyne Howard 32 Jaida Roper 15 Chasity Patterson 21 Ogechi Anyagaigi 2 Amanda Paschal 44 Nae Nae Cole	G G G	Min 07:40 32:05 31:30 29:20 22:52 20:25 10:06	FG M-A 1-2 5-8 5-8 9-19 2-4 3-8 0-3	3P M-A 0-0 3-5 3-5 3-10 1-1 1-4 0-0	FT M-A 0-0 2-2 0-0 3-4 0-0 2-2 0-0	0 1 4 0 3 1 0 0 2	2 1 2 8 1 2 2 0 2	3 5 2 11 2 2 2 2 2	3 3 4 2 3 0 3	1 2 0 4 0 2 1	2 15 13 24 5 9 0 4	0 3 0 4 2 1	0 3 0 1 0 3 1 0 2	0 0 1 1 0 0	0 0 0 2 0 0	0 0 0 0 0 1	2 25 20 14 15 6	1 ²⁰	FT% Dead Shootin FG% 3PT% FT% FT%	13-22 Ball Reb ing By P 4-16 1-9 3-3 8-14 5-7 0-0 6-15 0-3	25.09 11.19 1009 57.19 71.49 09 40.09
NO. Name 14 Tatyana Wyatt 1 Sabrina Haines 5 Blair Green 10 Rityne Howard 32 Jaida Roper 15 Chasity Patterson 21 Ogechi Anyagalig 12 Amanda Paschal 44 Nae Nae Cole	G G G	Min 07:40 32:05 31:30 29:20 22:52 20:25 10:06 23:48	FG M-A 1-2 5-8 5-8 9-19 2-4 3-8 0-3 1-2 2-3	3P M-A 0-0 3-5 3-5 3-10 1-1 1-4 0-0 0-0	FT M-A 0-0 2-2 0-0 2-2 0-0 2-2 0-0 0-0	1 4 0 3 1 0 0 2 0	2 1 2 8 1 2 2 0 2	3 5 2 11 2 2 2 2 2 2	3 3 4 2 3 0 3 0 2	1 2 0 4 0 2 1 1	2 15 13 24 5 9 0 4 4	0 3 0 4 2 1 1 3 0	0 3 0 1 0 3 1	0 0 1 1 0 0 0 2	0 0 0 2 0 0 1 0	0 0 0 0 0 1 0 0	2 25 20 14 15 6 1 8 19	1 ²⁰	FT% Dead Shootin FG% 3PT% FT% FT% 3PT% FT% FT% 3PT% FT% 3PT% FT% 3PT% FT% 5PT%	13-22 Ball Reb ng By P 4-16 1-9 3-3 8-14 5-7 0-0 6-15 0-3 4-4	25.09 11.19 1009 57.19 71.49 09 40.09 1009
NO. Name 14 Tatyana Wyatt 1 Sabrina Haines 5 Blair Green 10 Rityne Howard 32 Jaida Roper 15 Chasity Patterson 21 Ogechi Anyagalig 12 Amanda Paschal 44 Nae Nae Cole	G G G	Min 07:40 32:05 31:30 29:20 22:52 20:25 10:06 23:48	FG M-A 1-2 5-8 5-8 9-19 2-4 3-8 0-3 1-2	3P M-A 0-0 3-5 3-5 3-10 1-1 1-4 0-0	FT M-A 0-0 2-2 0-0 2-2 0-0 2-2 0-0 0-0	1 4 0 3 1 0 0 2 0	2 1 2 8 1 2 2 0 2	3 5 2 11 2 2 2 2 2	3 3 4 2 3 0 3 0 2	1 2 0 4 0 2 1	2 15 13 24 5 9 0 4	0 3 0 4 2 1 1 3	0 3 0 1 0 3 1 0 2	0 0 1 1 0 0 0 2	0 0 0 2 0 1	0 0 0 0 0 1 0	2 25 20 14 15 6 1 8	1 ²⁰	FT% Dead Shootin FG% 3PT% FT% FG%	13-22 Ball Reb ng By P 4-16 1-9 3-3 8-14 5-7 0-0 6-15 0-3 4-4 10-12	25.09 11.19 1009 57.19 71.49 09 40.09 1009 83.39
NO. Name 14 Talyana Wyatt 1 Sabrina Haines 5 Blair Green 10 Rityne Howard 32 Jaida Roper 15 Chasity Patterson 21 Ogech Anyagalig 12 Amanda Paschal 44 Nae Nae Cole Team	G G G	Min 07:40 32:05 31:30 29:20 22:52 20:25 10:06 23:48	FG M-A 1-2 5-8 5-8 9-19 2-4 3-8 0-3 1-2 2-3	3P M-A 0-0 3-5 3-5 3-10 1-1 1-4 0-0 0-0	FT M-A 0-0 2-2 0-0 2-2 0-0 2-2 0-0 0-0	1 4 0 3 1 0 0 2 0	2 1 2 8 1 2 2 0 2	3 5 2 11 2 2 2 2 2 2	3 3 4 2 3 0 3 0 2	1 2 0 4 0 2 1 1	2 15 13 24 5 9 0 4 4	0 3 0 4 2 1 1 3 0	0 3 0 1 0 3 1 0 2 1	0 0 1 1 0 0 0 2 1	0 0 0 2 0 0 1 0 1	0 0 0 0 0 1 0 0	2 25 20 14 15 6 1 8 19	1 ³¹ 2 th 3 th	FT% Dead Shootin FG% 3PT% FT% FF% 3PT% FT% FF% MFG% III FF% MFG% III FF% MFG% III FF% MFG% III FF% FF% III FFF% III	13-22 Ball Reb 19 By P 4-16 1-9 3-3 8-14 5-7 0-0 6-15 0-3 4-4 10-12 5-6 2-3 28-57	punda: 6, 25.09 11.19 1009 57.19 71.49 09 40.09 1009 83.39 66.79 49.19
NO. Name 14 Talyana Wyatt 1 Sabrina Haines 5 Blair Green 10 Rityne Howard 32 Jaida Roper 15 Chasity Patterson 21 Ogech Anyagalig 12 Amanda Paschal 44 Nae Nae Cole Team	G G G	Min 07:40 32:05 31:30 29:20 22:52 20:25 10:06 23:48	FG M-A 1-2 5-8 5-8 9-19 2-4 3-8 0-3 1-2 2-3	3P M-A 0-0 3-5 3-5 3-10 1-1 1-4 0-0 0-0	FT M-A 0-0 2-2 0-0 2-2 0-0 2-2 0-0 0-0	1 4 0 3 1 0 0 2 0	2 1 2 8 1 2 2 0 2	3 5 2 11 2 2 2 2 2 2	3 3 4 2 3 0 3 0 2	1 2 0 4 0 2 1 1	2 15 13 24 5 9 0 4 4	0 3 0 4 2 1 1 3 0	0 3 0 1 0 3 1 0 2 1	0 0 1 1 0 0 0 2 1	0 0 0 2 0 0 1 0 1	0 0 0 0 0 1 0 0	2 25 20 14 15 6 1 8 19	1 ³¹ 2 th 3 th	FT% Dead Shoods FG% 3PT% FF% 4FG% 3PT% FF% 5PT% FF% 3PT% FF% 3PT% FF% 3PT% FF% 3PT% FF% 3PT% FF% 3PT%	13-22 Ball Reb 19 By P 4-16 1-9 3-3 8-14 5-7 0-0 6-15 0-3 4-4 10-12 5-6 2-3 28-57 11-25	punda: 6, 25.09 11.19 1009 57.19 71.49 09 40.09 0.09 1009 83.39 86.79 49.19
NO. Name 14 Talyana Wyatt 1 Sabrina Haines 5 Blair Green 10 Rityne Howard 32 Jaida Roper 15 Chasity Patterson 21 Ogech Anyagalig 12 Amanda Paschal 44 Nae Nae Cole Team	G G G	Min 07:40 32:05 31:30 29:20 22:52 20:25 10:06 23:48	FG M-A 1-2 5-8 5-8 9-19 2-4 3-8 0-3 1-2 2-3	3P M-A 0-0 3-5 3-5 3-10 1-1 1-4 0-0 0-0	FT M-A 0-0 2-2 0-0 2-2 0-0 2-2 0-0 0-0	1 4 0 3 1 0 0 2 0	2 1 2 8 1 2 2 0 2	3 5 2 11 2 2 2 2 2 2	3 3 4 2 3 0 3 0 2	1 2 0 4 0 2 1 1	2 15 13 24 5 9 0 4 4	0 3 0 4 2 1 1 3 0	0 3 0 1 0 3 1 0 2 1	0 0 1 1 0 0 0 2 1	0 0 0 2 0 0 1 0 1	0 0 0 0 0 1 0 0	2 25 20 14 15 6 1 8 19	1 ³¹ 2 th 3 th	FT% Dead I Shoods FG% 3PT% FT% FG% 3PT% FF% FG% 3PT% FF% FF% 3PT% FF% 3PT% FT% FF% FF% 3PT% FF% FF% FF% FF% FF%	13-22 Ball Reb 19 By P 4-16 1-9 3-3 8-14 5-7 0-0 6-15 0-3 4-4 10-12 5-6 2-3 28-57 11-25 9-10	25.09 11.19 1009 57.19 71.49 09 40.09 0.09 1009 83.39 86.79 44.09 90.09
Sabrina Haines Blair Green Blair Green Rhyne Howard Jaida Roper Cashiy Patterson Ogech Anyagaligi Amanda Paschal Nae Nae Cole Team Totals	G G G G	Min 07:40 32:05 31:30 29:20 22:52 20:25 10:06 23:48 22:14	FG M-A 1-2 5-8 5-8 9-19 2-4 3-8 0-3 1-2 2-3	3P M-A 0-0 3-5 3-5 3-10 1-1 1-4 0-0 0-0	FT M-A 0-0 2-2 0-0 2-2 0-0 2-2 0-0 0-0	1 4 0 3 1 0 0 2 0	2 1 2 8 1 2 2 0 2	3 5 2 11 2 2 2 2 2 2	3 3 4 2 3 0 3 0 2	1 2 0 4 0 2 1 1	2 15 13 24 5 9 0 4 4	0 3 0 4 2 1 1 3 0	0 3 0 1 0 3 1 0 2 1	0 0 1 1 0 0 0 2 1	0 0 0 2 0 0 1 0 1	0 0 0 0 0 1 0 0	2 25 20 14 15 6 1 8 19	1 ³¹ 2 th 3 th	FT% Dead I Shoods FG% 3PT% FT% FG% 3PT% FF% FG% 3PT% FF% FF% 3PT% FF% 3PT% FT% FF% FF% 3PT% FF% FF% FF% FF% FF%	13-22 Ball Reb 19 By P 4-16 1-9 3-3 8-14 5-7 0-0 6-15 0-3 4-4 10-12 5-6 2-3 28-57 11-25 9-10	punda: 6, 25.09 11.19 1009 57.19 71.49 09 40.09 0.09 1009 83.39 86.79 49.19
NO. Name 14 Talyana Wyatt 1 Saborina Maines 5 Blair Green 10 Rityne Howard 20 Jadda Roper 15 Chasily Patterson 15 Chasily Patterson 12 Amanda Paschal 44 Nan Nae Cole Team	G G G G I bbo	Min 07:40 32:05 31:30 29:20 22:52 20:25 10:06 23:48 22:14	FG M-A 1-2 5-8 5-8 9-19 2-4 3-8 0-3 1-2 2-3 28-57	3P M-A 0-0 3-5 3-5 3-10 1-1 1-4 0-0 0-0	FT M-A 0-0 2-2 0-0 3-4 0-0 2-2 0-0 2-2 0-0 5 9-10	0R 1 4 0 3 1 1 0 0 2 0 0 0	2 1 2 8 1 2 2 0 2	3 5 2 11 2 2 2 2 2 2	3 3 4 2 3 0 3 0 2 20	FD 1 2 0 4 0 2 1 1 1 1 12	2 15 13 24 5 9 0 4 4 0 76	0 3 0 4 2 1 1 3 0	0 3 0 1 0 3 1 0 2 1 1 1	0 0 1 1 0 0 0 2 1	0 0 0 2 0 0 1 0 1	8A 0 0 0 0 0 0 0 0 0 0 0 0 1 1 0 0	2 25 20 14 15 6 1 8 19	1 ³¹ 2 th 3 th	FT% Dead I Shoods FG% 3PT% FT% FG% 3PT% FF% FG% 3PT% FF% FF% 3PT% FF% 3PT% FT% FF% FF% 3PT% FF% FF% FF% FF% FF%	13-22 Ball Reb 19 By P 4-16 1-9 3-3 8-14 5-7 0-0 6-15 0-3 4-4 10-12 5-6 2-3 28-57 11-25 9-10	25.09 11.19 1009 57.19 71.49 09 40.09 0.09 1009 83.39 86.79 44.09 90.09
NO. Name 14 Talyana Wyatt 1 Sabrina Haines 5 Blair Green 10 Rhyne Howard 2 Jadda Rope 15 Chasily Patterson 21 Ogech Anyagaigh 14 Alman Paschal 44 Nan Nae Cole Team Totals	G G G G I bbo	Min 07:40 32:05 31:30 29:20 22:52 20:25 10:06 23:48 22:14	FG M-A 1-2 5-8 5-8 9-19 2-4 3-8 0-3 1-2 2-3 28-57	3P M-A 0-0 3-5 3-5 3-10 1-1 1-4 0-0 0-0 0-0	FT M-A 0-0 0-0 2-2 0-0 0-0 0-0 0-0 0-1 (1-0 0-0 0-0 0-0 0-0 0-0 0-0 0-0 0-0 0-0	0R 1 4 0 3 1 1 0 0 0 2 0 0	2 1 2 8 1 2 2 0 2 2 2 2	3 5 2 11 2 2 2 2 2 2 2 33	3 3 4 2 3 0 3 0 2 20	FD 1 2 0 4 0 2 1 1 1 1 12	2 15 13 24 5 9 0 4 4 0 76	0 3 0 4 2 1 1 3 0	0 3 0 1 0 3 1 0 2 1 1 1 1 1 1 1 1 1 1 1 1 1 1 1 1 1	0 0 1 1 0 0 2 1 5	85 0 0 0 2 0 0 1 0 1	8A 0 0 0 0 0 0 0 0 0 0 0 1 0 0 0	2 25 20 14 15 6 1 8 19	1 ³¹ 2 th 3 th	FT% Dead I Shoods FG% 3PT% FT% FG% 3PT% FF% FG% 3PT% FF% FF% 3PT% FF% 3PT% FT% FF% FF% 3PT% FF% FF% FF% FF% FF%	13-22 Ball Reb 19 By P 4-16 1-9 3-3 8-14 5-7 0-0 6-15 0-3 4-4 10-12 5-6 2-3 28-57 11-25 9-10	25.09 11.19 1009 57.19 71.49 09 40.09 0.09 1009 83.39 86.79 44.09 90.09
NO. Name 14 Tayyara Wyatt 15 Sabrina Haines 5 Blaif Green 10 Rhyne Howard 32 Jasto Rope 11 Chaship Patherson 21 Opech Anyagalia 44 Nae Nae Cole Team Totals Biggest lead 2 (1	G G G G I bo	Min 07:40 32:05 31:30 29:20 22:52 20:25 10:06 23:48 22:14	FG M-A 1-2 5-8 5-8 9-19 2-4 3-8 0-3 1-2 2-3 28-57	3P MAA 0-0 0-0 3-5 3-10 1-1 1-4 0-0 0-0 0-0 11-2	FT M-A 0-0 0-0 2-2 0-0 0-0 0-0 0-0 0-1 (1-0 0-0 0-0 0-0 0-0 0-0 0-0 0-0 0-0 0-0	0R 1 4 0 3 1 1 0 0 0 2 0 0 0 1 1 1	2 1 2 8 1 2 2 0 2 2 2 2 2 2 2 2 2 2 2 2 2 2 2 2	3 5 2 11 2 2 2 2 2 2 2 33	3 3 4 2 3 0 3 0 2 2 20	1 2 0 4 0 2 1 1 1 1 1 2	2 15 13 24 5 9 0 4 4 0 76	0 3 0 4 2 1 1 3 0	0 3 0 1 0 3 1 0 2 1 1 1 1 1 1 1 1 1 1 1 1 1 1 1 1 1	0 0 1 1 0 0 0 2 1 1 5 iical	85 0 0 0 2 0 0 1 1 0 1	8A 0 0 0 0 0 0 0 0 0 0 0 1 0 0 0	2 25 20 14 15 6 1 8 19	1 ³¹ 2 th 3 th	FT% Dead I Shoods FG% 3PT% FT% FG% 3PT% FF% FG% 3PT% FF% FF% 3PT% FF% 3PT% FT% FF% FF% 3PT% FF% FF% FF% FF% FF%	13-22 Ball Reb 19 By P 4-16 1-9 3-3 8-14 5-7 0-0 6-15 0-3 4-4 10-12 5-6 2-3 28-57 11-25 9-10	25.09 11.19 1009 57.19 71.49 09 40.09 0.09 1009 83.39 86.79 44.09 90.09
NO. Name 14 Tayyara Wyatt 15 Sabrina Haines 5 Blaif Green 10 Rhyne Howard 32 Jasto Rope 11 Chaship Patherson 21 Opech Anyagalia 44 Nae Nae Cole Team Totals Biggest lead 2 (1	G G G G I bo	Min 07:40 32:05 31:30 29:20 22:52 20:25 10:36 22:14 UK	FG M-A 1-2 5-8 5-8 9-19 2-4 3-8 1-2 2-3 28-57	3P MA A 0-0 0-0 3-5 3-10 1-1 1-4 0-0 0-0 0-0 11-2 urnow aint	FT M-A 0-0 0 2-2 0-0 0 0 0 0 0 0 0 0 0 0 0 0 0	0R 1 4 0 3 3 1 0 0 2 0 0 0 1 1 1	2 1 2 8 1 2 2 0 2 2 2 2 2 2 2 2 2 2 2 3 2 2 3 2 3	3 5 2 11 2 2 2 2 2 2 2 2 33	3 3 4 2 3 0 3 0 2 2 20	FD 1 2 0 4 0 2 1 1 1 1 12	2 15 13 24 5 9 0 4 4 0 76	0 3 0 4 2 1 1 3 0	0 3 0 1 0 3 1 0 2 1 1 1 1 1 1 1 1 1 1 1 1 1 1 1 1 1	0 0 1 1 0 0 2 1 5	85 0 0 0 2 0 0 1 0 1	8A 0 0 0 0 0 0 0 0 0 0 0 1 0 0 0	2 25 20 14 15 6 1 8 19	1 ³¹ 2 th 3 th	FT% Dead I Shoods FG% 3PT% FT% FG% 3PT% FF% FG% 3PT% FF% FF% 3PT% FF% 3PT% FT% FF% FF% 3PT% FF% FF% FF% FF% FF%	13-22 Ball Reb 19 By P 4-16 1-9 3-3 8-14 5-7 0-0 6-15 0-3 4-4 10-12 5-6 2-3 28-57 11-25 9-10	25.09 11.19 1009 57.19 71.49 09 40.09 0.09 1009 83.39 86.79 44.09 90.09
NO. Name 14 Talyana Wyatt 15 Sabrina Haines 5 Blair Green 10 Rhyne Howard 20 Jadda Roger 15 Chassily Patterson 15 Chassily Patterson 16 Rhynagalig 12 Amanda Paschal 44 Nan Nac Cole Team Totals Biggest lead 2 [T] Best Scoring Run [6]	G G G G G G G G G G G G G G G G G G G	Min 07:40 32:05 31:30 29:20 22:52 20:25 10:36 22:14 UK	FG M-A 1-2 5-8 5-8 9-19 2-4 3-8 1-2 2-3 28-57	3P MA A 0-0 0-0 3-5 3-10 1-1 1-4 0-0 0-0 0-0 11-2 urnow aint	FT M-A 0-0 2-2 0-0 1 3-4 0-0 2-2 0-0 0-0 2-2 0-0 0-0 C-2 1 0-0 C-2	0R 1 4 0 3 3 1 0 0 2 0 0 0 1 1 1	2 1 2 8 1 2 2 2 0 2 2 2 2 2 2 2 2 2 2 2 2 2 2 2	TOT 3 5 2 11 2 2 2 2 2 2 2 333 UK 23 22	3 3 4 2 3 0 3 0 2 2 20	1 2 0 4 0 2 1 1 1 1 1 2	2 15 13 24 5 9 0 4 4 0 76	0 3 0 4 2 1 1 3 0	0 3 0 1 0 3 1 0 2 1 1 1 1 1 1 1 1 1 1 1 1 1 1 1 1 1	0 0 1 1 0 0 0 2 1 1 5 iical	85 0 0 0 2 0 0 1 1 0 1	8A 0 0 0 0 0 0 0 0 0 0 0 1 0 0 0	2 25 20 14 15 6 1 8 19	1 ³¹ 2 th 3 th	FT% Dead I Shoods FG% 3PT% FT% FG% 3PT% FF% FG% 3PT% FF% FF% 3PT% FF% 3PT% FT% FF% FF% 3PT% FF% FF% FF% FF% FF%	13-22 Ball Reb 19 By P 4-16 1-9 3-3 8-14 5-7 0-0 6-15 0-3 4-4 10-12 5-6 2-3 28-57 11-25 9-10	25.09 11.19 1009 57.19 71.49 09 40.09 0.09 1009 83.39 86.79 44.09 90.09

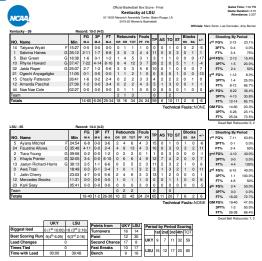
LIVESTATS

Notables: Two Wildcats scored 20+ points in the game marking the first time UK has accomplished that since Maci Morris and Rhyne Howard each had 20+ at Texas A&M on Jan. 27, 2019 ... UK scored 31 points off Florida turnovers, marking the 13th time this season UK has scored 20 or more points off opponent turnovers. UK has forced Florida into 25 turnovers, marking the 12th time UK has forced 20 or more turnovers.

18

KENTUCKY 59, LSU 65 - FINAL

Jan. 19, 2020 • Baton Rouge, La. (Maravich Center)



LIVESTATS

Notables: UK scored just 16 points in the first half, its fewest since scoring 16 against LSU on March 3, 2012 in the SEC Tournament in Nashville, Tenn ... Kentucky went the final 8:39 in the third quarter without a field goal ... Kentucky went just 14-of-60 from the field in the game, which was its lowest percentage this season from the field ... UK hit a season high 25 free throws in the game.

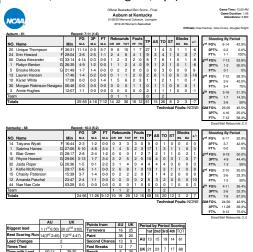
DIVESTATS

Notables: Thursday's win was UK's first over a top-12 ranked team since defeating No. 11 Texas A&M on Feb. 28, 2016 in College Station ... Kentucky hit 11 3-pointers in the game, marking the ninth time this season UK has hit 10 or more 3s in a game with UK sitting 8-1 in those games ... The Aggies entered the game averaging 43.6 rebounds per game with a +11.9-rebounding margin but the Wildcats out rebounded TAMU 33-29.

19

KENTUCKY 68, AUBURN 61 - FINAL

Jan. 27, 2020 • Lexington, Ky. (Memorial Coliseum)





Notables: The Wildcats had their biggest lead of the game at 42-22 with 3:02 to go in the second quarter but could not sustain that momentum as Auburn answered with a 29-9 run over the next 14 minutes of the game – spanning three quarters – to tie the game 51-51 with 8:40 to go ... The Wildcats only scored seven points in the third quarter, which tied its fewest points scored in a quarter this season.



KENTUCKY 62, MISSOURI 47 - FINAL

KENTUCKY VS. FLORIDA

Jan. 30, 2020 • Columbia, Mo. (Mizzou Arena)

Feb. 2, 2020 • Lexington, Ky. (Memorial Coliseum)

Official Basketball Box Score -- Game Totals -- Final Statistics Kentucky vs Mizzou
1/30/20 6 pm CT at Columbia, Mo. (Mizzou Arena)

Kentucky 62 • 17-3, 6-2 SEC

			Total	3-Ptr		Reb	oun	ds							
22	Player		FG-FGA	FG-FGA	FT-FTA	Off I	Def	Tot	PF	TP	Α	TO	Blk	Stl	Min
01	Haines, Sabrina	*	4-9	0-4	1-1	0	0	0	3	9	2	3	0	4	22
05	Green, Blair	*	4-6	2-3	1-2	2	5	7	1	11	1	0	1	3	31
12	Paschal, Amanda	*	8-14	1-2	1-2	1	4	5	3	18	3	2	0	0	37
14	Wyatt, Tatyana	*	1-2	0-0	2-3	0	0	0	0	4	0	0	0	1	14
32	Roper, Jaida	*	3-5	1-1	0-0	1	3	4	3	7	3	4	0	2	21
03	McKinney, KeKe		0-4	0-2	1-2	1	5	6	4	1	1	2	0	0	30
15	Patterson, Chasity		5-9	0-2	2-2	0	2	2	4	12	1	2	0	1	20
34	King, Emma		0-5	0-2	0-0	0	1	1	0	0	0	0	0	1	12
44	Cole, Nae Nae		0-1	0-0	0-0	1	1	2	1	0	0	0	0	0	13
	Team					0	4	4							
	Totals		25-55	4-16	8-12	6	25	31	19	62	11	13	1	12	200
	: - FG %: 5-14 35.7% 2r	d: 10-15	66 7%	3rd: 4-12	33.3%	4th	6-14		2.9%		e: 25-		15.5%		Deadhall
150	3FG %: 1-3 33.3%	1-4	25.0%	1-4	25.0%	401.	1-5	20	0.0%	Gaini	4-	16	25.0%		ebounds
	FT %: 0-0 0.0%	2-3	66.7%	4-6	66.7%		2-3	66	5.7%		8-	12	56.7%		1
Mi	zzou 47 • 5-16, 2-6	SEC													

			Total	3-Ptr		Ret	our	ıds							
22	Player		FG-FGA	FG-FGA	FT-FTA	Off	Def	Tot	PF	TP	Α	TO	Blk	Stl	Min
13	Schuchts, Hannah	*	0-2	0-2	0-0	0	1	1	1	0	0	1	2	0	16
22	Roundtree, Jordan	*	2-4	0-1	0-0	1	5	6	2	4	0	0	0	0	21
23	Smith, Amber	*	5-15	0-3	2-2	3	4	7	3	12	0	5	0	1	32
24	Chavis, Jordan	*	1-5	1-4	0-0	0	2	2	1	3	1	3	0	1	27
33	Blackwell, Aijha	*	5-13	0-4	7-10	2	7	9	2	17	2	4	2	3	38
10	Green, Nadia		0-2	0-0	0-0	1	0	1	2	0	2	1	0	1	16
11	Troup, Haley		0-1	0-1	0-0	1	1	2	0	0	2	1	0	0	16
12	Brown, Elle		0-0	0-0	0-0	0	0	0	1	0	0	0	0	0	4
43	Frank, Hayley		2-7	1-3	6-6	2	5	7	3	11	0	4	0	1	30
	Team					1	2	3				1			
	Totals		15-49	2-18	15-18	11	27	38	15	47	7	20	4	7	200
1st	- FG %: 2-8 25.0% 2: 3FG %: 0-4 0.0%	nd: 4-17	23.5%	3rd: 5-15	33.3% 16.7%	4th:	4-9		1.4%	Game	: 15-		30.6%		Deadball
	FT %: 3-4 75.0%	2-2	100.0%	3-4	75.0%		7-8		7.5%		15-		33.3%	К	ebounds

Score by periods	1st	2nd	3rd	4th	Total		In	Off	2nd	Fast	
Kentucky	11	23	13	15	62	Points	Paint	T/O	Chance	Break	Benci
Mizzou	7	10	14	16	47	UK MU-W	22	21 7	6	6	13 11

Last FG - UK 4th-01:47, MU-W 4th-02:10. Largest lead - UK by 21 3rd-02:28, MU-W by 5 1st-07:17. UK led for 35:03. MU-W led for 04:30. Game was tied for 00:27.

Notables:

Notables: UK started the second quarter on a 9-0 run and put together a dominating performance in the quarter on both sides of the ball ... The Wildcats held the Tigers without a field from 9:14 in the first quarter to 6:31 in the second quarter, which is 12:43 without a field goal ... Senior guard Amanda Paschal scored a career high 18 points in the game with five rebounds and three assists ... This was the first time in her career that Blair Green has led UK in rebounds.

KENTUCKY VS. ALABAMA

Feb. 6, 2020 • Lexington, Ky. (Memorial Coliseum)

KENTUCKY AT ARKANSAS

Feb. 9, 2020 • Fayetteville, Ark. (Bud Walton Arena)

Notables: Notables:



2019-20 Kentucky Women's Basketball Combined Team Statistics All games

Page 1/1 as of Jan 31, 2020

Game Records

Record	Overall	Home	Away	Neutral
ALL GAMES	17-3	11-1	6-2	0-0
CONFERENCE	6-2	3-0	3-2	0-0
NON-CONFERENCE	11-1	8-1	3-0	0-0

Score by Periods						
Team	1st	2nd	3rd	4th	ОТ	тот
Kentucky	380	384	314	362	0	1440
Opponents	299	265	264	274	0	1102

Team Box Score

Na	. Player				Tota	I	3-Poi	nt	F-Thr	ow		Rebo	ounds	,								
NO.	riayei	GP-GS	MIN	AVG	FG-FGA	FG%	3FG-FGA	3FG%	FT-FTA	FT%	OFF	DEF	тот	AVG	PF	DQ	Α	TO	BLK	STL	PTS	AVG
10	HOWARD, Rhyne	19-19	587:39	30.9	149-340	.438	61-157	.389	82-104	.788	48	72	120	6.3	46	0	49	41	22	45	441	23.2
1	HAINES, Sabrina	20-20	561:37	28.1	66-159	.415	40-96	.417	45-64	.703	29	56	85	4.3	44	0	35	25	1	31	217	10.9
15	PATTERSON, Chasity	9-0	176:24	19.6	30-73	.411	10-33	.303	15-18	.833	5	16	21	2.3	18	0	9	16	0	17	85	9.4
32	ROPER, Jaida	20-9	490:01	24.5	48-116	.414	13-39	.333	31-45	.689	18	32	50	2.5	39	2	65	38	0	23	140	7.0
5	GREEN, Blair	20-6	445:16	22.3	53-141	.376	17-54	.315	17-26	.654	21	32	53	2.7	36	0	23	19	5	14	140	7.0
3	MCKINNEY, KeKe	16-14	460:03	28.8	44-86	.512	11-30	.367	9-16	.563	30	48	78	4.9	27	0	23	26	25	18	108	6.8
12	PASCHAL, Amanda	20-12	525:15	26.3	43-111	.387	8-23	.348	25-32	.781	18	41	59	3.0	35	0	64	27	4	25	119	6.0
14	WYATT, Tatyana	19-19	336:19	17.7	39-110	.355	8-17	.471	11-21	.524	34	50	84	4.4	44	2	4	23	6	6	97	5.1
21	ANYAGALIGBO, Ogechi	17-1	235:26	13.8	22-53	.415	0-0	.000	8-21	.381	18	39	57	3.4	28	0	5	16	6	13	52	3.1
44	COLE, Nae Nae	10-0	92:22	9.2	7-16	.438	0-0	.000	6-8	.750	4	6	10	1.0	16	0	0	8	2	3	20	2.0
34	KING, Emma	11-0	89:38	8.1	7-24	.292	4-15	.267	3-5	.600	0	3	3	0.3	8	0	5	4	0	1	21	1.9
Tea	am										31	41	72					10				
Tot	tal	20	4000		508-1229	.413	172-464	.371	252-360	.700	256	436	692	34.6	341	4	282	253	71	196	1440	72.0
Ор	ponents	20	4000		400-1022	.391	68-282	.241	234-348	.672	218	500	718	35.9	363	5	224	434	69	120	1102	55.1

Team Statistics

	UK	OPF
Scoring	1440	1102
Points per game	72.0	55.1
Scoring margin	+16.9	-
Field goals-att	508-1229	400-1022
Field goal pct	.413	.391
3 point fg-att	172-464	68-282
3-point FG pct	.371	.241
3-pt FG made per game	8.6	3.4
Free throws-att	252-360	234-348
Free throw pct	.700	.672
F-Throws made per game	12.6	11.7
Rebounds	692	718
Rebounds per game	34.6	35.9
Rebounding margin	-1.3	
Assists	282	224
Assists per game	14.1	11.2
Turnovers	253	434
Turnovers per game	12.7	21.7
Turnover margin	+9.1	
Assist/turnover ratio	1.1	0.5
Steals	196	120
Steals per game	9.8	6.0
Blocks	71	69
Blocks per game	3.6	3.5
Winning streak	2	
Home win streak	3	-
Attendance	55373	29698
Home games-Avg/Game	12-4614	8-3712
Neutral site-Avg/Game	-	0-0

Team Results

Date	Opponent		Score	Att.
11/05/2019	Mount St. Mary's	W	67-44	3575
11/10/2019	at Middle Tenn.	W	67-52	3809
11/13/2019	Stetson	W	67-48	3573
11/16/2019	at Virginia	W	50-47	2507
11/21/2019	Morehead St.	W	79-54	3932
11/26/2019	Grambling	W	81-35	3710
12/01/2019	Austin Peay	W	81-52	3902
12/04/2019	Charlotte	W	86-39	4646
12/08/2019	Samford	W	79-49	3795
12/11/2019	Winthrop	W	91-36	3779
12/15/2019	Louisville	L	66-67	11256
12/21/2019	at California	W	63-61	1426
01/02/2020	at South Carolina	L	72-99	12261
01/05/2020	Tennessee	W	80-76	5516
01/09/2020	at Alabama	W	81-71	2322
01/12/2020	at Florida	W	65-45	1431
01/16/2020	Texas A&M	W	76-54	3886
01/19/2020	at LSU	L	59-65	2537
01/27/2020	Auburn	W	68-61	3803
01/30/2020	at Missouri	W	62-47	3405





2019-20 Kentucky Women's Basketball Combined Team Statistics In Conference games

Page 1/1 as of Jan 31, 2020

Game Records

Record	Overall	Home	Away	Neutral
ALL GAMES	6-2	3-0	3-2	0-0
CONFERENCE	6-2	3-0	3-2	0-0
NON-CONFERENCE	0-0	0-0	0-0	0-0

Score by Periods						
Team	1st	2nd	3rd	4th	ОТ	тот
Kentucky	147	178	90	148	0	563
Opponents	149	156	102	111	0	518

Team Box Score

Na	Diavor	layer				Total		nt	F-Thre	ow	Rebounds											
NO.	riayei	GP-GS	MIN	AVG	FG-FGA	FG%	3FG-FGA	3FG%	FT-FTA	FT%	OFF	DEF	TOT	AVG	PF	DQ	Α	то	BLK	STL	PTS	AVG
10	HOWARD, Rhyne	7-7	238:35	34.1	61-133	.459	26-64	.406	42-57	.737	27	28	55	7.9	18	0	19	14	10	20	190	27.1
1	HAINES, Sabrina	8-8	219:04	27.4	27-66	.409	16-42	.381	16-19	.842	11	17	28	3.5	22	0	12	13	1	12	86	10.8
15	PATTERSON, Chasity	8-0	152:20	19.0	27-62	.435	9-28	.321	13-16	.813	4	13	17	2.1	16	0	9	13	0	13	76	9.5
12	PASCHAL, Amanda	8-1	223:53	28.0	24-47	.511	6-12	.500	15-18	.833	4	10	14	1.8	18	0	18	10	0	10	69	8.6
3	MCKINNEY, KeKe	4-2	122:25	30.6	12-19	.632	4-7	.571	1-2	.500	11	13	24	6.0	13	0	4	8	2	2	29	7.3
5	GREEN, Blair	8-6	194:41	24.3	18-59	.305	8-25	.320	6-10	.600	7	15	22	2.8	17	0	12	5	2	8	50	6.3
32	ROPER, Jaida	8-8	187:44	23.5	12-39	.308	3-10	.300	11-14	.786	12	9	21	2.6	19	1	16	17	0	9	38	4.8
14	WYATT, Tatyana	8-8	121:60	15.2	5-32	.156	2-7	.286	2-3	.667	7	14	21	2.6	21	1	1	7	2	1	14	1.8
21	ANYAGALIGBO, Ogechi	5-0	84:18	16.9	3-17	.176	0-0	.000	1-2	.500	6	11	17	3.4	14	0	1	6	3	4	7	1.4
44	COLE, Nae Nae	4-0	41:09	10.3	2-4	.500	0-0	.000	0-0	.000	1	4	5	1.3	4	0	0	2	2	2	4	1.0
34	KING, Emma	2-0	13:51	6.9	0-6	.000	0-3	.000	0-0	.000	0	1	1	0.5	0	0	0	0	0	1	0	0.0
Tea	im										15	13	28					6				
Tot	tal	8	1600		191-484	.395	74-198	.374	107-141	.759	105	148	253	31.6	162	2	92	101	22	82	563	70.4
Op	ponents	8	1600		184-409	.450	20-84	.238	130-183	.710	98	199	297	37.1	134	1	98	156	33	46	518	64.8

Team Statistics

	UK	OPP
Scoring	563	518
Points per game	70.4	64.8
Scoring margin	+5.6	-
Field goals-att	191-484	184-409
Field goal pct	.395	.450
3 point fg-att	74-198	20-84
3-point FG pct	.374	.238
3-pt FG made per game	9.3	2.5
Free throws-att	107-141	130-183
Free throw pct	.759	.710
F-Throws made per game	13.4	16.3
Rebounds	253	297
Rebounds per game	31.6	37.1
Rebounding margin	-5.5	-
Assists	92	98
Assists per game	11.5	12.3
Turnovers	101	156
Turnovers per game	12.6	19.5
Turnover margin	+6.9	-
Assist/turnover ratio	0.9	0.6
Steals	82	46
Steals per game	10.3	5.8
Blocks	22	33
Blocks per game	2.8	4.1
Winning streak	2	-
Home win streak	3	-
Attendance	13205	21956
Home games-Avg/Game	3-4402	5-4391
Neutral site-Avg/Game	-	0-0

Team Results

Date	Opponent		Score	Att.
01/02/2020	at South Carolina	L	72-99	12261
01/05/2020	Tennessee	W	80-76	5516
01/09/2020	at Alabama	W	81-71	2322
01/12/2020	at Florida	W	65-45	1431
01/16/2020	Texas A&M	W	76-54	3886
01/19/2020	at LSU	L	59-65	2537
01/27/2020	Auburn	W	68-61	3803
01/30/2020	at Missouri	W	62-47	3405





2019-20 Kentucky Women's Basketball Team Game-by-Game All games

Page 1/1 as of Jan 31, 2020

				Total		3-Point	ers	Free thi	ows		Rebo	unds								
Opponent	Date	Score		FG-FGA	PCT	3FG-FGA	PCT	FT-FTA	PCT	OFF	DEF	TOT	AVG	PF	Α	то	BLK	STL	PTS	AVG
Mount St. Mary's	11/05/2019	67-44	W	22-66	.333	6-22	.273	17-24	.708	18	26	44	44.0	15	15	12	6	11	67	67.0
at Middle Tenn.	11/10/2019	67-52	W	25-64	.391	7-21	.333	10-14	.714	18	24	42	43.0	21	14	16	7	7	67	67.0
Stetson	11/13/2019	67-48	W	26-74	.351	4-20	.200	11-18	.611	19	22	41	42.3	9	18	12	4	9	67	67.0
at Virginia	11/16/2019	50-47	W	17-57	.298	6-20	.300	10-12	.833	11	27	38	41.3	20	7	23	0	7	50	62.8
Morehead St.	11/21/2019	79-54	W	29-73	.397	11-32	.344	10-19	.526	15	22	37	40.4	20	18	6	6	7	79	66.0
Grambling	11/26/2019	81-35	W	28-57	.491	10-29	.345	15-21	.714	11	26	37	39.8	11	18	13	5	11	81	68.5
Austin Peay	12/01/2019	81-52	W	34-60	.567	4-13	.308	9-17	.529	9	31	40	39.9	11	21	18	5	8	81	70.3
Charlotte	12/04/2019	86-39	W	29-62	.468	10-22	.455	18-23	.783	11	28	39	39.8	5	16	8	3	10	86	72.3
Samford	12/08/2019	79-49	W	30-57	.526	11-23	.478	8-15	.533	8	27	35	39.2	16	23	10	4	10	79	73.0
Winthrop	12/11/2019	91-36	W	33-63	.524	13-23	.565	12-22	.545	11	22	33	38.6	18	19	15	5	14	91	74.8
Louisville	12/15/2019	66-67	L	22-50	.440	10-19	.526	12-15	.800	7	10	17	36.6	9	11	8	2	7	66	74.0
at California	12/21/2019	63-61	W	22-62	.355	6-22	.273	13-19	.684	13	23	36	36.6	24	10	11	2	13	63	73.1
at South Carolina	01/02/2020	72-99	L	23-58	.397	7-21	.333	19-23	.826	11	9	20	35.3	24	8	14	1	9	72	73.0
Tennessee	01/05/2020	80-76	W	28-70	.400	13-27	.481	11-15	.733	18	18	36	35.4	21	16	13	5	8	80	73.5
at Alabama	01/09/2020	81-71	W	27-58	.466	16-31	.516	11-17	.647	12	20	32	35.1	25	14	14	5	10	81	74.0
at Florida	01/12/2020	65-45	W	22-70	.314	6-24	.250	15-18	.833	19	19	38	35.3	17	7	6	1	15	65	73.4
Texas A&M	01/16/2020	76-54	W	28-57	.491	11-25	.440	9-10	.900	11	22	33	35.2	20	14	11	4	5	76	73.6
at LSU	01/19/2020	59-65	L	14-60	.233	6-26	.231	25-34	.735	18	16	34	35.1	24	6	10	2	11	59	72.8
Auburn	01/27/2020	68-61	W	24-56	.429	11-28	.393	9-12	.750	10	19	29	34.8	12	16	20	3	12	68	72.5
at Missouri	01/30/2020	62-47	W	25-55	.455	4-16	.250	8-12	.667	6	25	31	34.6	19	11	13	1	12	62	72.0
Total		1440		508-1229	.413	172-464	.371	252-360	.700	256	436	692	34.6	341	282	253	71	196	1440	72.0
Opponents		1102		400-1022	.391	68-282	.241	234-348	.672	218	500	718	35.9	363	224	434	69	120	1102	55.1

Kentucky Averages

Games Played	Points/ game	FG Pct	3FG Pct	FT Pct	Rebounds/ game	Assists/ game	Turnovers/ game	Assist/Turnover ratio	Steals/ game	Blocks/ game
20	72.0	41.3	37.1	70.0	34.6	14.1	12.7	1.1	9.8	3.6

