



GEORGIA

BASKETBALL GAME NOTES

2019-20 SCHEDULE

OVERALL RECORD: 11-6
 HOME: 9-1 • ROAD: 1-3 • NEUTRAL: 1-2
SEC RECORD: 1-3
 HOME: 1-1 • ROAD: 0-2

OCTOBER

Fri. 18 EXH.-Valdosta St. (SECN+) W 93-81
 Fri. 25 EXH.-at Charlotte W 77-69

NOVEMBER

Tues. 5 Western Carolina (SECN+) W 91-72
 Tues. 12 The Citadel (SECN+) W 95-86
 Fri. 15 & Delaware St. (SECN+) W 100-66
 Wed. 20 Georgia Tech (SECN+) W 82-78
 Mon. 25 # vs. Dayton (ESPN2) L 61-80
 Tues. 26 # vs. No. 3 Michigan St. (ESPN2) L 85-93
 Wed. 27 # vs. Chaminade (ESPNU) W 80-77

DECEMBER

Wed. 4 N.C. Central (SECN+) W 95-59
 Sat. 14 at Arizona St. (PAC12N) L 59-79
 Fri. 20 SMU (SECN) W 2ot-87-85
 Mon. 23 Georgia Southern (SECN) W 73-64
 Mon. 30 Austin Peay (SECN+) W 78-48

JANUARY

Sat. 4 at No. 9/11 Memphis (CBS) W 65-62
 Tues. 7 * No. 14/13 Kentucky (ESPN) L 69-78
 Sat. 11 * at Auburn (ESPN) L 60-82
 Wed. 15 * Tennessee (ESPNU) W 80-63
 Sat. 18 * at Mississippi St. (SECN) L 59-91
 Tues. 21 * at No. 15/14 Kentucky (ESPN) 7:00
 Sat. 25 * Ole Miss (SECN) 5:30
 Tues. 28 * at Missouri (SECN) 8:30

FEBRUARY

Sat. 1 * Texas A&M (SECN) 1:00
 Wed. 5 * at Florida (ESPN2/U) 7:00
 Sat. 8 * Alabama (SECN) 6:00
 Wed. 12 * South Carolina (SECN) 6:30
 Sat. 15 * at Texas A&M (SECN) 3:30
 Wed. 19 * Auburn (ESPN2/U) 7:00
 Sat. 22 * at Vanderbilt (SECN) 6:00
 Wed. 26 * at South Carolina (SECN) 6:30
 Sat. 29 * Arkansas (SECN) 6:00

MARCH

Wed. 4 * Florida (ESPN2/U) 7:00
 Sat. 7 * at LSU (ESPN/2) 2:00
 3/11-15 SEC Tourney (Nashville, Tenn.)


& - Maui on the Mainland
 # - Maui Jim Maui Invitational (Lahaina, Hawaii)
 * - SEC games † All times ET

GEORGIA: 11-6, 1-3 SEC



DATE: Tuesday, January 21, 2020
TIPOFF: 7:00 p.m. ET
ARENA: Rupp Arena (20,500)
LOCATION: Lexington, Ky.
SERIES RECORD: UK leads, 128-26
LAST MEETING: UK, 78-69, on 1/7/20

VS. NO. 15/14 KENTUCKY: 13-4, 4-1 SEC



THE OPENING TIP

Georgia will face Kentucky for the second time in two weeks on Tuesday. On Jan. 7 in a sold-out Stegeman Coliseum, the Bulldogs built a nine-point lead late in the first half and led for nearly 23 minutes of the game before the No. 14-ranked Wildcats rallied for a 78-69 victory.

Tuesday's contest at Rupp Arena is the second half of a challenging back-to-back, Saturday-Tuesday road portion of the Bulldogs' schedule.

Georgia lost at Mississippi State on Saturday. Roughly 71 hours later, the Bulldogs will face the Wildcats, who were ranked No. 10 and No. 12 in the AP and coaches polls last week, respectively.

The outings versus MSU and UK are the fourth and fifth in Georgia's grueling stretch to open SEC play. The Bulldogs will face six straight teams that earned NCAA Tournament bids last spring - Kentucky, Auburn, Tennessee, Mississippi State, Kentucky (again) and Ole Miss.

Georgia is 11-6 overall and 1-3 in SEC play. Last Wednesday, the Bulldogs matched their overall win total from a year ago with an impressive 80-63 victory over Tennessee.

Anthony Edwards, a pre- and mid-season All-American and leading National Freshman of the Year candidate, is the nation's top-scoring freshman at 19.1 ppg. Edwards is the only freshman ranked among the top-50 scorers in the country at No. 47. Rayshaun Hammonds is the SEC's fourth-leading rebounder (8.2 rpg) and also ranks No. 14 in scoring (13.8 ppg).

SERIES HISTORY

Kentucky owns a 128-26 advantage in the all-time series between the Bulldogs and the Wildcats, including a 61-5 edge in Lexington.

TALE OF THE TAPE

STATISTIC	UGA	UK
Points Per Game	77.6	74.9
Opp. Point Per Game	74.3	63.8
Scoring Margin	+3.3	+11.1
Field Goal Pct.	.458	.460
Opp. Field Goal Pct.	.444	.384
3-Point Pct.	.304	.323
3-Pointers Per Game	6.9	5.0
Opp. 3-Point Pct.	.325	.295
Free Throw Pct.	.661	.766
Free Throws Per Game	13.5	17.9
Rebounds Per Game	39.6	38.6
Opp. Rebound Per Game	37.4	32.3
Rebound Margin	+2.3	+6.3
Assists Per Game	14.8	14.8
Turnovers Per Game	14.8	12.9
Assist-to-Turnover Ratio	1.00	1.15
Turnover Margin	-0.5	-0.3
Steals Per Game	7.9	5.3
Blocks Per Game	3.5	5.0

In Georgia's most recent trip to Rupp Arena on New Year's Eve 2017, No. 16 Kentucky rallied for a 66-61 win over Georgia.

The Wildcats trailed by as many as eight points multiple times during the second half before surging ahead in the waning moments.

Georgia held Kentucky to a season-low 31.5 percent shooting from the floor. The Wildcats scored 40 percent of their points from the line, connecting on 27-of-38 trips to the stripe.

Yante Maten had 17 points and 12 boards, his sixth double-double this season, to lead Georgia.

A complete box score from that contest - as well as game-by-game results for the last 10 outings in the series - can be found on Page 5 of these Game Notes.

MEDIA COVERAGE

WATCH: ESPN

Karl Ravech (play-by-play);
 Jay Bilas (analyst);
 Marty Smith (sideline)

LISTEN: BULLDOG SPORTS NETWORK

Scott Howard (play-by-play);
 Chuck Dowdle (analyst);
 Adam Gillespie (producer)

Flagship: WSB AM 750; XM: 381; Internet: 971

THE STARTING 5...

Anthony Edwards is the nation's top-scoring freshman at 19.1 ppg...and the only first-year player currently ranked among the top-50 scorers in Division I hoops.

Over the last 11 games, Toumani Camara is UGA's second leading rebounder (5.4 rpg) and third on the team in scoring (7.4 ppg) and minutes played (26.6 mpg).

UGA's win at No. 9 Memphis was just its second road victory ever over a ranked, non-conference foe... and the first since Dec. 28, 1977 at No. 7 Louisville.

Six of UGA's nine SEC home games were sellouts before January - Kentucky, Ole Miss, Texas A&M, Alabama, Arkansas and Florida.

Georgia's celebrated freshman class - ranked among the top-10 groups nationally by every recruiting service - features five of the nation's top-100 prospects.

▶ ON THE BULLDOGS' BENCH...AND BEHIND IT



HEAD COACH TOM CREAN

- Named Georgia Basketball's 22nd head coach on March 15, 2018.
- 19 seasons as head coach at Marquette ('99-08), Indiana ('08-17) and Georgia ('18-19)
- Led 13 of his teams to postseason play, including nine NCAA Tournament bids, four Sweet 16s appearances and a trip to the 2003 Final Four.
- Produced 14 NBA players at Marquette (6), Indiana (7) and Georgia (1), including eight who were on opening-day rosters for the 2019-20 season. All told, those 14 players have earned or are under contract to earn more than \$581 million.
- In 19 seasons, his teams have finished among the nation's top-25 squads statistically a combined 40 times in virtually every offensive and defensive statistic kept by the NCAA.
- Has coached 10 All-Americans and 39 all-conference performers.
- 56 of his four-year players at MU, IU and UGA have graduated, including six who earned their bachelor's degrees in less than four years and five who have secured master's degrees.



ASST. COACH CHAD DOLLAR

- Atlanta native with 20+ years experience in the SEC, ACC, AAC, C-USA and OVC.
- Father, Don, was legendary coach at Atlanta's Douglass HS. Brother, Cam, helped lead UCLA to the 1995 NCAA title.



ASST. COACH JOE SCOTT

- Owns 16 seasons at a D-I head coach at Air Force, Princeton and Denver.
- Tabbed among nation's top-20 "X's & O's" coaches in 2013 ESPN survey of peers.
- A three-year starter and two-time All-Ivy pick playing for Pete Carril at Princeton.



ASST. COACH JOHN LINEHAN

- The NCAA D-I career leader in steals (385) and '02 National Def. Player of the Year.
- Played professionally overseas for 12 seasons, primarily in France.
- Spent time on staffs at Temple, Drexel and Brown before joining UGA staff in 2019.



DIR. OF PLAYER DEVELOPMENT BRIAN FISH

- More than three decades of experience as head coach at Montana State (2014-19) and on staffs at Oregon, Creighton, San Diego, TCU, Kansas State and Marshall.
- In 2009, named to Indiana Basketball Hall of Fame silver anniversary team.



DIR. OF OPERATIONS JAKE THELEN

- Youngest "DOBO" at a Power-5 school, will turn 27 on Friday (Nov. 8).
- Served as graduate manager at Indiana for Tom Crean during 2016-17 season.
- At Bellarmine, consensus D-II All-American and Great Lakes Valley Conference POY.



DIR. OF STRATEGY DICE YOSHIMOTO

- Arrives in Athens with a decade of NBA experience with four franchises.
- Broke into the league as an intern with Nets and has worked full time with Bulls, Nuggets and Timberwolves. Helped five team reach the NBA Playoffs.



S&C COACH SEAN HAYES

- In his 9th season at UGA after serving on the Buffalo Bills' staff from 2006-10.
- One of two SEC MBB S&C leaders who has earned Master of Strength & Conditioning honors from Collegiate S&C Coaches Association.



ATHLETIC TRAINER LANCE SCHUEMANN

- In second season at UGA after spending previous five seasons at Wyoming.
- Was a student athletic trainer for Florida MBB's 2007 NCAA Champion team.
- Also has stints on medical staffs at Valparaiso and Charleston Southern.



GRADUATE MANAGERS

- Left: Reed Ridder; 2nd season; Embry Riddle '16
- Center: Jalon Wilson; 2nd season; Pepperdine '18
- Right: James Cambronne; 1st season; Saint Michael's '15

▶ NUMERICAL NUGGETS

5 The Bulldogs' freshmen comprise the No. 5 recruiting class in the nation entering college basketball this fall according to ESPN.com.

5 Georgia signed five of the nation's top-100 prep prospects in the Class of 2019 – Anthony Edwards, Christian Brown, Jaykwon Walton, Sahvir Wheeler and Toumani Camara.

13 UGA's five top-100 prospects in the Class of 2019 matches the number of top-100 recruits the Bulldogs signed in the last 13 years combined.

0 Number of season tickets for UGA's home schedule remaining. For the first time ever, Stegeman Coliseum's season ticket allotment sold out.

6 Number of UGA home games that already are sellouts – Kentucky, Ole Miss, Texas A&M, Alabama, Arkansas and Florida.

5 Anthony Edwards and Sahvir Wheeler became the fifth pair of Bulldog freshmen to score in double digits in their collegiate debuts.

45 Anthony Edwards' 37 points vs. Michigan State were the most by a UGA freshman in 45 seasons... since Jacky Dorsey's 41 vs. LSU on 1/20/75.

CAREER STATS VS. KENTUCKY

No.	Name	G-GS	FGs	Pct.	3FGs	Pct.	FTs	Pct.	PPG	RPG	A	B	S
1	Donnell Gresham Jr.	1-1	0-1	.000	0-0	.000	0-0	.000	0.0	3.0	1	0	0
2	Jordan Harris	5-0	11-23	.478	3-8	.375	2-2	1.000	5.4	3.4	7	2	3
3	Christian Brown	1-0	2-3	.667	0-1	.000	0-1	.000	4.0	1.0	0	0	1
4	Tyree Crump	7-1	9-41	.220	7-33	.212	7-7	1.000	4.6	1.7	5	0	1
5	Anthony Edwards	1-1	8-17	.471	3-9	.333	4-5	.800	23.0	5.0	2	0	0
10	Toumani Camara	1-1	2-4	.500	0-1	.000	1-4	.250	5.0	6.0	0	1	0
14	Tye Fagan	2-0	3-6	.500	0-0	.000	1-1	1.000	3.5	2.0	2	0	1
15	Sahvir Wheeler	1-0	1-5	.200	0-1	.000	6-7	.857	8.0	1.0	3	0	3
20	Rayshaun Hammonds	4-4	13-28	.464	3-12	.250	10-16	.625	9.8	4.0	3	0	1
24	Rodney Howard	1-0	0-0	.000	0-0	.000	0-0	.000	0.0	2.0	1	0	0

The Bulldogs and Wildcats also met two weeks ago in Athens on Jan. 7. Anthony Edwards' game-high 23 points was not enough to overcome No. 14 Kentucky in a 78-69 setback at a sold-out Stegeman Coliseum.

A complete box score from that contest – Game 14 for the Bulldogs this season – can be found on Page 15 of these Game Notes.

The Bulldogs led for 22:49 of the game, nearly 10 minutes more than the Wildcats.

Georgia used an 8-0 surge to gain its largest lead at 39-31 late in the half before Ashton Hagans' 3-pointer at the buzzer trimmed that margin to six. A 13-2 run by Kentucky turned a 55-50 lead into a 63-57 deficit for Georgia and put the Wildcats on top for good.

SCOUTING THE CATS

Kentucky also is 13-4 overall and 4-1 in the SEC. The Wildcats' lone league setback was on a buzzer-beater to South Carolina.

Kentucky's win count includes victories over No. 1 Michigan State in the season opener and No. 3 Louisville.

Tyrese Maxey and Immanuel Quickly, who both are averaging 13.7 ppg, lead an incredibly balanced offense for UK that features a quartet averaging between 13.1-13.7 ppg.

LAST TIME OUT...

Mississippi State shot 61.7 percent from the field – the best effort of the season against Georgia – en route to a 91-59 win over the Bulldogs last Saturday in Starkville.

A complete box score from the contest can be found on Page 15 of these Game Notes.

Freshman Toumani Camara scored eight of his 10 points of the evening in the opening 7:08 of the contest to help Georgia grab a 15-14 advantage. State took the lead for good moments later on a Reggie Perry jumper at the 10:27 mark of the first half.

EDWARDS CLOSING IN ON UGA TOP-10 FRESHMAN SCORING TALLY

Though the Bulldogs are just midway through the season, Anthony Edwards is poised to join Georgia's top-10 season scoring efforts by a freshman.

Edwards enters the Kentucky game just five points shy of the current No. 10 freshman effort in Georgia history by Eric Marbury as outlined below.

Edwards' current scoring average of 19.1 ppg would be second best among all players on the top-10 ledger, trailing only Jacky Dorsey. At his current pace, Edwards would wrap up the Bulldogs' 31-game regular-season slate with 593 points.

UGA'S TOP-10 FRESHMAN SCORERS

Player	Pts.	Year	G	Avg.
1. Jacky Dorsey	646	1975	25	25.8
2. Jumaine Jones	515	1998	35	14.7
3. Litterial Green	481	1989	31	15.5
4. Cedric Henderson	433	1985	28	15.5
5. K. Caldwell-Pope	422	2012	32	13.2
6. Walter Daniels	404	1976	27	15.0
7. D.A. Layne	381	1999	30	12.7
8. Terry Fair	368	1980	27	13.6
9. Trey Thompkins	354	2009	28	12.6
10. Eric Marbury	330	1979	27	12.2
Anthony Edwards	325	2020	17	19.1

A TRIO OF FRESHMAN STARTERS

Freshmen Toumani Camara, Anthony Edwards and Sahvir Wheeler all started for the Bulldogs at No. 5 Auburn on Jan. 11. That marked the first time Georgia started a trio of freshmen in a decade and 11 days.

To find the last contest when three first-year Bulldogs got the nod you have to venture back to a date with Kennesaw State on New Year's Eve in 2008 when Travis Leslie, Trey Thompkins and Dustin Ware all started.

All told, four members of the Bulldogs' top-10 recruiting class have now started at some point this season. In addition to the aforementioned trio, Rodney Howard did so against N.C. Central and Arizona State.

FYI, the last time four freshmen got the nod for Georgia was an outing at Kentucky on Feb. 12, 2005. Dave Bliss, Kevin Brophy, Sundiata Gaines and Channing Toney were on the floor for the opening tip against the Wildcats.

STEGEMAN PROVIDING STELLAR EDGE

Georgia is 9-1 at Stegeman Coliseum this season. Tom Crean has credited the strong home-court edge as a key in multiple wins.

Fans have been flocking to Georgia's home dates this season. The current 9,429 average is on pace to be the second-best effort in school history (trailing only 9,857 in 2002-03). Considering five of the Bulldogs' seven remaining SEC home dates already are sellouts, Georgia could approach a school-record mark by season's end.

THIS EVENING'S POTENTIAL STARTERS

GEORGIA: 11-6, 1-3 SEC

COACH: Tom Crean
22-27 in 2nd season at UGA
378-258 in 20th season overall

VS. NO. 15/14 KENTUCKY: 13-4, 4-1 SEC

COACH: John Calipari
318-75 in 11th season at UK
763-215 in 28th season overall

MOST RECENT STARTERS

NO.	NAME	PPG	RPG	NO.	NAME	PPG	RPG
0	DONNELL GRESHAM JR (6-3; 195; R Sr.; Grad.; St. Paul, Minn.)	6.4	5.1	0	ASHTON HAGANS (6-3; 198; Soph.; Cartersville, Ga.)	13.1	4.3
5	ANTHONY EDWARDS (6-5; 225; Fr.; Atlanta, Ga.)	19.1	4.7	3	TYRESE MAXEY (6-3; 198; Fr.; Garland, Texas.)	13.7	4.2
10	TOUMANI CAMARA (6-8; 220; Fr.; Brussels, Belgium)	6.2	4.4	4	NICK RICHARDS (6-11; 247; Jr.; Kingston, Jamaica)	13.4	7.8
15	SAHVIR WHEELER (5-10; 180; Fr.; Houston, Texas)	7.8	2.4	5	IMMANUEL QUICKLEY (6-3; 188; Soph.; Havre de Grace, Md.)	13.7	4.2
20	RAYSHAUN HAMMONDS (6-9; 235; Jr.; Norcross, Ga.)	13.8	8.2	23	EJ MONTGOMERY (6-10; 228; Soph.; Fort Pierce, Fla.)	6.8	5.4

OFF THE BENCH

4	TYREE CRUMP (6-1; 185; Sr.; Bainbridge, Ga.)	7.3	2.5	1	NATE SESTINA (6-9; 234; Gr.; Emporia, Pa.)	6.9	5.4
2	JORDAN HARRIS (6-5; 195; Sr.; Iron City, Ga.)	5.4	2.5	12	KEION BROOKS JR. (6-7; 205; Fr.; Fort Wayne, Ind.)	5.5	3.4
3	CHRISTIAN BROWN (6-6; 215; Fr.; Hopkins, S.C.)	4.0	2.2	2	KAHLIL WHITNEY (6-6; 210; Fr.; Chicago, Ill.)	3.5	1.8
14	TYE FAGAN (6-3; 185; Soph.; Logtown, Ga.)	3.9	1.6	10	JOHNNY JUZANG (6-6; 214; Fr.; Los Angeles, Calif.)	1.9	2.1
24	RODNEY HOWARD (6-11; 245; Fr.; Ypsilanti, Mich.)	1.3	1.4	13	RILEY WELCH (6-0; 185; Jr.; Littleton, Colo.)	0.0	0.0

SIGNIFICANCE OF THE MEMPHIS WIN

While most of the SEC opened league play on Saturday, Jan. 4, Georgia was earning a historic road win at No. 9 Memphis.

That was: 1) just the second road victory over a ranked non-conference foe in 115 seasons of Georgia Basketball; and 2) just the second road win over a ranked foe by any SEC team this season...*South Carolina's upset of No. 9 Virginia on Dec. 22 being the other.*

The victory over the Tigers also represented the Bulldogs' first:

- win over a top-10 foe since defeating No. 10 Kentucky, 77-70, on Jan. 8, 2011.
- road win over a top-10 opponent since beating No. 5 Kentucky, 65-57, at Rupp Arena on Jan. 17, 2004.
- road win over a ranked, non-conference foe since topping No. 7 Louisville, 73-70 in overtime, on Dec. 29, 1977.

EDWARDS, WHEELER INCLUDED AMONG NCAA'S FRESHMAN LEADERS

Through games of Sunday, Jan. 19, Anthony Edwards and Sahvir Wheeler were ranked among the nation's top freshmen statistically in scoring and assists, respectively, as outlined in the next column.

Edwards was the top scorer among all Division-I freshmen. He was the only freshman ranked in the top 50 and one of only four featured in the top 100.

Wheeler sported the seventh-best average assists tally by a freshman...and the 12th-best assist-to-TO ratio among first-year players.

TOP FRESHMAN SCORING AVERAGES

Rk.	Player, School	GP	Avg.
47.	Anthony Edwards, Georgia	17	19.1
62.	Isaiah Stewart, Washington	19	18.3
77.	Onyeka Okongwu, USC	18	17.8
97.	Vernon Carey, Duke	18	17.3

TOP FRESHMAN ASSIST AVERAGES

Rk.	Player, School	GP	Avg.
21.	Nico Mannion, Arizona	18	6.1
36.	Ellis Magnuson, E. Wash.	17	5.6
38.	Yuri Collins, Saint Louis	18	5.6
65.	Ethan Anderson, USC	18	4.8
69.	Rylan Jones, Utah	16	4.8
73.	Sean East, UMass	18	4.8
78.	Sahvir Wheeler, Georgia	17	4.7

CAMARA'S CONTRIBUTIONS CLIMBING

Freshman Toumani Camara has made a dramatic up-tick in his PT and stats over the last 11 outings as outlined on the next page.

Camara moved into the starting five against SMU and has remained in the lineup since.

Over the 11-game span, Camara has been the Bulldogs' second-leading rebounder and third-best on the roster in scoring and minutes played. Those contests also career highs of 16 points vs. Georgia Southern, nine boards vs. Austin Peay and 34 minutes vs. SMU.

▶ DOUBLE-DIGIT DOGS

POINTS	SEASON	CAREER
Anthony Edwards	14	14
Rayshaun Hammonds	12	45
Tyree Crump	6	27
Donnell Gresham Jr.	4	34
Sahvir Wheeler	4	4
Toumani Camara	2	2
Tye Fagan	2	2
Jordan Harris	1	16
Christian Brown	1	1

REBOUNDS	SEASON	CAREER
Rayshaun Hammonds	6	11
Jordan Harris	0	1

DOUBLE-DOUBLES	SEASON	CAREER
Rayshaun Hammonds	4	6
Jordan Harris	0	1

20-POINT GAMES	SEASON	CAREER
Anthony Edwards	8	8
Rayshaun Hammonds	4	6
Tyree Crump	0	2
Jordan Harris	0	1

30-POINT GAMES	SEASON	CAREER
Anthony Edwards	1	1
Rayshaun Hammonds	0	1

▶ UGA QUICK FACTS

LOCATION Athens, Ga.
ENROLLMENT 38,652
FOUNDED 1785
CONFERENCE Southeastern
NICKNAME Bulldogs
MASCOT Uga X
COLORS Red & Black
PRESIDENT Jere W. Morehead (UGA J.D. '80)
FACULTY ATHLETICS REPRESENTATIVE David Shipley (Oberlin '72)
J. REID PARKER DIRECTOR OF ATHLETICS Greg McGarity (Georgia '76)

UGA: FIRST & STILL FOREMOST

- UGA was chartered on Jan. 27, 1785, and – as the first state-chartered university in America – serves as the birthplace of public higher education in the U.S.
- UGA's was chartered two years before the U.S. Constitution was signed and four years prior to George Washington's inauguration as our first President.
- UGA has been ranked among the nation's top-25 public universities by *U.S. News & World Report* every year since 2000. UGA was No. 16 in the most recent rankings released in September 2019.

PRO-NUN-SEE-Ā-SHUN GUY'D

- 0 DONNELL (Don-nell) GRESHAM (Greh-shum)
- 1 JAYKWON (Jay-kwahn) Walton
- 4 TYREE (Tie-ree) Crump
- 10 TOUMANI (Too-mah-knee) CAMARA (Cuh-mahr-uh)
- 11 JAXON (Jack-son) ETTER (eh-tuhr)
- 15 SAHVIR (SAH-veer) Wheeler
- 32 Stan TURNIER (tuhr-near)

CAMARA'S INCREASED EFFORTS

Stat	First 6	Last 11
Points per game	4.0	7.4
Rebounds per game	2.5	5.4
Minutes per game	13.2	26.6

BULLDOGS REVERSING FORTUNES

With its 65-62 win at No. 9 Memphis on Jan. 4, Georgia improved to 4-0 in games decided by four points or less this season. That's a dramatic difference from a year ago when the Bulldogs were 0-6 in such outings, with all six being to NCAA tourney teams.

Georgia's non-conference effort in 2018-19 featured four- and two-point setbacks to Temple and Arizona State, respectively.

In SEC play, the Bulldogs dropped four consecutive *extremely* excruciating late-season losses by a combined nine points between Feb. 16-27 – to LSU (83-79), Mississippi State (68-67), Ole Miss (72-71) and Auburn (78-75) between Feb 16-27.

FEEL FREE TO CALL HIM "TY-3"

Tyree Crump continued a familiar theme to his scoring this season, with 29 of his 43 made field goals (67.4 percent) coming from behind the 3-point arc.

More than two-thirds of Crump's made shots from the floor at UGA have come on 3-pointers. Crump has 156 3s as a Bulldog, 68.4 percent of his 228 made field goals.

CRUMP JOINS, APPROACHES UGA TOP 10s FOR 3-POINT TAKES, MAKES

Tyree Crump ascended into Georgia's all-time top-10 career leaders in 3-point attempts at Arizona State on Dec. 14 and is closing in on the top 10 for successful shots behind the arc as outlined below.

Crump has 156 3-pointers, leaving him just 16 away from the Bulldogs' current No. 10 tally of Jody Patton.

UGA CAREER 3FGA LEADERS

Rk. No.	Player	Seasons	3FGs
1.	683 Levi Stukes	2004-07	261
5.	569 Kenny Gaines	2013-16	213
8.	500 G.G. Smith	1996-99	193
9.	474 Tyree Crump	2016-19	156

UGA CAREER 3FG LEADERS

Rk. No.	Player	Seasons	3FGAs
1.	261 Levi Stukes	2003-07	683
4.	213 Ezra Williams	2000-03	582
	213 Kenny Gaines	2012-16	569
9.	184 Bernard Davis	1990-94	453
10.	172 Jody Patton	1987-91	387
11.	156 Tyree Crump	2016-19	473

CAMARA PERFECT AGAINST EAGLES

Toumani Camara was 8-of-8 from the field against Georgia Southern on Dec. 23, making him the first Bulldog to be perfect on that many shots since Jonas Hayes was 8-of-8 versus Florida A&M on Dec. 5, 2003.

▶ KEEPING AN EYE ON

ENTERING TODAY'S GAME

AMONG UGA'S CAREER LEADERS

- TYREE CRUMP IS...**
- 16 3FGs from No. 10 Jody Patton
 - 26 3FGAs from No. 8 G.G. Smith

AMONG UGA'S FRESHMAN LEADERS

- ANTHONY EDWARDS IS...**
- 5 points from No. 10 Eric Marbury
 - 29 points from No. 9 Trey Thompkins

Camara also became just the fourth player from a Power 5 conference this season to shoot 100 percent of his field goal attempts while attempting eight or more shots as outlined below.

POWER-5 PERFECTION ON FGs

FGs	Player, School	Opp. (Date)
9-9	Olivier Sarr, Wake Forest	UNC Asheville (11/13)
8-8	Zeke Nnaji, Arizona	San Jose St. (11/14)
8-8	Kofi Cockburn, Illinois	Miami (12/2)
8-8	Toumani Camara, Georgia	Ga. Southern (12/23)

THE COLLEGIATE CANINE STRIKES

Donnell Gresham Jr. – the first graduate transfer in Georgia Basketball history – posted double-digit scoring tallies against Austin Peay and No. 9 Memphis.

The St. Paul, Minn., native has now reached double figures 33 times as a collegiate canine – 29 as a Northeastern Husky and four as a Georgia Bulldog.

Gresham's scoring against the Gobs and Tigers was aided by hitting three 3-point baskets in each outing. That was a stark change to Georgia's first 11 games, when he made a total of three shots from behind the arc.

BULLDOGS SCORING AT RAPID PACE

Georgia averaged 80.8 points per game in non-conference play which ranked No. 22 nationally following the Bulldogs' last game SEC league play.

Some additional nuggets within the Bulldogs' production prior to SEC play include:

- UGA had eight 90-point performances in Tom Crean's first 40 games in Athens. The Bulldogs reached the 90-point plateau just eight times in 249 games prior to Crean's arrival.
- UGA has three of SEC's top-10 scoring outputs in non-conference action – the No. 5 mark of 100 points vs. Delaware St. and the co-No. 10 standard of 95 points vs. both The Citadel and North Carolina Central.
- UGA scored 91, 95 and 100 points in its first three games – the first time the Bulldogs scored 90 or more three times in a row since 2006. That season, the Bulldogs defeated Gardner-Webb, 96-67, on Dec. 2; No. 16 Gonzaga, 96-83, on Dec. 16; and Jacksonville, 93-77, on Dec. 19.



FANS FLOCKING TO STEGEMAN

The Stegeman Coliseum turnstiles have been quite busy since Tom Crean's arrival.

Last season, the Bulldogs drew 148,700 fans to break their total attendance record by more than 9,000 fans, and Georgia notched its fourth-best average attendance mark ever as outlined to the right.

This season, a combined 94,289 members of the Bulldog Nation have attended Georgia's first 10 home dates, the second-largest tally for that many initial outings in program history.

The Bulldogs' best first nine-game home attendance mark to begin a season was in 2002-03 when Georgia welcomed a total of 96,577 spectators to Stegeman. The No. 3 mark is 90,047 in 1981-82, Dominique Wilkins' third and final season at UGA.

Season and single-game tickets have moved at a record pace this season.

For the first time ever, Georgia sold out the season ticket allotment for Stegeman, Crean announced during Stegmania II on Oct. 11.

Six of Georgia's nine SEC home dates were sold out before conference play started.

Outings against Texas A&M and Alabama officially became sellouts on Oct. 24, the first day single-game tickets went on sale. Since then, the Kentucky, Ole Miss, Arkansas and Florida games also have sold out. The only matchups on the 2020 calendar with tickets remaining are mid-week contests against South Carolina and Auburn.

UGA AVERAGE ATTENDANCE			
RK.	SEASON	GAMES	AVG.
1.	2002-03	13	9,857
2.	2001-02	13	9,064
3.	1990-91	12	8,822
4.	2018-19	17	8,747
5.	1981-82	14	8,670
			<i>on pace for...</i>
	2019-20	10	9,429

EDWARDS, WHEELER NAMED SEC FOTW

Anthony Edwards and Sahvir Wheeler were named SEC Freshman of the Week on Dec. 1 and Dec. 23, respectively.

Edwards was selected by the league – and also was tabbed National Freshman of the Week by CBSsports.com – following the Maui Jim Maui Invitational. Most notably, he poured in 37 points against No. 3 Michigan State on Nov. 26, including a 33-point explosion in the second half.

Edwards' effort equaled the No. 11 single-game scoring tally in Georgia's history and represented the most points by a Bulldog freshman since Jacky Dorsey scored 41 versus LSU on Jan. 20, 1975.

Wheeler was honored after he scored layups in the final five seconds of both the first and second overtime periods of UGA's 87-85 double-OT win over SMU. He scored with four seconds remaining in the first OT to tie the score. In the second extra session, Wheeler's layup with 1.9 seconds left supplied Georgia with the victory.

Wheeler flirted with a double-double against the Mustangs, finishing the contest with nine points and eight assists. He equaled his career-high marks for assists (eight) and steals (two) in a career-most 35 minutes of playing time.

FAGAN POSTS CAREER HIGHS

Tye Fagan has notched career-high scoring outputs twice this season.

Fagan recorded his first double-digit scoring output as a Bulldog with 11 points against Dayton on Nov. 25 in the opening round of the Maui Jim Maui Invitational. He did so in an extremely efficient fashion, connecting on 5-of-5 shots from the field, including his only 3-point attempt.

The sophomore from Logtown paced Georgia with a career-most 15 points at Arizona State on Dec. 14. Fagan did most of his damage in the second half in Tempe with 11 points in 10 minutes of PT.

Before that, Fagan's top offensive performances as a Bulldog were early last season.

LEADING THE DOGS

GAMES LEADING	PT.	REB.	AST.	BLK.	STL.
Christian Brown	0	0	0	3	1
Toumani Camara	0	2	0	7	3
Tyree Crump	0	0	0	0	2
Anthony Edwards	10	1	4	4	4
Jaxon Etter	0	0	0	0	0
Tye Fagan	2	0	1	3	2
Donnell Gresham Jr.	0	1	1	1	4
Rayshaun Hammonds	5	13	0	5	5
Jordan Harris	0	0	1	3	1
Rodney Howard	0	0	0	4	1
Mike Peake	0	0	0	1	0
Stan Turnier	0	0	0	1	0
Jaykwon Walton	0	0	0	0	0
Sahvir Wheeler	0	0	13	0	3

* – Includes when tied for team-high

SERIES HISTORY

UK LEADS OVERALL:..... 128-26

UK LEADS IN LEXINGTON:..... 61-5

UK LEADS LAST 10 MEETINGS: .. 10-0

LAST 10 MATCHUPS

3/3/15	L	Athens	64-72
2/9/16	L	at Lexington	48-81
3/12/16	L %	at Nashville	80-93
1/31/17	L	at Lexington	OT-81-90
2/18/17	L	at Athens	77-82
3/10/17	L %	at Nashville	60-71
12/31/18	L	at Lexington	61-66
3/9/18	L %	at St. Louis	49-62
1/15/19	L	Athens	49-69
1/7/20	L	Athens	69-78

% – SEC Tournament game

LAST TIME IN RUPP

12

No. 16/15 Kentucky 66, Georgia 61

12/31/17 • Lexington, Ky.

GEORGIA (9-3, 0-1)

Player	FGs	3FGs	FTs	Rb	Pf	Pt	A	T	B	S	MP
Hammonds	5-7	0-1	2-5	5	3	12	1	1	0	0	31
Maten	5-15	1-4	6-8	12	3	17	2	1	0	0	36
Ogbeide	6-7	0-0	1-3	6	4	13	0	4	0	0	28
Wilridge	0-1	0-1	0-0	0	0	0	1	1	0	0	11
Jackson	2-6	1-5	0-0	2	5	5	1	0	1	0	23
Harris	1-4	0-2	0-0	3	3	2	2	2	0	0	21
Parker	2-4	0-0	1-1	2	2	5	0	1	1	1	17
Crump	1-9	0-6	2-2	2	3	4	3	2	0	0	12
Hightower	0-2	0-2	0-0	0	2	0	0	1	0	1	5
Edwards	0-1	0-0	1-2	3	0	1	0	0	0	0	10
Claxton	1-2	0-0	0-0	1	1	2	0	0	0	0	6
TEAM											2
Totals	23-58	2-21	13-21	38	26	61	10	15	3	2	200

KENTUCKY (11-2, 1-0)

Player	FGs	3FGs	FTs	Rb	Pf	Pt	A	T	B	S	MP
Knox	2-10	1-4	2-3	4	3	7	3	1	0	1	28
Richards	0-1	0-0	0-0	0	2	0	0	1	0	0	3
Washington	2-5	0-1	3-6	2	5	7	1	0	2	1	15
Diallo	3-8	0-1	4-8	10	3	10	0	0	0	1	34
Green	4-10	1-4	6-8	4	2	15	1	2	0	0	25
Killeya-Jones	0-1	0-0	0-0	2	3	0	1	1	1	0	21
Wynyard	0-1	0-0	0-0	1	1	0	0	0	0	0	7
Gilgeous-Alexander	4-9	1-1	12-13	5	0	21	4	1	2	3	33
Gabriel	2-9	2-5	0-0	10	4	6	0	3	1	1	34
TEAM											4
Totals	17-54	5-16	27-38	42	23	66	10	9	6	8	200

Score by Periods	1st	2nd	Total	Deadball	Rebs.	Total
Georgia	27	24	61	Georgia		4
Kentucky	26	40	66	Kentucky		7

Officials: Tony Greene, Tony Henderson, Ron Groover. Technicals: UGA Bench, 12, 2, 1st half. Att: 22,862.

	UGA	UK
Points in the paint	34	22
Points off turnovers	13	19
2nd chance points	16	14
Bench points	14	27

► BY THE NUMBERS

GEORGIA'S RECORD IS...

	Overall	SEC	Clean
Currently.....	11-6	1-3	22-27
at Stegeman Coliseum:.....	9-1	1-1	17-10
on the road:.....	1-3	0-2	3-12
at a neutral site:.....	1-2	0-0	2-5
Day Games:.....	2-3	0-1	5-12
Night Games:.....	9-3	1-2	17-15
In November:.....	5-2	0-0	9-5
In December:.....	4-1	0-0	8-2
In January:.....	2-3	1-3	4-9
In February:.....	0-0	0-0	0-8
In March:.....	0-0	0-0	1-3
On Sunday:.....	0-0	0-0	1-0
On Monday:.....	2-1	0-0	3-1
On Tuesday:.....	2-2	0-1	5-7
On Wednesday:.....	4-0	0-0	5-7
On Thursday:.....	0-0	0-0	0-0
On Friday:.....	2-0	0-0	4-0
On Saturday:.....	1-3	0-2	4-12

GEORGIA'S RECORD WHEN...

	Overall	SEC	Clean
Leading at the half:.....	7-1	1-1	16-3
Trailing (or tied) at the half:.....	4-5	0-2	6-24
Shooting 50% or better:.....	4-0	0-0	9-4
Shooting less than 50%:.....	7-6	1-3	13-23
Opp. shooting 50% or better:.....	1-4	0-3	1-11
Opp. shooting 50% or less:.....	10-2	0-0	21-16
UGA outrebounds opponent:.....	8-2	1-0	18-11
Opponent outrebounds UGA:.....	3-4	0-3	4-15
Teams tied in rebounds:.....	0-0	0-0	0-1
UGA shooting 70% or better FTs:.....	5-2	1-1	14-12
UGA shooting 70% or less FTs:.....	6-4	0-2	8-15
Game is decided by 1-4 points:.....	4-0	0-0	4-6
Game is decided by 5-10 points:.....	2-2	0-1	3-4
Game is decided by >10 pts:.....	5-4	1-2	15-17
Scoring less than 59 points:.....	0-2	0-1	0-9
Scoring 60-69 points:.....	1-3	0-2	2-8
Scoring 70-79 points:.....	2-0	0-0	4-7
Scoring 80-89 points:.....	4-1	1-0	8-3
Scoring 90-99 points:.....	3-0	0-0	6-0
Scoring > 100 points:.....	1-0	0-0	2-0
Allowing less than 50 points:.....	1-0	0-0	1-0
Allowing 50-59 points:.....	1-0	0-0	4-0
Allowing 60-69 points:.....	4-0	1-0	8-6
Allowing 70-79 points:.....	3-2	0-1	6-8
Allowing 80-89 points:.....	2-2	0-1	3-7
Allowing 90 or more points:.....	0-2	0-1	0-6
0 players in double digits:.....	0-0	0-0	0-1
1 player in double digits:.....	3-4	1-2	4-7
2 players in double digits:.....	1-0	0-0	3-4
3 players in double digits:.....	3-2	0-1	5-7
4 or more players in double digits:.....	4-0	0-0	10-8
UGA bench outscored opp. bench:.....	8-3	0-1	16-15
Winning the opening tip:.....	7-0	0-0	25-9
Scoring first:.....	10-2	1-2	19-15
Playing overtime:.....	1-0	0-0	1-0

► SPECIALTY STATS

	IN PT.	OFF TO	2ND CH	BENCH
Georgia	658	254	220	410
Opponent	580	254	175	328
Difference	+78	-	+45	+82

Game-by-game breakdown on Page 12.

He notched eight points in three of the first four games of his freshman year – doing so against Temple, Sam Houston State and Illinois State.

HAMMONDS HOT EARLY, OFTEN AGAINST HORNETS & JACKETS

Rayshaun Hammonds poured in 26 points in back-to-back games against Delaware State on Nov. 15 and Georgia Tech on Nov. 20.

Hammonds was hot from the get-go in both outings. He scored **17 first-half points versus the Hornets and followed that with 19 before intermission against the Jackets. All told, Hammonds was a combined 15-of-20 (75.0 percent) from the field in the first halves of those games.**

DOGS' FRESHMEN AMONG UGA'S BEST

Georgia's freshman class features five of the top-100 prospects from 2019 and was consistently ranked among the nation's top recruiting classes – No. 5 by ESPN.com, No. 6 by rivals.com and No. 10 by 247Sports.com.

Headlining the quintet is Anthony Edwards. The Atlanta native, who tabbed the nation's best prospect by some, announced his commitment on national television on Feb. 11. He is the Bulldogs' highest rated recruit ever.

Dominique Wilkins was the most hyped recruit in Georgia history in 1979. Individual rankings for that class are believed to be unavailable, but it also featured future stars such as Ralph Sampson, Isiah Thomas, James Worthy, Clark Kellogg and Sam Bowie.

In the internet age, Kentavious Caldwell-Pope is the highest ranked player in the 247Sports.com composite to enroll at UGA at No. 12 in 2011. Louis Williams signed with the Bulldogs as the No. 6 prospect in the 2005 composite but opted to enter the NBA Draft.

The Bulldogs' highest recruiting class ever was No. 2 in 1992 when UGA inked four top-100 prospects – Shandon Anderson, Terrell Bell, Perth Robinson and McDonald's All-American Carlos Strong – in the fall and added then added Cleveland Jackson, the National Junior College Player of the Year, in the spring.

Additional top classes at Georgia include those in 1979 and 1980 which featured four McDonald's All-Americans between them – Wilkins and Terry Fair in 1979 and Vern Fleming and James Banks a year later.

UGA'S FRESHMAN CLASS ALSO AMONG THE NATION'S LARGEST

The Bulldogs' class of nine freshmen ranks as the third-largest in D-I hoops for the 2019-20 season.

Navy, TCU and Utah sport a nation-leading 11 freshmen on their rosters. Air Force has 10 freshmen. In addition to Georgia, Louisville also has nine freshmen.

On this list, "freshman" is defined as a player who is a freshman eligibility wise who is competing at that school for the first time this season...so there are some redshirts.

A HISTORIC STRING OF SUCCESS

The Bulldogs' five-game winning streak over Georgia Tech marks only the fifth time in 196 meetings that Georgia has captured five consecutive victories over the Jackets.

In the first 113 seasons of Georgia Basketball history, only four four-year letterwinners for the Bulldogs finished their careers with a perfect record against Georgia Tech.

That fraternity more than doubled when Mike Edwards, Turtle Jackson, Derek Ogbeide, Connor O'Neill and E'Torrion Wilridge joined the fold last year and added two more in 2019 in Tyree Crump and Jordan Harris.

It should be noted that UGA and GT played two or more times every season from 1924-82. Since then, they have met once per year, making an undefeated run a little less taxing.

SIX DOUBLE-DIGIT BULLDOGS

A half-dozen Georgia players posted double-figure scoring outputs against The Citadel on Nov. 12 – the first time six Bulldogs scored 10 or more points in just under 17 years.

Anthony Edwards had 29 points; Tyree Crump and Donnell Gresham Jr. added 13 apiece; and Rayshaun Hammonds, Amanze Ngumezi and Sahvir Wheeler each chipped in 10.

Prior to that, a 92-62 win over Appalachian State on Dec. 22, 2002 was the last contest with six Bulldogs in double figures.

EDWARDS, WHEELER STAR IN DEBUT

Anthony Edwards and Sahvir Wheeler poured in 24 and 19 points, respectively, in the season opener against Western Carolina on Nov. 5. Those tallies represent the second- and third-most points ever by a freshman in their Bulldog debut as outlined below.

Edwards came within a bucket of Dominique Wilkins' school record against Troy on Nov. 30, 1979.

Since NCAA rules change to allow freshmen to compete in basketball in 1972, 23 Bulldogs have scored in double figures during their first collegiate contest at UGA. Edwards and Wheeler became the fifth set of teammates to do so.

TOP TALLY DEBUTS BY UGA FRESHMEN

Year	Player	Points
1979	Dominique Wilkins	26
2019	Anthony Edwards	24
1979	Terry Fair	19
2019	Sahvir Wheeler	19
1998	D.A. Layne	18
2007	Jeremy Price	18
2004	Sundiata Gaines	17
2017	Rayshaun Hammonds	17
2011	Kentavious Caldwell-Pope	15

MORE ON EDWARDS' OPENER

Anthony Edwards' 24 points against Western Carolina were the most by a Bulldog in an opener in nearly two decades – since Ezra Williams' 26 versus Furman on Nov. 16, 2001.

"B" IS FOR BASKETBALL PLAYER

You may notice on Georgia's roster that the Bulldogs have gone away from listing traditional basketball positions of guard, forward and center.

All 15 players are now simply listed as "B" for their position...which stands for "Basketball Player." Tom Crean is a proponent for "position-less basketball."

"That's what they are," Crean said. "It's not valid to call them centers and forwards and things like that with the way that we're trying to play. They're being trained as basketball players, every day. If you came out there to practice (6-11) Rodney Howard, a lot of times is doing the same things that (5-10) Sahvir Wheeler's doing in the sense of how we train ball handling, driving, shooting...all those type of things. That's what we're recruiting. We're recruiting basketball players."

GEORGIA INKS FOUR STANDOUTS

The Bulldogs signed four standouts to letters-of-intent during the NCAA's early signing period, Tom Crean announced on Nov. 18.

Georgia's incoming recruiting class was listed at No. 24 nationally in the 247Sports.com composite rankings.

Two in-state prep prospects – Kadarius "K.D." Johnson from Decatur and Josh Taylor from Norcross – and a pair of Eastern Florida State College teammates – Jonathan Ned and Mikal Starks – will play for the Bulldogs beginning next season.

Taylor (6-8, 200 pounds) is rated as a four-star prospect by 247Sports.com and rivals.com. In national rankings, he has been tabbed as the No. 118 recruit by 247Sports.com, as well as No. 124 by rivals.com and the No. 144 in the 247Sports.com composite.

Ned and Starks are teammates at Eastern Florida State College in Melbourne, Fla. The 247Sports.com composite lists Starks as the No. 4 junior college prospect in the nation and Ned at No. 7.

Ned (6-9, 205) is originally from Brentwood, Calif. As a freshman at Eastern Florida State, he averaged 9.8 points and 5.7 rebounds per game. Ned was a standout at Heritage High, where he finished second on the school's all-time scoring list and was twice named the All-Bay Valley Athletic League's MVP.

Starks (6-0, 175 pounds), is from Miami, Fla., and averaged 5.1 points and 2.8 assists as a freshman at Eastern Florida State. He is a product of Palmetto High, where he led the Panthers their first-ever Greater Miami Athletic Conference (GMAC) title in 2018.

HUSTLE BOARD

GIVING CREDIT WHERE DUE

PLAYER	DEF.	PTS. STL.	PTS. OREBS.
Christian Brown	53	9	10
Toumani Camara	94	16	16
Tyree Crump	30	11	5
Anthony Edwards	104	25	6
Jaxon Etter	5	1	0
Tye Fagan	33	10	13
Donnell Gresham Jr.	94	35	38
Rayshaun Hammonds	96	24	52
Jordan Harris	31	6	6
Rodney Howard	17	2	6
Mike Peake	20	0	10
Stan Turnier	4	0	0
Jaykwon Walton	5	0	0
Sahvir Wheeler	101	20	6

STATISTICAL DEFINITIONS

Deflections: "Deflections are barometer of active defense. It's any type of activity on the ball. It's a finger tip, a hand, blocked shots, chargers, a steal. That's what we're aiming for." Tom Crean

Points off Steals: When a player's steal results in points. The total is the number of points Georgia scored as a direct result of that player's steal. A variation of "points off turnovers."

Points off Offensive Rebounds: When a player's offensive rebound results in points. The total is the number of points Georgia scored as a direct result of that player's offensive board...not the person who actually scored the points. A variation of "second-chance points."

Johnson (6-1, 180) played at Southwest DeKalb High for the past three years and is at Hargrave Military Academy as a senior. He is rated as a four-star recruit by both 247Sports.com and rivals.com and ranked as the nation's No. 78 and No. 90 prospect overall, respectively, by those services.

BULLDOGS' SCHEDULE IS MADDENING

Georgia's 31-game regular-season slate includes 14 games against teams featured in the last preseason edition of ESPN.com's Bracketology released on Nov. 4.

In Athens, Georgia will entertain Alabama, Auburn, Florida, Georgia Southern, Kentucky, N.C. Central and Tennessee.

The Bulldogs met Dayton and Michigan State in the Maui Jim Maui Invitational and will play road games at Auburn, Florida, Kentucky, LSU and Memphis.

PRESEASON HONORS FOR EDWARDS

Anthony Edwards garnered an impressive list of accolades before playing his first game for the Bulldogs. **Edwards was tabbed preseason All-America by at least four news entities** – Sporting News (second team), CBS Sports (third team), Jon Rothstein (third team) and The Athletic (honorable mention).

STAT RANKINGS

TEAM CATEGORIES

(Rankings through games of Jan. 18)

STATISTIC	NO.	SEC	NCAA
Assists Per Game	14.8	2	68
Steals Per Game	7.9	2	60
Scoring Offense	77.6	4	45
FG Percentage	.458	4	78
Offensive Reb. Percentage	.330	5	
Assist-to-TO Ratio	1.00	6	
3-Point FGs Per Game	6.9	6	
Rebounding Margin	+2.3	8	
Turnover Margin	-0.5	10	
Scoring Margin	+3.3	11	
FT Percentage	.661	12	
3-Point FG Defense	.325	12	
Blocked Shots	3.5	12	
Scoring Defense	74.3	13	
FG Percentage Defense	.444	13	
3-Point FG Percentage	.304	13	
Defensive Reb. Percentage	.691	13	

INDIVIDUAL CATEGORIES

PLAYER	NO.	SEC	NCAA
ANTHONY EDWARDS			
Points Per Game	19.1	2	47
3-Pointers Per Game	2.2	7	
RAYSHAUN HAMMONDS			
Rebounds Per Game	8.2	4	100
FG Percentage	.467	9	
Points Per Game	13.8	T14	
Defensive Rebounds Per Game	5.8	4	
Offensive Rebounds Per Game	2.5	10	
SAHVIR WHEELER			
Assists Per Game	4.7	5	78
Assist-to-TO Ratio	1.8	5	

► **2019-20 OVERALL STATISTICS (11-6) (HOME: 9-1; AWAY: 1-3; NEUTRAL: 1-2)**

NO. PLAYER	G-GS	MP-Avg.	FG-FGA	Pct.	3FG-FGA	Pct.	FT-FTA	Pct.	OR	DR	Tot.-Avg.	PF-DQ	A	TO	B	S	Pts.-Avg
05 Anthony Edwards	17-17	511-30.1	109-268	.407	38-121	.314	69-95	.726	11	69	80-4.7	33-1	54	41	8	22	325-19.1
20 Rayshaun Hammonds	17-17	446-26.2	91-195	.467	20-57	.351	33-48	.688	42	98	140-8.2	52-2	23	33	9	19	235-13.8
15 Sahvir Wheeler	17-3	433-25.5	52-103	.505	6-19	.316	23-35	.657	8	32	40-2.4	45-0	80	44	0	19	133-7.8
04 Tyree Crump	17-14	396-23.3	43-127	.339	29-99	.293	9-11	.818	5	37	42-2.5	20-0	24	20	1	9	124-7.3
00 Donnell Gresham Jr.	17-17	411-24.2	36-77	.468	10-32	.313	26-32	.813	30	57	87-5.1	23-0	31	18	0	24	108-6.4
10 Toumani Camara	17-8	372-21.9	42-80	.525	3-13	.231	18-34	.529	26	48	74-4.4	39-1	14	23	11	12	105-6.2
25 Amanze Ngumezi	7-7	107-15.3	18-38	.474	1-7	.143	6-11	.545	5	12	17-2.4	14-0	3	8	6	1	43-6.1
02 Jordan Harris	8-0	123-15.4	18-33	.545	3-11	.273	4-6	.667	5	15	20-2.5	9-0	7	10	3	6	43-5.4
03 Christian Brown	17-0	194-11.4	23-41	.561	4-8	.500	18-34	.529	12	26	38-2.2	28-1	3	23	5	10	68-4.0
14 Tye Fagan	17-0	188-11.1	27-49	.551	1-7	.143	12-18	.667	12	15	27-1.6	8-0	9	10	6	9	67-3.9
30 Mike Peake	12-0	86-7.2	14-19	.737	1-3	.333	5-6	.833	9	13	22-1.8	12-0	0	6	1	1	34-2.8
01 Jaykwon Walton	7-0	38-5.4	5-11	.455	1-5	.200	4-4	1.000	0	3	3-0.4	3-0	2	1	0	0	15-2.1
24 Rodney Howard	15-2	121-8.1	8-16	.500	0-0	.000	3-14	.214	10	11	21-1.4	20-0	2	5	9	2	19-1.3
11 Jaxon Etter	7-0	15-2.1	0-1	.000	0-1	.000	0-0	.000	0	1	1-0.1	1-0	0	0	0	1	0-0.0
32 Stan Turnier	7-0	9-1.3	0-2	.000	0-2	.000	0-0	.000	1	2	3-0.4	0-0	0	1	1	0	0-0.0
TM TEAM									35	24	59-3.5			8			
Total	17		486-1060	.458	117-385	.304	230-348	.661	211	463	674-39.6	307-5	252	251	60	135	1319-77.6
Opponents	17		483-1089	.444	128-394	.325	169-278	.608	207	428	635-37.4	303-4	230	243	63	106	1263-74.3

BY PERIOD	1st	2nd	1OT	2OT	Total	DEADBALL REBOUNDS TOTAL
Georgia	606	694	9	10	1319	Georgia 50
Opponents	600	646	9	8	1263	Opponents 47

TEAM STATISTICS

	UGA	OPP
SCORING	1319	1263
Points per game	77.6	74.3
Scoring margin	+3.3	-
FIELD GOALS-ATT	486-1060	483-1089
Field goal pct	.458	.444
3 POINT FG-ATT	117-385	128-394
3-point FG pct	.304	.325
3-pt FG made per game	6.9	7.5
FREE THROWS-ATT	230-348	169-278
Free throw pct	.661	.608
F-Throws made per game	13.5	9.9
REBOUNDS	674	635
Rebounds per game	39.6	37.4
Rebounding margin	+2.3	-
ASSISTS	252	230
Assists per game	14.8	13.5
TURNOVERS	251	243
Turnovers per game	14.8	14.3
Turnover margin	-0.5	-
Assist/turnover ratio	1.0	0.9
STEALS	135	106
Steals per game	7.9	6.2
BLOCKS	60	63
Blocks per game	3.5	3.7
ATTENDANCE	94289	49245
Home games-Avg/Game	10-9429	4-10511
Neutral site-Avg/Game	-	3-2400

▶ 2019-20 GAME-BY-GAME RESULTS/SCHEDULE

DATE	OPPONENT	SCORE	ATT.	POINTS	REBOUNDS	ASSISTS	BLOCKS	STEALS
10/18	EXHIB. - Valdosta St.	W 93-81		18 - Edwards	7 - Edwards, Wheeler	6 - Camara	2 - Camara	3 - Edwards
10/25	EXHIB. - at Charlotte	W 77-69		19 - Crump	7 - Crump, Hammonds	4 - Wheeler	3 - Ngumezi	2 - Hammonds
11/5	Western Carolina	W 91-72	8,722	24 - Edwards	12 - Hammonds	4 - Fagan	2 - Fagan	4 - Edwards
11/12	The Citadel	W 95-86	8,058	29 - Edwards	9 - Hammonds	8 - Wheeler	1 - 3 Players	3 - 4 Players
11/15	& Delaware St.	W 100-66	8,167	26 - Hammonds	14 - Hammonds	7 - Edwards, Wheeler	2 - Ngumezi	3 - Crump, Edwards
11/20	Georgia Tech	W 82-78	10,205	26 - Hammonds	9 - Hammonds	4 - Wheeler	1 - Ngumezi	2 - Fagan, Hammonds
11/25	# vs. Dayton	L 61-80	2,400	11 - Fagan	4 - Hammonds	4 - Wheeler	1 - Edwards, Ngumezi	2 - Camara, Gresham
11/26	# vs. 3/3 Michigan State	L 85-93	2,400	37 - Edwards	6 - Edwards	4 - Wheeler	3 - Edwards	4 - Edwards
11/27	# vs. Chaminate	W 80-77	2,400	24 - Edwards	10 - Hammonds	3 - Edwards, Gresham	2 - Edwards	2 - Brown, Wheeler
12/4	N.C. Central	W 90-59	7,738	21 - Edwards	9 - Hammonds	6 - Wheeler	4 - Howard	3 - Camara
12/14	at Arizona St.	W 59-79	9,067	15 - Fagan	8 - Hammonds	4 - Wheeler	1 - Camara	3 - Hammonds
12/20	SMU	W 201-87-85	10,351	21 - Hammonds	12 - Hammonds	8 - Wheeler	2 - Hammonds, Howard	2 - Wheeler
12/23	Georgia Southern	W 73-64	10,412	23 - Edwards	10 - Hammonds	7 - Wheeler	1 - 4 Players	3 - Gresham
12/30	Austin Peay	W 78-48	9,800	17 - Hammonds	9 - Camara	6 - Wheeler	1 - 6 Players	1 - Camara, Howard
1/4	at No. 9/11 Memphis	W 65-62	17,272	15 - Hammonds	12 - Hammonds	7 - Wheeler	1 - 3 Players	3 - Hammonds
1/7	* No. 14/13 Kentucky	L 69-78	10,523	23 - Edwards	6 - Camara	3 - Harris, Wheeler	1 - Camara, Harris	3 - Wheeler, Harris
1/11	* at 5/5 Auburn	L 60-82	9,121	18 - Edwards	9 - Hammonds	3 - Edwards, Wheeler	1 - 3 Players	2 - Fagan, Hammonds
1/15	* Tennessee	W 80-63	10,313	26 - Edwards	7 - Gresham	4 - Wheeler	1 - Camara	3 - Gresham
1/18	* at Mississippi St.	L 59-61	6,585	19 - Edwards	4 - Hammonds	4 - Edwards	2 - Hammonds	2 - Wheeler
1/21	* at Kentucky	7:00						
1/25	* Ole Miss	5:30						
1/28	* at Missouri	8:30						
2/1	* Texas A&M	1:00						
2/5	* at Florida	7:00						
2/8	* Alabama	6:00						
2/12	* South Carolina	6:30						
2/15	* at Texas A&M	3:30						
2/19	* Auburn	7:00						
2/22	* at Vanderbilt	6:00						
2/26	* at South Carolina	6:30						
2/29	* Arkansas	6:00						
3/4	* Florida	7:00						
3/7	* at LSU	2:00						

3/11-15 SEC Tourney (Nashville, Tenn.)

& - Maui on the Mainland ◊ # - Maui Jim Maui Invitational (Lahaina, Hawaii) ◊ * - SEC games ◊ All times ET

Times Leading UGA INCLUDES TIES	Edwards 10 (6-4) Hammonds 5 (5-0) Fagan 2 (0-2)	Hammonds 13 (9-4) Camara 2 (1-1) Edwards 1 (0-1) Gresham 1 (1-0)	Wheeler 14 (9-5) Edwards 4 (2-2) Gresham 1 (1-0) Harris 1 (0-1)	Camara 7 (4-3) Hammonds 5 (4-1) Edwards 4 (2-2) Howard 4 (4-0) Brown 3 (2-1) Fagan 3 (3-0) Harris 3 (1-2) Ngumezi 3 (2-1) Peake 1 (1-0) Turnier 1 (1-0)	Hammonds 5 (3-2) Gresham 4 (3-1) Wheeler 4 (2-2) Camara 3 (2-1) Edwards 3 (3-0) Crump 2 (2-0) Fagan 2 (1-1) Brown 1 (1-0) Edwards 1 (0-1) Harris 1 (0-1) Howard 1 (1-0)
------------------------------------	---	---	--	--	---

▶ 2019-20 SEC ONLY STATISTICS (1-3) (HOME: 1-1; AWAY: 0-2)

NO. PLAYER	G-GS	MP-Avg.	FG-FGA	Pct.	3FG-FGA	Pct.	FT-FTA	Pct.	OR	DR	Tot.-Avg.	PF-DQ	A	TO	B	S	Pts.-Avg
05 Anthony Edwards	4-4	128-32.0	26-65	.400	11-36	.306	23-33	.697	3	13	16-4.0	9-0	12	8	0	1	86-21.5
20 Rayshaun Hammonds	4-4	110-27.5	17-40	.425	8-17	.471	10-13	.769	6	16	22-5.5	14-1	2	5	2	3	52-13.0
10 Toumani Camara	4-4	109-27.3	12-23	.522	0-3	.000	4-11	.364	6	11	17-4.3	13-1	3	4	3	1	28-7.0
15 Sahvir Wheeler	4-3	93-23.3	6-20	.300	1-2	.500	8-9	.889	2	3	5-1.3	10-0	11	8	0	6	21-5.3
02 Jordan Harris	4-0	65-16.3	9-15	.600	0-3	.000	3-4	.750	2	9	11-2.8	4-0	4	5	2	4	21-5.3
14 Tye Fagan	4-0	39-9.8	6-11	.545	0-2	.000	6-10	.600	2	1	3-0.8	2-0	1	4	0	4	18-4.5
00 Donnell Gresham Jr.	4-4	99-24.8	6-12	.500	1-3	.333	1-3	.333	4	13	17-4.3	8-0	5	7	0	5	14-3.5
04 Tyree Crump	4-1	70-17.5	5-21	.238	2-13	.154	0-0	.000	1	8	9-2.3	4-0	4	4	0	0	12-3.0
03 Christian Brown	4-0	56-14.0	3-8	.375	0-1	.000	4-8	.500	2	7	9-2.3	3-0	1	1	1	4	10-2.5
01 Jaykwon Walton	1-0	3-3.0	0-1	.000	0-1	.000	2-2	1.000	0	1	1-1.0	0-0	0	0	0	0	2-2.0
30 Mike Peake	2-0	6-3.0	1-2	.500	0-1	.000	0-0	.000	0	0	0-0.0	1-0	0	0	0	0	2-1.0
24 Rodney Howard	3-0	16-5.3	1-1	1.000	0-0	.000	0-0	.000	1	2	3-1.0	2-0	1	0	0	0	2-0.7
11 Jaxon Etter	2-0	4-2.0	0-0	.000	0-0	.000	0-0	.000	0	0	0-0.0	0-0	0	0	0	0	0-0.0
32 Stan Turnier	2-0	2-1.0	0-1	.000	0-1	.000	0-0	.000	0	0	0-0.0	0-0	0	0	0	0	0-0.0
TM TEAM									10	4	14-3.5			2			
Total	4		92-220	.418	23-83	.277	61-93	.656	39	88	127-31.8	70-2	44	48	8	28	268-67.0
Opponents	4		125-244	.512	27-82	.329	37-63	.587	50	106	156-39.0	75-0	65	44	19	20	314-78.5

BY PERIOD	1st	2nd	1OT	2OT	Total	DEADBALL	REBOUNDS	TOTAL
Georgia	139	129	-	-	268	Georgia		16
Opponents	136	178	-	-	314	Opponents		6

TEAM STATISTICS

	UGA	OPP
SCORING	268	314
Points per game	67.0	78.5
Scoring margin	-11.5	-
FIELD GOALS-ATT	92-220	125-244
Field goal pct	.418	.512
3 POINT FG-ATT	23-83	27-82
3-point FG pct	.277	.329
3-pt FG made per game	5.8	6.8
FREE THROWS-ATT	61-93	37-63
Free throw pct	.656	.587
F-Throws made per game	15.3	9.3
REBOUNDS	127	156
Rebounds per game	31.8	39.0
Rebounding margin	-7.2	-
ASSISTS	44	65
Assists per game	11.0	16.3
TURNOVERS	48	44
Turnovers per game	12.0	11.0
Turnover margin	-1.0	-
Assist/turnover ratio	0.9	1.5
STEALS	28	20
Steals per game	7.0	5.0
BLOCKS	8	19
Blocks per game	2.0	4.8
ATTENDANCE	20836	15706
Home games-Avg/Game	2-10418	2-7853
Neutral site-Avg/Game	-	0-0

▶ 2019-20 INDIVIDUAL SINGLE-GAME SUPERLATIVES

GEORGIA	CATEGORY	OPPONENT
37 Anthony Edwards vs. Michigan St.	POINTS	34 Michael Devoe (Ga. Tech)
14 Rayshaun Hammonds vs. Delaware St.	REBOUNDS	17 Romello White (Arizona St.)
11 Anthony Edwards vs. Michigan St. 11 Rayshaun Hammonds vs. Ga. Tech, Delaware St.	FIELD GOALS	12 Michael Devoe (Ga. Tech)
26 Anthony Edwards vs. Michigan St.	FIELD GOAL ATTEMPTS	22 Remi Martin (Arizona St.)
100.0 Toumani Camara (8x8) vs. Ga. Southern	FIELD GOAL PERCENTAGE	.875 Romello White (7x8) (Arizona St.)
7 Anthony Edwards vs. Michigan St.	3-POINT GOALS	6 Andre Arissol (Chaminade)
16 Anthony Edwards vs. Michigan St.	3-POINT GOAL ATTEMPTS	13 Andre Arissol (Chaminade)
.571 Anthony Edwards (4x7) vs. Western Carolina	3-POINT GOAL PERCENTAGE	1.000 Myles Carter (3x3) (Delaware St.)
11 Donnell Gresham Jr. vs. Ga. Tech	FREE THROWS	6 Xavier Tillman (Michigan St.) 6 Cassius Winston (Michigan St.) 6 Hayden Brown (The Citadel) 6 Kaelon Harris (The Citadel)
13 Donnell Gresham Jr. vs. Ga. Tech	FREE THROW ATTEMPTS	11 Carlos Dotson (Western Carolina)
100.0 Anthony Edwards (8x8) vs. Michigan St.	FREE THROW PERCENTAGE	100.0 Cassius Winston (6x6) (Michigan St.) 100.0 Obi Toppin (5x5) (Dayton)
8 Sahvir Wheeler vs. SMU, The Citadel	ASSISTS	8 Tyrese Maxey (Kentucky) 8 Kendall Small (Chaminade) 8 Cassius Winston (Michigan St.) 8 Tyson Batiste (The Citadel)
4 Rodney Howard vs. N.C. Central	BLOCKS	6 James Banks III (Ga. Tech)
4 Anthony Edwards vs. Michigan St., Western Carolina	STEALS	6 Jaelen House (Arizona St.)
38 Anthony Edwards vs. Michigan St.	MINUTES	46 Tyson Jolly (SMU)

▶ 2019-20 TEAM SINGLE-GAME SUPERLATIVES

UGA HIGH	UGA LOW	CATEGORY	OPP HIGH	OPP LOW
100 vs. Delaware St.	59 vs. Mississippi St. 59 vs. Arizona St.	POINTS	93 by Michigan St.	48 by Austin Peay
50 vs. Delaware St.	24 vs. Auburn	1ST HALF POINTS	52 by Michigan St.	26 by Austin Peay
54 vs. Michigan St.	28 vs. Memphis	2ND HALF POINTS	51 by Ga. Tech	22 by Austin Peay
54 vs. W. Carolina	28 vs. Arizona St.			
54 vs. N.C. Central	22 vs. Mississippi St.	REBOUNDS	55 by SMU	25 by N.C. Central
40 vs. Delaware St.	19 vs. Auburn	FGs	37 by Mississippi St.	17 by Austin Peay
73 vs. SMU	49 vs. Dayton	FGAs	87 by SMU	55 by Dayton
.597 vs. Delaware St. (40x67)	.348 vs. Arizona St. (23x66)	FG Pct.	.617 by Mississippi St. (37x60)	.266 by Austin Peay (17x64)
12 vs. SMU, Michigan St.	2 vs. Arizona St.	3-FGs	14 by Citadel	3 by Austin Peay
32 vs. SMU	16 vs. Dayton, Ga. Tech	3-FGAs	34 by W. Carolina	16 by Delaware St.
.455 vs. Memphis (10-22)	.083 vs. Arizona St. (2x24)	3-FG PCT.	.500 by Kentucky (6x12)	.150 by Austin Peay (3x20)
22 vs. Ga. Tech, Citadel	3 vs. Ga. Southern	FTs	21 by Michigan St.	2 by Chaminade
33 vs. Auburn	7 vs. Ga. Southern	FTAs	27 by Michigan St.	4 by Chaminade
.864 vs. Michigan St. (19x22)	.429 vs. Ga. Southern (3x7)	FT Pct.	.842 by Dayton (16x19)	.438 by Arizona St. (7x16)
30 vs. Delaware St.	8 vs. Dayton	ASSISTS	21 by Mississippi St.	6 by Delaware St.
23 vs. Dayton	8 vs. Citadel	TURNOVERS	22 by Citadel	10 by Mississippi St. 10 by Tennessee
7 vs. SMU	1 vs. Tennessee 1 vs. Arizona St. 1 vs. Ga. Tech	BLOCKS	11 by Ga. Tech	1 by Arizona St. 1 by Citadel
13 vs. Delaware St. 13 vs. Citadel	2 vs. Austin Peay	STEALS	11 by Chaminade	3 by Auburn 3 by Citadel 3 by W. Carolina
26 vs. W. Carolina	11 vs. Delaware St.	PERSONAL FOULS	25 by Ga. Tech, W. Carolina	10 by Memphis

1 Georgia 91,
Western Carolina 72
11/5/19 • Athens, Ga.

WESTERN CAROLINA (0-1)

Player	FGs	3FGs	FTs	Rb	Pf	Pt	A	T	B	S	MP
Dotson	6-11	0-0	5-11	15	5	17	1	1	1	0	29
Halvorsen	0-7	0-7	0-0	2	3	0	2	1	0	1	32
Faulkner	7-19	5-12	2-4	3	4	21	4	4	0	1	32
Gibson	5-14	2-7	0-0	2	5	12	0	1	0	0	29
Steger	6-13	2-4	2-2	9	2	16	1	2	0	0	34
McCray	1-7	0-3	1-1	5	3	3	1	0	0	1	21
Harris	0-0	0-0	0-0	1	0	0	1	1	0	0	6
Cork	1-1	0-0	1-2	0	2	3	1	1	2	0	11
Thomas	0-1	0-1	0-0	1	1	0	0	1	0	0	6
TEAM				3							
Totals	26-73	9-34	11-20	41	25	72	11	12	3	3	200

GEORGIA (1-0)

Player	FGs	3FGs	FTs	Rb	Pf	Pt	A	T	B	S	MP
Gresham	2-5	1-4	0-0	9	1	5	1	1	0	1	25
Crump	4-9	3-8	4-4	5	2	15	1	1	1	0	27
Edwards	7-16	4-7	6-8	9	5	24	3	4	0	4	28
Hammonds	2-12	0-4	3-4	12	3	7	1	1	1	2	30
Ngumezi	2-6	0-2	0-0	2	4	4	1	1	1	0	10
Brown	2-3	0-0	1-4	3	5	5	0	3	1	0	12
Camara	1-3	0-1	0-0	3	1	2	1	3	1	1	15
Fagan	3-3	0-0	0-0	1	1	6	4	0	2	1	15
Wheeler	6-7	0-0	7-8	3	1	19	3	0	0	0	29
Howard	2-2	0-0	0-4	1	3	4	0	0	0	0	9
TEAM				4							
Totals	31-66	8-26	21-32	52	26	91	15	15	7	9	200

Score by Periods	1st	2nd	Total	Deadball	Rebounds	Total
Western Carolina	38	34	72	Western Carolina		5
Georgia	37	54	91	Georgia		4

Officials: Chuck Jones, Rob Rorke, Erroll Lewis. Att: 8,722.

	WCU	UGA
Points in the paint	30	42
Points off turnovers	18	12
2nd chance points	9	17
Bench points	6	36

2 Georgia 95,
The Citadel 86
11/15/19 • Athens, Ga.

THE CITADEL (0-2)

Player	FGs	3FGs	FTs	Rb	Pf	Pt	A	T	B	S	MP
Abee	3-8	2-6	0-0	2	0	8	1	0	0	0	28
Rice	4-10	3-9	0-0	3	3	11	1	1	1	1	31
Batiste	4-7	0-1	0-0	6	4	8	8	3	0	1	30
Harris	5-10	0-2	6-10	11	4	16	5	3	0	0	25
Brown	8-14	4-7	6-8	6	3	26	2	2	0	0	33
Gammoms	1-3	1-2	0-0	1	1	3	1	2	0	0	10
Fitzgibbons	2-3	2-2	0-0	3	1	6	0	5	0	1	13
Spence	1-1	0-0	0-0	0	1	2	0	0	0	0	2
Higgins	1-3	1-2	0-0	1	0	3	1	2	0	0	14
Reed	0-0	0-0	0-0	0	2	0	0	0	0	0	2
Davis	1-2	1-2	0-0	6	4	3	1	4	0	0	12
Webster	0-0	0-0	0-0	0	0	0	0	0	0	0	0
TEAM				4							
Totals	30-61	14-33	12-18	43	23	86	20	22	1	3	200

GEORGIA (2-0)

Player	FGs	3FGs	FTs	Rb	Pf	Pt	A	T	B	S	MP
Gresham	4-6	2-4	3-3	5	1	13	0	1	0	3	26
Crump	5-15	2-11	1-1	3	2	13	2	0	0	3	31
Edwards	10-23	2-9	7-9	5	2	29	4	1	0	3	32
Hammonds	4-8	0-0	2-5	9	1	10	4	1	1	3	26
Ngumezi	3-7	0-1	4-4	5	3	10	0	0	0	0	15
Walton	1-2	1-2	0-0	0	0	3	0	0	0	0	3
Brown	1-2	0-0	0-0	4	2	2	0	3	0	0	16
Camara	1-2	0-1	1-2	1	1	3	0	0	0	0	10
Fagan	0-1	0-0	1-2	0	0	1	0	0	1	0	10
Wheeler	4-6	0-1	2-3	2	4	10	8	2	0	1	22
Howard	0-0	0-0	1-2	0	1	1	0	0	1	0	9
TEAM				2							
Totals	33-72	7-29	22-31	36	17	95	18	8	3	13	200

Score by Periods	1st	2nd	Total	Deadball	Rebounds	Total
The Citadel	40	46	86	The Citadel		3
Georgia	48	47	95	Georgia		3

Officials: Joe Lindsay, R.B. Clyburn, Hunter Allen. Att: 8,052.

	CIT	UGA
Points in the paint	32	46
Points off turnovers	6	28
2nd chance points	7	10
Bench points	17	20

3 Georgia 100,
Delaware State 66
11/15/19 • Athens, Ga.

DELAWARE STATE (0-3)

Player	FGs	3FGs	FTs	Rb	Pf	Pt	A	T	B	S	MP
Peek-Green	1-5	0-1	0-2	3	0	2	0	1	1	0	15
Stansbury	2-5	0-1	1-2	3	4	5	0	2	0	1	26
Lucas	0-1	0-0	2-2	4	4	2	0	2	0	0	19
Bennett	6-12	1-3	0-0	9	3	13	0	3	1	0	30
Crosby	8-16	2-4	4-6	1	1	22	4	4	0	3	33
Singh	2-6	0-4	2-2	1	4	6	0	2	0	0	21
Wiley	0-1	0-0	0-0	1	1	0	1	0	1	0	32
Carter	6-11	3-3	1-2	2	3	16	1	0	0	1	24
TEAM				5							
Totals	25-57	6-16	10-16	29	20	66	6	19	2	5	200

GEORGIA (3-0)

Player	FGs	3FGs	FTs	Rb	Pf	Pt	A	T	B	S	MP
Gresham	2-4	0-0	0-0	4	2	4	5	0	0	2	21
Crump	3-8	3-8	1-2	1	1	10	4	0	0	3	26
Edwards	3-7	0-0	1-2	2	3	6	7	1	0	3	25
Hammonds	11-14	1-2	3-3	14	1	26	2	1	0	0	24
Ngumezi	7-10	1-3	1-4	2	0	16	0	2	2	0	19
Walton	3-3	0-0	0-0	0	2	6	0	0	0	0	7
Brown	2-3	1-2	0-0	1	0	5	0	2	0	2	8
Camara	1-3	1-1	2-3	3	0	5	3	0	0	1	13
Etter	0-1	0-1	0-0	0	0	0	0	0	0	0	2
Fagan	1-3	0-1	1-1	5	0	3	2	0	0	1	14
Wheeler	2-5	0-2	3-6	2	3	7	7	2	0	1	18
Howard	2-3	0-0	0-2	0	3	4	0	2	0	0	9
Peake	3-3	0-0	2-2	4	1	8	0	1	0	0	12
Turnier	0-0	0-0	0-0	0	0	0	0	0	0	0	2
TEAM				2							
Totals	40-67	7-20	13-24	40	16	100	30	11	2	13	200

Score by Periods	1st	2nd	Total	Deadball	Rebounds	Total
Delaware State	30	36	66	Delaware State		2
Georgia	50	50	100	Georgia		6

Officials: Patrick Evans, Jerry Heater, Keith Patterson. Att: 8,167.

	DSU	UGA
Points in the paint	12	28
Points off turnovers	20	56
2nd chance points	6	15
Bench points	22	38

4 Georgia 82,
Georgia Tech 78
11/20/19 • Athens, Ga.

GEORGIA TECH (2-1)

Player	FGs	3FGs	FTs	Rb	Pf	Pt	A	T	B	S	MP
Banks	2-5	0-0	0-4	5	4	4	1	6	6	0	35
Devoe	12-21	5-7	5-7	9	1	34	2	2	0	2	37
Wright	8-15	0-2	2-3	9	4	18	0	1	2	0	27
Alvarado	1-7	0-4	0-0	3	3	2	2	0	0	0	17
Moore	1-2	1-1	0-2	3	5	3	1	3	1	0	31
Phillips	0-0	0-0	0-0	1	0	0	0	0	0	0	0+
Cole	1-2	0-0	2-2	1	2	4	0	0	0	0	10
Parham	3-7	2-4	2-2	3	4	10	2	1	0	1	27
Price	1-3	0-1	1-3	2	1	3	0	2	2	3	16
TEAM				6							
Totals	29-62	8-19	12-23	41	25	78	11	15	11	6	200

GEORGIA (4-0)

Player	FGs	3FGs	FTs	Rb	Pf	Pt	A	T	B	S	MP
Gresham	1-4	0-2	11-13	6	1	13	2	0	0	1	31
Crump	4-9	3-7	0-0	1	1	11	1	2	0	1	26
Edwards	5-15	1-3	7-11	8	1	18	2	3	0	1	31
Hammonds	11-21	2-4	2-3	9	4	26	0	1	0	2	30
Ngumezi	1-5	0-0	1-2	3	3	3	2	0	1	1	19
Brown	0-1	0-0	0-0	1	2	0	0	1	0	0	6
Camara	1-2	0-0	1-2	2	3	3	0	0	0	0	15
Fagan	1-1	0-0	0-0	1	0	2	0	1	0	2	7
Wheeler	2-4	0-0	0-0	2	3	4	4	2	0	0	22
Howard	0-2	0-0	0-0	2	3	0	0	0	0	0	6
Peake	1-1	0-0	0-0	3	2	2	0	1	0	0	7
TEAM				5							
Totals	27-65	6-16	22-31	43	23	82	11	13	1	8	200

Score by Periods	1st	2nd	Total	Deadball	Rebounds	Total
Georgia Tech	27	51	78	Georgia Tech		4
Georgia	35	47	82	Georgia		3

Officials: Bart Lenox, Stevan Anderson, A.J. Desai. Att: 10,205.

	GT	UGA
Points in the paint	36	30
Points off turnovers	17	18
2nd chance points	13	11
Bench points	17	11

5 Dayton 80,
Georgia 61
11/25/19 • Lahaina, Maui

GEORGIA (4-1)

||
||
||

7 Georgia 80, Chaminade 77
11/27/19 • Lahaina, Maui

GEORGIA (5-2)

Player	FGs	3FGs	FTs	Rb	Pf	Pt	A	T	B	S	MP
Gresham Jr.	2-7	0-3	1-2	6	0	5	3	1	0	1	28
Crump	4-9	1-4	0-0	3	0	9	1	1	0	0	20
Edwards	8-17	3-8	5-6	8	1	24	3	5	2	1	31
Hammonds	5-13	0-1	2-2	10	3	12	1	2	0	0	24
Ngumzezi	2-3	0-0	0-0	3	2	4	0	2	0	0	13
Brown	1-2	0-1	0-0	2	2	2	1	1	1	2	9
Camara	2-5	0-0	5-7	5	1	9	1	3	1	0	25
Fagan	1-2	0-0	0-0	2	1	2	0	0	1	0	9
Wheeler	4-6	1-1	0-0	2	1	9	1	3	0	2	30
Howard	0-0	0-0	0-2	1	0	0	0	1	0	0	4
Peake	2-3	0-0	0-0	2	0	4	0	0	0	1	7
TEAM				1							
Totals	31-67	5-18	13-19	45	11	80	11	19	5	7	200

CHAMINADE (2-3)

Player	FGs	3FGs	FTs	Rb	Pf	Pt	A	T	B	S	MP
Young	2-4	2-3	0-0	2	2	6	1	0	0	1	28
Donley	3-5	0-0	0-0	5	3	6	0	3	0	3	31
Arissol	9-18	6-13	0-0	0	1	24	1	2	0	2	32
Cartaino	11-18	0-3	1-3	2	2	23	4	1	1	0	34
Small	6-12	0-0	1-1	7	4	13	8	7	0	2	28
Davenport	1-2	0-0	0-0	1	1	2	2	1	0	0	15
Awet	0-2	0-0	0-0	2	4	0	0	0	1	1	10
Kremer	0-1	0-1	0-0	2	1	0	0	1	0	0	8
Amaral-Arthare	1-3	1-1	0-0	0	0	3	0	0	0	2	14
TEAM				5							
Totals	33-65	9-21	2-4	26	18	77	16	17	2	11	200

Score by Periods

	1st	2nd	Total	Deadball	Rebounds	Total
Georgia	38	42	80	Georgia		4
Chaminade	37	40	77	Chaminade		1

Officials: Patrick Evans, Ray Perone, Shawn Lehigh. Attendance: 2,400.

	UGA	CU
Points in the paint	48	36
Points off turnovers	17	23
2nd chance points	23	8
Bench points	26	5

8 Georgia 95, N.C. Central 59
12/4/19 • Athens, Ga.

N.C. CENTRAL (2-7)

Player	FGs	3FGs	FTs	Rb	Pf	Pt	A	T	B	S	MP
Blount	7-15	2-5	3-3	8	2	19	0	4	0	5	35
Graves	2-10	2-5	0-0	2	1	6	0	1	0	0	24
Clayborne	0-2	0-0	1-2	1	2	1	0	1	1	0	13
Perkins	2-3	0-0	0-0	2	4	4	6	2	0	1	19
Fennell	2-5	0-2	0-0	4	4	4	0	2	0	1	35
Melvin	1-8	0-1	0-2	3	2	2	4	1	0	0	20
Dawkins	0-0	0-0	0-0	0	0	0	0	0	0	0	1
Palmer	0-3	0-1	0-0	0	1	0	0	0	1	1	8
Ayettey	3-5	1-2	0-0	3	3	7	0	1	0	0	17
Keyser	6-15	1-5	3-4	0	1	16	1	2	0	1	28
TEAM				2							
Totals	23-66	6-21	7-11	25	18	59	11	14	2	9	200

GEORGIA (6-2)

Player	FGs	3FGs	FTs	Rb	Pf	Pt	A	T	B	S	MP
Gresham	2-3	0-0	0-0	8	1	4	3	0	0	0	19
Crump	6-12	4-10	0-0	5	2	16	2	2	0	0	29
Edwards	8-15	4-8	1-2	2	0	21	4	1	0	2	26
Hammonds	7-12	1-3	4-4	9	1	19	1	2	1	1	20
Howard	2-3	0-0	0-0	4	0	4	0	4	0	0	15
Walton	0-1	0-1	0-0	1	0	0	0	0	0	0	8
Brown	4-5	0-0	3-4	8	3	11	0	4	0	0	15
Camara	2-5	0-1	2-2	5	1	6	2	2	1	3	19
Etter	0-0	0-0	0-0	1	0	0	0	0	0	0	3
Fagan	1-4	0-0	1-2	2	2	3	1	2	0	0	11
Wheeler	2-6	0-2	0-0	3	2	4	6	2	0	2	25
Peake	3-4	0-0	1-2	4	1	7	0	0	0	0	9
Turnier	0-0	0-0	0-0	0	0	0	0	0	0	0	1
TEAM				2							
Totals	37-70	9-25	12-16	54	13	95	19	16	6	8	200

Score by Periods

	1st	2nd	Total	Deadball	Rebounds	Total
N.C. Central	35	24	59	N.C. Central		2
Georgia	50	45	95	Georgia		3

Officials: Todd Austin, A.J. Desai, Troy Mathis. Attendance: 7,738.

	NCCU	UGA
Points in the paint	26	52
Points off turnovers	18	21
2nd chance points	13	23
Bench points	25	31

9 Arizona State 79, Georgia 59
12/14/19 • Tempe, Ariz.

GEORGIA (6-3)

Player	FGs	3FGs	FTs	Rb	Pf	Pt	A	T	B	S	MP
Gresham	2-6	0-2	0-0	6	2	4	3	1	0	2	18
Crump	2-10	2-9	0-0	2	3	6	0	1	0	1	28
Edwards	5-12	0-5	3-4	4	1	13	2	3	0	2	24
Hammonds	1-9	0-4	2-4	8	3	4	3	4	0	3	25
Howard	0-0	0-0	0-0	1	4	0	0	0	0	0	8
Walton	1-3	0-0	0-0	1	0	2	0	0	0	0	5
Brown	1-2	0-0	1-3	1	2	3	0	3	0	1	10
Camara	0-4	0-1	2-5	5	2	2	0	0	1	0	21
Etter	0-0	0-0	0-0	0	0	0	0	0	0	0	1
Fagan	6-10	0-1	3-3	4	1	15	0	0	0	1	19
Wheeler	4-8	0-1	0-1	4	1	8	4	5	0	1	28
Peake	1-2	0-1	0-0	2	1	2	0	1	0	0	12
Turnier	0-0	0-0	0-0	1	0	0	0	1	0	0	1
TEAM				4							
Totals	23-66	2-24	11-20	43	20	59	12	19	1	11	200

ARIZONA STATE (8-2)

Player	FGs	3FGs	FTs	Rb	Pf	Pt	A	T	B	S	MP
Martin	9-22	3-10	2-2	3	2	23	6	1	0	0	34
Edwards	2-11	1-7	0-0	5	2	5	0	1	0	1	28
Valtonen	0-0	0-0	0-0	3	3	0	0	0	0	0	8
White	7-8	0-0	4-9	17	3	18	1	2	1	0	32
Cherry	2-6	1-3	0-0	3	2	5	0	2	0	0	24
Mitchell	0-0	0-0	0-0	0	0	0	0	0	0	0	1
Christopher	0-0	0-0	0-0	0	0	0	0	0	0	0	1
Lawrence	5-6	0-1	1-5	2	0	11	0	2	0	1	13
House	1-3	0-1	0-0	1	1	2	3	3	0	6	22
Verge Jr.	7-11	1-3	0-0	5	2	15	2	4	0	1	27
Thomas	0-0	0-0	0-0	0	0	0	0	0	0	0	2
Graham	0-0	0-0	0-0	1	3	0	0	2	0	0	8
TEAM				2							
Totals	33-67	6-25	7-16	42	18	79	12	17	1	9	200

Score by Periods

	1st	2nd	Total	Deadball	Rebounds	Total
Georgia	31	28	59	Georgia		5
Arizona State	39	40	79	Arizona State		4

Officials: Chris Rastattar, Mike Reed, Gerry Pollard. Attendance: 9,067.

	UGA	ASU
Points in the paint	38	46
Points off turnovers	15	15
2nd chance points	10	9
Bench points	32	28

10 Georgia 87, SMU 85
12/20/19 • Lahaina, Maui • 20T

SMU (8-2)

Player	FGs	3FGs	FTs	Rb	Pf	Pt	A	T	B	S	MP
Jolly	7-18	1-4	4-9	10	3	19	1	2	0	3	45
Hunt	7-12	2-3	1-1	9	2	17	6	2	0	0	45
Davis	4-16	0-5	2-2	7	1	10	7	2	1	0	45
Mike	10-20	5-12	0-0	12	1	25	2	5	0	3	42
Chargois	2-6	0-3	0-0	3	4	4	2	0	1	3	36
Smith IV	0-2	0-2	0-0	1	0	0	0	0	0	0	6
Bandoumel	1-4	0-3	0-0	2	1	2	1	1	0	0	10
White	0-2	0-0	0-0	2	0	0	0	1	0	0	5
Jasey	3-6	0-0	0-0	4	2	6	0	0	0	0	12
Ray	1-1	0-0	0-0	1	1	2	0	0	0	0	4
TEAM				4							
Totals	35-87	8-32	7-12	55	15	85	19	15	2	9	250

GEORGIA (7-3)

Player	FGs	3FGs	FTs	Rb	Pf	Pt	A	T	B	S	MP
Gresham	2-2	0-0	3-3	3	1	7	0	2	0	1	21
Crump	4-10	4-9	0-0	2	0	12	0	2	0	0	24
Edwards	6-17	2-8	2-2	5	3	16	3	3	1	1	35
Camara	2-4	0-0	0-0	6	3	4	2	3	1	1	35
Hammonds	7-15	3-7	4-7	11	3	21	2	3	2	0	37
Harris	4-8	1-3	0-0	4	1	9	0	1	0	1	17
Brown	2-2	1-1	0-0	1	2	5	0	1	0	0	12
Fagan	2-5	0-1	0-0	4	1	4	1	0	1	0	19
Wheeler	4-9	1-3	0-0	1	4	9	8	3	0	2	34
Howard	0-1	0-0	0-0	2	0	0	0	0	2	0	10
Peake	0-0	0-0	0-0	0	0	0	0	0	0	0	5
TEAM				5							
Totals	33-73	12-32	9-12	44	18	87	16	18	7	6	250

Score by Periods

	1st	2nd	10T	20T	Total	Deadball	Rebounds	Total
SMU	28	40	9	8	85	SMU		1
Georgia	25	43	9	10	87	Georgia		0

Officials: Todd Austin, Chuck Jones, Wil Howard. Attendance: 10,361.

	SMU	UGA
Points in the paint	50	38
Points off turnovers	11	

13 Georgia 65,
No. 9/11 Memphis 62
1/4/20 • Memphis, Tenn.

GEORGIA (10-3)

Player	FGs	3FGs	FTs	Rb	Pf	Pt	A	T	B	S	MP
Gresham	4-8	3-6	1-2	8	2	12	3	0	0	1	33
Crump	0-2	0-0	2-2	1	1	2	1	2	0	1	20
Edwards	4-17	2-5	3-5	5	1	13	4	2	0	0	32
Camara	3-5	2-2	0-0	5	4	8	0	4	1	0	28
Hammonds	7-18	1-5	0-0	12	4	15	2	2	1	3	35
Walton	0-1	0-1	0-0	0	0	0	1	0	0	0	4
Harris	1-1	0-0	0-0	1	2	2	0	1	0	1	7
Brown	1-1	1-1	0-0	0	0	3	0	0	0	0	5
Fagan	0-0	0-0	0-0	0	0	0	0	0	1	0	11
Wheeler	4-8	1-2	1-2	3	1	10	7	3	0	2	23
Peake	0-0	0-0	0-0	0	1	0	0	2	0	0	2
TEAM				4							
Totals	24-61	10-22	7-11	39	16	65	18	16	3	8	200

MEMPHIS (12-2)

Player	FGs	3FGs	FTs	Rb	Pf	Pt	A	T	B	S	MP
Ellis	2-7	2-5	4-5	8	2	10	1	2	0	1	32
Baugh	3-10	0-0	2-4	6	2	8	2	0	0	0	26
Quinones	3-9	1-5	1-2	5	2	8	2	3	1	0	35
Maurice	1-1	1-1	0-0	2	0	3	0	2	0	0	7
Achiuwa	8-16	2-3	2-5	15	2	20	1	3	3	3	38
Harris	0-5	0-4	0-0	0	0	0	0	2	0	0	15
Lomax	4-9	1-1	2-4	4	1	11	4	3	1	5	27
Thomas	1-4	0-3	0-0	1	1	2	0	0	0	0	14
Dandridge	0-0	0-0	0-0	1	0	0	0	0	0	0	2
Hardaway	0-0	0-0	0-0	0	0	0	0	0	0	1	4
TEAM				2							
Totals	22-61	7-22	11-20	44	10	62	10	16	5	10	200

Score by Periods

	1st	2nd	Total	Deadball	Rebounds	Total
Georgia	37	28	65	Georgia		0
Memphis	37	25	62	Memphis		6

Officials: Ron Groover, Patrick Evans, Jason Baker. Attendance: 17,272.

	UGA	UM
Points in the paint	28	28
Points off turnovers	17	22
2nd chance points	11	12
Bench points	15	13

16 Georgia 80,
Tennessee 63
1/15/20 • Athens, Ga.

TENNESSEE (10-6, 2-2)

Player	FGs	3FGs	FTs	Rb	Pf	Pt	A	T	B	S	MP
James	3-9	3-6	2-2	4	2	11	3	1	0	2	31
Fulkerson	2-2	0-0	2-2	4	4	6	2	0	0	0	22
Bowden	5-12	0-5	2-3	3	4	12	1	1	0	1	28
Vescovi	3-7	1-4	0-0	3	1	7	3	2	0	0	25
Pons	4-13	0-5	0-0	8	1	8	1	1	2	0	36
Gaines	1-2	0-1	0-0	1	0	2	0	0	0	0	2
Pember	1-2	1-2	0-0	0	1	3	0	1	0	0	6
Johnson	1-4	1-3	2-2	2	2	5	1	0	0	1	20
Nkamhoua	2-3	0-0	0-0	3	1	4	0	3	1	0	13
Plavsic	2-6	0-0	1-3	3	2	5	0	1	0	0	17
TEAM				3							
Totals	24-60	6-26	9-12	34	18	63	11	10	3	4	200

GEORGIA (11-5, 1-2)

Player	FGs	3FGs	FTs	Rb	Pf	Pt	A	T	B	S	MP
Gresham	3-5	0-2	0-1	7	2	6	2	0	0	3	33
Edwards	7-17	5-10	7-8	6	1	26	3	2	0	0	32
Camara	3-5	0-1	2-4	5	1	8	1	1	1	0	29
Wheeler	2-7	1-1	0-0	2	3	5	4	1	0	1	23
Hammonds	7-10	3-3	4-5	5	2	21	0	2	0	1	25
Harris	2-3	0-1	3-3	2	2	7	1	0	0	1	16
Brown	1-2	0-0	0-0	3	1	2	0	0	0	2	18
Crump	1-6	1-5	0-0	1	1	3	1	1	0	0	15
Fagan	1-2	0-0	0-0	0	0	2	0	2	0	1	9
TEAM				6							
Totals	27-57	10-23	16-21	37	13	80	12	10	3	9	200

Score by Periods

	1st	2nd	Total	Deadball	Rebs.	Total
Tennessee	28	35	63	Tennessee		1
Georgia	47	33	80	Georgia		2

Officials: Don Dailey, Ted Valentine, Owen Shortt. Attendance: 10,313.

	UT	UGA
Points in the paint	28	34
Points off turnovers	6	10
2nd chance points	16	12
Bench points	19	14

14 No. 14/31 Kentucky 78,
Georgia 69
1/7/20 • Athens, Ga.

KENTUCKY (11-3, 2-0)

Player	FGs	3FGs	FTs	Rb	Pf	Pt	A	T	B	S	MP
Hagans	4-12	1-4	4-6	2	3	13	5	2	1	4	36
Maxey	7-15	1-3	2-5	7	2	17	8	2	4	1	39
Richards	8-11	0-0	1-2	7	4	17	0	4	0	0	25
Brooks Jr.	3-4	0-0	0-0	1	1	6	0	2	0	0	14
Montgomery	1-3	0-0	0-1	7	2	2	2	2	0	0	21
Sestina	3-7	1-2	1-3	7	3	8	1	0	0	0	20
Whitney	0-0	0-0	0-0	1	2	0	0	0	1	0	11
Quickley	5-10	3-3	2-3	5	2	15	2	0	0	2	34
TEAM				4							
Totals	31-62	6-12	10-20	41	19	78	18	12	6	7	200

GEORGIA (10-4, 0-1)

Player	FGs	3FGs	FTs	Rb	Pf	Pt	A	T	B	S	MP
Gresham Jr.	0-1	0-0	0-0	3	2	0	1	3	0	0	26
Crump	2-8	1-6	0-0	4	2	5	0	0	0	0	18
Edwards	8-17	3-9	4-5	5	2	23	2	2	2	0	32
Camara	2-4	0-1	1-4	6	3	5	0	0	1	0	32
Hammonds	2-9	1-5	4-5	4	5	9	0	1	0	0	24
Harris	5-7	0-0	0-0	5	2	10	3	2	1	3	20
Brown	2-3	0-1	0-1	1	2	4	0	1	0	1	11
Fagan	2-3	0-0	1-1	1	2	5	1	1	0	1	8
Wheeler	1-5	0-1	6-7	1	1	8	3	4	0	3	22
Howard	0-0	0-0	0-0	2	0	0	1	0	0	0	7
TEAM				3							
Totals	24-57	5-23	16-23	35	21	69	11	14	2	8	200

Score by Periods

	1st	2nd	Total	Deadball	Rebs.	Total
Kentucky	31	47	78	Kentucky		2
Georgia	37	32	69	Georgia		3

Officials: Todd Austin, Byron Jarrett, Owen Shortt. Attendance: 10,523.

	UK	UGA
Points in the paint	48	34
Points off turnovers	21	11
2nd chance points	6	4
Bench points	23	27

17 Mississippi State 91,
Georgia 59
1/18/20 • Starkville, Miss.

GEORGIA (11-6, 1-3)

Player	FGs	3FGs	FTs	Rb	Pf	Pt	A	T	B	S	MP	
Gresham	1-2	0-0	0-0	3	2	2	2	2	3	0	1	21
Edwards	5-16	1-8	8-9	2	3	19	4	1	0	1	34	
Camara	5-9	0-1	0-1	1	4	10	2	1	0	0	26	
Wheeler	1-2	0-0	0-0	1	2	2	1	0	0	2	21	
Hammonds	4-11	2-5	0-0	4	3	10	1	0	2	0	34	
Walton	0-1	0-1	2-2	1	0	2	0	0	0	0	3	
Harris	2-4	0-1	0-0	2	0	4	0	2	0	0	13	
Brown	0-2	0-0	0-0	1	0	0	0	0	0	0	8	
Crump	2-5	0-1	0-0	3	0	4	2	2	0	0	20	
Etter	0-0	0-0	0-0	0	0	0	0	0	0	0	3	
Fagan	1-2	0-0	2-4	2	0	4	0	0	0	0	7	
Howard	1-1	0-0	0-0	0	1	2	0	0	0	0	5	
Peake	0-1	0-1	0-0	0	1	0	0	0	0	0	4	
Turnier	0-0	0-0	0-0	0	0	0	0	0	0	0	1	
TEAM				2								
Totals	22-56	3-18	12-16	22	16	59	12	10	2	4	200	

MISSISSIPPI STATE (11-6, 2-3)

Player	FGs	3FGs	FTs	Rb	Pf	Pt	A	T	B	S	MP
Weatherspoon	6-12	0-3	0-0	4	2	12	8	2	0	2	30
Perry	9-13	0-2	4-6	12	3	22	6	0	0	2	31
Stewart Jr.	0-3	0-3	2-2	1	1	2	1	3	1	2	28
Woodard II	7-9	1-2	2-2	7	3	17	0	1	1	0	27
Ado	2-2	0-0	0-2	6	2	4	1	1	4	0	25
King	1-1	1-1	0-0	0	0	3	0	0	0	0	3
Butts	1-2	0-1	0-0	0	0	2	0	0	0	0	3
Molinar	3-4	0-1	0-0	2	1	6	1	0	0	0	16
Oduro	0-0	0-0	1-2	1	1	1	0	0	0	0	3
Storm	1-1	0-0	0-0	1	0	2	0	0	0	0	2
Feazell	0-0	0-0	0-0	1	0	0	1	0	0	0	4
Carter	6-11	4-7	2-2	1	0	18	3	2	0	0	25
Post	1-2	0-0	0-0	2	2	2	2	0	0	0	3
TEAM				2							
Totals	37-60	6-20	11-16	40	15	91	21	10	6	6	200

Score by Periods

	1st	2nd	Total	Deadball	Rebs.	Total
Georgia	31	28	59	Georgia		3
Mississippi St.	42	49	91	Mississippi St.		1

Officials: Chuck Jones, Steve Anderson, Gerald Williams. Attendance: 6,585.

	UGA	MSU
Points in the paint	34	48
Points off turnovers	12	17
2nd chance points	6	15
Bench points	16	34



O'DONNELL GRESHAM JR.

6-3 • 195 • R-SR.-GRAD. • ST. PAUL, MINN. • TR.-NORTHEASTERN • SPORT MANAGEMENT

SEASON & CAREER HIGHS

SEASON		CAREER
13 vs. Ga. Tech (11/20/19) 13 vs. The Citadel (11/12/19)	POINTS	26 vs. Oakland (12/8/18)
9 vs. W. Carolina (11/5/19)	REBOUNDS	12 vs. Charleston (3/6/18)
5 vs. Delaware St. (11/15/19)	ASSISTS	11 vs. Bucknell (11/18/18)
-	BLOCKS	1 vs. Elon (2/2/418) 1 vs. William & Mary (1/18/19) 1 vs. Cornell (12/2/17) 1 vs. Stanford (11/17/17) 1 vs. Wentworth (11/12/17)
3 vs. Tennessee (1/15/20) 3 vs. Ga. Southern (12/23/19) 3 vs. The Citadel (11/12/19)	STEALS	4 vs. Cornell (12/2/17)
34 vs. SMU (12/20/19)	MINUTES	45 vs. Charleston (3/6/18)
4 vs. Memphis (1/4/20) 4 vs. Austin Peay (12/30/19) 4 vs. The Citadel (11/12/19)	FGs MADE	8 vs. Cornell (12/2/17)
8 vs. Memphis (1/4/20)	FG ATTEMPTS	13 vs. Bucknell (12/5/17)
3 vs. Memphis (1/4/20) 3 vs. Austin Peay (12/30/19)	3FGs MADE	5 vs. Oakland (12/8/18)
6 vs. Memphis (1/4/20)	3FG ATTEMPTS	9 vs. Hofstra (2/2/19)
11 vs. Ga. Tech (11/20/19)	FTs MADE	11 vs. Ga. Tech (11/20/19)
13 vs. Ga. Tech (11/20/19)	FT ATTEMPTS	13 vs. Ga. Tech (11/20/19)

All of Gresham's career highs except FTs and FTAs are from Northeastern.

2019-20 HIGHLIGHTS:

- ◇ Posted his first career highs at Georgia by converting on 11-of-13 trips to the line against Georgia Tech.
- ◇ After making three 3-pointers in the first 11 contests combined, knocked down three 3-pointers in back-to-back outings against Austin Peay and Memphis.
- ◇ Has now scored in double figures 33 times as a collegiate canine – 29 times as a Northeastern Husky and four times as a Bulldog.

CAREER HIGHLIGHTS:

- ◇ **PRIOR TO UGA AT NORTHEASTERN**, started 69 of 90 games in four seasons, including 59 of 67 contests during the 2017-18 and 2018-19 campaigns.
- ◇ Helped the Huskies win the 2018 CAA regular-season and 2019 Tournament titles.
- ◇ Ranks No. 2 all-time in career 3-point pct. for Northeastern at 41.3 percent (143-of-346).
- ◇ **AS A REDSHIRT JUNIOR IN 2018-19**, finished the season ranked among CAA leaders in seven stats – assist-to-TO ratio (No. 3), FT pct. (No. 6), assists (No. 10), steals (No. 10), 3-point pct. (No.

▶ GAME-BY-GAME LINESCORES

Opponent	FGs	3FGs	FTs	OR	DR	RB	PF	PT	A	TO	B	S	MP
W. CAROLINA	* 2-5	1-4	0-0	3	6	9	1	5	1	1	0	1	25
THE CITADEL	* 4-6	2-4	3-3	2	3	5	1	13	0	1	0	3	26
DELAWARE ST.	* 2-4	0-0	0-0	4	0	4	2	4	5	0	0	2	21
GA. TECH	* 1-4	0-2	11-13	2	4	6	1	13	2	0	0	1	31
vs. Dayton	* 3-4	0-1	0-0	1	2	3	1	6	0	2	0	2	20
vs. Michigan St.	* 1-6	0-1	6-6	2	2	4	1	8	2	1	0	2	27
vs. Chaminade	* 2-7	0-3	1-2	2	4	6	0	5	3	1	0	1	28
N.C. CENTRAL	* 2-3	0-0	0-0	3	5	8	1	4	3	0	0	0	19
at Arizona State	* 2-6	0-2	0-0	2	4	6	2	4	3	1	0	2	18
SMU	* 2-2	0-0	3-3	1	2	3	1	7	0	2	0	1	21
GA. SOUTHERN	* 1-3	0-1	0-0	1	3	4	1	2	3	1	0	3	23
AUSTIN PEAY	* 4-7	3-5	0-0	1	3	4	1	11	1	1	0	0	19
at Memphis	* 4-8	3-6	1-2	2	6	8	2	12	3	0	0	1	33
KENTUCKY	* 0-1	0-0	0-0	1	2	3	2	0	1	3	0	0	26
at Auburn	* 2-4	1-1	1-2	2	2	4	2	6	0	1	0	1	19
TENNESSEE	* 3-5	0-2	0-1	1	6	7	2	6	2	0	0	3	33
at Mississippi St.	* 1-2	0-0	0-0	0	3	3	2	2	2	3	0	1	21
at Kentucky													
OLE MISS													
at Missouri													
TEXAS A&M													
at Florida													
ALABAMA													
S. CAROLINA													
at Texas A&M													
AUBURN													
at Vanderbilt													
at S. Carolina													
ARKANSAS													
FLORIDA													
at LSU													

▶ OVERALL CAREER STATISTICS

	GP-GS	MP-Avg.	FGs	Pct.	3FGs	Pct.	FTs	Pct.	O+R=Tot.-Avg.	PF-D	A	TO	BL	ST	Pts.-Avg.
2015-16	19-6	333-17.5	18-56	.321	15-36	.417	19-28	.679	10+31=41-2.2	25-0	24	15	0	11	70-3.7
2016-17	4-4	92-23.0	8-16	.500	7-12	.583	10-11	.909	1+10=11-2.8	11-0	3	4	0	0	33-8.3
2017-18	33-26	915-27.7	91-223	.408	66-153	.431	51-65	.785	14+133=147-4.5	47-1	63	28	5	25	299-9.1
2018-19	34-33	1145-33.7	98-239	.410	55-145	.379	80-98	.816	19+146=165-4.9	53-0	105	43	0	39	331-9.7
2019-20	17-17	411-24.2	36-77	.468	10-32	.313	26-32	.813	30+57=87-5.1	23-0	31	18	0	24	108-6.4
TOTALS	107-86	2896-27.1	251-611	.411	153-378	.405	186-234	.795	74-377=451-4.2	159-1	226	108	5	99	841-7.9

▶ SEC CAREER STATISTICS

	GP-GS	MP-Avg.	FGs	Pct.	3FGs	Pct.	FTs	Pct.	O+R=Tot.-Avg.	PF-D	A	TO	BL	ST	Pts.-Avg.
2019-20	4-4	99-24.8	6-12	.500	1-3	.333	1-3	.333	4+13=17-4.3	8-0	5	7	0	5	14-3.5
TOTALS	4-4	99-24.8	6-12	.500	1-3	.333	1-3	.333	4+13=17-4.3	8-0	5	7	0	5	14-3.5

MISCELLANEOUS STATS

	SEA.	CAR.
DOUBLE-DIGIT POINTS:	4	33
DOUBLE-DIGIT REBOUNDS:	0	5
DOUBLE-DIGIT ASSISTS:	0	1
DOUBLE-DOUBLES:	0	3
20-POINT GAMES:	0	3



1 JAYKWON WALTON

6-7 • 205 • FR. • COLUMBUS, GA. • CARVER-MONTGOMERY (ALA.) HIGH SCHOOL • COMMUNICATION STUDIES

SEASON & CAREER HIGHS

SEASON		CAREER
6 vs. Delaware St. (11/15/19)	POINTS	6 vs. Delaware St. (11/15/19)
1 vs. Arizona St. (12/14/19) 1 vs. N.C. Central (12/4/19)	REBOUNDS	1 vs. Arizona St. (12/14/19) 1 vs. N.C. Central (12/4/19)
1 vs. Dayton (11/25/19)	ASSISTS	1 vs. Dayton (11/25/19)
-	BLOCKS	-
-	STEALS	-
8 vs. Dayton (11/25/19)	MINUTES	8 vs. Dayton (11/25/19)
3 vs. Delaware St. (11/15/19)	FGs MADE	3 vs. Delaware St. (11/15/19)
3 vs. Delaware St. (11/15/19)	FG ATTEMPTS	3 vs. Delaware St. (11/15/19)
1 vs. The Citadel (11/12/19)	3FGs MADE	1 vs. The Citadel (11/12/19)
2 vs. The Citadel (11/12/19)	3FG ATTEMPTS	2 vs. The Citadel (11/12/19)
2 vs. Miss. State (1/18/20) 2 vs. Dayton (11/25/19)	FTs MADE	2 vs. Miss. State (1/18/20) 2 vs. Dayton (11/25/19)
2 vs. Miss. State (1/18/20) 2 vs. Dayton (11/25/19)	FT ATTEMPTS	2 vs. Miss. State (1/18/20) 2 vs. Dayton (11/25/19)

No. 90 by 247Sports.com.

- ◊ A "Super 5" (all-class, all-state) selection by the Alabama Sports Writers Association (ASWA) in both 2018 and 2019.
- ◊ Helped lead the Wolverines to a combined 52-16 record as a junior and a senior, seasons that included winning the 2018 Alabama 5A state tourney and finishing as 2019 runner-up.
- ◊ As a senior, averaged 18.7 points, including six 25-point outings and a season-high of 38.
- ◊ Selected as MVP of the 2018 Alabama Class 5A state tournament after scoring 20 points in a 74-59 win over Paul Bryant High in the championship contest.
- ◊ Named the MVP of the 2018 AHSAA North-South All-Star Game after scoring a game-high 20 points – including 16 in the second half – to lead the South to a 61-57 victory.
- ◊ Coached by Kenneth Lawrence at Northside High School in Columbus, Ga., as a freshman.
- ◊ Averaged 10.6 points, 2.7 rebounds, 2.6 assists and 1.6 steals per game as a freshman, helping the Patriots post an 18-10 record and reach the first round of the Class 5A state tournament.

OVERALL CAREER STATISTICS

	GP-GS	MP-Avg.	FGs	Pct.	3FGs	Pct.	FTs	Pct.	O+R=Tot.-Avg.	PF-D	A	TO	BL	ST	Pts.-Avg.
2019-20	7-0	38-5.4	5-11	.455	1-5	.200	4-4	1.000	0+3=3-0.4	3-0	2	1	0	0	15-2.1
TOTALS	7-0	38-5.4	5-11	.455	1-5	.200	4-4	1.000	0+3=3-0.4	3-0	2	1	0	0	15-2.1

SEC CAREER STATISTICS

	GP-GS	MP-Avg.	FGs	Pct.	3FGs	Pct.	FTs	Pct.	O+R=Tot.-Avg.	PF-D	A	TO	BL	ST	Pts.-Avg.
2019-20	1-0	3-3.0	0-1	.000	0-1	.000	2-2	1.000	0+1=1-1.0	0-0	0	0	0	0	2-2.0
TOTALS	1-0	3-3.0	0-1	.000	0-1	.000	2-2	1.000	0+1=1-1.0	0-0	0	0	0	0	2-2.0

2019-20 HIGHLIGHTS:

- ◊ Was perfect from the field en route to six points in just seven minutes of action against Delaware State.
- ◊ Suffered from concussion like symptoms following a collision in practice last week and missed the last two games. Was expected to return to workouts on Thursday.

CAREER HIGHLIGHTS:

- ◊ **PRIOR TO UGA**, coached by James Jackson at George Washington Carver High in Montgomery, Ala., as a sophomore, junior and senior.
- ◊ Rated a four-star prospect by every major recruiting service and individually tabbed No. 69 by ESPN.com, No. 80 in the 247Sports.com composite, No. 85 by rivals.com and

GAME-BY-GAME LINESCORES

Opponent	FGs	3FGs	FTs	OR	DR	RB	PF	PT	A	TO	B	S	MP
W. CAROLINA	DNP												
THE CITADEL	1-2	1-2	0-0	0	0	0	0	3	0	0	0	0	3
DELAWARE ST.	3-3	0-0	0-0	0	0	0	2	6	0	0	0	0	7
GA. TECH	DNP												
vs. Dayton	0-0	0-0	2-2	0	0	0	1	2	1	1	0	0	8
vs. Michigan St.	DNP												
vs. Chaminade	DNP												
N.C. CENTRAL	0-1	0-1	0-0	0	1	1	0	0	0	0	0	0	8
at Arizona State	1-3	0-0	0-0	0	1	1	0	2	0	0	0	0	5
SMU	DNP												
GA. SOUTHERN	DNP												
AUSTIN PEAY	DNP												
at Memphis	0-1	0-1	0-0	0	0	0	0	0	1	0	0	0	4
KENTUCKY	DNP												
at Auburn	DNP - INJ.												
TENNESSEE	DNP - INJ.												
at Mississippi St.	0-1	0-1	2-2	0	1	1	0	2	0	0	0	0	3
at Kentucky													
OLE MISS													
at Missouri													
TEXAS A&M													
at Florida													
ALABAMA													
S. CAROLINA													
at Texas A&M													
AUBURN													
at Vanderbilt													
at S. Carolina													
ARKANSAS													
FLORIDA													
at LSU													

MISCELLANEOUS STATS

	SEA.	CAR.
DOUBLE-DIGIT POINTS:	0	0
DOUBLE-DIGIT REBOUNDS:	0	0
DOUBLE-DOUBLES:	0	0
20-POINT GAMES:	0	0



2 JORDAN HARRIS

6-5 • 195 • SR. • IRON CITY, GA. • SEMINOLE COUNTY HIGH SCHOOL • SPORT MANAGEMENT

SEASON & CAREER HIGHS

SEASON		CAREER
10 vs. Kentucky (1/7/20)	POINTS	26 vs. Missouri (3/13/19)
5 vs. Kentucky (1/7/20)	REBOUNDS	11 vs. Ole Miss (2/9/19)
3 vs. Kentucky (1/7/20)	ASSISTS	5 vs. Ole Miss (2/23/19) 5 vs. Ga. Tech (12/20/16)
1 vs. Kentucky (1/7/20) 1 vs. Ga. Southern (12/23/19)	BLOCKS	2 vs. S. Carolina (3/9/19) 2 vs. Ole Miss (2/9/19) 2 vs. Alabama (2/6/19) 2 vs. Temple (12/22/17) 2 vs. Ole Miss (1/11/17)
3 vs. Kentucky (1/7/20)	STEALS	4 vs. S. Carolina (2/2/19)
20 vs. Kentucky (1/7/20) 20 vs. Ga. Southern (12/23/19)	MINUTES	38 vs. Florida (3/2/19)
5 vs. Kentucky (1/7/20)	FGs MADE	8 vs. Missouri (3/13/19)
8 vs. SMU (12/20/19)	FG ATTEMPTS	11 vs. Missouri (3/13/19) 11 vs. Ole Miss (2/9/19)
1 vs. Austin Peay (12/30/19) 1 vs. Ga. Southern (12/23/19) 1 vs. SMU (12/20/19)	3FGs MADE	3 vs. Missouri (3/13/19) 3 vs. Mississippi St. (2/20/19)
3 vs. Ga. Southern (12/23/19) 3 vs. SMU (12/20/19)	3FG ATTEMPTS	5 vs. S. Carolina (3/9/19)
3 vs. Tennessee (1/15/20)	FTs MADE	7 vs. Missouri (3/13/19)
3 vs. Tennessee (1/15/20)	FT ATTEMPTS	8 vs. Missouri (3/13/19) 8 vs. Florida (1/19/19)

2019-20 HIGHLIGHTS:

- It was announced prior to the season opener that he would be eligible to compete for the SMU game.
- Showed little signs of any rust in his initial outing of the year against SMU, including a thunderous putback dunk at the first-half buzzer.
- A stat-stuffed linescore against Kentucky included 10 points, five boards, three assists, three steals and a highlight reel block to stop an EJ Montgomery dunk.

CAREER HIGHLIGHTS:

- AS A JUNIOR IN 2018-19**, played in 29 contests, with 13 starts all coming in his final 14 outings.
- Posted 12 double-figure scoring performances, with 10 of those coming in his last 14 games.
- After scoring 204 points in his first two seasons, contributed 226 as a junior.
- Capped his season with a career-high 26 points against Missouri in the SEC Tourney.
- AS A SOPHOMORE IN 2017-18**, logged action in 18 of 33 contests.

GAME-BY-GAME LINESCORES

Opponent	FGs	3FGs	FTs	OR	DR	RB	PF	PT	A	TO	B	S	MP
W. CAROLINA	DNP												
THE CITADEL	DNP												
DELAWARE ST.	DNP												
GA. TECH	DNP												
vs. Dayton	DNP												
vs. Michigan St.	DNP												
vs. Chaminade	DNP												
N.C. CENTRAL	DNP												
at Arizona State	DNP												
SMU	4-8	1-3	0-0	1	3	4	1	9	0	1	0	1	17
GA. SOUTHERN	2-5	1-3	0-0	0	1	1	0	5	2	1	1	0	20
AUSTIN PEAY	2-4	1-2	1-2	2	1	3	2	6	1	2	0	0	14
at Memphis	1-1	0-0	0-0	0	1	1	2	2	0	1	0	1	7
KENTUCKY	5-7	0-0	0-0	1	4	5	2	10	3	2	1	3	20
at Auburn	0-1	0-1	0-1	0	2	2	0	0	0	1	1	0	16
TENNESSEE	2-3	0-1	3-3	0	2	2	2	7	1	0	0	1	16
at Mississippi St.	2-4	0-1	0-0	1	1	2	0	4	0	2	0	0	13
at Kentucky													
OLE MISS													
at Missouri													
TEXAS A&M													
at Florida													
ALABAMA													
S. CAROLINA													
at Texas A&M													
AUBURN													
at Vanderbilt													
at S. Carolina													
ARKANSAS													
FLORIDA													
at LSU													

- AS A FRESHMAN IN 2016-17**, started 12 of 30 games played, including eight of 18 SEC regular-season outings.
- Finished third on the team in assists and fourth in steals.
- PRIOR TO UGA**, coached by Kevin Godwin at Seminole County High, where he was a four-time All-State honoree.
- Tabbed Georgia's 2015 Class 2A Player of the Year by the Atlanta Journal-Constitution (AJC) and the Georgia Sports Writers Association (GSWA) after leading Seminole County's Indians to a 28-3 finish and a state title.
- Poured in 41 points in a 76-71 victory over Crawford County in the 2015 2A state championship game.

OVERALL CAREER STATISTICS

GP-GS	MP-Avg.	FGs	Pct.	3FGs	Pct.	FTs	Pct.	O+R=Tot.-Avg.	PF-D	A	TO	BL	ST	Pts.-Avg.	
2016-17	30-12	494-16.5	46-106	.434	22-49	.449	27-37	.730	7+35=42-1.4	47-2	45	56	6	16	141-4.7
2017-18	18-0	285-15.8	21-52	.404	6-22	.273	15-23	.652	5+32=37-2.1	29-1	15	15	3	8	63-3.5
2018-19	29-13	577-19.9	75-154	.487	22-53	.415	54-64	.844	28+77=105-3.6	56-1	43	52	14	33	226-7.8
2019-20	8-0	123-15.4	18-33	.545	3-11	.273	4-6	.667	5+15=20-2.5	9-0	7	10	3	6	43-5.4
TOTALS	85-25	1479-17.4	160-345	.464	53-135	.393	100-130	.769	45+159=204-2.4	141-4	110	133	26	63	473-5.6

SEC CAREER STATISTICS

GP-GS	MP-Avg.	FGs	Pct.	3FGs	Pct.	FTs	Pct.	O+R=Tot.-Avg.	PF-D	A	TO	BL	ST	Pts.-Avg.	
2016-17	15-8	287-19.1	22-59	.373	10-28	.357	18-23	.783	3+23=26-1.7	31-2	21	33	3	5	72-4.8
2017-18	9-0	179-19.9	12-30	.400	4-16	.250	12-17	.706	3+21=24-2.7	18-1	11	10	0	2	40-4.4
2018-19	17-12	419-24.6	48-108	.444	14-41	.341	41-48	.854	23+51=74-4.4	40-1	31	35	11	24	151-8.9
2019-20	4-0	65-16.3	9-15	.600	0-3	.000	3-4	.750	2+9=11-2.8	4-0	4	5	2	4	21-5.3
TOTALS	45-20	950-21.1	91-212	.429	28-88	.318	74-92	.804	31+104=135-3.0	93-4	67	83	16	35	284-6.3

MISCELLANEOUS STATS

	SEA.	CAR.
DOUBLE-DIGIT POINTS:	1	16
DOUBLE-DIGIT REBOUNDS:	0	1
DOUBLE-DOUBLES:	0	1
20-POINT GAMES:	0	1



3 CHRISTIAN BROWN

6-6 • 215 • FR. • HOPKINS, S.C. • OAK HILL (VA.) ACADEMY • BUSINESS

SEASON & CAREER HIGHS

SEASON		CAREER
11 vs. N.C. Central (12/4/19)	POINTS	11 vs. N.C. Central (12/4/19)
8 vs. N.C. Central (12/4/19)	REBOUNDS	8 vs. N.C. Central (12/4/19)
1 vs. Auburn (1/11/20)	ASSISTS	1 vs. Auburn (1/11/20)
1 vs. Chaminade (1/27/19)		1 vs. Chaminade (1/27/19)
1 vs. Dayton (11/25/19)		1 vs. Dayton (11/25/19)
1 vs. Auburn (1/11/20)	BLOCKS	1 vs. Auburn (1/11/20)
1 vs. Austin Peay (12/30/19)		1 vs. Austin Peay (12/30/19)
1 vs. Ga. Southern (12/23/19)		1 vs. Ga. Southern (12/23/19)
1 vs. W. Carolina (11/5/19)		1 vs. W. Carolina (11/5/19)
2 vs. Tennessee (1/15/20)	STEALS	2 vs. Tennessee (1/15/20)
2 vs. Chaminade (11/27/19)		2 vs. Chaminade (11/27/19)
2 vs. Delaware St. (11/15/19)		2 vs. Delaware St. (11/15/19)
19 vs. Auburn (1/11/20)	MINUTES	19 vs. Auburn (1/11/20)
4 vs. N.C. Central (12/4/19)	FGs MADE	4 vs. N.C. Central (12/4/19)
5 vs. Ga. Southern (12/23/19)	FG ATTEMPTS	5 vs. Ga. Southern (12/23/19)
5 vs. N.C. Central (12/4/19)		5 vs. N.C. Central (12/4/19)
1 vs. SMU (12/20/19)	3FGs MADE	1 vs. SMU (12/20/19)
1 vs. Dayton (11/25/19)		1 vs. Dayton (11/25/19)
1 vs. Delaware St. (11/15/19)		1 vs. Delaware St. (11/15/19)
2 vs. Delaware St. (11/15/19)	3FG ATTEMPTS	2 vs. Delaware St. (11/15/19)
4 vs. Auburn (1/11/20)	FTs MADE	4 vs. Auburn (1/11/20)
4 vs. Austin Peay (12/30/19)		4 vs. Austin Peay (12/30/19)
7 vs. Auburn (1/11/20)	FT ATTEMPTS	7 vs. Auburn (1/11/20)

2019-20 HIGHLIGHTS:

- ◇ Scored 14 points off the bench (5-of-7 FGs) in 15 minutes of action in an exhibition win at Charlotte.
- ◇ Posted his first regular-season, double-digit scoring output in efficient fashion vs. N.C. Central (4-5 FGs & 3-4 FTs)... and flirted with a double-double (8 boards).
- ◇ Double-digit minutes in last eight the last 10 games... after logging 10-plus MP in three of the first seven contests.

CAREER HIGHLIGHTS:

- ◇ **PRIOR TO UGA**, coached by Steve Smith at Oak Hill as a senior where he helped lead the Warriors to a 31-5 record and a runner-up finish in the GEICO Nationals.
- ◇ Ranked as a four-star recruit and one of the nation's top-100 prospects by virtually every scouting service, including No. 64 by both ESPN.com and rivals.com, No. 67 in the 247Sports composite and No. 80 by 247Sports.com.
- ◇ At Oak Hill, averaged 12.4 points, 4.4 rebounds, 1.4 steals, 1.1 assists and 0.9 blocks per game. On the

▶ GAME-BY-GAME LINESCORES

Opponent	FGs	3FGs	FTs	OR	DR	RB	PF	PT	A	TO	B	S	MP
W. CAROLINA	2-3	0-0	1-4	1	2	3	5	5	0	3	1	0	12
THE CITADEL	1-2	0-0	0-0	2	2	4	2	2	0	3	0	0	16
DELAWARE ST.	2-3	1-2	0-0	1	0	1	0	5	0	2	0	2	8
GA. TECH	0-1	0-0	0-0	0	1	1	2	0	0	1	0	0	6
vs. Dayton	1-3	1-1	3-6	1	2	3	3	6	1	3	0	1	15
vs. Michigan St.	1-2	0-1	0-0	0	0	0	0	2	0	1	0	0	7
vs. Chaminade	1-2	0-1	0-0	0	2	2	2	2	1	1	1	2	9
N.C. CENTRAL	4-5	0-0	3-4	3	5	8	3	11	0	4	0	0	15
at Arizona State	1-2	0-0	1-3	1	0	1	2	3	0	3	0	1	10
SMU	2-2	1-1	0-0	0	1	1	2	5	0	1	0	0	12
GA. SOUTHERN	2-5	0-0	2-3	0	2	2	1	6	0	0	1	0	11
AUSTIN PEAY	2-2	0-0	4-6	1	2	3	3	8	0	0	1	0	12
at Memphis	1-1	1-1	0-0	0	0	0	0	3	0	0	0	0	5
KENTUCKY	2-3	0-1	0-1	0	1	1	2	4	0	1	0	1	11
at Auburn	0-1	0-0	4-7	1	3	4	0	4	1	0	1	1	19
TENNESSEE	1-2	0-0	0-0	0	3	3	1	2	0	0	0	2	18
at Mississippi St.	0-2	0-0	0-0	1	0	1	0	0	0	0	0	0	8
at Kentucky													
OLE MISS													
at Missouri													
TEXAS A&M													
at Florida													
ALABAMA													
S. CAROLINA													
at Texas A&M													
AUBURN													
at Vanderbilt													
at S. Carolina													
ARKANSAS													
FLORIDA													
at LSU													

season, shot 55.9 percent from the floor and 77.1 percent from the line.

- ◇ Coached by Caleb Gaither as a junior at Lower Richland High in his hometown of Hopkins.
- ◇ As a junior, averaged 22 points, seven rebounds and three assists for the Diamond Hornets.
- ◇ Coached by Joshua Staley while attending A.C. Flora High as a freshman and sophomore.
- ◇ As a sophomore, averaged 16.3 points and 7.1 rebounds per game en route to earning All-State honors for Class 4A.
- ◇ Helped lead the Falcons to the South Carolina Class 3A state title as a freshman, scoring 15 points in the 2016 state title outing, a 60-50 win over Midland Valley.

▶ OVERALL CAREER STATISTICS

	GP-GS	MP-Avg.	FGs	Pct.	3FGs	Pct.	FTs	Pct.	O+R=Tot.-Avg.	A	TO	BL	ST	PF-D	Pts.-Avg.
2019-20	17-0	194-11.4	23-41	.561	4-8	.500	18-34	.529	12+26=38-2.2	28-1	3	23	5	10	68-4.0
TOTALS	17-0	194-11.4	23-41	.561	4-8	.500	18-34	.529	12+26=38-2.2	28-1	3	23	5	10	68-4.0

▶ SEC CAREER STATISTICS

	GP-GS	MP-Avg.	FGs	Pct.	3FGs	Pct.	FTs	Pct.	O+R=Tot.-Avg.	PF-D	A	TO	BL	ST	Pts.-Avg.
2019-20	4-0	56-14.0	3-8	.375	0-1	.000	4-8	.500	2+7=9-2.3	3-0	1	1	1	4	10-2.5
TOTALS	4-0	56-14.0	3-8	.375	0-1	.000	4-8	.500	2+7=9-2.3	3-0	1	1	1	4	10-2.5

MISCELLANEOUS STATS

	SEA.	CAR.
DOUBLE-DIGIT POINTS:	1	1
DOUBLE-DIGIT REBOUNDS:	0	0
DOUBLE-DOUBLES:	0	0
20-POINT GAMES:	0	0



4 TYREE CRUMP

6-1 • 185 • SR. • BAINBRIDGE, GA. • BAINBRIDGE HIGH SCHOOL • SPORT MANAGEMENT

SEASON & CAREER HIGHS

SEASON		CAREER
16 vs. N.C. Central (12/4/19)	POINTS	25 vs. Texas Southern (12/3/18)
5 vs. N.C. Central (12/4/19) 5 vs. W. Carolina (11/5/19)	REBOUNDS	6 vs. Clemson (11/20/18)
4 vs. Austin Peay (12/30/19) 4 vs. Delaware St. (11/15/19)	ASSISTS	5 vs. Texas (1/26/19) 5 vs. Florida (2/14/18)
1 vs. W. Carolina (11/5/19)	BLOCKS	1 vs. W. Carolina (11/5/19) 1 vs. Ga. State (11/21/18) 1 vs. Mississippi St. (2/3/18) 1 vs. USC Upstate (11/14/17)
3 vs. Delaware St. (11/15/19) 3 vs. The Citadel (11/12/19)	STEALS	3 vs. Delaware St. (11/15/19) 3 vs. The Citadel (11/12/19)
31 vs. The Citadel (11/12/19)	MINUTES	32 vs. Texas (1/26/19)
6 vs. N.C. Central (12/4/19)	FGs MADE	8 vs. Texas Southern (12/3/18)
15 vs. The Citadel (11/12/19)	FG ATTEMPTS	15 vs. The Citadel (11/12/19)
4 vs. SMU (12/20/19) 4 vs. N.C. Central (12/4/19)	3FGs MADE	6 vs. Texas (1/26/19)
11 vs. The Citadel (11/12/19)	3FG ATTEMPTS	11 vs. The Citadel (11/12/19) 11 vs. Texas A&M (2/12/19) 11 vs. Arkansas (1/29/19)
4 vs. W. Carolina (11/5/19)	FTs MADE	6 vs. Arizona St. (12/15/18) 6 vs. Sam Houston St. (11/16/18) 6 vs. Morehouse (11/30/16)
4 vs. W. Carolina (11/5/19)	FT ATTEMPTS	7 vs. Arizona St. (12/15/18) 7 vs. Tennessee (2/17/18)

2019-20 HIGHLIGHTS:

- ◇ Notched a career-high three steals in back-to-back outings against The Citadel and Delaware State.
- ◇ Only Bulldog in double digits in the first four games.
- ◇ Of his made FGs, 67.4 percent (29-of-43) have come from behind the 3-point arc. For his career, 156 of 228 made FGs (68.4 percent) at 3s.
- ◇ Among UGA's career leaders in 3-pointers, currently ranks No. 11 in makes (16 from No. 10) and No. 9 in takes (26 from No. 8).

CAREER HIGHLIGHTS:

- ◇ **AS A JUNIOR IN 2018-19**, one of four Bulldogs to see action in all 32 games.
- ◇ Continued his steady progression of increased offensive production...from 3.5 ppg as a freshman to 6.5 ppg as a sophomore and to 9.1 ppg as a junior.
- ◇ **AS A SOPHOMORE IN 2017-18**, played in 31 of 33 games, including a pair of starts at Mississippi State and Vanderbilt.
- ◇ Scored in double figures six times, with five of those coming against SEC opponents.

▶ GAME-BY-GAME LINESCORES

Opponent	FGs	3FGs	FTs	OR	DR	RB	PF	PT	A	TO	B	S	MP
W. CAROLINA	* 4-9	3-8	4-4	0	5	5	2	15	1	1	1	0	27
THE CITADEL	* 5-15	2-11	1-1	0	3	3	2	13	2	0	0	3	31
DELAWARE ST.	* 3-8	3-8	1-2	0	1	1	1	10	4	0	0	3	26
GA. TECH	* 4-9	3-7	0-0	0	1	1	1	11	1	2	0	1	26
vs. Dayton	* 0-3	0-3	0-0	0	1	1	1	0	1	2	0	0	23
vs. Michigan St.	* 2-5	2-5	1-2	1	3	4	0	7	2	0	0	0	25
vs. Chaminade	* 4-9	1-4	0-0	2	1	3	0	9	1	1	0	0	20
N.C. CENTRAL	* 6-12	4-10	0-0	1	4	5	2	16	2	2	0	0	29
at Arizona State	* 2-10	2-9	0-0	0	2	2	3	6	0	1	0	1	28
SMU	* 4-10	4-9	0-0	0	2	2	0	12	0	2	0	0	24
GA. SOUTHERN	* 1-7	1-7	0-0	0	2	2	1	3	1	0	0	0	24
AUSTIN PEAY	* 3-7	2-5	0-0	0	3	3	2	8	4	3	0	0	23
at Memphis	* 0-2	0-0	2-2	0	1	1	1	2	1	2	0	1	20
KENTUCKY	* 2-8	1-6	0-0	0	4	4	2	5	0	0	0	0	18
at Auburn	0-2	0-1	0-0	0	1	1	1	0	1	1	0	0	17
TENNESSEE	1-6	1-5	0-0	0	1	1	1	3	1	1	0	0	15
at Mississippi St.	2-5	0-1	0-0	1	2	3	0	4	2	2	0	0	20
at Kentucky													
OLE MISS													
at Missouri													
TEXAS A&M													
at Florida													
ALABAMA													
S. CAROLINA													
at Texas A&M													
AUBURN													
at Vanderbilt													
at S. Carolina													
ARKANSAS													
FLORIDA													
at LSU													

- ◇ Exploded for what was then a career-high 17 points in upset victory over No. 21 Saint Mary's in the Wooden Legacy. Scored all of those in second half and OT when he was 6-of-10 on FGs and 4-of-6 on 3-pointers.
- ◇ **AS A FRESHMAN IN 2016-17**, selected as UGA's 6th Man of the Year as chosen in voting of staff and teammates.
- ◇ **PRIOR TO UGA**, coached by Rickey McCullough at Bainbridge High School, where he was a three-time All-State performer for the Bearcats.
- ◇ Tabbed second-team All-Georgia – all-classification – by USA Today as both a junior and a senior.
- ◇ Finished his four-year prep career at Bainbridge with 2,209 points, 469 rebounds, 271 assists and 192 steals.

▶ OVERALL CAREER STATISTICS

GP-GS	MP-Avg.	FGs	Pct.	3FGs	Pct.	FTs	Pct.	O+R=Tot.-Avg.	PF-D	A	TO	BL	ST	Pts.-Avg.	
2016-17	29-1	207-7.1	33-95	.347	19-58	.328	16-18	.889	3+16=19-0.7	10-0	13	14	0	3	101-3.5
2017-18	31-2	460-14.8	61-175	.349	44-133	.331	34-45	.756	0+37=37-1.2	24-0	39	37	2	12	200-6.5
2018-19	32-4	650-20.3	91-243	.374	64-184	.348	46-59	.780	6+49=55-1.7	46-0	47	50	1	12	292-9.1
2019-20	17-14	396-23.3	43-127	.339	29-99	.293	9-11	.818	5+37=42-2.5	20-0	24	20	1	9	124-7.3
TOTALS	109-21	1713-15.7	228-640	.356	156-474	.329	105-133	.789	14+139=153-1.4	100-0	123	121	4	36	717-6.6

▶ SEC CAREER STATISTICS

GP-GS	MP-Avg.	FGs	Pct.	3FGs	Pct.	FTs	Pct.	O+R=Tot.-Avg.	PF-D	A	TO	BL	ST	Pts.-Avg.	
2016-17	15-1	97-6.5	19-46	.413	14-33	.424	7-8	.875	0+12=12-0.8	7-0	7	6	0	0	59-3.9
2017-18	17-2	237-13.9	30-85	.353	23-67	.343	17-25	.680	0+19=19-1.1	15-0	20	20	1	4	100-5.9
2018-19	18-2	355-19.7	45-142	.317	30-105	.286	17-22	.773	5+17=22-1.2	31-0	20	23	0	3	137-7.6
2019-20	4-1	70-17.5	5-21	.238	2-13	.154	0-0	.000	1+8=9-2.3	4-0	4	4	0	0	12-3.0
TOTALS	54-6	759-14.1	99-294	.337	69-218	.317	41-55	.745	6+56=62-1.1	57-0	51	53	1	7	308-5.7

MISCELLANEOUS STATS

	SEA.	CAR.
DOUBLE-DIGIT POINTS:	6	27
DOUBLE-DIGIT REBOUNDS:	0	0
DOUBLE-DOUBLES:	0	0
20-POINT GAMES:	0	2



5 ANTHONY EDWARDS

6-5 • 225 • FR. • ATLANTA, GA. • HOLY SPIRIT PREP • MARKETING

SEASON & CAREER HIGHS

SEASON		CAREER
37 vs. Michigan St. (11/26/19)	POINTS	37 vs. Michigan St. (11/26/19)
9 vs. W. Carolina (11/5/19)	REBOUNDS	9 vs. W. Carolina (11/5/19)
7 vs. Delaware St. (11/15/19)	ASSISTS	7 vs. Delaware St. (11/15/19)
3 vs. Michigan St. (11/26/19)	BLOCKS	3 vs. Michigan St. (11/26/19)
4 vs. Michigan St. (11/26/19) 4 vs. W. Carolina (11/5/19)	STEALS	4 vs. Michigan St. (11/26/19) 4 vs. W. Carolina (11/5/19)
38 vs. Michigan St. (11/26/19)	MINUTES	38 vs. Michigan St. (11/26/19)
11 vs. Michigan St. (11/26/19)	FGs MADE	11 vs. Michigan St. (11/26/19)
26 vs. Michigan St. (11/26/19)	FG ATTEMPTS	26 vs. Michigan St. (11/26/19)
7 vs. Michigan St. (11/26/19)	3FGs MADE	7 vs. Michigan St. (11/26/19)
16 vs. Michigan St. (11/26/19)	3FG ATTEMPTS	16 vs. Michigan St. (11/26/19)
8 vs. Miss. State (1/18/20) 8 vs. Michigan St. (11/26/19)	FTs MADE	8 vs. Miss. State (1/18/20) 8 vs. Michigan St. (11/26/19)
11 vs. Ga. Tech (11/20/19)	FT ATTEMPTS	11 vs. Ga. Tech (11/20/19)

2019-20 HIGHLIGHTS:

- ◇ Tabbed preseason All-America by at least four news entities – Sporting News, CBS Sports, Jon Rothstein and The Athletic.
- ◇ Voted preseason first-team All-SEC in balloting of both coaches and media.
- ◇ His 24 points against Western Carolina was the second-most ever by a Bulldog freshman in their debut and the most since Dominique Wilkins' 26 in 1979.
- ◇ Scored the most points ever (53) by a Bulldog freshman in their first two game, bettering Wilkins' mark (47).
- ◇ Exploded for 37 points against No. 3 Michigan State, the No. 11 effort on Georgia's all-time single-game scoring list and the most by a Bulldog freshman since Jacky Dorsey's 41 versus

▶ GAME-BY-GAME LINESCORES

Opponent	FGs	3FGs	FTs	OR	DR	RB	PF	PT	A	TO	B	S	MP
W. CAROLINA	* 7-16	4-7	6-8	2	7	9	5	24	3	4	0	4	28
THE CITADEL	* 10-23	2-9	7-9	1	4	5	2	29	4	1	0	3	32
DELAWARE ST.	* 3-7	0-0	0-1	0	2	2	3	6	7	1	0	3	25
GA. TECH	* 5-15	1-3	7-11	1	7	8	1	18	2	3	0	1	31
vs. Dayton	* 2-10	0-5	2-3	0	3	3	2	6	0	3	1	0	28
vs. Michigan St.	* 11-26	7-16	8-8	0	6	6	2	37	2	5	3	4	38
vs. Chaminade	* 8-17	3-8	5-6	2	6	8	1	24	3	5	2	1	31
N.C. CENTRAL	* 8-15	4-8	1-2	0	2	2	0	21	4	1	0	2	26
at Arizona State	* 5-12	0-5	3-4	0	4	4	1	13	2	3	0	2	24
SMU	* 6-17	2-8	2-2	0	5	5	3	16	3	3	1	1	35
GA. SOUTHERN	* 10-20	2-8	1-2	1	2	3	3	23	4	1	0	0	25
AUSTIN PEAY	* 4-8	0-3	1-1	0	4	4	0	9	4	1	1	0	28
at Memphis	* 4-17	2-5	3-5	1	4	5	1	13	4	2	0	0	32
KENTUCKY	* 8-17	3-9	4-5	1	4	5	2	23	2	2	0	0	32
at Auburn	* 6-15	2-9	4-11	2	1	3	3	18	3	3	0	0	30
TENNESSEE	* 7-17	5-10	7-8	0	6	6	1	26	3	2	0	0	32
at Mississippi St.	* 5-16	1-8	8-9	0	2	2	3	19	4	1	0	1	34
at Kentucky													
OLE MISS													
at Missouri													
TEXAS A&M													
at Florida													
ALABAMA													
S. CAROLINA													
at Texas A&M													
AUBURN													
at Vanderbilt													
at S. Carolina													
ARKANSAS													
FLORIDA													
at LSU													

LSU on Jan. 20, 1975.

- ◇ Popped for 24 points against Chaminade, including game-winning 3-pointer with .6 left.
- ◇ Named to All-Tournament team at Maui Jim Maui Invitational after averaging 22.3 ppg.
- ◇ Tabbed National Freshman of the Week by CBSSports.com and SEC Freshman of the Week on Dec. 2 for his three performances in Maui.
- ◇ Named second-team mid-season All-America by The Sporting News, the only SEC player on the outlet's three-team ledger featuring 15 total players.
- ◇ The nation's leading freshman in scoring (19.1 ppg) and the only one ranked in the top 50.

CAREER HIGHLIGHTS:

- ◇ **PRIOR TO UGA**, coached by Ty Anderson at Holy Spirit, where he was named first-team All-USA by USA Today in 2019.
- ◇ A five-star recruit individually rated as the nation's No. 1 prospect by 247Sports.com, No. 2 in the 247Sports.com composite, No. 3 by rivals.com and No. 4 by ESPN.com.
- ◇ Georgia's highest rated recruit in the internet age. Current L.A. Laker Kentavious Caldwell-Pope, No. 12 in 2011, was the highest ranked prospect in the 247Sports.com composite to play at UGA.

◇ Averaged 16.5 points while shooting

▶ OVERALL CAREER STATISTICS

	GP-GS	MP-Avg.	FGs	Pct.	3FGs	Pct.	FTs	Pct.	O+R=Tot.-Avg.	PF-D	A	TO	BL	ST	Pts.-Avg.
2019-20	17-17	511-30.1	109-268	.407	38-121	.314	69-95	.726	11+69=80-4.7	33-1	54	41	8	22	325-19.1
TOTALS	17-17	511-30.1	109-268	.407	38-121	.314	69-95	.726	11+69=80-4.7	33-1	54	41	8	22	325-19.1

▶ SEC CAREER STATISTICS

	GP-GS	MP-Avg.	FGs	Pct.	3FGs	Pct.	FTs	Pct.	O+R=Tot.-Avg.	PF-D	A	TO	BL	ST	Pts.-Avg.
2019-20	4-4	128-32.0	26-65	.400	11-36	.306	23-33	.697	3+13=16-4.0	9-0	12	8	0	1	86-21.5
TOTALS	4-4	128-32.0	26-65	.400	11-36	.306	23-33	.697	3+13=16-4.0	9-0	12	8	0	1	86-21.5

MISCELLANEOUS STATS

	SEA.	CAR.
DOUBLE-DIGIT POINTS:	14	14
DOUBLE-DIGIT REBOUNDS:	0	0
DOUBLE-DOUBLES:	0	0
20-POINT GAMES:	8	8
30-POINT GAMES:	1	1



10 TOUMANI CAMARA

6-8 • 220 • FR. • BRUSSELS, BELGIUM • CHAMINADE-MADONNA (FLA.) PREP • SPORT MANAGEMENT

SEASON & CAREER HIGHS

SEASON		CAREER
16 vs. Ga. Southern (12/23/19)	POINTS	16 vs. Ga. Southern (12/23/19)
9 vs. Austin Peay (12/30/19)	REBOUNDS	9 vs. Austin Peay (12/30/19)
3 vs. Delaware St. (11/15/19)	ASSISTS	3 vs. Delaware St. (11/15/19)
11 Times, last vs. Tennessee (1/15/20)	BLOCKS	11 Times, last vs. Tennessee (1/15/20)
3 vs. N.C. Central (12/4/19)	STEALS	3 vs. N.C. Central (12/4/19)
34 vs. SMU (12/20/19)	MINUTES	34 vs. SMU (12/20/19)
8 vs. Ga. Southern (12/23/19)	FGs MADE	8 vs. Ga. Southern (12/23/19)
9 vs. Miss. State (1/18/20) 9 vs. Austin Peay (12/30/19)	FG ATTEMPTS	9 vs. Miss. State (1/18/20) 9 vs. Austin Peay (12/30/19)
2 vs. Memphis (1/4/20)	3FGs MADE	2 vs. Memphis (1/4/20)
2 vs. Memphis (1/4/20)	3FG ATTEMPTS	2 vs. Memphis (1/4/20)
5 vs. Chaminade (11/27/19)	FTs MADE	5 vs. Chaminade (11/27/19)
7 vs. Chaminade (11/27/19)	FT ATTEMPTS	7 vs. Chaminade (11/27/19)

2019-20 HIGHLIGHTS:

- ◇ Started both exhibition games.
- ◇ Chipped in nicely in Maui, averaging 6.7 ppg and 3.7 rpg while shooting 58.3 percent from the floor.
- ◇ Earned his first career start against SMU. Became the third member of UGA's celebrated freshman class to start this season, joining Anthony Edwards and Rodney Howard.
- ◇ Perfect from the field en route to a career-high 16 points against Georgia Southern. In the process: 1) the first UGA player to be perfect on FGs while attempting at least eight shots since Jonas Hayes vs. Florida A&M on Dec. 2, 2003 and 2) just the fourth player from a Power 5 conference this season to make every FG while putting up at least eight FGAs.

▶ GAME-BY-GAME LINESCORES

Opponent	FGs	3FGs	FTs	OR	DR	RB	PF	PT	A	TO	B	S	MP
W. CAROLINA	1-3	0-1	0-0	1	2	3	1	2	1	3	1	1	15
THE CITADEL	1-2	0-1	1-2	1	0	1	1	3	0	0	0	0	10
DELAWARE ST.	1-3	1-1	2-3	1	2	3	0	5	3	0	0	1	13
GA. TECH	1-2	0-0	1-2	1	1	2	3	3	0	0	0	0	15
vs. Dayton	3-5	0-1	1-2	1	1	2	4	7	0	1	0	2	13
vs. Michigan St.	2-2	0-0	0-0	1	3	4	3	4	0	0	0	0	13
vs. Chaminade	2-5	0-0	5-7	4	1	5	1	9	1	3	1	0	25
N.C. CENTRAL	2-5	0-1	2-2	3	2	5	1	6	2	2	1	3	19
at Arizona State	0-4	0-1	2-5	2	3	5	2	2	0	0	1	0	21
SMU	* 2-4	0-0	0-0	2	4	6	3	4	2	3	1	1	35
GA. SOUTHERN	* 8-8	0-0	0-0	1	6	7	2	16	1	0	1	2	32
AUSTIN PEAY	* 4-9	0-2	0-0	1	8	9	1	8	1	3	1	1	24
at Memphis	* 3-5	2-2	0-0	1	4	5	4	8	0	4	1	0	28
KENTUCKY	* 2-4	0-1	1-4	0	6	6	3	5	0	0	1	0	32
at Auburn	* 2-5	0-0	1-2	3	2	5	5	5	0	2	1	1	22
TENNESSEE	* 3-5	0-1	2-4	2	3	5	1	8	1	1	1	0	29
at Mississippi St.	* 5-9	0-1	0-1	1	0	1	4	10	2	1	0	0	26
at Kentucky													
OLE MISS													
at Missouri													
TEXAS A&M													
at Florida													
ALABAMA													
S. CAROLINA													
at Texas A&M													
AUBURN													
at Vanderbilt													
at S. Carolina													
ARKANSAS													
FLORIDA													
at LSU													

- ◇ Significant uptick in minutes and contributions...from 13.2 mpg, 4.0 ppg, 2.5 rpg in first six contests of the season to 26.6 mpg, 7.4 ppg and 5.4 rpg since then.
- ◇ Georgia's second-leading rebounder and third-leading scorer over the last 11 games.

CAREER HIGHLIGHTS:

- ◇ **PRIOR TO UGA**, coached by Andre Torres for two seasons at Chaminade-Madonna, where he was named first-team All-State for Class 5A by the Florida Association of Basketball Coaches as a senior.
- ◇ A consensus four-star recruit and individual ranked among the nation's top prospects as No. 97 in the 247Sports.com composite and No. 98 by ESPN.com. Exploded on the national scene in the summer of 2018, going from unranked to a consensus top-150 prospect...and continued to eventually ascend into the top 100.
- ◇ As a senior, averaged a double-double of 24.3 points and 10.4 boards, as well as 2.6 assists, 1.8 steals and 1.4 blocks per game for the Lions.
- ◇ Helped Belgium finish seventh at the 2016 U16 European Championships, going 4-1 in group play before losing to Slovenia, 83-81, in the quarterfinals.

▶ OVERALL CAREER STATISTICS

	GP-GS	MP-Avg.	FGs	Pct.	3FGs	Pct.	FTs	Pct.	O+R=Tot.-Avg.	PF-D	A	TO	BL	ST	Pts.-Avg.
2019-20	17-8	372-21.9	42-80	.525	3-13	.231	18-34	.529	26+48=74-4.4	39-1	14	23	11	12	105-6.2
TOTALS	17-8	372-21.9	42-80	.525	3-13	.231	18-34	.529	26+48=74-4.4	39-1	14	23	11	12	105-6.2

▶ SEC CAREER STATISTICS

	GP-GS	MP-Avg.	FGs	Pct.	3FGs	Pct.	FTs	Pct.	O+R=Tot.-Avg.	PF-D	A	TO	BL	ST	Pts.-Avg.
2019-20	4-4	109-27.3	12-23	.522	0-3	.000	4-11	.364	6+11=17-4.3	13-1	3	4	3	1	28-7.0
TOTALS	4-4	109-27.3	12-23	.522	0-3	.000	4-11	.364	6+11=17-4.3	13-1	3	4	3	1	28-7.0

MISCELLANEOUS STATS

	SEA.	CAR.
DOUBLE-DIGIT POINTS:	2	2
DOUBLE-DIGIT REBOUNDS:	0	0
DOUBLE-DOUBLES:	0	0
20-POINT GAMES:	0	0



11 JAXON LETTER

6-4 • 205 • FR. • WOODSTOCK, GA. • ETOWAH HIGH SCHOOL • FINANCE

SEASON & CAREER HIGHS

SEASON		CAREER
-	POINTS	-
1 vs. N.C. Central (12/4/19)	REBOUNDS	1 vs. N.C. Central (12/4/19)
-	ASSISTS	-
-	BLOCKS	-
1 vs. Dayton (11/25/19)	STEALS	1 vs. Dayton (11/25/19)
3 vs. Miss. State (1/18/20)	MINUTES	3 vs. Miss. State (1/18/20)
3 vs. Austin Peay (12/30/19)		3 vs. Austin Peay (12/30/19)
3 vs. N.C. Central (12/4/19)		3 vs. N.C. Central (12/4/19)
-	FGs MADE	-
1 vs. Delaware St. (11/15/19)	FG ATTEMPTS	1 vs. Delaware St. (11/15/19)
-	3FGs MADE	-
1 vs. Delaware St. (11/15/19)	3FG ATTEMPTS	1 vs. Delaware St. (11/15/19)
-	FTs MADE	-
-	FT ATTEMPTS	-

2019-20 HIGHLIGHTS:

- ◇ Logged his first regular-season action in the closing moments of the Delaware State game.
- ◇ Grabbed a steal against Dayton in the Maui Jim Maui Invitational.

CAREER HIGHLIGHTS:

- ◇ **PRIOR TO UGA**, coached by Jason Dasinger as a junior and senior at Etowah and by Allen Whitehart during his sophomore season.
- ◇ Named All-State by the Atlanta Journal-Constitution in both 2018 and 2019, earning second-team honors as a junior and honorable mention status as a senior.
- ◇ Helped lead Etowah to three consecutive Region titles.
- ◇ Named both Cherokee Tribune Player of the Year and Region Player of the Year in

both 2018 and 2019.

- ◇ Scored 1,505 points in his career at Etowah, one of the top-5 point tallies in school history.
- ◇ Also tabbed first-team All-Region and All-County in 2017, 2018 and 2019.
- ◇ Named team MVP of the 2018 GACA All-Star game after recording 23 points, three rebounds, three assists and three steals for the South in a 118-106 victory.
- ◇ As a senior, averaged 21.3 points, 6.7 rebounds, 3.5 assists, 3.2 steals and 1.8 charges per game for the Eagles, who finished 18-10.

▶ GAME-BY-GAME LINESCORES

Opponent	FGs	3FGs	FTs	OR	DR	RB	PF	PT	A	TO	B	S	MP
W. CAROLINA	DNP												
THE CITADEL	DNP												
DELAWARE ST.	0-1	0-1	0-0	0	0	0	0	0	0	0	0	0	2
GA. TECH	DNP												
vs. Dayton	0-0	0-0	0-0	0	0	0	0	0	0	0	0	1	2
vs. Michigan St.	DNP												
vs. Chaminade	DNP												
N.C. CENTRAL	0-0	0-0	0-0	0	1	1	0	0	0	0	0	0	3
at Arizona State	0-0	0-0	0-0	0	0	0	0	0	0	0	0	0	1
SMU	DNP												
GA. SOUTHERN	DNP												
AUSTIN PEAY	0-0	0-0	0-0	0	0	0	1	0	0	0	0	0	3
at Memphis	DNP												
KENTUCKY	DNP												
at Auburn	0-0	0-0	0-0	0	0	0	0	0	0	0	0	0	1
TENNESSEE	DNP												
at Mississippi St.	0-0	0-0	0-0	0	0	0	0	0	0	0	0	0	3
at Kentucky	DNP												
OLE MISS	DNP												
at Missouri	DNP												
TEXAS A&M	DNP												
at Florida	DNP												
ALABAMA	DNP												
S. CAROLINA	DNP												
at Texas A&M	DNP												
AUBURN	DNP												
at Vanderbilt	DNP												
at S. Carolina	DNP												
ARKANSAS	DNP												
FLORIDA	DNP												
at LSU	DNP												

▶ OVERALL CAREER STATISTICS

	GP-GS	MP-Avg.	FGs	Pct.	3FGs	Pct.	FTs	Pct.	O+R=Tot.-Avg.	PF-D	A	TO	BL	ST	Pts.-Avg.
2019-20	7-0	15-2.1	0-1	.000	0-1	.000	0-0	.000	0+1=1-0.1	1-0	0	0	0	1	0-0.0
TOTALS	7-0	15-2.1	0-1	.000	0-1	.000	0-0	.000	0+1=1-0.1	1-0	0	0	0	1	0-0.0

▶ SEC CAREER STATISTICS

	GP-GS	MP-Avg.	FGs	Pct.	3FGs	Pct.	FTs	Pct.	O+R=Tot.-Avg.	PF-D	A	TO	BL	ST	Pts.-Avg.
2019-20	2-0	4-2.0	0-0	.000	0-0	.000	0-0	.000	0+0=0-0.0	0-0	0	0	0	0	0-0.0
TOTALS	2-0	4-2.0	0-0	.000	0-0	.000	0-0	.000	0+0=0-0.0	0-0	0	0	0	0	0-0.0

MISCELLANEOUS STATS

	SEA.	CAR.
DOUBLE-DIGIT POINTS:	0	0
DOUBLE-DIGIT REBOUNDS:	0	0
DOUBLE-DOUBLES:	0	0
20-POINT GAMES:	0	0



14 TYE FAGAN

6-3 • 185 • SOPH. • LOGTOWN, GA. • UPSON-LEE HIGH SCHOOL • EXERCISE & SPORT SCIENCE

SEASON & CAREER HIGHS

SEASON		CAREER
15 vs. Arizona St. (12/14/19)	POINTS	15 vs. Arizona St. (12/14/19)
5 vs. Delaware St. (11/15/19)	REBOUNDS	6 vs. Texas Southern (12/3/18)
4 vs. W. Carolina (11/5/19)	ASSISTS	4 vs. W. Carolina (11/5/19) 4 vs. Texas Southern (12/3/18) 4 vs. Savannah St. (11/9/18)
2 vs. W. Carolina (11/5/19)	BLOCKS	2 vs. W. Carolina (11/5/19)
2 vs. Auburn (1/11/20) 2 vs. Ga. Tech (11/20/19)	STEALS	2 vs. Auburn (1/11/20) 2 vs. Ga. Tech (11/20/19)
19 vs. Arizona St. (12/14/19)	MINUTES	36 vs. Illinois St. (11/19/18)
6 vs. Arizona St. (12/14/19)	FGs MADE	6 vs. Arizona St. (12/14/19)
10 vs. Arizona St. (12/14/19)	FG ATTEMPTS	10 vs. Arizona St. (12/14/19)
1 vs. Dayton (11/25/19)	3FGs MADE	1 vs. Dayton (11/25/19) 1 vs. Florida (3/2/19) 1 vs. Clemson (11/20/18) 1 vs. Sam Houston St. (11/16/18)
2 vs. Auburn (1/11/20)	3FG ATTEMPTS	2 vs. Auburn (1/11/20) 2 vs. Ga. State (11/21/8) 2 vs. Clemson (11/20/18)
3 vs. Auburn (1/11/20) 3 vs. Arizona St. (12/14/19)	FTs MADE	4 vs. Temple (11/13/18)
5 vs. Auburn (1/11/20)	FT ATTEMPTS	5 vs. Auburn (1/11/20)

2019-20 HIGHLIGHTS:

- ◇ In UGA's two exhibition outings, was perfect from the field (4-of-4) and the line (3-of-3).
- ◇ Posted a career-high and a team-high 11 points on a perfect shooting effort (5-of-5 FGs & 1-of-1 3FGs) from the field against Dayton.
- ◇ Upped that career-most effort to 15 points at Arizona State, where he scored 11 second-half points in 10 minutes.

CAREER HIGHLIGHTS:

- ◇ **AS A FRESHMAN IN 2018-19**, logged playing time in 31 of 32 games, with a trio of starts in the Cayman Islands.
- ◇ Posted his best scoring efforts (eight points) in three-straight early-season outings – at Temple, vs. Sam Houston State and vs. Illinois State. Shot a combined 72.7 percent (8-of-11) from the field on those contests.
- ◇ The loss at Temple on Nov. 13 was his first representing his school in 66 games...

▶ GAME-BY-GAME LINESCORES

Opponent	FGs	3FGs	FTs	OR	DR	RB	PF	PT	A	TO	B	S	MP
W. CAROLINA	3-3	0-0	0-0	1	0	1	1	6	4	0	2	1	15
THE CITADEL	0-1	0-0	1-2	0	0	0	0	1	0	0	1	0	10
DELAWARE ST.	1-3	0-1	1-1	2	3	5	0	3	2	0	0	1	14
GA. TECH	1-1	0-0	0-0	0	1	1	0	2	0	1	0	2	7
vs. Dayton	5-5	1-1	0-0	0	2	2	0	11	0	1	0	0	12
vs. Michigan St.	1-3	0-0	0-0	0	0	0	2	0	1	0	0	0	7
vs. Chaminade	1-2	0-0	0-0	1	1	2	1	2	0	0	1	0	9
N.C. CENTRAL	1-4	0-0	1-2	1	1	2	2	3	1	2	0	0	11
at Arizona State	6-10	0-1	3-3	2	2	4	1	15	0	0	0	1	19
SMU	2-5	0-1	0-0	3	1	4	1	4	1	0	1	0	19
GA. SOUTHERN	0-1	0-1	0-0	0	1	1	0	0	0	1	0	0	5
AUSTIN PEAY	0-0	0-0	0-0	0	2	2	0	0	0	0	0	0	10
at Memphis	0-0	0-0	0-0	0	0	0	0	0	0	0	1	0	11
KENTUCKY	2-3	0-0	1-1	0	1	1	2	5	1	1	0	1	8
at Auburn	2-4	0-2	3-5	0	0	0	0	7	0	1	0	2	15
TENNESSEE	1-2	0-0	0-0	0	0	0	0	2	0	2	0	1	9
at Mississippi St.	1-2	0-0	2-4	2	0	2	0	4	0	0	0	0	7
at Kentucky													
OLE MISS													
at Missouri													
TEXAS A&M													
at Florida													
ALABAMA													
S. CAROLINA													
at Texas A&M													
AUBURN													
at Vanderbilt													
at S. Carolina													
ARKANSAS													
FLORIDA													
at LSU													

dating back to his sophomore year at Upson Lee High School. Prior to setback in Philly, Fagan's last "L" was on Feb. 17, 2016...amazingly, a span of exactly 1,000 days between setbacks.

- ◇ Knocked down a 3-pointer from the left corner with 11:38 left at Florida to put Georgia up 41-39...the Bulldogs never trailed thereafter.
- ◇ **PRIOR TO UGA**, coached by Darrell Lockhart at Upson-Lee where he was named the Class 4A State Player of the Year as both a junior and a senior after leading the Knights to back-to-back state titles and a combined 63-0 record in consecutive undefeated seasons.
- ◇ Scored a school-record 2,038 points for Upson-Lee.

▶ OVERALL CAREER STATISTICS

	GP-GS	MP-Avg.	FGs	Pct.	3FGs	Pct.	FTs	Pct.	O+R=Tot.-Avg.	PF-D	A	TO	BL	ST	Pts.-Avg.
2018-19	31-3	355-11.5	32-63	.508	4-12	.333	10-10	1.000	16+31=47-1.5	14-0	22	29	6	6	78-2.5
2019-20	17-0	188-11.1	27-49	.551	1-7	.143	12-18	.667	12+15=27-1.6	8-0	9	10	6	9	67-3.9
TOTALS	48-3	543-11.3	59-112	.527	5-19	.263	22-28	.786	28+46=74-1.5	22-0	31	39	12	15	145-3.0

▶ SEC CAREER STATISTICS

	GP-GS	MP-Avg.	FGs	Pct.	3FGs	Pct.	FTs	Pct.	O+R=Tot.-Avg.	PF-D	A	TO	BL	ST	Pts.-Avg.
2018-19	18-0	141-7.8	9-25	.360	2-4	.500	2-2	1.000	5+13=18-1.0	5-0	5	8	1	2	22-1.2
2019-20	4-0	39-9.8	6-11	.545	0-2	.000	6-10	.600	2+1=3-0.8	2-0	1	4	0	4	18-4.5
TOTALS	22-0	180-8.2	15-36	.417	2-6	.333	8-12	.667	7+14=21-1.0	7-0	6	12	1	6	40-1.8

MISCELLANEOUS STATS

	SEA.	CAR.
DOUBLE-DIGIT POINTS:	2	2
DOUBLE-DIGIT REBOUNDS:	0	0
DOUBLE-DOUBLES:	0	0
20-POINT GAMES:	0	0



15 SAHVIR WHEELER

5-10 • 180 • FR. • HOUSTON, TEXAS • HOUSTON CHRISTIAN HIGH SCHOOL • FINANCE

SEASON & CAREER HIGHS

SEASON		CAREER
19 vs. W. Carolina (11/5/19)	POINTS	19 vs. W. Carolina (11/5/19)
5 vs. Michigan St. (11/26/19)	REBOUNDS	5 vs. Michigan St. (11/26/19)
8 vs. SMU (12/20/19)	ASSISTS	8 vs. SMU (12/20/19)
8 vs. The Citadel (11/12/19)		8 vs. The Citadel (11/12/19)
-	BLOCKS	-
3 vs. Kentucky (1/7/20)	STEALS	3 vs. Kentucky (1/7/20)
35 vs. SMU (12/20/19)	MINUTES	35 vs. SMU (12/20/19)
6 vs. W. Carolina (11/5/19)	FGs MADE	6 vs. W. Carolina (11/5/19)
9 vs. SMU (12/20/19)	FG ATTEMPTS	9 vs. SMU (12/20/19)
1 six times, last vs. Tennessee (1/15/20)	3FGs MADE	1 six times, last vs. Tennessee (1/15/20)
3 vs. SMU (12/20/19)	3FG ATTEMPTS	3 vs. SMU (12/20/19)
7 vs. W. Carolina (11/5/19)	FTs MADE	7 vs. W. Carolina (11/5/19)
8 vs. W. Carolina (11/5/19)	FT ATTEMPTS	8 vs. W. Carolina (11/5/19)

2019-20 HIGHLIGHTS:

- ◇ Scored 18 points in the opener, equaling the third-most ever by a UGA freshman in their debut, trailing only Dominique Wilkins (26) and Anthony Edwards (24) and tying Terry Fair (19 in 1979).
- ◇ Flirted with a double-double against The Citadel, with 10 points and eight assists.
- ◇ Came up huge with a couple of layups at the end of both overtime periods versus SMU. Scored with four seconds left in the first period to tie the score and extend the game. Split two defenders and scored with 1.9 seconds remaining in second OT to secure the victory.
- ◇ Named SEC Freshman of the Week on Dec. 23 for his effort against SMU.
- ◇ Earned his first start – the fourth of Georgia's

▶ GAME-BY-GAME LINESCORES

Opponent	FGs	3FGs	FTs	OR	DR	RB	PF	PT	A	TO	B	S	MP
W. CAROLINA	6-7	0-0	7-8	0	3	3	1	19	3	0	0	0	29
THE CITADEL	4-6	0-1	2-3	0	2	2	4	10	8	2	0	1	22
DELAWARE ST.	2-5	0-2	3-6	0	2	2	3	7	7	2	0	1	18
GA. TECH	2-4	0-0	0-0	0	2	2	3	4	4	2	0	1	22
vs. Dayton	3-7	0-1	1-3	0	2	2	3	7	4	3	0	1	28
vs. Michigan St.	4-7	1-2	1-2	1	4	5	4	10	4	3	0	0	24
vs. Chaminade	4-6	1-1	0-0	0	2	2	1	9	1	3	0	2	30
N.C. CENTRAL	2-6	0-2	0-0	0	3	3	2	4	6	2	0	2	25
at Arizona State	4-8	0-1	0-1	2	2	4	1	8	4	5	0	1	28
SMU	4-9	1-3	0-0	0	1	1	4	9	8	3	0	2	34
GA. SOUTHERN	4-5	0-1	0-1	2	2	4	4	8	7	4	0	1	32
AUSTIN PEAY	3-5	1-1	0-0	0	2	2	4	7	6	4	0	0	25
at Memphis	4-8	1-2	1-2	1	2	3	1	10	7	3	0	2	23
KENTUCKY	1-5	0-1	6-7	1	0	1	1	8	3	4	0	3	22
at Auburn	* 2-6	0-0	2-2	0	1	1	4	6	3	3	0	0	27
TENNESSEE	* 2-7	1-1	0-0	0	2	2	3	5	4	1	0	1	23
at Mississippi St.	* 1-2	0-0	0-0	1	0	1	2	2	1	0	0	2	21
at Kentucky													
OLE MISS													
at Missouri													
TEXAS A&M													
at Florida													
ALABAMA													
S. CAROLINA													
at Texas A&M													
AUBURN													
at Vanderbilt													
at S. Carolina													
ARKANSAS													
FLORIDA													
at LSU													

freshman to earn the nod this season – at Auburn.

- ◇ Ranked No. 68 nationally – and seventh among D-I freshmen – in assists (4.7 apg).

CAREER HIGHLIGHTS:

- ◇ **PRIOR TO UGA**, coached by Ron Crandall at Houston Christian, where he led the Mustangs to back-to-back Southwest Preparatory state titles in 2018 and 2019.
- ◇ Selected as a co-MVP of the 2019 Big Baller Brand All-America game, where he scored 34 points and dished out eight assists.
- ◇ Tabbed a four-star recruit by both ESPN.com, rivals.com and the 247Sports.com composite. ESPN listed him as the No. 79 overall prospect nationally, while rivals.com had him at No. 88 and the 247Sports.com composite ranked him No. 95.
- ◇ Houston Christian was a combined 61-13 during his junior (31-5) and seniors (30-8) seasons.
- ◇ Almost averaged a triple-double during the Mustangs' 2019 state tournament run, contributing 18 points, 10 assists and eight rebounds per game.

▶ OVERALL CAREER STATISTICS

GP-GS	MP-Avg.	FGs	Pct.	3FGs	Pct.	FTs	Pct.	O+R=Tot.-Avg.	PF-D	A	TO	BL	ST	Pts.-Avg.	
2019-20	17-3	433-23.5	52-103	.505	6-19	.316	23-35	.657	8+32=40-2.4	45-0	80	44	0	19	133-7.8
TOTALS	17-3	433-23.5	52-103	.505	6-19	.316	23-35	.657	8+32=40-2.4	45-0	80	44	0	19	133-7.8

▶ SEC CAREER STATISTICS

GP-GS	MP-Avg.	FGs	Pct.	3FGs	Pct.	FTs	Pct.	O+R=Tot.-Avg.	PF-D	A	TO	BL	ST	Pts.-Avg.	
2019-20	4-3	93-23.3	6-20	.300	1-2	.500	8-9	.889	2+3=5-1.3	10-0	11	8	0	6	21-5.3
TOTALS	4-3	93-23.3	6-20	.300	1-2	.500	8-9	.889	2+3=5-1.3	10-0	11	8	0	6	21-5.3

MISCELLANEOUS STATS

	SEA.	CAR.
DOUBLE-DIGIT POINTS:	4	4
DOUBLE-DIGIT REBOUNDS:	0	0
DOUBLE-DOUBLES:	0	0
20-POINT GAMES:	0	0



20 RAYSHAUN HAMMONDS

6-9 • 235 • JR. • NORCROSS, GA. • NORCROSS HIGH SCHOOL • COMMUNICATION STUDIES

SEASON & CAREER HIGHS

SEASON		CAREER
26 vs. Ga. Tech (11/20/19)	POINTS	31 vs. Illinois St. (11/19/18)
26 vs. Delaware St. (11/15/19)		
14 vs. Delaware St. (11/15/19)	REBOUNDS	14 vs. Delaware St. (11/15/19)
4 vs. The Citadel (11/12/19)	ASSISTS	5 vs. St. Mary's (11/26/17)
2 vs. Miss. State (1/18/20)	BLOCKS	2 vs. Miss. State (1/18/20)
2 vs. SMU (12/20/19)		2 vs. SMU (12/20/19)
		2 vs. Vanderbilt (1/9/19)
		2 vs. Florida (2/14/18)
3 vs. Memphis (1/4/20)	STEALS	3 Six Times, last vs. Memphis (1/4/20)
3 vs. Arizona St. (12/14/19)		
3 vs. The Citadel (11/12/19)		
37 vs. SMU (12/20/19)	MINUTES	37 vs. SMU (12/20/19)
11 vs. Ga. Tech (11/20/19)	FGs MADE	11 vs. Ga. Tech (11/20/19)
11 vs. Delaware St. (11/15/19)		11 vs. Delaware St. (11/15/19)
		11 vs. Illinois St. (11/19/18)
21 vs. Ga. Tech (11/20/19)	FG ATTEMPTS	22 vs. Illinois St. (11/19/18)
3 vs. Tennessee (1/15/20)	3FGs MADE	3 vs. Tennessee (1/15/20)
3 vs. SMU (12/20/19)		3 vs. SMU (12/20/19)
		3 Arizona St. (12/15/18)
7 vs. SMU (12/20/19)	3FG ATTEMPTS	7 vs. SMU (12/20/19)
4 vs. Tennessee (1/15/20)	FTs MADE	8 Massachusetts (12/30/18)
4 vs. Kentucky (1/7/20)		8 vs. Illinois St. (11/19/18)
4 vs. SMU (12/20/19)		
7 vs. SMU (12/20/19)	FT ATTEMPTS	9 Massachusetts (12/30/18)
		9 vs. Illinois St. (11/19/18)
		9 LSU (2/24/18)

2019-20 HIGHLIGHTS:

- ♦ Exploded for back-to-back 26-point performances against Delaware State and Georgia Tech. Hot early in those outings, scoring 17 first-half points versus the Hornets and 19 against the Jackets while shooting a combined 75.0 percent (15-of-20) from the field.
- ♦ Four double-doubles and four 20-point games in '19-20... vs. two of each in 52 GPs as a freshman and sophomore.

CAREER HIGHLIGHTS:

- ♦ **AS A SOPHOMORE IN 2018-19**, started the first 27 games prior to a foot injury.
- ♦ Despite playing virtually the same number of minutes as he did as a freshman (24.2 mpg to 24.3 mpg), upped his offensive production from 6.7 ppg to 12.1 ppg.
- ♦ Exploded for a career-high 31 points against Illinois State in the Cayman Islands Classic. Was the only SEC player to have a 30-point, 0 TO performance during the 2018-19 season.
- ♦ Injured his right foot at Ole Miss. Logged the first career DNP in the next game (Auburn), snapping a streak of 31 straight starts that dated back to the 2018 regular-season finale at Tennessee. Returned to play five minutes at Florida, but then underwent season-ending surgery on March 7.

▶ GAME-BY-GAME LINESCORES

Opponent	FGs	3FGs	FTs	OR	DR	RB	PF	PT	A	TO	B	S	MP
W. CAROLINA	* 2-12	0-4	3-4	4	8	12	3	7	1	1	1	2	30
THE CITADEL	* 4-8	0-0	2-5	1	8	9	1	10	4	1	1	3	26
DELAWARE ST.	* 11-14	1-2	3-3	2	12	14	1	26	2	1	0	0	24
GA. TECH	* 11-21	2-4	2-3	5	4	9	4	26	0	1	0	2	30
vs. Dayton	* 2-4	1-2	0-0	2	2	4	5	5	1	3	0	0	14
vs. Michigan St.	* 5-10	2-5	1-2	1	3	4	4	13	2	2	0	2	22
vs. Chaminade	* 5-13	0-1	2-2	5	5	10	3	12	1	2	0	0	24
N.C. CENTRAL	* 7-12	1-3	4-4	4	5	9	1	19	1	2	1	1	20
at Arizona State	* 1-9	0-4	2-4	2	6	8	3	4	3	4	0	3	25
SMU	* 7-15	3-7	4-7	3	8	11	3	21	2	3	2	0	37
GA. SOUTHERN	* 4-7	0-1	0-0	3	7	10	2	8	1	2	1	0	23
AUSTIN PEAY	* 8-12	1-2	0-1	1	5	6	4	17	1	4	0	0	26
at Memphis	* 7-18	1-5	0-0	2	10	12	4	15	2	2	1	3	35
KENTUCKY	* 2-9	1-5	4-5	1	3	4	5	9	0	1	0	0	24
at Auburn	* 4-10	2-4	2-3	2	7	9	4	12	1	2	0	2	27
TENNESSEE	* 7-10	3-3	4-5	2	3	5	2	21	0	2	0	1	25
at Mississippi St.	* 4-11	2-5	0-0	1	3	4	3	10	1	0	2	0	34
at Kentucky													
OLE MISS													
at Missouri													
TEXAS A&M													
at Florida													
ALABAMA													
S. CAROLINA													
at Texas A&M													
AUBURN													
at Vanderbilt													
at S. Carolina													
ARKANSAS													
FLORIDA													
at LSU													

- ♦ **AS A FRESHMAN IN 2017-18**, played in all 33 games and started 26 contests.
- ♦ Notched double-digit scoring outputs in 13 games overall and eight against SEC opposition, including four of six versus ranked league foes.
- ♦ Became the first UGA freshman to start a season opener since current L.A. Laker Kentavious Caldwell-Pope in 2011-12.
- ♦ **PRIOR TO UGA**, coached by Jesse McMillan at Norcross, where was named first-team All-State as both a junior (Class 6A) and a senior (Class 7A).

▶ OVERALL CAREER STATISTICS

	GP-GS	MP-Avg.	FGs	Pct.	3FGs	Pct.	FTs	Pct.	O+R=Tot.-Avg.	PF-D	A	TO	BL	ST	Pts.-Avg.
2017-18	33-26	797-24.2	82-195	.421	16-56	.286	41-59	.695	49+113=162-4.9	81-1	45	43	6	15	221-6.7
2018-19	28-27	681-24.3	119-242	.492	26-71	.366	75-93	.806	47+124=171-6.1	91-6	45	66	12	24	339-12.1
2019-20	17-17	446-26.2	91-195	.467	20-57	.351	33-48	.688	42+98=140-8.2	52-2	23	33	9	19	235-13.8
TOTALS	78-70	1924-24.7	292-632	.462	62-184	.337	149-200	.745	138+335=473-6.1	224-9	113	142	27	58	795-10.2

▶ SEC CAREER STATISTICS

	GP-GS	MP-Avg.	FGs	Pct.	3FGs	Pct.	FTs	Pct.	O+R=Tot.-Avg.	PF-D	A	TO	BL	ST	Pts.-Avg.
2017-18	18-11	400-22.2	40-110	.364	7-31	.226	23-31	.742	25+63=88-4.9	44-1	21	27	3	4	110-6.1
2018-19	15-14	343-22.9	48-114	.421	13-43	.302	36-46	.783	24+55=79-5.3	50-3	22	34	4	11	145-9.7
2019-20	4-4	110-27.5	17-40	.425	8-17	.471	10-13	.769	6+16=22-5.5	14-1	2	5	2	3	52-13.0
TOTALS	37-29	853-23.1	105-264	.398	28-91	.308	69-90	.767	55+134=189-5.1	108-5	45	66	9	18	307-8.3

MISCELLANEOUS STATS

	SEA.	CAR.
DOUBLE-DIGIT POINTS:	12	45
DOUBLE-DIGIT REBOUNDS:	6	11
DOUBLE-DOUBLES:	4	6
20-POINT GAMES:	4	6
30-POINT GAMES:	0	1



24 RODNEY HOWARD

6-11 • 245 • FR • YPSILANTI, MICH. • LEGACY (S.C.) CHARTER • REAL ESTATE

SEASON & CAREER HIGHS

SEASON		CAREER
4 vs. N.C. Central (12/4/19)	POINTS	4 vs. N.C. Central (12/4/19)
4 vs. Delaware St. (11/15/19)		4 vs. Delaware St. (11/15/19)
4 vs. W. Carolina (11/5/19)		4 vs. W. Carolina (11/5/19)
5 vs. Michigan St. (11/26/19)	REBOUNDS	5 vs. Michigan St. (11/26/19)
1 vs. Kentucky (1/7/20)	ASSISTS	1 vs. Kentucky (1/7/20)
1 vs. Ga. Southern (12/23/19)		1 vs. Ga. Southern (12/23/19)
4 vs. N.C. Central (12/4/19)	BLOCKS	4 vs. N.C. Central (12/4/19)
1 vs. Michigan St. (11/26/19)	STEALS	1 vs. Michigan St. (11/26/19)
21 vs. Michigan St. (11/26/19)	MINUTES	21 vs. Michigan St. (11/26/19)
2 vs. N.C. Central (12/4/19)	FGs MADE	2 vs. N.C. Central (12/4/19)
2 vs. Delaware St. (11/15/19)		2 vs. Delaware St. (11/15/19)
2 vs. W. Carolina (11/5/19)		2 vs. W. Carolina (11/5/19)
3 vs. N.C. Central (12/4/19)	FG ATTEMPTS	3 vs. N.C. Central (12/4/19)
3 vs. Delaware St. (11/15/19)		3 vs. Delaware St. (11/15/19)
-	3FGs MADE	-
-	3FG ATTEMPTS	-
2 vs. Michigan St. (11/26/19)	FTs MADE	2 vs. Michigan St. (11/26/19)
4 vs. W. Carolina (11/5/19)	FT ATTEMPTS	4 vs. W. Carolina (11/5/19)

2019-20 HIGHLIGHTS:

- ◇ Efficient from the floor in the first three games of the season, connecting on 80.0 pct. (4-of-5) of his shots.
- ◇ After single-digit minute tallies in the first five games of the season, logged 21 minutes of PT against No. 3 Michigan State. Played 14 minutes of the second half against the Spartans.
- ◇ Notched his first career start against N.C. Central.

CAREER HIGHLIGHTS:

- ◇ **PRIOR TO UGA**, coached by B.J. Jackson as a senior at Legacy Charter.
- ◇ Only began playing basketball exclusively as a sophomore in high school and quickly burst into the national recruiting rankings. His status fluctuated between 2018-19, topping out at No. 106 in the 247Sports.com composite in 2018.
- ◇ Rated as a three-star recruit by 247sports.com, rivals.com

▶ GAME-BY-GAME LINESCORES

Opponent	FGs	3FGs	FTs	OR	DR	RB	PF	PT	A	TO	B	S	MP
W. CAROLINA	2-2	0-0	0-4	0	1	1	3	4	0	0	0	0	9
THE CITADEL	0-0	0-0	1-2	0	0	0	1	1	0	0	1	0	9
DELAWARE ST.	2-3	0-0	0-2	0	0	0	3	4	0	2	0	0	9
GA. TECH	0-2	0-0	0-0	0	2	2	3	0	0	0	0	0	6
vs. Dayton	0-0	0-0	0-0	0	0	0	2	0	0	1	0	0	5
vs. Michigan St.	0-2	0-0	2-2	3	2	5	1	2	0	0	1	1	21
vs. Chaminade	0-0	0-0	0-2	1	0	1	0	0	0	1	0	0	4
N.C. CENTRAL	* 2-3	0-0	0-0	4	0	4	0	4	0	1	4	0	15
at Arizona State	* 0-0	0-0	0-0	0	1	1	4	0	0	0	0	0	8
SMU	0-1	0-0	0-0	0	2	2	0	0	0	0	2	0	10
GA. SOUTHERN	1-2	0-0	0-1	1	0	1	1	2	1	0	0	0	5
AUSTIN PEAY	0-0	0-0	0-1	0	1	1	0	0	0	0	1	1	4
at Memphis	DNP												
KENTUCKY	0-0	0-0	0-0	1	1	2	0	0	1	0	0	0	7
at Auburn	0-0	0-0	0-0	0	1	1	1	0	0	0	0	0	4
TENNESSEE	DNP												
at Mississippi St.	1-1	0-0	0-0	0	0	0	1	2	0	0	0	0	5
at Kentucky													
OLE MISS													
at Missouri													
TEXAS A&M													
at Florida													
ALABAMA													
S. CAROLINA													
at Texas A&M													
AUBURN													
at Vanderbilt													
at S. Carolina													
ARKANSAS													
FLORIDA													
at LSU													

and in the 247Sports.com composite.

- ◇ As a senior, averaged 10.2 points, 7.4 rebounds and 1.4 blocks per game for Legacy's Lions.
- ◇ Scored in double figures in 21 of 39 games, with eight double-double outings.
- ◇ Helped Legacy finish 34-5 and win the USA National Prep School National Championship.
- ◇ In three outings at the National Prep tournament, averaged 10.7 points, 9.0 rebounds and 1.7 blocks while shooting 61.5 percent from the floor.
- ◇ Played at Centennial High School in Alpharetta as a sophomore and junior, where he was coached by Lorenzo Withrite.

▶ OVERALL CAREER STATISTICS

	GP-GS	MP-Avg.	FGs	Pct.	3FGs	Pct.	FTs	Pct.	O+R=Tot.-Avg.	PF-D	A	TO	BL	ST	Pts.-Avg.
2019-20	15-2	121-8.1	8-16	.500	0-0	.000	3-14	.214	10+11=21-1.4	20-0	2	5	9	2	19-1.3
TOTALS	15-2	121-8.1	8-16	.500	0-0	.000	3-14	.214	10+11=21-1.4	20-0	2	5	9	2	19-1.3

▶ SEC CAREER STATISTICS

	GP-GS	MP-Avg.	FGs	Pct.	3FGs	Pct.	FTs	Pct.	O+R=Tot.-Avg.	PF-D	A	TO	BL	ST	Pts.-Avg.
2019-20	3-0	16-5.3	1-1	1.000	0-0	.000	0-0	.000	1+2=3-1.0	2-0	1	0	0	0	2-0.7
TOTALS	3-0	16-5.3	1-1	1.000	0-0	.000	0-0	.000	1+2=3-1.0	2-0	1	0	0	0	2-0.7

MISCELLANEOUS STATS

	SEA.	CAR.
DOUBLE-DIGIT POINTS:	0	0
DOUBLE-DIGIT REBOUNDS:	0	0
DOUBLE-DOUBLES:	0	0
20-POINT GAMES:	0	0



30 MIKE PEAKE

6-8 • 220 • FR. • CHICAGO, ILL. • BLUE VALLEY NORTHWEST (KANS.) HIGH SCHOOL • BUSINESS

SEASON & CAREER HIGHS

SEASON		CAREER
8 vs. Delaware St. (11/15/19)	POINTS	8 vs. Delaware St. (11/15/19)
4 vs. Austin Peay (12/30/19)	REBOUNDS	4 vs. Austin Peay (12/30/19)
4 vs. Delaware St. (11/15/19)		4 vs. Delaware St. (11/15/19)
-	ASSISTS	-
1 vs. Austin Peay (12/30/19)	BLOCKS	1 vs. Austin Peay (12/30/19)
1 vs. Chaminade (11/27/19)	STEALS	1 vs. Chaminade (11/27/19)
13 vs. Dayton (11/25/19)	MINUTES	13 vs. Dayton (11/25/19)
3 vs. N.C. Central (12/4/19)	FGs MADE	3 vs. N.C. Central (12/4/19)
3 vs. Delaware St. (11/15/19)		3 vs. Delaware St. (11/15/19)
4 vs. N.C. Central (12/4/19)	FG ATTEMPTS	4 vs. N.C. Central (12/4/19)
1 vs. Dayton (11/25/19)	3FGs MADE	1 vs. Dayton (11/25/19)
1 vs. Miss. State (1/18/20)	3FG ATTEMPTS	1 vs. Miss. State (1/18/20)
1 vs. Arizona St. (12/14/19)		1 vs. Arizona St. (12/14/19)
1 vs. Dayton (11/25/19)		1 vs. Dayton (11/25/19)
2 vs. Austin Peay (12/30/19)	FTs MADE	2 vs. Austin Peay (12/30/19)
2 vs. Delaware St. (11/15/19)		2 vs. Delaware St. (11/15/19)
4 vs. Austin Peay (12/30/19)	FT ATTEMPTS	4 vs. Austin Peay (12/30/19)

as a senior at Blue Valley, tabbed as such by Sports In Kansas, Hays Daily News and the Wichita Eagle.

- ◊ Wrapped up his prep career with a team-high 17 points and 10 rebounds to lead the Huskies in a 53-41 victory over Washburn Rural in the Kansas 6A state title contest.
- ◊ Blue Valley Northwest's Ed Fritz coached the East team – and Peake's UGA classmate Anthony Edwards – to victory at the 2019 McDonald's All-America game.
- ◊ As a junior, averaged a double-double of 18 points and 10 rebounds and was named the Most Valuable Player of the Kansas City Interscholastic Conference.
- ◊ Played at Hyde Park Academy in his hometown of Chicago as a freshman before moving to Kansas City.

2019-20 HIGHLIGHTS:

- ◊ After registering DNPs in the first two games, chipped in quite nicely versus Delaware State with eight points and four boards in 12 MP.
- ◊ Scored four second-half points on a pair of dunks in seven second-half minutes against Chaminade.
- ◊ Though it's a small sample size, shooting an eye-catching 73.7 percent from the field (14-of-19).

CAREER HIGHLIGHTS:

- ◊ Coached by Ed Fritz as a senior at Blue Valley Northwest, as well as by Ralph Williams as a sophomore and junior at Northeast Kansas City High, where he helped the Huskies win the 2019 Kansas 6A state title.
- ◊ Rated as a three-star prospect by 247Sports.com, the 247Sports.com composite and rivals.com.
- ◊ A consensus All-State honoree

▶ GAME-BY-GAME LINESCORES

Opponent	FGs	3FGs	FTs	OR	DR	RB	PF	PT	A	TO	B	S	MP
W. CAROLINA	DNP												
THE CITADEL	DNP												
DELAWARE ST.	3-3	0-0	2-2	3	1	4	1	8	0	1	0	0	12
GA. TECH	1-1	0-0	0-0	2	1	3	2	2	0	1	0	0	7
vs. Dayton	2-2	1-1	0-0	0	3	3	2	5	0	0	0	0	13
vs. Michigan St.	0-1	0-0	0-0	0	0	2	0	0	0	0	0	0	3
vs. Chaminade	2-3	0-0	0-0	1	1	2	0	4	0	0	0	1	7
N.C. CENTRAL	3-4	0-0	1-2	1	3	4	1	7	0	0	0	0	9
at Arizona State	1-2	0-1	0-0	1	1	2	1	2	0	1	0	0	12
SMU	0-0	0-0	0-0	0	0	0	0	0	0	0	0	0	5
GA. SOUTHERN	DNP												
AUSTIN PEAY	1-1	0-0	2-2	1	3	4	1	4	0	1	1	0	10
at Memphis	0-0	0-0	0-0	0	0	0	1	0	0	2	0	0	2
KENTUCKY	DNP												
at Auburn	1-1	0-0	0-0	0	0	0	0	2	0	0	0	0	2
TENNESSEE	DNP												
at Mississippi St.	0-1	0-1	0-0	0	0	0	1	0	0	0	0	0	4
at Kentucky													
OLE MISS													
at Missouri													
TEXAS A&M													
at Florida													
ALABAMA													
S. CAROLINA													
at Texas A&M													
AUBURN													
at Vanderbilt													
at S. Carolina													
ARKANSAS													
FLORIDA													
at LSU													

▶ OVERALL CAREER STATISTICS

	GP-GS	MP-Avg.	FGs	Pct.	3FGs	Pct.	FTs	Pct.	O+R=Tot.-Avg.	PF-D	A	TO	BL	ST	Pts.-Avg.
2019-20	12-0	86-7.2	14-19	.737	1-3	.333	5-6	.833	9+13=22-1.8	12-0	0	6	1	1	34-2.8
TOTALS	12-0	86-7.2	14-19	.737	1-3	.333	5-6	.833	9+13=22-1.8	12-0	0	6	1	1	34-2.8

▶ SEC CAREER STATISTICS

	GP-GS	MP-Avg.	FGs	Pct.	3FGs	Pct.	FTs	Pct.	O+R=Tot.-Avg.	PF-D	A	TO	BL	ST	Pts.-Avg.
2019-20	2-0	6-3.0	1-2	.500	0-1	.000	0-0	.000	0+0=0-0.0	1-0	0	0	0	0	2-1.0
TOTALS	2-0	6-3.0	1-2	.500	0-1	.000	0-0	.000	0+0=0-0.0	1-0	0	0	0	0	2-1.0

MISCELLANEOUS STATS

	SEA.	CAR.
DOUBLE-DIGIT POINTS:	0	0
DOUBLE-DIGIT REBOUNDS:	0	0
DOUBLE-DOUBLES:	0	0
20-POINT GAMES:	0	0



32 STAN TURNIER

6-4 • 185 • FR. • LOUISVILLE, KY. • TRINITY HIGH SCHOOL • FINANCE

SEASON & CAREER HIGHS

SEASON		CAREER
-	POINTS	-
2 vs. Austin Peay (12/30/19)	REBOUNDS	2 vs. Austin Peay (12/30/19)
-	ASSISTS	-
1 vs. Austin Peay (12/30/19)	BLOCKS	1 vs. Austin Peay (12/30/19)
-	STEALS	-
2 vs. Austin Peay (12/30/19) 2 vs. Delaware St. (11/15/19)	MINUTES	2 vs. Austin Peay (12/30/19) 2 vs. Delaware St. (11/15/19)
-	FGs MADE	-
1 vs. Auburn (1/11/20) 1 vs. Austin Peay (12/30/19)	FG ATTEMPTS	1 vs. Auburn (1/11/20) 1 vs. Austin Peay (12/30/19)
-	3FGs MADE	-
1 vs. Auburn (1/11/20) 1 vs. Austin Peay (12/30/19)	3FG ATTEMPTS	1 vs. Auburn (1/11/20) 1 vs. Austin Peay (12/30/19)
-	FTs MADE	-
-	FT ATTEMPTS	-

percent of his 3-pointers in four outings in the state tournament.

◇ In the fourth quarter of the state title tilt against Scott County, knocked down consecutive 3-pointers to ignite a 15-0 run that turned a 35-31 deficit into a 46-35 lead. The Shamrocks eventually won 50-40 to avenge a 54-53 loss to Scott County in the 2018 state title contest.

2019-20 HIGHLIGHTS:

- ◇ Active in the final minute of the exhibition opener against Valdosta State, registering a point, rebound and block in that contest.
- ◇ Checked into his first regular-season game against Delaware State.

CAREER HIGHLIGHTS:

- ◇ **PRIOR TO UGA**, coached by Mike Szabo at Trinity High, where he was named to all-tourney team of the Kentucky State Tournament's 2019 "Sweet 16" after helping the Shamrocks capture a state title.
- ◇ As a senior, helped Trinity to a 30-8 finish while averaging 11.9 points and 4.0 rebounds.
- ◇ Averaged 12.0 points per game and connecting on 58.6 percent of his shots from the floor and 47.1

▶ GAME-BY-GAME LINESCORES

Opponent	FGs	3FGs	FTs	OR	DR	RB	PF	PT	A	TO	B	S	MP
W. CAROLINA	DNP												
THE CITADEL	DNP												
DELAWARE ST.	0-0	0-0	0-0	0	0	0	0	0	0	0	0	0	2
GA. TECH	DNP												
vs. Dayton	0-0	0-0	0-0	0	0	0	0	0	0	0	0	0	1
vs. Michigan St.	DNP												
vs. Chaminade	DNP												
N.C. CENTRAL	0-0	0-0	0-0	0	0	0	0	0	0	0	0	0	1
at Arizona State	0-0	0-0	0-0	1	0	1	0	0	0	1	0	0	1
SMU	DNP												
GA. SOUTHERN	DNP												
AUSTIN PEAY	0-1	0-1	0-0	0	2	2	0	0	0	0	1	0	2
at Memphis	DNP												
KENTUCKY	DNP												
at Auburn	0-1	0-1	0-0	0	0	0	0	0	0	0	0	0	1
TENNESSEE	DNP												
at Mississippi St.	0-0	0-0	0-0	0	0	0	0	0	0	0	0	0	1
at Kentucky													
OLE MISS													
at Missouri													
TEXAS A&M													
at Florida													
ALABAMA													
S. CAROLINA													
at Texas A&M													
AUBURN													
at Vanderbilt													
at S. Carolina													
ARKANSAS													
FLORIDA													
at LSU													

▶ OVERALL CAREER STATISTICS

	GP-GS	MP-Avg.	FGs	Pct.	3FGs	Pct.	FTs	Pct.	O+R=Tot.-Avg.	PF-D	A	TO	BL	ST	Pts.-Avg.
2019-20	7-0	9-1.3	0-2	.000	0-2	.000	0-0	.000	1+2=3-0.4	0-0	0	1	1	0	0-0.0
TOTALS	7-0	9-1.3	0-2	.000	0-2	.000	0-0	.000	1+2=3-0.4	0-0	0	1	1	0	0-0.0

▶ SEC CAREER STATISTICS

	GP-GS	MP-Avg.	FGs	Pct.	3FGs	Pct.	FTs	Pct.	O+R=Tot.-Avg.	PF-D	A	TO	BL	ST	Pts.-Avg.
2019-20	2-0	2-1.0	0-1	.000	0-1	.000	0-0	.000	0+0=0-0.0	0-0	0	0	0	0	0-0.0
TOTALS	2-0	2-1.0	0-1	.000	0-1	.000	0-0	.000	0+0=0-0.0	0-0	0	0	0	0	0-0.0

MISCELLANEOUS STATS

	SEA.	CAR.
DOUBLE-DIGIT POINTS:	0	0
DOUBLE-DIGIT REBOUNDS:	0	0
DOUBLE-DOUBLES:	0	0
20-POINT GAMES:	0	0

▶ 2019-20 GEORGIA ROSTER

NO.	NAME	HT.	WT.	POS.	CL.-EXP.	HOMETOWN / PREVIOUS SCHOOL
0	Donnell Gresham Jr.	6-3	195	B	Gr.-Tr.	St. Paul, Minn. / Northeastern University
1	Jaykwon Walton	6-7	205	B	Fr.-HS	Columbus, Ga. / Carver-Montgomery (Ala.) High School
2	Jordan Harris	6-5	195	B	Sr.-3L	Iron City, Ga. / Seminole County High School
3	Christian Brown	6-6	215	B	Fr.-HS	Hopkins, S.C. / Oak Hill (Va.) Academy
4	Tyree Crump	6-1	185	B	Sr.-3L	Bainbridge, Ga. / Bainbridge High School
5	Anthony Edwards	6-5	225	B	Fr.-HS	Atlanta, Ga. / Holy Spirit Prep
10	Toumani Camara	6-8	220	B	Fr.-HS	Brussels, Belgium / Chaminade-Madonna (Fla.) Prep
11	Jaxon Etter	6-4	205	B	Fr.-HS	Woodstock, Ga. / Etowah High School
14	Tye Fagan	6-3	185	B	So.-1L	Logtown, Ga. / Upson-Lee High School
15	Sahvir Wheeler	5-10	180	B	Fr.-HS	Houston, Texas / Houston Christian High School
20	Rayshaun Hammonds	6-9	235	B	Jr.-2L	Norcross, Ga. / Norcross High School
24	Rodney Howard	6-11	245	B	Fr.-HS	Ypsilanti, Mich. / Legacy (S.C.) Charter School
30	Mike Peake	6-8	220	B	Fr.-HS	Chicago, Ill. / Blue Valley Northwest (Kans.) High School
32	Stan Turnier	6-4	185	B	Fr.-HS	Louisville, Ky. / Trinity High School

Head Coach: Tom Crean (Central Michigan '89)

Assistant Coaches: Chad Dollar (Milligan '96); Joe Scott (Princeton '87); John Linehan (Providence '02)

Director of Player Development: Brian Fish (Marshall '89)

Director of Basketball Operations: Jake Thelen (Bellarmine '15)

Director of Basketball Strategy/Video: Dice Yoshimoto (Johnson & Wales '06)

Strength & Conditioning: Sean Hayes (Springfield '96)

Athletic Trainer: Lance Schuemann (Florida '07)

Graduate Managers: Reed Ridder (Embry-Riddle '16); Jalon Wilson (Pepperdine '18); James Cambronne (Saint Michael's '15)

PRO-NUN-SEE-Ā-SHUN GUY'D

- 0 **DONNELL** (Don-nell) **GRESHAM** (Greh-shum)
- 1 **JAYKWON** (Jay-kwahn) Walton
- 4 **TYREE** (Tie-ree) Crump
- 10 **TOUMANI** (Too-mah-knee) **CAMARA** (Cuh-mahr-uh)
- 11 **JAXON** (Jack-son) **ETTER** (eh-tuhr)
- 15 **SAHVIR** (SAH-veer) Wheeler
- 32 Stan **TURNIER** (tuhr-near)

▶ 2019-20 GEORGIA SPOTTER'S CHART



Tom Crean Head Coach 2nd Season
0 Donnell Gresham Jr. 6-3 / 195 / R Sr.-Grad. St. Paul, Minn.
1 Jaykwon Walton 6-7 / 205 / Fr. Columbus, Ga.
2 Jordan Harris 6-5 / 195 / Sr. Iron City, Ga.
3 Christian Brown 6-6 / 215 / Fr. Hopkins, S.C.
4 Tyree Crump 6-1 / 185 / Sr. Bainbridge, Ga.
5 Anthony Edwards 6-5 / 225 / Fr. Atlanta, Ga.
10 Toumani Camara 6-8 / 220 / Fr. Brussels, Belgium



11 Jaxon Etter 6-4 / 205 / Fr. Woodstock, Ga.
14 Tye Fagan 6-3 / 185 / Soph. Logtown, Ga.
15 Sahvir Wheeler 5-10 / 180 / Fr. Houston, Texas
20 Rayshaun Hammonds 6-9 / 235 / Jr. Norcross, Ga.
24 Rodney Howard 6-11 / 245 / Fr. Ypsilanti, Mich.
30 Mike Peake 6-8 / 220 / Fr. Chicago, Ill.
32 Stan Turnier 6-4 / 185 / Fr. Louisville, Ky.



Chad Dollar Assistant Coach 2nd Season
Joe Scott Assistant Coach 2nd Season
John Linehan Assistant Coach 1st Season
Brian Fish Dir. of Player Development 1st Season
Jake Thelen Dir. of Basketball Ops 2nd Season
Dice Yoshimoto Dir. of Strategy/Video 1st Season
Sean Hayes Dir. of Strength & Cond. 9th Season
Lance Schuemann Athletic Trainer 2nd Season



NO. 0 DONNELL GRESHAM JR. 6-3 • 195 • RSR.-GRAD. • ST. PAUL, MINN. • SPORT MANAGEMENT

- Chose to become vegan earlier this year.
- Graduate transfer from Northeastern, where he helped Huskies reach 2019 NCAA Tourney (lost to Kansas).
- First graduate transfer in UGA Basketball history...on track to earn master's following summer semester.
- No. 2 in career 3-point percentage at Northeastern, connecting on 41.3 percent (143-of-346) attempts.

	MPG	PPG	RPG	APG	BPG	SPG	FG	3FG	FT
2019-20	24.2	6.4	5.1	1.8	0.0	1.4	.468	.313	.813
CAREER	27.1	7.9	4.2	2.1	0.0	0.9	.411	.405	.795

Career Highs: 26 points, 12 boards, 11 assists, 1 blocks, 4 steals



NO. 1 JAYKWON WALTON 6-7 • 205 • FR. • COLUMBUS, GA. • COMMUNICATION STUDIES

- Born and raised in Columbus before moving and playing three seasons of HS hoops in Montgomery, Ala.
- MVP of 2018 Alabama Class 5A state tourney after scoring 20 points in title game against Paul Bryant HS.
- Consensus top-100 recruit with top ranking of No. 71 by ESPN.
- Missed last Auburn and Tennessee games with concussion like symptoms from collision in practice.

	MPG	PPG	RPG	APG	BPG	SPG	FG	3FG	FT
2019-20	5.4	2.1	0.4	0.3	0.0	0.0	.455	.200	1.000
CAREER	5.4	2.1	0.4	0.3	0.0	0.0	.455	.200	1.000

Career Highs: 6 points, 1 boards, 1 assists, 0 blocks, 0 steals



NO. 2 JORDAN HARRIS 6-5 • 195 • SR. • IRON CITY, GA. • SPORT MANAGEMENT

- Scored 41 points to lead Seminole County in 76-71 win in 2015 Georgia Class 2A state championship game.
- After scoring 204 points combined as freshman/sophomore, notched 226 points as a junior.
- Over last 14 games of 2018-19, averaged 11.7 ppg, 4.8 rpg, 2.0 apg and 1.7 spg.
- Stat-stuffed linescore vs. Kentucky: 10 pts., 5 rebs., 3 asts., 3 stls, 1 blk. in 20 minutes.

	MPG	PPG	RPG	APG	BPG	SPG	FG	3FG	FT
2019-20	15.4	5.4	2.5	0.9	0.4	0.8	.545	.273	.667
CAREER	17.4	5.6	2.4	1.3	0.3	0.7	.465	.393	.771

Career Highs: 26 points, 11 boards, 5 assists, 2 blocks, 4 steals



NO. 3 CHRISTIAN BROWN 6-6 • 215 • FR. • HOPKINS, S.C. • BUSINESS

- Helped lead AC Flora HS to South Carolina 3A state title in 2016 as a freshman, scoring 15 points in final.
- Averaged 12.4 ppg, 4.4 rpg and 1.4 spg at Oak Hill in 2018-19, helping Warriors to 31-5 finish.
- Consensus top-100 recruit with ranking of No. 64 by ESPN and rivals.com
- Double-digit minutes in eight of last 10 games...vs. three times in first seven contests.

	MPG	PPG	RPG	APG	BPG	SPG	FG	3FG	FT
2019-20	11.4	4.0	2.2	0.2	0.3	0.6	.561	.500	.529
CAREER	11.4	4.0	2.2	0.2	0.3	0.6	.561	.500	.529

Career Highs: 11 points, 8 boards, 1 assists, 1 blocks, 2 steals



NO. 4 TYREE CRUMP 6-1 • 185 • SR. • BAINBRIDGE, GA. • SPORT MANAGEMENT

- Scored 2,209 points at Bainbridge High, an average of 20.3 ppg, with 53 20-point and 13 30-point outings.
- Will make a "claw-like" hand gesture after a 3-pointer, which is a salute to the Bainbridge HS Bearcats.
- UGA's leading scorer in two exhibition wins, including 19 points (5-of-8 3FGs) at Charlotte.
- Among UGA's career leaders, already ranked No. 11 in 3-pointers (156) and No. 9 3-point attempts (474).

	MPG	PPG	RPG	APG	BPG	SPG	FG	3FG	FT
2019-20	23.3	7.3	2.5	1.4	0.1	0.5	.339	.293	.818
CAREER	15.8	6.6	1.4	1.1	0.0	0.3	.356	.329	.789

Career Highs: 25 points, 6 boards, 5 assists, 1 blocks, 3 steals



NO. 5 ANTHONY EDWARDS 6-5 • 205 • FR. • ATLANTA, GA. • MARKETING

- Highest-rated recruit in UGA Hoops history, including No. 1 by 247Sports.com.
- 37 points vs. No. 3 Michigan State was most by UGA freshman since Jacky Dorsey's 31 vs. LSU on 1/20/75.
- Only SEC player on The Sporting News' three-team, 15-total player mid-season All-America squads.
- The nation's top-scoring freshman and the only freshman ranked among the top-50 scorers in D-I.

	MPG	PPG	RPG	APG	BPG	SPG	FG	3FG	FT
2019-20	30.1	19.1	4.7	3.2	0.5	1.3	.407	.314	.726
CAREER	30.1	19.1	4.7	3.2	0.5	1.3	.407	.314	.726

Career Highs: 37 points, 9 boards, 7 assists, 3 blocks, 4 steals



NO. 10 TOUMANI CAMARA 6-8 • 220 • FR. • F • BRUSSELS, BELGIUM • SPORT MANAGEMENT

- Helped Belgium reach the quarterfinals of the 2016 European U16 Championships.
- Ranked as one of the nation's top-100 recruits, including No. 97 by 247Sports.com composite.
- Fourth Power 5 player this year to be perfect on FGs while attempting at least eight shots vs. Ga. Southern.
- Starter for last eight games and over last 11 outings averaging 26.6 minutes, 7.4 points and 5.4 boards.

	MPG	PPG	RPG	APG	BPG	SPG	FG	3FG	FT
2019-20	21.9	6.2	4.4	0.8	0.6	0.7	.525	.231	.529
CAREER	21.9	6.2	4.4	0.8	0.6	0.7	.525	.231	.529

Career Highs: 16 points, 9 boards, 3 assists, 1 blocks, 3 steals



NO. 11 JAXON ETTER 6-4 • 205 • FR. • WOODSTOCK, GA. • FINANCE

- Born and raised a Bulldog fan who says playing for UGA "was something I never fathomed growing up."
- Scored 1,505 points and named All-State as both a junior and a senior at Etowah.
- Led Etowah to three Region titles and "Sweet 16" round of 2018 and 2019 Georgia 7A state tournaments.
- Named MVP of the 2019 Georgia Athletic Coaches Association (GACA) North-South game with 23 points.

	MPG	PPG	RPG	APG	BPG	SPG	FG	3FG	FT
2019-20	2.1	0.0	0.1	0.0	0.0	0.1	.000	.000	.000
CAREER	2.1	0.0	0.1	0.0	0.0	0.1	.000	.000	.000

Career Highs: 0 points, 1 boards, 0 assists, 0 blocks, 1 steals



NO. 14 TYE FAGAN 6-3 • 185 • SOPH. • LOGTOWN, GA. • EXERCISE & SPORT SCIENCE

- 2017 and 2018 Georgia 4A Player of the Year after leading Upson-Lee to undefeated state title campaigns.
- HS teammate with Georgia DT Travon Walker, whose sack sealed the Bulldogs' win at Auburn last season.
- Went exactly 1,000 days between last loss in high school (2/17/16) and first loss at UGA (11/13/18).
- Led UGA with a career-high 15 points at Arizona State...with 11 coming in 10 second-half minutes.

	MPG	PPG	RPG	APG	BPG	SPG	FG	3FG	FT
2019-20	11.1	3.9	1.6	0.5	0.4	0.5	.551	.143	.667
CAREER	11.3	3.0	1.5	0.6	0.3	0.3	.527	.263	.786

Career Highs: 15 points, 6 boards, 4 assists, 2 blocks, 2 steals



NO. 15 SAHVIR WHEELER 5-10 • 180 • FR. • HOUSTON, TEXAS • FINANCE

- Tabbed co-MVP of the Big Baller Brand All-America game after notching 34 points and eight assists.
- Consensus top-100 prospect in class of 2019, with highest ranking of No. 79 by ESPN.
- 19 points in opener vs. W. Carolina tied for the third-most ever by a UGA freshman in their debut.
- Ranked No. 68 nationally in assists (4.7 apg)...seventh-most among all D-I freshmen.

	MPG	PPG	RPG	APG	BPG	SPG	FG	3FG	FT
2019-20	25.5	7.8	2.4	4.7	0.0	1.1	.505	.316	.657
CAREER	25.5	7.8	2.4	4.7	0.0	1.1	.505	.316	.657

Career Highs: 19 points, 5 boards, 8 assists, 0 blocks, 3 steals



NO. 20 RAYSHAUN HAMMONDS 6-9 • 235 • JR. • NORCROSS, GA. • COMMUNICATION STUDIES

- Before every game finds his mom, Tifphanie, in the crowd and gives her a salute.
- Ranked as the No. 40 prospect in the nation in 2017 by ESPN.com.
- Playing almost same minutes (24.2 as fr. to 24.3 as soph.) upped scoring average from 6.7 ppg to 12.1 ppg.
- Four double-doubles and four 20-point games this season...vs. two of each in 53 GPs as fr. and soph.

	MPG	PPG	RPG	APG	BPG	SPG	FG	3FG	FT
2019-20	26.2	13.8	8.2	1.4	0.5	1.1	.467	.351	.688
CAREER	24.6	10.2	6.1	1.4	0.3	0.7	.462	.337	.745

Career Highs: 31 points, 14 boards, 5 assists, 2 blocks, 3 steals



NO. 24 RODNEY HOWARD 6-11 • 245 • FR. • YPSILANTI, MICH. • REAL ESTATE

- Only began playing basketball as a high school sophomore after a six-inch growth spurt.
- Played at Legacy Charter in Greenville (S.C.) as a senior...same school as Nicolas Claxton.
- Averaged 7.6 minutes in the first five games before logging 21 (14 in second half) vs. No. 3 Michigan State.
- Started games against N.C. Central and Arizona State.

	MPG	PPG	RPG	APG	BPG	SPG	FG	3FG	FT
2019-20	8.1	1.3	1.4	0.1	0.6	0.1	.500	.000	.214
CAREER	8.1	1.3	1.4	0.1	0.6	0.1	.500	.000	.214

Career Highs: 4 points, 5 boards, 1 assists, 4 blocks, 1 steals



NO. 30 MIKE PEAKE 6-8 • 220 • FR. • CHICAGO, ILL. • BUSINESS

- Ed Fritz - his coach at Blue Valley NW - coached Anthony Edwards in 2019 McDonald's All-America game.
- Wrapped up prep career with 17 points and 10 boards in Kansas 6A state title game vs. Washburn Rural.
- Very late addition the Bulldogs' roster, signing just before Fall Semester classes began.
- Though a small sample size, shooting a team-best 73.7 percent from the field (14-of-19).

	MPG	PPG	RPG	APG	BPG	SPG	FG	3FG	FT
2019-20	7.2	2.8	1.8	0.0	0.1	0.1	.737	.333	.833
CAREER	7.2	2.8	1.8	0.0	0.1	0.1	.737	.333	.833

Career Highs: 8 points, 4 boards, 0 assists, 1 blocks, 1 steals



NO. 32 STAN TURNIER 6-4 • 195 • FR. • LOUISVILLE, KY. • FINANCE











- Aspires to own his own business one day.
- Averaged 11.9 ppg for Kentucky state title-winning team at Trinity in 2019.
- Named all-tournament at Kentucky's "Sweet 16" of state tourney after averaging 12.0 ppg in four contests.
- Hit back-to-back, fourth-quarter 3-pointers in state final to ignite 15-0 and turn 35-31 deficit into 46-35 lead.

	MPG	PPG	RPG	APG	BPG	SPG	FG	3FG	FT
2019-20	1.3	0.0	0.4	0.0	0.1	0.0	.000	.000	.000
CAREER	1.3	0.0	0.4	0.0	0.1	0.0	.000	.000	.000

Career Highs: 0 points, 2 boards, 1 assists, 1 blocks, 0 steals

SEASON HIGHS

CAREER HIGHS

POINTS	BOARDS	ASSISTS	BLOCKS	STEALS	MINUTES		POINTS	BOARDS	ASSISTS	BLOCKS	STEALS	MINUTES
13 Two times, last GT (11/20/19)	9 W. Carolina (11/5/19)	5 Delaware St. (11/15/19)	-	3 Three times, last Tenn. (1/15/20)	34 SMU (12/20/19)	 GRESHAM	26 Oakland (12/8/18)	12 Charleston (3/6/18)	11 Bucknell (11/18/18)	1 Five times, last Elon (2/24/18)	4 Cornell (12/2/17)	45 Charleston (3/6/18)
6 Delaware St. (11/15/19)	1 Two times, last Ariz. St. (12/14/19)	1 Dayton (11/25/19)	-	-	8 Dayton (11/25/19)	 WALTON	6 Delaware St. (11/15/19)	1 Two times, last Ariz. St. (12/14/19)	1 Dayton (11/25/19)	-	-	8 Dayton (11/25/19)
10 Kentucky (1/7/20)	5 Kentucky (1/7/20)	3 Kentucky (1/7/20)	1 Two Times, last Kentucky (1/7/20)	3 Kentucky (1/7/20)	20 Two Times, last Kentucky (1/7/20)	 HARRIS	26 Missouri (3/13/19)	11 Ole Miss (2/9/19)	5 Two times, last Ole Miss (2/23/19)	2 Five times, last S.C. (3/9/19)	4 South Carolina (2/2/19)	38 Florida (3/2/19)
11 N.C. Central (12/4/19)	8 N.C. Central (12/4/19)	1 Three times, last Auburn (1/11/20)	1 Four times, last Auburn (1/11/20)	2 Three times, last Tenn. (1/15/20)	19 Auburn (1/11/20)	 BROWN	11 N.C. Central (12/4/19)	8 N.C. Central (12/4/19)	1 Three times, last Auburn (1/11/20)	1 Four times, last Auburn (1/11/20)	2 Three times, last Tenn. (1/15/20)	19 Auburn (1/11/20)
16 N.C. Central (12/4/19)	5 Two times, last NCCU (12/4/19)	1 Two times, last A. Peay (12/30/19)	1 W. Carolina (11/5/19)	3 Two times, last Del. St. (11/15/19)	31 The Citadel (11/12/19)	 CRUMP	25 Texas Southern (12/3/18)	6 Clemson (11/20/18)	5 Two times, last Texas (11/26/19)	1 Four times, last WCU (11/5/19)	3 Two times, last Del. St. (11/15/19)	32 Texas (1/26/19)
37 Michigan St. (11/26/19)	9 W. Carolina (11/5/19)	7 Delaware St. (11/15/19)	3 Michigan St. (11/26/19)	4 Two times, last Mich. St. (11/26/19)	38 Michigan St. (11/26/19)	 EDWARDS	37 Michigan St. (11/26/19)	9 W. Carolina (11/5/19)	7 Delaware St. (11/15/19)	3 Michigan St. (11/26/19)	4 Two times, last Mich. St. (11/26/19)	38 Michigan St. (11/26/19)
16 Ga. Southern (12/23/19)	9 Austin Peay (12/30/19)	3 Delaware St. (11/15/19)	1 11 times, last Tenn. (1/15/20)	3 N.C. Central (12/4/19)	34 SMU (12/20/19)	 CAMARA	16 Ga. Southern (12/23/19)	9 Austin Peay (12/30/19)	3 Delaware St. (11/15/19)	1 11 times, last Tenn. (1/15/20)	3 N.C. Central (12/4/19)	34 SMU (12/20/19)
-	1 N.C. Central (12/4/19)	-	-	1 Dayton (11/25/19)	3 Three times, last Miss. St. (1/18/20)	 ETTER	-	1 N.C. Central (12/4/19)	-	-	1 Dayton (11/25/19)	3 Three times, last Miss. St. (1/18/20)
15 Arizona State (12/14/19)	5 Delaware St. (11/15/19)	4 W. Carolina (11/5/19)	2 W. Carolina (11/5/19)	2 Two times, last Auburn (1/11/20)	19 Arizona State (12/14/19)	 FAGAN	15 Arizona State (12/14/19)	6 Texas Southern (12/3/18)	4 Three times, last WCU (11/5/19)	2 W. Carolina (11/5/19)	2 Two times, last Auburn (1/11/20)	36 Illinois State (11/19/18)
19 W. Carolina (11/5/19)	5 Michigan St. (11/26/19)	8 Two times, last SMU (12/20/19)	-	3 Kentucky (1/7/20)	35 SMU (12/20/19)	 WHEELER	19 W. Carolina (11/5/19)	5 Michigan St. (11/26/19)	8 Two times, last SMU (12/20/19)	-	3 Kentucky (1/7/20)	35 SMU (12/20/19)
26 Two times, last GT (11/20/19)	14 Delaware St. (11/15/19)	4 The Citadel (11/12/19)	2 Two times, last Miss. St. (1/18/20)	3 Three times, last Memphis (1/4/20)	37 SMU (12/20/19)	 HAMMONDS	31 Illinois State (11/19/18)	14 Delaware St. (11/15/19)	5 Saint Mary's (11/26/17)	2 Four times, last Miss. St. (1/18/20)	3 Six times, last Memphis (1/4/20)	37 SMU (12/20/19)
4 Three times, last NCCU (12/4/19)	5 Michigan St. (11/26/19)	1 Two times, last Kentucky (1/7/20)	4 N.C. Central (12/4/19)	1 Michigan St. (11/26/19)	21 Michigan St. (11/26/19)	 HOWARD	4 Three times, last NCCU (12/4/19)	5 Michigan St. (11/26/19)	1 Two times, last Kentucky (1/7/20)	4 N.C. Central (12/4/19)	1 Michigan St. (11/26/19)	21 Michigan St. (11/26/19)
8 Delaware St. (11/15/19)	4 Two times, last A. Peay (12/30/19)	-	1 Austin Peay (12/30/19)	1 Chaminade (11/27/19)	13 Dayton (11/25/19)	 PEAKE	8 Delaware St. (11/15/19)	4 Two times, last A. Peay (12/30/19)	-	1 Austin Peay (12/30/19)	1 Chaminade (11/27/19)	13 Dayton (11/25/19)
-	2 Austin Peay (12/30/19)	-	1 Austin Peay (12/30/19)	-	2 Two times, last A. Peay (12/30/19)	 TURNIER	-	2 Austin Peay (12/30/19)	-	1 Austin Peay (12/30/19)	-	2 Two times, last A. Peay (12/30/19)