







TV - SEC Network+ PBP: Kevin Ingram Analyst: Jessica Holman Radio - UK Sports Network PBP: Darren Headrick 630AM WLAP (Lexington)

Live Stats

kentucky.statbroadcast.com Password: gocats1920 (home games only)

Evan Crane (wesley.crane@uky.edu) and Cami Moore (camiran.moore@uky.edu) Tickets (home games)

Sunday, March 1 - 2:05 p.m. ET Memorial Gymnasium (14,326) - Lexington, Ky.

UK Athletics Communication and Public Relations · (859) 257-3838 · ukathletics.com

UKathleticstix.com Reserved - \$10 General Admission - \$8 Kids/Seniors - \$5

Follow the Cats

Twitter: @KentuckyWBB Instagram: @KentuckyWBB Facebook: /KentuckyWBB

	2019-20 KENTUCKY	WBB SCHEDULI	Ē
Octol	ber/November 2019		
30	SOUTHERN INDIANA [EXH]		W, 80-44
5	MOUNT ST. MARY'S	SEC NETWORK+	W, 67-44
10	at Middle Tennessee	ESPN+	W, 67-52
13	STETSON	SEC NETWORK+	W, 67-48
16	at Virginia	ACCN Extra	W, 50-47
21	MOREHEAD STATE	SEC NETWORK+	W, 79-54
26	GRAMBLING STATE	SEC NETWORK+	W, 81-35
_	1 2040		
	mber 2019	050 NETWORK	04 50
1	AUSTIN PEAY	SEC NETWORK	W, 81-52
4	CHARLOTTE	SEC NETWORK+	W, 86-39
8	SAMFORD	SEC NETWORK+	W, 79-49
11	WINTHROP [®]	ESPN3	W, 91-36
15 21	#7/7 LOUISVILLE [®] at California	ESPN Cal Live Stream	L, 67-66 W, 63-61
21	at California	Cal Live Stream	VV, 03-01
lanua	ary 2020		
2	at #4/5 South Carolina*	SECN Whip.	L, 72-99
5	#22/23 TENNESSEE*	ESPN2	W, 80-76
9	at Alabama*	SEC Network+	w, 81-71
12	at Florida*	ESPNU	w, 65-45
16	#12/12 TEXAS A&M*	SEC NETWORK	W, 76-54
19	at LSU*	SEC Network	L, 65-59
27	AUBURN*	SEC NETWORK	W, 68-61
30	at Missouri*	SEC NETWORK	W, 62-47

February 2020

	,		
2	FLORIDA*	SEC NETWORK	L, 70-62
6	ALABAMA*	SEC NETWORK+	W, 66-62
9	at #25/rv Arkansas*	ESPN2	L, 85-103
16	#6/5 MISSISSIPPI STATE*	ESPN2	W, 73-62
20	at Ole Miss*	SEC Network+	W, 94-52
23	#1/1 SOUTH CAROLINA*	ESPN2	L, 67-58
27	GEORGIA*	SEC NETWORK+	W, 88-77

March 2020

1	at Vanderbilt*	SECN Whip.	2:05 p.m.
4-8	SEC Tournament (N1)	SECN/ESPNU/2	TBD
20-23	NCAA First & Second Rounds (1	N2)	TBD
27-30	NCAA Regionals (N3)		TBD

April 2020

3 & 5 NCAA Final Four (N4) TBA

* denotes SEC game; SEC Whip. = SEC Network Whiparound Coverage of all games (full game on SECN+); All game times are EST and subject to change due to TV selection; All home games are ALL CAPS and will be played at Memorial Coliseum unless noted otherwise; & denotes game at Rupp Arena; N1 – SEC Tournament – Greenville, S.C. (Bon Secours Wellness Arena); N2 – NCAA First & Second Rounds – TBD; N3 – NCAA Regionals – Greenville, S.C. (Bon Secours Wellness Arena), Fort Wayne, Ind. (Allen County War Memorial Coliseum), Portland, Ore. (Moda Center), Dallas, Texas (Moody Coliseum); N4 – NCAA Final Four - New Orleans, La. (Smoothie King Center)



Record: 21-6, 10-5 SEC Home: 14-3 | Away: 7-3 | Neutral: 0-0

Ranking: No. 15 (AP)/No. 16 (Coaches) Last Game: W, 88-77 vs Georgia (2/27) Coach: Matthew Mitchell (Miss. State, '95) Overall: 332-160 (.674) (15th season) R at UK: 302-131 (.697) (13th season)

Record: 13-15, 3-11 SEC

Home: 9-6 | Away: 3-7 | Neutral: 1-2

Ranking: not ranked

Last Game: L, 61-55 at rv/rv LSU (2/27) Coach: Stephanie White (Purdue, 1999) Overall: 41-78 (.344) (4th season) at VU: 41-78 (.344) (4th season)

QUICK NOTES

- Kentucky is in its 46th season with a 844-546 (.607) all-time record.
- The Wildcats have had great success in Memorial Coliseum, sitting at 461-159 (.743) overall in the historic building, including a 173-33 (.839) mark under head coach Matthew Mitchell.
- Kentucky has secured its 20th 20-win season in program history and its 10th under head coach Matthew Mitchell this season. The Wildcats have also secured at least 10 wins in league play for the 10th time under Matthew Mitchell. Prior to Mitchell, Kentucky had never won 10 league games in a season. (League moved to 11 games in 92).
- Kentucky is currently ranked No. 15 in the AP Top 25 after starting its season ranked or receiving votes for the 11th time under Mitchell.
- UK has played its best basketball this season at home, sitting 14-3 at home and 13-2 at Memorial Coliseum. In its 17 home games, UK is averaging 74.6 points per game, hitting 43.0 percent from the field and 38.1 percent from 3. The Wildcats are limiting opponents to 56.1 points per game at home and have a field-goal percentage defense of 38.9 forcing 21.2 turnovers per game with a +9.2 turnover margin.
- Kentucky has hit 10 or more 3s in 13 games this season, including a school record four straight games in December (Charlotte, Samford, Winthrop, Louisville). For the year, UK is hitting 36.7 percent from 3 ranking 19th nationally in 3s per game and 14th nationally in 3PFG%.
- UK has forced 17 of its 27 opponents into 20+ turnovers. The Wildcats have forced 554 turnovers this year and scored 615 points off those miscues amassing 31% of its total scoring. UK has scored 20+ points off turnovers in 21 games, including 31 vs. UF and Ole Miss.
- Kentucky ranks third nationally and first in the SEC in turnover margin at +8.48. UK sits 26th nationally in turnovers forced per game and 12th nationally in fewest turnovers committed per game.
- Rhyne Howard tied a school record with 43 points vs. Alabama. She is the first player in school history to score 37 or more points in consecutive games and the first UK player to score 25+ points in five straight games. Currently, Howard ranks second nationally and leads the SEC in points per game at 23.2 while she is also 12th nationally in 3s per game and 5th nationally in total points scored with 557.
- In 45 years, Kentucky has 95 wins over ranked opponents, including 54 of those wins coming under Mitchell.





2019-20 KENTUCKY WBB ROSTER

NUMERICAL						
No.	Name	Pos.	CI.	Ht.	Hometown/High School/Previous College	
1	Sabrina Haines	G	RSr.	5-10	Phoenix, Ariz./Desert Vista HS/Arizona State	
3	KeKe McKinney	F	Jr.	6-1	Knoxville, Tenn./Fulton HS	
5	Blair Green	G	So.	6-0	Harlan County, Ky./Harlan County HS	
10	Rhyne Howard	G	So.	6-2	Cleveland, Tenn./Bradley Central HS	
11	Deasia Merrill	F	Fr.	6-1	Villa Rica, Ga./Villa Rica HS	
12	Amanda Paschal	G	RSr.*	5-7	Brooklyn, N.Y./Chipley HS/Gulf Coast State	
14	Tatyana Wyatt	F	Jr.	6-2	Columbus, Ga./Columbus HS	
15	Chasity Patterson	G	Jr.	5-5	Houston, Texas/North Shore/Texas	
21	Ogechi Anyagaligbo	F	RSr.*	6-1	Miami, Fla./Miami Country Day/Stony Brook	
23	Kameron Roach	G	Jr.	5-6	Hopkins, S.C./Lower Richland HS	
32	Jaida Roper	G	Sr.	5-6	Memphis, Tenn./Houston HS	
34	Emma King	G	Fr.	5-10	Stanford, Ky./Lincoln County HS	
44	Nae Nae Cole	С	RSr.*	6-3	Gainesville, Va./Paul VI HS/NC State	
44%	Dre'una Edwards	F	So.	6-2	Las Vegas, Nev./Liberty HS/Utah	

ALPHABETICAL							
No.	Name	Pos.	Cl.	Ht.	Hometown/High School/Previous College		
21	Ogechi Anyagaligbo	F	RSr.*	6-1	Miami, Fla./Miami Country Day/Stony Brook		
44	Nae Nae Cole	С	RSr.*	6-3	Gainesville, Va./Paul VI HS/NC State		
44%	Dre'una Edwards	F	So.	6-2	Las Vegas, Nev./Liberty HS/Utah		
5	Blair Green	G	So.	6-0	Harlan, Ky/Harlan County HS		
1	Sabrina Haines	G	RSr.	5-10	Phoenix, Ariz./Desert Vista HS/Arizona State		
10	Rhyne Howard	G	So.	6-2	Cleveland, Tenn./Bradley Central HS		
34	Emma King	G	Fr.	5-10	Stanford, Ky./Lincoln County HS		
3	KeKe McKinney	F	Jr.	6-1	Knoxville, Tenn./Fulton HS		
11	Deasia Merrill	F	Fr.	6-1	Villa Rica, Ga./Villa Rica HS		
12	Amanda Paschal	G	RSr.*	5-7	Brooklyn, N.Y./Chipley HS/Gulf Coast State		
15	Chasity Patterson	G	Jr.	5-5	Houston, Texas/North Shore/Texas		
23	Kameron Roach	G	Jr.	5-6	Hopkins, S.C./Lower Richland HS		
32	Jaida Roper	G	Sr.	5-6	Memphis, Tenn./Houston HS		
14	Tatyana Wyatt	F	Jr.	6-2	Columbus, Ga./Columbus HS		
0/ -1	0/ departure planer will git aut 2010 20 according to NCAA transfer wilds						

[%] denotes player will sit out 2019-20 season due to NCAA transfer rules

Coaching Staff

Head Coach: Matthew Mitchell (Mississippi State, 1995) – 15th season, 13th as Kentucky Head Coach **Associate Head Coach:** Kyra Elzy (Tennessee, 1999, 2001) – 4th season, 8th at Kentucky

Assistant Coach: Niya Butts (Tennessee, 2000; Tennessee Tech, 2002) – 4th season, 9th at Kentucky **Assistant Coach:** Amber Smith (Kentucky, 2011) – 2nd season, 9th at Kentucky (player/support staff)

Support Staff

Assistant Athletics Director/Women's Basketball: Amy Tilley (Kentucky, 2007; EKU, 2011 & 2014)

Special Assistant to the Head Coach: Lin Dunn (UT Martin, 1969)

Sr. Associate AD/Women's Basketball Admin.: Rachel Baker (Berea College, 1999; Ohio State, 2001)

Director of Recruiting: Aisha Foy (Radford, 2016; Southeast Missouri State, 2018)

Recruiting Assistant: Jackie Clark (Kentucky, 2015; Kentucky, 2017)

Director of Player Development: Daniel Boice (Arizona, 2014, 2016)

Coaching Video Coordinator: Tony Nakashima (Pacific Union, 2010)

Staff Support Associate: Carrie Marshall (Kentucky, 2003)

Creative Director: Kim Troxall (SCAD, 1994)

Senior Athletic Trainer: Courtney Jones (Purdue, 2001) Nutrition Coach: Monica Fowler (Kentucky, 2010) Team Physician: Dr. Robert Hosey (Virginia Tech, 1989)

Strength & Conditioning Coach: John Spurlock (Hanover College, 2005) Academic Counselor: Tiffany Hayden (Kentucky, 2001; Louisville, 2009) Communications and PR Director: Evan Crane (Kentucky, 2010) Communications and PR Assistant: Cami Moore (Kentucky, 2018)

Equipment Manager: Kortez Wilson (Kentucky, 2014)

BY CLASS

Seniors (5)

Ogechi Anyagaligbo Nae Nae Cole Sabrina Haines Amanda Paschal Jaida Roper

Juniors (4)

KeKe McKinney Chasity Patterson Kameron Roach Tatyana Wyatt

Sophomores (3)

Dre'una Edwards Blair Green Rhyne Howard

Freshmen (2)

Emma King Deasia Merrill

BY HEIGHT

5-5	Chasity Patterson
5-6	Jaida Roper
	Kameron Roach
5-7	Amanda Paschal
5-10)Sabrina Haines
	Emma King
6-0	Blair Green
6-1	Ogechi Anyagaligbo
	KeKe McKinney
	Deasia Merrill
6-2	Tatyana Wyatt
	Rhyne Howard
	Dre'una Edwards
6-3	Nae Nae Cole

PRONUNCIATION

Ogechi Anyagaligbo

(oh-GECH-ee on-ya-gull-LEE-bo)

Jaida Roper (JAY-duh)

Tatyana Wyatt (TOT-e-on-uh)

Amanda Paschal (PAS-kel)

Rhyne Howard (pronounced like RYAN)

^{*} denotes player has already graduated from UK with a bachelor's degree



2019-20 RADIO/TELEVISION CHART




5-10 - R-Sr. - TR - G Phoenix, Ariz. (Arizona St./Desert Vista HS)



6-1 – Jr. – F Knoxville, Tenn. (Fulton HS)



6-0 - So. - GHarlan County, Ky. (Harlan County HS)



6-2 – So. – G Cleveland, Tenn. (Bradley Central HS)



6-1 – Fr. – F Villa Rica, Ga. (Villa Rica HS)



5-7 – R-Sr. – G Brooklyn, N.Y. (Chipley HS/Gulf Coast St. JC)



6-2 – Jr. – F Columbus, Ga. (Columbus HS)



5-5 – Jr. – T – G Houston, Texas (North Shore HS/Texas)



6-1 - R-Sr. - F Miami, Fla. (Miami County Day HS/Stony Brook)



5-6 – Jr. – G Hopkins, S.C. (Lower Richland HS)



5-6 – Sr. – G Memphis, Tenn. (Houston HS)



5-10 – Fr. – G Stanford, Ky. (Lincoln County HS)



6-3 – R-Sr. – TR – C Gainesville, Va. (NC State/Paul VI HS)



6-2 – So. – F Las Vegas, Nev. (Liberty HS/Utah)



* sitting out 2019-20 season due to NCAA transfer rules



Head Coach 13th Season Louisville, Miss.



Associate Head Coach (8th overall at UK) LaGrange, Ky.



Assistant Coach (9th overall at UK) Americus, Ga.



Assistant Coach (9th overall at UK) Winter Haven, Fla.



Asst. AD/Director of Ops. (10th overall at UK) Somerset, Ky.





RHYNE HOWARD · 6-2 · SOPHOMORE · GUARD · CLEVELAND, TENN.

- Only player in program history to record 25+ points in 5 straight games. Scored 37 vs. Tennessee and school-record tying 43 at Alabama.
- Hit seven 3s against UT and Alabama, First UK player to hit seven or more 3s in consecutive games, First UK player to score 37+ in consecutive games.
- Missed three games with finger injury but has returned and scored 20+ in each game since including two double-doubles vs. MSU and SC.



SABRINA HAINES · 5-10 · RS-JUNIOR · GUARD · PHOENIX, ARIZ.

- Is 54-of-129 from 3 this season, including hitting two or more 3s in 9 of last 14 games. Has 10+ points in 17 games. Has 3+ 3s in 11 games.
- Clutch for Kentucky against Auburn with season-high tying 17 points hitting four 3s with five rebounds. Had 15 points vs. TAMU with three 3s.
- Huge for Kentucky in its win vs. Alabama at home, hitting four 3s with six rebounds and four assists. Played 37 minutes in the game with 14 points.



JAIDA ROPER \cdot 5-6 \cdot SENIOR \cdot GUARD \cdot MEMPHIS, TENN.

- Amazing performance vs. Winthrop with a career-high 30 points, going 12-of-13 from the field and 3-of-4 from 3 with four assists.
- Has started the last 16 games for UK. Had 6 assists at Ole Miss. Leads UK with 95 assists this season, adding 30 steals. Scored 10+ in 11 games.
- Went 11-11 from FT line vs. UGA 13th player in program history to attempt 10 or more FTs and hit every attempt in a game for UK.



KEKE MCKINNEY · 6-1 · JUNIOR · FORWARD · KNOXVILLE. TENN.

- Missed 4 games due to severe headaches but returned vs. Auburn with 13 points (6-6 FG, 1-1 3FG) with eight rebounds. Had five blocks vs. Bama.
- Hit two big 3s and went 3-of-4 from the field against Tennessee with four rebounds, a block, assist and steal. Is 20-of-50 from 3 this season. First career double-double against Stetson with 10 points and 10 rebounds in 32 minutes of play. Leads UK this season with 39 blocks.



TATYANA WYATT · 6-2 · JUNIOR · FORWARD · COLUMBUS, GA.

- Started 20 games this season averaging 5.2 points and second with 3.7 rebounds. Career-high tying 10 rebounds against Stetson with nine points.
- Played key minutes in Kentucky's win vs. Mississippi State with eight points and six rebounds adding a block. Had 9 points and a block at Ole Miss.
- Strong performance against Winthrop with 10 points and six rebounds going 4-of-8 from the field and 2-of-2 from 3. Is 9-of-21 from 3 this year.



BLAIR GREEN · 6-0 · SOPHOMORE · GUARD · HARLAN COUNTY. KY.

- Has started 7 games. Best game vs. TAMU with career-high tying 13 points hitting three 3s. At Ole Miss, went 4-of-5 from FG, 2-2 from 3 for 10 pts.
- Tied a career high in scoring against Winthrop with 13 points, going 5-of-13 from the field and 2-of-5 from 3 with four rebounds and two steals.
- Scored 12 points vs. Morehead State and Grambling State, marking the first time she has accomplished the feat in consecutive games in her career.



AMANDA PASCHAL · 5-7 · RS-SENIOR · GUARD · BROOKLYN. N.Y.

- Started against Missouri and scored a career-high 18 points going 8-of-14 from the field with a 3-pointer, five rebounds, three assists.
- Led Kentucky against Middle Tennessee scoring a team-high 16 points with six rebounds and three assists. Had career-high 8 assists against MSU. Off the bench to score 13 points with three steals at South Carolina. Has 75 assists this season and has led UK in assists eight times this season.



EMMA KING · 5-10 · FRESHMAN · GUARD · STANFORD, KY.

- Played a season-high 17 minutes against Winthrop scoring three points with two rebounds and two assists. Has played in 12 games.
- Came off the bench to play 12 minutes and knocked down two 3s in the season opener vs. Mount St. Mary's. Hit a 3 against Charlotte.
- Led Lincoln County in scoring as a senior averaging 18.5 points and 7.3 rebounds while hitting 44.3 percent from the field and 38.2 percent from 3.



CHASITY PATTERSON · 5-6 · JUNIOR · GUARD · HOUSTON, TEXAS

- Career game against Arkansas scoring 32 points going 11-of-18 from the field, 5-of-7 from 3 and 5-of-5 from the FT line with four rebounds.
- Great performance against Mississippi State with 15 points, going 6-of-11 from the field and 3-of-4 from the free-throw line with three rebounds.
- First game at Kentucky was win at Cal, scoring nine points with four steals and four rebounds. Had 12 points vs. Mizzou, including 10pts in 2nd qtr.



OGECHI ANYAGALIGBO · 6-1 · RS-SENIOR · FORWARD · MIAMI. FLA.

- Strong performance off the bench against Tennessee, playing 21 minutes with six points and five rebounds, playing great interior defense.
- Huge 22 minutes in the post at Middle Tennessee with 10 points and seven rebounds, going 5-of-7 from the field. Started vs. Alabama with 7 pts.
- Shined on Senior Night playing 20 minutes and scoring 10 points with four rebounds going 5-of-8 from the field.



NAE NAE COLE · 6-3 · RS-SENIOR · CENTER · GAINESVILLE, VA.

- Huge career-high 22 minutes against Texas A&M scoring four points with two rebounds a block and a steal. Played great interior defense vs. TAMU.
- Played six minutes against Austin Peay and scored seven points with a rebound going 3-of-4 from the field and 1-of-2 from the free-throw line.
- Played 11 minutes at Virginia her home state scoring four points with one rebound. Was a perfect 4-of-4 from the free-throw line in the game.



KAMERON ROACH · 5-6 · JUNIOR · GUARD · HOPKINS. S.C.

- Played in 13 games in 2018-19 seeing 4.2 minutes per game before she tore her Achilles towards the end of 2018-19.
- Is still recovering from the injury last season but should be available for Kentucky closer to league play.
- Saw six minutes in the 2018-19 season opener vs. Alabama State with three steals, four rebounds and recorded her first 3 in a game



DEASIA MERRILL · 6-1 · FRESHMAN · FORWARD · VILLA RICA. GA.

- Will miss the 2019-20 season due to an ACL injury in her right knee that she sustained in preseason practice.
- Was a three-time Atlanta Journal-Constitution First-Team All-State performer and was class 5A player of the year as a senior averaging 25.6 points, 15.4 rebounds, 6.3 assists, 5.2 steals and 4.2 blocks per game



DRE'UNA EDWARDS · 6-2 · SOPHOMORE · FORWARD · LAS VEGAS. NEV.

- Transfered to UK after her freshman season at Utah averaging 11.6 points and 6.7 rebounds en route to Pac-12 Freshman of the Year honors.
- Scored 20 or more points three times for the Utes, including 18 double-digit scoring games. Had 21 points vs. UCLA and Arizona.
- Will miss the 2019-20 season due to NCAA transfer rules and a torn ACL she sustained at the end of the 2019 season.



NATIONAL POLLS

THE ASSOCIATED PRESS TOP 25 South Carolina(27) 27-1 747 Baylor(2) 25-1 713 Oregon(1) 25-2 700 24-3 Stanford 635 Louisville 25-3 624 UConn 23-3 605 Maryland 23-4 587 NC State 23-3 523 UCLA 23-4 493 10 Mississippi State 23-5 447 27-2 415 11 Gonzaga Texas A&M 22-5 387 12 379 13 Arizona 22-5 Northwestern 24-3 347 15 Kentucky 20-6 336 DePaul 25-4 324 16 20-8 272 17 Oregon State 18 Iowa 22-5 260 19 Florida State 21-6 198 South Dakota 192 20 26-2 Missouri State 23-3 165 21 127 21-7 22 Indiana 23 Princeton 21-1 83 Arizona State 19-9 TCU 20-5 59

USA TODAY/COACHES PRESEASON TOP 25

Other UK opps receiving votes: Arkansas 44

1	South Carolina	27-1	761
2	Baylor	26-1	743
3	Oregon	26-2	727
4	Connecticut	23-3	660
5	Louisville	25-3	638
6	Stanford	24-4	632
7	Maryland	23-4	592
8	UCLA	23-4	512
9	Mississippi State	23-5	453
10	Gonzaga	27-2	451
11	NC State	23-4	434
12	South Dakota	26-2	368
13	Arizona	22-5	367
14	Texas A&M	22-5	349
15	DePaul	25-4	336
16	Kentucky	20-6	300
17	Missouri State	23-3	289
18	Oregon State	20-8	286
19	Northwestern	24-3	280
20	Iowa	22-5	210
21	Princeton	21-1	175
22	Florida State	21-6	165
23	Florida Gulf Coast	27-2	160
24	Indiana	21-7	53
25	TCU	20-5	39
O+h	or LIV apperactiving votoe: Arkance	20	

Other UK opps receiving votes: Arkansas 29

W	/FF	K-R	Y-V	٧F	FK

	WELLIN DI WELLIN		
DATE		AP	COACHES
Preseason		13	16
Nov. 12		13	
Nov. 19		13	14
Nov. 26		14	14
Dec. 3		15	14
Dec. 10		14	11
Dec. 17		14	13
Dec. 24		13	13
Dec. 31		13	13
Jan. 7		14	14
Jan. 14		11	11
Jan. 21		12	13
Jan. 28		13	13
Feb. 4		15	15
Feb. 11		18	19
Feb. 18		14	16
Feb. 25		15	16
March 4			
March 11			

March 18

BY THE BIG BLUE NUMBERS

career points for Rhyne Howard, ranking 28th all-time at UK

wins in Kentucky Women's Basketball history

points for Rhyne Howard this season, ranking 5th nationally

wins by Coach Mitchell in his 13 seasons at Kentucky

3-pointers made this season which ranks 19th in the nation

percent graduation rate under Coach Mitchell

number of ranked teams UK had defeated under Coach Mitchell

players have received All-SEC honors under Coach Mitchell

straight semesters with a overall team GPA above a 3.0

straight seasons ranking top 25 in national attendance

NCAA Tournament appearances under Coach Mitchell

Sweet 16 appearances under Coach Mitchell





WOMEN'S BASKETBALL

KENTUCKY'S RECORD WHEN...

	ALL	SEC
Leading or tied at halftime	18-2	9-1
Trailing at halftime	3-4	1-4
Shoot 50 percent or higher	4-0 0-0	1-0 0-0
Shoot 60 percent or higher Shoot less than 50 percent	17-6	9-5
Shoot higher percentage than opp.	13-0	5-0
Shoot lower percentage than opp	8-6	5-5
Opp. shoot worse than 50 percent	21-3	10-3
Opp. shoot 50 percent or higher Opp. shoot 60 percent or higher	0-3 0-1	0-2 0-1
Score less than 60 points	1-2	0-2
Score 60 or more points	20-4	10-3
Score 70 or more points	12-2 8-1	6-2 4-1
Score 80 or more points Score 90 or more points	2-0	1-0
Score 100 or more points	0-0	0-0
Opp. score 30 or less points	0-0	0-0
Opp. score 40 or less points Opp. score 50 or less points	3-0 9-0	0-0 2-0
Opp. score 60 or less points	14-0	4-0
Opp. score 70 or less points	18-4	7-3
Opp. score 80 or less points	21-4	10-3
Opp. score 60 or more points Opp. score 70 or more points	7-6 3-3	6-5 3-3
Opp. score 80 or more points	0-2	0-2
Opp. score 90 or more points	0-2	0-2
Outrebound or same as opponent	11-0	3-0
Outrebounded by opponent	10-6 20-4	7-5 10-3
Commit fewer turnovers than opp. Commit same turnovers as opp.	0-0	0-0
Commit more turnovers than opp.	1-2	0-2
Commit single digit turnovers	4-1	2-0
Force 20 or more turnovers Force 25 or more turnovers	15-2 5-0	5-2 2-0
Make 6 or more 3-pointers	18-5	9-4
Make 5 or fewer 3-pointers	3-1	1-1
Opp. make 6 or more 3-pointers	5-2	2-2
Opp. make 5 or fewer 3-pointers	14-4 6-4	6-3 4-3
Game decided by 10 pts or less: Game decided by 1-5 pts:	4-1	2-0
Game decided by 6-10 pts:	2-3	2-3
Game decided by 11-15 pts:	4-0	3-0
Game decided by 16+ pts:	11-2 0-0	3-2 0-0
Overtime games: Televised games:	19-6	10-5
SEC Network+	11-0	4-0
ESPNU	1-0	1-0
ESPN2 ESPN+	2-2 1-0	2-2 0-0
SEC Network	3-3	3-3
ESPN	0-1	0-0
ACC Network Extra	1-0	0-0
Games vs. AP ranked opponents: Games vs. AP Top 10	3-3 1-2	3-2 1-1
Games following a loss:	6-0	5-0
Games following a win:	14-6	5-5
More points in the paint than opp.:	7-1	1-1
Fewer points in the paint than opp.:	9-5 5-0	7-4 2-0
Same points in the paint than opp.: More points off turnovers:	20-3	10-2
Fewer points off turnovers:	1-3	0-3
Same points off turnovers:	0-0	0-0
More bench points than opp.: Fewer bench points than opp.:	13-2 8-4	7-2 3-3
Same bench points as opp.:	0-0	0-0
More 2nd-chance points than opp.:	13-1	3-1
Fewer 2nd-chance points than opp.:	8-4	7-3
Same 2nd-chance points as opp.: One UK player scores 10+:	0-1 1-1	0-1 0-1
Two UK players score 10+:	5-2	2-2
Three UK players score 10+	10-3	6-2
Four UK players score 10+:	2-0	1-0
Five UK players score 10+:	3-0 0-0	1-0 0-0
Six UK players score 10+: Seven UK players score 10+:	0-0	0-0
Eight UK players score 10+:	0-0	0-0
On Monday:	1-0	1-0
On Tuesday: On Wednesday:	2-0 4-0	0-0 0-0
On Thursday:	7-1	6-1
On Friday:	0-0	0-0
On Saturday:	2-0	0-0
On Sunday: In November:	5-5 6-0	3-4 0-0
In December:	5-0 5-1	0-0
In January:	6-2	6-2
In February:	4-3	4-3
In March: In April:	0-0 0-0	0-0 0-0
	5 0	5 0

SERIES HISTORY VS. VANDERBILT

- Vanderbilt leads the all-time series in games played against Kentucky, 24-28 including a 14-9 mark in games played in Nashville.
- Kentucky has won three of the last four meetings with the lone setback being a 70-55 loss at Vanderbilt on Jan. 15, 2018. UK had won four straight in Nashville prior to the 2018 meeting.
- Vandy dominated the series in the early 2000s winning 15 of 15 to start the century but the Wildcats have won 12 of the last 14.
- Matthew Mitchell is 13-5 against Vanderbilt during his UK tenure.

SENIORS SHINE IN SENIOR DAY WIN VS. GEORGIA

- It was another successful Senior Day for Kentucky against Georgia as the Wildcats earned
 a key 88-77 victory and got strong contributions from its five seniors. Three seniors scored
 in double figures with Sabrina Haines scoring 15 while Jaida Roper had 14 and Ogechi
 Anyagaligbo had 10. Amanda Paschal had four points and four rebounds while Nae Nae Cole
 played five minutes in the game.
- Rhyne Howard led Kentucky with 25 points, including 13 in the fourth quarter. UK scored 53 points in the first half its most in a league game this season while it had 20 assists marking the second time in the last three games the Wildcats have had 20 or more dimes.

CATS SHOW IMPROVEMENT AGAINST NO. 1 SOUTH CAROLINA

- After allowing South Carolina to 99 points including 60 points in the paint and getting
 outrebounded by 20 boards including a 17-11 margin on the offensive glass and 25-7 edge
 in second-chance points, the Wildcats toughened up and showed some fight second time
 around against the Gamecocks on Feb. 23.
- UK limited South Carolina to 67 points in the latest outing its second-fewest in league play
 this season while it closed the rebounding margin to just -7 while the teams were tied
 10-10 on the offensive glass. Second-chance points were also tied in the game 6-6 while UK
 cut the paint points down to 38, including allowing just 14 in the second half.

OFFENSE EXPLODES AT OLE MISS

- Kentucky's 42-point win was its fourth largest margin of victory in an SEC game in program history, largest margin of victory in an SEC road game in program history, and largest margin of victory in an SEC game since Jan. 20, 2013 vs. Auburn (44 points).
- UK's 94 points in the game was a season high and the most points UK has scored in an SEC road game since also scoring 94 against Vanderbilt on Jan. 23, 2983.
- The 58 points scored in the second half by Kentucky was more than 14 of their opponents' total points scored in a game this season. UK also had a +14 rebounding margin in the game which was its best in an SEC road game since +15 at LSU on Jan. 19, 2017. UK's 23 assists was also its most assists in an SEC game since Jan. 26, 2016 vs. Ole Miss.
- Five Wildcats scored in double figures in the game for the third time this season and the first time in league play. UK is 3-0 when five or more players scoring 10+ this season.
- UK hit 11 3s in the game with seven players hitting a shot from long range.

DEFENSE ANSWERS CALL IN WIN VS. NO. 6 MISSISSIPPI STATE

- Kentucky earned its biggest win of the season vs. No. 6 Mississippi State, limiting the Bulldogs to a season-low tying 62 points en route to a 73-62 win. The Wildcats held the Bulldogs to nine points in each the first and third quarter tying a season-low points scored in a quarter for MSU and the first time they had been held to single digits twice in a game.
- The win for Kentucky was its first over a top-10 team since taking down No. 2/3 Mississippi State back in February 2017 in Lexington.
- Rhyne Howard led Kentucky with 26 points adding 10 rebounds for her 10th double-double
 of the season. Chasity Patterson scored 15 points while Jaida Roper scored 14 points going
 7-of-8 from the free-throw line. UK outscored the Bulldogs 22-9 in the third quarter and
 then scored the first four points of the fourth quarter to take its lead to 20 before MSU
 ended the game on a 21-12 run to close the gap late.

PATTERSON'S CAREER DAY NOT ENOUGH AT NO. 25 ARKANSAS

- Rhyne Howard returned for the first time since injuring her finger against Arkansas and scored 20 points but it was junior guard Chasity Patterson that stole the show with a careerbest 32 points, going 11-of-18 from the field, 5-of-7 from 3 and 5-of-5 from the free-throw line. Patterson had four rebounds in the game as well.
- Her performance was the bright spot for Kentucky, who gave up a season-high 103 points to the Razorbacks, who went 14-of-21 from 3, shot 59.3 percent from the field as a team and outrebounded UK by 14. Arkansas scored 65 points in the second half.



WILDCATS FOUND WAYS TO WIN WITHOUT HOWARD

- UK's win vs. Alabama was Kentucky's second without its star guard Rhyne Howard, who missed three games with a fractured finger on her left (non-shooting) hand. It was Sabrina Haines that stepped up big for Kentucky against the Tide, scoring 14 points and hitting four 3s. Jaida Roper had 10 points while Chasity Patterson had 11 points. UK's three post players McKinney had 9 points while Wyatt and Anyagaligbo had 7 points played well vs. Alabama. It was the first time this season those three have each scored 7+ in the same game. UK hit seven 3s in the game vs. Alabama and scored 21 points off turnovers. UK's 18 assists against Alabama was a season-high in an SEC game for the Wildcats.
- Prior to UK's disappointing loss to Florida, UK played a complete game against Missouri defeating the Tigers 62-47 in Columbia. Amanda Paschal was the star for UK in the game scoring a career-high 18 points going 8-of-14 from the field with five rebounds. Blair Green scored 11 points, hitting two 3s and led UK for the first time in her career with 7 rebs.
- UK's loss to Florida came after the Wildcats had a 29-19 lead at halftime before allowing UF to score 51 points in the second half. The Wildcats hit just three 3s in the game and shot 37.9 percent from the field. UF outrebounded UK 45-27 including 17 offensive rebounds.
- In its three games without Howard, UK averaged 63.3 points per game, hit 40.2 percent from the field, 23.7 percent from 3 and allowed 59.7 points per game with a -10 rebounding margin. UK's turnover margin during that stretch was +9.3.

KENTUCKY HANGS ON LATE VS. AUBURN

- It looked to be another impressive SEC victory in the making vs. Auburn with Kentucky up 42-22 with 3:02 to go in the second quarter but things turned quickly as Auburn got hot from the field and the Wildcats got cold. AU went on a 29-9 run over the next 14 minutes to tie the game 51-51 with 8:40 to go. UK would end on a 17-10 run to secure the win.
- Sabrina Haines was the bright spot for Kentucky in the third quarter. The guard hit a free throw with 2:28 remaining in the quarter which was UK's first point of the stanza and followed with back-to-back 3s to propel UK to a 51-47 lead at the end of the quarter. Haines finished with a season-high tying 17 points, hitting four 3s with five rebounds.
- Howard, who left the game in the third quarter with a dislocated finger, provided heroics for Kentucky when she returned with just over four minutes remaining. The guard scored in the paint (with her injured left hand), hit two clutch free throws, got a steal and sunk another free throw and then went and got a block on the other end to secure the win.
- KeKe McKinney was huge in the game. She went 6-of-6 from the field, 1-of-1 from 3 for 13
 points and eight rebounds, adding a steal and block. She played a team-high 29 minutes.

CATS DOWN NO. 12 TEXAS A&M WITH BALANCED SCORING, DEFENSE

- It was an all-around great performance for the Wildcats against No. 12 Texas A&M with
 three players scoring in double figures including a career-high 13 points from Blair Green,
 who hit three 3s. Rhyne Howard led UK with 24 points 10 in the 4th quarter while Sabrina
 Haines hit three 3s and scored 15 points. Howard also had 11 rebounds for her third double-double of the season. TAMU's 54 points tied its fewest point total of the season.
- The second quarter was a bright spot in the game as Howard was sidelined most of the quarter with foul trouble but UK still scored 21 points with Green, Patterson and Haines combining for 14 points. Nae Nae Cole was huge defensively in the game, limiting TAMU's posts from scoring. Cole ended with four points in a career high 22 minutes of play.
- UK won the game 76-54 scoring 27 points in the 4th quarter marking back-to-back 20+ point wins in SEC play for the first time since 2012-13 when UK did it three times.
- The Aggies entered the game averaging 43.6 rebounds per game with a +11.9-rebounding margin but the Wildcats out rebounded TAMU 33-29. This is the second game in a row that the Wildcats have won the rebounding margin.

PATTERSON, DEFENSE SHINE IN ROAD WIN AT FLORIDA

- Chasity Patterson scored 20 points, including 13 in the first half when the Wildcats were struggling to score to lift UK past Florida, 65-45. Patterson hit two 3s late in the second quarter to push UK into a 28-23 halftime lead it would not relinquish. Sabrina Haines had 12 points hitting two 3s while Rhyne Howard led UK with 22 scoring 18 in the second half.
- The UK defense was superb in the game, limiting Florida to a then-season-low 45 points. The Gators did not score more than 12 points in a quarter marking the fourth time this season UK has limited an opponent to 12 points or less in every quarter and the first time UK has done that in a road game. The Gators were coming off scoring 83 points at Auburn and 68 points at home to Vanderbilt. UK went just 22-of-70 from the field in the game and 6-of-24 from 3, but forced 25 turnovers and had 31 points off those miscues to secure the win.

HOWARD TIES SCHOOL RECORD WITH 43 POINTS VS. ALABAMA

• Rhyne Howard tied the Kentucky women's record with 43 points as the Wildcats beat

KENTUCKY UNDER COACH MITCHELL

(2007-Present) Home Games	Tota
Home Games	. 183-43
Memorial Coliseum	. 174-33
Rupp ArenaRoad Games	9-10
Road Games	83-67
Neutral Sites	36-21
SEC Games:	. 129-75
Home	73-29
RoadRegular season, non-conference	56-46
Regular season, non-conference	. 143-34
Home	. 107-10
Road	27-21
Neutral	9-3
vs. ranked teams in non-conference	13-16
SEC Tournament	
NCAA Tournament	17-9
WNIT	3-2
Leading or tied at halftime	
Trailing at halftime	56-103
Trailing at halftimeShoot 50 percent or higher	. 30 103 51-5
Shoot less than 50 percent	JI J
Shoot higher percentage than opp	166 17
Shoot lower percentage than opp	20-17 20-112
Shooting same percentage as opp	Z-Z
Opp. shoots worse than 50 percent Opp. shoots 50 percent or higher	. 292-89 10 42
Opp. Shoots 50 percent of higher	10-42
Score fewer than 60 points	24-52
Score 60 or more points	. 2/2-/5
Score 70 or more points	. 196-32
Score 80 or more points	
Score 90 or more points	45-1
Score 100 or more points	18-0
Opp. scores 30 or fewer points	
Opp. scores 40 or fewer points	23-0
Opp. scores 50 or fewer points	73-1
Opp. scores 60 or fewer points	. 176-13
Opp. scores 70 or fewer points	. 257-50
Opp. scores 80 or fewer points	
Opp. scores 60 or more points	122-101
Opp. scores 70 or more points	41-75
Opp. scores 80 or more points	5_38
Opp. scores 80 or more points	5-50
Opp. scores 90 or more points Outrebounds or same as opponent	2-12 . 198-44
Opp. scores 90 or more points Outrebounds or same as opponent	2-12 . 198-44
Opp. scores 90 or more points Outrebounds or same as opponent Outrebounded by opponent	2-12 . 198-44 . 104-87
Opp. scores 90 or more points	2-12 . 198-44 . 104-87 . 250-69 4-11
Opp. scores 90 or more points	2-12 . 198-44 . 104-87 . 250-69 4-11
Opp. scores 90 or more points	2-12 . 198-44 . 104-87 . 250-69 4-11 48-51
Opp. scores 90 or more points	2-12 . 198-44 . 104-87 . 250-69 4-11 48-51 36-1
Opp. scores 90 or more points	2-12 . 198-44 . 104-87 . 250-69 4-11 48-51 36-1 . 169-43
Opp. scores 90 or more points	2-12 . 198-44 . 104-87 . 250-69 4-11 48-51 36-1 . 169-43
Opp. scores 90 or more points	2-12 . 198-44 . 104-87 . 250-69 4-11 48-51 36-1 . 169-43 . 134-89 . 115-75
Opp. scores 90 or more points	2-12 . 198-44 . 104-87 . 250-69 4-11 48-51 36-1 . 169-43 . 134-89 . 115-75
Opp. scores 90 or more points	2-12 . 198-44 . 104-87 . 250-69 4-11 48-51 36-1 . 169-43 . 134-89 . 115-75 57-34 46-24
Opp. scores 90 or more points Outrebounds or same as opponent Outrebounded by opponent Commits fewer turnovers than opp. Commits same turnovers as opp. Commits more turnovers than opp. Force 30 or more turnovers Makes 6 or more 3-pointers Makes 5 or fewer 3-pointers. Game decided by 10 pts or fewer: Game decided by 1-5 pts: Game decided by 11-15 pts: Game decided by 16+ pts:	2-12 . 198-44 . 104-87 . 250-69 4-11 48-51 36-1 . 169-43 . 134-89 . 115-75 57-34 46-24 . 137-24
Opp. scores 90 or more points Outrebounds or same as opponent Outrebounded by opponent Commits fewer turnovers than opp. Commits same turnovers as opp. Commits more turnovers than opp. Force 30 or more turnovers Makes 6 or more 3-pointers Makes 5 or fewer 3-pointers. Game decided by 10 pts or fewer: Game decided by 1-5 pts: Game decided by 11-15 pts: Game decided by 11-15 pts: Game decided by 16+ pts: Overtime games	2-12 . 198-44 . 104-87 . 250-69 4-11 48-51 169-43 . 134-89 . 115-75 57-34 46-24 . 137-24
Opp. scores 90 or more points Outrebounds or same as opponent Outrebounded by opponent Commits fewer turnovers than opp. Commits same turnovers as opp. Commits more turnovers than opp. Force 30 or more turnovers Makes 6 or more 3-pointers Makes 5 or fewer 3-pointers Game decided by 10 pts or fewer: Game decided by 1-5 pts: Game decided by 11-15 pts: Game decided by 16+ pts: Overtime games Televised games	2-12 . 198-44 . 104-87 . 250-69 4-11 . 169-43 . 134-89 . 115-75 57-34 46-24 11-58
Opp. scores 90 or more points Outrebounds or same as opponent Outrebounded by opponent Commits fewer turnovers than opp. Commits same turnovers as opp. Commits more turnovers than opp. Force 30 or more turnovers Makes 6 or more 3-pointers Makes 5 or fewer 3-pointers Game decided by 10 pts or fewer: Game decided by 1-5 pts: Game decided by 1-15 pts: Game decided by 16+ pts: Overtime games Televised games Games vs. ranked opponents	2-12 . 198-44 . 104-87 . 250-69 4-11 48-51 . 169-43 . 134-89 . 115-75 57-34 46-24 . 137-24 11-5 . 211-98 54-73
Opp. scores 90 or more points Outrebounds or same as opponent Outrebounded by opponent Commits fewer turnovers than opp. Commits same turnovers as opp. Commits more turnovers than opp. Force 30 or more turnovers Makes 6 or more 3-pointers Makes 5 or fewer 3-pointers Game decided by 10 pts or fewer: Game decided by 11-15 pts: Game decided by 11-15 pts: Game decided by 16+ pts: Overtime games Televised games Games vs. ranked opponents Games vs. top 10 ranked opponents	2-12 2198-44 104-87 250-69 4-11 48-51 36-1 36-1 115-75 57-34 46-24 137-24 11-5 54-73 54-73 54-73 54-73
Opp. scores 90 or more points Outrebounds or same as opponent Outrebounded by opponent Commits fewer turnovers than opp. Commits same turnovers as opp. Commits more turnovers than opp. Force 30 or more turnovers Makes 6 or more 3-pointers Makes 5 or fewer 3-pointers. Game decided by 10 pts or fewer: Game decided by 1-5 pts: Game decided by 11-15 pts: Game decided by 11-15 pts: Overtime games Televised games Games vs. ranked opponents Games vs. top 10 ranked opponents Games following a loss	2-12 . 198-44 . 104-87 . 250-69 4-11 48-51 36-1 . 169-43 . 115-73 . 134-89 . 115-73 . 137-24 . 11-5 . 211-98 . 211-98 . 17-46 . 17-46 . 17-46
Opp. scores 90 or more points Outrebounds or same as opponent Outrebounded by opponent Commits fewer turnovers than opp. Commits same turnovers as opp. Commits more turnovers than opp. Force 30 or more turnovers Makes 6 or more 3-pointers Makes 5 or fewer 3-pointers Game decided by 10 pts or fewer: Game decided by 1-5 pts: Game decided by 11-15 pts: Game decided by 11-15 pts: Game decided by 16+ pts: Overtime games Televised games Games vs. ranked opponents Games vs. top 10 ranked opponents Games following a loss Games following a win	2-12 198-44 104-87 250-69 4-11 48-51 136-43 134-89 115-75 57-34 137-24 137-24 11-5 211-98 54-73 17-46 84-34 204-96
Opp. scores 90 or more points Outrebounds or same as opponent Outrebounded by opponent Commits fewer turnovers than opp. Commits same turnovers as opp. Commits more turnovers than opp. Force 30 or more turnovers Makes 6 or more 3-pointers Makes 5 or fewer 3-pointers Game decided by 10 pts or fewer: Game decided by 1-5 pts: Game decided by 1-5 pts: Game decided by 16+ pts: Overtime games Televised games Games vs. ranked opponents Games vs. top 10 ranked opponents Games following a loss. Games following a win More points in the paint than opp.	2-12 198-44 104-87 250-69 4-11 48-51 36-1 134-89 115-75 57-34 46-24 137-24 11-5 211-98 54-73 17-46 204-96 . 204-96
Opp. scores 90 or more points Outrebounds or same as opponent Outrebounded by opponent Commits fewer turnovers than opp. Commits same turnovers as opp. Commits more turnovers than opp. Force 30 or more turnovers Makes 6 or more 3-pointers Makes 5 or fewer 3-pointers Game decided by 10 pts or fewer: Game decided by 1-5 pts: Game decided by 11-15 pts: Game decided by 16+ pts: Overtime games Televised games Games vs. ranked opponents Games vs. top 10 ranked opponents Games following a loss Games following a win More points in the paint than opp. Fewer points in the paint than opp.	2-12 2-18-44 104-87 250-69 4-11 48-51 36-1 134-89 57-34 46-24 11-5 211-98 54-73 17-46 84-34 204-96 204-93 204-93 204-33 81-88
Opp. scores 90 or more points Outrebounds or same as opponent Outrebounded by opponent Commits fewer turnovers than opp. Commits same turnovers than opp. Commits more turnovers than opp. Force 30 or more turnovers Makes 6 or more 3-pointers Makes 5 or fewer 3-pointers. Game decided by 10 pts or fewer: Game decided by 1-5 pts: Game decided by 11-15 pts: Game decided by 16+ pts: Overtime games Televised games Games vs. top 10 ranked opponents Games following a loss Games following a win More points in the paint than opp. Fewer points in the paint than opp.	2-12 198-44 104-87 250-69 4-11 48-51 169-43 134-89 115-75 57-34 46-24 11-5 211-98 54-73 17-46 84-34 204-96 204-33 81-88 81-88
Opp. scores 90 or more points Outrebounds or same as opponent Outrebounded by opponent Commits fewer turnovers than opp. Commits same turnovers as opp. Commits more turnovers than opp. Force 30 or more turnovers Makes 6 or more 3-pointers Makes 5 or fewer 3-pointers Game decided by 10 pts or fewer: Game decided by 1-5 pts: Game decided by 11-15 pts: Game decided by 11-15 pts: Overtime games Televised games Games vs. ranked opponents Games vs. top 10 ranked opponents Games following a loss Games following a loss Games following a win More points in the paint than opp. Fewer points in the paint than opp. Same points in the paint than opp. More bench points than opp.	2-12 198-44 104-87 250-69 4-11 48-51 36-1 115-75 57-34 46-24 11-5 211-98 54-73 17-10 204-96 204-33 81-88 17-10 223-58
Opp. scores 90 or more points Outrebounds or same as opponent Outrebounded by opponent Commits fewer turnovers than opp. Commits same turnovers as opp. Commits more turnovers than opp. Force 30 or more turnovers Makes 6 or more 3-pointers Makes 5 or fewer 3-pointers Game decided by 10 pts or fewer: Game decided by 1-5 pts: Game decided by 11-15 pts: Game decided by 11-15 pts: Game decided by 10 pts or fewer: Game following a loss Games following a loss Games following a win More points in the paint than opp. Fewer points in the paint than opp. Fewer bench points than opp.	2-12 2-18-44 104-87 4-11 48-51 36-1 115-75 57-34 11-5 211-98 54-73 17-46 204-96 204-33 17-10 223-58 223-58 75-70
Opp. scores 90 or more points Outrebounds or same as opponent Outrebounded by opponent Commits fewer turnovers than opp. Commits same turnovers as opp. Commits more turnovers than opp. Force 30 or more turnovers Makes 6 or more 3-pointers Makes 5 or fewer 3-pointers Game decided by 10 pts or fewer: Game decided by 1-5 pts: Game decided by 1-5 pts: Game decided by 16+ pts: Overtime games Televised games Games vs. ranked opponents Games vs. top 10 ranked opponents Games following a loss Games following a win More points in the paint than opp. Fewer points in the paint than opp. More bench points than opp. Fewer bench points than opp. Same bench points than opp.	2-12 198-44 104-87 250-69 4-11 48-51 36-1 134-89 115-75 57-34 46-24 137-24 11-5 211-98 54-73 17-46 204-96 204-96 204-33 81-88 17-10 223-58 75-70 75-70
Opp. scores 90 or more points Outrebounds or same as opponent Outrebounded by opponent Commits fewer turnovers than opp. Commits same turnovers than opp. Force 30 or more turnovers than opp. Force 30 or more turnovers Makes 6 or more 3-pointers. Makes 5 or fewer 3-pointers. Game decided by 10 pts or fewer: Game decided by 1-5 pts: Game decided by 11-15 pts: Game decided by 11-15 pts: Overtime games Televised games Games vs. top 10 ranked opponents Games following a loss. Games following a win More points in the paint than opp. Fewer points in the paint than opp. Same points in the paint than opp. Fewer bench points than opp. Same bench points than opp. Same bench points than opp. More 2nd-chance points than opp.	2-12 198-44 104-87 250-69 4-11 36-1 36-1 115-75 57-34 11-5 211-98 54-73 17-46 84-34 204-96 204-38 81-88 17-10 223-58 75-70 198-62
Opp. scores 90 or more points Outrebounds or same as opponent Outrebounded by opponent Commits fewer turnovers than opp. Commits same turnovers as opp. Commits more turnovers than opp. Force 30 or more turnovers than opp. Force 30 or more turnovers Makes 6 or more 3-pointers Makes 5 or fewer 3-pointers Game decided by 10 pts or fewer: Game decided by 1-5 pts: Game decided by 1-15 pts: Game decided by 16+ pts: Overtime games Televised games Games vs. ranked opponents Games vs. top 10 ranked opponents Games following a loss Games following a win More points in the paint than opp. Fewer points in the paint than opp. Fewer bench points than opp. Same bench points than opp. Fewer bench points than opp. Fewer 2nd-chance points than opp. Fewer 2nd-chance points than opp.	2-12 198-44 104-87 250-69 4-11 48-51 169-43 .134-89 .115-75 57-34 46-24 11-5 .211-98 54-73 17-46 84-34 204-96 204-33 81-88 75-70 198-62 198-62
Opp. scores 90 or more points Outrebounds or same as opponent Outrebounded by opponent Commits fewer turnovers than opp. Commits same turnovers as opp. Commits more turnovers than opp. Force 30 or more turnovers Makes 6 or more 3-pointers Makes 5 or fewer 3-pointers Game decided by 10 pts or fewer: Game decided by 1-5 pts: Game decided by 11-15 pts: Game decided by 11-15 pts: Overtime games Televised games Games vs. ranked opponents Games vs. top 10 ranked opponents Games following a loss Games following a win More points in the paint than opp. Fewer points in the paint than opp. Same bench points than opp. Fewer bench points than opp. Fewer bench points as opp. More 2nd-chance points than opp. Same 2nd-chance points than opp. Same 2nd-chance points than opp.	2-12 198-44 104-87 250-69 4-11 48-51 36-1 115-75 57-34 46-24 11-5 211-98 54-73 17-46 204-96 204-33 81-88 17-10 223-58 75-70 4-3 198-62 88-62 88-62
Opp. scores 90 or more points Outrebounds or same as opponent Outrebounded by opponent Commits fewer turnovers than opp. Commits same turnovers as opp. Commits more turnovers than opp. Force 30 or more turnovers Makes 6 or more 3-pointers Makes 5 or fewer 3-pointers Game decided by 10 pts or fewer: Game decided by 1-5 pts: Game decided by 11-15 pts: Game decided by 11-15 pts: Game decided by 10 pts or fewer: Game so, 10 pts: Games vs. top 10 ranked opponents Games vs. top 10 ranked opponents Games following a loss. Games following a loss. Games following a loss. Games following a win More points in the paint than opp. Fewer points in the paint than opp. Same points in the paint than opp. Fewer bench points than opp. Fewer bench points than opp. Fewer 2nd-chance points than opp. Same 2nd-chance points as opp. On Monday.	2-12 2-18-44 104-87 250-69 4-11 48-51 36-1 134-89 115-75 57-34 46-24 137-24 17-46 204-96 204-33 17-10 223-58 75-70 4-3 198-62 82-60 82-60 82-60 82-60 82-60 82-60 82-60 82-60
Opp. scores 90 or more points Outrebounds or same as opponent Outrebounded by opponent Commits fewer turnovers than opp. Commits same turnovers than opp. Commits more turnovers than opp. Force 30 or more turnovers Makes 6 or more 3-pointers Makes 5 or fewer 3-pointers Makes 5 or fewer 3-pointers Game decided by 10 pts or fewer: Game decided by 11-15 pts: Game decided by 11-15 pts: Game decided by 16+ pts: Overtime games Televised games Games vs. ranked opponents Games vs. ranked opponents Games following a loss. Games following a win More points in the paint than opp. Fewer points in the paint than opp. Same points in the paint than opp. Same points in the paint than opp. Same bench points than opp. Fewer bench points than opp. Same bench points as opp. More 2nd-chance points than opp. Same 2nd-chance points as opp. On Monday.	2-12 2-18-44 104-87 36-1 .
Opp. scores 90 or more points Outrebounds or same as opponent Outrebounded by opponent Commits fewer turnovers than opp. Commits same turnovers as opp. Commits more turnovers than opp. Force 30 or more turnovers Makes 6 or more 3-pointers Makes 5 or fewer 3-pointers Game decided by 10 pts or fewer: Game decided by 1-5 pts: Game decided by 1-15 pts: Game decided by 16+ pts: Overtime games Televised games Games vs. ranked opponents Games vs. top 10 ranked opponents Games following a loss Games following a win More points in the paint than opp. Fewer points in the paint than opp. Same bench points than opp. Same bench points than opp. Fewer bench points than opp. Same bench points than opp. Fewer 2nd-chance points than opp. Fewer 2nd-chance points than opp. Same 2nd-chance points than opp. Same 2nd-chance points than opp.	2-12 198-44 104-87 250-69 4-11 48-51 169-43 134-89 115-75 57-34 46-24 11-5 211-98 24-96 204-96 204-33 81-88 75-70 4-3 198-62 198-62 22-9 14-10 14-5 14-5 14-5
Opp. scores 90 or more points Outrebounds or same as opponent Outrebounded by opponent Commits fewer turnovers than opp. Commits same turnovers as opp. Commits more turnovers than opp. Force 30 or more turnovers Makes 6 or more 3-pointers Makes 5 or fewer 3-pointers Game decided by 10 pts or fewer: Game decided by 1-5 pts: Game decided by 1-15 pts: Game decided by 16+ pts: Overtime games Televised games Games vs. ranked opponents Games vs. top 10 ranked opponents Games following a loss Games following a win More points in the paint than opp. Fewer points in the paint than opp. Same bench points than opp. Same bench points than opp. Fewer bench points than opp. Same bench points than opp. Fewer 2nd-chance points than opp. Fewer 2nd-chance points than opp. Same 2nd-chance points than opp. Same 2nd-chance points than opp.	2-12 198-44 104-87 250-69 4-11 48-51 169-43 134-89 115-75 57-34 46-24 11-5 211-98 24-96 204-96 204-33 81-88 75-70 4-3 198-62 198-62 22-9 14-10 14-5 14-5 14-5
Opp. scores 90 or more points Outrebounds or same as opponent Outrebounded by opponent Commits fewer turnovers than opp. Commits same turnovers as opp. Commits more turnovers than opp. Force 30 or more turnovers Makes 6 or more 3-pointers Makes 5 or fewer 3-pointers Game decided by 10 pts or fewer: Game decided by 1-5 pts: Game decided by 11-15 pts: Game decided by 11-15 pts: Game decided by 16+ pts: Overtime games Televised games Games vs. ranked opponents Games vs. top 10 ranked opponents Games following a loss Games following a win More points in the paint than opp. Fewer points in the paint than opp. Same points in the paint than opp. Fewer bench points than opp. Fewer bench points than opp. Fewer bench points than opp. Fewer 2nd-chance points than opp. Fewer 2nd-chance points than opp. Same 2nd-chance points than opp. Same 2nd-chance points than opp. Same 2nd-chance points than opp. Tuesday. On Tuesday. On Tuesday. On Friday.	2-12 198-44 104-87 250-69 4-11 48-51 136-43 134-89 115-75 57-34 11-5 211-98 54-73 17-46 204-96 204-96 223-58 75-70 4-3 198-62 82-60 22-9 14-10 14-5 212-9 37-70 4-3 37-70
Opp. scores 90 or more points Outrebounds or same as opponent Outrebounded by opponent Commits fewer turnovers than opp. Commits same turnovers as opp. Commits more turnovers than opp. Force 30 or more turnovers Makes 6 or more 3-pointers Makes 5 or fewer 3-pointers Makes 5 or fewer 3-pointers Game decided by 10 pts or fewer: Game decided by 11-15 pts: Game decided by 11-15 pts: Overtime games Televised games Games vs. ranked opponents Games vs. top 10 ranked opponents Games following a loss Games following a win More points in the paint than opp. Fewer points in the paint than opp. Same points in the paint than opp. Same bench points than opp. Fewer bench points than opp. Same bench points as opp. More 2nd-chance points than opp. Same 2nd-chance points as opp. On Monday. On Tuesday. On Thursday. On Friday. On Saturday.	2-12 2-18 4-104-87 36-1 36-1 36-1 36-1 36-1 36-1 36-1 36-1 36-1 36-1 36-1 36-1 36-1 36-1 36-1 36-1 36-1 36-1
Opp. scores 90 or more points Outrebounds or same as opponent Outrebounded by opponent Commits fewer turnovers than opp. Commits same turnovers as opp. Commits more turnovers than opp. Force 30 or more turnovers Makes 6 or more 3-pointers Makes 5 or fewer 3-pointers Makes 5 or fewer 3-pointers Game decided by 10 pts or fewer: Game decided by 11-15 pts: Game decided by 11-15 pts: Overtime games Televised games Games vs. ranked opponents Games vs. top 10 ranked opponents Games following a loss Games following a win More points in the paint than opp. Fewer points in the paint than opp. Same points in the paint than opp. Same bench points than opp. Fewer bench points than opp. Same bench points as opp. More 2nd-chance points than opp. Same 2nd-chance points as opp. On Monday. On Tuesday. On Thursday. On Friday. On Saturday.	2-12 2-18 4-104-87 36-1 36-1 36-1 36-1 36-1 36-1 36-1 36-1 36-1 36-1 36-1 36-1 36-1 36-1 36-1 36-1 36-1 36-1
Opp. scores 90 or more points Outrebounds or same as opponent Outrebounded by opponent Commits fewer turnovers than opp. Commits same turnovers as opp. Commits more turnovers than opp. Force 30 or more turnovers Makes 6 or more 3-pointers Makes 5 or fewer 3-pointers Makes 5 or fewer 3-pointers Game decided by 10 pts or fewer: Game decided by 11-15 pts: Game decided by 11-15 pts: Overtime games Televised games Games vs. ranked opponents Games vs. top 10 ranked opponents Games following a loss Games following a win More points in the paint than opp. Fewer points in the paint than opp. Same points in the paint than opp. Same bench points than opp. Fewer bench points than opp. Same bench points as opp. More 2nd-chance points than opp. Same 2nd-chance points as opp. On Monday. On Tuesday. On Thursday. On Friday. On Saturday.	2-12 2-18 48-51 36-1 169-43 115-75 17-74 11-5 211-98 54-73 17-46 84-34 204-96 204-33 81-88 17-10 223-58 17-46 84-34 11-5 201-33 36-12 36-12 36-12 37-70 46-3 198-62 22-9 14-10 14-5 22-2 33-39 37-8 30-12 102-55
Opp. scores 90 or more points Outrebounds or same as opponent Outrebounded by opponent Commits fewer turnovers than opp. Commits same turnovers as opp. Commits more turnovers than opp. Force 30 or more turnovers Makes 6 or more 3-pointers Makes 5 or fewer 3-pointers Makes 5 or fewer 3-pointers Game decided by 10 pts or fewer: Game decided by 1-5 pts: Game decided by 11-15 pts: Overtime games Televised games Games vs. ranked opponents Games vs. top 10 ranked opponents Games following a loss Games following a win More points in the paint than opp. Fewer points in the paint than opp. Fewer bench points than opp. Same bench points than opp. Same bench points than opp. Fewer 2nd-chance points than opp. Fewer 2nd-chance points than opp. Same 2nd-chance points than opp. Fewer 2nd-chance points than opp. Same 2nd-chance points than opp. Fewer 2nd-chance points than opp. Trusday. On Wonday On Tursday. On Thursday. On Friday On Saturday. On Saturday. On Saturday. In November	2-12 2-18 4-10 48-51 48-51 169-43 115-75 17-76 46-24 11-5 211-98 54-73 17-46 84-34 204-96 204-33 81-88 75-70 4-3 198-62 198-62 22-9 14-10 14-5 37-8 30-12 102-55 74-9
Opp. scores 90 or more points Outrebounds or same as opponent Outrebounded by opponent Commits fewer turnovers than opp. Commits same turnovers as opp. Commits more turnovers than opp. Force 30 or more turnovers Makes 6 or more 3-pointers Makes 5 or fewer 3-pointers. Game decided by 10 pts or fewer: Game decided by 1-5 pts: Game decided by 11-15 pts: Game decided by 11-15 pts: Overtime games Televised games Games vs. ranked opponents Games vs. top 10 ranked opponents Games following a loss Games following a win More points in the paint than opp. Fewer points in the paint than opp. Same points in the paint than opp. Fewer bench points than opp. Fewer bench points than opp. Fewer bench points than opp. Same bench points than opp. Same 2nd-chance points than opp. Same 2nd-chance points than opp. Same 2nd-chance points than opp. On Monday. On Tuesday. On Tursday. On Sturday. On Sturday. On Sunday In November In December	2-12 2-18 4-10 48-51 36-1 169-43 115-75 57-34 46-24 11-5 211-98 54-73 17-46 204-96 204-33 81-88 75-70 4-3 19-62 19-62 19-62 19-62 19-7
Opp. scores 90 or more points Outrebounds or same as opponent Outrebounded by opponent Commits fewer turnovers than opp. Commits same turnovers than opp. Commits more turnovers than opp. Force 30 or more turnovers Makes 6 or more 3-pointers Makes 5 or fewer 3-pointers Makes 5 or fewer 3-pointers Game decided by 10 pts or fewer: Game decided by 11-15 pts: Game decided by 11-15 pts: Overtime games Televised games Games vs. ranked opponents Games vs. ranked opponents Games following a loss. Games following a win More points in the paint than opp. Fewer points in the paint than opp. Same points in the paint than opp. Same bench points than opp. Fewer bench points than opp. Same bench points as opp. More 2nd-chance points than opp. Same 2nd-chance points than opp. On Monday. On Tuesday. On Tuesday. On Saturday. On Saturday. On Sunday In November In January.	2-12 . 198-44 . 104-87 . 250-69 4-11 48-51 36-1 . 169-43 . 134-89 . 115-75 57-34 11-5 . 211-98 54-73 17-46 84-34 204-96 204-33 81-88 75-73 198-62 25-60 198-62 22-2 33-39 14-15 22-2 83-39 17-29 72-39
Opp. scores 90 or more points Outrebounds or same as opponent Outrebounded by opponent Commits fewer turnovers than opp. Commits same turnovers than opp. Force 30 or more turnovers than opp. Force 30 or more turnovers Makes 6 or more 3-pointers. Makes 5 or fewer 3-pointers. Makes 5 or fewer 3-pointers. Game decided by 10 pts or fewer: Game decided by 1-5 pts: Game decided by 11-15 pts: Game decided by 11-15 pts: Game decided by 16+ pts: Overtime games Televised games Games vs. ranked opponents. Games following a loss. Games following a win More points in the paint than opp. Fewer points in the paint than opp. Same points in the paint than opp. Fewer bench points than opp. Fewer bench points than opp. Fewer bench points than opp. Fewer 2nd-chance points than opp. Fewer 2nd-chance points than opp. On Monday. On Tuesday. On Wednesday. On Thursday. On Saturday. On Sunday. In November In January. In February.	2-12 . 198-44 . 104-87 . 250-69 4-11 48-51 36-1 . 169-43 . 134-89 . 115-75 57-34 46-24 11-5 . 211-98 54-73 17-46 84-34 . 204-96 204-33 17-46 81-38 17-10 . 223-58 75-70 14-15 211-5 211-5 211-98 30-12
Opp. scores 90 or more points Outrebounds or same as opponent Outrebounded by opponent Commits fewer turnovers than opp. Commits same turnovers than opp. Commits more turnovers than opp. Force 30 or more turnovers Makes 6 or more 3-pointers Makes 5 or fewer 3-pointers Makes 5 or fewer 3-pointers Game decided by 10 pts or fewer: Game decided by 11-15 pts: Game decided by 11-15 pts: Overtime games Televised games Games vs. ranked opponents Games vs. ranked opponents Games following a loss. Games following a win More points in the paint than opp. Fewer points in the paint than opp. Same points in the paint than opp. Same bench points than opp. Fewer bench points than opp. Same bench points as opp. More 2nd-chance points than opp. Same 2nd-chance points than opp. On Monday. On Tuesday. On Tuesday. On Saturday. On Saturday. On Sunday In November In January.	2-12 2-18 4-104-87 36-1 48-51 36-1 115-75 115-75 11-5 11-5 211-98 54-73 11-5 211-98 54-73 17-46 84-34 204-96 204-96 204-33 17-46 81-81 198-62 82-60 22-9 14-10 14-5 198-62 14-5 102-55 74-9 74-9 77-23 72-39 57-23 72-39 58-35 72-39 58-35 58-35





WOMEN'S BASKETBAL

SEC STA	NDINGS	(2/28/2	0)		
Team	SEC	Pct.	All		
South Carolina#	15-0	1.000	28-1		
Mississippi State	12-3	.800	24-5		
Texas A&M	10-5	.667	22-6		
Kentucky	10-5	.667	21-6		
Arkansas	9-6	.600	21-7		
LSU	9-6	.600	19-8		
Tennessee	9-6	.600	19-9		
Alabama	7-8	.467	17-11		
Georgia	6-9	.400	15-13		
Florida	6-9	.400	15-13		
Missouri	5-10	.333	8-20		
Auburn	4-11	.267	10-16		
<u>Vanderbilt</u>	3-12	.200	13-15		
Ole Miss	0-15	.000	7-21		
# - Regular season champions					
^ - Tournament champions					

CAREER DOUBLE-DOUBLES

TATYANA WYATT: 1 CAREER (0 SEASON)

2017-18 (1)

20 points, 10 rebounds vs. Evansville, 12-5-17

KEKE MCKINNEY: 1 CAREER (1 SEASON)

2019-20 (1)

10 points, 10 rebounds vs. Stetson, 11-13-19

RHYNE HOWARD: 11 CAREER (6 SEASON) 2019-20 (6)

14 points, 11 rebounds vs. Mount St. Mary's, 11-5-19

13 points, 11 rebounds at Virginia, 11-16-19

22 points, 11 rebounds vs. Texas A&M, 1-17-20

26 points, 12 rebounds at LSU, 1-19-20

26 points, 10 rebounds vs. Miss. State, 2-16-20

24 points, 11 rebounds vs. South Carolina, 2-23-20 2018-19 (5)

25 points, 12 rebounds vs. North Carolina, 11-24-18

17 points, 10 rebounds vs. Morehead State, 11-28-18

25 points, 10 rebounds at Louisville, 12-09-18

20 points, 11 rebounds vs. Ole Miss, 1-13-19

18 points, 14 rebounds vs. Arkansas, 2-17-19

- Alabama 81-71 at Coleman Coliseum. Howard tied the school record of Jennifer O'Neill, who scored 43 points against Baylor on Dec. 6, 2013 in four overtimes.
- This night belonged to the sophomore as she played 39 minutes, making 14-of-21 from the floor, including 7-of-11 from behind the arc. The seven 3s tied her own school record as well. Howard also made 8-of-13 at the line and led the team with six rebounds.
- Howard became the first player in UK history to record five straight games with 25+ points.
 She also is the first player in program history to score 37+ points in consecutive games. The
 43 points are the most scored by an SEC player this year and the fourth most nationally.
- As a team, Kentucky hit 16-of-31 from behind the arc, setting a school record for most 3s made in a game. The previous record was 14, set on January 8, 2012 against Miss. State.

HOWARD DAZZLES VS. TENNESSEE

- Rhyne Howard scored 37 points, which was the most points a UK player has ever scored against Tennessee, leading the Wildcats to a 80-76 win over Tennessee in Memorial.
- Howard's 37 points are the third most points scored in a game by an SEC player this season
 as she hit a school-record tying seven 3s in the game while leading Kentucky in rebounds (9),
 assists (5), steals (3) and blocks (2). Howard is the fifth UK player ever to score 37+ points.
- Sabrina Haines scored 11 points in the game while KeKe McKinney scored eight points with four rebounds. As a team, Kentucky hit a 13 3-pointers while scoring 28 points off 21 Tennessee turnovers. UK's 80 points were the most UT has allowed in a game this season.
- The win was only the 13th all-time for the Wildcats against Tennessee, including 10th all-time win in Lexington against the Lady Vols. It also marked back-to-back wins against UT, marking only the second time in program history UK has won consecutive meetings.

KENTUCKY'S POSTSEASON RESUME

- Kentucky has put together a strong postseason resume this season. Currently, UK has a 21 RPI with a 31 strength of schedule. UK has nine wins over top-100 RPI teams defeating Mississippi State (12), Texas A&M (18), Tennessee (59), Virginia (53), Middle Tennessee (57), Alabama twice (52), Georgia (69) and Charlotte (49). Three of those came on the road.
- The Wildcats only loss outside the top-40 RPI was their setback vs. Florida, who has a 128 RPI. It is worth noting UK did not have national player of the year candidate Rhyne Howard for that game due to injury and earlier in the season fully healthy won at UF by 20 points. If you remove the Florida loss, UK's average RPI loss would be 16. Teams nationally with an average RPI loss of 16 or below and 6 or less losses are Baylor, Maryland, Northwestern, Princeton, South Dakota, Stanford and UConn. UK's reaming game is vs. Vanderbilt (118).

HISTORIC NIGHT IN A HISTORIC VENUE VS. WINTHROP

- It was the Jaida Roper show for Kentucky in its win vs. Winthrop in Rupp Arena as the senior guard scored a career high 30 points doubling her previous high of 15. Roper went 12-of-13 from the field in the game for 92.3% which is the third best field-goal percentage by a player in a single game in program history. Roper is the first UK player to hit over 90 percent from the field in a game since Jennifer Humphrey vs. Mississippi State on Jan. 25, 2007.
- As a team, Kentucky scored a season-best 91 points and went 33-of-63 from the field and 13-of-23 from long range. UK hit 11 3-pointers in the first half which tied the program record for most 3s hit in the first half. UK also hit 11 3s against Detroit on Dec. 1, 1993.

DEPTH EVIDENT EARLY FOR WILDCATS

- All 11 players on UK's roster that have played this season have scored 20 or more points.
- Kentucky has had three different players score 30+ points in a game this season marking only
 the third time in program history the Wildcats have accomplished that. The first time that
 happened was 1981-82 when Valerie Still, Leslie Nichols and Lea Wise accomplished the feat.
 The 1983-84 team also did it with Nichols, Lisa Collins and Karen Mosley each scoring 30+.
- Kentucky scored 50 bench points against Winthrop marking the first time UK has scored 50 bench points in a game since it had 50 against East Tennessee State in the first round of the NCAA Tournament on March 20, 2015. The Wildcats had 45 bench points against Arkansas. UK is 13-2 this year when it has more bench points.
- This is the first time in school history that Kentucky has had two different players score 30+
 points in an SEC road game in the same season (Howard 43 at Alabama; Patterson 32 at Ark.)

OFFENSE COMING TOGETHER

• The seven-game home stretch (Nov. 21-Dec. 15) for UK brought the Wildcat offense back to life after a slow start to the season offensively in its first four games. During the homestand, UK bested or tied its season high in points five times. The stretched started with 79 points against Morehead State before 81 points against Grambling State and Austin Peay. UK scored 86 points against Charlotte, who was 6-1 to start the game and has two wins over Power 5 schools in Boston College and Wake Forest, before 79 points against Samford. UK posted a season-high 91 points against Winthrop.



- Against Austin Peay, UK shot a season-best 56.7 percent from the field with 21 assists.
 Against Charlotte, UK scored 29 points in the first quarter, which was the most in a first quarter this season and the second most in any quarter this year before the Wildcats busted open the gates against Winthrop with 32 first-quarter points. The 32 points were the most in any quarter this season for UK. UK had a season-best 23 assists against Samford.
- UK scored 54 first-half points against Winthrop, which was a season high.
- Although UK lost by 20+ at South Carolina to start league play, the Wildcat offense played well. UK scored its third most points in a road game against an AP Poll Top 5 opponent in the Mitchell era (72) (83 at No. 3 Notre Dame, Dec. 18, 2011; 75 at No. 5 Louisville, Dec. 9, 2018). The 72 points were the most that SC had allowed an opponent this season.
- UK's 80 points against UT was the most the Lady Vols had allowed in a game this season. UK scored a combined 233 points in its first three SEC games, which was the most points scored in the first three games of league action for Kentucky since scoring 252 in 1982-83.
- UK's 85 points vs. Arkansas would have won 190 of 198 SEC games in the Mitchell era.
- In Kentucky's last 10 games, UK is averaging 71.5 points per game. However, the first five games during that stretch (three without Rhyne Howard) UK averaged 63.4 points per game in the last five games (all with Rhyne Howard) UK is averaging 81.8 points per game.

IT'S RAINING 3S!

- After a slow start, UK has found its range from outside siting 228-for-622 from 3-point range
 this season for 36.7 percent. The 228 3s already ranks third most in program history needing
 just 12 more to tie the school record. UK is averaging 8.4 3s per game top-20 nationally.
- The 2020 team is the quickest to 200 made 3s in program history (25 games played). The quickest prior to this season was 27 games played, by last season's squad.
- The Wildcats hit 10 or more 3s in four straight games for the first time in program history. The stretch started with 10 against Charlotte before 11 against Samford and a season-best 13 against Winthrop. UK had 10 3s against UofL.
- UK has hit 10 or more 3s in 13 games this season.
- Kentucky set a school record for most made 3s in a single game (16) at Alabama.
- UK made 13+ 3s in consecutive games (UT and Bama) for the first time in school history.
- Prior to this season, Kentucky made at least 13 3s in a single game three times in school history. Kentucky has now made at least 13 3s in a single game three times this year.
- Overall this year, Howard leads UK with 72 3s made for 38 percent. She ranks top-15 nationally and 2nd in the SEC in 3s made per game at 3.0.
- Kentucky shot 36.4 percent from 3 last season which was the fourth-best 3-point field goal
 percentage for a season in program history and the second best ever during Coach Mitchell's
 tenure. UK hit 234 3-pointers, which was the second most in a season in program history. If
 UK plays 30 games this season it is on pace to hit 252 3s, which would be a school record.
- UK has had seven or more players hit a 3 in three games this season.

DEFENSE POWERING CATS

- Although SEC play has escalated UK's defensive numbers a bit especially SC's 99 points and Arkansas' 103 points - UK has allowed just 58.0 points per game which would be UK's best points allowed average since the 2012-13 team limited teams to 57.9 points per game. UK limited its first 10 opponents to 54 points or less, which was a new program record.
- In 104 quarters this season, UK has limited its opponent to 12 points or less in 50 quarters.
- Teams are shooting just 28.3 percent from long range against the Wildcats. UK has limited its opponents to four or less 3s made in 18 games this season.
- Kentucky held Miss. State to a season-low tying 62 points while holding them to just nine
 points in the first and third quarters. It was the first time this season the Bulldogs who were
 averaging over 80 points per game scored single digits in two quarters of the same game.
- South Carolina's 67 points was its second-fewest in league play this season. UK limited South
 Carolina to just 27 second-half points which was its lowest in league play this season and the
 second lowest for the Gamecocks this year overall. South Carolina's eight points in the fourth
 quarter was its lowest in a quarter in SEC play this season and only SC's second quarter scoring in single digits in league play this season.

TURNOVERS TELL THE TALE

- In 27 games, Kentucky has forced 554 turnovers and scored 614 points off turnovers. The points off turnovers stats comprises 31 percent of UK's total points.
- UK ranks third nationally and first in the SEC in turnover margin at 8.48 per game while it is also top-30 nationally and second in the SEC in turnovers forced per game at 20.5.
- UK has scored 20+ points off turnovers in 21 games and forced 20+ turnovers in 17 games.
- Against Winthrop, UK forced a season-high 35 turnovers and scored a season-high 46 points
 off turnovers. The 46 points scored off turnovers was the most for UK since scoring 51 points
 off turnovers vs. Alabama State in the season opener last year.
- Auburn turned it over 26 times vs. UK with the Cats scoring 25 points off those turnovers.

= '	D-POINT SCURING G	AMES
RHYNE H	OWARD	28
29	vs. Southern	11/11/18
20	vs. UCLA	11/23/18
25	vs. North Carolina	11/24/18
25	at Louisville	12/09/18
25	vs. Murray State	12/21/18
20	vs. Ole Miss	1/13/19
21	at Texas A&M	1/27/19
23	at Alabama	2/11/19
25	vs. Missouri	3/8/19
21	at NC State	3/25/19
24	vs. Stetson	11/13/19
24	vs. Morehead State	11/21/19
27	vs. Grambling State	11/26/19
29	vs. Charlotte	12/04/19
30	vs. Samford	12/08/19
26	vs. Louisville	12/15/19
29	at California	12/21/19
28	at South Carolina	01/02/20
37	vs. Tennessee	01/05/20
43	at Alabama	01/09/20
22	at Florida	01/12/20
24	vs. Texas A&M	01/16/20
26	at LSU	01/19/20
20	at Arkansas	02/09/20
26	vs. Mississippi State	02/16/20
21	at Ole Miss	02/20/20
24	vs. South Carolina	02/23/20
25	vs. Georgia	02/27/20
TATYANA		1
20	vs. Evansville	12/5/17
JAIDA RO	PER	1
30	vs. Winthrop	12/11/19
CHASITY	PATTERSON	3
20	at Florida	01/12/20
25	vs. Florida	02/02/20
32	at Arkansas	02/09/20
_		-,, 20

PO-POINT SCORING GAMES

2019-20 HONORS

RHYNE HOWARD

- Citizen Naismith Trophy Top 50 Watch List
- John R. Wooden Award Top 30 Watch List
- Cheryl Miller Award Preseason Watch List
- WBCA Preseason Wade Watch List
- Preseason All-SEC First Team (league media)
- Preseason All-SEC First Team (league coaches)
- USBWA Ann Meyers Drysdale Award Watch List
- SEC Player of the Week (12/10/19)
- SEC Player of the Week (1/07/20)
- SEC Player of the Week (1/12/20)
- SEC Player of the Week (2/18/20)
- espnW National Player of the Week (1/06/20)
- John R. Wooden Award Top-25 Midseason
- John R. Wooden Award Late Season Top 20
- Citizen Naismith Trophy Top 30 Midseason Watch List
- Cheryl Miller Award Finalist
- Dawn Staley Award Midseason Watch List
- Wade Watch Midseason Watch List



		START	ING LINEUP	RECORDS		
Team	G	G	G	F	F	Result
Mt. St. Mary's	Paschal	Haines	Howard	McKinney	Wyatt	W, 67-44
Middle Tenn.	Paschal	Haines	Howard	McKinney	Wyatt	W, 67-52
Stetson	Paschal	Haines	Howard	McKinney	Wyatt	W, 67-48
Virginia	Paschal	Haines	Howard	McKinney	Wyatt	W, 50-47
Morehead St.	Paschal	Haines	Howard	McKinney	Wyatt	W, 79-54
Grambling St.	Paschal	Haines	Howard	McKinney	Wyatt	W, 81-35
Austin Peay	Paschal	Haines	Howard	McKinney	Anyagaligbo	W, 81-52
Charlotte	Paschal	Haines	Howard	McKinney	Wyatt	W, 86-39
Samford	Paschal	Haines	Howard	McKinney	Wyatt	W, 79-49
Winthrop	Paschal	Haines	Howard	McKinney	Wyatt	W, 91-36
Louisville	Paschal	Haines	Howard	McKinney	Wyatt	L, 67-66
Cal	Roper	Haines	Howard	McKinney	Wyatt	W, 63-61
S. Carolina	Roper	Haines	Howard	McKinney	Wyatt	L, 72-99
Tennessee	Roper	Haines	Howard	McKinney	Wyatt	W, 80-76
Alabama	Roper	Haines	Howard	Green	Wyatt	W, 81-71
Florida	Roper	Haines	Howard	Green	Wyatt	W, 65-45
Texas A&M	Roper	Haines	Howard	Green	Wyatt	W, 76-54
LSU	Roper	Haines	Howard	Green	Wyatt	L, 65-59
Auburn	Roper	Haines	Howard	Green	Wyatt	W, 68-61
Missouri	Roper	Haines	Paschal	Green	Wyatt	W, 62-47
Florida	Roper	Haines	Paschal	Green	Wyatt	L, 62-70
Alabama	Roper	Haines	Paschal	McKinney	Anyagaligbo	W, 66-62
Arkansas	Roper	Haines	Howard	McKinney	Anyagaligbo	L, 85-103
Miss. State	Roper	Haines	Howard	McKinney	Anyagaligbo	W, 73-62
Ole Miss	Roper	Haines	Howard	McKinney	Anyagaligbo	W, 94-52
S. Carolina	Roper	Haines	Howard	McKinney	Anyagaligbo	L, 67-58
Georgia	Roper	Haines	Howard	McKinney	Anyagaligbo	W, 88-77
Vanderbilt						
Record by Line	ups:					
1.	Paschal	Haines	Howard	McKinney	Wyatt	9-1
2.	Roper	Haines	Howard	McKinney	Wyatt	2-1
3.	Paschal	Haines	Howard	McKinney	Anyagaligbo	1-0
4.	Roper	Haines	Howard	Green	Wyatt	4-1
5.	Roper	Haines	Paschal	Green	Wyatt	1-1
6.	Roper	Haines	Paschal	McKinney	Anyagaligbo	1-0
7.	Roper	Haines	Howard	McKinney	Anyagaligbo	3-2
bold indicates la	ast starting li	neup used				

Kentucky forced Ole Miss into 23 turnovers and scored 31 points off those miscues.

RHYNE HOWARD FOR NATIONAL PLAYER OF THE YEAR! RHYNEHOWARD.COM

- It has been an amazing season for the reigning national freshman of the year as Rhyne Howard is averaging 23.2 points per game with 6.4 rebounds per game, 58 assists, 26 blocks and 56 steals. Howard missed three games from Jan. 30 Feb. 6 with a finger injury. So far this season, she ranks high nationally in ...
 - * Total Points: 5th nationally, 1st in SEC
 - * Points Per Game: 2nd nationally, 1st in SEC
 - * FG Made: 26th nationally, 2nd in SEC
 - * 3PFG Made: 31st nationally, 3rd in SEC
 - * 3PFG Per Game: 12th nationally, 2nd in SEC
 - * Free Throws Made: 49th nationally, 2nd in SEC
 - * Steals Per Game: 52nd nationally, 3rd in SEC
- Howard has scored 20+ points 18 times this year and vs. Auburn snapped a stretch with 20+
 in eight straight games. She is only the second UK player every to record 20+ in eight straight
 games. Valerie Still accomplished the feat in a school-record 10 straight games in 1982-83.
- Howard has six double-doubles this season. She had 14 points and 11 rebounds vs. The Mount, 13 points and 11 rebounds at UVA, 24 points and 11 rebounds against Texas A&M, 26 points and 12 rebounds against LSU, 26 points and 10 rebounds vs. Miss. State and 24 points and 11 rebounds vs. South Carolina. Howard is the first UK player since Evelyn Akhator in 2017 to record 10+ rebounds in back-to-back games. Howard is only the seventh player in program history to record back-to-back double-doubles scoring 20+ points in both games and the first since Akhator in 2017.
- Howard scored 29 points against Cal including 24 in the second half and 19 in the fourth quarter. The sophomore hit a jumper in the paint with 3.0 second remaining to give UK the 63-61 win. She was 5-of-5 from the free throw line and hit four 3-pointers.

MEDIA INFORMATION

CREDENTIAL REQUESTS

Requests for media credentials and parking passes for 2019-20 Kentucky WBB home games should be made to Evan Crane at wesley.crane@uky.edu. Requests for UK away games should go to the media relations office of the home team.

UK WEBSITE -- UKATHLETICS.COM

Visit the official University of Kentucky Athletics web site at ukathletics.com. The official Southeastern Conference web site is secsports.com.

GET LIVE STATS ON YOUR LAPTOP!

The University of Kentucky has partnered with StatBroadcast Systems to provide stats technologies, namely its StatMonitr wireless stat monitors and online media stats, at Kentucky home women's basketball games this season. To access live game stats on your personal laptop, go to: http://kentucky.statbroadcast.com.The password is gocats1920.

UK MEDIA CONFERENCE

Each game week in the UK Media Room head coach Matthew Mitchell will hold a press conference to discuss the upcoming game. Selected players are available following the press conference. Check with UK media relations for exact times and dates. Selected quotes from the media conference are available via ukathletics.com.

WEEKDAY INTERVIEWS

Interview Policies-General — All interviews with Kentucky women's basketball players or staff members must be arranged through the Athletics Communication and Public Relations office. Media should never contact a player or coach directly. In accordance with NCAA time management legislation, player interview requests must be submitted by Sunday at noon for the following week. Team locker rooms, and other team quarters are private team areas. Media members are not permitted in these areas unless accompanied by appropriate University personnel.

POST GAME INTERVIEWS

The visiting team coach and select players will be available in the Memorial Coliseum media room following a 10-minute cooling off period. UK's Matthew Mitchell will follow the visiting coach and UK players will be last. A member of the Athletics Communication and Public Relations staff will solicit media requests for players at the final media timeout. After the game, those players will be escorted to the interview area along with their coaches by a member of that school's media relations office as well as a representative of Athletics Communications and Public Relations. Quotes will be available for all working media in the Athletics Communications and Public Relations office and on the official UK web site, ukathletics.com.

PRACTICE SCHEDULE

Practice usually runs from 3:30 - 6 p.m. ET in the Joe Craft Center. Practices are open to the media. However, we ask you to please call in advance due to changing practice schedules during the season. Contact Evan Crane for further information.



- Howard scored 25 or more points in five straight games (UofL, Cal, South Carolina, Tennessee, Alabama) becoming the first player to accomplish that feat in program history.
- The guard scored an impressive 43 points at Alabama, tying the school record for most points in a game with Jennifer O'Neill, who did it vs. Baylor in a four-overtime game. Howard went 14-of-21 from the field, 7-of-11 from 3 and 8-of-13 from the free-throw line.
- Howard's 37 points vs. Tennessee marked the most points scored by a UK player against
 Tennessee in program history. The native of Cleveland, Tennessee, became the fifth UK
 player ever to score 37 or more points in the game and the first since Makayla Epps had 42
 against Mississippi State on Feb. 12, 2015. Howard is the first UK player to post multiple 30+
 point scoring games in the same season since Epps did it three times in 2016-17.
- The back-to-back career games for Howard made her the first player in program history to score 37 or more points in consecutive games. Howard is the first player in school history to have at least seven made three-point field goals in consecutive games.
- Howard has 1,082 career points and became the second-fastest player in program history to 1,000 when she did it in her 53rd career game. Valerie Still hit the mark in 44 games. Now her climb up the career scoring list begins. Follow that on page 14 of the game notes.
- In 56 career games, Howard has ...
 - * Hit at least one 3 in 50 career games, including 23 this season
 - * Made three or more 3s in 24 career games, including 12 this season
 - * Made five or more 3s in 9 career games, including four this season
 - * Scored 10+ points in 49 career games, including 23 this season
 - * Scored 15+ points in 40 career games, including 18 this season
 - * Scored 20+ points in 28 career games, including 18 this season
 - * Scored 25+ points in 16 career games, including 11 this season
 - * Scored 30+ points in 3 career games all happening this season
 - * Led UK in scoring in 35 games, including 19 times this season
 - * Led UK in rebounding in 31 games, including 12 this season
 - * Led UK in assists in 15 career games, including nine this season
 - * Led UK in steals in 21 career games, including 13 this season
 - * Led UK in blocks in 19 career games, including 10 this season

HOWARD 4X SEC PLAYER OF THE WEEK, 1X ESPNW NATIONAL POW

- Rhyne Howard's strong SEC season led her to being named espnW National Player of the Week while she has earned four SEC Player of the Week honors as well. The national honor came after Howard started the new year by scoring 28 points with six rebounds and two assists at South Carolina, which was the most points she had scored in a SEC game in her career. She bested that performance against Tennessee, hitting a school-record tying seven 3-pointers with a career-best 37 points against the Lady Vols. Howard led Kentucky in points, rebounds (9), assists (5), steals (3) and blocks (2).
- Howard earned her third SEC Player of the Week honor after her school-record tying performance at Alabama and team-high 22 points against Florida, helping UK win two road games.
 Her fourth SEC Player of the Week honor came after she helped Kentucky defeat highly ranked Mississippi State and eclipsed the 1,000 career point mark.
- Howard shined against Charlotte and Samford earning SEC Player of the Week honors on Dec. 10 for the first time in her career. After 29 against Charlotte, Howard scored 30 vs.
 Samford. Against Charlotte, Howard went 10-of-18 from the field and 7-of-8 from the free throw line, adding seven rebounds and four steals. She followed by going 11-of-19 from the field and 5-of-8 from 3 against Samford with six rebounds, three assists and three steals.

HOWARD ON MULTIPLE PLAYER OF THE YEAR WATCH LISTS

- Howard is on nearly every national player of the year watch list this season. Most recently, she was tabbed a finalist for the Cheryl Miller Award and was named to the Citizen Naismith Trophy Midseason Top 30, John R. Wooden Award Late-Season Top 20 and Dawn Staley Award Midseason Watch List establishing her as a top candidate for player of the year.
- The reigning unanimous national freshman of the year, Howard earned countless preseason honors and was named to the Citizen Naismith Trophy Preseason Watch List, Cheryl Miller Award Preseason Watch List, WBCA Preseason Wade Watch List, USBWA Ann Meyers Drysdale Watch List and was Preseason All-SEC First Team by league coaches and media.
- Fans can vote for the 2020 Cheryl Miller Award at hoophallawards.com.

MCKINNEY, WYATT KEY IN POST FOR UK

- UK's two junior posts KeKe McKinney and Tatyana Wyatt have been key to the Wildcats' success this season. McKinney is averaging 28.9 minutes while Wyatt is averaging 17.0.
- Both players have played great so far this season. McKinney is posting 6.4 points and 4.7
 rebounds per game while she recorded her first career double-double against Stetson
 with 10 points and 10 rebounds. McKinney led Kentucky with four assists against Middle
 Tennessee. The forward missed the final minutes of the UVA game due to injury but

UK IN NCAA/SEC STATS				
TEAM (AS OF 2/28/20)				
CATEGORY	NCAA		SEC	STAT
Ast/TO Ratio	25		2	1.18
Assists	92		5	384
Assists/game	96		5	14.2
Blocks	127		9	96
Blocks/game	129		8	3.6
Fewest Fouls	220		8	476
Fewest TOs	12		2	325
FG%	98		9	41.5
FG% defense	211		10	40.6
FT Attempts	105		7	495
FT Made	78		6	358
FT%	101		4	72.3
Personal Fouls/game	225		8	17.6
Rebound margin	245		11	-2.2
Rebounds	294		13	914
			13	
Rebounds/game	312			33.85
Scoring Defense	56		3 4	59.1
Scoring Margin	25		-	13.7
Scoring Offense	40		4	72.8
Steals	74		5	249
Steals/game	78		5	9.2
3FG% defense	85		4	29.5
3FG made	21		2	228
3FG/game	19		2	8.4
3FG%	14		2	36.7
TO margin	3		1	8.48
TOs Forced	26		2	20.52
TOs/game	14		2	12.0
W-L%	35		4	77.8
	NDIVI			
CATEGORY		NCAA	SEC	STAT
Ast-TO ratio- Roper		47	5	2.07
Asts/game- Roper		201	13	3.5
Blocks- McKinney		98	10	39
Blocks/gm- McKinney		64	8	1.7
Howard		188	15	1.08
Field Goals- Howard		26	2	187
FG%- Howard		183	15	43.5
Points- Howard		5	1	557
Points/gm- Howard		2	1	23.2
Free Throws- Howard		49	2	111
Free Throw%- Howard	t	102	5	80.4
Steals- Howard		81	5	56
Steals/gm- Howard		52	3	2.33
3PT FG Att Howard		44	3	189
3PT FG Made- Howard	d	31	3	72
Haines		136	6	54
3PT FG/gm- Howard		12	2	3.0
Haines		148	6	2.0
3PT FG %- Haines		32	3	41.9
Howard		62	5	38.1



STAT SUPERLATIVES

Here are some UK career statistical superlatives among current players:

Most Games Played: 122 Jaida Roper 89 Amanda Paschal 86 KeKe McKinney

Most Games Started: 66 KeKe McKinney 57 Rhyne Howard

Consecutive Games Started: 57 Rhyne Howard 27 Sabrina Haines

Games with Double-Figure Scoring:

Carries with Double rigare scoring.		
2019-20	Career	
23	49	
4	19	
11	24	
17	17	
4	9	
3	9	
6	10	
3	4	
8	8	
	2019-20 23 4 11 17 4 3 6 3	

Current Streak of Consecutive Games with Double-Figure Scoring:

21 by Rhyne Howard

1 by Sabrina Haines, Jaida Roper, Ogechi Anyagaligbo

Games with Double-Figure Rebounding:

	2019-20	Career
Rhyne Howard	6	12
KeKe McKinney	1	3
Tatyana Wyatt	1	2
Ogechi Anyagaligbo	0	1

Consecutive Games with Double-Figure Rebounding:

Games with a Double-Double:

	<u>2019-20</u>	Career
Rhyne Howard	6	11
Tatyana Wyatt	0	1
KeKe McKinney	1	1

Consecutive Games with Double-Double: n/a

Rhyne Howard	1	1
30-point games:	2019-20	Career
Rhyne Howard	3	3
Jaida Roper	1	1
Chasity Patterson	1	1
20-point games:	2019-20	Career
Rhyne Howard	18	28

2010 20

Tatyana Wyatt Chasity Patterson

Consecutive 20-point games: 5 by Rhyne Howard

Consecutive Games with a 3-pointer:

6 by Sabrina Haines

10 point games:

5 by Rhyne Howard

3 by KeKe McKinney

1 by Jaida Roper, Blair Green, Amanda Paschal

Consecutive Games with at least one steal:

6 by Sabrina Haines

3 by Jaida Roper

1 by Ogechi Anyagaligbo

1 by Rhyne Howard

1 by Tatyana Wyatt

- returned and started against Morehead State. She has a team-best 39 blocks this season, and had a season-best 5 against Alabama. McKinney had seven points and six rebounds against South Carolina and hits two 3s vs. Tennessee. McKinney missed four games in SEC play due to severe headaches but returned vs. Auburn and played a team-high 29 minutes with 13 points and eight rebounds going 6-of-6 from the field and 1-of-1 from 3.
- Wyatt scored 10 points in the opener with five rebounds and followed with seven points and five rebounds against Middle Tennessee. The junior nearly had a double-double against Stetson with 10 rebounds and nine points and Morehead with 10 points and eight rebounds. Against UofL, she scored 12 points with five rebounds hitting two 3s. She is averaging 5.2 points and 3.7 rebounds per game this season. Wyatt had eight points and six rebounds in UK's win vs. Mississippi State. It was the first time she had recorded 8+ points and 6+ rebounds in a game in league play. She had nine points at Ole Miss, hitting one 3.
- Kentucky's three post players had their best game vs. Alabama. KeKe McKinney scored nine points, while Tatyana Wyatt and Ogechi Anyagaligbo each scored seven. It was the first time this season that those three have each scored seven or more points in the same game.

HAINES FITTING RIGHT IN FOR CATS

- Sabrina Haines has been a perfect fit for the Wildcats so far, sitting third on the team with 10.3 points per game. Haines is 54-of-129 from long range for 41.9 percent and has hit a 3 in 23 of her 27 games played. She ranks 32nd nationally and 3rd in the SEC in 3PFG%.
- Haines started her season with seven points and eight rebounds against Mount St. Mary's, while she had 12 points going 4-of-6 from the 3-point line against Middle Tennessee. After recording eight points and six rebounds against Stetson, Haines led Kentucky in scoring at Virginia with 17 points, going 6-of-12 from the field and 2-of-4 from long range. She had 14 points and five rebounds against Morehead State. Against Charlotte, Haines scored 16 points going 3-of-4 from long range with five rebounds and three assist. She had 12 points with four rebounds against Samford, going 4-of-4 from the free-throw line.
- After five straight games with 10+ points, Haines scored three combined points against Cal and South Carolina. That slow stretch didn't last long as she has scored 10+ in eight SEC games including 11 points and five rebounds vs. Tennessee, hitting three 3s. She also had 11 vs. Bama with three 3s and 5 boards. Haines scored 12 points at Florida with four rebounds and three steals and most recently had 15 points with three 3s and three assists vs. TAMU. Haines was UK's lead scorer vs. Auburn, posting a season-high tying 17 points with four 3s.
- Haines was huge vs. Alabama, hitting four 3s and scoring 14 points to led UK. The senior hit a 3 as time expired in the third quarter and added another one to start the fourth to give UK the momentum it needed to secure the win.

KENTUCKY IN THE SPECIALTY STATS

UK's success the past few seasons could be attributed to its edge in the specialty stats. Below is a look at how UK has used these typically very important stats to its advantage:

> Points in the Paint UK 646, Opps. 751 Points off Turnovers UK 614, Opps. 338 Second-Chance Points UK 296, Opps. 272 **Fast Break Points** UK 192, Opps. 197 **Bench Points** UK 304, Opps. 479

KENTUCKY RANKED INSIDE TOP 20 IN BOTH MAJOR POLLS

- For the 11th time under head coach Matthew Mitchell, UK began the season ranked or receiving votes in the Associated Press Top 25 and/or USA Today/Coaches' Top 25. The Wildcats sit at No. 15 in the AP listing while they are No. 16 in the coaches' poll.
- UK started the season ranked No. 13 in the AP poll and No. 16 in the coaches' poll, which was the highest preseason rankings for the Wildcats since the 2014-15 team started at No. 11 in the AP Top 25 and No. 10 in the Coaches' Top 25. UK has finished its season ranked in the top 25 of both major listings nine of the last 10 seasons under Mitchell.
- Kentucky has been a mainstay in the AP poll over the last 10 years. In the last 209 polls, the Wildcats have been ranked or receiving votes 192 times only being left out of 17 polls.
- Kentucky has 54 wins against ranked teams under Mitchell, including a 3-4 mark this season. The wins are vs. then-No. 6 Miss. State, then-No. 22 Tennessee and No. 12 TAMU.

HOWARD WINS BACK-TO-BACK GOLDS FOR TEAM USA

- In the summers of 2018 and 2019, Rhyne Howard shined on the international stage playing for USA Basketball.
- In 2018, Howard played in the FIBA U18 Women's Americas Championship earning MVP honors for the event after averaging 8.5 points and 4.7 rebounds. Howard hit 45.5% from the field and 31.8 percent from long range in the event with 18 assists, 11 steals and 8 blocks.
- The following summer, Howard continued her successful stretch playing for Team USA as she





led the Red, White and Blue in scoring on its way to winning the 2019 FIBA U19 World Cup championship in Bangkok, Thailand. For her efforts, Howard was tabbed to the all-tournament team. Howard, who had 10 points, seven rebounds, three assists, two steals and two blocks in the championship game, led the USA in scoring throughout the week averaging 13.1 points per game with 5.1 rebounds per game and hitting 44.7 percent from long range.

THE MAGIC "80"

 The Wildcats hold a remarkable 357-24 (.937) record since 1974 when scoring 80 points or more. The last loss came at Arkansas on Feb. 9, 2020 when the Cats fell 103-85 inside Bud Walton Arena. UK is 111-6 (.948) under Mitchell when scoring 80 points or more.

UK IN OVERTIME

 UK is 30-27 all-time in overtime games, including a 11-5 mark under Mitchell, who is 13-6 in his 15-year career as a head coach in OT.

KENTUCKY ALL-TIME

 Kentucky is 844-546 (.607) in its 46th year of varsity women's basketball, including 302-131 (.697) in 13 seasons under Matthew Mitchell.

KENTUCKY ALL-TIME AT HOME

- UK is 489-176 all-time at home (.735). Kentucky is 461-159 (.743) all-time in Memorial Coliseum and 28-19 (.595) all-time in Rupp Arena.
- If you do the math, you will notice UK's losses in Memorial Coliseum and Rupp Arena are 2 more than UK has home losses. That reason is UK's NCAA Tournament Sweet 16 game vs. Washington at Rupp Arena on March 25, 2016 and its NCAA Tournament game vs. Indiana on March 18, 1983 at Memorial Coliseum cannot count towards UK's home record.

MITCHELL MOVES INTO ELITE SEC COMPANY

- Kentucky's dominating 89-57 victory over Ole Miss on Jan. 26, 2017 was
 an historic one for Kentucky head coach Matthew Mitchell. The win was
 his 97th all-time in SEC play as a head coach, which ranked him 10th alltime on the SEC's career wins list. UK's win at Arkansas on Feb. 16 was
 Mitchell's 100th career SEC win.
- Since arriving in Lexington in 2007, Mitchell has led Kentucky to unprecedented success. On top of leading UK to its first SEC Regular Season Championship in 30 years in 2012, Mitchell has four SEC Tournament title game appearances, 10 top-four finishes in the league and has coached 21 all-conference performances, including four SEC Player of the Year honorees.

BEST STARTS UNDER MITCHELL

- Kentucky started its season with 10 straight wins for the fifth time under Matthew Mitchell. The best start to a season under Mitchell has been 11-0 three times. Below is a look at the best starts under Mitchell and how the season ended.
- 2019-20: UK started 10-0 before falling to Louisville at Rupp Arena.
- 2015-16: UK started 11-0 before falling to Auburn to start league play.
 The Wildcats finished 25-8, 10-6 SEC that season and lost to Washington in the Sweet 16 at Rupp Arena.
- 2013-14: UK started 11-0 before falling to No. 2/2 Duke at Rupp Arena. The Wildcats finished 26-9, 10-6 SEC that season and lost to Baylor in the Sweet 16 in South Bend.
- 2011-12: UK started 10-0 before falling to No. 3/3 Notre Dame on the road. The Wildcats finished 28-7, 13-3 SEC and won the league regular-season title before falling to UCONN in the Elite Eight in Kingston, R.I.
- 2009-10: UK started 11-0 before falling at Middle Tennessee. The Wildcats went 28-8, 11-5 SEC that season and lost to Oklahoma in the Elite Eight that year in Kansas City.

MITCHELL IN THE SEC

Kentucky women's basketball head coach Matthew Mitchell has had a great tenure with the Wildcats and earned 129 career wins in Southeastern Conference play. That win total ranks him third amongst active coaches in the league in career SEC head coaching wins and top 10 all-time. An updated career win list is below.

1. 306 - Pat Summitt, Tennessee

2. 273 - Andy Landers, Georgia

3. 141 - Van Chancellor, Ole Miss/LSU (100 – Ole Miss / 41 – LSU)

4. 140 - Gary Blair, A&M/Arkansas* (84 – A&M / 56 – Arkansas)

5. 139 - Joe Ciampi, Auburn

6. 135 - Dawn Staley, South Carolina*

7. 132 - Sue Gunter, LSU

8. 129 - Matthew Mitchell, Kentucky*

9. 125 - Sharon Fanning, UK/Miss. St. (29 – Kentucky / 96 – MSU) 10. 120 - Melanie Balcomb, Vanderbilt

* denotes active coach

SEC Record: 129-75 (.632)

Home: 73-29 Away: 56-46

SEC Standings in the Mitchell Era:

2008: 4th (8-6), 4-3 (H), 4-3 (A) 2009: 10th (5-9), 3-4 (H), 2-5 (A) 2010: 2nd (11-5), 8-0 (H), 3-5 (A) 2011: 2nd (11-5), 6-2 (H), 5-3 (A) 2012: 1st (13-3), 8-0 (H), 5-3 (A)

SEC Champions
2013: 2nd (13-3), 7-1 (H), 6-2 (A)
2014: 4th (10-6), 5-3 (H), 5-3 (A)
2015: t4th (10-6), 6-2 (H), 4-4 (A)
2016: t4th (10-6), 6-2 (H), 4-4 (A)
2017: t3rd (11-5), 6-2 (H), 5-3 (A)
2018: 9th (6-10), 3-5 (H), 3-5 (A)
2019: 4th (11-5), 5-3 (H), 6-2 (A)
2020: TBD (10-5), 6-2 (H), 4-3 (A)

SEC Coach of the Year: 2010, 2019

SEC Scholar-Athlete of the Year:

Chelsea Chowning: 2008 Alyssa Rice: 2018 (three-way tie)

Maci Morris: 2019

SEC Player of the Year:

Victoria Dunlap: 2010 and 2011 A'dia Mathies: 2012 and 2013

SEC Freshman of the Year:

A'dia Mathies: 2010 Bria Goss: 2012 Rhyne Howard: 2019

SEC Defensive Player of the Year:

Victoria Dunlap: 2011

SEC 6th Woman of the Year:

Keyla Snowden: 2012 (Co-player) Jen O'Neill: 2015 and 2014 (Co-player)

All-SEC First Team Members:

Victoria Dunlap: 2010 and 2011 A'dia Mathies: 2012 and 2013 DeNesha Stallworth: 2013 Makayla Epps: 2015, 2016 and 2017

Evelyn Akhator: 2017 Maci Morris: 2019 Rhyne Howard: 2019

All-SEC Second Team Members:

Sarah Elliott: 2008 Samantha Mahoney: 2008 Victoria Dunlap: 2009 Eleia Roddy: 2009 A'dia Mathies: 2010 Samarie Walker: 2013 Jennifer O'Neill: 2014 and 2015 DeNesha Stallworth: 2014 Janee Thompson: 2016 Evelyn Akhator: 2016 Maci Morris: 2018

All-SEC Freshman Team:

Victoria Dunlap: 2008 Amber Smith: 2008 A'dia Mathies: 2010 Bernisha Pinkett: 2011 Bria Goss: 2012 Linnae Harper: 2014 Alexis Jennings: 2015 Maci Morris: 2016 Rhyne Howard: 2019 Blair Green: 2019

SEC All-Defensive Team:

Victoria Dunlap: 2010 and 2011 A'dia Mathies: 2011 and 2012 Samarie Walker: 2013 Linnae Harper: 2015

Taylor Murray: 2018 and 2019



20+ WIN SEASONS UNDER MITCHELL

 The Wildcats have won 20 or more games 20 times in 46 years of varsity basketball, including a school-record eight in a row from 2010-2017. It's important to note that UK had just 10 20-win seasons in its first 33 years of varsity women's basketball, but has 10 in 13 seasons under Mitchell.

THE KENTUCKY WBB COACHING STAFF HAS ...

- Combined the Kentucky women's basketball staff has compiled over 80 years of experience at the Division I level, including coaching or playing in a combined 42 NCAA Tournaments with eight Final Fours, four national championships and a WNBA Championship.
- Elzy and Butts are in their second stint in Lexington after serving on Mitchell's staffs before. Butts was an associate head coach on Mitchell's first staff at Kentucky before Elzy joined the staff for four successful seasons. Amber Smith is in her second year as an assistant coach but has been a part of the UK program for nearly a decade.

MATHIES ENSHRINED IN HALL OF FAME CLASS OF 2019

- A'dia Mathies was enshrined in the UK Athletics Hall of Fame in September of 2019 becoming the second Matthew Mitchell coached player to be inducted into the prestigious hall of fame. Victoria Dunalp was the first. Below is a recap of Mathies career at Kentucky.
- AP All-American second team (2013) and third team (2012) ... Twotime finalist for the John R. Wooden Award and the Naismith Trophy ... SEC Player of the Year as a junior and senior ... UK's all-time leader in steals (320), games played (140) and started (139), while ranking second in scoring (2,014) and 3FG made (177), third in FG made (712), FT made (413) and ninth in assists (349) ... First player in UK history (men or women) to accumulate over 2,000 points, 600 rebounds, 300 assists and 300 steals in a career... Part of UK's alltime winningest class with an overall 111-30 (.787) record ... Helped UK claim an SEC regular-season title for the first time in 30 years in 2012 ... Advanced to four NCAA Tournament Sweet 16s .

CATS SHINE IN THE CLASSROOM

 Matthew Mitchell has put an emphasis on academics since arriving on campus as the Wildcats have had a 3.0 team GPA or better each of the last 13 semesters. In the fall of 2016, the Wildcats posted a 3.517 team GPA, which was the highest GPA for a semester in the Mitchell era. UK followed that with a 3.464 team GPA in the spring with four players earning 4.0s. Under Mitchell, 42 Wildcats have been tabbed to the SEC Academic Honor Roll and 100 percent of Mitchell's players have received their degrees.

EIGHT CATS PLAYING OVERSEAS

- UK women's basketball currently has eight alumnae who signed professional contracts to play overseas for the 2019-20 season.
 - Evelyn Akhator is playing for Avenida (Spain)
 - Azia Bishop is playing for Hume City B. (Australia)
 - Bria Goss is playing for Young Angels (Slovakia)
 - Maci Morris is playing for Empoli (Italy)
 - Taylor Murray is playing for Vasas Akademina (Hungary)
 - Jennifer O'Neill is playing for Artego Bydg. (Poland)
 - DeNesha Stallworth is playing for CCC Polkowice (Poland)
 - Janee Thompson is playing for Zabiny Brno (Czech Republic)

10 STRAIGHT YEARS TOP 20 IN ATTENDANCE

- Big Blue Nation has shown its support once again as UK ranked 18th nationally in average attendance during the 2018-19 season with 4,767 fans per game. This marks the 10th straight year the Wildcats have finished in the top 20 in NCAA national average attendance.
- Kentucky has averaged 4,500 or more fans every year since 2009-10. The Wildcats have continuously pushed the school's attendance numbers to new altitudes. Kentucky was a part of two of the top-15 most attended games in the nation during the 2018-19 season.

• The Wildcats attracted large crowds not only in Lexington, but all across the country. A total of 154,112 fans attended Kentucky games, ranking the team 15th nationally.

MITCHELLS DONATE \$1 MILLION TO UK ATHLETICS

- In June of 2014, Coach Mitchell and his wife, Jenna, pledged \$1 million over the next 10 years to UK Athletics. The donation will provide UK Athletics \$100,000 per year over the next 10 years to be used for a variety of capital projects. The donation is the largest ever given by a UK athletics employee to the athletics department.
- Matthew and Jenna have been very active in the Lexington community since arriving in Lexington. In October 2016, Matthew and Jenna were presented the Community Service Award by the Urban League of Lexington.

CATS IN THE RECORD BOOKS

TEAM RECORDS				
SCO	SCORING MARGIN			
1.	1979-80	17.7		
2.	2012-13	17.5		
3.	1989-90	16.0		
4.	2011-12	14.5		
5.	1980-81	14.4		
6.	2009-10	14.3		
7.	2015-16	14.1		
8.	2019-20	13.7		
9.	1982-83	12.9		
10.	2013-14	12.8		
3PF	G MADE			
1.	2012-13	240		
2.	2018-19	234		
3.	2019-20	228		
4.	2011-12	211		
5.	2017-18	193		

IND. SEASON RECORDS

SCORING AVERAGE				
1.	Pam Browning	1976-77	25.5	
2.	Valerie Still	1982-83	25.0	
3.	Valerie Still	1981-82	24.8	
4.	Rhyne Howard	2019-20	23.2	
5.	Valerie Still	1979-80	22.1	
6.	Valerie Still	1980-81	20.9	
3PFG MADE				

3PI	FG MADE		
1.	Sara Potts	2004-05	81
2.	Maci Morris	2017-18	75
3.	Maci Morris	2018-19	75
4.	Rhyne Howard	2018-19	74
	Sara Potts	2002-03	74
6.	A'dia Mathies	2012-13	73
7.	Rhyne Howard	2019-20	72
8.	Jennifer O'Neill	2012-13	67

IND. CAREER RECORDS

SCORING AVERAGE

- 1. Valerie Still, 23.2
- 2. RHYNE HOWARD, 19.3
- 3. Leslie Nichols, 18.2
- 4. Pam Browning, 14.9
- 5. A'dia Mathies, 14.4

3PFG MADE

- 1. Sara Potts, 271
- 2. Maci Morris, 252 3. Jennifer O'Neill, 197
- 4. A'dia Mathies. 177

- 5. Keyla Snowden, 176
- 6. Stacey Reed, 175
- 7. Jenny Pfeiffer, 162
- 8. RHYNE HOWARD, 146

3PFG %

- 1. Maci Morris, 41.1
- 2. Kristi Cushenberry, 39.7
- 3. RHYNE HOWARD, 38.4
- 4. Sara Potts, 37.7
- 5. Keyla Snowden, 36.9
- 6. Jodie Whitaker, 36.8 A'dia Mathies, 36.8

1.000 POINT CLUB

- 1. Valerie Still, 2,763
- 2. A'dia Mathies, 2,014
- 3. Victoria Dunlap, 1,846
- 4. Leslie Nichols, 1,797
- 5. Makayla Epps, 1,790
- 6. Maci Morris, 1,692
- 7. Samantha Mahoney, 1,601
- 8. Pam Browning, 1,598 9. Sara Potts, 1,563
- 10. Sarah Elliott, 1,502
- 11. Elisabeth Lukschu, 1,488
- 12. Selia "SeSe" Helm, 1,487
- 13. Stacey Reed, 1,482
- 14. Jennifer O'Neill, 1,449
- 15. Tiffany Wait, 1,445
- 16. Jodie Whitaker, 1,433
- 17. Taylor Murray, 1,359
- 18. Kristi Cushenberry, 1,358
- 19. Belitta Croley, 1,339
- 20. Bria Goss, 1,318
- 21. Stacy McIntyre, 1,215
- 22. Maria Donhoff, 1,187
- 23. LaTonya McDole, 1,180
- 24. Lea Wise, 1,179
- 25. Patty Jo Hedges, 1,176
- 26. Jocelyn Mills, 1,170
- 27. Karen Mosley, 1,135
- 28. RHYNE HOWARD, 1,082
- 29. Janet Timperman, 1.080
- 30. Tedra Eberhart, 1,071
- 31. Kim Denkins, 1.057
- 32. Debbie Miller, 1,031
- 33. Laura Meadows. 1.024
- Janee Thompson, 1,024
- 35. Sandy Harding, 1,023



WHEN WAS THE LAST TIME ...

SCORING

A player scored 40+ points: 43, Rhyne Howard, at Alabama, 1-9-20
A player scored 30+ points: 32, Chasity Patterson at Arkansas, 2-9-20
A player scored 25+ points: 25, Rhyne Howard vs. Georgia, 2-27-20
A player scored 20+ points: 25, Rhyne Howard vs. Georgia, 2-27-20
Player came off the bench to score 20 or more points: 32, Chasity
Patterson at Arkansas, 2-9-20

Two players score 20 or more points in a game: 20 Rhyne Howard and 32 Chasity Patterson at Arkansas, 2-9-20

Three players had 20 or more points in a game: vs. Morehead St., 11-18-15 (28, Alexis Jennings; 22, Janee Thompson; 21 Makayla Epps)

Two players score 30 points or more in a game: n/a

A player record five or more consecutive 20-plus point games: 8 by Rhyne Howard (26 vs. UofL, 12-15-19; 29 at Cal, 12-21-19; 28 at South Carolina, 1-2-20; 37 vs. Tenn., 1-5-20; 43 at Alabama, 1-9-20; 22 at UF, 1-12-20; 24 vs. TAMU, 1-16-20; 26 at LSU, 1-19-20)

A player record four or more consecutive 20-plus point games: 5 by Rhyne Howard (20 at Arkansas, 2-9-20; 26 vs. MSU, 2-16-20; 21 at Ole Miss, 2-20-20; 24 vs. SC, 2-23-20; 25 vs. UGA, 2-27-20)

A player record three or more consecutive 20-plus point games: 5 by Rhyne Howard (20 at Arkansas, 2-9-20; 26 vs. MSU, 2-16-20; 21 at Ole Miss, 2-20-20; 24 vs. SC, 2-23-20; 25 vs. UGA, 2-27-20)

A player record back-to-back 20-plus point games: 5 by Rhyne Howard (20 at Arkansas, 2-9-20; 26 vs. MSU, 2-16-20; 21 at Ole Miss, 2-20-20; 24 vs. SC, 2-23-20; 25 vs. UGA, 2-27-20)

A player record four or more consecutive 25-plus point games: 5 by Rhyne Howard (26 vs. UofL, 12-15-19; 29 at Cal, 12-21-19; 28 at South Carolina, 1-2-20; 37 vs. Tennessee, 1-5-20; 43 at Alabama, 1-9-20)

A player record back-to-back 30-plus point games: Rhyne Howard 37 vs. Tennessee, 1-5-20; 43 at Alabama, 1-9-20

A player score 15 or more points in the 1st half: 17, Rhyne Howard at Alabama, 1-9-20

A player score 15 or more points in the 2nd half and OT: 16, Chasity Patterson, vs. Florida, 2-2-20

A player score 20+ points in the 1st half: 26, Rhyne Howard vs. Louisville, 12-15-19

A player score 20+ points in the 2nd half and OT: 26, Chasity Patterson at Arkansas, 2-9-20

A player hit a last-second shot to win the game: Rhyne Howard at Cal, 12-21-19 (hit the game-winning basket with 3.2 remaining in the contest to put Kentucky up 63-61)

A freshman score 25 points or more: 25, Rhyne Howard vs. Missouri, 3-8-19

All five starters in double figures: vs. Oklahoma, 3-21-16 No player scored in double figures: vs. LSU, 1-16-03

DOUBLE-DOUBLES

A player record a double-double: Rhyne Howard (24pts/11) vs. S. Carolina, 2-23-20

10-20 Game: Evelyn Akhator (14pts/23rebs), vs. Ohio State, 3-19-17 20-20 Game: Valerie Still (42 pts/20 rbs) vs. Charleston, 12-19-82 20-10 Game: Rhyne Howard (26pts/10rebs) vs. Miss. State, 2-16-20 30-10 Game: Victoria Dunlap (33 pts/18 rbs) vs. Butler, 11-15-09

More than one player with a double-double in the same game: Taylor Murray (23pts/10asts) & Rhyne Howard (25pts/12rebs) vs. UNC, 11-24-18

Three players with a double-double in the same game: Alexis
Jennings (28pts/13rebs), Evelyn Akhator (12pts, 16rebs),
Makayla Epps (21pts, 11rebs,12asts) vs. Morehead State, 11-18-15

A player record back-to-back double-doubles: Rhyne Howard (2) (24pts/11rebs) vs. TAMU, 1-16-20; (26pts/12rebs) at LSU, 1-20-19

More than one player record back-to-back double-doubles: Victoria Dunlap (11 pts/12 rbs) and Eleia Roddy (13 pts/10 rbs) vs. NCAT, 1-1-09; Victoria Dunlap (20 pts/15 rbs) and Eleia Roddy (11 pts/10 rbs) vs. Miami (Ohio), 1-3-09

Double-Double in Points and Rebs: Rhyne Howard (24pts/11rebs) vs. S. Carolina, 2-23-20

Double-Double in Points and Assists: Taylor Murray (23pts/10 ast) vs. UNC, 11-24-18

Double-Double in Points and Blocks: n/a

Double-Double in Points and Steals: Leslie Nichols (18 pts/11 steals) vs. Louisville, 2-14-86

A player record four or more consecutive double-doubles: 5 by Evelyn Akhator (10pts/14rebs) vs. Washington, 3-25-16, (18pts/10rebs) vs. Miami, 11-11-16, (28pts/13rebs) vs. Albany, 11-12-16, (17pts/11rebs) vs. New Hampshire, 11-17-16, (12pts/14rebs) at Colorado, 11-19-16

A player record five or more consecutive double-doubles: 5 by Evelyn Akhator (10pts/14rebs) vs. Washington, 3-25-16, (18pts/10rebs) vs. Miami, 11-11-16, (28pts/13rebs) vs. Albany, 11-12-16, (17pts/11rebs) vs. New Hampshire, 11-17-16, (12pts/14rebs) at Colorado, 11-19-16

A player record a triple-double in a game: (2nd in school history)
Makayla Epps, vs. Morehead State, (21pts, 12ast, 11 rebs) 11-18-15

A player record a perfect game (at least five FGs made): Makayla Epps vs. Middle Tennessee, 12-12-14 (6-of-6 FGs)

5 or more players score in double figures: 5 at Ole Miss (2-20-20) -Howard (21), Green (10), Patterson (15), Haines (15), Roper (10)

6 or more players score in double figures: 6 vs. WCU (12-18-18) - Wyatt (16), Morris (13), Howard (18), Murray (11), Paschal (11), Roper (12)

7 or more players score in double figures: 8 vs. Lipscomb (11-21-13) - Stallworth (14), Walker (10), Thompson (16), Goss (18), Evans (12), O'Neill (11), Pinkett (15), Harper (12)

FIELD GOALS

Made 12 FG in a game: 14, Rhyne Howard at Alabama, 1-9-20
Made 13 FG in a game: 14, Rhyne Howard at Alabama, 1-9-20
Made 14 FG in a game: 14, Rhyne Howard at Alabama, 1-9-20
Made 15 FG in a game: 18, Makayla Epps vs. Mississippi State, 1-12-15
Made 16 FG in a game: 18, Makayla Epps vs. Mississippi State, 1-12-15
Made 17 FG in a game: 18, Makayla Epps vs. Mississippi State, 1-12-15
Made 18 FG in a game: 18, Makayla Epps vs. Mississippi State, 1-12-15

FIELD GOALS ATTEMPTED

Attempted 29 FG in a game: 30, Makayla Epps vs. Miss. State, 1-12-15 Attempted 28 FG in a game: 30, Makayla Epps vs. Miss. State, 1-12-15 Attempted 27 FG in a game: 27, Rhyne Howard vs. Tennessee, 1-5-20 Attempted 26 FG in a game: 27, Rhyne Howard vs. Tennessee, 1-5-20 Attempted 25 FG in a game: 27, Rhyne Howard vs. Tennessee, 1-5-20 Attempted 24 FG in a game: 27, Rhyne Howard vs. Tennessee, 1-5-20 Attempted 23 FG in a game: 27, Rhyne Howard vs. Tennessee, 1-5-20 Attempted 22 FG in a game: 22, Rhyne Howard vs. S.Carolina, 2-23-20 Attempted 21 FG in a game: 22, Rhyne Howard vs. S.Carolina, 2-23-20 Attempted 20 FG in a game: 22, Rhyne Howard vs. S.Carolina, 2-23-20

THREE-POINTERS

A player with 5 in a game: 5, Chasity Patterson at Arkansas, 2-9-20
A player with 6 in a game: *7, Rhyne Howard at Alabama, 1-9-20
A player with 7 in a game: *7, Rhyne Howard at Alabama, 1-9-20
Attempted 10 or more in a game: 14, Rhyne Howard at LSU, 1-19-20
Made 7+ in back-to-back games: *7, Rhyne Howard at Alabama, 1-9-20



WHEN WAS THE LAST TIME ...

FREE THROWS

Made 10 FT in a game: 11, Jaida Roper vs. Georgia, 02-27-20
Made 11 FT in a game: 11, Jaida Roper vs. Georgia, 02-27-20
Made 12 FT or more in a game: 12, Rhyne Howard vs. SC, 02-23-20
Attempted 10 FT in a game: 11, Jaida Roper vs. Georgia, 02-27-20
Attempted 11 FT in a game: 11, Jaida Roper vs. Georgia, 02-27-20
Attempted 12 FT in a game: 14, Rhyne Howard vs. S. Carolina, 02-23-20
Attempted 15+ FTs in a game: 15, Makayla Epps vs. Miami,11-11-16
Hit 100% (10+ attempts): Jaida Roper, 02-27-20 (11-11) vs. Georgia

REBOUNDS

A player with 10+ rebounds: 11, Rhyne Howard vs. S.Carolina, 2-23-20 A player with 11+ rebounds: 11, Rhyne Howard vs. S.Carolina, 2-23-20 A player with 12+ rebounds: 12, Rhyne Howard at LSU, 1-19-20 A player with 13+ rebounds: 14, Rhyne Howard vs. Arkansas, 2-17-19 A player with 14+ rebounds: 14, Rhyne Howard vs. Arkansas, 2-17-19 A player with 15+ rebounds: 15, Rhyne Howard vs. SHU, 12-29-18 A player with 16+ rebounds: 23, Evelyn Akhator vs. Ohio St., 3-19-17 A player with 17+ rebounds: 23, Evelyn Akhator vs. Ohio St., 3-19-17 A player with 18+ rebounds: 23, Evelyn Akhator vs. Ohio St., 3-19-17 A player with 19+ rebounds: 23, Evelyn Akhator vs. Ohio St., 3-19-17 A player with 20+ rebounds: 23, Evelyn Akhator vs. Ohio St., 3-19-17 A player with 21+ rebounds: 23, Evelyn Akhator vs. Ohio St., 3-19-17 A player with 25+ rebounds: *27, Valerie Still vs. National College, 2-9-82 A player with back-to-back games with 15+ rebounds: Evelyn Akhator 15 rebs at Alabama (1-12-17); 16 rebs vs. Georgia (1-15-17) 10+ Rebs in 3 consecutive games: 2, Rhyne Howard (1-16 to 1-19-20) 10+ Rebs in four consecutive games: 5, Evelyn Akhator (3-25-16 -11-19-16)

10+ Rebs in five consecutive games: 5, Evelyn Akhator (3-25-16 - 11-19-16)

10+ Rebs in six consecutive games: 7, Eleia Roddy (2008)
Two players grab 10+ rebounds in a game: 10, McKinney/Wyatt
vs. Stetson, 11-13-19

Three players grab 10+ rebounds in a game: 16, Akhator; 13, Jennings; 11, Epps vs. Morehead State, 11-18-15

ASSISTS

A player with 8+ assists in a game: 8, Amanda Paschal vs. Morehead State. 11-21-19

A player with 9+ assists in a game: 10, Taylor Murray vs. UNC, 11-24-18
A player with 10+ assists in a game: 10, Taylor Murray vs. UNC, 11-24-18
A player with 11+ assists in a game: 11, Taylor Murray vs. UF, 2-19-17
A player with 12+ assists in a game: 12, Makayla Epps vs. Morehead State, 11-18-15

BLOCKS

A player with 5 or more blocks in a game: 5, KeKe McKinney vs. Alabama, 1-6-20

A player with 6 or more blocks in a game: 6, Alexis Jennings vs. Oklahoma, 3-21-16

A player with 7 or more blocks in a game: *7, DeNesha Stallworth vs. Texas A&M, 2-18-13

STEALS

A player with 5 steals in a game: 5, Rhyne Howard at LSU, 1-19-20
A player with 6 steals in a game: 6, Taylor Murray at Auburn, 2-7-19
A player with 7 steals in a game: 7, Rhyne Howard, vs. URI, 12-6-18
A player with 8 steals in a game: 9, A'dia Mathies vs. Neb.-Omaha, 11-23-11
A player with 9 steals in a game: 9, A'dia Mathies vs. Neb.-Omaha, 11-23-11
A player with 10 steals in a game: 10, Erica Jackson vs. EKU, 2-16-99
A player with 11 or more steals in a game: *11, Leslie Nichols vs.
Louisville, 2-14-86

MINUTES

Played every minute of a game: 40 Taylor Murray vs. LSU, 2-4-18 Played over 40 minutes: 44, Taylor Murray vs. Missouri, 3-8-19 Played over 45 minutes: 45, Makayla Epps & Makenzie Cann at Louisville, 12-4-16

Played over 50 minutes: 51, Kastine Evans vs. Baylor - 40T, 12-6-13

FOULS

Four or more UK players foul out in a game: Jennifer Humphrey, Sarah Elliott, Chanté Bowman, Brittany Edelen vs. Louisville, 12-3-06

THE LAST TIME KENTUCKY...

Won a game by 20 or more pts: +42 (94-52) at Ole Miss, 2-20-20
Won an SEC game by 20 or more pts: +42 (94-52) at Ole Miss, 2-20-20
Won a game by 30 or more pts: +42 (94-52) at Ole Miss, 2-20-20
Won an SEC game by 30 or more pts: +42 (94-52) at Ole Miss, 2-20-20
Won a game by 40 or more pts: +42 (94-52) at Ole Miss, 2-20-20
Won an SEC game by 40 or more points: +42 (94-52) at Ole Miss, 2-20-20
Won an SEC game by 40 or more points: +42 (94-52) at Ole Miss, 2-20-20
Won an SEC game by 50 or more pts: +55 (91-36) vs. Winthrop, 12-11-19
Won an SEC game by 50 or more pts: *+53 (100-47) vs. Miss. St., 1-17-13
Won a game by 60 or more pts: +60 (99-39) vs. WCU, 12-18-18
Won a game by 70 or more pts: +75 (100-25) vs. Jacksonville St., 11-15-11

Scored 100 pts or more in a game: 100 vs. Evansville, 12-5-17
Scored 100 pts or more in an SEC game: 108 vs. Ole Miss, 2-13-14
Scored 90 points or more in a game: 94 at Ole Miss, 2-20-20
Scored 90 points or more in three straight games: 96 vs. Wagner, 11-10-13; 103 vs. Georgia Southern, 11-13-13; 96 vs. Central Michigan, 11-17-13

Scored 90 points or more in four straight games: 4 - 96 vs. Wagner, 11-10-13; 103 vs. Georgia Southern, 11-13-13; 96 vs. Central Michigan, 11-17-13, 116 vs. Lipscomb 11-12-13

Scored 80 points or more in a game: 88 vs. Georgia, 2-27-20
Scored 50 points or more in the first half: 53 vs. Georgia, 2-27-20
Scored 50 points or more in the second half: 58 at Ole Miss, 2-20-20
Scored 60 points or more in first half: 60 vs. Grambling, 12-29-13
Scored 60 points or more in second half: 60 vs. Ole Miss, 2-13-14
Lost a game by 20 or more points: -27 (99-72) at S. Carolina, 1-2-20
Lost a game by 30 or more points: -30 (93-63) vs. South Carolina, 3-5-16
Lost a game by 40 or more points: -44 (39-83) vs. Tennessee, 1-27-2001
Lost an SEC game by 40 or more points: -72 (38-110) vs. Tennessee, 1-21-01
Lost a game by 50 or more points: -72 (38-110) vs. Tennessee, 1-21-01
Lost a game by 70 or more points: -72 (38-110) vs. Tennessee, 1-21-01
Lost a game by 70 or more points: -72 (38-110) vs. Tennessee, 1-21-01
Allowed 100 points: 130 by Baylor, 12-6-13

Allowed 90 or more points: 99 by South Carolina, 1-2-20
Scored fewer than 50 points: 50 at Virginia, 11-16-19
Scored fewer than 40 points: 36 vs. LSU, 12-18-2005
Scored fewer than 25 points in a half: 16 (1st) at LSU, 1-19-20
Scored fewer than 20 points in a half: 16 (1st) at LSU, 1-19-20
Held opponent to 50 points or fewer: 47 at Missouri, 1-30-20
Held opponent to 40 points or fewer: 36 vs. Winthrop, 12-11-19
Held opponent to 30 points or fewer: 24 by Jackson St., 11-29-15
Held opponent to 20 pts or fewer in the 1st half: 18 at Ole Miss, 2-20-20
Held opponent to 20 pts or fewer in the 2nd half: 18 vs. Winthrop, 12-11-19
Held SEC opp. to 20 pts or fewer in the 1st half: 18 at Ole Miss, 2-20-20
Held an opponent to 10 points or fewer in the first half: *9 by
Charleston Southern, 12-10-04

Held an opponent to 10 points or fewer in the second half: *7 by Jackson St., 11-29-15

Won a game after trailing at the half: Tennessee, 1-5-20 (33-35) Won a game after trailing 10+ at the half: at Arizona St., 11-15-15 (29-17) Won an SEC game after trailing at the half: at Tenn., 1-5-20 (33-35)



WHEN WAS THE LAST TIME ...

Won after trailing at the half at home: vs. Tennessee, 1-5-20 (33-35) Won after trailing at the half on the road: at Virginia, 11-16-19 (23-22) Scored 100 or more points and lost: n/a

Scored 80 points or more and lost: at Arkansas, 2-9-20 (103-85) Scored 50 points or fewer and won: 50 at Virginia, 11-16-19 Game decided by one point: vs. Louisville, 12-15-19 (L, 67-66)

Game decided by two points: at Cal, 12-21-19 (63-61)

Game decided by three points: at Virginia, 11-16-19 (50-47)

Shot 50 percent or better vs. non-conference opponent: 52.4% (33-of-63) vs. Winthrop, 12-11-19

Shot 50% or better vs. SEC opponent: 50.7% (35-of-69) at Ole Miss, 2-20-20 **Shot 50 percent or better in consecutive games:** two - Samford (52.6%) 12-08-19; WCU (52.4%) 12-11-19

Shot 55 percent or better: 56.7 vs. Austin Peay, 12-1-19 Shot 60 percent or better: 64.7 vs. Alabama, 1-25-18

Shot 70 percent or higher in a half: 71.4 (1st half) vs. Middle Tenn., 12-15-18

Shot 60 percent or higher from 3: 60.0 vs. Middle Tenn., 12-15-18 Shot 30 percent or lower: 29.6 vs. S.Carolina, (16-of-54), 2-23-20 Shot 20 percent or lower: 20.0 vs. Georgia, (12-of-60), 3-02-07 Shot 15% or lower in a half: 13.6 (1st half) vs. USC (3-of-22), 3-2-08

Held an opponent to lower than 30 percent: 29.8% (14-of-47) by Winthrop, 12-11-19

Held an opponent to lower than 20 percent: 15.6% (7-of-45) by Jackson State, 11-29-15

Held an opponent to lower than 15 percent in a half: 4.2% (2nd half) vs. Jackson State, 11-29-15

Opponent shot 50 percent or better: 59.3% by Arkansas (35-59), 2-9-20 Opponent shot 60 percent or better: 61.0% by SC (36-of-59), 1-2-20 Opponent shot 50 percent or better in consecutive games: Two

straight - Florida, 58.0% (29-of-50), 1-31-16; South Carolina, 52.0% (26-of-50), 2-4-16

Did not hit a 3-pointer: vs. Missouri, 3-8-19 (0-of-16) Held opponent without a 3-pointer: S.Carolina, 12-23-20 (0-of-5) Held consecutive opponents without a 3-pointer: Delaware State,

Opponent hit 10 or more 3-pointers: 14 by Arkansas, 2-9-20

Hit 10 or more 3-pointers: 12 vs. Georgia, 2-27-20 Hit 11 or more 3-pointers: 12 vs. Georgia, 2-27-20 Hit 12 or more 3-pointers: 12 vs. Georgia, 2-27-20 Hit 13 or more 3-pointers: *16 at Alabama, 1-9-20

11-10-12 (0-of-0) and Baylor, 11-13-12 (0-3)

Hit 10+ 3s in three straight games: *Four straight - Charlotte 10 (12/04), Samford 11 (12/08), Winthrop 13 (12/11), UofL (12/15)

Pulled down 60 or more rebounds: *67 vs. Morehead State, 11-18-15 Pulled down 65 or more rebounds: *67 vs. Morehead State, 11-18-15

Had 20 or more Reb. than Opp: 22 vs. SHU, 12-29-18 (57-35) Had 30 or more assists in a game: 32 vs. Morehead St., 11-18-15

Had 20 or more assists in a game: 32 vs. Moreneau St., 11-18

Had 20 or more assists in three straight games: 4 - 32 vs. Morehead St.,11-18-15; 24 vs. Colorado 11-22-15; 26 vs. Eastern Michigan 11-25-15; 22 vs. Jackson State 11-29-15

Had 20 or more assists in four straight games: 32 vs. Morehead St., 11-18-15; 24 vs. Colorado 11-22-15; 26 vs. Eastern Michigan 11-25-15; 22 vs. Jackson State 11-29-15

Had 20 or more assists in five straight games: 26 vs. Louisville (2/23/82); 25 vs. Alabama (2/26/82); 29 vs. LSU (2/27/82), 27 vs. Tennessee (2/28/82) and 24 vs. Illinois (3/14/82)

Had 19 or more blocks in a game: *19 vs. North Carolina A&T, 12-6-05 Had 10 or more blocks in a game: 10 vs. Evansville, 12-5-17 Opponent had 10 or more blocks in a game: 12 vs. Tennessee, 1-5-20

Had 15 or more steals in a game: 15 at Alabama, 2-11-19 Had 20 or more steals in a game: 23 vs. Alabama State, 11-7-18 Had 25 or more steals in a game: *28 vs. West Virginia, 12-12-93 Opponent had 15 or more steals in a game: 17 by LSU, 1-17-19
Forced 30 or more turnovers in a game: 35 vs. Winthrop, 12-11-19
Forced 30 or more turnovers in an SEC game: 31 vs. Tennessee, 3-3-13
Forced 40 or more turnovers in a game: 43 vs. Alabama State, 11-7-18
Committed 30 or more turnovers in a game: 30 at Florida, 1-31-16
Committed 30 or more turnovers and won: 34 vs. Green Bay, 3-19-12
Committed five turnovers or fewer: 5 vs. NC State, 3-25-19
Committed 10 turnovers or fewer in a non-con game: 8 vs. UofL, 12-15-19
Committed 10 turnovers or fewer in an SEC game: 8 at Ole Miss,

Opponent committed fewer than 10 turnovers: 7 by UofL, 12-9-18 Attempted 40 FT: 42 vs. Tennessee St., 3-20-15

Attempted fewer than five FT: 4 vs. South Carolina, 1-13-11

Made 30 FT: 31 vs. Tennessee St., 3-20-15

Made 40 FT: 49* vs. Baylor, 12-6-13

Hit 100 percent from the free-throw line (min. 10 made): *12-of-12 vs. Missouri, 1-13-13

Won an overtime game: vs. UCLA, 11-24-18, (75-74) (N) 1OT Lost an overtime game: vs. Missouri, 3-8-19 (70-68) (N) 1OT Played a double-overtime game: vs. Miss. State, 2-12-15 (92-90) (H) Played a triple-overtime game: vs. Baylor, 12-6-13 (133-130) (N) 4OT Played a quadruple-overtime game: vs. Baylor, 12-6-13 (133-130) (N) 4OT Started three freshmen in a game: (Evans, Conwright, Drake) vs. UTC, 12-11-10

Started four freshmen in a game: (Mendeng, Helm, Hawthorne, Stoglin) vs. Tennessee, 1-27-2001

Defeated a Top-5 opponent: 2-23-17 - #22/rv UK 78 - #3/2 vs. Miss. State 75 (OT) (H)

Defeated a Top-10 opponent: 2-16-20 - #18/19 UK 73 - #6/5 vs. Miss. State 62 (H)

Defeated a Top-25 opponent: 2-16-20 - #18/19 UK 73 - #6/5 vs. Miss. State 62 (H)

Defeated a Top-25 non-conference opponent at home: 2-16-20 - #18/19 UK 73 - #6/5 vs. Miss. State 62 (H)

Defeated a Top-25 non-conference opponent on the road: 11-15-15 - #17/18 UK 68 - #15/15 Arizona State 64 (A)

Defeated a Top-25 opponent at a neutral site: 11-22-18 - #rv UK 85 - #17 vs. USF 63 (N) - 2018 Paradise Jam

Defeated a Top-10 SEC opponent at home: 2-16-20 - #18/19 UK 73 - #6/5 vs. Miss. State 62 (H)

Defeated a Top-25 SEC opponent at home: 2-16-20 - #18/19 UK 73 - #6/5 vs. Miss. State 62 (H)

Defeated a Top-25 opponent on the road: 2-21-19 - #16 UK 65 - #13 vs. South Carolina 57 (A)

Defeated a Top-25 SEC opponent on the road: 2-21-19 - #16 UK 65 - #13 vs. South Carolina 57 (A)

Defeated a Top-10 opponent on the road: 12-7-14 - UK 77 - #7/7 Louisville 68 (A)

Defeated a Top-10 SEC opponent on the road: 2-16-14 - UK 75 - #8/8 Tennessee 71 (A)

Was defeated by an unranked opp. (while ranked) at home: vs. Florida (70-62), 2-2-20 (#13/13)

Was defeated by an unranked opp. (while ranked) on the road: at LSU (59-65), 1-19-20 (#11/11)

Was defeated by an unranked opp. (while ranked) at a neutral site: vs. Missouri (70-68), 3-8-19 (#13/14)

* Denotes a school record



TOP-10 HOME G

TOP-10 HOME GAMES ATTENDANCES (! INCLUDES RUPP ARENA)

1.	23,705	Duke!	12/22/13
2.	22,075	Baylor!	11/17/14
3.	18,488	DePaul!	12/07/12
4.	17,150	Duke!	12/20/15
5.	14,508	Duke!	12/08/11
6.	14,425	Louisville!	12/10/15
7.	13,689	Tennessee!	01/26/06
8.	10,622	Old Dominion	02/05/83
9.	10,390	Rutgers!	01/12/80
10.	10,192	Louisville!	12/28/06

MEMORIAL COLISEUM of PRINCIPAL COLISEUM OF THE PRINCIPAL COLISEUM OF T	KENLDCKY.

Memorial Coliseum (8.000)

- The Coliseum covers an entire city block and has as much space as a seven-story office building. It currently has a capacity of 8,000.
- The Coliseum was built in 1950 and serves as a memorial to every Kentuckian who lost their life serving their country.
- A massive new LED video board spanning approximately 1,800 square feet with dimensions of 30 feet by 60 feet was installed in Memorial Coliseum in 2018.
- Wildcat fans are passionate about their basketball, that's why UK has ranked in the nation's top 25 and in the SEC's top four in attendance 16 straight years.
- The Cats are 174-33 at Memorial in the Matthew Mitchell Era.
- UK averaged 5,186 fans per game in 2017-18 which ranked 15th nationally.
- UK drew 116,164 fans for its home games in 2015-16 the second-highest total attendance in school history.

TOP-10 MEMORIAL COLISEUM ATTENDANCES

1.	10,622	Old Dominion	02/06/83
2.	8,429	Tennessee	01/29/04
3.	8,223	Auburn	02/18/83
4.	8,200	Tennessee	02/09/83
5.	8,130	Tennessee	01/23/00
6.	7,965	Tennessee	03/03/13
7.	7,963	Louisville	12/11/13
8.	7,961	Tennessee	01/12/12
9.	7,951	Louisville	12/04/11
10.	7,888	Florida	01/22/12

HOME COURT WINNING STREAKS (INCLUDES RUPP ARENA)

	Games	Began	Ended
1.	34	Feb. 13, 2011	Feb. 3, 2013
2	30	Feb. 12, 1980	Jan. 31, 1982
3.	25	March 19, 2009	Jan. 9, 2010
4.	19	Feb. 23, 1982	Feb. 9, 1983
5.	14	Jan. 31, 1990	Jan. 27, 1991
6.	13	Jan. 30, 1984	Jan. 13, 1985
	13	March 2, 2014	Jan. 29, 2015
8.	11	Feb. 7, 1987	Jan. 7, 1988
	11	Feb. 10, 1979	Feb. 2, 1980
10	. 10	Nov. 19, 2004	Jan. 27, 2005

KENTUCKY ATTENDANCE AVERAGES LAST 15 YEARS

Year	Total	(Games) Rank	Avg. PG
2003-04	72,533	(14 games) 16th	5,182
2004-05	90,663	(19 games) 20th	4,772
2005-06	77,411	(15 games) 20th	5,161
2006-07	87,943	(15 games) 13th	5,863
2007-08	85,769	(18 games) 23rd	4,756
2008-09	75,194	(17 games) 21st	4,423
2009-10	95,615	(17 games) 14th	5,624
2010-11	95,453	(15 games) 11th	6,364
2011-12	113,068	(18 games) 13th	6,282
2012-13	104,447	(17 games) 11th	6,144
2013-14	121,089*	(18 games) 9th	6,727*
2014-15	108,436	(17 games) 8th	6,379
2015-16	116,164	(18 games) 8th	6,454
2016-17	104,252	(20 games) 14th	5,213
2017-18	82,984	(16 games) 15th	5,187
2018-19	85,807	(18 games) 18th	4,767
* - SCHOO	L RECORD		



Rupp Arena (20,500)

- Rupp Arena is entering its 44th season.
- An awesome structure in sight and scope, the arena is divided into two seating
 areas. The lower level features 10,000 cushioned theater seats while the upper
 arena has new chairback seats on the sidelines. The latter can be visually isolated
 to provide more natural setting for small shows.
- The Wildcats command an exclusive and updated state-of-the-art locker room, while other amenities include six team-size dressing rooms and eight smaller units
- In 2013-14, UK set the new single-game attendance record when 23,706 fans saw UK face No. 2 Duke in Rupp Arena on Dec. 22, 2013. The attendance marked the largest crowd ever to see a college women's hoops game in the Commonwealth the previous mark was 22,152 for the first Kentucky-Louisville game played in the KFC Yum! Center on Dec. 5, 2010.
- In 2015-16, Kentucky packed 17,150 fans in Rupp Arena on Dec. 20 against Duke, which was the fourth-largest home crowd in program history. On Dec. 10, the Wildcats had 14,425 fans at the historic arena, which was the sixth-largest home crowd in school history.
- Kentucky will play two games inside Rupp Arena in 2019-20.



RHYNEHOWARD.COM

Rhyne Howard has never been a big talker when it comes to basketball. Why would she with a game that speaks as loudly as hers? The 6-foot-2 guard has emerged as one of the nation's best players this season. With her unmatched combination of dynamic scoring, play-making ability, defensive prowess, unselfishness and discipline, Howard is a worthy candidate for **NATIONAL PLAYER OF THE YEAR!**

Tied school record with 43 points vs. Alabama

Has led UK in scoring 19
times, rebounding 12 times,
assists nine times, steals
13 times and blocks 10
times

Hitting 41% from the field with 10 seconds or less on the shot clock

Only player in school history with 37+ points in consecutive games

2nd nationally and 1st in the SEC with 23.2 PPG

18 games of 20+ points this season

Averaging three 3s per game ranking top-15 in nation

Has hit 3+ 3-pointers in 12 games this season

Responsible for two
of the top-12 scoring
performances in program
history





WOMEN'S BASKETBA	LL
LEADING SCORER	
Rhyne Howard	19
Sabrina Haines	3
Chasity Patterson	2
Amanda Paschal	2 1
Jaida Roper	1
LEADING REBOUNDER	12
Rhyne Howard Tatyana Wyatt	6
KeKe McKinney	6
Ogechi Anyagaligbo	3
Amanda Paschal	2
Sabrina Haines	2
Blair Green	1
Chasity Patterson	1
LEADER IN ASSISTS	
Jaida Roper	11
Amanda Paschal	10
Rhyne Howard	9
Chasity Patterson	3
Sabrina Haines KeKe McKinnev	3 1
Blair Green	1
	-
CHARGES DRAWN Kentucky	44
Jaida Roper	13
Sabrina Haines	8
Tatyana Wyatt	7
Amanda Paschal	5
Rhyne Howard	3
KeKe McKinney	3
Ogechi Anyagalgibo Nae Nae Cole	3 1
Chasity Patterson	1
Opponents	19
40 CEC DA CKCOLIDE VIOLATION	
10-SEC. BACKCOURT VIOLATION Kentucky	FURCE 4
Opponent	1
5-SEC. OUT-OF-BOUNDS CALLS I	CORCE
Kentucky	6
Opponent	3
SHOT CLOCK VIOLATIONS FO	ORCEI
Kentucky	19
Opponent	14
20-POINT SCORING GAMES	
Rhyne Howard	18
Chasity Patterson	3
Jaida Roper	1
30-POINT SCORING GAMES	-
Rhyne Howard	3
Jaida Roper Chasity Patterson	1 1
Chasity Fatterson	1
40-POINT SCORING GAMES	
Rhyne Howard	1
DOUBLE-FIGURE SCORING O	
Rhyne Howard	23
Sabrina Haines	17
Jaida Roper	11
Chasity Patterson Blair Green	8 6
Tatyana Wyatt	4
Ogechi Anyagaligbo	3
KeKe McKinney	3
	3
KeKe McKinney Amanda Paschal	3
KeKe McKinney Amanda Paschal DOUBLE-FIGURE REBOUND Rhyne Howard	3 GAMI 6
KeKe McKinney Amanda Paschal DOUBLE-FIGURE REBOUND	3 GAM I

ID SPECIALTY STATS

MISCELLANEOU	JS AN
20-PLUS REBOUNDING GAME	
TBD	<u>. </u>
SEASON DOUBLE-DOUBLES	
Rhyne Howard	6
KeKe McKinney	1
TECHNICAL FOULS	
Kentucky Opponent	3 2
UK'S FIRST SUBSTITUTION	
Jaida Roper	9
Ogechi Anyagaligbo Chasity Patterson	8 7
Amanda Paschal	3
KeKe McKinney	3
Blair Green	2
Tatyana Wyatt	2
Nae Nae Cole	1
FIRST TO SCORE	
Rhyne Howard Ogechi Anyagaligbo	7 4
Tatyana Wyatt	4
Sabrina Haines	4
Jaida Roper	3
KeKe McKinney Blair Green	3 2
Blatt Green	2
JUMP BALLS CONTROLLED	
Kentucky	12
Rhyne Howard Tatyana Wyatt	7 4
Ogechi Anyagaligbo	1
Opponent	15
DLING OF 10 OF PETTER	
RUNS OF 10 OR BETTER Kentucky	20
Opponent	6
LARGEST HALFTIME LEAD	
vs. Winthrop	36
LARGEST HALFTIME LEAD (SE	c)
at Ole Miss	18
LARCECT HALETING RESIGN	
at South Carolina	21
LARGEST HALFTIME DEFICIT (SEC)
at South Carolina	21
LARGEST UK LEAD	
vs. Winthrop	56
LADCECT LIK WIN	
vs. Winthrop	55
vs. vviiicii op	33
LARGEST UK WIN (SEC)	
at Ole Miss	42
LARGEST UK DEFICIT	
at South Carolina	33
LABORET LIV DEFICIT (CTC)	
at South Carolina	33
LARGEST LIV LOSS	
at South Carolina	27
2. 2. 3 4	
LARGEST UK LOSS (SEC)	
at South Carolina	27
MOST CONSECUTIVE POINTS	
vs. Mount St. Mary's	15
vs. Grambling State	15

SPECIALTY STATS

PP - Points in the paint; POT - Points off turnovers; 2nd - Second-chance points; FB - Fast break points; BP - Bench points

	KENT	UCKY/OPP	ONENT		
Opponent	PP	POT	2nd	FB	BP
Mount St. Mary's	20/10	29/10	13/9	11/2	30/18
Middle Tennessee	34/34	22/13	20/14	8/13	21/8
Stetson	34/26	24/11	22/11	10/2	10/30
Virginia	18/16	15/18	10/4	0/13	10/16
Morehead State	26/26	35/9	15/10	5/4	22/32
Grambling State	22/24	20/8	7/3	11/8	29/15
Austin Peay	48/22	22/10	10/22	10/2	28/30
Charlotte	24/24	24/8	11/3	6/8	22/24
Samford	22/14	21/10	11/2	1/4	21/17
Winthrop	28/18	46/16	10/9	8/3	50/12
Louisville	16/36	14/9	6/11	2/6	7/16
Cal	24/26	23/12	10/4	11/14	19/16
South Carolina	24/60	18/24	7/25	7/12	30/37
Tennessee	22/44	28/13	13/20	12/8	22/20
Alabama	10/38	20/18	8/11	4/0	16/19
Florida	26/26	31/5	13/5	15/5	27/12
Texas A&M	22/24	23/13	7/11	8/2	17/2
LSU	12/30	16/14	17/8	10/17	9/16
Auburn	20/38	25/16	9/13	7/12	25/5
Missouri	22/22	21/7	3/6	8/6	13/11
Florida	34/26	25/16	14/15	6/11	37/17
Alabama	22/28	21/2	9/6	1/4	20/30
Arkansas	28/36	9/13	5/14	4/19	45/19
Mississippi State	24/38	20/14	7/13	7/4	26/17
Ole Miss	28/20	31/7	13/1	0/0	41/7
South Carolina	14/38	9/13	6/6	3/12	10/17
Georgia	22/30	22/7	15/16	7/6	16/21
Vanderbilt					
Total	646/751	614/338	296/272	192/197	304/474

CLUTCH FREE THROWS - INDIVIDUAL/SEASON TOTALS

(final three minutes of regulation and overtime in a six-point game)

Player	FT-FTA	Pct.
Sabrina Haines	8-9	.888
Rhyne Howard	12-15	.800
Jaida Roper	6-6	1.000
Tatyana Wyatt	1-1	1.000
KeKe McKinney	0-2	.000
TOTAL	27-33	.818

MOST CONSECUTIVE OPP. PTS (SEC)		
South Carolina	17	
LARGEST LEAD IN 1ST HALF		
vs. Winthrop	36	
LARGEST DEFICIT IN 1ST HALF		
at South Carolina	24	
LARGEST LEAD IN 2ND HALF		
vs. Winthrop	56	
LARGEST DEFICIT IN 2ND HALF		
at South Carolina	33	
LARGEST LEAD IN LOSS		
vs. Florida	14	
LARGEST 1ST HALF DEFICIT IN WIN		
at Alabama	7	

MOST CONSECUTIVE OPP. POINTS

South Carolina

at Ole Miss

15 15

LARGEST 1ST HALF DEFICIT	IN SEC WIN
at Alabama	7
at Ole Miss	7
I ARGEST 2ND HAI E DEFICIT	IN SEC WIN

LARGEST 2ND HALF DEFICIT I	N SEC WIN
TBD	

LONGEST WINNING STREAK	
Nov. 5-Dec. 11	10

LONGEST SEC WINNING STREAK	
Jan. 05 - Jan. 16	4

LONGEST LOSING STREAK	
6 times	1

LARGEST MEMORIAL COL	CROWD
vs. South Carolina	7174
LARGEST HOME CROWD	

LARGEST NEUTRAL CROV	/D
at South Carolina	12,261
LARGEST ROAD CROWD	
vs. Louisville	11,256

MOST CONSECUTIVE POINTS (SEC) vs. Mississippi State 12

vs. Grambling State

at Ole Miss

LARGEST 2ND HALF DEFICIT IN WIN at Virginia

Tatyana Wyatt



Head Coach Matthew Mitchell



@UKCoachMitchell



@UKCoachMitchell

- Became UK's all-time winningest coach on March 3, 2013 with 139 wins in just six seasons.
- · Including the storied history of the UK MBB program, he is the fifth Kentucky Basketball head coach to win 250 games with the Wildcats joining Adolph Rupp, Joe B Hall, Tubby Smith and John Calipari.
- Has 129 career SEC wins, which ranks 8th most in league history
- Two-time SEC Coach of the Year (2010 & 2019). Eighth coach in league history to win multiple honors.
- Led UK to postseason play in 11 of his 12 seasons. (2 WNIT, 9 NCAA)
 School-record eight consecutive NCAA Tournament appearances from 2010-2017.
- Three NCAA Elite Eight finishes. (2010, 2012 and 2013)
- Five Sweet 16 appearances. (2010, 2012, 2013, 2014, 2016)
- Led UK to its first SEC Regular Season Championship in 30 years during the 2011-12 season.
- Ten top-four finishes in the SEC in his 12 seasons.
- Four SEC Tournament title game appearances in the last six years. (2010, 2011, 2013, 2014)
- 132 consecutive appearances in the AP Top 25 poll from 2009-10 to 2017 (8th longest streak in poll history.)
- School-record eight straight 20-win seasons from 2010-2017.
- Compiled an impressive 183-42 (.813) mark at home (includes Rupp). • Led UK to a school-record 30 wins in 2012-13.
- Led UK to a school-record 13 SEC wins in 2011-12 and 2012-13.
- · Sixteen NCAA Tournament wins.
- Fifty-four wins over ranked opponents, including 17 over top 10.
- Ten top-20 recruiting classes, including the nation's fifth-ranked class in 2009-10 and 2012-13.
- Has coached 21 All-Conference Performers, including two who were named SEC Player of the Year in Victoria Dunlap (twice) and A'dia Mathies (twice), three who were SEC Freshman of the Year winners in Rhyne Howard, A'dia Mathies and Bria Goss, and two SEC (Co) 6th Women of the Year winners in Keyla Snowden and Jennifer O'Neill (2014 and 2015).
- A UK player won the AP SEC Player of the Year 4 straight years, the first SEC school to accomplish that feat.
- Under his leadership, 42 Wildcats have been SEC Academic Honor Roll members and 100 percent of Mitchell's players have received their degrees. UK has secured a team GPA of 3.0 or better for 13 straight semesters.
- Five WNBA draft picks, including three in the first round Dunlap was UK's first WNBA first round draft pick when she was chosen as the 11th overall pick in the 2011 WNBA Draft and A'dia Mathies was selected 10th overall by the Los Angeles Sparks in the 2013 draft. Last year, Evelyn Akhator became UK's highest ever pick when she went third overall to the Dallas Wings before Makayla Epps went 33rd overall to Chicago

DID YOU KNOW?

- Coach Mitchell and his three brothers (David, Mark, Stephen) are all Eagle Scouts.
- Named an honorary Rotarian in the Lexington chapter in 2011.
- Has three daughters, Lacy Lea Arant, Saylor Rose and Presley Blue ... Lacy is a 2012 graduate of Mississippi State ... Daughter, Saylor Rose, is named after former Wildcat, Victoria Essence Rose Dunlap.
- Became a grandfather in October 2017 as Lacy and her husband Stephen had their first son.
- Used to be the lead singer of a band called "Coach Mitchell and the B Team" and is now the lead singer of "Matthew Mitchell and the Nashville All-Stars" which played prior to the football team's season opener at Kroger Field in 2015.
- Gave \$100,000 of his new seven-year contract (May, 2012) back to the University of Kentucky for academ-
- In 2014, pledged \$1 million over the next 10 years to UK Athletics through the Mitchell Family Foundation.
- In 2016, Matthew and Jenna were presented the Community Service Award by the Urban League of

Year 19-20 18-19 17-18 16-17 15-16 14-15 13-14 12-13 11-12 10-11 09-10 08-09 07-08 06-07 05-06 04-05 03-04 02-03 01-02 2000-01 1999-00	School Kentucky Florida Florida Florida Tennessee	Head Coach Asst. Coach Asst. Coach Asst. Coach Asst. Coach Asst. Coach Grad. Asst.	Record 21-6 25-8 15-17 22-11 25-8 24-10 26-9 30-6 28-7 25-9 16-16 17-16 14-16 11-17 9-19 18-11 24-6 33-4 20-4 14-16 33-4 24-6 33-4 20-4 14-16 21-17 9-19 18-11 24-6 33-4 20-4 14-16 25-4 20-4 25-4 20-4 25-4 20-4 25-4 25-4 25-4 25-4 25-4 25-4 25-4 25	SEC 10-5 11-6 6-10 11-5 10-6 10-6 13-3 13-3 11-5 5-9 8-6	Postseason TBD NCAA Second Round/SEC Tournament QF SEC Tournament Quarterfinals NCAA Second Round/SEC Semifinals NCAA Second Round/SEC Semifinals NCAA Sweet 16/SEC Semifinals NCAA Sweet 16/SEC Tournament Finals NCAA Suseet 16/SEC Tournament Finals NCAA Elite Eight/SEC Tournament Finals NCAA Second Round/SEC Tournament Finals WNIT Second Round WNIT Quarterfinals/SEC Tournament Semifinals Third-place OVC finish OVC Tournament Semifinals WNIT final four - NCAA Tournament NCAA Tournament NCAA Tournament NCAA Runner-up
2000-01	Florida	Asst. Coach	24-6		NCAA Tournament
Total	at UK vs. SEC Overall	Head Coach Head Coach Head Coach	302-131 129-76 (332-160	.629)	NCAA KUIIIIEI-UP

MITCHELL VS. OPPONENT

Alabama	UK 16-2	Overall16-2
Alabama A&M	1-0	2-0
AlbanyAlcorn State	1-0	1-0
Appalachian State	1-0 1-1	1-0
Arkansas Pine-Bluff	2-0	2-0
Austin Peay	1-0	5-1
Baylor	2-0	2-0
Binghamton	1-0	1-0
Boston Butler Cal	1-0	1-0
Centenary	-	1-0
Central Michigan	1-0	1-0
Chattanoga Cincinnati College of Charleston Colorado	2-0	2-0
Connecticut	0-2	0-2
Dayton	1-0	1-0
DePaul	2-0	2-0
Duke	2-4 1-1	2-4
Eastern Illinois		3-1
Eastern Michigan Evansville	1-0	1-1
Florida	15-4	15-5
Florida Atlantic Florida A&M Furman	1-0	1-0
Gardner-Webb	1-0	1-0
Georgia Southern	1-0	1-0
Georgia Southern George Washington Gonzaga Grambling State	1-0	1-0
Green Bay	1-0	1-0
High PointIllinois	2-0 0-1	2-0
IUPUI	1-0	1-1
Jacksonville State	1-0 1-0	4-1 1-0
James Madison Kentucky Christian Liberty	1-0	1-0
Lipscomb Long Island	2-0 1-0	2-0
LSU	10-10 6-7	10-10 6-7
Marshall	1-0	1-2
Marquette	2-0	2-0
Miami (Fla.)	4-0	4-0
Michigan State	1-0	1-0
Middle Tennessee	0-1	0-1
Mississippi State	2-0	2-0
Montana	1-0	1-0
Mount St. Mary's	1-0	1-0
NC State	Ω-1	0-1
Navy Nebraska Nebraska Omaha	1-0	1-0
New Hampshire	1-0	1-0
Northern Kentucky North Carolina	2-0 1-1	2-0
North Carolina A&T	1-0	1-0
Ohio StateOklahoma	3-1	3-1
Ole MissOld Dominion	0-1	0-1
PepperdinePikeville College		1-0
Princeton	1-0	1-0
Rhode Island	1-0	1-0
Sacramento State Sacred Heart Samford	1-0	1-0
Sam Houston State	1-0	1-0
South Carolina	11-18	11-18
South Florida	2-0	2-0
Southern Miss	1-0	1-0
Stetson	1-0	1-0
Tennessee. Tennessee-Chattanooga	7-14	7-14
Tennessee-Martin Tennessee State	2-0	5-2
Tennessee Tech	2-0	3-4
Texas A&MUCLA	5-6	5-6
UC Santa Barbara	3-0	3-C
Vanderbilt	13-5	13-5
Virginia Tech	1-0	0-1
Washington	0-1	0-1
Washington State		1-0
Western Carolina	1-0 0-2	0-3
Western Carolina Western Kentucky William & Mary Winthrop	1-0 0-2 1-0 1-0	0-3 1-0 1-0
Western Carolina. Western Kentucky. William & Mary. Winthrop. Wisconsin. Wright State	1-0 0-2 1-0 1-0 0-1	
Western Carolina. Western Kentucky. William & Mary Winthrop Wisconsin	1-0 1-0 1-0 1-1 1-0 1-0	







@triple_og



@Triple_Ogg



OGECHI ANYAGALIGBO

#21 • FORWARD • RS-SR • 6-1

MIAMI, FLA./MIAMI COUNTRY DAY/STONY BROOK

GENERAL

Great athlete that is a physical player on both ends of the court ... Can finish around the basket and has strong rebounding skills ... Came to Kentucky after winning America East Conference Rookie of the Year honors at Stony Brook in 2016 ... Sat out the 2016-17 season due to NCAA transfer rules ... Graduated in May 2019.

- SEC Academic Honor Roll (2017, 2019)
- America East Conference Rookie of the Year (2016 at Stony Brook)

2019-20 (REDSHIRT SENIOR)

Collected 10 points on 5-of-7 shooting at Middle Tennessee, adding seven rebounds... Made her second career start at UK, scoring 10 points and grabbing eight boards against Austin Peay ... Missed the Auburn and Missouri game due to being in concussion protocol... Scored 10 points vs. Georgia on 5-of-8 shooting, adding four rebounds and one steal.

2018-19 (REDSHIRT JUNIOR)

Played in 28 games with one start in her first career action for Kentucky after missing the past two seasons due to injury and NCAA transfer rules ... Averaged 2.5 points and 3.0 rebounds per game ... Had three or more rebounds in 14 games and scored five or more points in six games ... Played big minutes down the stretch at Tennessee, recorded a season-high 13 points on 6-of-7 shooting, added three rebounds and a steal ... Provided a solid 25 minutes at LSU, led UK with six rebounds, posted five points and an assist ... Played 22 minutes vs. USF in the first game of the Paradise Jam, scoring six points on 3-of-3 shooting with three rebounds but got injured late in the game and did not play in the next four games ... Posted a career-high 10 rebounds against Murray State.

2017-18 (JUNIOR)

Played six minutes going 2-for-2 from the field with one rebound in the team's lone exhibition game vs. Southern Indiana before sustaining a season-ending knee injury.

	CAREER HIGHS
POINTS:	23 vs. LIU, 12/21/15
FGM:	10 vs. LIU, 12/21/15
FGA:	16 vs. LIU, 12/21/15
FTM:	4(2x) LAST VS. WINTHROP, 12/11/19
FTA:	6(2x) LAST VS. WINTHROP, 12/11/19
3FGM:	
3FGA:	<u> </u>
O-REBOUNDS:	5(3x) last vs. Murray St., 12/21/18
D-REBOUNDS:	16 vs. Wagner, 12/18/15
TOTAL REBOUNDS:	19 vs. Wagner, 12/18/15
Assists:	3 vs. UMBC, 01/13/16
BLOCKS:	4 vs. New Hampshire, 01/16/16
STEALS:	3(2x) last vs. Alabama St., 11/07/18
MINUTES:	39 vs. St. Bonaventure, 12/01/15

	SEASON HIGHS
POINTS:	10(3x) last vs. Georgia, 2/27/20
FGM:	5(3x) last vs. Georgia, 2/27/20
FGA:	9 vs. Austin Peay, 12/01/19
FTM:	4 vs. Winthrop, 12/11/19
FTA:	6 vs. Winthrop, 12/11/19
3FGM:	<u> </u>
3FGA:	<u>-</u>
O-REBOUNDS:	3(3x) last vs. Alabama, 2/6/20
D-REBOUNDS:	7 vs. Austin Peay, 12/01/19
TOTAL REBOUNDS:	8 vs. Austin Peay, 12/01/19
Assists:	1(6x) last at Arkansas, 2/9/20
Вьоскя:	2 at Alabama, 1/9/20
STEALS:	2(6x) last vs. Alabama, 2/6/20
MINUTES:	24 AT FLORIDA, 1/12/20

							CARE	ER S	STATS							
Year	GP-GS	MIN	FG-FGA	PCT	3FG-FGA	PCT	FT-FTA	PCT	OFF-DEF	TOT-AVG	PF-FO	Α	то	BLK	ST	PTS-AVG
*2015-1	6 32-31	916-28.6	135-243	.556	0-0	.000	54-89	.607	75-214	289-9.0	81-2	23	81	41	26	324-10.1
2016-17							DN	IP - Trans	fer							
2017-18							D	NP - Inju	ry							
2018-19	28-1	365-13.0	32-86	.372	0-0	.000	6-18	.333	33-50	83-3.0	45-0	9	23	7	11	70-2.5
2019-20	24-7	348-14.5	39-81	.481	0-0	.000	10-26	.385	28-54	82-3.4	40-0	7	20	6	18	88-3.7
TOTAL	84-39	1629-19.4	206-410	.502	0-0	.000	70-133	.526	136-318	454-5.4	166-2	39	124	54	55	482-5.7
* at Stor	ny Brook															

2016-17 (SOPHOMORE)

Practiced with the team, but had to sit out from game action due to NCAA transfer rules.

AT STONY BROOK

Was the 2015-16 America East Conference Rookie of the Year after averaging 10.1 points and 9.0 rebounds per game ... Played in all 32 games during her freshman season at Stony Brook, finishing first on the team in rebounds and blocks, and second on the team in scoring and steals ... Led the AEC in rebounds and was named the AEC Rookie of the Week nine times during the season, just one honor short of the conference record ... Averaged 9.0 rebounds per game, 1.3 blocks per game and hit .556 from the field – all which ranked top 10 in Stony Brook's single-season rankings ... Finished the season by scoring in double figures 16 times, including nine double-doubles ... Best performances came against LIU Brooklyn, where she scored a careerhigh 23 points, before an impressive 19-rebound performance against Wagner, which was the best rebounding performance by a Stony Brook player since 2005-06.

HIGH SCHOOL

During her time at Miami Country Day High School, she was an all-state honoree and three-year captain ... She won two state championships and nearly averaged a double-double with 11.0 points and 9.6 rebounds ... Was named the DICK's Sporting Goods High School Nationals Most Valuable Player her senior season after leading the Spartans to the state title ... Helped Miami Country Day to a 29-4 record and runner-up finish in the state tournament her freshman season ... Was a two-sport athlete, lettering two years in volleyball ... Played AAU ball on the Nike EYBL Circuit for the Miami Suns Team Fowles under head coach Erika Haney.

PERSONAL

Place of Birth: Miami, Fla. ... Parent(s): Eucharia and Chris Anyagaligbo ... Siblings: Four sisters (Uchenna, Oluchi, Nikiru, Onyekachi) ... Major: Biology with a minor in Psychology ... Shooting Hand: Left.

EXTRA STATS ... 19-20 Career 19-20 Career Scored 10+ Points 3 20 2+ Steals 6 14 Scored 15+ Points Led UK in Scoring 4 Scored 20+ Points Led UK in Rebounds 6 1 3 Made 3+ 3FG Led UK in Assists Double-figure Rebs. 13 Led UK in Steals 2 3 Double-doubles Led UK in Blocks 9 4 3+ Assists

GAME-BY-GAME STATS

Opponent	Min	FG-A	3PT-A	FT-A	O-D-T	PF	Α	TO	BS	ST	PTS
lona	33	4-5	0-0	1-2	1-6-7	2	1	3	2	0	9
at Hofstra	24	4-7	0-0	4-6	2-7-9	5	0	3	2	0	12
at Saint Peter's	25	4-9	0-0	1-2	1-8-9	3	0	1	0	2	9
at Columbia	27	5-7	0-0	1-2	3-7-10	2	2	1	1	0	11
Ole Miss	25	2-2	0-0	0-4	1-4-5	2	1	3	0	1	4
St. Bonaventure	39	4-6	0-0	1-2	5-10-15	4	2	4	0	2	9
at Cornell	34	6-8	0-0	0-2	3-7-10	3	0	4	1	0	12
at Syracuse	33	7-15	0-0	3-6	1-8-9	1	0	1	3	1	17
at Yale	31	6-10	0-0	2-3	4-4-8	3	0	2	1	2	14
Morgan St.	26	3-6	0-0	2-4	0-9-9	3	0	5	1	0	8
at Wagner	37	3-8	0-0	2-4	3-16-19	2	0	6	1	1	8
LIU Brooklyn	33	10-16	0-0	3-5	4-8-12	3	2	1	1	0	23
Harvard	31	5-8	0-0	1-3	5-9-14	3	1	3	1	1	11
Binghamton	34	7-9	0-0	1-1	4-10-14	1	1	3	1	1	15
at UMass Lowell	24	2-5	0-0	4-4	0-5-5	2	2	3	0	1	8
at UMBC	29	2-5	0-0	1-2	3-5-8	1	0	4	2	0	5
New Hampshire	28	5-10	0-0	3-3	2-9-11	3	1	2	2	3	13
Hartford	23	7-9	0-0	2-2	2-6-8	1	0	3	1	0	16
at Albany (NY)	23	-8	0-0	0-0	1-2-3	4	0	1	1	0	14
at Maine	30	2-4	0-0	1-2	0-8-8	2	0	3	0	2	5
Vermont	30	4-8	0-0	0-2	3-8-11	3	3	2	1	0	8
at Binghamton	19	2-2	0-0	0-2	1-4-5	1	0	3	0	1	4
UMASS Lowell	25	4-8	0-0	0-0	4-3-7	2	1	1	1	0	8
at Hartford	28	3-9	0-0	3-5	3-7-10	3	0	2	3	2	9
UMBC	18	2-4	0-0	3-3	3-3-6	5	3	2	1	0	7
at New Hampshire	31	4-8	0-0	3-3	2-4-6	3	1	6	4	1	11
Albany (NY)	29	4-7	0-0	3-3	2-5-7	2	0	2	2	1	11
Maine	26	1-5	0-0	0-0	3-5-8	1	0	1	3	0	2
at Vermont	30	4-13	0-0	2-4	4-7-11	1	0	2	1	2	10
Hartford	31	3-6	0-0	4-4	1-9-10	2	1	2	3	0	10
Maine	36	5-8	0-0	2-2	3-8-11	3	0	1	3	1	12
Youngstown St.	24	4-8	0-0	1-2	1-3-4	4	1	1	0	1	9

Maine	36	5-8	0-0	2-2	3-8-11	3	0	1	3	1	12
Youngstown St.	24	4-8	0-0	1-2	1-3-4	4	1	1	0	1	9
(RS-Junior - 2018											
Opponent	Min		3PT-A		O-D-T		Α	TO	BS		PTS
Alabama State	16	1-6	0-0	0-0	3-1-4	3	0	1	0	3	2
Southern	12	3-4	0-0	0-1	1-2-3	0	1	0	0	0	6
Virginia	15	1-4	0-0	0-0	3-5-8	1	0	1	0	1	2
Hight Point	19	0-1	0-0	0-0	0-1-1	3	2	1	0	0	0
vs. USF	22	3-3	0-0	0-2	2-1-3	3	0	2	0	0	6
vs. UCLA	DNP										
vs. UNC	2	0-0	0-0	0-0	0-0-0	1	0	0	0	0	0
Morehead St.	DNP										
Rhode Island	DNP										
at Louisville	3	0-2	0-0	0-0	0-0-0	0	0	0	0	0	0
MTSU	4	0-0	0-0	0-0	0-0-0	1	0	0	0	0	0
W. Carolina	18	3-4	0-0	0-0	1-3-4	1	2	0	0	1	6
Murray St.	19	1-4	0-0	0-2	5-5-10	3	0	0	0	0	2
Sacred Heart	10	0-4	0-0	0-0	3-5-8	1	0	1	2	0	0
Vanderbilt	11	3-4	0-0	0-0	1-1-2	2	0	2	1	1	6
at Miss. St.	21	1-4	0-0	2-2	2-1-3	2	1	2	1	1	4
at Tennessee	24	6-7	0-0	1-3	0-3-3	4	0	0	0	1	13
Ole Miss	7	1-3	0-0	0-0	1-0-1	0	0	1	1	0	2
at LSU	25	2-4	0-0	1-2	1-5-6	2	1	5	0	0	5
Missouri	15	1-4	0-0	0-0	3-1-4	0	1	3	1	0	2
at Texas A&M	5	0-3	0-0	0-0	0-0-0	2	0	0	0	0	0
S. Carolina	16	1-2	0-0	0-2	1-5-6	3	0	0	1	0	2
Florida	DNP										
at Auburn	DNP										
at Alabama	6	0-0	0-0	0-0	0-0-0	0	0	0	0	0	0
Arkansas	6	0-3	0-0	0-0	1-1-2	0	0	0	0	0	0
at S. Carolina	19	0-1	0-0	2-2	1-0-1	4	0	0	0	0	2
LSU	12	1-4	0-0	0-0	1-3-4	2	1	1	0	2	2
Texas A&M	12	1-3	0-0	0-0	1-1-2	3	0	0	0	0	2
at Georgia	16	2-7	0-0	0-0	1-1-2	2	0	1	0	1	4
vs. Missouri	11	0-0	0-0	0-0	1-2-3	1	0	1	0	0	0

Opponent	Min	FG-A	3PT-A	FT-A	O-D-T	PF	Α	TO	BS	ST	PTS
Mount St. Mary's	6	0-3	0-0	1-2	0-2-2	2	0	0	0	0	1
at MTSU	22	5-7	0-0	0-0	3-4-7	2	1	2	0	0	10
Stetson	8	1-3	0-0	0-0	0-3-3	0	0	1	0	0	2
at Virginia	5	0-1	0-0	0-0	0-0-0	1	0	1	0	2	0
Morehead St.	9	1-1	0-0	0-0	0-1-1	2	0	0	0	0	2
Grambling St.	9	2-2	0-0	1-4	2-1-3	0	1	1	0	0	5
Austin Peay	22	5-9	0-0	0-0	1-7-8	1	1	4	1	1	10
Charlotte	12	1-3	0-0	0-0	1-3-4	0	0	0	1	0	2
Samford	18	3-4	0-0	0-5	2-3-5	2	0	0	1	2	6
Winthrop	15	0-0	0-0	4-6	1-3-4	4	0	0	0	0	4
Louisville	7	0-0	0-0	0-0	1-0-1	0	0	1	0	2	0
at Cal	12	1-3	0-0	1-2	1-1-2	0	1	0	0	2	3
at S. Carolina	DNP										
Tennessee	21	3-8	0-0	0-0	3-2-5	3	0	2	0	0	6
at Alabama	17	0-2	0-0	0-0	0-4-4	4	0	2	2	1	0
at Florida	24	0-3	0-0	1-2	2-2-4	3	0	1	0	2	1
Texas A&M	10	0-3	0-0	0-0	0-2-2	3	1	1	1	0	0
at LSU	11	0-1	0-0	0-0	1-1-2	1	0	0	0	1	0
Auburn	DNP										
at Missouri	DNP										
Florida	19	2-2	0-0	0-0	0-1-1	1	0	2	0	0	4
Alabama	16	3-7	0-0	1-2	3-3-6	1	0	0	0	2	7
at Arkansas	10	1-2	0-0	0-0	2-2-4	1	1	0	0	0	2
Miss. State	15	2-3	0-0	0-0	1-2-3	2	0	1	0	1	4
at Ole Miss	23	2-3	0-0	0-0	2-4-6	2	1	0	0	1	4
S. Carolina	13	2-3	0-0	1-3	0-1-1	3	0	1	0	0	5
Georgia	19	5-8	0-0	0-0	2-2-4	2	0	0	0	1	10
at Vandy											

at NC State



0

@shesprettytall



@NaeNaeBaller44



NAE NAE COLE

#44 • CENTER • RS-SR • 6-3

GAINESVILLE, VA./PAUL VI HS/NC STATE

GENERAL

Transferred after three years at NC State in May 2018 and spent the summer impressing the coaching staff with her work ethic ... Strong, physical post player that will help give the Wildcats depth in practice as she sits out the 2018-19 year due to NCAA transfer rules ... Graduated in May.

SEC Academic Honor Roll (2019)

2019-20 (REDSHIRT SENIOR)

Scored four points at Virginia on 4-of-4 from the line... Played 22 minutes off the bench against Texas A&M, scored four points, added two rebounds, a steal and a block.

2018-19 (REDSHIRT JUNIOR)

Practiced with the team but did not play due to NCAA transfer rules.

AT NC STATE

Played in 61 career games for the Wolfpack from 2015 to 2018 averaging 7.0 minutes per game during her career ... As a freshman, she played in 18 games averaging 1.8 points and 1.5 rebounds per game ... Had her best year in 2016-17, playing in 24 games and averaging 2.8 points and 1.3 rebounds per game while hitting 63 percent from the field ... Her final year at NC State, she played in 19 games averaging 3.9 minutes.

HIGH SCHOOL

Had a tremendous career at Paul VI Catholic High School, helping the Panthers win their ninth straight state championship title her senior season ... Was tabbed first-team All-Western Catholic Athletic Conference and a McDonald's All-American nominee as a senior ... ESPN HoopGurlz ranked her as the No. 100 overall prospect in the 2015 class as a four-star recruit and the 16th-best post player in the class ... Was second on her team in scoring as a senior averaging over 11 points per game ... Was ranked 33rd in the 2015 class by Blue Star Report.

PERSONAL

	CAREER HIGHS
POINTS:	9 vs. UAB, 11/27/15
FGM:	4(4x) last vs. Virginia Tech, 02/12/17
FGA:	11 vs. UAB, 11/27/15
FTM:	4(2x) last vs. South Carolina, 2/23/20
FTA:	4(3x) last vs. South Carolina, 2/23/20
3FGM:	<u>-</u>
3FGA:	1 vs. EKU, 12/20/15
O-REBOUNDS:	3 vs. High Point, 11/15/15
D-REBOUNDS:	3(4x) last vs. South Alabama, 12/19/16
TOTAL REBOUNDS:	5 vs. High Point, 11/15/15
ASSISTS:	1(4x) last vs. North Carolina, 02/11/18
Вьоскя:	3 vs. North Florida, 12/04/16
STEALS:	1(4x) LAST VS. AUBURN, 1/27/20
MINUTES:	22 vs. Texas A&M, 1/16/20

5	EASON HIGHS
POINTS:	7 vs. Austin Peay, 12/01/19
FGM:	3 vs. Austin Peay, 12/01/19
FGA:	4(2x) last vs. Austin Peay, 12/01/19
FTM:	4(2X) last vs. South Carolina, 2/23/20
FTA:	4(2x) last vs. South Carolina, 2/23/20
3FGM:	<u>-</u>
3FGA:	<u>-</u>
O-REBOUNDS:	1(5x) last vs. South Carolina, 2/23/20
D-REBOUNDS:	2 vs. Texas A&M, 1/16/20
TOTAL REBOUNDS:	2(3x) last vs. South Carolina, 2/23/20
ASSISTS:	<u>-</u>
BLOCKS:	1(2x) LAST AT LSU, 1/19/20
STEALS:	1(3x) last vs. Auburn, 1/27/20
MINUTES:	22 vs. Texas A&M, 1/16/20

							CARE	ER S	STATS							
Year	GP-GS	MIN	FG-FGA	PCT	3FG-FGA	PCT	FT-FTA	PCT	OFF-DEF	TOT-AVG	PF-FO	Α	то	BLK	ST	PTS-AVG
*2015-1	.6 18-0	134-7.4	14-36	.389	0-1	.000	4-14	.286	11-16	27-1.5	15-0	1	14	1	3	32-1.8
*2016-1	.7 24-0	222-9.3	29-46	.630	0-0	.000	10-23	.435	11-19	30-1.3	21-1	1	18	9	2	68-2.8
*2017-1	.8 19-0	74-3.9	4-11	.364	0-0	.000	1-6	.167	5-5	10-0.5	6-0	2	9	1	1	9-0.5
2018-19)						DN	NP - Trans	fer							
2019-20	14-0	115-8.2	7-18	.389	0-0	.000	10-12	.833	5-7	12-0.9	22-0	0	10	2	3	24-1.7
Total	75-0	545-7.3	54-111	.486	0-1	.000	25-55	.455	32-47	79-1.1	64-1	4	51	13	9	133-1.8
* at NC	at NC State															

Place of Birth: Chicago, Ill. ... Parent(s): John Cole, Jr. and Demetrice Cole ... Siblings: One sister, Demariyah Cole ... Major: Social Work ... Shooting Hand: Right.

EXTRA STATS									
	19-20	Career		19-20	Career				
Scored 10+ Points	-	-	2+ Steals	-	-				
Scored 15+ Points	-	-	Led UK in Scoring	-	-				
Scored 20+ Points	-	-	Led UK in Rebounds	-	-				
Made 3+ 3FG	-	-	Led UK in Assists	-	-				
Double-figure Rebs	-	-	Led UK in Steals	-	-				
Double-doubles	-	-	Led UK in Blocks	1	1				
3+ Assists	-	-							

GAME-BY-GAME STATS

February Company Com	GAMI	E	BY	- G	A	M	E	S		A		5
Wilshows DAP			FG-A	ЗРТ-∆	FT-Δ	O-D-	T PF	Δ	то	RS	ST	PTS
STATEMENT 13	Villanova High Point	DNP 12	2-3	0-0	0-2	3-2-5	5 0	0		0	0	4
vs. Section Hall 7 0-2 0-0 0-2 2 1 1 0	at Liberty	13	0-0	0-0	0-0	1-1-2	2 2	0		0	0	0
at Nebroska	vs. Seton Hall	7	0-2 4-11	0-0	0-0	0-2-2 1-2-3	2 1	0	1	0	0	0
Western Carolina 7	at Nebraska Charlotte	13	1-5 0-0	0-0	0-0	1-2-3 0-0-0	0	0	0	0	0	3
at Florida DNP	Western Carolina	7	4-4	0-0	0-0	3-1-4	1 0	1	1	1	1	8
Wake Forest	at Florida	DNP										
at Duke	Wake Forest Georgia Tech	2		0-0	1-2	0-0-0) 1	0		0	0	
at Virginal Tech	at Duke	DNP										_
North Carolina 0-00 0-00 0-01 1 0 0 0 0 0 0 1 I Morte Forest DNP	at Virginia Tech	2	0-0	0-0	0-0	0-0-0	0	0	0	0	0	0
vis. Boston College ID 0-0 0-0 0-0 0-0 0-0 0 <th< td=""><td>North Carolina at Notre Dame</td><td>1 6</td><td></td><td></td><td></td><td></td><td></td><td></td><td></td><td></td><td></td><td></td></th<>	North Carolina at Notre Dame	1 6										
at North Carolina DNP	vs. Boston College	1	0-0	0-0	0-0	0-0-0	0	0	0	0	0	0
at Clemson DNP	at North Carolina Florida State	DNP DNP										=
Sophomore - 2016-17 Copponent Min FGA 3PT-A FTA FA TO BS ST PTS Worlford 13 22 0-0 2-4 1-3-4 1 0 1 1 0 0 1 1 0 0	at Clemson vs. Boston College	DNP										
Opponent												
College of Char. 11 2-3 0-0 1-2 1-1-2 0 0 0 2 1 5 0 0 0 1 0 0 0 0 0 0 0 0 0 0 0 0 0 0	Opponent Wofford	Min 13	2-2	3PT-A 0-0	2-4	1-3-4	1		1	1		6
vs. K-STATE 9 0-0 0-0 1-2 0-0-0 1 0 1 0 0 1 0 0 1 0 vs. UTEP 8 0-1 0-0 0-0 0-0-0 0 0 0 0 1 0 0 1 0 vs. UTEP 8 0-0 0-0 0-0-0 0 0 0 0 0 0 1 0 vs. USU 20 4-4 0-0 0-0 0-0-1 1 0 0 0 0 0 1 0 0 0 1 0 vs. LSU 20 4-4 0-0 0-0 0-0 0-0 0 0 0 0 0 0 0 0 0	Hampton College of Char.	11	2-2 2-3	0-0	1-2	1-1-2	2 0	0	0	2	1	5
ys. LSU 20 44 0-0 0-0 1-1 10 10 10 10 10 10	VS K-STATE	9	0-0	0-0	1-2	0-0-0) 1	0	1	0	0	1
North Florida	vs. LSU	20	4-4	0-0	0-0	2-1-3	3 5	0	2	0	0	8
at Tulane 12 2-7 0-0 0-0 1-0-1 2 0 0 0 0 0 4 3 1	North Florida UNCW	13	1-1	0-0 0-0	1-2	1-1-2 0-1-1	1 1	0	1	0	0	3
Notre Dame	at Tulane	12	2-7	0-0	0-0	1-0-1	2	0	0	0	0	4
at Wake Forest	Notre Dame	17	2-2	0-0	0-0	0-0-0	0 0	0	1	1	0	4
Duke DNP Clemson DNP	at Wake Forest at Syracuse	2 DNP										
at North Carolina ONP at Iousiville ONP at Georgia Tech ONP ONP at Georgia Tech ONP ONP At Georgia Tech ONP	Duke Clemson	DNP	1.7	0.0	0.1	0.0.0		_	2	_	0	_
at Georgia Tech	at North Carolina	DNP	1-2	0-0	0-1	0-0-0	, 0	U		U	U	
Wake Forest	at Georgia Tech Virginia Tech	DNP 16				2-0-2	2 1	1				8
at Virginia 5	Wake Forest	1	0-0	0-0	0-0	0-0-0) 1	0	0	0	0	0
vs. Auburn 2 0-0 0-0 2-2 0-1-1 0	at Virginia	5				1-0-1	1					0
Opponent	vs. Auburn					0-1-1 0-0-0	0					0
Jacksonville		Min	EG-A	3DT-V	ET-A	O-D-	T DE	۸	то	RS	SТ	DTS
UNIC Askeville	Jacksonville	5	0-0	0-0	0-0 0-2	1-2-3	3 0	0	0	0	0	0
vs. Alabama 3 0-0 0-0 0-0 0-0 0	South Alabama	8	1-4	0-0	0-0	1-1-2	2 1	0	0	0	0	2
at Rutgers	vs. Alabama	3										
ETSU 2 0-2 0-0 0-0 0-0 0 0 0 0 0 0 0 0 0 0 0	at Rutgers	DNP	0-0	0-0	0-0			0	0		0	0
at Vangina Fech ONP Toursville ONP STORMAN TO THE PROPERTY OF	ETSU	2										
Doubylile	at Vanderbilt	DNP										
Seorgia Tech 2	Louisville Virginia	DNP										_
at North Carolina DNP at Clemson 5 0-0 0-0 0-0 0-0 1 0 3 0 0 0 0 D The Company of the Company	Georgia Tech											
at Clemson	at North Carolina	DNP										_
at Miami DNP North Carolina 3 0-0 0-0 0-2 0-0-0 0 1 1 0 0 0 0 0 0	at Clemson Florida State	5 DNP										
Wake Forest at Pitt at	at Miami	DNP										
at Notre Dame 2 0-0 0-0 0-0 0-0 0 0 0 0 0 0 0 0 0 0 0	Wake Forest	DNP	0-0	0-0	0-2	0-0-0	, 0		1		0	
vs. Louisville DNP	vs. North Carolina	2	0-0 0-0	0-0 0-0		0-0-0	0 0					0
Maryland 2	vs. Louisville	DNP	1-7	0-0	0-0	1-0-1	2	0	1	0	0	
RS-Senior - 2019-20 Opponent Min FG-A SPT-A FT-A O-D-T PF A TO BS ST PT Mount St. Mary's 7 1-1 0-0 0-0 1-0-1 3 0 2 0 0 2 2 MTSU STESTON OF SETS O	Maryland	2	0-0	0-0	0-0	0-0-0	0 (0	1	0	0	0
Mount St. Mary's 7 11 0-0 0-0 1-0-1 3 0 2 0 0 2	(RS-Senior - 2019-	20)	FC 4	207.4		0.0.						
Stetson 6	Mount St. Mary's	7		0-0	0-0		1 PF					2
Grambling St. DNP Austin Peap 7 3-4 0-0 1-2 0-1-1 3 0 1 0 0 7	Stetson at Virginia	6 11	0-1 0-1	0-0	4-4		1 3		1			
Charlotte 8 1:1 0:0 0-0 1:0-1 0 0 0 1 2 Samford DNP DNP Uniform on the property of the	Grambling St.	DNP										
Winthrop DNP DNP	Charlotte	8										
at S. Carolina DNP Tennessee DNP Tennessee DNP Tennessee DNP Tennessee DNP Tennessee DNP Tennessee DNP Texas A&M 22 2-3 0-0 0-0 0-2-2 2 0 2 1 1 4 4 4 1.1 2 2 1 0 0 0 0 0 0 0 0 1 0 0	Winthrop	DNP										_
at Alabama DNP att Florida DNP att Storing DNP at Storing DNP at Storing DNP at Storing DNP at Albama DNP at Arkanas DNP at Arkanas DNP at Arkanas DNP at Georgia DNP S. Carolina 13 0-1 0-0 0-0 0-0 0-0 0 0 0 0 0 0 0 0 0 0	at S. Carolina	DNP										_
Texas A&M 22 23 0-0 0-0 0-2-2 2 0 2 1 1 4 at LSU 2 0-0 0-0 0-0 0-11 0 0 0 1 0 0 1 0 0 1 0 0 1 0	at Alabama	DNP										_
Auburn 3 0-0 0-0 0-0 0-0 1 0 0 0 at Missouri 13 0-1 0-0 0-0 1-1-2 1 0 0 0 Florida 1 0-0 0-0 0-0 0-0-0 1 0 0 0 0 Alabama DNP Alabama DNP NBS. State 3 0-0 0-0 0-0-0 0<	Texas A&M at LSU	22	0-0	0-0	0-0	0-1-1	0	0		1	0	0
Alabama	Auburn at Missouri	3 13	0-0 0-1	0-0	0-0	0-0-0 1-1-2	1 1	0	0	0	0	0
Miss. State 3 0-0 0-0 0-0 0-0-0 0 0 0 0 0 0 at Ole Miss DNP S. Carolina 13 0-1 0-0 4-4 1-1-2 2 0 1 0 0 4 Georgia 5 0-1 0-0 0-0 0-0-0 3 0 1 0 0 0	Alabama	DNP	0-0	0-0	0-0	0-0-0	1	0	0	0	0	0
S. Carolina 13 0-1 0-0 4-4 1-1-2 2 0 1 0 0 4 Georgia 5 0-1 0-0 0-0 0-0-0 3 0 1 0 0 0	Miss. State at Ole Miss	3	0-0			0-0-0	0					
at vanuy	S. Carolina Georgia	13										4 0
	at Vandy											_





@bigdawg_dree



@lhoopDrea44



DRE'UNA EDWARDS

#44 • FORWARD • SOPH • 6-2 LAS VEGAS, NEV./LIBERTY HS/UTAH

GENERAL

The 2019 Pac-12 Freshman of the Year after an incredible rookie season at Utah ... Transferred to Kentucky in the spring of 2019 and will sit out the 2019-20 season due to NCAA transfer rules ... Sustained a torn ACL at the end of the 2019 season and is currently recovering from injury ... When healthy, is a difference marker all over the floor for the Wildcats ... Loves to be physical on the inside and can also run the floor and be dynamic on the fast break.

2019-20 (SOPHOMORE)

Will practice with the team but miss the 2019-20 season due to NCAA transfer rules.

AT UTAH

Outstanding freshman season at Utah starting in 26 games and averaging 11.6 points and 6.7 rebounds per game en route to Pac-12 Freshman of the Year honors ... Scored 20 or more points three times for the Utes, including 18 double-digit scoring games ... Top performance on the year came against UCLA, scoring a career-high tying 21 points while shooting 50 percent from the field and a perfect 9-of-9 from the free-throw line ... Also had 21 points against Arizona and recorded a career-high 15 rebounds twice on the year ... Shot 54 percent from the field and 76.3 percent from the free-throw line ... Ranked as one of the best freshman in the nation in 2018-19 as evident by her earning six Pac-12 Freshman of the Week honors ... Strong field-goal percentage would have ranked second nationally among freshmen had she not missed the team's final four games due to injury ... Shot 50 percent or better from the field in 17 games and had five or more rebounds in 20 games ... Added 40 steals, 36 assists and 29 blocks.

HIGH SCHOOL

Was a two-time Southwest League Player of the Year for Liberty High School in Las Vegas averaging 18.4 points, 10.3 rebounds, 3.9 steals and 1.7 blocks per game as a senior ... Averaged 16.8 points and 14.0 rebounds per game as a junior ... Led her team to four straight regional championships and a state championship game appearance in 2018 ... Named Las Vegas Review-Journal First-Team All-State in 2018 and was a two-time USA Today All-USA Nevada Girls Basketball First-Team selection ... As a senior, she was tabbed to the Naismith Trophy Girls High

	CAREER HIGHS
POINTS:	21 vs. Arizona, 02/15/19
FGM:	9 AT WASHINGTON ST., 12/08/18
FGA:	17 AT ARIZONA, 02/15/19
FTM:	9 vs. UCLA, 02/10/19
FTA:	9 vs. UCLA, 02/10/19
3FGM:	<u>-</u> _
3FGA:	1 AT OREGON, 02/01/19
O-REBOUNDS:	8 vs. BYU, 12/08/18
D-REBOUNDS:	11 vs. Arizona, 01/06/19
TOTAL REBOUNDS:	15 vs. BYU, 12/08/19
Assists:	4 vs. Cal, 01/25/19
BLOCKS:	3 vs. Hawaii, 12/21/18
STEALS:	4 vs. Seattle, 11/26/18
MINUTES:	35 vs. BYU, 12/08/18

SEASON HIGHS	
POINTS:	
FGM:	
FGA:	
FTM:	
FTA:	
3FGM:	
3FGA:	
O-REBOUNDS:	
D-REBOUNDS:	
TOTAL REBOUNDS:	
ASSISTS:	
BLOCKS:	
STEALS:	
MINUTES:	

							CARE	ER S	STATS							
Year	GP-GS	MIN	FG-FGA	PCT	3FG-FGA	PCT	FT-FTA	PCT	OFF-DEF	TOT-AVG	PF-FO	Α	то	BLK	ST	PTS-AVG
*2018-	19 26-26	597-23.0	128-237	.540	0-1	.000	45-59	.763	66-109	175-6.7	63-1	36	58	29	40	301-11.6
2019-2	0						DI	NP-Transf	fer							
Total	26-26	597-23.0	128-237	.540	0-1	.000	45-59	.763	66-109	175-6.7	63-1	36	58	29	40	301-11.6
* at Ut	ah															

School Player of the Year watch list.

PERSONAL

Place of Birth: Compton, Calif. ... Parent(s): Shonnise Harston and Andre Edwards ... Siblings: Has nine brothers and sisters ... Major: Pre-Social Work ... Shooting Hand: Right.

GAME-BY-GAME STATS

Opponent	Min	FG-A	3PT-A	FT-A	O-D-T	PF	Α	TO	BS	ST	PTS
at Nevada	24	6-16	0-0	4-5	6-9-15	3	1	2	1	0	16
Alabama	32	4-9	0-0	2-2	3-7-10	2	2	3	3	3	10
Long Beach St.	24	6-8	0-0	1-2	1-5-6	2	1	1	1	1	13
Idaho St.	18	2-6	0-0	2-2	0-1-1	2	0	2	1	3	6
at E. Washington	27	8-11	0-0	3-4	2-7-9	1	2	6	2	3	19
Seattle U	20	5-11	0-0	2-2	3-2-5	0	1	1	1	4	12
Utah Valley	18	2-8	0-0	3-4	4-2-6	4	2	2	3	3	7
BYU	35	6-11	0-0	0-2	8-7-15	1	1	2	1	3	12
Weber St.	24	9-13	0-0	1-2	6-6-12	3	1	2	1	2	19
Florida	32	6-10	0-0	0-0	5-3-8	1	2	3	2	2	12
Hawaii	24	4-9	0-0	2-2	2-3-5	3	0	3	3	0	10
at Colorado	20	7-14	0-0	0-0	4-2-6	4	2	1	1	1	14
Arizona St.	26	5-6	0-0	0-0	0-2-2	4	3	4	0	0	10
Arizona	21	4-7	0-0	3-4	1-11-12	4	1	0	0	0	11
at Washington St.	29	9-15	0-0	2-4	1-5-6	4	2	3	1	2	20
at Washington	31	7-9	0-0	0-0	2-8-10	2	4	3	2	2	14
Colorado	13	1-3	0-0	0-0	1-2-3	1	1	1	1	0	2
California	28	6-9	0-0	3-4	2-0-2	2	4	0	0	2	15
Stanford	23	1-5	0-0	2-2	2-3-5	1	1	2	1	2	4
at Oregon	16	4-6	0-1	1-2	0-1-1	5	1	2	0	1	9
at Oregon St.	12	2-4	0-0	0-0	2-4-6	4	1	4	2	0	4
Southern California	25	5-9	0-0	0-0	0-7-7	2	2	3	1	1	10
UCLA	28	6-12	0-0	9-9	4-2-6	3	1	1	0	1	21
at Arizona	24	8-17	0-0	5-7	5-5-10	1	0	1	1	2	21
at Arizona State	16	4-7	0-0	0-0	1-5-6	4	0	4	0	1	8
Washington	7	1-2	0-0	0-0	1-0-1	0	0	2	0	1	2

(Sophomore - 201										
Opponent	Min	FG-A	3PT-A	FT-A	O-D-T	PF	Α_	то	BS	ST PTS
Mount St. Mary's	DNP									
at MTSU	DNP									
Stetson	DNP									
at Virginia	DNP									
Morehead St.	DNP									
Grambling St.	DNP									
Austin Peay	DNP									
Charlotte	DNP									
Samford	DNP									
Winthrop	DNP									
Louisville	DNP									
at Cal	DNP									
at S. Carolina	DNP									
Tennessee	DNP									
at Alabama	DNP									
at Florida	DNP									
Texas A&M	DNP									
at LSU	DNP									
Auburn	DNP									
at Missouri	DNP									
Florida	DNP									
Alabama	DNP									
at Arkansas	DNP									
Miss. State	DNP									
at Ole Miss	DNP									
S. Carolina	DNP									
Georgia	DNP									
at Vandy										

	EXTRA STATS									
	19-20	Career		19-20	Career					
Scored 10+ Points	-	18	2+ Steals	-	12					
Scored 15+ Points	-	7	Led UK in Scoring	-	-					
Scored 20+ Points	-	3	Led UK in Rebounds	-	-					
Made 3+ 3FG	-	-	Led UK in Assists	-	-					
Double-figure Rebs	-	7	Led UK in Steals	-	-					
Double-doubles	-	7	Led UK in Blocks	-	-					
3+ Assists	-	3								





@blairgreen32



@greenblair32



BLAIR GREEN

#5 • GUARD • SOPH • 6-0

HARLAN, KY./HARLAN COUNTY HS

GENERAL

Impressive in-state prospect that has a strong motor and high basketball IQ ... Athletic, versatile guard that can score from the perimeter but also create off the dribble ... Was named 2018 Naismith High School All-America Honorable Mention after scoring 93 points in three games to lead Harlan County to the KHSAA State Tournament ... Picked Kentucky over Louisville, Dayton, Tennessee and UCLA.

- SEC Academic Honor Roll (2019)
- SEC All-Freshman Team (2019)

2019-20 (SOPHOMORE)

Scored 12 points against Morehead State, adding two rebounds and two steals... Recorded her second straight double-digit game scoring 12 points against Grambling State on 5-of-6 from the field and 2-of-3 from long range, adding three rebounds and three assists... Tied her career-high 13 points against Winthrop, adding four rebounds and two steals... Tied a career high with 13 points against Texas A&M, going 5-of-8 from the field and 3-of-5 from the arc ... Led Kentucky in rebounding for the first time in her career against Missouri with seven boards, while adding 11 points hitting two 3s ... Went 4-of-5 from the field and 2-of-2 from long range at Ole Miss scoring 10 points.

2018-19 (FRESHMAN)

Played in all 33 games for the Wildcats, averaging 5.3 points and 2.0 rebounds per game ... Played 17.6 minutes per game hitting .426 from the field and .364 from long range ... Scored 10 or more points in four games, including a season best 13 points with three rebounds, one assist and one steal in 22 minutes against Alabama State ... That performance in her varsity debut marked the seventh best scoring performance by a UK player in their first varsity game in program history ... Had four or more rebounds in five games including a season best six boards against Murray State with nine points ... Went 3-of-3 from long range against Middle Tennessee ... Rallied nine points at LSU going 4-of-7 from the field with a 3 and two rebounds ... Added defensive energy and intensity vs. Florida, earning eight points, five rebounds and led UK with

	CAREER HIGHS
Points:	13(3x) last vs. Texas A&M, 1/16/20
FGM:	5(6x) last vs. Texas A&M, 1/16/20
FGA:	13 vs. Winthrop, 12/11/19
FTM:	5 vs. Morehead, 11/21/19
FTA:	8 vs. Morehead, 11/21/19
3FGM:	3(2x) last vs. TEXAS A&M, 1/16/20
3FGA:	5(4x) last vs. Texas A&M, 1/16/20
O-Rebounds:	3(2x) last at Florida, 1/12/20
D-REBOUNDS:	5 AT MISSOURI, 1/30/20
TOTAL REBOUNDS:	7 AT MISSOURI, 1/30/20
Assists:	5 at Alabama, 1/9/20
Blocks:	2 vs. Virginia, 11/15/18
Steals:	3 (2x) last at Missouri, 1/30/20
Minutes:	33 vs. Florida, 01/03/19

	SEASON HIGHS
POINTS:	13(2x) last vs. Texas A&M, 1/16/20
FGM:	5(3x) last vs. Texas A&M, 1/16/20
FGA:	13 vs. Winthrop, 12/11/19
FTM:	5 vs. Morehead, 11/21/19
FTA:	8 vs. Morehead, 11/21/19
3FGM:	3 vs. Texas A&M, 1/16/20
3FGA:	5(4x) last vs. Texas A&M, 1/16/20
O-REBOUNDS:	3(2x) last at Florida, 1/12/20
D-REBOUNDS:	5 AT MISSOURI, 1/30/20
TOTAL REBOUNDS:	7 AT MISSOURI, 1/30/20
ASSISTS:	5 at Alabama, 1/9/20
Вьоскя:	1(6x) last vs. Georgia, 2/27/20
STEALS:	3 AT MISSOURI, 1/30/20
MINUTES:	31 (2x) AT MISSOURI, 1/30/20

	CAREER STATS															
Year	GP-GS	MIN	FG-FGA	PCT	3FG-FGA	PCT	FT-FTA	PCT	OFF-DEF	TOT-AVG	PF-FO	Α	то	BLK	ST	PTS-AVG
2018-19	33-0	582-17.6	72-169	.426	16-44	.364	15-17	.882	14-52	66-2.0	48-1	13	41	8	20	175-5.3
2019-20	27-7	534-19.8	60-162	.370	20-64	.313	19-28	.679	23-41	64-2.4	43-0	28	22	6	17	159-5.9
TOTAL	60-7	1116-18.6	132-331	.399	36-108	.333	34-45	.756	37-93	130-2.2	91-1	41	63	14	37	334-5.6



two steals ... Scored 12 points at Auburn on a perfect 5-of-5 from the field and 2-of-2 from long range, adding three rebounds.

HIGH SCHOOL

Shinned as a senior at Harlan County High School helping the Black Bears to the KHSAA State Tournament ... Impressive performance in the regional tournament starting with 23 points and five rebounds against Pineville before 38 points, eight rebounds, four assists and two steals vs. South Laurel in the semifinals ... In the regional championship against North Laurel, she had 32 points, six assists, five steals and four rebounds, shooting 12-of-19 from the field ... Averaged 26.0 points per game and 6.5 rebounds per game as a senior, hitting 59.3 percent from the field and was an impressive 157-of-186 (84.4 percent) from the free-throw line ... Strong senior campaign led her to be a McDonald's All-America nominee and a member of the Naismith Trophy Preseason Watch List ... Was a finalist for Kentucky Miss Basketball ... Four-star prospect according to ESPN.com and ProspectsNation.com ... ESPN.com ranked her as the ninth best wing in the 2018 class and praised her long-range shooting, ability to exploit mismatches, rebound, handle and pass in transition ... ProspectsNation.com ranked her as the 46th best player overall in the 2018 class ... Incredible junior season averaging 23.1 points per game with 7.2 rebounds per game ... Shot 53.8 percent from the floor as a junior, including 43.8 percent (39-for-89) from 3 and 77.2 percent from the free throw line ... The strong season paced Harlan County to a 28-3 record and a appearance in the regional championship game ... Averaged over 18 points per game with eight rebounds per game for the Black Bears as a sophomore, hitting over 50 percent from the field ... Coached in high school by her mother, Debbie Green, who was also a letterwinner one season at Kentucky ... Was named a first-team all-state performer by both the Lexington Herald-Leader and Louisville Courier-Journal in 2017 and 2018 ... Was second-team all-state by the Louisville Courier-Journal and Lexington Herald Leader in 2016 ... Honorable mention allstate as a freshman by multiple outlets ... Played for the AAU Kentucky Premier team coached by Jarrad Parmley.

PERSONAL

Place of Birth: Knoxville, Tenn. ... Parent(s): Debbie and Elgin Green ... Siblings: One brother, Blaine Green ... Major: Kinesiology ... Shooting Hand: Right.

GAME-BY-GAME STATS

(Freshman - 2018-19)											
Opponent	Min		3PT-A		O-D-T		Α	TO	BS		PTS
Alabama State	22	5-10	1-3	2-2	1-2-3	1	1	1	0	1	13
Southern	18	1-9	1-4	0-0	0-1-1	4	1	1	0	2	3
Virginia	17	3-5	1-2	2-2	0-1-1	1	0	2	2	3	9
Hight Point	28	5-10	0-1	0-0	1-3-4	0	3	1	1	0	10
vs. USF	12	2-3	0-1	0-0	0-1-1	5	0	1	0	0	4
vs. UCLA	24	2-6	0-1	2-2	0-2-2	2	1	0	0	1	6
vs. UNC	6	0-2	0-0	2-2	1-0-1	1	0	2	0	1	2
Morehead St.	32	33-9	0-1	2-2	2-3-5	4	0	5	0	1	8
Rhode Island	21	1-8	0-0	0-0	0-2-2	1	0	0	0	0	2
at Louisville	13	0-2	0-0	0-0	0-1-1	1	0	0	0	0	0
MTSU	21	3-5	3-3	2-2	0-1-1	2	1	2	0	0	11
W. Carolina	22	2-6	0-2	0-0	0-3-3	3	1	3	1	1	4
Murray St.	19	4-6	1-1	0-0	2-4-6	3	0	3	1	0	9
Sacred Heart	19	4-9	0-0	0-0	0-3-3	1	0	0	0	0	8
Vanderbilt	18	4-5	0-0	1-1	2-0-2	2	1	2	0	2	9
at Miss. St.	6	1-2	0-0	0-0	0-0-0	1	0	1	0	0	2
at Tennessee	12	1-1	0-0	0-0	0-1-1	0	1	1	0	1	2
Ole Miss	26	4-9	1-3	0-0	0-3-3	0	1	0	0	0	9
at LSU	24	4-7	1-3	0-0	0-2-2	3	0	3	0	0	9
Missouri	17	2-4	0-1	0-0	1-1-2	0	0	1	1	1	4
at Texas A&M	10	2-3	1-1	0-0	0-0-0	0	1	3	0	0	5
S. Carolina	13	0-3	0-1	0-0	0-1-1	1	0	0	0	0	0
Florida	33	3-11	1-3	1-2	2-3-5	2	0	2	0	2	8
at Auburn	19	5-5	2-2	0-0	0-3-3	1	1	2	1	0	12
at Alabama	19	2-4	2-3	0-0	0-2-2	0	0	0	0	1	6
Arkansas	24	2-5	0-0	0-0	2-3-5	1	0	2	0	0	4
at S. Carolina	18	2-5	0-1	0-0	0-0-0	1	0	1	0	2	4
LSU	13	0-2	0-0	1-2	0-0-0	2	0	0	0	0	1
Texas A&M	16	1-3	0-2	0-0	0-1-1	1	0	1	1	0	2
at Georgia	18	2-4	1-2	0-0	0-3-3	0	0	1	0	1	5
vs. Missouri	11	0-0	0-0	0-0	1-2-3	1	0	1	0	0	0
vs. Princeton	2	1-1	0-0	0-0	0-0-0	1	1	0	0	0	2
at NC State	6	0-2	0-2	0-0	0-1-1	2	0	0	0	0	0

at NC State	6	0-2	0-2	0-0	0-1-1	2	0	0	0	0	0
(Sophomore - 201	9-20)										
Opponent	Min	FG-A	3PT-A	FT-A	O-D-T	PF	Α	то	BS	ST	PTS
Mount St. Mary's	22	3-10	0-3	1-2	2-3-5	0	1	1	0	0	7
at MTSU	23	3-9	0-3	0-0	3-2-5	3	1	1	0	0	6
Stetson	22	3-8	0-2	2-2	1-1-2	2	0	1	0	0	8
at Virginia	16	1-3	0-1	0-0	1-0-1	0	0	3	0	0	2
Morehead St.	26	3-9	1-5	5-8	1-1-2	2	1	3	0	2	12
Grambling St.	25	5-6	2-3	0-0	2-1-3	2	3	0	0	0	12
Austin Peay	22	4-6	0-0	0-0	0-1-1	1	2	2	0	0	8
Charlotte	19	1-6	1-2	2-2	1-2-3	1	1	1	1	1	5
Samford	20	4-6	1-2	0-0	1-3-4	2	1	0	0	1	9
Winthrop	28	5-13	2-5	1-2	1-3-4	3	1	2	1	2	13
Louisville	9	1-1	1-1	0-0	0-0-0	0	0	0	0	0	3 5
at Cal	11	2-5	1-2	0-0	1-0-1	3	0	0	1	0	5
at S. Carolina	15	1-7	0-3	0-0	0-1-1	1	1	0	0	1	2
Tennessee	15	2-6	0-1	1-2	0-1-1	1	1	1	1	1	5
at Alabama	27	2-7	1-3	2-2	1-1-2	4	5	2	0	1	7
at Florida	26	1-11	0-5	0-0	3-1-4	2	1	0	0	0	2
Texas A&M	31	5-8	3-5	0-0	0-2-2	4	0	0	0	1	13
LSU	18	1-6	0-1	1-2	1-4-5	3	1	1	0	0	3
Auburn	28	2-8	2-4	1-2	0-0-0	1	2	1	0	1	7
at Missouri	31	4-6	2-3	1-2	2-5-7	1	1	0	1	3	11
Florida	20	0-6	0-3	0-0	1-1-2	3	0	0	0	1	0
Alabama	17	0-3	0-1	2-2	0-2-2	0	3	1	0	1	2
at Arkansas	6	1-3	0-2	0-0	0-1-1	1	1	0	0	1	2
Miss. State	8	0-0	0-0	0-0	0-1-1	1	0	0	0	0	0
at Ole Miss	17	4-5	2-2	0-0	0-2-2	2	0	1	0	1	10
S. Carolina	1	0-0	0-0	0-0	0-0-0	0	0	0	0	0	0
Georgia	14	2-4	1-2	0-0	1-2-3	0	1	0	1	0	5
at Vandy											

EXTRA STATS												
	19-20	Career		19-20	Career							
Scored 10+ Points	6	10	2+ Steals	3	8							
Scored 15+ Points	-	-	Led UK in Scoring	-	-							
Scored 20+ Points	-	-	Led UK in Rebounds	1	1							
Made 3+ 3FG	1	2	Led UK in Assists	1	2							
Double-figure Rebs	-	-	Led UK in Steals	-	2							
Double-doubles	-	-	Led UK in Blocks	3	7							
3+ Assists	3	4										





@sabrinahaines



@sabrinahaines



SABRINA HAINES

#1 • GUARD • RS-SR • 5-10

PHOENIX, ARIZ./DESERT VISTA HS/ARIZONA STATE

GENERAL

Electric guard that will be a scoring threat when she returns to the court after sitting out the 2018-19 season due to NCAA transfer rules ... Transferred to Kentucky from Arizona State in June of 2018 and spent the summer working out with the team as she returns from a knee injury ... Played in Rupp Arena in 2016-17 for the Sun Devils against the Wildcats, scoring nine points with four rebounds and two assists.

- SEC Academic Honor Roll (2019)
- CoSIDA Academic All-District (2020)

2019-20 (REDSHIRT SENIOR)

In her Kentucky debut against Mount St. Mary's, scored seven points and added eight rebounds... Recorded a game-high and career-high four steals at Middle Tennessee, while leading the team in 3FGM with a game-high and career-high four 3-pointers for 12 points... Led Kentucky in scoring at Virginia with 17 points on 6-of-12 shooting, adding three rebounds and two assists... Scored 14 points against Morehead State, adding six rebounds and four steals... Scored 10 points and posted nine rebounds against Austin Peay, while dishing out three assists... Scored 16 points with five rebounds and two steals against Charlotte... Recorded 12 points against Samford, went 4-of-4 from the line, added four boards... Scored 12 points against Louisville, including hitting three 3s, and led Kentucky with four assists... Scored 11 points against Tennessee going 3-of-6 from long range, added four assists... Scored 11 points at Alabama and hit three 3s in the game... Scored 12 points at Florida with four rebounds... Scored 15 points against Texas A&M on 5-of-8 from the field and 3-of-5 from the arc, added five rebounds and three assists... Scored a team-high 17 points against Auburn, including hitting four 3s, added five rebounds... Led UK with 14 points against Alabama going 4-of-7 from the arc, adding six rebounds and four assists ... Shined at Ole Miss scoring 15 points, hitting three 3s with four rebounds... Haines scored 15 points on 5-of-11 FG and 3-of-9 3FG vs. Georgia, adding four assists.

2018-19 (REDSHIRT JUNIOR)

Practiced with the team but did not play due to NCAA transfer rules.

	CAREER HIGHS
POINTS:	19(2x) last vs. Sacramento St., 11/18/17
FGM:	6(2x) last at Virginia, 11/16/19
FGA:	13 vs. Alabama, 2/6/20
FTM:	7 AT WASHINGTON STATE, 01/10/16
FTA:	9(2x) last vs. Stetson, 11/13/19
3FGM:	4(4x) last vs. Alabama, 2/6/20
3FGA:	9 vs. Georgia, 2/27/20
O-REBOUNDS:	4(2x) last vs. Texas A&M, 1/16/20
D-REBOUNDS:	8 AT FRESNO STATE, 11/15/17
TOTAL REBOUNDS:	9(2x) last vs. Austin Peay, 12/01/19
ASSISTS:	6(2x) last at USC, 01/29/17
BLOCKS:	1(8x) last vs. Mississippi State, 2/16/20
STEALS:	4(4x) last at Missouri, 1/30/20
MINUTES:	37 vs. Alabama, 2/6/20

9	SEASON HIGHS
POINTS:	17(2x) LAST VS. AUBURN, 1/27/20
FGM:	6 AT VIRGINIA, 11/16/19
FGA:	13 vs. Alabama, 2/6/20
FTM:	6 AT LSU, 1/19/20
FTA:	9 vs. Stetson, 11/13/19
3FGM:	4(3x) last vs. Alabama, 2/6/20
3FGA:	9 vs. Georgia, 2/27/20
O-REBOUNDS:	4(2x) LAST VS. TEXAS A&M, 1/16/20
D-REBOUNDS:	6(2x) LAST VS. AUSTIN PEAY, 12/01/19
TOTAL REBOUNDS:	9 vs. Austin Peay, 12/01/19
ASSISTS:	4(4x) last vs. Georgia, 2/27/20
BLOCKS:	1(3x) last vs. Mississippi State, 2/16/20
STEALS:	4(2x) last at Missouri, 1/30/20
MINUTES:	37 vs. Alabama, 2/6/20

	CAREER STATS															
Year	GP-GS	MIN	FG-FGA	PCT	3FG-FGA	PCT	FT-FTA	PCT	OFF-DEF	TOT-AVG	PF-FO	Α	то	BLK	ST	PTS-AVG
*2015-1	6 33-0	574-17.4	60-144	.416	15-47	.319	39-45	.867	25-47	72-2.2	53-0	27	24	4	23	174-5.2
*2016-1	7 33-32	896-27.2	70-195	.359	29-75	.387	58-67	.866	18-66	84-2.5	73	79	55	1	32	227-6.9
*2017-1	8 9-6	220-24.4	29-72	.403	8-28	.286	26-30	.867	9-25	34-3.8	20-1	8	17	0	11	92-10.2
2018-19							DN	P - Trans	fer							
2019-20	27-27	747-27.7	87-216	.403	54-129	.419	50-70	.714	36-74	110-4.1	60-1	49	31	3	41	278-10.3
TOTAL	102-65	2437-23.9	246-627	.392	106-279	.380	173-212	.816	88-212	300-2.9	206-3	163	127	8	107	771-7.6
* at Ariz	at Arizona State															

AT ARIZONA STATE

Played in 75 career games with 38 starts at Arizona State before her third season was cut short after only nine games due to injury ... Shined on and off the court in Tempe, earning Pac-12 All-Freshman honorable mention honors in 2016, while she was Pac-12 All-Academic honorable mention in 2017 and second-team in 2018 ... As a freshman in 2015-16, she played in every game and led the team in free-throw percentage and was second in 3-point field-goal percentage and fourth in 3-pointers ... Best performance as a rookie was a season-high 19 points - including 14 in the second half - on 5-of-7 shooting against Washington State ... Added six rebounds against the Cougars ... Scored in double figures against Hawaii, Columbia and Oregon during the year on her way to Pac-12 All-Freshman honors ... Blossomed as a sophomore, playing in every game with 32 starts leading the team in 3s and free-throw percentage while sitting second in assists and fourth in scoring and steals ... Scored in double figures nine times during the 2016-17 season, including a season-best 17 against Washington State ... Was a star in Arizona State's four postseason games in 2016-17, averaging 13.3 points per game on 48 percent shooting from the field, including 50 percent from long range ... In the Pac-12 Tournament, she scored 12 points against Utah and 14 against UCLA and continued that hot scoring in the NCAA Tournament with 15 points in the opener vs. Michigan State before 12 points and three 3s against eventual national champion South Carolina in the second round ... Prior to her injury in 2017-18, she played in all nine of ASU's games and had scored in double figures five times, including a career-high tying 19 points against Sacramento State ... At the time of her injury, she was averaging 10.2 points per game, which ranked second on the team and had been named to the ASU Classic All-Tournament Team after averaging 14.5 points, shooting 56 percent from the field in wins over Buffalo and UC Riverside.

HIGH SCHOOL

A 2015 graduate of Desert Vista High School in Phoenix where she averaged 10.8 points, 4.5 rebounds, 2.5 assists and 2.5 steals during her high school career ... Was one of five players named to The Arizona Republic's All-Arizona girls basketball team in addition to earning All-Tribune First-Team honors following a senior season in which she averaged 15.1 points, 5.4 rebounds, 4.3 assists and 3.3 steals ... A participant in USA Basketball's 16-under National team trials in May of 2013 and the USA Basketball Women's U17 World Championship Team Trials in April 2014, she was a top-100 player in the class of 2015 out of high school.

PERSONAL

Place of Birth: Colorado Springs, Colo. ... Parent(s): Ryan Haines and Sharon Valdivia ... Major: Journalism with a minor in Sociology ... Shooting Hand: Right.

EXTRA STATS												
	19-20	Career		19-20	Career							
Scored 10+ Points	17	35	2+ Steals	12	29							
Scored 15+ Points	6	12	Led UK in Scoring	3	3							
Scored 20+ Points	-	-	Led UK in Rebounds	1	1							
Made 3+ 3FG	11	15	Led UK in Assists	3	3							
Double-figure Rebs	-	-	Led UK in Steals	6	6							
Double-doubles	-	-	Led UK in Blocks	2	2							
3+ Assists	9	26										

GAME-BY-GAME STATS

(Freshman - 2015-	-16)										
Opponent	Min	FG-A	3PT-A	FT-A	O-D-T	PF	Α	то	BS	ST	PTS
Kentucky	3	0-1	0-1	0-0	0-0-0	1	0	1	0	0	0
at SMU	15	0-3	0-1	0-0	0-2-2	2	2	0	0	1	0
South Carolina	11	2-2	2-2	0-0	2-1-3	0	0	1	0	0	6
at Hawaii	29	3-7	0-2	5-5	0-4-4	3	0	0	1	0	11
CSU Bakersfield	23	3-6	1-3	0-0	0-2-2	4	0	2	0	0	7
VCU	18	3-4	1-1	0-0	1-3-4	1	1	3	0	0	7
Columbia	22	3-5	3-4	2-2	1-1-2	1	0	0	1	1	11
at Syracuse	22	0-3	0-2	0-0	1-2-3	2	1	0	1	0	0
at Hartford	22	2-4	0-0	2-2	0-1-1	0	0	0	0	2	6
Marquette	13	3-6	1-3	0-1	1-0-1	2	1	1	0	1	7
Florida St.	12	2-5	2-2	0-0	1-1-2	4	0	0	0	0	6
CSUN	18	2-5	0-0	2-2	3-1-4	1	2	1	0	3	6
California	14	1-5	0-2	0-0	0-0-0	0	1	0	0	0	2
Stanford	16	1-3	0-0	2-2	0-0-0	2	0	0	0	1	4
at Washington	14	2-6	0-4	0-0	0-1-1	1	1	0	0	0	4
at Washington St.	25	5-7	2-3	7-9	3-3-6	1	0	1	0	1	19
Colorado	18	2-6	0-0	0-0	1-0-1	1	0	1	0	2	4
Utah	25-2	4-1	2-1	2-0	2-2-1	1	0	0	0	0	6
Arizona	28	2-5	0-1	2-2	1-2-3	1	4	0	0	1	6
at Arizona	16	1-4	0-1	0-0	1-0-1	4	2	0	0	1	2
at Oregon	24	2-4	1-1	5-6	2-2-4	0	1	1	0	0	10
at Oregon St.	20	2-5	0-0	0-0	1-1-2	2	0	1	0	0	4
UCLA	12	1-5	0-2	0-0	0-2-2	1	0	1	0	0	2
USC	14	2-4	0-0	2-2	1-1-2	1	0	1	1	1	6
at California	13	1-2	0-1	2-2	0-0-0	2	0	2	0	0	4
at Stanford	19	4-8	0-1	0-0	1-1-2	2	3	2	0	1	8
Washington St.	19	1-5	0-1	0-0	1-2-3	2	2	1	0	3	2
Washington	10	0-0	0-0	2-2	1-2-3	1	0	1	0	0	2
at USC	19	2-4	0-0	3-4	1-3-4	2	2	1	0	1	7
at UCLA	10	0-3	0-2	0-0	1-0-1	1	1	0	0	0	0
vs. California	20	3-5	1-2	0-0	0-1-1	3	0	0	0	3	7
vs. New Mexico St		3-6	0-2	2-2	0-5-5	3	1	1	0	0	8
vs. Tennessee	9	0-2	0-1	0-0	0-1-1	1	1	1	0	0	0

Opponent	Min	FG-A	3PT-A	FT-A	O-D-T	PF	Α	TO	BS	ST	PT:
Illinois State	18	1-5	0-1	2-2	1-3-4	0	2	3	1	4	- 4
San Jose State	21	3-5	1-2	0-0	0-2-2	1	6	3	0	0	- 7
at Marquette	22	2-8	1-3	0-0	0-1-1	2	2	0	0	1	- 5
vs UMD	24	1-8	1-2	0-0	0-1-1	2	2	2	0	0	- 3
vs SJU	28	2-4	0-0	0-0	0-0-0	2	2	1	0	1	- 4
Boston University	21	3-5	2-4	4-5	0-3-3	3	5	4	0	0	12
Florida	26	0-5	0-2	3-3	0-0-0	3	4	4	0	2	- 3
at KENTUCKY	24	3-6	1-2	2-2	2-2-4	5	2	2	0	2	
at Middle Tenness	ee29	2-2	1-1	1-2	0-2-2	2	4	3	0	2	- 6
Oral Roberts	25	2-5	0-1	0-0	0-1-1	2	5	1	0	0	- 4
Holy Cross	24	1-5	0-1	0-0	1-2-3	3	3	2	0	0	- 2
Stanford	30	4-10	0-3	0-0	1-2-3	2	3	2	0	0	
California	28	0-5	0-3	0-0	0-3-3	2	0	2	0	0	(
at Utah	26	1-5	1-2	4-4	1-1-2	3	0	1	0	1	- 7
at Colorado	30	2-7	1-4	3-3	0-7-7	4	1	1	0	3	
Washington State	33	2-7	1-2	2-2	1-4-5	3	2	3	0	1	- 7
Washington	35	4-8	1-1	0-0	1-4-5	3	3	1	0	0	9
at California	29	1-8	0-1	4-4	1-4-5	2	0	0	0	1	6
at Stanford	30	0-4	0-0	4-5	1-1-2	3	1	1	0	1	- 4
at #13 UCLA	28	1-5	0-2	0-0	1-3-4	1	1	2	0	0	- 2
at USC	27	1-3	1-2	0-0	1-0-1	2	6	0	0	0	- 3
Oregon State	25	1-4	0-1	0-0	1-1-2	0	3	0	0	0	
Oregon	26	5-8	4-5	0-0	2-3-5	3	0	2	0	1	14
at Washington St.	30	5-8	2-4	5-6	0-3-3	2	3	1	0	0	17
at Washington	27	1-5	0-2	0-0	1-0-1	1	2	2	0	2	- 2
at Arizona	27	0-6	0-1	0-0	1-2-3	2	0	2	0	1	(
Arizona	25	4-4	2-2	3-6	0-2-2	1	4	4	0	2	13
USC	32	0-3	0-2	2-2	0-1-1	0	3	1	ō	4	- 2
UCLA	27	3-6	1-3	4-4	0-1-1	3	2	0	0	1	1:
vs Utah	29	3-8	0-1	6-6	1-3-4	3	2	0	0	2	12
vs #13 UCLA	31	4-9	2-7	4-4	0-2-2	4	2	ō	ō	0	14
vs Michigan State	30	5-10	3-4	2-4	0-2-2	1	4	2	0	0	15
at South Carolina	29	3-4	3-4	3-3	0-0-0	3	Ω	3	0	0	12

Opponent	IVIIII		3P1-A		<u>U-D-1</u>	PF	_A_	10			P13
UTSA	23	5-8	2-3	4-5	0-3-3	1	3	2	0	0	16
at Fresno St.	27	1-7	0-3	3-4	1-8-9	2	1	1	0	1	5
Sacramento St.	23	6-10	1-5	6-7	0-1-1	1	2	2	0	1	19
Colgate	27	0-6	0-1	0-0	3-1-4	1	0	0	0	2	0
vs. Mississippi St.	29	3-11	0-3	4-4	0-3-3	2	0	4	0	1	10
vs. Green Bay	21	2-7	0-4	1-2	2-2-4	5	0	1	0	1	5
vs. Columbia	25	3-7	0-2	2-2	1-3-4	4	1	2	0	2	8
Buffalo	32	4-8	3-4	6-6	0-3-3	4	1	3	0	3	17
UC Riverside	13	5-8	2-3	0-0	2-1-3	0	0	2	0	0	12
at Florida St.	DNP										
Idaho	DNP										
Arkansas	DNP										
at Colorado	DNP										
at Utah	DNP										
California	DNP										
Stanford	DNP										
at Oregon St.	DNP										
at Oregon	DNP										
Utah	DNP										
Colorado	DNP										
at Stanford	DNP										
at California	DNP										
Washington	DNP										
Washington St.	DNP										
at USC	DNP										
at UCLA	DNP										
Arizona	DNP										
at Arizona	DNP										
Oregon	DNP										
Oregon St.	DNP										
vs. Arizona	DNP										
vs. Oregon St.	DNP										
vs. Stanford	DNP										
vs. Nebraska	DNP										
at Texas	DNP										

(KS-Senior - 2019-	20)										
Opponent	Min	FG-A	3PT-A	FT-A	O-D-T	PF	Α	TO	BS	ST	PTS
Mount St. Mary's	26	2-7	1-2	2-2	2-6-8	0	3	2	0	3	7
at MTSU	22	4-9	4-6	0-0	1-1-2	4	2	0	0	4	12
Stetson	21	2-4	1-3	3-9	4-2-6	0	0	0	0	1	8
at Virginia	35	6-12	2-4	3-4	1-2-3	2	2	1	0	0	17
Morehead St.	29	4-9	3-7	3-4	2-3-5	1	1	1	0	0	14
Grambling St.	27	2-7	2-5	3-4	1-4-5	2	1	0	0	1	9
Austin Peay	28	4-7	1-3	1-2	3-6-9	1	3	2	0	3	10
Charlotte	31	5-8	3-4	3-5	1-4-5	1	3	0	0	2	16
Samford	29	3-10	2-6	4-4	1-3-4	2	1	3	0	2	12
Winthrop	27	4-8	2-5	1-3	1-3-4	3	3	2	0	2	11
Louisville	35	3-8	3-6	3-4	0-1-1	2	4	0	0	1	12
at Cal	26	0-4	0-3	3-4	1-4-5	4	0	1	0	0	3
at S. Carolina	17	0-3	0-1	0-0	1-0-1	2	0	0	0	0	0
Tennessee	26	3-7	3-6	2-2	0-5-5	2	4	0	0	1	11
at Alabama	31	4-12	3-8	0-0	2-3-5	3	1	3	0	0	11
at Florida	28	4-6	2-3	2-2	0-4-4	3	1	1	0	3	12
Texas A&M	32	5-8	3-5	2-2	4-1-5	3	3	3	0	0	15
at LSU	35	2-11	1-7	6-8	3-0-3	4	0	0	0	3	11
Auburn	27	5-10	4-8	3-4	1-4-5	2	1	3	1	1	17
at Missouri	22	4-9	0-4	1-1	0-0-0	3	2	3	0	4	9
Florida	18	2-6	0-1	1-2	3-1-4	5	2	2	0	0	5
Alabama	37	5-13	4-7	0-0	1-5-6	1	4	0	1	1	14
at Arkansas	33	2-7	2-4	0-0	1-0-1	1	2	1	0	2	6
Miss. State	23	1-7	1-5	0-0	1-2-3	2	0	1	1	3	3
at Ole Miss	24	5-11	3-6	2-2	1-3-4	2	2	1	0	1	15
S. Carolina	16	1-2	1-1	0-0	0-4-4	3	0	0	0	2	3
Georgia	34	5-11	3-9	2-2	0-3-3	2	4	1	0	1	15
at Vandy											





@rhyne.howard



@howard_rhyne



RHYNE HOWARD

#10 • GUARD • SOPH • 6-2

CLEVELAND, TENN./BRADLEY CENTRAL HS

GENERAL

Started her time in Lexington as a highly touted recruit from Bradley Central High School in Cleveland, Tenn. ... Spent time in the summer of 2018 playing for USA Basketball's U18 National Team, helping USA win gold and was named the tournament's MVP ... Unanimous national freshman of the year in 2019 after making an immediate impact with her ability to score and incredible size at guard ... Was the 2018 Tennessee Gatorade Player of the Year and Tennessee Miss Basketball ... Picked Kentucky over South Carolina and Purdue.

- 4x SEC Player of the Week
- espnW National Player of the Week
- 8X SEC Freshman of the Week
- USBWA National Freshman of the Week
- SEC Freshman of the Year by league coaches (2019)
- All-SEC First Team by league coaches (2019)
- All-SEC Second Team by Associated Press (2019)
- SEC All-Freshman Team by league coaches (2019)
- SEC Newcomer of the Year by Associated Press (2019)
- espnW, WBCA, USBWA National Freshman of the Year (2019)
- WBCA All-America Honorable Mention (2019)

2019-20 (SOPHOMORE)

In season opener against Mount St. Mary's, recorded a team-high 14 points, 11 rebounds, five assists and five steals, tabbing her sixth double-double of her career... Scored a game-high 24 points with five rebounds against Stetson, including 12 of UK's first 13 points in the first quarter... Howard recorded her second double-double of the season at Virginia, scoring 13 points, including 10 in the second half, and 11 rebounds... Posted 27 points against Grambling State, including recording four 3-pointers, added five rebounds and two assists... Scored 29 points against Austin Peay, adding seven rebounds and four steals... Scored 30 points against Samford on 11-of-19 shoooting and 5-of-8 3FG, added six rebounds three assists and three steals... Scored a game-high 26 points against Louisville, including 20 points in the first half, added four rebounds... Scored a game-high 29 points at Cal, including 24 points in the second half, added five rebounds and three assists... Recorded a game-high 28 points at South Carolina and led UK with six rebounds, two assists and one block... Scored 37 points against Tennessee on 12-of-27 shooting, including seven 3-pointers, adding team highs with nine rebounds, five assists, three steals and two blocks... Scored a school-record tying 43 points at Alabama on 7-of-11 3FG and 14-of-21 FG, while also leading the team with six rebounds, five steals and two blocks... Logged her third double-double of the season with a game-high 24 points and 11 rebounds against Texas A&M... Scored a game-high 26 points at LSU, adding 12 rebounds and five steal ... Fractured her left pinky finger vs. Auburn and is out until mid-February... Returned to action at Arkansas after sitting out three games becuase of injury, scoring 20 points with three rebounds, two

	CAREER HIGHS
POINTS:	43 AT ALABAMA, 1/9/20
FGM:	14 AT ALABAMA, 1/9/20
FGA:	27 vs. Tennessee, 1/5/20
FTM:	12 vs. South Carolina, 2/23/20
FTA:	14 vs. South Carolina, 2/23/20
3FGM:	7(3x) last at Alabama, 1/9/20
3FGA:	14 AT LSU, 1/19/20
O-REBOUNDS:	8 AT LSU, 1/19/20
D-REBOUNDS:	8(4x) LAST VS. TEXAS A&M, 1/16/20
TOTAL REBOUNDS:	15 vs. Sacred Heart, 12/29/18
ASSISTS:	7 vs. Vanderbilt, 01/03/19
BLOCKS:	3(3x) LAST VS. AUSTIN PEAY, 12/01/19
STEALS:	7 vs. Rhode Island, 12/06/18
MINUTES:	39(2x) last vs. South Carolina, 2/23/20

	SEASON HIGHS
POINTS:	43 AT ALABAMA, 1/9/20
FGM:	14 ат Аlabama, 1/9/20
FGA:	27 vs. Tennessee, 1/5/20
FTM:	12 vs. South Carolina, 2/23/20
FTA:	14 vs. South Carolina, 2/23/20
3FGM:	7(2x) last at Alabama, 1/9/20
3FGA:	14 AT LSU, 1/19/20
O-REBOUNDS:	8 AT LSU, 1/19/20
D-REBOUNDS:	8(2x) last vs. Texas A&M, 1/16/20
TOTAL REBOUNDS:	12 AT LSU, 1/19/20
Assists:	5(2x) last vs. Tennessee, 1/5/20
Вьоскя:	3(2x) LAST VS. AUSTIN PEAY, 12/01/19
STEALS:	5(3x) last at LSU, 1/19/20
MINUTES:	39 vs. South Carolina, 2/23/20

							CARE	ER S	STATS							
Year	GP-GS	MIN	FG-FGA	PCT	3FG-FGA	PCT	FT-FTA	PCT	OFF-DEF	TOT-AVG	PF-FO	Α	то	BLK	ST	PTS-AVG
2018-19	32-32	990-30.9	190-426	.446	74-191	.387	71-105	.676	81-131	212-6.6	86-2	75	78	22	68	525-16.4
2019-20	24-24	737-30.7	187-430	.435	72-189	.381	111-138	.804	59-95	154-6.4	61-0	58	56	26	56	557-23.2
TOTAL	56-56	1727-30.8	377-856	.440	146-380	.384	182-243	.749	140-226	366-6.5	147-2	133	134	48	124	1082-19.3



steals and two assists... Surpassed 1,000 career points vs. Mississippi State, recording a double-double on 26 points and 10 rebounds, as she became the second fastest to reach 1,000 points in program history ... Efficient at Ole Miss playing 25 minutes and scoring 21 points going 8-of-11 from the field with 7 boards and 5 steals... Scored a game-high 24 points vs. South Carolina, adding 11 points for her sixth double-double this season... Scored a game-high 25 points vs. Georgia, including hitting 4-of-6 from the arc.

2018-19 (FRESHMAN)

Unanimous national freshman of the year after one of the best rookie seasons in program history ... Averaged a team-best 16.4 points and 6.6 rebounds per game while she ranked second with 74 3s made and 68 steals and third with 75 assists and 22 blocks ... Earned countless honors during the year, including setting the school and league record for most SEC Freshman of the Week honors in a season ... put herself in elite company this season as she is only the second freshman in program history to lead the Wildcats in scoring and rebounding as a rookie, joining UK All-American Valerie Still ... Scored in double figures in 26 games with 20 or more points in 10 games and five double-doubles while she was the only freshman in the country with 500+ points, 70+ 3s, 75+ assists and 65+ steals ... Ranked third among freshmen nationally in points and points per game ... All over nearly every UK freshman single-season record, sitting second in points, second in points per game, fourth in rebounds per game, first in 3-pointers made, third in 3-point field goal percentage, third in steals, second in double-figure scoring games and fifth in double-figure rebounding games ... The first UK freshman in the Matthew Mitchell era to score at least 10 points in each of her first 10 games ... Had a four-game stretch of scoring 17+ points with 19 points and five 3s against Auburn before 23 points and four 3s vs. Alabama ... Followed with 18 points and 14 rebounds against Arkansas, hitting the game-winning shot with 1.3 second left and then getting a steal to clinch the win ... Had 17 points with four rebounds and three steals in Kentucky's win at top-15 ranked South Carolina ... Against Missouri in the SEC Tournament, scored 21 points after halftime to charge a UK comeback finishing the game with 11 made field goals and 25 points ... In season opener vs. Alabama State scored 15 points which was fifth most by a player in their varsity debut in program history ... Led the team with 29 points vs. Southern, the first time a freshman scored as many since 2014, while she went 7-of-11 from 3, which tied program leader Sara Potts for most 3s scored in a game ... Played key role in Paradise Jam, earned MVP of the Island Division... Played 23 minutes vs. USF, led UK with 18 points on 7-of-11 shooting, including two 3s while she played 39 minutes vs. UCLA with 20 points, seven rebounds, six steals ... In final game of the Paradise Jam vs. UNC, led UK with 25 points, including 4-of-6 from long range, 12 rebounds, which marked her first career double-double ... Had five double-doubles on the year ... Played 38 minutes at Louisville, led UK in scoring, rebounds and assists, with 25, 10 and six, respectively ... Hit three 3s and scored 15 points in her first NCAA Tournament game vs. Princeton leading UK with five rebounds and had four assists ... Led UK with 21 points at NC State in the NCAA Second Round, 15 of her 21 points were recorded in the first half with seven rebounds and three steals to lead the team in both.

HIGH SCHOOL

Named 2018 Tennessee Gatorade Player of the Year and Tennessee Miss Basketball after a brilliant senior season at Bradley Central High School ... Was tabbed one of 24 players to the 2018 Jordan Brand Classic game, scoring 13 points to lead the White team ... Was a McDonald's All-America Game nominee and was named to 2018 Naismith Trophy Preseason and Midseason Watch Lists ... All-Star Girl's Report ranked her as the eighth best player overall in the 2018 class evaluating her as "super athletic, leaper, strong, explosive in open court, finishes in traffic, likes up tempo game" ... Five-star prospect according to ESPN.com, which ranked her as the 10th best guard and 31st best overall player in the 2018 class ... ESPN.com evaluates her as, "athletic, versatile combo-guard that brings size to the back court; explosive in up-tempo game, attacks rim off dribble; elevates in mid-range game; quick-leaper, active on glass, mismatch producer; an elite prospect in the class of 2018" ... ProspectsNation.com ranked her as the 18th best player in the 2018 class ... Helped Bradley Central to over 30 wins as a senior including a appearance in the Class AA State Tournament ... Was brilliant in leading the Bearettes to the state tournament, scoring 41 points on 16-of-25 shooting in the District 5-AAA championship before scoring 32 points on 14-of-17 shooting with six steals, five assists, four rebounds and two blocks in the Region 1-AAA quarterfinal ... Also helped the Bearettes clinch the sectional championship with 27 points and 15 rebounds for her 11th double-double of the season ... Posted 22.2 points per game, 7.7 rebounds per game, 5.3 steals per game and 4.1 assists per game as a senior shooting 54 percent from the field with 758 total points ... Averaged 19.6 points per game, 7.2 rebounds per game, 4.6 steals per game, 3.8 assists per game and 1.2 blocks per game as a junior ... Scored 647 points in 2016-17 for the Bears, hitting 55 percent from the field, 40 percent from 3 and 74 percent from the free throw line ... Her 153 steals as a junior ranked third overall in the state of Tennessee ... Was named 2017 TSSAA Class AAA Miss Basketball runner up ... Unanimous District 5 AAA Player of the Year in 2016 and 2017 and two-time Tennessee Sports Writer's Association All-State honoree ... Led Bradley Central to an undefeated regular season and state tournament appearance in 2016 averaging 18.5 points per game ... Added 233 rebounds (6.8 per game), 154 assists, 117 steals and 47 blocks her sophomore year, hitting 56 percent from the field and 40 percent from long range ... Named the Region 3-AAA MVP as a sophomore and junior ... Played AAU basketball with the FBC United under coach Keisha Hunt.

<u>PERSONAL</u>

Place of Birth: Chattanooga, Tenn. ... Parent(s): Rhvonja "RJ" Avery and James Howard ... Siblings: Two brothers, RaShawn Avery and James Howard, Jr.; Two sisters, Love Howard and Takema Sexton ... Major: Pre-Civil Engineering ... Shooting Hand: Right.

EXTRA STATS									
Scored 10+ Points	19-20 22	Career 48	Double-doubles	19-20 6	Career 11				
Scored 15+ Points	18	40	3+ Assists	9	21				
Scored 20+ Points Scored 25+ Points	18 11	28 16	2+ Steals Led UK in Scoring	16 19	31 35				
Scored 30+ Points	3	3	Led UK in Rebounds	12	31				
Scored 35+ Points Scored 40+ Points	2 1	2 1	Led UK in Assists Led UK in Steals	9 13	15 21				
Made 3+ 3FG Double-figure Rebs	12 6	24 12	Led UK in Blocks	10	19				

GAME-BY-GAME STATS

	_ '										
(Freshman - 201	8-19)										
Opponent	Min	FG-A	3PT-A	FT-A	O-D-T	PF	Α	TO	BS	ST	PTS
Alabama State	20	5-11	3-5	2-2	3-3-6	3	3	3	3	3	15
Southern	28	10-17	7-11	2-2	1-3-4	1	4	4	1	1	29
Virginia	27	3-10	1-5	4-5	1-6-7	1	2	1	2	1	11
Hight Point	25	4-12	2-5	0-0	2-4-6	4	2	3	2	0	10
vs. USF	23	7-11	2-3	2-5	0-3-3	3	0	3	0	0	18
vs. UCLA	39	8-17	2-5	2-5	3-4-7	3	1	4	1	6	20
vs. UNC	33	8-16	4-6	5-7	5-7-12	2	1	4	1	3	25
Morehead St.	30	5-10	2-5	5-7	3-7-10	4	2	2	2	4	17
Rhode Island	30	7-15	2-5	3-3	4-3-7	0	1	1	0	7	19
at Louisville	38	9-17	1-2	6-7	2-8-10	4	6	5	0	1	25
MTSU	26	3-4	0-0	2-2	1-3-4	1	3	1	1	1	8
W. Carolina	29	6-14	3-10	3-4	4-4-8	1	3	0	0	3	18
Murray St.	24	9-13	5-8	2-2	2-2-4	1	2	0	0	1	25
Sacred Heart	31	2-15	0-6	3-4	7-8-15	2	4	2	0	1	7
Vanderbilt	29	5-12	2-9	4-5	3-1-4	2	7	1	1	1	16
at Miss. St.	33	6-14	2-7	1-2	2-3-5	3	4	4	2	6	15
at Tennessee	14	3-8	0-1	0-0	4-1-5	5	1	3	0	1	6
Ole Miss	35	7-20	5-13	1-1	5-6-11	4	4	5	0	1	20
at LSU	DNP										
Missouri	32	1-8	1-4	1-4	3-5-8	1	1	3	0	2	4
at Texas A&M	36	7-15	5-10	2-3	4-4-8	4	2	1	0	4	21
S. Carolina	32	7-18	2-8	0-0	1-2-3	3	0	3	1	0	16
Florida	36	7-17	0-5	2-4	3-2-5	3	1	1	0	1	16
at Auburn	34	6-12	5-7	2-2	0-4-4	4	6	2	0	3	19
at Alabama	33	9-14	4-6	1-2	0-3-3	3	1	2	1	3	23
Arkansas	35	7-15	3-8	1-2	7-7-14	4	4	1	1	3	18
at S. Carolina	37	6-12	2-4	3-3	1-3-4	3	2	7	0	3	17
LSU	34	4-10	1-3	3-3	1-4-5	4	1	3	1	2	12
Texas A&M	22	3-11	1-5	0-0	0-3-3	5	0	2	1	1	7
at Georgia	34	3-9	1-4	0-3	2-7-9	1	2	3	0	2	7
vs. Missouri	38	11-19	0-6	3-4	4-2-6	4	0	1	0	0	25
vs. Princeton	36	4-9	3-6	4-8	1-4-5	2	4	1	1	1	15
at NC State	37	8-21	3-9	2-4	2-5-7	1	1	2	0	3	21
(Sophomore - 20 Opponent	19-20) Min	EG A	3PT-A	ET A	O-D-T	DE	А	то	BS	CT.	PTS
Opponent	IVIII	ru-A	3PI-A	rı-A	U-D-1	rt.	A	10	DΣ	<u> </u>	<u> 113</u>

(Sophomore - 201											
Opponent	Min		3PT-A		O-D-T	PF	Α	TO	BS		PTS
Mount St. Mary's	31	4-16	2-8	4-5	4-7-11	3	5	2	2	5	14
at MTSU	26	2-10	2-7	3-4	0-1-1	4	1	2	3	0	9
Stetson	34	11-21	2-8	0-0	3-2-5	3	2	2	1	1	24
at Virginia	25	4-14	2-6	3-3	3-8-11	3	2	6	0	3	13
Morehead St.	21	9-20	5-11	1-2	3-3-6	3	3	0	0	4	24
Grambling St.	34	8-20	4-13	7-8	0-5-5	2	2	1	1	0	27
Austin Peay	30	6-14	2-6	0-0	1-3-4	1	3	2	3	2	14
Charlotte	32	10-18	2-7	7-8	2-5-7	0	2	1	0	4	29
Samford	31	11-19	5-8	3-4	1-5-6	1	3	1	0	3	30
Winthrop	13	4-8	4-4	0-0	0-0-0	2	2	4	1	1	12
Louisville	38	9-23	1-5	7-8	1-3-4	3	2	5	0	2	26
at Cal	30	10-24	4-10	5-5	3-2-5	3	3	1	1	0	29
at S. Carolina	37	8-17	4-8	8-11	3-3-6	4	2	6	1	1	28
Tennessee	35	12-27	7-13	6-9	5-4-9	1	5	2	2	3	37
at Alabama	38	14-21	7-11	8-13	2-4-6	3	1	3	2	5	43
at Florida	31	8-14	0-1	6-6	3-3-6	3	1	2	1	2	22
Texas A&M	29	9-19	3-10	3-4	3-8-11	2	4	1	2	1	24
at LSU	37	7-22	4-14	8-10	8-4-12	3	2	0	1	5	26
Auburn	29	3-13	1-7	3-4	3-2-5	2	4	0	1	3	10
at Missouri	DNP										
Florida	DNP										
Alabama	DNP										
at Arkansas	26	7-21	1-10	5-7	0-3-3	4	2	3	0	2	20
Miss. State	36	10-22	3-9	3-4	3-7-10	3	2	4	1	2	26
at Ole Miss	25	8-11	1-2	4-4	1-6-7	2	0	3	1	5	21
S. Carolina	39	5-22	2-5	12-14	6-5-11	3	3	3	1	0	24
Georgia	23	8-14	4-6	5-5	1-2-3	3	2	2	1	2	25
at Vandy											





@emma_king34



@emma_king34



EMMA KING

#34 • GUARD • FR • 5-10

STANFORD, KY./LINCOLN COUNTY HS

GENERAL

Impressive shooting guard that will come to Lexington with a reputation as a sharp shooter from long range and bring instant offense to the Wildcats ... Can also create off the dribble and score in a variety of ways ... Born and raised in the Commonwealth of Kentucky and has always been a Kentucky fan, dreaming of playing for the Wildcats ... Chose Kentucky over Wisconsin, Florida, Dayton and Louisville.

2019-20 (FRESHMAN)

In her career debut against Mount St. Mary's, scored seven points, hitting two 3s ... Recorded her first career steal at Missouri and also had one at Ole Miss.

HIGH SCHOOL

A three-star prospect by ESPN.com and ProspectsNation.com ... Led Lincoln County in scoring as a senior averaging 18.5 points per game and 7.3 rebounds per game while hitting 44.3 percent from the field and 38.2 percent from long range ... Was an 83.9 percent free-throw shooter as a senior, hitting 104 of 124 from the charity stripe ... Strong senior campaign led her to 2018-19 ALL-USA Kentucky Girls Basketball Team and was named to the Kentucky-Indiana All-Star Classic roster ... Played in all 32 games her junior year for Cassandra McWhorter at Lincoln County High School ... Led the Patriots to the 12th Region championship game as a junior and regional semifinal as a senior ... Averaged 20.6 points with 5.0 rebounds per game as a junior and showed off her impressive shooting skills, hitting 45.6 percent from the field and 37.3 percent from long range with a team-best 60 made 3s ... Strong junior season led her to be named all-state second-team by the Lexington Herald-Leader and Associated Press ... Averaged 17.9 points and 4.5 rebounds per game as a sophomore hitting 38.1 percent from the field and 30.5 percent from long range with a team-best 58 makes from long range ... Scored her 1,000 career point in high school as a sophomore where she averaged 15.2 points per game and hit 39.9 percent from the field ... Ended her high school career with over 2,500 career points and 750 rebounds ... Played for Kentucky Premier and helped the U17 Team win the Nike National Championship in July ... ESPN.com evaluated her at the Nike Tournament as a "agile off-guard who brings smooth release on jumper with range behind the arm; creates off the dribble, penetrates and passes in traffic; knocks down the jumper off of screens".

PERSONAL

Place of Birth: Danville, Ky. ... Parent(s): Eric and Nancy King ... Siblings: Two older sisters, Katie and Jenna ... Major: Pre-Clinical Laboratory Sciences ... Shooting Hand: Right

	CAREER HIGHS
POINTS:	7 vs. Mount St. Mary's, 11/05/19
FGM:	2 vs. Mount St. Mary's, 11/05/19
FGA:	5(2x) last at Missouri, 1/30/20
FTM:	1(3x) LAST VS. WINTHROP, 12/11/19
FTA:	2(2x) LAST VS. WINTHROP, 12/11/19
3FGM:	2 vs. Mount St. Mary's, 11/05/19
3FGA:	5 vs. Mount St. Mary's, 11/05/19
O-REBOUNDS:	<u> </u>
D-REBOUNDS:	2 vs. Winthrop, 12/11/19
TOTAL REBOUNDS:	2 vs. Winthrop, 12/11/19
ASSISTS:	2(2x) LAST VS. WINTHROP, 12/11/19
BLOCKS:	<u> </u>
STEALS:	1(2x) LAST AT OLE MISS, 2/20/20
MINUTES:	17 vs. Winthrop, 12/11/19

	SEASON HIGHS
POINTS:	7 vs. Mount St. Mary's, 11/05/19
FGM:	2 vs. Mount St. Mary's, 11/05/19
FGA:	5(2x) last at Missouri, 1/30/20
FTM:	1(3x) last vs. Winthrop, 12/11/19
FTA:	2(2x) last vs. Winthrop, 12/11/19
3FGM:	2 vs. Mount St. Mary's, 11/05/19
3FGA:	5 vs. Mount St. Mary's, 11/05/19
O-REBOUNDS:	<u> </u>
D-REBOUNDS:	2 vs. Winthrop, 12/11/19
TOTAL REBOUNDS:	2 vs. Winthrop, 12/11/19
ASSISTS:	2(2x) last vs. Winthrop, 12/11/19
BLOCKS:	<u>-</u>
STEALS:	1(2x) last at Ole Miss, 2/20/20
MINUTES:	17 vs. Winthrop, 12/11/19

							CARE	ER S	STATS							
Year	GP-GS	MIN	FG-FGA	PCT	3FG-FGA	PCT	FT-FTA	PCT	OFF-DEF	TOT-AVG	PF-FO	Α	то	BLK	ST	PTS-AVG
2019-20	14-0	104-7.4	7-29	.241	4-17	.235	3-5	.600	0-3	3-0.2	11-0	6	4	0	2	21-1.5
TOTAL	14-0	104-7.4	7-29	.241	4-17	.235	3-5	.600	0-3	3-0.2	11-0	6	4	0	2	21-1.5



GAME-BY-GAME STATS

/= ·	1										
(Freshman - 2019- Opponent	-20) Min	FC A	3PT-A	FT A	O-D-T	PF	Α	то	BS	ст	PTS
Mount St. Mary's	12	2-5	2-5	1-2	0-0-0	1	0	0	0	0	7
at MTSU	1	0-0	0-0	0-0	0-0-0	0	0	0	0	0	0
Stetson	5	0-0	0-0	0-0	0-0-0	0	0	0	0	0	0
at Virginia	DNP	0.0	0.0	0.0	0.0.0						
Morehead St.	8	0-4	0-3	0-0	0-0-0	2	1	0	0	0	0
Grambling St.	5	1-1	0-0	0-0	0-0-0	2	0	0	0	0	2
Austin Peay	7	1-1	0-0	1-1	0-0-0	1	0	0	0	0	3
Charlotte	6	1-3	1-2	0-0	0-0-0	0	0	0	0	0	3
Samford	10	1-1	1-1	0-0	0-0-0	2	2	1	0	0	3
Winthrop	17	1-3	0-1	1-2	0-2-2	0	2	3	0	0	3
Louisville	DNP	- 1 3			022	_	-		_	_	
at Cal	DNP						_				_
at S. Carolina	DNP						_				_
Tennessee	DNP										_
at Alabama	DNP										_
at Florida	1	0-1	0-1	0-0	0-0-0	0	0	0	0	0	0
Texas A&M	DNP					Ť	Ť		_	_	_
at I SU	DNP						_				_
Auburn	DNP						_				_
at Missouri	12	0-5	0-2	0-0	0-1-1	0	0	0	0	1	0
Florida	2	0-1	0-1	0-0	0-0-0	0	0	0	0	0	C
Alabama	DNP										_
at Arkansas	DNP										
Miss. State	DNP										_
at Ole Miss	10	0-4	0-1	0-0	0-0-0	3	1	0	0	1	C
S. Carolina	DNP										_
Georgia	1	0-0	0-0	0-0	0-0-0	0	0	0	0	0	0
at Vandy											_

EXTRA STATS ...

	19-20	Career		19-20	Career
Scored 10+ Points	-	-	3+ Assists	-	-
Scored 15+ Points	-	-	2+ Steals	-	-
Scored 20+ Points	-	-	Led UK in Scoring	-	-
Scored 25+ Points	-	-	Led UK in Rebounds	-	-
Made 3+ 3FG	-	-	Led UK in Assists	-	-
Double-figure Rebs	-	-	Led UK in Steals	-	-
Double-doubles	-	-	Led UK in Blocks	-	-





@ke_mckinney



@ke_baby05



KEKE MCKINNEY

#3 • FORWARD • JR • 6-1

KNOXVILLE, TENN./FULTON HS

GENERAL

All-around athlete that can play multiple positions and really defend the post or the perimeter ... Loves to play fast and get up and down the floor ... Became a vocal leader on the team in her rookie season ... Very active on the glass and can finish through contact in the post ... Chose Kentucky over Tennessee and Mississippi State.

SEC Academic Honor Roll (2018, 2019)

2019-20 (JUNIOR)

Led Kentucky with a career-high four assists and four blocked shots at Middle Tennessee, added six rebounds ... Recorded her first double-double in her career with 10 points and 10 rebounds against Stetson, added four assists and two blocks... Scored nine points with six rebounds, three steals and four blocks against Grambling State... Scored 12 points against Austin Peay going 5-of-7 from the field, adding four rebounds... Recorded nine points against Louisville, went 3-of-5 from long range... McKinney played 29 minutes scoring a career-high 13 points on 6-of-6 from the field and 1-of-1 from the arc, adding a team-high eight rebounds... Scored nine points against Alabama, grabbing six boards and recording a career-tying five blocks... Went 3-of-7 from the arc against South Carolina, tying a career high in 3s made.

2018-19 (SOPHOMORE)

Played in 31 of the team's 33 games missing two due to injury ... Started 28 games averaging 4.3 points and 4.9 rebounds per game while earning a team-best 29 blocks with 33 steals and 34 assists ... Recorded five or more rebounds in 18 games while she had seven or more in nine games ... Posted a season-best 10 rebounds against South Carolina ... Scored five or more points in 15 games with two double-digit scoring performances ... Had three or more blocks in four games including a season-best five blocks against Middle Tennessee ... Hit 33.1 percent from the field knocking down 11 3s ... Led UK in rebounding nine times during the season and in blocks 13 times ... Scored 10 points vs. USF in first game of Paradise Jam, including two 3s ... Posted five rebounds in final game of Paradise Jam vs. UNC ... Played 27 minutes vs. MTSU, scored a careerhigh 13 points on 6-of-10 shooting and a 3, recorded a career-high five blocks, charted three

	CAREER HIGHS
POINTS:	13(2x) last vs. Auburn, 1/27/20
FGM:	6(3x) LAST VS. AUBURN, 1/27/20
FGA:	12 vs. South Carolina, 01/21/18
FTM:	4(2x) last vs. Alabama St., 11/07/18
FTA:	5 vs. Austin Peay, 12/01/19
3FGM:	3(2x) last vs. South Carolina, 2/23/20
3FGA:	7 vs. South Carolina, 2/23/20
O-REBOUNDS:	6 vs. Virginia, 11/15/18
D-REBOUNDS:	9 AT ARKANSAS, 01/29/18
TOTAL REBOUNDS:	12 AT ARKANSAS, 01/29/18
ASSISTS:	4(4x) last vs. Mississippi State, 2/16/20
BLOCKS:	5(2x) last vs. Alabama, 2/6/20
STEALS:	4 vs. Winthrop, 12/11/19
MINUTES:	38 vs. South Carolina, 2/23/20

	SEASON HIGHS
POINTS:	13 vs. Auburn, 1/27/20
FGM:	6 vs. Auburn, 1/27/20
FGA:	8(3x) last vs. Alabama, 2/6/20
FTM:	3 vs. Stetson, 11/13/19
FTA:	5 vs. Austin Peay, 12/01/19
3FGM:	3(2x) last vs. South Carolina, 2/23/20
3FGA:	7 vs. South Carolina, 2/23/20
O-REBOUNDS:	5 at South Carolina, 1/2/20
D-REBOUNDS:	6(2x) last vs. Auburn, 1/27/20
TOTAL REBOUNDS:	10 vs. Stetson, 11/13/19
ASSISTS:	4(3x) last vs. Mississippi State, 2/16/20
Вьоскя:	5 vs. Alabama, 2/6/20
STEALS:	4 vs. Winthrop, 12/11/19
MINUTES:	38 vs. South Carolina, 2/23/20

CAREER STATS																
Year	GP-GS	MIN	FG-FGA	PCT	3FG-FGA	PCT	FT-FTA	PCT	OFF-DEF	TOT-AVG	PF-FO	Α	то	BLK	ST	PTS-AVG
2017-18	30-17	601-20.0	52-136	.382	13-48	.271	23-30	.767	45-65	110-3.7	61-2	20	45	14	20	140-4.7
2018-19	31-28	754-24.3	52-157	.331	11-55	.200	18-32	.563	62-90	152-4.9	62-0	34	40	29	33	133-4.3
2019-20	23-20	663-28.8	59-119	.496	20-50	.400	10-20	.500	43-64	107-4.7	42-0	33	31	39	21	148-6.4
TOTAL	84-65	2018-24.0	163-412	.396	44-153	.288	51-82	.622	150-219	369-4.4	165-2	87	116	82	74	421-5.0

boards, two assists and a steal ... Led the Wildcats with three steals and one block at LSU, posted five boards and six points, including a 3 in the final 20 seconds to secure a Kentucky win.

2017-18 (FRESHMAN)

Played in 30 games with 17 starts averaging 20 minutes per game ... Averaged 4.7 points and 3.7 rebounds per game ... Added 13 3-pointers, 20 assists, 20 steals and 14 blocks ... Scored 10 or more points four times all during conference play ... Led Kentucky in rebounding six times, in blocks six times and in steals three times ... Had five or more rebounds in 13 games and scored seven or more points 12 times ... First double-figure performance was 12 points with seven rebounds against South Carolina before 12 points and five rebounds against Alabama ... Had 10 points, including two 3s, against LSU ... Scored 11 points going 4-for-4 from the charity stripe against Arkansas at home ... Had a season-best 12 rebounds at Arkansas adding six points ... Missed both games in the SEC Tournament due to injury ... Averaged 6.0 points and 4.6 rebounds per game during league play ... Recorded a career-high four assists vs. Auburn to go with nine points and seven boards ... Strong from the free-throw line going 23-for-30 during the year.

HIGH SCHOOL

An impressive wing that led Fulton High School to a state tournament berth and 27 wins her senior season, averaging a double-double with over 16 points and 11 rebounds per game ... Also averaged two rebounds, two steals and three blocks per game as a senior for the Falcons ... Was named to the 2016-17 PrepXtra Girls Basketball Team and to the Tennessee Sports Writers Association All-State team as a senior ... Averaged 18 points, 11 rebounds, three assists and three blocks per game her junior season under head coach John Fisher ... Her strong junior season led Fulton High School to the Class AA state sectional for the third consecutive season ... Was named the District 3 AA Co-Most Valuable Player and a Class AA All-State honoree by the TSWA as a junior ... Helped the Falcons to a state runner-up showing in 2013-14 ... Named a 2017 McDonald's All-America nominee ... Ranked as a four-star wing by ProspectsNation.com, which listed her the 62nd best player in the nation and the 11th best wing ... Also a four-star prospect by ESPN.com, which tabbed her the 88th overall player in the 2017 class, including the 17th best wing ... Shined over the summer on the AAU circuit with the Tennessee Fight under head coach Tom Insell ... All-around athlete as she played volleyball for three years and was a two-year all-district honoree in volleyball ... Active outside of sports a member of the National Honors Society while also active in her school's theatre and community service.

PERSONAL

Place of Birth: Knoxville, Tenn. ... Parent(s): Shauna McKinney ... Siblings: One brother, Dashaun McKinney, three sisters, Alexondria McKinney, Nana Francis and DaiAunna Dover ... Major: Social Work with a minor in Psychology ... Shooting Hand: Right

EXTRA STATS ... 19-20 Career 19-20 Career Scored 10+ Points 3 9 2+ Steals 3 15 Scored 15+ Points Led UK in Scoring Scored 20+ Points Led UK in Rebounds 6 21 Made 3+ 3FG 2 2 Led UK in Assists 1 1 3 Led UK in Steals Double-figure Rebs 1 1 Double-doubles Led UK in Blocks 1 15 34 3+ Assists 8

GAME-BY-GAME STATS

(Freshman - 2017-	-18)										
Opponent	Min	FG-A	3PT-A	FT-A	O-D-T	PF	Α	то	BS	ST	PTS
Sacramento St.	12	1-5	0-3	1-2	1-1-2	1	0	1	0	2	3
Gardner-Webb	18	3-9	1-3	0-0	5-2-7	1	0	1	0	0	7
at Montana	15	0-2	0-1	0-0	0-2-2	4	1	0	0	1	0
at Washington St.	12	0-1	0-1	0-0	0-0-0	1	0	0	0	0	0
Morehead St.	20	2-5	0-1	1-2	3-3-6	3	0	2	3	1	5
Marshall	23	2-6	1-1	2-4	2-3-5	2	1	2	1	1	7
at Baylor	15	0-2	0-1	0-0	0-1-1	2	1	0	0	0	0
Tennessee Tech	21	4-5	1-1	0-0	1-4-5	0	1	0	2	0	9
Evansville	15	1-4	0-2	0-0	3-1-4	2	1	2	0	0	2
at FGCU	5	0-2	0-0	0-0	0-0-0	1	0	1	0	0	0
at Miami (Fla.)	4	0-1	0-0	0-0	0-1-1	0	0	1	0	1	0
Louisville	8	1-2	1-1	0-0	0-1-1	4	0	3	0	0	3
California	15	0-3	0-1	0-0	0-0-0	0	0	1	0	1	0
at MTSU	19	2-4	2-4	2-2	0-2-2	2	0	2	0	0	8
Tennessee	16	0-5	0-2	0-0	0-0-0	0	1	3	1	1	0
at TAMU	22	1-4	0-2	0-0	1-4-5	3	0	1	0	2	2
Georgia	20	1-6	1-3	0-0	0-2-2	2	0	2	1	1	3
at Florida	7	0-2	0-1	0-0	1-0-1	0	0	1	0	0	0
at Vanderbilt	26	3-6	1-3	2-2	3-3-6	3	0	2	0	1	9
South Carolina	32	5-12	1-3	1-1	5-2-7	3	1	2	2	1	12
Alabama	35	6-7	0-1	0-0	2-3-5	1	1	2	0	0	12
at Arkansas	27	3-5	0-0	0-0	3-9-12	4	2	3	1	2	6
Auburn	35	3-9	0-2	3-4	4-3-7	1	4	2	1	2	9
LSU	34	4-5	2-3	0-0	1-2-3	5	2	3	1	0	10
at Missouri	27	3-6	0-1	1-1	1-2-3	5	0	1	0	1	7
at Mississippi St.	29	1-3	1-3	0-0	1-4-5	3	1	3	0	0	3
Arkansas	21	3-6	1-2	4-4	4-0-4	0	0	1	0	1	11
at South Carolina	18	0-2	0-1	1-2	1-4-5	4	0	1	1	1	1
at Ole Miss	22	3-7	0-1	3-4	3-3-6	2	2	0	0	0	9
Mississippi St.	29	0-0	0-0	2-2	0-3-3	2	1	2	0	0	2
vs. Alabama	DNP										
vs. Miss. State	DNP										

(Sophomore - 20	18-19)										
Opponent	Min	FG-A	3PT-A	FT-A	O-D-T	PF	Α	TO	BS	ST	PTS
Alabama State	24	1-4	1-3	4-4	3-4-7	3	2	3	3	2	7
Southern	24	2-4	0-1	1-2	0-5-5	0	3	1	2	3	5
Virginia	26	1-5	0-2	0-0	6-1-7	3	0	3	0	1	2
Hight Point	24	2-4	1-1	1-4	3-6-9	2	0	1	3	1	6
vs. USF	22	3-7	2-5	2-2	1-1-2	1	0	1	0	0	10
vs. UCLA	35	1-4	0-0	0-0	1-2-3	3	1	2	1	2	2
vs. UNC	28	0-4	0-1	0-0	3-2-5	3	1	1	0	1	0
Morehead St.	16	1-1	0-0	0-0	0-1-1	1	0	1	1	1	2
Rhode Island	22	1-5	0-3	0-0	2-5-7	0	1	2	0	3	2
at Louisville	32	2-8	1-4	0-0	5-3-8	4	0	1	1	0	5
MTSU	27	6-10	1-2	0-1	0-3-3	1	2	0	5	1	13
W. Carolina	17	3-7	0-1	0-0	2-3-5	0	1	2	1	1	6
Murray St.	22	0-3	0-1	1-2	0-4-4	0	3	2	0	3	1
Sacred Heart	23	4-8	0-1	1-2	2-3-5	4	0	2	0	0	9
Vanderbilt	26	4-7	1-2	0-0	0-3-3	2	1	2	0	0	9
at Miss. St.	18	2-2	1-1	0-0	3-1-4	4	0	2	1	1	5
at Tennessee	27	0-4	0-3	0-0	4-1-5	1	2	2	0	1	0
Ole Miss	30	3-10	0-0	0-2	2-6-8	2	1	3	3	0	6
at LSU	30	2-5	1-3	1-2	0-5-5	3	3	1	1	3	6
Missouri	24	1-3	0-2	1-2	2-1-3	4	1	0	1	1	3
at Texas A&M	32	4-8	0-2	1-1	5-2-7	2	1	0	1	0	9
S. Carolina	27	3-5	0-1	0-0	5-5-10	2	0	0	1	0	6
Florida	12	1-4	0-1	0-0	2-2-4	4	1	1	0	2	2
at Auburn	26	1-3	1-1	2-2	2-6-8	4	2	3	0	1	5
at Alabama	25	0-4	0-2	2-2	2-1-3	2	1	2	1	2	2
Arkansas	27	1-9	0-3	0-2	3-3-6	0	1	1	1	1	2
at S. Carolina	23	2-4	1-2	0-0	1-2-3	0	2	0	0	1	5
LSU	27	0-3	0-2	0-0	0-5-5	2	0	1	0	0	0
Texas A&M	29	1-6	0-3	1-2	1-1-2	3	1	0	1	1	3
at Georgia	DNP										
vs. Missouri	DNP										
vs. Princeton	11	0-3	0-0	0-0	0-0-0	1	1	0	0	0	0

(Junior - 2019-20)											
Opponent	Min	FG-A	3PT-A	FT-A	O-D-T	PF	Α	то	BS	ST	PTS
Mount St. Mary's	27	3-6	0-1	0-0	4-3-7	0	1	1	3	0	6
at MTSU	34	1-5	0-2	0-0	1-5-6	2	4	1	4	1	2
Stetson	32	3-8	1-3	3-4	4-6-10	0	4	0	2	0	10
at Virginia	23	2-5	1-2	0-0	1-2-3	2	0	1	0	2	5
Morehead St.	21	3-4	0-0	0-0	1-1-2	1	0	0	4	1	6
Grambling St.	30	4-8	0-2	1-2	2-4-6	1	2	4	4	3	9
Austin Peay	28	5-7	0-2	2-5	1-3-4	2	2	3	0	1	12
Charlotte	23	3-5	1-2	0-0	0-2-2	0	1	2	0	1	7
Samford	26	3-5	1-2	0-0	1-2-3	1	3	2	2	1	7
Winthrop	24	1-5	0-1	2-3	4-1-5	3	1	0	4	3	4
Louisville	34	3-5	3-4	0-0	0-1-1	1	0	0	1	1	9
at Cal	30	1-4	0-2	0-0	0-5-5	1	1	4	0	1	7
at S. Carolina	36	3-5	1-2	0-0	5-1-6	4	1	2	0	0	
Tennessee	27	3-4	2-2	0-0	3-1-4	4	1	1	1	1	8
at Alabama	DNP										
at Florida	DNP										
Texas A&M	DNP										
at LSU	DNP										
Auburn	29	6-6	1-1	0-0	2-6-8	1	1	3	1	1	13
at Missouri	30	0-4	0-2	1-2	1-5-6	4	1	2	0	0	1
Florida	24	3-5	1-3	1-2	3-1-4	4	1	3	1	1	8
Alabama	33	4-8	1-4	0-2	3-3-6	2	2	1	5	0	9
at Arkansas	31	1-3	1-2	0-0	1-3-4	3	0	0	4	1	3
Miss. State	31	0-1	0-0	0-0	1-1-2	1	4	0	1	0	0
at Ole Miss	23	1-3	1-1	0-0	3-3-6	2	2	0	0	0	3
S. Carolina	38	3-7	3-7	0-0	0-4-4	2	0	0	2	1	9
Georgia	25	3-6	2-3	0-0	2-1-3	1	1	1	1	0	8
at Vandy											

18 0-3 0-2 0-0 2-3-5 1 2 0 1

at NC State





@deasiamerrill



@deasia_merrill



DEASIA MERRILL

#11 • FORWARD • FR • 6-1

VILLA RICA, GA./VILLA RICA HS

GENERAL

A skilled and physical inside player that should provide immediate depth at forward ... Coaching staff loves her versatility and ability to score all over the floor ... Picked Kentucky over Duke, Pittsburgh, Miami (Fla.), NC State, Rutgers, St. John's, Virginia, Ole Miss and Georgia Tech

2019-20 (FRESHMAN)

Will miss the 2019-20 season after sustaining a torn ACL during preseason practice.

HIGH SCHOOL

Is a four-star prospect according to ESPN.com, ProspectsNation.com and All-Star Girls Report ... ESPN.com ranks her as the 66th best player in the 2019 class and the eighth best at the forward position ... ESPN.com evaluated her as a "strong front court prospect that rebounds, handles and passes in transition; offensive game stretches the defense to the arc; hands that can catch and finish plays in traffic; agile stretch-4 performer with deceptive quickness on the perimeter and physical in the paint; rebounds and attacks coast-to-coast in up-tempo game; deep range threat complemented by dribble-drive attack; exploits mismatches" ... Has been a star at Villa Rica High School under Tammy Norred as a three-time Atlanta Journal Constitution First-Team All-State selection while she was honorable mention in 2016 ... Earned Class 5A Player of the Year honors as a senior averaging 25.6 points per game with 15.4 rebounds per game, 6.3 assists per game, 4.2 blocks per game and 5.2 steals per game ... Averaged 16.2 points and 10.5 rebounds per game as a junior adding 3.4 assists and 2.7 steals per game ... Shined her sophomore season with 22.8 points, 10.4 rebounds, 5.8 assists and 1.8 steals per game ... Busted onto the scene with a dominating freshman season, averaging 25.8 points, 13.0 rebounds, 3.1 assists and 1.8 steals per game ... Was named the Georgia AAAAA Regional Player of the Year three times ... Helped guide Villa Rica to the GHSA Girls State Final Four her junior and senior years while the team made state tournament appearances her freshman and sophomore seasons.

PERSONAL

Place of Birth: Carrollton, Ga. ... Parent(s): Cornelius and Veronica Merrill ... Siblings: Dessiah and Ladarius Merrill ... Major: Undeclared/Exploratory Studies in AS ... Shooting Hand: Right

CAREER HIGHS	
POINTS: -	_
FGM:	_
FGA:	_
FTM:	_
FTA:	_
<u>3FGM: -</u>	_
3FGA: -	_
O-REBOUNDS:	_
D-REBOUNDS:	_
TOTAL REBOUNDS:	_
ASSISTS:	_
BLOCKS:	_
STEALS: -	_
MINUTES: -	<u>.</u>

SEASON HIGHS
POINTS: -
FGM:
<u>FGA:</u> -
FTM: -
FTA:
<u>3FGM: -</u>
<u>3FGA: -</u>
O-REBOUNDS: -
D-REBOUNDS: -
TOTAL REBOUNDS: -
ASSISTS: -
BLOCKS: -
STEALS: -
MINUTES: -

	CAREER STATS															
Year	GP-GS	MIN	FG-FGA	PCT	3FG-FGA	PCT	FT-FTA	PCT	OFF-DEF	TOT-AVG	PF-FO	Α	то	BLK	ST	PTS-AVG
2019-2	0						D	NP - Inju	ry							
TOTAL																



GAME-BY-GAME STATS

(Freshman - 2019-	-20)										
Opponent	Min	FG-A	3PT-A	FT-A	O-D-T	PF	Α	то	BS	ST	PTS
Mount St. Mary's	DNP										
at MTSU	DNP										
Stetson	DNP										
at Virginia	DNP										
Morehead St.	DNP										
Grambling St.	DNP										
Austin Peay	DNP										
Charlotte	DNP										
Samford	DNP										
Winthrop	DNP										
Louisville	DNP										
at Cal	DNP										
at S. Carolina	DNP										
Tennessee	DNP										
at Alabama	DNP										
at Florida	DNP										
Texas A&M	DNP										
at LSU	DNP										
Auburn	DNP										
at Missouri	DNP										
Florida	DNP										
Alabama	DNP										
at Arkansas	DNP										
Miss. State	DNP										
at Ole Miss	DNP										
S. Carolina	DNP										
Georgia	DNP										
at Vandy											

EXTRA STATS ...

	19-20	Career		19-20	Career
Scored 10+ Points	-	-	3+ Assists	-	-
Scored 15+ Points	-	-	2+ Steals	-	-
Scored 20+ Points	-	-	Led UK in Scoring	-	-
Scored 25+ Points	-	-	Led UK in Rebounds	-	-
Made 3+ 3FG	-	-	Led UK in Assists	-	-
Double-figure Rebs	-	-	Led UK in Steals	-	-
Double-doubles	-	-	Led UK in Blocks	-	-





@aboogie_nohoodi



@RiP_MoneyDart



AMANDA PASCHAL

#12 • GUARD • RS-SR • 5-7

BROOKLYN, N.Y./CHIPLEY HS/GULF STATE COLLEGE

GENERAL

Experienced player that won a junior college national championship ... Missed her second year of junior college with an injury ... Athletic guard that can create for herself and her teammates ... Strong finisher in traffic around the rim ... Hardnosed, tough guard that is strong on both ends of the court ... Choose Kentucky over Wichita State ... Graduated in May of 2019.

SEC Academic Honor Roll (2019)

2019-20 (REDSHIRT SENIOR)

Led Kentucky in points scored for the first time in her career with 16 points at Middle Tennessee, added three assists and two steals...Dished out a career-high eight assists against Morehead State... Recorded a team-high five assists against Austin Peay, leading UK in assists four times this season... Scored 13 points at South Carolina and led UK with three steals... Scored 10 points at Alabama with all 10 points coming in the second quarter, went 4-of-6 FG and 2-of-3 3FG ... Career night against Missouri with 18 points, five rebounds and three assists going 8-of-14 from the field and 1-of-2 from 3.

2018-19 (REDSHIRT JUNIOR)

Played in all 33 of the team's games with six starts averaging 17.8 minutes per game ... Averaged 3.6 points and 2.3 rebounds per game with 45 assists and 26 steals ... Led UK in assists three times and rebounding twice ... Played 18 minutes vs. Southern, posting five points leading Kentucky with three steals ... Played 24 minutes in first game of Paradise Jam vs. USF with five points, three rebounds and career-high five assists, shot 12-of-13 from the line in the three-day span ... Played 20 minutes vs. WCU, scoring 11 points on 4-of-6 shooting, including 3-of-3 from the arc, a career-high 3-point makes ... Came out with a lot of energy vs. Florida, grabbed a career-high nine rebounds, scored six points on two 3s, logged a block, a steal and an assist ... Started vs. Princeton with six points, three rebounds and three assists in the NCAA Tournament.

	CAREER HIGHS
POINTS:	18 AT MISSOURI, 1/30/20
FGM:	8 AT MISSOURI, 1/30/20
FGA:	14 AT MISSOURI, 1/30/20
FTM:	5(3x) last at Middle Tennessee, 11/10/19
FTA:	7 vs. Mississippi State, 02/25/18
3FGM:	3 vs. WCU, 12/18/18
3FGA:	4(3x) last vs. Georgia, 2/27/20
O-REBOUNDS:	4(3x) LAST vs. Florida, 01/03/19
D-REBOUNDS:	6(2x) last vs. Florida, 2/2/20
TOTAL REBOUNDS:	9(2x) last vs. Austin Peay, 12/01/19
ASSISTS:	8 vs. Morehead, 11/21/19
BLOCKS:	1(5x) last vs. Louisville, 12/15/19
STEALS:	4 vs. Grambling State, 11/26/19
MINUTES:	36(3x) last vs. Missouri, 03/08/19

	SEASON HIGHS
POINTS:	18 AT MISSOURI, 1/30/20
FGM:	8 AT MISSOURI, 1/30/20
FGA:	14 AT MISSOURI, 1/30/20
FTM:	5 AT MIDDLE TENNESSEE, 11/10/19
FTA:	6 AT MIDDLE TENNESSEE, 11/10/19
3FGM:	2 at Alabama, 1/9/20
3FGA:	4(2x) last vs. Georgia, 2/27/20
O-REBOUNDS:	3 vs. Austin Peay, 12/01/19
D-REBOUNDS:	6(2x) last vs. Florida, 2/2/20
TOTAL REBOUNDS:	9 vs. Austin Peay, 12/01/19
ASSISTS:	8 vs. Morehead, 11/21/19
BLOCKS:	1(4x) last vs. Louisville, 12/15/19
STEALS:	4 vs. Grambling State, 11/26/19
MINUTES:	34(3x) last vs. Florida, 2/2/20

	CAREER STATS															
Year	GP-GS	MIN	FG-FGA	PCT	3FG-FGA	PCT	FT-FTA	PCT	OFF-DEF	TOT-AVG	PF-FO	Α	то	BLK	ST	PTS-AVG
2017-18	30-2	501-16.7	53-119	.445	7-23	.304	27-43	.628	29-34	63-2.1	20-0	40	23	0	11	140-4.7
2018-19	33-6	589-17.8	37-123	.301	7-24	.292	38-49	.776	30-45	75-2.3	36-0	45	39	2	26	119-3.6
2019-20	27-14	703-26.0	54-143	.378	12-32	.375	32-43	.744	23-59	82-3.0	52-0	75	34	4	32	152-5.6
TOTAL	90-22	1793-19.9	144-385	.374	26-79	.329	97-135	.719	82-138	220-2.4	108-0	160	96	6	69	411- 4.6

2017-18 (REDSHIRT SOPHOMORE)

Played in 30 of the team's 32 games with two starts ... Averaged 4.7 points per game, 2.1 rebounds per game and had 40 assists during the season ... Shot 44.5 percent from the field and 30.4 percent from long range during the year ... Score in double figures five times during the season ... Had three or more assists in four games and two or more steals in three games while leading UK in steals twice ... Made her first career start in the opening game of the SEC Tournament vs. Alabama with six points, three rebounds and two assists ... Provided important minutes on both ends of the court against Washington State, posting eight points with three assists and three rebounds ... Came in clutch off the bench in the win over Florida, adding 12 points, 10 of which were in the second half ... First player off the bench for the Wildcats vs. Ole Miss, adding six points, four assists ... Scored 11 points vs. Mississippi State in the quarterfinals of the SEC Tournament with two assists ... Really started to play good ball the last few weeks of the season with two or more assists in each of her last four games ... Also went 11-of-20 from the field during that stretch, including 3-of-4 from long range with 15 rebounds.

AT GULF COAST STATE COLLEGE

Shined at Gulf Coast State College, where she helped the Commodores to the 2016 National Junior College Athletic Association National Championship, 2016 Panhandle Conference Championship and 2016 Florida College System Activities Association/NJCAA State Championship ... Started all 33 games her first season at GCSC, which went 32-1 overall to achieve one of the best winning percentages in school history ... Averaged 11.2 points per game as a freshman, hitting at a .469 clip from the field and .267 clip from beyond the arc ... Also averaged 3.9 rebounds per game and 2.5 assists per game ... Scored in double-digits 20 times during the season, including a season-best 19 points in three games ... Shined down the stretch for GCSC, scoring in double-digits in five of the team's seven postseason games, adding six or more assists in two games ... Season best in assists came against Pensacola State with seven, while she had a season-best 10 rebounds against Tallahassee ... Injured her knee and missed her sophomore season at GCSC, which also won the 2017 NJCAA National Championship.

HIGH SCHOOL

Strong high school career at Chipley High School in Florida where she was a five-year starter, leading the Tigers to 20 or more wins every season ... Averaged 22.6 points, 8.7 rebounds, 5.2 assists and 4.5 steals per game as a senior ... Also averaged over 20 points per game, seven rebounds per game and five assists per game as a junior ... Helped Chipley advance to two class A state championship games ... Was named Class A All-State First Team her senior year by the Florida Association of High School Coaches ... Was named to her high school honor roll and was very active in community service.

PERSONAL

Place of Birth: Brooklyn, N.Y. ... Parent(s): Stacy Paschal-Bragman and Darwin Bragman ... Siblings: Three sisters, Kendra Paschal, Crystal Bragman and Kayla Bragman ... Major: Psychology ... Shooting Hand: Left

EXTRA STATS ... Career 19-20 19-20 Career Scored 10+ Points 4 11 2+ Steals 11 20 Scored 15+ Points 2 2 Led UK in Scoring 2 2 Scored 20+ Points Led UK in Rebounds 2 6 Double-figure Rebs Led UK in Assists 9 12 Made 3+ 3FG Led UK in Steals 4 7 1 Double-doubles Led UK in Blocks 2 4 3+ Assists 13 24

GAME-BY-GAME STATS

Opponent	Min	FG-A	3PT-A	FT-A	O-D-T	PF	Α	TO	BS	ST	PTS
Sacramento St.	17	1-2	0-1	3-4	0-0-0	0	2	0	0	0	5
Gardner-Webb	15	2-4	0-1	0-0	1-4-5	1	2	0	0	0	4
at Montana	8	0-2	0-1	0-0	0-1-1	1	1	1	0	0	0
at Washington St.	15	4-7	0-1	0-0	2-1-3	0	3	1	0	0	8
Morehead St.	20	5-8	0-1	1-3	1-1-2	0	2	0	0	0	11
Marshall	11	0-4	0-0	2-2	4-1-5	0	0	1	0	0	2
at Baylor	17	0-2	0-0	0-2	2-1-3	1	3	0	0	0	0
Tennessee Tech	15	1-2	0-0	1-2	1-1-2	1	2	2	0	0	3
Evansville	8	2-3	1-1	0-0	0-2-2	0	0	0	0	0	5
at FGCU	9	1-5	0-1	0-0	0-1-1	0	0	0	0	0	2
at Miami (Fla.)	20	1-3	0-1	2-2	1-1-2	3	1	0	0	1	4
Louisville	4	0-1	0-0	1-2	0-0-0	1	0	0	0	0	1
California	DNP										
at MSU	10	1-2	0-0	0-0	0-2-2	1	0	0	0	0	2
Tennessee	DNP										
at TAMU	3	0-1	0-0	0-0	0-0-0	0	0	1	0	0	0
Georgia	4	0-0	0-0	1-2	0-0-0	0	0	0	0	0	1
at Florida	21	5-8	2-3	0-0	0-0-0	1	1	1	0	2	12
at Vanderbilt	31	1-8	0-2	0-2	2-0-2	1	2	2	0	0	2
South Carolina	4	0-0	0-0	0-0	1-0-1	0	0	0	0	0	0
Alabama	10	1-1	0-0	0-0	1-0-1	0	2	0	0	0	2
at Arkansas	22	5-10	0-1	0-0	1-2-3	2	0	1	0	2	10
Auburn	28	2-4	0-2	1-1	1-2-3	0	2	2	0	1	5
LSU	26	4-6	1-2	1-3	2-2-4	1	4	1	0	1	10
at Missouri	13	1-3	0-1	0-0	1-0-1	0	0	0	0	1	2
at Mississippi St.	24	2-5	0-0	3-3	1-1-2	1	1	2	0	0	7
Arkansas	23	2-6	0-0	0-0	0-4-4	0	1	1	0	0	4
at South Carolina	18	1-2	0-0	0-0	0-0-0	0	1	1	0	1	2
at Ole Miss	21	1-4	0-0	4-4	4-1-5	1	4	1	0	2	6
Mississippi St.	22	3-6	0-0	5-7	2-1-3	1	2	2	0	0	11
vs. Alabama	26	2-4	1-2	1-2	1-2-3	3	2	1	0	0	6
vs. Miss. State	36	5-6	2-2	1-2	1-3-4	0	2	2	0	0	13

Opponent	Min	FG-A		FT-A	O-D-T	PF	Α	TO	BS	ST	PTS
Alabama State	19	2-5	0-1	3-5	3-2-5	1	3	0	0	1	7
Southern	18	1-1	0-0	3-4	0-1-1	1	4	0	0	3	5
Virginia	13	1-2	0-0	0-2	0-1-1	0	1	0	0	0	2
Hight Point	19	1-3	0-0	4-4	1-2-2	1	3	0	0	1	6
vs. USF	24	1-3	0-0	3-3	0-3-3	1	5	0	0	1	5
vs. UCLA	19	0-2	0-0	5-6	1-2-3	1	2	2	0	0	5
vs. UNC	22	0-4	0-0	4-4	0-0-0	0	1	2	0	1	4
Morehead St.	11	1-2	0-0	0-2	3-3-6	0	1	2	0	2	2
Rhode Island	21	1-3	0-0	2-2	2-1-3	1	1	3	0	0	4
at Louisville	17	2-5	0-1	0-0	0-0-0	1	1	0	0	0	4
MTSU	17	0-1	0-0	0-0	3-0-3	1	0	1	0	1	0
W. Carolina	20	4-6	3-3	0-0	2-2-4	0	3	1	0	0	11
Murray St.	19	2-5	0-1	0-0	1-1-2	1	1	0	1	1	4
Sacred Heart	16	0-3	0-0	2-2	0-0-0	1	0	0	0	0	2
Vanderbilt	16	2-4	0-0	0-0	0-0-0	1	0	1	0	0	4
at Miss. St.	19	2-5	0-0	1-2	1-1-2	0	2	2	0	0	5
at Tennessee	30	1-8	0-1	2-3	0-3-3	2	2	2	0	2	4
Ole Miss	20	0-5	0-2	0-0	0-3-3	3	1	1	0	0	0
at LSU	36	1-6	1-2	0-0	3-1-4	2	4	5	0	2	3
Missouri	3	0-0	0-0	0-0	0-0-0	0	0	1	0	0	0
at Texas A&M	2	0-2	0-0	0-0	0-0-0	1	0	1	0	0	0
S. Carolina	5	0-1	0-1	0-0	1-0-1	0	1	1	0	0	0
Florida	27	2-6	2-3	0-0	4-5-9	3	1	0	1	1	6
at Auburn	19	2-3	0-0	0-0	0-1-1	2	0	3	0	0	4
at Alabama	13	0-1	0-0	0-0	0-0-0	2	0	1	0	1	0
Arkansas	9	1-1	0-0	0-0	0-0-0	2	0	0	0	0	2
at S. Carolina	17	0-2	0-0	2-2	0-3-3	2	1	2	0	1	2
LSU	9	0-1	0-0	2-2	0-0-0	0	0	2	0	0	2
Texas A&M	17	2-5	0-1	2-3	1-3-4	0	3	1	0	0	6
at Georgia	22	3-8	1-1	1-1	0-3-3	1	2	2	0	1	8
vs. Missouri	36	2-11	0-4	0-0	1-1-2	4	1	3	0	3	4
vs. Princeton	19	2-5	0-1	2-2	1-2-3	1	0	0	0	3	6
at NC State	15	1-4	0-2	0-0	2-1-3	0	1	0	0	1	2

(RS-Senior - 2019-	20)										
Opponent	Min	FG-A	3PT-A	FT-A	O-D-T	PF	Α	TO	BS	ST	PTS
Mount St. Mary's	25	0-7	0-1	0-0	0-1-1	2	3	0	0	1	0
at MTSU	34	5-8	1-1	5-6	2-4-6	3	3	5	0	2	16
Stetson	24	3-9	0-0	0-0	1-0-1	2	4	1	0	2	6
at Virginia	31	0-5	0-2	0-0	2-3-5	3	2	5	0	0	0
Morehead St.	29	1-6	1-3	0-0	2-5-7	2	8	1	1	0	3
Grambling St.	20	0-1	0-1	0-0	1-0-1	1	1	2	0	4	0
Austin Peay	28	2-8	0-1	3-4	3-6-9	0	6	0	0	1	7
Charlotte	21	1-4	0-0	1-2	1-4-5	1	3	5	1	0	3
Samford	21	4-6	0-1	1-2	1-3-4	1	5	1	0	0	9
Winthrop	26	2-5	0-1	0-0	0-3-3	0	5	0	0	2	4
Louisville	17	0-2	0-0	0-0	1-1-2	1	2	1	1	1	0
at Cal	19	1-3	0-0	0-0	0-1-1	1	2	1	0	2	2
at S. Carolina	30	4-6	1-1	4-4	0-0-0	4	1	1	0	3	13
Tennessee	24	3-6	0-1	2-2	0-1-1	3	2	2	0	1	8
at Alabama	34	4-6	2-3	0-0	0-2-2	2	5	0	0	2	10
at Florida	22	1-7	1-4	3-4	1-1-2	2	0	0	0	2	6
Texas A&M	23	1-2	0-0	2-2	2-0-2	0	3	0	0	2	4
at LSU	27	1-2	0-0	3-4	0-2-2	4	1	3	0	0	5
Auburn	23	2-4	1-1	0-0	0-0-0	0	3	2	0	0	5
at Missouri	37	8-14	1-2	1-2	1-4-5	3	3	2	0	0	18
Florida	34	1-2	0-0	2-5	2-6-8	3	2	2	0	3	4
Alabama	33	2-8	0-1	2-2	2-1-3	2	0	1	0	2	6
at Arkansas	18	1-2	1-1	2-2	0-0-0	3	0	0	0	0	5
Miss. State	18	1-4	1-1	0-0	0-1-1	3	0	1	0	0	3
at Ole Miss	23	3-5	1-2	0-0	0-3-3	1	6	0	0	1	7
S. Carolina	30	2-6	0-0	0-0	1-3-4	4	2	1	0	1	4
Georgia	17	1-5	1-4	1-2	0-4-4	1	1	2	0	0	4
at Vandy											





@Chazzthereal



@Chazzthereal



CHASITY PATTERSON

#15 • GUARD • JR • 5-5

HOUSTON, TEXAS/NORTH SHORE HS/TEXAS

GENERAL

The top ranked point guard in the class of 2017 according to ESPN.com and the Big 12 Preseason Freshman of the Year at Texas in 2017-18 ... Elite guard who can score multiple ways and also defend ... Fast and explosive on both ends of the court ... Will sit out the spring and fall semesters of 2019 and be eligible to compete for Kentucky after the fall semester next December ... Joined the team in December 2018 and practiced with the team in the spring of 2019

2019-20 (JUNIOR)

Saw her first career playing time for the Wildcats at Cal, coming off the bench to play 24 minutes, scoring nine points and leading the team with four steals... Scored 15 points at South Carolina and led UK with two assists and three steals... Scored 20 points at Florida, going 7-of-14 from the field and 3-of-7 from 3, also leading UK with four steals and two assists... Patterson scored 25 points against Florida at home and led UK with four steals... Scored 11 points against Alabama, adding four assists and three rebounds... Scored a career-best 32 points at Arkansas on 11-of-17 FG and 5-of-7 3FG, adding four rebounds... Scored 15 points vs. Mississippi State, going 6-of-11 from the field and 3-of-4 from the line ... Also had 15 points at Ole Miss with a career-best five assists and recorded her first block at Kentucky.

2018-19 (SOPHOMORE)

Played one game at Texas before transferring to Kentucky in January 2019.

AT TEXAS

Spent her freshman season at Texas, helping the Longhorns to the NCAA Tournament Sweet 16 by averaging 2.8 points in 7.6 minutes per game ... Played in one game during the 2018-19 season at Texas, scoring six points in nine minutes going 2-of-4 from the field and 1-of-2 from long range with two rebounds.

	CAREER HIGHS
POINTS:	32 at Arkansas, 2/9/20
FGM:	11 AT ARKANSAS, 2/9/20
FGA:	19 vs. Florida, 2/2/20
FTM:	6 vs. Florida, 2/2/20
FTA:	8 vs. Florida, 2/2/20
3FGM:	5 AT ARKANSAS, 2/9/20
3FGA:	8 vs. Alabama, 2/6/20
O-REBOUNDS:	3 AT FLORIDA, 1/12/20
D-REBOUNDS:	5 vs. Northwestern State, 12/13/17
TOTAL REBOUNDS:	5(2x) last at Florida, 1/12/20
ASSISTS:	5 vs. Georgia, 2/27/20
BLOCKS:	1(4x) LAST AT OLE MISS, 2/20/20
STEALS:	4(3x) vs. Florida, 2/2/20
MINUTES:	29 vs. Florida, 2/2/20

SEAS	ON HIGHS
POINTS:	32 AT ARKANSAS, 2/9/20
FGM:	11 AT ARKANSAS, 2/9/20
FGA:	19 vs. Florida, 2/2/20
FTM:	6 vs. Florida, 2/2/20
FTA:	8 vs. Florida, 2/2/20
3FGM:	5 at Arkansas, 2/9/20
3FGA:	8 vs. Alabama, 2/6/20
O-REBOUNDS:	3 AT FLORIDA, 1/12/20
D-REBOUNDS:	3(3x) last at Arkansas, 2/9/20
TOTAL REBOUNDS:	5 AT FLORIDA, 1/12/20
ASSISTS:	5 vs. Georgia, 2/27/20
BLOCKS:	1 AT OLE MISS, 2/20/20
STEALS:	4(3x) vs. Florida, 2/2/20
MINUTES:	29 vs. Florida, 2/2/20

							CARE	ER S	STATS							
Year	GP-GS	MIN	FG-FGA	PCT	3FG-FGA	PCT	FT-FTA	PCT	OFF-DEF	TOT-AVG	PF-FO	Α	то	BLK	ST	PTS-AVG
*2017-1	8 24-0	182-7.6	25-61	.410	6-27	.222	11-17	.647	2-26	28-1.2	19-0	15	14	3	5	67-2.8
*2018-1	9 1-0	9-9.0	2-4	.500	1-2	.500	1-2	.500	0-2	2-2.0	0-0	1	0	0	1	6-6.0
2019-20	16-0	320-20.0	67-153	.438	19-66	.288	32-39	.821	10-26	36-2.3	31-0	27	28	1	22	185-11.6
TOTAL	41-0	511-12.5	94-218	.431	26-95	.274	44-58	.759	12-54	66-1.6	50-0	43	42	4	28	258-6.3
* at Tex	as															

HIGH SCHOOL

Had an incredible high school career at North Shore High School in Houston where she finished as the school's all-time leading scorer with 3,177 points ... Participated in the 2017 McDonald's All-American Game and won the 3-point shooting contest at the event ... Was ranked as the top point guard and the fourth-best player overall in the 2017 class according to ESPN.com after averaging 28.7 points per game, 6.1 rebounds per game and 4.9 assists per game as a senior ... Her senior season was full of honors as she was named a Naismith Trophy Second-Team All-American, a WBCA Coaches All-American and a semifinalist for the Naismith High School Player of the Year award ... As a junior in 2015-16, Patterson averaged 24.5 points per game, 5.4 steals per game and 4.8 assists per game ... On top of being a Texas Association of Basketball Coaches All-State selection, she was the District 21-6A Most Valuable Player and was tabbed to the all-tournament team of the state tournament ... Led her team to the state semifinals with a 36-2 overall record as a junior. In a game against West Brook her junior season, she recorded a triple-double with 24 points, 12 assists and 11 steals.

PERSONAL

Place of Birth: Houston, Texas ... Parent(s): Greg and Sonya Patterson ... Siblings: Two sisters - Destiny and Makayla; Destiny played volleyball at the University of Houston. ... Major: Media arts and studies ... Shooting Hand: Right

GAME-BY-GAME STATS

Opponent	Min	FG-A	3PT-A	FT-A	O-D-T	PF	Α	TO	BS	ST	PTS
Stetson	12	0-7	0-3	0-2	1-3-4	3	0	3	1	1	0
McNeese State	15	3-7	0-2	0-0	0-3-3	3	4	0	0	0	6
UTSA	11	5-7	1-1	2-4	0-1-1	0	2	0	0	0	13
vs. LSU	DNP										
vs WASHINGTON	11	2-3	0-1	2-2	0-2-2	0	2	0	0	0	6
Louisiana Tech	10	2-2	1-1	0-0	0-1-1	1	2	2	1	1	5
at Georgia	2	0-0	0-0	0-0	0-1-1	0	0	0	0	0	0
at Tennessee	DNP										
Northwestern Stat	e 18	2-5	1-4	3-4	0-5-5	2	0	0	1	1	8
Florida State	DNP										
at Oklahoma	2	0-0	0-0	0-0	0-0-0	0	1	0	0	1	0
West Virginia	6	1-4	0-2	1-1	0-0-0	0	0	0	0	0	3
Oklahoma State	DNP										
at Kansas State	4	0-1	0-1	0-0	0-1-1	0	0	2	0	0	0
at TCU	DNP										
Kansas	11	1-5	0-3	0-0	0-1-1	1	0	0	0	0	2
UCONN	DNP										
at Texas Tech	16	1-5	0-3	0-0	0-3-3	2	1	2	0	0	2
at Baylor	DNP										
Iowa State	DNP										
at Kansas	DNP										
TCU	3	0-0	0-0	1-2	0-0-0	1	0	0	0	0	1
at West Virgina	DNP										
Kansas State	4	0-0	0-0	0-0	0-0-0	0	0	0	0	1	0
Texas Tech	13	3-4	1-2	0-0	0-0-0	1	0	2	0	0	7
at Oklahoma State	9	2-2	0-0	0-0	0-1-1	1	2	2	0	0	4
Baylor	4	0-0	0-0	0-0	0-0-0	2	0	0	0	0	0
at Iowa State	1	0-0	0-0	0-0	0-0-0	0	0	0	0	0	0
Oklahoma	2	0-1	0-1	0-0	0-0-0	1	0	0	0	0	0
vs Iowa State	6	1-2	1-1	0-0	0-0-0	0	1	0	0	0	3
vs West Virginia	4	0-1	0-1	2-2	0-0-0	0	0	0	0	0	2
Maine	16	2-5	1-1	0-0	1-4-5	1	0	1	0	0	5
Arizona State	2	0-0	0-0	0-0	0-0-0	0	0	0	0	0	0
vs UCLA	0	0-0	0-0	0-0	0-0-0	0	0	0	0	0	0

(Sophomore- 2018-19

 Opponent
 Min
 FG-A
 3PT-A
 FT-A
 O-D-T
 PF
 A
 TO
 BS
 ST PTS

 Duquesne
 9
 2-4
 1-2
 1-2
 0-2-2
 0
 1
 0
 0
 1
 6

Duquesne					0	_		_	_	_	
(Junior - 2019-20)											
Opponent	Min	FG-A	3PT-A	FT-A	O-D-T	PF	Α	то	BS	ST	PTS
Mount St. Mary's	DNP										
at MTSU	DNP										_
Stetson	DNP										_
at Virginia	DNP										_
Morehead St.	DNP										_
Grambling St.	DNP										_
Austin Peay	DNP										_
Charlotte	DNP										_
Samford	DNP										_
Winthrop	DNP										_
Louisville	DNP										_
at Cal	24	3-11	1-5	2-2	1-3-4	2	0	3	0	4	9
at S. Carolina	25	5-12	1-5	4-4	0-1-1	1	2	1	0	3	15
Tennessee	9	1-3	1-2	0-0	0-1-1	1	0	1	0	1	3
at Alabama	6	2-3	2-2	0-0	1-1-2	4	0	0	0	0	6
at Florida	28	7-14	3-7	3-4	3-2-5	1	2	0	0	4	20
Texas A&M	20	3-8	1-4	2-2	0-2-2	0	1	3	0	0	9
at LSU	26	1-6	0-2	2-4	0-2-2	3	2	2	0	2	4
Auburn	15	3-7	1-4	0-0	0-2-2	2	1	4	0	2	7
at Missouri	20	5-9	0-2	2-2	0-2-2	4	1	2	0	1	12
Florida	29	9-19	1-7	6-8	0-0-0	4	2	3	0	4	25
Alabama	24	5-13	1-8	0-0	0-3-3	1	4	1	0	0	11
at Arkansas	26	11-18	5-7	5-5	1-3-4	4	1	1	0	1	32
Miss. State	18	6-11	0-2	3-4	1-2-3	1	1	2	0	0	15
at Ole Miss	17	5-12	2-6	3-4	1-2-3	2	5	1	1	0	15
S. Carolina	7	0-1	0-1	0-0	1-0-1	0	0	2	0	0	0
Georgia	16	1-6	0-2	0-0	1-0-1	1	5	2	0	0	2
at Vandy											

EXTRA STATS ... 19-20 Career 19-20

	19-20	Career	19-20	Career	
Scored 10+ Points	8	9	3+ Assists	3	4
Scored 15+ Points	6	6	2+ Steals	6	6
Scored 20+ Points	3	3	Led UK in Scoring	2	2
Scored 25+ Points	2	2	Led UK in Rebounds	1	1
Scored 30+ Points	1	1	Led UK in Assists	5	5
Double-figure Rebs	-	-	Led UK in Steals	4	4
Made 3+ 3FG	2	2	Led UK in Blocks	1	1
Double-doubles	-	-			





@kyr.23



@kameron_roach



KAMERON ROACH

#23 • GUARD • JR • 5-6

HOPKINS, S.C./LOWER RICHLAND HS

GENERAL

Physical guard that has great court vision and a skilled passer ... Missed her senior year of high school with an injury, but performed well during summer conditioning and workouts ... Tore her Achilles towards the end of 2018-19 ... Choose Kentucky over Clemson, UNC Charlotte, Furman and South Carolina.

SEC Academic Honor Roll (2018, 2019)

2019-20 (JUNIOR)

Still recovering from an injury sustained at the end of 2019, but slowly getting back to full speed.

2018-19 (SOPHOMORE)

Played in 13 games averaging 4.2 minutes per game ... Saw six minutes in the season opener vs. Alabama State with three steals, four rebounds and reported her first 3 in a game ... Played five minutes vs. Southern, recorded two points on her only attempt and added a rebound ... Recorded seven minutes vs. High Point, tallied one rebound, one assist and one steal ... Saw eight minutes vs. Morehead State and charted three rebounds ... Played seven minutes vs. WCU, scored two points, charted one rebound and an assist.

2017-18 (FRESHMAN)

Played in 15 games during the season averaging 7.3 minutes per game ... Saw a season-high 16 minutes against Sacramento State with three assists, one steal and six points going 4-of-4 from the charity stripe ... Had four points on 2-of-2 shooting and added two defensive boards in nine minutes vs. Gardner-Webb. ... Also had four points against Evansville and Miami (Fla.).

HIGH SCHOOL

A four-year letterwinner and two-year starter for Lower Richland High School under head coach Deborah Wardlaw, helping the Diamond Hornets to a 26-0 record in 2012-13 and a regional and state championship ... Averaged over 10 points with 2.2 rebounds, 2.9 assists, and 2.9 steals per game as a junior, helping the team to the state playoffs where she scored 16 points in the

	CAREER HIGHS
POINTS:	6 vs. Sacramento St., 11/10/17
FGM:	2(3x) last at Miami, 12/10/17
FGA:	6(2x) last vs. Alabama St., 11/07/18
FTM:	4 vs. Sacramento St., 11/10/17
FTA:	4 vs. Sacramento St., 11/10/17
3FGM:	1 vs. Alabama St., 11/07/18
3FGA:	2(2x) last vs. Alabama St., 11/07/18
O-REBOUNDS:	2 vs. Alabama St., 11/07/18
D-REBOUNDS:	2(3x) last vs. Alabama St., 11/07/18
TOTAL REBOUNDS:	4 vs. Alabama St., 11/07/18
ASSISTS:	3 vs. Sacramento St., 11/10/17
BLOCKS:	1 vs. Sacramento St., 11/10/17
STEALS:	3 vs. Alabama St., 11/07/18
MINUTES:	16 vs. Sacramento St., 11/10/17

SEASON HIGHS	
POINTS:	_
FGM:	_
FGA:	_
FTM:	_
FTA:	
3FGM:	_
<u>3FGA:</u> -	_
O-REBOUNDS:	_
D-Rebounds:	_
TOTAL REBOUNDS:	_
ASSISTS:	_
BLOCKS:	_
STEALS:	_
MINUTES:	_

							CARE	ER S	STATS							
Year	GP-GS	MIN	FG-FGA	PCT	3FG-FGA	PCT	FT-FTA	PCT	OFF-DEF	TOT-AVG	PF-FO	Α	то	BLK	ST	PTS-AVG
2017-18	15-0	109-7.3	10-26	.385	0-4	.000	4-4	1.000	1-6	7-0.5	13-0	4	15	1	3	24-1.6
2018-19	13-0	54-4.2	4-19	.211	1-2	.500	1-2	.500	5-5	10-0.8	8-0	5	7	0	5	10-0.8
2019-20	0-0	0-0	0-0	.000	0-0	.000	0-0	.000	0-0	0-0	0-0	0	0	0	0	0-0
TOTAL	28-0	163-5.8	14-45	.311	1-6	.167	5-6	.833	6-11	17-0.6	21-0	9	22	1	8	34-1.2

team's first-round win ... Had 11.5 points, 2.2 rebounds, 3.7 assists and 2.1 steals per game as a sophomore, earning South Carolina Basketball Coaches Association All-State and All-Region honors ... Strong shooter that hit 41 percent from the field as a sophomore and 45 percent from the field as a junior ... Also played for Lower Richland's varsity team as a freshman and eighth grader, averaging 6.4 points, 2.5 steals and 2.3 assists per game as a freshman and 4.3 points, 1.6 steals and 1.6 assists per game as an eighth grader ... Named a 2017 McDonald's All-America nominee ... Was a four-star prospect according to ProspectsNation.com and three-star guard by ESPN.com ... Tabbed as the 87th best prospect overall and 22nd best guard in the class by ProspectsNation.com and the 23rd best guard by ESPN.com ... Played on the AAU circuit for Arne Morris and the Carolina Flames ... Participated in 2016 USA Basketball Women's U17 World Championship Team Trials ... Also played tennis and ran track in high school ... Very active outside of sports as a member of the student council, Fellowship of Christian Athletes, National Honor Society, National Technical Honor Society and Future Business Leaders of America ... Was tabbed a high school scholar and Urban League academic honoree ... Won her high school poetry contest in honor of Black History Month.

PERSONAL

Place of Birth: Hopkins, S.C. ... Parent(s): Kendrick Roach, Sr. and Yolande Roach ... Siblings: One brother, Kendrick Roach, Jr. ... Major: Kinesiology and Health Promotion ... Shooting Hand: Right ... Father, Kendrick, ran track at Clemson and brother, Kendrick, Jr., played football at Charleston Southern.

EXTRA STATS ... 19-20 Career 19-20 Career Scored 10+ Points 2+ Steals Scored 15+ Points Led UK in Scoring Scored 20+ Points Led UK in Rebounds Made 3+ 3FG Led UK in Assists 1 Double-figure Rebs Led UK in Steals 1 Double-doubles Led UK in Blocks 3+ Assists

GAME-BY-GAME STATS

									-		
(Freshman - 2017	-18)										
Opponent	Min	FG-A	3PT-A	FT-A	O-D-T	PF	Α	то	BS	ST	РТ
Sacramento St.	16	1-5	0-0	4-4	1-1-2	0	3	2	1	1	
Gardner-Webb	9	2-2	0-0	0-0	0-2-2	1	0	2	0	0	
at Montana	4	0-0	0-0	0-0	0-0-0	1	0	0	0	0	
at Washington St.	DNP										
Morehead St.	14	1-3	0-0	0-0	0-0-0	2	0	1	0	0	
Marshall	6	0-0	0-0	0-0	0-1-1	0	1	0	0	0	
at Baylor	DNP										
Tennessee Tech	14	1-6	0-2	0-0	0-2-2	3	0	1	0	1	
Evansville	11	2-3	0-0	0-0	0-0-0	2	0	0	0	1	
at FGCU	DNP										
at Miami (Fla.)	15	2-4	0-1	0-0	0-0-0	0	0	4	0	0	
Louisville	DNP										
California	8	0-1	0-0	0-0	0-0-0	1	0	0	0	0	
at MTSU	1	0-0	0-0	0-0	0-0-0	1	0	0	0	0	
Tennessee	DNP										
at TAMU	DNP										
Georgia	DNP										
at Florida	DNP										
at Vanderbilt	4	1-1	0-0	0-0	0-0-0	0	0	2	0	0	
South Carolina	DNP										
Alabama	2	0-0	0-0	0-0	0-0-0	0	0	0	0	0	
at Arkansas	DNP										
Auburn	2	0-0	0-0	0-0	0-0-0	1	0	1	0	0	
LSU	DNP										
at Missouri	DNP										
at Mississippi St.	DNP										
Arkansas	2	0-0	0-0	0-0	0-0-0	1	0	0	0	0	
at South Carolina	DNP										
at Ole Miss	DNP										
Mississippi St.	1	0-0	0-0	0-0	0-0-0	0	0	1	0	0	
vs. Alabama	DNP										
vs. Miss. State	DNP										Ξ
(Sophomore - 201			207.4	FT 4		25			20		
Opponent	Min	ru-A	3PT-A	rI-A	O-D-T	PF	А	10	BS	ST	٢

(Sophomore - 201	18-19)										
Opponent	Min	FG-A	3PT-A	FT-A	O-D-T	PF	Α	TO	BS	ST	PTS
Alabama State	6	1-6	1-2	1-2	2-2-4	1	1	1	0	3	4
Southern	5	1-1	0-0	0-0	0-1-1	0	0	0	0	0	2
Virginia	DNP										
Hight Point	7	0-1	0-0	0-0	0-1-1	3	1	0	0	1	0
vs. USF	2	0-0	0-0	0-0	0-0-0	0	0	0	0	0	0
vs. UCLA	DNP										
vs. UNC	DNP										
Morehead St.	8	0-3	0-0	0-0	1-0-1	1	0	3	0	0	0
Rhode Island	3	0-1	0-0	0-0	1-0-1	0	0	0	0	0	0
at Louisville	DNP										
MTSU	1	0-0	0-0	0-0	0-0-0	1	0	0	0	0	0
W. Carolina	7	1-3	0-0	0-0	0-1-1	1	1	1	0	0	2
Murray St.	4	0-1	0-0	0-0	0-0-0	0	0	1	0	1	0
Sacred Heart	2	0-0	0-0	0-0	0-0-0	0	0	0	0	0	0
Vanderbilt	2	0-1	0-0	0-0	1-0-1	0	0	1	0	0	0
at Miss. St.	DNP										
at Tennessee	DNP										
Ole Miss	5	0-1	0-0	0-0	0-0-0	0	2	0	0	0	0
at LSU	2	1-1	0-0	0-0	0-0-0	1	0	0	0	0	2
Missouri	DNP										
at Texas A&M	DNP										
S. Carolina	DNP										
Florida	DNP										
at Auburn	DNP										
at Alabama	DNP										
Arkansas	DNP										
at S. Carolina	DNP										
LSU	DNP										
Texas A&M	DNP										
at Georgia	DNP										
vs. Missouri	DNP										
vs. Princeton	DNP										

(Junior - 2019-20)										
Opponent	Min	FG-A	3PT-A	FT-A	O-D-T	PF	Α	TO	BS	ST PTS
Mount St. Mary's	DNP									
at MTSU	DNP									
Stetson	DNP									
at Virginia	DNP									
Morehead St.	DNP									
Grambling St.	DNP									
Austin Peay	DNP									
Charlotte	DNP									
Samford	DNP									
Winthrop	DNP									
Louisville	DNP									
at Cal	DNP									
at S. Carolina	DNP									
Tennessee	DNP									
at Alabama	DNP									
at Florida	DNP									
Texas A&M	DNP									
at LSU	DNP									
Auburn	DNP									
at Missouri	DNP									
Florida	DNP									
Alabama	DNP									
at Arkansas	DNP									
Miss. State	DNP									
at Ole Miss	DNP									
S. Carolina	DNP									
Georgia	DNP									
at Vandy										

at NC State

DNP





@jkr_



@jaida_roper



JAIDA ROPER

#32 • GUARD • SR • 5-6

MEMPHIS, TENN./HOUSTON HS

GENERAL

Very athletic and fast guard who contributed right away in her first year on campus ... Loves to push the tempo and play in transition ... Always looking for the open teammate, but can score as well ... Incredible interior passer ... One of the more vocal players on the team that is a big/fun personality in the locker room.

SEC Academic Honor Roll (2017, 2018, 2019)

2019-20 (SENIOR)

In season opener against Mount St. Mary's, scored 13 points going 3-of-3 from the field, 1-of-1 from the 3 and 6-of-8 from the line... Recorded a career-high eight assists against Stetson, including tying a career-high four steals... Scored 10 points against Grambling State, adding seven assists and three steals... Posted 10 points against Austin Peay, dishing out four assists... Led the team with seven assists against Samford... Led UK in points for the first time in her career against Winthrop, doubling her career high to score 30 points on 12-of-13 FG, including 3-of-4 3FG, which is the third-best FG percentage by a player in a single game in program history, added four assists and two steals... Scored 15 points against Florida, adding five rebounds... Scored 10 points against Alabama, with a team-best five assists and two steals... Recorded 14 points vs. Mississippi State on 7-of-8 from the line, adding five assists ... Six assists at Ole Miss, scoring 10 points and going 4-of-4 from the free-throw line... Roper scored 14 points vs. Georgia, going 11-of-11 from the stripe and one from long range, while also leading UK with five rebounds and adding five assists.

2018-19 (JUNIOR)

Played in all 33 of the team's games with two starts averaging 20.8 minutes per game ... Averaged 6.8 points per game finishing second on the team with 77 assists ... Also added 27 steals and 1.9 rebounds per game ... Hit 39.7 percent from the field, 34.6 percent from long range and 83.1 percent from the free-throw line ... Scored 10 or more points in eight games with one 15+ point performance ... Had three or more assists in 11 games and two or steals in six games ... Led UK in assists nine times during the year ... Hit at least one three in 20 of her 33 games played and had at least one assist in 29 games ... Led Kentucky in assists with six in season opener vs. Alabama State, scoring eight points with four steals in 22 minutes ... Played 24 minutes vs.

	CAREER HIGHS
POINTS:	30 vs. Winthrop, 12/11/19
FGM:	12 vs. Winthrop, 12/11/19
FGA:	13(2x) vs. Florida, 2/2/20
FTM:	11 vs. Georgia, 2/27/20
FTA:	11 vs. Georgia, 2/27/20
3FGM:	3(3x) LAST VS. WINTHROP, 12/11/19
3FGA:	5(2x) last vs. Grambling State, 11/26/19
O-REBOUNDS:	3(4x) LAST VS. AUBURN, 1/27/20
D-REBOUNDS:	6 vs. Samford, 12/08/19
TOTAL REBOUNDS:	6(2x) last vs. Samford, 12/08/19
ASSISTS:	8 vs. Stetson, 11/13/19
Вьоскя:	2 vs. Marshall, 11/26/17
STEALS:	4(3x) last vs. Stetson, 11/13/19
MINUTES:	36 vs. Florida, 2/2/20

51	EASON HIGHS
POINTS:	30 vs. Winthrop, 12/11/19
FGM:	12 vs. Winthrop, 12/11/19
FGA:	13(2x) last vs. Florida, 2/2/20
FTM:	11 vs. Georgia, 2/27/20
FTA:	11 vs. Georgia, 2/27/20
3FGM:	3 vs. Winthrop, 12/11/19
3FGA:	5 vs. Grambling State, 11/26/19
O-REBOUNDS:	3(2x) LAST VS. AUBURN, 1/27/20
D-REBOUNDS:	6 vs. Samford, 12/08/19
TOTAL REBOUNDS:	6 vs. Samford, 12/08/19
Assists:	8 vs. Stetson, 11/13/19
BLOCKS:	<u>-</u>
STEALS:	4 vs. Stetson, 11/13/19
MINUTES:	36 vs. Florida, 2/2/20

							CARE	ER S	STATS							
Year	GP-GS	MIN	FG-FGA	PCT	3FG-FGA	PCT	FT-FTA	PCT	OFF-DEF	TOT-AVG	PF-FO	Α	то	BLK	ST	PTS-AVG
2016-17	32-2	385-12.0	28-88	.318	10-32	.313	17-21	.810	11-18	29-0.9	35-0	39	29	1	12	83-2.6
2017-18	30-2	538-17.9	49-135	.363	15-41	.366	33-50	.660	10-45	55-1.8	49-1	57	46	7	16	146-4.9
2018-19	33-2	685-20.8	69-174	.397	27-78	.346	59-71	.831	20-42	62-1.9	58-1	77	42	1	27	224-6.8
2019-20	27-16	685-25.4	67-169	.396	18-54	.333	67-87	.770	23-49	72-2.7	50-2	95	46	0	30	219-8.1
TOTAL	122-22	2293-18.8	213-566	.376	70-205	.341	176-229	.769	64-154	218-1.8	192-4	268	163	9	85	672-5.5

USF in first game of Paradise Jam, scoring 13 points on 5-of-9 shooting with two 3s ... In second game of Paradise Jam vs. UCLA she went 3-of-4 from long range for nine points ... Shined vs. Murray State scoring a career-high 15 points on 5-of-8 shooting and led UK with six assists ... Played an instrumental role in win at Tennessee, scoring 10 points, including a 3 in the final minute to stretch Kentucky's lead by five ... Scored eight of Kentucky's last nine points in the game and led Wildcats with three assists ... Made her second start of the season at LSU, adding a valuable statline with 10 points, three assists, two steals and a rebound ... Huge minutes vs. Princeton in the NCAA Tournament playing 30 minutes with seven points, one 3, three rebounds, five assists and two steals.

2017-18 (SOPHOMORE)

Played in 30 games with two starts ... Averaged 17.9 minutes per game ... Posted 4.9 points per game and finished second on the team with 57 assists during the year ... Hit 36.6 percent from long range ... Scored 10 or more points in six games ... Led Kentucky in rebounding once with a career-high six rebounds at Florida ... Paced the Wildcats in assists seven times and in steals four times ... Set career highs during the season in points scored, field-goals made, free-throws made, 3-pointers made, offensive rebounds, defensive rebounds, total rebounds, assists, blocks, steals and minutes ... Started the season by setting back-to-back-to-back career-high scoring performances with nine points against Sacramento State and 10 points vs. Gardner-Webb before 14 at Montana ... Added five rebounds and three assists against Montana ... Dished out five assists against Marshall with five rebounds ... Had back-to-back games with six assists against Tennessee Tech and Evansville adding 10 points against the Aces with twp rebounds ... Had two or more assists in 18 games ... Played a career-high 32 minutes vs. Georgia with eight points.

2016-17 (FRESHMAN)

Played in 32 of the team's 33 games with two starts ... Averaged 12.0 minutes per game, 2.6 points per game and 1.2 assists per game with 12 steals ... First career start came against Radford when she played a season-best 25 minutes, scoring two points with four assists ... Also started against Washington State ... Showed her ability as an interior passer with three or more assists in five games, while leading Kentucky in assists three times ... Career-high eight points against Georgia, going 2-for-3 from long range with one assist ... Followed that performance with six points against Arkansas, hitting two 3s ... Scored seven points four times, including seven points and five assists against Ole Miss and seven points and four assists against Georgia ... Had a season-best six assists against New Hampshire.

HIGH SCHOOL

A four-star prospect according ProspectsNation.com and three-star guard according to ESPN. com ... Earned high praise for her performance in the 2015 EBA Super 64 Camp, as ProspectsNation.com listed her strengths as slasher, distributor and coachable ... Played in the Basketball Coach Association of Tennessee East-West All-Star game in 2016 ... Shined in her team's 15-AAA championship game last season, scoring 22 points to earn the tournament most valuable player award ... Scored over 1,500 career points for Houston High School under head coach Chad Becker ... Averaged 13.2 points per game, 5.2 assists per game, 4.1 rebounds per game and 2.8 steals per game her senior season ... The Commercial Appeal Best of Preps Class AAA honors fourth straight seasons ... Helped Houston High School to several championships ... As a sophomore, she led the team to the Division I Class AAA State Tournament, where she posted a team-high nine points in the team's loss to Blackman ... Was named the district most valuable player as a sophomore as Houston High finished with a 26-8 record and won a district and regional championship ... Was one of 17 Class AAA players to be named to the Tennessee Sports Writers Association All-State Team her sophomore year ... Averaged 17.8 points per game, 5.7 assists per game, 3.9 steals per game and 3.6 rebounds per game, shooting 40 percent from 3-point land as a sophomore Was named to the all-region tournament team her junior and sophomore seasons.

<u>PERSONAL</u>

Place of Birth: Chicago, Ill. ... Parent(s): John and Kina Roper ... Siblings: One brother (John) ... Major: Psychology ... Shooting Hand: Right

		EX	TRA STATS		
	19-20	Career		19-20	Career
Scored 10+ Points	11	25	3+ Assists	17	37
Scored 15+ Points	2	3	2+ Steals	9	18
Scored 20+ Points	1	1	Led UK in Scoring	1	1
Scored 25+ Points	1	1	Led UK in Rebounds	2	3
Scored 30+ Points	1	1	Led UK in Assists	12	31
Made 3+ 3FG	1	3	Led UK in Steals	3	9
Double-figure Rebs	-	-	Led UK in Blocks	-	5
Double-doubles	-	-			

GAME-BY-GAME STATS

(Freshman - 2016											
Opponent	Min	FG-A	3PT-A		O-D-T	PF	Α	TO	BS	ST	
Miami (Fla.)	4	0-0	0-0	0-0	0-0-0	0	1	1	0	0	0
Albany	14	0-2	0-0	0-0	0-0-0	1	1	1	0	1	0
New Hampshire	21	1-5	0-0	0-0	0-1-1	0	6	1	0	0	2
at Colorado	10	1-3	0-1	2-2	0-1-1	2	0	3	0	0	4
MSU	9	0-2	0-0	2-4	0-0-0	1	0	3	0	0	2
Samford	4	0-0	0-0	0-0	0-0-0	1	0	0	0	0	C
Oklahoma	2	0-0	0-0	0-0	0-0-0	0	0	0	0	0	C
at Louisville	DNP										
MTSU	18	2-3	0-0	3-4	1-2-3	1	3	1	0	0	7
Arizona St.	5	0-1	0-0	0-0	0-0-0	0	0	0	0	1	0
Radford	25	1-5	0-2	0-0	0-1-1	1	4	2	0	2	2
Washington St.	16	0-0	0-0	0-0	0-0-0	2	1	2	0	1	C
at Duke	6	1-2	0-1	0-0	0-0-0	1	0	0	0	1	2
at Tennessee	9	1-3	0-1	0-0	0-0-0	2	1	1	0	0	2
Mizzou	21	2-7	1-3	0-0	1-2-3	1	2	1	0	0	5
TAMU	11	1-3	0-1	0-0	1-0-1	0	0	2	0	1	2
at Alabama	16	1-6	0-2	0-0	1-1-2	2	1	0	0	0	2
Georgia	24	2-4	1-1	2-2	0-2-2	2	4	1	0	0	7
at LSU	16	2-5	1-2	0-0	3-0-3	0	1	3	0	0	5
at Auburn	9	0-2	0-2	0-0	0-1-1	1	1	3	0	0	0
Ole Miss	18	2-4	1-1	2-2	1-0-1	4	5	1	0	0	7
at Mizzou	16	2-4	1-2	2-2	2-1-3	2	0	0	0	1	7
USC	13	0-1	0-1	1-2	0-1-1	1	1	1	0	1	1
Vandy	10	0-4	0-2	0-0	0-0-0	0	0	0	1	2	C
at Georgia	14	3-5	2-3	0-0	0-1-1	0	1	0	0	0	8
at Arkansas	7	2-2	2-2	0-0	0-0-0	0	0	0	0	0	6
Florida	12	1-2	1-1	2-2	0-0-0	3	0	1	0	0	5
Miss. St.	17	2-6	0-1	0-0	1-2-3	2	1	1	0	0	4
at USC	9	1-4	0-1	1-1	0-0-0	1	1	0	0	0	3
vs. Alabama	6	0-1	0-0	0-0	0-0-0	1	0	0	0	0	C
vs. USC	15	0-1	0-1	0-0	0-1-1	1	2	0	0	1	0
Belmont	5	0-0	0-0	0-0	0-1-1	1	1	0	0	0	0
Ohio State	3	0-1	0-1	0-0	0-0-0	1	1	0	0	0	C
(C	47.40\										

(Sophomore - 201											
Opponent	Min	FG-A	3PT-A		O-D-T	PF	Α	TO	BS	ST	PTS
Sacramento St.	21	3-6	1-2	2-2	2-0-2	2	3	1	1	0	9
Gardner-Webb	25	5-5	0-0	0-0	0-1-1	3	2	0	0	0	10
at Montana	26	5-10	1-5	3-3	1-4-5	1	3	3	0	1	14
at Washington St.	21	1-6	0-1	2-3	2-1-3	1	2	2	1	0	4
Morehead St.	25	3-6	0-1	4-7	0-2-2	4	3	2	0	1	10
Marshall	22	0-5	0-1	1-2	0-5-5	0	5	1	2	0	1
at Baylor	24	4-7	3-4	1-4	0-0-0	0	1	1	0	1	12
Tennessee Tech	24	1-5	1-3	4-6	1-3-4	3	6	2	1	1	7
Evansville	23	4-8	0-1	2-5	1-1-2	3	6	1	1	1	10
at FGCU	29	5-8	1-1	0-0	1-3-4	3	2	5	0	2	11
at Miami (Fla.)	DNP										
Louisville	24	3-5	1-2	2-2	0-1-1	2	2	3	0	0	9
California	25	2-10	1-2	1-2	0-1-1	2	2	3	0	2	6
at Middle Tenn.	21	1-3	1-2	1-2	0-1-1	1	1	3	0	1	4
Tennessee	32	2-7	1-4	0-0	0-4-4	4	2	2	0	1	5
at TAMU	5	1-3	1-1	0-0	0-0-0	2	1	0	0	0	3
Georgia	32	2-6	0-1	4-4	0-4-4	5	0	2	0	1	8
at Florida	24	1-7	1-2	0-0	1-5-6	1	1	2	0	0	3
at Vanderbilt	18	0-4	0-0	3-4	0-2-2	0	2	1	0	1	3
South Carolina	12	1-1	0-0	0-0	0-0-0	1	3	1	0	0	2
Alabama	12	1-3	0-1	0-0	0-0-0	0	2	3	0	1	2
at Arkansas	14	1-2	0-0	3-4	0-2-2	2	2	1	0	1	5
Auburn	7	0-2	0-0	0-0	0-0-0	0	2	0	0	1	0
LSU	DNP										
at Missouri	8	0-2	0-1	0-0	0-0-0	0	0	0	0	0	0
at Mississippi St.	11	1-1	1-1	0-0	1-1-2	2	2	1	0	0	3
Arkansas	13	1-4	0-1	0-0	0-1-1	1	1	0	0	0	2
at South Carolina	6	0-0	0-0	0-0	0-2-2	1	1	3	0	0	0
at Ole Miss	6	0-1	0-0	0-0	0-1-1	1	0	2	1	0	0
Mississippi St.	5	0-1	0-1	0-0	0-0-0	0	0	1	0	0	0

(Junior - 2018-19)											
Opponent	Min		3PT-A		O-D-T	PF	Α	TO	BS	ST	PTS
Alabama State	22	3-6	1-3	1-2	1-2-3	0	6	2	0	4	8
Southern	18	3-6	2-3	0-0	0-2-2	1	2	0	0	0	8
Virginia	19	4-7	1-2	2-2	0-0-0	1	3	1	0	0	11
Hight Point	23	1-6	1-2	0-0	0-1-1	1	2	2	`1	0	3
vs. USF	24	5-9	2-3	1-1	1-2-3	2	2	0	0	0	13
vs. UCLA	26	3-5	3-4	0-0	0-0-0	4	1	0	0	1	9
vs. UNC	17	1-4	1-2	3-4	0-1-1	4	0	1	0	1	6
Morehead St.	26	2-8	0-4	10-10	2-2-4	3	1	3	0	2	14
Rhode Island	20	0-5	0-0	4-5	3-0-3	1	3	0	0	0	4
at Louisville	11	2-3	1-2	0-1	0-2-2	3	0	1	0	0	5
MTSU	17	2-3	0-0	2-2	0-1-1	2	1	4	0	0	6
W. Carolina	23	5-8	2-4	0-0	1-2-3	1	7	1	0	1	12
Murray St.	23	5-8	1-4	4-5	0-2-2	1	6	0	0	1	15
Sacred Heart	25	5-8	2-4	0-0	1-2-3	2	5	3	0	1	12
Vanderbilt	24	2-6	1-4	3-4	0-2-2	2	5	2	0	1	8
at Miss. St.	22	2-5	1-4	0-0	0-0-0	3	1	4	0	0	5
at Tennessee	27	3-8	1-3	3-4	1-0-1	3	3	4	0	1	10
Ole Miss	25	1-3	0-2	5-7	0-1-1	4	4	3	0	1	7
at LSU	33	4-9	0-3	2-2	0-1-1	1	3	4	0	2	10
Missouri	18	1-5	1-3	0-0	2-0-2	1	0	0	0	0	3
at Texas A&M	19	1-5	0-1	0-0	2-3-5	3	1	1	0	2	2
S. Carolina	20	1-6	1-2	2-2	3-2-5	2	1	0	0	0	5
Florida	18	1-6	0-2	3-3	1-1-2	0	1	0	0	0	5
at Auburn	17	0-2	0-2	4-5	0-1-1	0	1	1	0	0	4
at Alabama	12	2-3	0-0	0-0	0-0-0	0	3	0	0	1	4
Arkansas	14	1-2	0-0	2-4	0-0-0	1	1	0	0	0	4
at S. Carolina	11	1-1	0-0	0-0	0-3-3	0	1	2	0	0	2
LSU	16	0-1	0-0	0-0	0-3-3	3	2	0	0	0	0
Texas A&M	16	2-6	1-4	0-0	1-1-2	0	0	0	0	1	5
at Georgia	26	2-6	2-3	2-2	0-1-1	1	3	2	0	4	8
vs. Missouri	16	1-4	0-1	2-2	0-1-1	5	2	1	0	1	4
vs. Princeton	30	2-5	1-3	2-2	0-3-3	1	5	0	0	2	7
at NC State	27	1-5	1-4	2-2	1-0-1	2	1	0	0	0	5

Opponent	Min	FG-A	3PT-A	FT-A	O-D-T	PF	Α	TO	BS	ST	PTS
Mount St. Mary's	23	3-3	1-1	6-8	0-1-1	1	2	2	0	2	13
at MTSU	18	2-7	0-2	1-2	2-2-4	0	2	3	0	0	5
Stetson	26	0-7	0-3	0-0	0-4-4	0	8	5	0	4	0
at Virginia	31	2-10	0-3	0-1	0-3-3	3	1	2	0	0	4
Morehead St.	24	3-9	1-3	0-0	1-0-1	4	4	0	0	0	7
Grambling St.	27	4-8	2-5	0-0	0-2-2	1	7	1	0	3	10
Austin Peay	23	4-4	1-1	1-3	0-1-1	1	4	3	0	1	10
Charlotte	23	2-6	1-4	5-6	0-2-2	0	4	1	0	0	10
Samford	28	1-4	1-3	0-0	0-6-6	1	7	1	0	1	3
Winthrop	28	12-13	3-4	3-6	2-1-3	2	4	2	0	2	30
Louisville	28	1-3	0-0	2-3	0-1-1	2	3	1	0	0	4
at Cal	17	2-3	0-0	2-2	1-0-1	5	3	0	0	1	6
at S. Carolina	25	2-4	0-0	3-4	0-1-1	3	0	3	0	1	7
Tennessee	29	1-7	0-2	0-0	0-1-1	3	3	3	0	0	2
at Alabama	17	0-2	0-1	1-2	2-2-4	1	2	1	0	1	1
at Florida	20	1-5	0-2	0-0	2-0-2	1	2	1	0	2	2
Texas A&M	22	2-4	1-1	0-0	1-1-2	3	2	0	0	0	5
at LSU	25	2-7	1-2	5-6	3-0-3	5	0	1	0	0	10
Auburn	26	1-5	0-1	2-2	3-1-4	0	4	4	0	3	13
at Missouri	21	3-5	1-1	0-0	1-3-4	3	3	4	0	2	7
Florida	36	5-13	1-3	4-8	1-4-5	1	1	1	0	1	15
Alabama	24	1-4	1-2	7-8	1-3-4	3	5	0	0	2	10
at Arkansas	35	4-9	1-4	0-0	0-3-3	4	6	0	0	0	9
Miss. State	23	3-8	1-2	7-8	1-1-2	1	5	5	0	0	14
at Ole Miss	24	3-8	0-2	4-4	0-2-2	1	6	1	0	2	10
S. Carolina	26	2-9	0-1	3-3	0-1-1	1	2	1	0	1	7
Georgia	26	1-2	1-1	11-11	2-3-5	0	5	0	0	1	14
at Vandy											







TATYANA WYATT

#14 • FORWARD • JR • 6-2

COLUMBUS, GA./COLUMBUS HS

GENERAL

Explosive athlete that was a star volleyball player and won a volleyball and basketball state championship in high school ... Very versatile player that can play outside the post and is very physical when she plays in the post ... Won a state championship in basketball her senior year by hitting a 3 late in overtime coming out of the post position ... Chose Kentucky over Georgetown, Vanderbilt and North Carolina.

SEC Academic Honor Roll (2018, 2019)

2019-20 (JUNIOR)

In season opener against Mount St. Mary's, scored 10 points and added five rebounds ... Scored nine points and 10 rebounds, adding a block, against Stetson... Recorded 10 points and led Kentucky with eight rebounds against Morehead State... Posted nine points with five rebounds against Austin Peay... Scored 10 points and six rebounds against Winthrop, and went 2-of-2 from long range... Scored 12 points with five rebounds against Louisville, went 2-of-3 from long range... Led Kentucky with eight rebounds at Cal... Recorded eight points and six rebounds vs. Mississippi State ... Scored nine points going 4-of-7 from the field at Ole Miss.

2018-19 (SOPHOMORE)

Played and started 32 of the Wildcats' 33 games averaging 20.2 minutes per game ... Posted 6.9 points per game with 3.8 rebounds per game ... Added 38 assists, 17 blocks and 16 steals ... Had 10 or more points in eight games and 15 or more points in two games ... Led UK in scoring once during the year, scoring 17 points at Georgia, while she led UK in rebounding three times and in blocks eight times ... Had five or more rebounds in 13 games including accomplishing the feat in four of her last six games ... Hit nine 3s during the year and shot 40.6 percent from the field overall ... Shined vs. WCU, playing 20 minutes with 16 points on 8-of-10 from the field and six rebounds ... Added to Kentucky's rebounding success vs. Sacred Heart, charting seven boards, while also posting five points and two blocks ... Contributed nine points and a 3 on her only attempt at LSU adding three rebounds and a block ... Scored in double figures vs. LSU with 12 points adding five defensive rebounds and two blocks ... Followed with 10 points vs. Texas A&M

	CAREER HIGHS
POINTS:	20 vs. Evansville, 12/05/17
FGM:	8(2x) LAST VS. WCU, 12/18/18
FGA:	15 vs. Missouri, 03/08/19
FTM:	5(2x) LAST at Georgia, 03/03/19
FTA:	8 vs. MTSU, 12/15/18
3FGM:	3 vs. Arkansas, 02/15/18
3FGA:	4 AT MIAMI, 12/10/17
O-REBOUNDS:	8 vs. Evansville, 12/05/17
D-REBOUNDS:	6(3x) last vs. Mississippi State, 2/16/20
TOTAL REBOUNDS:	10(2x) LAST VS. STETSON, 11/13/19
ASSISTS:	2(2x) last at Louisville, 12/10/18
Вьоскя:	3 vs. Tennessee Tech, 12/03/17
STEALS:	3 AT CAL, 12/21/19
MINUTES:	33(2x) vs. Missouri, 03/08/19

	SEASON HIGHS
POINTS:	12 vs. Louisville, 12/15/19
FGM:	5(2x) last vs. Louisville, 12/15/19
FGA:	13 vs. Stetson, 11/13/19
FTM:	3(2x) last vs. Grambling State, 11/26/19
FTA:	4 AT CAL, 12/21/19
3FGM:	2(2x) last vs. Louisville, 12/15/19
3FGA:	3(2x) last at Alabama, 1/9/20
O-REBOUNDS:	6 vs. Stetson, 11/13/19
D-REBOUNDS:	6(2x) last vs. Mississippi State, 2/16/20
TOTAL REBOUNDS:	10 vs. Stetson, 11/13/19
ASSISTS:	1(6x) last vs. Georgia, 2/27/20
Вьоскя:	1(9x) LAST AT OLE MISS, 2/20/20
STEALS:	3 AT CAL, 12/21/19
MINUTES:	28 vs. Louisville, 12/15/19

							CARE	ER S	STATS							
Year	GP-GS	MIN	FG-FGA	PCT	3FG-FGA	PCT	FT-FTA	PCT	OFF-DEF	TOT-AVG	PF-FO	Α	то	BLK	ST	PTS-AVG
2017-18	24-4	404-16.8	57-135	.422	15-46	.326	30-43	.698	35-48	83-3.5	49-1	7	21	8	8	159-6.6
2018-19	32-32	645-20.2	82-202	.406	9-32	.281	48-72	.667	49-73	122-3.8	99-4	5	38	17	16	221-6.9
2019-20	26-20	444-17.1	56-144	.389	9-21	.429	14-27	.519	35-61	96-3.7	64-3	6	31	9	7	135-5.2
TOTAL	82-56	1493-18.2	195-481	.405	33-99	.333	92-142	.648	119-182	301-3.7	212-8	18	90	34	31	515-6.3

marking back-to-back double-figure games for the first time this season ... Led UK in scoring at Georgia with 17 points, the only Wildcat in doubles figures ... Had UK's only block in the game and grabbed four rebounds ... Had 12 points going 4-of-4 from the field against Princeton in the NCAA Tournament with five boards.

2017-18 (FRESHMAN)

Missed eight games due to injury during the season but played in 24 games with four starts throughout the season ... Averaged 6.6 points and 3.5 rebounds per game ... Shot 42.2 percent from the field and 32.6 percent from long range hitting 15 3-pointers ... Scored 10 or more points seven times leading Kentucky in scoring once ... Led UK in rebounding four times, in steals once and in blocks twice ... Had five or more rebounds seven times Started the year with 13 points on 5-of-6 shooting against Sacrament State ... Had 12 points against Tennessee Tech with three blocks and two assists ... Recorded her first career double-double against Evansville with 20 points and 10 rebounds, which was the first 20-10 game of the year for UK ... Had 11 points in her first career start at FGCU ... Made her third career start at Florida, adding six points and a career-high six defensive rebounds ... Came off the bench to score 11 points and hit a season-best three 3s against Arkansas with all three 3s coming in the second half after the Razor-backs had tied the game ... Hit a 3 in 11 games and scored at least one point in every game she played but one.

HIGH SCHOOL

A four-year starter for the Columbus High School, leading the Blue Devils to four straight 20-win seasons ... Scored 27 points and hit a buzzer-beating 3 to lift Columbus to the Class AAAA State Championship as a senior ... Averaged 22.2 points per game, 6.7 rebounds per game, 1.0 assists per game, 2.0 steals per game and 1.6 blocks per game as a senior to earn Region 1-4A Player of the Year and all-state by the Atlanta Journal-Constitution ... Earned the Sue Walton Outstanding Athlete of the Year Award at the 2017 Sportsvisions Female Athletes of the Year banquet ... Helped Columbus High School make the state quarterfinals last season, averaging over 20 points per game with 8.9 rebounds, 1.7 steals and 1.3 blocks per game, hitting an impressive 49% from the field ... Hit 48% from the field as a sophomore, averaging 18.8 points, 6.3 rebounds, 1.8 steals and 2.3 blocks ... Was a key player on Columbus High School's state runner-up team as a freshman, averaging 11.2 points, 4.5 rebounds and 1.0 blocks per game ... Was named Georgia Sportswriters Association Class AAAA Second-Team All-State as a junior ... All-around athlete that was a star volleyball player at Columbus High School, where she had over 1,000 career kills leading the team to a state championship title her junior year, state runner-up title her sophomore season and a state semifinal appearance her senior season ... Named a 2017 McDonald's All-America nominee ... A skilled post player that is ranked as the 63rd overall player in this class and 12th best forward by ProspectsNation.com ... A three-star prospect by ESPN.com ... Played AAU for FBC under head coach Alfred Motton ... Stellar volleyball career letting all four years as an outside hitter helping her team win multiple state championships ... Was a member of the National Honor Society and Spanish Honor Society ... Was named to her high school's honor roll.

PERSONAL

Place of Birth: Columbus, Ga. ... Parent(s): Tim and Nancy Wyatt ... Siblings: Two brothers, Quintavius Wyatt and Tim Wyatt, Jr., and one sister, Cierra Stokes ... Brother, Quintavius played basketball at Concordia College ... Major: Psychology ... Shooting Hand: Right

EXTRA STATS ... 19-20 Career 19-20 Career Scored 10+ Points 4 19 2+ Steals 1 6 Scored 15+ Points 3 Led UK in Scoring 2 Scored 20+ Points Led UK in Rebounds 6 13 Made 3+ 3FG 1 Led UK in Assists 2 Led UK in Steals Double-figure Rebs 1 1 Double-doubles Led UK in Blocks 1 12 3+ Assists

GAME-BY-GAME STATS

Opponent	Min	FG-A	3PT-A	FT-A	O-D-T	PF	Α	TO	BS	ST	PTS
Sacramento St.	15	5-6	1-2	2-3	0-2-2	2	0	1	0	1	13
Gardner-Webb	DNP										
at Montana	DNP										
at Washington St.	DNP										
Morehead St.	DNP										
Marshall	DNP										
at Baylor	13	1-7	1-3	0-2	3-1-4	4	0	2	0	0	- 3
Tennessee Tech	16	6-9	0-1	0-1	2-1-3	3	2	2	3	0	1.
Evansville	19	8-11	1-2	3-4	8-2-10	0	0	2	1	1	20
at FGCU	20*	5-12	0-2	1-1	5-3-8	4	1	4	1	1	1:
at Miami (Fla.)	20*	2-8	2-4	0-0	1-1-2	2	0	1	0	0	-
Louisville	19	3-6	1-2	3-4	0-2-2	2	0	0	0	0	10
California	23	3-7	2-3	2-2	4-2-6	4	1	1	0	1	10
at Middle Tenn.	22	2-4	1-3	4-4	0-2-2	3	1	2	1	0	
Tennessee	18	2-5	0-1	0-0	1-5-6	0	0	0	0	1	-
at TAMU	12	2-2	0-0	2-2	0-1-1	1	0	0	0	0	-
Georgia	10	0-4	0-0	2-4	0-1-1	1	0	1	1	0	
at Florida	33*	3-11	0-2	0-0	0-6-6	2	0	2	0	0	-
at Vanderbilt	18*	1-8	0-1	0-0	0-4-4	5	0	1	0	1	
South Carolina	DNP										
Alabama	DNP										
at Arkansas	DNP										
Auburn	1	0-0	0-0	0-0	0-1-1	0	0	0	0	0	- (
LSU	8	1-1	0-0	0-0	1-2-3	2	1	0	0	0	
at Missouri	18	1-3	1-3	3-3	1-0-1	4	0	0	0	1	-
at Mississippi St.	16	1-5	0-2	1-2	4-3-7	3	0	0	0	0	- 3
Arkansas	17	3-5	3-5	2-2	0-2-2	0	1	1	0	0	1:
at South Carolina	21	2-7	0-5	4-5	3-2-5	1	0	1	0	0	- 1
at Ole Miss	21	3-5	1-1	1-4	1-0-1	3	0	0	0	1	- 1
Mississippi St.	9	1-3	0-1	0-0	1-2-3	0	0	0	0	0	
vs. Alabama	16	1-5	0-2	0-0	0-1-1	1	0	0	1	0	
vs. Miss. State	19	1-1	1-1	0-0	0-2-2	2	0	0	0	0	

(Sophomore - 20	18-19)										
Opponent	Min	FG-A	3PT-A	FT-A	O-D-T	PF	Α	TO	BS	ST	PTS
Alabama State	17	1-7	0-1	2-2	4-2-6	2	0	2	0	0	4
Southern	23	2-6	0-0	4-6	4-1-5	2	0	1	0	2	8
Virginia	22	2-11	1-3	0-0	3-1-4	2	0	0	1	2	5
Hight Point	DNP										
vs. USF	19	2-9	0-2	0-0	1-4-5	3	0	1	0	1	4
vs. UCLA	1	0-0	0-0	0-0	0-0-0	0	0	0	0	0	0
vs. UNC	22	3-5	0-0	1-4	0-2-2	3	0	0	0	1	7
Morehead St.	13	0-2	0-0	0-2	1-2-3	3	0	0	0	0	0
Rhode Island	26	1-5	0-0	2-3	1-3-4	4	0	2	0	2	4
at Louisville	24	2-3	1-2	2-2	1-0-1	5	2	3	0	0	7
MTSU	23	2-5	1-2	3-8	2-3-5	2	0	0	0	0	8
W. Carolina	20	8-10	0-0	0-0	1-5-6	3	1	1	1	0	16
Murray St.	17	2-5	0-0	1-2	3-1-4	2	0	2	0	1	5
Sacred Heart	19	1-7	0-2	3-4	2-5-7	3	0	1	2	0	5
Vanderbilt	15	2-2	0-0	0-0	1-2-3	4	1	1	0	0	4
at Miss. St.	21	3-5	1-1	2-2	0-1-1	5	0	1	1	1	9
at Tennessee	19	1-2	0-1	0-0	0-2-2	4	0	1	1	0	2
Ole Miss	17	1-5	0-0	1-4	3-2-5	4	0	3	0	0	3
at LSU	15	4-5	1-1	0-1	2-1-3	5	0	1	1	0	9
Missouri	20	3-7	1-2	4-6	3-3-6	2	0	0	1	0	11
at Texas A&M	23	1-4	0-1	2-2	2-4-6	3	0	4	0	0	4
S. Carolina	19	3-6	1-3	1-1	1-3-4	3	1	1	0	0	8
Florida	11	1-2	0-0	0-0	0-2-2	2	0	3	0	0	2
at Auburn	23	4-5	0-0	1-2	1-2-3	5	0	0	0	1	9
at Alabama	30	4-9	0-1	2-2	0-2-2	2	0	2	0	2	10
Arkansas	16	2-7	0-2	0-0	0-1-1	3	0	2	1	0	4
at S. Carolina	12	2-9	0-1	0-0	1-3-4	4	0	0	1	0	4
LSU	28	3-12	1-3	5-6	0-5-5	3	0	1	2	0	12
Texas A&M	23	5-9	0-1	0-0	1-4-5	4	0	1	3	1	10
at Georgia	24	6-10	0-0	5-6	1-3-4	3	0	1	1	0	17
vs. Missouri	33	4-15	0-1	3-3	3-1-4	2	0	1	0	0	11
vs. Princeton	25	4-4	0-0	4-4	3-2-5	3	0	2	0	0	12
at NC State	25	3-9	1-2	0-0	4-1-5	4	0	0	1	2	7

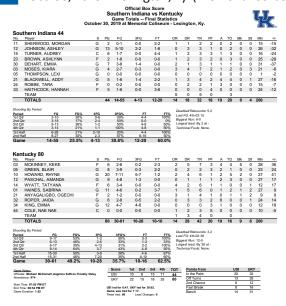
Opponent	Min	FG-A	3PT-A	FT-A	O-D-T	PF	Α	TO	BS	ST	PT:
Mount St. Mary's	16	4-8	0-1	2-3	3-2-5	3	0	2	1	0	10
at MTSU	16	3-9	0-0	1-2	4-1-5	3	0	2	0	0	- 7
Stetson	17	3-13	0-1	3-3	6-4-10	1	0	1	1	1	9
at Virginia	18	2-6	1-2	0-0	0-4-4	3	0	3	0	0	Ę
Morehead St.	19	5-7	0-0	0-3	2-6-8	1	0	0	1	0	10
Grambling St.	19	2-4	0-0	3-3	2-3-5	0	1	4	0	0	7
Austin Peay	DNP										
Charlotte	20	4-8	1-1	0-0	3-2-5	2	0	1	0	0	9
Samford	12	0-2	0-0	0-0	0-2-2	4	1	1	1	0	(
Winthrop	18	4-8	2-2	0-0	1-5-6	1	1	1	0	1	10
Louisville	28	5-8	2-3	0-0	3-2-5	0	0	0	0	0	12
at Cal	27	2-5	0-0	0-4	3-5-8	5	0	1	0	3	- 4
at S. Carolina	15	0-4	0-1	0-0	2-0-2	5	1	1	0	0	(
Tennessee	10	0-2	0-0	0-0	0-1-1	3	0	1	1	0	(
at Alabama	27	1-5	1-3	0-0	2-2-4	4	0	3	1	0	3
at Florida	15	0-9	0-1	0-0	2-5-7	2	0	0	0	0	(
Texas A&M	7	1-2	0-0	0-0	1-2-3	3	0	0	0	0	- 2
at LSU	15	0-5	0-0	0-0	0-1-1	1	0	1	0	0	(
Auburn	16	2-3	1-2	0-0	0-3-3	3	0	1	0	0	5
at Missouri	14	1-2	0-0	2-3	0-0-0	0	0	0	0	1	4
Florida	14	0-4	0-2	1-2	0-1-1	5	0	0	0	0	1
Alabama	13	3-5	0-0	1-1	0-1-1	3	0	2	1	0	7
at Arkansas	11	3-3	0-0	0-2	0-1-1	2	0	2	0	0	E
Miss. State	21	4-6	0-1	0-0	0-6-6	3	0	0	1	0	8
at Ole Miss	14	4-7	1-1	0-0	1-0-1	2	0	1	1	0	9
S. Carolina	13	1-3	0-0	0-0	0-0-0	2	1	3	0	0	2
Georgia	15	2-6	0-0	1-1	0-2-2	3	1	0	0	1	5



EXH

KENTUCKY 80, SOUTHERN INDIANA 44 - FINAL

Oct. 30, 2019 • Lexington, Ky. (Memorial Coliseum)



KENTUCKY 67, MOUNT ST. MARY'S 44 - FINAL

Nov. 5, 2019 • Lexington, Ky. (Memorial Coliseum)

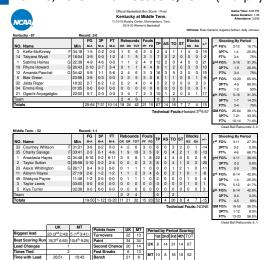
								061	St. M: 9 Memo 2019-20	rial Co	olseu	n, Le	oringto					les form	Di		son. Amy Bonne		fance: :
W	~AA								2019-20	Wom			their						Di		Am. Dane		- 0
1	444							- 1				Saska											
																Off	NO BE	a. 200	80 DI	oken	ion, Any Donn	er, Meado	a Over
At. S	it. Mary's - 44		_	Rec	ord: 0-						_		_				_	_	_	-	-		
			м		FG M-A	3P	FT	Re	boun	ds	For	fo.	TP	AS	то	ST	Bli	ocks RA			Shootii	ng By P	
	. Name Rebecca Lee		C 21:		0-4	0-0	1-2	OH	5	5	3	5		_	-	_	3	1 BA	-1	4		4-12	33.3
34	Kendal Brese						0-0	2					1	1	4	0					3PT% FT%	2-5	40.0
3					1-10	1-3			3	5	1	4	3		4	2	0	3	-5				
21	Jatarrikah Set Kavla Agentov		3 32:		3-9 2-3	2-3	0.0	1	5	6	3	5	10	5	2	1	0	0	-1		2nd FG%	3-13	23.1
30			3 33:		2-13	2-3	0-0	0	1	1	3	0	6	1	5	0	0	0	-1		3PT%	3-10	30.0
11	Bridget Birkhe		13:		1-3	0.2	1-1	0	1	1	3	1	3	1	2	0	0	0	-6		FT%	0.0	(
25			11:		1-3	0-2	0-0	0	2	2	1	0	2	1	1	1	0	0	-1		3rd FG%	4-14	28.6
13	Arvna Taylor		18		3-5	2-4	0-0	0	2	2	1	0	8	0	2	0	0	0	-1		3PT%	2-4	50.0
23		Aria	09:		1-2	0-0	0-0	1	2	3	4	0	2	1	2	0	0	0	1-1		FT%		100
12	Annaliese Wal		04		0.2	0.2	0-0	0	0	0	0	0	0	0	1	0	0	0	0		4th FG%	4-15	26.7
22			04:		1-1	1-1	0-0	1	2	3	0	0	3	0	0	1	0	0	2		3PT%	3-8	37.5
1	Mikavla Watki		00:		0-0	0-0	0-0	0	0	0	0	0	0	0	0	0	0	0	2		FT%	1-2	50
Tear		HISOHI	00.	+2	0.0	0.0	0.0	2	0	2	U	0	0	U	1	0	0	- 0	1 -	-	GM FG%	15-54	27.8
Tota			_	_	15-54		_															10.27	37.0
										00	00	45		40	00	-		- ^	10		3PT%		
	ucky - 67			Reo	ord: 1-l	3P	FT		ebou	nds	Fo	uls	44 TP	_			В	6 uls::l		ŧΕ	FT% Dead	4-5 Ball Rebi	ounds:
	ucky - 67		Mi	Reo	ord: 1-l	0		R	ebou						echr	ical	For	uls::l	NON	ŧΕ	FT% Dead	Ball Rebi	ounds:
NO.	. Name KeKe McKinn		Mi F 27:	Rec n	ord: 1-1 FG M-A 3-6	3P M-A	FT M-A 0-0	R or	ebou t prt	nds тот	Fo pp	uls FD	TP 6	AS 1	TO 1	ST 0	Bi Bi	lock:	NO!	/- 1	FT% Dead Shootii 1 st FG% 3PT%	ng By Po 7-20 1-3	ariod 35.0 33.3
NO. 3 14	. Name KeKe McKinn Tatyana Wyat	t	Mi F 27: F 16:	Rec n 46	ord: 1-4 FG M-A 3-6 4-8	3P M-A 0-1 0-1	FT M-A 0-0 2-3	R oi 4	ebou t pr 3 2	nds TOT 7	Fo pp	uls FD 0 4	TP 6 10	AS 1 0	TO 1 2	ST 0 0	Bi Bi	locks	2 2	/- 1 1	FT% Dead Shootii 1st FG% 3PT% FT%	7-20 1-3 0-0	35.0 33.3
NO. 3 14 1	. Name KeKe McKinn Tatyana Wyat Sabrina Haine	t s	Mi F 27: F 16: 3 26:	Rec n 46 33	ord: 1-l FG M-A 3-6 4-8 2-7	3P M-A 0-1 0-1 1-2	FT M-A 0-0 2-3 2-2	R 01 4 3 2	ebou t pr 3 2 6	nds TOT 7 5	0 3 0	uls FD 0 4	TP 6 10 7	AS 1 0 3	TO 1 2 2	ST 0 0 3	Bi Bi 3 1	lock:	2 2 1	/- 1 1	Shootin 1st FG% 3PT% FT% 2nd FG%	7-20 1-3 0-0 5-15	ariod 35.0 33.3 0
3 14 1 10	. Name KeKe McKinn Tatyana Wyat Sabrina Haine Rhyne Howan	t s	Mi F 27: F 16: 3 26: 3 31:	Reco n 46 33 14	ord: 1-1 FG M-A 3-6 4-8 2-7 4-16	3P M-A 0-1 0-1 1-2 2-8	FT M-A 0-0 2-3 2-2 4-5	R 01 4 3 2 4	ebou 3 2 6 7	7 5 8	9F 0 3 0 3	uls FD 0 4 1 6	TP 6 10 7 14	AS 1 0 3 5	TO 1 2 2 2	ST 0 0 3 5	Bi Bi 3 1 0 2	locks s su 0 0	2 2 1 2	/- 1 1 4 2	FT% Dead Shootis 1st FG% 3PT% FT% 2nd FG% 3PT%	7-20 1-3 0-0 5-15 0-6	35.0 33.3 0 33.3
NO. 3 14 1 10 12	. Name KeKe McKinn Tatyana Wyat Sabrina Haine Rhyne Howan Amanda Pasc	t s	Mi F 27: F 16: 3 26: 3 31: 3 25:	Rec 146 33 14 29	ord: 1-1 FG M-A 3-6 4-8 2-7 4-16 0-7	0 3P M-A 0-1 0-1 1-2 2-8 0-1	FT M-A 0-0 2-3 2-2 4-5 0-0	4 3 2 4 0	ebou 1 pr 3 2 6 7	7 5 8 11	9 0 3 0 3 2	0 4 1 6	TP 6 10 7 14 0	1 0 3 5	TO 1 2 2 2 0	ST 0 0 3 5 1	Bi Bi 3 1 0 2	locks s su 0 0 0 2	2 2 1 2	/- 1 1 4 2	FT% Dead Shootis 1st FG% 3PT% FT% 2nd FG% 3PT% FT%	7-20 1-3 0-0 5-15	35.0 33.3 0 33.3
NO. 3 14 1 10 12 32	. Name KeKe McKinn Tatyana Wyat Sabrina Haine Rhyne Howan Amanda Pasc Jaida Roper	t s	Mi F 27: F 16: 3 26: 3 31: 3 25: 23:	Reo 16 33 14 29 16 40	ord: 1-1 FG M-A 3-6 4-8 2-7 4-16 0-7 3-3	0-1 0-1 1-2 2-8 0-1 1-1	FT M-A 0-0 2-3 2-2 4-5 0-0 6-8	8 0 4 3 2 4 0 0	ebou 1 pr 3 2 6 7 1	7 5 8 11 1	Fc 9F 0 3 0 3 2	0 4 1 6 0	6 10 7 14 0 13	AS 1 0 3 5 3 2	TO 1 2 2 2 0 2	ST 0 0 3 5 1 2	Bi Bi 3 1 0 2 0	locks s su 0 0 0 1 0 2 2	2 2 1 2	/- 1 1 4 2 1	FT% Dead Shootli 1st FG% 3PT% FT% 2nd FG% 3PT% FT% 3rd FG%	7-20 1-3 0-0 5-15 0-6 2-4 4-14	35.0 33.3 0.0 50 28.6
NO. 3 14 1 10 12 32 5	. Name KeKe McKinn Tatyana Wyat Sabrina Haine Rhyne Howan Amanda Pasc Jaida Roper Blair Green	t s d	Mi F 27: F 16: 3 26: 3 31: 3 25: 23: 22:	Reco n 46 33 14 29 16 40 43	ord: 1-4 FG M-A 3-6 4-8 2-7 4-16 0-7 3-3 3-10	3P M-A 0-1 0-1 1-2 2-8 0-1 1-1 0-3	FT M-A 0-0 2-3 2-2 4-5 0-0 6-8 1-2	R 01 4 3 2 4 0 0	8 pr 3 2 6 7 1 1 3	7 5 8 11 1 1 5	FC PF 0 3 0 3 2 1 0	uls 0 4 1 6 0 6	6 10 7 14 0 13 7	1 0 3 5 3 2 1	TO 1 2 2 2 0 2	ST 0 0 3 5 1 2 0	Bi 85 3 1 0 2 0 0 0 0	locks s su 0 0 0 2 1 1 1 0	2 2 1 1 1 1 1	NE 11 11 44 22 11 11 00	FT% Dead Shootli 1st FG% 3PT% FT% 2nd FG% 3PT% FT% 3rd FG% 3PT% 3rd FG% 3PT%	7-20 1-3 0-0 5-15 0-6 2-4 4-14 2-4	35.0 33.3 0.0 50 28.6 50.0
NO. 3 14 1 10 12 32 5 21	. Name KeKe McKinn Tatyana Wyat Sabrina Haine Rhyne Howan Amanda Pasc Jaida Roper Blair Green Ogechi Anyag	t s d	Mi F 27: F 16: 3 26: 3 31: 3 25: 23: 22: 06:	Reco n 46 333 14 29 16 40 43 24	ord: 1-1 FG M-A 3-6 4-8 2-7 4-16 0-7 3-3 3-10 0-3	0-1 0-1 1-2 2-8 0-1 1-1 0-3 0-0	FT M-A 0-0 2-3 2-2 4-5 0-0 6-8 1-2 1-2	R 08 4 3 2 4 0 0 0 2	3 2 6 7 1 1 3 2	7 5 8 11 1 1 5 2	0 3 0 3 2 1 0 2	0 4 1 6 0 6 1	TP 6 10 7 14 0 13 7 1	AS 1 0 3 5 3 2 1 0	TO 1 2 2 2 0 2 1 0	ST 0 0 3 5 1 2 0 0	Bi Bi 3 1 0 0 0 0 0 0 0 0 0	O O O O O O O O O O	2 2 2 1 1 1 1 1 1 1 1 1 1 1 1 1 1 1 1 1	/- 1 1 1 1 1 1 1 1 1	FT% Dead Shootin 1st FG% 3PT% FT% 2nd FG% 3PT% FT% 3rd FG% 3PT% FF% 3PT% FF%	7-20 1-3 0-0 5-15 0-6 2-4 4-14 2-4 7-9	35.0 33.3 0.0 50 28.6 50.0 77.8
NO. 3 14 1 10 12 32 5 21 34	. Name KeKe McKinn Tatyana Wyat Sabrina Haine Rhyne Howan Amanda Pasc Jaida Roper Blair Green Ogechi Anyag Emma King	t s d hal	Mi F 27: F 16: 3 26: 3 31: 3 25: 23: 22: 06: 12:	Reco n 46 333 14 229 16 40 43 24 39	ord: 1-4 FG M-A 3-6 4-8 2-7 4-16 0-7 3-3 3-10 0-3 2-5	0-1 0-1 1-2 2-8 0-1 1-1 0-3 0-0 2-5	FT M-A 0-0 2-3 2-2 4-5 0-0 6-8 1-2 1-2 1-2	R 4 3 2 4 0 0 2 0 0	8 pr 3 2 6 7 1 1 3 2 0	7 5 8 11 1 1 5 2 0	FC PF 0 3 0 3 2 1 0 2 1	uls FD 0 4 1 6 0 6 1 1	TP 6 10 7 14 0 13 7 1 7	AS 1 0 3 5 3 2 1 0 0	TO 1 2 2 2 0 2 1 0 0	ST 0 0 3 5 1 2 0 0 0	B1 88 3 1 0 2 0 0 0 0	O O O O O O O O O O	2 2 1 1 1 1 1 1 1 1 1 1 1 1 1 1 1 1 1 1	/- 11 11 44 22 11 11 10 13	FT% Dead Shootis 1st FG% 3PT% FT% 2nd FG% 3PT% FT% 3*d FG% 3PT% FT% 4th FG%	7-20 1-3 0-0 5-15 0-6 2-4 4-14 2-4 7-9 6-17	35.0 33.3 0.0 50 28.6 50.0 77.8
NO. 3 14 1 10 12 32 5 21 34 44	Name KeKe McKinn Tatyana Wyat Sabrina Haine Rihyne Howan Amanda Pasc Jaida Roper Blair Green Ogechi Anyag Emma King Nae Nae Cole	t s d hal	Mi F 27: F 16: 3 26: 3 31: 3 25: 23: 22: 06:	Reco n 46 333 14 229 16 40 43 24 39	ord: 1-1 FG M-A 3-6 4-8 2-7 4-16 0-7 3-3 3-10 0-3	0-1 0-1 1-2 2-8 0-1 1-1 0-3 0-0	FT M-A 0-0 2-3 2-2 4-5 0-0 6-8 1-2 1-2	R 0# 4 3 2 4 0 0 0 0 0 1 1	8 DR 3 2 6 7 1 1 3 2 0 0	7 5 8 11 1 5 2 0 1	0 3 0 3 2 1 0 2	0 4 1 6 0 6 1	TP 6 10 7 14 0 13 7 1 7 2	AS 1 0 3 5 3 2 1 0	TO 1 2 2 2 0 2 1 0 0 2 2	ST 0 0 3 5 1 2 0 0	Bi Bi 3 1 0 0 0 0 0 0 0 0 0	O O O O O O O O O O	2 2 2 1 1 1 1 1 1 1 1 1 1 1 1 1 1 1 1 1	/- 11 11 44 22 11 11 10 13	FT% Dead Shootli 1st FG% 3PT% FT% 2nd FG% 3PT% FT% 3rd FG% 3PT% FT% 4th FG% 3PT% 4th FG% 3PT%	Ball Rebi 7-20 1-3 0-0 5-15 0-6 2-4 4-14 2-4 7-9 6-17 3-9	35.0 33.3 0.0 50 28.6 50.0 77.8 35.3
NO. 3 14 1 10 12 32 5 21 34 44 Tear	Name KeKe McKinn Tatyana Wyat Sabrina Haine Rhyne Howan Amanda Pasc Jaida Roper Blair Green Ogechi Anyag Emma King Nae Nae Cole m	t s d hal	Mi F 27: F 16: 3 26: 3 31: 3 25: 23: 22: 06: 12:	Reco n 46 33 14 29 16 40 43 24 39 16	ord: 1-1 FG M-A 3-6 4-8 2-7 4-16 0-7 3-3 3-10 0-3 2-5 1-1	3P M-A 0-1 0-1 1-2 2-8 0-1 1-1 0-3 0-0 2-5 0-0	FT M-A 0-0 2-3 2-2 4-5 0-0 6-8 1-2 1-2 1-2 0-0	R 01 4 3 2 4 0 0 0 2 0 0 1 1 2	8 ps 3 2 6 7 1 1 3 2 0 0 0 1	7 5 8 11 1 5 2 0 1 3	Fc pr 0 3 0 3 2 1 0 2 1 3	0 4 1 6 0 6 1 1 1	TP 6 10 7 14 0 13 7 1 7 2 0	AS 1 0 3 5 3 2 1 0 0 0	TO 1 2 2 2 0 2 1 0 0 2 0	ST 0 0 3 5 1 2 0 0 0 0	Bi Bi 3 1 0 0 0 0 0 0 0 0 0 0 0		NON 2 2 2 1 1 2 2	/- 11 11 44 22 11 11 33 33	FT% Dead! Shootli 1st FG% 3PT% FT% 2nd FG% 3PT% 3rd FG% 3PT% FT% 4th FG% 3PT% 5PT% 5PT%	Ball Rebi 7-20 1-3 0-0 5-15 0-6 2-4 4-14 2-4 7-9 6-17 3-9 8-11	35.0 33.3 0.0 50 28.6 50.0 77.8 35.3 33.3
NO. 3 14 1 10 12 32 5 21 34 44	Name KeKe McKinn Tatyana Wyat Sabrina Haine Rhyne Howan Amanda Pasc Jaida Roper Blair Green Ogechi Anyag Emma King Nae Nae Cole m	t s d hal	Mi F 27: F 16: 3 26: 3 31: 3 25: 23: 22: 06: 12:	Reco n 46 33 14 29 16 40 43 24 39 16	ord: 1-4 FG M-A 3-6 4-8 2-7 4-16 0-7 3-3 3-10 0-3 2-5	3P M-A 0-1 0-1 1-2 2-8 0-1 1-1 0-3 0-0 2-5 0-0	FT M-A 0-0 2-3 2-2 4-5 0-0 6-8 1-2 1-2 1-2	R 01 4 3 2 4 0 0 0 2 0 0 1 1 2	8 ps 3 2 6 7 1 1 3 2 0 0 0 1	7 5 8 11 1 5 2 0 1	Fc pr 0 3 0 3 2 1 0 2 1 3	uls FD 0 4 1 6 0 6 1 1	TP 6 10 7 14 0 13 7 1 7 2	ASS 1 0 3 5 3 2 1 0 0 0 0	TO 1 2 2 2 0 2 1 0 0 2 0 12	ST 0 0 3 5 1 2 0 0 0 0 0 11	Bi 85 3 1 0 2 0 0 0 0 0 0 0 0 0 0 0 0 0 0 0 0 0		2 2 1 1 1 1 1 1 1 2 2 2 2 2 2 2 2 2 2 2	/- 11 11 44 22 11 11 10 0 13 3	FT% Dead Shootii 1st FG% 3PT% FT% 2nd FG% 3PT% FT% 3rd FG% 3PT% FT% 4th FG% 3PT% FT% GM FG%	Reli Rebi 7-20 1-3 0-0 5-15 0-6 2-4 4-14 2-4 7-9 6-17 3-9 8-11 22-66	35.0 33.3 0.0 50 28.6 50.0 77.8 35.3 33.3 72.7
NO. 3 14 1 10 12 32 5 21 34 44 Tear	Name KeKe McKinn Tatyana Wyat Sabrina Haine Rhyne Howan Amanda Pasc Jaida Roper Blair Green Ogechi Anyag Emma King Nae Nae Cole m	t s d hal	Mi F 27: F 16: 3 26: 3 31: 3 25: 23: 22: 06: 12:	Reco n 46 33 14 29 16 40 43 24 39 16	ord: 1-1 FG M-A 3-6 4-8 2-7 4-16 0-7 3-3 3-10 0-3 2-5 1-1	3P M-A 0-1 0-1 1-2 2-8 0-1 1-1 0-3 0-0 2-5 0-0	FT M-A 0-0 2-3 2-2 4-5 0-0 6-8 1-2 1-2 1-2 0-0	R 01 4 3 2 4 0 0 0 2 0 0 1 1 2	8 ps 3 2 6 7 1 1 3 2 0 0 0 1	7 5 8 11 1 5 2 0 1 3	Fc pr 0 3 0 3 2 1 0 2 1 3	0 4 1 6 0 6 1 1 1	TP 6 10 7 14 0 13 7 1 7 2 0	ASS 1 0 3 5 3 2 1 0 0 0 0	TO 1 2 2 2 0 2 1 0 0 2 0 12	ST 0 0 3 5 1 2 0 0 0 0 0 11	Bi 85 3 1 0 2 0 0 0 0 0 0 0 0 0 0 0 0 0 0 0 0 0		2 2 1 1 1 1 1 1 1 2 2 2 2 2 2 2 2 2 2 2	/- 11 11 44 22 11 11 10 0 13 3	FT% Dead! Shootil 1st FG% 3PT% FT% 2nd FG% 3PT% FT% 3rd FG% 3PT% FT% 4th FG% 3PT% GM FG% 3PT%	Reli Rebi 7-20 1-3 0-0 5-15 0-6 2-4 4-14 2-4 7-9 6-17 3-9 8-11 22-66 6-22	35.0 33.3 33.3 0.0 50 50 50.0 77.6 35.3 33.3 72.7 33.3
NO. 3 14 1 10 12 32 5 21 34 44 Tear	Name KeKe McKinn Tatyana Wyat Sabrina Haine Rhyne Howan Amanda Pasc Jaida Roper Blair Green Ogechi Anyag Emma King Nae Nae Cole m	t s d hal	Mi F 27: F 16: 3 26: 3 31: 3 25: 23: 22: 06: 12:	Reco n 46 33 14 29 16 40 43 24 39 16	ord: 1-1 FG M-A 3-6 4-8 2-7 4-16 0-7 3-3 3-10 0-3 2-5 1-1	3P M-A 0-1 0-1 1-2 2-8 0-1 1-1 0-3 0-0 2-5 0-0	FT M-A 0-0 2-3 2-2 4-5 0-0 6-8 1-2 1-2 1-2 0-0	R 01 4 3 2 4 0 0 0 2 0 0 1 1 2	8 ps 3 2 6 7 1 1 3 2 0 0 0 1	7 5 8 11 1 5 2 0 1 3	Fc pr 0 3 0 3 2 1 0 2 1 3	0 4 1 6 0 6 1 1 1	TP 6 10 7 14 0 13 7 1 7 2 0	ASS 1 0 3 5 3 2 1 0 0 0 0	TO 1 2 2 2 0 2 1 0 0 2 0 12	ST 0 0 3 5 1 2 0 0 0 0 0 11	Bi 85 3 1 0 2 0 0 0 0 0 0 0 0 0 0 0 0 0 0 0 0 0		2 2 1 1 1 1 1 1 1 2 2 2 2 2 2 2 2 2 2 2	/- 11 11 44 22 11 11 10 0 13 3	FT% Dead! Shootli 1st FG% 3PT% FT% 2nd FG% 3PT% FT% 3PT% FT% 3PT% FT% GM FG% 3PT% FT% GM FG% 3PT% FT% FT% FT%	Ball Rebi 7-20 1-3 0-0 5-15 0-6 2-4 4-14 2-4 7-9 6-17 3-9 8-11 22-66 6-22 17-24	35.0 33.3 0.0 50 50.7 77.8 35.3 33.3 72.7 35.3 72.7
NO. 3 14 1 10 12 32 5 21 34 44 Tear	Name KeKe McKinn Tatyana Wyat Sabrina Haine Rhyne Howan Amanda Pasc Jaida Roper Blair Green Ogechi Anyag Emma King Nae Nae Cole m	t s d hal hal	Mi F 27: F 16: G 26: G 31: G 32: G 33: G 32: G 33: G 32: G 33: G 32: G 33: G 32: G 33: G 32: G 33: G 32: G 3	Reco n 46 33 14 29 16 40 43 24 39 16	ord: 1-1 FG M-A 3-6 4-8 2-7 4-16 0-7 3-3 3-10 0-3 2-5 1-1	3P M-A 0-1 0-1 1-2 2-8 0-1 1-1 0-3 0-0 2-5 0-0	FT M-A 0-0 2-3 2-2 4-5 0-0 6-8 1-2 1-2 1-2 0-0	R 01 4 3 2 4 0 0 0 2 0 0 1 1 2	8 ps 3 2 6 7 1 1 3 2 0 0 0 1	7 5 8 11 1 5 2 0 1 3	Fc pr 0 3 0 3 2 1 0 2 1 3	0 4 1 6 0 6 1 1 1	TP 6 10 7 14 0 13 7 1 7 2 0	ASS 1 0 3 5 3 2 1 0 0 0 0	TO 1 2 2 2 0 2 1 0 0 2 0 12	ST 0 0 3 5 1 2 0 0 0 0 0 11	Bi 85 3 1 0 2 0 0 0 0 0 0 0 0 0 0 0 0 0 0 0 0 0		2 2 1 1 1 1 1 1 1 2 2 2 2 2 2 2 2 2 2 2	/- 11 11 44 22 11 11 10 0 13 3	FT% Dead! Shootli 1st FG% 3PT% FT% 2nd FG% 3PT% FT% 3PT% FT% 3PT% FT% GM FG% 3PT% FT% GM FG% 3PT% FT% FT% FT%	Reli Rebi 7-20 1-3 0-0 5-15 0-6 2-4 4-14 2-4 7-9 6-17 3-9 8-11 22-66 6-22	35.0 33.3 0.0 50 50.7 77.8 35.3 33.3 72.7 35.3 72.7
NO. 3 14 1 10 12 32 5 21 34 44 Tear	. Name KeKe McKinn Tatyana Wyat Sabrina Haine Rhyne Howan Amanda Paso Jaida Roper Blair Green Ogechi Anyaga Emma King Nae Nae Cole m	t s d d d d d d d d d d d d d d d d d d	Mi F 27: F 16: 3 26: 3 31: 25: 23: 22: 06: 12: 07:	Reco n 46 33 14 29 16 40 43 24 39 16	ord: 1-1 FG M-A 3-6 4-8 2-7 4-16 0-7 3-3 3-10 0-3 2-5 1-1	0 3P MA 0-1 0-1 1-2 2-8 0-1 1-1 1-1 0-3 0-0 2-5 0-0	FT M-A 0-0 0-2-3 2-2-2 4-5-5 0-0 6-8 1-2 1-2-2 0-0 17-24	R 000 4 3 2 4 0 0 0 0 0 1 1 2 1 1 1 1 1 1 1 1 1 1 1 1	ebou 3 2 6 7 1 1 3 2 0 0 0 1 3 26	7 5 8 11 1 1 5 2 0 1 3 44	FG PF 0 3 0 3 2 1 0 2 1 3 15	0 4 1 6 0 6 1 1 1	TP 6 10 7 14 0 13 7 1 7 2 0 67	AS 1 0 3 5 3 2 1 0 0 0 0 15 T	TO 1 2 2 2 0 0 2 1 0 0 0 2 0 12 echr	ST 0 0 3 5 1 2 0 0 0 0 0 11 ical	Bi Bi Si		2 2 1 1 1 1 1 1 1 1 2 NON	/- 11 11 44 22 11 11 10 0 13 3	FT% Dead! Shootli 1st FG% 3PT% FT% 2nd FG% 3PT% FT% 3PT% FT% 3PT% FT% GM FG% 3PT% FT% GM FG% 3PT% FT% FT% FT%	Ball Rebi 7-20 1-3 0-0 5-15 0-6 2-4 4-14 2-4 7-9 6-17 3-9 8-11 22-66 6-22 17-24	35.0 33.3 0.0 50 50.7 77.8 35.3 33.3 72.7 35.3 72.7
NO. 3 14 1 10 12 32 5 21 34 44 Tear Tota	Name KeKe McKinn Tatyana Wyst Sabrina Haine Rhyne Howan Amanda Pasc Jaida Roper Blair Green Ogechi Anyag Emma King Nae Nae Cole m als	t s d d d d d d d d d d d d d d d d d d	Min F 27: 16: 26: 26: 26: 26: 26: 26: 26: 26: 27: 27: 27: 27: 27: 27: 27: 27: 27: 27	Reco n 46 333 14 29 16 40 43 24 39 16	ord: 1-4 FG M-A 3-6 4-8 2-7 4-16 0-7 3-3 3-10 0-3 2-5 1-1	0 3P M-A 0-1 0-1 1-2 2-8 0-1 1-1 0-3 0-0 2-5 0-0 6-22	FT M-A 0-0 0-2-3 2-2-2 4-5-5 0-0 6-8 1-2 1-2-2 0-0 17-24	R 000 4 3 2 4 0 0 0 0 0 1 1 2 1 1 1 1 1 1 1 1 1 1 1 1	ebou 3 2 6 7 1 1 3 2 0 0 1 1 3 2 6 7 1 1 3 2 6 7 1 1 1 1 1 1 1 1 1 1 1 1 1	7 5 8 11 1 5 2 0 1 3 44	Fo PF 0 3 0 3 2 1 0 2 1 3 3 15	0 4 1 6 0 6 1 1 1	TP 6 10 7 14 0 13 7 1 7 2 0 67	AS 1 0 3 5 3 2 1 0 0 0 0 15 T	TO 1 2 2 2 0 2 1 0 0 2 2 0 12 echr	ST 0 0 3 5 1 2 0 0 0 0 0 111 iical	Bi B		2 2 1 1 1 1 1 1 1 3 2 NON	/- 11 11 44 22 11 11 10 0 13 3	FT% Dead! Shootli 1st FG% 3PT% FT% 2nd FG% 3PT% FT% 3PT% FT% 3PT% FT% GM FG% 3PT% FT% GM FG% 3PT% FT% FT% FT%	Ball Rebi 7-20 1-3 0-0 5-15 0-6 2-4 4-14 2-4 7-9 6-17 3-9 8-11 22-66 6-22 17-24	35.0 33.3 0.0 50 50.7 77.8 35.3 33.3 72.7 35.3 72.7
NO. 3 14 1 10 12 32 5 21 34 44 Team	Name Keke McKinn Tatyana Wyat Sabrina Haine Rityne Howan Amanda Pasc Jaida Roper Blair Green Ogechi Anyag Nae Nae Cole ma King Sabrina Haine Sabrina Haine Sabrina Haine Sabrina Haine Sabrina King Sabrina King Sabrina King	MOUNT 1 (1812:04) : 6(1812:04)	Mi F 27: F 16: 3 26: 3 31: 3 25: 23: 22: 06: 12: 07:	Reco n 46 333 14 29 16 40 43 24 39 16	ord: 1-4 FG M-A 3-6 4-8 2-7 4-16 0-7 3-3 3-10 0-3 2-5 1-1 Tu 1) Pe	0 3P M-A 0-1 0-1 1-2 2-8 0-1 1-1 0-3 0-0 2-5 0-0 6-22	FT M-A 0-0 0-0 2-3 2-2 4-5 0-0 6-8 1-2 1-2 0-0 17-24 mom	R 01 4 3 2 4 4 0 0 0 0 1 1 2 1 1 1 1 1 1 1 1 1 1 1 1 1	8 DR 3 2 6 7 1 1 3 2 0 0 1 1 3 2 6 MOUN 10 10 10	7 5 8 11 1 5 2 0 1 3 44	0 3 0 3 2 1 0 2 1 3 15 UK 29 20	uls FD 0 4 1 6 0 6 1 1 1 0	TP 6 10 7 14 0 13 7 1 7 2 0 67	AS 1 0 3 5 3 2 1 0 0 0 0 T T T iodd	TO 1 2 2 2 0 2 1 0 0 2 2 0 12 echr	ST 0 0 3 5 1 2 0 0 0 0 0 111 iical	Bi B	uls::llock:	2 2 1 1 1 1 1 1 1 1 1 1 1 1 1 1 1 1 1 1	/- 11 11 44 22 11 11 10 0 13 3	FT% Dead! Shootli 1st FG% 3PT% FT% 2nd FG% 3PT% FT% 3PT% FT% 3PT% FT% GM FG% 3PT% FT% GM FG% 3PT% FT% FT% FT%	Ball Rebi 7-20 1-3 0-0 5-15 0-6 2-4 4-14 2-4 7-9 6-17 3-9 8-11 22-66 6-22 17-24	35.0 33.3 0.0 50 50.7 77.8 35.3 33.3 72.7 35.3 72.7
NO. 3 14 1 10 12 32 5 21 34 44 Tear Tota	Name Keike McKinn Tatyana Wyat Sabrina Haira Rityne Howana Rityne Howana Amanda Paso Jaida Roper Blair Green Ogechi Anyae Emma King Nae Nae Cole m gest lead t Scoring Run d Changes	MOUNT 1 (1st 2:04) 2	Mi F 27: F 16: 3 26: 3 31: 3 25: 23: 22: 06: 12: 07:	Reco n 46 333 14 29 16 40 43 24 39 16	ord: 1-4 FG M-A 3-6 4-8 2-7 4-16 0-7 3-3 3-10 0-3 2-5 1-1 22-66	3P MA 0-1 1-2 2-8 0-1 1-1 0-3 2-5 0-0 6-22 sints fr	FT MA 0-0 2-3 2-2 4-5 0-0 6-8 1-2 1-2 1-2 0-0 17-24	R 01 4 3 2 4 4 0 0 0 0 1 1 2 1 1 1 1 1 1 1 1 1 1 1 1 1	8 DR 3 2 6 7 1 1 3 2 0 0 0 1 1 3 2 6 0 1 1 1 0 1 0 1 0 1 0 1 0 1 0 1 0 1 0	7 5 8 11 1 5 2 0 1 3 44	9 15 UK 29 20 13	uls FD 0 4 1 6 0 6 1 1 1 0	TP 6 10 7 14 0 13 7 1 7 2 0 67	AS 1 0 3 5 3 2 1 0 0 0 0 T T T iodd	TO 1 2 2 2 0 2 1 0 0 2 2 0 12 echr	ST 0 0 3 5 1 2 0 0 0 0 0 111 iical	Bi B	uls::llock:	2 2 1 1 1 1 1 1 1 3 2 NON	/- 11 11 44 22 11 11 10 0 13 3	FT% Dead! Shootli 1st FG% 3PT% FT% 2nd FG% 3PT% FT% 3PT% FT% 3PT% FT% GM FG% 3PT% FT% GM FG% 3PT% FT% FT% FT%	Ball Rebi 7-20 1-3 0-0 5-15 0-6 2-4 4-14 2-4 7-9 6-17 3-9 8-11 22-66 6-22 17-24	35.0 33.3 0.0 50 50.0 77.8 35.3 33.3 72.7 35.3 72.7
NO. 3 14 1 10 12 32 5 21 34 44 Tear Tota	Name Keke McKinn Tatyana Wyat Sabrina Haine Rityne Howan Amanda Pasc Jaida Roper Blair Green Ogechi Anyag Nae Nae Cole ma King Sabrina Haine Sabrina Haine Sabrina Haine Sabrina Haine Sabrina King Sabrina King Sabrina King	MOUNT 1 (1812:04) : 6(1812:04)	Mi F 27: F 16: 3 26: 3 31: 3 25: 23: 22: 06: 12: 07:	Reco n 46 333 14 299 16 40 43 224 339 16	FG M-A 3-6 4-8 4-7 4-16 0-7 3-3 3-10 0-3 2-5 1-1 Tu 22-66 Fa	0 3P M-A 0-1 1-2 2-8 0-1 1-1 0-3 0-0 2-5 0-0 6-22	FT MA 0-0 2-3 2-2 4-5 0-0 6-8 1-2 1-2 1-2 0-0 17-24	R 01 4 3 2 4 4 0 0 0 0 1 1 2 1 1 1 1 1 1 1 1 1 1 1 1 1	8 DR 3 2 6 7 1 1 3 2 0 0 1 1 3 2 6 MOUN 10 10 10	7 5 8 11 1 1 5 2 0 1 3 44	0 3 0 3 2 1 0 2 1 3 15 UK 29 20	uls FD 0 4 1 6 0 6 1 1 1 0	TP 6 10 7 14 0 13 7 1 7 2 0 67	ASS 1 0 3 5 3 2 1 0 0 0 0 15 T	TO 1 2 2 2 0 0 2 1 0 0 2 2 0 12 echr	ST 0 0 0 3 5 1 2 0 0 0 0 0 11 iical erio	Bi st 3 1 0 0 0 0 0 0 0 0 0 0 0 0 0 0 0 0 0 0	locks But O O O O O O O O O	2 2 1 1 1 1 1 1 1 1 1 1 1 1 1 1 1 1 1 1	/- 11 11 44 22 11 11 10 0 13 3	FT% Dead! Shootli 1st FG% 3PT% FT% 2nd FG% 3PT% FT% 3PT% FT% 3PT% FT% GM FG% 3PT% FT% GM FG% 3PT% FT% FT% FT%	Ball Rebi 7-20 1-3 0-0 5-15 0-6 2-4 4-14 2-4 7-9 6-17 3-9 8-11 22-66 6-22 17-24	35.0 33.3 0.0 33.3 0.0 50 28.6 50.0 77.8 35.3 33.3 72.7 33.3 77.8

Notables: This was the second all-time meeting in an exhibition game between Kentucky and Southern Indiana. The Wildcats and Screaming Eagles also played in 2017 with the Wildcats earning a 87-56 win ... Kentucky used a 12-0 run over five minutes of play to end the first quarter on a 18-6 run and take a 22-10 lead into the first quarter break ... The Wildcats forced Southern Indiana into 20 turnovers and scored 35 points off those miscues.

2

KENTUCKY 67, MIDDLE TENNESSEE 55 - FINAL

Nov. 10, 2019 • Murfreesboro, Tenn. (Murphy Center)



<u> LIVESTATS</u>

Notables: After Mount St. Mary's tied the game 18-18 midway through the second quarter, UK went on a 9-0 run to open up the lead before Mount St. Mary's hit a 3-pointer at the buzzer to end the quarter with UK up 27-21 ... Kentucky's 27 points in the first half was its fewest in the first half against a non-conference team since it had 21 against Virginia last season inside Rupp Arena ... UK finished with 29 points off turnovers, 20 paint points and 30 bench points.

3

KENTUCKY 67, STETSON 48 - FINAL

Nov. 13, 2019 • Lexington, Ky. (Memorial Coliseum)

								oi Boo	inetha											Game Tin	
										ШΒα	Sco	re - F	inal								
							s	tets	on a	t Ke	ntu	icky	,								dance:
NC	20.20					11		9 Merr					on, Ky							Attent	dance:
	-						2	2019-2	D Won	nen's	Bask	theil			-			. 7	Cameron Inou	- Charles	
Stetso	vn - 48		Re	cord: 1	4										-	TPC-UMI	e. mar		, Carreron moo	ti, Jingriai	INC LUG P
				FG	3P	FT	Re	bou	nds	For	uls	TP	AS	то	ST	Blo	cks		Shoot	ng By P	eriod
NO.	Name		Min	M-A	M-A	M-A	on	DR	тот	PF	FD	IP	AS	10	51	85	BA	+/-	1st FG%	4-16	25
	Day'Neshia Ba			1-8	0-3	0-0	2	6	8	5	1	2	3	5	1	0	0	-15	3PT%	0-4	0.
	Kendall Lentz	F		0-3	0-1	0-0	1	0	1	2	0	0	0	0	0	0	0	-13	FT%	0-0	
	Megan Vincen			4-5	0-0	1-2	3	3	6	3	2	9	0	3	0	1	0	-17	2 nd FG%	5-16	31
2	Tonysha Curry	y G	03:58	0-1	0-0	0-0	0	0	0	1	0	0	0	1	0	0	0	-5	3PT%	2-7	28
	Jon'Nita Henry			3-7	1-4	0-0	0	5	5	0	0	7	0	1	2	1	1	-13	FT%	0-0	
11	Tippy Roberts	on	18:46	0-2	0-0	0-0	0	2	2	0	0	0	3	3	2	0	0	-2	ard FG%	5-11	45
4 .	Jamiya Turner		15:29	1-6	0-2	0-0	1	3	4	2	0	2	2	3	0	0	0	-7	3PT%	0.2	0
	Kennedi Colck	ough	25:42	3-7	0-0	4-6	3	3	6	3	3	10	2	2	1	0	1	-9	FT%	0-0	
32	Kimia Carter		22:09	4-5	1-1	1-2	0	1	1	1	3	10	1	0	2	0	0	-6	4th FG%	5.9	55
34	Maddie Novak		22:54	3-8	2-6	0-0	0	6	6	2	0	8	0	2	1	0	2	-8	3PT%	2.4	50
Team	n		•	•		•	0	2	2			0		4				•	FT%	6.10	-
Total	s			19-52	4-17	6-10	10	31	41	19	9	48	11	24	9	2	4	-19	GM FG%	19.52	36
					_			_			_		-			_					23
																		ONE	207%		
															ncai	Fou	ıls::N	ONE	3PT% FT%	4-17 6-10	
															ncai	Fou	ils::N	ONE	FT%	6-10	60
Centus	cky - 67		Re	cord: 3-	0								•		nicai	Fou	ils::N	ONE	FT%		60
Centu	cky - 67		Re	FG	3P	FT	R	ebou	ınds	Fo	uls	TO				Ble	ocks	1	FT% Dead	6-10	60 ounds
NO.	Name		Min	FG M-A	3P M-A	M-A	OF	DR	тот	PF	FD	TP	AS	то	ST	Ble	ocks	4,5-	FT% Dead Shoot 1st FG%	6-10 Ball Reb ng By P 5-15	eriod
NO.	Name KeKe McKinns		Min 32:49	FG M-A	3P M-A 1-3	M-A 3-4	08	6	TOT 10	0	FD 5	10	AS	то	ST	Ble ss	ocks BA	+/- 16	FT% Dead Shoot 1** FG% 3PT%	6-10 Ball Reb ng By P 5-15 2-4	eriod 33 50
NO. 3 14	Name KeKe McKinne Tatyana Wyati	, F	Min 32:49 17:21	FG M-A 3-8 3-13	3P M-A 1-3 0-1	M-A 3-4 3-3	4 6	6 4	10 10	р г 0	5 4	10	AS 4 0	TO 0	ST 0 1	Ble BS	OCKS BA 0	+/- 16 19	FT% Dead Shoot 1st FG% 3PT% FT%	6-10 Ball Reb ng By P 5-15	eriod 33 50
NO. 3 14 1	Name KeKe McKinne Tatyana Wyati Sabrina Haine	t F	Min 32:49 17:21 21:32	FG M-A 3-8 3-13 2-4	3P M-A 1-3 0-1 1-3	M-A 3-4 3-3 3-9	on 4 6 4	6 4 2	10 10 6	0 1 0	5 4 7	10 9 8	4 0 0	0 1 0	ST 0 1 1	Blo 85 2 1 0	OCKS BA 0 0	+/- 16 19 15	FT% Dead Shoot 1st FG% 3PT% FT% 2nd FG%	6-10 Ball Reb ng By P 5-15 2-4 1-6 8-22	60 ounds eriod 33 50 16 36
NO. 3 14 1	Name KeKe McKinns Tatyana Wyati Sabrina Haine Rhyne Howard	t F	Min 32:49 17:21 21:32 34:39	FG M-A 3-8 3-13 2-4 11-21	3P M-A 1-3 0-1 1-3 2-8	M-A 3-4 3-3 3-9 0-0	6 4 3	6 4 2 2	10 10 6 5	0 1 0 3	5 4 7 0	10 9 8 24	4 0 0 2	0 1 0 2	0 1 1	Ble 85 2 1 0 1	OCKS BA 0 0 0	+/- 16 19 15 21	FT% Dead Shoot 1st FG% 3PT% FT% 2nd FG% 3PT%	6-10 Ball Reb ng By P 5-15 2-4 1-6 8-22 0-5	60 ounds eriod 33 50 16 36
NO. 3 14 1 10 12	Name KeKe McKinne Tatyana Wyate Sabrina Haine Rhyne Howard Amanda Pasc	t F s G d G hal G	Min 32:49 17:21 21:32 34:39 24:02	FG M-A 3-8 3-13 2-4 11-21 3-9	3P M-A 1-3 0-1 1-3 2-8 0-0	M-A 3-4 3-3 3-9 0-0 0-0	0# 4 6 4 3	6 4 2 2	10 10 6 5	0 1 0 3 2	5 4 7 0	10 9 8 24 6	4 0 0 2 4	0 1 0 2	0 1 1 1 2	Ble 85 2 1 0 1 0	0 0 0 0 1	+/- 16 19 15 21	FT% Dead Shoot 1st FG% 3PT% FT% 2nd FG%	6-10 Ball Reb ng By P 5-15 2-4 1-6 8-22	60 ounds eriod 33 50 16 36
NO. 3 14 1 10 12 21	Name KeKe McKinns Tatyana Wyati Sabrina Haine Rhyne Howard Amanda Pasc Ogechi Anyag	t F s G d G hal G	Min 32:49 17:21 21:32 34:39 24:02 08:39	FG M-A 3-8 3-13 2-4 11-21 3-9 1-3	3P M-A 1-3 0-1 1-3 2-8 0-0 0-0	M-A 3-4 3-3 3-9 0-0 0-0 0-0	0# 4 6 4 3 1	6 4 2 2 0 3	10 10 6 5 1 3	0 1 0 3 2	5 4 7 0 0	10 9 8 24 6 2	4 0 0 2 4 0	0 1 0 2 1	0 1 1 1 2 0	Ble 85 2 1 0 1 0	0 0 0 0 1 1	+/- 16 19 15 21 12 0	FT% Dead Shoot 1st FG% 3PT% FT% 2nd FG% 3PT%	6-10 Ball Reb ng By P 5-15 2-4 1-6 8-22 0-5	60 ounds eriod 33 50 16 36 0
NO. 3 14 1 10 12 21	Name KeKe McKinns Tatyana Wyati Sabrina Haine Rhyne Howard Amanda Pasc Ogechi Anyag Jaida Roper	t F s G d G hal G	Min 32:49 17:21 21:32 34:39 24:02 08:39 26:18	FG M-A 3-8 3-13 2-4 11-21 3-9 1-3 0-7	3P MA 1-3 0-1 1-3 2-8 0-0 0-0 0-3	3-4 3-3 3-9 0-0 0-0 0-0	0# 4 6 4 3	6 4 2 2	10 10 6 5 1 3 4	0 1 0 3 2 0 0	5 4 7 0	10 9 8 24 6 2	4 0 0 2 4 0 8	0 1 0 2 1 1 5	ST 0 1 1 1 2 0 4	Bis 2 1 0 1 0 0 0 0	0 0 0 0 1 1 0	+/- 16 19 15 21 12 0 7	FT% Dead Shoot 1st FG% 3PT% FT% 2nd FG% 3PT% FT%	6-10 Ball Reb ng By P 5-15 2-4 1-6 8-22 0-5 3-4	90 ounds eriod 33 50 16 36 0
NO. 3 14 1 10 12 21 32 5	Name KeKe McKinne Tatyana Wyati Sabrina Haine Rhyne Howare Amanda Pasc Ogochi Anyag Jaida Roper Blair Green	t F s G d G hal G aligbo	Min 32:49 17:21 21:32 34:39 24:02 08:39 26:18 22:19	FG 8-A 3-8 3-13 2-4 11-21 3-9 1-3 0-7 3-8	3P M-A 1-3 0-1 1-3 2-8 0-0 0-0 0-3 0-2	M-A 3-4 3-3 3-9 0-0 0-0 0-0	0# 4 6 4 3 1	6 4 2 2 0 3 4	10 10 6 5 1 3 4	0 1 0 3 2	5 4 7 0 0 1 1	10 9 8 24 6 2 0 8	4 0 0 2 4 0 8 0	0 1 0 2 1	ST 0 1 1 1 2 0 4 4 0	Bli ss 2 1 0 1 0 0 0 0 0 0	0 0 0 0 1 1 0 0 0	+/- 16 19 15 21 12 0 7	FT% Dead Shoot 1st FG% 3PT% FT% 2nd FG% 3PT% FT% 3PT% FT%	6-10 Ball Rebing By Pr 5-15 2-4 1-6 8-22 0-5 3-4 6-20	60 ounds ariod 33 50 16 38 0 :
NO. 3 14 1 10 12 21 32 5 44	Name KeKe McKinni Tatyana Wyati Sabrina Haine Rityne Howari Amanda Pasc Ogechi Anyagi Jaida Roper Blair Green Nae Nae Cole	t F s G d G hal G aligbo	Min 32:49 17:21 21:32 34:39 24:02 08:39 26:18 22:19 06:35	FG M-A 3-8 3-13 2-4 11-21 3-9 1-3 0-7	3P MA 1-3 0-1 1-3 2-8 0-0 0-0 0-3	3-4 3-3 3-9 0-0 0-0 0-0	0# 4 6 4 3 1 0 0	6 4 2 2 0 3 4 1	10 10 6 5 1 3 4 2	0 1 0 3 2 0 0 2	5 4 7 0 0 1 1 1	10 9 8 24 6 2 0 8 0	4 0 0 2 4 0 8 0 0 0	TO 0 1 0 2 1 1 5 1	0 1 1 1 1 2 0 4 0 0	Bli ss 2 1 0 1 0 0 0 0 0 0 0	0 0 0 0 0 1 1 0 0 0 0 0	+/- 16 19 15 21 12 0 7 9 -2	FT% Dead Shoot 1st FG% 3PT% FT% 2nd FG% 3PT% FT% 3rd FG% 3PT% FT% FT%	6-10 Ball Rebing By Pr 5-15 2-4 1-6 8-22 0-5 3-4 6-20 1-6	60 ounds eriod 33 50 16 36 0 :
NO. 3 14 1 10 12 21 32 5 44	Name KeKe McKinne Tatyana Wyati Sabrina Haine Rhyne Howare Amanda Pasc Ogochi Anyag Jaida Roper Blair Green	t F s G d G hal G aligbo	Min 32:49 17:21 21:32 34:39 24:02 08:39 26:18 22:19	FG 8-A 3-8 3-13 2-4 11-21 3-9 1-3 0-7 3-8	3P M-A 1-3 0-1 1-3 2-8 0-0 0-0 0-3 0-2	3-4 3-3 3-9 0-0 0-0 0-0 0-0 2-2	0# 4 6 4 3 1 0 0	6 4 2 2 0 3 4	10 10 6 5 1 3 4	0 1 0 3 2 0 0	5 4 7 0 0 1 1	10 9 8 24 6 2 0 8	4 0 0 2 4 0 8 0	0 1 0 2 1 1 5	ST 0 1 1 1 2 0 4 4 0	Bli ss 2 1 0 1 0 0 0 0 0 0	0 0 0 0 1 1 0 0 0	+/- 16 19 15 21 12 0 7	FT% Dead Shoot 1st FG% 3PT% FT% 2nd FG% 3PT% FT% 3PT% 3PT% 3PT%	6-10 Ball Rebr ng By Pr 5-15 2-4 1-6 8-22 0-5 3-4 6-20 1-6 4-5	90 ounds eriod 33 50 16 36 0 : : 30 16 41
NO. 3 14 1 10 12 21 32 5 44	Name KeKe McKinn Tatyana Wyatt Sabrina Haine Rhyne Howara Amanda Pasc Ogechi Anyag Jaida Roper Blair Green Nae Nae Cole Emma King	t F s G d G hal G aligbo	Min 32:49 17:21 21:32 34:39 24:02 08:39 26:18 22:19 06:35	FG 8-A 3-8 3-13 2-4 11-21 3-9 1-3 0-7 3-8 0-1	3P M-A 1-3 0-1 1-3 2-8 0-0 0-0 0-3 0-2 0-0	3-4 3-3 3-9 0-0 0-0 0-0 0-0 2-2 0-0	0# 4 6 4 3 1 0 0	6 4 2 2 0 3 4 1 0	10 10 6 5 1 3 4 2	0 1 0 3 2 0 0 2	5 4 7 0 0 1 1 1	10 9 8 24 6 2 0 8 0	4 0 0 2 4 0 8 0 0 0	TO 0 1 0 2 1 1 5 1	0 1 1 1 1 2 0 4 0 0	Bli ss 2 1 0 1 0 0 0 0 0 0 0	0 0 0 0 0 1 1 0 0 0 0 0	+/- 16 19 15 21 12 0 7 9 -2	FT% Dead Shoot 1st FG% 3PT% FT% 2st FG% 3PT% FT% 3st FG% 3PT% 3pt FG% 3PT% 4st FG% 3PT% 4st FG% 3PT%	6-10 Ball Reb ng By P 5-15 2-4 1-6 8-22 0-5 3-4 6-20 1-6 4-5 7-17 1-5	60 ounds eriod 33 50 16 36 6 1 16 1 16 1 16 1 16 1 16 1 16
NO. 3 14 1 10 12 21 32 5 44 34	Name KeKe McKinnt Tatyana Wyatt Sabrina Haine Rhyne Howard Amanda Pasc Ogechi Anyag Jaida Roper Blair Green Nae Nae Cole Emma King	t F s G d G hal G aligbo	Min 32:49 17:21 21:32 34:39 24:02 08:39 26:18 22:19 06:35	FG 8-A 3-8 3-13 2-4 11-21 3-9 1-3 0-7 3-8 0-1	3P M-A 1-3 0-1 1-3 2-8 0-0 0-0 0-3 0-2 0-0	3-4 3-3 3-9 0-0 0-0 0-0 0-0 2-2 0-0	4 6 4 3 1 0 0 1 0 0	6 4 2 2 0 3 4 1 0	10 10 6 5 1 3 4 2 0	0 1 0 3 2 0 0 2	5 4 7 0 0 1 1 1	10 9 8 24 6 2 0 8 0	4 0 0 2 4 0 8 0 0 0	TO 0 1 0 2 1 1 5 1 1 0	0 1 1 1 1 2 0 4 0 0	Bli ss 2 1 0 1 0 0 0 0 0 0 0	0 0 0 0 0 1 1 0 0 0 0 0	+/- 16 19 15 21 12 0 7 9 -2	FT% Dead Shoot 1st FG% 3PT% FT% 2nd FG% 3PT% FT% 3rd FG% 3PT% FT% 4th FG%	6-10 Ball Rebr ng By P 5-15 2-4 1-6 8-22 0-5 3-4 6-20 1-6 4-5 7-17	600 ounds eriod 333 500 166 388 30 166 1 11 200 11 11
NO. 3 14 1 10 12 21 32 5 44 34 Team	Name KeKe McKinnt Tatyana Wyatt Sabrina Haine Rhyne Howard Amanda Pasc Ogechi Anyag Jaida Roper Blair Green Nae Nae Cole Emma King	t F s G d G hal G aligbo	Min 32:49 17:21 21:32 34:39 24:02 08:39 26:18 22:19 06:35	FG M-A 3-8 3-13 2-4 11-21 3-9 1-3 0-7 3-8 0-1 0-0	3P M-A 1-3 0-1 1-3 2-8 0-0 0-0 0-3 0-2 0-0 0-0	M-A 3-4 3-3 3-9 0-0 0-0 0-0 2-2 0-0 0-0	4 6 4 3 1 0 0 1 0 0	6 4 2 2 0 3 4 1 0	10 10 6 5 1 3 4 2 0	0 1 0 3 2 0 0 2 1 0	5 4 7 0 0 1 1 1 0 0	10 9 8 24 6 2 0 8 0 0	AS 4 0 0 0 2 4 0 8 0 0 0 0	TO 0 1 0 2 1 1 5 1 1 0 0 0 1 1 1 0 1 1 1 1 1 1 1 1	ST 0 1 1 1 2 0 4 0 0 0 0 9	Bli 85 2 1 0 0 1 0 0 0 0 0 0 0 0 0	0 0 0 0 1 1 0 0 0 0 0 0 0 0 0 0 0 0 0 0	+/- 16 19 15 21 12 0 7 9 -2 -2	FT% Dead Shoot 1st FG% 3PT% FT% 2sd FG% 3PT% 5FT% 3sd FG% 3pT% FT% 4sh FG% 3spT% FT%	6-10 Ball Reb ng By P 5-15 2-4 1-6 8-22 0-5 3-4 6-20 1-6 4-5 7-17 1-5 3-3	600 ounds eriod 333 500 166 386 00 166 141 200 111 355
NO. 3 14 1 10 12 21 32 5 44 34 Team	Name KeKe McKinnt Tatyana Wyatt Sabrina Haine Rhyne Howard Amanda Pasc Ogechi Anyag Jaida Roper Blair Green Nae Nae Cole Emma King	t F s G d G hal G aligbo	Min 32:49 17:21 21:32 34:39 24:02 08:39 26:18 22:19 06:35	FG M-A 3-8 3-13 2-4 11-21 3-9 1-3 0-7 3-8 0-1 0-0	3P M-A 1-3 0-1 1-3 2-8 0-0 0-0 0-3 0-2 0-0 0-0	M-A 3-4 3-3 3-9 0-0 0-0 0-0 2-2 0-0 0-0	4 6 4 3 1 0 0 1 0 0	6 4 2 2 0 3 4 1 0	10 10 6 5 1 3 4 2 0	0 1 0 3 2 0 0 2 1 0	5 4 7 0 0 1 1 1 0 0	10 9 8 24 6 2 0 8 0 0	AS 4 0 0 0 2 4 0 8 0 0 0 0	TO 0 1 0 2 1 1 5 1 1 0 0 0 1 1 1 0 1 1 1 1 1 1 1 1	ST 0 1 1 1 2 0 4 0 0 0 0 9	Bli 85 2 1 0 0 1 0 0 0 0 0 0 0 0 0	0 0 0 0 1 1 0 0 0 0 0 0 0 0 0 0 0 0 0 0	+/- 16 19 15 21 12 0 7 9 -2	FT% Dead Shoot 1st FG% 3PT% FT% 2sd FG% 3PT% FT% 3sd FG% 3PT% FT% 4sh FG% 3PT% FT% GM FG% 3PT%	6-10 Ball Reb ng By P 5-15 2-4 1-6 8-22 0-5 3-4 6-20 1-6 4-5 7-17 1-5 3-3 26-74 4-20	60 ounds eriod 33 50 166 366 0 166 17 20 18 20 18 20 20 20 20 20 20 20 20 20 20 20 20 20
NO. 3 14 1 10 12 21 32 5 44 34 Team	Name KeKe McKinnt Tatyana Wyatt Sabrina Haine Rhyne Howard Amanda Pasc Ogechi Anyag Jaida Roper Blair Green Nae Nae Cole Emma King	t F s G d G hal G aligbo	Min 32:49 17:21 21:32 34:39 24:02 08:39 26:18 22:19 06:35	FG M-A 3-8 3-13 2-4 11-21 3-9 1-3 0-7 3-8 0-1 0-0	3P M-A 1-3 0-1 1-3 2-8 0-0 0-0 0-3 0-2 0-0 0-0	M-A 3-4 3-3 3-9 0-0 0-0 0-0 2-2 0-0 0-0	4 6 4 3 1 0 0 1 0 0	6 4 2 2 0 3 4 1 0	10 10 6 5 1 3 4 2 0	0 1 0 3 2 0 0 2 1 0	5 4 7 0 0 1 1 1 0 0	10 9 8 24 6 2 0 8 0 0	AS 4 0 0 0 2 4 0 8 0 0 0 0	TO 0 1 0 2 1 1 5 1 1 0 0 0 1 1 1 0 1 1 1 1 1 1 1 1	ST 0 1 1 1 2 0 4 0 0 0 0 9	Bli 85 2 1 0 0 1 0 0 0 0 0 0 0 0 0	0 0 0 0 1 1 0 0 0 0 0 0 0 0 0 0 0 0 0 0	+/- 16 19 15 21 12 0 7 9 -2 -2	FT% Dead Shoot 1st FG% 3PT% FT% 2st FG% 3PT% FT% 4st FG% 3PT% FT% GM FG% 3PT% FT%	6-10 Ball Reb ng By P 5-15 2-4 1-6 8-22 0-5 3-4 6-20 1-6 4-5 7-17 1-5 3-3 26-74	600 ounds eriod 333 500 166 386 411 200 111 355 200 61
NO. 3 14 1 10 12 21 32 5 44 34 Team	Name KeKe McKinnt Tatyana Wyatt Sabrina Haine Rhyne Howard Amanda Pasc Ogechi Anyag Jaida Roper Blair Green Nae Nae Cole Emma King	t F s G d G hal G aligbo	Min 32:49 17:21 21:32 34:39 24:02 08:39 26:18 22:19 06:35	FG M-A 3-8 3-13 2-4 11-21 3-9 1-3 0-7 3-8 0-1 0-0	3P M-A 1-3 0-1 1-3 2-8 0-0 0-0 0-3 0-2 0-0 0-0 4-20	M-A 3-4 3-3 3-9 0-0 0-0 0-0 2-2 0-0 0-0	4 6 4 3 1 0 0 1 0 0	6 4 2 2 0 3 4 1 0 0 0 0	10 10 6 5 1 3 4 2 0 0 0	0 1 0 3 2 0 0 2 1 0	5 4 7 0 0 1 1 1 0 0	10 9 8 24 6 2 0 8 0 0 0	AS 4 0 0 0 2 4 0 8 0 0 0 0 18 T	0 1 0 2 1 1 5 1 1 0 0 1 2	ST 0 1 1 1 2 0 4 0 0 0 0 9 mical	Bli 85 2 1 0 1 0 0 0 0 0 4	0 0 0 0 1 1 0 0 0 0 0 0 0 0 0 0 0 0 0 0	+/- 16 19 15 21 12 0 7 9 -2 -2	FT% Dead Shoot 1st FG% 3PT% FT% 2st FG% 3PT% FT% 4st FG% 3PT% FT% GM FG% 3PT% FT%	6-10 Ball Reb ng By P 5-15 2-4 1-6 8-22 0-5 3-4 6-20 1-6 4-5 7-17 1-5 3-3 26-74 4-20 11-18	600 ounds eriod 333 500 166 386 411 200 111 355 200 61
NO. 3 14 1 10 12 21 32 5 44 34 Team Total	Name KeKe McKinn Tatyana Wyat Sabrina Haine Rhyne Howar Amanda Paso Ogechi Anyag Jaida Roper Blair Green Nae Nae Cole Emma King n	t F s G d G hal G aligbo	Min 32:49 17:21 21:32 34:39 24:02 08:39 26:18 22:19 06:35 05:46	FG M-A 3-8 3-13 2-4 11-21 3-9 1-3 0-7 3-8 0-1 0-0 26-74	3P M-A 1-3 0-1 1-3 2-8 0-0 0-0 0-3 0-2 0-0 0-0 0-0 0-0	3-4 3-3 3-9 0-0 0-0 0-0 0-0 0-0 11-18	4 6 4 3 1 0 0 1 0 0	6 4 2 2 0 3 4 1 0 0 0 0 22 STE	10 10 6 5 1 3 4 2 0 0 0	0 1 0 3 2 0 0 2 1 0	5 4 7 0 0 1 1 1 0 0	10 9 8 24 6 2 0 8 0 0 0 67	AS 4 0 0 0 2 4 4 0 0 0 0 0 0 18 T	0 1 0 2 1 1 5 1 1 0 0 12 echr	ST 0 1 1 1 2 0 4 0 0 0 0 9 mical	Bli	0 0 0 0 0 1 1 0 0 0 0 0 0 0 0 0 0 0 0 0	+/- 16 19 15 21 12 0 7 9 -2 -2	FT% Dead Shoot 1st FG% 3PT% FT% 2st FG% 3PT% FT% 4st FG% 3PT% FT% GM FG% 3PT% FT%	6-10 Ball Reb ng By P 5-15 2-4 1-6 8-22 0-5 3-4 6-20 1-6 4-5 7-17 1-5 3-3 26-74 4-20 11-18	600 ounds eriod 333 500 166 386 411 200 111 355 200 61
NO. 3 14 1 10 12 21 32 5 44 34 Team Total	Name KeKe McKinn Tatyana Wyat Sabrina Haine Rhyne Howar Amanda Paso Ogechi Anyag Jaida Roper Blair Green Nae Nae Cole Emma King n	s G d G hal G aligbo STET 0 (1 st 10:00);	Min 32:49 17:21 21:32 34:39 26:18 22:19 06:35 05:46 UK 20 (4 th 1	FG M-A 3-8 3-13 2-4 11-21 3-9 1-3 0-7 3-8 0-1 0-0 26-74	3P M-A 1-3 0-1 1-3 2-8 0-0 0-0 0-3 0-2 0-0 0-0 4-20	3-4 3-3 3-9 0-0 0-0 0-0 0-0 0-0 11-18	4 6 4 3 1 0 0 1 0 0	6 4 2 2 0 3 4 1 0 0 0 0	10 10 10 6 5 1 3 4 2 0 0 0 41 T U	0 1 0 3 2 0 0 2 1 0 9	7 0 0 1 1 1 0 0 19	10 9 8 24 6 2 0 8 0 0 0 67	AS 4 0 0 2 4 0 8 0 0 0 18 T	TO 0 1 0 2 1 1 5 1 1 0 0 12 echr	ST 0 1 1 1 2 0 4 0 0 0 0 9 mical	88 2 1 0 0 0 0 0 0 0 0 0 0 0 0 0 0 0 0 0 0	0 0 0 0 0 0 0 0 0 0 0 0 0 0 0 0 0 0 0	+/- 16 19 15 21 12 0 7 9 -2 -2	FT% Dead Shoot 1st FG% 3PT% FT% 2st FG% 3PT% FT% 4st FG% 3PT% FT% GM FG% 3PT% FT%	6-10 Ball Reb ng By P 5-15 2-4 1-6 8-22 0-5 3-4 6-20 1-6 4-5 7-17 1-5 3-3 26-74 4-20 11-18	600 ounds eriod 333 500 166 386 411 200 111 355 200 61
NO. 3 14 1 10 12 21 32 5 44 34 Team Total	Name KeKe McKinnk KeKe McKinnk Tatyana Wyati Sabrina Haine Rityne Howare Rityne Howare Rityne Howare Jarick Roper Jarick R	s G d G hal G aligbo STET 0 (1 st 10:00);	Min 32:49 17:21 21:32 34:39 24:02 08:39 26:18 22:19 06:35 06:46	FG M-A 3-8 3-13 2-4 11-21 3-9 1-3 0-7 3-8 0-1 0-0 26-74	3P M-A 1-3 0-1 1-3 2-8 0-0 0-0 0-3 0-2 0-0 0-0 0-0 0-0 0-0 0-0 0-0	M-A 3-4 3-3 3-9 0-0 0-0 0-0 0-0 2-2 0-0 0-0 11-18	0m 4 6 4 3 1 0 0 0 1 0 0 0 0 0 0 0 0 0 0 0 0 0 0 0	6 4 2 2 0 3 4 1 0 0 0 0 22 STE	10 10 6 5 1 3 4 2 0 0 0	0 1 0 3 2 0 0 2 1 0 9	5 4 7 0 0 1 1 1 0 0	10 9 8 24 6 2 0 8 0 0 0 67	AS 4 0 0 2 4 0 8 0 0 0 18 T	TO 0 1 0 2 1 1 5 1 1 0 0 12 echr	ST 0 1 1 1 2 0 4 4 0 0 0 0 9 9 inical	88 2 1 0 0 0 0 0 0 0 0 0 0 0 0 0 0 0 0 0 0	0 0 0 0 0 1 1 0 0 0 0 0 0 0 0 0 0 0 0 0	+/- 16 19 15 21 12 0 7 9 -2 -2	FT% Dead Shoot 1st FG% 3PT% FT% 2st FG% 3PT% FT% 4st FG% 3PT% FT% GM FG% 3PT% FT%	6-10 Ball Reb ng By P 5-15 2-4 1-6 8-22 0-5 3-4 6-20 1-6 4-5 7-17 1-5 3-3 26-74 4-20 11-18	600 ounds eriod 333 500 166 386 411 200 111 355 200 61
NO. 3 14 1 10 12 21 32 5 44 34 Team Total	Name KeKe McKinn KeKe McKinn Tatyana Wyat Sabrina Haine Rityne Howar Amanda Pasc Ogechi Anyag Jaich Roper Blair Green Nae Nae Cole Emma King n Is Is est lead Scoring Run	STET 0 (1 st 10.00): 5(2 rd 3.54)	Min 32:49 17:21 21:32 34:39 26:18 22:19 06:35 05:46 UK 20 (4 th 1	FG M-A 3-8 3-13 2-4 11-21 3-9 1-3 0-7 3-8 0-1 0-0 26-74	3P M-A 1-3 0-1 1-3 2-8 0-0 0-0 0-0 0-0 0-0 0-0 0-0 4-20 Points	M-A 3-4 3-3 3-9 0-0 0-0 0-0 0-0 0-0 11-18 from vers	0m 4 6 4 3 1 0 0 0 1 0 0 0 0 0 0 0 0 0 0 0 0 0 0 0	6 4 2 2 0 3 4 1 0 0 0 0 0 0 0 0 0 0 0 0 0 0 0 0 0 0	100 100 6 5 1 3 4 4 2 0 0 0 41 T U	9 PFF 0 1 1 0 0 0 0 0 0 0 0 0 0 0 0 0 0 0 0	7 0 0 1 1 1 0 0 19	10 9 8 24 6 2 0 8 0 0 0 67	AS 4 0 0 0 2 4 0 8 0 0 0 0 18 T	TO 0 1 0 2 1 1 5 1 1 0 0 12 echn	ST 0 1 1 1 2 0 4 0 0 0 0 9 nical od S	Bli ss 2 1 0 0 0 0 0 0 0 0 0 0 Four icorii sth T 18	0 0 0 0 0 0 0 0 0 0 0 0 0 0 0 0 0 0 0	+/- 16 19 15 21 12 0 7 9 -2 -2	FT% Dead Shoot 1st FG% 3PT% FT% 2st FG% 3PT% FT% 4st FG% 3PT% FT% GM FG% 3PT% FT%	6-10 Ball Reb ng By P 5-15 2-4 1-6 8-22 0-5 3-4 6-20 1-6 4-5 7-17 1-5 3-3 26-74 4-20 11-18	600 ounds eriod 333 500 166 386 411 200 111 355 200 61

ELIVESTATS

Notables: This was the 22nd all-time meeting between and Middle Tennessee in women's basketball with UK leading the all-time series in games played, 17-5 ... The Wildcats started the third quarter on a 13-0 run (15-0 counting the final two points of the second quarter), which was UK's biggest of the season and the second run of 10-0 or better this season ... Sabrina Haines hit four 3-pointers in the game tying a career high she set back at Arizona State vs. Oregon.

<u>LIVESTATS</u>

Notables: The Wildcats scored the first eight points of the game – including the first seven from Rhyne Howard ... Kentucky has scored exactly 67 points in each of its first three games this season ... UK had two players grab 10 or more rebounds tonight – McKinney with 10 and Wyatt with 10 – marking the first time UK has had two players record double-digit rebounds since Evelyn Akhator and Taylor Murray accomplished the feat at LSU in January 2017.



4

KENTUCKY 50, VIRGINIA 47 - FINAL

Nov. 16, 2019 • Charlottesville, Va. (JPJ Arena)

| Construction | Foundation | F

E

KENTUCKY 79, MOREHEAD STATE 54 - FINAL

Nov. 21, 2019 • Lexington, Ky. (Memorial Coliseum)

								head :												Attent	dance: 3,9
	'AA						1/99/11	9 Memori													
W	242							19-20 W:				gion									
_															Offici	ats: B	everly	Rober	ts, Felicis C	ninter, life	yirwa Sea
tore	head St 54		Re	cord: 2-	3																
				FG	3P	FT	Ret	oound:	F	ouls	ΤP	AS	то	ST	Blo	cks		IF	Shootin	ng By P	eriod
NO.	. Name		Min	M-A	M-A	M-A	OR	DR TO	T Pf	FD	IP	AS	10	51	BS	BA	+/-	18	f FG%	2.9	22.2%
2	Ellie Johnson	F	25:34	1-3	0-0	1-2	0	5 5	2	- 1	3	0	3	0	0	1	-19	Ш	3PT%	1-4	25.0%
10	Jaleesa Avery	r F	21:39	0-3	0-0	6-6	3	5 8	1	3	6	1	0	1	1	0	-15	Ш	FT%	8-9	88.9%
1	Breuna Jacks			3-9	0-4	4-4	0	4 4	2	3	10	1	3	0	0	3	-18	2 ^{rt}	d FG%	3-8	37.5%
11	Ariel Kirkwood			1-3	0-0	1-1	2	6 8	5	3	3	0	6	1	2	0	-13	Ш	3PT%	0.2	0.0%
25	Lakeita Chapp	el G		0-0	0-0	0-0		0 0	1	0	0	1	2	0	0	0	-7	Ш	FT%	5-6	83.3%
4	Tomiyah Alfon	d	29:55	4-9	0-0	3-4		5 8	1	5	11	1	2	1	0	1	-18	3 ^{rs}	d FG%	7-16	43.8%
00	Alyssa Nieves		21:40	2-10	1-5	3-3		1 1	2	1	8	1	0	1	0	0	-13	Ш	3PT%	2.5	40.0%
5	Mackenzie Sc		20:23	0-1	0-0	0-0	0	3 3	2	2	0	0	5	0	0	0	-11	Ш	FT%	3-3	100%
24	Jazzmyn Elsti		17:49	4-8	2-5	1-4	1	0 1	2	2	11	0	2	1	0	1	-2	4ti	h FG%	4-14	28.6%
23	Orlandra Hum	phries	10:22	1-1	0-0	0-0	1	4 5	1	0	2	0	1	0	1	0	-9	Ш	3PT%	0.3	0.09
3	Mchale Grant		00:01	0-0	0-0	0-0	0	0 0	0	0	0	0	0	0	0	0	0	Ш	FT%	3-6	509
Tear								0 0			0		1					GI	M FG%	16-47	34.09
Tota	als			16-47	3-14	19-24	10	33 43	15	20	54	5	25	5	4	6	-25	Ш	3PT%	3-14	21.49
												Te	chn	ical	Fou	ls::N	ONE	'L	FT%	19-24	79.29
												Te	chn	ical	Fou	ls::N	ONE	L			
Cents	ucky - 79		Re	cord: 5-								Te	chn	ical			ONE	L	Dead I	Ball Reb	
				FG	3P	FT		bound		ouls	1,,,				Ble	ocks	_	L I	Dead i	Ball Reb	ounds: 3,
NO.	. Name		Min	FG M-A	3P M-A	M-A	OR	DR TO	ot s	F FD	TP	AS	то	ST	Ble	ocks BA	4/-	1*	Shootin	all Reb g By P 9-19	eriod 47.49
NO.	Name KeKe McKinne		Min 21:21	FG M-A 3-4	3P M-A 0-0	M-A 0-0	OR 1	DR TO	ot s	f F0	TP 6	AS 0	TO 0	ST 1	Ble BS	BA 0	+/- 31	1*	Shootin FG% 3PT%	ng By P 9-19 4-6	eriod 47.49 66.79
NO. 3 14	Name KeKe McKinne Tatyana Wyati	į F	Min 21:21 19:37	FG M-A 3-4 5-7	3P M-A 0-0 0-0	M-A 0-0 0-3	0R 1 2	DR T0	2	f F0	6 10	AS 0 0	TO 0 0	ST 1 0	Ble BS 4	BA 0	+/- 31 21	ľ	Shootin FG% 3PT% FT%	9-19 4-6 5-10	eriod 47.49 66.79
NO. 3 14 1	. Name KeKe McKinne Tatyana Wyatt Sabrina Haine	f F	Min 21:21 19:37 29:01	FG M-A 3-4 5-7 4-9	3P M-A 0-0 0-0 3-7	M-A 0-0 0-3 3-4	0R 1 2 2	1 : 6 : 3 :	2 3	1 0 1 1 1 4	6 10 14	0 0 1	0 0 1	ST 1 0 0	Ble 88 4 1 0	BA 0 0	+/- 31 21 35	ľ	Shootin FG% 3PT% FT% d FG%	9-19 4-6 5-10 9-18	eriod 47.49 66.79 509
NO. 3 14 1	. Name KeKe McKinne Tatyana Wyatt Sabrina Haine Rhyne Howard	F S G	Min 21:21 19:37 29:01 21:35	FG M-A 3-4 5-7 4-9 9-20	3P M-A 0-0 0-0 3-7 5-11	0-0 0-3 3-4 1-2	0R 1 2 2 3	1 2 6 1 3 1 3 1	2 2 3 5 5 5 5 5 5 5 5 5 5 5 5 5 5 5 5 5	1 0 1 1 1 4 3 3	6 10 14 24	0 0 1 3	0 0 1	ST 1 0 0 4	Ble 88 4 1 0 0	0 0 0 0	4/- 31 21 35 21	ľ	Shooting FG% 3PT% FG% 3PT%	9-19 4-6 5-10 9-18 3-10	eriod 47.49 66.79 50.09 30.09
3 14 1 10 12	. Name KeKe McKinne Tatyana Wyatt Sabrina Haine Rhyne Howard Amanda Pasc	F S G	Min 21:21 19:37 29:01 21:35 29:29	FG M-A 3-4 5-7 4-9 9-20 1-6	3P M-A 0-0 0-0 3-7 5-11 1-3	M-A 0-0 0-3 3-4 1-2 0-0	OR 1 2 2 3 2	DR T0	2 3 5 7	F FD 1 0 1 1 1 4 3 3 2 2	6 10 14 24 3	0 0 1 3 8	0 0 1 0	ST 1 0 0 4 0	Ble BS 4 1 0 0 1	0 0 0 0 1	+/- 31 21 35 21	2 ⁿ	Shootin FG% 3PT% FT% d FG% 3PT% FT%	9-19 4-6 5-10 9-18 3-10 0-1	eriod 47.49 66.79 50.09 30.09
NO. 3 14 1 10 12 5	Name KeKe McKinne Tatyana Wyatt Sabrina Haine: Rhyne Howard Amanda Pasc Blair Green	F S G	Min 21:21 19:37 29:01 21:35 29:29 26:15	FG M-A 3-4 5-7 4-9 9-20 1-6 3-9	3P M-A 0-0 0-0 3-7 5-11 1-3 1-5	M-A 0-0 0-3 3-4 1-2 0-0 5-8	0R 1 2 2 3 2	1 2 6 1 3 1 5 5 1 1 1 1	2 2 3 5 5 7 2 2 2 3	1 0 1 1 1 4 3 3 2 2 2 5	6 10 14 24 3 12	0 0 1 3 8	0 0 1 0 1 3	ST 1 0 0 4 0 2	Ble 88 4 1 0 0 1 1 0	0 0 0 1 0	+/- 31 21 35 21 11	2 ⁿ	Shooting FG% 3PT% FT% 3PT% FT% d FG% 3PT% FT% d FG%	9-19 4-6 5-10 9-18 3-10 0-1 8-17	eriod 47.49 66.79 50.09 30.09 47.19
NO. 3 14 1 10 12 5 32	Name KeKe McKinne Tatyana Wyatt Sabrina Haine: Rhyne Howard Amanda Pasc Blair Green Jaida Roper	F S G	Min 21:21 19:37 29:01 21:35 29:29 26:15 24:17	FG M-A 3-4 5-7 4-9 9-20 1-6 3-9 3-9	3P M-A 0-0 0-0 3-7 5-11 1-3 1-5 1-3	M-A 0-0 0-3 3-4 1-2 0-0 5-8 0-0	0R 1 2 2 3 2 1	1 : 6 : 8 : 3 : 1 : 5 : 1 : 2 : 0	2 3 5 5 5 7 2 2 1 1 4 1	1 0 1 1 1 4 3 3 2 2 2 5 4 2	6 10 14 24 3 12 7	0 0 1 3 8 1	0 0 1 0 1 3	ST 1 0 4 0 2	BH BS 4 1 0 0 1 1 0 0 0	0 0 0 1 0 1	4/- 31 21 35 21 11 3 7	2 ⁿ	Dead in Shooting i	9-19 4-6 5-10 9-18 3-10 0-1 8-17 4-8	striod 47.4% 66.7% 50.0% 30.0% 0% 47.1%
NO. 3 14 1 10 12 5 32 44	Name KeKe McKinne Tatyana Wyatt Sabrina Haine: Rhyne Howard Amanda Pasc Blair Green Jaida Roper Nae Nae Cole	F S G	Min 21:21 19:37 29:01 21:35 29:29 26:15 24:17 09:38	FG M-A 3-4 5-7 4-9 9-20 1-6 3-9 3-9 0-4	3P M-A 0-0 0-0 3-7 5-11 1-3 1-5 1-3 0-0	M-A 0-0 0-3 3-4 1-2 0-0 5-8 0-0	OR 1 2 2 3 2 1 1 0	DR TO	2 3 5 5 7 2 2 1 1 1 1 1 1 1 1 1 1 1 1 1 1 1 1 1	1 0 1 1 1 4 3 3 2 2 2 5 4 2 2 2	6 10 14 24 3 12 7	0 0 1 3 8 1 4	0 0 1 0 1 3 0	ST 1 0 4 0 2 0	Bid 88 4 1 0 0 1 0 0 0	0 0 0 0 1 0 1 0	+/- 31 21 35 21 11 3 7	2 ⁿ	Dead II Shootin FG% 3PT% FT% 4 FG% 3PT% FT% 4 FG% 3PT% FT% 5 FT%	9-19 4-6 5-10 9-18 3-10 0-1 8-17 4-8 3-6	90 annual sunda su
NO. 3 14 1 10 12 5 32 44 34	Name KeKe McKinne Tatyana Wyatt Sabrina Haine: Rhyne Howard Amanda Pasc Blair Green Jaida Roper Nae Nae Cole Emma King	t F s G d G hal G	Min 21:21 19:37 29:01 21:35 29:29 26:15 24:17 09:38 08:55	FG M-A 3-4 5-7 4-9 9-20 1-6 3-9 3-9 0-4 0-4	3P M-A 0-0 0-0 3-7 5-11 1-3 1-5 1-3 0-0 0-3	M-A 0-0 0-3 3-4 1-2 0-0 5-8 0-0 1-2 0-0	0R 1 2 2 3 2 1 1 0 0	DR TO	2 2 3 5 5 5 7 2 2 1 1 1 1 1 1 1 1 1 1 1 1 1 1 1 1 1	1 0 1 1 1 4 3 3 2 2 2 5 4 2 2 2 2 0	6 10 14 24 3 12 7 1	0 0 1 3 8 1 4 0	TO 0 0 1 0 1 3 0 1 0 0	STT 1 0 0 4 0 2 0 0 0 0	Bid BS 4 1 0 0 1 0 0 0 0 0 0	0 0 0 0 1 0 1 0 2	+/- 31 21 35 21 11 3 7 -6 2	2 ⁿ	Dead II Shootin FG% FT% FT% FT% FT% FT% FT% FF% FF% FF% FF% FF%	9-19 4-6 5-10 9-18 3-10 0-1 8-17 4-8 3-6 3-19	sunds: 3, eriod 47.4% 66.7% 50.0% 30.0% 0% 47.1% 50.0% 50.0%
NO. 3 14 1 10 12 5 32 44 34 21	Name KeKe McKinnt Tatyana Wyatt Sabrina Haine Rhyne Howart Amanda Pasc Blair Green Jaida Roper Nae Nae Cole Emma King Ogechi Anyag	t F s G d G hal G	Min 21:21 19:37 29:01 21:35 29:29 26:15 24:17 09:38	FG M-A 3-4 5-7 4-9 9-20 1-6 3-9 3-9 0-4	3P M-A 0-0 0-0 3-7 5-11 1-3 1-5 1-3 0-0	M-A 0-0 0-3 3-4 1-2 0-0 5-8 0-0	0R 1 2 2 3 2 1 1 0 0	DR TO	2 2 3 5 5 5 5 5 5 5 5 5 5 5 5 5 5 5 5 5	1 0 1 1 1 4 3 3 2 2 2 5 4 2 2 2	6 10 14 24 3 12 7 1 0 2	0 0 1 3 8 1 4	TO 0 0 1 0 1 3 0 1 0 0	ST 1 0 4 0 2 0	Bid 88 4 1 0 0 1 0 0 0	0 0 0 0 1 0 1 0	+/- 31 21 35 21 11 3 7	2 ⁿ	Dead 1 Shootin FG% 3PT% FT% d FG% 3PT% FT% 4 FG% 3PT% FT% 5 PG% 3PT% 5 PG% 3PT%	9-19 4-6 5-10 9-18 3-10 0-1 8-17 4-8 3-6 3-19 0-8	90 ounda: 3, eriod 47.4% 66.7% 50.9% 30.0% 0% 47.1% 50.9% 50.9% 15.8% 0.0%
NO. 3 14 1 10 12 5 32 44 34 21 Tear	Name KeKe McKinne Tatyana Wyatt Sabrina Haine: Rhyne Howare Amanda Pasc Blair Green Jaida Roper Nae Nae Cole Emma King Ogechi Anyag m	t F s G d G hal G	Min 21:21 19:37 29:01 21:35 29:29 26:15 24:17 09:38 08:55	FG M-A 3-4 5-7 4-9 9-20 1-6 3-9 3-9 0-4 0-4 1-1	3P M-A 0-0 0-0 3-7 5-11 1-3 1-5 1-3 0-0 0-3 0-0	M-A 0-0 0-3 3-4 1-2 0-0 5-8 0-0 1-2 0-0	0R 1 2 2 3 2 1 1 0 0 0	DR TO	2 2 3 5 5 5 7 2 2 1 4 1 1 1 1 1 1 1 1 1 1 1 1 1 1 1 1	1 0 1 1 1 4 3 3 2 2 2 5 4 2 2 2 2 0 2 0	10 14 24 3 12 7 1 0 2	0 0 1 3 8 1 4 0 1 0	TO 0 0 1 0 0 1 0 0 0 0	STT 1 0 0 4 0 2 0 0 0 0	Ble 83 4 1 0 0 1 1 0 0 0 0 0 0 0	0 0 0 0 1 0 1 0 2 0	4/- 31 21 35 21 11 3 7 -6 2 0	2 ⁿ 3 ⁿ	Dead 1 Shootin FG% 3PT% FT% d FG% 3PT% FT% 5PT% FT% 3PT% FT% FG% 3PT% FT% FF%	9-19 4-6 5-10 9-18 3-10 0-1 8-17 4-8 3-6 3-19 0-8 2-2	eriod 47.49 66.79 50.09 30.09 09 47.19 50.09 15.89 0.09 1009
NO. 3 14 1 10 12 5 32 44 34 21	Name KeKe McKinne Tatyana Wyatt Sabrina Haine: Rhyne Howare Amanda Pasc Blair Green Jaida Roper Nae Nae Cole Emma King Ogechi Anyag m	t F s G d G hal G	Min 21:21 19:37 29:01 21:35 29:29 26:15 24:17 09:38 08:55	FG M-A 3-4 5-7 4-9 9-20 1-6 3-9 3-9 0-4 0-4 1-1	3P M-A 0-0 0-0 3-7 5-11 1-3 1-5 1-3 0-0 0-3	M-A 0-0 0-3 3-4 1-2 0-0 5-8 0-0 1-2 0-0	0R 1 2 2 3 2 1 1 0 0 0	DR TO	2 2 3 5 5 5 7 2 2 1 4 1 1 1 1 1 1 1 1 1 1 1 1 1 1 1 1	1 0 1 1 1 4 3 3 2 2 2 5 4 2 2 2 2 0	10 14 24 3 12 7 1 0 2	AS 0 0 1 3 8 1 4 0 1 0	TO 0 0 1 1 3 0 1 0 0 0 0 6	STT 1 0 0 0 4 0 0 0 0 0 0 7	Bid es 4 1 0 0 1 0 0 0 0 0 0	0 0 0 0 1 0 1 0 2 0 0	+/- 31 21 35 21 11 3 7 -6 2 0	2 ^m 3 ^m	Dead I Shootin FG% 3PT% FT% id FG% 3PT% FT% 3PT% FT% 5PT% FT% M FG% M FG%	9-19 4-6 5-10 9-18 3-10 0-1 8-17 4-8 3-6 3-19 0-8 2-2 29-73	sunda: 3, eriod 47.4% 66.7% 50.0% 30.0% 0% 47.1% 50.0% 15.8% 0.0% 10.0% 39.7%
NO. 3 14 1 10 12 5 32 44 34 21 Tear	Name KeKe McKinne Tatyana Wyatt Sabrina Haine: Rhyne Howare Amanda Pasc Blair Green Jaida Roper Nae Nae Cole Emma King Ogechi Anyag m	t F s G d G hal G	Min 21:21 19:37 29:01 21:35 29:29 26:15 24:17 09:38 08:55	FG M-A 3-4 5-7 4-9 9-20 1-6 3-9 3-9 0-4 0-4 1-1	3P M-A 0-0 0-0 3-7 5-11 1-3 1-5 1-3 0-0 0-3 0-0	M-A 0-0 0-3 3-4 1-2 0-0 5-8 0-0 1-2 0-0	0R 1 2 2 3 2 1 1 0 0 0	DR TO	2 2 3 5 5 5 7 2 2 1 4 1 1 1 1 1 1 1 1 1 1 1 1 1 1 1 1	1 0 1 1 1 4 3 3 2 2 2 5 4 2 2 2 2 0 2 0	10 14 24 3 12 7 1 0 2	AS 0 0 1 3 8 1 4 0 1 0	TO 0 0 1 1 3 0 1 0 0 0 0 6	STT 1 0 0 0 4 0 0 0 0 0 0 7	Ble es 4 1 0 0 1 0 0 0 0 0 0	0 0 0 0 1 0 1 0 2 0 0	4/- 31 21 35 21 11 3 7 -6 2 0	2 ^m 3 ^m	Dead I Shootin FG% 3PT% FT% d FG% 3PT% FT% 5PT% FF% 3PT% FF% FF% MFG% 3PT% SPT% FT%	9-19 4-6 5-10 9-18 3-10 0-1 8-17 4-8 3-6 3-19 0-8 2-2 29-73 11-32	sunda: 3, eriod 47.4% 66.7% 50.0% 30.0% 0% 47.1% 50.0% 15.8% 0.0% 10.0% 39.7% 34.4%
NO. 3 14 1 10 12 5 32 44 34 21 Tear	Name KeKe McKinne Tatyana Wyatt Sabrina Haine: Rhyne Howare Amanda Pasc Blair Green Jaida Roper Nae Nae Cole Emma King Ogechi Anyag m	t F s G d G hal G	Min 21:21 19:37 29:01 21:35 29:29 26:15 24:17 09:38 08:55	FG M-A 3-4 5-7 4-9 9-20 1-6 3-9 3-9 0-4 0-4 1-1	3P M-A 0-0 0-0 3-7 5-11 1-3 1-5 1-3 0-0 0-3 0-0	M-A 0-0 0-3 3-4 1-2 0-0 5-8 0-0 1-2 0-0	0R 1 2 2 3 2 1 1 0 0 0	DR TO	2 2 3 5 5 5 7 2 2 1 4 1 1 1 1 1 1 1 1 1 1 1 1 1 1 1 1	1 0 1 1 1 4 3 3 2 2 2 5 4 2 2 2 2 0 2 0	10 14 24 3 12 7 1 0 2	AS 0 0 1 3 8 1 4 0 1 0	TO 0 0 1 1 3 0 1 0 0 0 0 6	STT 1 0 0 0 4 0 0 0 0 0 0 7	Ble es 4 1 0 0 1 0 0 0 0 0 0	0 0 0 0 1 0 1 0 2 0 0	+/- 31 21 35 21 11 3 7 -6 2 0	2 ^m 3 ^m	Dead I Shootin FG% 3PT% FT% d FG% 3PT% FT% 5PT% FT% SPT% FT% FF% SPT% FT% M FG% 3PT% FT% FT%	9-19 4-6 5-10 9-18 3-10 0-1 8-17 4-8 3-6 3-19 0-8 2-2 29-73 11-32 10-19	sunda: 3, eriod 47.4% 66.7% 50.0% 30.0% 0.0% 47.1% 50.0% 15.8% 0.0% 39.7% 34.4% 52.6%
NO. 3 14 1 10 12 5 32 44 34 21 Tear	Name KeKe McKinne Tatyana Wyatt Sabrina Haine: Rhyne Howare Amanda Pasc Blair Green Jaida Roper Nae Nae Cole Emma King Ogechi Anyag m	t F s G d G hal G	Min 21:21 19:37 29:01 21:35 29:29 26:15 24:17 09:38 08:55 09:52	FG M-A 3-4 5-7 4-9 9-20 1-6 3-9 3-9 0-4 0-4 1-1	3P M-A 0-0 0-0 3-7 5-11 1-3 1-5 1-3 0-0 0-3 0-0	M-A 0-0 0-3 3-4 1-2 0-0 5-8 0-0 1-2 0-0	0R 1 2 2 3 2 1 1 0 0 0	DR TO	2 2 3 5 5 5 7 2 2 1 4 1 1 1 1 1 1 1 1 1 1 1 1 1 1 1 1	1 0 1 1 1 4 3 3 2 2 2 5 4 2 2 2 2 0 2 0	10 14 24 3 12 7 1 0 2	AS 0 0 1 3 8 1 4 0 1 0	TO 0 0 1 1 3 0 1 0 0 0 0 6	STT 1 0 0 0 4 0 0 0 0 0 0 7	Ble es 4 1 0 0 1 0 0 0 0 0 0	0 0 0 0 1 0 1 0 2 0 0	+/- 31 21 35 21 11 3 7 -6 2 0	2 ^m 3 ^m	Dead I Shootin FG% 3PT% FT% d FG% 3PT% FT% 5PT% FT% SPT% FT% FF% SPT% FT% M FG% 3PT% FT% FT%	9-19 4-6 5-10 9-18 3-10 0-1 8-17 4-8 3-6 3-19 0-8 2-2 29-73 11-32 10-19	sunda: 3, eriod 47.4% 66.7% 50.0% 30.0% 0% 47.1% 50.0% 15.8% 0.0% 10.0% 39.7% 34.4%
NO. 3 14 1 10 12 5 32 44 34 21 Tear	Name KeKe McKinne Tatyana Wyatt Sabrina Haine Rhyne Howar Amanda Pasc Blair Green Jaida Roper Nae Nae Cole Emma King Ogechi Anyag m	t F s G d G hal G MSU	Min 21:21 19:37 29:01 21:35 29:29 26:15 24:17 09:38 08:55 09:52	FG M-A 3-4 5-7 4-9 9-20 1-6 3-9 3-9 0-4 0-4 1-1 29-73	3P M-A 0-0 0-0 3-7 5-11 1-3 1-5 1-3 0-0 0-3 0-0	M-A 0-0 0-3 3-4 1-2 0-0 5-8 0-0 1-2 0-0 0-0	OR 1 2 2 3 2 1 1 0 0 0 3 3 15	DR TO 1 : 6 : 1 3 : 5 : 1 : 0 1 : 1 : 1 1 : 22 3	2 2 3 5 5 5 7 2 2 1 4 1 1 1 1 1 1 1 1 1 1 1 1 1 1 1 1	F FC 1 0 1 1 1 1 1 1 4 2 2 2 2 5 4 2 2 2 0 0 15	7P 6 100 144 244 3 122 7 1 0 2 0 79	AS 0 0 1 3 8 1 4 0 1 0 1 8 Te	0 0 1 0 1 3 0 1 0 0 0 6 schn	ST 1 0 0 4 0 2 0 0 0 0 7 ical	Ble 85 4 1 0 0 0 1 0 0 0 0 0 0 Four	0 0 0 0 1 0 1 0 2 0 0 4	+/- 31 21 35 21 11 3 7 -6 2 0	2 ^m 3 ^m	Dead I Shootin FG% 3PT% FT% d FG% 3PT% FT% 5PT% FT% SPT% FT% FF% FF% SPT% FT% SPT% FT% FT% FT% FT%	9-19 4-6 5-10 9-18 3-10 0-1 8-17 4-8 3-6 3-19 0-8 2-2 29-73 11-32 10-19	sunda: 3, eriod 47.4% 66.7% 50.0% 30.0% 0.0% 47.1% 50.0% 15.8% 0.0% 39.7% 34.4% 52.6%
NO. 3 14 1 10 12 5 32 44 34 21 Tear	Name KeKe McKinne Tatyana Wyatt Sabrina Haine Rhyne Howar Amanda Pasc Blair Green Jaida Roper Nae Nae Cole Emma King Ogechi Anyag m	t F s G d G hal G MSU	Min 21:21 19:37 29:01 21:35 29:29 26:15 24:17 09:38 08:55 09:52	FG M-A 3-4 5-7 4-9 9-20 1-6 3-9 3-9 0-4 0-4 1-1	3P M-A 0-0 0-0 3-7 5-11 1-3 1-5 1-3 0-0 0-3 0-0	M-A 0-0 0-3 3-4 1-2 0-0 5-8 0-0 1-2 0-0 0-0	OR 1 2 2 3 2 1 1 0 0 0 3 3 15	DR TO 1 : 6 : 1 3 : 1 5 : 1 : 0 1 : 1 1 : 1 22 3	22 23 36 55 56 57 57 50 51 51 51 51 51 51 51 51 51 51 51 51 51	F FC 1 0 1 1 1 1 1 1 4 2 2 2 2 5 4 2 2 2 0 0 15	7P 6 10 14 24 3 12 7 1 0 2 0 79	AS 0 0 1 3 8 1 4 0 1 0 1 8 Te	TO 0 0 1 0 1 3 0 0 0 6 echn	ST 1 0 0 4 0 2 0 0 0 0 7 ical	Ble 88 4 1 0 0 0 1 0 0 0 0 0 Four	0 0 0 1 0 1 0 0 0 0 0 0 0 0 0 0 0 0 0 0	+/- 31 21 35 21 11 3 7 -6 2 0	2 ^m 3 ^m	Dead I Shootin FG% 3PT% FT% d FG% 3PT% FT% 5PT% FT% SPT% FT% FF% FF% SPT% FT% SPT% FT% FT% FT% FT%	9-19 4-6 5-10 9-18 3-10 0-1 8-17 4-8 3-6 3-19 0-8 2-2 29-73 11-32 10-19	sunda: 3, eriod 47.4% 66.7% 50.0% 30.0% 0.0% 47.1% 50.0% 15.8% 0.0% 39.7% 34.4% 52.6%
NO. 3 14 1 10 12 5 32 44 21 Tear Tota	Name KeKe McKinne Tatyana Wyatt Sabrina Haine Rhyne Howar Amanda Pasc Blair Green Jaida Roper Nae Nae Cole Emma King Ogechi Anyag m	s G d G hal G MSU 0 (1 st 10:00) 3	Min 21:21 19:37 29:01 21:35 29:29 26:15 24:17 09:38 08:55 09:52	FG M-A 3-4 5-7 4-9 9-20 1-6 3-9 0-4 0-4 1-1 29-73	3P M-A 0-0 0-0 3-7 5-11 1-3 1-5 1-3 0-0 0-3 0-0	M-A 0-0 0-3 3-4 1-2 0-0 5-8 0-0 1-2 0-0 0-0	0R 1 2 2 3 2 1 1 1 0 0 0 3 3 1 5	1 : 6 : 3 : 5 : 5 : 1 : 5 : 1 : 1 : 1 : 1 : 1 : 1	22 2 3 5 5 5 5 5 5 5 5 5 5 5 5 5 5 5 5 5	Pe	10 14 24 3 12 7 1 0 2 0 1 79	AS 0 0 1 3 8 1 4 0 1 0 18 Te	0 0 1 0 1 3 0 1 0 0 0 0 0 0 0 0 0 0 0 0	ST 1 0 0 4 0 2 0 0 0 0 0 7 ical d Si dd 4t	884 1 0 0 1 1 0 0 0 0 0 0 0 0 0 0 0 0 0 0 0	0 0 0 1 0 0 1 0 0 0 0 0 0 0 0 0 0 0 0 0	+/- 31 21 35 21 11 3 7 -6 2 0	2 ^m 3 ^m	Dead I Shootin FG% 3PT% FT% d FG% 3PT% FT% 5PT% FT% SPT% FT% FF% FF% SPT% FT% SPT% FT% FT% FT% FT%	9-19 4-6 5-10 9-18 3-10 0-1 8-17 4-8 3-6 3-19 0-8 2-2 29-73 11-32 10-19	sunda: 3, eriod 47.4% 66.7% 50.0% 30.0% 0.0% 47.1% 50.0% 15.8% 0.0% 39.7% 34.4% 52.6%
NO. 3 14 1 10 12 5 32 44 34 21 Tear	Name KeKe McKinnt Tatyana Wyati Sabrina Haine Rhyne Howara Amanda Pasc Blair Green Jaida Roper Nae Nae Cole Emma King Ogechi Anyag mols Jais Jais Jais Jais Jais Jais Jais Jai	s G d G hal G MSU 0 (1 st 10:00) 3	Min 21:21 19:37 29:01 21:35 29:29 26:15 24:17 09:38 09:52 UK	FG M-A 3-4 5-7 4-9 9-20 1-6 3-9 3-9 0-4 1-1 29-73	3P M-A 0-0 0-0 3-7 5-11 1-3 1-5 1-3 0-0 0-3 0-0 11-32	M-A 0-0 0-3 3-4 1-2 0-0 5-8 0-0 1-2 0-0 0-0	0R 1 2 2 3 2 1 1 0 0 0 0 3 3 1 5	1 : 6 : 6 : 6 : 7 : 7 : 7 : 7 : 7 : 7 : 7	22 2 3 5 5 5 5 5 5 5 5 5 5 5 5 5 5 5 5 5	F FC 1 0 1 1 1 1 1 1 4 2 2 2 2 5 4 2 2 2 0 0 15	10 14 24 3 12 7 1 0 2 0 1 79	AS 0 0 1 3 8 1 4 0 1 0 18 Te	0 0 1 0 1 3 0 1 0 0 0 0 0 0 0 0 0 0 0 0	ST 1 0 0 4 0 2 0 0 0 0 0 7 ical d Si dd 4t	Bile BS 4 1 0 0 0 0 0 0 0 0 0 0 0 0 0 0 0 0 0 0	0 0 0 1 0 0 1 0 0 0 0 0 0 0 0 0 0 0 0 0	4/- 31 21 35 21 11 3 7 -6 2 0	2 ^m 3 ^m	Dead I Shootin FG% 3PT% FT% d FG% 3PT% FT% 5PT% FT% SPT% FT% FF% FF% SPT% FT% SPT% FT% FT% FT% FT%	9-19 4-6 5-10 9-18 3-10 0-1 8-17 4-8 3-6 3-19 0-8 2-2 29-73 11-32 10-19	sunda: 3, eriod 47.4% 66.7% 50.0% 30.0% 0.0% 47.1% 50.0% 15.8% 0.0% 39.7% 34.4% 52.6%
NO. 3 14 1 10 12 5 32 44 21 Tear Tota Bigg	Name KeKe McKinnk KeKe McKinnk Tatyana Wyatt Sabrina Haline Rhyne Howare Amanda Pasc Blair Green Jarida Roper Nae Nae Cole Emma King Ogechi Anyag nils Jest Lead I Scoring Run	## F F S S G G H G G H G G H G G H G G H G G H G G H G G H G G H G H G G H	Min 21:21 19:37 29:01 21:35 29:29 26:15 24:17 09:38 09:52 UK	FG M-A 3-4 5-7 4-9 9-20 1-6 3-9 0-4 0-4 1-1 29-73	3P M-A 0-0 0-0 3-7 5-11 1-3 1-5 1-3 0-0 0-3 0-0 11-32	MAA 0-0 0-3 3-4 1-2 0-0 0-5-8 0-0 1-2 0-0 0-0 0-0 0-0 0-0 0-0 0-0 0-0 0-0 0	0R 1 2 2 3 2 1 1 0 0 0 0 3 3 1 5	1 : 6 : 6 : 6 : 6 : 6 : 6 : 6 : 6 : 6 :	DK 255 PK 256 PK	Pe	6 100 144 24 3 122 7 1 0 2 0 0 79 riod	AS 0 0 1 3 8 1 4 0 1 0 18 Te	TO 0 0 0 1 1 3 0 0 0 0 6 sechn	ST 1 0 0 4 0 0 0 0 0 0 0 0 0 0 0 0 0 0 0 0	Bio BS 4 1 0 0 0 1 0 0 0 0 0 0 0 0 0 0 0 0 0 0	0 0 0 1 0 1 0 0 0 0 0 0 0 0 0 0 0 0 0 0	4/- 31 21 35 21 11 3 7 -6 2 0	2 ^m 3 ^m	Dead I Shootin FG% 3PT% FT% d FG% 3PT% FT% 5PT% FT% SPT% FT% FF% FF% SPT% FT% SPT% FT% FT% FT% FT%	9-19 4-6 5-10 9-18 3-10 0-1 8-17 4-8 3-6 3-19 0-8 2-2 29-73 11-32 10-19	sunda: 3, eriod 47.4% 66.7% 50.0% 30.0% 0.0% 47.1% 50.0% 15.8% 0.0% 39.7% 34.4% 52.6%

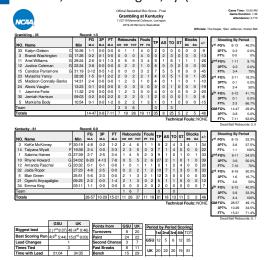
EVESTATS

Notables: The Wildcats finished the win 50-47, marking the first time UK has scored 50 points or fewer in a win since defeating Louisville Dec. 2, 2012 ... UK forced 22 turnovers in the game and have forced 20 turnovers or more in every game this season ... This was the second all-time meeting between Kentucky and Virginia in women's basketball with UK holding a 2-0 lead ... The Wildcats lost the tip for the first time this season.

6

KENTUCKY 81, GRAMBLING STATE 35 - FINAL

Nov. 26, 2019 • Lexington, Ky. (Memorial Colisuem)



ET LIVESTATS

Notables: This was the 37th all-time meeting between Kentucky and Morehead State in women's basketball ... UK leads the all-time series 32-5, including 22-1 in Lexington ... UK has won 15 games in a row against the Eagles ... UK scored a season high 79 points behind a season-high 39.7 percent from the field ... UK had a season-high 18 assists in the game and a season-low six turnovers

7

KENTUCKY 81, AUSTIN PEAY 52 - FINAL

Dec. 1, 2019 • Lexington, Ky. (Memorial Coliseum)

A. Areke Governor Varmer 1938 1-4 0.0 0.0 0.1 1.4 4 1.2 2 1.1 0.0 0.0 27 9774 35 50 50 50 7774 37 37 37 38 39 39 39 39 39 39 39		,							_			•		•	•						
No. Name Property							Offic	ial Ba	sketb	all Bo	x Scr	ore - I	Final								
Description Proceedings Procedings Proceedings Proceedings Procedings Pr							Au	stin	Pea	y at	Kei	ntuc	ky								
No. Name	ANCER III						120	1/19 M	lemoria	d Cols	eum,	Lexin	gton							Attend	lance:
No. Name	W. Carrie							2019-	20 Wo	men's	Bask	etball									
No. Name																	Offi	icials: F	elicia Grinter, E	ric Baker, 8	Sanca E
NO. Name No. Name No. Name No. Name No. No.	Austin Peay - 52		Re	cord: 5	2																
NO. Name A Ancie Gorzalez-Varner F 1928 1 No. 1	•			FG	3P	FT	Re	bou	nds	Fou	ıis					Bio	cks		Shooti	na By Pe	eriod
4. Areken Gorvanev Avenuer 1938 1-4 0.0 0.0 0.1 1.4 4.1 2.2 2.1 1.0 0.0 2.2 2.5 3.5 0.0 2.2 2.4 1.3 3.0 0.0 2.2 2.5 4.1 3.0 0.0 2.2 4.1 3.0	NO. Name		Min	M-A	M-A	M-A	OR	DR	тот	PF	FD	TP	AS	то	ST	BS	BA	+/-			38.9
10 Tahrene Bernell	4 Arielle Gonzalez-V	Varner E	19:38	1-4	0-0	0-0	3	1	4	4	1	2	2	1	1	0	0	-27	3PT%	3.5	60.0
14 Els Sayeye G 2202 1-4 0 1 0 0 2 2 3 2 2 4 2 2 4 0 0 0 1 6 2 7 6 7 6 7 6 7 6 7 6 7 6 7 6 7 6 7 6	00 Tahansa Bennell	G	17-58	1.7	1.5	0-0	0	2	2	4	1			4	2	0	2		ET%	0.0	-
15 Kaley Kadeel																					
22 Maggio Rovales 0.25 0.4 0.4 0.5 0.1 0.2 0.1 0.1 0.7 0.5 0.7 0.5																			2		
11 DSme Booker 0.00 0.1 0.0 0.1																					
22 Stay-Lee Notey 2217 1-5 04 0,0 0 2 2 2 0 0 2 0 1 0 0 1-6 1																					
28 Kelen Kreat 1258 13 00 12 2 1 3 2 2 3 1 1 0 0 1 4 5 6 7 7 2 4 1 5 7 7 7 7 7 7 7 7 7																					
30 Brand Feely 2100 2-8 1 3 1 2 2 1 1 6 2 2 1 1 0 1 9 8 FFE 3 32 3 1 0 2 2 1 0 1 9 8 FFE 3 32 3 1 0 2 1 0 2 2 1 0 1 9 8 FFE 3 32 3 1 0 0 0 0 0 0 0 0 0 0 0 0 0 0 0 0 0 0																					
2. Nego Conwind 2. Segon Conwind 2. Segon Conwind 3. May In Letter 4. Segon Convention 5. Segon Convention 5. Segon Convention 5. Segon Convention 6. Segon Convent																					
28 Briant Freby 10:00 61:3 15:5 00 2 0 2 0 2 0 1 3 1 0 1 0 0 0 0 0 0 0																			4th FG%	8-17	47.
5 Mysh Lefore																			3PT%	2-6	33.5
Totals																			FT%	1-3	33.5
Proceedings			06:27	1-3	0-2	0-0				0	0		0		0	0	0	1	GM FG%	21-64	32.1
	Team						1	2	3			0		1					3PT%	7-26	26.5
	Totals			21-64	7-26	3-7	12	19	31	21	11	52	14	22	8	0	5	-29	FT%	3.7	421
3 Kole McCreey F 2820 5 7 02 05 1 3 4 2 5 12 0 3 1 0 0 15 15 15 15 15 15	NO N								***	-	-	IΡ	AS	10	SI	-		4/-			
22 Ogeth Anyspatiple													٠.					-	1		
1. Sabrice Names G 2828 4 7 13 1 2 3 6 9 1 3 10 3 2 3 0 0 34 2 3 0 0 34 2 10 10 10 10 10 10 10 10 10 10 10 10 10																					
10 Rhyme Neward 10 2003 E14 26 0 0 1 3 4 1 2 14 3 2 2 3 0 22 E78 25 40 24 24 24 24 24 24 24					0-0		11														
12 Amands Patochal								- 1													
22 Jaich Roper 257 44 11 13 0 1 1 1 1 0 4 5 1 1 0 0 5									9	1	3	10	3	2	3	0	0	34		9-16	56.3
5 Biss Crieme 221 4-6 00 0 0 0 1 1 2 0 2 2 0 0 0 9 44 Na Na Na Na Cale 34 Eman King 0726 3-1 00 11 0 0 0 1 1 2 0 0 0 34 Eman King 0728 1-1 00 11 0 0 0 1 1 2 0 0 0 0 34 Eman King 0728 1-1 00 11 0 0 0 1 1 2 0 0 0 0 0 Totals 34-60 4-13 9-17 0 0 1 2 1 2 1 2 1 2 1 0 0 0 0 Totals 34-60 4-13 9-17 0 0 1 2 1 2 1 1 0 0 0 0 Totals 40 4-13 9-17 0 0 1 2 1 0 0 0 0 0 0 Totals 40 4-13 9-17 0 0 0 0 0 0 0 0 0				6-14	2-6	0-0	1	3	9	1	3	10 14	3	2	3	0	0	34 22	3PT%	9-16 2-5	56.
44. Nachac Cale 745 34 00 12 0 1 1 3 1 7 0 1 0 0 0 8 34 600 12 0 1 1 3 1 7 0 1 0 0 0 0 4 7 6 7 7 7 7 7 7 7 7			28:14	6-14 2-8	2-6 0-1	0-0 3-4	1 3	3	9 4 9	1 1 0	3 2 3	10 14 7	3 3 6	2 2 0	3 2 0	0 3 1	0	34 22 31	3PT% FT%	9-16 2-5	56.
34 EmmaKrig	32 Jaida Roper		28:14 23:57	6-14 2-8 4-4	2-6 0-1 1-1	0-0 3-4 1-3	3 0	3 6 1	9 4 9 1	1 1 0	3 2 3 4	10 14 7 10	3 3 6 4	2 0 3	3 2 0 1	0 3 1 0	0 0 0	34 22 31 3	3PT% FT%	9-16 2-5 1-1	56.: 40.1 10
Totale	32 Jaida Roper 5 Blair Green		28:14 23:57 22:31	6-14 2-8 4-4 4-6	2-6 0-1 1-1 0-0	0-0 3-4 1-3 0-0	1 3 0 0	3 6 1	9 4 9 1 1	1 1 0 1	3 3 4 2	10 14 7 10 8	3 6 4 2	2 0 3 2	3 2 0 1 0	0 3 1 0	0 0 0	34 22 31 3 9	3PT% FT% 3 rd FG% 3PT%	9-16 2-5 1-1 6-12 1-4	56.: 40.1 10 50.1 25.1
Totales	32 Jaida Roper 5 Blair Green 44 Nae Nae Cole		28:14 23:57 22:31 07:45	6-14 2-8 4-4 4-6 3-4	2-6 0-1 1-1 0-0 0-0	0-0 3-4 1-3 0-0 1-2	1 3 0 0	3 6 1 1	9 4 9 1 1 1 1	1 1 0 1 1 3	3 2 3 4 2	10 14 7 10 8 7	3 6 4 2 0	2 0 3 2	3 2 0 1 0	0 3 1 0 0	0 0 0 0	34 22 31 3 9	3PT% FT% 3 rd FG% 3PT%	9-16 2-5 1-1 6-12 1-4	56.: 40.1 10 50.1 25.1
Technical Fouts: NONE Date 70	32 Jaida Roper 5 Blair Green 44 Nae Nae Cole 34 Emma King		28:14 23:57 22:31 07:45	6-14 2-8 4-4 4-6 3-4	2-6 0-1 1-1 0-0 0-0	0-0 3-4 1-3 0-0 1-2	1 3 0 0 0	3 6 1 1 1 0	9 4 9 1 1 1 0	1 1 0 1 1 3	3 2 3 4 2	10 14 7 10 8 7 3	3 6 4 2 0	2 0 3 2 1	3 2 0 1 0	0 3 1 0 0	0 0 0 0	34 22 31 3 9	3PT% FT% 3 rd FG% 3PT% FT%	9-16 2-5 1-1 6-12 1-4 3-7	56.1 40.1 10 50.1 25.1 42.1
AP	32 Jaida Roper 5 Blair Green 44 Nae Nae Cole 34 Emma King		28:14 23:57 22:31 07:45	6-14 2-8 4-4 4-6 3-4 1-1	2-6 0-1 1-1 0-0 0-0 0-0	0-0 3-4 1-3 0-0 1-2 1-1	1 3 0 0 0 0	3 6 1 1 1 0	9 4 9 1 1 1 0	1 1 0 1 1 3	3 2 3 4 2 1	10 14 7 10 8 7 3	3 6 4 2 0	2 0 3 2 1 0	3 2 0 1 0 0	0 3 1 0 0 0	0 0 0 0 0 0	34 22 31 3 9 6 4	3PT% FT% 3 rd FG% 3PT% FT% 4 th FG%	9-16 2-5 1-1 6-12 1-4 3-7 9-12	56.1 40.1 10 50.1 25.1 42.1 75.1
AP UK Points from AP UK Points from AP UK Period by Period Scoring 10 10 10 10 10 10 10 1	32 Jaida Roper 5 Blair Green 44 Nae Nae Cole 34 Emma King		28:14 23:57 22:31 07:45	6-14 2-8 4-4 4-6 3-4 1-1	2-6 0-1 1-1 0-0 0-0 0-0	0-0 3-4 1-3 0-0 1-2 1-1	1 3 0 0 0 0	3 6 1 1 1 0	9 4 9 1 1 1 0	1 0 1 1 3 1	3 2 3 4 2 1	10 14 7 10 8 7 3	3 6 4 2 0	2 0 3 2 1 0	3 2 0 1 0 0	0 3 1 0 0 0	0 0 0 0 0 0	34 22 31 3 9 6 4	3PT% FT% 3 rd FG% 3PT% FT% 4 th FG% 3PT%	9-16 2-5 1-1 6-12 1-4 3-7 9-12 0-1	56.1 40.1 10 50.1 25.1 42.1 75.1 0.1
Biggest lead	32 Jaida Roper 5 Blair Green 44 Nae Nae Cole 34 Emma King		28:14 23:57 22:31 07:45	6-14 2-8 4-4 4-6 3-4 1-1	2-6 0-1 1-1 0-0 0-0 0-0	0-0 3-4 1-3 0-0 1-2 1-1	1 3 0 0 0 0	3 6 1 1 1 0	9 4 9 1 1 1 0	1 0 1 1 3 1	3 2 3 4 2 1	10 14 7 10 8 7 3	3 6 4 2 0 0	2 0 3 2 1 0 1	3 2 0 1 0 0	0 3 1 0 0 0	0 0 0 0 0 0	34 22 31 3 9 6 4	3PT% FT% 3rd FG% 3PT% FT% 4th FG% 3PT% FT%	9-16 2-5 1-1 6-12 1-4 3-7 9-12 0-1 2-4	56.1 40.1 10 50.1 25.1 42.1 75.1 0.1
AP UK Points from AP UK Points from AP UK Period by Period by Period Socining Turnovers 10 22 Turnovers 10 23 Turnovers 10 24 Turnovers 10 25	32 Jaida Roper 5 Blair Green 44 Nae Nae Cole 34 Emma King		28:14 23:57 22:31 07:45	6-14 2-8 4-4 4-6 3-4 1-1	2-6 0-1 1-1 0-0 0-0 0-0	0-0 3-4 1-3 0-0 1-2 1-1	1 3 0 0 0 0	3 6 1 1 1 0	9 4 9 1 1 1 0	1 0 1 1 3 1	3 2 3 4 2 1	10 14 7 10 8 7 3	3 6 4 2 0 0	2 0 3 2 1 0 1	3 2 0 1 0 0	0 3 1 0 0 0	0 0 0 0 0 0	34 22 31 3 9 6 4	3PT% FT% 3rd FG% 3PT% FT% 4th FG% 3PT% FT% GM FG%	9-16 2-5 1-1 6-12 1-4 3-7 9-12 0-1 2-4 34-60	56.: 40.1 10 50.1 25.1 42.1 75.1 9
Biggest lead 9,114 10,000 5,014 10,000 February Period by Period Scoring	32 Jaida Roper 5 Blair Green 44 Nae Nae Cole 34 Emma King		28:14 23:57 22:31 07:45	6-14 2-8 4-4 4-6 3-4 1-1	2-6 0-1 1-1 0-0 0-0 0-0	0-0 3-4 1-3 0-0 1-2 1-1	1 3 0 0 0 0	3 6 1 1 1 0	9 4 9 1 1 1 0	1 0 1 1 3 1	3 2 3 4 2 1	10 14 7 10 8 7 3	3 6 4 2 0 0	2 0 3 2 1 0 1	3 2 0 1 0 0	0 3 1 0 0 0	0 0 0 0 0 0	34 22 31 3 9 6 4	3PT% FT% 3rd FG% 3PT% FT% 4th FG% 3PT% FT% GM FG% 3PT%	9-16 2-5 1-1 6-12 1-4 3-7 9-12 0-1 2-4 34-60 4-13	56.: 40.1 10 50.1 25.1 75.1 0.1 56.: 30.1
Biggest lead 0 (1*1-000) [55.6**6-23] Turnovers 10 22	32 Jaida Roper 5 Blair Green 44 Nae Nae Cole 34 Emma King		28:14 23:57 22:31 07:45	6-14 2-8 4-4 4-6 3-4 1-1	2-6 0-1 1-1 0-0 0-0 0-0	0-0 3-4 1-3 0-0 1-2 1-1	1 3 0 0 0 0	3 6 1 1 1 0	9 4 9 1 1 1 0	1 0 1 1 3 1	3 2 3 4 2 1	10 14 7 10 8 7 3	3 6 4 2 0 0	2 0 3 2 1 0 1	3 2 0 1 0 0	0 3 1 0 0 0	0 0 0 0 0 0	34 22 31 3 9 6 4	3PT% FT% 3rd FG% 3PT% FT% 4th FG% 3PT% FT% GM FG% 3PT% FT%	9-16 2-5 1-1 6-12 1-4 3-7 9-12 0-1 2-4 34-60 4-13 9-17	56.3 40.0 50.0 25.0 42.5 75.0 50.0 56.3 30.8 52.9
Dead Scoring Run 7/30° 5.19 11/20° 2-21 Paint 22 48 Lead Changes 10 22 10 AP 17 6 10 19 52	32 Jaida Roper 5 Blair Green 44 Nae Nae Cole 34 Emma King	G	28:14 23:57 22:31 07:45 07:35	6-14 2-8 4-4 4-6 3-4 1-1	2-6 0-1 1-1 0-0 0-0 0-0 4-13	0-0 3-4 1-3 0-0 1-2 1-1	1 3 0 0 0 0 0 0 0 0 0 0 0 0 0 0 0 0 0 0	3 6 1 1 0 3 31	9 4 9 1 1 1 0 3 40	1 0 1 1 3 1 1 1 1 1 1 1 1 1 1 1 1 1 1 1	3 2 3 4 2 1 1	10 14 7 10 8 7 3 0 81	3 6 4 2 0 0	2 2 0 3 2 1 0	3 2 0 1 0 0 0 8	0 3 1 0 0 0 0	0 0 0 0 0 0 0	34 22 31 3 9 6 4	3PT% FT% 3rd FG% 3PT% FT% 4th FG% 3PT% FT% GM FG% 3PT% FT%	9-16 2-5 1-1 6-12 1-4 3-7 9-12 0-1 2-4 34-60 4-13 9-17	56.3 40.0 50.0 25.0 42.5 75.0 50.0 56.3 30.8 52.9
Lead Changes 0 Second Chance 22 10 AP 17 6 10 19 52	32 Jaida Roper 5 Blair Green 44 Nae Nae Cole 34 Emma King Team Totals	AP	28:14 23:57 22:31 07:45 07:35	6-14 2-8 4-4 4-6 3-4 1-1	2-6 0-1 1-1 0-0 0-0 0-0 4-13	0-0 3-4 1-3 0-0 1-2 1-1	1 3 0 0 0 0 0 0 0 0 0 0 0 0 0 0 0 0 0 0	3 6 1 1 1 0 3 3 31	9 4 9 1 1 1 0 3 40	1 1 0 1 1 3 1	3 2 3 4 2 1 1	10 14 7 10 8 7 3 0 81	3 6 4 2 0 0	2 2 0 3 2 1 0 1 18 echr	3 2 0 1 0 0 0 8 8	0 3 1 0 0 0 0 0	0 0 0 0 0 0 0	34 22 31 3 9 6 4	3PT% FT% 3rd FG% 3PT% FT% 4th FG% 3PT% FT% GM FG% 3PT% FT%	9-16 2-5 1-1 6-12 1-4 3-7 9-12 0-1 2-4 34-60 4-13 9-17	56: 40: 10: 50: 25: 42: 75: 0: 56: 30:1 52:
Times Tied 0 Fast Breaks 2 10	32 Jaida Roper 5 Blair Green 44 Nae Nae Cole 34 Emma King Team Totals	AP	28:14 23:57 22:31 07:45 07:35	6-14 2-8 4-4 4-6 3-4 1-1 34-60	2-6 0-1 1-1 0-0 0-0 0-0 4-13	0-0 3-4 1-3 0-0 1-2 1-1	1 3 0 0 0 0 0 0 0 0 0 0 0 0 0 0 0 0 0 0	3 6 1 1 1 1 0 0 3 3 31	9 4 9 1 1 1 0 3 40	1 1 0 1 1 3 1 1 1 1 1 1 1 1 1 1 1 1 1 1	3 2 3 4 2 1 1	10 14 7 10 8 7 3 0 81	3 6 4 2 0 0	2 2 0 3 2 1 0 1 18 echr	3 2 0 1 0 0 0 8 8	0 3 1 0 0 0 0 0	0 0 0 0 0 0 0	34 22 31 3 9 6 4	3PT% FT% 3rd FG% 3PT% FT% 4th FG% 3PT% FT% GM FG% 3PT% FT%	9-16 2-5 1-1 6-12 1-4 3-7 9-12 0-1 2-4 34-60 4-13 9-17	56: 40: 10: 50: 25: 42: 75: 0: 56: 30:1 52:
	32 Jaida Roper 5 Blair Green 44 Nae Nae Cole 34 Emma King Team Totals Biggest lead 0 (1) Beet Scoring Run 7(3)	AP	28:14 23:57 22:31 07:45 07:35	6-14 2-8 4-4 4-6 3-4 1-1 34-60	2-6 0-1 1-1 0-0 0-0 0-0 4-13	0-0 3-4 1-3 0-0 1-2 1-1 9-17	1 3 0 0 0 0 0 0 0 0 9	3 6 1 1 1 1 0 3 3 31 1 1 0 2 2 2	9 4 9 9 1 1 1 1 0 0 3 3 40 40	1 1 0 1 1 3 1 1 1 1 1 1 1 1 1 1 1 1 1 1	3 2 3 4 2 1 1	10 14 7 10 8 7 3 0 81	3 3 6 4 2 0 0 0	2 2 0 3 2 1 0 1 18 echr	3 2 0 1 0 0 0 0 8 8 nical	0 3 1 0 0 0 0 0 5 Fou	0 0 0 0 0 0 0 0	34 22 31 3 9 6 4	3PT% FT% 3rd FG% 3PT% FT% 4th FG% 3PT% FT% GM FG% 3PT% FT%	9-16 2-5 1-1 6-12 1-4 3-7 9-12 0-1 2-4 34-60 4-13 9-17	56: 40: 10: 50: 25: 42: 75: 0: 56: 30:1 52:
Time with Lead 00:00 39:32 Bench 30 28 UK 24 21 16 20 81	32 Jaida Roper 5 Blair Green 44 Nae Nae Cole 34 Emma King Team Totals Biggest lead 0 (1) Beet Scoring Run 7(3)	AP	28:14 23:57 22:31 07:45 07:35	6-14 2-8 4-4 4-6 3-4 1-1 34-60	2-6 0-1 1-1 0-0 0-0 0-0 4-13	0-0 3-4 1-3 0-0 1-2 1-1 9-17	1 3 0 0 0 0 0 0 0 0 9	3 6 1 1 1 1 0 3 3 31 1 1 0 2 2 2	9 4 9 9 1 1 1 1 0 0 3 3 40 40	1 1 0 1 1 3 1 1 1 1 1 1 1 1 1 1 1 1 1 1	3 2 3 4 2 1 1	10 14 7 10 8 7 3 0 81	3 3 6 4 2 0 0 0	2 2 0 3 2 1 0 1 18 echr	3 2 0 1 0 0 0 0 8 8 nical	0 3 1 0 0 0 0 0 5 Fou	0 0 0 0 0 0 0 0	34 22 31 3 9 6 4	3PT% FT% 3rd FG% 3PT% FT% 4th FG% 3PT% FT% GM FG% 3PT% FT%	9-16 2-5 1-1 6-12 1-4 3-7 9-12 0-1 2-4 34-60 4-13 9-17	56.3 40.0 50.0 25.0 42.5 75.0 50.0 56.3 30.8 52.9
	32 Jaida Roper 5 Blair Green 44 Nae Nae Cole 34 Emma King Team Totals Biggest lead 0 (1 7(3)	AP 81 10:00) 3 3 5:19) 1	28:14 23:57 22:31 07:45 07:35	6-14 2-8 4-4 4-6 3-4 1-1 34-60	2-6 0-1 1-1 0-0 0-0 0-0 4-13	0-0 3-4 1-3 0-0 1-2 1-1 9-17	1 3 0 0 0 0 0 0 7 9	3 6 1 1 1 1 0 3 3 3 1 1 1 2 2 2 2 2 2 2 2 2 2 2 2 2 2	9 4 9 1 1 1 1 0 3 40 40	1 1 0 0 1 1 1 3 1 1 1 1 1 1 1 1 1 1 1 1	3 2 3 4 2 1 1 1	10 14 7 10 8 7 3 0 81	3 3 6 4 2 0 0 0 T T T T 2nc 6	2 2 0 3 2 1 0 1 18 echr	3 2 0 1 0 0 0 0 8 8 iical	0 3 1 0 0 0 0 0 5 Fou	0 0 0 0 0 0 0 0	34 22 31 3 9 6 4	3PT% FT% 3rd FG% 3PT% FT% 4th FG% 3PT% FT% GM FG% 3PT% FT%	9-16 2-5 1-1 6-12 1-4 3-7 9-12 0-1 2-4 34-60 4-13 9-17	56.3 40.0 50.0 25.0 42.5 75.0 50.0 56.3 30.8 52.9

<u> LIVESTATS</u>

Notables: The Wildcats' 42-17 (+25) lead at halftime was its largest halftime lead of the season ... Kentucky took control of the game by outscoring the Tigers 22-5 in the second quarter ... Overall, UK ended the first half on a 21-2 run which was part of a 13-0 run ... The Tigers scored five points in the second quarter and six points in the third quarter, which was their second and third fewest points scoring in a quarter this season ... GSU's 35 points was a season low.

DIVESTATS

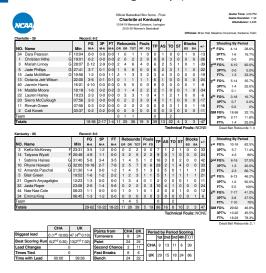
Notables: Kentucky scored 24 points in the first quarter, which was its second most first-quarter points this season ... Kentucky shot a season-high 56.7 percent from the field in the game, going 34-of-60 from the field ... UK had five players score in double figures in the game, which was a season high ... UK scored a season-high 48 points in the paint in the game ... UK took control of the game in the second quarter by starting the stanza on a 18-2 run.



8

KENTUCKY 86, CHARLOTTE 36 - FINAL

Dec. 4, 2019 • Lexington, Ky. (Memorial Coliseum)



G

KENTUCKY 79, SAMFORD 49 - FINAL

Dec. 8, 2019 • Lexington, Ky. (Memorial Coliseum)

										sketbal												Game D	ime: 7.00
										ord a													uracion: dance: 3
N	'44						1			emorial 20 Worn				gton									
	*								2019-	20 Worr	en's	Baska	tball					Ministr	e- Dour	n Kr	night, Missay Br	ronks Ds	man Mr
amt	ord - 49			Do.	cord: 3															,	.,,		
	010 - 45		П		FG	3P	FT	Re	•hou	nds	For	ıle					RI	ocks		ır	Shootin	na By P	eriod
NO.	Name		۱	Min	M-A	M-A	M-A	OR	DR	TOT		FD	TP	AS	то	ST	BS	BA	+/-	Ш	1 st FG%	5-12	41.3
	Natalie Armst	rona (С	19:10	3-9	0-2	0-0	1	1	2	2	2	6	3	1	0	0	0	-8	Ш	3PT%	4.8	50
3	Shauntai Battl			29:34	3-7	3-3	0-0	0	2	2	2	1	9	3	0	0	0	1	-23	Ш	FT%	0.0	
11	Paige Serup			24:13	3-3	2-2	0-0	0	0	0	1	0	8	2	2	0	0	0	-11	Ш	and FG%	2:13	15.
12	Charity Brown	1 (G	31:30	1-3	0-1	0-0	1	3	4	3	0	2	8	7	0	0	0	-15	H	3PT%	0.4	0.
25	Sarah Myers		Ġ	31:53	3-9	1-4	0-4	1	5	6	2	3	7	0	2	0	0	1	-24	Ш	FT%	2.4	5
32	Olivia Crozer		ì	21:36	2-7	0-1	2-2	0	3	3	1	2	6	0	1	0	0	2	-24	Ш	and FG%	7.14	50
15	Ta'Naisha Hill		1	13:26	0-2	0-2	5-6	0	0	0	1	3	5	0	1	0	0	0	-16	H	3PT%	2-3	66.
21	Katie Allen		1	11:54	0-2	0-2	0-0	0	1	1	1	1	0	0	0	0	1	0	-12	Ш	FT%	0.2	00.
35	Samantha Fitz	zgerald		09:48	2-3	1-2	0-0	0	2	2	1	2	5	0	1	0	0	0	-9	П	4th FG%	3.7	42
4	Audra Leipold			03:51	0-1	0-0	0-0	0	1	1	2	0	0	0	3	0	0	0	-6	П	3PT%	1.4	25
33	Makaila Wook	ard		03:05	0-0	0-0	1-4	0	1	1	0	2	1	0	0	1	0	0	-2	Ш	FT%	6-10	6
Tear	m		_			•		2	2	4			0		0					ш	GM FG%	17:46	37.
Tota	ils				17-46	7-19	8-16	5	21	26	16	16	49	16	18	1	1	4	-30	Ш	3PT%	7-19	36.
_						_		_			_		_	т.	achr	nical	Eor	ile: N	ONE	'	FT%	8-16	50.
NO.	. Name			Min	M-A	M-A	M-A	01	R DR		PF		TP				85		+/-	Н	1 st FG%	8-15	53.
3	KeKe McKinn		F	26:07	3-5	1-2	0-0	1	2												3PT%		
	Tatyana Wyat									3	1	0	7	3	2	1	2	0	21	Ш		6.9	
1				12:22	0-2	0-0	0-0	0	2	2	4	2	0	1	1	0	1	0	17	Ш	FT%	0.0	
	Sabrina Haine	s (G	29:54	0-2 3-10	0-0 2-6	0-0 4-4	1	3	2	4	2	0 12	1	1 3	0 2	1 0	0	17 10		FT% 2nd FG%	0-0 9-14	64.
10	Rhyne Howar	es (G G	29:54 31:13	0-2 3-10 11-19	0-0 2-6 5-8	0-0 4-4 3-4	1	3	4	4 2 1	2 2 5	0 12 30	1 1 3	1 3 1	2	0 0	0 0	17 10 19		FT% 2nd FG% 3PT%	0-0 9-14 0-3	64.
12	Rhyne Howar Amanda Pasc	es (G	29:54 31:13 21:58	0-2 3-10 11-19 4-6	0-0 2-6 5-8 0-1	0-0 4-4 3-4 1-2	1 1	3 5 3	2 4 6 4	4 2 1	2 5 1	0 12 30 9	1 1 3 5	1 3 1	0 2 3 0	0 0	0 0 1 0	17 10 19 21	II	FT% 2nd FG% 3PT% FT%	0-0 9-14 0-3 1-4	64. 0. 2
12	Rhyne Howar Amanda Pasc Blair Green	es (d (chal (GGG	29:54 31:13 21:58 20:57	0-2 3-10 11-19 4-6 4-6	0-0 2-6 5-8 0-1 1-2	0-0 4-4 3-4 1-2 0-0	1 1 1	3 5 3	2 4 6 4 4	4 2 1 1 2	2 5 1 0	0 12 30 9	1 1 3 5	1 3 1 1 0	0 2 3 0	0 0 0	0 0 1 0	17 10 19 21 19	II	FT% 2nd FG% 3PT% FT% 3 nd FG%	0-0 9-14 0-3 1-4 7-14	64. 0. 2 50.
12 5 21	Rhyne Howar Amanda Pasc Blair Green Ogechi Anyag	es (d (chal (GGG	29:54 31:13 21:58 20:57 18:22	0-2 3-10 11-19 4-6 4-6 3-4	0-0 2-6 5-8 0-1 1-2 0-0	0-0 4-4 3-4 1-2 0-0 0-5	1 1 1 2	3 3 3	2 4 6 4 4 5	4 2 1 1 2 2	2 2 5 1 0 4	0 12 30 9 9	1 1 3 5 1	1 3 1 1 0 0	0 2 3 0 1 2	0 0 0 0	0 0 1 0 0	17 10 19 21 19 6	II	FT% 2nd FG% 3PT% FT% 3 nd FG% 3PT%	0-0 9-14 0-3 1-4 7-14 2-5	64. 0. 2 50. 40.
12 5 21 32	Rhyne Howar Amanda Pasc Blair Green Ogechi Anyac Jaida Roper	es (d (chal (GGG	29:54 31:13 21:58 20:57 18:22 28:45	0-2 3-10 11-19 4-6 4-6 3-4 1-4	0-0 2-6 5-8 0-1 1-2 0-0 1-3	0-0 4-4 3-4 1-2 0-0 0-5 0-0	1 1 1 2 0	3 3 3 6	2 4 6 4 4 5 6	4 2 1 1 2 2 1	2 2 5 1 0 4 2	0 12 30 9 6 3	1 1 3 5 1 0 7	1 3 1 1 0 0	0 2 3 0 1 2	1 0 0 0 1	0 0 1 0 0 0	17 10 19 21 19 6 23		FT% 2nd FG% 3PT% FT% 3 nd FG% 3PT% FT%	0-0 9-14 0-3 1-4 7-14 2-5 3-5	64. 0. 2 50. 40.
12 5 21 32 34	Rhyne Howar Amanda Pasc Blair Green Ogechi Anyac Jaida Roper Emma King	es (d (chal (GGG	29:54 31:13 21:58 20:57 18:22	0-2 3-10 11-19 4-6 4-6 3-4	0-0 2-6 5-8 0-1 1-2 0-0	0-0 4-4 3-4 1-2 0-0 0-5	1 1 1 2	3 3 3 6	2 4 6 4 4 5	4 2 1 1 2 2	2 2 5 1 0 4	0 12 30 9 9	1 1 3 5 1	1 3 1 1 0 0	0 2 3 0 1 2	0 0 0 0	0 0 1 0 0	17 10 19 21 19 6		FT% 2nd FG% 3PT% FT% 3 rd FG% 3PT% FT% 4 th FG%	0-0 9-14 0-3 1-4 7-14 2-5 3-5 6-14	64. 0. 2 50. 40. 6
12 5 21 32 34 Tear	Rhyne Howar Amanda Pasc Blair Green Ogechi Anyag Jaida Roper Emma King	es (d (chal (GGG	29:54 31:13 21:58 20:57 18:22 28:45	0-2 3-10 11-19 4-6 4-6 3-4 1-4 1-1	0-0 2-6 5-8 0-1 1-2 0-0 1-3 1-1	0-0 4-4 3-4 1-2 0-0 0-5 0-0	0 1 1 1 1 2 0 0	3 3 3 6 0 0	2 4 6 4 4 5 6 0	4 2 1 1 2 2 1 2	2 2 5 1 0 4 2	0 12 30 9 6 3 3	1 1 3 5 1 0 7 2	1 3 1 1 0 0 1 1	0 2 3 0 1 2 1 0	1 0 0 0 1 0	0 0 1 0 0 0	17 10 19 21 19 6 23 14		FT% 2nd FG% 3PT% FT% 3 rd FG% 3PT% FT% 4 th FG% 3PT%	9-14 0-3 1-4 7-14 2-5 3-5 6-14 3-6	64. 0. 2 50. 40. 6 42.
12 5 21 32 34	Rhyne Howar Amanda Pasc Blair Green Ogechi Anyag Jaida Roper Emma King	es (d (chal (GGG	29:54 31:13 21:58 20:57 18:22 28:45	0-2 3-10 11-19 4-6 4-6 3-4 1-4	0-0 2-6 5-8 0-1 1-2 0-0 1-3 1-1	0-0 4-4 3-4 1-2 0-0 0-5 0-0	0 1 1 1 1 2 0 0	3 3 3 6 0 0	2 4 6 4 4 5 6	4 2 1 1 2 2 1	2 2 5 1 0 4 2	0 12 30 9 6 3	1 1 3 5 1 0 7 2	1 3 1 1 0 0 1 1 1 0	0 2 3 0 1 2 1 0	1 0 0 0 0 1 0 0	0 0 1 0 0 0 0	17 10 19 21 19 6 23 14		FT% 2nd FG% 3PT% FT% 3rd FG% 3PT% FT% 4th FG% 3PT% FT%	0-0 9-14 0-3 1-4 7-14 2-5 3-5 6-14 3-6 4-6	64. 0. 2 50. 40. 6 42. 50. 66.
12 5 21 32 34 Tear	Rhyne Howar Amanda Pasc Blair Green Ogechi Anyag Jaida Roper Emma King	es (d (chal (GGG	29:54 31:13 21:58 20:57 18:22 28:45	0-2 3-10 11-19 4-6 4-6 3-4 1-4 1-1	0-0 2-6 5-8 0-1 1-2 0-0 1-3 1-1	0-0 4-4 3-4 1-2 0-0 0-5 0-0	0 1 1 1 1 2 0 0	3 3 3 6 0 0	2 4 6 4 4 5 6 0	4 2 1 1 2 2 1 2	2 2 5 1 0 4 2	0 12 30 9 6 3 3	1 1 3 5 1 0 7 2	1 3 1 1 0 0 1 1 1 0	0 2 3 0 1 2 1 0	1 0 0 0 0 1 0 0	0 0 1 0 0 0 0	17 10 19 21 19 6 23 14		FT% 2nd FG% 3PT% FT% 3 rd FG% 3PT% FT% 4 th FG% 3PT%	9-14 0-3 1-4 7-14 2-5 3-5 6-14 3-6	64. 0. 2 50. 40. 6 42. 50. 66.
12 5 21 32 34 Tear	Rhyne Howar Amanda Pasc Blair Green Ogechi Anyag Jaida Roper Emma King	es (d (chal (GGG	29:54 31:13 21:58 20:57 18:22 28:45	0-2 3-10 11-19 4-6 4-6 3-4 1-4 1-1	0-0 2-6 5-8 0-1 1-2 0-0 1-3 1-1	0-0 4-4 3-4 1-2 0-0 0-5 0-0	0 1 1 1 1 2 0 0	3 3 3 6 0 0	2 4 6 4 4 5 6 0	4 2 1 1 2 2 1 2	2 2 5 1 0 4 2	0 12 30 9 6 3 3	1 1 3 5 1 0 7 2	1 3 1 1 0 0 1 1 1 0	0 2 3 0 1 2 1 0	1 0 0 0 0 1 0 0	0 0 1 0 0 0 0	17 10 19 21 19 6 23 14		FT% 2nd FG% 3PT% FT% 3rd FG% 3PT% FT% 4th FG% 3PT% FT% GM FG%	0-0 9-14 0-3 1-4 7-14 2-5 3-5 6-14 3-6 4-6 30-57	64. 0. 2 50. 40. 6 42. 50. 66. 52.
12 5 21 32 34 Tear	Rhyne Howar Amanda Pasc Blair Green Ogechi Anyag Jaida Roper Emma King	es (d (chal (GGG	29:54 31:13 21:58 20:57 18:22 28:45	0-2 3-10 11-19 4-6 4-6 3-4 1-4 1-1	0-0 2-6 5-8 0-1 1-2 0-0 1-3 1-1	0-0 4-4 3-4 1-2 0-0 0-5 0-0	0 1 1 1 1 2 0 0	3 3 3 6 0 0	2 4 6 4 4 5 6 0	4 2 1 1 2 2 1 2	2 2 5 1 0 4 2	0 12 30 9 6 3 3	1 1 3 5 1 0 7 2	1 3 1 1 0 0 1 1 1 0	0 2 3 0 1 2 1 0	1 0 0 0 0 1 0 0	0 0 1 0 0 0 0	17 10 19 21 19 6 23 14		FT% 2nd FG% 3PT% FT% 3° FG% 3PT% FT% 4th FG% 3PT% FT% GM FG% 3PT% FT%	0-0 9-14 0-3 1-4 7-14 2-5 3-5 6-14 3-6 4-6 30-57 11-23	643 0) 2 50) 40) 6 42) 50) 66: 52) 473
12 5 21 32 34 Tear	Rhyne Howar Amanda Pasc Blair Green Ogechi Anyag Jaida Roper Emma King	es (d (chal (GGG	29:54 31:13 21:58 20:57 18:22 28:45	0-2 3-10 11-19 4-6 4-6 3-4 1-4 1-1	0-0 2-6 5-8 0-1 1-2 0-0 1-3 1-1	0-0 4-4 3-4 1-2 0-0 0-5 0-0 0-0	0 1 1 1 2 2 0 0 0 1 1 8	3 3 3 3 3 3 3 3 3 3 3 3 3 3 3 3 3 3 3 3	2 4 6 4 4 5 6 0 1	4 2 1 1 2 2 1 2 1 2	2 2 5 1 0 4 2 0	0 12 30 9 6 3 3 0 79	1 1 3 5 1 0 7 2	1 3 1 1 0 0 0 1 1 1 1 0 10 echm	0 2 3 0 1 2 1 0	1 0 0 0 1 0 0 0	0 0 1 0 0 0 0 0	17 10 19 21 19 6 23 14		FT% 2nd FG% 3PT% FT% 3° FG% 3PT% FT% 4th FG% 3PT% FT% GM FG% 3PT% FT%	0-0 9-14 0-3 1-4 7-14 2-5 3-5 6-14 3-6 4-6 30-57 11-23 8-15	64. 0. 2 50. 40. 6 42. 50. 66. 52. 47.
12 5 21 32 34 Tear	Rhyne Howar Amanda Pasc Blair Green Ogechi Anyag Jaida Roper Emma King	es (d d) (d) (d) (d) (d) (d) (d) (d) (d) (GGG	29:54 31:13 21:58 20:57 18:22 28:45 10:22	0-2 3-10 11-19 4-6 4-6 3-4 1-4 1-1	0-0 2-6 5-8 0-1 1-2 0-0 1-3 1-1	0-0 4-4 3-4 1-2 0-0 0-5 0-0 0-0	0 1 1 1 2 0 0 0 1 1 8	3 3 3 3 3 3 9 3 0 6 6 0 0 0 0 0 0 0 0 0 0 0 0 0 0 0 0	2 4 6 4 5 6 0 1 35	4 2 1 1 2 2 1 2 1 2	2 2 5 1 0 4 2 0	0 12 30 9 6 3 3 0 79	1 1 3 5 1 0 7 2 23 T	1 3 1 1 1 0 0 0 1 1 1 1 0 10 echr	0 2 3 0 1 2 1 0 10 10	1 0 0 0 0 1 0 0 0	0 0 1 0 0 0 0 0 0	17 10 19 21 19 6 23 14		FT% 2nd FG% 3PT% FT% 3° FG% 3PT% FT% 4th FG% 3PT% FT% GM FG% 3PT% FT%	0-0 9-14 0-3 1-4 7-14 2-5 3-5 6-14 3-6 4-6 30-57 11-23 8-15	64. 0. 2 50. 40. 6 42. 50. 66. 52. 47.
12 5 21 32 34 Tear Tota	Rhyne Howar Amanda Pasc Blair Green Ogechi Anyaç Jaida Roper Emma King m alls	d d d d d d d d d d d d d d d d d d d	G G G	29:54 31:13 21:58 20:57 18:22 28:45 10:22 UK	0-2 3-10 11-19 4-6 4-6 3-4 1-4 1-1 30-57	0-0 2-6 5-8 0-1 1-2 0-0 1-3 1-1	0-0 4-4 3-4 1-2 0-0 0-5 0-0 0-0	0 1 1 1 2 0 0 0 1 1 8	3 3 3 3 3 3 3 3 3 3 3 3 3 3 3 3 3 3 3	2 4 6 4 4 5 6 0 1 35	4 2 1 1 2 2 1 2 1 2	2 2 5 1 0 4 2 0	0 12 30 9 6 3 3 0 79	1 1 3 5 1 0 7 2	1 3 1 1 1 0 0 0 1 1 1 1 0 10 echr	0 2 3 0 1 2 1 0 10 10	1 0 0 0 0 1 0 0 0	0 0 1 0 0 0 0 0 0	17 10 19 21 19 6 23 14		FT% 2nd FG% 3PT% FT% 3° FG% 3PT% FT% 4th FG% 3PT% FT% GM FG% 3PT% FT%	0-0 9-14 0-3 1-4 7-14 2-5 3-5 6-14 3-6 4-6 30-57 11-23 8-15	643 0) 2 50) 40) 6 42) 50) 66: 52) 473
12 5 21 32 34 Tear Tota	Rhyne Howar Amanda Pasc Blair Green Ogechi Anyac Jaida Roper Emma King m als	ss (d d d d d d d d d d d d d d d d d d	G G G	29:54 31:13 21:58 20:57 18:22 28:45 10:22	0-2 3-10 11-19 4-6 4-6 3-4 1-4 1-1 30-57	0-0 2-6 9 5-8 0-1 1-2 0-0 1-3 1-1 7 11-23	0-0 4-4 3-4 1-2 0-0 0-5 0-0 0-0 8-15	0 1 1 1 1 2 0 0 0 1 1 8 8	3 3 3 3 3 3 3 3 3 3 3 3 3 3 3 3 3 3 3	2 4 6 4 4 5 6 0 1 35	4 2 1 1 2 2 1 2 1 2	2 2 5 1 0 4 2 0	0 12 30 9 6 3 3 0 79	1 1 3 5 1 0 7 2 23 T	1 3 1 1 1 0 0 0 1 1 1 1 0 10 echr	0 2 3 0 1 1 2 1 0 0 1 1	1 0 0 0 0 1 0 0 0	0 0 1 0 0 0 0 0 0 0	17 10 19 21 19 6 23 14		FT% 2nd FG% 3PT% FT% 3° FG% 3PT% FT% 4th FG% 3PT% FT% GM FG% 3PT% FT%	0-0 9-14 0-3 1-4 7-14 2-5 3-5 6-14 3-6 4-6 30-57 11-23 8-15	643 0) 2 50) 40) 6 42) 50) 66: 52) 473
12 5 21 32 34 Tear Tota	Rhyne Howar Amanda Pasc Blair Green Ogechi Anyaç Jaida Roper Emma King m sils	sam 1 (1 st 3.32) 8(1 st 6.26)	G G G	29:54 31:13 21:58 20:57 18:22 28:45 10:22 UK	0-2 3-10 11-15 4-6 4-6 3-4 1-4 1-1 30-57	0-0 2-6 9 5-8 0-1 1-2 0-0 1-3 1-1 7 11-23 Points fournove	0-0 4-4 3-4 1-2 0-0 0-5 0-0 0-0 8-15	0 1 1 1 1 2 0 0 0 1 1 8 8	3 3 3 3 3 3 3 3 3 3 3 3 3 3 3 3 3 3 3	2 4 6 4 4 5 6 0 1 35	4 2 1 1 2 2 1 2 1 2	2 2 5 1 0 4 2 0	0 12 30 9 6 3 3 0 79	1 1 3 5 1 0 7 2 23 T	1 3 1 1 0 0 1 1 1 1 0 1 1 1 1 1 1 1 1 1	0 2 3 0 1 1 2 1 0 0 1 1	1 0 0 0 0 1 0 0 0 0 0 0 0 0 0 0 0 0 0 0	0 0 1 0 0 0 0 0 0 0	17 10 19 21 19 6 23 14		FT% 2nd FG% 3PT% FT% 3° FG% 3PT% FT% 4th FG% 3PT% FT% GM FG% 3PT% FT%	0-0 9-14 0-3 1-4 7-14 2-5 3-5 6-14 3-6 4-6 30-57 11-23 8-15	64.3 0.6 25 50.6 40.6 66.3 50.6 66.3 52.6 47.8
12 5 21 32 34 Tear Tota	Rhyne Howar Amanda Pasc Blair Green Ogechi Anyac Jaida Roper Emma King m als	ss (d d d d d d d d d d d d d d d d d d	G G G G	29:54 31:13 21:58 20:57 18:22 28:45 10:22 UK	0-2 3-10 11-15 4-6 4-6 3-4 1-4 1-1 30-55	0-0 2-6 9 5-8 0-1 1-2 0-0 1-3 1-1 7 11-23	0-0 4-4 3-4 1-2 0-0 0-5 0-0 0-0 8-15	0 1 1 1 1 2 0 0 0 1 1 8 8	3 3 3 3 3 3 3 3 3 3 3 3 3 3 3 3 3 3 3	2 4 6 4 4 5 6 0 1 35	4 2 1 1 2 2 1 2 1 2	2 2 5 1 0 4 2 0	0 12 30 9 6 3 3 0 79	1 1 3 5 1 0 7 2 23 T	1 3 1 1 0 0 1 1 1 1 0 1 1 1 1 1 1 1 1 1	0 2 3 0 0 1 1 2 1 0 1 1 0 1 1 0 1 1 0 1 1 1 1	1 0 0 0 0 1 0 0 0 0 0 0 0 0 0 0 0 0 0 0	0 0 1 0 0 0 0 0 0 0 1 1 uls::N	17 10 19 21 19 6 23 14		FT% 2nd FG% 3PT% FT% 3° FG% 3PT% FT% 4th FG% 3PT% FT% GM FG% 3PT% FT%	0-0 9-14 0-3 1-4 7-14 2-5 3-5 6-14 3-6 4-6 30-57 11-23 8-15	66.3 0.0 64.3 25 50.0 60.0 66.3 52.0 47.7 53.3

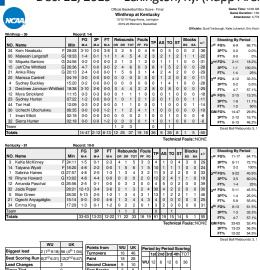
<u>LIVESTATS</u>

Notables: Kentucky ended the first quarter with a 29-9 lead, marking the most points it has scored in the first quarter of a game this season and the second most scored in any quarter this season ... UK has scored 80 or more points in three straight games for the first time since the 2015-16 squad accomplished the feat five straight times in late November and early December of 2015

10

KENTUCKY 91, WINTHROP 36 - FINAL

Dec. 11, 2019 • Lexington, Ky. (Rupp Arena)



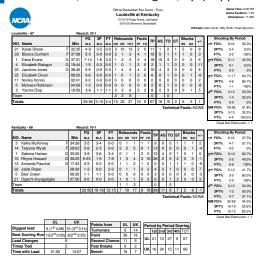
DIVESTATS

Notables: It was a game of runs in the first quarter. Kentucky started with a 9-0 run hitting three straight 3s to start the game (two by Howard and one by Haines) but Samford followed with a 12-2 run to a 12-11 lead. UK ended the quarter on a 11-2 run to take a 22-14 lead after the first stanza ... UK recorded a season-best 23 assists in the game and have recorded 20 or more assists in two of its last three games.

11

KENTUCKY 66, LOUISVILLE 67 - FINAL

Dec. 15, 2018 • Lexington, Ky. (Rupp Arena)



<u>LIVESTATS</u>

Notables: UK scored 32 points in the first quarter which was UK's most in any quarter this season ... Jaida Roper scored a career high and game-best 30 points in the game ... She finished 12-of-13 from the field, which is the third best field-goal percentage by a player in a single game in program history ... Kentucky scored a season high 91 points in the game, while its 55-point margin was its largest of the season.

<u>a LIVESTAT</u>

Notables: UK took its biggest lead of the game at 55-45 with 3:14 to go in the third quarter, but Uoft responded by ending the quarter on a 13-0 run ... Uoft's 13 straight points was the most consecutive opponent points UK has allowed this season ... The run continued in the fourth quarter to 17-2 giving UofL a 62-57 lead with 5:21 to go in the game ... Louisville had 67 points in the game, which is the most points UK has allowed an opponent this season.



12

KENTUCKY 63, CALIFORNIA 61 - FINAL

Dec. 21, 2019 • Berkeley, Calif. (Haas Pavilion)

NCA	u,					0	Kent	ucky : 19 Hass 1-20 Work	at C	alife on, Be	rkele	а			Of	ficials	: Robe	rt Scofie	id, Benn	Game Du Attend	ance: 1,4
Centuck	cy - 63		Ro	cord: 11					_		_	_	_	_	_		_	_			
				FG	3P	FT		ounds		ouls	тр	ΔS	то	ST		icks	4/-			ng By Pe	
NO. N			Min	M-A	M-A	M-A	OR D		PF					Ψ.	BS	BA			FG%	4-17	23.59
	leKe McKinne			1-4	0-2	0-0	0 5		1	3	2	1	4	1	0	0	-8		3PT%	2-8	25.09
	atyana Wyatt			2-5	0-0	0-4	3 5		5	3	4	0	1	3	0	0	-4		FT%	2-2	1009
	labrina Haines			0-4	0-3	3-4	1 4		4	2	3	0	1	0	0	0	5	2 nd l	FG%	5-15	33.39
	lhyne Howard			10-24	4-10	5-5	3 2		3	4	29	3	1	0	1	1	6		3PT%	0-4	0.09
	aida Roper			2-3	0-0	2-2	1 (5	1	6	3	0	1	0	0	-3		FT%	0.2	09
	gechi Anyaga	aligbo	12:52	1-3	0-0	1-2	1 1		0	1	3	1	0	2	0	0	6	3rd I	FG%	6-16	37.55
5 BI	llair Green		11:31	2-5	1-2	0-0	1 (3	0	5	0	0	0	1	1	7		3PT%	2.5	40.09
	hasity Patters		24:04	3-11	1-5	2-2	1 3		2	7	9	0	3	4	0	1	5		FT%	6-10	609
12 A	ımanda Pasch	hal	19:46	1-3	0-0	0-0	0 1	1 1	1	0	2	2	1	2	0	1	-4	4th I	FG%	7-14	50.09
Team							2 2	2 4	Г		0		0					Ι.	3PT%	2.5	40.09
Totals				22-62	6-22	13-19	13 2	3 36	24	21	63	10	11	13	2	4	2		FT%	5-5	1009
									_		_	Te	echn	ical	Foul	e-N	ONE		FG%	22-62	35.51
																					27.39
																			3PT%	6.22	
Californi	nia - 61		Re	noord: 7	а														FT%	6-22 13-19 Ball Rebo	68.49
			I	FG	3P	FT		ounds		uls	тр	AS	то	ęт	Blo		**	1	Dead Shooti	13-19 Ball Rebo	68.41 unds: 4
NO. N	lame		Min	FG M-A	3P M-A	M-A	OR D	R TOT	PF	FD	TP	AS	то	ST	BS	BA	4/ *	i i	FT% Dead Shooti FG%	13-19 Ball Rebo ng By Pe 3-17	68.45 unds: 4 riod 17.65
NO. N	lame laysia Styles		Min 32:39	FG M-A	3P M-A 0-1	M-A 3-4	on Di	R TOT	pr 3	FD 3	5	3	5	3	88	BA 1	-3	1 1 at 1	Dead Shooti FG% 3PT%	13-19 Ball Rebo ng By Pe 3-17 0-7	68.41 unds: 4 riod 17.65 0.05
NO. No. 4 Al 30 C.	lame laysia Styles J West	C	Min 32:39 17:10	FG M-A 1-7 3-5	3P M-A 0-1 0-0	M-A 3-4 0-1	2 4 2 5	6 7	p# 3 2	FD 3	5	3	5	3	8\$ 1 0	8A 1 0	-3 5	1 1 st 1	Dead Shooti FG% 3PT% FT%	13-19 Ball Rebo ng By Pe 3-17 0-7 4-4	68.45 unds: 4 riod 17.65 0.05 1005
NO. No. 4 Al 30 Co. 1 Le	lame Ilaysia Styles J West eilani McIntos	sh G	Min 32:39 17:10 26:13	FG M-A 1-7 3-5 3-4	3P M-A 0-1 0-0 1-1	M-A 3-4 0-1 2-3	2 4 2 5 1 1	6 7 2	3 2 4	3 1 5	5 6 9	3 0 3	5 1 4	3 0	85 1 0 1	8A 1 0	-3 5 2	1 1 st 1	Dead Shooti FG% 3PT%	13-19 Ball Rebo ng By Pe 3-17 0-7	68.45 unds: 4 riod 17.65 0.05 1005
NO. No. 4 Al 30 Co 1 Le 11 Si	lame Ilaysia Styles IJ West eilani McIntos iara Anastasie	sh G	Min 32:39 17:10 26:13 23:18	FG M-A 1-7 3-5 3-4 3-8	3P M-A 0-1 0-0 1-1 0-4	M-A 3-4 0-1 2-3 1-3	2 4 2 5 1 1 0 4	6 7 2	PF 3 2 4 4	3 1 5 3	5 6 9 7	3 0 3 0	5 1 4	3 0 1	1 0 1 0	8A 1 0 0	-3 5 2 -12	1 st i	Dead Shooti FG% 3PT% FT%	13-19 Ball Rebo ng By Pe 3-17 0-7 4-4	68.45 unds: 4 riod 17.65 0.05 1005 35.75
NO. No. 4 Al 30 Ca 1 La 11 Sa 33 Ja	lame Ilaysia Styles 2 West eilani McIntos iara Anastasie aelyn Brown	sh G eska G	Min 32:39 17:10 26:13 23:18 39:39	FG M-A 1-7 3-5 3-4 3-8 6-14	3P M-A 0-1 0-0 1-1 0-4 0-4	M-A 3-4 0-1 2-3 1-3 6-6	2 4 2 5 1 1 0 4 1 6	6 7 2 4 4 7	3 2 4 4	3 1 5 3 4	5 6 9 7 18	3 0 3 0 2	5 1 4 1 3	3 0 1 0 2	1 0 1 0 0	1 0 0 1	-3 5 2 -12 -2	1 at 1 at 2 at 2 at 2 at 2 at 2 at 2 at	Dead Shooti FG% 3PT% FT%	13-19 Ball Rebo ng By Pe 3-17 0-7 4-4 5-14	68.41 unds: 4 riod 17.61 0.01 1005 35.71 0.01
NO. No. No. 1 Let 11 Si 33 Ja 2 Ci	lame daysia Styles 2 West eilani McIntos ara Anastasie aelyn Brown dailyn Crocker	sh G eska G	Min 32:39 17:10 26:13 23:18 39:39 13:37	FG M-A 1-7 3-5 3-4 3-8 6-14 1-4	3P M-A 0-1 0-0 1-1 0-4 0-4 1-3	M-A 3-4 0-1 2-3 1-3 6-6 1-2	2 4 2 5 1 1 0 4 1 6	6 7 2 4 4 7 2	3 2 4 4 1	3 1 5 3 4 3	5 6 9 7 18 4	3 0 3 0 2	5 1 4 1 3 2	3 0 1 0 2	1 0 1 0 0 0 0 0	BA 1 0 0 0 1 0 0	-3 5 2 -12 -2 -7	1 st 1	Dead Shooti FG% 3PT% FG% 3PT%	13-19 Ball Rebo ng By Pe 3-17 0-7 4-4 5-14 0-3	68.41 unds: 4 riod 17.61 0.01 1001 35.71 0.01
NO. No. No. 1 Let 11 Si 33 Ja 2 Ci	lame Ilaysia Styles 2 West eilani McIntos iara Anastasie aelyn Brown	sh G eska G	Min 32:39 17:10 26:13 23:18 39:39 13:37 15:08	FG M-A 1-7 3-5 3-4 3-8 6-14 1-4 1-3	3P M-A 0-1 0-0 1-1 0-4 0-4 1-3 0-0	M-A 3-4 0-1 2-3 1-3 6-6 1-2 0-2	2 4 2 5 1 1 0 4 1 6 1 1 3 4	6 7 2 4 4 7 2 7	3 2 4 4 1 1 2	3 1 5 3 4 3 1	5 6 9 7 18 4 2	3 0 3 0 2 1	5 1 4 1 3 2 3	3 0 1 0 2 0	1 0 1 0 0	BA 1 0 0 0 1 0 0 0 0 0 0 0 0 0 0 0 0 0 0	-3 5 2 -12 -2 -7 -3	1 st 2 nd 3 rd 3 rd	Dead Shooti FG% 3PT% FT% FG% 3PT%	13-19 Ball Rebo ng By Pe 3-17 0-7 4-4 5-14 0-3 2-4	68.41 unds: 4 flod 17.61 0.01 1001 35.71 0.01 500
NO. No. No. 4 Al 30 C. 1 Le 11 Si 33 Ja 2 Ci 24 Er	lame daysia Styles 2 West eilani McIntos ara Anastasie aelyn Brown dailyn Crocker	sh G eska G	Min 32:39 17:10 26:13 23:18 39:39 13:37	FG M-A 1-7 3-5 3-4 3-8 6-14 1-4	3P M-A 0-1 0-0 1-1 0-4 0-4 1-3	M-A 3-4 0-1 2-3 1-3 6-6 1-2	2 4 2 5 1 1 0 4 1 6	6 7 2 4 4 7 2 7	3 2 4 4 1	3 1 5 3 4 3	5 6 9 7 18 4 2 8	3 0 3 0 2 1 0 2	5 1 4 1 3 2	3 0 1 0 2 0 0	1 0 1 0 0 0 0 0	BA 1 0 0 0 1 0 0 0 0 0 0	-3 5 2 -12 -2 -7 -3 15	1 st I	Dead Shooti FG% 3PT% FG% 3PT% FG% FF%	13-19 Ball Rebo 3-17 0-7 4-4 5-14 0-3 2-4 4-8	68.41 unds: 4 17.61 0.01 1001 35.71 0.01 50.01 50.01
NO. No. No. 1 Let 11 Si 33 Ja 2 Ci 24 Er 10 Ja	lame Idaysia Styles Idaysia Styles Idaysia Styles Idaysia McIntos Idaa Anastasie Iday Brown Idailyn Crocker Ivelien Lutje S	sh G eska G	Min 32:39 17:10 26:13 23:18 39:39 13:37 15:08	FG M-A 1-7 3-5 3-4 3-8 6-14 1-4 1-3	3P M-A 0-1 0-0 1-1 0-4 0-4 1-3 0-0	M-A 3-4 0-1 2-3 1-3 6-6 1-2 0-2	2 4 2 5 1 1 0 4 1 6 1 1 3 4 0 2	6 7 2 4 4 7 2 7 2 1 1 1	3 2 4 4 1 1 2	3 1 5 3 4 3 1	5 6 9 7 18 4 2 8 2	3 0 3 0 2 1	5 1 4 1 3 2 3	3 0 1 0 2 0	85 1 0 1 0 0 0 0	BA 1 0 0 0 1 0 0 0 0 0 0 0 0 0 0 0 0 0 0	-3 5 2 -12 -2 -7 -3	1 st 1 2 nd 1	Dead Shooti FG% 3PT% FG% 3PT% FF% FF% FF% FF%	13-19 Ball Rebo 3-17 0-7 4-4 5-14 0-3 2-4 4-8 1-2	68.49 unds: 4 17.69 0.09 1009 35.79 0.09 50.09 50.09 54.59
NO. No. No. 1 Let 11 Si 33 Ja 2 Ci 24 Er 10 Ja	lame ulaysia Styles Ulaysia Styles Ulaysia Styles ulaysia McIntos sara Anastasia aelyn Brown ulailyn Crocker cvelien Lutje S azlen Green	sh G eska G	Min 32:39 17:10 26:13 23:18 39:39 13:37 15:08 22:28	FG M-A 1-7 3-5 3-4 3-8 6-14 1-4 1-3 2-6	3P M-A 0-1 0-0 1-1 0-4 0-4 1-3 0-0 2-5	M-A 3-4 0-1 2-3 1-3 6-6 1-2 0-2 2-4	2 4 2 5 1 1 0 4 1 6 1 1 3 4	6 7 2 4 4 7 2 7 2 1 1 1	3 2 4 4 1 1 2 3	3 1 5 3 4 3 1 3	5 6 9 7 18 4 2 8	3 0 3 0 2 1 0 2	5 1 4 1 3 2 3	3 0 1 0 2 0 0	85 1 0 1 0 0 0 0 1 1	BA 1 0 0 0 1 0 0 0 0 0 0	-3 5 2 -12 -2 -7 -3 15	1 st i 2 nd i 3 rd i	Dead Shooti FG% 3PT% FG% 3PT% FG% 3PT% FG% 3PT% FG% 3PT%	13-19 Ball Rebo ng By Pe 3-17 0-7 4-4 5-14 0-3 2-4 4-8 1-2 6-11	68.45 unds: 4 riod 17.65 0.05 1005 35.75 0.05 50.05 50.05 54.55 69.25
NO. No	lame laysia Styles Ulaysia S	sh G eska G	Min 32:39 17:10 26:13 23:18 39:39 13:37 15:08 22:28	FG M-A 1-7 3-5 3-4 3-8 6-14 1-4 1-3 2-6	3P M-A 0-1 0-0 1-1 0-4 0-4 1-3 0-0 2-5	M-A 3-4 0-1 2-3 1-3 6-6 1-2 0-2 2-4	2 4 2 5 1 1 0 4 1 6 1 1 3 4 0 2	8 TOT 6 7 2 4 7 2 7 7 1 2	9F 3 2 4 4 1 1 2 3	3 1 5 3 4 3 1 3	5 6 9 7 18 4 2 8 2	3 0 3 0 2 1 0 2	5 1 4 1 3 2 3 1	3 0 1 0 2 0 0	85 1 0 1 0 0 0 0 1 1	BA 1 0 0 0 1 0 0 0 0 0 0	-3 5 2 -12 -2 -7 -3 15	2nd I	Dead Shooti FG% 3PT% FG% 3PT% FG% 3PT% FG% 3PT% FG%	13-19 Ball Rebo ng By Pe 3-17 0-7 4-4 5-14 0-3 2-4 4-8 1-2 6-11 9-13	68.45 unds: 4 riod 17.65 0.05 1005 35.75 0.05 50.05 50.05 54.55 69.25
NO. No	lame laysia Styles Ulaysia S	sh G eska G	Min 32:39 17:10 26:13 23:18 39:39 13:37 15:08 22:28	FG M-A 1-7 3-5 3-4 3-8 6-14 1-4 1-3 2-6 1-1	3P M-A 0-1 0-0 1-1 0-4 0-4 1-3 0-0 2-5 0-0	M-A 3-4 0-1 2-3 1-3 6-6 1-2 0-2 2-4 0-0	2 4 2 5 1 1 0 4 1 6 1 1 3 4 0 2 1 0	8 TOT 6 7 2 4 7 2 7 7 1 2	9F 3 2 4 4 1 1 2 3	3 1 5 3 4 3 1 3	5 6 9 7 18 4 2 8 2	3 0 3 0 2 1 0 2 0	5 1 4 1 3 2 3 1 1	3 0 1 0 2 0 0 0	0 1 0 0 0 0 1 1 1 0	BA 1 0 0 0 1 0 0 0 0 0 0 0 0	-3 5 2 -12 -2 -7 -3 15 -5	1 st I 2 nd I 3 rd I	Dead Shooti FG% 3PT% FG% 3PT% FG% 3PT% FFG% 3PT% FFG% 3PT%	13-19 Ball Rebo ng By Pe 3-17 0-7 4-4 5-14 0-3 2-4 4-8 1-2 6-11 9-13 3-6	68.49 unds: 4 riod 17.69 1009 35.79 0.09 50.09 50.09 54.59 69.29 50.09
NO. No	lame laysia Styles Ulaysia S	sh G eska G	Min 32:39 17:10 26:13 23:18 39:39 13:37 15:08 22:28	FG M-A 1-7 3-5 3-4 3-8 6-14 1-4 1-3 2-6 1-1	3P M-A 0-1 0-0 1-1 0-4 0-4 1-3 0-0 2-5 0-0	M-A 3-4 0-1 2-3 1-3 6-6 1-2 0-2 2-4 0-0	2 4 2 5 1 1 0 4 1 6 1 1 3 4 0 2 1 0	8 TOT 6 7 2 4 7 2 7 7 1 2	9F 3 2 4 4 1 1 2 3	3 1 5 3 4 3 1 3	5 6 9 7 18 4 2 8 2	3 0 3 0 2 1 0 2 0	5 1 4 1 3 2 3 1 1 1 1	3 0 1 0 2 0 0 0	0 1 0 0 0 0 1 1 1 0	BA 1 0 0 0 1 0 0 0 0 0 0 0 0	-3 5 2 -12 -2 -7 -3 15 -5	1 st I 2 nd I 3 rd I 4 th I	Dead Shooti FG% 3PT% FG% 3PT% FG% 3PT% FG% 3PT% FF% FG% 3PT%	13-19 Ball Rebo ng By Pe 3-17 0-7 4-4 5-14 0-3 2-4 4-8 1-2 6-11 9-13 3-6 3-6	68.49 unds: 4 riod 17.69 1009 35.79 0.09 50.09 50.09 54.59 69.29 50.09 50.09
NO. No	lame laysia Styles Ulaysia S	sh G eska G	Min 32:39 17:10 26:13 23:18 39:39 13:37 15:08 22:28	FG M-A 1-7 3-5 3-4 3-8 6-14 1-4 1-3 2-6 1-1	3P M-A 0-1 0-0 1-1 0-4 0-4 1-3 0-0 2-5 0-0	M-A 3-4 0-1 2-3 1-3 6-6 1-2 0-2 2-4 0-0	2 4 2 5 1 1 0 4 1 6 1 1 3 4 0 2 1 0	8 TOT 6 7 2 4 7 2 7 7 1 2	9F 3 2 4 4 1 1 2 3	3 1 5 3 4 3 1 3	5 6 9 7 18 4 2 8 2	3 0 3 0 2 1 0 2 0	5 1 4 1 3 2 3 1 1 1 1	3 0 1 0 2 0 0 0	0 1 0 0 0 0 1 1 1 0	BA 1 0 0 0 1 0 0 0 0 0 0 0 0	-3 5 2 -12 -2 -7 -3 15 -5	1 st 1 2 nd 1 3 rd 1	FT% Dead Shootil FG% 3PT% FT% FG% 3PT% FF% FG% 3PT% FF% FG% 3PT% FF% FG% FF% FG%	13-19 Ball Rebo ng By Pe 3-17 0-7 4-4 5-14 0-3 2-4 4-8 1-2 6-11 9-13 3-6 3-6 21-52	68.41 unds: 4 17.61 0.01 1001 35.71 0.01 50.01 50.01 50.01 50.01 50.01 50.01 50.01 50.01 50.01 50.01 50.01 50.01 50.01
NO. No	lame laysia Styles Ulaysia S	sh G eska G	Min 32:39 17:10 26:13 23:18 39:39 13:37 15:08 22:28	FG M-A 1-7 3-5 3-4 3-8 6-14 1-4 1-3 2-6 1-1	3P M-A 0-1 0-0 1-1 0-4 0-4 1-3 0-0 2-5 0-0	M-A 3-4 0-1 2-3 1-3 6-6 1-2 0-2 2-4 0-0	2 4 2 5 1 1 0 4 1 6 1 1 3 4 0 2 1 0	8 TOT 6 7 2 4 7 2 7 7 1 2	9F 3 2 4 4 1 1 2 3	3 1 5 3 4 3 1 3	5 6 9 7 18 4 2 8 2	3 0 3 0 2 1 0 2 0	5 1 4 1 3 2 3 1 1 1 1	3 0 1 0 2 0 0 0	0 1 0 0 0 0 1 1 1 0	BA 1 0 0 0 1 0 0 0 0 0 0 0 0	-3 5 2 -12 -2 -7 -3 15 -5	1 st 1 2 nd 1 3 rd 1	Dead Dead Dead FF% Dead Dead Dead Dead Dead Dead Dead Dead	13-19 Ball Rebo 3-17 0-7 4-4 5-14 0-3 2-4 4-8 1-2 6-11 9-13 3-6 21-52 4-18	68.41 unds: 4 riod 17.61 0.01 1007 35.71 0.05 50.01 50.01 50.01 50.01 50.01 60.01
NO. No	lame laysia Styles Ulaysia S	sh G eska G	Min 32:39 17:10 26:13 23:18 39:39 13:37 15:08 22:28	FG M-A 1-7 3-5 3-4 3-8 6-14 1-4 1-3 2-6 1-1	3P M-A 0-1 0-0 1-1 0-4 0-4 1-3 0-0 2-5 0-0	M-A 3-4 0-1 2-3 1-3 6-6 1-2 0-2 2-4 0-0	OR DI 2 4 2 5 1 1 0 4 1 6 1 1 3 4 0 2 1 0 2 2	R TOT 6 6 7 2 1 4 7 7 2 7 1 2 1 4 9 42	3 2 4 4 1 1 2 3 1 1 21	3 1 5 3 4 3 1 3 1 24	5 6 9 7 18 4 2 8 2 0 61	3 0 3 0 2 1 0 2 0	5 1 4 1 3 2 3 1 1 1 1 22 echn	3 0 1 0 2 0 0 0 0 0	85 1 0 1 0 0 0 0 1 1 0 4 Foul	BA 1 0 0 0 1 0 0 0 0 0 0 0 0	-3 5 2 -12 -2 -7 -3 15 -5	1 st 1 2 nd 1 3 rd 1	Dead Dead Dead FF% Dead Dead Dead Dead Dead Dead Dead Dead	13-19 Ball Rebo 3-17 0-7 4-4 5-14 0-3 2-4 4-8 1-2 6-11 9-13 3-6 3-6 21-52 4-18 15-25	68.41 unds: 4 riod 17.61 0.01 1007 35.71 0.05 50.01 50.01 50.01 50.01 50.01 60.01
NO. No	lame Ulaysia Styles J West eilani McIntos rara Anastasis ealyn Brown ealyn Brown ealyn Crocker vesien Lutje S azlen Green chen Yue	ch Constant	Min 32:39 17:10 26:13 16:23:18 13:37 15:08 22:28 09:48	FG M-A 1-7 3-5 3-4 3-8 6-14 1-3 2-6 1-1	3P M-A 0-1 0-0 1-1 0-4 0-4 1-3 0-0 2-5 0-0	M-A 3-4 0-1 2-3 1-3 6-6 1-2 0-2 2-4 0-0 15-25	OR DI 2 4 2 5 1 1 0 4 1 6 1 1 3 4 0 2 1 0 2 2 13 2	R TOT 1 6 7 2 1 4 7 2 7 1 2 1 1 1 4 9 42	3 2 4 4 1 1 2 3 1 1 21	3 1 5 3 4 3 1 3 1 24 Peri	5 6 9 7 18 4 2 8 2 0 61	3 0 3 0 2 1 0 2 0	5 1 4 1 3 2 3 1 1 1 1 22 echn	3 0 1 0 2 0 0 0 0 0	85 1 0 1 0 0 0 0 1 1 1 0 0 0 4 Foul	BA 1 0 0 0 1 0 0 0 0 0 0 0 0	-3 5 2 -12 -2 -7 -3 15 -5	1 st 1 2 nd 1 3 rd 1	Dead Dead Dead FF% Dead Dead Dead Dead Dead Dead Dead Dead	13-19 Ball Rebo 3-17 0-7 4-4 5-14 0-3 2-4 4-8 1-2 6-11 9-13 3-6 3-6 21-52 4-18 15-25	68.41 unds: 4 riod 17.61 0.01 1007 35.71 0.05 50.01 50.01 50.01 50.01 50.01 60.01
NO. No. No. 4 Al 30 Ca 1 Le 11 Sa 33 Ja 2 Ca 24 Ea 10 Ja 5 Cl Team Totals	lame Ulaysia Styles J West eilani McIntos rara Anastasis ealyn Brown ealyn Brown ealyn Crocker vesien Lutje S azlen Green chen Yue	th Costs Cos	Min 32:39 17:10 26:13 23:18 39:39 13:37 15:08 22:28 09:48	FG M-A 1-7 3-5 3-4 3-8 6-14 1-4 1-3 2-6 1-1 21-52	3P M-A 0-1 0-0 1-1 0-4 0-4 1-3 0-0 2-5 0-0	M-A 3-4 0-1 2-3 1-3 6-6 1-2 0-2 2-4 0-0 15-25	OR DI 2 4 2 5 1 1 0 4 1 6 1 1 3 4 0 2 1 0 2 2	R TOT 6 7 2 4 7 7 2 7 1 4 1 7 2 1 4 1 12	3 2 4 4 1 1 2 3 1 21	90 3 1 5 3 4 3 1 3 1 24 Peri	5 6 9 7 18 4 2 8 2 0 61	3 0 3 0 2 1 0 2 0	5 1 4 1 3 2 3 1 1 1 2 2 2 2 3 7 1 1 2 2 2 2 2 2 2 2 2 2 2 2 2 2 2 2 2	3 0 1 0 2 0 0 0 0 0 0 0	85 1 0 1 0 0 0 0 1 1 1 0 0 4 Foul	BA 1 0 0 0 1 0 0 0 0 0 0 0 0	-3 5 2 -12 -2 -7 -3 15 -5	1 st 1 2 nd 1 3 rd 1	Dead Dead Dead FF% Dead Dead Dead Dead Dead Dead Dead Dead	13-19 Ball Rebo 3-17 0-7 4-4 5-14 0-3 2-4 4-8 1-2 6-11 9-13 3-6 3-6 21-52 4-18 15-25	68.41 unds: 4 riod 17.61 0.01 1007 35.71 0.05 50.01 50.01 50.01 50.01 50.01 60.01
NO. No	iame Jaysia Styles J West eitani McIntos sira Anastasia aelyn Brown railyn Crocker veilen Lufg S azlen Green chen Yue	th Costs Cos	Min 32:39 17:10 26:13 23:18 39:39 13:37 15:38 22:28 09:48 Cal 2 (1st 8 2 2 1st 8 2 2 2 2 1st 8 2 2 2 2 2 2 2 2 2 2 2 2 2 2 2 2 2 2	FG M-A 1-7 3-5 3-4 3-8 6-14 1-3 2-6 1-1 21-52	3P M-A 0-1 0-0 1-1 0-4 0-4 1-3 0-0 2-5 0-0 4-18	M-A 3-4 0-1 2-3 1-3 6-6 1-2 0-2 2-4 0-0 15-25	OR DI 2 4 2 5 1 0 4 1 1 6 1 1 1 3 4 0 2 2 2 1 1 3 2 1 1 2 2 2 2 2 2 4 2 5 1	R TOT 6 6 7 2 1 4 6 7 2 7 1 2 1 1 1 2 6 Cas 6 Cas	3 2 4 4 1 1 2 3 1 21	90 3 1 5 3 4 3 1 3 1 24 Peri	5 6 9 7 18 4 2 8 2 0 61	3 0 3 0 2 1 0 2 0	5 1 4 1 3 2 3 1 1 1 1 22 echn	3 0 1 0 2 0 0 0 0 0	85 1 0 1 0 0 0 0 1 1 1 0 0 0 4 Foul	BA 1 0 0 0 1 0 0 0 0 0 0 0 0	-3 5 2 -12 -2 -7 -3 15 -5	1 st 1 2 nd 1 3 rd 1	Dead Dead Dead FF% Dead Dead Dead Dead Dead Dead Dead Dead	13-19 Ball Rebo 3-17 0-7 4-4 5-14 0-3 2-4 4-8 1-2 6-11 9-13 3-6 3-6 21-52 4-18 15-25	68.41 unds: 4 riod 17.61 0.01 1007 35.71 0.05 50.01 50.01 50.01 50.01 50.01 60.01
NO. No	lame laysis Styles J West ellani McIntos sira Anastasi eaelyn Brown eailyn Crocker velien Luije S azlen Green chen Yue st lead icoring Run Changes	chish Ceska	Min 32:39 17:10 26:13 23:18 39:39 13:37 15:38 22:28 09:48 Cal 2 (1st 8 2 2 1st 8 2 2 2 2 1st 8 2 2 2 2 2 2 2 2 2 2 2 2 2 2 2 2 2 2	FG M-A 1-7 3-5 3-4 3-8 6-14 1-4 1-3 2-6 1-1 21-52	3P M-A 0-1 0-0 1-1 0-4 0-4 1-3 0-0 2-5 0-0 4-18	M-A 3-4 0-1 2-3 1-3 6-6 1-2 0-2 2-4 0-0 15-25	OR DI 2 4 2 5 1 0 4 1 1 6 1 1 1 3 4 0 2 2 2 1 1 3 2 1 1 2 2 2 2 2 2 4 2 5 1	R TOT 6 7 2 4 4 7 2 7 2 1 1 2 1 1 2 6 1 4 4 4 4 4 4 4 4 4	3 2 4 4 1 1 2 3 1 21	3 1 5 3 4 3 1 3 1 24 Peri	5 6 9 7 18 4 2 8 2 0 61	3 0 3 0 2 1 0 2 0	5 1 4 1 3 2 3 1 1 1 1 2 2 ecchn	3 0 1 0 2 0 0 0 0 0 0 0	85 1 0 1 0 0 0 0 1 1 1 0 0 4 Foul	BA 1 0 0 0 1 0 0 0 0 0 0 0 0	-3 5 2 -12 -2 -7 -3 15 -5	1 st 1 2 nd 1 3 rd 1	Dead Dead Dead FF% Dead Dead Dead Dead Dead Dead Dead Dead	13-19 Ball Rebo 3-17 0-7 4-4 5-14 0-3 2-4 4-8 1-2 6-11 9-13 3-6 3-6 21-52 4-18 15-25	68.41 unds: 4 riod 17.61 0.01 1007 35.71 0.05 50.01 50.01 50.01 50.01 50.01 60.01

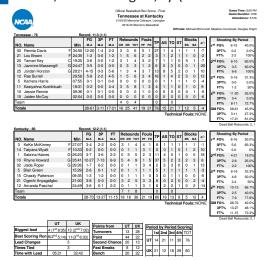
DIVESTATS

Notables: Kentucky was up 55-44 with 4:57 left in the game but Cal answered with a 17-6 run to tie the game 61-61 with 9.0 seconds remaining ... Howard hit a jumper with just over :03 remaining to win the game ... UK hit six 3s in the game, ending a streak of four straight games with 10 or more 3s made ... Kentucky went 5-of-5 from the free throw line in the fourth quarter to help seal the win.

14

KENTUCKY 80, TENNESSEE 76 - FINAL

Jan. 5, 2020 • Lexington, Ky. (Memorial Coliseum)



<u> LIVESTATS</u>

Notables: Howard's 37 points is the most a UK player has ever scored against Tennessee ... Kentucky started the third quarter on a 11-0 run to take back control of the game and after back-to-back Rhyne Howard 3s, UK had a 50-37 lead with 3:13 to go in the third quarter ... Kentucky is 5-0 this season when it scores 80 or more points ... Howard is the fifth player in program history to score 37 or more points in a game.

13

KENTUCKY 72, SOUTH CAROLINA 99 - FINAL

Jan. 2, 2020 • Columbia, S.C. (Colonial Life Arena)

Official Basketball Box Score -- Game Totals -- Final Statistics Kentucky vs South Carolina 01/02/03 7 p.m. at Columbia, S.C. (Colonial Life Arena

Ke	ntucky 72														
			Total	3-Ptr			oun								
22	Player		FG-FGA	FG-FGA	FT-FTA	Off I	Def '		PF	TP	Α	TO	Blk	Stl	Min
03	McKinney, KeKe	f	3-5	1-2	0-0	5	1	6	4	7	1	2	0	0	36
14	Wyatt, Tatyana	f	0-4	0-1	0-0	2	0	2	5	0	1	1	0	0	15
01	Haines, Sabrina	g	0-3	0-1	0-0	1	0	1	2	0	0	0	0	0	17
10	Howard, Rhyne	9	8-17	4-8	8-11	3	3	6	4	28	2	6	1	1	37
32	Roper, Jaida	q	2-4	0-0	3-4	0	1	1	3	7	0	3	0	1	25
05	Green, Blair	1	1-7	0-3	0-0	0	1	1	1	2	1	0	0	1	15
12	Paschal, Amanda		4-6	1-1	4-4	0	0	ol	4	13	1	1	0	3	30
15	Patterson, Chasity		5-12	1-5	4-4	0	1	1	1	15	2	1	0	3	25
	Team					0	2	2							
	Totals		23-58	7-21	19-23	11	9	20	24	72	8	14	1	9	200
	FG %: 4-16 25.0% 2nd: 7-3FG %: 2-7 28.6% 2-7 FT %: 2-2 100.0% 0-	4	41.2% 50.0% 0.0%	3rd: 5-10 2-5 12-1	50.0% 40.0% 92.3%	4th:	7-15 1-5 5-7	20	i.7% 1.0% i.4%	Game	7-2		19.7% 13.3% 12.6%		eadba ebound 4
So	uth Carolina 99														
			Total	3-Ptr			oun								
22	Player			FG-FGA	FT-FTA	Off I	Def '		PF	TP		TO	Blk	Stl	Min
04	BOSTON, Aliyah	f	5-7	0-0	4-4	4	2	6	1	14	2	1	1	0	23
21	HERBERT HARRIGAN,	f	3-5	0-1	2-2	0	3	3	3	8	0	2	0	0	22
01	COOKE, Zia	g	6-12	1-1	2-2	1	2	3	2	15	4	0	0	2	29
12	BEAL, Brea	g	7-11	0-0	1-4	3	2	5	3	15	1	2	1	3	23
52	HARRIS, Tyasha	g	4-8	0-1	2-2	1	4	5	2	10	3	4	0	0	26
00	THOMPSON, Olivia		0-0	0-0	0-0	0	0	0	0	0	0	1	0	0	1
03	HENDERSON, Destanni		1-4	0-2	2-4	0	1	1	1	4	8	3	0	3	23
05	SAXTON, Victaria		2-2	0-0	7-8	0	4	4	2	11	0	0	0	1	19
15	AMIHERE, Laeticia		6-8	0-1	2-3	2	2	4	2	14	1	0	1	0	17
24	GRISSETT, LeLe		2-2	0-0	4-4	1	2	3	3	8	0	0	0	0	15
32	WESOLEK, Elysa		0-0	0-0	0-0	0	0	0	1	0	0	0	0	0	2
	Team					5	1	6							
	Totals		36-59	1-6	26-33	17	23	40	20	99	19	13	3	9	200
Offi Ted	:-FG %: 10-15 66.7% 2nd: 10- 3FG %: 1-2 50.0% 0- FT %: 3-4 75.0% 5- cials: Tina Napier, Angelica Suff hnical fouls: Kentucky-Paschal,	e fren					8-13 0-0 4-6	0	.5% 1.0% i.7%	Game	1-	6 1	i1.0% i6.7% '8.8%		eadba eboun 4,1
		_													
	ore by periods 1s		2nd 3rd 16 24		Total 72										

Notables: This was the first time that Kentucky has allowed 90 or more points since Baylor scored 90 on Nov. 30, 2017 ... Kentucky scored 72 points, which is its most points scored on the road this season. The previous high was 63 against Cal ... The 72 points were the most that South Carolina has allowed an opponent this season ... The Gamecocks shot 61.0 percent from the field in the game, which is their highest percentage from the field in a game this season

15

KENTUCKY 81, ALABAMA 71 - FINAL

Jan. 9, 2020 • Tuscaloosa, Ala. (Coleman Coliseum)

NCAA						10/20 C	ucky	at A	laba m, Tu	ma	3		Of	ficials	ı: Carr	seron In	cuye,	Brian Garl	Game D Atten	ime: 1:00 / uration: 1: dance: 2,3
Centucky - 81		Re	cord: 1																	
			FG	3P	FT		ounds			TP	ΔS	τo	ST		cks	+/-			ng By P	eriod
NO. Name		Min	M-A	M-A	M-A	OR D			FD	•••			٠.	BS	BA		181	FG%	3-17	17.6%
14 Tatyana Wyatt		27:30	1-5	1-3	0-0	2 :		4	0	3	0	3	0	1	0	16	Ш	3PT%	2.9	22.2%
 Sabrina Haines 			4-12	3-8	0-0	2 3		3		11	1	3	0	0	1	8	Ш	FT%	1-2	50%
5 Blair Green	G	27:50	2-7	1-3	2-2	1 1		4	2	7	5	2	1	0	0	8	200	FG%	11-17	64.7%
10 Rhyne Howard		38:36	14-21	7-11	8-13	2 4		3		43	1	3	5	2	0	11	Ш	3PT%	5-9	55.6%
32 Jaida Roper	G	17:00	0-2	0-1	1-2	2 2		1	2	1	2	1	1	0	1	-12	Ш	FT%	1-3	33.3%
21 Ogechi Anyaga		17:14	0-2	0-0	0-0	0 4		4	0	0	0	2	1	2	1	1	3rd	FG%	8-13	61.5%
12 Amanda Pasch	hal	34:09	4-6	2-3	0-0	0 2		2		10	5	0	2	0	0	18	Ш	3PT%	5-8	62.5%
15 Chasity Patters	son	06:37	2-3	2-2	0-0	1 1		4	0	6	0	0	0	0	0	0	Ш	FT%	3-6	50%
eam						2	3			0		0					4th	FG%	5-11	45.5%
otals			27-58	16-31	11-17	12 2	0 32	25	12	81	14	14	10	5	3	10	Ш	3PT%	4-5	80.0%
											Te	echn	ical	Foul	ls::N	ONE		FT%	6-6	100%
																	GN	IFG%	27-58	46.6%
																	П	3PT%	16-31	51.6%
																				64.7%
labama - 71		Re	cord: 1			Rebo	unde	For	ile					Rio	rke		L			ounds: 2,
		Re	FG M-A	0-6 (0-3 3P M-A	FT M-A	Rebo		Fou	ils .	TP	AS	то	ST	Blo	cks BA	+/-	185	Dead		ounds: 2,
NO. Name	nd F		FG	3P	FT				FD	TP 15	AS 1	TO	ST 1			+/- -5	181	Dead	Ball Reb	ounds: 2,
NO. Name 22 Ariyah Copelar		Min	FG M-A	3P M-A	FT M-A	OR DI	тот	PF	3		-			BS	ВА		1 21	Dead Shooti FG%	ng By P 5-15	ounds: 2, erlod 33.3%
NO. Name 22 Ariyah Copelar	er F	Min 25:54	FG M-A 6-8	3P M-A 0-0	FT M-A 3-5	OR DI	3	pp 1	3 4	15	1	2	1	88	BA 0	-5	ľ	Shooti FG% 3PT%	ng By P 5-15 1-4	ounds: 2, eriod 33.3% 25.0%
NO. Name 22 Ariyah Copelar 40 Jasmine Walki	er F	Min 25:54 35:31	FG M-A 6-8 4-8	3P M-A 0-0 3-4	FT M-A 3-5 4-6	0R DI	3 8	1 0 2 2	3 4 4	15 15	1	2	1	8S 1 0	BA 0 1	-5 -12	ľ	Shooti FG% 3PT% FT%	ng By P 5-15 1-4 4-4	eriod 33.3% 25.0%
NO. Name 22 Ariyah Copelar 40 Jasmine Walki 1 Megan Abrams	er F	Min 25:54 35:31 25:14	FG M-A 6-8 4-8 3-5	3P M-A 0-0 3-4 0-1	FT M-A 3-5 4-6 3-3	0 3 2 6 0 2	3 8 2	1 0 2 2 2	3 4 4 1 6	15 15 9 2	1 0 1	2 3 2	1 1 0	1 0 0 0 0	0 1 0	-5 -12 -1	ľ	Shooti FG% 3PT% FT%	Ball Reb ng By P 5-15 1-4 4-4 3-9	eriod 33.3% 25.0% 100% 33.3%
NO. Name 22 Ariyah Copelar 40 Jasmine Walki 1 Megan Abrams 2 Amber Richard	er F s G dson G	Min 25:54 35:31 25:14 09:21	FG M-A 6-8 4-8 3-5 1-2	3P M-A 0-0 3-4 0-1 0-0	FT M-A 3-5 4-6 3-3 0-0	0 3 2 6 0 2 0 0	3 8 2 0	1 0 2 2	3 4 4 1 6	15 15 9	1 0 1 0	2 3 2 0	1 0 0	85 1 0 0	0 1 0 0	-5 -12 -1 11	201	Shooti FG% 3PT% FT% FG% 3PT%	Ball Reb ng By P 5-15 1-4 4-4 3-9 0-3	eriod 33.3% 25.0% 100% 33.3% 0.0%
NO. Name 22 Ariyah Copelar 40 Jasmine Walk 1 Megan Abram 2 Amber Richard 3 Jordan Lewis	er F s G dson G	Min 25:54 35:31 25:14 09:21 38:49	FG M-A 6-8 4-8 3-5 1-2 3-11	3P M-A 0-0 3-4 0-1 0-0 1-3	FT M-A 3-5 4-6 3-3 0-0 4-5	0 3 2 6 0 2 0 0 1 3	3 8 2 0 4	1 0 2 2 2 2 2	3 4 4 1 6 1 5	15 15 9 2 11 4 8	1 0 1 0 7	2 3 2 0 3	1 1 0 0 0	1 0 0 0 0	0 1 0 0 0	-5 -12 -1 11 -9	201	Shooti FG% 3PT% FT% FG% 3PT% FT%	Ball Reb 5-15 1-4 4-4 3-9 0-3 3-4	ounds: 2, eriod 33.3% 25.0% 100% 33.3% 0.0% 75%
NO. Name 22 Ariyah Copelar 40 Jasmine Walk 1 Megan Abrams 2 Amber Richars 3 Jordan Lewis 25 Ashley Knight	er F s G dson G G	Min 25:54 35:31 25:14 09:21 38:49 13:19	FG M-A 6-8 4-8 3-5 1-2 3-11 1-3	3P M-A 0-0 3-4 0-1 0-0 1-3 0-0	FT M-A 3-5 4-6 3-3 0-0 4-5 2-2	0 3 2 6 0 2 0 0 1 3 1 3	3 8 2 0 4	1 0 2 2 2 2	3 4 4 1 6 1 5	15 15 9 2 11 4	1 0 1 0 7	2 3 2 0 3 1	1 1 0 0 0	0 0 0 0 2	0 1 0 0 0 0	-5 -12 -1 11 -9 -8	201	Dead Shooti FG% 3PT% FT% 3PT% FT% FG%	Ball Reb 5-15 1-4 4-4 3-9 0-3 3-4 9-16	ounds: 2, eriod 33.3% 25.0% 100% 33.3% 0.0% 75% 56.3%
NO. Name 22 Ariyah Copela 40 Jasmine Walk 1 Megan Abram 2 Amber Richar 3 Jordan Lewis 25 Ashley Knight 4 Cierra Johnson 5 Hannah Barbe 24 De'Sha Benjan	er F s G dison G G	Min 25:54 35:31 25:14 09:21 38:49 13:19 21:48 01:11 17:45	FG M-A 6-8 4-8 3-5 1-2 3-11 1-3 3-8 0-0 2-6	3P M-A 0-0 3-4 0-1 0-0 1-3 0-0 0-3 0-0 0-2	FT M-A 3-5 4-6 3-3 0-0 4-5 2-2 2-4 0-0 0-0	0 3 2 6 0 2 0 0 1 3 1 3 1 2 0 0 0 2 2 2	3 8 2 0 4 4 4 3 0 4	1 0 2 2 2 2 2 0 0	3 4 4 1 6 1 5 0 0	15 15 9 2 11 4 8 0 4	1 0 1 0 7 0 1 0	2 3 2 0 3 1 1 1	1 1 0 0 1 1 0 0	0 0 0 0 2 0 0	BA 0 1 0 0 0 2 1 0	-5 -12 -1 11 -9 -8 -7 -1	2 ^m	Dead Shooti FG% 3PT% FG% 3PT% FG% 3PT%	Ball Reb 5-15 1-4 4-4 3-9 0-3 3-4 9-16 1-3	ounds: 2, eriod 33.3% 25.0% 100% 33.3% 0.0% 75% 56.3% 33.3%
NO. Name 22 Ariyah Copela 40 Jasmine Walk 1 Megan Abram 2 Amber Richar 3 Jordan Lewis 25 Ashley Knight 4 Cierra Johnson 5 Hannah Barbe 24 De'Sha Benjan	er F s G dison G G	Min 25:54 35:31 25:14 09:21 38:49 13:19 21:48 01:11	FG M-A 6-8 4-8 3-5 1-2 3-11 1-3 3-8 0-0 2-6 1-1	3P M-A 0-0 3-4 0-1 0-0 1-3 0-0 0-3 0-0 0-2 0-0	FT M-A 3-5 4-6 3-3 0-0 4-5 2-2 2-4 0-0	0 3 2 6 0 2 0 0 1 3 1 3 1 2 0 0 0 2 2 0 1	3 8 2 0 4 4 3 0 4	1 0 2 2 2 2 2 0 0	3 4 4 1 6 1 5 0 1	15 15 9 2 11 4 8 0 4 3	1 0 1 0 7 0 1 0 1	2 3 2 0 3 1 1 1 1 3	1 1 0 0 1 1 0 0	0 0 0 0 2 0 0 0	0 1 0 0 0 2 1 0 1 0	-5 -12 -1 11 -9 -8 -7 -1	2 ^m	Dead Shooti FG% 3PT% FG% 3PT% FT% FG% 3PT% FT%	Ball Reb ng By P 5-15 1-4 4-4 3-9 0-3 3-4 9-16 1-3 6-8	eriod 33.3% 25.0% 100% 33.3% 0.0% 75% 56.3% 33.3% 75%
NO. Name 22 Ariyah Copelat 40 Jasmine Walki 41 Megan Abram: 2 Amber Richard 3 Jordan Lewis 25 Ashley Knight 4 Cierra Johnson 5 Hannah Barbes 24 De'Sha Benjan 3 Brittany Davis 12 Allie Craig Cru	er F s G dson G m r nin	Min 25:54 35:31 25:14 09:21 38:49 13:19 21:48 01:11 17:45	FG M-A 6-8 4-8 3-5 1-2 3-11 1-3 3-8 0-0 2-6	3P M-A 0-0 3-4 0-1 0-0 1-3 0-0 0-3 0-0 0-2	FT M-A 3-5 4-6 3-3 0-0 4-5 2-2 2-4 0-0 0-0	0 3 2 6 0 2 0 0 1 3 1 3 1 2 0 0 0 2 2 2 0 1 0 0 0	3 8 2 0 4 4 3 0 4 1	1 0 2 2 2 2 2 0 0	3 4 4 1 6 1 5 0 1 0	15 15 9 2 11 4 8 0 4 3	1 0 1 0 7 0 1 0	2 3 2 0 3 1 1 1 1 3 0	1 1 0 0 1 1 0 0	0 0 0 0 2 0 0	BA 0 1 0 0 0 2 1 0	-5 -12 -1 11 -9 -8 -7 -1	2 ^m	Dead Shooti FG% 3PT% FG% 3PT% FG% 3PT% FG% 3PT% FG%	Ball Reb ng By P 5-15 1-4 4-4 3-9 0-3 3-4 9-16 1-3 6-8 7-12	ounds: 2, eriod 33.3% 25.0% 100% 33.3% 0.0% 75% 56.3% 33.3% 75%
NO. Name 22 Ariyah Copelat 40 Jasmine Walki 1 Megan Abram: 2 Amber Richard 3 Jordan Lewis 25 Ashley Knight 4 Cierra Johnson 5 Hannah Barbes 24 DerSha Benjan 23 Brittany Davis 12 Allie Craig Cru	er F s G dson G m r nin	Min 25:54 35:31 25:14 09:21 38:49 13:19 21:48 01:11 17:45 09:54	FG M-A 6-8 4-8 3-5 1-2 3-11 1-3 3-8 0-0 2-6 1-1	3P M-A 0-0 3-4 0-1 0-0 1-3 0-0 0-3 0-0 0-2 0-0	FT M-A 3-5 4-6 3-3 0-0 4-5 2-2 2-4 0-0 0-0 1-2	0 3 2 6 0 2 0 0 1 3 1 3 1 2 0 0 0 2 2 0 1	3 8 2 0 4 4 3 0 4	1 0 2 2 2 2 2 0 0	3 4 4 1 6 1 5 0 1 0	15 15 9 2 11 4 8 0 4 3	1 0 1 0 7 0 1 0 1	2 3 2 0 3 1 1 1 1 3	1 1 0 0 1 1 0 0	0 0 0 0 2 0 0 0	0 1 0 0 0 2 1 0 1 0	-5 -12 -1 11 -9 -8 -7 -1 -10 -9	2 nd 3 nd	Dead Shooti FG% 3PT% FG% 3PT% FG% 3PT% FG% 3PT% FG% 3PT%	9 16 1-3 68 7-12 2-3	eriod 33.3% 25.0% 100% 33.3% 0.0% 75% 56.3% 33.3% 75% 58.3% 66.7%
VO. Name 22 Ariyah Copelar 40 Jasmine Walku 1 Megan Abrama 2 Amber Richare 3 Jordan Lewis 25 Ashley Knight 4 Cierra Johnsor 5 Hannah Barbe 24 De'Sha Benjan 23 Brittany Davis 2 Allie Craig Cru eam	er F s G dson G m r nin	Min 25:54 35:31 25:14 09:21 38:49 13:19 21:48 01:11 17:45 09:54	FG M-A 6-8 4-8 3-5 1-2 3-11 1-3 3-8 0-0 2-6 1-1	3P M-A 0-0 3-4 0-1 0-0 1-3 0-0 0-3 0-0 0-2 0-0 0-0	FT M-A 3-5 4-6 3-3 0-0 4-5 2-2 2-4 0-0 0-0 1-2	0 3 2 6 0 2 0 0 1 3 1 3 1 2 0 0 0 2 2 2 0 1 0 0 0	3 8 2 0 4 4 3 0 4 1 0	1 0 2 2 2 2 2 2 0 0	3 4 4 4 1 1 6 1 5 0 0 1 1 0 0	15 15 9 2 11 4 8 0 4 3	1 0 1 0 7 0 1 0 1	2 3 2 0 3 1 1 1 1 3 0	1 1 0 0 1 1 0 0	0 0 0 0 2 0 0 0	0 1 0 0 0 2 1 0 1 0	-5 -12 -1 11 -9 -8 -7 -1 -10 -9	2 nd 3 nd	Dead Shooti FG% 3PT% FG% 3PT% FG% 3PT% FG% 3PT% FG% 3PT% FF%	ng By P 5-15 1-4 4-4 3-9 0-3 3-4 9-16 1-3 6-8 7-12 2-3 6-11	eriod 33.3% 25.0% 100% 33.3% 0.0% 75% 56.3% 33.3% 75% 58.3% 66.7%
NO. Name 22 Ariyah Copelat 40 Jasmine Walku 1 Megan Abram 2 Amber Richart 3 Jordan Lewis 25 Ashley Knight 4 Cierra Johnsor 5 Hannah Barbe 24 De'Sha Benjan 23 Brittany Davis 24 Iditany Cauli	er F s G dson G m r nin	Min 25:54 35:31 25:14 09:21 38:49 13:19 21:48 01:11 17:45 09:54	FG M-A 6-8 4-8 3-5 1-2 3-11 1-3 3-8 0-0 2-6 1-1 0-0	3P M-A 0-0 3-4 0-1 0-0 1-3 0-0 0-3 0-0 0-2 0-0 0-0	FT M-A 3-5 4-6 3-3 0-0 4-5 2-2 2-4 0-0 0-0 1-2 0-0	0 3 2 6 0 2 0 0 1 3 1 3 1 2 0 0 0 2 2 2 0 1 0 0 0 5 1	3 8 2 0 4 4 3 0 4 1 0	1 0 2 2 2 2 2 2 0 0	3 4 4 4 1 1 6 1 1 5 0 0 1 1 0	15 15 9 2 11 4 8 0 4 3 0	1 0 1 0 7 0 1 0 1 0 0	2 3 2 0 3 1 1 1 1 3 0	1 1 0 0 0 1 1 1 0 0 0	85 1 0 0 0 0 0 0 0 0 0 0 0 0 0 0 0 0 0 0	BA 0 1 0 0 0 2 1 0 0 0 0 0 0 0 0 0 0 0 0 0	-5 -12 -1 11 -9 -8 -7 -1 -10 -9 1	2 nd 3 nd	Dead Shooti FG% 3PT% FG% 3PT% FG% 3PT% FG% 3PT% FG% 3PT% FG% 3PT% FG%	ng By P 5-15 1-4 4-4 3-9 0-3 3-4 9-16 1-3 6-8 7-12 2-3 6-11 24-52	ounds: 2, eriod 33.3% 25.0% 100% 33.3% 0.0% 75% 56.3% 33.3% 58.3% 58.3% 66.7% 54.5%
NO. Name 22 Ariyah Copelat 40 Jasmine Walku 1 Megan Abram 2 Amber Richart 3 Jordan Lewis 25 Ashley Knight 4 Cierra Johnsor 5 Hannah Barbe 24 De'Sha Benjan 23 Brittany Davis 24 Iditany Cauli	er F s G s G dison G n r nin	Min 25:54 35:31 25:14 09:21 38:49 13:19 21:48 01:11 17:45 09:54 01:14	FG M-A 6-8 4-8 3-5 1-2 3-11 1-3 3-8 0-0 2-6 1-1 0-0	3P M-A 0-0 3-4 0-1 0-0 1-3 0-0 0-3 0-0 0-2 0-0 0-0	FT M-A 3-5 4-6 3-3 0-0 4-5 2-2 2-4 0-0 0-0 1-2 0-0	0 3 2 6 0 2 0 0 1 3 1 3 1 2 0 0 0 2 2 2 0 1 0 0 0 5 1	3 8 2 0 4 4 3 0 4 1 0	1 0 2 2 2 2 2 2 0 0	3 4 4 4 1 1 6 1 1 5 0 0 1 1 0	15 15 9 2 11 4 8 0 4 3 0	1 0 1 0 7 0 1 0 1 0 0	2 3 2 0 3 1 1 1 1 3 0	1 1 0 0 0 1 1 1 0 0 0	85 1 0 0 0 0 0 2 0 0 0 0 0 0 0 0 0	BA 0 1 0 0 0 2 1 0 0 0 0 0 0 0 0 0 0 0 0 0	-5 -12 -1 11 -9 -8 -7 -1 -10 -9 1	2 nd 3 nd	Dead Shooti FG% 3PT% FG% 3PT% FG% 3PT% FG% 3PT% FG% 3PT% FG% 3PT% FF% FF%	9-16 1-3 6-8 7-12 2-3 6-11 24-52 4-13 19-27	ounds: 2, eriod 33.3% 25.0% 100% 33.3% 0.0% 75% 56.3% 33.3% 75% 58.3% 66.7% 46.2% 30.8%
NO. Name 22 Ariyah Copelar 40 Jasmine Walk 41 Megan Abram 2 Amber Richar 3 Jordan Lewis 58 Ashley Knight 4 Cierra Johnson 59 Hannah Sabe 4 De'Sha Benjan 23 Brittany Da'S 24 De'Sha Benjan 25 Allie Craig Cru ream	er F s G dson G n r min	Min 25:54 35:31 25:14 09:21 38:49 13:19 21:48 01:11 17:45 09:54 01:14	FG M-A 6-8 4-8 3-5 1-2 3-11 1-3 3-8 0-0 2-6 1-1 0-0	3P M-A 0-0 3-4 0-1 0-0 1-3 0-0 0-3 0-0 0-2 0-0 0-0	FT M-A 3-5 4-6 3-3 0-0 4-5 2-2 2-4 0-0 0-0 1-2 0-0 19-27	0 3 2 6 0 2 0 0 1 3 1 3 1 2 0 0 0 2 2 2 0 1 0 0 0 5 1	3 8 2 0 4 4 3 0 4 1 0	1 0 2 2 2 2 2 0 0 1 1 0 12	3 4 4 1 6 1 5 0 0 1 0	15 15 9 2 11 4 8 0 4 3 0 71	1 0 1 0 7 0 1 0 0 0 0 Te	2 3 2 0 3 1 1 1 1 3 0 0 17	1 1 0 0 0 1 1 1 0 0 0 0	0 0 0 0 0 0 0 0 0 0 0 0 0 0 0 0 0 0 0	BA 0 1 0 0 0 2 1 0 0 0 0 0 0 0 0 0 0 0 0 0	-5 -12 -1 11 -9 -8 -7 -1 -10 -9 1	2 nd 3 nd	Dead Shooti FG% 3PT% FG% 3PT% FG% 3PT% FG% 3PT% FG% 3PT% FG% 3PT% FF% FF%	9-16 1-3 6-8 7-12 2-3 6-11 24-52 4-13 19-27	ounds: 2, erlod 33.3% 25.0% 100% 33.3% 0.0% 75% 56.3% 33.3% 75% 66.7% 54.5% 46.2% 46.2% 46.2%
NO. Name 22 Ariyah Copelar 40 Jasmine Walk 41 Megan Abram 2 Amber Richar 3 Jordan Lewis 58 Ashley Knight 4 Cierra Johnson 59 Hannah Sabe 4 De'Sha Benjan 23 Brittany Da'S 24 De'Sha Benjan 25 Allie Craig Cru ream	er F s G dson G n r min	Min 25:54 35:31 25:14 09:21 38:49 13:19 21:48 01:11 17:45 09:54 01:14	FG M-A 6-8 4-8 3-5 1-2 3-11 1-3 3-8 0-0 2-6 1-1 0-0	3P MA 0-0 3-4 0-1 0-0 1-3 0-0 0-3 0-0 0-2 0-0 0-0	FT M-A 3-5 4-6 3-3 0-0 4-5 2-2 2-4 0-0 0-0 1-2 0-0 19-27	0R DI 0 3 2 6 0 2 0 0 1 3 1 3 1 2 0 0 2 2 0 1 0 0 5 1	3 8 2 0 4 4 3 0 4 1 0 6	1 0 2 2 2 2 2 0 0 1 1 0 12	3 4 4 1 6 1 5 0 0 1 0 25	15 15 9 2 11 4 8 0 4 3 0 71	1 0 1 0 7 0 1 0 0 0 1 Te	2 3 2 0 3 1 1 1 1 3 0 0 17 echn	1 1 0 0 0 1 1 0 0 0 0 4 ical	0 0 0 0 0 0 0 0 0 0 0 0 0 0 0 0 0 0 0	BA 0 1 0 0 0 2 1 0 0 0 0 0 0 0 0 0 0 0 0 0	-5 -12 -1 11 -9 -8 -7 -1 -10 -9 1	2 nd 3 nd	Dead Shooti FG% 3PT% FG% 3PT% FG% 3PT% FG% 3PT% FG% 3PT% FG% 3PT% FF% FF%	9-16 1-3 6-8 7-12 2-3 6-11 24-52 4-13 19-27	ounds: 2, erlod 33.3% 25.0% 100% 33.3% 0.0% 75% 56.3% 33.3% 75% 66.7% 54.5% 46.2% 46.2% 46.2%
NO. Name 22 Ariyah Copelar 40 Jasmine Walkin 1 Megan Abram: 2 Amber Richar 3 Jordan Lewis 25 Ashley Knight 4 Cierra Johnsor 5 Hannah Barbe 24 De'Sha Benjan 23 Brittany Davis 12 Alie Craig Crufean Totals	er F s G deson G G n r min ce UK 15 (4 th 9:36)	Min 25:54 35:31 25:14 09:21 38:49 13:19 21:48 01:11 17:45 09:54 01:14	FG M-A 6-8 4-8 3-5 1-2 3-11 1-3 3-8 0-0 2-6 1-1 0-0 24-52 T2) T T200) P	3P M-A 0-0 3-4 0-1 0-0 1-3 0-0 0-0 0-0 0-0 0-0 4-13	FT M-A 3-5 4-6 3-3 0-0 4-5 2-2 2-4 0-0 0-0 1-2 0-0 19-27	00 0 0 0 0 0 0 0 0 0 0 0 0 0 0 0 0 0 0	3 8 2 0 4 4 3 0 4 1 1 0 6 6 18 35	1 0 2 2 2 2 2 0 0 1 1 0 12	3 4 4 1 1 6 1 5 0 0 1 0 0 25 erio	15 15 9 2 11 4 8 0 4 3 0 71	1 0 1 0 7 0 1 0 0 0 0 TT Te	2 3 2 0 3 1 1 1 1 3 0 0 17 echn	1 1 0 0 0 1 1 1 0 0 0 0 0 0 0 0 0 0 0 0	85 1 0 0 0 0 0 0 0 0 0 0 0 0 0 0 0 0 0 0 0	BA 0 1 0 0 0 2 1 0 0 0 0 0 0 0 0 0 0 0 0 0	-5 -12 -1 11 -9 -8 -7 -1 -10 -9 1	2 nd 3 nd	Dead Shooti FG% 3PT% FG% 3PT% FG% 3PT% FG% 3PT% FG% 3PT% FG% 3PT% FF% FF%	9-16 1-3 6-8 7-12 2-3 6-11 24-52 4-13 19-27	ounds: 2, erlod 33.3% 25.0% 100% 33.3% 0.0% 75% 56.3% 33.3% 75% 66.7% 54.5% 46.2% 46.2% 46.2%
NO. Name 22 Ariyah Copelar 40 Jasmine Walk 41 Megan Abram 2 Amber Richar 2 Amber Richar 3 Jordan Lewis 25 Ashley Knight 55 Ashley Knight 61 Herring Amanah Barbe 42 DerSha Barba 42 DerSha Barba 43 Britany Davis 43 Jaggest lead 84 Best Scoring Run 64 Lewis Changes 65 Ashley Knight 66 Ashley Knight 67 Ashley Knight 67 Ashley Knight 68 Ashley Knig	er Fs Gdson GG G G G G G G G G G G G G G G G G G	Min 25:54 35:31 25:14 09:21 38:49 13:19 21:48 01:11 17:45 09:54 01:14	FG M-A 6-8 4-8 3-5 1-2 3-11 1-3 3-8 0-0 2-6 1-1 0-0 24-52 T12) T12) T12) T20) P	3P M-A 0-0 3-4 0-1 0-0 1-3 0-0 0-0 0-0 0-0 0-0 4-13	FT M-A 3-5 4-6 3-3 0-0 4-5 2-2 2-4 0-0 1-2 0-0 1-2 0-0 1-2 0-0 1-2 0-0 Type FF S Chance	0 0 3 2 6 0 2 2 0 0 0 1 3 1 3 1 2 0 0 0 2 2 2 0 0 1 0 0 0 5 1 1 1 2 2 2 2 2 2 2 2 2 2 2 2 2 2 2 2	3 8 2 0 4 4 3 0 4 1 1 0 6 6 3 3 3 5 UA	1 0 2 2 2 2 2 0 0 1 1 0 12	3 4 4 1 1 6 1 5 0 0 1 0 0 25 erio	15 15 9 2 11 4 8 0 4 3 0 71	1 0 1 0 7 0 1 0 0 0 0 TT Te	2 3 2 0 3 1 1 1 1 3 0 0 17 echn	1 1 0 0 0 1 1 0 0 0 0 4 ical	85 1 0 0 0 0 0 2 0 0 0 0 0 0 0 0 0 0 0 0 0	BA 0 1 0 0 0 2 1 0 0 0 0 0 0 0 0 0 0 0 0 0	-5 -12 -1 11 -9 -8 -7 -1 -10 -9 1	2 nd 3 nd	Dead Shooti FG% 3PT% FG% 3PT% FG% 3PT% FG% 3PT% FG% 3PT% FG% 3PT% FF% FF%	9-16 1-3 6-8 7-12 2-3 6-11 24-52 4-13 19-27	ounds: 2, erlod 33.3% 25.0% 100% 33.3% 0.0% 75% 56.3% 33.3% 75% 66.7% 54.5% 46.2% 46.2% 46.2%
40 Jasmine Walk 1 Megan Abram 2 Amber Richar 3 Jordan Lewis 55 Ashley Knight 4 Cierra Johnson 5 Hannah Barbe 24 De'Sha Benjan 23 Brittany Davis 12 Allie Craig Cru Totals	er F F S S G G G G G G G G G G G G G G G G	Min 25:54 35:31 25:14 09:21 38:49 13:19 21:48 01:11 17:45 09:54 01:14	FG M-A 6-8 4-8 3-5 5 1-2 3-11 1-3 3-8 0-0 2-6 6 1-1 0-0 24-52	3P M-A 0-0 3-4 0-1 0-0 1-3 0-0 0-0 0-0 0-0 0-0 4-13	FT M-A 3-5 4-6 3-3 0-0 4-5 2-2 2-4 0-0 1-2 0-0 1-2 0-0 1-2 0-0 1-2 0-0 Type FF S Chance	00 0 0 0 0 0 0 0 0 0 0 0 0 0 0 0 0 0 0	3 8 2 0 4 4 3 0 4 1 1 0 6 6 18 35	1 0 2 2 2 2 2 0 0 1 1 0 12	3 4 4 1 1 6 1 5 0 0 1 0 0 25 erio	15 15 9 2 11 4 8 0 4 3 0 71	1 0 1 0 7 0 1 0 0 0 0 1 1 Te	2 3 2 0 3 1 1 1 1 3 0 0 17 echn	1 1 0 0 0 1 1 1 0 0 0 0 0 0 0 0 0 0 0 0	85 1 0 0 0 0 0 0 0 0 0 0 0 0 0 0 0 0 0 0 0	BA 0 1 0 0 0 2 1 0 0 0 0 0 0 0 0 0 0 0 0 0	-5 -12 -1 11 -9 -8 -7 -1 -10 -9 1	2 nd 3 nd	Dead Shooti FG% 3PT% FG% 3PT% FG% 3PT% FG% 3PT% FG% 3PT% FG% 3PT% FF% FF%	9-16 1-3 6-8 7-12 2-3 6-11 24-52 4-13 19-27	ounds: 2, erlod 33.3% 25.0% 100% 33.3% 0.0% 75% 56.3% 33.3% 75% 66.7% 54.5% 46.2% 46.2% 46.2%

DIVESTATS

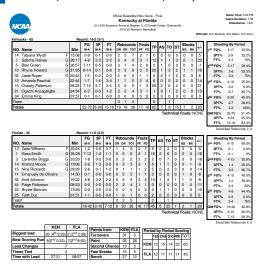
Notables: The Wildcats hit 16 3s in the game, which is the most 3s hit in a game in program history for UK ... Sophomore guard Rhyne Howard scored a school-record tying 43 points in the game ... Howard's 14 field-goals made were the most for a UK player since Makayla Epps hit 18 field goals against Mississippi State in 2015 ... Howard is the first UK player ever with 25 or more points in five straight games and 37+ in consecutive games.



16

KENTUCKY 65, FLORIDA 45 - FINAL

Jan. 12, 2020 • Gainesville, Fla. (O'Connell Center)



17

KENTUCKY 76, TEXAS A&M 54 - FINAL

Jan. 16, 2020 • Lexington, Ky. (Memorial Coliseum)

							cas.	A&M	at K	(en										Game Du Attend	fance: 3,5
NC44								amorial to Worr				gion									
							LUC I ST	LO PPOLI		45574						Offici	ala: Tir	a Napi	ier, Denise	Brooks, E	trian Garte
exas A&M - 54		Be	ord: 14	-3 (2-2	9																
			FG	3P	FT	Re	bou	nds	Fou	ıls	TP	AS	то	ST	Blo	cks	+/-		Shootin	ng By Pi	eriod
NO. Name		Min	M-A	M-A	M-A	OR	DR	TOT	PF I	FD		МЗ	10	31	BS	BA	*/*	180	FG%	4-13	30.89
31 N'dea Jones	F	32:26	3-8	0-0	4-4	5	7	12			10	1	4	2	0	1	-16	Ш	3PT%	0.0	0.09
40 Ciera Johnson	С	37:20	6-11	0-0	6-14	2	3	5			18	1	5	0	1	1	-21	Ш	FT%	5-7	71.49
 Aaliyah Wilson 	G	34:31	2-6	0-1	0-0	0	1	1		2	4	2	0	0	0	0	-16	2 ^m	FG%	2:11	18.29
4 Shambria Washington		37:11	1-6	0-2	0-0	0	1	1		3	2	10	1	0	0	1	-20	Ш	3PT%	2-4	50.03
11 Kayla Wells	G	40:00	6-17	3-5	3-4	2	1	3			18	1	3	0	0	1	-22	Ш	FT%	2-4	50%
12 Cheah Rael-Whitsitt		05:52	0-1	0-0	0-0	1	0	1		0	0	0	0	1	0	0	-2	3**	FG%	6-11	54.53
 Aahliyah Jackson 		04:23	0-0	0-0	0-0	0	0	0		0	0	0	1	0	0	0	-9	Ш	3PT%	1.2	50.03
23 McKinzie Green		02:49	0-0	0-0	0-0	0	0	0		0	0	0	0	0	0	0	-2	Ш	FT%	6-8	759
15 Jasmine Williams		03:29	0-1	0-0	0-0	0	0	0		0	0	0	0	0	0	0	-2	411	FG%	7-16	43.89
33 Anna Dreimane		01:59	1-1	0-0	0-0	1	0	1	0	0	2	0	0	0	0	0	0	Ш	3PT%	0.2	0.03
eam						1	4	5			0		0					Ш	FT%	0.3	09
Fotals			19-51	3-8	13-22	12	17	8	12 :	20	54	15	14	3	1	4	-22	GM	IFG%	19-51	37.39
												Te	chr	ical	Foul	s::N	ONE		3PT%	3-8	37.59
																					59.19
ientucky - 76		Be	cord: 15	5-2 (4-1)													L	FT% Dead	13-22 Ball Rebo	
entucky - 76		Re	ord: 15	5-2 (4-1 3P) FT	R	eboi	unds	For	uls				07	Bk	cks		L	Dead		ounds: 6,
		Re					eboi			uls FD	ΤP	AS	то	ST	Blo	cks BA	+/-	1 51	Dead i	Ball Rebo	ounds: 6, eriod
	F		FG	3P	FT						TP 2	AS 0	0	ST			+/- 2	1 25	Dead i	Ball Rebo	ounds: 6, arlod 25.03
NO. Name 14 Tatyana Wyatt 1 Sabrina Haines	G	Min 07:40 32:05	FG M-A 1-2 5-8	3P M-A 0-0 3-5	FT M-A 0-0 2-2	1 4	2	3 5	PF	FD 1 2	2	0	0	0	0	0	2 25	,	Shootii FG% 3PT% FT%	Ball Rebo ng By Pe 4-16	ounds: 6, eriod 25.09 11.19
NO. Name 14 Tatyana Wyatt	G	Min 07:40 32:05 31:30	FG M-A 1-2 5-8 5-8	3P M-A 0-0	FT M-A 0-0 2-2 0-0	0f 1 4 0	2 1 2	3 5 2	3 3 4	1 2 0	2 15 13	0 3 0	0 3 0	0 0 1	0 0	0 0 0	2	,	Shootii FG% 3PT%	Ball Rebo ng By Po 4-16 1-9	25.03 11.13 1003
NO. Name 14 Tatyana Wyatt 1 Sabrina Haines	G	Min 07:40 32:05 31:30 29:20	FG M-A 1-2 5-8	3P M-A 0-0 3-5	FT M-A 0-0 2-2 0-0	1 4	2 1 2	3 5 2 11	3 3 4 2	1 2 0 4	2 15 13 24	0 3 0 4	0 3 0 1	0 1 1	0 0 0 2	0 0 0 0	2 25 20 14	,	Shootii FG% 3PT% FT%	9 By Pi 4-16 1-9 3-3	25.03 11.13 1003 57.13
NO. Name 14 Tatyana Wyatt 1 Sabrina Haines 5 Blair Green 10 Rhyne Howard 32 Jaida Roper	G	Min 07:40 32:05 31:30 29:20 22:52	FG M-A 1-2 5-8 5-8 9-19 2-4	3P M-A 0-0 3-5 3-5 3-10 1-1	FT M-A 0-0 2-2 0-0 1 3-4 0-0	1 4 0 3	2 1 2 8 1	3 5 2 11 2	3 3 4 2 3	1 2 0 4 0	2 15 13 24 5	0 3 0 4 2	0 3 0 1	0 0 1 1 0	0 0 0 2 0	0 0 0 0	2 25 20 14 15	,	Shootii FG% 3PT% FT%	ng By Pi 4-16 1-9 3-3 8-14	25.03 11.13 1003 57.13 71.43
NO. Name 14 Tatyana Wyatt 1 Sabrina Haines 5 Blair Green 10 Rhyne Howard 32 Jaida Roper 15 Chasity Patterson	G	Min 07:40 32:05 31:30 29:20 22:52 20:25	FG M-A 1-2 5-8 5-8 9-19 2-4 3-8	3P M-A 0-0 3-5 3-5 3-10 1-1	FT M-A 0-0 2-2 0-0 1 3-4 0-0 2-2	1 4 0 3 1	2 1 2 8 1 2	3 5 2 11 2 2	3 3 4 2 3 0	1 2 0 4 0 2	2 15 13 24 5 9	0 3 0 4 2	0 3 0 1 0 3	0 0 1 1 0 0	0 0 0 2 0	0 0 0 0 0 1	2 25 20 14 15 6	2**	Shootii FG% 3PT% FT% FG% 3PT%	9 Ball Rebo 19 By Pi 4-16 1-9 3-3 8-14 5-7	25.09 11.19 1009 57.19 71.49
NO. Name 14 Tatyana Wyatt 1 Sabrina Haines 5 Blair Green 10 Rhyne Howard 32 Jaida Roper 15 Chastiy Patterson 21 Ogechi Anyagaligbo	G	Min 07:40 32:05 31:30 29:20 22:52 20:25 10:06	FG M-A 1-2 5-8 5-8 9-19 2-4 3-8 0-3	3P M-A 0-0 3-5 3-5 3-10 1-1 1-4 0-0	FT M-A 0-0 2-2 0-0 3-4 0-0 2-2 0-0	1 4 0 3 1 0	2 1 2 8 1 2 2	3 5 2 11 2 2 2	3 3 4 2 3 0 3	1 2 0 4 0 2	2 15 13 24 5 9	0 3 0 4 2 1	0 3 0 1 0 3 1	0 0 1 1 0 0	0 0 0 2 0 0	0 0 0 0 0 1	2 25 20 14 15 6	2**	Shootin FG% 3PT% FT% FG% 3PT% FT%	9 By Pi 4-16 1-9 3-3 8-14 5-7 0-0	25.03 11.13 1003 57.13 71.43 40.03
NO. Name 14 Tatyana Wyatt 1 Sabrina Haines 5 Blair Green 10 Rhyne Howard 32 Jaida Roper 15 Chasity Patterson 21 Ogechi Anyagaligbo 12 Amanda Paschal	G	Min 07:40 32:05 31:30 29:20 22:52 20:25 10:06 23:48	FG M-A 1-2 5-8 5-8 9-19 2-4 3-8 0-3 1-2	3P M-A 0-0 3-5 3-5 3-10 1-1 1-4 0-0	FT M-A 0-0 2-2 0-0 1 3-4 0-0 2-2 0-0 2-2	1 4 0 3 1 0 0	2 1 2 8 1 2 2 0	3 5 2 11 2 2 2 2	3 3 4 2 3 0 3	1 2 0 4 0 2 1 1	2 15 13 24 5 9 0 4	0 3 0 4 2 1 1 3	0 3 0 1 0 3 1	0 0 1 1 0 0 0 2	0 0 0 2 0 0 1	0 0 0 0 0 1 0	2 25 20 14 15 6 1	2**	Shootii FG% 3PT% FT% 4 FG% 3PT% FT% FG%	9 Ball Rebo 4-16 1-9 3-3 8-14 5-7 0-0 6-15	25.03 11.13 1003 57.13 71.43 40.03 0.03
NO. Name 14 Tatyana Wyatt 1 Sabrina Haines 5 Blair Green 10 Rhyne Howard 32 Jadea Roper 15 Chastiy Patterson 21 Ogechi Anyagaligbo 12 Amanda Paschal 44 Nae Nae Cole	G	Min 07:40 32:05 31:30 29:20 22:52 20:25 10:06	FG M-A 1-2 5-8 5-8 9-19 2-4 3-8 0-3	3P M-A 0-0 3-5 3-5 3-10 1-1 1-4 0-0	FT M-A 0-0 2-2 0-0 3-4 0-0 2-2 0-0	1 4 0 3 1 0 0 2	2 1 2 8 1 2 2 0 2	3 5 2 11 2 2 2 2 2	3 3 4 2 3 0 3	1 2 0 4 0 2	2 15 13 24 5 9 0 4	0 3 0 4 2 1	0 3 0 1 0 3 1 0 2	0 0 1 1 0 0	0 0 0 2 0 0	0 0 0 0 0 1	2 25 20 14 15 6	2 ^m	Shootii FG% 3PT% FT% 3PT% FG% 3PT% FG% 3PT%	9 Ball Rebo 4-16 1-9 3-3 8-14 5-7 0-0 6-15 0-3	25.03 11.13 1003 57.13 71.43 0.03 0.03 1003
NO. Name 14 Tatyana Wyatt 1 Sabrina Haines 5 Blair Green 10 Rhyne Howard 32 Jadea Roper 15 Chastiy Patterson 21 Ogechi Anyagaligbo 12 Amanda Paschal 44 Nae Nae Cole	G	Min 07:40 32:05 31:30 29:20 22:52 20:25 10:06 23:48	FG M-A 1-2 5-8 5-8 9-19 2-4 3-8 0-3 1-2 2-3	3P M-A 0-0 3-5 3-5 3-10 1-1 1-4 0-0 0-0 0-0	FT M-A 0-0 2-2 0-0 3-4 0-0 2-2 0-0 2-2 0-0	1 4 0 3 1 0 0 2 0	2 1 2 8 1 2 2 0 2	3 5 2 11 2 2 2 2 2 2	3 3 4 2 3 0 3 0 2	1 2 0 4 0 2 1 1 1	2 15 13 24 5 9 0 4 4	0 3 0 4 2 1 1 3	0 3 0 1 0 3 1	0 0 1 1 0 0 2 1	0 0 0 2 0 0 1	0 0 0 0 0 1 0	2 25 20 14 15 6 1 8 19	2 ^m	Shootii FG% 3PT% FT% 4FG% 3PT% FT% FG% 3PT% FF%	9 8 9 9 9 9 9 9 9 9 9 9 9 9 9 9 9 9 9 9	25.03 11.19 1003 57.19 71.49 09 40.03 1003 83.33
NO. Name 14 Tatyana Wyatt 1 Sabrina Haines 5 Blair Green 10 Rityne Howard 32 Jaida Roper 15 Chasity Patterson 21 Ogech Anyagaligbo 12 Amanda Paschal 44 Nae Nae Cole	G	Min 07:40 32:05 31:30 29:20 22:52 20:25 10:06 23:48	FG M-A 1-2 5-8 5-8 9-19 2-4 3-8 0-3 1-2	3P M-A 0-0 3-5 3-5 3-10 1-1 1-4 0-0	FT M-A 0-0 2-2 0-0 3-4 0-0 2-2 0-0 2-2 0-0	1 4 0 3 1 0 0 2 0	2 1 2 8 1 2 2 0 2	3 5 2 11 2 2 2 2 2	3 3 4 2 3 0 3 0 2	1 2 0 4 0 2 1 1	2 15 13 24 5 9 0 4	0 3 0 4 2 1 1 3	0 3 0 1 0 3 1 0 2	0 0 1 1 0 0 0 2	0 0 0 2 0 0 1	0 0 0 0 0 1 0	2 25 20 14 15 6 1	2 ^m	Shootii FG% 3PT% FT% 4 FG% 3PT% FT% FG% 3PT% FT% FG%	9 8 9 Po 4-16 1-9 3-3 8-14 5-7 0-0 6-15 0-3 4-4 10-12	25.03 11.19 1003 57.19 71.49 03 40.03 1003 83.33 83.33
NO. Name 14 Tatyana Wyatt 1 Sabrina Haines 5 Blair Green 10 Rhyne Howard 32 Jaida Roper 15 Chasity Patterson 12 Ogech Anyagaligbo 12 Amanda Paschal 44 Nae Nae Cole Feam	G	Min 07:40 32:05 31:30 29:20 22:52 20:25 10:06 23:48	FG M-A 1-2 5-8 5-8 9-19 2-4 3-8 0-3 1-2 2-3	3P M-A 0-0 3-5 3-5 3-10 1-1 1-4 0-0 0-0 0-0	FT M-A 0-0 2-2 0-0 3-4 0-0 2-2 0-0 2-2 0-0	1 4 0 3 1 0 0 2 0	2 1 2 8 1 2 2 0 2	3 5 2 11 2 2 2 2 2 2	3 3 4 2 3 0 3 0 2	1 2 0 4 0 2 1 1 1	2 15 13 24 5 9 0 4 4	0 3 0 4 2 1 1 3 0	0 3 0 1 0 3 1 0 2 1	0 0 1 1 0 0 0 2 1	0 0 0 2 0 0 1 0 1	8A 0 0 0 0 0 0 1 0 0 0	2 25 20 14 15 6 1 8 19	2 th	Shootii FG% 3PT% FT% FG% 3PT% FG% 3PT% FG% 3PT% FG% 3PT%	Ball Rebo 19 By Pi 4-16 1-9 3-3 8-14 5-7 0-0 6-15 0-3 4-4 10-12 5-6	25.09 11.19 1009 57.19 71.49 09 40.09 1009 83.39 66.79
NO. Name 14 Tatyana Wyatt 1 Sabrina Haines 5 Blair Green 10 Rhyne Howard 32 Jaida Roper 15 Chasity Patterson 12 Ogech Anyagaligbo 12 Amanda Paschal 44 Nae Nae Cole Feam	G	Min 07:40 32:05 31:30 29:20 22:52 20:25 10:06 23:48	FG M-A 1-2 5-8 5-8 9-19 2-4 3-8 0-3 1-2 2-3	3P M-A 0-0 3-5 3-5 3-10 1-1 1-4 0-0 0-0 0-0	FT M-A 0-0 2-2 0-0 3-4 0-0 2-2 0-0 2-2 0-0	1 4 0 3 1 0 0 2 0	2 1 2 8 1 2 2 0 2	3 5 2 11 2 2 2 2 2 2	3 3 4 2 3 0 3 0 2	1 2 0 4 0 2 1 1 1	2 15 13 24 5 9 0 4 4	0 3 0 4 2 1 1 3 0	0 3 0 1 0 3 1 0 2 1	0 0 1 1 0 0 0 2 1	0 0 0 2 0 0 1 0 1	8A 0 0 0 0 0 0 1 0 0 0	2 25 20 14 15 6 1 8 19	2 th	Shootin FG% 3PT% FT% FG% 3PT% FG% 3PT% FG% 3PT% FG% 3PT%	Ball Rebo 1-9 3-3 8-14 5-7 0-0 6-15 0-3 4-4 10-12 5-6 2-3 28-57 11-25	25.03 11.13 1003 57.13 71.43 03 40.03 1003 83.33 66.73 44.03
NO. Name 14 Tatyana Wyatt 1 Sabrina Haines 5 Blair Green 10 Rhyne Howard 32 Jaida Roper 15 Chasity Patterson 12 Ogech Anyagaligbo 12 Amanda Paschal 44 Nae Nae Cole Feam	G	Min 07:40 32:05 31:30 29:20 22:52 20:25 10:06 23:48	FG M-A 1-2 5-8 5-8 9-19 2-4 3-8 0-3 1-2 2-3	3P M-A 0-0 3-5 3-5 3-10 1-1 1-4 0-0 0-0 0-0	FT M-A 0-0 2-2 0-0 3-4 0-0 2-2 0-0 2-2 0-0	1 4 0 3 1 0 0 2 0	2 1 2 8 1 2 2 0 2	3 5 2 11 2 2 2 2 2 2	3 3 4 2 3 0 3 0 2	1 2 0 4 0 2 1 1 1	2 15 13 24 5 9 0 4 4	0 3 0 4 2 1 1 3 0	0 3 0 1 0 3 1 0 2 1	0 0 1 1 0 0 0 2 1	0 0 0 2 0 0 1 0 1	8A 0 0 0 0 0 0 1 0 0 0	2 25 20 14 15 6 1 8 19	2 th	Dead Shootin FG% 3PT% FT% 3PT% FG% 3PT% FG% 3PT% FG% 3PT% FG% 3PT% FG% 1FG% 1FG%	Ball Rebo 19 By Pi 4-16 1-9 3-3 8-14 5-7 0-0 6-15 0-3 4-4 10-12 5-6 2-3 28-57	25.03 11.13 1003 57.13 71.43 03 40.03 1003 83.33 66.73 44.03
NO. Name 14 Talyara Wyatt 15 Sabrina Haines 15 Blair Green 16 Riyme Howard 26 Jaida Rope 15 Chashly Patterson 21 Ogech Anyagatiglo 12 Amarda Paschal 44 Nan Nae Cole Team	G	Min 07:40 32:05 31:30 29:20 22:52 20:25 10:06 23:48 22:14	FG M-A 1-2 5-8 5-8 9-19 2-4 3-8 0-3 1-2 2-3	3P M-A 0-0 3-5 3-5 3-10 1-1 1-4 0-0 0-0 0-0	FT M-A 0-0 2-2 0-0 3-4 0-0 2-2 0-0 2-2 0-0	1 4 0 3 1 0 0 2 0	2 1 2 8 1 2 2 0 2	3 5 2 11 2 2 2 2 2 2	3 3 4 2 3 0 3 0 2	1 2 0 4 0 2 1 1 1	2 15 13 24 5 9 0 4 4	0 3 0 4 2 1 1 3 0	0 3 0 1 0 3 1 0 2 1	0 0 1 1 0 0 0 2 1	0 0 0 2 0 0 1 0 1	8A 0 0 0 0 0 0 1 0 0 0	2 25 20 14 15 6 1 8 19	2 th	Dead Shootin FG% 3PT% FF% 3PT% FG% 3PT% FG% 3PT% FG% 3PT% FG% 3PT% FFG% 3PT% FFG% 3PT% FFG%	Ball Rebo 1-9 3-3 8-14 5-7 0-0 6-15 0-3 4-4 10-12 5-6 2-3 28-57 11-25	25.09 11.19 1009 57.19 71.49 09 40.09 0.09 1009 83.39 86.79 44.09 90.09
NO. Name 14 Talyana Wyatt 14 Talyana Wyatt 1 Sabrina Haines 5 Blair Green 10 Rilyne Howard 32 Jaida Roper 12 Ogechi Anyagailgo 12 Ogechi Anyagailgo 14 Man Nae Cole Feam Totals	G G G	Min 07:40 32:05 31:30 29:20 22:52 20:25 10:06 23:48 22:14	FG M-A 1-2 5-8 5-8 9-19 2-4 3-8 0-3 1-2 2-3 28-57	3P M-A 0-0 3-5 3-5 3-10 1-1 1-4 0-0 0-0 0-0	FT M-A 0-0 2-2 0-0 3-4 0-0 2-2 0-0 2-2 0-0 5 9-10	0f 1 4 0 3 1 1 0 0 2 0 0 0 1	2 1 2 8 1 2 2 0 2	3 5 2 11 2 2 2 2 2 2	3 3 4 2 3 0 3 0 2 2	FD 1 2 0 4 0 2 1 1 1 1 1 2	2 15 13 24 5 9 0 4 4 0 76	0 3 0 4 2 1 1 3 0	0 3 0 1 0 3 1 0 2 1 1 1	0 0 1 1 0 0 0 2 1	0 0 0 2 0 0 1 0 1	0 0 0 0 0 0 1 0 0 0	2 25 20 14 15 6 1 8 19	2 th	Dead Shootin FG% 3PT% FF% 3PT% FG% 3PT% FG% 3PT% FG% 3PT% FG% 3PT% FFG% 3PT% FFG% 3PT% FFG%	9 8 1 1 1 1 1 1 1 1 1 1 1 1 1 1 1 1 1 1	25.03 11.19 1003 57.19 71.49 03 40.03 1003 83.33 66.79 44.03 90.03
NO. Name 14 Talyana Wyatt 14 Talyana Wyatt 1 Sabrina Haines 5 Blair Green 10 Rilyne Howard 32 Jaida Roper 12 Ogechi Anyagailgo 12 Ogechi Anyagailgo 14 Man Nae Cole Feam Totals	G G G	Min 07:40 32:05 31:30 29:20 22:52 20:25 10:06 23:48 22:14	FG M-A 1-2 5-8 5-8 9-19 2-4 3-8 0-3 1-2 2-3 28-57	3P M-A 0-0 3-5 3-5 3-10 1-1 1-4 0-0 0-0 0-0 11-2	FT M-A 0-0 0-0 2-2 2-2 0-0 2-2 2-0 0-0 1 3-4 (1-1) 3-4 (0f 1 4 0 3 1 1 0 0 2 0 0 0 1	2 1 2 8 1 2 2 0 2 2	TOT 3 5 2 11 2 2 2 2 2 33	3 3 4 2 3 0 3 0 2 2	FD 1 2 0 4 0 2 1 1 1 1 1 2	2 15 13 24 5 9 0 4 4 0 76	0 3 0 4 2 1 1 3 0	0 3 0 1 0 3 1 0 2 1 1 1 1 1 1 1 1 1 1 1 1 1 1 1 1 1	0 0 1 1 0 0 0 2 1	0 0 0 2 0 0 1 0 1 Foul	8A 0 0 0 0 0 0 1 0 0 0	2 25 20 14 15 6 1 8 19	2 th	Dead Shootin FG% 3PT% FF% 3PT% FG% 3PT% FG% 3PT% FG% 3PT% FG% 3PT% FFG% 3PT% FFG% 3PT% FFG%	9 8 1 1 1 1 1 1 1 1 1 1 1 1 1 1 1 1 1 1	25.09 11.19 1009 57.19 71.49 09 40.09 0.09 1009 83.39 86.79 44.09 90.09
1 Sabrina Haines 5 Blati Green 10 Rhyne Howard 20 Jadda Roger 15 Chasily Patterson 12 Opech Anyagalipo 12 Amanda Paschal 44 Isa Nac Gole Town	G G G G	Min 07:40 32:05 31:30 29:20 22:52 20:25 10:06 23:48 22:14	FG M-A 1-2 5-8 5-8 9-19 2-4 3-8 0-3 1-2 2-3 28-57	3P M-A 0-0 3-5 3-10 1-1 1-4 0-0 0-0 0-0 11-2	FT M-A 0-0 2-2 2-2 0-0 2-2 2-0 0-0 1 5 9-10	0f 1 4 0 3 1 1 0 0 2 0 0 0 1	2 1 2 8 1 2 2 0 2 2 1 22	TOT 3 5 2 11 2 2 2 2 2 2 2 33	3 3 4 2 3 0 0 2 2 20	1 2 0 4 0 2 1 1 1 12	2 15 13 24 5 9 0 4 4 0 76	0 3 0 4 2 1 1 3 0 Te	0 3 0 1 0 3 1 0 2 1 1 1 1 1 1 1 1 1 1 1 1 1 1 1 1 1	0 0 1 1 0 0 2 1 5 sical	85 0 0 0 2 0 0 1 0 1 4 Foul	8A 0 0 0 0 0 0 1 0 0 0	2 25 20 14 15 6 1 8 19	2 th	Dead Shootin FG% 3PT% FF% 3PT% FG% 3PT% FG% 3PT% FG% 3PT% FG% 3PT% FFG% 3PT% FFG% 3PT% FFG%	9 8 1 1 1 1 1 1 1 1 1 1 1 1 1 1 1 1 1 1	25.03 11.19 1003 57.19 71.49 03 40.03 1003 83.33 66.79 44.03 90.03
NO. Name 14 Talyana Wyatt 14 Talyana Wyatt 14 Sabrina Haines 5 Blar Green 10 Rhyne Howard 22 Jarka Roper 15 Chaskly Pathisson 21 Opech Anyagalgon 24 Opech Anyagalgon 24 Mac Cole Tamarda Pasch Totals 38 Siggest lead 2 1 (***2.3**2***) 2 See Scorring Run (***)**2***2*** 2 See Scorring Run (***)**2***2***2*** 2 TAM	G G G G	Min 07:40 32:05 31:30 29:20 22:52 20:25 10:06 23:48 22:14	FG M-A 1-2 5-8 5-8 9-19 2-4 3-8 1-2 2-3 28-57	3P M-A 0-0 0-0 3-5 3-10 1-1 1-4 0-0 0-0 0-0 11-2 urnow sint	FT M-A 0-0 2-2 2-2 0-0 2-2 2-0 0-0 1 5 9-10	0f 1 4 0 3 1 1 0 0 2 0 0 0 11	2 1 2 8 1 2 2 2 0 2 2 2 2 2 2 2 1 3 2 2 1 3 3 1 3 1 3 1 3	3 5 2 11 2 2 2 2 2 2 2 2 33	3 3 4 2 3 0 0 2 2 20	FD 1 2 0 4 0 2 1 1 1 1 1 2	2 15 13 24 5 9 0 4 4 0 76	0 3 0 4 2 1 1 3 0	0 3 0 1 0 3 1 0 2 1 1 1 1 1 1 1 1 1 1 1 1 1 1 1 1 1	0 0 1 1 0 0 0 2 1	0 0 0 2 0 0 1 0 1 Foul	8A 0 0 0 0 0 0 1 0 0 0	2 25 20 14 15 6 1 8 19	2 th	Dead Shootin FG% 3PT% FF% 3PT% FG% 3PT% FG% 3PT% FG% 3PT% FG% 3PT% FFG% 3PT% FFG% 3PT% FFG%	9 8 1 1 1 1 1 1 1 1 1 1 1 1 1 1 1 1 1 1	25.09 11.19 1009 57.19 71.49 09 40.09 0.09 1009 83.39 86.79 44.09 90.09
NO. Name 14 Tatyana Wyatt 14 Tatyana Wyatt 1 Sabrina Naines 5 Blair Green 10 Rilyne Howard 32 Jatah Roper 32 Jatah Roper 12 Amanda Pascha 14 Nan Nac Cole Totals Flaggest lead 2 (1 ²⁸ g.32	G G G G G 7) 24	Min 07:40 32:05 31:30 29:20 22:52 20:25 10:06 23:48 22:14	FG M-A 1-2 5-8 5-8 9-19 2-4 3-8 0-3 1-2 2-3 28-57	3P M-A 0-0 0-0 3-5 3-10 1-1 1-4 0-0 0-0 0-0 11-2 urnow sint	FT M-A 0-0 2-2 0-0 1 3-4 0-0 2-2 0-0 2-2 0-0 1 5 9-10 CF FT	0f 1 4 0 3 1 1 0 0 2 0 0 0 11	2 1 2 8 1 2 2 0 2 2 2 2 2 2 2 2 2 2 2 2 2 2 2 2	TOT 3 5 2 111 2 2 2 2 2 2 2 2 33 3 UK 23 22	3 3 4 2 3 0 3 0 2 2 20	1 2 0 4 0 2 1 1 1 12	2 15 13 24 5 9 0 4 4 0 76	0 3 0 4 2 1 1 3 0 Te	0 3 0 1 0 3 1 0 2 1 1 1 1 1 1 1 1 1 1 1 1 1 1 1 1 1	0 0 1 1 0 0 2 1 5 sical	85 0 0 0 2 0 0 1 0 1 4 Foul	8A 0 0 0 0 0 0 1 0 0 0	2 25 20 14 15 6 1 8 19	2 th	Dead Shootin FG% 3PT% FF% 3PT% FG% 3PT% FG% 3PT% FG% 3PT% FG% 3PT% FFG% 3PT% FFG% 3PT% FFG%	9 8 1 1 1 1 1 1 1 1 1 1 1 1 1 1 1 1 1 1	25.09 11.19 1009 57.19 71.49 09 40.09 0.09 1009 83.39 86.79 44.09 90.09

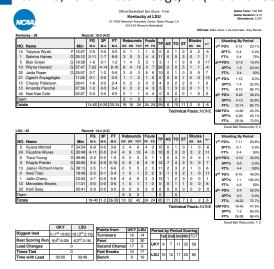
DIVESTATS

Notables: Two Wildcats scored 20+ points in the game marking the first time UK has accomplished that since Maci Morris and Rhyne Howard each had 20+ at Texas A&M on Jan. 27, 2019 ... UK scored 31 points off Florida turnovers, marking the 13th time this season UK has scored 20 or more points off opponent turnovers. UK has forced Florida into 25 turnovers, marking the 12th time UK has forced 20 or more turnovers.

18

KENTUCKY 59, LSU 65 - FINAL

Jan. 19, 2020 • Baton Rouge, La. (Maravich Center)



LIVESTATS

Notables: UK scored just 16 points in the first half, its fewest since scoring 16 against LSU on March 3, 2012 in the SEC Tournament in Nashville, Tenn ... Kentucky went the final 8:39 in the third quarter without a field goal ... Kentucky went just 14-of-60 from the field in the game, which was its lowest percentage this season from the field ... UK hit a season high 25 free throws in the game.

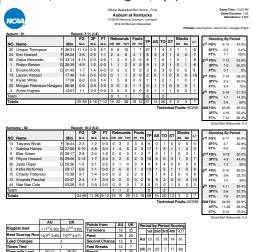
DIVESTATS

Notables: Thursday's win was UK's first over a top-12 ranked team since defeating No. 11 Texas A&M on Feb. 28, 2016 in College Station ... Kentucky hit 11 3-pointers in the game, marking the ninth time this season UK has hit 10 or more 3s in a game with UK sitting 8-1 in those games ... The Aggies entered the game averaging 43.6 rebounds per game with a +11.9-rebounding margin but the Wildcats out rebounded TAMU 33-29.

19

KENTUCKY 68, AUBURN 61 - FINAL

Jan. 27, 2020 • Lexington, Ky. (Memorial Coliseum)



<u>LIVESTATS</u>

Notables: The Wildcats had their biggest lead of the game at 42-22 with 3:02 to go in the second quarter but could not sustain that momentum as Auburn answered with a 29-9 run over the next 14 minutes of the game – spanning three quarters – to tie the game 51-51 with 8:40 to go ... The Wildcats only scored seven points in the third quarter, which tied its fewest points scored in a quarter this season.



20

KENTUCKY 62, MISSOURI 47 - FINAL

Jan. 30, 2020 • Columbia, Mo. (Mizzou Arena)

Official Basketball Box Score -- Game Totals -- Final Statistics Kentucky vs Mizzou 1/30/20 6 pm CT at Columbia, Mo. (Mizzou Arena)

Kentucky 62 • 17-3, 6-2 SEC Total 3-Ptr

			TOLAI	o=ru		Ren									
22	Player		FG-FGA	FG-FGA	FT-FTA	Off I	Def	Tot	PF	TP	Α	TO	Blk	Stl	Min
01	Haines, Sabrina	*	4-9	0-4	1-1	0	0	0	3	9	2	3	0	4	22
05	Green, Blair	*	4-6	2-3	1-2	2	5	7	1	11	1	0	1	3	31
12	Paschal, Amanda	*	8-14	1-2	1-2	1	4	5	3	18	3	2	0	0	37
14	Wyatt, Tatyana	*	1-2	0-0	2-3	0	0	0	0	4	0	0	0	1	14
32	Roper, Jaida	*	3-5	1-1	0-0	1	3	4	3	7	3	4	0	2	21
03	McKinney, KeKe		0-4	0-2	1-2	1	5	6	4	1	1	2	0	0	30
15	Patterson, Chasity		5-9	0-2	2-2	0	2	2	4	12	1	2	0	1	20
34	King, Emma		0-5	0-2	0-0	0	1	1	0	0	0	0	0	1	12
44	Cole, Nae Nae		0-1	0-0	0-0	1	1	2	1	0	0	0	0	0	13
	Team					0	4	4							
	Totals		25-55	4-16	8-12	6	25	31	19	62	11	13	1	12	200
1st	- FG %: 5-14 35.7% 2nd: 3FG %: 1-3 33.3% FT %: 0-0 0.0%	10-15 1-4 2-3	66.7% 25.0% 66.7%	3rd: 4-12 1-4 4-6	33.3% 25.0% 66.7%	4th:	6-1-5 2-3	21	2.9% 0.0% 5.7%	Game	e: 25- 4-1 8-1	16	45.5% 25.0% 66.7%		Deadball ebounds 1

Mizzou 47 • 5-16, 2-6 SEC Total 3-Ptr

			Total	3-Ptr		Rei	ooun	as							
22	Player		FG-FGA	FG-FGA	FT-FTA	Off	Def	Tot	PF	TP	Α	TO	Blk	Stl	Min
13	Schuchts, Hannah	*	0-2	0-2	0-0	0	1	1	1	0	0	1	2	0	16
22	Roundtree, Jordan	*	2-4	0-1	0-0	1	5	6	2	4	0	0	0	0	21
23	Smith, Amber	*	5-15	0-3	2-2	3	4	7	3	12	0	5	0	1	32
24	Chavis, Jordan	*	1-5	1-4	0-0	0	2	2	1	3	1	3	0	1	27
33	Blackwell, Aijha	*	5-13	0-4	7-10	2	7	9	2	17	2	4	2	3	38
10	Green, Nadia		0-2	0-0	0-0	1	0	1	2	0	2	1	0	1	16
11	Troup, Haley		0-1	0-1	0-0	1	1	2	0	0	2	1	0	0	16
12	Brown, Elle		0-0	0-0	0-0	0	0	0	1	0	0	0	0	0	4
43	Frank, Hayley		2-7	1-3	6-6	2	5	7	3	11	0	4	0	1	30
	Team					1	2	3				1			
	Totals		15-49	2-18	15-18	11	27	38	15	47	7	20	4	7	200
1st	t - FG %: 2-8 25.0% 2n 3FG %: 0-4 0.0% FT %: 3-4 75.0%	d: 4-17 0-4 2-2	23.5% 0.0% 100.0%	3rd: 5-15 1-6 3-4	33.3% 16.7% 75.0%	4th:	4-9 1-4 7-8	2	4.4% 5.0% 7.5%	Game	15- 2- 15-	18	30.6% 11.1% B3.3%		Deadbal
															1

Officials: Cameron Inouye, Frank Steratoe, Eric Baker Technical fouls: Kentucky-None. Mizzou-None.

Score by periods	1st	2nd	3rd	4th	Total
Kentucky	11	23	13	15	62
Mizzou	7	10	14	16	47

Largest lead - UK by 21 3rd-02:28, MU-W by 5 1st-07:17.
UK led for 35:03. MU-W led for 04:30. Game was tied for 00:27

| Normal | N

Score tied - 0 times.

Notables: UK started the second quarter on a 9-0 run and put together a dominating performance in the quarter on both sides of the ball ... The Wildcats held the Tigers without a field from 9:14 in the first quarter to 6:31 in the second quarter, which is 12:43 without a field goal ... Senior guard Amanda Paschal scored a career high 18 points in the game with five rebounds and three assists. This was the first time in her career that Blair Green has led UK in rehounds.

22

KENTUCKY 66, ALABAMA 62 - FINAL

Feb. 6, 2020 • Lexington, Ky. (Memorial Coliseum)

Mode	39T% 1-2 50 FT% 2-2 1 FG% 6-14 45 S9T% 2-5 40 FFW 2-2 1 FG% 6-21 2-2 1 FG% 4-7 55 FG% 4-7 55 FG% 23-55 41 S9T% 7-19 36 FTW 9-14 64 Dead Ball Rebounds
No. Name	FO% 4-9 44 \$PT% 1-3 33 FO% 7-11 65 \$PT% 1-2 55 FO% 6-14 45 \$PT% 2-2 1 FO% 6-21 25 \$PT% 2-2 1 FO% 6-21 25 \$PT% 2-5 1 \$PT% 2-5 1
100 100	9FT% 1-3 33 FFF% 1-3 33 FFF% 1-3 33 SPT% 1-2 55 FFT% 2-2 1 FF0% 6-14 45 SPT% 2-5 44 FF0% 6-21 22 SPT% 3-9 33 FFT% 3-9 33 FF7% 2-5 44 FF0% 6-21 26 SPT% 7-19 3-9 SPT% 7-19 3-9 Dead Ball Rebounds
40 Jamme Water 7 2002 742 34	FP% 1-3 35 FG% 7-11 65 FG% 7-11 65 FFP% 2-2 1 FG% 6-14 45 FFP% 2-2 1 FG% 6-21 22 FFP% 2-2 1 FG% 6-21 25 FFP% 4-7 55 FFP% 4-7 55 FFP% 9-14 64 Dead Ball Rebounds
1 Magan Akrama	FO% 7-11 65 3PT% 12 55 FT% 22 1 FO% 6-14 45 3PT% 25 40 FT% 22 1 FO% 6-14 5-14 3PT% 39 33 FT% 4-7 55 FT% 39 36 FT% 9-14 64 Dead Ball Rebounds
2 Anther Related to 1	39T% 1-2 50 FT% 2-2 1 FG% 6-14 45 S9T% 2-5 40 FFW 2-2 1 FG% 6-21 2-2 1 FG% 4-7 55 FG% 4-7 55 FG% 23-55 41 S9T% 7-19 36 FTW 9-14 64 Dead Ball Rebounds
3 Jorden Levie G 29x7 2 9 0 0 1 2 2 2 4 0 4 5 5 5 3 0 0 0 0 4 2 4 4 6 4 5 6 6 6 6 6 6 6 6 6 6 6 6 6 6 6	FT% 2-2 1 FG% 6-14 45 3PT% 2-5 4 5PT% 2-2 1 FG% 6-21 22 3PT% 3-9 33 FT% 4-7 5FG% 23.55 41 3PT% 7-19 36 FT% 9-14 64 Dead Ball Rebound
24 De She Bengamin 1250 36 0 0 0 0 2 2 0 0 0 0 2 0 0 0 0	FG% 6-14 45 3PT% 2-5 40 FT% 2-2 1 FG% 6-21 25 FT% 3-9 35 FT% 4-7 55 FG% 23-55 41 3PT% 7-19 36 FT% 9-14 64 Dead Ball Rebounds
4 Cerra Johnson 2457 36 0 0 13 1 4 5 5 4 7 6 3 3 1 1 1 1 2 2 2 5 Anthy Kingdi 2006 1 4 0 22 2 3 5 1 4 5 1 0 1 3 1 1 1 1 2 2 5 Strate November 2006 1 3 1 3 1 2 5 Strate November 2006 1 3 1 3 1 2 5 Strate November 2006 1 3 1 3 1 2 5 Strate November 2006 1 3 1 3 1 2 5 Strate November 2006 1 3 1 3 1 2 5 Strate November 2006 1 3 1 3 1 2 5 Strate November 2006 1 3 1 3 1 2 5 Strate November 2006 1 3 1 3 1 2 5 Strate November 2006 1 3 1 3 1 2 5 Strate November 2006 1 3 1 3 1 2 5 Strate November 2006 1 3 1 3 1 2 5 Strate November 2006 1 3 1 3 1 2 5 Strate November 2006 1 3 1 3 1 2 5 Strate November 2006 1 3 1 2 5 Strate November 2006 1 3 1 3 1 2 5 Strate November 2006 1 3 1 2 Strate November 2006 1 3 1 3 Strate November 2006 1 3 1 3 Strate November 2006 1	38T% 2-5 44 FT% 2-2 1 FG% 6-21 25 SPT% 3-9 35 FT% 4-7 55 FG% 23-55 41 38T% 7-19 36 FT% 9-14 64 Dead Ball Rebounds
25 Active Notified 20 58 14 00 22 2 3 5 4 1 0 0 1 3 1 2 2 2 3 5 4 1 0 0 1 3 1 2 2 2 2 3 5 4 1 0 0 0 1 3 1 2 2 2 2 3 5 4 1 0 0 0 0 1 3 1 2 2 2 2 3 5 4 3 4 4 4 4 4 4 4 4	FT% 2.2 1 FG% 6.21 25 3PT% 3.9 35 FT% 4.7 53 FG% 23.65 41 3PT% 7.19 36 FT% 9.14 64 Dead Ball Rebounds
22 Britary Davis 1909 3-10 2-10 3-10 10 2-10 10 2-10 10 10 10 10 10 10 10	FG% 6-21 28 3PT% 3-9 35 FT% 4-7 53 FG% 23-55 41 3PT% 7-19 36 FT% 9-14 64 Dead Ball Rebounds
5 Harmén Barber 0757 11 1-1 06 0 1 1 1 0 3 0 0 0 0 0 0 0 0	3PT% 3-9 33 FT% 4-7 57 FG% 23-55 41 3PT% 7-19 36 FT% 9-14 64 Dead Ball Rebounds
11 Desiry Fice	FT% 4-7 57 FG% 23-55 41 3PT% 7-19 36 FT% 9-14 64 Dead Ball Rebounds
Totals	FG% 23-55 41 3PT% 7-19 36 FT% 9-14 64 Dead Ball Rebounds
Totals	3PT% 7-19 36 FT% 9-14 64 Dead Ball Rebounds
Controller Con	FT% 9-14 64 Dead Ball Rebounds
######################################	Dead Ball Rebounds
NO. Name	
3. Hofel McGreny F 2015 46 N 14 02 3 0 6 2 3 0 2 1 0 5 0 1 1 2 0 0 5 0 1 1 2 0 0 5 0 1 1 2 0 0 0 0 1 1 2 0 0 0 0 1 1 2 0 0 0 0	Shooting By Period FG% 4-15 26
22 Ogent Anyapulgoo	3PT% 2.7 26
1. Sabrona Harnes G 3721 5-13 4-7 0.0 1 5 5 6 1 0 1 4 4 0 0 1 1 1 0 5 2 4 5 1 2 1 2 1 2 1 2 1 2 1 2 1 2 1 2 1 2 1	FT% 44 1
12 Ammade Patchal G 33:16 2.8 11 2.2 2 1 3 2 1 6 0 1 2 0 8 2 Judác Roper G 26:51 14 1.2 7.8 1 3 4 3 7 10 5 0 0 0 3 3 1 2 1 1 1 0 0 0 3 3 1 2 1 1 3 1 1 1 0 0 0 3 3 1 2 1 1 3 1 1 0 0 0 3 3 1 2 0 0 1 3 1 0 1 0 0 0 0 3 3 1 2 0 0 0 0 0 0 0 0 0 0 0 0 0 0 0 0 0 0	
32 Jaida Roper G 2451 1-4 1-2 7-8 1 3 4 3 7 10 5 0 2 0 0 4 8 94 15 Chashy Patterson 24432 5-13 1-8 0-0 0 3 3 1 2 11 4 1 0 0 0 1 3 94 1 14 10 0 0 1 3 94 1 14 14 10 0 0 1 3 94 1 14 14 14 14 15 0 0 1 1 3 1 14 14 14 14 14 15 15 8 Biair Green 17730 3 0 1 12 0 2 0 2 2 0 1 2 3 1 1 0 0 0 0 1 3 1 14 14 14 14 14 14 14 14 15 15 8 14 14 14 14 14 14 14 14 14 14 14 14 14	3PT% 2-6 33
15 Chashy Patterson 2432 5-13 1-8 0-0 0 3 3 1 2 11 4 1 0 0 1 3 3 4 5 5 Bias Green 17330 0 0 1 2 2 2 0 1 1 2 3 1 1 0 0 0 0 5 5 Bias Green 17330 2 0 0 1 1 0 1 1 3 1 7 0 2 0 1 1 1 3 1 7 0 2 0 1 1 1 3 1 7 0 2 0 1 1 1 3 1 7 0 2 0 1 1 1 3 1 7 0 2 0 1 1 1 3 1 7 0 2 0 1 1 1 3 1 7 0 2 0 1 1 1 3 1 7 0 2 0 1 1 1 3 1 7 0 2 0 1 1 1 3 1 7 0 2 0 1 1 1 3 1 7 0 2 0 1 1 1 3 1 7 0 2 0 1 1 1 3 1 7 0 2 0 1 1 1 3 1 7 0 1 2 0 1 1 1 3 1 7 0 1 2 0 1 1 1 3 1 7 0 1 2 0 1 1 1 3 1 7 0 1 2 0 1 1 1 3 1 7 0 1 2 0 1 1 1 3 1 7 0 1 2 0 1 1 1 3 1 7 0 1 2 0 1 1 1 3 1 7 0 1 2 0 1 1 1 3 1 7 0 1 2 0 1 1 1 3 1 7 0 1 2 0 1 1 1 3 1 7 0 1 2 0 1 1 1 3 1 7 0 1 2 0 1 1 1 3 1 7 0 1 2 0 1 1 1 3 1 7 0 1 2 0 1 1 1 3 1 7 0 1 2 0 1 1 1 3 1 7 0 1 1 1 3 1 7 0 1 1 1 3 1 7 0 1 1 1 1 3 1 7 0 1 1 1 1 1 1 1 1 1 1 1 1 1 1 1 1 1	SP1% 2-6 33 FT% 1-2
5 Blair Green 17:03 0-3 0-1 2-2 0 2 2 0 1 2 3 1 1 0 0 0 0 14 Tatyana Wyatt 13:42 3-5 0-0 1-1 0 1 1 3 1 7 0 2 0 1 1 3	
14 Tatyana Wyatt 13:42 3-5 0-0 1-1 0 1 1 3 1 7 0 2 0 1 1 3	
	3PT% 1-6 16 FT% 4-4 1
	3PT% 2-4 50
	FT% 4-7 57
GMF	
	3PT% 7-23 30 FT% 13-17 76
<u></u>	FT% 13-17 76 Dead Ball Bahrundi
IIA IIK	Dead Ball Rebounds
Biggest lead 3 (1st 9:30) 10 (3rd 5:30)	
Best Scoring Run 5(2 nd 8:43) 6(4 th 9:27) Paint 28 22 1 1st 2nd 3rd 4th TOT	
Lead Changes 3 Second Change 6 9 UA 10 17 16 19 62	
Times Tied 4 Fast Breaks 4 11	
Time with Lead 06:18 31:15 Bench 30 20 UK 14 17 17 18 66	

<u> LIVESTATS</u>

Notables: The Wildcats had 18 assists in the game, which was a season high for assists in an SEC game ... The Wildcats only committed six turnovers in the game, which tied a season-low ... UK had seven blocks in the game, which tied a season-high in blocks and was the most in an SEC game for UK this season ... Kentucky has now won nine straight games against Alabama ... Ogechi Anyagaligbo scored first for UK for the first time this season.

51

KENTUCKY 62, FLORIDA 70 - FINAL

Feb. 2, 2020 • Lexington, Ky. (Memorial Coliseum)

									ia at												Game Di	aration: dance: 5
NC	44								morial Wom				gton								-20000	
							2	u rsl-25	y wom	ens b	sanke	iosii					Offic	iata: Ti	na Nac	pier. Luis C	Jonzalez.	Dawn M
Florid	fa - 70		Re	cord: 12	2-10 (3-	6)																
				FG	3P	FT	Re	bou	nds	For	ıls	ΤP	AS	то	ST	Blo	cks	+/-	Г	Shooti	ng By P	eriod
	Name		Min	M-A	M-A	M-A			TOT		FD			10		BS	BA		1 st	FG%	4-11	36.4
	Zada Williams	F		5-6	0-0	2-5	5	7	12	3	4	12	0	1	3	1	0	21	ı	зрт%	0.4	0.0
	Kiara Smith	G		2-5	0-0	4-6	3	3	6	3	7	8	5	5	0	0	0	5		FT%	1-2	50
	Lavender Brigg			7-20	3-7	1-3	4	9	13	1	5	18	6	7	0	0	0	10	2 ^{nc}	FG%	2-14	14.3
	Kristina Moore			0-1	0-1	3-4	0	2	2	2	2	3	1	1	0	0	0	7		зрт%	1-5	20.0
	Nina Rickards	G		4-8	2-3	2-2	1	1	2	3	1	12	3	3	0	1	0			FT%	5-8	62.5
	Faith Dut		11:09	0-1	0-0	0-0		0		2	0	0	0	0	0	0	1	-13	3 rd	FG%	8-13	61.5
	Emanuely de 0	Diverra		1-3		4-6	1		4			6	1	1		0		8		3PT%	3-5	60.0
	Ariel Johnson		11:23	0-1 3-7	0-1 3-7	2-4	0	0	0	4	3	9	1	1	0	0	0	0		FT%	5-7	71.4
	Brylee Bartran	1	17:34	3-7	3-7	0-0		2		2	0		0	2	0	0	0	0	4th	FG%	8-14	57.1
Tean				_	_		2	1	3			0			_	_				3PT%	4-6	66.7
Total	is			22-52	8-20	18-30	17	28	45	22	27	70	17	24	3	2	1	8		FT%	7-13	53.8
												Tecl	hnic	al Fo	uls:	Coa	ch 1 ^s	1:22	GN	FG%	22-52	42.3
																				3PT%	8-20	40.0
																				FT%	18-30	60.0
																					all Rebox	
Kentu	icky - 62		Re	cord: 17			_								_				_			
				FG	3P	FT		bou		Fo		TP	AS	то	ST		icks	4/-		Shooti	ng By P	eriod
NO.	Name		Min	FG M-A	3P M-A	FT M-A	OR	DR	тот	PF	FD		-		-	BS	ВА		1 st	Shootii	ng By P	eriod 33.3
NO.	Name Tatyana Wyatt		Min 14:20	FG M-A 0-4	3P M-A 0-2	FT M-A 1-2	OR O	DR 1	TOT	PF 5	FD 2	1	0	0	0	0	BA 1	-6	1 st	Shootii FG% 3PT%	5-15 0-4	33.3 0.0
NO. 14 1	Name Tatyana Wyatt Sabrina Hainer	s G	Min 14:20 18:02	FG M-A 0-4 2-6	3P M-A 0-2 0-1	FT M-A 1-2 1-2	0 3	DR 1	1 4	5 5	FD 2 2	1 5	0	0	0	0	1 1	-6 -6	ľ	Shootii FG% 3PT% FT%	5-15 0-4 7-10	33.3 0.0 70
NO. 14 1 5	Name Tatyana Wyatt Sabrina Haines Blair Green	s G	Min 14:20 18:02 20:39	FG M-A 0-4 2-6 0-6	3P M-A 0-2 0-1 0-3	FT M-A 1-2 1-2 0-0	0 3 1	DR 1 1	1 4 2	5 5 3	2 2 0	1 5 0	0 2 0	0 2 1	0 0	0 0 0	1 1 0	-6 -6 1	ľ	Shootii FG% 3PT% FT%	5-15 0-4 7-10 5-13	33.3 0.0 70 38.5
NO. 14 1 5 12	Name Tatyana Wyatt Sabrina Haines Blair Green Amanda Pasci	s G G hal G	Min 14:20 18:02 20:39 34:20	FG M-A 0-4 2-6 0-6 1-2	3P M-A 0-2 0-1 0-3 0-0	FT M-A 1-2 1-2 0-0 2-5	0 3 1 2	1 1 1 1 6	1 4 2 8	5 5 3	2 2 0 4	1 5 0 4	0 2 0 2	0 2 1 2	0 0 3	0 0 0 0	1 1 0 0	-6 -6 1 -1	ľ	Shootii FG% 3PT% FT% FG% 3PT%	5-15 0-4 7-10 5-13 1-3	33.3 0.0 70 38.5 33.3
NO. 14 1 5 12 32	Name Tatyana Wyatt Sabrina Haines Blair Green Amanda Pasci Jaida Roper	s G G hal G	Min 14:20 18:02 20:39 34:20 36:05	FG M-A 0-4 2-6 0-6 1-2 5-13	3P M-A 0-2 0-1 0-3 0-0 1-3	FT M-A 1-2 1-2 0-0 2-5 4-8	0 3 1 2	1 1 1 1 6 4	1 4 2 8 5	5 5 3 3	2 2 0 4 9	1 5 0 4 15	0 2 0 2	0 2 1 2	0 0 0 3 1	0 0 0 0 0	1 1 0 0	-6 -6 1 -1	200	Shootii FG% 3PT% FT% FG% 3PT% FT%	5-15 0-4 7-10 5-13 1-3	33.3 0.0 70 38.5 33.3 33.3
NO. 14 1 5 12 32 3	Name Tatyana Wyatt Sabrina Hainer Blair Green Amanda Pasci Jaida Roper KeKe McKinne	s G G hal G	Min 14:20 18:02 20:39 34:20 36:05 24:14	FG M-A 0-4 2-6 0-6 1-2 5-13 3-5	3P M-A 0-2 0-1 0-3 0-0 1-3 1-3	FT M-A 1-2 1-2 0-0 2-5 4-8 1-2	0 3 1 2 1 3	DR 1 1 1 6 4 1	1 4 2 8 5 4	5 5 3 3 1 4	2 2 0 4 9	1 5 0 4 15 8	0 2 0 2 1	0 2 1 2 1 3	0 0 0 3 1	0 0 0 0 0	1 1 0 0 0 0 0 0	-6 -6 1 -1 -7	200	Shootin FG% 3PT% FT% FG% 3PT% FT%	5-15 0-4 7-10 5-13 1-3 1-3 7-14	33.3 0.0 70 38.5 33.3 33.3
NO. 14 1 5 12 32 3 15	Name Tatyana Wyatt Sabrina Hainer Blair Green Amanda Pasci Jaida Roper KeKe McKinne Chasity Patter	s G G hal G ey son	Min 14:20 18:02 20:39 34:20 36:05 24:14 29:02	FG M-A 0-4 2-6 0-6 1-2 5-13 3-5 9-19	3P M-A 0-2 0-1 0-3 0-0 1-3 1-3 1-7	FT M-A 1-2 1-2 0-0 2-5 4-8 1-2 6-8	0R 0 3 1 2 1 3 0	DR 1 1 1 6 4 1 0	1 4 2 8 5 4 0	5 5 3 3 1 4	2 2 0 4 9 1	1 5 0 4 15 8 25	0 2 0 2 1 1	0 2 1 2 1 3 3	0 0 0 3 1 1 4	0 0 0 0 0 1	1 1 0 0 0 0	-6 -6 1 -1 -7 -8	200	Shootii FG% 3PT% FG% 3PT% FT% FG% 3PT%	5-15 0-4 7-10 5-13 1-3 1-3 7-14 1-6	33.3 0.0 70 38.5 33.3 33.3 50.0
NO. 14 1 5 12 32 3 15 21	Name Tatyana Wyatt Sabrina Hainer Blair Green Amanda Pasci Jaida Roper KeKe McKinne Chasity Patter Ogechi Anyag	s G G hal G ey son	Min 14:20 18:02 20:39 34:20 36:05 24:14 29:02 19:19	FG M-A 0-4 2-6 0-6 1-2 5-13 3-5 9-19 2-2	3P M-A 0-2 0-1 0-3 0-0 1-3 1-3 1-7 0-0	FT M-A 1-2 1-2 0-0 2-5 4-8 1-2 6-8 0-0	0R 0 3 1 2 1 3 0	DR 1 1 1 6 4 1 0	1 4 2 8 5 4 0	5 5 3 3 1 4 4	2 2 0 4 9 1 3	1 5 0 4 15 8 25 4	0 2 0 2 1 1 2 0	0 2 1 2 1 3 3	0 0 0 3 1 1 4	0 0 0 0 0 1 0	1 1 0 0 0 0 0	-6 -6 1 -1 -7 -8 -7	2 ^{nc}	Shootii FG% 3PT% FG% 3PT% FT% FG% 3PT% FG%	5-15 0-4 7-10 5-13 1-3 1-3 7-14 1-6 2-4	33.3 0.0 70 38.5 33.3 33.3 50.0 16.7
NO. 14 1 5 12 32 3 15 21 44	Name Tatyana Wyatt Sabrina Hainer Blair Green Amanda Pascl Jaida Roper KeKe McKinne Chasity Patten Ogechi Anyag Nae Nae Cole	s G G hal G ey son	Min 14:20 18:02 20:39 34:20 36:05 24:14 29:02 19:19 01:20	FG M-A 0-4 2-6 0-6 1-2 5-13 3-5 9-19 2-2 0-0	3P M-A 0-2 0-1 0-3 0-0 1-3 1-3 1-7 0-0 0-0	FT M-A 1-2 1-2 0-0 2-5 4-8 1-2 6-8 0-0 0-0	0R 0 3 1 2 1 3 0 0	1 1 1 6 4 1 0 1	1 4 2 8 5 4 0 1 0	5 5 3 1 4 4 1	2 2 0 4 9 1 3 0	1 5 0 4 15 8 25 4	0 2 0 2 1 1 2 0	0 2 1 2 1 3 3 2 0	0 0 0 3 1 1 4 0	0 0 0 0 0 1 0 0	1 1 0 0 0 0 0 0	-6 -6 1 -1 -7 -8 -7 -2 0	2 ^{nc}	Shooti FG% 3PT% FG% 3PT% FT% FG% 3PT% FG% 3PT% FG%	ng By Pr 5-15 0-4 7-10 5-13 1-3 1-3 7-14 1-6 2-4 5-16	33.3 0.0 70 38.5 33.3 33.3 50.0 16.7 50
NO. 14 1 5 12 32 3 15 21 44 34	Name Tatyana Wyatt Sabrina Haine: Blair Green Amanda Pasci Jaida Roper KeKe McKinne Chasity Patten Ogechi Anyag: Nae Nae Cole Emma King	s G G hal G ey son	Min 14:20 18:02 20:39 34:20 36:05 24:14 29:02 19:19	FG M-A 0-4 2-6 0-6 1-2 5-13 3-5 9-19 2-2	3P M-A 0-2 0-1 0-3 0-0 1-3 1-3 1-7 0-0	FT M-A 1-2 1-2 0-0 2-5 4-8 1-2 6-8 0-0	0R 0 3 1 2 1 3 0 0	1 1 1 6 4 1 0 1 0	1 4 2 8 5 4 0 1 0	5 5 3 3 1 4 4	2 2 0 4 9 1 3	1 5 0 4 15 8 25 4 0	0 2 0 2 1 1 2 0	0 2 1 2 1 3 3 2 0	0 0 0 3 1 1 4	0 0 0 0 0 1 0	1 1 0 0 0 0 0	-6 -6 1 -1 -7 -8 -7	2 ^{nc}	Shootii FG% 3PT% FG% 3PT% FG% 3PT% FG% 3PT% FG% 3PT%	ng By Pr 5-15 0-4 7-10 5-13 1-3 1-3 7-14 1-6 2-4 5-16 1-7	33.3 0.0 70 38.5 33.3 33.3 50.0 16.7 50 31.3
NO. 14 1 5 12 32 3 15 21 44 34 Tean	Name Tatyana Wyatt Sabrina Haines Blair Green Amanda Pasci Jaida Roper KeKe McKinne Chasity Patter Ogechi Anyag Nae Nae Cole Emma King	s G G hal G ey son	Min 14:20 18:02 20:39 34:20 36:05 24:14 29:02 19:19 01:20	FG M-A 0-4 2-6 0-6 1-2 5-13 3-5 9-19 2-2 0-0 0-1	3P M-A 0-2 0-1 0-3 0-0 1-3 1-3 1-7 0-0 0-0 0-1	FT M-A 1-2 1-2 0-0 2-5 4-8 1-2 6-8 0-0 0-0	0 3 1 2 1 3 0 0 0 0	1 1 1 6 4 1 0 1 0 0	1 4 2 8 5 4 0 1 0 0 2	5 5 3 3 1 4 4 1 1	2 2 0 4 9 1 3 0 0	1 5 0 4 15 8 25 4 0	0 2 0 2 1 1 2 0 0	0 2 1 2 1 3 3 2 0 0	0 0 0 3 1 1 4 0 0	0 0 0 0 0 1 0 0	8A 1 1 0 0 0 0 0 0 0	-6 -6 1 -1 -7 -8 -7 -2 0 -4	2 ^{nc} 3 rd	Shootii FG% 3PT% FT% 1FG% 3PT% FG% 3PT% FT% FG% 3PT% FG% 3PT% FG%	7-10 5-13 1-3 1-3 7-14 1-6 2-4 5-16 1-7 5-10	33.3 0.0 70 38.5 33.3 33.3 50.0 16.7 50 31.3 14.3
NO. 14 1 5 12 32 3 15 21 44 34	Name Tatyana Wyatt Sabrina Haines Blair Green Amanda Pasci Jaida Roper KeKe McKinne Chasity Patter Ogechi Anyag Nae Nae Cole Emma King	s G G hal G ey son	Min 14:20 18:02 20:39 34:20 36:05 24:14 29:02 19:19 01:20	FG M-A 0-4 2-6 0-6 1-2 5-13 3-5 9-19 2-2 0-0	3P M-A 0-2 0-1 0-3 0-0 1-3 1-3 1-7 0-0 0-0	FT M-A 1-2 1-2 0-0 2-5 4-8 1-2 6-8 0-0 0-0	0R 0 3 1 2 1 3 0 0	1 1 1 6 4 1 0 1 0 0	1 4 2 8 5 4 0 1 0	5 5 3 3 1 4 4 1 1	2 2 0 4 9 1 3 0	1 5 0 4 15 8 25 4 0	0 2 0 2 1 1 2 0 0	0 2 1 2 1 3 3 2 0 0	0 0 0 3 1 1 4 0 0	0 0 0 0 0 0 1 0 0 0	BA 1 1 0 0 0 0 0 0 0 0 0 0 0 0 0 0 0 0 0	-6 -6 1 -1 -7 -8 -7 -2 0 -4	2 ^{nc} 3 rd	Shootii FG% 3PT% FG% 3PT% FG% 3PT% FG% 3PT% FG% 3PT% FG%	7-10 5-13 1-3 7-14 1-6 2-4 5-16 1-7 5-10 22-58	33.3 0.0 70 38.5 33.3 50.0 16.7 50 31.3 14.3 50 37.5
NO. 14 1 5 12 32 3 15 21 44 34 Tean	Name Tatyana Wyatt Sabrina Haines Blair Green Amanda Pasci Jaida Roper KeKe McKinne Chasity Patter Ogechi Anyag Nae Nae Cole Emma King	s G G hal G ey son	Min 14:20 18:02 20:39 34:20 36:05 24:14 29:02 19:19 01:20	FG M-A 0-4 2-6 0-6 1-2 5-13 3-5 9-19 2-2 0-0 0-1	3P M-A 0-2 0-1 0-3 0-0 1-3 1-3 1-7 0-0 0-0 0-1	FT M-A 1-2 1-2 0-0 2-5 4-8 1-2 6-8 0-0 0-0	0 3 1 2 1 3 0 0 0 0	1 1 1 6 4 1 0 1 0 0	1 4 2 8 5 4 0 1 0 0 2	5 5 3 3 1 4 4 1 1	2 2 0 4 9 1 3 0 0	1 5 0 4 15 8 25 4 0	0 2 0 2 1 1 2 0 0	0 2 1 2 1 3 3 2 0 0	0 0 0 3 1 1 4 0 0	0 0 0 0 0 0 1 0 0 0	BA 1 1 0 0 0 0 0 0 0 0 0 0 0 0 0 0 0 0 0	-6 -6 1 -1 -7 -8 -7 -2 0 -4	2 ^{nc} 3 rd	Shootil FG% 3PT% FG% 3PT% FG% 3PT% FG% 3PT% FG% 3PT% FG% 3PT%	5-15 0-4 7-10 5-13 1-3 1-3 7-14 1-6 2-4 5-16 1-7 5-10 22-58 3-20	33.3 0.0 70 38.5 33.3 33.3 50.0 16.7 50 31.3 14.3 50 37.9
NO. 14 1 5 12 32 3 15 21 44 34 Tean	Name Tatyana Wyatt Sabrina Haines Blair Green Amanda Pasci Jaida Roper KeKe McKinne Chasity Patter Ogechi Anyag Nae Nae Cole Emma King	s G G hal G ey son	Min 14:20 18:02 20:39 34:20 36:05 24:14 29:02 19:19 01:20	FG M-A 0-4 2-6 0-6 1-2 5-13 3-5 9-19 2-2 0-0 0-1	3P M-A 0-2 0-1 0-3 0-0 1-3 1-3 1-7 0-0 0-0 0-1	FT M-A 1-2 1-2 0-0 2-5 4-8 1-2 6-8 0-0 0-0	0 3 1 2 1 3 0 0 0 0	1 1 1 6 4 1 0 1 0 0	1 4 2 8 5 4 0 1 0 0 2	5 5 3 3 1 4 4 1 1	2 2 0 4 9 1 3 0 0	1 5 0 4 15 8 25 4 0	0 2 0 2 1 1 2 0 0	0 2 1 2 1 3 3 2 0 0	0 0 0 3 1 1 4 0 0	0 0 0 0 0 0 1 0 0 0	BA 1 1 0 0 0 0 0 0 0 0 0 0 0 0 0 0 0 0 0	-6 -6 1 -1 -7 -8 -7 -2 0 -4	2 ^{nc} 3 rd	Shootings Shooti	5-15 0-4 7-10 5-13 1-3 1-3 7-14 1-6 2-4 5-16 1-7 5-10 22-58 3-20 15-27	33.3 0.0 70 38.5 33.3 50.0 16.7 50 31.3 14.3 50 37.9 15.0
NO. 14 1 5 12 32 3 15 21 44 34 Tean	Name Tatyana Wyatt Sabrina Haines Blair Green Amanda Pasci Jaida Roper KeKe McKinne Chasity Patter Ogechi Anyag Nae Nae Cole Emma King	s G G hal G G ey son aligbo	Min 14:20 18:02 20:39 34:20 36:05 24:14 29:02 19:19 01:20 02:39	FG M-A 0-4 2-6 0-6 1-2 5-13 3-5 9-19 2-2 0-0 0-1	3P M-A 0-2 0-1 0-3 0-0 1-3 1-7 0-0 0-0 0-1	FT M-A 1-2 1-2 0-0 2-5 4-8 1-2 6-8 0-0 0-0 0-0	0 3 1 2 1 3 0 0 0 0	DR 1 1 1 6 4 1 0 0 0 0 15	1 4 2 8 5 4 0 1 0 0 2 27	5 5 3 3 1 4 4 1 1 0	2 2 0 4 9 1 3 0 0	1 5 0 4 15 8 25 4 0	0 2 0 2 1 1 2 0 0	0 2 1 2 1 3 3 2 0 0	0 0 0 3 1 1 4 0 0	0 0 0 0 0 0 1 0 0 0	BA 1 1 0 0 0 0 0 0 0 0 0 0 0 0 0 0 0 0 0	-6 -6 1 -1 -7 -8 -7 -2 0 -4	2 ^{nc} 3 rd	Shootings Shooti	5-15 0-4 7-10 5-13 1-3 1-3 7-14 1-6 2-4 5-16 1-7 5-10 22-58 3-20	33.3 0.0 70 38.5 33.3 50.0 16.7 50 31.3 14.3 50 37.9 15.0
NO. 14 1 5 12 32 3 15 21 44 34 Team	Name Tatyana Wyatt Sabrina Hainer Blair Green Amanda Pasci Jaida Roper KeKe McKinne Chasity Patter Ogechi Anyag Nae Nae Cole Emma King n	s G G hal G G S S S S S S S S S S S S S S S S S S	Min 14:20 18:02 20:39 34:20 36:05 24:14 29:02 19:19 01:20 02:39	FG M-A 0-4 2-6 0-6 1-2 5-13 3-5 9-19 2-2 0-0 0-1	3P M-A 0-2 0-1 0-3 0-0 1-3 1-7 0-0 0-0 0-1 3-20	FT M-A 1-2 1-2 0-0 2-5 4-8 1-2 6-8 0-0 0-0 0-0	0 3 1 2 1 3 0 0 0 0	DR 1 1 1 6 4 1 0 0 0 0 15	1 4 2 8 5 4 0 1 0 0 2 27	PF 5 5 3 3 1 4 4 1 1 0 27	2 2 2 0 4 9 1 3 0 0 0 0	1 5 0 4 15 8 25 4 0 0 0 62	0 2 0 2 1 1 2 0 0 0	0 2 1 2 1 3 3 2 0 0 0	0 0 0 3 1 1 4 0 0 0	85 0 0 0 0 0 0 0 0 0 0 0 0 0 0 0 0 0 0 0	BA 1 1 0 0 0 0 0 0 0 0 0	-6 -6 1 -1 -7 -8 -7 -2 0 -4	2 ^{nc} 3 rd	Shootings Shooti	5-15 0-4 7-10 5-13 1-3 1-3 7-14 1-6 2-4 5-16 1-7 5-10 22-58 3-20 15-27	33.3 0.0 70 38.5 33.3 50.0 16.7 50 31.3 14.3 50 37.9 15.0
NO. 14 1 5 12 32 3 15 21 44 34 Team	Name Tatyana Wyati Sabrina Hainer Blair Green Amanda Pasci Jaida Roper KeKe McKinne Chasity Patter Ogechi Anyag Nae Nae Cole Emma King n Is	s G G hal G S S S S S S S S S S S S S S S S S S S	Min 14:20 18:02 20:39 34:20 36:05 24:14 29:02 19:19 01:20 02:39	FG M-A 0-4 2-6 0-6 1-2 5-13 3-5 9-19 2-2 0-0 0-1 22-58	3P M-A 0-2 0-1 0-3 0-0 1-3 1-7 0-0 0-0 0-1 3-20	FT M-A 1-2 1-2 0-0 2-5 4-8 1-2 6-8 0-0 0-0 0-0	0 3 1 2 1 3 0 0 0 0	DR 1 1 1 6 4 1 0 0 0 0 15 15 UF	1 4 2 8 5 4 0 1 0 0 2 27	5 5 3 3 1 4 4 1 1 0 27 K 5	2 2 2 0 4 9 1 3 0 0 0 0	1 5 0 4 15 8 25 4 0 0 0 62	0 2 0 2 1 1 2 0 0 0	0 2 1 2 1 3 3 2 0 0 0	0 0 0 3 1 1 4 0 0 0	85 0 0 0 0 0 0 0 0 0 0 0 0 0 0 0 0 0 0 0	BA 1 1 0 0 0 0 0 0 0 0 0	-6 -6 1 -1 -7 -8 -7 -2 0 -4	2 ^{nc} 3 rd	Shootings Shooti	5-15 0-4 7-10 5-13 1-3 1-3 7-14 1-6 2-4 5-16 1-7 5-10 22-58 3-20 15-27	33.2 0.0 77 38.5 33.2 33.2 50.0 16.1 14.3 37.9 15.0 55.6
NO. 14 1 5 12 32 3 15 21 44 34 Team Total	Name Tatyana Wyatt Sabina Haines Blair Green Amanda Pasci Jaida Roper Kerke McKinn Chasily Patter Ogechi Anyag Nae Nae Cole Emma King Is	thal G c by son asigbo UF 12 (4 th 0.59) 9(2 rd 2:13)	Min 14:20 18:02 20:39 34:20 36:05 24:14 29:02 19:19 01:20 02:39 UK 14 (2 nd 10(2 nd	FG M-A 0-4 2-6 0-6 1-2 5-13 3-5 9-19 2-2 0-0 0-1 22-58	3P M-A 0-2 0-1 0-3 0-0 1-3 1-7 0-0 0-0 0-1 3-20 Point: Turno	FT M-A 1-2 1-2 0-0 2-5 4-8 1-2 6-8 0-0 0-0 0-0 15-27	0 3 1 2 1 3 0 0 0 0 2 12	DR 1 1 1 6 4 1 0 0 0 15 15 UF 16 26	1 4 2 8 5 4 0 0 1 0 0 2 27	5 5 3 3 1 4 4 4 1 1 0 27 K 5 4	2 2 2 0 4 9 1 3 0 0 0 0	1 5 0 4 15 8 25 4 0 0 0 62	0 2 0 2 1 1 2 0 0 0	0 2 1 2 1 3 3 2 0 0 0	0 0 0 3 1 1 4 0 0 0	0 0 0 0 0 1 0 0 0 0 0 0 0 0 0 0 0 0 0 0	8A 1 1 0 0 0 0 0 0 0 0 0 0 0 0 0 0 0 0 0 0	-6 -6 1 -1 -7 -8 -7 -2 0 -4	2 ^{nc} 3 rd	Shootings Shooti	5-15 0-4 7-10 5-13 1-3 1-3 7-14 1-6 2-4 5-16 1-7 5-10 22-58 3-20 15-27	33.3 0.0 70 38.5 33.3 50.0 16.7 50 31.3 14.3 50 37.9 15.0
NO. 14 1 5 12 32 3 15 21 44 34 Team Total Biggs Best Lead	Name Tatyana Wyati Sabrina Hainer Blair Green Amanda Pasci Jaida Roper KeKe McKinne Chasity Patter Ogechi Anyag Nae Nae Cole Emma King n Is	s G G hal G S S S S S S S S S S S S S S S S S S S	Min 14:20 18:02 20:39 34:20 36:05 24:14 29:02 19:19 01:20 02:39	FG M-A 0-4 2-6 0-6 1-2 5-13 3-5 9-19 2-2 0-0 0-1 22-58	3P M-A 0-2 0-1 0-3 0-0 1-3 1-7 0-0 0-1 3-20 Points Turno Paint Second	FT M-A 1-2 1-2 0-0 2-5 4-8 1-2 6-8 0-0 0-0 0-0	0 3 1 2 1 3 0 0 0 0 2 12	DR 1 1 1 6 4 1 0 0 0 0 15 15 UF	1 4 2 8 5 4 0 1 0 0 2 27	5 5 3 3 1 4 4 4 1 1 0 27 K 5 4 4 4	Per Per	1 5 0 4 15 8 25 4 0 0 0 62 iod	0 2 0 2 1 1 1 2 0 0 0 0	0 2 1 2 1 3 3 2 0 0 0 14 echn	0 0 0 3 1 1 4 0 0 0 0 ical	0 0 0 0 0 1 0 0 0 0 0 0 0 0 0 0 0 0 0 0	8A 1 1 0 0 0 0 0 0 0 0 0 0 0 0 0 0 0 0 0 0	-6 -6 1 -1 -7 -8 -7 -2 0 -4	2 ^{nc} 3 rd	Shootings Shooti	5-15 0-4 7-10 5-13 1-3 1-3 7-14 1-6 2-4 5-16 1-7 5-10 22-58 3-20 15-27	33.3 0.0 70 38.5 33.3 50.0 16.7 50 31.3 14.3 50 37.9 15.0

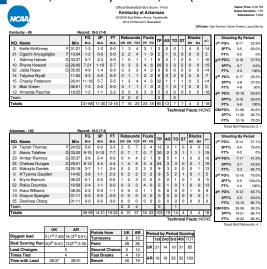
ET LIVESTATS

Notables: Kentucky started the fourth quarter on a 5-0 run and got its lead to eight at 51-43 with 7:31 to play but Florida finished the game on a 27-11 run to secure the win ... The Wildcats scored 25 points off Florida turnovers and have scored 20 or more points off turnovers in 17 games this season ... Junior guard Chasity Patterson scored a career-high 25 points ... UK's three 3PFG made was its fewest all season.

23

KENTUCKY 85, ARKANSAS 103 - FINAL

Feb. 9, 2020 • Fayetteville, Ark. (Bud Walton Arena)





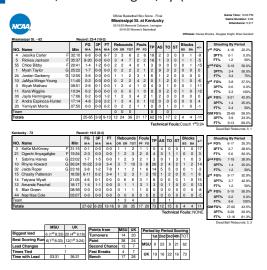
Notables: Arkansas went 14-of-21 from 3 in the game, which was the most 3s UK has allowed in a game this season ... UK went 11-of-30 from 3 in the game marking the 11th time this season that the Wildcats have hit 10 or more 3s ... Arkansas scored 103 points in the game, which is the most points UK has allowed in a game this season ... Junior guard Chasity Patterson scored a career-best 32 points in the game.



24

KENTUCKY 73, MISSISSIPPI STATE 62 - FINAL

Feb. 16, 2020 • Lexington, Ky. (Memorial Coliseum)



25

KENTUCKY 94, OLE MISS 52 - FINAL

Feb. 20, 2020 • Oxford, Miss. (Pavilion at Ole Miss)

						O		Bask													Game Du	marian.
								ntuc														lance: 1
NC	44					02/20/		e Pavi 19-20					d, Ma	8.								
							20	19-20	wome	mst	usske	Eugli					Hicial	s: Mich	nel Mo	Connett L	aura Morr	n. Billy :
Centu	icky - 94		Re	cord: 2	0-5 (9-4																	,
	,			FG	3P	FT	R	bou	nds	Fo	uls					RI	ocks		г	Shootin	na By Pi	eriod
NO.	Name		Min	M-A	M-A	M-A		DR			FD	TP	AS	то	ST	BS	BA	4 5-	, 10	FG%	7-19	36.8
	KeKe McKinn	ev F		1-3	1-1	0-0	3	3	6	2	0	3	2	0	0	0	0	28	ľ	3PT%	26	33 :
	Ogechi Anyag			2.3	0-0	0-0	2	4	6	2	0	4	1	0	1	0	0	25		FT%	2-2	100
	Sabrina Haine		23:50	5-11	3-6	2.2	1	3	4	2	2	15	2	1	1	0	0	23	20	FG%	7:16	43.8
	Rhyne Howar		24:46	8-11	1-2	4-4	1	6	7	2	5	21	0	3	5	1	0	25	1	3PT%	2-5	40.0
32	Jaida Roper	G	23:57	3-8	0-2	4-4	0	2	2	1	6	10	6	1	2	0	1	27		FT%	2-2	100
	Tatvana Wyat	t	15:08	4-7	1-1	0-0	1	0	1	2	0	9	0	1	0	1	0	12	-25	FG%	10-16	R2 F
5	Blair Green		19:25	4-5	2-2	0-0	0	2	2	2	0	10	0	1	1	0	0	19	3	3PT%	4-7	57.1
12	Amanda Pasc	:hal	23:01	3-5	1-2	0-0	0	3	3	1	0	7	6	0	1	0	0	28		FT%	7.8	87.5
15	Chasity Patter	rson	17:20	5-12	2-6	3-4	1	2	3	2	3	15	5	1	0	1	0	17	. 11	FG%	11-18	61.1
34	Emma King		09:40	0-4	0-1	0-0	0	0	0	3	0	0	1	0	1	0	2	6	•	3PT%	3.5	60.0
Team	m						4	2	6	r		0	t	0				•		3P1% FT%	2-2	100
Total				35-69	11-23	13-14	13	27	40	10	16	94	23	8	12	3	3	42	٠.	FG%	35.69	50.7
i Otta				00.00	11.20	10 14	110		40	10			-					3:33	GA	3PT%	11-23	47.8
											- 1	ech	nica	Fou	ils:H	taine	s 2"	3:33		FT%	13-14	92.9
																				Dead	Ball Rebo	ounds
Jie Mi	liss - 52		He		-19 (0-1																	
										-					_	-						
			l	FG	3P	FT		ooun		For		TP	AS	то	ST		cks	+/-			ng By Pi	
	Name		Min	M-A	M-A	M-A	OR	DR 1	тот	PF	FD			-	-	BS	ВА		1 31	FG%	4-9	44.4
32	Iyanla Kitchen		21:52	M-A 2-3	M-A 0-0	M-A 0-0	OR 0	DR 1	2	2	FD O	4	0	1	0	2	BA 0	-23	1 25	FG% 3PT%	4-9 2-6	44.4 33.3
32 2	Iyanla Kitchen Mimi Reid	G	21:52	M-A 2-3 4-10	M-A 0-0 0-1	M-A 0-0 4-4	0 0	DR 1	2 2	2 4	FD 0 4	4	0	1 7	0	2	BA 0 1	-23 -43	Ľ	FG% 3PT% FT%	4-9 2-6 0-2	44.4 33.3
32 2 20	Iyanla Kitchen Mimi Reid Jayla Alexand	der G	21:52 38:46 33:07	M-A 2-3 4-10 2-9	M-A 0-0 0-1 1-2	M-A 0-0 4-4 7-8	0 0 0	2 2 1	2 2 1	2 4 0	0 4 7	4 12 12	0 4 3	1 7 0	0 0 1	2 0 0	0 1	-23 -43 -35	Ľ	FG% 3PT% FT%	4-9 2-6 0-2 3-12	44.4 33.3 0 25.0
32 2 20 21	Iyanla Kitchen Mimi Reid Jayla Alexand Taylor Smith	G der G	21:52 38:46 33:07 39:32	M-A 2-3 4-10 2-9 1-6	M-A 0-0 0-1 1-2 0-2	M-A 0-0 4-4 7-8 4-6	0 0 0 0	2 2 1 8	2 2 1 8	2 4 0 4	0 4 7 4	4 12 12 6	0 4 3 1	1 7 0 4	0 0 1 0	2 0 0 0	0 1 1 0	-23 -43 -35 -40	Ľ	FG% 3PT% FT% FG% 3PT%	4-9 2-6 0-2 3-12 0-1	44.4 33.3 0 25.0
32 2 20 21 31	Iyanla Kitchen Mimi Reid Jayla Alexand Taylor Smith Deja Cage	der G	21:52 38:46 33:07 39:32 23:01	M-A 2-3 4-10 2-9 1-6 4-11	M-A 0-0 0-1 1-2 0-2 3-6	M-A 0-0 4-4 7-8 4-6 0-0	0 0 0 0 0	2 2 1 8 2	2 2 1 8 2	2 4 0 4 3	0 4 7 4 0	4 12 12 6 11	0 4 3 1	1 7 0 4 5	0 0 1 0	2 0 0 0	0 1 1 0 0	-23 -43 -35 -40 -24	2 th	FG% 3PT% FT% FG% 3PT% FT%	4-9 2-6 0-2 3-12 0-1 2-2	44.4 33.3 0 25.0 0.0 100
32 2 20 21 31 13	Iyanla Kitchen Mimi Reid Jayla Alexand Taylor Smith Deja Cage Dominique Ba	der G	21:52 38:46 33:07 39:32 23:01 18:08	M-A 2-3 4-10 2-9 1-6 4-11 1-5	M-A 0-0 0-1 1-2 0-2 3-6 0-0	M-A 0-0 4-4 7-8 4-6 0-0 3-4	0 0 0 0 0 0 4	2 2 1 8 2 2	2 2 1 8 2 6	2 4 0 4 3 4	0 4 7 4 0 2	4 12 12 6 11 5	0 4 3 1 1	1 7 0 4 5	0 0 1 0 0 2	2 0 0 0 0 1	BA 0 1 1 0 0 0 0	-23 -43 -35 -40 -24 -19	Ľ	FG% 3PT% FT% FG% 3PT% FT%	4-9 2-6 0-2 3-12 0-1 2-2 4-13	44.4 33.3 0 25.0 100 30.8
32 2 20 21 31 13 44	Iyanla Kitchen Mimi Reid Jayla Alexand Taylor Smith Deja Cage Dominique Ba Torri Lewis	der G G G unks	21:52 38:46 33:07 39:32 23:01 18:08 12:25	M-A 2-3 4-10 2-9 1-6 4-11 1-5 0-1	M-A 0-0 0-1 1-2 0-2 3-6 0-0 0-1	M-A 0-0 4-4 7-8 4-6 0-0 3-4 0-0	0 0 0 0 0 0 4 0	2 2 1 8 2 2 0	2 2 1 8 2 6 0	2 4 0 4 3 4 0	0 4 7 4 0 2	4 12 12 6 11 5	0 4 3 1 1 0	1 7 0 4 5 3	0 0 1 0 0 2	2 0 0 0 0 1	BA 0 1 1 0 0 0 0 0 0	-23 -43 -35 -40 -24 -19	2 th	FG% FT% FG% 3PT% FT% FG% 3PT%	4-9 2-6 0-2 3-12 0-1 2-2 4-13 1-2	44.4 33.3 0 25.0 0.0 100 30.8 50.0
32 2 20 21 31 13 44 11	Iyanla Kitchen Mimi Reid Jayla Alexand Taylor Smith Deja Cage Dominique Ba Torri Lewis Tootie Rankin	der G G G unks	21:52 38:46 33:07 39:32 23:01 18:08	M-A 2-3 4-10 2-9 1-6 4-11 1-5	M-A 0-0 0-1 1-2 0-2 3-6 0-0	M-A 0-0 4-4 7-8 4-6 0-0 3-4	0 0 0 0 0 0 4 0	2 2 1 8 2 2 0	2 2 1 8 2 6 0	2 4 0 4 3 4	0 4 7 4 0 2	4 12 12 6 11 5 0 2	0 4 3 1 1	1 7 0 4 5 3 0	0 0 1 0 0 2	2 0 0 0 0 1	BA 0 1 1 0 0 0 0	-23 -43 -35 -40 -24 -19	2 ^m	FG% 3PT% FT% FG% 3PT% FG% 3PT% FG%	4-9 2-6 0-2 3-12 0-1 2-2 4-13 1-2 10-10	44.4 33.3 0 25.0 0.0 100 30.8 50.0
32 20 21 31 13 44 11 Team	Iyanla Kitchen Mimi Reid Jayla Alexand Taylor Smith Deja Cage Dominique Ba Torri Lewis Tootie Rankin	der G G G unks	21:52 38:46 33:07 39:32 23:01 18:08 12:25	M-A 2-3 4-10 2-9 1-6 4-11 1-5 0-1 1-2	M-A 0-0 0-1 1-2 0-2 3-6 0-0 0-1 0-0	M-A 0-0 4-4 7-8 4-6 0-0 3-4 0-0 0-0	0 0 0 0 0 0 4 0 1	DR 1 2 2 1 8 2 2 0 1	2 2 1 8 2 6 0 2	2 4 0 4 3 4 0	0 4 7 4 0 2 0	4 12 12 6 11 5 0 2	0 4 3 1 1 0 0	1 7 0 4 5 3 0 0	0 0 1 0 0 2 1	85 2 0 0 0 0 1 0	BA 0 1 1 0 0 0 0	-23 -43 -35 -40 -24 -19 -16 -10	2 ^m	FG% 3PT% FG% 3PT% FG% 3PT% FG% 3PT% FF%	4-9 2-6 0-2 3-12 0-1 2-2 4-13 1-2 10-10 4-13	44.4 33.3 0 25.0 0.0 100 30.8 50.0 100
32 2 20 21 31 13 44	Iyanla Kitchen Mimi Reid Jayla Alexand Taylor Smith Deja Cage Dominique Ba Torri Lewis Tootie Rankin	der G G G unks	21:52 38:46 33:07 39:32 23:01 18:08 12:25	M-A 2-3 4-10 2-9 1-6 4-11 1-5 0-1	M-A 0-0 0-1 1-2 0-2 3-6 0-0 0-1 0-0	M-A 0-0 4-4 7-8 4-6 0-0 3-4 0-0	0 0 0 0 0 0 4 0 1	DR 1 2 2 1 8 2 2 0 1	2 2 1 8 2 6 0	2 4 0 4 3 4 0	0 4 7 4 0 2 0 1	4 12 12 6 11 5 0 2 0	0 4 3 1 1 0 0	1 7 0 4 5 3 0 0	0 0 1 0 0 2 1 0	85 2 0 0 0 0 1 0 0	BA 0 1 1 0 0 0 0 1 1 3	-23 -43 -35 -40 -24 -19 -16 -10	2 ^m	FG% 3PT% FT% 4FG% 3PT% FG% 3PT% FT% FG% 3PT% FG% 3PT%	4-9 2-6 0-2 3-12 0-1 2-2 4-13 1-2 10-10 4-13 1-3	44.4 33.3 0 25.0 0.0 100 30.8 50.0 100 30.8 33.3
32 20 21 31 13 44 11 Team	Iyanla Kitchen Mimi Reid Jayla Alexand Taylor Smith Deja Cage Dominique Ba Torri Lewis Tootie Rankin	der G G G unks	21:52 38:46 33:07 39:32 23:01 18:08 12:25	M-A 2-3 4-10 2-9 1-6 4-11 1-5 0-1 1-2	M-A 0-0 0-1 1-2 0-2 3-6 0-0 0-1 0-0	M-A 0-0 4-4 7-8 4-6 0-0 3-4 0-0 0-0	0 0 0 0 0 0 4 0 1	DR 1 2 2 1 8 2 2 0 1	2 2 1 8 2 6 0 2	2 4 0 4 3 4 0	0 4 7 4 0 2 0 1	4 12 12 6 11 5 0 2 0	0 4 3 1 1 0 0	1 7 0 4 5 3 0 0	0 0 1 0 0 2 1 0	85 2 0 0 0 0 1 0 0	BA 0 1 1 0 0 0 0 1 1 3	-23 -43 -35 -40 -24 -19 -16 -10	2 th	FG% 3PT% FT% 4FG% 3PT% FG% 3PT% FG% 3PT% FG% 3PT% FG%	4-9 2-6 0-2 3-12 0-1 2-2 4-13 1-2 10-10 4-13 1-3 6-8	44.4 33.3 0 25.0 100 30.8 50.0 100 30.8 33.3 75
32 2 20 21 31 13 44 11 Team	Iyanla Kitchen Mimi Reid Jayla Alexand Taylor Smith Deja Cage Dominique Ba Torri Lewis Tootie Rankin	der G G G unks	21:52 38:46 33:07 39:32 23:01 18:08 12:25	M-A 2-3 4-10 2-9 1-6 4-11 1-5 0-1 1-2	M-A 0-0 0-1 1-2 0-2 3-6 0-0 0-1 0-0	M-A 0-0 4-4 7-8 4-6 0-0 3-4 0-0 0-0	0 0 0 0 0 0 4 0 1	DR 1 2 2 1 8 2 2 0 1	2 2 1 8 2 6 0 2	2 4 0 4 3 4 0	0 4 7 4 0 2 0 1	4 12 12 6 11 5 0 2 0	0 4 3 1 1 0 0	1 7 0 4 5 3 0 0	0 0 1 0 0 2 1 0	85 2 0 0 0 0 1 0 0	BA 0 1 1 0 0 0 0 1 1 3	-23 -43 -35 -40 -24 -19 -16 -10	2 th	FG% 3PT% FG% APT% FG%	4-9 2-6 0-2 3-12 0-1 2-2 4-13 1-2 10-10 4-13 1-3 6-8 15-47	44.4 33.3 0 25.0 100 30.8 50.0 100 30.8 33.3 78
32 2 20 21 31 13 44 11 Team	Iyanla Kitchen Mimi Reid Jayla Alexand Taylor Smith Deja Cage Dominique Ba Torri Lewis Tootie Rankin	der G G G unks	21:52 38:46 33:07 39:32 23:01 18:08 12:25	M-A 2-3 4-10 2-9 1-6 4-11 1-5 0-1 1-2	M-A 0-0 0-1 1-2 0-2 3-6 0-0 0-1 0-0	M-A 0-0 4-4 7-8 4-6 0-0 3-4 0-0 0-0	0 0 0 0 0 0 4 0 1	DR 1 2 2 1 8 2 2 0 1	2 2 1 8 2 6 0 2	2 4 0 4 3 4 0	0 4 7 4 0 2 0 1	4 12 12 6 11 5 0 2 0	0 4 3 1 1 0 0	1 7 0 4 5 3 0 0	0 0 1 0 0 2 1 0	85 2 0 0 0 0 1 0 0	BA 0 1 1 0 0 0 0 1 1 3	-23 -43 -35 -40 -24 -19 -16 -10	2 th	FG% 3PT%	4-9 2-6 0-2 3-12 0-1 2-2 4-13 1-2 10-10 4-13 1-3 6-8 15-47 4-12	44.4 33.3 0 25.0 0.0 100 30.8 50.0 100 30.8 33.3 78 31.5
32 2 20 21 31 13 44 11 Team	Iyanla Kitchen Mimi Reid Jayla Alexand Taylor Smith Deja Cage Dominique Ba Torri Lewis Tootie Rankin	der G G G unks	21:52 38:46 33:07 39:32 23:01 18:08 12:25	M-A 2-3 4-10 2-9 1-6 4-11 1-5 0-1 1-2	M-A 0-0 0-1 1-2 0-2 3-6 0-0 0-1 0-0	M-A 0-0 4-4 7-8 4-6 0-0 3-4 0-0 0-0	0 0 0 0 0 0 4 0 1	DR 1 2 2 1 8 2 2 0 1	2 2 1 8 2 6 0 2	2 4 0 4 3 4 0	0 4 7 4 0 2 0 1	4 12 12 6 11 5 0 2 0	0 4 3 1 1 0 0	1 7 0 4 5 3 0 0	0 0 1 0 0 2 1 0	85 2 0 0 0 0 1 0 0	BA 0 1 1 0 0 0 0 1 1 3	-23 -43 -35 -40 -24 -19 -16 -10	2 th	FG% 3PT% FG% 3PT% FG% 3PT% FG% 3PT% FG% 3PT% FT% FG% 3PT% FT% FFG% 3PT% FT% FFG% 3PT% FT% FT% FT% FT% FT% FT% FT% FT% FT% F	4-9 2-6 0-2 3-12 0-1 2-2 4-13 1-2 10-10 4-13 1-3 6-8 15-47 4-12 18-22	44.4 33.2 0.0 100 30.8 50.0 100 30.8 33.2 31.5 31.5 81.8
32 2 20 21 31 13 44 11 Team	Iyanla Kitchen Mimi Reid Jayla Alexand Taylor Smith Deja Cage Dominique Ba Torri Lewis Tootie Rankin	Ger G G G anks	21:52 3 38:46 3 33:07 3 39:32 2 23:01 18:08 12:25 13:09	M-A 2-3 4-10 2-9 1-6 4-11 1-5 0-1 1-2	M-A 0-0 0-1 1-2 0-2 3-6 0-0 0-1 0-0	M-A 0-0 4-4 7-8 4-6 0-0 3-4 0-0 0-0	0 0 0 0 0 0 4 0 1	DR 1 2 2 1 8 2 2 0 1	2 2 1 8 2 6 0 2	2 4 0 4 3 4 0	0 4 7 4 0 2 0 1	4 12 12 6 11 5 0 2 0	0 4 3 1 1 0 0	1 7 0 4 5 3 0 0	0 0 1 0 0 2 1 0	85 2 0 0 0 0 1 0 0	BA 0 1 1 0 0 0 0 1 1 3	-23 -43 -35 -40 -24 -19 -16 -10	2 th	FG% 3PT% FG% 3PT% FG% 3PT% FG% 3PT% FG% 3PT% FT% FG% 3PT% FT% FFG% 3PT% FT% FFG% 3PT% FT% FT% FT% FT% FT% FT% FT% FT% FT% F	4-9 2-6 0-2 3-12 0-1 2-2 4-13 1-2 10-10 4-13 1-3 6-8 15-47 4-12	44.4 33.3 0 25.0 100 30.8 50.0 100 30.8 33.3 75 31.5 33.3 81.8
32 2 20 21 31 13 44 11 Team	lyanla Kitchen Mimi Reid Jayla Alexand Taylor Smith Deja Cage Dominique Ba Torri Lewis Tootie Rankin n	Ger G G G aniks	21:52 3 38:46 3 33:07 3 39:32 2 23:01 18:08 12:25 13:09	M-A 2-3 4-10 2-9 1-6 4-11 1-5 0-1 1-2	M-A 0-0 0-1 1-2 0-2 3-6 0-0 0-1 0-0	M-A 0-0 4-4 7-8 4-6 0-0 3-4 0-0 0-0	0 0 0 0 0 0 4 0 1 1 6	DR 1 2 2 1 8 2 2 0 1 2 2 2 0	2 2 1 8 2 6 0 2	2 4 0 4 3 4 0 0	7 4 7 4 0 2 0 1	4 12 12 6 11 5 0 2 0 52	0 4 3 1 1 0 0 0	1 7 0 4 5 3 0 0 1 21 21 Fo	0 0 1 0 0 2 1 0	85 2 0 0 0 0 1 0 0 3 Smi	BA 0 1 1 0 0 0 0 1 1 3	-23 -43 -35 -40 -24 -19 -16 -10	2 th	FG% 3PT% FG% 3PT% FG% 3PT% FG% 3PT% FG% 3PT% FT% FG% 3PT% FT% FFG% 3PT% FT% FFG% 3PT% FT% FT% FT% FT% FT% FT% FT% FT% FT% F	4-9 2-6 0-2 3-12 0-1 2-2 4-13 1-2 10-10 4-13 1-3 6-8 15-47 4-12 18-22	44.4 33.2 0.0 100 30.8 50.0 100 30.8 33.2 31.5 31.5 81.8
32 2 20 21 31 13 44 11 Team	Iyanla Kitchen Mimi Reid Jayla Alexand Taylor Smith Deja Cage Dominique Ba Torri Lewis Tootie Rankin	Ger G G G aniks	21:52 3 38:46 3 33:07 3 39:32 2 23:01 18:08 12:25 13:09	M-A 2-3 4-10 2-9 1-6 4-11 1-5 0-1 1-2	M-A 0-0 0-1 1-2 0-2 3-6 0-0 0-1 0-0	M-A 0-0 4-4 7-8 4-6 0-0 3-4 0-0 0-0 18-22	00 0 0 0 0 0 4 0 1 1 6	DR 1 2 2 1 8 2 2 0 1 2 2 2 0	2 2 1 8 2 6 0 2 3	2 4 0 4 3 4 0 0	7 4 7 4 0 2 0 1	4 12 12 6 11 5 0 2 0 52 Tec	0 4 3 1 1 0 0 0	1 7 0 4 5 3 0 0 1 21 21 Fo	0 0 1 0 0 2 1 0 0	85 2 0 0 0 0 1 0 0 3 Smi	BA 0 1 1 0 0 0 0 1 1 3	-23 -43 -35 -40 -24 -19 -16 -10	2 th	FG% 3PT% FG% 3PT% FG% 3PT% FG% 3PT% FG% 3PT% FT% FG% 3PT% FT% FFG% 3PT% FT% FFG% 3PT% FT% FT% FT% FT% FT% FT% FT% FT% FT% F	4-9 2-6 0-2 3-12 0-1 2-2 4-13 1-2 10-10 4-13 1-3 6-8 15-47 4-12 18-22	44.4 33.2 0.0 100 30.8 50.0 100 30.8 33.2 31.5 31.5 81.8
32 2 20 21 31 13 44 11 Team	lyanla Kitchen Mimi Reid Jayla Alexand Taylor Smith Deja Cage Dominique Ba Torri Lewis Tootie Rankin n	Ger G G G eniks	21:52 3 38:46 3 33:07 3 39:32 2 23:01 18:08 12:25 13:09	M-A 2-3 4-10 2-9 1-6 4-11 1-5 0-1 1-2 15-47	M-A 0-0 0-1 1-2 0-2 3-6 0-0 0-1 0-0 4-12	M-A 0-0 4-4 7-8 4-6 0-0 3-4 0-0 0-0 18-22	0 0 0 0 0 0 4 0 1 1 6	DR 1 2 2 1 8 2 2 0 1 2 20	2 2 1 8 2 6 0 2 3 2 6	2 4 0 4 3 4 0 0	7 4 7 4 0 2 0 1	4 12 12 6 11 5 0 2 0 52 Tec	0 4 3 1 1 0 0 0 0 9 hnic	1 7 0 4 5 3 0 0 1 21 21 Football Footba	0 0 1 0 0 2 1 0 4 uls:	2 0 0 0 0 1 0 0 3 Smi	BA 0 1 1 0 0 0 0 1 1 3	-23 -43 -35 -40 -24 -19 -16 -10	2 th	FG% 3PT% FG% 3PT% FG% 3PT% FG% 3PT% FG% 3PT% FT% FG% 3PT% FT% FFG% 3PT% FT% FFG% 3PT% FT% FT% FT% FT% FT% FT% FT% FT% FT% F	4-9 2-6 0-2 3-12 0-1 2-2 4-13 1-2 10-10 4-13 1-3 6-8 15-47 4-12 18-22	44.4 33.3 0 25.0 100 30.8 50.0 100 30.8 33.3 75 31.5 33.3 81.8
32 2 20 21 31 13 44 11 Team Total	lyanla Kitchen Mimi Reid Jayla Alexand Taylor Smith Deja Cage Dominique Ba Torri Lewis Tootie Rankin n Its	Ger G G G eniks	21:52 3 38:46 3 33:07 3 39:32 6 23:01 18:08 12:25 13:09 OM 7 (1 ⁴¹ 8:	2-3 4-10 2-9 1-6 4-11 1-5 0-1 1-2 15-47	M-A 0-0 0-1 1-2 0-2 3-6 0-0 0-1 0-0 4-12	M-A 0-0 4-4 7-8 4-6 0-0 3-4 0-0 0-0 18-22	0R 0 0 0 0 0 0 4 0 1 1 6	DR 1 2 2 1 8 2 2 0 1 2 20 IK	2 2 1 8 2 6 0 2 3 3 226 OM	2 4 0 4 3 4 0 0	7 4 7 4 0 2 0 1	4 12 12 6 11 5 0 2 0 52 Tec	0 4 3 1 1 0 0 0 0 9 hnic	1 7 0 4 5 3 0 0 1 21 21 Football Footba	0 0 1 0 0 2 1 0 0	85 2 0 0 0 0 1 0 0 3 Smi	BA 0 1 1 0 0 0 0 1 1 3	-23 -43 -35 -40 -24 -19 -16 -10	2 th	FG% 3PT% FG% 3PT% FG% 3PT% FG% 3PT% FG% 3PT% FT% FG% 3PT% FT% FFG% 3PT% FT% FFG% 3PT% FT% FT% FT% FT% FT% FT% FT% FT% FT% F	4-9 2-6 0-2 3-12 0-1 2-2 4-13 1-2 10-10 4-13 1-3 6-8 15-47 4-12 18-22	44.4 33.3 0 25.0 100 30.8 50.0 100 30.8 33.3 75 31.5 33.3 81.8
32 2 20 21 31 13 44 11 Team Total Biggs	lyanla Kitchen Mimi Reid Jayla Alexand Taylor Smith Deja Cage Dominique Ba Torri Lewis Tootie Rankin nis	UK 45 (4 th 1:52) 15(2 nd 9:00)	21:52 3 38:46 3 33:07 3 39:32 6 23:01 18:08 12:25 13:09 OM 7 (1 ⁴¹ 8:	MA 2-3 4-10 2-9 1-6 4-11 1-5 0-1 1-2 15-47 P 14 P S	M-A 0-0 0-1 1-2 0-2 3-6 0-0 0-1 0-0 4-12	M-A 0-0 4-4 7-8 4-6 0-0 3-4 0-0 0-0 18-22	00 0 0 0 0 0 0 0 1 1 1 6	DR 1 2 2 1 8 2 2 1 8 2 2 0 1 2 20 IK	2 2 1 8 2 6 0 2 3 26 OM 7 20 1	2 4 0 4 3 4 0 0 0 17	7 4 0 2 0 1 18	4 12 12 6 11 5 0 2 0 52 Tec	0 4 3 1 1 0 0 0 0 9 9 9hnic	1 7 0 4 5 3 0 0 1 21 21 all Fo	0 0 1 0 0 2 1 0 4 uls:	2 0 0 0 0 1 0 0 3 Smir	BA 0 1 1 0 0 0 0 1 1 3	-23 -43 -35 -40 -24 -19 -16 -10	2 th	FG% 3PT% FG% 3PT% FG% 3PT% FG% 3PT% FG% 3PT% FT% FG% 3PT% FT% FFG% 3PT% FT% FFG% 3PT% FT% FT% FT% FT% FT% FT% FT% FT% FT% F	4-9 2-6 0-2 3-12 0-1 2-2 4-13 1-2 10-10 4-13 1-3 6-8 15-47 4-12 18-22	44.4 33.3 0 25.0 100 30.8 50.0 100 30.8 33.3 75 31.9 33.3 81.8
32 2 20 21 31 13 44 11 Team Total Biggs Best Lead	lyania Kitchen Mimi Reid Jayla Alexand Taylor Smith Deja Cage Dominique Ba Torri Lewis Tootie Rankin II	UK 45 (4 th 1.52) 15(2 rd 9.00)	21:52 3 38:46 3 33:07 3 39:32 6 23:01 18:08 12:25 13:09 OM 7 (1 ⁴¹ 8:	MA 2-3 4-10 2-9 1-6 4-11 1-5 0-1 1-2 15-47 P	MA 0-0 0-1 1-2 0-2 3-6 0-0 0-1 0-0 0-1 4-12 voints f	M-A 0-0 4-4 7-8 4-6 0-0 3-4 0-0 0-0 18-22	0 0 0 0 0 0 4 0 1 1 6 6	DR 1 2 2 1 8 2 2 0 1 2 2 0 1 2 20 IK	2 2 1 8 2 6 0 2 3 3 226 OM 7 20	2 4 0 4 3 4 0 0 0 17	7 4 0 2 0 1 1 18	4 12 12 6 11 5 0 2 0 52 Tec	0 4 3 1 1 0 0 0 0 9 9 9hnic	1 7 0 4 5 3 0 0 1 21 21 all Fo	0 0 1 0 0 2 1 0 4 uls:	2 0 0 0 0 1 0 0 3 Smi	BA 0 1 1 0 0 0 0 1 1 3	-23 -43 -35 -40 -24 -19 -16 -10	2 th	FG% 3PT% FG% 3PT% FG% 3PT% FG% 3PT% FG% 3PT% FT% FG% 3PT% FT% FFG% 3PT% FT% FFG% 3PT% FT% FT% FT% FT% FT% FT% FT% FT% FT% F	4-9 2-6 0-2 3-12 0-1 2-2 4-13 1-2 10-10 4-13 1-3 6-8 15-47 4-12 18-22	44.4 33.3 0 25.0 100 30.8 50.0 100 30.8 33.3 75 31.9 33.3 81.8

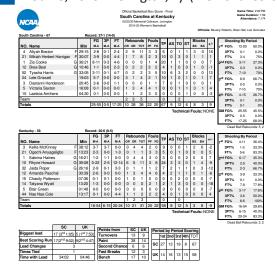
🚍 LIVESTATS

Notables: Kentucky held Mississippi State to just nine first-quarter points which was a season-low in first-quarter points for the Bulldogs and tied the lowest they have scored in any quarter this season ... Howard surpassed 1,000 career points in the game becoming the second-fastest player in program history to reach 1,000 career points. Valerie Still accomplished 1,000 points in 44 games ... This was the 54th win for Kentucky over a ranked foe under Matthew Mitchell.

26

KENTUCKY 58, SOUTH CAROLINA 67 - FINAL

Feb. 23, 2020 • Lexington, Ky. (Memorial Coliseum)



LIVESTATS

Notables: Kentucky shot 50.7 percent from the field, the third time this season that the Wildcats have made at least half their shots and the first time against an SEC opponent ... Kentucky went 11 of 23 (.478) from the 3-point line in the game and has hit 10 or more 3s in 12 games this season ... Kentucky dominated the rebounding 40-26, leading to a 13-1 edge in second-chance points ... UK is 3-0 when five or more players score in double figures this season.

27

KENTUCKY 88, GEORGIA 77 - FINAL

Feb. 27, 2020 • Lexington, Ky. (Memorial Coliseum)

NC	'AA						G 02/27	eorg	ia at morial C Wome	Ke	ntuc	cky				fficial	a: Eric	Drewt	on,	Julie Kromme	Game Du Attend	lance: 4,1
Beorg	jia - 77		Re	cord: 1		-9)																
				FG	3P	FT		bour	ids	Fou	ıls ,	ſΡ	AS	то	ST	Blo	cks	+/-	ı	Shootin	ng By Po	eriod
NO.	Name		Min	M-A	M-A	M-A	OR	DR :	тот	PF I	FD	"	но	10	31	85	BA	4.7*	H	1 st FG%	8-15	53.39
3	Stephanie Pau	ul F	15:07	0-3	Ó	0-2	1	3	4	1	2	0		3	0	1	2	3	П	3PT%	2-2	100.09
14	Jenna Staiti	C	31:05	7-15	1-1	7-8	3	5	8	2	5 2	22	0	2	0	1	0	4	П	FT%	2-4	509
1	Chloe Chapm	an G	13:18	1-2	0-0	0-0	0	1	1	1	0	2	2	0	0	0	0	-8	Ц	ond FG%	9-16	56.39
2	Gabby Conna	ily G	39:24	5-13	4-4	0-0	0	5	5	3	3 1	14	3	1	1	1	1	-13	۱ſ	3PT%	3-3	100.09
11	Maya Caldwei	í G	31:18	8-13	0-1	2-2	1	2	3	1	1 1	18	2	2	1	0	0	-10	П	FT%	5-6	83.31
21	Shaniya Jones		19:00	4-8	2-2	0-0	0	2	2	2		10		3	0	0	0	3	П	and EG%	5-15	33.39
20	Jordan Isaacs		20:00	2.2	0-0	0-2	3	2				4		0	1	1	0	-12	ı	3PT%	1-2	50.09
22	Malury Bates		06:23	0-0	0-0	0-0	0	1				0	0	2	0	0	0	-11	П	FT%	3-6	501
10	Caitlin Hose		10:00	0-0	0-0	0-0	0	0	0			0	1	1	0	0	0	-3	П			
12	Kaila Hubbard		11:53	2-3	0-0	1-2	2	1				5		0	0	0	0	-4	ıŀ	4 th FG%	7-13	53.89
35	Javvn Nichols		02:32	0-0	0-0	2-4	0	0				2	0	1	0	0	0	-4	П	3PT%	1-1	100.09
		ion	02:32	0.0	0-0	2-4				U					U	U	U	-4	П	FT%	2-4	509
Tear				_	_		2	0	2			0		0	_				Н	GM FG%	29-59	49.29
Tota	ls			29-59	7-8	12-20	12	22	34	17	16	77	11	15	3	4	3	-11	П	3PT%	7-8	87.59
NO.	Name		Min	FG M-A	3P M-A	FT M-A		eboi		FC	ro	TP	AS	то	ST	Blo	ocks BA	+/-	Ш	Shootin	8-18	ariod 44.4
3	KeKe McKinn	ev F		3-6	2-3	0-0				,										1		
21	Opechi Anyag														0		^	20	Ш			FF 00
1				5.0					3	1	1	8 \$	1	1	0	1	0	20	Ш	3PT%	5-9	
				5-8	0-0	0-0	1 2	2	4	2	0	10	0	0	1	0	0	9		FT%	1-1	1009
	Sabrina Haine	s G	34:58	5-11	0-0 3-9	0-0 2-2	2	2 2	4	2	0	10 15	0	0	1	0	0	9 12		FT% 2 nd FG%	1-1 9-15	1009
10	Rhyne Howan	s G d G	34:58 23:58	5-11 8-14	0-0 3-9 4-6	0-0 2-2 5-5	1 2	2 2	3	2 2 3	0 1 3	10 15 25	0 4 2	0 1 2	1 1 2	0 0 1	0	9 12 26		FT% 2 nd FG% 3PT%	1-1 9-15 5-9	1009 60.09 55.69
10 32	Rhyne Howan Jaida Roper	s G	34:58 23:58 26:20	5-11 8-14 1-2	0-0 3-9 4-6 1-1	0-0 2-2 5-5 11-1	1 2	2 2 3	4 3 3 5	2 3 0	0 1 3 7	10 15 25 14	0 4 2 5	0 1 2 0	1 2 1	0 0 1 0	0 1 0 1	9 12 26 14	I	FT% 2 nd FG% 3PT% FT%	1-1 9-15 5-9 8-9	1009 60.09 55.69 88.99
10 32 5	Rhyne Howan Jaida Roper Blair Green	s G	34:58 23:58 26:20 14:42	5-11 8-14 1-2 2-4	0-0 3-9 4-6 1-1 1-2	0-0 2-2 5-5 11-1 0-0	1 2 1	2 2 3 2 3 2	4 3 3 5 3	2 2 3 0 0	0 1 3 7 0	10 15 25 14 5	0 4 2 5	0 1 2 0 0	1 1 2 1 0	0 0 1 0 1	0 1 0 1 0	9 12 26 14 -9	I	FT% 2 nd FG% 3PT% FT% 3 rd FG%	9-15 5-9 8-9 4-17	1009 60.09 55.69 88.99 23.59
10 32 5 12	Rhyne Howan Jaida Roper Blair Green Amanda Pasc	s G d G G	34:58 23:58 26:20 14:42 17:52	5-11 8-14 1-2 2-4 1-5	0-0 3-9 4-6 1-1 1-2 1-4	0-0 2-2 5-5 11-1 0-0 1-2	1 2 1 1 2 1	2 2 3 2 3 4	4 3 3 5 3 4	2 3 0 0 1	0 1 3 7 0	10 15 25 14 5 4	0 4 2 5 1	0 1 2 0 0 2	1 1 2 1 0 0	0 0 1 0 1 0	0 1 0 1 0 1	9 12 26 14 -9 -8	I	FT% 2 nd FG% 3PT% FT% 3 rd FG% 3PT%	1-1 9-15 5-9 8-9 4-17 0-6	1009 55.69 88.99 23.59
10 32 5 12 14	Rhyne Howan Jaida Roper Blair Green Amanda Pasc Tatyana Wyat	s G d G G thal	34:58 23:58 26:20 14:42 17:52 15:20	5-11 8-14 1-2 2-4 1-5 2-6	0-0 3-9 4-6 1-1 1-2 1-4 0-0	0-0 2-2 5-5 11-1 0-0 1-2	1 2 1 2 1 1 2 1 1 2	2 2 3 2 3 4 2 2 3	4 3 3 5 3 4 2	2 3 0 0 1 3	0 1 3 7 0 1 3	10 15 25 14 5 4 5	0 4 2 5 1 1	0 1 2 0 0 2	1 1 2 1 0 0	0 0 1 0 0 0	0 1 0 1 0 1 1 1	9 12 26 14 -9 -8		FT% 2 nd FG% 3PT% FT% 3 rd FG% 3PT% FT%	9-15 5-9 8-9 4-17	1009 55.69 88.99 23.59
10 32 5 12 14 15	Rhyne Howan Jaida Roper Blair Green Amanda Pasc Tatyana Wyat Chasity Patter	s G d G shal t	34:58 23:58 26:20 14:42 17:52 15:20 16:10	5-11 8-14 1-2 2-4 1-5 2-6 1-6	0-0 3-9 4-6 1-1 1-2 1-4 0-0 0-2	0-0 2-2 5-5 11-1 0-0 1-2 1-1 0-0	1 2 1 1 1 1 1 1 1 1 1 1 1 1 1 1 1 1 1 1	2 2 3 2 2 3 4 0 2 0 2	4 3 3 5 3 4 2	2 2 3 0 0 1 3 1	0 1 3 7 0 1 3 0	10 15 25 14 5 4 5 2	0 4 2 5 1 1 1 5	0 1 2 0 0 2 0 2	1 1 2 1 0 0 1	0 0 1 0 0 0	0 1 0 1 0 1 1	9 12 26 14 -9 -8 6		FT% 2 nd FG% 3PT% FT% 3 rd FG% 3PT%	1-1 9-15 5-9 8-9 4-17 0-6	1005 60.05 55.65 88.95 23.55 0.05 1005
10 32 5 12 14 15 44	Rhyne Howan Jaida Roper Blair Green Amanda Pasc Tatyana Wyat Chasity Patter Nae Nae Cole	s G d G shal t	34:58 23:58 26:20 14:42 17:52 15:20 16:10 05:28	5-11 8-14 1-2 2-4 1-5 2-6 1-6 0-1	0-0 3-9 4-6 1-1 1-2 1-4 0-0 0-2	0-0 2-2 5-5 11-1 0-0 1-2 1-1 0-0	1 2 0 1 1 2 0 0 1 1 1 0 0	2 2 3 1 2 3 4 0 2 0 0 0	4 3 3 5 3 4 2 1	2 2 3 0 0 1 3 1 3	0 1 3 7 0 1 3 0	10 15 25 14 5 4 5 2	0 4 2 5 1 1 1 5 0	0 1 2 0 0 2 0 2	1 1 2 1 0 0 1 0	0 0 1 0 0 0 0	0 1 0 1 0 1 1 0 0	9 12 26 14 -9 -8 6 -9 -4		FT% 2 nd FG% 3PT% FT% 3 rd FG% 3PT% FT%	1-1 9-15 5-9 8-9 4-17 0-6 6-6	1005 60.05 55.65 88.95 23.55 0.05 1005
10 32 5 12 14 15 44 34	Rhyne Howan Jaida Roper Blair Green Amanda Pasc Tatyana Wyat Chasity Patter Nae Nae Cole Emma King	s G d G shal t	34:58 23:58 26:20 14:42 17:52 15:20 16:10	5-11 8-14 1-2 2-4 1-5 2-6 1-6	0-0 3-9 4-6 1-1 1-2 1-4 0-0 0-2	0-0 2-2 5-5 11-1 0-0 1-2 1-1 0-0	1 2 0 1 1 2 0 0 1 1 1 0 0	2 2 3 3 2 2 3 4 2 2 0 4 0 0 0 0 0	4 3 3 5 3 4 2 1 0	2 2 3 0 0 1 3 1	0 1 3 7 0 1 3 0	10 15 25 14 5 4 5 0 0	0 4 2 5 1 1 1 5	0 1 2 0 0 2 0 2	1 1 2 1 0 0 1	0 0 1 0 0 0	0 1 0 1 0 1 1	9 12 26 14 -9 -8 6		FT% 2 nd FG% 3PT% FT% 3 nd FG% 3PT% FT% 4 th FG%	1-1 9-15 5-9 8-9 4-17 0-6 6-6 7-13	100° 60.0° 55.6° 88.9° 23.5° 0.0° 100° 53.8° 66.7°
10 32 5 12 14 15 44 34 Tear	Rhyne Howan Jaida Roper Blair Green Amanda Pasc Tatyana Wyat Chasity Patter Nae Nae Cole Emma King	s G d G shal t	34:58 23:58 26:20 14:42 17:52 15:20 16:10 05:28	5-11 8-14 1-2 2-4 1-5 2-6 1-6 0-1 0-0	0-0 3-9 4-6 1-1 1-2 1-4 0-0 0-2 0-0	0-0 2-2 5-5 11-1 0-0 1-2 1-1 0-0 0-0	1 2 0 1 1 2 0 0 0 0 0 0 0 0	2 2 3 3 2 2 3 4 0 2 0 0 0 0 0 0 0 0 0	4 3 3 5 3 4 2 1 0 0	2 2 3 0 0 1 3 1 3 0	0 1 3 7 0 1 3 0 1 0	10 15 25 14 5 4 5 2 0 0	0 4 2 5 1 1 1 5 0 0	0 1 2 0 0 2 0 2	1 1 2 1 0 0 1 0 0	0 0 1 0 0 0 0	0 1 0 1 0 1 1 0 0	9 12 26 14 -9 -8 6 -9 -4		FT% 2 nd FG% 3PT% FT% 3 nd FG% 3PT% FT% 4 th FG% 3PT%	1-1 9-15 5-9 8-9 4-17 0-6 6-6 7-13 2-3	1009 55.69 88.99 23.59 0.09 1009 53.89 66.79
10 32 5 12 14 15 44 34	Rhyne Howan Jaida Roper Blair Green Amanda Pasc Tatyana Wyat Chasity Patter Nae Nae Cole Emma King	s G d G shal t	34:58 23:58 26:20 14:42 17:52 15:20 16:10 05:28	5-11 8-14 1-2 2-4 1-5 2-6 1-6 0-1	0-0 3-9 4-6 1-1 1-2 1-4 0-0 0-2 0-0	0-0 2-2 5-5 11-1 0-0 1-2 1-1 0-0 0-0	1 2 0 1 1 2 0 0 0 0 0 0 0 0	2 2 3 3 2 2 3 4 0 2 0 0 0 0 0 0 0 0 0	4 3 3 5 3 4 2 1 0	2 2 3 0 0 1 3 1 3	0 1 3 7 0 1 3 0 1 0	10 15 25 14 5 4 5 0 0	0 4 2 5 1 1 1 5 0	0 1 2 0 0 2 0 2	1 1 2 1 0 0 1 0	0 0 1 0 0 0 0	0 1 0 1 0 1 1 0 0	9 12 26 14 -9 -8 6 -9 -4		FT% 2 nd FG% 3PT% FT% 3 rd FG% 3PT% FT% 4 th FG% 3PT% FT%	1-1 9-15 5-9 8-9 4-17 0-6 6-6 7-13 2-3 5-5	1009 60.09 55.69 88.99 23.59 0.09 1009 53.89 1009 44.49
10 32 5 12 14 15 44 34 Tear	Rhyne Howan Jaida Roper Blair Green Amanda Pasc Tatyana Wyat Chasity Patter Nae Nae Cole Emma King	s G d G shal t	34:58 23:58 26:20 14:42 17:52 15:20 16:10 05:28	5-11 8-14 1-2 2-4 1-5 2-6 1-6 0-1 0-0	0-0 3-9 4-6 1-1 1-2 1-4 0-0 0-2 0-0	0-0 2-2 5-5 11-1 0-0 1-2 1-1 0-0 0-0	1 2 0 1 1 2 0 0 0 0 0 0 0 0	2 2 3 3 2 2 3 4 0 2 0 0 0 0 0 0 0 0 0	4 3 3 5 3 4 2 1 0 0	2 2 3 0 0 1 3 1 3 0	0 1 3 7 0 1 3 0 1 0	10 15 25 14 5 4 5 2 0 0	0 4 2 5 1 1 1 5 0 0	0 1 2 0 0 2 0 2 1 0 1	1 1 2 1 0 0 1 0 0 0	0 0 1 0 0 0 0	0 1 0 1 0 1 1 0 0 0	9 12 26 14 -9 -8 6 -9 -4 -2		FT% 2 nd FG% 3PT% FT% 3 rd FG% 3PT% FT% 4 th FG% 3PT% FT% GM FG%	1-1 9-15 5-9 8-9 4-17 0-6 6-6 7-13 2-3 5-5 28-63	1009 60.09 55.69 88.99 23.59 0.09 1009 53.89 66.79 1009 44.49 44.49
10 32 5 12 14 15 44 34 Tear	Rhyne Howan Jaida Roper Blair Green Amanda Pasc Tatyana Wyat Chasity Patter Nae Nae Cole Emma King	s G d G shal t	34:58 23:58 26:20 14:42 17:52 15:20 16:10 05:28 00:42	5-11 8-14 1-2 2-4 1-5 2-6 1-6 0-1 0-0	0-0 3-9 4-6 1-1 1-2 1-4 0-0 0-2 0-0	0-0 2-2 5-5 11-1 0-0 1-2 1-1 0-0 0-0	1 2 0 1 1 2 0 0 0 0 0 0 0 0	2 2 3 3 2 2 3 4 0 2 0 0 0 0 0 0 0 0 0	4 3 3 5 3 4 2 1 0 0	2 2 3 0 0 1 3 1 3 0	0 1 3 7 0 1 3 0 1 0	10 15 25 14 5 4 5 2 0 0	0 4 2 5 1 1 1 5 0 0	0 1 2 0 0 2 0 2 1 0 1	1 1 2 1 0 0 1 0 0 0	0 0 1 0 0 0 0	0 1 0 1 0 1 1 0 0 0	9 12 26 14 -9 -8 6 -9 -4 -2		FT% 2 nd FG% 39T% FT% 3°d FG% 3PT% FT% 4 th FG% 3PT% FT% GM FG% 3PT% FT%	1-1 9-15 5-9 8-9 4-17 0-6 6-6 7-13 2-3 5-5 28-63 12-27	1001 55.61 88.91 23.51 0.01 1001 53.81 66.71 1001 44.41 44.41 95.21
10 32 5 12 14 15 44 34 Tear	Rhyne Howan Jaida Roper Blair Green Amanda Pasc Tatyana Wyat Chasity Patter Nae Nae Cole Emma King n	s Gd GG	34:58 23:58 26:20 14:42 17:52 15:20 16:10 05:28 00:42	5-11 8-14 1-2 2-4 1-5 2-6 1-6 0-1 0-0	0-0 3-9 4-6 1-1 1-2 1-4 0-0 0-2 0-0	0-0 2-2 5-5 11-1 0-0 1-2 1-1 0-0 0-0 0-0	2	2 2 3 3 2 2 3 4 0 2 0 0 0 0 0 0 0 0 0	4 3 3 5 3 4 2 1 0 0	2 2 3 0 0 1 3 1 3 0	0 1 3 7 0 1 3 0 1 0	10 15 25 14 5 4 5 2 0 0 0 88	0 4 2 5 1 1 1 5 0 0	0 1 2 0 0 2 0 2 1 0 1 1	1 1 2 1 0 0 1 0 0 0 0 cal	0 0 1 0 1 0 0 0 0 0	0 1 0 1 0 1 1 0 0 0	9 12 26 14 -9 -8 6 -9 -4 -2		FT% 2 nd FG% 39T% FT% 3°d FG% 3PT% FT% 4 th FG% 3PT% FT% GM FG% 3PT% FT%	1-1 9-15 5-9 8-9 4-17 0-6 6-6 7-13 2-3 5-5 28-63 12-27 20-21	1001 55.61 88.91 23.51 0.01 1001 53.81 66.71 1001 44.41 44.41 95.21
10 32 5 12 14 15 44 34 Tear	Rhyne Howan Jaida Roper Blair Green Amanda Pasc Tatyana Wyat Chasity Patter Nae Nae Cole Emma King n Ils	s G d G G shal t reson	34:58 23:58 26:20 14:42 17:52 15:20 05:28 00:42 UK	5-11 8-14 1-2 2-4 1-5 2-6 1-6 0-1 0-0 28-63	0-0 3-9 4-6 1-1 1-2 1-4 0-0 0-2 0-0 0-0	0-0 2-2 5-5 11-1 0-0 1-2 1-1 0-0 0-0 0-0	2	2 2 2 3 3 3 1 2 2 3 1 2 2 3 1 2 2 3 1 2 2 3 1 2 2 3 1 2 2 3 1 2 2 3 1 2 2 3 1 2 2 3 1 2 3 2 3	4 3 3 5 3 4 2 1 0 0 3 31	2 2 3 0 0 1 3 1 3 0	0 1 3 7 0 1 3 0 1 0	10 15 25 14 5 4 5 2 0 0 88	0 4 2 5 1 1 1 5 0 0	0 1 2 0 0 2 0 2 1 0 1 10 chn	1 1 2 1 0 0 1 0 0 0 0 6	0 0 1 0 1 0 0 0 0 0	0 1 0 1 0 1 1 0 0 0 0	9 12 26 14 -9 -8 6 -9 -4 -2		FT% 2 nd FG% 39T% FT% 3°d FG% 3PT% FT% 4 th FG% 3PT% FT% GM FG% 3PT% FT%	1-1 9-15 5-9 8-9 4-17 0-6 6-6 7-13 2-3 5-5 28-63 12-27 20-21	1001 55.61 88.91 23.51 0.01 1001 53.81 66.71 1001 44.41 44.41 95.21
10 32 5 12 14 15 44 34 Tear Tota	Rhyne Howan Jaida Roper Blair Green Amanda Pasc Tatyana Wyat Chasity Patter Nae Nae Cole Emma King n Is	G G G G G G G G G G G G G G G G G G G	34:58 23:58 26:20 14:42 17:52 15:20 16:10 05:28 00:42	5-11 8-14 1-2 2-4 1-5 2-6 1-6 0-1 0-0 28-63	0-0 3-9 4-6 1-1 1-2 1-4 0-0 0-2 0-0 0-0	0-0 2-2 5-5 11-1 0-0 1-2 1-1 0-0 0-0 7 20-2	1 2 1 1 1 1 1 1	2 2 2 2 3 3 3 1 2 2 3 1 2 1 0 0 0 0 0 0 0 0 0 0 0 0 0 0 0 0 0	4 3 3 5 3 4 2 1 0 0 3 3 31	2 2 3 0 0 1 3 1 3 0	0 1 3 7 0 1 3 0 1 0	10 15 25 14 5 4 5 2 0 0 0 88	0 4 2 5 1 1 1 5 0 0	0 1 2 0 0 2 0 2 1 0 1 1 10 10 10 10 10 10 10 10 10 10 1	1 1 2 1 0 0 1 0 0 0 0 6	0 0 1 0 1 0 0 0 0 0 0 0	0 1 0 1 0 1 1 0 0 0 0 0	9 12 26 14 -9 -8 6 -9 -4 -2		FT% 2 nd FG% 39T% FT% 3°d FG% 3PT% FT% 4 th FG% 3PT% FT% GM FG% 3PT% FT%	1-1 9-15 5-9 8-9 4-17 0-6 6-6 7-13 2-3 5-5 28-63 12-27 20-21	1001 55.61 88.91 23.51 0.01 1001 53.81 66.71 1001 44.41 44.41 95.21
10 32 5 12 14 15 44 34 Tear Tota	Rhyne Howan Jaida Roper Jaida Roper Blair Green Amanda Pasc Tatyana Wyat Chasiy Patter Nae Nae Cole Emma King Is	UGA 3 (1 ⁵⁴ 9-50) 11 7(1 ⁵⁴ 0-03) 5	34:58 23:58 26:20 14:42 17:52 15:20 05:28 00:42 UK	5-11 8-14 1-2 2-4 1-5 2-6 1-6 0-1 0-0 28-63	0-0 3-9 4-6 1-1 1-2 1-4 0-0 0-2 0-0 0-0 12-2 Points Furno Paint Secon	0-0 2-2 5-5 11-1 0-0 1-2 1-1 0-0 0-0 7 20-2 ifrom vers	1 2 1 1 1 1 1 1	2 2 2 2 3 3 3 3 1 2 2 3 3 1 2 3 3 1 2 3 3 3 3	4 3 3 5 5 3 4 2 1 0 0 3 3 31	2 2 3 0 0 1 3 1 3 0	0 1 3 7 0 1 3 0 1 0	10 15 25 14 5 4 5 2 0 0 88	0 4 2 5 1 1 1 5 0 0	0 1 2 0 0 2 0 2 1 0 1 10 chn	1 1 2 1 0 0 1 0 0 0 0 6	0 0 1 0 1 0 0 0 0 0	0 1 0 1 0 1 1 0 0 0 0 0	9 12 26 14 -9 -8 6 -9 -4 -2		FT% 2 nd FG% 39T% FT% 3°d FG% 3PT% FT% 4 th FG% 3PT% FT% GM FG% 3PT% FT%	1-1 9-15 5-9 8-9 4-17 0-6 6-6 7-13 2-3 5-5 28-63 12-27 20-21	55.69 1009 60.09 55.69 88.99 23.59 0.09 1009 53.89 66.79 1009 44.49 95.29 sunds: 2
10 32 5 12 14 15 44 34 Tear Tota Best Leac	Rhyne Howan Jaida Roper Blair Green Amanda Pasc Tatyana Wyat Chasity Patter Nae Nae Cole Emma King n Is	G G G G G G G G G G G G G G G G G G G	34:58 23:58 26:20 14:42 17:52 15:20 05:28 00:42 UK	5-11 8-14 1-2 2-4 1-5 2-6 0-1 0-0 28-63	0-0 3-9 4-6 1-1 1-2 1-4 0-0 0-2 0-0 0-0	0-0 2-2 5-5 11-1 0-0 1-2 1-1 0-0 0-0 0-0 7 20-2 ifrom	1 2 1 1 1 1 1 1	2 2 2 2 3 3 3 1 2 2 3 1 2 1 0 0 0 0 0 0 0 0 0 0 0 0 0 0 0 0 0	4 3 3 5 3 4 2 1 0 0 3 3 31	2 2 3 0 0 1 3 1 3 0	0 1 3 7 0 1 3 0 1 0	10 15 25 14 5 4 5 2 0 0 0 88	0 4 2 5 1 1 1 5 0 0	0 1 2 0 0 2 0 2 1 0 1 1 10 10 10 10 10 10 10 10 10 10 1	1 1 2 1 0 0 1 0 0 0 0 6	0 0 1 0 1 0 0 0 0 0 0 0	0 1 0 1 1 0 0 1 1 0 0 0 4	9 12 26 14 -9 -8 6 -9 -4 -2		FT% 2 nd FG% 39T% FT% 3°d FG% 3PT% FT% 4 th FG% 3PT% FT% GM FG% 3PT% FT%	1-1 9-15 5-9 8-9 4-17 0-6 6-6 7-13 2-3 5-5 28-63 12-27 20-21	1001 55.61 88.91 23.51 0.01 1001 53.81 66.71 1001 44.41 44.41 95.21

LIVESTATS

Notables: South Carolina's 67 points scored was its second-fewest points scored in a league game this season ... South Carolina did not hit a 3 in the game, which is the first time this season they have been held without a 3-pointer ... South Carolina led 40-30 at halftime. SC's 40 points were the second most UK has allowed in the first half time season with the previous high being 49 by South Carolina in Columbia.

LIVESTATS

Notables: This is the 10th time in Mitchell's tenure that the Wildcats have won 10 or more league games ... Jaida Roper was 11-of-11 from the line and has hit 22 straight from the line tying the eighth longest streak in program history ... Kentucky had 20 assists in the game and has 20 or more assists two of the last three games ... Kentucky scored 53 points in the first half, which was its most in the first half of a league game this season.



2019-20 Kentucky Women's Basketball Combined Team Statistics All games

Page 1/1 as of Feb 28, 2020

Game Records

Record	Overall	Home	Away	Neutral
ALL GAMES	21-6	14-3	7-3	0-0
CONFERENCE	10-5	6-2	4-3	0-0
NON-CONFERENCE	11-1	8-1	3-0	0-0

-	Score by Periods						
1	Team	1st	2nd	3rd	4th	ОТ	тот
ı	Kentucky	505	508	447	506	0	1966
١	Opponents	403	381	398	413	0	1595

Team Box Score

Na	Player				Tota		3-Poi	nt	F-Thre	ow		Rebo	unds	3								
NO.	riayei	GP-GS	MIN	AVG	FG-FGA	FG%	3FG-FGA	3FG%	FT-FTA	FT%	OFF	DEF	TOT	AVG	PF	DQ	Α	то	BLK	STL	PTS	AVG
10	HOWARD, Rhyne	24-24	738:02	30.8	187-430	.435	72-189	.381	111-138	.804	59	95	154	6.4	61	0	58	56	26	56	557	23.2
15	PATTERSON, Chasity	16-0	316:44	19.8	67-153	.438	19-66	.288	32-39	.821	10	26	36	2.3	31	0	27	28	1	22	185	11.6
1	HAINES, Sabrina	27-27	748:48	27.7	87-216	.403	54-129	.419	50-70	.714	36	74	110	4.1	60	1	49	31	3	41	278	10.3
32	ROPER, Jaida	27-16	685:53	25.4	67-169	.396	18-54	.333	67-87	.770	23	49	72	2.7	50	2	95	46	0	30	219	8.1
3	MCKINNEY, KeKe	23-20	664:01	28.9	59-119	.496	20-50	.400	10-20	.500	43	64	107	4.7	42	0	33	31	39	21	148	6.4
5	GREEN, Blair	27-7	534:43	19.8	60-162	.370	20-64	.313	19-28	.679	23	41	64	2.4	43	0	28	22	6	17	159	5.9
12	PASCHAL, Amanda	27-14	701:05	26.0	54-143	.378	12-32	.375	32-43	.744	23	59	82	3.0	52	0	75	34	4	32	152	5.6
14	WYATT, Tatyana	26-20	441:03	17.0	56-144	.389	9-21	.429	14-27	.519	35	61	96	3.7	64	3	6	31	9	7	135	5.2
21	ANYAGALIGBO, Ogechi	24-7	351:28	14.6	39-81	.481	0-0	.000	10-26	.385	28	54	82	3.4	40	0	7	20	6	18	88	3.7
44	COLE, Nae Nae	14-0	115:35	8.3	7-18	.389	0-0	.000	10-12	.833	5	7	12	0.9	22	0	0	10	2	3	24	1.7
34	KING, Emma	14-0	102:39	7.3	7-29	.241	4-17	.235	3-5	.600	0	3	3	0.2	11	0	6	4	0	2	21	1.5
Tea	ım										44	52	96					12				
Tot	tal	27	5400		690-1664	.415	228-622	.367	358-495	.723	329	585	914	33.9	476	6	384	325	96	249	1966	72.8
Op	ponents	27	5400		574-1414	.406	111-376	.295	336-494	.680	294	680	974	36.1	494	6	321	554	95	143	1595	59.1

Team Statistics

	UK	OP
Scoring	1966	1595
Points per game	72.8	59.1
Scoring margin	+13.7	
Field goals-att	690-1664	574-1414
Field goal pct	.415	.406
3 point fg-att	228-622	111-376
3-point FG pct	.367	.295
3-pt FG made per game	8.4	4.1
Free throws-att	358-495	336-494
Free throw pct	.723	.680
F-Throws made per game	13.3	12.4
Rebounds	914	974
Rebounds per game	33.9	36.3
Rebounding margin	-2.2	
Assists	384	321
Assists per game	14.2	11.9
Turnovers	325	554
Turnovers per game	12.0	20.5
Turnover margin	+8.5	
Assist/turnover ratio	1.2	0.6
Steals	249	143
Steals per game	9.2	5.3
Blocks	96	95
Blocks per game	3.6	3.5
Winning streak	1	
Home win streak	1	
Attendance	80853	36516
Home games-Avg/Game	17-4756	10-3652
Neutral site-Avg/Game	-	0-0

Team Results

Date	Opponent	Opponent						
11/05/2019	Mount St. Mary's	W	67-44	3575				
11/10/2019	at Middle Tenn.	W	67-52	3809				
11/13/2019	Stetson	w	67-48	3573				
11/16/2019	at Virginia	w	50-47	2507				
11/21/2019	Morehead St.	l w	79-54	3932				
11/26/2019	Grambling	w	81-35	3710				
12/01/2019	Austin Peay	w	81-52	3902				
12/04/2019	Charlotte	W	86-39	4646				
12/08/2019	Samford	w	79-49	3795				
12/11/2019	Winthrop	w	91-36	3779				
12/15/2019	Louisville	L	66-67	11256				
12/21/2019	at California	W	63-61	1426				
01/02/2020	at South Carolina	L	72-99	12261				
01/05/2020	Tennessee	W	80-76	5516				
01/09/2020	at Alabama	w	81-71	2322				
01/12/2020	at Florida	W	65-45	1431				
01/16/2020	Texas A&M	w	76-54	3886				
01/19/2020	at LSU	L	59-65	2537				
01/27/2020	Auburn	w	68-61	3803				
01/30/2020	at Missouri	W	62-47	3405				
02/02/2020	Florida	L	62-70	5087				
02/06/2020	Alabama	W	66-62	3739				
02/09/2020	at Arkansas	L	85-103	5638				
02/16/2020	Mississippi St.	W	73-62	5317				
02/20/2020	at Ole Miss	w	94-52	1180				
02/23/2020	South Carolina	L	58-67	7174				
02/27/2020	Georgia	w	88-77	4163				





2019-20 Kentucky Women's Basketball Combined Team Statistics In Conference games

Page 1/1 as of Feb 28, 2020

Game Records

Record	Overall	Home	Away	Neutral
ALL GAMES	10-5	6-2	4-3	0-0
CONFERENCE	10-5	6-2	4-3	0-0
NON-CONFERENCE	0-0	0-0	0-0	0-0

1	Score by Periods						
ļ	Team	1st	2nd	3rd	4th	ОТ	тот
l	Kentucky	272	302	223	292	0	1089
l	Opponents	253	272	236	250	0	1011

Team Box Score

Na	Player				Tota	ıl	3-Poi	nt	F-Thr	ow		Rebo	unds									
NO.	Player	GP-GS	MIN	AVG	FG-FGA	FG%	3FG-FGA	3FG%	FT-FTA	FT%	OFF	DEF	TOT	AVG	PF	DQ	Α	то	BLK	STL	PTS	AVG
10	HOWARD, Rhyne	12-12	388:58	32.4	99-223	.444	37-96	.385	71-91	.780	38	51	89	7.4	33	0	28	29	14	31	306	25.5
15	PATTERSON, Chasity	15-0	292:40	19.5	64-142	.451	18-61	.295	30-37	.811	9	23	32	2.1	29	0	27	25	1	18	176	11.7
1	HAINES, Sabrina	15-15	406:14	27.1	48-123	.390	30-75	.400	21-25	.840	18	35	53	3.5	38	1	26	19	3	22	147	9.8
32	ROPER, Jaida	15-15	383:36	25.6	31-92	.337	8-25	.320	47-56	.839	17	26	43	2.9	30	1	46	25	0	16	117	7.8
12	PASCHAL, Amanda	15-3	399:42	26.6	35-79	.443	10-21	.476	22-29	.759	9	28	37	2.5	35	0	29	17	0	17	102	6.8
3	MCKINNEY, KeKe	11-8	326:23	29.7	27-52	.519	13-27	.481	2-6	.333	24	29	53	4.8	28	0	14	13	16	5	69	6.3
5	GREEN, Blair	15-7	284:08	18.9	25-80	.313	11-35	.314	8-12	.667	9	24	33	2.2	24	0	17	8	3	11	69	4.6
21	ANYAGALIGBO, Ogechi	12-6	200:21	16.7	20-45	.444	0-0	.000	3-7	.429	16	26	42	3.5	26	0	3	10	3	9	43	3.6
14	WYATT, Tatyana	15-9	226:45	15.1	22-66	.333	3-11	.273	5-9	.556	8	25	33	2.2	41	2	3	15	5	2	52	3.5
44	COLE, Nae Nae	8-0	64:21	8.0	2-6	.333	0-0	.000	4-4	1.000	2	5	7	0.9	10	0	0	4	2	2	8	1.0
34	KING, Emma	5-0	26:52	5.4	0-11	.000	0-5	.000	0-0	.000	0	1	1	0.2	3	0	1	0	0	2	0	0.0
Tea	Team										28	24	52					8				
Tot	tal	15	3000		373-919	.406	130-356	.365	213-276	.772	178	297	475	31.7	297	4	194	173	47	135	1089	72.6
Ор	Opponents		3000		358-801	.447	63-178	.354	232-329	.705	174	379	553	36.9	265	2	195	276	59	69	1011	67.4

Team Statistics

	UK	OPP
Scoring	1089	1011
Points per game	72.6	67.4
Scoring margin	+5.2	-
Field goals-att	373-919	358-801
Field goal pct	.406	.447
3 point fg-att	130-356	63-178
3-point FG pct	.365	.354
3-pt FG made per game	8.7	4.2
Free throws-att	213-276	232-329
Free throw pct	.772	.705
F-Throws made per game	14.2	15.5
Rebounds	475	553
Rebounds per game	31.7	36.9
Rebounding margin	-5.2	-
Assists	194	195
Assists per game	12.9	13.0
Turnovers	173	276
Turnovers per game	11.5	18.4
Turnover margin	+6.9	-
Assist/turnover ratio	1.1	0.7
Steals	135	69
Steals per game	9.0	4.6
Blocks	47	59
Blocks per game	3.1	3.9
Winning streak	1	-
Home win streak	1	-
Attendance	38685	28774
Home games-Avg/Game	8-4836	7-4111
Neutral site-Avg/Game	-	0-0

Team Results

Date	Opponent		Score	Att.
01/02/2020	at South Carolina	L	72-99	12261
01/05/2020	Tennessee	W	80-76	5516
01/09/2020	at Alabama	w	81-71	2322
01/12/2020	at Florida	W	65-45	1431
01/16/2020	Texas A&M	w	76-54	3886
01/19/2020	at LSU	L	59-65	2537
01/27/2020	Auburn	w	68-61	3803
01/30/2020	at Missouri	W	62-47	3405
02/02/2020	Florida	L	62-70	5087
02/06/2020	Alabama	W	66-62	3739
02/09/2020	at Arkansas	L	85-103	5638
02/16/2020	Mississippi St.	W	73-62	5317
02/20/2020	at Ole Miss	W	94-52	1180
02/23/2020	South Carolina	L	58-67	7174
02/27/2020	Georgia	W	88-77	4163





2019-20 Kentucky Women's Basketball Team Game-by-Game All games

Page 1/1 as of Feb 28, 2020

				Total		3-Point	ers	Free thi	ows		Rebo	unds	;							
Opponent	Date	Score		FG-FGA	PCT	3FG-FGA	PCT	FT-FTA	PCT	OFF	DEF	TOT	AVG	PF	Α	то	BLK	STL	PTS	AVG
Mount St. Mary's	11/05/2019	67-44	W	22-66	.333	6-22	.273	17-24	.708	18	26	44	44.0	15	15	12	6	11	67	67.0
at Middle Tenn.	11/10/2019	67-52	W	25-64	.391	7-21	.333	10-14	.714	18	24	42	43.0	21	14	16	7	7	67	67.0
Stetson	11/13/2019	67-48	W	26-74	.351	4-20	.200	11-18	.611	19	22	41	42.3	9	18	12	4	9	67	67.0
at Virginia	11/16/2019	50-47	W	17-57	.298	6-20	.300	10-12	.833	11	27	38	41.3	20	7	23	0	7	50	62.8
Morehead St.	11/21/2019	79-54	W	29-73	.397	11-32	.344	10-19	.526	15	22	37	40.4	20	18	6	6	7	79	66.0
Grambling	11/26/2019	81-35	W	28-57	.491	10-29	.345	15-21	.714	11	26	37	39.8	11	18	13	5	11	81	68.5
Austin Peay	12/01/2019	81-52	W	34-60	.567	4-13	.308	9-17	.529	9	31	40	39.9	11	21	18	5	8	81	70.3
Charlotte	12/04/2019	86-39	W	29-62	.468	10-22	.455	18-23	.783	11	28	39	39.8	5	16	8	3	10	86	72.3
Samford	12/08/2019	79-49	W	30-57	.526	11-23	.478	8-15	.533	8	27	35	39.2	16	23	10	4	10	79	73.0
Winthrop	12/11/2019	91-36	W	33-63	.524	13-23	.565	12-22	.545	11	22	33	38.6	18	19	15	5	14	91	74.8
Louisville	12/15/2019	66-67	L	22-50	.440	10-19	.526	12-15	.800	7	10	17	36.6	9	11	8	2	7	66	74.0
at California	12/21/2019	63-61	W	22-62	.355	6-22	.273	13-19	.684	13	23	36	36.6	24	10	11	2	13	63	73.1
at South Carolina	01/02/2020	72-99	L	23-58	.397	7-21	.333	19-23	.826	11	9	20	35.3	24	8	14	1	9	72	73.0
Tennessee	01/05/2020	80-76	W	28-70	.400	13-27	.481	11-15	.733	18	18	36	35.4	21	16	13	5	8	80	73.5
at Alabama	01/09/2020	81-71	W	27-58	.466	16-31	.516	11-17	.647	12	20	32	35.1	25	14	14	5	10	81	74.0
at Florida	01/12/2020	65-45	W	22-70	.314	6-24	.250	15-18	.833	19	19	38	35.3	17	7	6	1	15	65	73.4
Texas A&M	01/16/2020	76-54	W	28-57	.491	11-25	.440	9-10	.900	11	22	33	35.2	20	14	11	4	5	76	73.6
at LSU	01/19/2020	59-65	L	14-60	.233	6-26	.231	25-34	.735	18	16	34	35.1	24	6	10	2	11	59	72.8
Auburn	01/27/2020	68-61	W	24-56	.429	11-28	.393	9-12	.750	10	19	29	34.8	12	16	20	3	12	68	72.5
at Missouri	01/30/2020	62-47	W	25-55	.455	4-16	.250	8-12	.667	6	25	31	34.6	19	11	13	1	12	62	72.0
Florida	02/02/2020	62-70	L	22-58	.379	3-20	.150	15-27	.556	12	15	27	34.2	27	8	14	1	9	62	71.5
Alabama	02/06/2020	66-62	W	23-61	.377	7-23	.304	13-17	.765	12	23	35	34.3	13	18	6	7	8	66	71.3
at Arkansas	02/09/2020	85-103	L	31-68	.456	11-30	.367	12-16	.750	7	16	23	33.8	23	13	7	4	7	85	71.9
Mississippi St.	02/16/2020	73-62	W	27-62	.435	6-20	.300	13-16	.813	9	26	35	33.8	17	12	15	4	6	73	71.9
at Ole Miss	02/20/2020	94-52	W	35-69	.507	11-23	.478	13-14	.929	13	27	40	34.1	19	23	8	3	12	94	72.8
South Carolina	02/23/2020	58-67	L	16-54	.296	6-15	.400	20-24	.833	10	21	31	34.0	20	8	12	3	5	58	72.2
Georgia	02/27/2020	88-77	W	28-63	.444	12-27	.444	20-21	.952	10	21	31	33.9	16	20	10	3	6	88	72.8
Total		1966		690-1664	.415	228-622	.367	358-495	.723	329	585	914	33.9	476	384	325	96	249	1966	72.8
Opponents		1595		574-1414	.406	111-376	.295	336-494	.680	294	680	974	36.1	494	321	554	95	143	1595	59.1

Kentucky Averages

120111UUIX	<i>, ,</i> , , , , , , , , , , , , , , , , ,									
Games Played	Points/ game	FG Pct	3FG Pct	FT Pct	Rebounds/ game	Assists/ game	Turnovers/ game	Assist/Turnover ratio	Steals/ game	Blocks/ game
27	72.8	41.5	36.7	72.3	33.9	14.2	12.0	1.2	9.2	3.6

