WOMEN'S BASKETBALL Kentucky Wildcats vs. South Carolina Gamecocks Sunday, Feb. 23 - 2 p.m. ET Memorial Coliseum (8,000) - Lexington, Ky. BASKETBALL®

UK Athletics Communication and Public Relations $\,\cdot\,$ (859) 257-3838 $\,\cdot\,$ ukathletics.com Evan Crane (wesley.crane@uky.edu) and Cami Moore (camiran.moore@uky.edu)

TV - ESPN2 **PBP: Courtney Lyle** Analyst: Carolyn Peck

WOMEN'S

Radio - UK Sports Network **PBP: Darren Headrick** 630AM WLAP (Lexington)

Live Stats kentucky.statbroadcast.com Password: gocats1920 (home games only)

Tickets (home games) UKathleticstix.com Reserved - \$10 General Admission - \$8 Kids/Seniors - \$5

Record: 20-5, 9-4 SEC

Follow the Cats Twitter: @KentuckyWBB Instagram: @KentuckyWBB Facebook: /KentuckyWBB

2019-20 KENTUCKY WBB SCHEDULE

	EOTA-EO VENTOCKI			
Octob	er/November 2019			Home: 13-2 Away: 7-3 Neutral: 0-0
30	SOUTHERN INDIANA [EXH]		W, 80-44	Ranking: No. 14 (AP)/No. 16 (Coaches)
5	MOUNT ST. MARY'S	SEC NETWORK+	W, 67-44	Last Game: W, 94-52 at Ole Miss (2/20)
10	at Middle Tennessee	ESPN+	W, 67-52	Coach: Matthew Mitchell (Miss. State, '95)
13	STETSON	SEC NETWORK+	W, 67-48	Overall: 331-159 (.675) (15th season)
16	at Virginia	ACCN Extra	W, 50-47	
21	MOREHEAD STATE	SEC NETWORK+	W, 79-54	B at UK: 301-130 (.698) (13th season)
26	GRAMBLING STATE	SEC NETWORK+	W, 81-35	Record: 26-1, 13-0 SEC
			,	
Decer	nber 2019			Home: 14-0 Away: 10-0 Neutral: 2-1
1	AUSTIN PEAY	SEC NETWORK	W, 81-52	Ranking: No. 1 (AP)/No. 1 (Coaches)
4	CHARLOTTE	SEC NETWORK+	W, 86-39	Last Game: W, 63-48 vs. rv/rv LSU (2/20)
8	SAMFORD	SEC NETWORK+	W, 79-49	Coach: Dawn Staley (Temple, 2004)
11	WINTHROP®	ESPN3	W, 91-36	Overall: 471-178 (.725) (20th season)
15	#7/7 LOUISVILLE ^{&}	ESPN	L, 67-66	
21	at California	Cal Live Stream	W, 63-61	at SC: 299-98 (.753) (12th season)
			11,00 01	QUICK NOTES
Janua	ry 2020			• Kentucky is in its 46th season with a 843-545 (.607) all-time record.
2	at #4/5 South Carolina*	SECN Whip.	L, 72-99	 The Wildcats have had great success in Memorial Coliseum, sitting
5	#22/23 TENNESSEE*	ESPN2	W, 80-76	at 460-158 (.744) overall in the historic building, including a 173-32
9	at Alabama [*]	SEC Network+	W, 81-71	
12	at Florida [*]	ESPNU	W, 65-45	(.843) mark under head coach Matthew Mitchell.
16	#12/12 TEXAS A&M*	SEC NETWORK	W, 76-54	• For the fifth time under head coach Matthew Mitchell and the first
19	at LSU*	SEC Network	L, 65-59	since 2015-16, UK started its season with 10 straight wins. UK's best
27	AUBURN*	SEC NETWORK	W, 68-61	start under MM is 11-0 three times. The previous four times UK has
30	at Missouri [*]	SEC NETWORK	W, 62-47	won its first 10 games they have advanced to the NCAA Tournament
			, -	Sweet 16 all four years and the NCAA Elite Eight twice.
Febru	ary 2020			• Kentucky is currently ranked No. 14 in the AP Top 25 after starting its
2	FLORIDA*	SEC NETWORK	L, 70-62	season ranked or receiving votes for the 11th time under Mitchell.
6	ALABAMA*	SEC NETWORK+	W, 66-62	• UK has played its best basketball this season at home, sitting 13-2 at
9	at #25/rv Arkansas*	ESPN2	L, 85-103	home and 12-1 at Memorial Coliseum. In its 15 home games, UK is
16	#6/5 MISSISSIPPI STATE*	ESPN2	W, 73-62	averaging 74.8 points per game, hitting 43.7 percent from the field
20	at Ole Miss*	SEC Network+	W, 94-52	
23	#1/1 SOUTH CAROLINA*	ESPN2	2 P.M.	and 37.6 percent from 3. The Wildcats are limiting opponents to 53.9
27	GEORGIA*	SEC NETWORK+	7 P.M.	points per game at home and have a field-goal percentage defense of
				37.7 forcing 22.2 turnovers per game with a +10.1 turnover margin.
Marc	h 2020			• Kentucky has hit 10 or more 3s in 12 games this season, including a
1	at Vanderbilt*	SECN Whip.	2:05 p.m.	school record four straight games in December (Charlotte, Samford,
4-8	SEC Tournament (N1)	SECN/ESPNU/2	TBD	Winthrop, Louisville). For the year, UK is hitting 36.2 percent from 3
	NCAA First & Second Rounds (I		TBD	ranking 23rd nationally in 3s made and 20th nationally in 3PFG%.
	NCAA Regionals (N3)		TBD	• UK has forced 17 of its 25 opponents into 20+ turnovers. The Wild-
				cats have forced 527 turnovers this year and scored 584 points off
April	2020			those miscues amassing 32% of its total scoring. UK has scored 20+
•	NCAA Final Four (N4)		TBA	points off turnovers in 20 games, including 31 vs. UF and Ole Miss.
5 0. 5			. 271	Kentuclus reache second actionally and first in the CEC in turnery or

* denotes SEC game; SEC Whip. = SEC Network Whiparound Coverage of all games (full game on SECN+); All game times are EST and subject to change due to TV selection; All home games are ALL CAPS and will be played at Memorial Coliseum unless noted otherwise; & denotes game at Rupp Arena; N1 – SEC Tournament – Greenville, S.C. (Bon Secours Wellness Arena); N2 – NCAA First & Second Rounds – TBD; N3 – NCAA Regionals – Greenville, S.C. (Bon Secours Wellness Arena), Fort Wayne, Ind. (Allen County War Memorial Coliseum), Portland, Ore. (Moda Center), Dallas, Texas (Moody Coliseum); N4 - NCAA Final Four - New Orleans, La. (Smoothie King Center)

Rhyne Howard tied a school record with 43 points vs. Alabama. She is the first player in school history to score 37 or more points in consecutive games and the first UK player to score 25+ points in five straight games. Currently, Howard ranks second nationally and leads the SEC in points per game at 23.1 while she is also 12th nationally in 3s per game and 6th nationally in total points scored with 508.

Kentucky ranks second nationally and first in the SEC in turnover

margin at +8.9. UK sits 17th nationally in turnovers forced per game and 14th nationally in fewest turnovers committed per game.

In 45 years, Kentucky has 95 wins over ranked opponents, including 54 of those wins coming under Mitchell.



2019-20 KENTUCKY WBB ROSTER

	NUMERICAL							
No.	Name	Pos.	CI.	Ht.	Hometown/High School/Previous College			
1	Sabrina Haines	G	RSr.	5-10	Phoenix, Ariz./Desert Vista HS/Arizona State			
3	KeKe McKinney	F	Jr.	6-1	Knoxville, Tenn./Fulton HS			
5	Blair Green	G	So.	6-0	Harlan County, Ky./Harlan County HS			
10	Rhyne Howard	G	So.	6-2	Cleveland, Tenn./Bradley Central HS			
11	Deasia Merrill	F	Fr.	6-1	Villa Rica, Ga./Villa Rica HS			
12	Amanda Paschal	G	RSr.*	5-7	Brooklyn, N.Y./Chipley HS/Gulf Coast State			
14	Tatyana Wyatt	F	Jr.	6-2	Columbus, Ga./Columbus HS			
15	Chasity Patterson	G	Jr.	5-5	Houston, Texas/North Shore/Texas			
21	Ogechi Anyagaligbo	F	RSr.*	6-1	Miami, Fla./Miami Country Day/Stony Brook			
23	Kameron Roach	G	Jr.	5-6	Hopkins, S.C./Lower Richland HS			
32	Jaida Roper	G	Sr.	5-6	Memphis, Tenn./Houston HS			
34	Emma King	G	Fr.	5-10	Stanford, Ky./Lincoln County HS			
44	Nae Nae Cole	С	RSr.*	6-3	Gainesville, Va./Paul VI HS/NC State			
44%	Dre'una Edwards	F	So.	6-2	Las Vegas, Nev./Liberty HS/Utah			

ENTUCKY. 📼

ALPHABETICAL							
No.	Name	Pos.	Cl.	Ht.	Hometown/High School/Previous College		
21	Ogechi Anyagaligbo	F	RSr.*	6-1	Miami, Fla./Miami Country Day/Stony Brook		
44	Nae Nae Cole	С	RSr.*	6-3	Gainesville, Va./Paul VI HS/NC State		
44%	Dre'una Edwards	F	So.	6-2	Las Vegas, Nev./Liberty HS/Utah		
5	Blair Green	G	So.	6-0	Harlan, Ky/Harlan County HS		
1	Sabrina Haines	G	RSr.	5-10	Phoenix, Ariz./Desert Vista HS/Arizona State		
10	Rhyne Howard	G	So.	6-2	Cleveland, Tenn./Bradley Central HS		
34	Emma King	G	Fr.	5-10	Stanford, Ky./Lincoln County HS		
3	KeKe McKinney	F	Jr.	6-1	Knoxville, Tenn./Fulton HS		
11	Deasia Merrill	F	Fr.	6-1	Villa Rica, Ga./Villa Rica HS		
12	Amanda Paschal	G	RSr.*	5-7	Brooklyn, N.Y./Chipley HS/Gulf Coast State		
15	Chasity Patterson	G	Jr.	5-5	Houston, Texas/North Shore/Texas		
23	Kameron Roach	G	Jr.	5-6	Hopkins, S.C./Lower Richland HS		
32	Jaida Roper	G	Sr.	5-6	Memphis, Tenn./Houston HS		
14	Tatyana Wyatt	F	Jr.	6-2	Columbus, Ga./Columbus HS		
o/ 1							

% denotes player will sit out 2019-20 season due to NCAA transfer rules

* denotes player has already graduated from UK with a bachelor's degree

Coaching Staff

Head Coach: Matthew Mitchell (Mississippi State, 1995) – 15th season, 13th as Kentucky Head Coach Associate Head Coach: Kyra Elzy (Tennessee, 1999, 2001) – 4th season, 8th at Kentucky Assistant Coach: Niya Butts (Tennessee, 2000; Tennessee Tech, 2002) – 4th season, 9th at Kentucky Assistant Coach: Amber Smith (Kentucky, 2011) – 2nd season, 9th at Kentucky (player/support staff)

Support Staff

Assistant Athletics Director/Women's Basketball: Amy Tilley (Kentucky, 2007; EKU, 2011 & 2014) Special Assistant to the Head Coach: Lin Dunn (UT Martin, 1969) Sr. Associate AD/Women's Basketball Admin.: Rachel Baker (Berea College, 1999; Ohio State, 2001) Director of Recruiting: Aisha Foy (Radford, 2016; Southeast Missouri State, 2018) Recruiting Assistant: Jackie Clark (Kentucky, 2015; Kentucky, 2017) Director of Player Development: Daniel Boice (Arizona, 2014, 2016) Coaching Video Coordinator: Tony Nakashima (Pacific Union, 2010) Staff Support Associate: Carrie Marshall (Kentucky, 2003) Creative Director: Kim Troxall (SCAD, 1994) Senior Athletic Trainer: Courtney Jones (Purdue, 2001) Nutrition Coach: Monica Fowler (Kentucky, 2010) Team Physician: Dr. Robert Hosey (Virginia Tech, 1989) Strength & Conditioning Coach: John Spurlock (Hanover College, 2005) Academic Counselor: Tiffany Hayden (Kentucky, 2001; Louisville, 2009) Communications and PR Director: Evan Crane (Kentucky, 2010) Communications and PR Assistant: Cami Moore (Kentucky, 2018) Equipment Manager: Kortez Wilson (Kentucky, 2014)

BY CLASS

Seniors (5) Ogechi Anyagaligbo Nae Nae Cole Sabrina Haines Amanda Paschal Jaida Roper

Juniors (4)

KeKe McKinney Chasity Patterson Kameron Roach Tatyana Wyatt

Sophomores (3)

Dre'una Edwards Blair Green Rhyne Howard

Freshmen (2)

Emma King Deasia Merrill

BY HEIGHT

5-5	Chasity Patterson
5-6	Jaida Roper
	Kameron Roach
5-7	Amanda Paschal
5-10)Sabrina Haines
	Emma King
6-0	Blair Green
6-1	Ogechi Anyagaligbo
	KeKe McKinney
	Deasia Merrill
6-2	Tatyana Wyatt
	Rhyne Howard
	Dre'una Edwards
6-3	Nae Nae Cole

PRONUNCIATION

Ogechi Anyagaligbo (oh-GECH-ee on-ya-gull-LEE-bo)

Jaida Roper (JAY-duh)

Tatyana Wyatt (TOT-e-on-uh)

Amanda Paschal (PAS-kel)

Rhyne Howard (pronounced like RYAN)



2019-20 RADIO/TELEVISION CHART



5-10 – R-Sr. – TR – G Phoenix, Ariz. (Arizona St./Desert Vista HS)



6-1 – Jr. – F Knoxville, Tenn. (Fulton HS)



6-0 – So. – G Harlan County, Ky. (Harlan County HS)



6-2 – So. – G Cleveland, Tenn. (Bradley Central HS)



6-1 – Fr. – F Villa Rica, Ga. (Villa Rica HS)



5-7 – R-Sr. – G Brooklyn, N.Y. (Chipley HS/Gulf Coast St. JC)



6-2 – Jr. – F Columbus, Ga. (Columbus HS)



5-5 – Jr. – T – G Houston, Texas (North Shore HS/Texas)



6-1 – R-Sr. – F Miami, Fla. (Miami County Day HS/Stony Brook)



5-6 – Jr. – G Hopkins, S.C. (Lower Richland HS)



5-6 – Sr. – G Memphis, Tenn. (Houston HS)



5-10 – Fr. – G Stanford, Ky. (Lincoln County HS)



6-3 – R-Sr. – TR – C Gainesville, Va. (NC State/Paul VI HS)



6-2 – So. – F Las Vegas, Nev. * sitting out 2019-20 season due to NCAA transfer rules



Head Coach 13th Season Louisville, Miss.



Associate Head Coach (8th overall at UK) LaGrange, Ky.



Assistant Coach (9th overall at UK) Americus, Ga.



Assistant Coach (9th overall at UK) Winter Haven, Fla.



Asst. AD/Director of Ops. (10th overall at UK) Somerset, Ky.





RHYNE HOWARD · 6-2 · SOPHOMORE · GUARD · CLEVELAND, TENN.

- Only player in program history to record 25+ points in 5 straight games. Scored 37 vs. Tennessee and school-record tying 43 at Alabama.
- Hit seven 3s against UT and Alabama. First UK player to hit seven or more 3s in consecutive games. First UK player to score 37+ in consecutive games.
- Missed three games due to finger injury but returned vs. Arkansas and has scored 20+ in every game since including 26 vs. Miss. State.



SABRINA HAINES · 5-10 · RS-JUNIOR · GUARD · PHOENIX, ARIZ.

- Is 50-of-119 from 3 this season, including hitting two or more 3s in 8 of last 12 games. Has 10+ points in 16 games. Has 3+ 3s in 10 games.
- Clutch for Kentucky against Auburn with season-high tying 17 points hitting four 3s with five rebounds. Had 15 points vs. TAMU with three 3s.
 Huge for Kentucky in its win vs. Alabama at home, hitting four 3s with six rebounds and four assists. Played 37 minutes in the game with 14 points.



JAIDA ROPER · 5-6 · SENIOR · GUARD · MEMPHIS, TENN.

- Amazing performance vs. Winthrop with a career-high 30 points, going 12-of-13 from the field and 3-of-4 from 3 with four assists.
- Scored 14 points vs. Miss. St. going 7-of-8 from free-throw line with five assists. Has started the last 14 games for UK. Had 6 assists at Ole Miss.
- Career-high eight assists against Stetson and leads Kentucky with 88 assists this season, adding 28 steals. Scored 10+ in 10 games.



KEKE MCKINNEY · 6-1 · JUNIOR · FORWARD · KNOXVILLE, TENN.

- Missed 4 games due to severe headaches but returned vs. Auburn with 13 points (6-6 FG, 1-1 3FG) with eight rebounds. Had five blocks vs. Bama.
- Hit two big 3s and went 3-of-4 from the field against Tennessee with four rebounds, a block, assist and steal. Is 15-of-40 from 3 this season.
- First career double-double against Stetson with 10 points and 10 rebounds in 32 minutes of play. Leads UK this season with 36 blocks.



TATYANA WYATT · 6-2 · JUNIOR · FORWARD · COLUMBUS, GA.

- Started 20 games this season averaging 5.3 points and second with 3.9 rebounds. Career-high tying 10 rebounds against Stetson with nine points.
- Played key minutes in Kentucky's win vs. Mississippi State with eight points and six rebounds adding a block. Had 9 points and a block at Ole Miss.
- Strong performance against Winthrop with 10 points and six rebounds going 4-of-8 from the field and 2-of-2 from 3. Is 9-of-21 from 3 this year.



BLAIR GREEN \cdot 6-0 \cdot SOPHOMORE \cdot GUARD \cdot HARLAN COUNTY, KY.

- Has started 7 games. Best game vs. TAMU with career-high tying 13 points hitting three 3s. At Ole Miss, went 4-of-5 from FG, 2-2 from 3 for 10 pts.
- Tied a career high in scoring against Winthrop with 13 points, going 5-of-13 from the field and 2-of-5 from 3 with four rebounds and two steals.
- Scored 12 points vs. Morehead State and Grambling State, marking the first time she has accomplished the feat in consecutive games in her career.



- Started against Missouri and scored a career-high 18 points going 8-of-14 from the field with a 3-pointer, five rebounds, three assists.
- Led Kentucky against Middle Tennessee scoring a team-high 16 points with six rebounds and three assists. Had career-high 8 assists against MSU.
- Off the bench to score 13 points with three steals at South Carolina. Has 72 assists this season and has led UK in assists eight times this season.



EMMA KING · 5-10 · FRESHMAN · GUARD · STANFORD, KY.

- Played a season-high 17 minutes against Winthrop scoring three points with two rebounds and two assists. Has played in 12 games.
- Came off the bench to play 12 minutes and knocked down two 3s in the season opener vs. Mount St. Mary's. Hit a 3 against Charlotte.
- Led Lincoln County in scoring as a senior averaging 18.5 points and 7.3 rebounds while hitting 44.3 percent from the field and 38.2 percent from 3.



CHASITY PATTERSON · 5-6 · JUNIOR · GUARD · HOUSTON, TEXAS

- Career game against Arkansas scoring 32 points going 11-of-18 from the field, 5-of-7 from 3 and 5-of-5 from the FT line with four rebounds.
- Great performance against Mississippi State with 15 points, going 6-of-11 from the field and 3-of-4 from the free-throw line with three rebounds.
- First game at Kentucky was win at Cal, scoring nine points with four steals and four rebounds. Had 12 points vs. Mizzou, including 10pts in 2nd qtr.



OGECHI ANYAGALIGBO · 6-1 · RS-SENIOR · FORWARD · MIAMI, FLA.

- Strong performance off the bench against Tennessee, playing 21 minutes with six points and five rebounds, playing great interior defense.
- Huge 22 minutes in the post at Middle Tennessee with 10 points and seven rebounds, going 5-of-7 from the field. Started vs. Alabama with 7 pts.
- Best game came at Tennessee last season, recording a season-high 13 points on 6-of-7 shooting with three rebounds and a steal.



NAE NAE COLE · 6-3 · RS-SENIOR · CENTER · GAINESVILLE, VA.

- Huge career-high 22 minutes against Texas A&M scoring four points with two rebounds a block and a steal. Played great interior defense vs. TAMU.
- Played six minutes against Austin Peay and scored seven points with a rebound going 3-of-4 from the field and 1-of-2 from the free-throw line.
- Played 11 minutes at Virginia her home state scoring four points with one rebound. Was a perfect 4-of-4 from the free-throw line in the game.



KAMERON ROACH · 5-6 · JUNIOR · GUARD · HOPKINS, S.C.

- Played in 13 games in 2018-19 seeing 4.2 minutes per game before she tore her Achilles towards the end of 2018-19.
- Is still recovering from the injury last season but should be available for Kentucky closer to league play.
- Saw six minutes in the 2018-19 season opener vs. Alabama State with three steals, four rebounds and recorded her first 3 in a game



DEASIA MERRILL · 6-1 · FRESHMAN · FORWARD · VILLA RICA, GA.

- Will miss the 2019-20 season due to an ACL injury in her right knee that she sustained in preseason practice.
- Was a three-time Atlanta Journal-Constitution First-Team All-State performer and was class 5A player of the year as a senior averaging 25.6 points, 15.4 rebounds, 6.3 assists, 5.2 steals and 4.2 blocks per game



DRE'UNA EDWARDS · 6-2 · SOPHOMORE · FORWARD · LAS VEGAS, NEV.

- Transfered to UK after her freshman season at Utah averaging 11.6 points and 6.7 rebounds en route to Pac-12 Freshman of the Year honors.
- Scored 20 or more points three times for the Utes, including 18 double-digit scoring games. Had 21 points vs. UCLA and Arizona.
- Will miss the 2019-20 season due to NCAA transfer rules and a torn ACL she sustained at the end of the 2019 season.



NATIONAL POLLS

NATIONAL PULLS						
	THE ASSOCIATED PRESS TOP 25					
1	South Carolina(27)	24-1	747			
2	Baylor(2)	23-1	713			
3	Oregon(1)	24-2	700			
4	Stanford	23-3	620			
5	Louisville	23-3	611			
6	UConn	21-3	605			
7	Maryland	22-4	557			
8	UCLA	21-3	554			
9	Mississippi State	22-4	516			
10	NC State	22-3	481			
11	Arizona	21-4	460			
12	DePaul	24-3	413			
13	Gonzaga	25-2	337			
14	Kentucky	19-5	320			
15	Oregon State	19-6	311			
16	Texas A&M	20-5	307			
17	Florida State	20-5	269			
18	Northwestern	22-3	263			
19	Iowa	21-5	203			
20	South Dakota	24-2	167			
21	Arizona State	18-8	143			
22	Arkansas	20-5	128			
23	Missouri State	21-3	122			
24	Indiana	20-7	87			
25	Princeton	19-1	52			
Other LIK opps receiving votes: ISUS Teppesson E						

Other UK opps receiving votes: LSU 6, Tennessee 5

USA TODAY/COACHES PRESEASON TOP 25				
1	South Carolina(20)	25-1	761	
2	Baylor(8)	23-1	746	
3	Oregon(3)	24-2	725	
4	Stanford	23-3	653	
5	UConn	21-3	650	
6	Louisville	23-3	611	
7	UCLA	22-3	572	
8	Maryland	22-4	537	
9	Mississippi State	22-4	515	
10	NC State	22-3	500	
11	Arizona	21-4	462	
12	DePaul	24-3	428	
13	Gonzaga	25-2	365	
14	Oregon State	19-7	318	
15	South Dakota	24-2	305	
16	Kentucky	19-5	288	
17	Texas A&M	20-5	259	
18	Florida State	20-5	258	
	Missouri State	21-3	258	
20	Northwestern	22-3	219	
21	lowa	21-5	141	
22	Florida Gulf Coast	26-2	140	
23	Princeton	19-1	117	
24	Arizona State	18-8	95	
25	Arkansas	20-5	74	
Oth	or LIK opper receiving votes: ISLLA	Tonnossoo	1	

Other UK opps receiving votes:	LSU 4, Tennessee 1

	WEEK-BY-WEEK		
DATE	A	Ρ	COACHES
Preseason	1	3	16
Nov. 12	1	3	
Nov. 19	1	3	14
Nov. 26	1	4	14
Dec. 3	1	5	14
Dec. 10	1	4	11
Dec. 17	1	4	13
Dec. 24	1	3	13
Dec. 31	1	3	13
Jan. 7	1	4	14
Jan. 14	1	1	11
Jan. 21	1	2	13
Jan. 28	1	3	13
Feb. 4	1	5	15
Feb. 11	1	8	19
Feb. 18	1	4	16
Feb. 25			
March 4			
March 11			
March 18			

BY THE BIG BLUE NUMBERS

career points for Rhyne Howard, ranking 31st all-time at UK

wins in Kentucky Women's Basketball history

points for Rhyne Howard this season, ranking 6th nationally

wins by Coach Mitchell in his 13 seasons at Kentucky

3-pointers made this season which ranks 23rd in the nation

percent graduation rate under Coach Mitchell

number of ranked teams UK had defeated under Coach Mitchell

players have received All-SEC honors under Coach Mitchell

straight semesters with a overall team GPA above a 3.0

straight seasons ranking top 25 in national attendance

NCAA Tournament appearances under Coach Mitchell

Sweet 16 appearances under Coach Mitchell

5

KENTUCKY'S RECORD WHEN...

SEC 8-1 1-3 1-0 0-0

8-4 5-0

4-4

9-2

0-2

0-1 0-1 9-3 5-2

3-1

1-0 0-0

0-0

0-0

2-0

4-0 7-2

9-2

5-4 2-3 0-2 0-2 3-0 6-4

9-3 0-0

0-1 2-0

5-2

2-0 8-3 1-1

1-2 6-2

4-2 2-0

2-2 2-0 3-2

0-0 9-4

3-0 1-0

2-1

0-0

3-3 0-0

0-0

3-2 1-1 4-0

5-4

1-1 6-3

2-0

9-2

0-2 0-0

7-2

2-2 0-0

3-1

6-3 0-0

0-0 2-2

6-2 0-0

1-0

0-0 0-0 0-0

1-0 0-0

0-0

5-1 0-0

0-0 3-3

0-0

0-0 6-2

3-2 0-0

0-0

	ALL
Leading or tied at halftime	17-2
Trailing at halftime	3-3
Shoot 50 percent or higher Shoot 60 percent or higher	4-0 0-0
Shoot less than 50 percent	16-5
Shoot higher percentage than opp.	13-0
Shoot lower percentage than opp Opp. shoot worse than 50 percent	7-5 20-2
Opp. shoot 50 percent or higher	0-3
Opp. shoot 60 percent or higher	0-1
Score less than 60 points	1-1
Score 60 or more points Score 70 or more points	19-4 11-2
Score 80 or more points	7-1
Score 90 or more points	2-0
Score 100 or more points Opp. score 30 or less points	0-0 0-0
Opp. score 40 or less points	3-0
Opp. score 50 or less points	9-0
Opp. score 60 or less points	14-0
Opp. score 70 or less points Opp. score 80 or less points	18-3 20-3
Opp. score 60 or more points	6-5
Opp. score 70 or more points	2-3
Opp. score 80 or more points	0-2
Opp. score 90 or more points Outrebound or same as opponent	0-2 11-0
Outrebound or same as opponent Outrebounded by opponent	9-5
Commit fewer turnovers than opp.	19-4
Commit same turnovers as opp. Commit more turnovers than opp.	0-0 1-1
Commit single digit turnovers	4-1
Force 20 or more turnovers	15-2
Force 25 or more turnovers	5-0
Make 6 or more 3-pointers Make 5 or fewer 3-pointers	17-4 3-1
Opp. make 6 or more 3-pointers	4-2
Opp. make 5 or fewer 3-pointers	14-3
Game decided by 10 pts or less: Game decided by 1-5 pts:	6-3
Game decided by 1-5 pts: Game decided by 6-10 pts:	4-1 2-2
Game decided by 11-15 pts:	3-0
Game decided by 16+ pts:	11-2
Overtime games: Televised games:	0-0 18-5
SEC Network+	10-0
ESPNU	1-0
ESPN2	2-1
ESPN+ SEC Network	1-0 3-3
ESPN	0-1
ACC Network Extra	1-0
Games vs. AP ranked opponents: Games vs. AP Top 10	3-3 1-2
Games following a loss:	5-0
Games following a win:	14-5
More points in the paint than opp.:	7-1 8-4
Fewer points in the paint than opp.: Same points in the paint than opp.:	5-0
More points off turnovers:	19-3
Fewer points off turnovers:	1-2
Same points off turnovers: More bench points than opp.:	0-0 13-2
Fewer bench points than opp.:	7-3
Same bench points as opp.:	0-0
More 2nd-chance points than opp.: Fewer 2nd-chance points than opp.:	13-1 7-4
Same 2nd-chance points than opp.:	0-0
One UK player scores 10+:	1-0
Two UK players score 10+:	5-2
Three UK players score 10+ Four UK players score 10+:	10-3 1-0
Five UK players score 10+:	3-0
Six UK players score 10+:	0-0
Seven UK players score 10+: Eight UK players score 10+:	0-0 0-0
On Monday:	1-0
On Tuesday:	2-0
On Wednesday:	4-0 6-1
On Thursday: On Friday:	6-1 0-0
On Saturday:	2-0
On Sunday:	5-4
In November: In December:	6-0 5-1
In January:	6-2
In February:	3-2
In March: In April:	0-0 0-0
	0-0

SERIES HISTORY VS. SOUTH CAROLINA

• Kentucky leads the all-time series in games played against South Carolina 34-32. UK leads the series in games played in Lexington 20-10 but SC has won four straight in Lexington.

- The two teams met earlier this season with SC earning a 99-72 victory in Columbia.
- South Carolina has won seven of the last nine meetings overall.

OFFENSE EXPLODES AT OLE MISS

- Kentucky's 42-point win was its fourth largest margin of victory in an SEC game in program history, largest margin of victory in an SEC road game in program history, and largest margin of victory in an SEC game since Jan. 20, 2013 vs. Auburn (44 points).
- UK's 94 points in the game was a season high and the most points UK has scored in an SEC road game since also scoring 94 against Vanderbilt on Jan. 23, 2983.
- The 58 points scored in the second half by Kentucky was more than 14 of their opponents' total points scored in a game this season. UK also had a +14 rebounding margin in the game which was its best in an SEC road game since +15 at LSU on Jan. 19, 2017. UK's 23 assists was also its most assists in an SEC game since Jan. 26, 2016 vs. Ole Miss.
- Five Wildcats scored in double figures in the game for the third time this season and the first time in league play. UK is 3-0 when five or more players scoring 10+ this season.
- UK hit 11 3s in the game with seven players hitting a shot from long range.

DEFENSE ANSWERS CALL IN WIN VS. NO. 6 MISSISSIPPI STATE

- Kentucky earned its biggest win of the season vs. No. 6 Mississippi State, limiting the Bulldogs to a season-low tying 62 points en route to a 73-62 win. The Wildcats held the Bulldogs to nine points in each the first and third quarter tying a season-low points scored in a quarter for MSU and the first time they had been held to single digits twice in a game.
- The win for Kentucky was its first over a top-10 team since taking down No. 2/3 Mississippi State back in February 2017 in Lexington.
- Rhyne Howard led Kentucky with 26 points adding 10 rebounds for her 10th double-double of the season. Chasity Patterson scored 15 points while Jaida Roper scored 14 points going 7-of-8 from the free-throw line. UK outscored the Bulldogs 22-9 in the third quarter and then scored the first four points of the fourth quarter to take its lead to 20 before MSU ended the game on a 21-12 run to close the gap late.

PATTERSON'S CAREER DAY NOT ENOUGH AT NO. 25 ARKANSAS

- Rhyne Howard returned for the first time since injuring her finger against Arkansas and scored 20 points but it was junior guard Chasity Patterson that stole the show with a careerbest 32 points, going 11-of-18 from the field, 5-of-7 from 3 and 5-of-5 from the free-throw line. Patterson had four rebounds in the game as well.
- Her performance was the bright spot for Kentucky, who gave up a season-high 103 points to the Razorbacks, who went 14-of-21 from 3, shot 59.3 percent from the field as a team and outrebounded UK by 14. Arkansas scored 65 points in the second half.

WILDCATS FOUND WAYS TO WIN WITHOUT HOWARD

- UK's win vs. Alabama was Kentucky's second without its star guard Rhyne Howard, who
 missed three games with a fractured finger on her left (non-shooting) hand. It was Sabrina
 Haines that stepped up big for Kentucky against the Tide, scoring 14 points and hitting
 four 3s. Jaida Roper had 10 points while Chasity Patterson had 11 points. UK's three post
 players McKinney had 9 points while Wyatt and Anyagaligbo had 7 points played well
 vs. Alabama. It was the first time this season those three have each scored 7+ in the same
 game. UK hit seven 3s in the game vs. Alabama and scored 21 points off turnovers. UK's 18
 assists against Alabama was a season-high in an SEC game for the Wildcats.
- Prior to UK's disappointing loss to Florida, UK played a complete game against Missouri defeating the Tigers 62-47 in Columbia. Amanda Paschal was the star for UK in the game scoring a career-high 18 points going 8-of-14 from the field with five rebounds. Blair Green scored 11 points, hitting two 3s and led UK for the first time in her career with 7 rebs.
- UK's loss to Florida came after the Wildcats had a 29-19 lead at halftime before allowing UF to score 51 points in the second half. The Wildcats hit just three 3s in the game and shot 37.9 percent from the field. UF outrebounded UK 45-27 including 17 offensive rebounds.
- In its three games without Howard, UK averaged 63.3 points per game, hit 40.2 percent from the field, 23.7 percent from 3 and allowed 59.7 points per game with a -10 rebounding margin. UK's turnover margin during that stretch was +9.3.

KENTUCKY HANGS ON LATE VS. AUBURN

 It looked to be another impressive SEC victory in the making vs. Auburn with Kentucky up 42-22 with 3:02 to go in the second quarter but things turned quickly as Auburn got hot from the field and the Wildcats got cold. AU went on a 29-9 run over the next 14 minutes to tie the game 51-51 with 8:40 to go. UK would end on a 17-10 run to secure the win.

- Sabrina Haines was the bright spot for Kentucky in the third quarter. The guard hit a free throw with 2:28 remaining in the quarter - which was UK's first point of the stanza - and followed with back-to-back 3s to propel UK to a 51-47 lead at the end of the quarter. Haines finished with a season-high tying 17 points, hitting four 3s with five rebounds.
- Howard, who left the game in the third quarter with a dislocated finger, provided heroics for Kentucky when she returned with just over four minutes remaining. The guard scored in the paint (with her injured left hand), hit two clutch free throws, got a steal and sunk another free throw and then went and got a block on the other end to secure the win.
- KeKe McKinney was huge in the game. She went 6-of-6 from the field, 1-of-1 from 3 for 13 points and eight rebounds, adding a steal and block. She played a team-high 29 minutes.

CATS DOWN NO. 12 TEXAS A&M WITH BALANCED SCORING, DEFENSE

- It was an all-around great performance for the Wildcats against No. 12 Texas A&M with three players scoring in double figures including a career-high 13 points from Blair Green, who hit three 3s. Rhyne Howard led UK with 24 points - 10 in the 4th quarter - while Sabrina Haines hit three 3s and scored 15 points. Howard also had 11 rebounds for her third double-double of the season. TAMU's 54 points tied its fewest point total of the season.
- The second quarter was a bright spot in the game as Howard was sidelined most of the quarter with foul trouble but UK still scored 21 points with Green, Patterson and Haines combining for 14 points. Nae Nae Cole was huge defensively in the game, limiting TAMU's posts from scoring. Cole ended with four points in a career high 22 minutes of play.
- UK won the game 76-54 scoring 27 points in the 4th quarter marking back-to-back 20+ point wins in SEC play for the first time since 2012-13 when UK did it three times.
- The Aggies entered the game averaging 43.6 rebounds per game with a +11.9-rebounding margin but the Wildcats out rebounded TAMU 33-29. This is the second game in a row that the Wildcats have won the rebounding margin.

PATTERSON, DEFENSE SHINE IN ROAD WIN AT FLORIDA

- Chasity Patterson scored 20 points, including 13 in the first half when the Wildcats were struggling to score to lift UK past Florida, 65-45. Patterson hit two 3s late in the second quarter to push UK into a 28-23 halftime lead it would not relinguish. Sabrina Haines had 12 points hitting two 3s while Rhyne Howard led UK with 22 - scoring 18 in the second half.
- The UK defense was superb in the game, limiting Florida to a then-season-low 45 points. The Gators did not score more than 12 points in a quarter marking the fourth time this season UK has limited an opponent to 12 points or less in every quarter and the first time UK has done that in a road game. The Gators were coming off scoring 83 points at Auburn and 68 points at home to Vanderbilt. UK went just 22-of-70 from the field in the game and 6-of-24 from 3, but forced 25 turnovers and had 31 points off those miscues to secure the win.

HOWARD TIES SCHOOL RECORD WITH 43 POINTS VS. ALABAMA

- Rhyne Howard tied the Kentucky women's record with 43 points as the Wildcats beat Alabama 81-71 at Coleman Coliseum. Howard tied the school record of Jennifer O'Neill, who scored 43 points against Baylor on Dec. 6, 2013 in four overtimes.
- This night belonged to the sophomore as she played 39 minutes, making 14-of-21 from the floor, including 7-of-11 from behind the arc. The seven 3s tied her own school record as well. Howard also made 8-of-13 at the line and led the team with six rebounds.
- Howard became the first player in UK history to record five straight games with 25+ points. She also is the first player in program history to score 37+ points in consecutive games. The 43 points are the most scored by an SEC player this year and the fourth most nationally.
- As a team, Kentucky hit 16-of-31 from behind the arc, setting a school record for most 3s made in a game. The previous record was 14, set on January 8, 2012 against Miss. State.

HOWARD DAZZLES VS. TENNESSEE

- Rhyne Howard scored 37 points, which was the most points a UK player has ever scored against Tennessee, leading the Wildcats to a 80-76 win over Tennessee in Memorial.
- Howard's 37 points are the third most points scored in a game by an SEC player this season as she hit a school-record tying seven 3s in the game while leading Kentucky in rebounds (9), assists (5), steals (3) and blocks (2). Howard is the fifth UK player ever to score 37+ points.
- Sabrina Haines scored 11 points in the game while KeKe McKinney scored eight points with four rebounds. As a team, Kentucky hit a 13 3-pointers while scoring 28 points off 21 Tennessee turnovers. UK's 80 points were the most UT has allowed in a game this season.
- The win was only the 13th all-time for the Wildcats against Tennessee, including 10th alltime win in Lexington against the Lady Vols. It also marked back-to-back wins against UT, marking only the second time in program history UK has won consecutive meetings.

KENTUCKY'S POSTSEASON RESUME

Kentucky has put together a strong postseason resume this season. Currently, UK has a 24



KENTUCKY UNDER COACH M	IITCHELL
(2007-Present)	Total
(2007-Present) Home Games	182-42
Memorial Coliseum	
Rupp Arena	
Road Games	83-67
Neutral Sites	
SEC Games:	128-74
Home	
Road	
Regular season, non-conference	
Home	
Road	
Neutral	
vs. ranked teams in non-conference	
SEC Tournament	
NCAA Tournament WNIT	
Leading or tied at halftime	
Trailing at halftime	
Shoot 50 percent or higher	
Shoot less than 50 percent	
Shoot higher percentage than opp	
Shoot lower percentage than opp.	
Shooting same percentage as opp	
Opp. shoots worse than 50 percent	
Opp. shoots 50 percent or higher	10-42
Score fewer than 60 points	
Score 60 or more points	271-75
Score 70 or more points	
Score 80 or more points	110-6
Score 90 or more points	
Score 100 or more points	
Opp. scores 30 or fewer points	
Opp. scores 40 or fewer points	
Opp. scores 50 or fewer points	
Opp. scores 60 or fewer points	
Opp. scores 70 or fewer points Opp. scores 80 or fewer points	
Opp. scores 60 or more points	
Opp. scores 70 or more points	
Opp. scores 80 or more points	
Opp. scores 90 or more points	2-12
Outrebounds or same as opponent	
Outrebounded by opponent	
Commits fewer turnovers than opp	
Commits same turnovers as opp.	4-10
Commits more turnovers than opp	
Force 30 or more turnovers	
Makes 6 or more 3-pointers	
Makes 5 or fewer 3-pointers	134-89
Game decided by 10 pts or fewer:	115-74
Game decided by 1-5 pts:	
Game decided by 11-15 pts:	
Game decided by 16+ pts:	
Overtime games Televised games	
Games vs. ranked opponents	
Games vs. top 10 ranked opponents	
Games following a loss	
Games following a win	204-95
More points in the paint than opp	204-33
Fewer points in the paint than opp	80-87
Same points in the paint than opp	
More bench points than opp	223-58
Fewer bench points than opp	
Same bench points as opp	
More 2nd-chance points than opp	198-62
Fewer 2nd-chance points than opp	
Same 2nd-chance points as opp	
On Monday On Tuesday	
On Wednesday	
On Thursday	
On Friday	
On Saturday	
On Sunday	
In November	
In December	
In January	72-39
In February	57-34
In March	
In April	0-1

SEC STANDINGS (2/21/20)

Team	SEC	Pct.	All
South Carolina	13-0	1.000	26-1
Mississippi State	11-2	.846	23-4
Texas A&M	9-4	.692	21-5
Arkansas	9-4	.692	21-5
Kentucky	9-4	.692	20-5
LSU	8-5	.615	18-7
Tennessee	7-6	.538	17-9
Alabama	5-8	.384	15-11
Florida	5-8	.384	14-12
Georgia	5-8	.384	14-12
Missouri	4-9	.307	7-19
Vanderbilt	3-10	.230	13-13
Auburn	3-10	.230	9-15
Ole Miss	0-13	.000	7-19
# Desular second			

- Regular season champions^ - Tournament champions

CAREER DOUBLE-DOUBLES

TATYANA WYATT: 1 CAREER (0 SEASON)

2017-18 (1) 20 points, 10 rebounds vs. Evansville, 12-5-17

KEKE MCKINNEY: 1 CAREER (1 SEASON) 2019-20 (1)

10 points, 10 rebounds vs. Stetson, 11-13-19

RHYNE HOWARD: 10 CAREER (5 SEASON) 2019-20 (5)

- 14 points, 11 rebounds vs. Mount St. Mary's, 11-5-19
- 13 points, 11 rebounds at Virginia, 11-16-19
- 22 points, 11 rebounds vs. Texas A&M, 1-17-20
- 26 points, 12 rebounds at LSU, 1-19-20
- 26 points, 10 rebounds vs. Miss. State, 2-16-20 2018-19 (5)
- 25 points, 12 rebounds vs. North Carolina, 11-24-18
- 17 points, 10 rebounds vs. Morehead State, 11-28-18
- 25 points, 10 rebounds at Louisville, 12-09-18
- 20 points, 11 rebounds vs. Ole Miss, 1-13-19
- 18 points, 14 rebounds vs. Arkansas, 2-17-19

RPI with a 48 strength of schedule. UK has eight wins over top-100 RPI teams defeating Mississippi State (12), Texas A&M (13), Tennessee (55), Virginia (60), Middle Tennessee (63), Alabama twice (82) and Charlotte (54). Three of those came on the road.

- The Wildcats only loss outside the top-40 RPI was their setback vs. Florida, who has a 138 RPI. It is worth noting UK did not have national player of the year candidate Rhyne Howard for that game due to injury and earlier in the season fully healthy won at UF by 20 points. If you remove the Florida loss, UK's other four losses have all come to RPI top-40 teams and its average RPI loss would be 17. Teams nationally with an average RPI loss of 17 or below and 5 or less losses are Arizona, Baylor, Maryland, Northwestern, Oregon, Princeton, South Dakota, Stanford, and UConn.
- UK's reaming games are South Carolina (2), Georgia (88) & Vanderbilt (119).

HISTORIC NIGHT IN A HISTORIC VENUE VS. WINTHROP

- It was the Jaida Roper show for Kentucky in its win vs. Winthrop in Rupp Arena as the senior guard scored a career high 30 points doubling her previous high of 15. Roper went 12-of-13 from the field in the game for 92.3% which is the third best field-goal percentage by a player in a single game in program history. Roper is the first UK player to hit over 90 percent from the field in a game since Jennifer Humphrey vs. Mississippi State on Jan. 25, 2007.
- As a team, Kentucky scored a season-best 91 points and went 33-of-63 from the field and 13-of-23 from long range. UK hit 11 3-pointers in the first half which tied the program record for most 3s hit in the first half. UK also hit 11 3s against Detroit on Dec. 1, 1993.

DEPTH EVIDENT EARLY FOR WILDCATS

- All 11 players on UK's roster that have played this season have scored 20 or more points.
- Kentucky has had three different players score 30+ points in a game this season marking only the third time in program history the Wildcats have accomplished that. The first time that happened was 1981-82 when Valerie Still, Leslie Nichols and Lea Wise accomplished the feat. The 1983-84 team also did it with Nichols, Lisa Collins and Karen Mosley each scoring 30+.
- Kentucky scored 50 bench points against Winthrop marking the first time UK has scored 50 bench points in a game since it had 50 against East Tennessee State in the first round of the NCAA Tournament on March 20, 2015. The Wildcats had 45 bench points against Arkansas. UK is 13-2 this year when it has more bench points.
- This is the first time in school history that Kentucky has had two different players score 30+ points in an SEC road game in the same season (Howard 43 at Alabama; Patterson 32 at Ark.)

OFFENSE COMING TOGETHER

- The seven-game home stretch (Nov. 21-Dec. 15) for UK brought the Wildcat offense back to life after a slow start to the season offensively in its first four games. During the homestand, UK bested or tied its season high in points five times. The stretched started with 79 points against Morehead State before 81 points against Grambling State and Austin Peay. UK scored 86 points against Charlotte, who was 6-1 to start the game and has two wins over Power 5 schools in Boston College and Wake Forest, before 79 points against Samford. UK posted a season-high 91 points against Winthrop.
- Against Austin Peay, UK shot a season-best 56.7 percent from the field with 21 assists. Against Charlotte, UK scored 29 points in the first quarter, which was the most in a first quarter this season and the second most in any quarter this year before the Wildcats busted open the gates against Winthrop with 32 first-quarter points. The 32 points were the most in any quarter this season for UK. UK had a season-best 23 assists against Samford.
- UK scored 54 first-half points against Winthrop, which was a season high.
- Although UK lost by 20+ at South Carolina to start league play, the Wildcat offense played well. UK scored its third most points in a road game against an AP Poll Top 5 opponent in the Mitchell era (72) (83 at No. 3 Notre Dame, Dec. 18, 2011; 75 at No. 5 Louisville, Dec. 9, 2018). The 72 points were the most that SC had allowed an opponent this season.
- UK's 80 points against UT was the most the Lady Vols had allowed in a game this season. UK scored a combined 233 points in its first three SEC games, which was the most points scored in the first three games of league action for Kentucky since scoring 252 in 1982-83.
- UK's 85 points vs. Arkansas would have won 190 of 198 SEC games in the Mitchell era.

IT'S RAINING 3S!

- After a slow start, UK has found its range from outside siting 210-for-580 from 3-point range this season for 36.2 percent. The 210 3s already ranks fourth most in program history need-ing just 30 more to tie the school record. UK is averaging 8.4 3s per game top-20 nationally.
- The 2020 team is the quickest to 200 made 3s in program history (25 games played). The quickest prior to this season was 27 games played, by last season's squad.
- The Wildcats hit 10 or more 3s in four straight games for the first time in program history. The stretch started with 10 against Charlotte before 11 against Samford and a season-best 13 against Winthrop. UK had 10 3s against UofL.
- UK has hit 10 or more 3s in 12 games this season.

- Kentucky set a school record for most made 3s in a single game (16) at Alabama.
- UK made 13+ 3s in consecutive games (UT and Bama) for the first time in school history.
- Prior to this season, Kentucky made at least 13 3s in a single game three times in school history. Kentucky has now made at least 13 3s in a single game three times this year.
- Overall this year, Howard leads UK with 66 3s made for 37 percent. She ranks top-15 nationally and 2nd in the SEC in 3s made per game at 3.0.
- Kentucky shot 36.4 percent from 3 last season which was the fourth-best 3-point field goal
 percentage for a season in program history and the second best ever during Coach Mitchell's
 tenure. UK hit 234 3-pointers, which was the second most in a season in program history. If
 UK plays 30 games this season it is on pace to hit 250 3s, which would be a school record.
- UK has had seven or more players hit a 3 in three games this season.

DEFENSE POWERING CATS

- Although SEC play has escalated UK's defensive numbers a bit especially SC's 99 points and Arkansas' 103 points - UK has allowed just 58.0 points per game which would be UK's best points allowed average since the 2012-13 team limited teams to 57.9 points per game. UK limited its first 10 opponents to 54 points or less, which was a new program record.
- In 100 quarters this season, UK has limited its opponent to 12 points or less in 49 quarters.
- Teams are shooting just 28.7 percent from long range against the Wildcats. UK has limited its opponents to four or less 3s made in 17 games this season.
- Kentucky held Miss. State to a season-low tying 62 points while holding them to just nine points in the first and third quarters. It was the first time this season the Bulldogs who were averaging over 80 points per game scored single digits in two quarters of the same game.

TURNOVERS TELL THE TALE

- In 25 games, Kentucky has forced 527 turnovers and scored 583 points off turnovers. The points off turnovers stats comprises 32 percent of UK's total points.
- UK ranks second nationally and first in the SEC in turnover margin at 8.96 per game while it is also top-20 nationally and second in the SEC in turnovers forced per game at 21.08.
- UK has scored 20+ points off turnovers in 20 games and forced 20+ turnovers in 17 games.
- Against Winthrop, UK forced a season-high 35 turnovers and scored a season-high 46 points
 off turnovers. The 46 points scored off turnovers was the most for UK since scoring 51 points
 off turnovers vs. Alabama State in the season opener last year.
- Auburn turned it over 26 times vs. UK with the Cats scoring 25 points off those turnovers.
- Kentucky forced Ole Miss into 23 turnovers and scored 31 points off those miscues.

RHYNE HOWARD FOR NATIONAL PLAYER OF THE YEAR! RHYNEHOWARD.COM

- It has been an amazing season for the reigning national freshman of the year as Rhyne Howard is averaging 23.1 points per game with 6.4 rebounds per game, 53 assists, 24 blocks and 54 steals. Howard missed three games from Jan. 30 - Feb. 6 with a finger injury. So far this season, she ranks high nationally in ...
 - * Total Points: 6th nationally, 1st in SEC
 - * Points Per Game: 2nd nationally, 1st in SEC
 - * FG Made: 25th nationally, 2nd in SEC
 - * 3PFG Made: 38th nationally, 3rd in SEC
 - * 3PFG Per Game: 12th nationally, 2nd in SEC
- Howard has scored 20+ points 16 times this year and vs. Auburn snapped a stretch with 20+ in eight straight games. She is only the second UK player every to record 20+ in eight straight games. Valerie Still accomplished the feat in a school-record 10 straight games in 1982-83.
- Howard has five double-doubles this season. She had 14 points and 11 rebounds vs. The Mount, 13 points and 11 rebounds at UVA, 24 points and 11 rebounds against Texas A&M, 26 points and 12 rebounds against LSU and 26 points and 10 rebounds vs. Miss. State.
 Howard is the first UK player since Evelyn Akhator in 2017 to record 10+ rebounds in backto-back games. Howard is only the seventh player in program history to record back-to-back double-doubles scoring 20+ points in both games and the first since Akhator in 2017.
- Howard scored 29 points against Cal including 24 in the second half and 19 in the fourth quarter. The sophomore hit a jumper in the paint with 3.0 second remaining to give UK the 63-61 win. She was 5-of-5 from the free throw line and hit four 3-pointers.
- Howard scored 25 or more points in five straight games (UofL, Cal, South Carolina, Tennessee, Alabama) becoming the first player to accomplish that feat in program history.
- The guard scored an impressive 43 points at Alabama, tying the school record for most points in a game with Jennifer O'Neill, who did it vs. Baylor in a four-overtime game. Howard went 14-of-21 from the field, 7-of-11 from 3 and 8-of-13 from the free-throw line.
- Howard's 37 points vs. Tennessee marked the most points scored by a UK player against Tennessee in program history. The native of Cleveland, Tennessee, became the fifth UK player ever to score 37 or more points in the game and the first since Makayla Epps had 42 against Mississippi State on Feb. 12, 2015. Howard is the first UK player to post multiple 30+ point scoring games in the same season since Epps did it three times in 2016-17.



20-POINT SCORING GAMES

RHYNE I	HOWARD	26	
29	vs. Southern	11/11/18	
20	vs. UCLA	11/23/18	
25	vs. North Carolina	11/24/18	
25	at Louisville	12/09/18	
25	vs. Murray State	12/21/18	
20	vs. Ole Miss	1/13/19	
21	at Texas A&M	1/27/19	
23	at Alabama	2/11/19	
25	vs. Missouri	3/8/19	
21	at NC State	3/25/19	
24	vs. Stetson	11/13/19	
24	vs. Morehead State	11/21/19	
27	vs. Grambling State	11/26/19	
29	vs. Charlotte	12/04/19	
30	vs. Samford	12/08/19	
26	vs. Louisville	12/15/19	
29	at California	12/21/19	
28	at South Carolina	01/02/20	
37	vs. Tennessee	01/05/20	
43	at Alabama	01/09/20	
22	at Florida	01/12/20	
24	vs. Texas A&M	01/16/20	
26	at LSU	01/19/20	
20	at Arkansas	02/09/20	
26	vs. Mississippi State	02/16/20	
21	at Ole Miss	02/20/20	
TATYAN	A WYATT	1	

TATYANA	A WYATT	1			
20	vs. Evansville	12/5/17			
JAIDA RO	1				
30	vs. Winthrop	12/11/19			
CHASITY PATTERSON 3					
20	at Florida	01/12/20			
25	vs. Florida	02/02/20			
32	at Arkansas	02/09/20			

2019-20 HONORS

RHYNE HOWARD

- Citizen Naismith Trophy Top 50 Watch List
- John R. Wooden Award Top 30 Watch List
- Cheryl Miller Award Preseason Watch List
- WBCA Preseason Wade Watch List
- Preseason All-SEC First Team (league media)
- Preseason All-SEC First Team (league coaches)
 USBWA Ann Meyers Drysdale Award Watch List
- SEC Player of the Week (12/10/19)
- SEC Player of the Week (1/07/20)
- SEC Player of the Week (1/12/20)
- SEC Player of the Week (2/18/20)
- espnW National Player of the Week (1/06/20)
- John R. Wooden Award Top-25 Midseason
- John R. Wooden Award Late Season Top 20
- Citizen Naismith Trophy Top 30 Midseason Watch List
- Cheryl Miller Award Finalist
- Dawn Staley Award Midseason Watch List

ENTUCKY 🖪

		CTADT		DECODDE		
		START	ING LINEUP	RECORDS		
Team	G	G	G	F	F	Result
Mt. St. Mary's	Paschal	Haines	Howard	McKinney	Wyatt	W, 67-44
Middle Tenn.	Paschal	Haines	Howard	McKinney	Wyatt	W, 67-52
Stetson	Paschal	Haines	Howard	McKinney	Wyatt	W, 67-48
Virginia	Paschal	Haines	Howard	McKinney	Wyatt	W, 50-47
Morehead St.	Paschal	Haines	Howard	McKinney	Wyatt	W, 79-54
Grambling St.	Paschal	Haines	Howard	McKinney	Wyatt	W, 81-35
Austin Peay	Paschal	Haines	Howard	McKinney	Anyagaligbo	W, 81-52
Charlotte	Paschal	Haines	Howard	McKinney	Wyatt	W, 86-39
Samford	Paschal	Haines	Howard	McKinney	Wyatt	W, 79-49
Winthrop	Paschal	Haines	Howard	McKinney	Wyatt	W, 91-36
Louisville	Paschal	Haines	Howard	McKinney	Wyatt	L, 67-66
Cal	Roper	Haines	Howard	McKinney	Wyatt	W, 63-61
S. Carolina	Roper	Haines	Howard	McKinney	Wyatt	L, 72-99
Tennessee	Roper	Haines	Howard	McKinney	Wyatt	W, 80-76
Alabama	Roper	Haines	Howard	Green	Wyatt	W, 81-71
Florida	Roper	Haines	Howard	Green	Wyatt	W, 65-45
Texas A&M	Roper	Haines	Howard	Green	Wyatt	W, 76-54
LSU	Roper	Haines	Howard	Green	Wyatt	L, 65-59
Auburn	Roper	Haines	Howard	Green	Wyatt	W, 68-61
Missouri	Roper	Haines	Paschal	Green	Wyatt	W, 62-47
Florida	Roper	Haines	Paschal	Green	Wyatt	L, 62-70
Alabama	Roper	Haines	Paschal	McKinney	Anyagaligbo	W, 66-62
Arkansas	Roper	Haines	Howard	McKinney	Anyagaligbo	L, 85-103
Miss. State	Roper	Haines	Howard	McKinney	Anyagaligbo	W, 73-62
Ole Miss	Roper	Haines	Howard	McKinney	Anyagaligbo	W, 94-52
S. Carolina						
Georgia						

Vanderbilt

Record by Lineuns:

1.	Paschal	Haines	Howard	McKinney	Wyatt	9-1
2.	Roper	Haines	Howard	McKinney	Wyatt	2-1
3.	Paschal	Haines	Howard	McKinney	Anyagaligbo	1-0
4.	Roper	Haines	Howard	Green	Wyatt	4-1
5.	Roper	Haines	Paschal	Green	Wyatt	1-1
6.	Roper	Haines	Paschal	McKinney	Anyagaligbo	1-0
7.	Roper	Haines	Howard	McKinney	Anyagaligbo	2-1

bold indicates last starting lineup used

COMEBACK CATS

The Cats are 95-59 (.616) in "close games" (games decided by 10 points or fewer) under Matthew Mitchell.

BIGGEST COMEBACKS

4.

- -19 Miami (Ohio), 53-34, 16:27 in second half, (won, 77-71) 11/21/00 1.
- 2. -18 Miami (Ohio), 14:35 in second half, (won, 108-102, OT) 12/21/02
 - MTSU, 31-13, 3:54 in first half (also down 46-29, 14:29 in 2nd half) (won, 68-66) 1/8/89 -18
 - Oregon State, 38-21, 2:29 in first half (won 73-70) 11/25/04 -17
 - WKU, 30-47, 17:09 in second half, (won 76-63) 12/22/03 -17
 - Villanova, 19-2, 11:52 in first half (won 63-54) 12/29/96 -17
- 7. -16 Louisville, 32-16, 6:44 in first half (won 77-68) 12/7/14
 - -16 South Carolina, 30-46 in second half, (won, 78-74) 2/14/13
 - Vanderbilt, 53-37, 11:19 in second half (won, 74-68) 1/6/89 -16
 - Ole Miss, 24-8, 6:51 in first half (won, 69-61) 2/8/07 -16
- Mississippi State, 54-39, 15:18 in second half (won, 76-67) 3/6/15 11. -15

BIGGEST COMEBACKS IN THE MITCHELL ERA

- Louisville, 32-16, 6:44 in first half (won 77-68) 12/7/14 1 -16
- South Carolina, 30-46 in second half, (won, 78-74) 2/14/13 -16
- Mississippi State, 54-39, 15:18 in second half (won, 76-67) 3/6/15 3. -15 4.
 - -14 Baylor, 40-26, 18:31 in the second half (won, 74-64) 11/17/14
 - Louisville, 21-7, 11:16 in first half (won 69-64) 12/1/13 -14
 - Louisville, 35-21, 15:08 in second half, (won, 48-47) 12/2/12 -14
 - -14 Florida, 20-6, 12:46 in first half, (won, 71-67) 3/2/12
 - -14 Mississippi St., 40-26, 18:52 in second half, (won, 76-65) 3/6/10
 - -13 North Carolina, 60-47, 3:43 in third quarter (won, 85-75) 11/24/18 -13 Auburn, 25-12, 9:52 in first half, (won, 73-71) 1/19/14
- 11.
 - -12 Arizona State, 37-25, 5:01 in second half, (won, 68-64ot) 11/15/15 -12 Cincinnati, 18-6, 13:18 in first half, (won, 58-55) 11/17/08

MEDIA INFORMATION

CREDENTIAL REQUESTS

Requests for media credentials and parking passes for 2019-20 Kentucky WBB home games should be made to Evan Crane at wesley.crane@uky.edu. Requests for UK away games should go to the media relations office of the home team.

UK WEBSITE -- UKATHLETICS.COM

Visit the official University of Kentucky Athletics web site at ukathletics.com. The official Southeastern Conference web site is secsports.com.

GET LIVE STATS ON YOUR LAPTOP!

The University of Kentucky has partnered with StatBroadcast Systems to provide stats technologies, namely its StatMonitr wireless stat monitors and online media stats, at Kentucky home women's basketball games this season. To access live game stats on your personal laptop, go to: http://kentucky.statbroadcast. com. The password is gocats 1920.

UK MEDIA CONFERENCE

Each game week in the UK Media Room head coach Matthew Mitchell will hold a press conference to discuss the upcoming game. Selected players are available following the press conference. Check with UK media relations for exact times and dates. Selected guotes from the media conference are available via ukathletics.com.

WFFKDAY INTERVIEWS

Interview Policies-General — All interviews with Kentucky women's basketball players or staff members must be arranged through the Athletics Communication and Public Relations office. Media should never contact a player or coach directly. In accordance with NCAA time management legislation, player interview requests must be submitted by Sunday at noon for the following week. Team locker rooms, and other team guarters are private team areas. Media members are not permitted in these areas unless accompanied by appropriate University personnel.

POST GAME INTERVIEWS

The visiting team coach and select players will be available in the Memorial Coliseum media room following a 10-minute cooling off period. UK's Matthew Mitchell will follow the visiting coach and UK players will be last. A member of the Athletics Communication and Public Relations staff will solicit media requests for players at the final media timeout. After the game, those players will be escorted to the interview area along with their coaches by a member of that school's media relations office as well as a representative of Athletics Communications and Public Relations. Quotes will be available for all working media in the Athletics Communications and Public Relations office and on the official UK web site, ukathletics.com.

PRACTICE SCHEDULE

Practice usually runs from 3:30 - 6 p.m. ET in the Joe Craft Center. Practices are open to the media. However, we ask you to please call in advance due to changing practice schedules during the season. Contact Evan Crane for further information.

9.

- The back-to-back career games for Howard made her the first player in program history to score 37 or more points in consecutive games. Howard is the first player in school history to have at least seven made three-point field goals in consecutive games.
- Howard has 1033 career points and became the second-fastest player in program history to 1,000 when she did it in her 53rd career game. Valerie Still hit the mark in 44 games. Now her climb up the career scoring list begins. Follow that on page 14 of the game notes.
- In 54 career games, Howard has ...
 - * Hit at least one 3 in 48 career games, including 21 this season
 - * Made three or more 3s in 23 career games, including 11 this season
 - * Made five or more 3s in 9 career games, including four this season
 - * Scored 10+ points in 47 career games, including 21 this season
 - * Scored 15+ points in 38 career games, including 16 this season
 - * Scored 20+ points in 26 career games, including 16 this season
 - * Scored 25+ points in 15 career games, including 10 this season
 - * Scored 30+ points in 3 career games all happening this season
 - * Led UK in scoring in 33 games, including 17 times this season
 - * Led UK in rebounding in 30 games, including 11 this season
 - * Led UK in assists in 14 career games, including eight this season
 - * Led UK in steals in 20 career games, including 12 this season
 - * Led UK in blocks in 18 career games, including 9 this season

HOWARD 4X SEC PLAYER OF THE WEEK, 1X ESPNW NATIONAL POW

- Rhyne Howard's strong SEC season led her to being named espnW National Player of the Week while she has earned four SEC Player of the Week honors as well. The national honor came after Howard started the new year by scoring 28 points with six rebounds and two assists at South Carolina, which was the most points she had scored in a SEC game in her career. She bested that performance against Tennessee, hitting a school-record tying seven 3-pointers with a career-best 37 points against the Lady Vols. Howard led Kentucky in points, rebounds (9), assists (5), steals (3) and blocks (2).
- Howard earned her third SEC Player of the Week honor after her school-record tying performance at Alabama and team-high 22 points against Florida, helping UK win two road games. Her fourth SEC Player of the Week honor came after she helped Kentucky defeat highly ranked Mississippi State and eclipsed the 1,000 career point mark.
- Howard shined against Charlotte and Samford earning SEC Player of the Week honors on Dec. 10 for the first time in her career. After 29 against Charlotte, Howard scored 30 vs. Samford. Against Charlotte, Howard went 10-of-18 from the field and 7-of-8 from the free throw line, adding seven rebounds and four steals. She followed by going 11-of-19 from the field and 5-of-8 from 3 against Samford with six rebounds, three assists and three steals.

HOWARD ON MULTIPLE PLAYER OF THE YEAR WATCH LISTS

- Howard is on nearly every national player of the year watch list this season. Most recently, she was tabbed a finalist for the Cheryl Miller Award and was named to the Citizen Naismith Trophy Midseason Top 30, John R. Wooden Award Late-Season Top 20 and Dawn Staley Award Midseason Watch List establishing her as a top candidate for player of the year.
- The reigning unanimous national freshman of the year, Howard earned countless preseason honors and was named to the Citizen Naismith Trophy Preseason Watch List, Cheryl Miller Award Preseason Watch List, WBCA Preseason Wade Watch List, USBWA Ann Meyers Drysdale Watch List and was Preseason All-SEC First Team by league coaches and media.
- Fans can vote for the 2020 Cheryl Miller Award at hoophallawards.com.

MCKINNEY, WYATT KEY IN POST FOR UK

- UK's two junior posts KeKe McKinney and Tatyana Wyatt have been key to the Wildcats' success this season. McKinney is averaging 28.6 minutes while Wyatt is averaging 17.2.
- Both players have played great so far this season. McKinney is posting 6.2 points and 4.8 rebounds per game while she recorded her first career double-double against Stetson with 10 points and 10 rebounds. McKinney led Kentucky with four assists against Middle Tennessee. The forward missed the final minutes of the UVA game due to injury but returned and started against Morehead State. She has a team-best 36 blocks this season, and had a season-best 5 against Alabama. McKinney had seven points and six rebounds against South Carolina and hits two 3s vs. Tennessee. McKinney missed four games in SEC play due to severe headaches but returned vs. Auburn and played a team-high 29 minutes with 13 points and eight rebounds going 6-of-6 from the field and 1-of-1 from 3.
- Wyatt scored 10 points in the opener with five rebounds and followed with seven points and five rebounds against Middle Tennessee. The junior nearly had a double-double against Stetson with 10 rebounds and nine points and Morehead with 10 points and eight rebounds. Against UofL, she scored 12 points with five rebounds hitting two 3s. She is averaging 5.3 points and 3.9 rebounds per game this season. Wyatt had eight points and six rebounds in UK's win vs. Mississippi State. It was the first time she had recorded 8+ points and 6+



Howard

UK IN NCAA/SEC STATS							
TEAM (AS OF 2/21/20)							
CATEGORY	NCAA	4	SEC	STAT			
Ast/TO Ratio	26		2	1.17			
Assists	97		5	356			
Assists/game	92		4	14.2			
Blocks	122		9	90			
Blocks/game	125		9	3.6			
Fewest Fouls	202		7	440			
Fewest TOs	14		2	303			
FG%	91		9	41.8			
FG% defense	179		9	40.0			
FT Attempts	121		8	450			
FT Made	107		8	318			
FT%	140		5	70.7			
Personal Fouls/game	225		9	17.6			
Rebound margin	241		11	-2.0			
Rebounds	292		14	852			
Rebounds/game	307		13	34.08			
Scoring Defense	507		3	58.0			
Scoring Margin	21		3 4	58.0 14.8			
Scoring Offense	41		4	72.8			
Steals	41 64		4 5	238			
Steals/game	64		4	9.5			
3FG% defense	57		3	28.7			
3FG made	23		2	210			
3FG/game	19		2	8.4			
3FG%	20		2	36.2			
TO margin	2		1	8.96			
TOs Forced	17		2	21.08			
TOs/game	14		2	12.1			
W-L%	33		5	80.0			
INDIVIDUAL							
CATEGORY		NCAA	SEC	STAT			
Ast-TO ratio- Roper		64	6	1.96			
Asts/game- Roper		198	11	3.5			
Blocks- McKinney		106	10	36			
Blocks/gm- McKinney		67	8	1.71			
Howard		192	15	1.09			
Field Goals- Howard		25	2	174			
FG%- Howard		169	12	44.2			
Points- Howard		6	1	508			
Points/gm- Howard		2	1	23.1			
Free Throws- Howard		76	5	94			
Free Throw%- Howard	ł	130	6	79.0			
Steals- Howard		76	5	54			
Steals/gm- Howard		39	3	2.45			
3PT FG Att Howard		44	3	178			
3PT FG Made- Howard	d	38	3	66			
Haines		147	5	50			
3PT FG/gm- Howard	-	12	2	3.0			
Haines		152	5	2.0			
3PT FG %- Haines		26	3	42.0			
		70	-	27.4			

79

4

37.1

NTIII:K

STAT SUPERLATIVES

Here are some UK career statistical superlatives among current players:

Most Games Played:						
120 Jaida Roper						
87 Amanda Paschal						
84 KeKe McKinney						

Most Games Started: 64 KeKe McKinney 55 Rhyne Howard

Consecutive Games Started: 55 Rhyne Howard 25 Sabrina Haines

Games with Double-Figure Scoring:					
	2019-20	Career			
Rhyne Howard	21	47			
Tatyana Wyatt	4	19			
Jaida Roper	10	23			
Sabrina Haines	16	16			
Amanda Paschal	4	9			
KeKe McKinney	3	9			
Blair Green	6	10			
Ogechi Anyagaligbo	2	3			
Chasity Patterson	8	8			

Current Streak of Consecutive Games with Double-

- Figure Scoring:
- 19 by Rhyne Howard 5 by Chasity Patterson
- 2 by Jaida Roper

1 by Blair Green, Sabrina Haines

Games with Double-Figure Rebounding:

	2019-20	Career
Rhyne Howard	5	11
KeKe McKinney	1	3
Tatyana Wyatt	1	2
Ogechi Anyagaligbo	0	1

Consecutive Games with Double-Figure Rebounding: n/a

Games with a Double-Double:

	2019-20	Career
Rhyne Howard	5	10
Tatyana Wyatt	0	1
KeKe McKinney	1	1

Consecutive Games with Double-Double:

n/a

40-point games:	<u>2019-20</u>	<u>Career</u>
Rhyne Howard	1	1
30-point games:	2019-20	Career
Rhyne Howard	3	3
Jaida Roper	1	1
Chasity Patterson	1	1
20-point games:	<u>2019-20</u>	Career
Rhyne Howard	16	26
Tatyana Wyatt	0	1
Chasity Patterson	3	3

Consecutive 20-point games: 3 by Rhyne Howard

Consecutive Games with a 3-pointer:

- 4 by Sabrina Haines
- 3 by Rhyne Howard 3 by Amanda Paschal

1 by KeKe McKinney, Blair Green, Tatyana Wyatt, Chasity Patterson

Consecutive Games with at least one steal:

- 10 by Rhyne Howard 4 by Sabrina Haines
- 2 by Ogechi Anyagaligbo
- 1 by Roper, Green, Paschal, King

rebounds in a game in league play. She had nine points at Ole Miss, hitting one 3.

Kentucky's three post players had their best game vs. Alabama. KeKe McKinney scored nine points, while Tatyana Wyatt and Ogechi Anyagaligbo each scored seven. It was the first time this season that those three have each scored seven or more points in the same game.

HAINES FITTING RIGHT IN FOR CATS

- Sabrina Haines has been a perfect fit for the Wildcats so far, sitting third on the team with 10.4 points per game. Haines is 50-of-119 from long range for 42.0 percent ranking 26th nationally and third in the SEC in 3PFG%. She has hit a 3 in 21 of her 25 games played.
- Haines started her season with seven points and eight rebounds against Mount St. Mary's, while she had 12 points going 4-of-6 from the 3-point line against Middle Tennessee. After recording eight points and six rebounds against Stetson, Haines led Kentucky in scoring at Virginia with 17 points, going 6-of-12 from the field and 2-of-4 from long range. She had 14 points and five rebounds against Morehead State. Against Charlotte, Haines scored 16 points going 3-of-4 from long range with five rebounds and three assist. She had 12 points with four rebounds against Samford, going 4-of-4 from the free-throw line.
- After five straight games with 10+ points, Haines scored three combined points against Cal and South Carolina. That slow stretch didn't last long as she has scored 10+ in eight SEC games including 11 points and five rebounds vs. Tennessee, hitting three 3s. She also had 11 vs. Bama with three 3s and 5 boards. Haines scored 12 points at Florida with four rebounds and three steals and most recently had 15 points with three 3s and three assists vs. TAMU. Haines was UK's lead scorer vs. Auburn, posting a season-high tying 17 points with four 3s.
- Haines was huge vs. Alabama, hitting four 3s and scoring 14 points to led UK. The senior hit a 3 as time expired in the third quarter and added another one to start the fourth to give UK the momentum it needed to secure the win.

KENTUCKY IN THE SPECIALTY STATS

UK's success the past few seasons could be attributed to its edge in the specialty stats. Below is a look at how UK has used these typically very important stats to its advantage:

Points in the Paint Points off Turnovers Second-Chance Points Fast Break Points **Bench Points**

UK 610, Opps. 683 UK 583, Opps. 318 UK 275, Opps. 250 UK 182, Opps. 179 UK 578, Opps. 436

KENTUCKY RANKED INSIDE TOP 20 IN BOTH MAJOR POLLS

- For the 11th time under head coach Matthew Mitchell, UK began the season ranked or receiving votes in the Associated Press Top 25 and/or USA Today/Coaches' Top 25. The Wildcats sit at No. 14 in the AP listing while they are No. 16 in the coaches' poll.
- UK has one game remaining with a ranked team, squaring off vs. No. 1/1 South Carolina.
- UK started the season ranked No. 13 in the AP poll and No. 16 in the coaches' poll, which was the highest preseason rankings for the Wildcats since the 2014-15 team started at No. 11 in the AP Top 25 and No. 10 in the Coaches' Top 25. UK has finished its season ranked in the top 25 of both major listings nine of the last 10 seasons under Mitchell.
- Kentucky has been a mainstay in the AP poll over the last 10 years. In the last 208 polls, the Wildcats have been ranked or receiving votes 191 times only being left out of 17 polls.
- Kentucky has 54 wins against ranked teams under Matthew Mitchell, including a 3-3 mark this season. The wins are vs. then-No. 6 Mississippi State, then-No. 22 Tennessee and No. 12 Texas A&M.

HOWARD WINS BACK-TO-BACK GOLDS FOR TEAM USA

- In the summers of 2018 and 2019, Rhyne Howard traded in her UK Blue and White for USA Red, White and Blue and shined on the international stage.
- In 2018, Howard played in the FIBA U18 Women's Americas Championship earning MVP honors for the event after averaging 8.5 points and 4.7 rebounds. Howard hit 45.5% from the field and 31.8 percent from long range in the event with 18 assists, 11 steals and 8 blocks.
- The following summer, Howard continued her successful stretch playing for Team USA as she led the Red, White and Blue in scoring on its way to winning the 2019 FIBA U19 World Cup championship in Bangkok, Thailand. For her efforts, Howard was tabbed to the all-tournament team. Howard, who had 10 points, seven rebounds, three assists, two steals and two blocks in the championship game, led the USA in scoring throughout the week averaging 13.1 points per game with 5.1 rebounds per game and hitting 44.7 percent from long range.

THE MAGIC "80"

The Wildcats hold a remarkable 356-24 (.936) record since 1974 when scoring 80 points or more. The last loss came at Arkansas on Feb. 9, 2020 when the Cats fell 103-85 inside Bud Walton Arena. UK is 110-6 (.948) under Mitchell when scoring 80 points or more.

UK IN OVERTIME

 UK is 30-27 all-time in overtime games, including a 11-5 mark under Mitchell, who is 13-6 in his 15-year career as a head coach in OT.

KENTUCKY ALL-TIME

 Kentucky is 843-545 (.607) in its 46th year of varsity women's basketball, including 301-130 (.698) in 13 seasons under Matthew Mitchell.

KENTUCKY ALL-TIME AT HOME

- UK is 488-175 all-time at home (.736). Kentucky is 460-158 (.744) alltime in Memorial Coliseum and 28-19 (.595) all-time in Rupp Arena.
- If you do the math, you will notice UK's losses in Memorial Coliseum and Rupp Arena are 2 more than UK has home losses. That reason is UK's NCAA Tournament Sweet 16 game vs. Washington at Rupp Arena on March 25, 2016 and its NCAA Tournament game vs. Indiana on March 18, 1983 at Memorial Coliseum cannot count towards UK's home record.

MITCHELL MOVES INTO ELITE SEC COMPANY

- Kentucky's dominating 89-57 victory over Ole Miss on Jan. 26, 2017 was an historic one for Kentucky head coach Matthew Mitchell. The win was his 97th all-time in SEC play as a head coach, which ranked him 10th alltime on the SEC's career wins list. UK's win at Arkansas on Feb. 16 was Mitchell's 100th career SEC win.
- Since arriving in Lexington in 2007, Mitchell has led Kentucky to unprecedented success. On top of leading UK to its first SEC Regular Season Championship in 30 years in 2012, Mitchell has four SEC Tournament title game appearances, 10 top-four finishes in the league and has coached 21 all-conference performances, including four SEC Player of the Year honorees.

BEST STARTS UNDER MITCHELL

- Kentucky started its season with 10 straight wins for the fifth time under Matthew Mitchell. The best start to a season under Mitchell has been 11-0 three times. Below is a look at the best starts under Mitchell and how the season ended.
- 2019-20: UK started 10-0 before falling to Louisville at Rupp Arena.
- 2015-16: UK started 11-0 before falling to Auburn to start league play. The Wildcats finished 25-8, 10-6 SEC that season and lost to Washington in the Sweet 16 at Rupp Arena.
- 2013-14: UK started 11-0 before falling to No. 2/2 Duke at Rupp Arena. The Wildcats finished 26-9, 10-6 SEC that season and lost to Baylor in the Sweet 16 in South Bend.
- 2011-12: UK started 10-0 before falling to No. 3/3 Notre Dame on the road. The Wildcats finished 28-7, 13-3 SEC and won the league regular-season title before falling to UCONN in the Elite Eight in Kingston, R.I.
- 2009-10: UK started 11-0 before falling at Middle Tennessee. The Wildcats went 28-8, 11-5 SEC that season and lost to Oklahoma in the Elite Eight that year in Kansas City.

20+ WIN SEASONS UNDER MITCHELL

 The Wildcats have won 20 or more games 20 times in 46 years of varsity basketball, including a school-record eight in a row from 2010-2017. It's important to note that UK had just 10 20-win seasons in its first 33 years of varsity women's basketball, but has 10 in 13 seasons under Mitchell.

THE KENTUCKY WBB COACHING STAFF HAS ...

- Combined the Kentucky women's basketball staff has compiled over 80 years of experience at the Division I level, including coaching or playing in a combined 42 NCAA Tournaments with eight Final Fours, four national championships and a WNBA Championship.
- Elzy and Butts are in their second stint in Lexington after serving on Mitchell's staffs before. Butts was an associate head coach on Mitchell's first staff at Kentucky before Elzy joined the staff for four successful seasons. Amber Smith is in her second year as an assistant coach but has been a part of the Kentucky program for nearly a decade.

MITCHELL IN THE SEC

Kentucky women's basketball head coach Matthew Mitchell has had a great tenure with the Wildcats and earned 128 career wins in Southeastern Conference play. That win total ranks him third amongst active coaches in the league in career SEC head coaching wins and top 10 all-time. An updated career win list is below.

- 1. 306 Pat Summitt, Tennessee
- 2. 273 Andy Landers, Georgia
 3. 141 Van Chancellor, Ole Miss/LSU
- (100 Ole Miss / 41 LSU)
- 4. 139 Gary Blair, A&M/Arkansas* (83 – A&M / 56 – Arkansas)
- 5. 139 Joe Ciampi, Auburn
- 6. 133 Dawn Staley, South Carolina*
- 7. 132 Sue Gunter, LSU
- 8. 128 Matthew Mitchell, Kentucky* 9. 125 - Sharon Fanning, UK/Miss. St.
- (29 Kentucky / 96 MSU) 10. 120 - Melanie Balcomb, Vanderbilt
- * denotes active coach

SEC Record: 128-74 (.633) Home: 72-28 Away: 56-46

SEC Standings in the Mitchell Era:

2008: 4th (8-6), 4-3 (H), 4-3 (A) 2009: 10th (5-9), 3-4 (H), 2-5 (A) 2010: 2nd (11-5), 8-0 (H), 3-5 (A) 2011: 2nd (11-5), 6-2 (H), 5-3 (A) 2012: 1st (13-3), 8-0 (H), 5-3 (A) SEC Champions 2013: 2nd (13-3), 7-1 (H), 6-2 (A)

2013: 2114 (13-5), 7-1 (H), 6-2 (A) 2014: 4th (10-6), 5-3 (H), 5-3 (A) 2015: t4th (10-6), 6-2 (H), 4-4 (A) 2015: t4th (10-6), 6-2 (H), 4-4 (A) 2017: t3rd (11-5), 6-2 (H), 5-3 (A) 2018: 9th (6-10), 3-5 (H), 3-5 (A) 2019: 4th (11-5), 5-3 (H), 6-2 (A) 2020: TBD (9-4), 5-1 (H), 4-3 (A)

SEC Coach of the Year: 2010, 2019

SEC Scholar-Athlete of the Year:

Chelsea Chowning: 2008 Alyssa Rice: 2018 (three-way tie) Maci Morris: 2019

SEC Player of the Year: Victoria Dunlap: 2010 and 2011 A'dia Mathies: 2012 and 2013

SEC Freshman of the Year: A'dia Mathies: 2010

Bria Goss: 2012 Rhyne Howard: 2019

SEC Defensive Player of the Year: Victoria Dunlap: 2011

SEC 6th Woman of the Year:

Keyla Snowden: 2012 (Co-player) Jen O'Neill: 2015 and 2014 (Co-player)

All-SEC First Team Members:

Victoria Dunlap: 2010 and 2011 A'dia Mathies: 2012 and 2013 DeNesha Stallworth: 2013 Makayla Epps: 2015, 2016 and 2017 Evelyn Akhator: 2017 Maci Morris: 2019 Rhyne Howard: 2019

All-SEC Second Team Members:

Sarah Elliott: 2008 Samantha Mahoney: 2008 Victoria Dunlap: 2009 Eleia Roddy: 2009 A'dia Mathies: 2010 Samarie Walker: 2013 Jennifer O'Neill: 2014 and 2015 DeNesha Stallworth: 2014 Janee Thompson: 2016 Evelyn Akhator: 2016 Maci Morris: 2018

All-SEC Freshman Team:

Victoria Dunlap: 2008 Amber Smith: 2008 A'dia Mathies: 2010 Bernisha Pinkett: 2011 Bria Goss: 2012 Linnae Harper: 2014 Alexis Jennings: 2015 Maci Morris: 2016 Rhyne Howard: 2019 Blair Green: 2019

SEC All-Defensive Team:

Victoria Dunlap: 2010 and 2011 A'dia Mathies: 2011 and 2012 Samarie Walker: 2013 Linnae Harper: 2015 Taylor Murray: 2018 and 2019

KENTUCKY, 🎞

MATHIES ENSHRINED IN HALL OF FAME CLASS OF 2019

- A'dia Mathies was enshrined in the UK Athletics Hall of Fame in September of 2019 becoming the second Matthew Mitchell coached player to be inducted into the prestigious hall of fame. Victoria Dunalp was the first. Below is a recap of Mathies career at Kentucky.
- AP All-American second team (2013) and third team (2012) ... Twotime finalist for the John R. Wooden Award and the Naismith Trophy ... SEC Player of the Year as a junior and senior ... UK's all-time leader in steals (320), games played (140) and started (139), while ranking second in scoring (2,014) and 3FG made (177), third in FG made (712), FT made (413) and ninth in assists (349) ... First player in UK history (men or women) to accumulate over 2,000 points, 600 rebounds, 300 assists and 300 steals in a career... Part of UK's alltime winningest class with an overall 111-30 (.787) record ... Helped UK claim an SEC regular-season title for the first time in 30 years in 2012 ... Advanced to four NCAA Tournament Sweet 16s .

CATS SHINE IN THE CLASSROOM

Matthew Mitchell has put an emphasis on academics since arriving on campus as the Wildcats have had a 3.0 team GPA or better each of the last 13 semesters. In the fall of 2016, the Wildcats posted a 3.517 team GPA, which was the highest GPA for a semester in the Mitchell era. UK followed that with a 3.464 team GPA in the spring with four players earning 4.0s. Under Mitchell, 42 Wildcats have been tabbed to the SEC Academic Honor Roll and 100 percent of Mitchell's players have received their degrees.

EIGHT CATS PLAYING OVERSEAS

- UK women's basketball currently has eight alumnae who signed professional contracts to play overseas for the 2019-20 season.
 - Evelyn Akhator is playing for Avenida (Spain)
 - Azia Bishop is playing for Hume City B. (Australia)
 - Bria Goss is playing for Young Angels (Slovakia)
 - Maci Morris is playing for Empoli (Italy)
 - Taylor Murray is playing for Vasas Akademina (Hungary) •
 - Jennifer O'Neill is playing for Artego Bydg. (Poland)
 - DeNesha Stallworth is playing for CCC Polkowice (Poland) • Janee Thompson is playing for Zabiny Brno (Czech
 - Republic)

10 STRAIGHT YEARS TOP 20 IN ATTENDANCE

- Big Blue Nation has shown its support once again as UK ranked 18th nationally in average attendance during the 2018-19 season with 4,767 fans per game. This marks the 10th straight year the Wildcats have finished in the top 20 in NCAA national average attendance.
- Kentucky has averaged 4,500 or more fans every year since 2009-10. The Wildcats have continuously pushed the school's attendance numbers to new altitudes. Kentucky was a part of two of the top-15 most attended games in the nation during the 2018-19 season.
- The Wildcats attracted large crowds not only in Lexington, but all across the country. A total of 154,112 fans attended Kentucky games, ranking the team 15th nationally.

MITCHELLS DONATE \$1 MILLION TO UK ATHLETICS

- In June of 2014, Coach Mitchell and his wife, Jenna, pledged \$1 million over the next 10 years to UK Athletics. The donation will provide UK Athletics \$100,000 per year over the next 10 years to be used for a variety of capital projects. The donation is the largest ever given by a UK athletics employee to the athletics department.
- Matthew and Jenna have been very active in the Lexington community since arriving in Lexington. In October 2016, Matthew and Jenna were presented the Community Service Award by the Urban League of Lexington.

						INE
	TEAM	RE(С	DRD	S	
SC	ORING MAR	GIN				
1.	1979-80	17.	7			
2.	2012-13	17.	5			
3.	1989-90	16.0	D			
4.	2019-20	14.8				
5.	2011-12	14.				
6.	1980-81	14.4				
7.	2009-10	14.3				
8.		14.3				
9.	1982-83	12.9				
	2013-14	12.8				
10.	2015-14	12.0	o			
20	FG MADE					
		240				
	2012-13	240				
2.	2018-19	234				
3.	2011-12	211				
4.	2019-20	210				
5.	2017-18	193				
6.	2013-14	192				
7.	2009-10	187				
8.	2010-11	182				
9.	2016-17	169				
10.	1994-95	164				
	IND. SEAS	ON	B	ECO	OR	DS
SC	ORING AVER				-	-
	Pam Browni			976-	77	25.5
	Valerie Still	<u> </u>				25.0
3.	Valerie Still		10	982- 981-	82	24.8
4.	Rhyne Howa	ard	20	019_	20	23.1
5	Valerie Still			979-		22.1
6.	Valerie Still			980-		20.9
7.	Leslie Nicho	le.				
1.	Leslie Nicho	15	10	984- 983-	07	18.4
~						
9.	Stacey Reed			993-		18.2
10.	Victoria Dun	пар	20	109-	10	18.1
	FG MADE					
	Sara Potts			004-		81
2.	Maci Morris			017-		75
3.	Maci Morris		20	018-	19	75
4.	Rhyne Howa	ird	20	018-	19	74
	Sara Potts			002-		74
6.	A'dia Mathie	es	20	012-	13	73
7.	Jennifer O'N	leill	20	012-	13	67
8.	Rhyne Howa	ard	2(019-	20	66
	Sara Potts			003-		66
	Stacey Reed			992-		65
	Keyla Snowo					65
	-, 0.1011		`	•		
	IND. CARE	EP	P	FC	יפר	ns
	DINC AVE		<u></u>	ECU		

SCORING AVERAGE

1. Valerie Still. 23.2

- 2. RHYNE HOWARD, 19.1
- 3. Leslie Nichols, 18.2 4. Pam Browning, 14.9
- 5. A'dia Mathies, 14.4
- 6. Bebe Croley, 14.2
- 7. Victoria Dunlap, 13.9
- 8. SeSe Helm, 13.8 9. Evelyn Akhator, 13.7
- 10. Makayla Epps, 13.5

3PFG MADE

- 1. Sara Potts, 271
- 2. Maci Morris, 252
- 3. Jennifer O'Neill, 197
- 4. A'dia Mathies, 177

CATS IN THE RECORD BOOKS 5. Keyla Snowden, 176 6. Stacey Reed, 175 7. Jenny Pfeiffer, 162 8. RHYNE HOWARD, 140 9. Tiffany Wait, 115 10. Sam Mahoney, 113 3PFG % 1. Maci Morris, 41.1 2. Kristi Cushenberry, 39.7 3. RHYNE HOWARD, 37.9 4. Sara Potts, 37.7 5. Kevla Snowden, 36.9 6. Jodie Whitaker, 36.8 A'dia Mathies, 36.8 8. Shaunda Roberts. 36.2 9. Tiffany Wait, 36.1 10. Mia Daniel, 35.5 1,000 POINT CLUB 1. Valerie Still, 2,763 2. A'dia Mathies, 2,014 3. Victoria Dunlap, 1,846 4. Leslie Nichols. 1.797 5. Makayla Epps, 1,790 6. Maci Morris. 1.692 7. Samantha Mahoney, 1,601

> 9. Sara Potts, 1,563 10. Sarah Elliott, 1,502 11. Elisabeth Lukschu, 1,488 12. Selia "SeSe" Helm, 1,487 13. Stacey Reed, 1,482 14. Jennifer O'Neill, 1,449 15. Tiffany Wait, 1,445 16. Jodie Whitaker, 1,433 17. Taylor Murray, 1,359 18. Kristi Cushenberry, 1,358 19. Belitta Croley, 1,339 20. Bria Goss, 1,318 21. Stacy McIntyre, 1,215 22. Maria Donhoff, 1,187 23. LaTonya McDole, 1,180 24. Lea Wise, 1,179 25. Patty Jo Hedges, 1,176 26. Jocelyn Mills, 1,170 27. Karen Mosley, 1,135 28. Janet Timperman, 1,080 29. Tedra Eberhart, 1,071 30. Kim Denkins, 1,057 31. RHYNE HOWARD, 1,033 32. Debbie Miller, 1,031

8. Pam Browning, 1,598

33. Laura Meadows, 1,024 Janee Thompson, 1,024 35. Sandy Harding, 1,023



WHEN WAS THE LAST TIME ...

SCORING

- A player scored 40+ points: 43, Rhyne Howard, at Alabama, 1-9-20
- A player scored 30+ points: 32, Chasity Patterson at Arkansas, 2-9-20 A player scored 25+ points: 26, Rhyne Howard vs. Miss. State, 2-16-20
- A player scored 25+ points: 20, Kilyne Howard vs. Miss. state, 2-10-2 A player scored 20+ points: 21, Rhyne Howard at Ole Miss, 2-20-20

Player came off the bench to score 20 or more points: 32, Chasity Patterson at Arkansas, 2-9-20

- Two players score 20 or more points in a game: 20 Rhyne Howard and 32 Chasity Patterson at Arkansas, 2-9-20
- Three players had 20 or more points in a game: vs. Morehead St., 11-18-15 (28, Alexis Jennings; 22, Janee Thompson; 21 Makayla Epps) Two players score 30 points or more in a game: n/a
- A player record five or more consecutive 20-plus point games: 8 by Rhyne Howard (26 vs. UofL, 12-15-19; 29 at Cal, 12-21-19; 28 at South Carolina, 1-2-20; 37 vs. Tenn., 1-5-20; 43 at Alabama, 1-9-20; 22 at UF, 1-12-20; 24 vs. TAMU, 1-16-20; 26 at LSU, 1-19-20)
- A player record four or more consecutive 20-plus point games: 8 by Rhyne Howard (26 vs. UofL, 12-15-19; 29 at Cal, 12-21-19; 28 at South Carolina, 1-2-20; 37 vs. Tenn., 1-5-20; 43 at Alabama, 1-9-20; 22 at UF, 1-12-20; 24 vs. TAMU, 1-16-20; 26 at LSU, 1-19-20)
- A player record three or more consecutive 20-plus point games: 3 by Rhyne Howard (20 at Arkansas, 2-9-20; 26 vs. Miss. St., 2-16-20; 21 at Ole Miss, 2-20-20).
- A player record back-to-back 20-plus point games: 3 by Rhyne Howard (20 at Arkansas, 2-9-20; 26 vs. Miss. St., 2-16-20; 21 at Ole Miss, 2-20-20).
- A player record four or more consecutive 25-plus point games: 5 by Rhyne Howard (26 vs. UofL, 12-15-19; 29 at Cal, 12-21-19; 28 at South Carolina, 1-2-20; 37 vs. Tennessee, 1-5-20; 43 at Alabama, 1-9-20)
- A player record back-to-back 30-plus point games: Rhyne Howard 37 vs. Tennessee, 1-5-20; 43 at Alabama, 1-9-20
- A player score 15 or more points in the 1st half: 17, Rhyne Howard at Alabama, 1-9-20
- A player score 15 or more points in the 2nd half and OT: 16, Chasity Patterson, vs. Florida, 2-2-20
- A player score 20+ points in the 1st half: 26, Rhyne Howard vs. Louisville, 12-15-19
- A player score 20+ points in the 2nd half and OT: 26, Chasity Patterson at Arkansas, 2-9-20
- A player hit a last-second shot to win the game: Rhyne Howard at Cal, 12-21-19 (hit the game-winning basket with 3.2 remaining in the contest to put Kentucky up 63-61)
- A freshman score 25 points or more: 25, Rhyne Howard vs. Missouri, 3-8-19

All five starters in double figures: vs. Oklahoma, 3-21-16 No player scored in double figures: vs. LSU, 1-16-03

DOUBLE-DOUBLES

A player record a double-double: Rhyne Howard (26pts/10rebs) vs. Mississippi State, 2-16-20

- 10-20 Game: Evelyn Akhator (14pts/23rebs), vs. Ohio State, 3-19-17
- 20-20 Game: Valerie Still (42 pts/20 rbs) vs. Charleston, 12-19-82
- 20-10 Game: Rhyne Howard (26pts/10rebs) vs. Miss. State, 2-16-20

30-10 Game: Victoria Dunlap (33 pts/18 rbs) vs. Butler, 11-15-09

- More than one player with a double-double in the same game: Taylor Murray (23pts/10asts) & Rhyne Howard (25pts/12rebs) vs. UNC, 11-24-18
- Three players with a double-double in the same game: Alexis Jennings (28pts/13rebs), Evelyn Akhator (12pts, 16rebs),

Makayla Epps (21pts, 11rebs,12asts) vs. Morehead State, 11-18-15 A player record back-to-back double-doubles: Rhyne Howard (2) (24pts/11rebs) vs. TAMU, 1-16-20; (26pts/12rebs) at LSU, 1-20-19 More than one player record back-to-back double-doubles: Victoria Dunlap (11 pts/12 rbs) and Eleia Roddy (13 pts/10 rbs) vs. NCAT, 1-1-09; Victoria Dunlap (20 pts/15 rbs) and Eleia Roddy (11 pts/10

- rbs) vs. Miami (Ohio), 1-3-09 **Double-Double in Points and Rebs:** Rhyne Howard (26pts/10rebs) vs. Miss. State, 2-16-20
- Double-Double in Points and Assists: Taylor Murray (23pts/10 ast) vs. UNC, 11-24-18
- Double-Double in Points and Blocks: n/a
- Double-Double in Points and Steals: Leslie Nichols (18 pts/11 steals) vs. Louisville, 2-14-86

A player record four or more consecutive double-doubles: 5 by Evelyn Akhator (10pts/14rebs) vs. Washington, 3-25-16, (18pts/10rebs) vs. Miami, 11-11-16, (28pts/13rebs) vs. Albany, 11-12-16, (17pts/11rebs) vs. New Hampshire, 11-17-16, (12pts/14rebs) at Colorado, 11-19-16

A player record five or more consecutive double-doubles: 5 by Evelyn Akhator (10pts/14rebs) vs. Washington, 3-25-16, (18pts/10rebs) vs. Miami, 11-11-16, (28pts/13rebs) vs. Albany, 11-12-16, (17pts/11rebs) vs. New Hampshire, 11-17-16, (12pts/14rebs) at Colorado, 11-19-16

A player record a triple-double in a game: (2nd in school history) Makayla Epps, vs. Morehead State, (21pts, 12ast, 11 rebs) 11-18-15

- A player record a perfect game (at least five FGs made): Makayla Epps vs. Middle Tennessee, 12-12-14 (6-of-6 FGs)
- 5 or more players score in double figures: 5 at Ole Miss (2-20-20) -Howard (21), Green (10), Patterson (15), Haines (15), Roper (10)
- 6 or more players score in double figures: 6 vs. WCU (12-18-18) Wyatt (16), Morris (13), Howard (18), Murray (11), Paschal (11), Roper (12)
- 7 or more players score in double figures: 8 vs. Lipscomb (11-21-13) - Stallworth (14), Walker (10), Thompson (16), Goss (18), Evans (12), O'Neill (11), Pinkett (15), Harper (12)

FIELD GOALS

Made 12 FG in a game: 14, Rhyne Howard at Alabama, 1-9-20 Made 13 FG in a game: 14, Rhyne Howard at Alabama, 1-9-20 Made 14 FG in a game: 14, Rhyne Howard at Alabama, 1-9-20 Made 15 FG in a game: 18, Makayla Epps vs. Mississippi State, 1-12-15 Made 16 FG in a game: 18, Makayla Epps vs. Mississippi State, 1-12-15 Made 17 FG in a game: 18, Makayla Epps vs. Mississippi State, 1-12-15 Made 18 FG in a game: 18, Makayla Epps vs. Mississippi State, 1-12-15

FIELD GOALS ATTEMPTED

Attempted 29 FG in a game: 30, Makayla Epps vs. Miss. State, 1-12-15 Attempted 28 FG in a game: 30, Makayla Epps vs. Miss. State, 1-12-15 Attempted 27 FG in a game: 27, Rhyne Howard vs. Tennessee, 1-5-20 Attempted 26 FG in a game: 27, Rhyne Howard vs. Tennessee, 1-5-20 Attempted 25 FG in a game: 27, Rhyne Howard vs. Tennessee, 1-5-20 Attempted 24 FG in a game: 27, Rhyne Howard vs. Tennessee, 1-5-20 Attempted 23 FG in a game: 27, Rhyne Howard vs. Tennessee, 1-5-20 Attempted 23 FG in a game: 27, Rhyne Howard vs. Tennessee, 1-5-20 Attempted 23 FG in a game: 27, Rhyne Howard vs. Tennessee, 1-5-20 Attempted 23 FG in a game: 22, Rhyne Howard vs. Miss. State, 2-16-20 Attempted 21 FG in a game: 22, Rhyne Howard vs. Miss. State, 2-16-20 Attempted 20 FG in a game: 22, Rhyne Howard vs. Miss. State, 2-16-20

THREE-POINTERS

A player with 5 in a game: 5, Chasity Patterson at Arkansas, 2-9-20 A player with 6 in a game: *7, Rhyne Howard at Alabama, 1-9-20 A player with 7 in a game: *7, Rhyne Howard at Alabama, 1-9-20 Attempted 10 or more in a game: 14, Rhyne Howard at LSU, 1-19-20 Made 7+ in back-to-back games: *7, Rhyne Howard at Alabama, 1-9-20

WOMEN'S BASKETBALL

WHEN WAS THE LAST TIME ...

FREE THROWS

Made 10 FT in a game: 11, Taylor Murray vs. Florida, 2-3-19 Made 11 FT in a game: 11, Taylor Murray vs. Florida, 2-3-19 Made 12 FT or more in a game: 12, Makayla Epps at Ole Miss, 01-21-16 Attempted 10 FT in a game: 10, Rhyne Howard at LSU, 1-19-20 Attempted 11 FT in a game: 13, Taylor Murray vs. Florida, 2-3-19 Attempted 12 FT in a game: 13, Taylor Murray vs. Florida, 2-3-19 Attempted 15+ FTs in a game: 15, Makayla Epps vs. Miami,11-11-16 Hit 100% (10+ attempts): Jaida Roper, 11-28-18 (10-10) vs. Morehead St.

REBOUNDS

- A player with 10+ rebounds: 10, Rhyne Howard vs. Miss. St., 2-16-20
 A player with 11+ rebounds: 12, Rhyne Howard at LSU, 1-19-20
 A player with 12+ rebounds: 12, Rhyne Howard at LSU, 1-19-20
 A player with 13+ rebounds: 14, Rhyne Howard vs. Arkansas, 2-17-19
 A player with 13+ rebounds: 14, Rhyne Howard vs. Arkansas, 2-17-19
 A player with 15+ rebounds: 15, Rhyne Howard vs. SHU, 12-29-18
 A player with 16+ rebounds: 23, Evelyn Akhator vs. Ohio St., 3-19-17
 A player with 18+ rebounds: 23, Evelyn Akhator vs. Ohio St., 3-19-17
 A player with 19+ rebounds: 23, Evelyn Akhator vs. Ohio St., 3-19-17
 A player with 19+ rebounds: 23, Evelyn Akhator vs. Ohio St., 3-19-17
 A player with 20+ rebounds: 23, Evelyn Akhator vs. Ohio St., 3-19-17
 A player with 21+ rebounds: 23, Evelyn Akhator vs. Ohio St., 3-19-17
 A player with 25+ rebounds: 23, Evelyn Akhator vs. Ohio St., 3-19-17
 A player with back-to-back games with 15+ rebounds: Evelyn Akhator 15 rebs at Alabama (1-12-17); 16 rebs vs. Georgia (1-15-17)
- **10+ Rebs in 3 consecutive games:** 2, Rhyne Howard (1-16 to 1-19-20) **10+ Rebs in four consecutive games:** 5, Evelyn Akhator (3-25-16 -
- 11-19-16)
- **10+ Rebs in five consecutive games:** 5, Evelyn Akhator (3-25-16 11-19-16)
- 10+ Rebs in six consecutive games: 7, Eleia Roddy (2008)
- Two players grab 10+ rebounds in a game: 10, McKinney/Wyatt vs. Stetson, 11-13-19
- Three players grab 10+ rebounds in a game: 16, Akhator; 13, Jennings; 11, Epps vs. Morehead State, 11-18-15

ASSISTS

- A player with 8+ assists in a game: 8, Amanda Paschal vs. Morehead State, 11-21-19
- A player with 9+ assists in a game: 10, Taylor Murray vs. UNC, 11-24-18
- A player with 10+ assists in a game: 10, Taylor Murray vs. UNC, 11-24-18
- A player with 11+ assists in a game: 11, Taylor Murray vs. UF, 2-19-17
- A player with 12+ assists in a game: 12, Makayla Epps vs. Morehead State, 11-18-15

BLOCKS

- A player with 5 or more blocks in a game: 5, KeKe McKinney vs. Alabama, 1-6-20
- A player with 6 or more blocks in a game: 6, Alexis Jennings vs. Oklahoma, 3-21-16
- A player with 7 or more blocks in a game: *7, DeNesha Stallworth vs. Texas A&M, 2-18-13

STEALS

A player with 5 steals in a game: 5, Rhyne Howard at LSU, 1-19-20 A player with 6 steals in a game: 6, Taylor Murray at Auburn, 2-7-19 A player with 7 steals in a game: 7, Rhyne Howard, vs. URI, 12-6-18 A player with 8 steals in a game: 9, A'dia Mathies vs. Neb.-Omaha, 11-23-11 A player with 9 steals in a game: 9, A'dia Mathies vs. Neb.-Omaha, 11-23-11 A player with 10 steals in a game: 10, Erica Jackson vs. EKU, 2-16-99 A player with 11 or more steals in a game: *11, Leslie Nichols vs.

Louisville, 2-14-86

MINUTES

Played every minute of a game: 40 Taylor Murray vs. LSU, 2-4-18
Played over 40 minutes: 44, Taylor Murray vs. Missouri, 3-8-19
Played over 45 minutes: 45, Makayla Epps & Makenzie Cann at Louisville, 12-4-16

Played over 50 minutes: 51, Kastine Evans vs. Baylor - 4OT, 12-6-13

FOULS

Four or more UK players foul out in a game: Jennifer Humphrey, Sarah Elliott, Chanté Bowman, Brittany Edelen vs. Louisville, 12-3-06

THE LAST TIME KENTUCKY...

Won a game by 20 or more pts: +42 (94-52) at Ole Miss, 2-20-20 Won an SEC game by 20 or more pts: +42 (94-52) at Ole Miss, 2-20-20 Won a game by 30 or more pts: +42 (94-52) at Ole Miss, 2-20-20 Won an SEC game by 30 or more pts: +42 (94-52) at Ole Miss, 2-20-20 Won a game by 40 or more pts: +42 (94-52) at Ole Miss, 2-20-20 Won an SEC game by 40 or more points: +42 (94-52) at Ole Miss, 2-20-20 Won an SEC game by 40 or more pts: +55 (91-36) vs. Winthrop, 12-11-19 Won an SEC game by 50 or more pts: +55 (91-36) vs. Winthrop, 12-11-19 Won an SEC game by 50 or more pts: +53 (100-47) vs. Miss. St., 1-17-13 Won a game by 60 or more pts: +60 (99-39) vs. WCU, 12-18-18 Won a game by 70 or more pts: +75 (100-25) vs. Jacksonville St., 11-15-11

Scored 100 pts or more in a game: 100 vs. Evansville, 12-5-17 Scored 100 pts or more in an SEC game: 108 vs. Ole Miss, 2-13-14 Scored 90 points or more in a game: 94 at Ole Miss, 2-20-20 Scored 90 points or more in three straight games: 96 vs. Wagner,

11-10-13; 103 vs. Georgia Southern, 11-13-13; 96 vs. Central Michigan, 11-17-13

Scored 90 points or more in four straight games: 4 - 96 vs. Wagner, 11-10-13; 103 vs. Georgia Southern, 11-13-13; 96 vs. Central Michigan, 11-17-13, 116 vs. Lipscomb 11-12-13

Scored 80 points or more in a game: 94 at Ole Miss, 2-20-20 Scored 50 points or more in the first half: 54 vs. Winthrop, 12-11-19 Scored 50 points or more in the second half: 58 at Ole Miss, 2-20-20 Scored 60 points or more in first half: 60 vs. Grambling, 12-29-13 Scored 60 points or more in second half: 60 vs. Ole Miss, 2-13-14 Lost a game by 20 or more points: -27 (99-72) at S. Carolina, 1-2-20 Lost a game by 30 or more points: -30 (93-63) vs. South Carolina, 3-5-16 Lost a game by 40 or more points: -44 (39-83) vs. Tennessee, 1-27-2001 Lost an SEC game by 40 or more points: -72 (38-110) vs. Tennessee, 1-27-011 Lost a game by 50 or more points: -72 (38-110) vs. Tennessee, 1-21-01 Lost a game by 60 or more points: -72 (38-110) vs. Tennessee, 1-21-01 Lost a game by 70 or more points: -72 (38-110) vs. Tennessee, 1-21-01 Allowed 100 points: 130 by Baylor, 12-6-13 Allowed 90 or more points: 99 by South Carolina, 1-2-20 Scored fewer than 50 points: 50 at Viripina, 11-16-19

Scored fewer than 50 points: 50 at Virginia, 11-16-19 Scored fewer than 40 points: 36 vs. LSU, 12-18-2005 Scored fewer than 25 points in a half: 16 (1st) at LSU, 1-19-20 Scored fewer than 20 points in a half: 16 (1st) at LSU, 1-19-20 Held opponent to 50 points or fewer: 47 at Missouri, 1-30-20 Held opponent to 40 points or fewer: 36 vs. Winthrop, 12-11-19 Held opponent to 30 points or fewer: 24 by Jackson St., 11-29-15 Held opponent to 20 pts or fewer in the 1st half: 18 at Ole Miss, 2-20-20 Held opponent to 20 pts or fewer in the 1st half: 18 vs. Winthrop, 12-11-19 Held SEC opp. to 20 pts or fewer in the 1st half: 18 at Ole Miss, 2-20-20 Held an opponent to 10 points or fewer in the first half: *9 by

Charleston Southern, 12-10-04

Held an opponent to 10 points or fewer in the second half: *7 by Jackson St., 11-29-15

Won a game after trailing at the half: Tennessee, 1-5-20 (33-35) Won a game after trailing 10+ at the half: at Arizona St., 11-15-15 (29-17) Won an SEC game after trailing at the half: at Tenn., 1-5-20 (33-35)



WHEN WAS THE LAST TIME ...

- Won after trailing at the half at home: vs. Tennessee, 1-5-20 (33-35) Won after trailing at the half on the road: at Virginia, 11-16-19 (23-22) Scored 100 or more points and lost: n/a
- Scored 80 points or more and lost: at Arkansas, 2-9-20 (103-85)
- Scored 50 points or fewer and won: 50 at Virginia, 11-16-19
- Game decided by one point: vs. Louisville, 12-15-19 (L, 67-66)
- Game decided by two points: at Cal, 12-21-19 (63-61)
- Game decided by three points: at Virginia, 11-16-19 (50-47)
- Shot 50 percent or better vs. non-conference opponent: 52.4% (33of-63) vs. Winthrop, 12-11-19
- Shot 50% or better vs. SEC opponent: 50.7% (35-of-69) at Ole Miss, 2-20-20 Shot 50 percent or better in consecutive games: two - Samford
- (52.6%) 12-08-19; WCU (52.4%) 12-11-19
- Shot 55 percent or better: 56.7 vs. Austin Peay, 12-1-19
- Shot 60 percent or better: 64.7 vs. Alabama, 1-25-18
- Shot 70 percent or higher in a half: 71.4 (1st half) vs. Middle Tenn., 12-15-18
- Shot 60 percent or higher from 3: 60.0 vs. Middle Tenn., 12-15-18
- Shot 30 percent or lower: 23.3 at LSU, (14-of-60), 1-19-20
- Shot 20 percent or lower: 20.0 vs. Georgia, (12-of-60), 3-02-07
- Shot 15% or lower in a half: 13.6 (1st half) vs. USC (3-of-22), 3-2-08
- Held an opponent to lower than 30 percent: 29.8% (14-of-47) by Winthrop, 12-11-19
- Held an opponent to lower than 20 percent: 15.6% (7-of-45) by Jackson State, 11-29-15
- Held an opponent to lower than 15 percent in a half: 4.2% (2nd half) vs. Jackson State, 11-29-15
- Opponent shot 50 percent or better: 59.3% by Arkansas (35-59), 2-9-20
- Opponent shot 60 percent or better: 61.0% by SC (36-of-59), 1-2-20
- **Opponent shot 50 percent or better in consecutive games:** Two straight - Florida, 58.0% (29-of-50), 1-31-16; South Carolina, 52.0% (26-of-50), 2-4-16

Did not hit a 3-pointer: vs. Missouri, 3-8-19 (0-of-16)

- Held opponent without a 3-pointer: Grambling, 11-26-19 (0-of-8)
- Held consecutive opponents without a 3-pointer: Delaware State, 11-10-12 (0-of-0) and Baylor, 11-13-12 (0-3)
- Opponent hit 10 or more 3-pointers: 14 by Arkansas, 2-9-20
- Hit 10 or more 3-pointers: 11 at Ole Miss, 2-20-20
- Hit 11 or more 3-pointers: 11 at Ole Miss, 2-20-20
- Hit 12 or more 3-pointers: 16 at Alabama, 1-9-20
- Hit 13 or more 3-pointers: *16 at Alabama, 1-9-20
- Hit 10+ 3s in three straight games: *Four straight Charlotte 10 (12/04), Samford 11 (12/08), Winthrop 13 (12/11), UofL (12/15)
- **Pulled down 60 or more rebounds:** *67 vs. Morehead State, 11-18-15
- Pulled down 65 or more rebounds: *67 vs. Morehead State, 11-18-15
- Had 20 or more Reb. than Opp: 22 vs. SHU, 12-29-18 (57-35)
- Had 30 or more assists in a game: 32 vs. Morehead St., 11-18-15
- Had 20 or more assists in a game: 23 at Ole Miss, 2-20-20
- Had 20 or more assists in three straight games: 4 32 vs. Morehead St.,11-18-15; 24 vs. Colorado 11-22-15; 26 vs. Eastern Michigan 11-25-15; 22 vs. Jackson State 11-29-15
- Had 20 or more assists in four straight games: 32 vs. Morehead St., 11-18-15; 24 vs. Colorado 11-22-15; 26 vs. Eastern Michigan 11-25-15; 22 vs. Jackson State 11-29-15
- Had 20 or more assists in five straight games: 26 vs. Louisville (2/23/82); 25 vs. Alabama (2/26/82); 29 vs. LSU (2/27/82), 27 vs. Tennessee (2/28/82) and 24 vs. Illinois (3/14/82)

Had 19 or more blocks in a game: *19 vs. North Carolina A&T, 12-6-05 Had 10 or more blocks in a game: 10 vs. Evansville, 12-5-17 Opponent had 10 or more blocks in a game: 12 vs. Tennessee, 1-5-20

- Had 15 or more steals in a game: 15 at Alabama, 2-11-19
- Had 20 or more steals in a game: 23 vs. Alabama State, 11-7-18
- Had 25 or more steals in a game: *28 vs. West Virginia, 12-12-93

Opponent had 15 or more steals in a game: 17 by LSU, 1-17-19 Forced 30 or more turnovers in a game: 35 vs. Winthrop, 12-11-19 Forced 30 or more turnovers in an SEC game: 31 vs. Tennessee, 3-3-13 Forced 40 or more turnovers in a game: 43 vs. Alabama State, 11-7-18 Committed 30 or more turnovers in a game: 30 at Florida, 1-31-16 Committed 30 or more turnovers and won: 34 vs. Green Bay, 3-19-12 Committed five turnovers or fewer: 5 vs. NC State, 3-25-19 Committed 10 turnovers or fewer in a non-con game: 8 vs. UofL, 12-15-19 Committed 10 turnovers or fewer in an SEC game: 8 at Ole Miss, 2-20-20

Opponent committed fewer than 10 turnovers: 7 by UofL, 12-9-18

- Attempted 40 FT: 42 vs. Tennessee St., 3-20-15
- Attempted fewer than five FT: 4 vs. South Carolina, 1-13-11
- Made 30 FT: 31 vs. Tennessee St., 3-20-15
- Made 40 FT: 49* vs. Baylor, 12-6-13
- Hit 100 percent from the free-throw line (min. 10 made): *12-of-12 vs. Missouri, 1-13-13
- Won an overtime game: vs. UCLA, 11-24-18, (75-74) (N) 1OT Lost an overtime game: vs. Missouri, 3-8-19 (70-68) (N) 1OT Played a double-overtime game: vs. Miss. State, 2-12-15 (92-90) (H) Played a triple-overtime game: vs. Baylor, 12-6-13 (133-130) (N) 4OT Played a quadruple-overtime game: vs. Baylor, 12-6-13 (133-130) (N) 4OT
- Started three freshmen in a game: (Evans, Conwright, Drake) vs. UTC, 12-11-10
- Started four freshmen in a game: (Mendeng, Helm, Hawthorne, Stoglin) vs. Tennessee, 1-27-2001
- Defeated a Top-5 opponent: 2-23-17 #22/rv UK 78 #3/2 vs. Miss. State 75 (OT) (H)
- Defeated a Top-10 opponent: 2-16-20 #18/19 UK 73 #6/5 vs. Miss. State 62 (H)
- Defeated a Top-25 opponent: 2-16-20 #18/19 UK 73 #6/5 vs. Miss. State 62 (H)
- Defeated a Top-25 non-conference opponent at home: 2-16-20 -#18/19 UK 73 - #6/5 vs. Miss. State 62 (H)
- Defeated a Top-25 non-conference opponent on the road: 11-15-15 -#17/18 UK 68 - #15/15 Arizona State 64 (A)
- Defeated a Top-25 opponent at a neutral site: 11-22-18 #rv UK 85 -#17 vs. USF 63 (N) - 2018 Paradise Jam
- Defeated a Top-10 SEC opponent at home: 2-16-20 #18/19 UK 73 #6/5 vs. Miss. State 62 (H)
- Defeated a Top-25 SEC opponent at home: 2-16-20 #18/19 UK 73 #6/5 vs. Miss. State 62 (H)
- Defeated a Top-25 opponent on the road: 2-21-19 #16 UK 65 -#13 vs. South Carolina 57 (A)
- Defeated a Top-25 SEC opponent on the road: 2-21-19 #16 UK 65 #13 vs. South Carolina 57 (A)
- Defeated a Top-10 opponent on the road: 12-7-14 UK 77 #7/7 Louisville 68 (A)
- Defeated a Top-10 SEC opponent on the road: 2-16-14 UK 75 #8/8 Tennessee 71 (A)
- Was defeated by an unranked opp. (while ranked) at home: vs. Florida (70-62), 2-2-20 (#13/13)
- Was defeated by an unranked opp. (while ranked) on the road: at LSU (59-65), 1-19-20 (#11/11)
- Was defeated by an unranked opp. (while ranked) at a neutral site: vs. Missouri (70-68), 3-8-19 (#13/14)
- * Denotes a school record

KENTUCKY

TOP-10 HOME GAMES ATTENDANCES (! INCLUDES RUPP ARENA)

(: INCLUDES RUPP ARENA)					
	1.	23,705	Duke !	12/22/13	
	2.	22,075	Baylor !	11/17/14	
	3.	18,488	DePaul !	12/07/12	
	4.	17,150	Duke !	12/20/15	
	5.	14,508	Duke !	12/08/11	
	6.	14,425	Louisville !	12/10/15	
	7.	13,689	Tennessee !	01/26/06	
	8.	10,622	Old Dominion	02/05/83	
	9.	10,390	Rutgers !	01/12/80	
	10.	10,192	Louisville !	12/28/06	

TOP-10 MEMORIAL COLISEUM ATTENDANCES

Old Dominion

Tennessee

Tennessee

Tennessee

Tennessee

Louisville

Tennessee

Louisville

Florida

Auburn

10,622

8,429

8,223

8,200

8,130

7,965

7,963

7,961

7.951

7,888

1.

2.

3.

4.

5.

6.

7.

8.

9.

10.

02/06/83

01/29/04

02/18/83

02/09/83

01/23/00

03/03/13

12/11/13

01/12/12

12/04/11

01/22/12



Memorial Coliseum (8,000)

- The Coliseum covers an entire city block and has as much space as a seven-story office building. It currently has a capacity of 8,000.
- The Coliseum was built in 1950 and serves as a memorial to every Kentuckian who lost their life serving their country.
- A massive new LED video board spanning approximately 1,800 square feet with dimensions of 30 feet by 60 feet was installed in Memorial Coliseum in 2018.
- Wildcat fans are passionate about their basketball, that's why UK has ranked in the nation's top 25 and in the SEC's top four in attendance 16 straight years.
- The Cats are 173-32 at Memorial in the Matthew Mitchell Era.
- UK averaged 5,186 fans per game in 2017-18 which ranked 15th nationally.
- UK drew 116,164 fans for its home games in 2015-16 the second-highest total attendance in school history.

HOME COURT WINNING STREAKS (INCLUDES RUPP ARENA)

	Games	Began	Ended
1.	34	Feb. 13, 2011	Feb. 3, 2013
2	30	Feb. 12, 1980	Jan. 31, 1982
3.	25	March 19, 2009	Jan. 9, 2010
4.	19	Feb. 23, 1982	Feb. 9, 1983
5.	14	Jan. 31, 1990	Jan. 27, 1991
6.	13	Jan. 30, 1984	Jan. 13, 1985
	13	March 2, 2014	Jan. 29, 2015
8.	11	Feb. 7, 1987	Jan. 7, 1988
	11	Feb. 10, 1979	Feb. 2, 1980
10	. 10	Nov. 19, 2004	Jan. 27, 2005



Rupp Arena (20,500)

- Rupp Arena is entering its 44th season.
- An awesome structure in sight and scope, the arena is divided into two seating areas. The lower level features 10,000 cushioned theater seats while the upper arena has new chairback seats on the sidelines. The latter can be visually isolated to provide more natural setting for small shows.
- The Wildcats command an exclusive and updated state-of-the-art locker room, while other amenities include six team-size dressing rooms and eight smaller units.
- In 2013-14, UK set the new single-game attendance record when 23,706 fans saw UK face No. 2 Duke in Rupp Arena on Dec. 22, 2013. The attendance marked the largest crowd ever to see a college women's hoops game in the Commonwealth the previous mark was 22,152 for the first Kentucky-Louisville game played in the KFC Yum! Center on Dec. 5, 2010.
- In 2015-16, Kentucky packed 17,150 fans in Rupp Arena on Dec. 20 against Duke, which was the fourth-largest home crowd in program history. On Dec. 10, the Wildcats had 14,425 fans at the historic arena, which was the sixth-largest home crowd in school history.
- Kentucky will play two games inside Rupp Arena in 2019-20.

KENTUCKY ATTENDANCE AVERAGES LAST 15 YEARS

Year	Total	(Games) Rank	Avg. PG
2003-04	72,533	(14 games) 16th	5,182
2004-05	90,663	(19 games) 20th	4,772
2005-06	77,411	(15 games) 20th	5,161
2006-07	87,943	(15 games) 13th	5,863
2007-08	85,769	(18 games) 23rd	4,756
2008-09	75,194	(17 games) 21st	4,423
2009-10	95,615	(17 games) 14th	5,624
2010-11	95,453	(15 games) 11th	6,364
2011-12	113,068	(18 games) 13th	6,282
2012-13	104,447	(17 games) 11th	6,144
2013-14	121,089*	(18 games) 9th	6,727*
2014-15	108,436	(17 games) 8th	6,379
2015-16	116,164	(18 games) 8th	6,454
2016-17	104,252	(20 games) 14th	5,213
2017-18	82,984	(16 games) 15th	5,187
2018-19	85,807	(18 games) 18th	4,767
* - SCHOO	L RECORD		

8

RHYNEHOWARD.COM

Rhyne Howard has never been a big talker when it comes to basketball. Why would she with a game that speaks as loudly as hers? The 6-foot-2 guard has emerged as one of the nation's best players this season. With her unmatched combination of dynamic scoring, play-making ability, defensive prowess, unselfishness and discipline, Howard is a worthy candidate for **NATIONAL PLAYER OF THE YEAR!**

Tied school record with 43 points vs. Alabama

Has led UK in scoring 17 times, rebounding 11 times, assists eight times, steals 12 times and blocks nine times

Hitting 44% from the field with 10 seconds or less on the shot clock

Only player in school history with 37+ points in consecutive games

COUNTLESS NATIONAL



2nd nationally and 1st in the SEC with 231 PPG

16 games of 20+ points this season

Averaging over three 3s per game ranking top-15 in nation

Has hit 3+ 3-pointers in 11 games this season

Responsible for two of the top-12 scoring performances in program history

First player in school history with 25+ points in five straight games



KENTUCKY

MISCELLANEOUS AND SPECIALTY STATS

		MISCE
LEADING SCORER		20-PLUS REBOUN
Rhyne Howard	17	TBD
Sabrina Haines	3	
Chasity Patterson Amanda Paschal	2 2	SEASON DOUBLE-
Jaida Roper	1	Rhyne Howard KeKe McKinney
	1	Keke wickinney
LEADING REBOUNDER		TECHNICAL FOULS
Rhyne Howard	11	Kentucky
Tatyana Wyatt	6	Opponent
KeKe McKinney Ogechi Anyagaligbo	6 3	UK'S FIRST SUBST
Amanda Paschal	2	Jaida Roper
Sabrina Haines	2	Ogechi Anyagaligbo
Blair Green	1	Chasity Patterson
Chasity Patterson	1	KeKe McKinney
		Nae Nae Cole
LEADER IN ASSISTS Jaida Roper	11	Blair Green Amanda Paschal
Amanda Paschal	10	Tatyana Wyatt
Rhyne Howard	8	racyana wyate
Chasity Patterson	3	FIRST TO SCORE
Sabrina Haines	3	Rhyne Howard
KeKe McKinney	1	Tatyana Wyatt
Blair Green	1	Sabrina Haines
CHARGES DRAWN		Jaida Roper Ogechi Anyagaligbo
Kentucky	44	KeKe McKinney
Jaida Roper	13	Blair Green
Sabrina Haines	8	
Tatyana Wyatt	7	JUMP BALLS CON
Amanda Paschal	5	Kentucky
Rhyne Howard KeKe McKinney	3 3	Rhyne Howard
Ogechi Anyagalgibo	3	Tatyana Wyatt Ogechi Anyagalig
Nae Nae Cole	1	Opponent
Chasity Patterson	1	
Opponents	18	RUNS OF 10 OR B
	FORCED	Kentucky
10-SEC. BACKCOURT VIOLATION Kentucky	4	Opponent
Opponent	1	LARGEST HALFTIN
		vs. Winthrop
5-SEC. OUT-OF-BOUNDS CALLS		
Kentucky Opponent	5 3	LARGEST HALFTIN at Ole Miss
opponent	5	
SHOT CLOCK VIOLATIONS F		LARGEST HALFTIN
Kentucky	17	at South Carolina
Opponent	13	LARGEST HALFTIN
20-POINT SCORING GAMES		at South Carolina
Rhyne Howard	16	
Chasity Patterson	3	LARGEST UK LEAD
Jaida Roper	1	vs. Winthrop
30-POINT SCORING GAMES		LARGEST UK WIN
Rhyne Howard	3	vs. Winthrop
Jaida Roper	1	
Chasity Patterson	1	LARGEST UK WIN at Ole Miss
40-POINT SCORING GAMES		
Rhyne Howard	1	LARGEST UK DEFI
		at South Carolina
DOUBLE-FIGURE SCORING Rhyne Howard	21	LARGEST UK DEFI
Sabrina Haines	16	at South Carolina
Jaida Roper	10	
Chasity Patterson	8	LARGEST UK LOSS
Blair Green	6	at South Carolina
Tatyana Wyatt	4	
Ogechi Anyagaligbo	2 3	LARGEST UK LOSS
KeKe McKinney Amanda Paschal	3	at South Carolina
Amanua Lascilai	3	MOST CONSECUT
DOUBLE-FIGURE REBOUND		vs. Mount St. Mary
Rhyne Howard	5	vs. Grambling State
KeKe McKinney	1	at Ole Miss

1

vs. Mississippi State

12

MISCELLANEOU	JS AND
20-PLUS REBOUNDING GAMES TBD	<u>6 </u>
SEASON DOUBLE-DOUBLES	I
Rhyne Howard KeKe McKinney	5 1 (
TECHNICAL FOULS	İ
Kentucky Opponent	3 2 1
UK'S FIRST SUBSTITUTION	
Jaida Roper	
Ogechi Anyagaligbo	8 (
Chasity Patterson KeKe McKinney	5
Nae Nae Cole	8 9 5 3 1 1
Blair Green	
Amanda Paschal Tatyana Wyatt	1 1 1 7
FIRST TO SCORE	<u>1</u>
Rhyne Howard	
Tatyana Wyatt Sabrina Haines	4 <u> </u> 4
Jaida Roper	3 1
Ogechi Anyagaligbo	3
KeKe McKinney	2 /
Blair Green	2
JUMP BALLS CONTROLLED	12 7 4
Kentucky Rhyne Howard	12
Tatyana Wyatt	4
Ogechi Anyagaligbo	1
Opponent	13
RUNS OF 10 OR BETTER	
Kentucky	20
Opponent	5
LARGEST HALFTIME LEAD vs. Winthrop	36
LARGEST HALFTIME LEAD (SEC at Ole Miss	
LARGEST HALFTIME DEFICIT	
at South Carolina	21
LARGEST HALFTIME DEFICIT (State of the second secon	²¹ <u>N</u>
LARGEST UK LEAD	A
vs. Winthrop	56 <u>N</u>
LARGEST UK WIN vs. Winthrop	⁵⁵ L
LARGEST UK WIN (SEC)	v
at Ole Miss	42 <u>L</u>
LARGEST UK DEFICIT	а
at South Carolina	³³ <u>L</u>
LARGEST UK DEFICIT (SEC) at South Carolina	³³ L
LARGEST UK LOSS at South Carolina	27 <u>L</u>
LARGEST UK LOSS (SEC) at South Carolina	27 L
MOST CONSECUTIVE POINTS	a
vs. Mount St. Mary's	15 a
vs. Grambling State	15 <u>L</u>
at Ole Miss	15 <mark>–</mark>
MOST CONSECUTIVE POINTS vs. Mississippi State	(SEC) 12

SPECIALTY STATS						
	PP - Points in the paint; POT - Points off turnovers; 2nd - Second-chance points; FB - Fast break points; BP - Bench points					
Opponent	KENT PP	UCKY/		ONENT 2nd	FB	BP
Mount St. Mary's	20/10	29/1		13/9	11/2	30/18
Middle Tennessee	34/34	22/1		20/14	8/13	21/8
Stetson	34/26	24/1		22/11	10/2	10/30
Virginia Morehead State	<u>18/16</u> 26/26	<u>15/1</u> 35/9		<u>10/4</u> 15/10	<u>0/13</u> 5/4	<u>10/16</u> 22/32
Grambling State	22/24	20/8		7/3	11/8	29/15
Austin Peay	48/22	22/1		10/22	10/2	28/30
Charlotte	24/24	24/8		11/3	6/8	22/24
Samford	22/14	21/1	-	11/2	1/4	21/17
Winthrop Louisville	<u>28/18</u> 16/36	<u>46/1</u> 14/9		<u>10/9</u> 6/11	<u>8/3</u> 2/6	<u> </u>
Cal	24/26	23/1	-	10/4	11/14	19/16
South Carolina	24/60	18/2		7/25	7/12	30/37
Tennessee	22/44	28/1		13/20	12/8	22/20
Alabama	10/38	20/1		8/11	4/0	16/19
Florida	26/26	31/5		13/5	15/5	27/12
Texas A&M	22/24	23/1		7/11	8/2	17/2
LSU Auburn	<u>12/30</u> 20/38	<u> 16/1</u> 25/1		<u>17/8</u> 9/13	<u>10/17</u> 7/12	<u> 9/16 </u> 25/5
Missouri	20/38	23/1		3/6	8/6	13/11
Florida	34/26	25/1		14/15	6/11	37/17
Alabama	22/28	21/2		9/6	1/4	20/30
Arkansas	28/36	9/13		5/14	4/19	45/19
Mississippi State	24/38	20/1		7/13	7/4	26/17
Ole Miss South Carolina	28/20	31/7	/	13/1	0/0	41/7
Georgia						
Vanderbilt						
Total	610/683	583/3	18	275/250	182/179	578/436
	REE THROV					
(final three min	utes of regu			overtime in		game)
Player		FT-FT 8-9			Pct. .888	
Sabrina Haines Rhyne Howard		12-1			.800	
Jaida Roper		6-6			1.000	
Tatyana Wyatt		1-1			1.000	
KeKe McKinney		0-2			.000	
TOTAL		27-3	3		.818	
MOST CONSECUTIVE		ITC	1 4 5			T IN SEC WIN
Auburn		14		Alabama	ALF DEFICI	7
Auburn		14		Die Miss		, 7
MOST CONSECUTIVE	OPP. PTS (S	EC)				
Auburn		14	LAF	GEST 2ND H	ALF DEFIC	T IN SEC WIN
			TBD)		
LARGEST LEAD IN 1S						
vs. Winthrop		36		NGEST WIN		
	4CT 11A1 F		NO	v. 5-Dec. 11		10
LARGEST DEFICIT IN at South Carolina		24	10	NGEST SEC		STDEAK
at South Carolina		24		. 05 - Jan. 1		4
LARGEST LEAD IN 2N	DHALF		Jun	. 05 5011. 1	0	-
vs. Winthrop		56	LOI	NGEST LOS	ING STRE	АК
5 times 1						
LARGEST DEFICIT IN	2ND HALF					
at South Carolina		33	LAF	RGEST MEN	MORIAL C	OL. CROWD
			VS.	Tennessee		5,516
LARGEST LEAD IN LO						
vs. Florida		14		RGEST HON	VIE CROW	
LARGEST 1ST HALF D	FFICIT IN V	WIN	v5.	Louisville		11,256
at Alabama	2.1011111	7	LAF	RGEST ROA)
at Ole Miss		7		South Caroli		12,261
						,
LARGEST 2ND HALF D	EFICIT IN W			RGEST NEU	TRAL CRC	OWD
at Virginia		3	TBD)		

Tatyana Wyatt



Head Coach Matthew Mitchell



@UKCoachMitchell

- @UKCoachMitchell
- Became UK's all-time winningest coach on March 3, 2013 with 139 wins in just six seasons.
- Including the storied history of the UK MBB program, he is the fifth Kentucky Basketball head coach to win 250 games with the Wildcats joining Adolph Rupp, Joe B Hall, Tubby Smith and John Calipari.
- Has 128 career SEC wins, which ranks 8th most in league history
- Two-time SEC Coach of the Year (2010 & 2019). Eighth coach in league history to win multiple honors.
- Led UK to postseason play in 11 of his 12 seasons. (2 WNIT, 9 NCAA)
- School-record eight consecutive NCAA Tournament appearances from 2010-2017.
- Three NCAA Elite Eight finishes. (2010, 2012 and 2013)
- Five Sweet 16 appearances. (2010, 2012, 2013, 2014, 2016)
- Led UK to its first SEC Regular Season Championship in 30 years during the 2011-12 season.
- Ten top-four finishes in the SEC in his 12 seasons.
- Four SEC Tournament title game appearances in the last six years. (2010, 2011, 2013, 2014)
- 132 consecutive appearances in the AP Top 25 poll from 2009-10 to 2017 (8th longest streak in poll history.)
- School-record eight straight 20-win seasons from 2010-2017.
- Compiled an impressive 182-41 (.816) mark at home (includes Rupp).
- Led UK to a school-record 30 wins in 2012-13.
- Led UK to a school-record 13 SEC wins in 2011-12 and 2012-13.
- Sixteen NCAA Tournament wins.
- Fifty-four wins over ranked opponents, including 17 over top 10.
- Ten top-20 recruiting classes, including the nation's fifth-ranked class in 2009-10 and 2012-13.
- Has coached 21 All-Conference Performers, including two who were named SEC Player of the Year in Victoria Dunlap (twice) and A'dia Mathies (twice), three who were SEC Freshman of the Year winners in Rhyne Howard, A'dia Mathies and Bria Goss, and two SEC (Co) 6th Women of the Year winners in Keyla Snowden and Jennifer O'Neill (2014 and 2015).
- A UK player won the AP SEC Player of the Year 4 straight years, the first SEC school to accomplish that feat.
- Under his leadership, 42 Wildcats have been SEC Academic Honor Roll members and 100 percent of Mitchell's players have received their degrees. UK has secured a team GPA of 3.0 or better for 13 straight semesters.
- Five WNBA draft picks, including three in the first round Dunlap was UK's first WNBA first round draft
 pick when she was chosen as the 11th overall pick in the 2011 WNBA Draft and A'dia Mathies was selected 10th overall by the Los Angeles Sparks in the 2013 draft. Last year, Evelyn Akhator became UK's highest ever pick when she went third overall to the Dallas Wings before Makayla Epps went 33rd overall to
 Chicago.

DID YOU KNOW?

- Coach Mitchell and his three brothers (David, Mark, Stephen) are all Eagle Scouts.
- Named an honorary Rotarian in the Lexington chapter in 2011.
- Has three daughters, Lacy Lea Arant, Saylor Rose and Presley Blue ... Lacy is a 2012 graduate of Mississippi State ... Daughter, Saylor Rose, is named after former Wildcat, Victoria Essence Rose Dunlap.
- Became a grandfather in October 2017 as Lacy and her husband Stephen had their first son.
- Used to be the lead singer of a band called "Coach Mitchell and the B Team" and is now the lead singer of "Matthew Mitchell and the Nashville All-Stars" which played prior to the football team's season opener at Kroger Field in 2015.
- Gave \$100,000 of his new seven-year contract (May, 2012) back to the University of Kentucky for academic purposes.
- In 2014, pledged \$1 million over the next 10 years to UK Athletics through the Mitchell Family Foundation.
 In 2016, Matthew and Jenna were presented the Community Service Award by the Urban League of Lexington.

Year 19-20	School Kentucky	Position Head Coach	Record 20-5	SEC 9-4	Postseason TBD
18-19	Kentucky	Head Coach	25-8	11-6	NCAA Second Round/SEC Tournament QF
17-18	Kentucky	Head Coach	15-17	6-10	SEC Tournament Quarterfinals
16-17	Kentucky	Head Coach	22-11	11-5	NCAA Second Round/SEC Semifinals
15-16	Kentucky	Head Coach	25-8	10-6	NCAA Sweet 16/SEC Semifinals
14-15	Kentucky	Head Coach	24-10	10-6	NCAA Second Round/SEC Semifinals
13-14	Kentucky	Head Coach	26-9	10-6	NCAA Sweet 16/SEC Tournament Finals
12-13	Kentucky	Head Coach	30-6	13-3	NCAA Elite Eight/SEC Tournament Finals
11-12	Kentucky	Head Coach	28-7	13-3	NCAA Elite Eight/SEC Regular Season Champions
10-11	Kentucky	Head Coach	25-9	11-5	NCAA Second Round/SEC Tournament Finals
09-10	Kentucky	Head Coach	28-8	11-5	NCAA Elite Eight/SEC Tournament Finals
08-09	Kentucky	Head Coach	16-16	5-9	WNIT Second Round
07-08	Kentucky	Head Coach	17-16	8-6	WNIT Quarterfinals/SEC Tournament Semifinals
06-07	Morehead St.	Head Coach	14-16		Third-place OVC finish
05-06	Morehead St.	Head Coach	16-13		OVC Tournament Semifinals
04-05	Kentucky	Asst. Coach	18-16		WNIT final four
03-04	Kentucky	Asst. Coach	11-17		-
02-03	Florida	Asst. Coach	9-19		-
01-02	Florida	Asst. Coach	18-11		NCAA Tournament
2000-01	Florida	Asst. Coach	24-6		NCAA Tournament
1999-00	Tennessee	Grad. Asst.	33-4		NCAA Runner-up
Total	at UK	Head Coach	301-130	(698)	NCAA Ruillei-up
iotai	vs. SEC	Head Coach	128-75 (
	Overall	Head Coach	331-159		
	Overall	Heau Coduli	221-122	(.075)	

Overall Alabama Alabama A&M Alabama A&M Alabama State Alabany Alcorn State Appalachian State Arizona State Arizona State .16 1-0 1-0 1-0 1-0 1-0 1-0 1-0 1-0 1-1. 14-2 .1-1 Arkansas Pine-Bluff 2-0... 14-3. ..2-0 14-3 Auburn Austin Peay. 1-0 Baylor ... Belmont 2-3 2-0 2-3 2-0 Binghamtor Bradley Boston Butler 1-0 1-0 1-0 1-0 1-0 1-1 1-0 Cal entenan Central Michigan 2-0 2-0 1-0 Chattanooga.. 1-0 2-0 1-0. 2-0. incinnati College of Charleston. .1-0 Colorado Connecticut . Dayton Delawarc 1-1 1-0 2-0 2-4 1-1 Delawar DePaul . State 1-0 2-0 Duke East Tennessee State 1-1 Eastern Illinois 3-1 astern Kentucky 3-1 Eastern Michigan 1-0 1-1 1-1 vansville... FGCU..... Florida Florida Atlantic . Florida A&M Furman 0-1. 15-4 ..0-1 15-5 ..1-0 ..1-0 ..1-0 ..1-0 ..1-0 10-8 1-0 1-0 Gardner-Webb Georgia 10-8 Georgia Southern George Washington 1-0 .1-0 1-1 .1-1 Gonzaga..... Grambling State .1-0 .3-0 1-0 Green Bay. Hampton ... High Point. .1-0 .1-0 .2-0 .0-1 1-0 1-0 IUPUI lackson State 1-0 1-0 .1-1 .1-0 .4-1 .1-0 .1-0 .1-0 .2-0 acksonville State lames Madi 1-0 Kentucky Christian 1-0 Liberty Lipscomb Lipscomb Long Island LSU...... Marist Marshall..... Marquette McNeese State . Miami (Fla.) Miami (Fla.)1-0 0-10 1-0.... 10-10 ..6-7 ..2-0 ..1-2 ..0-1 ..2-0 ..1-1 Miami Ohio.... 4-0 .4-0 Michigan 0-2 Michigan State Midhigan State Middle Tennessee Minnesota Mississippi State Mississippi Valley State Missouri Montana 1-0 9-3 ..1-0 ..9-3 ..0-1 13-6 ..2-0 ...7-3 ...1-0 0-1. 13-5 2-0. 7-3. 1-0. Morehead State 10-0 1-0.. 10-0 ..1-0 Mount St. Marv's Murray State . 2-0 .3-3 NC State..... 0-1 .0-1 .1-0 .1-0 Navy..... Nebraska 1-0 1-0 Nebraska Omaha.... New Hampshire..... Northeastern Northern Kentucky .. North Carolina North Carolina A&T. Notre Dame... 1-0 1-0 1-0 2-0 1-1 1-0 1-1 Ohio State. .0-1 0-1 Oklahoma... 3-1 Ole Miss..... Old Dominion . 10-4 10-4 .0-1 Pepperdine Pikeville College.. Princeton Radford 1-0. .1-0 .1-0 1-0 1-0 1-0 1-0 1-0 4-3 Rhode Island Sacramento State acred Heart Samford. 3-0 Sam Houston State. South Alabama...... 1-0 .1-0 .1-0 South Carolina...... South Carolina-Upstate South Florida Southeast Missouri..... 11-17 11-17 2-0.. 2-0.. 2-0 1-3 1-0 2-0 1-0 1-0 Southern Miss . 1-0 2-0 Stetson ... Syracuse ennessee 7-14 7-14 Tennessee-Chattanooga 2-0 Tennessee Martin ... Tennessee State Tennessee Tech..... 2-0 3-0 .5-2 .3-0 ..3-4 ..5-6 ..1-0 ..3-0 ..1-0 13-5 Texas..... Texas A&M UCLA.... UC Santa Barbara UNC Asheville..... Vanderbilt..... 0-1 1-0. 13-5 Virginia Virginia Tech.. 2-0. .2-0 .0-1 1-0 .1-0 Washington 0-1 Washington State Western Carolina. 2-0 .2-0 1-0 .1-0 .0-3 .1-0 .1-0 .0-1 .0-1 Western Kentucky William & Mary Winthrop 0-2 Winthrop Wisconsin ... Wright State Wofford1-0 Xavier... 0-2

MITCHELL VS. OPPONENTS

331-159

21

301-130

Total..





@triple_og



@Triple_Ogg



OGECHI ANYAGALIGBO #21 • FORWARD • RS-SR • 6-1

MIAMI, FLA./MIAMI COUNTRY DAY/STONY BROOK

GENERAL

Great athlete that is a physical player on both ends of the court ... Can finish around the basket and has strong rebounding skills ... Came to Kentucky after winning America East Conference Rookie of the Year honors at Stony Brook in 2016 ... Sat out the 2016-17 season due to NCAA transfer rules ... Graduated in May 2019.

- SEC Academic Honor Roll (2017, 2019)
- America East Conference Rookie of the Year (2016 at Stony Brook)

2019-20 (REDSHIRT SENIOR)

Collected 10 points on 5-of-7 shooting at Middle Tennessee, adding seven rebounds... Made her second career start at UK, scoring 10 points and grabbing eight boards against Austin Peay ... Missed the Auburn and Missouri game due to being in concussion protocol.

2018-19 (REDSHIRT JUNIOR)

Played in 28 games with one start in her first career action for Kentucky after missing the past two seasons due to injury and NCAA transfer rules ... Averaged 2.5 points and 3.0 rebounds per game ... Had three or more rebounds in 14 games and scored five or more points in six games ... Played big minutes down the stretch at Tennessee, recorded a season-high 13 points on 6-of-7 shooting, added three rebounds and a steal ... Provided a solid 25 minutes at LSU, led UK with six rebounds, posted five points and an assist ... Played 22 minutes vs. USF in the first game of the Paradise Jam, scoring six points on 3-of-3 shooting with three rebounds but got injured late in the game and did not play in the next four games ... Posted a career-high 10 rebounds against Murray State.

2017-18 (JUNIOR)

Played six minutes going 2-for-2 from the field with one rebound in the team's lone exhibition game vs. Southern Indiana before sustaining a season-ending knee injury.

CAREER HIGHS

POINTS:	23 vs. LIU, 12/21/15
FGM:	10 vs. LIU, 12/21/15
FGA:	16 vs. LIU, 12/21/15
FTM:	4(2x) last vs. Winthrop, 12/11/19
FTA:	6(2x) last vs. Winthrop, 12/11/19
3FGM:	-
3FGA:	-
O-REBOUNDS:	5(3x) last vs. Murray St., 12/21/18
D-REBOUNDS:	16 vs. Wagner, 12/18/15
TOTAL REBOUNDS:	19 vs. Wagner, 12/18/15
Assists:	3 vs. UMBC, 01/13/16
BLOCKS:	4 vs. New Hampshire, 01/16/16
STEALS:	3(2x) last vs. Alabama St., 11/07/18
MINUTES:	39 vs. St. Bonaventure, 12/01/15

10(2x) LAST VS. AUSTIN PEAY, 12/01/19 POINTS: 5(2x) LAST VS. AUSTIN PEAY, 12/01/19 FGM: FGA: 9 vs. Austin Peay, 12/01/19 FTM: 4 vs. WINTHROP, 12/11/19 6 vs. WINTHROP, 12/11/19 FTA: 3FGM: 3FGA: **O-REBOUNDS:** 3(3x) LAST VS. ALABAMA, 2/6/20 7 vs. Austin Peay, 12/01/19 **D-REBOUNDS:** TOTAL REBOUNDS: 8 vs. Austin Peay, 12/01/19 1(6x) last at Arkansas, 2/9/20 ASSISTS: BLOCKS: 2 AT ALABAMA, 1/9/20 2(6x) LAST VS. ALABAMA, 2/6/20 STEALS: 24 AT FLORIDA, 1/12/20 MINUTES:

SEASON HIGHS

	CAREER STATS															
Year	GP-GS	MIN	FG-FGA	РСТ	3FG-FGA	РСТ	FT-FTA	РСТ	OFF-DEF	TOT-AVG	PF-FO	Α	то	BLK	ST	PTS-AVG
*2015-1	6 32-31	916-28.6	135-243	.556	0-0	.000	54-89	.607	75-214	289-9.0	81-2	23	81	41	26	324-10.1
2016-17							DN	IP - Trans	sfer							
2017-18							D	NP - Inju	ry							
2018-19	28-1	365-13.0	32-86	.372	0-0	.000	6-18	.333	33-50	83-3.0	45-0	9	23	7	11	70-2.5
2019-20	22-5	315-14.3	32-70	.457	0-0	.000	9-23	.391	26-51	77-3.5	35-0	7	19	6	17	73-3.3
TOTAL	82-37	1596-19.5	199-399	.499	0-0	.000	69-130	.531	134-315	449-5.5	161-2	39	123	54	54	467-5.7
* at \$ta	S at Stany Prook															

f at Stony Brook

22

2016-17 (SOPHOMORE)

Practiced with the team, but had to sit out from game action due to NCAA transfer rules.

AT STONY BROOK

Was the 2015-16 America East Conference Rookie of the Year after averaging 10.1 points and 9.0 rebounds per game ... Played in all 32 games during her freshman season at Stony Brook, finishing first on the team in rebounds and blocks, and second on the team in scoring and steals ... Led the AEC in rebounds and was named the AEC Rookie of the Week nine times during the season, just one honor short of the conference record ... Averaged 9.0 rebounds per game, 1.3 blocks per game and hit .556 from the field – all which ranked top 10 in Stony Brook's single-season rankings ... Finished the season by scoring in double figures 16 times, including nine double-doubles ... Best performances came against LIU Brooklyn, where she scored a careerhigh 23 points, before an impressive 19-rebound performance against Wagner, which was the best rebounding performance by a Stony Brook player since 2005-06.

HIGH SCHOOL

During her time at Miami Country Day High School, she was an all-state honoree and three-year captain ... She won two state championships and nearly averaged a double-double with 11.0 points and 9.6 rebounds ... Was named the DICK's Sporting Goods High School Nationals Most Valuable Player her senior season after leading the Spartans to the state title ... Helped Miami Country Day to a 29-4 record and runner-up finish in the state tournament her freshman season ... Was a two-sport athlete, lettering two years in volleyball ... Played AAU ball on the Nike EYBL Circuit for the Miami Suns Team Fowles under head coach Erika Haney.

PERSONAL

Place of Birth: Miami, Fla. ... Parent(s): Eucharia and Chris Anyagaligbo ... Siblings: Four sisters (Uchenna, Oluchi, Nikiru, Onyekachi) ... Major: Biology with a minor in Psychology ... Shooting Hand: Left.

GAME-BY-GAME STATS

(At Stony Brook - 2015-16)											
Opponent	Min	FG-A	3PT-A	FT-A	O-D-T	PF	А	то	BS	ST	PTS
lona	33	4-5	0-0	1-2	1-6-7	2	1	3	2	0	9
at Hofstra	24	4-7	0-0	4-6	2-7-9	5	0	3	2	0	12
at Saint Peter's	25	4-9	0-0	1-2	1-8-9	3	0	1	0	2	9
at Columbia	27	5-7	0-0	1-2	3-7-10	2	2	1	1	0	11
Ole Miss	25	2-2	0-0	0-4	1-4-5	2	1	3	0	1	4
St. Bonaventure	39	4-6	0-0	1-2	5-10-15	4	2	4	0	2	9
at Cornell	34	6-8	0-0	0-2	3-7-10	3	0	4	1	0	12
at Syracuse	33	7-15	0-0	3-6	1-8-9	1	0	1	3	1	17
at Yale	31	6-10	0-0	2-3	4-4-8	3	0	2	1	2	14
Morgan St.	26	3-6	0-0	2-4	0-9-9	3	0	5	1	0	8
at Wagner	37	3-8	0-0	2-4	3-16-19	2	0	6	1	1	8
LIU Brooklyn	33	10-16	0-0	3-5	4-8-12	3	2	1	1	0	23
Harvard	31	5-8	0-0	1-3	5-9-14	3	1	3	1	1	11
Binghamton	34	7-9	0-0	1-1	4-10-14	1	1	3	1	1	15
at UMass Lowell	24	2-5	0-0	4-4	0-5-5	2	2	3	0	1	8
at UMBC	29	2-5	0-0	1-2	3-5-8	1	0	4	2	0	5
New Hampshire	28	5-10	0-0	3-3	2-9-11	3	1	2	2	3	13
Hartford	23	7-9	0-0	2-2	2-6-8	1	0	3	1	0	16
at Albany (NY)	23	-8	0-0	0-0	1-2-3	4	0	1	1	0	14
at Maine	30	2-4	0-0	1-2	0-8-8	2	0	3	0	2	5
Vermont	30	4-8	0-0	0-2	3-8-11	3	3	2	1	0	8
at Binghamton	19	2-2	0-0	0-2	1-4-5	1	0	3	0	1	4
UMASS Lowell	25	4-8	0-0	0-0	4-3-7	2	1	1	1	0	8
at Hartford	28	3-9	0-0	3-5	3-7-10	3	0	2	3	2	9
UMBC	18	2-4	0-0	3-3	3-3-6	5	3	2	1	0	7
at New Hampshire	31	4-8	0-0	3-3	2-4-6	3	1	6	4	1	11
Albany (NY)	29	4-7	0-0	3-3	2-5-7	2	0	2	2	1	11
Maine	26	1-5	0-0	0-0	3-5-8	1	0	1	3	0	2
at Vermont	30	4-13	0-0	2-4	4-7-11	1	0	2	1	2	10
Hartford	31	3-6	0-0	4-4	1-9-10	2	1	2	3	0	10
Maine	36	5-8	0-0	2-2	3-8-11	3	0	1	3	1	12
Youngstown St.	24	4-8	0-0	1-2	1-3-4	4	1	1	0	1	9

(RS-Junior - 2018-19) Opponent Alabama State Min FG-A 3PT-A FT-A O-D-T PF A TO BS ST PTS 16 1-6 0-0 0-0 3-1-4 3 0 1 0 12 3-4 0-0 0-1 1-2-3 0 1 0 0 outhern Virginia Hight Point vs. USF 1-4 0-0 0-0 0-0 0-2 0 2-1-3 3-3 vs. UCLA DNF vs. UNC Morehead St Rhode Island 0-0 0-0 0-0 0-0-0 1 0 0 0 DNP DNP at Louisville 0-0 0-0 0-0-0 0 0-0 0-0 0-0 0-0 0-0 0-0 0-0 0-2 0-0-0 1 1-3-4 1 5-5-10 3 MTSU 0-0 0 0 6 0 6 MTSU W. Carolina Murray St. Sacred Heart Vanderbilt at Miss. St. 3-4 1-4 2 0-4 0-0 0-0 3-4 0-0 0-0 1-4 0-0 2-2 10 3-5-8 3-4 13 24 0-0 0-3-3 at Tennessee 6-7 1-3 0 Ole Miss 1-3 2-4 1-4 0-0 0-0 0-0 1-2 0-0 0-0 0 1-0-1 0 252 at LSU Missouri 1-5-6 3-1-4 at Texas A&M 0-0 0-0 0-0-0 0 S. Carolina 16 1-2 0-0 0-2 1-5-6 Florida at Auburr DNP at Alabama 0-0-0 1-1-2 1-0-1 Arkansas at S. Carolina 022240 LSU 12 1-3-4 0-0 Texas A&M 1-3 2-7 0-0 1-1-2 0 0-0 1-1-2 1-2-3 at Georgia vs. Missouri 0-0 10 Princetor at NC State 0-2 0-0 0-0 0-2-2 0 0 9 0 (RS-Senior - 2019-20) FG-A 3PT-A FT-A O-D-1 PF A 0-3 0-0 1-2 0-2-2 2 0 5-7 0-0 0-0 3-34-7 2 1 1-3 0-0 0-0 0-3-3 0 0 0-1 0-0 0-0 0-3-0 1 0 0-1 0-0 0-0 0-3-0 1 0 1-1 0-0 0-0 0-1-1 2 0 2-2 0-0 1-4 2-1-3 0 1 Opponent Mount St. Mary's 0-D-T PF A 0-2-2 2 0 Min TO BS ST PTS 0 10 at MTSU Stetson 202 at Virginia Morehea Gran Cha San Win Lou at 0 at 5 Ter at 1 at 6 Tex at 1 Aut Floi Ala at 7 Mis

Granibiling St.	9	2-2	0-0	1-4	2-1-3	U	1	1	U	U	- C
Austin Peay	22	5-9	0-0	0-0	1-7-8	1	1	4	1	1	10
Charlotte	12	1-3	0-0	0-0	1-3-4	0	0	0	1	0	2
Samford	18	3-4	0-0	0-5	2-3-5	2	0	0	1	2	6
Winthrop	15	0-0	0-0	4-6	1-3-4	4	0	0	0	0	4
Louisville	7	0-0	0-0	0-0	1-0-1	0	0	1	0	2	0
at Cal	12	1-3	0-0	1-2	1-1-2	0	1	0	0	2	3
at S. Carolina	DNP										
Tennessee	21	3-8	0-0	0-0	3-2-5	3	0	2	0	0	6
at Alabama	17	0-2	0-0	0-0	0-4-4	4	0	2	2	1	0
at Florida	24	0-3	0-0	1-2	2-2-4	3	0	1	0	2	1
Texas A&M	10	0-3	0-0	0-0	0-2-2	3	1	1	1	0	0
at LSU	11	0-1	0-0	0-0	1-1-2	1	0	0	0	1	0
Auburn	DNP										
at Missouri	DNP										
Florida	19	2-2	0-0	0-0	0-1-1	1	0	2	0	0	4
Alabama	16	3-7	0-0	1-2	3-3-6	1	0	0	0	2	7
at Arkansas	10	1-2	0-0	0-0	2-2-4	1	1	0	0	0	2
Miss. State	15	2-3	0-0	0-0	1-2-3	2	0	1	0	1	4
at Ole Miss	23	2-3	0-0	0-0	2-4-6	2	1	0	0	1	4
S. Carolina											
Georgia											
at Vandy											

EXTRA STATS ...

	19-20	Career		19-20	Career
Scored 10+ Points	2	19	2+ Steals	6	14
Scored 15+ Points	-	4	Led UK in Scoring	-	-
Scored 20+ Points	-	1	Led UK in Rebounds	3	6
Made 3+ 3FG	-	-	Led UK in Assists	-	-
Double-figure Rebs.	-	13	Led UK in Steals	2	3
Double-doubles	-	9	Led UK in Blocks	2	4
3+ Assists	-	-			





@shesprettytall



@NaeNaeBaller44



#44 • CENTER • RS-SR • 6-3

GAINESVILLE, VA./PAUL VI HS/NC STATE

GENERAL

Transferred after three years at NC State in May 2018 and spent the summer impressing the coaching staff with her work ethic ... Strong, physical post player that will help give the Wildcats depth in practice as she sits out the 2018-19 year due to NCAA transfer rules ... Graduated in May.

• SEC Academic Honor Roll (2019)

2019-20 (REDSHIRT SENIOR)

Scored four points at Virginia on 4-of-4 from the line... Played 22 minutes off the bench against Texas A&M, scored four points, added two rebounds, a steal and a block.

2018-19 (REDSHIRT JUNIOR)

Practiced with the team but did not play due to NCAA transfer rules.

AT NC STATE

Played in 61 career games for the Wolfpack from 2015 to 2018 averaging 7.0 minutes per game during her career ... As a freshman, she played in 18 games averaging 1.8 points and 1.5 rebounds per game ... Had her best year in 2016-17, playing in 24 games and averaging 2.8 points and 1.3 rebounds per game while hitting 63 percent from the field ... Her final year at NC State, she played in 19 games averaging 3.9 minutes.

<u>HIGH SCHOOL</u>

Had a tremendous career at Paul VI Catholic High School, helping the Panthers win their ninth straight state championship title her senior season ... Was tabbed first-team All-Western Catholic Athletic Conference and a McDonald's All-American nominee as a senior ... ESPN HoopGurlz ranked her as the No. 100 overall prospect in the 2015 class as a four-star recruit and the 16th-best post player in the class ... Was second on her team in scoring as a senior averaging over 11 points per game ... Was ranked 33rd in the 2015 class by Blue Star Report. **PERSONAL**

CAREER HIGHS

POINTS:	9 vs. UAB, 11/27/15
FGM:	4(4x) last vs. Virginia Tech, 02/12/17
FGA:	11 vs. UAB, 11/27/15
FTM:	4 at Virginia, 11/16/19
FTA:	4(2x) last at Virginia, 11/16/19
3FGM:	-
<u>3FGA:</u>	1 vs. EKU, 12/20/15
O-REBOUNDS:	3 vs. High Point, 11/15/15
D-REBOUNDS:	3(4x) last vs. South Alabama, 12/19/16
TOTAL REBOUNDS:	5 vs. High Point, 11/15/15
Assists:	1(4x) last vs. North Carolina, 02/11/18
BLOCKS:	3 vs. North Florida, 12/04/16
Steals:	1(4x) last vs. Auburn, 1/27/20
Minutes:	22 vs. Texas A&M, 1/16/20

POINTS:	7 vs. Austin Peay, 12/01/19
FGM:	3 vs. Austin Peay, 12/01/19
FGA:	4(2x) last vs. Austin Peay, 12/01/19
FTM:	4 at Virginia, 11/16/19
FTA:	4 at Virginia, 11/16/19
3FGM:	-
3FGA:	-
O-REBOUNDS:	1(4x) last vs. Missouri, 1/30/20
D-REBOUNDS:	2 vs. Texas A&M, 1/16/20
TOTAL REBOUNDS:	2(2x) last vs. Missouri, 1/30/20
Assists:	-
BLOCKS:	1(2x) last at LSU, 1/19/20
Steals:	1(3x) last vs. Auburn, 1/27/20
MINUTES:	22 vs. Texas A&M, 1/16/20

SEASON HIGHS

CAREER STATS РСТ FT-FTA РСТ OFF-DEF TOT-AVG GP-GS MIN FG-FGA PCT 3FG-FGA PF-FO Α то BLK ST PTS-AVG Year *2015-16 18-0 4-14 .286 11-16 27-1.5 134 - 7.414-36 .389 0-1 .000 15-01 14 1 3 32-1.8 *2016-17 24-0 222-9.3 29-46 .630 0-0 .000 10-23 .435 11-19 30-1.3 21-1 9 2 68-2.8 1 18 *2017-18 19-0 74-3.9 4-11 .364 0-0 .000 1-6 .167 5-5 10-0.5 6-0 2 9 1 1 9-0.5 2018-19 DNP - Transfer 6-8 4-6 2019-20 12-0 97-8.1 7-16 .438 0-0 .000 .750 10-0.8 17-0 0 20-1.7 8 2 3 Total 73-0 527-7.2 54-109 .495 0-1 .000 21-51 .412 31-46 77-1.1 59-1 4 49 13 9 129-1.8

* at NC State

Place of Birth: Chicago, Ill. ... Parent(s): John Cole, Jr. and Demetrice Cole ... Siblings: One sister, Demariyah Cole ... Major: Social Work ... Shooting Hand: Right.

GAME-BY-GAME STATS

(Freshman - 2015 Opponent	-16) Min	EG-A	3PT-A	FT-A	0-D-T	DE	A	то	BS	ST	ртс
Villanova High Point	DNP 12	2-3	0-0	0-2	3-2-5	0	0	1	0	0	4
Radford at Liberty	15	2-4	0-0	0-0	2-0-2	1 2	0	2	0	0	4
Davidson	7	0-0	0-0	0-0	0-1-1	3	Ō	3	0	1	0
vs. Seton Hall vs. UAB	17	4-11	0-0 0-0	0-0 1-3	0-2-2 1-2-3	2	0	1	0	0	0 9
at Nebraska Charlotte	13 4	1-5 0-0	0-0	1-3 0-0	1-2-3 0-0-0	0	0	0	0	0	3
Elon Western Carolina	5	0-2	0-0 0-0	0-0 0-0	0-1-1 3-1-4	1	0	1	0	0	0
vs. EKU at Florida	9 DNP	1-2	0-1	1-2	0-3-3	1	0	2	0	0	3
at Miami	6	0-1	0-0	0-0	0-0-0	0	0	1	0	0	0
Wake Forest Georgia Tech	7	0-0 0-0	0-0 0-0	1-2 0-0	0-0-0	1	0	0	0	0	1
at Pittsburgh at Duke	DNP DNP										
Louisville at Virginia Tech	DNP 2	0-0	0-0	0-0	0-0-0	0	0	0	0	0	0
Virginia	DNP										
North Carolina at Notre Dame	1 6	0-0 0-2	0-0 0-0	0-0 0-2	0-1-1 0-0-0	1	0	0	0	0	0
at Wake Forest vs. Boston College	DNP 1	0-0	0-0	0-0	0-0-0	0	0	0	0	0	0
Syracuse	DNP		00	00	000	-	-				
at North Carolina Florida State	DNP DNP										
at Clemson vs. Boston College	DNP DNP										
vs. Syracuse	DNP										
(Sophomore - 201 Opponent	.6-17) Min	FG-A	3PT-A	FT-A	0-D-T	PF	Δ	то	BS	ST	PTS
Wofford	13	2-2	0-0	2-4	1-3-4	1	0	1	1	0	6
Hampton College of Char.	8 11	2-2 2-3	0-0 0-0	0-0 1-2	1-3-4 1-1-2	2	0	3 0	0	0	4
MDES vs. K-STATE	4	0-0	0-0	0-0	0-0-0	0	0	0	1	0	0
vs. UTEP vs. LSU	8	0-1	0-0	0-0	0-0-0	0	0	0	0	1	0
Indiana	7	1-1	0-0	0-0	0-1-1	1	0	1	0	0	2
North Florida UNCW	16 13	2-3 1-1	0-0 0-0	0-0 1-2	1-1-2 0-1-1	1	0	1	3 0	0	4
N.C. Central at Tulane	15 12	3-7 2-7	0-0	1-2 0-0	0-0-0 1-0-1	0	0	0	0	0	7
at South Alabama	9	1-2	0-0	1-2	0-3-3	1	0	1	0	0	3
Notre Dame Miami	17	0-0	0-0	0-0	0-0-0	0	0	1	0	0	4
at Wake Forest at Syracuse	2 DNP	0-0	0-0	0-0	0-0-0	1	0	0	0	0	(
Duke Clemson	DNP DNP										
Pittsburgh	4 DNP	1-2	0-0	0-1	0-0-0	0	0	2	0	0	2
at North Carolina at Louisville	DNP										
at Georgia Tech Virginia Tech	DNP 16	4-5	0-0	0-2	2-0-2	1	1	2	1	0	8
at Boston College Wake Forest	4	1-2	0-0	0-0	1-1-2	0	0	0	0	0	2
North Carolina	12	1-1	0-0	1-2	0-2-2	2	0	1	0	0	3
at Virginia vs. Louisville	5 DNP	0-1	0-0	0-0	1-0-1	1	0	0	0	0	C
vs. Auburn vs. Texas	2	0-0 0-0	0-0 0-0	2-2 0-0	0-1-1 0-0-0	0	0	0	0	0	2
(Junior - 2017-18)											
Opponent Jacksonville	Min 5	FG-A 0-0	3PT-A 0-0	FT-A	0-D-T 1-2-3	PF	A	<u>то</u> 0	BS 0	<u>sт</u> 0	
Jacksonville Davidson	5 9	0-0	0-0	0-0 0-2	1-2-3	0	0	0	0	0	0
Jacksonville Davidson UNC Asheville South Alabama	5 9 11 8	0-0 0-0 0-1 1-4	0-0 0-0 0-0 0-0	0-0 0-2 0-0 0-0	1-2-3 0-0-0 0-0-0 1-1-2	0 0 1	0 0 0 0 0	0 1 1 0	0 0 0	0 0 0 0	0
Jacksonville Davidson UNC Asheville South Alabama at Old Dominion vs. Alabama	5 9 11 8 3 3	0-0 0-0 0-1	0-0 0-0 0-0	0-0 0-2 0-0	1-2-3 0-0-0 0-0-0	0 0 1	0 0 0	0 1 1	0 0 0	0 0	0 0 2 1
Jacksonville Davidson UNC Asheville South Alabama at Old Dominion vs. Alabama vs. SD State	5 9 11 8 3	0-0 0-0 0-1 1-4 0-0	0-0 0-0 0-0 0-0 0-0	0-0 0-2 0-0 0-0 1-2	1-2-3 0-0-0 0-0-0 1-1-2 1-0-1	0 0 1 1 0	0 0 0 0 0 0 0 0	0 1 1 0 0	0 0 0 0	0 0 0 1	0 0 2 1
Jacksonville Davidson UNC Asheville South Alabama at Old Dominion vs. Alabama vs .SD State at Rutgers Tulane	5 9 11 8 3 3 DNP DNP 6	0-0 0-1 1-4 0-0 0-0	0-0 0-0 0-0 0-0 0-0 0-0	0-0 0-2 0-0 1-2 0-0 0-0	1-2-3 0-0-0 1-1-2 1-0-1 0-0-0 0-1-1	0 1 1 0 0	0 0 0 0 0 0 0 0 0 0 0 0 0 0 0 0 0 0 0 0	0 1 0 0 1	0 0 0 0 0	0 0 0 1 0	
Jacksonville Davidson UNC Asheville South Alabama at Old Dominion vs. Alabama vs. SD State at Rutgers Tulane Georgetown ETSU	5 9 11 8 3 3 DNP DNP 6 1 2	0-0 0-0 1-4 0-0 0-0	0-0 0-0 0-0 0-0 0-0 0-0	0-0 0-2 0-0 1-2 0-0	1-2-3 0-0-0 1-0-0 1-1-2 1-0-1 0-0-0	0 1 1 0 0	0 0 0 0 0 0 0 0 0 0	0 1 1 0 0 1	0 0 0 0	0 0 0 1 0	
Jacksonville Davidson UNC Asheville South Alabama at Old Dominion vs. Alabama vs. SD State at Rutgers Tulane Georgetown ETSU Elon at Vanderbilt	5 9 11 8 3 3 0NP DNP 6 1 2 0NP DNP DNP	0-0 0-1 1-4 0-0 0-0 0-0 0-0	0-0 0-0 0-0 0-0 0-0 0-0 0-0	0-0 0-2 0-0 1-2 0-0 0-0 0-0 0-0	1-2-3 0-0-0 1-1-2 1-0-1 0-0-0 0-1-1 0-0-0	0 1 1 0 0 0	0 0 0 0 0 0	0 1 0 0 1 1 0 0	0 0 0 0 0 0	0 0 0 1 0 0	
Jacksonville Davidson UNC Asheville South Alabama at Old Dominion vs. Alabama vs. SD State Tulane Georgetown ETSU ETSU Elon at Vanderbilt at Vrginia Tech	5 9 11 8 3 3 3 DNP DNP 6 1 2 DNP	0-0 0-1 1-4 0-0 0-0 0-0 0-0	0-0 0-0 0-0 0-0 0-0 0-0 0-0	0-0 0-2 0-0 1-2 0-0 0-0 0-0 0-0	1-2-3 0-0-0 1-1-2 1-0-1 0-0-0 0-1-1 0-0-0	0 1 1 0 0 0	0 0 0 0 0 0	0 1 0 0 1 1 0 0	0 0 0 0 0 0	0 0 0 1 0 0	
Jacksonville Davidson South Alabama at Old Dominion vs. Alabama vs. SD State at Rutgers Tulane Georgetown ETSU Elon at Vanderbilt at Vraginia Tech Louisville Virginia	5 9 111 8 3 0NP 0NP 6 1 2 0NP 0NP 0NP 0NP 0NP	0-0 0-0 0-1 1-4 0-0 0-0 0-0 0-0 0-0 0-2	0-0 0-0 0-0 0-0 0-0 0-0 0-0 0-0 0-0	0-0 0-2 0-0 1-2 0-0 0-0 0-0 0-0	1-2-3 0-0-0 1-1-2 1-0-1 0-0-0 0-1-1 0-0-0 0-0-0	0 0 1 1 0 0 0 0		0 1 1 0 0 1 0 0 0	000000000000000000000000000000000000000	0 0 1 0 0 0	
Jacksonville Davidson Davidson South Alabama at Old Dominion at Old Dominion vs. Alabama vs. SD State at Rutgers Tulane Georgetown ETSU Elon Et Vanderbilt at Vriginia Tech Louisville Vriginia at Duke Georgia Tech	5 9 111 8 3 0NP DNP 6 1 2 DNP 0NP DNP DNP DNP 2 2 2	0-0 0-1 1-4 0-0 0-0 0-0 0-0	0-0 0-0 0-0 0-0 0-0 0-0 0-0	0-0 0-2 0-0 1-2 0-0 0-0 0-0 0-0	1-2-3 0-0-0 1-1-2 1-0-1 0-0-0 0-1-1 0-0-0	0 1 1 0 0	0 0 0 0 0 0	0 1 0 0 1 1 0 0	0 0 0 0 0 0	0 0 0 1 0 0	
Jacksonville Davidson UNC Asheville South Alabama at Old Dominion vs. Sabama vs. Sabama vs. Sabama Valaes South Alabama Georgetown ETSU Elon at Vanderbilt at Vanderbilt at Varginia Tech Louisville Virginia at Duke Georgia Tech Syracuse at North Carolina	5 9 11 8 3 3 DNP DNP 6 1 2 DNP DNP DNP DNP DNP 2 2 2 DNP DNP	0-0 0-0 0-1 1-4 0-0 0-0 0-0 0-0 0-2 0-2	0-0 0-0 0-0 0-0 0-0 0-0 0-0 0-0	0-0 0-2 0-0 1-2 0-0 0-0 0-0 0-0 0-0 0-0 0-0 0	1-2-3 0-0-0 1-1-2 1-0-1 0-0-0 0-0-0 0-0-0 0-0-0 0-0-0 0-0-0	0 0 1 1 0 0 0 0 0		0 1 0 0 1 0 0 0	000000000000000000000000000000000000000	0 0 0 1 0 0 0 0 0 0	
Jacksonville Davidson UNC Asheville South Alabama at Old Dominion vs. Sabama vs. Sabama vs. Sabama Vs. Sabama Vargina Georgetown ETSU Elon at Vanderbilt at Varginia At Virginia at Virginia at Duke Georgia Tech Syracuse at North Carolina at Clemson	5 9 11 3 3 DNP 0 NP 0 NP 0 NP 0 NP 0 NP 0 NP 0 NP	0-0 0-0 0-1 1-4 0-0 0-0 0-0 0-0 0-2 0-2	0-0 0-0 0-0 0-0 0-0 0-0 0-0 0-0	0-0 0-2 0-0 1-2 0-0 0-0 0-0 0-0 0-0 0-0 0-0 0	1-2-3 0-0-0 1-1-2 1-0-1 0-0-0 0-0-0 0-0-0 0-0-0 0-0-0 0-0-0	0 0 1 1 0 0 0 0 0		0 1 0 0 1 0 0 0	000000000000000000000000000000000000000	0 0 0 1 0 0 0 0 0 0	
Jacksonville Davidson UNC Asheville South Alabama at Old Dominion vs. Slabama at Rutgers Tulane Georgetown ErSU Elon at Vanderbilt at Vriginia at Vriginia at Vriginia at Vriginia Syracuse Georgia 1ech Syracuse at Wake Forest at Wake Forest at Wake Forest	5 9 11 3 3 DNP DNP 6 1 1 2 DNP DNP DNP DNP DNP 2 2 2 DNP DNP DNP DNP DNP	0-0 0-0 0-1 1-4 0-0 0-0 0-0 0-0 0-2 0-2 0-0 0-0	0-0 0-0 0-0 0-0 0-0 0-0 0-0 0-0	0-0 0-2 0-0 1-2 0-0 0-0 0-0 0-0 0-0 0-0 0-0 0-0	1-2-3 0-0-0 1-1-2 1-0-1 0-0-0 0-1-1 0-0-0 0-0-0 0-0-0 0-0-0 0-1-1 0-0-0 0-0-0	0 0 1 1 0 0 0 0 0 1 1 1 1 1		0 1 1 0 0 1 1 1 0 0 0 0 0 0 0 0 3	0 0 0 0 0 0 0 0 0 0	0 0 0 1 0 0 0 0 0 0 0	
Jacksonville Davidson UNC Asheville South Alabama at Old Dominion vs. Sabama at Old Dominion vs. Sabama at Rutgers Tulane Georgetown ErSU Elon et Virginia Company at Vanderbilt at Vanderbilt at Virginia Company at Duke Georgia Tech Syracuse at North Carolina at Wake Forest at Cherson Florida State Boston College	5 9 11 8 3 3 0NP 0NP 0NP 0NP 0NP 0NP 2 2 2 0NP 0NP 0NP 5 0NP 0NP 1 0NP	0-0 0-0 0-1 1-4 0-0 0-0 0-0 0-0 0-2 0-0 0-0 0-0 0-0 0-0	0-0 0-0 0-0 0-0 0-0 0-0 0-0 0-0	0-0 0-2 0-0 0-0 1-2 0-0 0-0 0-0 0-0 0-0 0-0 0-0 0-0	1-2-3 0-0-0 1-1-2 1-0-1 0-0-0 0-0-0 0-0-0 0-0-0 0-0-0 0-0-0 0-0-0 0-0-0	0 0 1 1 0 0 0 0 0 0 1 1 1 0 0 1 1 0 0 0 0 0 0 0 0 0 0 0 0 0		0 1 1 0 0 1 1 1 0 0 0 0 0 0 0 0 0 0 0 0	0 0 0 0 0 0 0 0 0 0 0 0 0		
Jacksonville Davidson UNC Asheville South Alabama at Old Dominion vs. Slabama at Rutgers Tulane Georgetown ErSU Elon at Vanderbilt at Vanderbilt at Vanderbilt at Vinginia Tech Douisville deorgia Tech Syracuse Georgia Tech Syracuse at North Carolina Wake Forest	5 9 11 8 3 3 DNP 6 1 2 2 DNP DNP DNP DNP 2 2 2 0 NP DNP 2 2 0 DNP 5 DNP 1 DNP 5 0 NP 7 3 0 DNP	0-0 0-0 0-1 1-4 0-0 0-0 0-0 0-0 0-2 0-2 0-0 0-0	0-0 0-0 0-0 0-0 0-0 0-0 0-0 0-0	0-0 0-2 0-0 1-2 0-0 0-0 0-0 0-0 0-0 0-0 0-0 0-0	1-2-3 0-0-0 1-1-2 1-0-1 0-0-0 0-1-1 0-0-0 0-0-0 0-0-0 0-0-0 0-1-1 0-0-0 0-0-0	0 0 1 1 0 0 0 0 0 1 1 1 1 1		0 1 1 0 0 1 1 1 0 0 0 0 0 0 0 0 3	0 0 0 0 0 0 0 0 0 0	0 0 0 1 0 0 0 0 0 0 0	
Jacksonville Davidson UNC Asheville South Alabama at Old Dominion vs. Subate at Rutgers Tulane Georgetown ETSU Elon at Vanderbilt at Vanderbilt at Vanderbilt at Virginia at Virginia at Uke Georgia Tech Syracuse at North Carolina at Clemson Florida State Boston College at Mami Soston College at Mami North Carolina Wake Forest at Pitt	5 9 11 8 3 3 DNP DNP 0 NP 0 NP 0 NP 0 NP 0 NP 0 NP 0	0-0 0-0 0-1 1-4 0-0 0-0 0-0 0-0 0-2 0-0 0-0 0-0 0-0 0-0	0-0 0-0 0-0 0-0 0-0 0-0 0-0 0-0	0-0 0-2 0-0 0-0 1-2 0-0 0-0 0-0 0-0 0-0 0-0 0-0 0-0	1-2-3 0-0-0 1-1-2 1-0-1 0-0-0 0-0-0 0-0-0 0-0-0 0-0-0 0-0-0 0-0-0 0-0-0	0 0 1 1 0 0 0 0 0 0 1 1 1 0 0 1 1 0 0 0 0 0 0 0 0 0 0 0 0 0		0 1 1 0 0 1 1 1 0 0 0 0 0 0 0 0 0 0 0 0	0 0 0 0 0 0 0 0 0 0 0 0 0		
Jacksonville Davidson UNC Asheville South Alabama at Old Dominion vs. Slabama at Old Dominion vs. Slabama vs. Slabama Tulane Georgetown ETSU Georgetown ETSU Elon at Vanderbilt at Virginia at Varke Georgia Tech Syracuse at North Carolina at Clemson Florida State Boston College at Miami North Carolina Wake Forest at Pitt at Pitt at North Carolina	5 9 11 8 3 0 DNP 6 1 2 2 DNP 0 DNP 0 DNP 0 DNP 2 2 0 DNP 0 DNP 2 0 DNP 1 0 DNP 2 1 1 0 NP 2 1 1 1 2 2 0 0 0 0 0 0 0 0 0 0 0 0 0 0	0-0 0-0 0-1 1-4 0-0 0-0 0-0 0-0 0-0 0-0 0-0 0-0 0-0 0	0-0 0-0 0-0 0-0 0-0 0-0 0-0 0-0 0-0 0-0	0-0 0-2 0-0 0-0 1-2 0-0 0-0 0-0 0-0 0-0 0-0 0-0 0-0 0-0 0	1-2-3 0-0-0 0-0-0 1-1-2 1-0-1 0-0-0 0-0-0 0-0-0 0-0-0 0-0-0 0-0-0 0-0-0 0-0-0	0 0 1 1 0 0 0 0 0 0 1 1 1 0 0 0 0 0 0 0 0 0 0 0 0 0		0 1 1 0 0 0 0 0 0 0 0 0 0 0 1 1 1		0 0 0 1 0 0 0 0 0 0 0 0 0 0	
Jacksonville Davidson UNC Asheville South Alabama at Old Dominion vs. Subate at Rutgers Tulane Georgetown ETSU Elon at Vanderbilt at Vanderbilt at Vanderbilt at Virginia at Virginia at Uvirginia at Duke Georgia Tech Syracuse at North Carolina at North Carolina at Clemson Florida State Boston College at Miami North Carolina Wake Forest at Pitt at North Carolina wake Tore Dame vs. Duke vs. Louisville	5 9 11 8 3 3 0NP 0NP 0NP 0NP 0NP 0NP 2 2 0NP 0NP 0NP 1 0NP 0NP 1 0NP 0NP 2 1 0NP 0NP 2 1 0NP 0NP 0NP 0NP 0NP 0 0NP 0 0NP 0 0 0 0	0-0 0-0 0-1 1-4 0-0 0-0 0-0 0-0 0-2 0-0 0-0 0-0 0-0 0-0	0-0 0-0 0-0 0-0 0-0 0-0 0-0 0-0 0-0 0-0	0-0 0-2 0-0 0-0 1-2 0-0 0-0 0-0 0-0 0-0 0-0 0-0 0-0 0-0 0	1-2-3 0-0-0 0-0-0 0-0-0 1-0-1 0-0-0 0-0 0-0-0 0 0-0 0 0-0 0 0-0 0 0-0 0 0-0 0 0 0 0 0 0 0 0 0 0 0 0 0 0 0 0 0 0 0	0 0 1 1 0 0 0 0 0 0 1 1 1 0 0 0 0 0		0 1 1 0 0 0 0 0 0 0 0 0 0 0 0 0 0 0 0 0			
Jacksonville Davidson UNC Asheville South Alabama at Old Dominion vs. Sabama at Old Dominion vs. Sabama vs. Sabama Tulane Georgetown ETSU Elon at Vanderbilt at Varginia at Varginia at Virginia at Virginia at Virginia at Virginia at Duke Georgia Tech Syracuse at North Carolina at North Carolina at Clemson Florida State Boston College at Miami North Carolina Wake Forest at Pitt at North Carolina vs. North Carolina vs. North Carolina vs. Tuke vs. Louisville Elon Maryland	5 9 9 0 0 0 0 0 0 0 0 0 0 0 0 0 0 0 0 0	0-0 0-0 0-1 1-4 0-0 0-0 0-0 0-0 0-2 0-0 0-0 0-0 0-0 0-0	0-0 0-0 0-0 0-0 0-0 0-0 0-0 0-0 0-0 0-0	0-0 0-2 0-0 0-0 1-2 0-0 0-0 0-0 0-0 0-0 0-0 0-0 0-0 0-0 0	1-2-3 0-0-0 0-0-0 0-0-0 0-0-0 1-1-2 1-0-1 0-0-0 0-0 0-0-0 0-0-0 0-0-0 0-0-0 0-0-0 0-0-0 0-0-0 0-0-0 0-0-0 0-0-0 0-0-0 0-	0 0 1 1 0 0 0 0 0 0 1 1 1 0 0 0 0 0 0 0		0 1 1 0 0 0 0 0 0 0 0 0 0 0 0 0 0 0 0 0			
Jacksonville Davidson UNC Asheville South Alabama at Old Dominion vs. Slabama at Old Dominion vs. Slabama at Rutgers Tulane Georgetown ETSU Elon at Vanderbilt at Varginia Tech Louisville Virginia at Uke Georgia Tech Syracuse at North Carolina at Wake Forest at Clemson Florida State Boston College at Miami North Carolina Wake Forest at Pitt at North Carolina vs. North Carolina vs. Duke vs. Louisville Elon Maryland vs. Louisville Maryland vs. State	5 9 11 8 3 DNP DNP 6 1 2 DNP DNP DNP DNP DNP DNP 2 2 DNP DNP 5 DNP DNP 5 DNP 1 1 DNP 2 2 2 DNP DNP 2 4 3 3 3 3 3 3 3 3 3 3 3 3 3 3 3 3 3 3	0-0 0-0 0-1 1-4 0-0 0-0 0-0 0-0 0-0 0-2 0-2 0-0 0-0 0-0	0-0 0-0 0-0 0-0 0-0 0-0 0-0 0-0 0-0 0-0	0-0 0-2 0-0 0-0 1-2 0-0 0-0 0-0 0-0 0-0 0-0 0-0 0-0 0-0 0	1-2-3 0-0-0 0-0-0 0-0-0 1-1-2 1-0-1 1-0-1 0-0-0 0-0 0-0-0 0-0-0 0-0-0 0-0-0 0-0-0 0-0-0 0-0-0 0-0-0 0-0-0 00-0 000000	0 0 1 1 0 0 0 0 0 0 1 1 1 0 0 0 0 0 0 2		0 1 1 0 0 0 0 0 0 0 0 0 0 0 1 1 1 0 0 0 1 1			
Jacksonville Davidson UNC Asheville South Alabama at Old Dominion vs. Subbama at Old Dominion vs. Subbama at Rutgers Tulane Georgetown ETSU Elon at Vanderbilt at Vrignina at Vrignina fech Louisville Vrignina at Urginia fech Louisville Vrignina at Outo State Boston College at Mark Carolina Wake Forest at Mam North Carolina at Notre Dame vs. Noth Carolina vs. Duke vs. Duke vs. Duke vs. Duke State Bon Maryland vs. Miss. State	5 9 11 8 3 3 DNP 6 1 2 DNP DNP DNP DNP DNP 2 2 DNP DNP 5 DNP 2 DNP 1 DNP 1 DNP 1 DNP 2 2 2 DNP 2 2 DNP 2 2 DNP 2 2 DNP 2 2 DNP 2 2 2 DNP 2 2 DNP 2 2 DNP 2 2 DNP 2 2 DNP 2 2 DNP 2 2 DNP 2 2 DNP 2 2 DNP 2 2 DNP 2 2 DNP 2 2 DNP 2 2 DNP 2 2 DNP 2 2 DNP 2 2 DNP 2 2 DNP 2 2 DNP 2 2 DNP 2 DND 2 DNP 2 DNP 2 DNP 2 DNP 2 DNP 2 DNP 2 DNP 2 DNP 2 DNP 2 DNP 2 DNP 2 DNP DNP 2 DNP 2 DNP 2 DNP 2 DNP 2 DNP 2 DNP 2 DNP 2 DN 2 DN	0-0 0-0 0-1 1-4 0-0 0-0 0-0 0-0 0-0 0-0 0-0 0-0 0-0 0	0-0 0-0 0-0 0-0 0-0 0-0 0-0 0-0 0-0 0-0	0-0 0-2 0-0 0-0 0-0 1-2 0-0 0-0 0-0 0-0 0-0 0-0 0-0 0-0 0-0 0	1-2-3 0-0-0 0-0-0 0-0-0 0-0-0 1-1-2 1-0-1 0-0-0 0-0 0-0-0 0-0-0 0-0-0 0-0-0 0-0-0 0-0-0 0-0-0 0-0-0 0-0-0 0-0-0 0-0-0 0-	0 0 1 1 0 0 0 0 0 1 1 1 0 0 0 0 0 0 0 0		0 1 1 0 0 0 0 0 0 0 0 0 0 0 0 0 0 0 0 0			
Jacksonville Davidson UNC Asheville South Alabama at Old Dominion vs. Subbama at Old Dominion vs. Subbama at Rutgers Tulane Georgetown ETSU Elon at Vanderbilt at Vanderbilt at Vanderbilt at Virginia at Virginia at Virginia at Vorth Carolina at North Carolina at North Carolina at Marke Forest at Marke Forest at Marke Storest at North Carolina at North Carolina (North Carolina at North Carolina (North Carolina at North Carolina (North Carolina at North Carolina (North Carolina (North Carolina (North Carolina) (North Carolina (North Carolina) (North	5 9 9 11 8 3 0NP DNP 0NP 0NP 0NP 0NP 2 2 2 0NP 0NP 0NP 0NP 5 0NP 0NP 5 0NP 0NP 1 0NP 0NP 2 2 2 2 0NP 0NP 2 2 2 2 0 0NP 0 0 0 0 0 0 0 0 0 0 0 0 0 0 0 0 0	0-0 0-0 0-1 1-4 0-0 0-0 0-0 0-0 0-2 0-0 0-0 0-0 0-0 0-0	0-0 0-0 0-0 0-0 0-0 0-0 0-0 0-0 0-0 0-0	0-0 0-2 0-0 0-0 1-2 0-0 0-0 0-0 0-0 0-0 0-0 0-0 0-0 0-0 0	12-3 0-00 0-00 0-00 1-12 1-0-1 0-00 0-00 0-0	0 0 1 1 0 0 0 0 0 0 1 1 1 0 0 0 0 0 0 0		0 1 1 0 0 0 0 0 0 0 0 0 0 0 0 0 0 0 0 0			
Jacksonville Davidson Durk Asheville South Alabama at Old Dominion vs. Subbama at Old Dominion vs. Subbama at Rutgers Tulane Georgetown ETSU Elon at Varginia Tech Louisville Virginia at Virginia Tech Louisville Virginia at Vorth Carolina at North Carolina at North Carolina at North Carolina at North Carolina at Wake Forest at Alexton Soston College at Miami North Carolina Virth	5 9 11 8 3 3 0 NP DNP DNP 6 1 2 0 NP DNP DNP DNP DNP 2 2 0 NP DNP 5 5 DNP 1 0 NP 5 DNP 1 0 NP 2 2 4 4 2 0 Min 7 DNP 6	0-0 0-0 0-1 1-4 0-0 0-0 0-0 0-0 0-0 0-0 0-0 0-0 0-0 0	0-0 0-0 0-0 0-0 0-0 0-0 0-0 0-0 0-0 0-0	0-0 0-2 0-0 0-0 1-2 1-2 0-0 0-0 0-0 0-0 0-0 0-0 0-0 0-0 0-0 0	12-3 0-00 0-00 0-00 0-00 1-12 1-01 0-01 0-00 0-00	0 0 1 1 0 0 0 0 0 0 1 1 1 0 0 0 0 0 0 0	0 0 0 0 0 0 0 0 0 0 0 0 0 0 0 0 0 0 0	0 1 1 1 0 0 0 0 0 0 0 0 0 0 0 0 0	0 0 0 0 0 0 0 0 0 0 0 0 0 0 0 0 0 0 0	0 0 0 0 0 0 0 0 0 0 0 0 0 0 0 0 0 0 0	
Jacksonville Davidson Durk Asheville South Alabama at Old Dominion vs. Slabama at Old Dominion vs. Slabama at Rutgers Tulane Georgetown ETSU Elon at Vanderbilt at Varginia Tech Louisville Virginia at Vorth Carolina at Wake Forest at North Carolina at Wake Forest at Alext Carolina at Pitt Carolina Wake Forest at North Carolina Wake Forest at North Carolina Wake Forest at North Carolina Wake Forest at North Carolina Wake State Boston College at Niswille Wash State State State State State State State State State S	5 9 9 11 8 0 DNP DNP 6 1 2 DNP DNP 0 DNP 2 2 DNP DNP 2 2 DNP DNP 5 DNP 5 DNP 5 DNP 5 DNP 5 DNP 1 0 NP 2 4 4 2 4 4 2 0 Min 7 DNP 6 1 1 9	0-0 0-0 0-1 1-4 0-0 0-0 0-0 0-0 0-0 0-0 0-0 0-0 0-0 0	0-0 0-0 0-0 0-0 0-0 0-0 0-0 0-0 0-0 0-0	0-0 0-2 0-0 1-2 0-0 1-2 0-0 0-0 0-0 0-0 0-0 0-0 0-0 0-0 0-0 0	1-2-3 0-00 0-00 0-00 1-1-2 1-0-1 0-00 0-00 0-	0 0 1 1 0 0 0 0 0 1 1 1 0 0 0 0 0 0 0 0	0 0 0 0 0 0 0 0 0 0 0 0 0 0 0 0 0 0 0	0 1 1 0 0 0 0 0 0 0 0 0 0 0 0 0	0 0 0 0 0 0 0 0 0 0 0 0 0 0 0 0 0 0 0	0 0 0 0 0 0 0 0 0 0 0 0 0 0 0 0 0 0 0	
Jacksonville Davidson UNC Asheville South Alabama at Old Dominion vs. Sabama at Old Dominion vs. Sabama at Rutgers Tulane Georgetown ErSU Elonanderbilt at Rutgers Elonanderbilt at Rutgers at Rutgers at Rutgers at Rutgers at Ouke Georgia Tech Syracuse at North Carolina Wake Forest at Make Forest at Make Forest at North Carolina Wake Forest at North Carolina Wake Forest at North Carolina Vake Forest at North Carolina Virginia North Carolina Virginia Statistic	5 9 9 111 8 3 3 0 NP DNP 6 1 2 DNP 6 1 2 DNP DNP 7 2 2 DNP DNP 2 2 DNP DNP 1 DNP 5 DNP 1 DNP 2 2 0 NP 4 2 4 2 2 4 2 2 0 Min 7 DNP 6 11	0-0 0-0 0-1 1-4 0-0 0-0 0-0 0-0 0-0 0-0 0-0 0-0 0-0 0	0-0 0-0 0-0 0-0 0-0 0-0 0-0 0-0 0-0 0-0	0-0 0-2 0-0 0-0 1-2 1-2 0-0 0-0 0-0 0-0 0-0 0-0 0-0 0-0 0-0 0	1-2-3 0-00 0-00 0-00 0-00 1-1-2 1-0-1 0-00 0-00	0 0 1 1 0 0 0 0 0 0 1 1 1 0 0 0 0 0 0 0	0 0 0 0 0 0 0 0 0 0 0 0 0 0 0 0 0 0 0	0 1 1 1 0 0 0 0 0 0 0 0 0 0 0 0 0	0 0 0 0 0 0 0 0 0 0 0 0 0 0 0 0 0 0 0	0 0 0 0 0 0 0 0 0 0 0 0 0 0 0 0 0 0 0	
Jacksonville Davidson UNC Asheville South Alabama at Old Dominion vs. Sabama at Old Dominion vs. Sabama at Rutgers Tulane Georgetown ETSU Elon at Rutgers Elon at Rutgers Elon at Rutgers at Rutgers at Rutgers at Rutgers at Rutgers at Ouke Georgia Tech Syracuse at North Carolina Wake Forest at Make Forest at Make Forest at North Carolina Wake Forest at North Carolina Station	5 9 9 11 8 0 NP DNP 0 0 1 2 0 NP 0 NP	0-0 0-0 0-1 1-4 0-0 0-0 0-0 0-0 0-0 0-0 0-0 0-0 0-0 0	0-0 0-0 0-0 0-0 0-0 0-0 0-0 0-0 0-0 0-0	0-0 0-2 0-2 0-0 0-0 1-2 1-2 1-2 1-2 1-2 1-2 1-2 0-0 0-0 0-0 0-0 0-0 0-0 0-0 0-0 0-0 0	1-2-3 0-00 0-00 0-00 1-1-2 1-0-1 0-0-0 0-00 0-0	0 0 1 1 0 0 0 0 0 1 1 0 0 0 1 1 0 0 0 0	0 0 0 0 0 0 0 0 0 0 0 0 0 0 0 0 0 0 0	0 1 1 0 0 0 0 0 0 0 0 0 0 0 0 0	0 0 0 0 0 0 0 0 0 0 0 0 0 0 0 0 0 0 0	0 0 0 0 0 0 0 0 0 0 0 0 0 0 0 0 0 0 0	
Jacksonville Davidson UNC Asheville South Alabama at Old Dominion vs. Sabama at Old Dominion vs. Sabama at Rutgers Tulane Georgetown ETSU Georgetown ETSU Georgetown ETSU Georgia Tech Syracuse at North Carolina two at Duke Georgia Tech Syracuse at North Carolina two at Wake Forest at Clemson Florida State Boston College At North Carolina Wake Forest at North Carolina Wake Forest at North Carolina to Subke vs. Louisville Elon Maryland Stators S	5 9 9 11 8 3 DNP DNP 6 1 2 DNP DNP 7 2 DNP DNP 2 2 DNP DNP 2 DNP DNP 7 3 0 DNP 1 1 DNP 1 1 0 NP 4 2 4 2 2 0 Min 7 DNP 6 1 1 9 DNP 7 8 DNP 7 8 DNP 7 8 DNP 7 8 0 DNP 8 0 DNP 8 0 0 0 0 0 0 0 0 0 0 0 0 0 0 0 0 0 0	0-0 0-0 0-0 1-4 0-0 0-0 0-0 0-0 0-0 0-0 0-0 0-0 0-0 0	0-0 0-0 0-0 0-0 0-0 0-0 0-0 0-0 0-0 0-0	0-0 0-2 0-2 0-0 1-2 1-2 1-2 0-0 0-0 0-0 0-0 0-0 0-0 0-0 0-0 0-0 0	1-2-3 0-00 0-00 0-00 0-00 0-00 0-00 0-00	0 0 1 1 0 0 0 0 0 0 1 1 1 0 0 0 0 0 0 0	0 0 0 0 0 0 0 0 0 0 0 0 0 0 0 0 0 0 0	0 1 1 1 0 0 0 0 0 0 0 0 0 0 0 0 0	0 0 0 0 0 0 0 0 0 0 0 0 0 0 0 0 0 0 0	0 0 0 0 0 0 0 0 0 0 0 0 0 0 0 0 0 0 0	
Jacksonville Davidson UNC Asheville South Alabama at Old Dominion vs. Sabama at Old Dominion vs. Sabama at Rutgers Tulane Georgetown ErSU Elon at Nangina Tech Longina Tech Longina Tech Longina Tech Longina Tech Margina Tech Yinginia to Luke Georgia Tech Syracuse at North Carolina Wake Forest at Make Forest at Marth Carolina Wake Forest at North Carolina Wake Forest at North Carolina vs. Duke vs. Louisville Elon Maryland vs. State Boston College (RS-Senior - 2019) Opponent Maryland Varinia Morehead St. Stater Stater Stater Stater Stater Charlotte Stater Stater Charlotte Stater Stater Stater Stater Stater Charlotte Stater Stat	5 9 9 11 8 3 3 DNP DNP DNP 0 NP 2 2 0 NP 2 2 0 NP 0 NP 2 2 0 NP 0 NP	0-0 0-0 0-0 1-4 0-0 0-0 0-0 0-0 0-0 0-0 0-0 0-0 0-0 0	0-0 0-0 0-0 0-0 0-0 0-0 0-0 0-0 0-0 0-0	0-0 0-2 0-2 0-0 1-2 1-2 1-2 0-0 0-0 0-0 0-0 0-0 0-0 0-0 0-0 0-0 0	1-2-3 0-00 0-00 0-00 0-00 0-00 0-00 0-00	0 0 1 1 0 0 0 0 0 0 1 1 1 0 0 0 0 0 0 0	0 0 0 0 0 0 0 0 0 0 0 0 0 0 0 0 0 0 0	0 1 1 1 0 0 0 0 0 0 0 0 0 0 0 0 0	0 0 0 0 0 0 0 0 0 0 0 0 0 0 0 0 0 0 0	0 0 0 0 0 0 0 0 0 0 0 0 0 0 0 0 0 0 0	
Jacksonville Davidson Durk Asheville South Alabama at Old Dominion vs. Sub State at Rutgers Tulane Georgetown ETSU Elon at Vanderbilt at Vanderbilt at Virginia Tech Louisville Virginia at Older Control Virginia at North Carolina at North Carolina to Subscience of Res Senior - 2019 Opponent Morehead St. Grambling St. Austin Peay Charlotte Samford Winthrop Louisville	5 9 9 11 8 3 0 NP DNP 0 1 0 NP 0 NP 2 2 0 NP 0 NP 2 0 NP 5 0 NP 0 NP 5 0 NP 2 1 0 NP 1 0 NP 2 1 0 NP 1 0 NP 2 1 0 NP 1 0 N	0-0 0-0 0-0 1-4 0-0 0-0 0-0 0-0 0-0 0-0 0-0 0-0 0-0 0	0-0 0-0 0-0 0-0 0-0 0-0 0-0 0-0 0-0 0-0	0-0 0-2 0-2 0-0 1-2 1-2 1-2 0-0 0-0 0-0 0-0 0-0 0-0 0-0 0-0 0-0 0	1-2-3 0-00 0-00 0-00 0-00 0-00 0-00 0-00	0 0 1 1 0 0 0 0 0 0 1 1 1 0 0 0 0 0 0 0	0 0 0 0 0 0 0 0 0 0 0 0 0 0 0 0 0 0 0	0 1 1 1 0 0 0 0 0 0 0 0 0 0 0 0 0	0 0 0 0 0 0 0 0 0 0 0 0 0 0 0 0 0 0 0	0 0 0 0 0 0 0 0 0 0 0 0 0 0 0 0 0 0 0	
Jacksonville Davidson Durk Asheville South Alabama at Old Dominion vs. Subbama at Old Dominion vs. Subbama at Rutgers Tulane Georgetown ETSU Elon at Vanderbilt at Virginia Tulane Georgia Tech Syracuse at North Carolina at Work Forest at North Carolina at Wake Forest at Clemson Florida State Boston College at Miami Wake Forest at Pitt at North Carolina Wake Forest at Pitt Boston College at Miami Wake Forest at Pitt Geosent Mourh St. Maryls Mourh St. Maryls Mourh St. Maryls Morehead St. Grambing St. Austin Peay Charlotte Samford Winthrop Louisville Tennessee at Alabama	5 9 9 11 8 3 3 DNP 6 1 2 2 DNP DNP DNP DNP DNP DNP DNP 5 DNP 5 DNP 2 2 0 DNP 1 DNP 2 2 0 0 0 0 0 0 0 0 0 0 0 0 0 0 0 0 0	0-0 0-0 0-0 1-4 0-0 0-0 0-0 0-0 0-0 0-0 0-0 0-0 0-0 0	0-0 0-0 0-0 0-0 0-0 0-0 0-0 0-0 0-0 0-0	0-0 0-2 0-2 0-0 1-2 1-2 1-2 0-0 0-0 0-0 0-0 0-0 0-0 0-0 0-0 0-0 0	1-2-3 0-00 0-00 0-00 0-00 0-00 0-00 0-00	0 0 1 1 0 0 0 0 0 0 1 1 1 0 0 0 0 0 0 0	0 0 0 0 0 0 0 0 0 0 0 0 0 0 0 0 0 0 0	0 1 1 1 0 0 0 0 0 0 0 0 0 0 0 0 0	0 0 0 0 0 0 0 0 0 0 0 0 0 0 0 0 0 0 0	0 0 0 0 0 0 0 0 0 0 0 0 0 0 0 0 0 0 0	
Jacksonville Davidson Durk Asheville South Alabama at Old Dominion vs. Slabama at Old Dominion vs. Slabama at Rutgers Tulane Georgetown ETSU Elon at Vanderbilt at Virginia Tat Virginia Tat Virginia Tech Georgia Tech Syracuse at North Carolina at Wake Forest at Clemson Florida State Boston College at Mami Morth Carolina at Pitt at North Carolina Wake Forest at Pitt at North Carolina Wake Forest at Pitt Geosgia Tech Syracuse at Mami North Carolina Wake Forest at Pitt Geosgia Tech Syracuse at Niss. State Morth Carolina Wake Forest at Pitt Geosgia Tech Syracuse As North Carolina Wake Forest at North Carolina Wake State State Moryland Mourt St. Maryls Samford Wonthrop Louisville at Carolina at S. Carolina Tennessee at Alabama at Florida Texas A&M	5 9 9 11 8 3 3 DNP 6 1 2 2 DNP DNP DNP DNP DNP DNP DNP DNP DNP 5 DNP DNP 5 DNP 0 NP 5 DNP 1 DNP 7 2 2 0 NP 4 2 2 0 NP 6 11 9 DNP 0 NP 2 2 2 0 0 0 0 0 0 0 0 0 0 0 0 0 0 0 0	0-0 0-0 0-1 1-4 0-0 0-0 0-0 0-0 0-0 0-0 0-0 0-0 0-0 0	0-0 0-0 0-0 0-0 0-0 0-0 0-0 0-0 0-0 0-0	0-0 0-2 0-2 0-0 1-2 0-0 1-2 0-0 0-0 0-0 0-0 0-0 0-0 0-0 0-0 0-0 0	1-2-3 0-00 0-00 0-00 0-00 0-00 0-01 0-0-1 0-0-0 0-0 0-0-0 0-0 0-0 0-0 0-0-0 0-0-	0 0 1 1 0 0 0 0 0 0 1 1 1 0 0 0 0 0 0 0		0 1 1 0 0 0 0 0 0 0 0 0 0 0 0 0	0 0 0 0 0 0 0 0 0 0 0 0 0 0 0 0 0 0 0	0 0 0 0 1 0 0 0 0 0 0 0 0 0 0 0 0 0 0 0	C C C C C C C C C C C C C C C C C C C
Jacksonville Davidson UNC Asheville South Alabama at Old Dominion vs. Sub State at Rutgers Tulane Georgetown ETSU Elon at Vanderbilt at Vanderbilt at Vanderbilt at Vanderbilt at Vanderbilt at Vanderbilt at Vinginia Tech Vinginia Georgia Tech Yangue Georgia Tech Yangue Mary Angue Yangue State Boston College Thorida State Boston College Thorida State Boston College State Mary Jan Wake Forest at Notre Dame vs. Duke vs. Duke vs. Duke vs. Duke vs. Duke Vs. Duke Vs. Duke Vs. State Charlotte Samford Winthrop Louisville at Calana at Surga State Samford Winthrop Louisville at Calana at Surga State Samford Winthrop Louisville at Calana at Surga State Samford Winthrop Louisville at Surga State Samford Winthrop Louisville at Calana at Surga Samford Winthrop Louisville at Surga Samford Winthrop Louisville at Surga Samford Winthrop Louisville at Surga Samford Winthrop Louisville at Surga Samford Winthrop Louisville at Surga Samford Winthrop Louisville at Surga Samford Winthrop Louisville at Surga Samford Winthrop Louisville at Surga Samford Winthrop Louisville at Surga Samford Winthrop Louisville Samford Winthrop Louisville Samford Winthrop Louisville Samford Winthrop Samford Winthrop Louisville Samford Winthrop Louisville Samford Winthrop Samford	5 9 9 11 8 3 3 DNP 6 1 2 DNP 6 1 2 DNP DNP 2 2 DNP 2 DNP 2 DNP 7 1 DNP 7 4 4 4 4 2 0 Min 7 7 8 DNP 7 7 8 DNP 7 7 8 DNP 7 7 8 0 0 0 0 0 0 0 0 0 0 0 0 0 0 0 0 0	0-0 0-0 0-1 1-1 0-0 0-0 0-0 0-0 0-0 0-0	0-0 0-0 0-0 0-0 0-0 0-0 0-0 0-0 0-0 0-0	0-0 0-2 0-2 0-0 0-0 1-2 0-0 0-0 0-0 0-0 0-0 0-0 0-0 0-0 0-0 0	1-2-3 0-0-0 0-0-0 0-0-0 1-12 1-0-1 0-1-1 0-1-1 0-0-0 0-0	0 0 1 1 0 0 0 0 0 0 1 1 1 0 0 0 0 0 0 0	0 0 0 0 0 0 0 0 0 0 0 0 0 0 0 0 0 0 0	0 1 1 1 0 0 0 0 0 0 0 0 0 0 0 0 0	0 0 0 0 0 0 0 0 0 0 0 0 0 0 0 0 0 0 0	0 0 0 0 1 0 0 0 0 0 0 0 0 0 0 0 0 0 0 0	C C C C C C C C C C C C C C C C C C C
Jacksonville Davidson UNC Asheville South Alabama at Old Dominion vs. Sub State at Rutgers Tulane Georgetown ETSU Elon at Varginia Tech Louisville at Virginia Tech Louisville deorgia Tech Syrracuse at North Carolina at Wake Forest at Old Carolina Wake Forest at Manu North Carolina at Notro Bate Boston College at Morth Carolina Wake Forest at Manu North Carolina at Notro Bate Boston College Una State Boston College State Boston College State	5 9 9 11 8 3 3 DNP 6 1 2 DNP 6 1 1 2 DNP DNP 2 2 2 0 P 0 NP 1 1 0 NP 0 NP 1 1 0 NP 2 4 2 2 0 N 0 NP 2 4 2 2 0 N 0 NP 2 1 1 0 NP 2 2 3 1 1 3 0 0 0 0 0 0 0 0 0 0 0 0 0 0 0 0	0-0 0-0 0-0 1-4 1-4 0-0 0-0 0-0 0-0 0-0 0-0 0-0 0-0 0-0 0	0-0 0-0 0-0 0-0 0-0 0-0 0-0 0-0 0-0 0-0	0-0 0-0 0-0 0-0 0-0 0-0 0-0 0-0 0-0 0-0	1-2-3 0-00 0-00 0-00 0-00 0-00 0-1-1 0-000 0-0000 0-000 0-000000	0 0 1 1 1 0 0 0 0 0 1 1 0 0 0 0 0 0 0 0		0 0 1 1 0 0 0 0 0 0 0 0 0 0 0 0 0	0 0 0 0 0 0 0 0 0 0 0 0 0 0 0 0 0 0 0	0 0 0 0 1 0 0 0 0 0 0 0 0 0 0 0 0 0 0 0	
Jacksonville Davidson UNC Asheville South Alabama at Old Dominion vs. Sub State at Rutgers Tulane Georgetown ETSU Elon at Varginia Tech Douisville at Virginia Tech Douisville at Originia Tech Douisville at Originia Tech Douisville at Originia Tech Douisville at Originia Tech Douisville at Originia Tech Douisville at Notre Carolina at Wake Forest at Make Forest at Make Forest at Notre Dame vs. Duke vs. Louisville Elon Maryland vs. Duke Vs. Duke Vs. Louisville Elon Maryland vs. Duke Setson at Varginia Stetson at Virginia Stetson at Virginia Stetson at Carolina at Carolina at Carolina at Carolina at Carolina at Carolina at Sufford Winthrop Louisville at Carolina at SUG Charlotteav Abbum Aubum At Morehead St. Grambung St. Gramb	5 9 9 11 8 3 DNP 6 1 2 DNP 0 DNP 2 DNP 0 DNP 2 1 0 DNP 4 2 0 DNP 6 11 7 S 0 DNP 0 2 3 13 1 DNP 2 3 13 1 0	0-0 0-0 0-0 1-4 1-4 0-0 0-0 0-0 0-0 0-0 0-0 0-0 0-0 0-0 0	0-0 0-0 0-0 0-0 0-0 0-0 0-0 0-0 0-0 0-0	0-0 0-2 0-2 0-0 0-0 1-2 0-0 0-0 0-0 0-0 0-0 0-0 0-0 0-0 0-0 0	1-2-3 0-00 0-00 0-00 0-00 0-00 0-01 0-000 0-000 0-000 0-000 0-000 0-000 0-000 0-000 0-000 0-00000 0-000000	0 0 1 1 0 0 0 0 0 0 0 0 0 0 0 0 0 0 0 0		0 1 1 1 0 0 0 0 0 0 0 0 0 0 0 0 0	0 0 0 0 0 0 0 0 0 0 0 0 0 0 0 0 0 0 0	0 0 0 0 1 0 0 0 0 0 0 0 0 0 0 0 0 0 0 0	
Jacksonville Davidson UNC Asheville South Alabama at Old Dominion vs. Sub State at Rutgers Tulane Georgetown ETSU Elon at Vanderbilt at Vanderbilt at Vanderbilt at Vanderbilt at Vanderbilt at Vanderbilt at Vanderbilt at Vanderbilt at Oute Georgia Tech Yinginia Wate Jorest at Noth Carolina Wake Forest at Morth Carolina Wake Forest at Morth Carolina Wake Forest at Notrh Carolina at Notrh Carolina Vorsh Carolina Vorsh Carolina State Boston College Usa Make Forest at Mary State Boston College State Boston College State Boston College State Boston College State Boston College State Boston College State State Boston College State State State State State State State State Charlotte State State State Carolina States States States States States States States States States States States States States States S	5 9 9 11 8 3 3 DNP 6 1 2 DNP	0-0 0-0 0-0 1-4 1-4 0-0 0-0 0-0 0-0 0-0 0-0 0-0 0-0 0-0 0	0-0 0-0 0-0 0-0 0-0 0-0 0-0 0-0 0-0 0-0	0-0 0-0 0-0 0-0 0-0 0-0 0-0 0-0 0-0 0-0	1-2-3 0-00 0-00 0-00 0-00 0-00 0-1-1 0-000 0-0000 0-000 0-000000	0 0 1 1 1 0 0 0 0 0 1 1 0 0 0 0 0 0 0 0		0 0 1 1 0 0 0 0 0 0 0 0 0 0 0 0 0	0 0 0 0 0 0 0 0 0 0 0 0 0 0 0 0 0 0 0	0 0 0 0 1 0 0 0 0 0 0 0 0 0 0 0 0 0 0 0	PT5
Jacksonville Davidson Davidson South Alabama at Old Dominion vs. Sabama at Old Dominion vs. Sabama at Old Dominion South Alabama at Rutgers Tulane Georgetown Elson at Vanderbilt at Virginia Tech Joursville Virginia at Vanderbilt at Virginia to Luke Georgia Tech Syracuse at North Carolina ta Wake Forest at Make Forest at Make Forest at Morth Carolina Wake Forest at North Carolina to Virginia Morehead St. Carolina ta Cal at Calabama at Calabama ta Cala Alabama ta Cala Alabama ta Arkanasa Miss. State	5 9 9 11 8 3 3 DNP 6 1 2 DNP 6 1 2 DNP DNP 2 2 2 DNP DNP 2 2 DNP 1 1 0 0 0 0 0 0 0 0 0 0 0 0 0 0 0 0 0	0-0 0-0 0-0 0-1 1-4 1-4 0-0 0-0 0-0 0-0 0-0 0-0 0-0 0-0 0-0 0-0 0-0 0-0 0-0 0-0 0-0 0-0 0-0 0-0 0-0 0-0 0-0 0-0 0-0 0-0 1-1 0-1 0-1 0-1 0-0 0-1 0-0 0-1	0-0 0-0 0-0 0-0 0-0 0-0 0-0 0-0 0-0 0-0	0-0 0-2 0-2 0-0 0-0 1-2 0-0 0-0 0-0 0-0 0-0 0-0 0-0 0-0 0-0 0	1-2-3 0-00 0-00 0-00 0-00 0-00 0-01 0-0-1 0-0-0 0-0 0-0-0 0-	0 0 1 1 0 0 0 0 0 0 0 0 0 0 0 0 0 0 0 0		0 0 1 1 0 0 0 0 0 0 0 0 0 0 0 0 0	0 0 0 0 0 0 0 0 0 0 0 0 0 0 0 0 0 0 0	0 0 0 0 1 0 0 0 0 0 0 0 0 0 0 0 0 0 0 0	
Jacksonville Davidson UNC Asheville South Alabama at Old Dominion vs. Sub State at Rutgers Tulane Georgetown ErSU Elon at Varginia Fach Louisville Virginia at Virginia Fach Louisville Virginia at Virginia Fach Louisville Virginia at Virginia Fach Stratuse at Notrh Carolina Wake Forest at George Tomos Forida State Boston College at Notrh Carolina Wake Forest at Mami North Carolina Wake Forest at Mami North Carolina Wake Forest at Notre Dame vs. Noth Carolina Wake Forest at Notre Dame vs. Noth Carolina Wake Forest at Notre Dame vs. Noth Carolina Maryland vs. Duke State Bion Maryland vs. Duke State Grambling St. Austin Peay Charlotte Samiord at Scarolina at Alabama at Arkansas	5 9 9 11 8 3 3 DNP 6 1 2 DNP	0-0 0-0 0-0 0-1 1-4 1-4 0-0 0-0 0-0 0-0 0-0 0-0 0-0 0-0 0-0 0-0 0-0 0-0 0-0 0-0 0-0 0-0 0-0 0-0 0-0 0-0 0-0 0-0 0-0 0-0 1-1 0-1 0-1 0-1 0-0 0-1 0-0 0-1	0-0 0-0 0-0 0-0 0-0 0-0 0-0 0-0 0-0 0-0	0-0 0-2 0-2 0-0 0-0 1-2 0-0 0-0 0-0 0-0 0-0 0-0 0-0 0-0 0-0 0	1-2-3 0-00 0-00 0-00 0-00 0-00 0-01 0-0-1 0-0-0 0-0 0-0-0 0-	0 0 1 1 0 0 0 0 0 0 0 0 0 0 0 0 0 0 0 0		0 0 1 1 0 0 0 0 0 0 0 0 0 0 0 0 0	0 0 0 0 0 0 0 0 0 0 0 0 0 0 0 0 0 0 0	0 0 0 0 1 0 0 0 0 0 0 0 0 0 0 0 0 0 0 0	C C C C C C C C C C C C C C C C C C C

EXTRA STATS ...

	19-20	Career
Scored 10+ Points	-	-
Scored 15+ Points	-	-
Scored 20+ Points	-	-
Made 3+ 3FG	-	-
Double-figure Rebs	-	-
Double-doubles	-	-
3+ Assists	-	-

	19-20	Career	
2+ Steals	-	-	
Led UK in Scoring	-	-	
Led UK in Rebounds	-	-	
Led UK in Assists	-	-	
Led UK in Steals	-	-	
Led UK in Blocks	1	1	





@bigdawg_dree



@lhoopDrea44



DRE'UNA EDWARDS #44 • FORWARD • SOPH • 6-2

LAS VEGAS, NEV./LIBERTY HS/UTAH

GENERAL

The 2019 Pac-12 Freshman of the Year after an incredible rookie season at Utah ... Transferred to Kentucky in the spring of 2019 and will sit out the 2019-20 season due to NCAA transfer rules ... Sustained a torn ACL at the end of the 2019 season and is currently recovering from injury ... When healthy, is a difference marker all over the floor for the Wildcats ... Loves to be physical on the inside and can also run the floor and be dynamic on the fast break.

2019-20 (SOPHOMORE)

Will practice with the team but miss the 2019-20 season due to NCAA transfer rules.

AT UTAH

Outstanding freshman season at Utah starting in 26 games and averaging 11.6 points and 6.7 rebounds per game en route to Pac-12 Freshman of the Year honors ... Scored 20 or more points three times for the Utes, including 18 double-digit scoring games ... Top performance on the year came against UCLA, scoring a career-high tying 21 points while shooting 50 percent from the field and a perfect 9-of-9 from the free-throw line ... Also had 21 points against Arizona and recorded a career-high 15 rebounds twice on the year ... Shot 54 percent from the field and 76.3 percent from the free-throw line ... Ranked as one of the best freshman in the nation in 2018-19 as evident by her earning six Pac-12 Freshman of the Week honors ... Strong field-goal percent-age would have ranked second nationally among freshmen had she not missed the team's final four games due to injury ... Shot 50 percent or better from the field in 17 games and had five or more rebounds in 20 games ... Added 40 steals, 36 assists and 29 blocks.

HIGH SCHOOL

Was a two-time Southwest League Player of the Year for Liberty High School in Las Vegas averaging 18.4 points, 10.3 rebounds, 3.9 steals and 1.7 blocks per game as a senior ... Averaged 16.8 points and 14.0 rebounds per game as a junior ... Led her team to four straight regional championships and a state championship game appearance in 2018 ... Named Las Vegas Review-Journal First-Team All-State in 2018 and was a two-time USA Today All-USA Nevada Girls Basketball First-Team selection ... As a senior, she was tabbed to the Naismith Trophy Girls High

CAREER HIGHS

POINTS:	21 vs. Arizona, 02/15/19
FGM:	9 at Washington St., 12/08/18
FGA:	17 at Arizona, 02/15/19
FTM:	9 vs. UCLA, 02/10/19
FTA:	9 vs. UCLA, 02/10/19
3FGM:	
3FGA:	1 at Oregon, 02/01/19
O-REBOUNDS:	8 vs. BYU, 12/08/18
D-REBOUNDS:	11 vs. Arizona, 01/06/19
TOTAL REBOUNDS:	15 vs. BYU, 12/08/19
Assists:	4 vs. Cal, 01/25/19
BLOCKS:	3 vs. Hawaii, 12/21/18
STEALS:	4 vs. Seattle, 11/26/18
Minutes:	35 vs. BYU, 12/08/18

SEASON HIGHS POINTS: FGM: FGA: FTM: FTA: 3FGM: -3FGA: O-REBOUNDS: D-REBOUNDS: TOTAL REBOUNDS: Assists: BLOCKS: STEALS: MINUTES:

CAREER STATS																
Year	GP-GS	MIN	FG-FGA	РСТ	3FG-FGA	РСТ	FT-FTA	РСТ	OFF-DEF	TOT-AVG	PF-FO	Α	то	BLK	ST	PTS-AVG
*2018-	19 26-26	597-23.0	128-237	.540	0-1	.000	45-59	.763	66-109	175-6.7	63-1	36	58	29	40	301-11.6
2019-2	0						DI	NP-Trans	fer							
Total	26-26	597-23.0	128-237	.540	0-1	.000	45-59	.763	66-109	175-6.7	63-1	36	58	29	40	301-11.6
* at Uta	ah															

School Player of the Year watch list.

PERSONAL

Place of Birth: Compton, Calif. ... Parent(s): Shonnise Harston and Andre Edwards ... Siblings: Has nine brothers and sisters ... Major: Pre-Social Work ... Shooting Hand: Right.

GAME-BY-GAME STATS

(Freehman 2018	10)										
(Freshman - 2018						-					DTC
Opponent	Min	FG-A	3PT-A		O-D-T	PF	A	TO	BS		PTS
at Nevada	24	6-16	0-0	4-5	6-9-15	3	1	2	1	0	16
Alabama	32	4-9	0-0	2-2	3-7-10	2	2	3	3	3	10
Long Beach St.	24	6-8	0-0	1-2	1-5-6	2	1	1	1	1	13
Idaho St.	18	2-6	0-0	2-2	0-1-1	2	0	2	1	3	6
at E. Washington	27	8-11	0-0	3-4	2-7-9	1	2	6	2	3	19
Seattle U	20	5-11	0-0	2-2	3-2-5	0	1	1	1	4	12
Utah Valley	18	2-8	0-0	3-4	4-2-6	4	2	2	3	3	7
BYU	35	6-11	0-0	0-2	8-7-15	1	1	2	1	3	12
Weber St.	24	9-13	0-0	1-2	6-6-12	3	1	2	1	2	19
Florida	32	6-10	0-0	0-0	5-3-8	1	2	3	2	2	12
Hawaii	24	4-9	0-0	2-2	2-3-5	3	0	3	3	0	10
at Colorado	20	7-14	0-0	0-0	4-2-6	4	2	1	1	1	14
Arizona St.	26	5-6	0-0	0-0	0-2-2	4	3	4	0	0	10
Arizona	21	4-7	0-0	3-4	1-11-12	4	1	0	0	0	11
at Washington St.	29	9-15	0-0	2-4	1-5-6	4	2	3	1	2	20
at Washington	31	7-9	0-0	0-0	2-8-10	2	4	3	2	2	14
Colorado	13	1-3	0-0	0-0	1-2-3	1	1	1	1	0	2
California						2	4	0	0	2	
	28	6-9	0-0	3-4	2-0-2	_	4	-	-	2	15
Stanford	23	1-5			2-3-5	1	_	2	1	_	
at Oregon	16	4-6	0-1	1-2	0-1-1	5	1	2	0	1	9
at Oregon St.	12	2-4	0-0	0-0	2-4-6	4	1	4	2	0	4
Southern Californi		5-9	0-0	0-0	0-7-7	2	2	3	1	1	10
UCLA	28	6-12	0-0	9-9	4-2-6	3	1	1	0	1	21
at Arizona	24	8-17	0-0	5-7	5-5-10	1	0	1	1	2	21
at Arizona State	16	4-7	0-0	0-0	1-5-6	4	0	4	0	1	8
Washington	7	1-2	0-0	0-0	1-0-1	0	0	2	0	1	2
					0.0.7	-		-	DC.	CT.	DTC
Opponent Mount St. Mary's	DNP	FG-A	3PT-A	FT-A	O-D-T	PF	A	то	BS	ST	PTS
Mount St. Mary's at MTSU	DNP DNP	FG-A	3PT-A	FT-A	O-D-T	PF	A	то	BS	ST	PTS
Mount St. Mary's at MTSU Stetson	DNP DNP DNP	FG-A	3PT-A	FT-A	O-D-T	PF	A	то	BS	ST	PTS
Mount St. Mary's at MTSU Stetson at Virginia	DNP DNP DNP DNP	FG-A	3PT-A	FT-A	O-D-T	PF	A	то	BS	ST	PTS
Mount St. Mary's at MTSU Stetson at Virginia Morehead St.	DNP DNP DNP DNP DNP	FG-A	3PT-A	FT-A	O-D-T	PF	A	то	BS	ST	PTS
Mount St. Mary's at MTSU Stetson at Virginia Morehead St. Grambling St.	DNP DNP DNP DNP DNP DNP	FG-A	3PT-A	FT-A	<u>O-D-T</u>	PF	A	TO	BS	ST	<u>PTS</u>
Mount St. Mary's at MTSU Stetson at Virginia Morehead St. Grambling St. Austin Peay	DNP DNP DNP DNP DNP DNP DNP	FG-A	3PT-A	FT-A	<u>O-D-T</u>	PF	A	TO	BS	ST	<u>PTS</u>
Mount St. Mary's at MTSU Stetson at Virginia Morehead St. Grambling St. Austin Peay Charlotte	DNP DNP DNP DNP DNP DNP DNP DNP	FG-A	3PT-A	FT-A	0-D-T	PF	_A	TO	BS	ST	PTS
Mount St. Mary's at MTSU Stetson at Virginia Morehead St. Grambling St. Austin Peay Charlotte Samford	DNP DNP DNP DNP DNP DNP DNP DNP DNP	FG-A	3PT-A	FT-A	0-D-T	PF	A	то	BS	ST	PTS
Mount St. Mary's at MTSU Stetson at Virginia Morehead St. Grambling St. Austin Peay Charlotte Samford Winthrop	DNP DNP DNP DNP DNP DNP DNP DNP DNP DNP	FG-A	3PT-A	FT-A	<u>O-D-T</u>	PF	_A	то	BS	ST	
Mount St. Mary's at MTSU Stetson at Virginia Morehead St. Grambling St. Austin Peay Charlotte Samford Winthrop Louisville	DNP DNP DNP DNP DNP DNP DNP DNP DNP DNP	FG-A	3PT-A	FT-A	<u>0-D-T</u>	PF	_A	TO	BS	ST	
Mount St. Mary's at MTSU Stetson at Virginia Morehead St. Grambling St. Austin Peay Charlotte Samford Winthrop Louisville at Cal	DNP DNP DNP DNP DNP DNP DNP DNP DNP DNP	FG-A	<u>3PT-A</u>	FT-A	<u>0-D-T</u>	PF	A	<u>TO</u>	BS	<u>ST</u>	
Mount St. Mary's at MTSU Stetson at Virginia Morehead St. Grambling St. Austin Peay Charlotte Samford Winthrop Louisville	DNP DNP DNP DNP DNP DNP DNP DNP DNP DNP	FG-A	3PT-A	<u>FT-A</u>	0-D-T	PF	A		<u>BS</u>	<u>ST</u>	
Mount St. Mary's at MTSU Stetson at Virginia Morehead St. Grambling St. Austin Peay Charlotte Samford Winthrop Louisville at Cal	DNP DNP DNP DNP DNP DNP DNP DNP DNP DNP	FG-A	3PT-A	<u>FT-A</u>	0-D-T	PF	A		<u>BS</u>	<u>ST</u>	
Mount St. Mary's at MTSU Stetson at Virginia Morehead St. Grambling St. Austin Peay Charlotte Samford Winthrop Louisville at Cal at S. Carolina	DNP DNP DNP DNP DNP DNP DNP DNP DNP DNP	FG-A	3PT-A	FT-A	0-D-T	PF	A		BS	<u>ST</u>	
Mount St. Mary's at MTSU Stetson at Virginia Morehead St. Grambling St. Austin Peay Charlotte Samford Winthrop Louisville at Cal at S. Carolina Tennessee	DNP DNP DNP DNP DNP DNP DNP DNP DNP DNP	FG-A	3PT-A	FT-A	0-D-T	PF	A		BS	<u>ST</u>	PTS
Mount St. Mary's at MTSU Stetson at Virginia Morehead St. Grambling St. Austin Peay Charlotte Samford Winthrop Louisville at Cal at S. Carolina Tennessee at Alabama at Florida	DNP DNP DNP DNP DNP DNP DNP DNP DNP DNP	FG-A	3PT-A	FT-A	0-D-T	PF	A		BS		
Mount St. Mary's at MTSU Stetson at Virginia Morehead St. Grambling St. Austin Peay Charlotte Samford Winthrop Louisville at Cal at Cal at Cal at Carolina at Cal at Cal at Cal at Cal at Carolina Tennessee at Alabama at Fiorida	DNP	FG-A	3PT-A	FT-A	<u>0-D-T</u>	PF	A		BS		
Mount St. Mary's at MTSU Stetson at Virginia Morehead St. Grambling St. Austin Peay Charlotte Samford Winthrop Louisville at Cal at S. Carolina Tennessee at Alabama at Florida Texas A&M at LSU	DNP	FG-A	3PT-A	FT-A	0-D-T	PF	A		BS	ST	
Mount St. Mary's at MTSU Stetson at Virginia Morehead St. Grambling St. Austin Peay Austin	DNP DNP	FG-A	3PT-A	FT-A	0-D-T	PF	A				
Mount St. Mary's at MTSU Stetson at Virginia Morehead St. Grambling St. Austin Peay Charlotte Samford Winthrop Louisville at Cal at Cal at Cal at Caloina Tennessee at Alabama at Florida Texas A&M at LSU Auburn at Missouri	DNP DNP	FG-A	3PT-A	FT-A	<u>0-D-T</u>		A			ST	
Mount St. Mary's at MTSU Stetson at Virginia Morehead St. Grambling St. Austin Peay Charlotte Samford Winthrop Louisville at Cal at S. Carolina Tennessee at Alabama at Florida Texas A&M at LSU Auburn at Missouri Florida	DNP DNP DNP DNP DNP DNP DNP DNP DNP DNP	FG-A	3PT-A	FT-A	0-D-T		A			ST	
Mount St. Mary's at MTSU Stetson at Virginia Morehead St. Grambling St. Austin Peay Charlotte Samford Winthrop Louisville at Cal at Cal at Cal at Carolina texas A&M at LSU Auburn at Missouri Florida Alabama	DNP DNP DNP DNP DNP DNP DNP DNP DNP DNP	FG-A	<u>3</u> PT-A	FT-A	0-D-T		A			ST	
Mount St. Mary's at MTSU Stetson at Virginia Morehead St. Grambling St. Austin Peay Charlotte Samford Winthrop Louisville at Cal at S. Carolina Tennessee at Carolina at S. Carolina Tennessee at Alabama at Florida Texas A&M at LSU Auburn at Missouri Florida Alabama at Arkansa	DNP DNP DNP DNP DNP DNP DNP DNP DNP DNP	FG-A	3PT-A	FT-A	0-D-T		A			ST	
Mount St. Mary's at MTSU Stetson at Virginia Morehead St. Grambling St. Austin Peay Charlotte Samford Winthrop Louisville at Cal at S. Carolina at S. Carolina at S. Carolina at Cal at S. Carolina at Cal at S. Carolina at S. Carolina at Cal at S. Carolina at Cal at S. Carolina at S. Carolina at S. Sato Forida Alabama at Alabama at Arkansas Miss. State	DNP DNP DNP DNP DNP DNP DNP DNP DNP DNP	FG-A	3PT-A	FT-A	0-D-T		A			ST	
Mount St. Mary's at MTSU Stetson at Virginia Morehead St. Grambling St. Austin Peay Charlotte Samford Winthrop Louisville at Cal at S. Carolina Tennessee at Alabama at Alabama at Missouri Florida Texas A&M at LSU Auburn at Alabama at Arkansas Miss. State at Ole Miss	DNP DNP DNP DNP DNP DNP DNP DNP DNP DNP	FG-A	3PT-A	FT-A	0-D-T		A		BS		
Mount St. Mary's at MTSU Stetson at Virginia Morehead St. Grambling St. Austin Peay. Charlotte Samford Minthrop Louisville at Cal at Ca	DNP DNP DNP DNP DNP DNP DNP DNP DNP DNP	FG-A	3PT-A	FT-A			A			ST	
Nount St. Mary's at MTSU Stetson at Virginia Morehead St. Grambling St. Austin Peay Charlotte Samford Winthrop Louisville at Cal at Cal at Cal at Cal at Cal at Cal at Cal at Cal at Alabama at Alabama	DNP DNP DNP DNP DNP DNP DNP DNP DNP DNP	FG-A	3PT-A	FT-A	T-d-0		A			ST	
Mount St. Mary's at MTSU Stetson at Virginia Morehead St. Grambling St. Austin Peay. Charlotte Samford Minthrop Louisville at Cal at Ca	DNP DNP DNP DNP DNP DNP DNP DNP DNP DNP	FG-A	3PT-A	FT-A	T-0-0						

75 27

EXTRA STATS ...

	19-20	Career
Scored 10+ Points	-	18
Scored 15+ Points	-	7
Scored 20+ Points	-	3
Made 3+ 3FG	-	-
Double-figure Rebs	-	7
Double-doubles	-	7
3+ Assists	-	3

	19-20	Career
2+ Steals	-	12
Led UK in Scoring	-	-
Led UK in Rebounds	-	-
Led UK in Assists	-	-
Led UK in Steals	-	-
Led UK in Blocks	-	-





@blairgreen32



@greenblair32



BLAIR GREEN #5 • GUARD • SOPH • 6-0

HARLAN, KY./HARLAN COUNTY HS

GENERAL

Impressive in-state prospect that has a strong motor and high basketball IQ ... Athletic, versatile guard that can score from the perimeter but also create off the dribble ... Was named 2018 Naismith High School All-America Honorable Mention after scoring 93 points in three games to lead Harlan County to the KHSAA State Tournament ... Picked Kentucky over Louisville, Dayton, Tennessee and UCLA.

- SEC Academic Honor Roll (2019)
- SEC All-Freshman Team (2019)

2019-20 (SOPHOMORE)

Scored 12 points against Morehead State, adding two rebounds and two steals... Recorded her second straight double-digit game scoring 12 points against Grambling State on 5-of-6 from the field and 2-of-3 from long range, adding three rebounds and three assists... Tied her career-high 13 points against Winthrop, adding four rebounds and two steals... Tied a career high with 13 points against Texas A&M, going 5-of-8 from the field and 3-of-5 from the arc ... Led Kentucky in rebounding for the first time in her career against Missouri with seven boards, while adding 11 points hitting two 3s ... Went 4-of-5 from the field and 2-of-2 from long range at Ole Miss scoring 10 points.

2018-19 (FRESHMAN)

Played in all 33 games for the Wildcats, averaging 5.3 points and 2.0 rebounds per game ... Played 17.6 minutes per game hitting .426 from the field and .364 from long range ... Scored 10 or more points in four games, including a season best 13 points with three rebounds, one assist and one steal in 22 minutes against Alabama State ... That performance in her varsity debut marked the seventh best scoring performance by a UK player in their first varsity game in program history ... Had four or more rebounds in five games including a season best six boards against Murray State with nine points ... Went 3-of-3 from long range against Middle Tennessee ... Rallied nine points at LSU going 4-of-7 from the field with a 3 and two rebounds ... Added defensive energy and intensity vs. Florida, earning eight points, five rebounds and led UK with

CAREER HIGHS

FGM: 5(6x) last vs. Texas A&M, 1/16/20 FGA: 13 vs. WINTHROP, 12/11/12 FTM: 5 vs. MOREHEAD, 11/21/12 FTA: 8 vs. MOREHEAD, 11/21/12 3FGM: 3(2x) last vs. Texas A&M, 1/16/20 3FGA: 5(4x) LAST vs. Texas A&M, 1/16/20
FTM: 5 vs. Morehead, 11/21/19 FTA: 8 vs. Morehead, 11/21/19 3FGM: 3(2x) last vs. Texas A&M, 1/16/20
FTA: 8 vs. Morehead, 11/21/11 3FGM: 3(2x) last vs. Texas A&M, 1/16/21
3FGM: 3(2x) last vs. Texas A&M, 1/16/20
3EGA: 5(4x) LAST VS TEXAS A&M 1/16/2
O-Rebounds: 3(2x) LAST AT FLORIDA, 1/12/20
D-REBOUNDS: 5 AT MISSOURI, 1/30/2
TOTAL REBOUNDS: 7 AT MISSOURI, 1/30/20
Assists: 5 at Alabama, 1/9/2
Blocks: 2 vs. Virginia, 11/15/1
Steals: 3 (2x) last at Missouri, 1/30/2
Minutes: 33 vs. Florida, 01/03/1

	SEASON HIGHS
POINTS:	13(2x) last vs. Texas A&M, 1/16/20
FGM:	5(3x) last vs. Texas A&M, 1/16/20
FGA:	13 vs. Winthrop, 12/11/19
FTM:	5 vs. Morehead, 11/21/19
FTA:	8 vs. Morehead, 11/21/19
3FGM:	3 vs. Texas A&M, 1/16/20
<u>3FGA:</u>	5(4x) last vs. Texas A&M, 1/16/20
O-REBOUNDS:	3(2x) last at Florida, 1/12/20
D-REBOUNDS:	5 at Missouri, 1/30/20
TOTAL REBOUNDS:	7 at Missouri, 1/30/20
Assists:	5 at Alabama, 1/9/20
BLOCKS:	1(5x) last at Missouri, 1/30/20
STEALS:	3 at Missouri, 1/30/20
MINUTES:	31 (2x) at Missouri, 1/30/20

SEASON HIGHS

	CAREER STATS															
Year	GP-GS	MIN	FG-FGA	РСТ	3FG-FGA	РСТ	FT-FTA	РСТ	OFF-DEF	TOT-AVG	PF-FO	Α	то	BLK	ST	PTS-AVG
2018-19	33-0	582-17.6	72-169	.426	16-44	.364	15-17	.882	14-52	66-2.0	48-1	13	41	8	20	175-5.3
2019-20	25-7	517-20.7	58-158	.367	19-62	.306	19-28	.679	22-39	61-2.4	43-0	27	22	5	17	154-6.2
TOTAL	58-7	1099-18.9	130-327	.398	35-106	.330	34-45	.756	36-91	127-2.2	91-1	40	63	13	37	329-5.7

two steals ... Scored 12 points at Auburn on a perfect 5-of-5 from the field and 2-of-2 from long range, adding three rebounds.

HIGH SCHOOL

Shinned as a senior at Harlan County High School helping the Black Bears to the KHSAA State Tournament ... Impressive performance in the regional tournament starting with 23 points and five rebounds against Pineville before 38 points, eight rebounds, four assists and two steals vs. South Laurel in the semifinals ... In the regional championship against North Laurel, she had 32 points, six assists, five steals and four rebounds, shooting 12-of-19 from the field ... Averaged 26.0 points per game and 6.5 rebounds per game as a senior, hitting 59.3 percent from the field and was an impressive 157-of-186 (84.4 percent) from the free-throw line ... Strong senior campaign led her to be a McDonald's All-America nominee and a member of the Naismith Trophy Preseason Watch List ... Was a finalist for Kentucky Miss Basketball ... Four-star prospect according to ESPN.com and ProspectsNation.com ... ESPN.com ranked her as the ninth best wing in the 2018 class and praised her long-range shooting, ability to exploit mismatches, rebound, handle and pass in transition ... ProspectsNation.com ranked her as the 46th best player overall in the 2018 class ... Incredible junior season averaging 23.1 points per game with 7.2 rebounds per game ... Shot 53.8 percent from the floor as a junior, including 43.8 percent (39-for-89) from 3 and 77.2 percent from the free throw line ... The strong season paced Harlan County to a 28-3 record and a appearance in the regional championship game ... Averaged over 18 points per game with eight rebounds per game for the Black Bears as a sophomore, hitting over 50 percent from the field ... Coached in high school by her mother, Debbie Green, who was also a letterwinner one season at Kentucky ... Was named a first-team all-state performer by both the Lexington Herald-Leader and Louisville Courier-Journal in 2017 and 2018 ... Was second-team all-state by the Louisville Courier-Journal and Lexington Herald Leader in 2016 ... Honorable mention allstate as a freshman by multiple outlets ... Played for the AAU Kentucky Premier team coached by Jarrad Parmley.

PERSONAL

Place of Birth: Knoxville, Tenn. ... Parent(s): Debbie and Elgin Green ... Siblings: One brother, Blaine Green ... Major: Kinesiology ... Shooting Hand: Right.

GAME-BY-GAME STATS

(Freshman - 2018-	19)										
Opponent	Min	FG-A	3PT-A	FT-A	O-D-T	PF	Α	то	BS	ST	PTS
Alabama State	22	5-10	1-3	2-2	1-2-3	1	1	1	0	1	13
Southern	18	1-9	1-4	0-0	0-1-1	4	1	1	0	2	3
Virginia	17	3-5	1-2	2-2	0-1-1	1	0	2	2	3	9
Hight Point	28	5-10	0-1	0-0	1-3-4	0	3	1	1	0	10
vs. USF	12	2-3	0-1	0-0	0-1-1	5	0	1	0	0	4
vs. UCLA	24	2-6	0-1	2-2	0-2-2	2	1	0	0	1	6
vs. UNC	6	0-2	0-0	2-2	1-0-1	1	0	2	0	1	2
Morehead St.	32	33-9	0-1	2-2	2-3-5	4	0	5	0	1	8
Rhode Island	21	1-8	0-0	0-0	0-2-2	1	0	0	0	0	2
at Louisville	13	0-2	0-0	0-0	0-1-1	1	0	0	0	0	0
MTSU	21	3-5	3-3	2-2	0-1-1	2	1	2	0	0	11
W. Carolina	22	2-6	0-2	0-0	0-3-3	3	1	3	1	1	4
Murray St.	19	4-6	1-1	0-0	2-4-6	3	0	3	1	0	9
Sacred Heart	19	4-9	0-0	0-0	0-3-3	1	0	0	0	0	8
Vanderbilt	18	4-5	0-0	1-1	2-0-2	2	1	2	0	2	9
at Miss. St.	6	1-2	0-0	0-0	0-0-0	1	0	1	0	0	2
at Tennessee	12	1-1	0-0	0-0	0-1-1	0	1	1	0	1	2
Ole Miss	26	4-9	1-3	0-0	0-3-3	0	1	0	0	0	9
at LSU	24	4-7	1-3	0-0	0-2-2	3	0	3	0	0	9
Missouri	17	2-4	0-1	0-0	1-1-2	0	0	1	1	1	4
at Texas A&M	10	2-3	1-1	0-0	0-0-0	0	1	3	0	0	5
S. Carolina	13	0-3	0-1	0-0	0-1-1	1	0	0	0	0	0
Florida	33	3-11	1-3	1-2	2-3-5	2	0	2	0	2	8
at Auburn	19	5-5	2-2	0-0	0-3-3	1	1	2	1	0	12
at Alabama	19	2-4	2-3	0-0	0-2-2	0	0	0	0	1	6
Arkansas	24	2-5	0-0	0-0	2-3-5	1	0	2	0	0	4
at S. Carolina	18	2-5	0-1	0-0	0-0-0	1	0	1	0	2	4
LSU	13	0-2	0-0	1-2	0-0-0	2	0	0	0	0	1
Texas A&M	16	1-3	0-2	0-0	0-1-1	1	0	1	1	0	2
at Georgia	18	2-4	1-2	0-0	0-3-3	0	0	1	0	1	5
vs. Missouri	11	0-0	0-0	0-0	1-2-3	1	0	1	0	0	0
vs. Princeton	2	1-1	0-0	0-0	0-0-0	1	1	0	0	0	2
at NC State	6	0-2	0-2	0-0	0-1-1	2	0	0	0	0	0

(Sophomore - 2019-20)

Opponent	Min	FG-A	3PT-A	FT-A	O-D-T	PF	Α	то	BS	ST	PTS
Mount St. Mary's	22	3-10	0-3	1-2	2-3-5	0	1	1	0	0	7
at MTSU	23	3-9	0-3	0-0	3-2-5	3	1	1	0	0	6
Stetson	22	3-8	0-2	2-2	1-1-2	2	0	1	0	0	8
at Virginia	16	1-3	0-1	0-0	1-0-1	0	0	3	0	0	2
Morehead St.	26	3-9	1-5	5-8	1-1-2	2	1	3	0	2	12
Grambling St.	25	5-6	2-3	0-0	2-1-3	2	3	0	0	0	12
Austin Peay	22	4-6	0-0	0-0	0-1-1	1	2	2	0	0	8
Charlotte	19	1-6	1-2	2-2	1-2-3	1	1	1	1	1	5
Samford	20	4-6	1-2	0-0	1-3-4	2	1	0	0	1	9
Winthrop	28	5-13	2-5	1-2	1-3-4	3	1	2	1	2	13
Louisville	9	1-1	1-1	0-0	0-0-0	0	0	0	0	0	3
at Cal	11	2-5	1-2	0-0	1-0-1	3	0	0	1	0	3 5 2 5 7
at S. Carolina	15	1-7	0-3	0-0	0-1-1	1	1	0	0	1	2
Tennessee	15	2-6	0-1	1-2	0-1-1	1	1	1	1	1	5
at Alabama	27	2-7	1-3	2-2	1-1-2	4	5	2	0	1	7
at Florida	26	1-11	0-5	0-0	3-1-4	2	1	0	0	0	2
Texas A&M	31	5-8	3-5	0-0	0-2-2	4	0	0	0	1	13
LSU	18	1-6	0-1	1-2	1-4-5	3	1	1	0	0	3
Auburn	28	2-8	2-4	1-2	0-0-0	1	2	1	0	1	7
at Missouri	31	4-6	2-3	1-2	2-5-7	1	1	0	1	3	11
Florida	20	0-6	0-3	0-0	1-1-2	3	0	0	0	1	0
Alabama	17	0-3	0-1	2-2	0-2-2	0	3	1	0	1	2
at Arkansas	6	1-3	0-2	0-0	0-1-1	1	1	0	0	1	2
Miss. State	8	0-0	0-0	0-0	0-1-1	1	0	0	0	0	0
at Ole Miss	17	4-5	2-2	0-0	0-2-2	2	0	1	0	1	10
S. Carolina											
Georgia											
at Vandy											

		EXTR	RA STATS			
	19-20	Career		19-20	Career	
Scored 10+ Points	6	10	2+ Steals	3	8	
Scored 15+ Points	-	-	Led UK in Scoring	-	-	
Scored 20+ Points	-	-	Led UK in Rebounds	1	1	
Made 3+ 3FG	1	2	Led UK in Assists	1	2	
Double-figure Rebs	-	-	Led UK in Steals	-	2	
Double-doubles	-	-	Led UK in Blocks	2	6	
3+ Assists	3	4				

29





@sabrinahaines



@sabrinahaines



SABRINA HAINES #1 • GUARD • RS-SR • 5-10

PHOENIX, ARIZ./DESERT VISTA HS/ARIZONA STATE

GENERAL

Electric guard that will be a scoring threat when she returns to the court after sitting out the 2018-19 season due to NCAA transfer rules ... Transferred to Kentucky from Arizona State in June of 2018 and spent the summer working out with the team as she returns from a knee injury ... Played in Rupp Arena in 2016-17 for the Sun Devils against the Wildcats, scoring nine points with four rebounds and two assists.

- SEC Academic Honor Roll (2019)
- CoSIDA Academic All-District (2020)

2019-20 (REDSHIRT SENIOR)

In her Kentucky debut against Mount St. Mary's, scored seven points and added eight rebounds... Recorded a game-high and career-high four steals at Middle Tennessee, while leading the team in 3FGM with a game-high and career-high four 3-pointers for 12 points... Led Kentucky in scoring at Virginia with 17 points on 6-of-12 shooting, adding three rebounds and two assists... Scored 14 points against Morehead State, adding six rebounds and four steals... Scored 10 points and posted nine rebounds against Austin Peay, while dishing out three assists... Scored 16 points with five rebounds and two steals against Charlotte... Recorded 12 points against Samford, went 4-of-4 from the line, added four boards... Scored 12 points against Louisville, including hitting three 3s, and led Kentucky with four assists... Scored 11 points against Tennessee going 3-of-6 from long range, added four assists... Scored 11 points at Alabama and hit three 3s in the game... Scored 12 points at Florida with four rebounds... Scored 15 points against Texas A&M on 5-of-8 from the field and 3-of-5 from the arc, added five rebounds and three assists... Scored a team-high 17 points against Auburn, including hitting four 3s, added five rebounds... Led UK with 14 points against Alabama going 4-of-7 from the arc, adding six rebounds and four assists ... Shined at Ole Miss scoring 15 points, hitting three 3s with four rebounds.

2018-19 (REDSHIRT JUNIOR)

Practiced with the team but did not play due to NCAA transfer rules.

CAREER HIGHS

POINTS:	19(2x) last vs. Sacramento St., 11/18/17
FGM:	6(2x) last at Virginia, 11/16/19
FGA:	13 vs. Alabama, 2/6/20
FTM:	7 at Washington State, 01/10/16
FTA:	9(2x) last vs. Stetson, 11/13/19
3FGM:	4(4x) last vs. Alabama, 2/6/20
3FGA:	8(2x) last vs. Auburn, 1/27/20
O-REBOUNDS:	4(2x) last vs. Texas A&M, 1/16/20
D-REBOUNDS:	8 AT FRESNO STATE, 11/15/17
TOTAL REBOUNDS:	9(2x) last vs. Austin Peay, 12/01/19
Assists:	6(2x) last at USC, 01/29/17
BLOCKS:	1(8x) last vs. Mississippi State, 2/16/20
STEALS:	4(4x) last at Missouri, 1/30/20
MINUTES:	37 vs. Alabama, 2/6/20

SEASON HIGHS

CAREER STATS FT-FTA OFF-DEF TOT-AVG GP-GS MIN FG-FGA PCT 3FG-FGA PCT PCT PF-FO Α то BLK ST PTS-AVG Year *2015-16 33-0 39-45 25-47 174-5.2 574-17.4 60-144 .416 15 - 47.319 .867 72-2.2 53-0 27 24 4 23 *2016-17 33-32 896-27.2 70-195 29-75 .387 58-67 .866 18-66 84-2.5 73 79 227-6.9 .359 55 1 32 *2017-18 9-6 220-24.4 29-72 .403 8-28 .286 26-30 .867 9-25 34-3.8 20-1 8 17 0 11 92-10.2 2018-19 DNP - Transfer 2019-20 25-25 696-27.8 81-203 .399 50-119 .420 48-68 .706 36-67 103-4.1 55-1 45 30 38 260-10.4 3 TOTAL 100-63 2386-23.9 240-614 .391 102-269 .379 171-210 .814 88-205 293-2.9 201-3 159 126 8 104 753-7.5 * at Arizona State

30

AT ARIZONA STATE

Played in 75 career games with 38 starts at Arizona State before her third season was cut short after only nine games due to injury ... Shined on and off the court in Tempe, earning Pac-12 All-Freshman honorable mention honors in 2016, while she was Pac-12 All-Academic honorable mention in 2017 and second-team in 2018 ... As a freshman in 2015-16, she played in every game and led the team in free-throw percentage and was second in 3-point field-goal percentage and fourth in 3-pointers ... Best performance as a rookie was a season-high 19 points - including 14 in the second half - on 5-of-7 shooting against Washington State ... Added six rebounds against the Cougars ... Scored in double figures against Hawaii, Columbia and Oregon during the year on her way to Pac-12 All-Freshman honors ... Blossomed as a sophomore, playing in every game with 32 starts leading the team in 3s and free-throw percentage while sitting second in assists and fourth in scoring and steals ... Scored in double figures nine times during the 2016-17 season, including a season-best 17 against Washington State ... Was a star in Arizona State's four postseason games in 2016-17, averaging 13.3 points per game on 48 percent shooting from the field, including 50 percent from long range ... In the Pac-12 Tournament, she scored 12 points against Utah and 14 against UCLA and continued that hot scoring in the NCAA Tournament with 15 points in the opener vs. Michigan State before 12 points and three 3s against eventual national champion South Carolina in the second round ... Prior to her injury in 2017-18, she played in all nine of ASU's games and had scored in double figures five times, including a career-high tying 19 points against Sacramento State ... At the time of her injury, she was averaging 10.2 points per game, which ranked second on the team and had been named to the ASU Classic All-Tournament Team after averaging 14.5 points, shooting 56 percent from the field in wins over Buffalo and UC Riverside.

HIGH SCHOOL

A 2015 graduate of Desert Vista High School in Phoenix where she averaged 10.8 points, 4.5 rebounds, 2.5 assists and 2.5 steals during her high school career ... Was one of five players named to The Arizona Republic's All-Arizona girls basketball team in addition to earning All-Tribune First-Team honors following a senior season in which she averaged 15.1 points, 5.4 rebounds, 4.3 assists and 3.3 steals ... A participant in USA Basketball's 16-under National team trials in May of 2013 and the USA Basketball Women's U17 World Championship Team Trials in April 2014, she was a top-100 player in the class of 2015 out of high school.

PERSONAL

Place of Birth: Colorado Springs, Colo. ... Parent(s): Ryan Haines and Sharon Valdivia ... Major: Journalism with a minor in Sociology ... Shooting Hand: Right.

EXTRA STATS ...

	19-20	Career		19-20	Career
Scored 10+ Points	16	34	2+ Steals	11	28
Scored 15+ Points	5	11	Led UK in Scoring	3	3
Scored 20+ Points	-	-	Led UK in Rebounds	1	1
Made 3+ 3FG	10	14	Led UK in Assists	3	3
Double-figure Rebs	-	-	Led UK in Steals	5	5
Double-doubles	-	-	Led UK in Blocks	2	2
3+ Assists	8	25			

GAME-BY-GAME STATS

GAMI	371	BA		IA	Ň	E	5	Ľ		15
(Freshman - 2015- Opponent	-16) Min	FG-A	3PT-A	FT-A	0-D-	T PF	A	то	BS	ST PT
Kentucky at SMU	3 15	0-1	0-1	0-0	0-0-	22	0	1	0	0
South Carolina at Hawaii	11 29	2-2 3-7	2-2 0-2	0-0 5-5	0-4-		0	1	0	0 1
SU Bakersfield	23 18	3-6 3-4	1-3 1-1	0-0 0-0	0-2-	4 1	0	2	0	0
olumbia t Syracuse	22 22	3-5 0-3	3-4 0-2	2-2 0-0	1-3-	2 1 3 2	0	0	1	1 1
t Hartford Aarquette	22 13	2-4 3-6	0-0 1-3	2-2 0-1	0-1-	1 0 1 2	0	0	0	2
lorida St. SUN	12 18	2-5 2-5	2-2 0-0	0-0 2-2	1-1-		0	0	0	0
alifornia tanford	14	1-5	0-2	0-0	0-0-	0 0	1	0	0	0
t Washington Washington St.	14	2-6	0-4	0-0		1 1	1	0	0	0
olorado	18 25-2	2-6	0-0	0-0	1-0-		0	1 0	0	2
Itah rizona	23-2	2-5 1-4	0-1	2-0 2-2 0-0	1-2- 1-0-	3 1	4	0	0	0
t Arizona t Oregon	24	2-4 2-5	1-1	5-6	2-2-	4 0	1	1	0	0 1
t Oregon St. JCLA	20 12	1-5	0-0 0-2	0-0	1-1- 0-2-	22	0	1	0	0
JSC it California	14 13	2-4 1-2	0-0 0-1	2-2 2-2	1-1-		0	1	1	1
t Stanford Vashington St.	19 19	4-8 1-5	0-1	0-0		32	3	2	0	1 3
Vashington t USC	10 19	0-0 2-4	0-0	2-2 3-4	1-2-	31 42	0	1	0	0
t UCLA s. California	10 20	0-3 3-5	0-2	0-0 0-0	1-0- 0-1-		1	0	0	0
s. New Mexico St s. Tennessee	. 21	3-6 0-2	0-2	2-2 0-0	0-5-	5 3	1	1	0	0
Sophomore - 201		02	01	00	01		-	-		
Deponent linois State	<u>Min</u> 18	FG-A 1-5	3PT-A 0-1	FT-A	0-D- 1-3-	T PF 4 0	<u>А</u> 2	<u>то</u> 3	BS	<u>ST PT</u> 4
an Jose State	21	3-5	1-2	0-0	0-2-	21	6	3	0	0
t Marquette s UMD	22 24	2-8 1-8	1-3 1-2	0-0	0-1-	1 2 1 2	2	0	0	1
s SJU oston University	28 21	2-4 3-5	0-0 2-4	0-0 4-5	0-0-	3 3	2	1	0	1 0 1
lorida t KENTUCKY	26 24	0-5 3-6	0-2 1-2	3-3 2-2	0-0-	4 5	4	4	0	2
t Middle Tenness Fral Roberts	25	2-2 2-5	1-1 0-1	1-2 0-0	0-2- 0-1-	1 2	4 5	3 1	0	2 0
loly Cross tanford	24 30	1-5 4-10	0-1	0-0	1-2-	33 32	3	2	0	0
alifornia t Utah	28	0-5	0-3	0-0	0-3-	32	0	2	0	0
t Colorado Vashington State	30 33	2-7	1-4	3-3	0-7-	74	1 2	1 3	0	3
Vashington	35	4-8	1-1 0-1	0-0	1-4-	53	3	1 0	0	0
t California t Stanford	29 30 28	0-4	0-0	4-4 4-5 0-0	1-4-	23	1	1 2	0	1 0
t #13 UCLA t USC	27	1-3	0-2	0-0	1-0-	1 2	6	0	0	0
regon State regon	25 26	1-4 5-8	0-1 4-5	0-0	1-1- 2-3-	53	3 0	0	0	0
t Washington St. t Washington	30 27	5-8 1-5	2-4 0-2	5-6 0-0	1-0-	32 11	3	1	0	0 1
t Arizona rizona	27 25	0-6 4-4	0-1 2-2	0-0 3-6		2 1	0	2	0	1 2 1
ISC ICLA	32 27	0-3 3-6	0-2	2-2 4-4	0-1-		3	1	0	4
s Utah s #13 UCLA	29 31	3-8 4-9	0-1	6-6 4-4	1-3-	4 3	2	0	0	2 1 0 1
s Michigan State t South Carolina	30 29	5-10 3-4	3-4	2-4 3-3	0-2-	21	4	2	0	0 1
unior - 2017-18)							-			
Dpponent JTSA	<u>Min</u> 23	FG-A 5-8	3PT-A 2-3	FT-A 4-5	0-D-	31	<u>А</u> 3	TO 2	BS 0	5T PT 0 1
at Fresno St. Sacramento St.	27 23	1-7 6-10	0-3	3-4 6-7	1-8-	92	1	1	0	1 1 1
olgate s. Mississippi St.	27	0-10	0-1	0-0	3-1-	4 1	0	0 4	0	2 1 1
s. Green Bay	21	2-7	0-4	1-2	2-2-	4 5	0	1 2	0	1 1
Buffalo	32	4-8	3-4	6-6	0-3-	34	1	3	0	3 1
JC Riverside It Florida St.	13 DNP	5-8	2-3	0-0	2-1-	3 0	0	2	0	0 1
daho Arkansas	DNP DNP									
it Colorado it Utah	DNP DNP						_	_	_	
alifornia tanford	DNP									
it Oregon St.	DNP									
it Oregon Jtah Colorado	DNP DNP DNP									
at Stanford	DNP									
at California Washington	DNP DNP									
Washington St. at USC	DNP DNP							_		
at UCLA Arizona	DNP DNP									
at Arizona Dregon	DNP DNP									
Dregon St. Is. Arizona	DNP									
vs. Oregon St. vs. Stanford	DNP									
vs. Nebraska	DNP DNP DNP									
t Texas										
RS-Senior - 2019- Dpponent	Min	FG-A	3PT-A	FT-A	0-D-		<u>A</u>	то	BS	ST PT
Mount St. Mary's at MTSU	26 22	2-7 4-9	1-2 4-6	2-2 0-0	2-6-	24	3	2	0	3 4 1
itetson at Virginia	21 35	2-4 6-12	1-3 2-4	3-9 3-4	4-2-	60 32	0	0	0	1 0 1
Morehead St. Grambling St.	29 27	4-9 2-7	3-7	3-4 3-4	2-3- 1-4-	51 52	1	1	0	0 1
Austin Peay	28	4-7	1-3 3-4	3-4 1-2 3-5	3-6-	9 1	3	2	0	3 1 2 1
Samford	29	3-10	2-6	4-4	1-3-	4 2	1	3	0	2 1
Winthrop ouisville	27 35	4-8 3-8	2-5 3-6	1-3 3-4	1-3-	1 2	3	2	0	2 1 1 1
at Cal at S. Carolina	26 17	0-4 0-3	0-3 0-1	3-4 0-0	1-4- 1-0-	1 2	0	1	0	0
Tennessee at Alabama	26 31	3-7 4-12	3-6 3-8	2-2 0-0	0-5-2-3-	52	4	0	0	1 1
at Florida Texas A&M	28	4-6	2-3	2-2	0-4-	4 3	1 3	1 3	0	3 1 0 1
at LSU	32 35 27	2-11 5-10	3-5 1-7 4-8	6-8 3-4	4-1- 3-0- 1-4-	34	3 0 1	3 0 3	0	3 1 1 1
Auburn at Missouri	27	4-9	4-8 0-4 0-1	1-1	0-0-	03	2	3	0	1 1 4 0
Florida Alabama	37	2-6 5-13	4-7	1-2 0-0	3-1-	6 1	2	2	0	1 1
at Arkansas	33	2-7	2-4	0-0	1-0-	1 1	2	1	0	2

at Ole Mis







@rhyne.howard

@howard_rhyne



RHYNE HOWARD #10 • GUARD • SOPH • 6-2

CLEVELAND, TENN./BRADLEY CENTRAL HS

GENERAL

Started her time in Lexington as a highly touted recruit from Bradley Central High School in Cleveland, Tenn. ... Spent time in the summer of 2018 playing for USA Basketball's U18 National Team, helping USA win gold and was named the tournament's MVP ... Unanimous national freshman of the year in 2019 after making an immediate impact with her ability to score and incredible size at guard ... Was the 2018 Tennessee Gatorade Player of the Year and Tennessee Miss Basketball ... Picked Kentucky over South Carolina and Purdue.

- 4x SEC Player of the Week
- espnW National Player of the Week
- 8X SEC Freshman of the Week .
- USBWA National Freshman of the Week
- SEC Freshman of the Year by league coaches (2019) •
- All-SEC First Team by league coaches (2019)
- All-SEC Second Team by Associated Press (2019)
- SEC All-Freshman Team by league coaches (2019)
- SEC Newcomer of the Year by Associated Press (2019)
- espnW, WBCA, USBWA National Freshman of the Year (2019)
- WBCA All-America Honorable Mention (2019)

2019-20 (SOPHOMORE)

In season opener against Mount St. Mary's, recorded a team-high 14 points, 11 rebounds, five assists and five steals, tabbing her sixth double-double of her career... Scored a game-high 24 points with five rebounds against Stetson, including 12 of UK's first 13 points in the first quarter... Howard recorded her second double-double of the season at Virginia, scoring 13 points, including 10 in the second half, and 11 rebounds... Posted 27 points against Grambling State, including recording four 3-pointers, added five rebounds and two assists... Scored 29 points against Austin Peay, adding seven rebounds and four steals... Scored 30 points against Samford on 11-of-19 shoooting and 5-of-8 3FG, added six rebounds three assists and three steals... Scored a game-high 26 points against Louisville, including 20 points in the first half, added four rebounds... Scored a game-high 29 points at Cal, including 24 points in the second half, added five rebounds and three assists... Recorded a game-high 28 points at South Carolina and led UK with six rebounds, two assists and one block... Scored 37 points against Tennessee on 12-of-27 shooting, including seven 3-pointers, adding team highs with nine rebounds, five assists, three steals and two blocks... Scored a school-record tying 43 points at Alabama on 7-of-11 3FG and 14-of-21 FG, while also leading the team with six rebounds, five steals and two blocks... Logged her third double-double of the season with a game-high 24 points and 11 rebounds against Texas A&M... Scored a game-high 26 points at LSU, adding 12 rebounds and five steal ... Fractured her left pinky finger vs. Auburn and is out until mid-February... Returned to action at Arkansas after sitting out three games becuase of injury, scoring 20 points with three rebounds, two

CAREER HIGHS

POINTS:	43 at Alabama, 1/9/20
FGM:	14 at Alabama, 1/9/20
FGA:	27 vs. Tennessee, 1/5/20
FTM:	8(3x) lAst at LSU, 1/19/20
FTA:	13 at Alabama, 1/9/20
3FGM:	7(3x) last at Alabama, 1/9/20
3FGA:	14 at LSU, 1/19/20
O-REBOUNDS:	8 AT LSU, 1/19/20
D-REBOUNDS:	8(4x) last vs. Texas A&M, 1/16/20
TOTAL REBOUNDS:	15 vs. Sacred Heart, 12/29/18
Assists:	7 vs. Vanderbilt, 01/03/19
BLOCKS:	3(3x) last vs. Austin Peay, 12/01/19
STEALS:	7 vs. Rhode Island, 12/06/18
MINUTES:	39 vs. UCLA, 11/23/18

POINTS:	43 AT ALABAMA, 1/9/20
FGM:	14 ат Аlabama, 1/9/20
FGA:	27 vs. Tennessee, 1/5/20
FTM:	8(3x) last at LSU, 1/19/20
FTA:	13 ат Аlавама, 1/9/20
3FGM:	7(2x) last at Alabama, 1/9/20
3FGA:	14 at LSU, 1/19/20
O-REBOUNDS:	8 AT LSU, 1/19/20
D-REBOUNDS:	8(2x) last vs. Texas A&M, 1/16/20
TOTAL REBOUNDS:	12 at LSU, 1/19/20
ASSISTS:	5(2x) last vs. Tennessee, 1/5/20
BLOCKS:	3(2x) last vs. Austin Peay, 12/01/19
STEALS:	5(3x) last at LSU, 1/19/20
MINUTES:	38(3x) last at Ole Miss, 2/20/20

SEASON HIGHS

CAREER STATS FT-FTA РСТ OFF-DEF TOT-AVG GP-GS MIN FG-FGA PCT 3FG-FGA PCT PF-FO Α то BLK ST PTS-AVG Year .446 2018-19 32-32 990-30.9 190-426 74-191 .387 71-105 .676 81-131 212-6.6 86-2 75 78 22 68 525-16.4 94-119 52-88 140-6.4 2019-20 22-22 674-30.6 174-394 .442 66-178 .371 .790 55-0 53 51 24 54 508-23.1 1664-30.8 364-820 .444 140-369 165-224 133-219 352-6.5 TOTAL 54-54 .379 .737 141-2 128 129 46 122 1033-19.1

steals and two assists... Surpassed 1,000 career points vs. Mississippi State, recording a double-double on 26 points and 10 rebounds, as she became the second fastest to reach 1,000 points in program history ... Efficient at Ole Miss playing 25 minutes and scoring 21 points going 8-of-11 from the field with 7 boards and 5 steals.

2018-19 (FRESHMAN)

Unanimous national freshman of the year after one of the best rookie seasons in program history ... Averaged a team-best 16.4 points and 6.6 rebounds per game while she ranked second with 74 3s made and 68 steals and third with 75 assists and 22 blocks ... Earned countless honors during the year, including setting the school and league record for most SEC Freshman of the Week honors in a season ... put herself in elite company this season as she is only the second freshman in program history to lead the Wildcats in scoring and rebounding as a rookie, joining UK All-American Valerie Still ... Scored in double figures in 26 games with 20 or more points in 10 games and five double-doubles while she was the only freshman in the country with 500+ points, 70+ 3s, 75+ assists and 65+ steals ... Ranked third among freshmen nationally in points and points per game ... All over nearly every UK freshman single-season record, sitting second in points, second in points per game, fourth in rebounds per game, first in 3-pointers made, third in 3-point field goal percentage, third in steals, second in double-figure scoring games and fifth in double-figure rebounding games ... The first UK freshman in the Matthew Mitchell era to score at least 10 points in each of her first 10 games ... Had a four-game stretch of scoring 17+ points with 19 points and five 3s against Auburn before 23 points and four 3s vs. Alabama ... Followed with 18 points and 14 rebounds against Arkansas, hitting the game-winning shot with 1.3 second left and then getting a steal to clinch the win ... Had 17 points with four rebounds and three steals in Kentucky's win at top-15 ranked South Carolina ... Against Missouri in the SEC Tournament, scored 21 points after halftime to charge a UK comeback finishing the game with 11 made field goals and 25 points ... In season opener vs. Alabama State scored 15 points which was fifth most by a player in their varsity debut in program history ... Led the team with 29 points vs. Southern, the first time a freshman scored as many since 2014, while she went 7-of-11 from 3, which tied program leader Sara Potts for most 3s scored in a game ... Played key role in Paradise Jam, earned MVP of the Island Division... Played 23 minutes vs. USF, led UK with 18 points on 7-of-11 shooting, including two 3s while she played 39 minutes vs. UCLA with 20 points, seven rebounds, six steals ... In final game of the Paradise Jam vs. UNC, led UK with 25 points, including 4-of-6 from long range, 12 rebounds, which marked her first career double-double ... Had five double-doubles on the year ... Played 38 minutes at Louisville, led UK in scoring, rebounds and assists, with 25, 10 and six, respectively ... Hit three 3s and scored 15 points in her first NCAA Tournament game vs. Princeton leading UK with five rebounds and had four assists ... Led UK with 21 points at NC State in the NCAA Second Round, 15 of her 21 points were recorded in the first half with seven rebounds and three steals to lead the team in both.

HIGH SCHOOL

Named 2018 Tennessee Gatorade Player of the Year and Tennessee Miss Basketball after a brilliant senior season at Bradley Central High School ... Was tabbed one of 24 players to the 2018 Jordan Brand Classic game, scoring 13 points to lead the White team ... Was a McDonald's All-America Game nominee and was named to 2018 Naismith Trophy Preseason and Midseason Watch Lists ... All-Star Girl's Report ranked her as the eighth best player overall in the 2018 class evaluating her as "super athletic, leaper, strong, explosive in open court, finishes in traffic, likes up tempo game" ... Five-star prospect according to ESPN.com, which ranked her as the 10th best guard and 31st best overall player in the 2018 class ... ESPN.com evaluates her as, "athletic, versatile combo-guard that brings size to the back court; explosive in up-tempo game, attacks rim off dribble; elevates in mid-range game; quick-leaper, active on glass, mismatch producer; an elite prospect in the class of 2018" ... ProspectsNation.com ranked her as the 18th best player in the 2018 class ... Helped Bradley Central to over 30 wins as a senior including a appearance in the Class AA State Tournament ... Was brilliant in leading the Bearettes to the state tournament, scoring 41 points on 16-of-25 shooting in the District 5-AAA championship before scoring 32 points on 14-of-17 shooting with six steals, five assists, four rebounds and two blocks in the Region 1-AAA quarterfinal ... Also helped the Bearettes clinch the sectional championship with 27 points and 15 rebounds for her 11th double-double of the season ... Posted 22.2 points per game, 7.7 rebounds per game, 5.3 steals per game and 4.1 assists per game as a senior shooting 54 percent from the field with 758 total points ... Averaged 19.6 points per game, 7.2 rebounds per game, 4.6 steals per game, 3.8 assists per game and 1.2 blocks per game as a junior ... Scored 647 points in 2016-17 for the Bears, hitting 55 percent from the field, 40 percent from 3 and 74 percent from the free throw line ... Her 153 steals as a junior ranked third overall in the state of Tennessee ... Was named 2017 TSSAA Class AAA Miss Basketball runner up ... Unanimous District 5 AAA Player of the Year in 2016 and 2017 and two-time Tennessee Sports Writer's Association All-State honoree ... Led Bradlev Central to an undefeated regular season and state tournament appearance in 2016 averaging 18.5 points per game ... Added 233 rebounds (6.8 per game), 154 assists, 117 steals and 47 blocks her sophomore year, hitting 56 percent from the field and 40 percent from long range ... Named the Region 3-AAA MVP as a sophomore and junior ... Played AAU basketball with the FBC United under coach Keisha Hunt.

PERSONAL

Place of Birth: Chattanooga, Tenn. ... Parent(s): Rhvonja "RJ" Avery and James Howard ... Siblings: Two brothers, RaShawn Avery and James Howard, Jr.; Two sisters, Love Howard and Takema Sexton ... Major: Pre-Civil Engineering ... Shooting Hand: Right.

EXTRA STATS										
	19-20	Career		19-20	Career					
Scored 10+ Points	20	46	Double-doubles	5	10					
Scored 15+ Points	16	38	3+ Assists	8	20					
Scored 20+ Points	16	26	2+ Steals	15	30					
Scored 25+ Points	10	15	Led UK in Scoring	17	33					
Scored 30+ Points	3	3	Led UK in Rebounds	11	30					
Scored 35+ Points	2	2	Led UK in Assists	8	14					
Scored 40+ Points	1	1	Led UK in Steals	12	20					
Made 3+ 3FG	11	23	Led UK in Blocks	9	18					
Double-figure Rebs	5	11								

GAME-BY-GAME STATS

(Freshman - 2018-	19)										
Opponent	Min	FG-A	3PT-A	FT-A	O-D-T	PF	А	то	BS	ST	PTS
Alabama State	20	5-11	3-5	2-2	3-3-6	3	3	3	3	3	15
Southern	28	10-17	7-11	2-2	1-3-4	1	4	4	1	1	29
Virginia	27	3-10	1-5	4-5	1-6-7	1	2	1	2	1	11
Hight Point	25	4-12	2-5	0-0	2-4-6	4	2	3	2	0	10
vs. USF	23	7-11	2-3	2-5	0-3-3	3	0	3	0	0	18
vs. UCLA	39	8-17	2-5	2-5	3-4-7	3	1	4	1	6	20
vs. UNC	33	8-16	4-6	5-7	5-7-12	2	1	4	1	3	25
Morehead St.	30	5-10	2-5	5-7	3-7-10	4	2	2	2	4	17
Rhode Island	30	7-15	2-5	3-3	4-3-7	0	1	1	0	7	19
at Louisville	38	9-17	1-2	6-7	2-8-10	4	6	5	0	1	25
MTSU	26	3-4	0-0	2-2	1-3-4	1	3	1	1	1	8
W. Carolina	29	6-14	3-10	3-4	4-4-8	1	3	0	0	3	18
Murray St.	24	9-13	5-8	2-2	2-2-4	1	2	0	0	1	25
Sacred Heart	31	2-15	0-6	3-4	7-8-15	2	4	2	0	1	7
Vanderbilt	29	5-12	2-9	4-5	3-1-4	2	7	1	1	1	16
at Miss. St.	33	6-14	2-7	1-2	2-3-5	3	4	4	2	6	15
at Tennessee	14	3-8	0-1	0-0	4-1-5	5	1	3	0	1	6
Ole Miss	35	7-20	5-13	1-1	5-6-11	4	4	5	0	1	20
at LSU	DNP										
Missouri	32	1-8	1-4	1-4	3-5-8	1	1	3	0	2	4
at Texas A&M	36	7-15	5-10	2-3	4-4-8	4	2	1	0	4	21
S. Carolina	32	7-18	2-8	0-0	1-2-3	3	0	3	1	0	16
Florida	36	7-17	0-5	2-4	3-2-5	3	1	1	0	1	16
at Auburn	34	6-12	5-7	2-2	0-4-4	4	6	2	0	3	19
at Alabama	33	9-14	4-6	1-2	0-3-3	3	1	2	1	3	23
Arkansas	35	7-15	3-8	1-2	7-7-14	4	4	1	1	3	18
at S. Carolina	37	6-12	2-4	3-3	1-3-4	3	2	7	0	3	17
LSU	34	4-10	1-3	3-3	1-4-5	4	1	3	1	2	12
Texas A&M	22	3-11	1-5	0-0	0-3-3	5	0	2	1	1	7
at Georgia	34	3-9	1-4	0-3	2-7-9	1	2	3	0	2	7
vs. Missouri	38	11-19	0-6	3-4	4-2-6	4	0	1	0	0	25
vs. Princeton	36	4-9	3-6	4-8	1-4-5	2	4	1	1	1	15
at NC State	37	8-21	3-9	2-4	2-5-7	1	1	2	0	3	21

(Sophomore - 2019-20)

Opponent	Min	FG-A	3PT-A	FT-A	O-D-T	PF	Α	то	BS	ST	PTS
Mount St. Mary's	31	4-16	2-8	4-5	4-7-11	3	5	2	2	5	14
at MTSU	26	2-10	2-7	3-4	0-1-1	4	1	2	3	0	9
Stetson	34	11-21	2-8	0-0	3-2-5	3	2	2	1	1	24
at Virginia	25	4-14	2-6	3-3	3-8-11	3	2	6	0	3	13
Morehead St.	21	9-20	5-11	1-2	3-3-6	3	3	0	0	4	24
Grambling St.	34	8-20	4-13	7-8	0-5-5	2	2	1	1	0	27
Austin Peay	30	6-14	2-6	0-0	1-3-4	1	3	2	3	2	14
Charlotte	32	10-18	2-7	7-8	2-5-7	0	2	1	0	4	29
Samford	31	11-19	5-8	3-4	1-5-6	1	3	1	0	3	30
Winthrop	13	4-8	4-4	0-0	0-0-0	2	2	4	1	1	12
Louisville	38	9-23	1-5	7-8	1-3-4	3	2	5	0	2	26
at Cal	30	10-24	4-10	5-5	3-2-5	3	3	1	1	0	29
at S. Carolina	37	8-17	4-8	8-11	3-3-6	4	2	6	1	1	28
Tennessee	35	12-27	7-13	6-9	5-4-9	1	5	2	2	3	37
at Alabama	38	14-21	7-11	8-13	2-4-6	3	1	3	2	5	43
at Florida	31	8-14	0-1	6-6	3-3-6	3	1	2	1	2	22
Texas A&M	29	9-19	3-10	3-4	3-8-11	2	4	1	2	1	24
at LSU	37	7-22	4-14	8-10	8-4-12	3	2	0	1	5	26
Auburn	29	3-13	1-7	3-4	3-2-5	2	4	0	1	3	10
at Missouri	DNP										
Florida	DNP										
Alabama	DNP										
at Arkansas	26	7-21	1-10	5-7	0-3-3	4	2	3	0	2	20
Miss. State	36	10-22	3-9	3-4	3-7-10	3	2	4	1	2	26
at Ole Miss	25	8-11	1-2	4-4	1-6-7	2	0	3	1	5	21
S. Carolina											
Georgia											
at Vandy											





@emma_king34



@emma_king34



EMMA KING #34 • GUARD • FR • 5-10 STANFORD, KY./LINCOLN COUNTY HS

GENERAL

Impressive shooting guard that will come to Lexington with a reputation as a sharp shooter from long range and bring instant offense to the Wildcats ... Can also create off the dribble and score in a variety of ways ... Born and raised in the Commonwealth of Kentucky and has always been a Kentucky fan, dreaming of playing for the Wildcats ... Chose Kentucky over Wisconsin, Florida, Dayton and Louisville.

2019-20 (FRESHMAN)

In her career debut against Mount St. Mary's, scored seven points, hitting two 3s ... Recorded her first career steal at Missouri and also had one at Ole Miss.

HIGH SCHOOL

A three-star prospect by ESPN.com and ProspectsNation.com ... Led Lincoln County in scoring as a senior averaging 18.5 points per game and 7.3 rebounds per game while hitting 44.3 percent from the field and 38.2 percent from long range ... Was an 83.9 percent free-throw shooter as a senior, hitting 104 of 124 from the charity stripe ... Strong senior campaign led her to 2018-19 ALL-USA Kentucky Girls Basketball Team and was named to the Kentucky-Indiana All-Star Classic roster ... Played in all 32 games her junior year for Cassandra McWhorter at Lincoln County High School ... Led the Patriots to the 12th Region championship game as a junior and regional semifinal as a senior ... Averaged 20.6 points with 5.0 rebounds per game as a junior and showed off her impressive shooting skills, hitting 45.6 percent from the field and 37.3 percent from long range with a team-best 60 made 3s ... Strong junior season led her to be named all-state second-team by the Lexington Herald-Leader and Associated Press ... Averaged 17.9 points and 4.5 rebounds per game as a sophomore hitting 38.1 percent from the field and 30.5 percent from long range with a team-best 58 makes from long range ... Scored her 1,000 career point in high school as a sophomore where she averaged 15.2 points per game and hit 39.9 percent from the field ... Ended her high school career with over 2,500 career points and 750 rebounds ... Played for Kentucky Premier and helped the U17 Team win the Nike National Championship in July ... ESPN.com evaluated her at the Nike Tournament as a "agile off-guard who brings smooth release on jumper with range behind the arm; creates off the dribble, penetrates and passes in traffic; knocks down the jumper off of screens".

PERSONAL

Place of Birth: Danville, Ky. ... Parent(s): Eric and Nancy King ... Siblings: Two older sisters, Katie and Jenna ... Major: Pre-Clinical Laboratory Sciences ... Shooting Hand: Right

CAREER HIGHS

POINTS:	7 vs. Mount St. Mary's, 11/05/19
FGM:	2 vs. Mount St. Mary's, 11/05/19
FGA:	5(2x) last at Missouri, 1/30/20
FTM:	1(3x) last vs. Winthrop, 12/11/19
FTA:	2(2x) last vs. Winthrop, 12/11/19
3FGM:	2 vs. Mount St. Mary's, 11/05/19
3FGA:	5 vs. Mount St. Mary's, 11/05/19
O-REBOUNDS:	
D-REBOUNDS:	2 vs. Winthrop, 12/11/19
TOTAL REBOUNDS:	2 vs. Winthrop, 12/11/19
Assists:	2(2x) last vs. Winthrop, 12/11/19
BLOCKS:	-
STEALS:	1(2x) last at Ole Miss, 2/20/20
Minutes:	17 vs. Winthrop, 12/11/19

SEASON HIGHS

POINTS:	7 vs. Mount St. Mary's, 11/05/19_
FGM:	2 vs. Mount St. Mary's, 11/05/19
FGA:	5(2x) last at Missouri, 1/30/20
FTM:	1(3x) last vs. Winthrop, 12/11/19
FTA:	2(2x) last vs. Winthrop, 12/11/19
3FGM:	2 vs. Mount St. Mary's, 11/05/19
3FGA:	5 vs. Mount St. Mary's, 11/05/19
O-REBOUNDS:	
D-REBOUNDS:	2 vs. Winthrop, 12/11/19
TOTAL REBOUNDS:	2 vs. Winthrop, 12/11/19
Assists:	2(2x) last vs. Winthrop, 12/11/19
BLOCKS:	
STEALS:	1(2x) last at Ole Miss, 2/20/20
MINUTES:	17 vs. Winthrop, 12/11/19

							CARE	ER 9	STATS							
Year	GP-GS	MIN	FG-FGA	РСТ	3FG-FGA	РСТ	FT-FTA	РСТ	OFF-DEF	TOT-AVG	PF-FO	А	то	BLK	ST	PTS-AVG
2019-20	13-0	103-7.9	7-29	.241	4-17	.235	3-5	.600	0-3	3-0.2	11-0	6	4	0	2	21-1.6
TOTAL	13-0	103-7.9	7-29	.241	4-17	.235	3-5	.600	0-3	3-0.2	11-0	6	4	0	2	21-1.6

GAME-BY-GAME STATS

(Freshman - 2019-	-20)										
Opponent	Min	FG-A	3PT-A	FT-A	O-D-T	PF	А	то	BS	ST	PTS
Mount St. Mary's	12	2-5	2-5	1-2	0-0-0	1	0	0	0	0	7
at MTSU	1	0-0	0-0	0-0	0-0-0	0	0	0	0	0	0
Stetson	5	0-0	0-0	0-0	0-0-0	0	0	0	0	0	0
at Virginia	DNP										
Morehead St.	8	0-4	0-3	0-0	0-0-0	2	1	0	0	0	0
Grambling St.	5	1-1	0-0	0-0	0-0-0	2	0	0	0	0	2
Austin Peay	7	1-1	0-0	1-1	0-0-0	1	0	0	0	0	3
Charlotte	6	1-3	1-2	0-0	0-0-0	0	0	0	0	0	3
Samford	10	1-1	1-1	0-0	0-0-0	2	2	1	0	0	3
Winthrop	17	1-3	0-1	1-2	0-2-2	0	2	3	0	0	3
Louisville	DNP										
at Cal	DNP										
at S. Carolina	DNP										
Tennessee	DNP										
at Alabama	DNP										
at Florida	1	0-1	0-1	0-0	0-0-0	0	0	0	0	0	0
Texas A&M	DNP										
at LSU	DNP										
Auburn	DNP										
at Missouri	12	0-5	0-2	0-0	0-1-1	0	0	0	0	1	0
Florida	2	0-1	0-1	0-0	0-0-0	0	0	0	0	0	0
Alabama	DNP										
at Arkansas	DNP										
Miss. State	DNP										
at Ole Miss	10	0-4	0-1	0-0	0-0-0	3	1	0	0	1	0
S. Carolina											
Georgia											
at Vandy											

EXTRA STATS ...

19-20 Career

_

-

-

-

-

-

-

-

-

-

-

	19-20	Career	
Scored 10+ Points	-	-	3+ Assists
Scored 15+ Points	-	-	2+ Steals
Scored 20+ Points	-	-	Led UK in Scoring
Scored 25+ Points	-	-	Led UK in Rebounds
Made 3+ 3FG	-	-	Led UK in Assists
Double-figure Rebs	-	-	Led UK in Steals
Double-doubles	-	-	Led UK in Blocks





@ke_mckinney





KEKE MCKINNEY #3 • FORWARD • JR • 6-1

KNOXVILLE, TENN./FULTON HS

GENERAL

All-around athlete that can play multiple positions and really defend the post or the perimeter ... Loves to play fast and get up and down the floor ... Became a vocal leader on the team in her rookie season ... Very active on the glass and can finish through contact in the post ... Chose Kentucky over Tennessee and Mississippi State.

• SEC Academic Honor Roll (2018, 2019)

2019-20 (JUNIOR)

Led Kentucky with a career-high four assists and four blocked shots at Middle Tennessee, added six rebounds ... Recorded her first double-double in her career with 10 points and 10 rebounds against Stetson, added four assists and two blocks... Scored nine points with six rebounds, three steals and four blocks against Grambling State... Scored 12 points against Austin Peay going 5-of-7 from the field, adding four rebounds... Recorded nine points against Louisville, went 3-of-5 from long range... McKinney played 29 minutes scoring a career-high 13 points on 6-of-6 from the field and 1-of-1 from the arc, adding a team-high eight rebounds... Scored nine points against Alabama, grabbing six boards and recording a career-tying five blocks.

2018-19 (SOPHOMORE)

Played in 31 of the team's 33 games missing two due to injury ... Started 28 games averaging 4.3 points and 4.9 rebounds per game while earning a team-best 29 blocks with 33 steals and 34 assists ... Recorded five or more rebounds in 18 games while she had seven or more in nine games ... Posted a season-best 10 rebounds against South Carolina ... Scored five or more points in 15 games with two double-digit scoring performances ... Had three or more blocks in four games including a season-best five blocks against Middle Tennessee ... Hit 33.1 percent from the field knocking down 11 3s ... Led UK in rebounding nine times during the season and in blocks 13 times ... Scored 10 points vs. USF in first game of Paradise Jam, including two 3s ... Posted five rebounds in final game of Paradise Jam vs. UNC ... Played 27 minutes vs. MTSU, scored a career-high 13 points on 6-of-10 shooting and a 3, recorded a career-high five blocks, charted three boards, two assists and a steal ... Led the Wildcats with three steals and one block at LSU, post-

CAREER HIGHS

POINTS:	13(2x) last vs. Auburn, 1/27/20
FGM:	6(3x) last vs. Auburn, 1/27/20
FGA:	12 vs. South Carolina, 01/21/18
FTM:	4(2x) last vs. Alabama St., 11/07/18
FTA:	5 vs. Austin Peay, 12/01/19
3FGM:	3 vs. Louisville, 12/15/19
<u>3FGA:</u>	5 vs. USF, 11/22/18
O-REBOUNDS:	6 vs. Virginia, 11/15/18
D-REBOUNDS:	9 at Arkansas, 01/29/18
TOTAL REBOUNDS:	12 at Arkansas, 01/29/18
Assists:	4(4x) last vs. Mississippi State, 2/16/20
BLOCKS:	5(2x) last vs. Alabama, 2/6/20
Steals:	4 vs. Winthrop, 12/11/19
MINUTES:	36 at South Carolina, 1/2/20

SEASON HIGHS

POINTS:	13 vs. Auburn, 1/27/20
FGM:	6 vs. Auburn, 1/27/20
FGA:	8(3x) last vs. Alabama, 2/6/20
FTM:	3 vs. Stetson, 11/13/19
FTA:	5 vs. Austin Peay, 12/01/19
3FGM:	3 vs. Louisville, 12/15/19
3FGA:	4(2x) last vs. Alabama, 2/6/20
O-REBOUNDS:	5 at South Carolina, 1/2/20
D-REBOUNDS:	6(2x) last vs. Auburn, 1/27/20
TOTAL REBOUNDS:	10 vs. Stetson, 11/13/19
Assists:	4(3x) last vs. Mississippi State, 2/16/20
BLOCKS:	5 vs. Alabama, 2/6/20
STEALS:	4 vs. Winthrop, 12/11/19
MINUTES:	36 at South Carolina, 1/2/20

CAREER STATS

Year	GP-GS	MIN	FG-FGA	РСТ	3FG-FGA	РСТ	FT-FTA	РСТ	OFF-DEF	TOT-AVG	PF-FO	А	то	BLK	ST	PTS-AVG
2017-18	30-17	601-20.0	52-136	.382	13-48	.271	23-30	.767	45-65	110-3.7	61-2	20	45	14	20	140-4.7
2018-19	31-28	754-24.3	52-157	.331	11-55	.200	18-32	.563	62-90	152-4.9	62-0	34	40	29	33	133-4.3
2019-20	21-18	600-28.6	53-106	.500	15-40	.375	10-20	.500	41-59	100-4.8	39-0	32	30	36	20	131-6.2
TOTAL	82-63	1955-23.8	157-399	.393	39-143	.273	51-82	.622	148-214	362-4.4	162-2	86	115	79	73	404-4.9

ed five boards and six points, including a 3 in the final 20 seconds to secure a Kentucky win.

2017-18 (FRESHMAN)

Played in 30 games with 17 starts averaging 20 minutes per game ... Averaged 4.7 points and 3.7 rebounds per game ... Added 13 3-pointers, 20 assists, 20 steals and 14 blocks ... Scored 10 or more points four times all during conference play ... Led Kentucky in rebounding six times, in blocks six times and in steals three times ... Had five or more rebounds in 13 games and scored seven or more points 12 times ... First double-figure performance was 12 points with seven rebounds against South Carolina before 12 points and five rebounds against Alabama ... Had 10 points, including two 3s, against LSU ... Scored 11 points going 4-for-4 from the charity stripe against Arkansas at home ... Had a season-best 12 rebounds at Arkansas adding six points ... Missed both games in the SEC Tournament due to injury ... Averaged 6.0 points and 4.6 rebounds per game during league play ... Recorded a career-high four assists vs. Auburn to go with nine points and seven boards ... Strong from the free-throw line going 23-for-30 during the year.

HIGH SCHOOL

An impressive wing that led Fulton High School to a state tournament berth and 27 wins her senior season, averaging a double-double with over 16 points and 11 rebounds per game ... Also averaged two rebounds, two steals and three blocks per game as a senior for the Falcons ... Was named to the 2016-17 PrepXtra Girls Basketball Team and to the Tennessee Sports Writers Association All-State team as a senior ... Averaged 18 points, 11 rebounds, three assists and three blocks per game her junior season under head coach John Fisher ... Her strong junior season led Fulton High School to the Class AA state sectional for the third consecutive season ... Was named the District 3 AA Co-Most Valuable Player and a Class AA All-State honoree by the TSWA as a junior ... Helped the Falcons to a state runner-up showing in 2013-14 ... Named a 2017 McDonald's All-America nominee ... Ranked as a four-star wing by ProspectsNation.com, which listed her the 62nd best player in the nation and the 11th best wing ... Also a four-star prospect by ESPN.com, which tabbed her the 88th overall player in the 2017 class, including the 17th best wing ... Shined over the summer on the AAU circuit with the Tennessee Fight under head coach Tom Insell ... All-around athlete as she played volleyball for three years and was a two-year all-district honoree in volleyball ... Active outside of sports a member of the National Honors Society while also active in her school's theatre and community service.

PERSONAL

Place of Birth: Knoxville, Tenn. ... Parent(s): Shauna McKinney ... Siblings: One brother, Dashaun McKinney, three sisters, Alexondria McKinney, Nana Francis and DaiAunna Dover ... Major: Social Work with a minor in Psychology ... Shooting Hand: Right

	GAM	E-B	Y-G/	AME	ST	ATS
--	-----	-----	------	------------	----	-----

Opponent	Min	FG-A	3PT-A	FT-A	O-D-T	PF	Α	то	BS	ST	PTS
Sacramento St.	12	1-5	0-3	1-2	1-1-2	1	0	1	0	2	3
Gardner-Webb	18	3-9	1-3	0-0	5-2-7	1	0	1	0	0	7
at Montana	15	0-2	0-1	0-0	0-2-2	4	1	0	0	1	0
at Washington St.	12	0-1	0-1	0-0	0-0-0	1	0	0	0	0	0
Morehead St.	20	2-5	0-1	1-2	3-3-6	3	0	2	3	1	5
Marshall	23	2-6	1-1	2-4	2-3-5	2	1	2	1	1	7
at Baylor	15	0-2	0-1	0-0	0-1-1	2	1	0	0	0	0
Tennessee Tech	21	4-5	1-1	0-0	1-4-5	0	1	0	2	0	9
Evansville	15	1-4	0-2	0-0	3-1-4	2	1	2	0	0	2
at FGCU	5	0-2	0-0	0-0	0-0-0	1	0	1	0	0	0
at Miami (Fla.)	4	0-1	0-0	0-0	0-1-1	0	0	1	0	1	0
Louisville	8	1-2	1-1	0-0	0-1-1	4	0	3	0	0	3
California	15	0-3	0-1	0-0	0-0-0	0	0	1	0	1	0
at MTSU	19	2-4	2-4	2-2	0-2-2	2	0	2	0	0	8
Tennessee	16	0-5	0-2	0-0	0-0-0	0	1	3	1	1	0
at TAMU	22	1-4	0-2	0-0	1-4-5	3	0	1	0	2	2
Georgia	20	1-6	1-3	0-0	0-2-2	2	0	2	1	1	3
at Florida	7	0-2	0-1	0-0	1-0-1	0	0	1	0	0	0
at Vanderbilt	26	3-6	1-3	2-2	3-3-6	3	0	2	0	1	9
South Carolina	32	5-12	1-3	1-1	5-2-7	3	1	2	2	1	12
Alabama	35	6-7	0-1	0-0	2-3-5	1	1	2	0	0	12
at Arkansas	27	3-5	0-0	0-0	3-9-12	4	2	3	1	2	6
Auburn	35	3-9	0-2	3-4	4-3-7	1	4	2	1	2	9
LSU	34	4-5	2-3	0-0	1-2-3	5	2	3	1	0	10
at Missouri	27	3-6	0-1	1-1	1-2-3	5	0	1	0	1	7
at Mississippi St.	29	1-3	1-3	0-0	1-4-5	3	1	3	0	0	3
Arkansas	21	3-6	1-2	4-4	4-0-4	0	0	1	0	1	11
at South Carolina	18	0-2	0-1	1-2	1-4-5	4	0	1	1	1	1
at Ole Miss	22	3-7	0-1	3-4	3-3-6	2	2	0	0	0	9
Mississippi St.	29	0-0	0-0	2-2	0-3-3	2	1	2	0	0	2
vs. Alabama	DNP										
vs. Miss. State	DNP										

(Sophomore - 201											
Opponent	Min		3PT-A		0-D-T	PF	Α	то	BS		PTS
Alabama State	24	1-4	1-3	4-4	3-4-7	3	2	3	3	2	7
Southern	24	2-4	0-1	1-2	0-5-5	0	3	1	2	3	5
Virginia	26	1-5	0-2	0-0	6-1-7	3	0	3	0	1	2
Hight Point	24	2-4	1-1	1-4	3-6-9	2	0	1	3	1	6
vs. USF	22	3-7	2-5	2-2	1-1-2	1	0	1	0	0	10
vs. UCLA	35	1-4	0-0	0-0	1-2-3	3	1	2	1	2	2
vs. UNC	28	0-4	0-1	0-0	3-2-5	3	1	1	0	1	0
Morehead St.	16	1-1	0-0	0-0	0-1-1	1	0	1	1	1	2
Rhode Island	22	1-5	0-3	0-0	2-5-7	0	1	2	0	3	2
at Louisville	32	2-8	1-4	0-0	5-3-8	4	0	1	1	0	5
MTSU	27	6-10	1-2	0-1	0-3-3	1	2	0	5	1	13
W. Carolina	17	3-7	0-1	0-0	2-3-5	0	1	2	1	1	6
Murray St.	22	0-3	0-1	1-2	0-4-4	0	3	2	0	3	1
Sacred Heart	23	4-8	0-1	1-2	2-3-5	4	0	2	0	0	9
Vanderbilt	26	4-7	1-2	0-0	0-3-3	2	1	2	0	0	9
at Miss. St.	18	2-2	1-1	0-0	3-1-4	4	0	2	1	1	5
at Tennessee	27	0-4	0-3	0-0	4-1-5	1	2	2	0	1	0
Ole Miss	30	3-10	0-0	0-2	2-6-8	2	1	3	3	0	6
at LSU	30	2-5	1-3	1-2	0-5-5	3	3	1	1	3	6
Missouri	24	1-3	0-2	1-2	2-1-3	4	1	0	1	1	3
at Texas A&M	32	4-8	0-2	1-1	5-2-7	2	1	0	1	0	9
S. Carolina	27	3-5	0-1	0-0	5-5-10	2	0	0	1	0	6
Florida	12	1-4	0-1	0-0	2-2-4	4	1	1	0	2	2
at Auburn	26	1-3	1-1	2-2	2-6-8	4	2	3	0	1	5
at Alabama	25	0-4	0-2	2-2	2-1-3	2	1	2	1	2	2
Arkansas	27	1-9	0-3	0-2	3-3-6	0	1	1	1	1	2
at S. Carolina	23	2-4	1-2	0-0	1-2-3	0	2	0	0	1	5
LSU	27	0-3	0-2	0-0	0-5-5	2	0	1	0	0	0
Texas A&M	29	1-6	0-3	1-2	1-1-2	3	1	0	1	1	3
at Georgia	DNP										
vs. Missouri	DNP										
vs. Princeton	11	0-3	0-0	0-0	0-0-0	1	1	0	0	0	0
at NC State	18	0-3	0-2	0-0	2-3-5	1	2	0	1	0	0
(Junior - 2019-20)											
Opponent	Min	FG-A	3PT-A	FT-A	O-D-T	PF	А	то	BS	ST	PTS
Mount St. Mary's	27	3-6	0-1	0-0	4-3-7	0	1	1	3	0	6
at MTSU	34	1-5	0-2	0-0	1-5-6	2	4	1	4	1	2
Stetson	32	3-8	1-3	3-4	4-6-10	0	4	0	2	0	10
at Virginia	23	2-5	1-3	0-0	1-2-3	2	0	1	0	2	5
Morehead St.	23	3-4	0-0	0-0	1-2-3	1	0	0	4	1	6
Crombling St.	21	3-4	0-0	1.2	2.4.6	1	2	0	4	2	0

(Junior - 2019-20)											
Opponent	Min	FG-A	3PT-A	FT-A	O-D-T	PF	Α	то	BS	ST	PTS
Mount St. Mary's	27	3-6	0-1	0-0	4-3-7	0	1	1	3	0	6
at MTSU	34	1-5	0-2	0-0	1-5-6	2	4	1	4	1	2
Stetson	32	3-8	1-3	3-4	4-6-10	0	4	0	2	0	10
at Virginia	23	2-5	1-2	0-0	1-2-3	2	0	1	0	2	5
Morehead St.	21	3-4	0-0	0-0	1-1-2	1	0	0	4	1	6
Grambling St.	30	4-8	0-2	1-2	2-4-6	1	2	4	4	3	9
Austin Peay	28	5-7	0-2	2-5	1-3-4	2	2	3	0	1	12
Charlotte	23	3-5	1-2	0-0	0-2-2	0	1	2	0	1	7
Samford	26	3-5	1-2	0-0	1-2-3	1	3	2	2	1	7
Winthrop	24	1-5	0-1	2-3	4-1-5	3	1	0	4	3	4
Louisville	34	3-5	3-4	0-0	0-1-1	1	0	0	1	1	9
at Cal	30	1-4	0-2	0-0	0-5-5	1	1	4	0	1	2
at S. Carolina	36	3-5	1-2	0-0	5-1-6	4	1	2	0	0	7
Tennessee	27	3-4	2-2	0-0	3-1-4	4	1	1	1	1	8
at Alabama	DNP										
at Florida	DNP										
Texas A&M	DNP										
at LSU	DNP										
Auburn	29	6-6	1-1	0-0	2-6-8	1	1	3	1	1	13
at Missouri	30	0-4	0-2	1-2	1-5-6	4	1	2	0	0	1
Florida	24	3-5	1-3	1-2	3-1-4	4	1	3	1	1	8
Alabama	33	4-8	1-4	0-2	3-3-6	2	2	1	5	0	9
at Arkansas	31	1-3	1-2	0-0	1-3-4	3	0	0	4	1	3
Miss. State	31	0-1	0-0	0-0	1-1-2	1	4	0	1	0	0
at Ole Miss	23	1-3	1-1	0-0	3-3-6	2	2	0	0	0	3
S. Carolina											
Georgia											
at Vandy											

	EXTRA STATS											
	19-20	Career		19-20	Career							
Scored 10+ Points	3	9	2+ Steals	3	15							
Scored 15+ Points	-	-	Led UK in Scoring	-	-							
Scored 20+ Points	-	-	Led UK in Rebounds	6	21							
Made 3+ 3FG	1	1	Led UK in Assists	1	1							
Double-figure Rebs	1	3	Led UK in Steals	1	7							
Double-doubles	1	1	Led UK in Blocks	13	32							
3+ Assists	4	8										





@deasiamerrill



@deasia_merrill



DEASIA MERRILL #11 • FORWARD • FR • 6-1

VILLA RICA, GA./VILLA RICA HS

GENERAL

A skilled and physical inside player that should provide immediate depth at forward ... Coaching staff loves her versatility and ability to score all over the floor ... Picked Kentucky over Duke, Pittsburgh, Miami (Fla.), NC State, Rutgers, St. John's, Virginia, Ole Miss and Georgia Tech

2019-20 (FRESHMAN)

Will miss the 2019-20 season after sustaining a torn ACL during preseason practice.

HIGH SCHOOL

Is a four-star prospect according to ESPN.com, ProspectsNation.com and All-Star Girls Report ... ESPN.com ranks her as the 66th best player in the 2019 class and the eighth best at the forward position ... ESPN.com evaluated her as a "strong front court prospect that rebounds, handles and passes in transition; offensive game stretches the defense to the arc; hands that can catch and finish plays in traffic; agile stretch-4 performer with deceptive quickness on the perimeter and physical in the paint; rebounds and attacks coast-to-coast in up-tempo game; deep range threat complemented by dribble-drive attack; exploits mismatches" ... Has been a star at Villa Rica High School under Tammy Norred as a three-time Atlanta Journal Constitution First-Team All-State selection while she was honorable mention in 2016 ... Earned Class 5A Player of the Year honors as a senior averaging 25.6 points per game with 15.4 rebounds per game, 6.3 assists per game, 4.2 blocks per game and 5.2 steals per game ... Averaged 16.2 points and 10.5 rebounds per game as a junior adding 3.4 assists and 2.7 steals per game ... Shined her sophomore season with 22.8 points, 10.4 rebounds, 5.8 assists and 1.8 steals per game ... Busted onto the scene with a dominating freshman season, averaging 25.8 points, 13.0 rebounds, 3.1 assists and 1.8 steals per game ... Was named the Georgia AAAAA Regional Player of the Year three times ... Helped guide Villa Rica to the GHSA Girls State Final Four her junior and senior years while the team made state tournament appearances her freshman and sophomore seasons.

PERSONAL

Place of Birth: Carrollton, Ga. ... Parent(s): Cornelius and Veronica Merrill ... Siblings: Dessiah and Ladarius Merrill ... Major: Undeclared/Exploratory Studies in AS ... Shooting Hand: Right

CAREER HIGHS

-
-
-
-
-
-
-
-
-
-
-
-
-
-

SEASON HIGHS							
POINTS:	-						
FGM:							
FGA:	-						
FTM:	-						
FTA:	-						
3FGM:	-						
3FGA:	-						
O-REBOUNDS:	-						
D-REBOUNDS:	-						
TOTAL REBOUNDS:	-						
Assists:	-						
BLOCKS:	-						
STEALS:	-						
MINUTES:	-						

	CAREER STATS															
Year	GP-GS	MIN	FG-FGA	РСТ	3FG-FGA	РСТ	FT-FTA	РСТ	OFF-DEF	TOT-AVG	PF-FO	А	то	BLK	ST	PTS-AVG
2019-20 DNP - Injury																
TOTAL																

GAME-BY-GAME STATS

(Freshman - 2019-20)											
Opponent	Min	FG-A	3PT-A	FT-A	O-D-T	PF	Α	то	BS	ST	PTS
Mount St. Mary's	DNP										
at MTSU	DNP										
Stetson	DNP										
at Virginia	DNP										
Morehead St.	DNP										
Grambling St.	DNP										
Austin Peay	DNP										
Charlotte	DNP										
Samford	DNP										
Winthrop	DNP										
Louisville	DNP										
at Cal	DNP										
at S. Carolina	DNP										
Tennessee	DNP										
at Alabama	DNP										
at Florida	DNP										
Texas A&M	DNP										
at LSU	DNP										
Auburn	DNP										
at Missouri	DNP										
Florida	DNP										
Alabama	DNP										
at Arkansas	DNP										
Miss. State	DNP										
at Ole Miss	DNP										
S. Carolina											
Georgia											
at Vandy											

EXTRA STATS ...

19-20 Career

-

-

-

	19-20	Career	
Scored 10+ Points	-	-	3+ Assists
Scored 15+ Points	-	-	2+ Steals
Scored 20+ Points	-	-	Led UK in Scoring
Scored 25+ Points	-	-	Led UK in Rebounds
Made 3+ 3FG	-	-	Led UK in Assists
Double-figure Rebs	-	-	Led UK in Steals
Double-doubles	-	-	Led UK in Blocks





@aboogie_nohoodi



@RiP_MoneyDart



AMANDA PASCHAL #12 • GUARD • RS-SR • 5-7

BROOKLYN, N.Y./CHIPLEY HS/GULF STATE COLLEGE

GENERAL

Experienced player that won a junior college national championship ... Missed her second year of junior college with an injury ... Athletic guard that can create for herself and her teammates ... Strong finisher in traffic around the rim ... Hardnosed, tough guard that is strong on both ends of the court ... Choose Kentucky over Wichita State ... Graduated in May of 2019.

• SEC Academic Honor Roll (2019)

2019-20 (REDSHIRT SENIOR)

Led Kentucky in points scored for the first time in her career with 16 points at Middle Tennessee, added three assists and two steals...Dished out a career-high eight assists against Morehead State... Recorded a team-high five assists against Austin Peay, leading UK in assists four times this season... Scored 13 points at South Carolina and led UK with three steals... Scored 10 points at Alabama with all 10 points coming in the second quarter, went 4-of-6 FG and 2-of-3 3FG ... Career night against Missouri with 18 points, five rebounds and three assists going 8-of-14 from the field and 1-of-2 from 3.

2018-19 (REDSHIRT JUNIOR)

Played in all 33 of the team's games with six starts averaging 17.8 minutes per game ... Averaged 3.6 points and 2.3 rebounds per game with 45 assists and 26 steals ... Led UK in assists three times and rebounding twice ... Played 18 minutes vs. Southern, posting five points leading Kentucky with three steals ... Played 24 minutes in first game of Paradise Jam vs. USF with five points, three rebounds and career-high five assists, shot 12-of-13 from the line in the three-day span ... Played 20 minutes vs. WCU, scoring 11 points on 4-of-6 shooting, including 3-of-3 from the arc, a career-high 3-point makes ... Came out with a lot of energy vs. Florida, grabbed a career-high nine rebounds, scored six points on two 3s, logged a block, a steal and an assist ... Started vs. Princeton with six points, three rebounds and three assists in the NCAA Tournament.

CAREER HIGHS

POINTS:	18 at Missouri, 1/30/20
FGM:	8 at Missouri, 1/30/20
FGA:	14 at Missouri, 1/30/20
FTM:	5(3x) last at Middle Tennessee, 11/10/19
FTA:	7 vs. Mississippi State, 02/25/18
3FGM:	3 vs. WCU, 12/18/18
<u>3FGA:</u>	4(2x) last at Florida, 1/12/20
O-REBOUNDS:	4(3x) LAST vs. Florida, 01/03/19
D-REBOUNDS:	6(2x) last vs. Florida, 2/2/20
TOTAL REBOUNDS:	9(2x) last vs. Austin Peay, 12/01/19
Assists:	8 vs. Morehead, 11/21/19
BLOCKS:	1(5x) last vs. Louisville, 12/15/19
STEALS:	4 vs. Grambling State, 11/26/19
MINUTES:	36(3x) last vs. Missouri, 03/08/19

SEASON HIGHS

POINTS:	18 at Missouri, 1/30/20
FGM:	8 at Missouri, 1/30/20
FGA:	14 at Missouri, 1/30/20
FTM:	5 at Middle Tennessee, 11/10/19
FTA:	6 at Middle Tennessee, 11/10/19
3FGM:	2 at Alabama, 1/9/20
3FGA:	4 at Florida, 1/12/20
O-REBOUNDS:	3 vs. Austin Peay, 12/01/19
D-REBOUNDS:	6(2x) last vs. Florida, 2/2/20
TOTAL REBOUNDS:	9 vs. Austin Peay, 12/01/19
Assists:	8 vs. Morehead, 11/21/19
BLOCKS:	1(4x) last vs. Louisville, 12/15/19
STEALS:	4 vs. Grambling State, 11/26/19
MINUTES:	34(3x) last vs. Florida, 2/2/20

CAREER STATS

Year	GP-GS	MIN	FG-FGA	РСТ	3FG-FGA	РСТ	FT-FTA	РСТ	OFF-DEF	TOT-AVG	PF-FO	Α	то	BLK	ST	PTS-AVG
2017-18	30-2	501-16.7	53-119	.445	7-23	.304	27-43	.628	29-34	63-2.1	20-0	40	23	0	11	140-4.7
2018-19	33-6	589-17.8	37-123	.301	7-24	.292	38-49	.776	30-45	75-2.3	36-0	45	39	2	26	119-3.6
2019-20	25-14	654-26.2	51-132	.386	11-28	.393	31-41	.756	22-52	74-3.0	47-0	72	31	4	31	144-5.8
TOTAL	88-22	1744-19.8	141-374	.377	25-75	.333	96-133	.722	81-131	212-2.4	103-0	157	93	6	68	403-4.6

2017-18 (REDSHIRT SOPHOMORE)

Played in 30 of the team's 32 games with two starts ... Averaged 4.7 points per game, 2.1 rebounds per game and had 40 assists during the season ... Shot 44.5 percent from the field and 30.4 percent from long range during the year ... Score in double figures five times during the season ... Had three or more assists in four games and two or more steals in three games while leading UK in steals twice ... Made her first career start in the opening game of the SEC Tournament vs. Alabama with six points, three rebounds and two assists ... Provided important minutes on both ends of the court against Washington State, posting eight points with three assists and three rebounds ... Came in clutch off the bench in the win over Florida, adding 12 points, 10 of which were in the second half ... First player off the bench for the Wildcats vs. Ole Miss, adding six points, four assists ... Scored 11 points vs. Mississippi State in the quarterfinals of the SEC Tournament with two assists ... Really started to play good ball the last few weeks of the season with two or more assists in each of her last four games ... Also went 11-of-20 from the field during that stretch, including 3-of-4 from long range with 15 rebounds.

AT GULF COAST STATE COLLEGE

Shined at Gulf Coast State College, where she helped the Commodores to the 2016 National Junior College Athletic Association National Championship, 2016 Panhandle Conference Championship and 2016 Florida College System Activities Association/NJCAA State Championship ... Started all 33 games her first season at GCSC, which went 32-1 overall to achieve one of the best winning percentages in school history ... Averaged 11.2 points per game as a freshman, hitting at a .469 clip from the field and .267 clip from beyond the arc ... Also averaged 3.9 rebounds per game and 2.5 assists per game ... Scored in double-digits 20 times during the season, including a season-best 19 points in three games ... Shined down the stretch for GCSC, scoring in double-digits in five of the team's seven postseason games, adding six or more assists in two games ... Season best in assists came against Pensacola State with seven, while she had a season-best 10 rebounds against Tallahassee ... Injured her knee and missed her sophomore season at GCSC, which also won the 2017 NJCAA National Championship.

HIGH SCHOOL

Strong high school career at Chipley High School in Florida where she was a five-year starter, leading the Tigers to 20 or more wins every season ... Averaged 22.6 points, 8.7 rebounds, 5.2 assists and 4.5 steals per game as a senior ... Also averaged over 20 points per game, seven rebounds per game and five assists per game as a junior ... Helped Chipley advance to two class A state championship games ... Was named Class A All-State First Team her senior year by the Florida Association of High School Coaches ... Was named to her high school honor roll and was very active in community service.

PERSONAL

Place of Birth: Brooklyn, N.Y. ... Parent(s): Stacy Paschal-Bragman and Darwin Bragman ... Siblings: Three sisters, Kendra Paschal, Crystal Bragman and Kayla Bragman ... Major: Psychology ... Shooting Hand: Left

GAME-BY-GAME STATS

(RS-Sophomore - : Opponent	Min		3PT-A	FT-A	O-D-T	PF	Α	то	BS	ST	PTS
Sacramento St.	17	1-2	0-1	3-4	0-0-0	0	2	0	0	0	5
Gardner-Webb	15	2-4	0-1	0-0	1-4-5	1	2	0	0	0	4
at Montana	8	0-2	0-1	0-0	0-1-1	1	1	1	0	0	0
at Washington St.	15	4-7	0-1	0-0	2-1-3	0	3	1	0	0	8
Morehead St.	20	5-8	0-1	1-3	1-1-2	0	2	0	0	0	11
Marshall	11	0-4	0-0	2-2	4-1-5	0	0	1	0	0	2
at Baylor	17	0-2	0-0	0-2	2-1-3	1	3	0	0	0	0
Tennessee Tech	15	1-2	0-0	1-2	1-1-2	1	2	2	0	0	3
Evansville	8	2-3	1-1	0-0	0-2-2	0	0	0	0	0	5
at FGCU	9	1-5	0-1	0-0	0-1-1	0	0	0	0	0	2
at Miami (Fla.)	20	1-3	0-1	2-2	1-1-2	3	1	0	0	1	4
Louisville	4	0-1	0-0	1-2	0-0-0	1	0	0	0	0	1
California	DNP										
at MSU	10	1-2	0-0	0-0	0-2-2	1	0	0	0	0	2
Tennessee	DNP										
at TAMU	3	0-1	0-0	0-0	0-0-0	0	0	1	0	0	0
Georgia	4	0-0	0-0	1-2	0-0-0	0	0	0	0	0	1
at Florida	21	5-8	2-3	0-0	0-0-0	1	1	1	0	2	12
at Vanderbilt	31	1-8	0-2	0-2	2-0-2	1	2	2	0	0	2
South Carolina	4	0-0	0-0	0-0	1-0-1	0	0	0	0	0	0
Alabama	10	1-1	0-0	0-0	1-0-1	0	2	0	0	0	2
at Arkansas	22	5-10	0-1	0-0	1-2-3	2	0	1	0	2	10
Auburn	28	2-4	0-2	1-1	1-2-3	0	2	2	0	1	5
LSU	26	4-6	1-2	1-3	2-2-4	1	4	1	0	1	10
at Missouri	13	1-3	0-1	0-0	1-0-1	0	0	0	0	1	2
at Mississippi St.	24	2-5	0-0	3-3	1-1-2	1	1	2	0	0	7
Arkansas	23	2-6	0-0	0-0	0-4-4	0	1	1	0	0	4
at South Carolina	18	1-2	0-0	0-0	0-0-0	0	1	1	0	1	2
at Ole Miss	21	1-4	0-0	4-4	4-1-5	1	4	1	0	2	6
Mississippi St.	22	3-6	0-0	5-7	2-1-3	1	2	2	0	0	11
vs. Alabama	26	2-4	1-2	1-2	1-2-3	3	2	1	0	0	6
vs. Miss. State	36	5-6	2-2	1-2	1-3-4	0	2	2	0	0	13

Opponent	Min	FG-A	3PT-A	FT-A	O-D-T	PF	Α	TO	BS	ST	PTS
Alabama State	19	2-5	0-1	3-5	3-2-5	1	3	0	0	1	7
Southern	18	1-1	0-0	3-4	0-1-1	1	4	0	0	3	5
Virginia	13	1-2	0-0	0-2	0-1-1	0	1	0	0	0	2
Hight Point	19	1-3	0-0	4-4	1-2-2	1	3	0	0	1	6
vs. USF	24	1-3	0-0	3-3	0-3-3	1	5	0	0	1	5
vs. UCLA	19	0-2	0-0	5-6	1-2-3	1	2	2	0	0	5
vs. UNC	22	0-4	0-0	4-4	0-0-0	0	1	2	0	1	4
Morehead St.	11	1-2	0-0	0-2	3-3-6	0	1	2	0	2	2
Rhode Island	21	1-3	0-0	2-2	2-1-3	1	1	3	0	0	4
at Louisville	17	2-5	0-1	0-0	0-0-0	1	1	0	0	0	4
MTSU	17	0-1	0-0	0-0	3-0-3	1	0	1	0	1	0
W. Carolina	20	4-6	3-3	0-0	2-2-4	0	3	1	0	0	11
Murray St.	19	2-5	0-1	0-0	1-1-2	1	1	0	1	1	4
Sacred Heart	16	0-3	0-0	2-2	0-0-0	1	0	0	0	0	2
Vanderbilt	16	2-4	0-0	0-0	0-0-0	1	0	1	0	0	4
at Miss. St.	19	2-5	0-0	1-2	1-1-2	0	2	2	0	0	5
at Tennessee	30	1-8	0-1	2-3	0-3-3	2	2	2	0	2	4
Ole Miss	20	0-5	0-2	0-0	0-3-3	3	1	1	0	0	0
at LSU	36	1-6	1-2	0-0	3-1-4	2	4	5	0	2	3
Missouri	3	0-0	0-0	0-0	0-0-0	0	0	1	0	0	0
at Texas A&M	2	0-2	0-0	0-0	0-0-0	1	0	1	0	0	0
S. Carolina	5	0-1	0-1	0-0	1-0-1	0	1	1	0	0	0
Florida	27	2-6	2-3	0-0	4-5-9	3	1	0	1	1	6
at Auburn	19	2-3	0-0	0-0	0-1-1	2	0	3	0	0	4
at Alabama	13	0-1	0-0	0-0	0-0-0	2	0	1	0	1	0
Arkansas	9	1-1	0-0	0-0	0-0-0	2	0	0	0	0	2
at S. Carolina	17	0-2	0-0	2-2	0-3-3	2	1	2	0	1	2
LSU	9	0-1	0-0	2-2	0-0-0	0	0	2	0	0	2
Texas A&M	17	2-5	0-1	2-3	1-3-4	0	3	1	0	0	6
at Georgia	22	3-8	1-1	1-1	0-3-3	1	2	2	0	1	8
vs. Missouri	36	2-11	0-4	0-0	1-1-2	4	1	3	0	3	4
vs. Princeton	19	2-5	0-1	2-2	1-2-3	1	0	0	0	3	6
at NC State	15	1-4	0-2	0-0	2-1-3	0	1	0	0	1	2

Opponent	Min	FG-A	3PT-A	FT-A	0-D-T	PF	Α	то	BS	ST	PT:
Mount St. Mary's	25	0-7	0-1	0-0	0-1-1	2	3	0	0	1	(
at MTSU	34	5-8	1-1	5-6	2-4-6	3	3	5	0	2	16
Stetson	24	3-9	0-0	0-0	1-0-1	2	4	1	0	2	6
at Virginia	31	0-5	0-2	0-0	2-3-5	3	2	5	0	0	(
Morehead St.	29	1-6	1-3	0-0	2-5-7	2	8	1	1	0	3
Grambling St.	20	0-1	0-1	0-0	1-0-1	1	1	2	0	4	(
Austin Peay	28	2-8	0-1	3-4	3-6-9	0	6	0	0	1	
Charlotte	21	1-4	0-0	1-2	1-4-5	1	3	5	1	0	3
Samford	21	4-6	0-1	1-2	1-3-4	1	5	1	0	0	9
Winthrop	26	2-5	0-1	0-0	0-3-3	0	5	0	0	2	
Louisville	17	0-2	0-0	0-0	1-1-2	1	2	1	1	1	1
at Cal	19	1-3	0-0	0-0	0-1-1	1	2	1	0	2	
at S. Carolina	30	4-6	1-1	4-4	0-0-0	4	1	1	0	3	1
Tennessee	24	3-6	0-1	2-2	0-1-1	3	2	2	0	1	1
at Alabama	34	4-6	2-3	0-0	0-2-2	2	5	0	0	2	10
at Florida	22	1-7	1-4	3-4	1-1-2	2	0	0	0	2	
Texas A&M	23	1-2	0-0	2-2	2-0-2	0	3	0	0	2	
at LSU	27	1-2	0-0	3-4	0-2-2	4	1	3	0	0	
Auburn	23	2-4	1-1	0-0	0-0-0	0	3	2	0	0	
at Missouri	37	8-14	1-2	1-2	1-4-5	3	3	2	0	0	1
Florida	34	1-2	0-0	2-5	2-6-8	3	2	2	0	3	
Alabama	33	2-8	0-1	2-2	2-1-3	2	0	1	0	2	
at Arkansas	18	1-2	1-1	2-2	0-0-0	3	0	0	0	0	
Miss. State	18	1-4	1-1	0-0	0-1-1	3	0	1	0	0	
at Ole Miss	23	3-5	1-2	0-0	0-3-3	1	6	0	0	1	
S. Carolina											

	EXTRA STATS						
	19-20	Career		19-20	Career		
Scored 10+ Points	4	11	2+ Steals	11	20		
Scored 15+ Points	2	2	Led UK in Scoring	2	2		
Scored 20+ Points	-	-	Led UK in Rebounds	2	6		
Double-figure Rebs	-	-	Led UK in Assists	9	12		
Made 3+ 3FG	-	1	Led UK in Steals	4	7		
Double-doubles	-	-	Led UK in Blocks	2	4		
3+ Assists	13	24					

	_
~	
-	
_	





@Chazzthereal



@Chazzthereal



CHASITY PATTERSON #15 · GUARD · JR · 5-5

HOUSTON, TEXAS/NORTH SHORE HS/TEXAS

GENERAL

The top ranked point guard in the class of 2017 according to ESPN.com and the Big 12 Preseason Freshman of the Year at Texas in 2017-18 ... Elite guard who can score multiple ways and also defend ... Fast and explosive on both ends of the court ... Will sit out the spring and fall semesters of 2019 and be eligible to compete for Kentucky after the fall semester next December ... Joined the team in December 2018 and practiced with the team in the spring of 2019.

2019-20 (JUNIOR)

Saw her first career playing time for the Wildcats at Cal, coming off the bench to play 24 minutes, scoring nine points and leading the team with four steals... Scored 15 points at South Carolina and led UK with two assists and three steals... Scored 20 points at Florida, going 7-of-14 from the field and 3-of-7 from 3, also leading UK with four steals and two assists... Patterson scored 25 points against Florida at home and led UK with four steals... Scored 11 points against Alabama, adding four assists and three rebounds... Scored a career-best 32 points at Arkansas on 11-of-17 FG and 5-of-7 3FG, adding four rebounds... Scored 15 points vs. Mississippi State, going 6-of-11 from the field and 3-of-4 from the line ... Also had 15 points at Ole Miss with a career-best five assists and recorded her first block at Kentucky.

2018-19 (SOPHOMORE)

Played one game at Texas before transferring to Kentucky in January 2019.

AT TEXAS

Spent her freshman season at Texas, helping the Longhorns to the NCAA Tournament Sweet 16 by averaging 2.8 points in 7.6 minutes per game ... Played in one game during the 2018-19 season at Texas, scoring six points in nine minutes going 2-of-4 from the field and 1-of-2 from long range with two rebounds.

CAREER HIGHS

32 at Arkansas, 2/9/20
11 AT ARKANSAS, 2/9/20
19 vs. Florida, 2/2/20
6 vs. Florida, 2/2/20
8 vs. Florida, 2/2/20
5 at Arkansas, 2/9/20
8 vs. Alabama, 2/6/20
3 at Florida, 1/12/20
5 vs. Northwestern State, 12/13/17
5(2x) last at Florida, 1/12/20
4 AT OLE MISS, 2/20/20
1(4x) last at Ole Miss, 2/20/20
4(3x) vs. Florida, 2/2/20
29 vs. Florida, 2/2/20

SEASON HIGHS

32 at Arkansas, 2/9/20
11 at Arkansas, 2/9/20
19 vs. Florida, 2/2/20
6 vs. Florida, 2/2/20
8 vs. Florida, 2/2/20
5 at Arkansas, 2/9/20
8 vs. Alabama, 2/6/20
3 at Florida, 1/12/20
3(3x) last at Arkansas, 2/9/20
5 at Florida, 1/12/20
4 AT OLE MISS, 2/20/20
1 AT OLE MISS, 2/20/20
4(3x) vs. Florida, 2/2/20
29 vs. Florida, 2/2/20

							CARE	ER 9	STATS							
Year	GP-GS	MIN	FG-FGA	РСТ	3FG-FGA	РСТ	FT-FTA	РСТ	OFF-DEF	TOT-AVG	PF-FO	Α	то	BLK	ST	PTS-AVG
*2017-1	8 24-0	182-7.6	25-61	.410	6-27	.222	11-17	.647	2-26	28-1.2	19-0	15	14	3	5	67-2.8
*2018-1	9 1-0	9-9.0	2-4	.500	1-2	.500	1-2	.500	0-2	2-2.0	0-0	1	0	0	1	6-6.0
2019-20	14-0	296-21.1	66-146	.452	19-63	.302	32-39	.821	8-26	34-2.4	30-0	22	24	1	22	183-13.1
TOTAL	39-0	487-12.5	93-211	.441	26-92	.283	44-58	.759	10-54	64-1.6	49-0	38	38	4	28	256-6.6
* at Texa	as															

HIGH SCHOOL

Had an incredible high school career at North Shore High School in Houston where she finished as the school's all-time leading scorer with 3,177 points ... Participated in the 2017 McDonald's All-American Game and won the 3-point shooting contest at the event ... Was ranked as the top point guard and the fourth-best player overall in the 2017 class according to ESPN.com after averaging 28.7 points per game, 6.1 rebounds per game and 4.9 assists per game as a senior ... Her senior season was full of honors as she was named a Naismith Trophy Second-Team All-American, a WBCA Coaches All-American and a semifinalist for the Naismith High School Player of the Year award ... As a junior in 2015-16, Patterson averaged 24.5 points per game, 5.4 steals per game and 4.8 assists per game ... On top of being a Texas Association of Basketball Coaches All-State selection, she was the District 21-6A Most Valuable Player and was tabbed to the all-tournament team of the state tournament ... Led her team to the state semifinals with a 36-2 overall record as a junior. In a game against West Brook her junior season, she recorded a triple-double with 24 points, 12 assists and 11 steals.

PERSONAL

Place of Birth: Houston, Texas ... Parent(s): Greg and Sonya Patterson ... Siblings: Two sisters - Destiny and Makayla; Destiny played volleyball at the University of Houston. ... Major: Media arts and studies ... Shooting Hand: Right

GAME-BY-GAME STATS

(Freshman - 2017-	19)										
Opponent	Min	FG-A	3PT-A	FT-A	O-D-T	PF	А	то	BS	ST	PTS
Stetson	12	0-7	0-3	0-2	1-3-4	3	0	3	1	1	0
McNeese State	15	3-7	0-2	0-0	0-3-3	3	4	0	0	0	6
UTSA	11	5-7	1-1	2-4	0-1-1	0	2	0	0	0	13
vs. LSU	DNP				-	-	_		-		
vs WASHINGTON	11	2-3	0-1	2-2	0-2-2	0	2	0	0	0	6
Louisiana Tech	10	2-2	1-1	0-0	0-1-1	1	2	2	1	1	5
at Georgia	2	0-0	0-0	0-0	0-1-1	0	0	0	0	0	0
at Tennessee	DNP										
Northwestern Stat		2-5	1-4	3-4	0-5-5	2	0	0	1	1	8
Florida State	DNP										
at Oklahoma	2	0-0	0-0	0-0	0-0-0	0	1	0	0	1	0
West Virginia	6	1-4	0-2	1-1	0-0-0	0	0	0	0	0	3
Oklahoma State	DNP										
at Kansas State	4	0-1	0-1	0-0	0-1-1	0	0	2	0	0	0
at TCU	DNP										
Kansas	11	1-5	0-3	0-0	0-1-1	1	0	0	0	0	2
UCONN	DNP					-		-	-	-	
at Texas Tech	16	1-5	0-3	0-0	0-3-3	2	1	2	0	0	2
at Baylor	DNP										
lowa State	DNP										
at Kansas	DNP	0.0	0.0	1.2	0-0-0	1	0		0	0	1
TCU	3	0-0	0-0	1-2	0-0-0	1	0	0	0	0	1
at West Virgina	DNP 4	0-0	0-0	0-0	0-0-0	0	0	0	0	1	0
Kansas State Texas Tech	13	3-4		0-0	0-0-0	1	0	2	0	0	7
		2-2	1-2 0-0	0-0	0-0-0	1	2	2	0	0	4
at Oklahoma State Baylor	4	0-0	0-0	0-0	0-0-0	2	2	0	0	0	
at Iowa State	4	0-0	0-0	0-0	0-0-0	0	0	0	0	0	0
Oklahoma	2	0-0	0-0	0-0	0-0-0	1	0	0	0	0	0
vs Iowa State	6	1-2	1-1	0-0	0-0-0	0	1	0	0	0	3
vs West Virginia	4	0-1	0-1	2-2	0-0-0	0	0	0	0	0	2
Maine	16	2-5	1-1	0-0	1-4-5	1	0	1	0	0	5
Arizona State	2	0-0	0-0	0-0	0-0-0	0	0	0	0	0	0
vs UCLA	0	0-0	0-0	0-0	0-0-0	0	0	0	0	0	0
						-	-	-	-	-	-
(Sophomore- 2018	8-19)										
Opponent	Min	FG-A	3PT-A	FT-A	O-D-T	PF	Α	то	BS	ST	PTS
Duquesne	9	2-4	1-2	1-2	0-2-2	0	1	0	0	1	6
(Junior - 2019-20)											
Opponent											
	Min	FG-A	3PT-A	FT-A	O-D-T	PF	A	то	BS	ST	PTS
Mount St. Mary's	Min DNP	FG-A	3PT-A	FT-A	O-D-T	PF	A	то	BS	ST	PTS
at MTSU	DNP DNP	FG-A	3PT-A	FT-A	O-D-T	PF	A	то	BS	ST	PTS
	DNP DNP DNP	FG-A	3PT-A	FT-A	O-D-T	PF	A	то	BS	ST	PTS
at MTSU Stetson at Virginia	DNP DNP DNP DNP	FG-A	3PT-A	FT-A	O-D-T	PF	A	то	BS	ST	PTS
at MTSU Stetson at Virginia Morehead St.	DNP DNP DNP DNP DNP	FG-A	3PT-A	FT-A	O-D-T	PF	A	то	BS	ST	PTS
at MTSU Stetson at Virginia Morehead St. Grambling St.	DNP DNP DNP DNP DNP DNP	FG-A	3PT-A	FT-A	O-D-T	PF	A	то	BS	ST	
at MTSU Stetson at Virginia Morehead St. Grambling St. Austin Peay	DNP DNP DNP DNP DNP DNP DNP	FG-A	3PT-A	FT-A	O-D-T	PF	A	то	BS	ST	<u>PTS</u>
at MTSU Stetson at Virginia Morehead St. Grambling St. Austin Peay Charlotte	DNP DNP DNP DNP DNP DNP DNP DNP	FG-A	3PT-A	FT-A	O-D-T	PF	_A	то	BS	ST	PTS
at MTSU Stetson at Virginia Morehead St. Grambling St. Austin Peay Charlotte Samford	DNP DNP DNP DNP DNP DNP DNP DNP DNP	FG-A	3PT-A	FT-A	0-D-T	PF	A	то	BS	ST	PTS
at MTSU Stetson at Virginia Morehead St. Grambling St. Austin Peay Charlotte Samford Winthrop	DNP DNP DNP DNP DNP DNP DNP DNP DNP DNP	FG-A	3PT-A	FT-A	O-D-T	PF	A	то	BS	ST	PTS
at MTSU Stetson at Virginia Morehead St. Grambling St. Austin Peay Charlotte Samford Winthrop Louisville	DNP DNP DNP DNP DNP DNP DNP DNP DNP DNP										
at MTSU Stetson at Virginia Morehead St. Grambling St. Austin Peay Charlotte Samford Winthrop Louisville at Cal	DNP DNP DNP DNP DNP DNP DNP DNP DNP DNP	3-11	1-5	2-2	1-3-4	PF	0	3	0	4	
at MTSU Stetson at Virginia Morehead St. Grambling St. Austin Peay Charlotte Samford Winthrop Louisville	DNP DNP DNP DNP DNP DNP DNP DNP DNP DNP	3-11 5-12	<u>1-5</u> 1-5	2-2 4-4	<u>1-3-4</u> 0-1-1		02				9 15
at MTSU Stetson at Virginia Morehead St. Grambling St. Austin Peay Charlotte Samford Winthrop Louisville at Cal at Carolina Tennessee	DNP DNP DNP DNP DNP DNP DNP DNP DNP 24 25 9	3-11 5-12 1-3	1-5 1-5 1-2	2-2 4-4 0-0	1-3-4 0-1-1 0-1-1	2 1 1	0 2 0	3 1 1	0 0 0	431	9 15 3
at MTSU Stetson at Virginia Morehead St. Grambling St. Austin Peay Charlotte Samford Winthrop Louisville at Cal at Cal Tennessee at Alabama	DNP DNP DNP DNP DNP DNP DNP DNP DNP 24 25 9 6	3-11 5-12 1-3 2-3	1-5 1-5 1-2 2-2	2-2 4-4 0-0 0-0	1-3-4 0-1-1 0-1-1 1-1-2	2 1 1 4	0 2 0 0	3 1 1 0	0 0 0 0 0 0	4 3 1 0	9 15 3 6
at MTSU Stetson di Virginia Morehead St. Grambling St. Austin Peay Charlotte Samford Winthrop Louisville at Cal at S. Carolina Tennessee at Alabama at Florida	DNP DNP DNP DNP DNP DNP DNP DNP DNP 24 25 9 6 28	3-11 5-12 1-3 2-3 7-14	1-5 1-5 1-2 2-2 3-7	2-2 4-4 0-0 0-0 3-4	1-3-4 0-1-1 0-1-1 1-1-2 3-2-5	2 1 1 4 1	0 2 0 0 2	3 1 1 0 0	0 0 0 0 0 0 0 0 0	4 3 1 0 4	9 15 3 6 20
at MTSU Stetson at Virginia Worehead St. Grambling St. Austin Peay Charlotte Samford Winthrop Louisville at Cal at S. Carolina Tennessee at Alabama at Florida Texas A&M	DNP DNP DNP DNP DNP DNP DNP DNP DNP 24 25 9 6 6 28 20	3-11 5-12 1-3 2-3 7-14 3-8	1-5 1-5 1-2 2-2 3-7 1-4	2-2 4-4 0-0 0-0 3-4 2-2	1-3-4 0-1-1 0-1-1 1-1-2 3-2-5 0-2-2	2 1 1 4 1 0	0 2 0 0 2 1	3 1 1 0 0 3	0 0 0 0 0 0	4 3 1 0 4 0	9 15 3 6 20 9
at MTSU Stetson at Virginia Morehead St. Grambling St. Austin Peay Charlotte Samford Winthrop Louisville at Cal at S. Carolina Tennessee at Alabama at Florida Texas A&M at LSU	DNP DNP DNP DNP DNP DNP DNP DNP 24 25 9 6 28 20 26	3-11 5-12 1-3 2-3 7-14 3-8 1-6	1-5 1-5 1-2 2-2 3-7 1-4 0-2	2-2 4-4 0-0 0-0 3-4 2-2 2-4	1-3-4 0-1-1 0-1-1 1-1-2 3-2-5 0-2-2 0-2-2	2 1 1 4 1 0 3	0 2 0 0 2 1 2	3 1 1 0 0 3 2	0 0 0 0 0 0 0 0	4 3 1 0 4 0 2	9 15 3 6 20 9 4
at MTSU Stetson at Virginia Morehead St. Grambling St. Austin Peay Charlotte Samford Winthrop Louisville at Cal at S. Carolina Tennessee at Alabama at Florida Texas A&M at LSU Auburn	DNP DNP DNP DNP DNP DNP DNP DNP DNP 24 25 9 6 28 20 26 28 20 26 15	3-11 5-12 1-3 2-3 7-14 3-8 1-6 3-7	1-5 1-5 1-2 2-2 3-7 1-4 0-2 1-4	2-2 4-4 0-0 0-0 3-4 2-2 2-4 0-0	1-3-4 0-1-1 0-1-1 1-1-2 3-2-5 0-2-2 0-2-2 0-2-2	2 1 1 4 1 0 3 2	0 2 0 0 2 1 2 1 2	3 1 1 0 0 3 2 4	0 0 0 0 0 0 0 0 0 0	4 3 1 0 4 0 2 2	9 15 3 6 20 9 4 7
at MTSU Stetson at Virginia Morehead St. Grambling St. Austin Peay Charlotte Samford Winthrop Louisville at Cal at S. Carolina Tennessee at Alabama at Florida Texas A&M at LSU Auburn at MIssouri	DNP DNP DNP DNP DNP DNP DNP DNP DNP DNP	3-11 5-12 1-3 2-3 7-14 3-8 1-6 3-7 5-9	1-5 1-5 1-2 2-2 3-7 1-4 0-2 1-4 0-2	2-2 4-4 0-0 3-4 2-2 2-4 0-0 2-2	1-3-4 0-1-1 0-1-1 1-1-2 3-2-5 0-2-2 0-2-2 0-2-2 0-2-2 0-2-2	2 1 1 4 1 0 3 2 4	0 2 0 0 2 1 2 1 1	3 1 1 0 0 3 2 4 2	0 0 0 0 0 0 0 0 0 0 0 0	4 3 1 0 4 0 2 2 1	9 15 3 6 20 9 4 7 12
at MTSU Stetson at Virginia Morehead St. Grambling St. Austin Peay Charlotte Samford Winthrop Louisville at Cal at S. Carolina Tennessee at Alabama at Florida Texas A&M at ISU Auburn at Missouri Florida	DNP DNP DNP DNP DNP DNP DNP DNP DNP DNP	3-11 5-12 1-3 2-3 7-14 3-8 3-8 1-6 3-7 5-9 9-19	1-5 1-5 1-2 2-2 3-7 1-4 0-2 1-4 0-2 1-7	2-2 4-4 0-0 3-4 2-2 2-4 0-0 2-2 6-8	1-3-4 0-1-1 0-1-1 1-1-2 3-2-5 0-2-2 0-2-2 0-2-2 0-2-2 0-0-0	2 1 1 4 1 0 3 2 4 4	0 2 0 0 2 1 2 1 1 2 1	3 1 1 0 0 3 2 4 4 2 3	0 0 0 0 0 0 0 0 0 0 0 0 0 0	4 3 1 0 4 0 2 2 1 1 4	9 15 3 6 20 9 9 4 7 12 25
at MTSU Stetson at Virginia Morehead St. Grambling St. Austin Peay Charlotte Samford Winthrop Louisville at Cal at Cal at S. Carolina Tennessee at Alabama at Florida Texas A&M at SLU Auburn at Missouri Florida Alabama	DNP DNP DNP DNP DNP DNP DNP DNP DNP DNP	3-11 3-5-12 1-3 2-3 7-14 3-8 1-6 3-7 5-9 9-19 5-13	1-5 1-5 1-2 2-2 3-7 1-4 0-2 1-4 0-2 1-7 1-8	2-2 4-4 0-0 3-4 2-2 2-4 0-0 2-2 6-8 0-0	1-3-4 0-1-1 0-1-1 1-1-2 3-2-5 0-2-2 0-2-2 0-2-2 0-2-2 0-2-2 0-2-2 0-0-0 0-0-3-3	2 1 1 4 1 0 3 2 4 4 4 1	0 2 0 0 2 1 1 2 1 1 2 1 1 2 4	3 1 1 0 0 3 2 4 4 2 3 1	0 0 0 0 0 0 0 0 0 0 0 0 0 0 0 0	4 3 1 0 4 0 2 2 1 1 4 0	9 15 3 6 20 9 4 4 7 12 25 11
at MTSU Stetson at Virginia Morehead St. Grambling St. Austin Peay Charlotte Samford Winthrop Louisville at Cal at S. Carolina Tennessee at Alabama at Florida Texas A&M at LSU Auburn El Missouri Florida Horida Horida Terida Alabama at Arkansas	DNP DNP DNP DNP DNP DNP DNP DNP DNP DNP	3-11 5-12 1-3 2-3 7-14 3-8 1-6 3-7 5-9 9-19 9-19 5-13 11-18	1-5 1-5 1-2 2-2 3-7 1-4 0-2 1-4 0-2 1-4 0-2 1-7 1-8 5-7	2-2 4-4 0-0 3-4 2-2 2-4 0-0 2-2 2-6 -8 0-0 5-5	1-3-4 0-1-1 0-1-1 1-1-2 3-2-5 0-2-2 0-2-2 0-2-2 0-2-2 0-2-2 0-2-2 0-2-3 1-3-4	2 1 1 4 1 0 3 2 4 4 4 1 4	0 2 0 0 2 1 2 1 1 2 1 1 2 4 1	3 1 1 0 0 3 2 4 2 3 1 1	0 0 0 0 0 0 0 0 0 0 0 0 0 0 0 0 0	4 3 1 0 4 0 2 2 1 4 0 1	9 15 3 6 20 9 4 7 12 25 11 32
at MTSU Stetson at Virginia Morehead St. Grambling St. Austin Peay Charlotte Samford Winthrop Louisville at Cal at S. Carolina Tennessee at Alabama at Florida Texas A&M at ISU Auburn at Missouri Florida Alabama at Arkansas Miss. State	DNP DNP DNP DNP DNP DNP DNP DNP DNP 24 25 9 6 6 28 20 26 15 20 26 15 20 22 4 26	3-11 5-12 1-3 2-3 7-14 3-8 1-6 3-7 5-9 9-19 5-13 11-18 6-11	1-5 1-5 1-2 2-2 3-7 1-4 0-2 1-4 0-2 1-7 1-7 1-8 5-7 0-2	2-2 4-4 0-0 3-4 2-2 2-4 0-0 2-2 6-8 0-0 5-5 3-4	1-3-4 0-1-1 1-1-2 3-2-5 0-2-2 0-2-2 0-2-2 0-2-2 0-2-2 0-2-2 0-2-2 0-3-3 1-3-4 1-2-3	2 1 1 4 1 0 3 2 4 4 4 1 4 1 4 1	0 2 0 0 2 1 1 2 1 1 2 4 1 1 1	3 1 1 0 0 3 2 4 2 3 1 1 1 2	0 0 0 0 0 0 0 0 0 0 0 0 0 0 0 0 0 0 0	4 3 1 0 4 0 2 2 1 4 0 1 0	9 15 3 6 20 9 4 4 7 12 25 11 32 15
at MTSU Stetson at Virginia Morehead St. Grambling St. Austin Peay Charlotte Samford Winthrop Louisville at Cal at S. Carolina Tennessee at Alabama at Florida Texas A&M at LSU Auburn at Akbama at Arkansas Miss. State at Ole Miss	DNP DNP DNP DNP DNP DNP DNP DNP DNP DNP	3-11 5-12 1-3 2-3 7-14 3-8 1-6 3-7 5-9 9-19 9-19 5-13 11-18	1-5 1-5 1-2 2-2 3-7 1-4 0-2 1-4 0-2 1-4 0-2 1-7 1-8 5-7	2-2 4-4 0-0 3-4 2-2 2-4 0-0 2-2 2-6 -8 0-0 5-5	1-3-4 0-1-1 0-1-1 1-1-2 3-2-5 0-2-2 0-2-2 0-2-2 0-2-2 0-2-2 0-2-2 0-2-3 1-3-4	2 1 1 4 1 0 3 2 4 4 4 1 4	0 2 0 0 2 1 2 1 1 2 1 1 2 4 1	3 1 1 0 0 3 2 4 2 3 1 1	0 0 0 0 0 0 0 0 0 0 0 0 0 0 0 0 0	4 3 1 0 4 0 2 2 1 4 0 1	9 15 3 6 20 9 4 7 12 25 11 32
at MTSU Stetson at Virginia Morehead St. Grambling St. Austin Peay Charlotte Samford Winthrop Louisville at Cal at S. Carolina Tennessee at Alabama at Florida Texas A&M at ISU Auburn at Missouri Florida Alabama at Arkansas Miss. State	DNP DNP DNP DNP DNP DNP DNP DNP DNP 24 25 9 6 6 28 20 26 15 20 26 15 20 22 4 26	3-11 5-12 1-3 2-3 7-14 3-8 1-6 3-7 5-9 9-19 5-13 11-18 6-11	1-5 1-5 1-2 2-2 3-7 1-4 0-2 1-4 0-2 1-7 1-7 1-8 5-7 0-2	2-2 4-4 0-0 3-4 2-2 2-4 0-0 2-2 6-8 0-0 5-5 3-4	1-3-4 0-1-1 1-1-2 3-2-5 0-2-2 0-2-2 0-2-2 0-2-2 0-2-2 0-2-2 0-2-2 0-3-3 1-3-4 1-2-3	2 1 1 4 1 0 3 2 4 4 4 1 4 1 4 1	0 2 0 0 2 1 1 2 1 1 2 4 1 1 1	3 1 1 0 0 3 2 4 2 3 1 1 1 2	0 0 0 0 0 0 0 0 0 0 0 0 0 0 0 0 0 0 0	4 3 1 0 4 0 2 2 1 4 0 1 0	9 15 3 6 20 9 4 4 7 12 25 11 32 15

Georgia at Vandy

EXTRA STATS ...

	19-20	Career	19-20	Career
Scored 10+ Points	8	9	3+ Assists	2
Scored 15+ Points	6	6	2+ Steals	6
Scored 20+ Points	3	3	Led UK in Scoring	2
Scored 25+ Points	2	2	Led UK in Rebounds	1
Scored 30+ Points	1	1	Led UK in Assists	4
Double-figure Rebs	-	-	Led UK in Steals	4
Made 3+ 3FG	2	2	Led UK in Blocks	1
Double-doubles	-	-		





@kyr.23



@kameron_roach



KAMERON ROACH #23 · GUARD · JR · 5-6

HOPKINS, S.C./LOWER RICHLAND HS

GENERAL

Physical guard that has great court vision and a skilled passer ... Missed her senior year of high school with an injury, but performed well during summer conditioning and workouts ... Tore her Achilles towards the end of 2018-19 ... Choose Kentucky over Clemson, UNC Charlotte, Furman and South Carolina.

• SEC Academic Honor Roll (2018, 2019)

2019-20 (JUNIOR)

Still recovering from an injury sustained at the end of 2019, but slowly getting back to full speed.

2018-19 (SOPHOMORE)

Played in 13 games averaging 4.2 minutes per game ... Saw six minutes in the season opener vs. Alabama State with three steals, four rebounds and reported her first 3 in a game ... Played five minutes vs. Southern, recorded two points on her only attempt and added a rebound ... Recorded seven minutes vs. High Point, tallied one rebound, one assist and one steal ... Saw eight minutes vs. Morehead State and charted three rebounds ... Played seven minutes vs. WCU, scored two points, charted one rebound and an assist.

2017-18 (FRESHMAN)

Played in 15 games during the season averaging 7.3 minutes per game ... Saw a season-high 16 minutes against Sacramento State with three assists, one steal and six points going 4-of-4 from the charity stripe ... Had four points on 2-of-2 shooting and added two defensive boards in nine minutes vs. Gardner-Webb. ... Also had four points against Evansville and Miami (Fla.).

HIGH SCHOOL

A four-year letterwinner and two-year starter for Lower Richland High School under head coach Deborah Wardlaw, helping the Diamond Hornets to a 26-0 record in 2012-13 and a regional and state championship ... Averaged over 10 points with 2.2 rebounds, 2.9 assists, and 2.9 steals per game as a junior, helping the team to the state playoffs where she scored 16 points in the

CAREER HIGHS

POINTS:	6 vs. Sacramento St., 11/10/17
FGM:	2(3x) last at Miami, 12/10/17
FGA:	6(2x) last vs. Alabama St., 11/07/18
FTM:	4 vs. Sacramento St., 11/10/17
FTA:	4 vs. Sacramento St., 11/10/17
3FGM:	1 vs. Alabama St., 11/07/18
<u>3FGA:</u>	2(2x) last vs. Alabama St., 11/07/18
O-REBOUNDS:	2 vs. Alabama St., 11/07/18
D-REBOUNDS:	2(3x) last vs. Alabama St., 11/07/18
TOTAL REBOUNDS:	4 vs. Alabama St., 11/07/18
Assists:	3 vs. Sacramento St., 11/10/17
BLOCKS:	1 vs. Sacramento St., 11/10/17
Steals:	3 vs. Alabama St., 11/07/18
Minutes:	16 vs. Sacramento St., 11/10/17

SEASON HIGHSPOINTS:-FGM:-FGA:-FTM:-FTA:-3FGM:-3FGA:-O-REBOUNDS:-D-REBOUNDS:-TOTAL REBOUNDS:-ASSISTS:-BLOCKS:-STEALS:-MINUTES:-

	CAREER STATS															
Year	GP-GS	MIN	FG-FGA	РСТ	3FG-FGA	РСТ	FT-FTA	РСТ	OFF-DEF	TOT-AVG	PF-FO	Α	то	BLK	ST	PTS-AVG
2017-18	15-0	109-7.3	10-26	.385	0-4	.000	4-4	1.000	1-6	7-0.5	13-0	4	15	1	3	24-1.6
2018-19	13-0	54-4.2	4-19	.211	1-2	.500	1-2	.500	5-5	10-0.8	8-0	5	7	0	5	10-0.8
2019-20	0-0	0-0	0-0	.000	0-0	.000	0-0	.000	0-0	0-0	0-0	0	0	0	0	0-0
TOTAL	28-0	163-5.8	14-45	.311	1-6	.167	5-6	.833	6-11	17-0.6	21-0	9	22	1	8	34-1.2

team's first-round win ... Had 11.5 points, 2.2 rebounds, 3.7 assists and 2.1 steals per game as a sophomore, earning South Carolina Basketball Coaches Association All-State and All-Region honors ... Strong shooter that hit 41 percent from the field as a sophomore and 45 percent from the field as a junior ... Also played for Lower Richland's varsity team as a freshman and eighth grader, averaging 6.4 points, 2.5 steals and 2.3 assists per game as a freshman and 4.3 points, 1.6 steals and 1.6 assists per game as an eighth grader ... Named a 2017 McDonald's All-America nominee ... Was a four-star prospect according to ProspectsNation.com and three-star guard by ESPN.com ... Tabbed as the 87th best prospect overall and 22nd best guard in the class by ProspectsNation.com and the 23rd best guard by ESPN.com ... Played on the AAU circuit for Arne Morris and the Carolina Flames ... Participated in 2016 USA Basketball Women's U17 World Championship Team Trials ... Also played tennis and ran track in high school ... Very active outside of sports as a member of the student council, Fellowship of Christian Athletes, National Honor Society, National Technical Honor Society and Future Business Leaders of America ... Was tabbed a high school scholar and Urban League academic honoree ... Won her high school poetry contest in honor of Black History Month.

PERSONAL

Place of Birth: Hopkins, S.C. ... Parent(s): Kendrick Roach, Sr. and Yolande Roach ... Siblings: One brother, Kendrick Roach, Jr. ... Major: Kinesiology and Health Promotion ... Shooting Hand: Right ... Father, Kendrick, ran track at Clemson and brother, Kendrick, Jr., played football at Charleston Southern.

GAME-BY-GAME STATS

	_										
(Freshman - 2017-	-18)										
Opponent	Min	FG-A	3PT-A		0-D-T	PF	A	TO	BS		PTS
Sacramento St. Gardner-Webb	16 9	1-5 2-2	0-0	4-4 0-0	1-1-2 0-2-2	0	3	2	1	1	6
at Montana	4	0-0	0-0	0-0	0-0-0	1	0	0	0	0	0
at Washington St.	DNP										
Morehead St. Marshall	14	1-3	0-0	0-0	0-0-0	2	0	1	0	0	2
at Baylor	6 DNP	0-0	0-0	0-0	0-1-1	0	1	0	0	0	0
Tennessee Tech	14	1-6	0-2	0-0	0-2-2	3	0	1	0	1	2
Evansville	11	2-3	0-0	0-0	0-0-0	2	0	0	0	1	4
at FGCU at Miami (Fla.)	DNP 15	2-4	0-1	0-0	0-0-0	0	0	4	0	0	4
Louisville	DNP	2-4	0-1	0-0	0-0-0	0	0	4	0	0	
California	8	0-1	0-0	0-0	0-0-0	1	0	0	0	0	0
at MTSU	1 DNP	0-0	0-0	0-0	0-0-0	1	0	0	0	0	0
Tennessee at TAMU	DNP										_
Georgia	DNP										_
at Florida	DNP										
at Vanderbilt South Carolina	4 DNP	1-1	0-0	0-0	0-0-0	0	0	2	0	0	2
Alabama	2	0-0	0-0	0-0	0-0-0	0	0	0	0	0	0
at Arkansas	DNP			00	000	-	-		-		
Auburn	2	0-0	0-0	0-0	0-0-0	1	0	1	0	0	0
LSU	DNP										
at Missouri at Mississippi St.	DNP DNP										_
Arkansas	2	0-0	0-0	0-0	0-0-0	1	0	0	0	0	0
at South Carolina	DNP										
at Ole Miss	DNP 1	0.0	0.0	0.0	0.0.0	~	0	1	~		
Mississippi St. vs. Alabama	1 DNP	0-0	0-0	0-0	0-0-0	0	0	1	0	0	0
vs. Miss. State	DNP										
(Sophomore - 201 Opponent	.8-19) Min	FG. A	зрт л	FT-A	0-D T	PF	А	то	BS	ST	ртс
Alabama State	<u>Min</u> 6	FG-A 1-6	3PT-A 1-2	1-2	0-D-T 2-2-4	1	A 1	10	0	3	<u>PTS</u> 4
Southern	5	1-1	0-0	0-0	0-1-1	0	0	0	0	0	2
Virginia	DNP										
Hight Point vs. USF	7	0-1	0-0	0-0	0-1-1	3	1	0	0	1	0
vs. UCLA	DNP	0-0	0-0	0-0	0-0-0	0	0	0	0	0	0
vs. UNC	DNP										_
Morehead St.	8	0-3	0-0	0-0	1-0-1	1	0	3	0	0	0
Rhode Island	3	0-1	0-0	0-0	1-0-1	0	0	0	0	0	0
at Louisville MTSU	DNP 1	0-0	0-0	0-0	0-0-0	1	0	0	0	0	0
W. Carolina	7	1-3	0-0	0-0	0-1-1	1	1	1	0	0	2
Murray St.	4	0-1	0-0	0-0	0-0-0	0	0	1	0	1	0
Sacred Heart	2	0-0	0-0	0-0	0-0-0	0	0	0	0	0	0
Vanderbilt at Miss. St.	2 DNP	0-1	0-0	0-0	1-0-1	0	0	1	0	0	0
at Tennessee	DNP										_
Ole Miss	5	0-1	0-0	0-0	0-0-0	0	2	0	0	0	0
at LSU Missouri	2 DNP	1-1	0-0	0-0	0-0-0	1	0	0	0	0	2
at Texas A&M	DNP										_
S. Carolina	DNP										_
Florida	DNP										
at Auburn	DNP					_					_
at Alabama Arkansas	DNP					_					_
at Alabama											
at Alabama Arkansas at S. Carolina LSU	DNP DNP DNP DNP										_
at Alabama Arkansas at S. Carolina LSU Texas A&M	DNP DNP DNP DNP DNP										
at Alabama Arkansas at S. Carolina LSU Texas A&M at Georgia	DNP DNP DNP DNP DNP DNP										
at Alabama Arkansas at S. Carolina LSU Texas A&M at Georgia vs. Missouri vs. Princeton	DNP DNP DNP DNP DNP DNP DNP DNP										
at Alabama Arkansas at S. Carolina LSU Texas A&M at Georgia vs. Missouri	DNP DNP DNP DNP DNP DNP DNP										
at Alabama Arkansas at S. Carolina LSU Texas A&M at Georgia vs. Missouri vs. Princeton at NC State	DNP DNP DNP DNP DNP DNP DNP DNP										
at Alabama Arkansas at S. Carolina LSU Texas A&M at Georgia vs. Missouri vs. Princeton	DNP DNP DNP DNP DNP DNP DNP DNP	FG-A	3PT-A	FT-A	0-D-T	PF	A	то	BS	ST	PTS
at Alabama Arkansas at S. Carolina LSU Texas A&M at Georgia vs. Missouri vs. Princeton at NC State (Junior - 2019-20) Opponent Mount St. Mary's	DNP DNP DNP DNP DNP DNP DNP DNP DNP DNP	FG-A	3PT-A	FT-A	O-D-T	PF	A	то	BS	ST	PTS
at Alabama Arkansas at S. Carolina LSU Texas A&M at Georgia vs. Missouri vs. Princeton at NC State (Junior - 2019-20) Opponent Mount St. Mary's at MTSU	DNP DNP DNP DNP DNP DNP DNP DNP DNP DNP	FG-A	3PT-A	FT-A	O-D-T	PF	A	то	BS	ST	PTS
at Alabama Arkansas at S. Carolina LSU Texas A&M at Georgia vs. Missouri vs. Princeton at NC State (Junior - 2019-20) Opponent Mount St. Mary's at MTSU Stetson	DNP DNP DNP DNP DNP DNP DNP DNP DNP DNP	FG-A	3PT-A	FT-A	O-D-T	PF	A	то	BS	ST	PTS
at Alabama Arkansas at S. Carolina LSU Texas A&M at Georgia vs. Missouri vs. Princeton at NC State (Junior - 2019-20) Opponent Mount St. Mary's at MTSU	DNP DNP DNP DNP DNP DNP DNP DNP DNP DNP	FG-A	3PT-A	FT-A	O-D-T	PF	A	то	BS	ST	PTS
at Alabama Arkansas at S. Carolina LSU Texas A&M at Georgia vs. Missouri vs. Princeton at NC State (Junior - 2019-20) Opponent Mount St. Mary's at MTSU Stetson at Virginia Morehead St. Grambling St.	DNP DNP DNP DNP DNP DNP DNP DNP DNP DNP	FG-A	3PT-A	FT-A	O-D-T	PF		то	BS	ST	PTS
at Alabama Arkansas at S. Carolina LSU Texas A&M at Georgia vs. Missouri vs. Princeton at NC State (Junior - 2019-20) Opponent Mount St. Mary's at MTSU Stetson at Virginia Morehead St. Grambling St. Austin Peay	DNP DNP DNP DNP DNP DNP DNP DNP DNP DNP	FG-A	3PT-A	FT-A	O-D-T	PF			BS	ST	PTS
at Alabama Arkansas at S. Carolina LSU Texas A&M at Georgia vs. Missouri vs. Princeton at NC State (Junior - 2019-20) Opponent Mount St. Mary's at MTSU Stetson at Virginia Morehead St. Grambling St. Austin Peay Charlotte	DNP DNP DNP DNP DNP DNP DNP DNP DNP DNP	FG-A	3PT-A	FT-A	O-D-T	PF		TO	BS	ST	PTS
at Alabama Arkansas at S. Carolina LSU Texas A&M at Georgia vs. Missouri vs. Princeton at NC State (Junior - 2019-20) Opponent Mount St. Mary's at MTSU Stetson at Virginia Morehead St. Grambling St. Austin Peay	DNP DNP DNP DNP DNP DNP DNP DNP DNP DNP	FG-A	3PT-A	FT-A	O-D-T	PF			BS	ST	PTS
at Alabama Arkansas at S. Carolina LSU Texas A&M at Georgia vs. Missouri vs. Princeton at NC State (Junior - 2019-20) Opponent Mount St. Mary's at MTSU Stetson at Virginia Morehead St. Grambling St. Austin Peay Charlotte Samford Winthrop Louisville	DNP DNP DNP DNP DNP DNP DNP DNP DNP DNP	FG-A	3PT-A	FT-A	O-D-T	PF			BS	ST	PTS
at Alabama Arkansas at S. Carolina LSU Texas A&M at Georgia vs. Missouri vs. Princeton at NC State (Junior - 2019-20) Opponent Mount St. Mary's at MTSU Stetson at Virginia Morehead St. Grambling St. Austin Peay Austin Peay Austin Peay Austin Peay Austin Peay Austin Peay Charlotte	DNP DNP DNP DNP DNP DNP DNP DNP DNP DNP	FG-A	3PT-A	FT-A	O-D-T	PF	A	TO	BS	ST	PTS
at Alabama Arkansas at S. Carolina LSU Texas A&M at Georgia vs. Missouri vs. Princeton at NC State (Junior - 2019-20) Opponent Mount St. Mary's at MTSU Stetson at Virginia Morehead St. Grambling St. Austin Peay Charlotte Samford Winthrop Louisville	DNP DNP DNP DNP DNP DNP DNP DNP DNP DNP	FG-A	3PT-A	FT-A	0-D-T	PF	A	TO	BS	ST	PTS
at Alabama Arkansas at S. Carolina LSU Texas A&M at Georgia vs. Missouri vs. Princeton at NC State (Junior - 2019-20) Opponent Mount St. Mary's at MTSU Stetson at Virginia Morehead St. Grambling St. Austin Peay Charlotte Samford Winthrop Louisville at S. Carolina	DNP DNP DNP DNP DNP DNP DNP DNP DNP DNP	FG-A	3PT-A	FT-A	0-D-T	PF	A	TO	BS	ST	PTS
at Alabama Arkansas at S. Carolina LSU Texas A&M at Georgia vs. Missouri vs. Princeton at NC State (Junior - 2019-20) Opponent Mount St. Mary's at MTSU Stetson at Virginia Morehead St. Grambling St. Austin Peay Charlotte Samford Winthrop Louisville at S. Carolina Tennessee at Alabama at Florida	DNP DNP DNP DNP DNP DNP DNP DNP DNP DNP	FG-A	3PT-A	FT-A	0-D-T	PF	A	TO	BS	ST	PTS
at Alabama Arkansas at S. Carolina LSU Texas A&M at Georgia vs. Missouri vs. Princeton at NC State (Junior - 2019-20) Opponent Mount St. Mary's at MTSU Stetson at WTSU Stetson at WTSU Stetson at WTSU Stetson at WTSU Stetson at Virginia Morehead St. Grambling St. Austin Peay Charlotte Samford Winthrop Louisville at Cal at Cal Tennessee at Alabama at Florida Texas A&M	DNP	FG-A	3PT-A	FT-A	O-D-T	PF	A	TO	BS	ST	PTS
at Alabama Arkansas at S. Carolina LSU Texas A&M at Georgia vs. Missouri vs. Princeton at NC State (Junior - 2019-20) Opoonent Mount St. Mary's at MTSU Stetson at Virginia Morehead St. Grambling St. Austin Peay Charlotte Samford Winthrop Louisville at S. Carolina Tennessee at Alabama at Florida Texas A&M at LSU	DNP DNP DNP	FG-A	3PT-A	FT-A	0-D-T	PF	A	TO	BS	ST	PTS
at Alabama Arkansas at S. Carolina LSU Texas A&M at Georgia vs. Missouri vs. Princeton at NC State (Junior - 2019-20) Opponent Mount St. Mary's at MTSU Stetson at WTSU Stetson at WTSU Stetson at WTSU Stetson at WTSU Stetson at Virginia Morehead St. Grambling St. Austin Peay Charlotte Samford Winthrop Louisville at Cal at Cal Tennessee at Alabama at Florida Texas A&M	DNP	FG-A	3PT-A	FT-A	0-D-T	PF	A	TO	BS	ST	PTS
at Alabama Arkansas at S. Carolina LSU Texas A&M at Georgia vs. Missouri vs. Princeton at NC State (Junior - 2019-20) Opponent Mount St. Mary's at MTSU Stetson at Virginia Morehead St. Grambling St. Austin Peay Charlotte Samford Austin Peay Charlotte Samford Unisville at Cal at Cal at Cal at Cal at Cal at Cal at S. Carolina Texas A&M at LSU Auburn at MSouri Texis A&M at LSU	DNP DNP DNP	FG-A	3PT-A	FT-A	0-D-T	PF	A		BS	ST	PTS
at Alabama Arkansas at S. Carolina LSU Texas A&M at Georgia vs. Missouri vs. Princeton at NC State (Junior - 2019-20) Opponent Mount St. Mary's at MTSU Stetson at Virginia Morehead St. Grambling St. Austin Peay Charlotte Samford Winthrop Louisville at Cal at Carolina Tennessee at Alabama at Hissouri Florida Alabama	DNP DNP DNP DNP DNP DNP DNP DNP DNP DNP	FG-A	3PT-A	FT-A	0-D-T	PF	A		BS	ST	PTS
at Alabama Arkansas at S. Carolina LSU Texas A&M at Georgia vs. Missouri vs. Princeton at NC State (Junior - 2019-20) Opponent Mount St. Mary's at MTSU Stetson at Virginia Morehead St. Grambling St. Austin Peay Charlotte Samford Winthrop Louisville at S. Carolina Tenessee at Alabama at Florida Auburn at S. Suponia Louisville Louisville Louisville Louisville Louisville at S. Carolina Texas A&M at LSU Auburn at Missouri Florida Alabama at Arkansas	DNP DNP DNP	FG-A	3PT-A	FT-A	0-D-T	PF	A	TO	BS	ST	PTS
at Alabama Arkansas at S. Carolina LSU Texas A&M at Georgia vs. Missouri vs. Princeton at NC State (Junior - 2019-20) Opponent Mount St. Mary's at MTSU Stetson at Virginia Morehead St. Grambling St. Austin Peay Charlotte Samford Winthrop Louisville at Cal at Carolina Tennessee at Alabama at Hissouri Florida Alabama	DNP DNP DNP DNP DNP DNP DNP DNP DNP DNP	FG-A	3PT-A	FT-A	0-D-T	PF	A	TO	BS	ST	PTS
at Alabama Arkansas at S. Carolina LSU Texas A&M at Georgia vs. Missouri vs. Princeton at NC State (Junior - 2019-20) Opponent Mount St. Mary's at MTSU Stetson at Virginia Morehead St. Grambling St. Austin Peay Charlotte Samford Austin Peay Charlotte Samford Austin Peay Charlotte Samford Louisville at Cal at Cal Texas A&M at LSU Auburn at MISSuri Tennessee at Alabama at Florida Texas A&M at LSU Auburn at Missouri Florida Alabama at Arkansas Miss. State at Olise Miss State at Olise Miss State at Olise Miss State at Olise Miss State	DNP DNP DNP DNP DNP DNP DNP DNP DNP DNP	FG-A	3PT-A	FT-A	0-D-T	PF	A	TO	BS	ST	PTS
at Alabama Arkansas at S. Carolina LSU Texas A&M at Georgia vs. Princeton at NC State (Junior - 2019-20) Opponent Mount St. Mary's at NTSU Stetson at Virginia Morehead St. Grambling St. Austin Peay Charlotte Samford Winthrop Louisville at Cal at S. Carolina Tennessee at Alabama at Florida Texas A&M at LSU Auburn at Arkansas dt Arkansas Miss. State	DNP DNP DNP DNP DNP DNP DNP DNP DNP DNP	FG-A	3PT-A	FT-A	0-D-T	PF	A	TO	BS	ST	PTS

EXTRA STATS ...

	19-20	Career		19-20	Career
Scored 10+ Points	-	-	2+ Steals	-	-
Scored 15+ Points	-	-	Led UK in Scoring	-	-
Scored 20+ Points	-	-	Led UK in Rebounds	-	-
Made 3+ 3FG	-	-	Led UK in Assists	-	1
Double-figure Rebs	-	-	Led UK in Steals	-	1
Double-doubles	-	-	Led UK in Blocks	-	1
3+ Assists	-	1			





@jkr_



@jaida_roper



JAIDA ROPER #32 • GUARD • SR • 5-6 MEMPHIS, TENN./HOUSTON HS

GENERAL

Very athletic and fast guard who contributed right away in her first year on campus ... Loves to push the tempo and play in transition ... Always looking for the open teammate, but can score as well ... Incredible interior passer ... One of the more vocal players on the team that is a big/ fun personality in the locker room.

• SEC Academic Honor Roll (2017, 2018, 2019)

2019-20 (SENIOR)

In season opener against Mount St. Mary's, scored 13 points going 3-of-3 from the field, 1-of-1 from the 3 and 6-of-8 from the line... Recorded a career-high eight assists against Stetson, including tying a career-high four steals... Scored 10 points against Grambling State, adding seven assists and three steals... Posted 10 points against Austin Peay, dishing out four assists... Led the team with seven assists against Samford... Led UK in points for the first time in her career against Winthrop, doubling her career high to score 30 points on 12-of-13 FG, including 3-of-4 3FG, which is the third-best FG percentage by a player in a single game in program history, added four assists and two steals... Scored 15 points against Florida, adding five rebounds... Scored 10 points against Alabama, with a team-best five assists and two steals... Recorded 14 points vs. Mississippi State on 7-of-8 from the line, adding five assists ... Six assists at Ole Miss, scoring 10 points and going 4-of-4 from the free-throw line.

2018-19 (JUNIOR)

Played in all 33 of the team's games with two starts averaging 20.8 minutes per game ... Averaged 6.8 points per game finishing second on the team with 77 assists ... Also added 27 steals and 1.9 rebounds per game ... Hit 39.7 percent from the field, 34.6 percent from long range and 83.1 percent from the free-throw line ... Scored 10 or more points in eight games with one 15+ point performance ... Had three or more assists in 11 games and two or steals in six games ... Led UK in assists nine times during the year ... Hit at least one three in 20 of her 33 games played and had at least one assist in 29 games ... Led Kentucky in assists with six in season opener vs. Alabama State, scoring eight points with four steals in 22 minutes ... Played 24 minutes vs.

CAREER HIGHS

POINTS:	30 vs. Winthrop, 12/11/19
FGM:	12 vs. Winthrop, 12/11/19
FGA:	13(2x) vs. Florida, 2/2/20
FTM:	10 vs. MSU, 11/28/18
FTA:	10 vs. MSU, 11/28/18
3FGM:	3(3x) last vs. Winthrop, 12/11/19
<u>3FGA:</u>	5(2x) last vs. Grambling State, 11/26/19
O-REBOUNDS:	3(4x) last vs. Auburn, 1/27/20
D-REBOUNDS:	6 vs. Samford, 12/08/19
TOTAL REBOUNDS:	6(2x) last vs. Samford, 12/08/19
Assists:	8 vs. Stetson, 11/13/19
BLOCKS:	2 vs. Marshall, 11/26/17
STEALS:	4(3x) last vs. Stetson, 11/13/19
MINUTES:	36 vs. Florida, 2/2/20

POINTS:	30 vs. Winthrop, 12/11/19
FGM:	12 vs. Winthrop, 12/11/19
FGA:	13(2x) last vs. Florida, 2/2/20
FTM:	7(2x) last vs. Mississippi State, 2/16/20
FTA:	8(4x) last vs. Mississippi State, 2/16/20
3FGM:	3 vs. Winthrop, 12/11/19
<u>3FGA:</u>	5 vs. Grambling State, 11/26/19
O-REBOUNDS:	3(2x) last vs. Auburn, 1/27/20
D-REBOUNDS:	6 vs. Samford, 12/08/19
Total Rebounds:	6 vs. Samford, 12/08/19
Assists:	8 vs. Stetson, 11/13/19
BLOCKS:	-
STEALS:	4 vs. Stetson, 11/13/19
MINUTES:	36 vs. Florida, 2/2/20

SEASON HIGHS

CAREER STATS FT-FTA РСТ TOT-AVG GP-GS MIN FG-FGA PCT 3FG-FGA PCT OFF-DEF PF-FO то BLK ST PTS-AVG Year Α 2016-17 32-2 385-12.0 28-88 .318 10-32 .313 17-21 .810 11-18 29-0.9 35-0 39 29 1 12 83-2.6 33-50 10-45 55-1.8 7 146-4.9 2017-18 30-2 538-17.9 49-135 .363 15-41 .366 .660 49-1 57 46 16 685-20.8 69-174 27-78 .346 59-71 .831 20-42 62-1.9 77 42 27 224-6.8 2018-19 33-2 .397 58-1 1 2019-20 25-14 633-25.3 64-158 .405 17-52 .327 53-73 .726 21-45 66-2.6 49-2 88 45 0 28 198-7.9 120-20 2241-18.7 210-555 .378 162-215 62-150 212-1.8 9 651-5.4 TOTAL 69-203 .340 .753 191-4 261 162 83

5

USF in first game of Paradise Jam, scoring 13 points on 5-of-9 shooting with two 3s ... In second game of Paradise Jam vs. UCLA she went 3-of-4 from long range for nine points ... Shined vs. Murray State scoring a career-high 15 points on 5-of-8 shooting and led UK with six assists ... Played an instrumental role in win at Tennessee, scoring 10 points, including a 3 in the final minute to stretch Kentucky's lead by five ... Scored eight of Kentucky's last nine points in the game and led Wildcats with three assists ... Made her second start of the season at LSU, adding a valuable statline with 10 points, three assists, two steals and a rebound ... Huge minutes vs. Princeton in the NCAA Tournament playing 30 minutes with seven points, one 3, three rebounds, five assists and two steals.

2017-18 (SOPHOMORE)

Played in 30 games with two starts ... Averaged 17.9 minutes per game ... Posted 4.9 points per game and finished second on the team with 57 assists during the year ... Hit 36.6 percent from long range ... Scored 10 or more points in six games ... Led Kentucky in rebounding once with a career-high six rebounds at Florida ... Paced the Wildcats in assists seven times and in steals four times ... Set career highs during the season in points scored, field-goals made, free-throws made, 3-pointers made, offensive rebounds, defensive rebounds, total rebounds, assists, blocks, steals and minutes ... Started the season by setting back-to-back-to-back career-high scoring performances with nine points against Sacramento State and 10 points vs. Gardner-Webb before 14 at Montana ... Added five rebounds and three assists against Montana ... Dished out five assists against Marshall with five rebounds ... Had back-to-back games with six assists against Tennessee Tech and Evansville adding 10 points against the Aces with twp rebounds ... Had two or more assists in 18 games ... Played a career-high 32 minutes vs. Georgia with eight points.

2016-17 (FRESHMAN)

Played in 32 of the team's 33 games with two starts ... Averaged 12.0 minutes per game, 2.6 points per game and 1.2 assists per game with 12 steals ... First career start came against Radford when she played a season-best 25 minutes, scoring two points with four assists ... Also started against Washington State ... Showed her ability as an interior passer with three or more assists in five games, while leading Kentucky in assists three times ... Career-high eight points against Georgia, going 2-for-3 from long range with one assist ... Followed that performance with six points against Arkansas, hitting two 3s ... Scored seven points four times, including seven points and five assists against Ole Miss and seven points and four assists against Georgia ... Had a season-best six assists against New Hampshire.

HIGH SCHOOL

A four-star prospect according ProspectsNation.com and three-star guard according to ESPN. com ... Earned high praise for her performance in the 2015 EBA Super 64 Camp, as ProspectsNation.com listed her strengths as slasher, distributor and coachable ... Played in the Basketball Coach Association of Tennessee East-West All-Star game in 2016 ... Shined in her team's 15-AAA championship game last season, scoring 22 points to earn the tournament most valuable player award ... Scored over 1,500 career points for Houston High School under head coach Chad Becker ... Averaged 13.2 points per game, 5.2 assists per game, 4.1 rebounds per game and 2.8 steals per game her senior season ... The Commercial Appeal Best of Preps Class AAA honors fourth straight seasons ... Helped Houston High School to several championships ... As a sophomore, she led the team to the Division I Class AAA State Tournament, where she posted a team-high nine points in the team's loss to Blackman ... Was named the district most valuable player as a sophomore as Houston High finished with a 26-8 record and won a district and regional championship ... Was one of 17 Class AAA players to be named to the Tennessee Sports Writers Association All-State Team her sophomore year ... Averaged 17.8 points per game, 5.7 assists per game, 3.9 steals per game and 3.6 rebounds per game, shooting 40 percent from 3-point land as a sophomore Was named to the all-region tournament team her junior and sophomore seasons.

PERSONAL

Place of Birth: Chicago, Ill. ... Parent(s): John and Kina Roper ... Siblings: One brother (John) ... Major: Psychology ... Shooting Hand: Right

		EX	TRA STATS		
	19-20	Career		19-20	Career
Scored 10+ Points	10	24	3+ Assists	16	36
Scored 15+ Points	2	3	2+ Steals	9	18
Scored 20+ Points	1	1	Led UK in Scoring	1	1
Scored 25+ Points	1	1	Led UK in Rebounds	1	2
Scored 30+ Points	1	1	Led UK in Assists	11	30
Made 3+ 3FG	1	3	Led UK in Steals	3	9
Double-figure Rebs	-	-	Led UK in Blocks	-	5
Double-doubles	-	-			

GAME-BY-GAME STATS

GAM							2			
(Freshman - 2016	-17)									
Opponent Miami (Fla.)	Min 4	FG-A 0-0	3PT-A 0-0	FT-A 0-0	O-D-T 0-0-0	PF 0	A 1	T0 1	BS 0	ST PTS 0 0
Albany	14	0-2	0-0	0-0	0-0-0	1	1	1	Ō	1 0
New Hampshire at Colorado	21 10	1-5 1-3	0-0	0-0 2-2	0-1-1 0-1-1	0	6 0	1	0	0 2
MSU	9	0-2	0-0	2-4	0-0-0	1	0	3	0	0 2
Samford Oklahoma	2	0-0	0-0 0-0	0-0 0-0	0-0-0	0	0	0	0	0 0
at Louisville MTSU	DNP 18	2-3	0-0	3-4	1-2-3	1	3	1	0	0 7
Arizona St.	5	0-1	0-0	0-0	0-0-0	0	0	0	0	1 0
Radford Washington St.	25 16	1-5 0-0	0-2	0-0	0-1-1	1	4	2	0	2 2 1 0
at Duke	6	1-2	0-1	0-0	0-0-0	1	0	0	Ō	1 2
at Tennessee Mizzou	9 21	1-3 2-7	0-1 1-3	0-0 0-0	0-0-0 1-2-3	2	1	1	0	0 2
TAMU	11	1-3	0-1	0-0	1-0-1	0	0	2	Ō	1 2
at Alabama Georgia	16 24	1-6 2-4	0-2	0-0 2-2	1-1-2	2	1	0	0	0 2
at LSU	16	2-5	1-2	0-0	3-0-3	0	1	3	Ō	0 5
at Auburn Ole Miss	9 18	0-2	0-2	0-0 2-2	0-1-1 1-0-1	1	1	3	0	0 0
at Mizzou	16	2-4	1-2	2-2	2-1-3	2	Ō	Ō	Ö	1 7
USC Vandy	13 10	0-1	0-1 0-2	1-2 0-0	0-1-1	1	1	1	0	1 1 2 0
at Georgia	14	3-5	2-3	0-0	0-1-1	Ō	1	Ö	Ō	0 8
at Arkansas Florida	12	2-2 1-2	2-2	0-0 2-2	0-0-0	0	0	0	0	0 6
Miss. St.	17	2-6	0-1	0-0	1-2-3	2	1	1	0	0 4
at USC vs. Alabama	6	0-1	0-1	1-1 0-0	0-0-0	1	0	0	0	0 3
vs. USC	15	0-1	0-1	0-0	0-1-1	1	2	0	0	1 0
Belmont Ohio State	3	0-0	0-0	0-0 0-0	0-1-1	1	1	0	0	0 0
						-	-	-		
(Sophomore - 201 Opponent	Min	FG-A	3PT-A	FT-A	O-D-T	PF	A	то	BS	ST PTS
Sacramento St.	21	3-6	1-2	2-2	2-0-2	2	3	1 0	1	0 9
Gardner-Webb at Montana	26	5-5	0-0	3-3	0-1-1 1-4-5	3	3	3	0	1 14
at Washington St	. 21	1-6	0-1	2-3	2-1-3	1	2	2	1	0 4
Morehead St. Marshall	22	3-6 0-5	0-1	1-2	0-2-2 0-5-5	4	3	2	2	0 1
at Baylor	24	4-7	3-4	1-4	0-0-0	0	1	1	0	1 12
Tennessee Tech Evansville	23	4-8	0-1	2-5	1-3-4 1-1-2	3	6 6	2	1	1 10
at FGCU at Miami (Fla.)	29 DNP	5-8	1-1	0-0	1-3-4	3	2	5	Ō	2 11
Louisville	24	3-5	1-2	2-2	0-1-1	2	2	3	0	0 9
California at Middle Tenn.	25 21	2-10 1-3	1-2	1-2	0-1-1	2	2	3	0	2 6
Tennessee	32	2-7	1-2	0-0	0-4-4	4	2	2	0	1 5
at TAMU Georgia	5 32	1-3 2-6	1-1 0-1	0-0	0-0-0	2	1	0	0	0 3
at Florida	24	1-7	1-2	0-0	1-5-6	1	1	2	0	0 3
at Vanderbilt South Carolina	18 12	0-4	0-0	3-4 0-0	0-2-2	0	2	1	0	1 3 0 2
Alabama	12	1-3	0-1	0-0	0-0-0	0	2	3	0	1 2
at Arkansas Auburn	14	1-2 0-2	0-0	3-4 0-0	0-2-2	2	2	1	0	1 5
LSU	DNP	0-2	0-0				2	0		
at Missouri at Mississippi St.	8 11	0-2	0-1 1-1	0-0 0-0	0-0-0 1-1-2	0	0	0	0	0 0
Arkansas	13	1-4	0-1	0-0	0-1-1	1	1	0	0	0 2
at South Carolina at Ole Miss	6	0-0	0-0	0-0 0-0	0-2-2	1	1	3	0	0 0
Mississippi St.	5	0-1	0-1	0-0	0-0-0	0	0	1	0	0 0
vs. Alabama vs. Miss. State	14	0-2 1-5	0-0	0-0 0-0	0-0-0	2	0	0	0	0 0
		1-5	1-5	0-0	0-0-0	-	-	-	-	<u> </u>
(Junior - 2018-19) Opponent	Min	FG-A	3PT-A	FT-A	O-D-T	PF	А	то	BS	ST PTS
Alabama State	22	3-6	1-3	1-2	1-2-3	0	6	2	0	4 8
Southern Virginia	18	3-6	2-3 1-2	0-0	0-2-2 0-0-0	1	2	0	0	0 8
Hight Point	23	1-6	1-2	0-0	0-1-1	1	2	2	`1	0 3
vs. USF vs. UCLA	24 26	5-9 3-5	2-3 3-4	1-1 0-0	1-2-3 0-0-0	2	2	0	0	0 13
vs. UNC	17	1-4	1-2	3-4	0-1-1	4	0	1	0	1 6
Morehead St. Rhode Island	26 20	2-8 0-5	0-4	10-10 4-5	2-2-4 3-0-3	3	1	3	0	2 14 0 4
at Louisville	11	2-3	1-2	0-1	0-2-2	3	0	1	0	0 5
MTSU W. Carolina	17	2-3	0-0	2-2 0-0	0-1-1 1-2-3	2	7	4	0	0 6
Murray St.	23	5-8	1-4	4-5	0-2-2	1	6	0	0	1 15
Sacred Heart Vanderbilt	25 24	5-8 2-6	2-4	0-0	1-2-3	2	5	3	0	1 12
at Miss. St.	22	2-5	1-4	0-0	0-0-0	3	1	4	0	0 5
at Tennessee Ole Miss	27 25	3-8 1-3	1-3 0-2	3-4 5-7	1-0-1 0-1-1	3	3	4	0	1 10 1 7
at LSU	33 18	4-9	0-3 1-3	2-2	0-1-1 2-0-2	1	3 0	4	0	2 10 0 3
Missouri at Texas A&M	19	1-5	0-1	0-0	2-3-5	3	1	1	Ō	2 2
S. Carolina Florida	20	1-6 1-6	1-2 0-2	2-2 3-3	3-2-5 1-1-2	2	1	0	0	0 5
at Auburn	17	0-2	0-2	4-5	0-1-1	0	1	1	Ō	0 4
at Alabama Arkansas	12 14	2-3 1-2	0-0	0-0	0-0-0	0	3	0	0	1 4
at S. Carolina	11	1-1	0-0	0-0	0-3-3	0	1	2	Ō	0 2
LSU Texas A&M	16 16	0-1	0-0	0-0	0-3-3 1-1-2	3	2	0	0	0 0
at Georgia	26	2-6	2-3	2-2	0-1-1	1	3	2	Ō	4 8
vs. Missouri vs. Princeton	16 30	1-4 2-5	0-1 1-3	2-2 2-2	0-1-1	5	2	1	0	1 4
at NC State	27	1-5	1-3	2-2	1-0-1	2	1	0	0	0 5
(Senior - 2019-20)						_	_			
Opponent	Min	FG-A	3PT-A		O-D-T	PF	Α	то	BS	ST PTS
Mount St. Mary's at MTSU	23	3-3	1-1 0-2	6-8 1-2	0-1-1	1	2	2	0	2 13 0 5
Stetson	26	0-7	0-3	0-0	0-4-4	0	8	5	Ō	4 0
at Virginia Morehead St.	31 24	2-10 3-9	0-3 1-3	0-1	0-3-3 1-0-1	3	1	2	0	0 4
Grambling St.	27	4-8	2-5	0-0	0-2-2	1	7	1	Ō	3 10
Austin Peay Charlotte	23 23	4-4 2-6	1-1	1-3 5-6	0-1-1	1	4	3	0	1 10 0 10
Samford	28	1-4	1-3	0-0	0-6-6	1	7	1	Ō	1 3
Winthrop Louisville	28 28	12-13 1-3	3-4 0-0	3-6 2-3	2-1-3 0-1-1	2	4	2	0	2 30 0 4
at Cal	17	2-3	0-0	2-2	1-0-1	5	3	0	Ō	1 6
at S. Carolina Tennessee	25 29	2-4 1-7	0-0 0-2	3-4 0-0	0-1-1	3	0	3	0	1 7 0 2
at Alabama	17	0-2	0-1	1-2	2-2-4	1	2	1	Ō	1 1
at Florida Texas A&M	20	1-5 2-4	0-2	0-0	2-0-2	1	2	1	0	2 2
	22						-	~		
at LSU	25	2-7	1-2	5-6	3-0-3	5	0	1	0	0 10
at LSU Auburn		2-7 1-5	1-2 0-1	5-6 2-2 0-0	3-1-4	5 0 3	0 4 3	1 4 4	0	
at LSU	25 26	2-7	1-2	5-6		0	4	4	0	0 10









TATYANA WYATT #14 • FORWARD • JR • 6-2

COLUMBUS, GA./COLUMBUS HS

GENERAL

Explosive athlete that was a star volleyball player and won a volleyball and basketball state championship in high school ... Very versatile player that can play outside the post and is very physical when she plays in the post ... Won a state championship in basketball her senior year by hitting a 3 late in overtime coming out of the post position ... Chose Kentucky over Georgetown, Vanderbilt and North Carolina.

• SEC Academic Honor Roll (2018, 2019)

2019-20 (JUNIOR)

In season opener against Mount St. Mary's, scored 10 points and added five rebounds ... Scored nine points and 10 rebounds, adding a block, against Stetson... Recorded 10 points and led Kentucky with eight rebounds against Morehead State... Posted nine points with five rebounds against Austin Peay... Scored 10 points and six rebounds against Winthrop, and went 2-of-2 from long range... Scored 12 points with five rebounds against Louisville, went 2-of-3 from long range... Led Kentucky with eight rebounds at Cal... Recorded eight points and six rebounds vs. Mississippi State ... Scored nine points going 4-of-7 from the field at Ole Miss.

2018-19 (SOPHOMORE)

Played and started 32 of the Wildcats' 33 games averaging 20.2 minutes per game ... Posted 6.9 points per game with 3.8 rebounds per game ... Added 38 assists, 17 blocks and 16 steals ... Had 10 or more points in eight games and 15 or more points in two games ... Led UK in scoring once during the year, scoring 17 points at Georgia, while she led UK in rebounding three times and in blocks eight times ... Had five or more rebounds in 13 games including accomplishing the feat in four of her last six games ... Hit nine 3s during the year and shot 40.6 percent from the field overall ... Shined vs. WCU, playing 20 minutes with 16 points on 8-of-10 from the field and six rebounds ... Added to Kentucky's rebounding success vs. Sacred Heart, charting seven boards, while also posting five points and two blocks ... Contributed nine points and a 3 on her only attempt at LSU adding three rebounds and a block ... Scored in double figures vs. LSU with 12 points adding five defensive rebounds and two blocks ... Followed with 10 points vs. Texas A&M

CAREER HIGHS

POINTS:	20 vs. Evansville, 12/05/17
FGM:	8(2x) last vs. WCU, 12/18/18
FGA:	15 vs. Missouri, 03/08/19
FTM:	5(2x) LAST at Georgia, 03/03/19
FTA:	8 vs. MTSU, 12/15/18
3FGM:	3 vs. Arkansas, 02/15/18
<u>3FGA:</u>	4 at Miami, 12/10/17
O-REBOUNDS:	8 vs. Evansville, 12/05/17
D-REBOUNDS:	6(3x) last vs. Mississippi State, 2/16/20
TOTAL REBOUNDS:	10(2x) last vs. Stetson, 11/13/19
Assists:	2(2x) last at Louisville, 12/10/18
BLOCKS:	3 vs. Tennessee Tech, 12/03/17
Steals:	3 at Cal, 12/21/19
MINUTES:	33(2x) vs. Missouri, 03/08/19

POINTS:	12 vs. Louisville, 12/15/19
FGM:	5(2x) last vs. Louisville, 12/15/19
FGA:	13 vs. Stetson, 11/13/19
FTM:	3(2x) last vs. Grambling State, 11/26/19
FTA:	4 at Cal, 12/21/19
3FGM:	2(2x) last vs. Louisville, 12/15/19
<u>3FGA:</u>	3(2x) last at Alabama, 1/9/20
O-REBOUNDS:	6 vs. Stetson, 11/13/19
D-REBOUNDS:	6(2x) last vs. Mississippi State, 2/16/20
TOTAL REBOUNDS:	10 vs. Stetson, 11/13/19
Assists:	1(4x) last at South Carolina, 1/2/20
BLOCKS:	1(9x) last at Ole Miss, 2/20/20
STEALS:	3 at Cal, 12/21/19
MINUTES:	28 vs. Louisville, 12/15/19

SEASON HIGHS

CAREER STATS FT-FTA TOT-AVG GP-GS MIN FG-FGA PCT 3FG-FGA PCT PCT OFF-DEF PF-FO Α то BLK ST PTS-AVG Year 2017-18 24-4 404-16.8 57-135 .422 15-46 .326 30-43 .698 35-48 83-3.5 49-1 7 21 8 8 159-6.6 9-32 48-72 49-73 122-3.8 99-4 17 221-6.9 2018-19 32-32 645-20.2 82-202 .406 .281 .667 5 38 16 2019-20 24-20 415-17.3 53-135 .393 9-21 .429 13-26 .500 35-59 94-3.9 59-3 4 28 9 6 128-5.3 TOTAL 80-56 1464-18.3 192-472 407 33-99 .333 91-141 .645 119-180 299-3.7 207-8 16 87 34 30 508-6.4

marking back-to-back double-figure games for the first time this season ... Led UK in scoring at Georgia with 17 points, the only Wildcat in doubles figures ... Had UK's only block in the game and grabbed four rebounds ... Had 12 points going 4-of-4 from the field against Princeton in the NCAA Tournament with five boards.

2017-18 (FRESHMAN)

Missed eight games due to injury during the season but played in 24 games with four starts throughout the season ... Averaged 6.6 points and 3.5 rebounds per game ... Shot 42.2 percent from the field and 32.6 percent from long range hitting 15 3-pointers ... Scored 10 or more points seven times leading Kentucky in scoring once ... Led UK in rebounding four times, in steals once and in blocks twice ... Had five or more rebounds seven times Started the year with 13 points on 5-of-6 shooting against Sacrament State ... Had 12 points against Tennessee Tech with three blocks and two assists ... Recorded her first career double-double against Evansville with 20 points and 10 rebounds, which was the first 20-10 game of the year for UK ... Had 11 points in her first career start at FGCU ... Made her third career start at Florida, adding six points and a career-high six defensive rebounds ... Came off the bench to score 11 points and hit a season-best three 3s against Arkansas with all three 3s coming in the second half after the Razorbacks had tied the game ... Hit a 3 in 11 games and scored at least one point in every game she played but one.

HIGH SCHOOL

A four-year starter for the Columbus High School, leading the Blue Devils to four straight 20-win seasons ... Scored 27 points and hit a buzzer-beating 3 to lift Columbus to the Class AAAA State Championship as a senior ... Averaged 22.2 points per game, 6.7 rebounds per game, 1.0 assists per game, 2.0 steals per game and 1.6 blocks per game as a senior to earn Region 1-4A Player of the Year and all-state by the Atlanta Journal-Constitution ... Earned the Sue Walton Outstanding Athlete of the Year Award at the 2017 Sportsvisions Female Athletes of the Year banquet ... Helped Columbus High School make the state quarterfinals last season, averaging over 20 points per game with 8.9 rebounds, 1.7 steals and 1.3 blocks per game, hitting an impressive 49% from the field ... Hit 48% from the field as a sophomore, averaging 18.8 points, 6.3 rebounds, 1.8 steals and 2.3 blocks ... Was a key player on Columbus High School's state runner-up team as a freshman, averaging 11.2 points, 4.5 rebounds and 1.0 blocks per game ... Was named Georgia Sportswriters Association Class AAAA Second-Team All-State as a junior ... All-around athlete that was a star volleyball player at Columbus High School, where she had over 1,000 career kills leading the team to a state championship title her junior year, state runner-up title her sophomore season and a state semifinal appearance her senior season ... Named a 2017 McDonald's All-America nominee ... A skilled post player that is ranked as the 63rd overall player in this class and 12th best forward by ProspectsNation.com ... A three-star prospect by ESPN.com ... Played AAU for FBC under head coach Alfred Motton ... Stellar volleyball career letting all four years as an outside hitter helping her team win multiple state championships ... Was a member of the National Honor Society and Spanish Honor Society ... Was named to her high school's honor roll.

PERSONAL

Place of Birth: Columbus, Ga. ... Parent(s): Tim and Nancy Wyatt ... Siblings: Two brothers, Quintavius Wyatt and Tim Wyatt, Jr., and one sister, Cierra Stokes ... Brother, Quintavius played basketball at Concordia College ... Major: Psychology ... Shooting Hand: Right

GAME-BY-GAME STATS

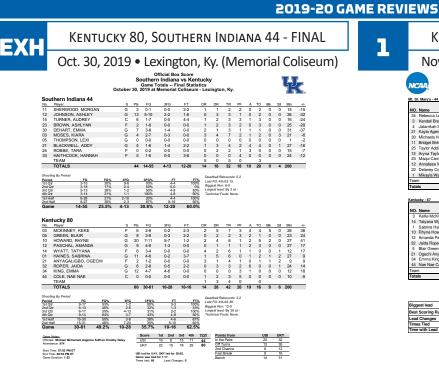
(Freshman - 2017-											
Opponent	Min		3PT-A		0-D-T		Α	TO	BS		PTS
Sacramento St.	15	5-6	1-2	2-3	0-2-2	2	0	1	0	1	13
Gardner-Webb	DNP										
at Montana	DNP										
at Washington St.											
Morehead St.	DNP										
Marshall	DNP										
at Baylor	13	1-7	1-3	0-2	3-1-4	4	0	2	0	0	3
Tennessee Tech	16	6-9	0-1	0-1	2-1-3	3	2	2	3	0	12
Evansville	19	8-11	1-2	3-4	8-2-10	0	0	2	1	1	20
at FGCU	20*	5-12	0-2	1-1	5-3-8	4	1	4	1	1	11
at Miami (Fla.)	20*	2-8	2-4	0-0	1-1-2	2	0	1	0	0	6
Louisville	19	3-6	1-2	3-4	0-2-2	2	0	0	0	0	10
California	23	3-7	2-3	2-2	4-2-6	4	1	1	0	1	10
at Middle Tenn.	22	2-4	1-3	4-4	0-2-2	3	1	2	1	0	9
Tennessee	18	2-5	0-1	0-0	1-5-6	0	0	0	0	1	4
at TAMU	12	2-2	0-0	2-2	0-1-1	1	0	0	0	0	6
Georgia	10	0-4	0-0	2-4	0-1-1	1	0	1	1	0	2
at Florida	33*	3-11	0-2	0-0	0-6-6	2	0	2	0	0	6
at Vanderbilt	18*	1-8	0-1	0-0	0-4-4	5	0	1	0	1	2
South Carolina	DNP										
Alabama	DNP										
at Arkansas	DNP										
Auburn	1	0-0	0-0	0-0	0-1-1	0	0	0	0	0	0
LSU	8	1-1	0-0	0-0	1-2-3	2	1	0	0	0	2
at Missouri	18	1-3	1-3	3-3	1-0-1	4	0	0	0	1	6
at Mississippi St.	16	1-5	0-2	1-2	4-3-7	3	0	0	0	0	3
Arkansas	17	3-5	3-5	2-2	0-2-2	0	1	1	0	0	11
at South Carolina	21	2-7	0-5	4-5	3-2-5	1	0	1	0	0	8
at Ole Miss	21	3-5	1-1	1-4	1-0-1	3	0	0	0	1	8
Mississippi St.	9	1-3	0-1	0-0	1-2-3	0	0	0	0	0	2
vs. Alabama	16	1-5	0-2	0-0	0-1-1	1	0	0	1	0	2
vs. Miss. State	19	1-1	1-1	0-0	0-2-2	2	0	0	0	0	3

(Sophomore - 20	18-19)										
Opponent	Min	FG-A	3PT-A	FT-A	O-D-T	PF	Α	то	BS	ST	PTS
Alabama State	17	1-7	0-1	2-2	4-2-6	2	0	2	0	0	4
Southern	23	2-6	0-0	4-6	4-1-5	2	0	1	0	2	8
Virginia	22	2-11	1-3	0-0	3-1-4	2	0	0	1	2	5
Hight Point	DNP										
vs. USF	19	2-9	0-2	0-0	1-4-5	3	0	1	0	1	4
vs. UCLA	1	0-0	0-0	0-0	0-0-0	0	0	0	0	0	0
vs. UNC	22	3-5	0-0	1-4	0-2-2	3	0	0	0	1	7
Morehead St.	13	0-2	0-0	0-2	1-2-3	3	0	0	0	0	0
Rhode Island	26	1-5	0-0	2-3	1-3-4	4	0	2	0	2	4
at Louisville	24	2-3	1-2	2-2	1-0-1	5	2	3	0	0	7
MTSU	23	2-5	1-2	3-8	2-3-5	2	0	0	0	0	8
W. Carolina	20	8-10	0-0	0-0	1-5-6	3	1	1	1	0	16
Murray St.	17	2-5	0-0	1-2	3-1-4	2	0	2	0	1	5
Sacred Heart	19	1-7	0-2	3-4	2-5-7	3	0	1	2	0	5
Vanderbilt	15	2-2	0-0	0-0	1-2-3	4	1	1	0	0	4
at Miss. St.	21	3-5	1-1	2-2	0-1-1	5	0	1	1	1	9
at Tennessee	19	1-2	0-1	0-0	0-2-2	4	0	1	1	0	2
Ole Miss	17	1-5	0-0	1-4	3-2-5	4	0	3	0	0	3
at LSU	15	4-5	1-1	0-1	2-1-3	5	0	1	1	0	9
Missouri	20	3-7	1-2	4-6	3-3-6	2	0	0	1	0	11
at Texas A&M	23	1-4	0-1	2-2	2-4-6	3	0	4	0	0	4
S. Carolina	19	3-6	1-3	1-1	1-3-4	3	1	1	0	0	8
Florida	11	1-2	0-0	0-0	0-2-2	2	0	3	0	0	2
at Auburn	23	4-5	0-0	1-2	1-2-3	5	0	0	0	1	9
at Alabama	30	4-9	0-1	2-2	0-2-2	2	0	2	0	2	10
Arkansas	16	2-7	0-2	0-0	0-1-1	3	0	2	1	0	4
at S. Carolina	12	2-9	0-1	0-0	1-3-4	4	0	0	1	0	4
LSU	28	3-12	1-3	5-6	0-5-5	3	0	1	2	0	12
Texas A&M	23	5-9	0-1	0-0	1-4-5	4	0	1	3	1	10
at Georgia	24	6-10	0-0	5-6	1-3-4	3	0	1	1	0	17
vs. Missouri	33	4-15	0-1	3-3	3-1-4	2	0	1	0	0	11
vs. Princeton	25	4-4	0-0	4-4	3-2-5	3	0	2	0	0	12
at NC State	25	3-9	1-2	0-0	4-1-5	4	0	0	1	2	7

(Junior - 2019-20) Opponent	Min	EG-A	3PT-A	ET-A	O-D-T	PF	А	то	BS	ςт	PTS
Mount St. Mary's	16	4-8	0-1	2-3	3-2-5	3	0	2	1	0	10
at MTSU	16	3-9	0-0	1-2	4-1-5	3	0	2	0	0	7
Stetson	10	3-13	0-0	3-3	6-4-10	1	0	1	1	1	9
at Virginia	18	2-6	1-2	0-0	0-4-10	3	0	3	0	0	5
Morehead St.	10	5-7	0-0	0-0	2-6-8	1	0	0	1	0	10
Grambling St.	19	2-4	0-0	3-3	2-3-5	0	1	4	0	0	7
Austin Peav	DNP	2-4	0-0	3-3	2-3-3	0	1	4	0	0	
Charlotte	20	4-8	1-1	0-0	3-2-5	2	0	1	0	0	9
Samford	12	0-2	0-0	0-0	0-2-2	4	1	1	1	0	0
Winthrop	12	4-8	2-2	0-0	1-5-6	4	1	1	0	1	10
Iouisville					3-2-5	0	0	0	0	0	10
	28	5-8	2-3	0-0		-	-	-	0	3	
at Cal	27	2-5	0-0	0-4	3-5-8	5	0	1	-	-	4
at S. Carolina	15	0-4	0-1	0-0	2-0-2	5	1	1	0	0	0
Tennessee	10	0-2	0-0	0-0	0-1-1	3	0	1	1	0	0
at Alabama	27	1-5	1-3	0-0	2-2-4	4	0	3	1	0	3
at Florida	15	0-9	0-1	0-0	2-5-7	2	0	0	0	0	0
Texas A&M	7	1-2	0-0	0-0	1-2-3	3	0	0	0	0	2
at LSU	15	0-5	0-0	0-0	0-1-1	1	0	1	0	0	0
Auburn	16	2-3	1-2	0-0	0-3-3	3	0	1	0	0	5
at Missouri	14	1-2	0-0	2-3	0-0-0	0	0	0	0	1	
Florida	14	0-4	0-2	1-2	0-1-1	5	0	0	0	0	1
Alabama	13	3-5	0-0	1-1	0-1-1	3	0	2	1	0	7
at Arkansas	11	3-3	0-0	0-2	0-1-1	2	0	2	0	0	6
Miss. State	21	4-6	0-1	0-0	0-6-6	3	0	0	1	0	8
at Ole Miss	14	4-7	1-1	0-0	1-0-1	2	0	1	1	0	9
S. Carolina											
Georgia											
at Vandy											

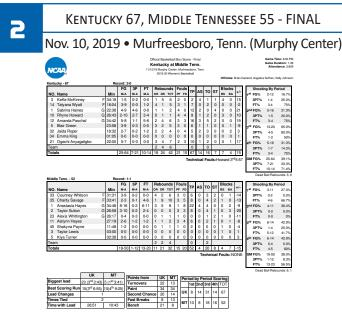
		EXTR	A STATS			
	19-20	Career		19-20	Career	
Scored 10+ Points	4	19	2+ Steals	1	6	
Scored 15+ Points	-	3	Led UK in Scoring	-	2	
Scored 20+ Points	-	1	Led UK in Rebounds	6	13	
Made 3+ 3FG	-	1	Led UK in Assists	-	-	
Double-figure Rebs	1	2	Led UK in Steals	-	1	
Double-doubles	-	1	Led UK in Blocks	2	12	
3+ Assists	-	-				

WOMEN'S BASKETBA



KENTUCKY 67, MOUNT ST. MARY'S 44 - FINAL Nov. 5, 2019 • Lexington, Ky. (Memorial Coliseum) Game Time: 12:02 AV Game Duration: 2:01 Attendence: 2:57 Official Basketball Box Score - Final Mt. St. Mary's at Kentucky КĄ 33.3% 40.0% 100% 23.1% 30.0% 50.0% 50.0% 50.0% 50.0% 50.0% 50.% 50% 50% 50% 50% FG% 3PT% FT% FG% 3PT% FG% 3PT% FT% FG% 3PT% FT% 4FG% 3PT% 4.12 2.5 2.2 3.13 3.10 0.0 4.14 2.4 1.1 4.15 3.8 1.2 15.54 10.27 Rebecca Lee Kendal Bresee Jatarrikah Settle Kayla Agentowicz Michaela Harrisor Bridget Birkhead Taylor Addison Aryna Taylor Maqui Carrillo Add Annaliese Watkin 3-9 2-3 2-13 1-3 1-2 3-5 1-2 2-3 2-9 0-2 0-0 2-4 0-0 0-2 Mikavla Watkins 4 FG% 3PT% FT% 4 FG% 3PT% FT% 4 FG% 3PT% FT% M FG% 3PT% FT% 35.0% 33.3% 0% 33.3% 0.0% 50% 28.6% 50.0% 77.8% 35.3% 33.3% 72.7% 33.3% 27.3% Name KeKe N 1.3 0.0 5.15 0.6 2.4 4.14 2.4 7.9 6.17 3.9 8.11 22.66 6.22 2-2 4-5 0-0 6-8 1-2 1-2 Period by Period Scorin 1st 2nd 3rd 4th T MOUNT 12 9 11 12 44 UK

Notables: This was the second all-time meeting in an exhibition game between Kentucky and Southern Indiana. The Wildcats and Screaming Eagles also played in 2017 with the Wildcats earning a 87-56 win ... Kentucky used a 12-0 run over five minutes of play to end the first quarter on a 18-6 run and take a 22-10 lead into the first quarter break ... The Wildcats forced Southern Indiana into 20 turnovers and scored 35 points off those miscues.



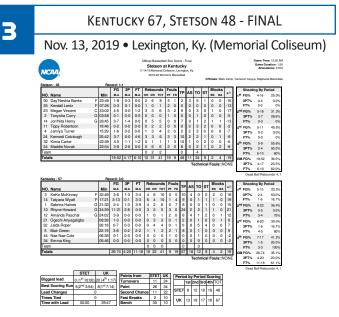
S LIVESTATS

Notables: This was the 22nd all-time meeting between and Middle Tennessee in women's basketball with UK leading the all-time series in games played, 17-5 ... The Wildcats started the third quarter on a 13-0 run (15-0 counting the final two points of the second quarter), which was UK's biggest of the season and the second run of 10-0 or better this season ... Sabrina Haines hit four 3-pointers in the game tying a career high she set back at Arizona State vs. Oregon.

👝 LIVESTATS

1

Notables: After Mount St. Mary's tied the game 18-18 midway through the second quarter, UK went on a 9-0 run to open up the lead before Mount St. Mary's hit a 3-pointer at the buzzer to end the quarter with UK up 27-21 ... Kentucky's 27 points in the first half was its fewest in the first half against a non-conference team since it had 21 against Virginia last season inside Rupp Arena ... UK finished with 29 points off turnovers, 20 paint points and 30 bench points.



😄 LIVESTATS

Notables: The Wildcats scored the first eight points of the game - including the first seven from Rhyne Howard ... Kentucky has scored exactly 67 points in each of its first three games this sea-son ... UK had two players grab 10 or more rebounds tonight – McKinney with 10 and Wyatt with 10 - marking the first time UK has had two players record double-digit rebounds since Evelyn Akhator and Taylor Murray accomplished the feat at LSU in January 2017.



N							'					_			- FI			202)
IN	ov. 1	ь,	Zυ	11;		C	na	ILIC	π	te	S	VI	ne,	, v	a. (.	JPJ	Are	ena)
NCAA						Kent John Pa	ucky ul Jones	Box Sco at Virg Arena, Cl Kentucky	inia		Va.					Game Du	e: 10:00 Ph ration: 2:00 lance: 2:50 Officials	5 P
Kentucky - 50		Be	cord: 4	0													Omenas	
NO. Name 3 KeKe McKinn 14 Tatyana Wya 1 Sabrina Haini 10 Rhyne Howa 12 Amanda Pas- 32 Jaida Roper 21 Ogechi Anya 5 Blair Green 44 Nae Nae Colt Team Totals	att F es G rd G chal G galigbo		FG M-A 2-5 2-6 6-12 4-14 0-5 2-10 0-1 1-3 0-1 17-57	3P M-A 1-2 2-4 2-6 0-2 0-3 0-0 0-1 0-0 6-20	FT N-A 0-0 3-4 3-3 0-0 0-1 0-0 0-0 4-4 10-12	Rebo on on 1 2 0 4 1 2 3 8 2 3 0 3 0 0 1 0 2 5 11 27	1 TOT 3 4 3 11 5 3 0 1 1 7	Fouls PF FD 2 2 3 2 2 3 3 4 1 0 0 0 3 2 20 22 20 2 20 20 2 20 2 20 2 20 2 20 2 20 20 2 20 2 20 2 20 2	TP 5 5 17 13 0 4 0 2 4 0 50	0 2 2 2 1 0 0 7	1 3 1 6 5 2 1 3 1 0 23	ST 2 0 3 0 2 0 0 0 0 7 0 0 0	Blocks BS BA 0 0 0 1 0 2 0 0 1 0 2 0 0 1 0 1 0 1 0 0 0 1 0 0 0 1 0 0 0 1 0 5 Fouls::N	+/- 7 -2 6 -2 -2 2 1 -6 11 3 0NE	1 ⁴¹ FG% 3PT% FT% 2 nd FG% 3PT% FT% 3 rd FG% 3PT% 4 th FG% 3PT% GM FG% 3PT%	ing By Pi 6-15 2-5 1-2 2-14 1-6 2-2 4-14 2-5 2-2 5-14 1-4 5-6 17-57 6-20	40.0% 40.0% 50% 14.3% 16.7% 100% 28.6% 40.0% 100% 35.7% 25.0% 83.3% 29.8% 30.0%	
															FT% Dead	10-12 Ball Reb:	83.3% ounds: 1, 0	
Virginia - 47		Be	FG	3P	FT	Rebo		Fouls	TP	AS	то	ST	Blocks	+/-		ing By Pr		
21 Dani Lawson	ı F	Min 08:36	M-A 0-0	M-A 0-0	M-A 0-0	0R DF 0 1	1 TOT	PF FD 2 0	0	0	0	0	BS BA 0 0	-2	1 st FG% 3PT%	3-12 0-2	25.0% 0.0%	
21 Dani Lawson 4 Dominique To	oussaint G	08:36 37:11	0-0 3-14	0-0 0-3	0-0	0 1 1 4	1	2 0 2 1	0 7	0	6	0	0 0 0	-2 -6	3PT% FT%			
21 Dani Lawson 4 Dominique To 13 Jocelyn Willo	oussaint G oughby G	08:36 37:11 40:00	0-0 3-14 4-10	0-0 0-3 1-4	0-0 1-2 9-9	0 1 1 4 1 10	1 5	2 0 2 1 3 8	0 7 18	0 2 1	6	0	0 0 0 0 0 0	-2 -6 -3	3PT% FT% 2 nd FG%	0-2 6-7 2-9	0.0% 85.7% 22.2%	
21 Dani Lawson 4 Dominique Te 13 Jocelyn Wilo 14 Lisa Jablonov 23 Amandine To	oussaint G oughby G wski G	08:36 37:11 40:00 36:49 15:30	0-0 3-14 4-10 0-3 0-2	0-0 0-3 1-4 0-0 0-2	0-0 1-2 9-9 6-8 0-0	0 1 1 4 1 10 2 3 0 0	1 5 11 5 0	2 0 2 1 3 8 5 4 4 1	0 7 18 6 0	0 2 1 1	6 3 3 3	0 4 3 0	0 0 0 0 0 0 1 0 0 0	-2 -6 -3 4	3PT% FT%	0-2 6-7	0.0% 85.7%	
21 Dani Lawson 4 Dominique Te 13 Jocelyn Wilo 14 Lisa Jablonov 23 Amandine To 1 Carole Miller	oussaint G oughby G wski G oi G	08:36 37:11 40:00 36:49 15:30 31:44	0-0 3-14 4-10 0-3 0-2 2-6	0-0 0-3 1-4 0-0 0-2 0-1	0-0 1-2 9-9 6-8 0-0 1-2	0 1 1 4 1 10 2 3 0 0 0 6	1 5 11 5 0 6	2 0 2 1 3 8 5 4 4 1 1 4	0 7 18 6 0 5	0 2 1 1 0 0	6 3 3 3	0 4 3 0 3	0 0 0 0 0 0 1 0 0 0 1 0	-2 -6 -3 4 1	3PT% FT% 2 nd FG% 3PT% FT% 3 rd FG%	0.2 6-7 2.9 1-6 6-8 2-8	0.0% 85.7% 22.2% 16.7% 75% 25.0%	
21 Dani Lawson 4 Dominique Te 13 Jocelyn Wilo 14 Lisa Jablonov 23 Amandine To 1 Carole Miller 15 Kylie Kornega	oussaint G oughby G wski G ai G ay-Lucas	08:36 37:11 40:00 36:49 15:30 31:44 18:33	0-0 3-14 4-10 0-3 0-2 2-6 3-5	0-0 0-3 1-4 0-0 0-2 0-1 1-1	0-0 1-2 9-9 6-8 0-0 1-2 1-2	0 1 1 4 1 10 2 3 0 0 0 6 0 5	1 5 111 5 0 6 5	2 0 2 1 3 8 5 4 4 1 1 4 5 1	0 7 18 6 0 5 8	0 2 1 1 0 0	6 3 3 3 1 4	0 4 3 0 3 3	0 0 0 0 1 0 1 0 3 0	-2 -6 -3 4 1 0 -1	3PT% FT% 2 nd FG% 3PT% FT% 3 rd FG% 3PT%	0.2 6-7 2.9 1-6 6-8 2.8 1-1	0.0% 85.7% 22.2% 16.7% 75% 25.0% 100.0%	
21 Dani Lawson 4 Dominique Te 13 Jocelyn Wilo 14 Lisa Jablonov 23 Amandine To 1 Carole Miller	oussaint G oughby G wski G si G ay-Lucas	08:36 37:11 40:00 36:49 15:30 31:44	0-0 3-14 4-10 0-3 0-2 2-6	0-0 0-3 1-4 0-0 0-2 0-1	0-0 1-2 9-9 6-8 0-0 1-2	0 1 1 4 1 10 2 3 0 0 0 6	1 5 11 5 0 6	2 0 2 1 3 8 5 4 4 1 1 4	0 7 18 6 0 5	0 2 1 1 0 0	6 3 3 3	0 4 3 0 3	0 0 0 0 1 0 1 0 1 0	-2 -6 -3 4 1	3PT% FT% 2 nd FG% 3PT% FT% 3 rd FG%	0.2 6-7 2.9 1-6 6-8 2-8	0.0% 85.7% 22.2% 16.7% 75% 25.0%	
21 Dani Lawson 4 Dominique To 13 Jocelyn Willo 14 Lisa Jablonov 23 Amandine To 1 Carole Miller 15 Kylie Kornegy 0 Dylan Horton 12 Meg Jefferso Team	oussaint G oughby G wski G si G ay-Lucas	08:36 37:11 40:00 36:49 15:30 31:44 18:33 08:49	0-0 3-14 4-10 0-3 0-2 2-6 3-5 1-2 0-0	0-0 0-3 1-4 0-0 0-2 0-1 1-1 1-2 0-0	0-0 1-2 9-9 6-8 0-0 1-2 1-2 1-2 1-2 0-0 0-0	0 1 1 4 1 10 2 3 0 0 0 6 0 5 0 0 0 0 0 0 0 1	1 5 0 11 5 0 6 5 0 0 0	2 0 2 1 3 8 5 4 4 1 4 1 5 1 5 1 0 0 0 1	0 7 18 6 0 5 8 3 0	0 2 1 1 0 0 0 0	6 3 3 1 4 0 1	0 4 3 0 3 3 0 0	0 0 0 0 0 0 1 0 0 0 1 0 3 0 0 0 0 0 0 0	-2 -6 -3 4 1 0 -1 0 -8	3PT% FT% 2 nd FG% 3PT% FT% 3 rd FG% 3PT% FT% 4 th FG% 3PT%	0-2 6-7 2-9 1-6 6-8 2-8 1-1 2-2 6-13 1-4	0.0% 85.7% 22.2% 16.7% 75% 25.0% 100.0% 100% 46.2% 25.0%	
21 Dani Lawson 4 Dominique To 13 Jocelyn Wilo 14 Lisa Jablonov 23 Amandine To 1 Carole Miller 15 Kylie Korneg; 0 Dylan Horton 12 Meg Jefferso	oussaint G oughby G wski G si G ay-Lucas	08:36 37:11 40:00 36:49 15:30 31:44 18:33 08:49	0-0 3-14 4-10 0-3 0-2 2-6 3-5 1-2	0-0 0-3 1-4 0-0 0-2 0-1 1-1 1-2 0-0	0-0 1-2 9-9 6-8 0-0 1-2 1-2 1-2 0-0	0 1 1 4 1 10 2 3 0 0 0 6 0 5 0 0 0 0 0 0	1 5 0 11 5 0 6 5 0 0 0	2 0 2 1 3 8 5 4 4 1 1 4 5 1 0 0	0 7 18 6 0 5 8 3 0	0 2 1 1 0 0 0 0 4	6 3 3 1 4 0 1 1 22	0 4 3 0 3 3 0 0 0	0 0 0 0 0 0 1 0 0 0 1 0 3 0 0 0 0 0 5 0	-2 -6 -3 4 1 0 -1 0 -8 -3	3PT% FT% 2 nd FG% 3PT% FT% 3 nd FG% 3PT% FT% 4 th FG% 3PT% FT%	0.2 6.7 2.9 1.6 6.8 2.8 1.1 2.2 6.13 1.4 4.6	0.0% 85.7% 22.2% 16.7% 25.0% 100.0% 100.% 100% 46.2% 25.0% 66.7%	
21 Dani Lawson 4 Dominique To 13 Jocelyn Wilo 14 Lisa Jabiono 23 Amandine To 1 Carole Miller 15 Kylie Kornegy 0 Dylan Horton 12 Meg Jefferso Team	oussaint G oughby G wski G si G ay-Lucas	08:36 37:11 40:00 36:49 15:30 31:44 18:33 08:49	0-0 3-14 4-10 0-3 0-2 2-6 3-5 1-2 0-0	0-0 0-3 1-4 0-0 0-2 0-1 1-1 1-2 0-0	0-0 1-2 9-9 6-8 0-0 1-2 1-2 1-2 1-2 0-0 0-0	0 1 1 4 1 10 2 3 0 0 0 6 0 5 0 0 0 0 0 0 0 1	1 5 0 11 5 0 6 5 0 0 0	2 0 2 1 3 8 5 4 4 1 4 1 5 1 5 1 0 0 0 1	0 7 18 6 0 5 8 3 0	0 2 1 1 0 0 0 0 4	6 3 3 1 4 0 1 1 22	0 4 3 0 3 3 0 0 0	0 0 0 0 0 0 1 0 0 0 1 0 3 0 0 0 0 0 0 0	-2 -6 -3 4 1 0 -1 0 -8 -3	3PT% FT% 2 nd FG% 3PT% FT% 3 nd FG% 3PT% FT% 6 th FG% 3PT% FT% 6M FG% 3PT% FT%	0.2 6-7 2.9 1.6 6-8 2.8 1.1 2.2 6-13 1.4 4.6 13.42 3.13 18.23	0.0% 85.7% 22.2% 16.7% 75% 25.0% 100.0% 100% 46.2% 25.0%	
21 Dani Lawson 4 Dominique T7 3 Jocelyn Willo 23 Amardine T0 1 Carole Miller 15 Kylle Kornegy 0 Dylan Horton 12 Meg Jefferso Team Totals	ussaint G xughby G wski G zi G sy-Lucas m	08:36 37:11 40:00 36:49 15:30 31:44 18:33 08:49 02:48	0-0 3-14 4-10 0-3 0-2 2-6 3-5 1-2 0-0 13-42	0-0 0-3 1-4 0-0 0-2 0-1 1-1 1-2 0-0 3-13	0-0 1-2 9-9 6-8 0-0 1-2 1-2 0-0 0-0 18-23	0 1 1 4 1 10 2 3 0 0 0 6 0 5 0 0 0 0 0 0 1 4 30	1 5 11 5 0 6 5 0 0 0 1 1 0 34	2 0 2 1 3 8 5 4 4 1 1 4 5 1 0 0 0 1 22 20	0 7 18 6 0 5 8 3 0 0 47	0 2 1 1 0 0 0 0 0 4 Te	6 3 3 1 4 0 1 1 22 chnie	0 4 3 0 3 3 0 0 0	0 0 0 0 0 0 1 0 0 0 1 0 3 0 0 0 0 0 5 0	-2 -6 -3 4 1 0 -1 0 -8 -3	3PT% FT% 2 nd FG% 3PT% FT% 3 nd FG% 3PT% FT% 6 th FG% 3PT% FT% 6M FG% 3PT% FT%	0.2 6-7 2.9 1.6 6-8 2.8 1.1 2.2 6-13 1.4 4.6 13.42 3.13 18.23	0.0% 85.7% 22.2% 16.7% 25.0% 100.0% 100% 46.2% 46.2% 31.0% 23.1% 78.3%	
21 Davi Lawson 4 Deminique Ti 13 Jocalyn Willo 14 Lisa Jablonov 23 Amardine To 24 Carole Miller 15 Kylie Korneg: 0 Dylan Hotton 12 Mag Jeffero 12 Mag Jeffero Totals Biggest lead Best Scoring Run Coring Run	USSAINT G NUGHDY G WSki G ay-Lucas in 7 (3 rd 5:00) 4 10(3 rd 5:00) 5	08:36 37:11 40:00 36:49 15:30 31:44 18:33 08:49 02:48	0-0 3-14 4-10 0-3 0-2 2-6 3-5 1-2 0-0 13-42 49) P	0-0 0-3 1-4 0-0 0-2 0-1 1-1 1-2 0-0 3-13 3-13	0-0 1-2 9-9 6-8 0-0 1-2 1-2 1-2 0-0 0-0 18-23	0 1 1 4 1 10 2 3 0 0 0 6 0 5 0 0 0 0 0 1 4 30 UK 15 18	1 5 0 11 5 0 6 5 0 0 1 1 0 34	2 0 2 1 3 8 5 4 4 1 1 4 5 1 0 0 0 1 22 20	0 7 18 6 0 5 8 3 0 0 0 47 0 0	0 2 1 1 0 0 0 0 0 4 Te	6 3 3 3 1 4 0 1 1 222 chnie 3rd	0 4 3 0 3 3 0 0 13 cal F	0 0 0 0 0 0 1 0 0 0 1 0 3 0 0 0 0 0 5 0 5 0	-2 -6 -3 4 1 0 -1 0 -8 -3	3PT% FT% 2 nd FG% 3PT% FT% 3 nd FG% 3PT% FT% 6 th FG% 3PT% FT% 6M FG% 3PT% FT%	0.2 6-7 2.9 1.6 6-8 2.8 1.1 2.2 6-13 1.4 4.6 13.42 3.13 18.23	0.0% 85.7% 22.2% 16.7% 25.0% 100.0% 100% 46.2% 46.2% 31.0% 23.1% 78.3%	
21 Dani Lawaon 4 Dominique Ti 3 Jocelyn Willo 14 Lisa Jablonov 2 Amandine To 1 Carole Miler 5 Kylie Korneg; 0 Dylan Horton 12 Meg Jefferso Team Totals Biggest lead	USSaint G sughby G wski G si G sy-Lucas in 7 (3 rd 5:00) 4	08:36 37:11 40:00 36:49 15:30 31:44 18:33 08:49 02:48 02:48	0-0 3-14 4-10 0-3 0-2 2-6 3-5 1-2 0-0 13-42 P T P T P T P S S S S S S S S	0-0 0-3 1-4 0-0 0-2 0-1 1-1 1-2 0-0 3-13 3-13	0-0 1-2 9-9 6-8 0-0 1-2 1-2 1-2 0-0 0-0 0-0 18-23	0 1 1 4 1 10 2 3 0 0 0 6 0 5 0 0 0 0 0 1 4 30 UK 15 18	1 5 0 11 5 0 6 5 0 0 1 1 0 34	2 0 2 1 3 8 5 4 4 1 1 4 5 1 0 0 0 1 22 20	0 7 18 6 0 5 8 3 0 0 47 47 47 15	0 2 1 1 0 0 0 0 0 4 Te 2nd 7	6 3 3 1 4 0 1 1 22 chnic 3rd 12	0 4 3 0 3 0 0 13 cal F Sco 4th	ring TOT 50	-2 -6 -3 4 1 0 -1 0 -8 -3	3PT% FT% 2 nd FG% 3PT% FT% 3 nd FG% 3PT% FT% 6 th FG% 3PT% FT% 6M FG% 3PT% FT%	0.2 6-7 2.9 1.6 6-8 2.8 1.1 2.2 6-13 1.4 4.6 13.42 3.13 18.23	0.0% 85.7% 22.2% 16.7% 25.0% 100.0% 100% 46.2% 46.2% 31.0% 23.1% 78.3%	
21 Dam Lawson 4 Dominique Tr 3 Jocelyn Willo 23 Amardine To 15 Kylie Korneg: 0 Dylan Horton 12 Meg Jefferso Team Totals Biggest lead Best Scoring Rum Lead Changes	USSaint G ughby G wski G ay-Lucas ay-Lucas ay- 7 (3 rd 5:00) 4 10(3 rd 5:00) 4 4	08:36 37:11 40:00 36:49 15:30 31:44 18:33 08:49 02:48 02:48	0-0 3-14 4-10 0-3 0-2 2-6 3-5 1-2 0-0 13-42 P F F F F	0-0 0-3 1-4 0-0 0-2 0-1 1-1 1-2 0-0 3-13 3-13	0-0 1-2 9-9 6-8 0-0 1-2 1-2 1-2 0-0 0-0 0-0 18-23	0 1 1 4 1 10 2 3 0 0 0 6 0 5 0 0 0 0 0 1 4 30 UK 15 18 20 10	1 5 0 11 5 0 6 5 0 0 0 1 1 0 34 UVA 18 16 4	2 0 2 1 3 8 5 4 4 1 1 4 5 1 0 0 0 1 22 20 Peri	0 7 18 6 0 5 8 3 0 0 47 47 47 15	0 2 1 1 0 0 0 0 0 0 4 Te 2nd	6 3 3 1 4 0 1 1 22 chnic 3rd 12	0 4 3 0 3 3 0 0 13 cal F	0 0 0 0 0 0 1 0 0 0 1 0 3 0 0 0 0 0 5 0 5 0 5 0 70015::N	-2 -6 -3 4 1 0 -1 0 -8 -3	3PT% FT% 2 nd FG% 3PT% FT% 3 nd FG% 3PT% FT% 6 th FG% 3PT% FT% 6M FG% 3PT% FT%	0.2 6-7 2.9 1.6 6-8 2.8 1.1 2.2 6-13 1.4 4.6 13.42 3.13 18.23	0.0% 85.7% 22.2% 16.7% 25.0% 100.0% 100% 46.2% 46.2% 31.0% 23.1% 78.3%	

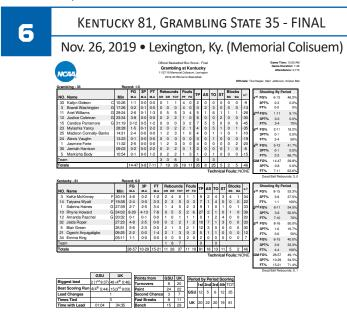
2019-20 GAME REVIEWS

5

KENTUCKY 79, MOREHEAD STATE 54 - FINAL Nov. 21, 2019 • Lexington, Ky. (Memorial Coliseum) Official Basketball Box Score Morehead St. at Kent NC AL 2:9 1:4 8:9 3:8 0:2 5:6 7:16 2:5 3:3 4:14 0:3 3:6 16:47 3:14 22.29 25.09 88.99 37.59 43.89 43.89 40.09 1009 28.69 0.09 509 34.09 21.49 3PT% FT% 3PT% FT% FG% 3PT% FT% FG% 3PT% FT% AFG% 3PT% 6-6 4-4 1-1 0-0 3-4 3-3 0-0 1-4 0-0)-3 3-9 1-3 0-0 4-9 -10 zmyn Els 47.49 66.79 50.09 30.09 47.19 50.09 509 15.89 0.09 1009 39.79 34.49 FG% 3PT% 9-19 4-6 5-10 9-18 3-10 0-1 8-17 4-8 3-6 3-19 0-8 2-2 29-73 11-22 0-3 3-4 1-2 0-0 5-8 0-0 1-2 MSU) (1st 10:00) 34 (3rd 4:11) (3rd 1:25) 10(1st 1:56)

or LIVESTATS

Notables: The Wildcats finished the win 50-47, marking the first time UK has scored 50 points or fewer in a win since defeating Louisville Dec. 2, 2012 ... UK forced 22 turnovers in the game and have forced 20 turnovers or more in every game this season ... This was the second all-time meeting between Kentucky and Virginia in women's basketball with UK holding a 2-0 lead ... The Wildcats lost the tip for the first time this season.

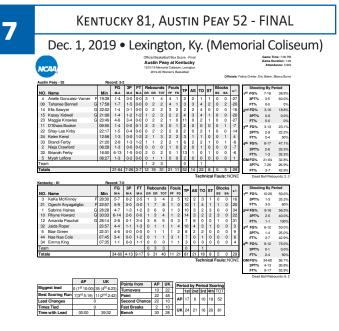


S LIVESTATS

Notables: The Wildcats' 42-17 (+25) lead at halftime was its largest halftime lead of the season ... Kentucky took control of the game by outscoring the Tigers 22-5 in the second quarter ... Overall, UK ended the first half on a 21-2 run which was part of a 13-0 run ... The Tigers scored five points in the second quarter and six points in the third quarter, which was their second and third fewest points scoring in a quarter this season ... GSU's 35 points was a season low.

😄 LIVESTATS

Notables: This was the 37th all-time meeting between Kentucky and Morehead State in women's basketball ... UK leads the all-time series 32-5, including 22-1 in Lexington ... UK has won 15 games in a row against the Eagles ... UK scored a season high 79 points behind a season-high 39.7 percent from the field ... UK had a season-high 18 assists in the game and a season-low six turnovers.



😓 LIVESTATS

Notables: Kentucky scored 24 points in the first quarter, which was its second most first-quarter points this season ... Kentucky shot a season-high 56.7 percent from the field in the game, going 34-of-60 from the field ... UK had five players score in double figures in the game, which was a season high ... UK scored a season-high 48 points in the paint in the game ... UK took control of the game in the second quarter by starting the stanza on a 18-2 run.

KENTUCKY

8

2019-20 GAME R

9

KENTUCKY 86, CHARLOTTE 36 - FINAL

Dec. 4, 2019 • Lexington, Ky. (Memorial Coliseum)

vc	aa)							4/19 Me 2019-2	morial	Colae	am, Le	xingto			on	ficials:	Brian Ha	ali, Meadow Ove	Attend	ration: 1:43 lance: 4,640 risena Tobi
hari	otte - 39		Re	cord: 6-													_			
	N			FG	3P M-A	FT	Re	boun		Foul:		P A	s то	ST	Ble	ocks	+/-	Shooti 1 st FG%	ng By Pe	
34	Name Dara Pearson	F	Min 10:04	0-0	0-0	0-0	1	0		1 (1	0	0	1	0	-13	1** FG% 3PT%	4-14	28.6%
34	Christian Hithe	G	19:04	0-0	0-0	0-0	2	0		2 0				0	0	0	-13	3P1%	1-6	16.7%
3	Mariah Linney	G	28:07	2-12	2.9	0-0	2	4		2 0				1	0	1	-20	and FG%	6.10	60.0%
5	Jade Phillips	G	27:41	3.7	0.1	0-0	1	5		0 0				1	1	0	-22			
	Jade Philips Jada McMilian	G	27:41	3-7	0-0	1-1	1	1		3 2				0	0	0	-19	3PT% FT%	0-0 1-3	0.0%
	Octavia Jett-Wilson	G	22:00	3-6	0-1	0-1	0	1		1 1				0	0	0	-24			
40	Jazmin Harris		16:01	4-10	0-0	0-0	0	5		0 0				0	0	1	-8	3 rd FG%	5-14	35.7%
	Maddie Moore		18:18	1-6	0-2	0-2	3	1		2 2				0	1	0	-34	3PT% FT%	1-4	25.0%
14	Lauren Harley		18:18	2-3	0-2	0-2	3	3		2 2				1	0	0	-34			0%
20	Sierra McCullough		07:56	2.3	0-0	0-0	0	2		3 0				0	0	0	-17	4 th FG%	3-18	16.7%
11	Rinnah Green		07:56	0-3	0.2	0-0	0	2		2 0				1	0	1	-16	3PT%	0-7	0.0%
2	Cali Konek		03:37	0-2	0.2	0-0	0	0		0 0				0	0	0	-11	FT%	0-0	0%
Fear		-	00.07	02	0.5	0.0	0	1	1	v .	0		2		v		200	GM FG%	18-56	32.1%
ota		-		18-56	2-17	1-4	11			19 F				4	3	3	-47	3PT%	2-17	11.8%
013	IS									19 5								ET%	1.4	25.0%
antu	icky - 86		Re	cord: 8-	0 3P	F	r	Rebo	unds	Fo		-			I R	uls::N		Dead	Ball Reb:	ands: 1, 0
NO.	Name		Min	FG M-A	3P M-A	м.	A I	OR DF	тот	PF	uls FD	TP	AS 1	'0 S'	тв	locks s BA	+/-	Dead Shooti 1 st FG%	ng By Pe 10-16	ariod 62.5%
10 .	Name KeKe McKinney	F	Min 23:31	FG M-A 3-5	3P M-A 1-2	M-	A	0 2	2	PF 0	uls FD 0	7	AS 1	0 S	T B B	locks s BA	+/-	Dead Shooti 1 st FG% 3PT%	ng By Po 10-16 5-7	eriod 62.5% 71.4%
NO. 3 14	Name KeKe McKinney Tatyana Wyatt	F	Min 23:31 20:48	FG M-A 3-5 4-8	3P M-A 1-2 1-1	M- 0-	a 0	0 2 3 2	2 5	рт 0 2	uls 70 0 2	79	AS 1	7 0 S 2 1 1 0	T B B: 0 0	locks s sa 0 0 0 0	+/- 33 24	Dead Shooti 1 st FG% 3PT% FT%	ng By Pe 10-16 5-7 4-5	eriod 62.5% 71.4% 80%
NO. 3 14 1	Name KeKe McKinney Tatyana Wyatt Sabrina Haines	F	Min 23:31 20:48 31:40	FG M-A 3-5 4-8 5-8	3P M-A 1-2 1-1 3-4	M- 0- 3-	a 0 0 5	0 2 3 2 1 4	2 5 5	0 2 1	uls FD 0 2 2	7 9 16	AS 1 1 0 3	0 S	T B B: 0 0 2 0	locks s BA 0 0 0 0	+/- 33 24 42	Dead Shooti 1 st FG% 3PT% FT% 2 rd FG%	ng By Pe 10-16 5-7 4-5 6-16	eriod 62.5% 71.4% 80% 37.5%
NO. 3 14 1 10	Name KeKe McKinney Tatyana Wyatt Sabrina Haines Rhyne Howard	F G G	Min 23:31 20:48 31:40 32:00	FG M-A 3-5 4-8 5-8 10-18	3P M-A 1-2 1-1 3-4 2-7	M- 0- 3- 7-	a 1 0 5 8	0 2 3 2 1 4 2 5	2 5 5 7	PF 0 2 1 0	0 2 6	7 9 16 29	AS 1 1 0 3 2	70 S 2 1 1 0 0 2 1 4	T B B 0 0 2 0 4 0	locks s BA 0 0 0 0 1 0	+/- 33 24 42 33	Dead Shooti 1# FG% 3PT% FT% 2nd FG% 3PT%	ng By Pe 10-16 5-7 4-5 6-16 1-5	eriod 62.5% 71.4% 80% 37.5% 20.0%
NO. 3 14 1 10 12	Name KeKe McKinney Tatyana Wyatt Sabrina Haines Rhyne Howard Amanda Paschal	F	Min 23:31 20:48 31:40 32:00 21:30	FG M-A 3-5 4-8 5-8 10-18 1-4	3P M-A 1-2 1-1 3-4 2-7 0-0	M- 0- 3- 7- 1-	a 0 0 5 8 2	0 2 3 2 1 4 2 5 1 4	2 5 5 7 5	0 2 1 0 1	uls FD 2 2 6 3	7 9 16 29 3	AS 1 0 3 2 5	70 S 2 1 1 0 0 2 1 4 0 1	T B B: 0 0 2 0 4 0	locks s BA 0 0 0 0 1 0 1 0 1 0	+/- 33 24 42 33 29	Dead Shooti 1# FG% 3PT% FT% 2nd FG% 3PT% FT%	ng By Pe 10-16 5-7 4-5 6-16 1-5 2-3	eriod 62.5% 71.4% 80% 37.5% 20.0% 66.7%
NO. 3 14 1 10 12 5	Name KeKe McKinney Tatyana Wyatt Sabrina Haines Rhyne Howard Amanda Paschal Blair Green	F G G	Min 23:31 20:48 31:40 32:00 21:30 19:52	FG M-A 3-5 4-8 5-8 10-18 1-4 1-6	3P M-A 1-2 1-1 3-4 2-7 0-0 1-2	M- 0- 3- 7- 1- 2-	A 0 0 5 8 2 2	0 2 3 2 1 4 2 5 1 4 1 2	2 5 5 7 5 3	0 2 1 0 1 1	uls 70 2 2 6 3 1	7 9 16 29 3 5	AS 1 0 3 2 5 1	70 S 2 1 1 0 0 2 1 4 0 1 1 1	T B B: 0 0 0 0 0 1 1 1	locks s ma 0 0 0 0 1 0 1 0 1 1	+/- 33 24 42 33 29 21	Dead Shooti 1 st FG% 3PT% FT% 2 nd FG% 3 rd FG%	ng By Pe 10-16 5-7 4-5 6-16 1-5 2-3 6-13	eriod 62.5% 71.4% 80% 37.5% 20.0% 66.7% 46.2%
NO. 3 14 1 10 12 5 21	Name KeKe McKinney Tatyana Wyatt Sabrina Haines Rhyne Howard Amanda Paschal Blair Green Ogechi Anyagaligbo	F G G	Min 23:31 20:48 31:40 32:00 21:30 19:52 12:23	FG M-A 3-5 4-8 5-8 10-18 1-4 1-6 1-3	3P MA 1-2 1-1 3-4 2-7 0-0 1-2 0-0	M- 0- 3- 7- 1- 2- 0-	A 0 0 5 8 2 2 0	0 2 3 2 1 4 2 5 1 4 1 2 1 2 1 3	2 5 5 7 5 3 4	0 2 1 0 1 1 1 0	0 2 2 6 3 1 1	7 9 16 29 3 5 2	AS 1 0 3 2 5 1 0	'O S'' 2 1 1 0 2 1 4 0 1 1 1 0 0 0	T B B D 0 D 0 D 0 D 0 D 0 D 0 D 0 D 0	locks s BA 0 0 0 0 1 0 1 0 1 1 0	+/- 33 24 42 33 29 21 11	Dead Shootii 1 st FG% 3PT% FT% 2 nd FG% 3 rd FG% 3PT%	ng By Pe 10-16 5-7 4-5 6-16 1-5 2-3 6-13 1-2	eriod 62.5% 71.4% 80% 37.5% 20.0% 66.7% 46.2% 50.0%
NO. 3 14 1 10 12 5 21 32	Name KeKe McKinney Tatyana Wyatt Sabrina Haines Rhyne Howard Amanda Paschal Blair Green Ogechi Anyagaligbo Jaida Roper	F G G	Min 23:31 20:48 31:40 32:00 21:30 19:52 12:23 23:08	FG M-A 3-5 4-8 5-8 10-18 1-4 1-6 1-3 2-6	3P MA 1-2 1-1 3-4 2-7 0-0 1-2 0-0 1-4	M- 0- 3- 7- 1- 2- 0- 5-	A 0 0 5 8 2 2 0 6	0 2 3 2 1 4 2 5 1 4 1 2 1 3 0 2	2 5 5 7 5 3 4 2	PF 0 2 1 0 1 1 1 0 0 0 0	0 2 2 6 3 1 1 3	7 9 16 29 3 5 2 10	AS 1 0 3 2 5 1 0 4	'O S'' 2 1 1 0 0 1 1 1 0 0 1 1 0 0 1 0	T B 1 0 0 0 2 0 1 1 1 1 0 1 0 0	locks s BA 0 0 0 0 1 0 1 0 1 1 0 0 0	+/- 33 24 42 33 29 21 11 24	Dead Shooti 1 st FG% 3PT% FT% 2 nd FG% 3PT% 5 rd FG% 3PT% FT%	ng By Pe 10-16 5-7 4-5 6-16 1-5 2-3 6-13 1-2 5-5	eriod 62.5% 71.4% 80% 37.5% 68.7% 46.2% 50.0% 100%
NO. 3 14 1 10 12 5 21 32 44	Name KeKe McKinney Tatyana Wyatt Sabrina Haines Rhyne Howard Amanda Paschal Blair Green Ogechi Anyagaligbo Jaida Roper Nae Nae Cole	F G G	Min 23:31 20:48 31:40 32:00 21:30 19:52 12:23 23:08 08:23	FG M-A 3-5 4-8 5-8 10-18 1-4 1-6 1-3 2-6 1-1	3P M-A 1-2 1-1 3-4 2-7 0-0 1-2 0-0 1-4 0-0	M- 0- 3- 7- 1- 2- 0- 5- 0- 0-	A 0 0 5 8 2 2 0 6 0	0 2 3 2 1 4 2 5 1 4 1 2 1 3 0 2 1 0	2 5 5 7 5 3 4 2 1	0 2 1 0 1 1 0 1 0 0 0 0	uls ro 2 6 3 1 1 3 1	7 9 16 29 3 5 2 10 2	AS 1 0 3 2 5 1 0 4 0	'O S' 2 1 1 0 0 2 1 4 0 1 1 1 0 0 1 0 0 1 0 1 0 1	T B B D 0 0 2 0 1 1 1 1 1 0 1 0 0 0 0 0 0 0 1 1 0	locks s BA 0 0 0 0 1 0 1 0 1 1 0 0 0 0 0	+/- 33 24 42 33 29 21 11 24 12	Dead Shooti 1 st FG% 3PT% FT% 2 nd FG% 3 rd FG% 3 rd FG% 4 th FG%	ng By Pe 10-16 5-7 4-5 6-16 1-5 2-3 6-13 1-2 5-5 7-17	atiod 62.5% 71.4% 80% 37.5% 68.7% 46.2% 50.0% 100% 41.2%
NO. 3 14 1 10 12 5 21 32 44 34	Name KeKe McKinney Tatyana Wyatt Sabrina Haines Bhyne Howard Amanda Paschal Blair Green Ogechi Anyagaligbo Jaida Roper Nae Nae Cole Emma King	F G G	Min 23:31 20:48 31:40 32:00 21:30 19:52 12:23 23:08	FG M-A 3-5 4-8 5-8 10-18 1-4 1-6 1-3 2-6	3P MA 1-2 1-1 3-4 2-7 0-0 1-2 0-0 1-4	M- 0- 3- 7- 1- 2- 0- 5-	A 0 0 5 8 2 2 0 6 0	0 2 3 2 1 4 2 5 1 4 1 2 1 3 0 2 1 0 0 0	2 5 5 7 5 3 4 2 1 0	PF 0 2 1 0 1 1 1 0 0 0 0	0 2 2 6 3 1 1 3	7 9 16 29 3 5 2 10 2 3	AS 1 1 0 3 2 5 1 0 4 0 0 0	'O S' 2 1 1 0 2 1 4 1 0 1 1 1 0 0 1 0 0 1 0 0 0 1 0 0	T B B D 0 0 2 0 1 1 1 1 1 0 0 0 0 0 0 0 0 0 0 0 0 0 0	locks s BA 0 0 0 0 1 0 1 0 1 1 0 0 0 0 0	+/- 33 24 42 33 29 21 11 24	Dead Shooti 1 st FG% 3PT% FT% 2 nd FG% 3 rd FG% 3PT% FT% 4 th FG% 3PT%	ng By Pe 10-16 5-7 4-5 6-16 1-5 2-3 6-13 1-2 5-5 7-17 3-8	ariod 62.5% 71.4% 80% 37.5% 66.7% 66.7% 46.2% 50.0% 100% 41.2% 37.5%
NO. 3 14 1 10 12 5 21 32 44 34 Fear	Name Kacke McKinney Tatyana Wyatt Sabrian Haines Rhyne Howard Amanda Paschal Blair Green Digechi Anyagaligbo Jaida Roger Nae Nae Cole Emma King n	F G G	Min 23:31 20:48 31:40 32:00 21:30 19:52 12:23 23:08 08:23	FG M-A 3-5 4-8 5-8 10-18 1-4 1-6 1-3 2-6 1-1 1-3	3P M-A 1-2 1-1 3-4 2-7 0-0 1-2 0-0 1-4 0-0 1-2 0-0 1-2	M- 0- 3- 7- 1- 2- 0- 5- 0- 0- 0-	a 0 0 5 5 8 2 2 2 0 6 0 0 0	0 2 3 2 1 4 2 5 1 4 1 2 1 3 0 2 1 0 0 0 1 4	2 5 5 7 5 3 4 2 1 0 5	PF 0 2 1 0 1 1 1 0 0 0 0 0	uls ro 0 2 6 3 1 1 3 1 0	7 9 16 29 3 5 2 10 2 3 0	AS 1 1 0 3 2 5 1 0 4 0 0 0	'O S' 2 1 1 0 0 2 1 4 0 1 1 1 0 0 1 0 0 1 0 1 0 1 0 2	T B 51 0 0 0 2 00 1 1 1 1 1 1 0 1 0 1 0 0 0 0	locks s BA 0 0 0 0 1 0 1 1 0 0 0 0 0 0 0 0 0 0 0 0	+/- 33 24 42 33 29 21 11 24 12 6	Dead Shooti 1# FG% 3PT% 2md FG% 3PT% 5md FG% 3PT% 5md FG% 3PT% 4 th FG% 3PT% 5PT%	ng By Pe 10-16 5-7 4-5 6-16 1-5 2-3 6-13 1-2 5-5 7-17 3-8 7-10	ariod 62.5% 71.4% 80% 37.5% 66.7% 46.2% 50.0% 100% 41.2% 37.5% 70%
NO. 3 14 1 10 12 5 21 32 44 34 Tear	Name Kacke McKinney Tatyana Wyatt Sabrian Haines Rhyne Howard Amanda Paschal Blair Green Digechi Anyagaligbo Jaida Roger Nae Nae Cole Emma King n	F G G	Min 23:31 20:48 31:40 32:00 21:30 19:52 12:23 23:08 08:23	FG M-A 3-5 4-8 5-8 10-18 1-4 1-6 1-3 2-6 1-1 1-3	3P M-A 1-2 1-1 3-4 2-7 0-0 1-2 0-0 1-4 0-0	M- 0- 3- 7- 1- 2- 0- 5- 0- 0- 0-	a 0 0 5 5 8 2 2 2 0 6 0 0 0	0 2 3 2 1 4 2 5 1 4 1 2 1 3 0 2 1 0 0 0	2 5 5 7 5 3 4 2 1 0 5	PF 0 2 1 0 1 1 1 0 0 0 0 0	uls ro 0 2 6 3 1 1 3 1 0	7 9 16 29 3 5 2 10 2 3 0	AS 1 1 0 3 2 5 1 0 4 0 0 1 1 1 1 1 1 1 1 1 1 1 1 1	'O S' 2 1 1 0 0 2 11 4 0 1 1 1 0 0 11 1 0 0 11 0 0 1 0 1 0 0 12 2	T B 1 0 2 0 1 1 1 1 1 1 1 1 1 1 0 1 0 0 0 0	locks s mA 0 0 0 0 1 0 1 0 1 1 1 0 0 0 0 0 1 1 1 3	+/- 33 24 42 33 29 21 11 24 12 6 47	Dead Shooli 1 ⁴¹ FG% 3PT% FT% 2 ⁴⁴ FG% 3PT% 5 ⁴⁴ FG% 3PT% 5PT% 4 ⁴⁶ FG% 3PT% 5PT% 60M FG%	ng By Pe 10-16 5-7 4-5 6-16 1-5 2-3 6-13 1-2 5-5 7-17 3-8 7-10 29-62	ariod 62.5% 71.4% 80% 37.5% 66.7% 46.2% 50.0% 100% 41.2% 37.5% 70% 46.8%
NO. 3 14 1 10 12 5 21 32 44 34 Tear	Name Kacke McKinney Tatyana Wyatt Sabrian Haines Rhyne Howard Amanda Paschal Blair Green Digechi Anyagaligbo Jaida Roger Nae Nae Cole Emma King n	F G G	Min 23:31 20:48 31:40 32:00 21:30 19:52 12:23 23:08 08:23	FG M-A 3-5 4-8 5-8 10-18 1-4 1-6 1-3 2-6 1-1 1-3	3P M-A 1-2 1-1 3-4 2-7 0-0 1-2 0-0 1-4 0-0 1-2 0-0 1-2	M- 0- 3- 7- 1- 2- 0- 5- 0- 0- 0-	a 0 0 5 5 8 2 2 2 0 6 0 0 0	0 2 3 2 1 4 2 5 1 4 1 2 1 3 0 2 1 0 0 0 1 4	2 5 5 7 5 3 4 2 1 0 5	PF 0 2 1 0 1 1 1 0 0 0 0 0	uls ro 0 2 6 3 1 1 3 1 0	7 9 16 29 3 5 2 10 2 3 0	AS 1 1 0 3 2 5 1 0 4 0 0 1 1 1 1 1 1 1 1 1 1 1 1 1	'O S' 2 1 1 0 0 2 11 4 0 1 1 1 0 0 11 1 0 0 11 0 0 1 0 1 0 0 12 2	T B 1 0 2 0 1 1 1 1 1 1 1 1 1 1 0 1 0 0 0 0	locks s BA 0 0 0 0 1 0 1 1 0 0 0 0 0 0 0 0 0 0 0 0	+/- 33 24 42 33 29 21 11 24 12 6 47	Dead Shootii 1 nd FOS 3PT% FT% 2 nd FOS 3 rd FOS 3PT% FT% 4 th FOS 3PT% FT% GM FOS 3PT%	ng By Pe 10-16 5-7 4-5 6-16 1-5 2-3 6-13 1-2 5-5 7-17 3-8 7-10 29-62 10-22	eriod 62.5% 71.4% 80% 37.5% 66.7% 46.2% 50.0% 100% 41.2% 37.5% 46.8% 46.8% 45.5%
NO. 3 14 1 10 12 5 21 32 44 34 Tear	Name Kacke McKinney Tatyana Wyatt Sabrian Haines Rhyne Howard Amanda Paschal Blair Green Digechi Anyagaligbo Jaida Roger Nae Nae Cole Emma King n	F G G	Min 23:31 20:48 31:40 32:00 21:30 19:52 12:23 23:08 08:23	FG M-A 3-5 4-8 5-8 10-18 1-4 1-6 1-3 2-6 1-1 1-3	3P M-A 1-2 1-1 3-4 2-7 0-0 1-2 0-0 1-4 0-0 1-2 0-0 1-2	M- 0- 3- 7- 1- 2- 0- 5- 0- 0- 0-	a 0 0 5 5 8 2 2 2 0 6 0 0 0	0 2 3 2 1 4 2 5 1 4 1 2 1 3 0 2 1 0 0 0 1 4	2 5 5 7 5 3 4 2 1 0 5	PF 0 2 1 0 1 1 1 0 0 0 0 0	uls ro 0 2 6 3 1 1 3 1 0	7 9 16 29 3 5 2 10 2 3 0	AS 1 1 0 3 2 5 1 0 4 0 0 1 1 1 1 1 1 1 1 1 1 1 1 1	'O S' 2 1 1 0 0 2 11 4 0 1 1 1 0 0 11 1 0 0 11 0 0 1 0 1 0 0 12 2	T B 1 0 2 0 1 1 1 1 1 1 1 1 1 1 0 1 0 0 0 0	locks s mA 0 0 0 0 1 0 1 0 1 1 1 0 0 0 0 0 1 1 1 3	+/- 33 24 42 33 29 21 11 24 12 6 47	Deald Shootii 1#1 FG% 3PT% FT% 2rd FG% 3PT% FT% 3 rd FG% 3PT% FT% GM FG% 3PT% FT%	ng By Pe 10-16 5-7 4-5 6-16 1-5 2-3 6-13 1-2 5-5 7-17 3-8 7-10 29-62 10-22 18-23	ariod 62.5% 71.4% 80% 37.5% 20.0% 68.7% 50.0% 100% 41.2% 37.5% 70% 46.8% 70% 45.5% 78.3%
NO. 3 14 1 10 12 5 21 32 44 34 Tear	Name Kacke McKinney Tatyana Wyatt Sabrian Haines Rhyne Howard Amanda Paschal Blair Green Digechi Anyagaligbo Jaida Roger Nae Nae Cole Emma King n	F G G	Min 23:31 20:48 31:40 32:00 21:30 19:52 12:23 23:08 08:23	FG 8-A 3-5 4-8 5-8 10-18 1-4 1-6 1-3 2-6 1-1 1-3 29-62	3P MA 1-2 1-1 3-4 2-7 0-0 1-2 0-0 1-2 0-0 1-4 0-0 1-2 10-22	M. 0- 0- 3- 7- 1- 2- 0- 5- 0- 0- 0- 0- 18-	A 0 0 0 5 8 2 2 2 0 6 0 0 0 2 3	0 2 3 2 1 4 2 5 1 4 2 5 1 4 1 2 1 3 0 2 1 0 0 0 1 4 11 2 6	1 TOT 2 5 5 7 5 3 4 2 1 0 5 3 9 39	PF 0 2 1 0 1 1 0 0 0 0 0 0 5	uls ro 0 2 6 3 1 1 3 1 0	7 9 16 29 3 5 2 10 2 3 0	AS 1 1 0 3 2 5 1 0 4 0 0 1 1 1 1 1 1 1 1 1 1 1 1 1	'O S' 2 1 1 0 0 2 11 4 0 1 1 1 0 0 11 1 0 0 11 0 0 1 0 1 0 0 12 2	T B 1 0 2 0 1 1 1 1 1 1 1 1 1 1 0 1 0 0 0 0	locks s mA 0 0 0 0 1 0 1 0 1 1 1 0 0 0 0 0 1 1 1 3	+/- 33 24 42 33 29 21 11 24 12 6 47	Deald Shootii 1#1 FG% 3PT% FT% 2rd FG% 3PT% FT% 3 rd FG% 3PT% FT% GM FG% 3PT% FT%	ng By Pe 10-16 5-7 4-5 6-16 1-5 2-3 6-13 1-2 5-5 7-17 3-8 7-10 29-62 10-22 18-23	eriod 62.5% 71.4% 80% 37.5% 66.7% 46.2% 50.0% 100% 41.2% 37.5% 46.8% 46.8% 45.5%
NO. 3 14 1 10 12 5 21 32 44 34 Tear Tota	Name KeKe Ma Kinney Talyana Wyati Sakina Nanes Rhyne Howard Amarda Pazchal Biar Green Ogech Anyagaligbo Jadia Roper Nae Nae Cole Emma King 1 s	FGGG	Min 23:31 20:48 31:40 32:00 21:30 19:52 12:23 23:08 08:23 06:45	FG 8-A 3-5 4-8 5-8 10-18 1-4 1-6 1-3 2-6 1-1 1-3 29-62	3P MA 1.2 1.1 3.4 2.7 0.0 1.2 0.0 1.4 0.0 1.2 10.22 Points	M- 0- 0- 3- 7- 1- 2- 0- 5- 0- 0- 5- 0- 0- 18- 18-	A 0 0 0 5 8 2 2 2 0 6 0 0 0 2 3	0 2 3 2 1 4 2 5 1 4 2 5 1 4 4 1 2 5 1 4 1 2 1 3 0 2 1 1 0 0 0 1 1 4 11 2 6 1 1 1 2 6 1 1 1 2 6 1 1 1 2 6 1 1 1 2 6 1 1 1 2 6 1 1 1 1	1 TOT 2 5 5 7 5 3 4 2 1 0 5 3 3 9 3 9 4 UH	PF 0 2 1 0 1 1 0 0 0 0 5	uls ro 2 2 6 3 1 1 3 1 0 19	7 9 16 29 3 5 2 10 2 3 0 86	AS 1 1 0 3 2 5 1 0 4 0 0 16 Tecl	ro S 2 1 1 0 0 2 1 4 0 1 1 1 0 0 1 0 0 1 0 0 2 1 1 0 0 2 1 4 1 0 0 1 1 0 0 2 1 4 1 0 0 2 1 4 1 0 0 2 1 4 1 0 0 1 1 0 0 0 1 1 0 0 0 2 1 4 1 0 0 0 1 1 0 0 0 1 1 1 0 0 0 0	T B 0 0 0 2 0 0 1 1 1 1 1 1 1 1 0 1 0 0 0 0	locks s sA 0 0 0 0 0 0 1 0 1 1 0 0 0 0 0 1 1 3 uls:N	+/- 33 24 42 33 29 21 11 24 12 6 47	Deald Shootii 1#1 FG% 3PT% FT% 2rd FG% 3PT% FT% 3 rd FG% 3PT% FT% GM FG% 3PT% FT%	ng By Pe 10-16 5-7 4-5 6-16 1-5 2-3 6-13 1-2 5-5 7-17 3-8 7-10 29-62 10-22 18-23	ariod 62.5% 71.4% 80% 37.5% 20.0% 68.7% 50.0% 100% 41.2% 37.5% 70% 46.8% 70% 45.5% 78.3%
NO. 3 14 1 10 12 5 21 32 44 34 Tota Bigg	Name Kindo McKinney Tahyna Wyatt Sabrina Hannes Hannes Hannes Hannes Hannes Hannes Hannes Hannes Hannes Anarda Paschal Biar Green Qopet Anyagaligbo Jadda Roper In Be CHA est lead 0 (14" 102.	F G G G	Min 23:31 20:48 31:40 32:00 21:30 19:52 12:23 23:08 08:23 06:45 UK 7 (4 th 0	FG M-A 3-5 4-8 5-8 10-18 1-4 1-6 1-3 2-6 1-1 1-3 29-62 (1-1) 1-3 (29-62) (1-1) 1-3 (1-3) (29-62) (1-1) (1-3	3P MA 1-2 1-1 3-4 2-7 0-0 1-2 0-0 1-2 0-0 1-4 0-0 1-2 10-22 Points Turnov	M- 0- 0- 3- 7- 1- 2- 0- 5- 0- 0- 5- 0- 0- 18- 18-	A 0 0 0 5 8 2 2 2 0 6 0 0 0 2 3	0 2 3 2 1 4 2 5 1 4 4 2 5 1 4 4 1 2 5 1 4 4 1 2 5 1 4 4 1 2 1 3 0 2 1 1 0 0 0 1 1 4 1 1 2 5 1 1 2 5 1 1 1 2 5 1 1 1 2 5 1 1 1 2 5 1 1 1 2 5 1 1 1 2 5 1 1 1 2 5 1 1 1 2 5 1 1 1 2 5 1 1 1 2 5 1 1 1 2 5 1 1 1 2 5 1 1 1 2 5 1 1 1 2 5 1 1 1 2 5 1 1 1 2 5 1 1 1 2 5 1 1 1 2 5 1 1 1 1	1 TOT 2 5 5 7 5 3 4 2 1 0 5 1 39 4 UH	PF 0 2 1 0 1 1 1 0 0 0 0 5	uls ro 2 2 6 3 1 1 3 1 0 19	7 9 16 29 3 5 2 10 2 3 0 86	AS 1 1 0 3 2 5 1 0 4 0 0 16 Tecl	ro S 2 1 1 0 0 2 1 4 0 1 1 1 0 0 1 0 0 1 0 0 2 1 1 0 0 2 1 4 1 0 0 1 1 0 0 2 1 4 1 0 0 2 1 4 1 0 0 2 1 4 1 0 0 1 1 0 0 0 1 1 0 0 0 2 1 4 1 0 0 0 1 1 0 0 0 1 1 1 0 0 0 0	T B 0 0 0 2 0 0 1 1 1 1 1 1 0 1 1 0 0 0 0 0 3 1 For 6cori	locks s sA 0 0 0 0 0 0 0 1 1 1 0 0 0 0 0 0 0 1 1 1 3 uls:N	+/- 33 24 42 33 29 21 11 24 12 6 47	Deald Shootii 1#1 FG% 3PT% FT% 2rd FG% 3PT% FT% 3 rd FG% 3PT% FT% GM FG% 3PT% FT%	ng By Pe 10-16 5-7 4-5 6-16 1-5 2-3 6-13 1-2 5-5 7-17 3-8 7-10 29-62 10-22 18-23	ariod 62.5% 71.4% 80% 37.5% 20.0% 68.7% 50.0% 100% 41.2% 37.5% 70% 46.8% 70% 45.5% 78.3%
NO. 3 14 1 10 12 5 21 32 44 34 Tota Bigg	Name Kefe McKinney Tatyara Wyati Sabria Hanes Rhyne Howard Ananda Paschal Bia Green Ogech Aryagaligo Jada Roger In Be CHA Eest lead O(1*100 Scoring Run (Bc/2*0.3)	F G G G 0) 4	Min 23:31 20:48 31:40 32:00 21:30 19:52 12:23 23:08 08:23 06:45	FG MA 3-5 4-8 5-8 10-18 1-4 1-3 29-62 1-1 1-3 29-62 1-1 1-3 29-62	3P M-A 1-2 1-1 3-4 2-7 0-0 1-2 1-2 10-22 10-22 20ints 20ints	M- 0- 0- 3- 7- 1- 2- 0- 5- 0- 0- 0- 0- 18- (18- (18-))	a 0 0 0 5 8 2 2 2 0 6 0 0 0 2 3	0 2 3 2 1 4 2 5 1 4 2 5 1 4 1 2 1 4 1 2 1 4 1 2 1 4 1 2 1 4 2 5 1 4 1 2 1 4 1 2 1 4 1 4 1 2 1 4 1 4 1 2 1 4 1 4 1 2 1 4 1 2 1 4 1 2 1 4 1 2 1 4 1 2 1 4 1 4 1 2 1 4 1 4 1 2 1 4 1 4 1 4 1 4 1 4 1 4 1 4 1 4	1 TOT 2 5 5 7 5 3 4 2 1 0 5 3 9 3 9 4 2 4 2 4 2 4 2 4 2 4 2 2 5 5 7 7 5 5 7 7 5 5 7 7 5 5 7 7 5 5 7 7 7 7 7 7 7 7 7 7 7 7 7	PF 0 2 1 0 1 1 1 0 0 0 0 0 5	uls ro 2 2 6 3 1 1 3 1 0 19	7 9 16 29 3 5 2 10 2 3 0 86	AS 1 1 0 3 2 5 1 0 4 0 0 0 16 Tecl / Per	'O S' 2 1 1 0 0 2 1 4 0 1 1 1 0 0 1 1 0 0 1 0 0 1 0 0 2 1 hnica 1 iod S 3	T B 1 0 2 0 4 0 1 1 1 1 0 1 0 1 0 0 0 3 1 For 1 0 1 0 1 0 1 0 0 0 1 0 1 0 1 0	locks s sA 0 0 0 0 0 0 1 0 1 1 0 0 0 0 0 1 1 3 uls:N	+/- 33 24 42 33 29 21 11 24 12 6 47	Deald Shootii 1#1 FG% 3PT% FT% 2rd FG% 3PT% FT% 3 rd FG% 3PT% FT% GM FG% 3PT% FT%	ng By Pe 10-16 5-7 4-5 6-16 1-5 2-3 6-13 1-2 5-5 7-17 3-8 7-10 29-62 10-22 18-23	ariod 62.5% 71.4% 80% 37.5% 20.0% 68.7% 50.0% 100% 41.2% 37.5% 70% 46.8% 70% 45.5% 78.3%
NO. 3 14 1 10 12 5 21 32 44 34 Tota Bigg Besl eac	Name Kafe McKinney Tahyna Wyatt Sabriah Haines Rinyce Howard Annarda Paschal Bia' Green Ogoch Hwrgalidoo Jadida Ropar Nae Nae Cole Emma King n Is CHA est lead 0 (1 st 10:0 Scoring Run (8;2 rd 0:3 Changes	F G G G 0) 4 0) 1 0	Min 23:31 20:48 31:40 32:00 21:30 19:52 12:23 23:08 08:23 06:45 UK 7 (4 th 0	FG M-A 3-5 4-8 5-8 10-18 1-4 1-6 1-3 2-6 1-1 1-3 2-6 1-1 1-3 29-62 29-62 29-62	3P MA 1·2 1·1 3·4 2·7 0·0 1·2 1·2 1·2 1·2 1·2 1·2 1·2 1·2	18- 18- 18- 18- 18- 18- 18- 18- 18- 18-	a 0 0 0 5 8 2 2 2 0 0 0 0 0 2 3	0 2 3 2 1 4 2 5 1 4 1 4 1 4 1 4 1 4 1 3 0 2 1 0 0 0 1 4 1 2 1 4 1 4 2 5 1 4 1 4 2 5 1 4 1 4 2 5 1 4 1 4 1 4 1 2 1 4 1 4 1 4 1 4 1 4 1 4 1 4 1 4	1 TOT 2 5 5 7 5 3 4 2 1 0 5 3 39 4 24 24 11 24 11 11 11 11 11 11 11 11 11 1	PF 0 2 1 0 1 1 1 0 0 0 0 0 5	uls ro 0 2 6 3 1 1 3 1 0 19 Perin	7 9 16 29 3 5 2 10 2 3 0 2 3 0 86 0 1st	AS 1 1 0 3 2 5 1 0 4 0 0 16 Tecl /Per 2nd	'O S' 2 1 1 0 2 1 1 0 2 1 1 1 0 2 1 1 0 0 1 1 0 0 1 0 0 0 2 3 1 1	T B 0 0 0 2 0 0 1 1 1 1 0 1 0 0 0 0 0 3 1 For 1 0 0 0 0 3 1 For 1 0 0 0 0 0 0 0 0 0 0 0 0 0 0 0	locks s ta 0 0 0 0 0 1 0 1 1 0 0 0 0 0 1 1 3 uls:N	+/- 33 24 42 33 29 21 11 24 12 6 47	Deald Shootii 1#1 FG% 3PT% FT% 2rd FG% 3PT% FT% 3 rd FG% 3PT% FT% GM FG% 3PT% FT%	ng By Pe 10-16 5-7 4-5 6-16 1-5 2-3 6-13 1-2 5-5 7-17 3-8 7-10 29-62 10-22 18-23	ariod 62.5% 71.4% 80% 37.5% 20.0% 68.7% 50.0% 100% 41.2% 37.5% 70% 46.8% 70% 45.5% 78.3%
NO. 3 14 1 10 12 5 21 32 44 34 Tear Tota Bigg Besl Leac	Name Kefe McKinney Tatyara Wyati Sabria Hanes Rhyne Howard Ananda Paschal Bia Green Ogech Aryagaligo Jada Roger In Be CHA Eest lead O(1*100 Scoring Run (Bc/2*0.3)	F G G G 0) 4	Min 23:31 20:48 31:40 32:00 21:30 19:52 12:23 23:08 08:23 06:45 UK 7 (4 th 0	FG 8-4 3-5 4-8 5-8 10-18 1-4 1-6 1-3 2-6 1-1 1-3 29-62 29-62 5-6 1-1 1-3 29-62 5-6 1-1 1-3 29-62 5-7 5-7 5-7 5-7 5-7 5-7 5-7 5-7 5-7 5-7	3P M-A 1-2 1-1 3-4 2-7 0-0 1-2 1-2 10-22 10-22 20ints 20ints	18- 18- 18- 18- 18- 18- 18- 18- 18- 18-	a 0 0 0 5 8 2 2 2 0 0 0 0 0 2 3	0 2 3 2 1 4 2 5 1 4 2 5 1 4 1 2 1 4 1 2 1 4 1 2 1 4 1 2 1 4 2 5 1 4 1 2 1 4 1 2 1 4 1 4 1 2 1 4 1 4 1 2 1 4 1 4 1 4 1 4 1 4 1 4 1 4 1 4	1 TOT 2 5 5 7 5 3 4 2 1 0 5 3 9 3 9 4 2 4 2 4 2 4 2 4 2 4 2 2 5 5 7 7 5 5 7 7 5 5 7 7 5 5 7 7 5 5 7 7 7 7 7 7 7 7 7 7 7 7 7	PF 0 2 1 0 1 1 1 0 0 0 0 0 0 5	uls rb 0 2 6 3 1 1 3 1 0 19 Period	7 9 16 29 3 5 2 10 2 3 0 2 3 0 86 0 1st	AS 1 1 0 3 2 5 1 0 4 0 0 1 1 1 1 1 1 1 1 1 1 1 1 1	'O S' 2 1 1 0 2 1 1 0 2 1 1 1 0 2 1 1 0 0 1 1 0 0 1 0 0 0 2 3 1 1	T B 0 0 0 2 0 0 1 1 1 1 0 1 0 0 0 0 0 3 1 For 1 0 0 0 0 3 1 For 1 0 0 0 0 0 0 0 0 0 0 0 0 0 0 0	locks s an 0 0 0 0 0 1 0 0 0 0 0 1 1 1 3 uls:N	+/- 33 24 42 33 29 21 11 24 12 6 47	Deald Shootii 1#1 FG% 3PT% FT% 2rd FG% 3PT% FT% 3 rd FG% 3PT% FT% GM FG% 3PT% FT%	ng By Pe 10-16 5-7 4-5 6-16 1-5 2-3 6-13 1-2 5-5 7-17 3-8 7-10 29-62 10-22 18-23	ariod 62.5% 71.4% 80% 37.5% 20.0% 68.7% 50.0% 100% 41.2% 37.5% 70% 46.8% 70% 45.5% 78.3%

I	Kentucky 79, Samford 49 - FINAL	
Dec. 8,	, 2019 • Lexington, Ky. (Memorial Colise	um)
NCAA	Official Baseketali Ros Score - Final Game Time: 720 FM Samt Ord at Kontucky Base Database (1997) 2019 79 Mannard Octamus, Languan 2019 20 Mannard Bushamilton 2000	
Samford - 49	Record: 3-8	
NO. Name	Min M-A M-A M-A OR DR TOT PF FD TP AS TO ST Blocks +/- Shooting By Period	
45 Natalie Armstrong	C 19:10 3-9 0-2 0-0 1 1 2 2 2 6 3 1 0 0 0 -8 3PT% 48 50.0%	
3 Shauntai Battle	G 29:34 3-7 3-3 0-0 0 2 2 2 1 9 3 0 0 0 1 -23 FT% 0-0 0%	
11 Paige Serup	G 24:13 3-3 2-2 0-0 0 0 0 1 0 8 2 2 0 0 0 -11 2nd FG% 2-13 15.4%	
12 Charity Brown 25 Sarah Myers	G 31:30 1-3 0-1 0-0 1 3 4 3 0 2 8 7 0 0 0 -15 3PT% 0-4 0.0% G 31:53 3-9 1-4 0-4 1 5 6 2 3 7 0 2 0 0 1 -24 FT% 2.4 5P%	
25 Saran Myers 32 Olivia Crozer	G 31:53 3-9 1-4 0-4 1 5 6 2 3 7 0 2 0 0 1 -24 FT% 2.4 50% 21:36 2-7 0-1 2-2 0 3 3 1 2 6 0 1 0 0 2 -24 set FG% 7.14 50.0%	
15 Ta'Naisha Hill	13:26 0-2 0-2 5-6 0 0 0 1 3 5 0 1 0 0 0 -16 3PT% 23 66.7%	
21 Katie Allen	11:54 0-2 0-2 0-0 0 1 1 1 1 0 0 0 0 1 0 -12 FT% 0-2 0%	
35 Samantha Fitzgerald	09:48 2-3 1-2 0-0 0 2 2 1 2 5 0 1 0 0 0 -9 4th FG% 3-7 42.9%	
4 Audra Leipold 33 Makaila Woolard	03:51 0-1 0-0 0-0 0 1 1 2 0 0 0 3 0 0 0 -6 3PT% 14 25.0%	
Team	0 0 1 0 0 0 FT% 6-10 60%	
Totals	2 2 4 0 0 GM FG% 17-46 37.0% 17-46 7-19 8-16 5 21 26 16 16 49 16 18 1 1 4 -30 3PT% 7-19 36.8%	
	Technical Fouls::NONE FT% 8-16 50.0%	
	Dead Ball Rebounds: 5, 2	
Kentucky - 79	Record: 9-0 Dead Ball Rebounds: 5,2 Record: 9-0 Dead Ball Rebounds: 5,2 Record: 9-0 Record	
Kentucky - 79 NO. Name	Dead Ball Rebounds: 5, 2	
	Dead Bull Rubounds 5, 2 Min FG 3P FT Rebounds Fouls TP AS TO ST Blocks s.i. Shooting By Period Min sta. sta. sta. i.e. 1.e. Sta. 1.e. FG Sta. 1.e. 1.e. Sta. 1.e. Sta.	
NO. Name 3 KeKe McKinney 14 Tatyana Wyatt	Record: 9- Data Bit Rebounds for the second s	
NO. Name 3 KeKe McKinney 14 Tatyana Wyatt 1 Sabrina Haines	Main FG 97 FT Reference FG 97 FT Reference FG 97 <td></td>	
3 KeKe McKinney 14 Tatyana Wyatt 1 Sabrina Haines 10 Rhyne Howard	Record: 9- PC 3P PT Rebunds Fouls PP AS TO ST Blocks + Rebunds 5-2 F 05.07 35 1-2 00 1 2 1 7 3 2 1 2 2 1 1 2 1 3 2 1 2 0 1 1 0 7 Blocks + # Reside # Reside # #	
NO. Name 3 KeKe McKinney 14 Tatyana Wyatt 1 Sabrina Haines	Recert: 9-2 FO Bay TT Rebounds Form Pay Form Pay Form Pay Pay TT Rebounds Form Pay Pay Pay TT Rebounds Form Form <td></td>	
NO. Name 3 KeKe McKinney 14 Tatyana Wyatt 1 Sabrina Haines 10 Rhyne Howard 12 Amanda Paschal	Record: 8-9 FO BP FT Rebunds Fords TP AS TO ST Blocks F F 26.07 3-5 1-2 0.6 1 2 1 0 7 Blocks F F Blocks F Blocks F Blocks F F Blocks F F Blocks F F Block	
NO. Name 3 KeKe McKinney 14 Tatyana Wyatt 1 Sabrina Haines 10 Rhyne Howard 12 Amanda Paschal 5 Blair Green 21 Ogechi Anyagaligbo 32 Jaida Roper	Number 10 T Reference 10 Reference 10 <threference 10<="" th=""> <threference 10<="" th=""> <t< td=""><td></td></t<></threference></threference>	
NO. Name 3 KeKe McKinney 14 Tatyana Wyatt 1 Sabrina Haines 10 Rhyne Howard 12 Amanda Paschal 5 Blaić Green 21 Ogechi Anyagaligbo 32 Jaida Roper 34 Emma King	Numeric 9 For SP TI Rebunds For SP TI SP SP TI Rebunds For SP TI SP SP TI SP	
NO. Name 3 KeKe McKinney 14 Tatyana Wyatt 1 Sabina Haines 10 Rhyne Howard 12 Amanda Paschal 5 Blair Green 21 Ogech Anyagaligbo 32 Jaida Roper 34 Emma King Team	Number F Rebunds Rebunds Rebunds <threbunds< th=""></threbunds<>	
NO. Name 3 KeKe McKinney 14 Tatyana Wyati 1 Sabrina Haines 10 Rhyne Howard 12 Amanda Paschal 5 Blair Green 21 Ogechi Anyagaligbo 32 Jaida Roper 34 Emma King	Reards 8-5 Data field Pathometria 5-2 Min Rei P TO Reloands Fording TP Reloands Fording TP Reloands Social set fording	
NO. Name 3 KeKe McKinney 14 Tatyana Wyatt 13 Sabrina Haines 10 Rhyne Howard 12 Amanda Paschal 5 Blair Green 21 Ogech Anyagaligbo 32 Jaida Roper 34 Emma King Team	Number For P Fr Rebunds For P For Rebunds For P For Rebunds For P For Rebunds For P For P For Rebunds For	
NO. Name 3 KeKe McKinney 14 Tatyana Wyatt 13 Sabrina Haines 10 Rityne Howard 12 Amanda Paschal 5 Blair Green 21 Ogech Anyagaligbo 32 Jaida Roper 34 Emma King Team	Number For P Fr Rebunds For P For Rebunds For P For Rebunds For P For Rebunds For P For P For Rebunds For	
NO. Name 3 Koke McKinney 14 Talyana Wyati 10 Sahria Haines 10 Rhyne Honard 5 Biar Grien 22 Japech Anygaligbo 32 Jaida Roper 34 Emma King Team Totals	Neart 9- Data B FT Reburds 1-2 1 10 <th></th>	
NO. Name 3 Kelke McKinney 14 Talyana Wyati 1 Sabira Haines 10 Rhyne Howard 12 Ananda Paschal 21 Ogech Anyagaigto 21 Jaida Roger 34 Emma King Team Totals SAM	Neart 9- 1000 19 Pinter 1000 1000 The Alexandro Pinter 1000 1000 The State 1000 1000 100000000000000000000000000	
NO. Name 3 Kelke McKinney 1 Talyara Wyatt 1 Sabrira Haines 10 Riyne Howard 12 Amanda Paschal 13 Operi hir yagaligho 14 Operi hir yagaligho 12 Operi hir yagaligho 13 Operi hir yagaligho 14 Emma King Team Totals Biggest lead 1; (1 ^{e1} 3:2)	Neart 9- 1 Total 10	
NO. Name 3 KoKe McKinney 14 Talyana Wyatt 1 Sabira Hanned 1 Sabira Hanned 1 Sabira Hanned 1 Sabira Hanned 2 Jack Angagalpo 32 Jadia Roper 34 Emma King Team Totals	Neart 30 Tri Relationshi 10 Relationshi 10 <threlationshi 10<="" th=""> <threlations< td=""><td></td></threlations<></threlationshi>	
NO. Name 3 KeKe McKinney 14 Tatyana Wyati 1 Sabrina Haines 10 Rhyne Howard 12 Anarda Paschal 13 Jopech Angalago 22 Jadaka Roper 34 Emma King Team Tolats	Neart 9- 1 Total 10	

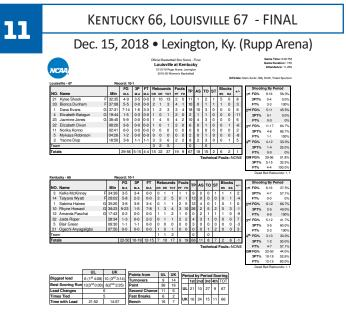
😄 LIVESTATS

Notables: Kentucky ended the first quarter with a 29-9 lead, marking the most points it has scored in the first quarter of a game this season and the second most scored in any quarter this season ... UK has scored 80 or more points in three straight games for the first time since the 2015-16 squad accomplished the feat five straight times in late November and early December of 2015.



😓 LIVESTATS

Notables: It was a game of runs in the first quarter. Kentucky started with a 9-0 run hitting three straight 3s to start the game (two by Howard and one by Haines) but Samford followed with a 12-2 run to a 12-11 lead. UK ended the quarter on a 11-2 run to take a 22-14 lead after the first stanza... UK recorded a season-best 23 assists in the game and have recorded 20 or more assists in two of its last three games.



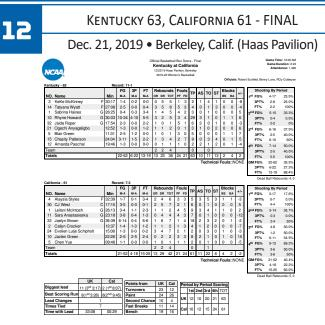
😞 LIVESTATS

Notables: UK scored 32 points in the first quarter which was UK's most in any quarter this season ... Jaida Roper scored a career high and game-best 30 points in the game ... She finished 12-of-13 from the field, which is the third best field-goal percentage by a player in a single game in program history ... Kentucky scored a season high 91 points in the game, while its 55-point margin was its largest of the season.

Notables: UK took its biggest lead of the game at 55-45 with 3:14 to go in the third quarter, but Uoft responded by ending the quarter on a 13-0 run ... Uoft's 13 straight points was the most consecutive opponent points UK has allowed this season ... The run continued in the fourth quarter to 17-2 giving UofL a 62-57 lead with 5:21 to go in the game ... Louisville had 67 points in the game, which is the most points UK has allowed an opponent this season.

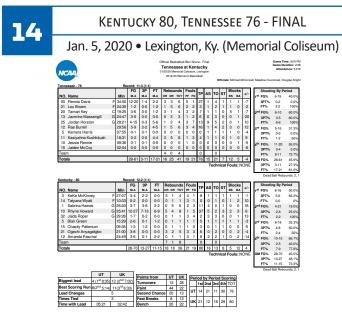
😓 LIVESTATS





😞 LIVESTATS

Notables: Kentucky was up 55-44 with 4:57 left in the game but Cal answered with a 17-6 run to tie the game 61-61 with 9.0 seconds remaining ... Howard hit a jumper with just over :03 remaining to win the game. UK hit six 3s in the game, ending a streak of four straight games with 10 or more 3s made ... Kentucky went 5-of-5 from the free throw line in the fourth quarter to help seal the win.



SIVESTATS

Notables: Howard's 37 points is the most a UK player has ever scored against Tennessee ... Kentucky started the third quarter on a 11-0 run to take back control of the game and after backto-back Rhyne Howard 3s, UK had a 50-37 lead with 3:13 to go in the third quarter ... Kentucky is 5-0 this season when it scores 80 or more points ... Howard is the fifth player in program history to score 37 or more points in a game.

2019-20 GAME REVIEWS

13

KENTUCKY 72, SOUTH CAROLINA 99 - FINAL

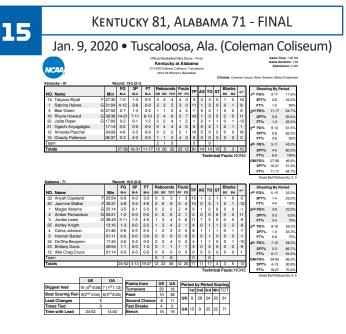
Jan. 2, 2020 • Columbia, S.C. (Colonial Life Arena)

Official Basketball Box Score -- Game Totals -- Final Statistics Kentucky vs South Carolina 01/02/20 7 p.m. at Columbia, S.C./Colonial Life Arena

Kentucky 72

Ke	ntucky 72														
			Total	3-Ptr			oun	ds .							
**	Player		FG-FGA	FG-FGA	FT-FTA	Off	Def	Tot	PF	TP	Α	то	Blk	Stl	Min
03	McKinney, KeKe	f	3-5	1-2	0-0	5	1	6	4	7	1	2	0	0	36
14	Wyatt, Tatyana	f	0-4	0-1	0-0	2	0	2	5	0	1	1	0	0	15
01	Haines, Sabrina	9	0-3	0-1	0-0	1	0	1	2	0	0	0	0	0	17
10	Howard, Rhyne	9	8-17	4-8	8-11	3	3	6	4	28	2	6	1	1	37
32	Roper, Jaida	q	2-4	0-0	3-4	0	1	1	3	7	0	3	0	1	25
05	Green, Blair		1-7	0-3	0-0	0	1	1	1	2	1	0	0	1	15
12	Paschal, Amanda		4-6	1-1	4-4	0	0	0	4	13	1	1	0	3	30
15	Patterson, Chasity		5-12	1-5	4-4	0	1	1	1	15	2	1	0	3	25
	Team					0	2	2							
	Totals		23-58	7-21	19-23	11	9	20	24	72	8	14	1	9	200
	- FG %: 4-16 25.0% 2nd: 3FG %: 2-7 28.6% FT %: 2-2 100.0% uth Carolina 99	7-17 2-4 0-1	41.2% 50.0% 0.0%	3rd: 5-10 2-5 12-1:	50.0% 40.0% 92.3%	4th:	7-15 1-5 5-7	20	5.7%).0% 1.4%	Gami	23- 7-2 19-	21	39.7% 33.3% 82.6%	R	eadball ebounds 4
30	dui caronna 55		Total	3-Ptr		Pok	oun	de							
	B I			FG-FGA					PF	тр		-	Blk	cul	Min
22	Player					4	2	10t 6		14	2	10	<u>ык</u>		
04	BOSTON, Aliyah	f	5-7	0-0	4-4				1			2		0	23
21	HERBERT HARRIGAN,	f	3-5	0-1	2-2	0	3 2	3	3	8 15	0	2	0	0	22
01	COOKE, Zia	9	6-12	1-1			2	5	2	15				2	29
12	BEAL, Brea	9	7-11	0-0	1-4	3	4				1	2	1	3	23
52	HARRIS, Tyasha	9	4-8	0-1	2-2	1		5	2	10			0		26
00	THOMPSON, Olivia		0-0	0-0	0-0	0	0	0	0	0	0	1	0	0	23
03	HENDERSON, Destann		1-4	0-2	2-4	0	1		1	4					
05	SAXTON, Victaria		2-2	0-0	7-8	0	4	4	2	11	0	0	0	1	19
15	AMIHERE, Laeticia		6-8	0-1	2-3	2	2	4	2	14	1	0	1	0	17
24	GRISSETT, LeLe		2-2	0-0	4-4	1	2	3	3	8	0	0	0	0	15
32	WESOLEK, Elysa		0-0	0-0	0-0		0	0	1	0	0	0	0	0	2
	Team					5	1	6						_	
	Totals		36-59	1-6	26-33	17	23	40	20	99	19	13	3	9	200
Offic Tech	- FG %: 10-15 66.7% 2nd: 3FG %: 1-2 50.0% FT %: 3-4 75.0% clais: Tina Napier, Angelica Si inical fouls: Kentucky-Pascha	0-2 5-6 uffrer					8-13 0-0 4-6	1	1.5%).0% 5.7%	Gami	2: 36- 1- 26-	6	61.0% 16.7% 78.8%	R	eadball ebounds 4,1
Atte	ndance: 12261														
Sco			2nd 3rd		Total										
	tucky	12	16 24		72										
Sou	th Carolina	24	25 30	20	99										

Notables: This was the first time that Kentucky has allowed 90 or more points since Baylor scored 90 on Nov. 30, 2017 ... Kentucky scored 72 points, which is its most points scored on the road this season. The previous high was 63 against Cal ... The 72 points were the most that South Carolina has allowed an opponent this season ... The Gamecocks shot 61.0 percent from the field in the game, which is their highest percentage from the field in a game this season



😓 LIVESTATS

Notables: The Wildcats hit 16 3s in the game, which is the most 3s hit in a game in program history for UK ... Sophomore guard Rhyne Howard scored a school-record tying 43 points in the game ... Howard's 14 field-goals made were the most for a UK player since Makayla Epps hit 18 field goals against Mississippi State in 2015 ... Howard is the first UK player ever with 25 or more points in five straight games and 37+ in consecutive games.

KENTUCKY

16

	Ken	١T	UC	ΈK	' 6	5,	F	Ŀ	01	RI	D	A	4	5	- F	IN	AL	
Jan. 12,	20	20	• (G	air	٦e	S٧	/ill	le,	, F	F);	a.	(0)	ʹСοι	nn	ell	Center
NCAA			01/12	(20 Exact	Ker ch Arens	lasketba ntucky a at Stepi 2-20 Wor	at F	lorid	a Il Cente	r, Gair	arvi	ie i	01	ficia	As: Eric Drewto	Game Du Attend	me: 5:00 PM antion: 1:55 dance: 1,431 er, Eric Koch	
4 Tatyana Wyatt F 15:06 0.9 0.1 0.0 2 5 7 2 1 0 0 0 0 0 0 5 3PT% 2.9 22.2% 1 Sabrina Haines G 28:17 4-6 2.3 2.2 0 4 4 3 1 12 1 1 3 0 1 22 FT% 34 75%																		
Octame Min #is #is Feddounds Feddounds Todds Blocks #is Feddounds Feddo																		
Name Min AL Pir Fileboards Found Pir Fileboards Store Biodas Store Store <t< td=""><td></td></t<>																		
Name FG BP FR Recounds Features To To ST End at a transmission A Taynow Myafi F1 560 0																		
Dr. Marce Min Ha Ha Ha Ia																		
Atom Main Main <th< td=""><td></td></th<>																		
O. Name Ma s.s. a.s. m.s. m.s. <thm.s.< th=""> m.s. m.s. <th< td=""><td></td></th<></thm.s.<>																		
2 Example Myari F 2010 0.5 A 0.4 A																		
	Atame Ma s.s. s.s. s.s. s.s. mode mode <thm< td=""><td></td></thm<>																	
34 Emma King Team	01:	51 0-1	0-1	0-0	3		0	0 0		0	0	0	0	0	4th FG%	9-20	45.0%	
Totals		22.7	0 6-24	15-18			17			6	15	1	2 2	10	3PT% FT%	2.7	28.6%	
i otara			0 0 24	1010	10.1	5 00	10	1010					e-NOI		GM FG%	22.70	31.4%	
										com	icu.				3PT%	6-24	25.0%	
															FT%	15-18	83.3%	
Florida - 45		Becord-	11-6 (2-)	21											Dead	Ball Rebo	ounds: 2, 0	
		FG	i 3P	FT	Rebo		Foul		AS	то	ST	Bloc	:ks			ing By Pe		
NO. Name	Mit														1 ^{at} FG%	6-10	60.0%	
				M-A	OR DR		PF F			-			BA +	<i>)</i> •				
12 Zada Williams	F 231	24 1-2	2 0-0	3-7	1 4	5	2 7	7 5	0	2	0	0	0 -	5 16	3PT%	0-1	0.0%	
12 Zada Williams 1 Kiara Smith	G 354	24 1-2	2 0-0 2 1-2			5 5	2 1	7 5 1 16	0	-	0		0 -1	5 16	3PT% FT%	0-1 0-1		
12 Zada Williams	G 354	24 1-2 28 7-1 20 1-8	2 0-0 2 1-2 8 0-2	3-7 1-1	1 4 0 5	5 5 2	2 1	7 5 1 16 2 2	0	2	0	0	0 -1	16	FT%	0-1	0.0%	
12 Zada Williams 1 Kiara Smith 3 Lavender Briggs 14 Kristina Moore 15 Nina Rickards	G 354 G 334 G 190 G 284	24 1.2 28 7-1 20 1.6 26 2.6 20 2.6	2 0-0 2 1-2 8 0-2 5 1-3 5 0-1	3-7 1-1 0-0 0-0 1-2	1 4 0 5 0 2 0 3 0 1	5 5 2 3 1	2 1 2 1 3 2 3 1 1 2	7 5 1 16 2 2 1 5 2 5	0 2 0 1 0	2 6 7 1 3	0 0 0 0	0 0 0 0 0 0	0 -1 0 -1 1 - 0 -1	16 18 9 4	FT% 2nd FG%	0-1 4-13	0.0% 0% 30.8%	
12 Zada Wiliams 1 Kiara Smith 3 Lavender Briggs 14 Kristina Moore 15 Nina Rickards 11 Emanuely de Oliveira	G 351 G 331 G 191 G 281 141	24 1-2 28 7-1 20 1-8 26 2-6 20 2-6 50 0-1	2 0-0 2 1-2 8 0-2 5 1-3 5 0-1 1 0-0	3-7 1-1 0-0 0-0 1-2 0-0	1 4 0 5 0 2 0 3 0 1 0 5	5 2 3 1 5	2 1 2 1 3 2 3 1 1 2 1 1	7 5 1 16 2 2 1 5 2 5 1 0	0 2 0 1 0 0	2 6 7 1 3 0	0 0 0 0 0 0 0	0 0 0 0 1	0 -1 0 -1 1 - 0 -1 0 -1	16 18 9 4 8	FT% 2nd FG% 3PT% FT% 3 rd FG%	0-1 4-13 1-4 2-3 4-10	0.0% 0% 30.8% 25.0% 66.7% 40.0%	
12 Zada Williams 1 Kiara Smith 3 Lavender Briggs 14 Kristina Moore 15 Nina Rickards 11 Emanuely de Oliveira 22 Ariel Johnson	G 354 G 334 G 193 G 284 145 194	24 1-2 28 7-1 20 1-8 20 2-6 20 2-6 50 0-1 22 4-6	2 0-0 2 1-2 8 0-2 5 1-3 5 0-1 1 0-0 5 0-2	3-7 1-1 0-0 0-0 1-2 0-0 2-2	1 4 0 5 0 2 0 3 0 1 0 5 0 5	5 2 3 1 5 5	2 1 2 1 3 2 3 1 1 2 1 1 3 2	7 5 1 16 2 2 1 5 2 5 1 0 2 10	0 2 0 1 0 0 0	2 6 7 1 3 0 4	0 0 0 0 0	0 0 0 0 1	0 -1 0 -1 1 - 0 -1 0 -1 0 -1	16 18 9 4 8 9	FT% 2nd FG% 3PT% FT% 3 rd FG% 3PT%	0-1 4-13 1-4 2-3 4-10 1-2	0.0% 0% 30.8% 25.0% 68.7% 40.0% 50.0%	
12 Zada Williams 1 Kiara Smith 3 Lavender Briggs 14 Kristina Moore 15 Nina Rickards 11 Emanuely de Oliveira 32 Ariel Johnson 44 Paige Robinson	G 351 G 331 G 191 G 281 141	24 1-2 28 7-1 20 1-8 20 2-6 20 2-6 30 0-1 22 4-6 53 0-0	2 0-0 2 1-2 8 0-2 5 1-3 5 0-1 1 0-0 5 0-2 0 0-0	3-7 1-1 0-0 0-0 1-2 0-0	1 4 0 5 0 2 0 3 0 1 0 5	5 2 3 1 5 5 4	2 1 2 1 3 2 3 1 1 2 1 1	7 5 1 16 2 2 1 5 2 5 1 0 2 10 1 0	0 2 0 1 0 0	2 6 7 1 3 0	0 0 0 0 1 1	0 0 0 0 1 1	0 -1 0 -1 1 - 0 -1 0 -1 0 -1 0 -1 0 -1	16 18 9 4 8 9	FT% 2nd FG% 3PT% FT% 3 rd FG% 3PT% FT%	0-1 4-13 1-4 2-3 4-10 1-2 2-4	0.0% 0% 30.8% 25.0% 66.7% 40.0% 50.0%	
12 Zada Williams 1 Kiara Smith 3 Lavender Briggs 14 Kristina Moore 15 Nina Rickards 11 Emanuely de Oliveira 22 Ariel Johnson	G 354 G 334 G 193 G 284 145 194 085	24 1-2 28 7-1 20 1-8 20 2-6 20 2-6 50 0-1 22 4-6 53 0-0 26 0-0	2 0-0 2 1-2 3 0-2 5 1-3 5 0-1 1 0-0 5 0-2 0 0-0 0 0-0 0 0-0	3-7 1-1 0-0 1-2 0-0 2-2 0-0	1 4 0 5 0 2 0 3 0 1 0 5 0 5 2 2	5 2 3 1 5 5 4	2 1 2 1 3 2 3 1 1 2 1 1 3 2 1 1	7 5 1 16 2 2 1 5 2 5 1 0 2 10 1 0 0 0 0 0	0 2 0 1 0 0 1 0 1 0	2 6 7 1 3 0 4 0	0 0 0 0 0	0 0 0 0 1	0 -1 0 -1 1 - 0 -1 0 -1 0 -1 0 -1 0 -1	16 18 9 4 8 9 11	FT% 2nd FQ% 3PT% FT% 3 rd FQ% 3PT% FT% 4 th FQ%	0-1 4-13 1-4 2-3 4-10 1-2 2-4 4-9	0.0% 0% 30.8% 25.0% 66.7% 40.0% 50.0% 50% 44.4%	
12 Zada Williams 1 Kiara Smith 3 Lavender Briggs 14 Kristina Moore 15 Nina Rickards 11 Emanuely de Oliveira 32 Ariel Johnson 44 Paige Robinson 22 Brylee Bartram	G 351 G 331 G 191 G 281 141 191 191 191 151	24 1-2 28 7-1 20 1-8 20 2-6 20 2-6 50 0-1 22 4-6 53 0-0 26 0-0	2 0-0 2 1-2 3 0-2 5 1-3 5 0-1 1 0-0 5 0-2 0 0-0 0 0-0 0 0-0	3-7 1-1 0-0 1-2 0-0 2-2 0-0 0-0 0-0	1 4 0 5 0 2 0 3 0 1 0 5 0 5 2 2 0 0	5 2 3 1 5 5 4 0	2 1 2 1 3 2 3 1 1 2 1 1 3 2 1 1 0 0	7 5 1 16 2 2 1 5 2 5 1 0 2 10 1 0 0 0 0 0	0 2 0 1 0 0 1 0 1 0 1	2 6 7 1 3 0 4 0	0 0 0 0 1 0 0	0 0 0 0 1 1 0 0	0 -1 0 -1 1 - 0 -1 0 -1 0 -1 0 -1 0 -1 0	16 18 9 4 8 9 11	FT% 2nd FG% 3PT% FT% 3 rd FG% 3PT% FT%	0-1 4-13 1-4 2-3 4-10 1-2 2-4	0.0% 0% 30.8% 25.0% 66.7% 40.0% 50.0%	
12 Zada Wiliams 1 Kiara Smith 3 Lavender Briggs 14 Kristina Moore 15 Nina Rickards 11 Emanuely de Oliveira 12 Ariel Johnson 44 Paige Robinson 22 Brylee Bartam 25 Faith Dut	G 351 G 331 G 191 G 281 141 191 191 191 151	24 1-2 28 7-1 20 1-8 20 2-6 20 2-6 50 0-1 22 4-6 53 0-0 26 0-0	2 0-0 2 1-2 8 0-2 5 1-3 5 0-1 1 0-0 5 0-2 0 0-0 0 0-0 1 0-0	3-7 1-1 0-0 1-2 0-0 2-2 0-0 0-0 0-0 0-0	1 4 0 5 0 2 0 3 0 1 0 5 0 5 2 2 0 0 1 0	5 5 2 3 1 5 5 4 0 1 5	2 1 2 1 3 2 3 1 1 2 1 1 3 2 1 1 0 0	7 5 1 16 2 2 1 5 2 5 1 0 2 10 1 0 0 0 0 2 0 0	0 2 0 1 0 0 1 0 1 0 1 0	2 6 7 1 3 0 4 0 1 0	0 0 0 0 1 0 0	0 0 0 0 1 1 0 0	0 -1 0 -1 1 - 0 -1 0 -1 0 -1 0 -1 0 -1 0	16 18 9 4 4 8 9 11 10	FT% 2nd FG% 3PT% FT% 3 rd FG% 3PT% FT% 4 th FG% 3PT%	0-1 4-13 1-4 2-3 4-10 1-2 2-4 4-9 0-3	0.0% 0% 30.8% 25.0% 66.7% 40.0% 50.% 44.4% 0.0%	
12 Zada Williams 1 Kiara Smith 3 Lavender Briggs 14 Kristina Moore 15 Nina Rickards 11 Emanuely de Oliveira 32 Ariel Johnson 44 Paige Robinson 22 Brylee Bartram 25 Faith Dut Team	G 351 G 331 G 191 G 281 141 191 191 191 151	24 1.2 28 7-1 20 1.8 28 7-1 20 1.8 20 2.6 20 2.6 20 0.1 22 4.6 53 0.0 26 0.0 51 1.1	2 0-0 2 1-2 8 0-2 5 1-3 5 0-1 1 0-0 5 0-2 0 0-0 0 0-0 1 0-0	3-7 1-1 0-0 1-2 0-0 2-2 0-0 0-0 0-0 0-0	1 4 0 5 0 2 0 3 0 1 0 5 2 2 0 0 1 0 2 3	5 5 2 3 1 5 5 4 0 1 5	2 1 3 2 3 1 1 2 1 1 3 2 1 1 3 2 1 1 0 0 0 0	7 5 1 16 2 2 1 5 2 5 1 0 2 10 1 0 0 0 0 2 0 0	0 2 0 1 0 0 1 0 1 0 1 0 5	2 6 7 1 3 0 4 0 1 0 1 25	0 0 0 0 1 0 0 0 0	0 0 0 1 1 0 0 0 2	0 -1 0 -1 1 - 0 -1 0 -1 0 -1 0 -1 0 -1 0	16 18 9 4 8 9 11 10 0	FT% 2nd FG% 3PT% FT% 3rd FG% 3PT% FT% 4 th FG% 3PT% FT% GM FG% 3PT%	0-1 4-13 1-4 2-3 4-10 1-2 2-4 4-9 0-3 3-4 18-42 2-10	0.0% 0% 30.8% 25.0% 66.7% 66.7% 60.0% 50% 44.4% 0.0% 75% 42.9% 20.0%	
12 Zada Williams 1 Kiara Smith 3 Lavender Briggs 14 Kristina Moore 15 Nina Rickards 11 Emanuely de Oliveira 32 Ariel Johnson 44 Paige Robinson 22 Brylee Bartram 25 Faith Dut Team	G 351 G 331 G 191 G 281 141 191 191 191 151	24 1.2 28 7-1 20 1.8 28 7-1 20 1.8 20 2.6 20 2.6 20 0.1 22 4.6 53 0.0 26 0.0 51 1.1	2 0-0 2 1-2 8 0-2 5 1-3 5 0-1 1 0-0 5 0-2 0 0-0 0 0-0 1 0-0	3-7 1-1 0-0 1-2 0-0 2-2 0-0 0-0 0-0 0-0	1 4 0 5 0 2 0 3 0 1 0 5 2 2 0 0 1 0 2 3	5 5 2 3 1 5 5 4 0 1 5	2 1 3 2 3 1 1 2 1 1 3 2 1 1 3 2 1 1 0 0 0 0	7 5 1 16 2 2 1 5 2 5 1 0 2 10 1 0 0 0 0 2 0 0	0 2 0 1 0 0 1 0 1 0 1 0 5	2 6 7 1 3 0 4 0 1 0 1 25	0 0 0 0 1 0 0 0 0	0 0 0 1 1 0 0 0 2	0 -1 0 -1 1 -1 0 -1 0 -1 0 -1 0 -1 0 -1	16 18 9 4 8 9 11 10 0	FT% 2nd FG% 3PT% FT% 3rd FG% 3PT% FT% 4th FG% 3PT% FT% GM FG% 3PT% FT%	0.1 4-13 1.4 2.3 4-10 1.2 2.4 4.9 0.3 3.4 18.42 2.10 7.12	0.0% 0% 30.8% 25.0% 66.7% 60.7% 50.% 50% 44.4% 0.0% 75% 42.9% 20.0% 58.3%	
12 Zask Williams 13 Kara Smith 3 Lavendre Briggs 14 Kristina Rubora 14 Kristina Rubora 14 Kristina Rubora 11 Emanuely de Oliveira 22 Ariel Johnson 44 Paige Robinson 25 Rajth Dut Team Tetals	G 352 G 332 G 190 G 282 142 192 082 152 012	24 1-2 28 7-1 20 1-8 20 2-6 20 2-6 50 0-1 22 4-6 53 0-0 26 0-0 51 1-1 18-4	2 0-0 2 1-2 3 0-2 3 0-2 3 0-2 3 0-1 3 0-1 1 0-0 3 0-2 0 0-0 1 0-0 1 0-0 1 0-0 1 0-0 1 0-0	3-7 1-1 0-0 1-2 0-0 2-2 0-0 0-0 0-0 0-0 7-12	1 4 0 5 0 2 0 3 0 1 0 5 2 2 0 0 1 0 2 3 6 30	5 5 2 3 1 5 5 4 0 1 5 0 36	2 1 2 1 3 2 3 1 1 2 1 1 3 2 1 1 0 0 0 0	7 5 1 16 2 2 1 5 2 5 1 0 2 10 1 0 0 2 0 2 0 7 45	0 2 0 1 0 1 0 1 0 1 0 5 T	2 6 7 1 3 0 4 0 1 0 1 25 echn	0 0 0 0 1 0 0 0 0 1 0 0 0	0 0 0 1 1 0 0 0 7 0	0 -1 0 -1 1 - 0 -1 0 -1 0 -1 0 -1 0 -1 0	16 18 9 4 8 9 11 10 0	FT% 2nd FG% 3PT% FT% 3rd FG% 3PT% FT% 4th FG% 3PT% FT% GM FG% 3PT% FT%	0.1 4-13 1.4 2.3 4-10 1.2 2.4 4.9 0.3 3.4 18.42 2.10 7.12	0.0% 0% 30.8% 25.0% 66.7% 66.7% 60.0% 50% 44.4% 0.0% 75% 42.9% 20.0%	
12 Zada Willams 1 Kiana Smith 3 Lavende Briggs 14 Kristina Moore 15 Kiana Rickard 15 Kiana Rickard 22 Ariel Johnson 44 Paige Robinson 25 Faith Dut Team Tetals KEN	G 351 G 331 G 193 G 284 143 194 083 154 013	24 1-2 28 7-1 20 1-6 26 2-6 20 2-6 50 0-1 22 4-6 53 0-0 26 0-0 51 1-1 18-4 .A	2 0-0 2 1-2 3 0-2 3 0-2 5 1-3 5 0-1 1 0-0 5 0-2 0 0-0 0 0-0 1	3-7 1-1 0-0 1-2 0-0 2-2 0-0 0-0 0-0 0-0 7-12	1 4 0 5 0 2 0 3 0 1 0 5 2 2 0 0 1 0 2 3 6 30	5 2 3 1 5 4 0 1 5 0 36	2 1 2 1 3 2 3 1 1 2 1 1 3 2 1 1 0 0 0 0	7 5 1 16 2 2 2 1 5 2 5 1 0 2 10 2 10 0 0 0 2 0 7 45 Period	0 2 0 1 0 1 0 1 0 1 0 1 0 1 0 7 T	2 6 7 1 3 0 4 0 1 0 1 25 echn	0 0 0 0 1 0 0 0 0 1 0 0 0 1 0 0 0	0 0 0 0 1 1 0 0 0 2 Foult	0 -1 0 -1 1 - 0 -1 0 -1 0 -1 0 -1 0 -1 0	16 18 9 4 8 9 11 10 0	FT% 2nd FG% 3PT% FT% 3rd FG% 3PT% FT% 4th FG% 3PT% FT% GM FG% 3PT% FT%	0.1 4-13 1.4 2.3 4-10 1.2 2.4 4.9 0.3 3.4 18.42 2.10 7.12	0.0% 0% 30.8% 25.0% 66.7% 60.7% 50.% 50% 44.4% 0.0% 75% 42.9% 20.0% 58.3%	
12 Zaski Williams 1 Kiara Smith 3 Lavendre Briggs 14 Kraits Moore 15 Nina Rickards 11 Emanuely de Oliveira 22 Brjeke Bartam 22 Faith Dut Team Team Biggest lead 20 (cl ²) 2:	G 351 G 331 G 193 G 281 143 191 083 151 013 013 013	24 1-2 28 7-1 20 1-8 26 2-6 20 2-6 50 0-1 22 4-6 53 0-0 26 0-0 51 1-1 18-4 18-4 -2-26)	2 0-0 2 1-2 3 0-2 3 0-2 3 0-1 1 0-0 3 0-2 0 0-0 0 0-0 0 0-0 1	3-7 1-1 0-0 1-2 0-0 2-2 0-0 0-0 0-0 0-0 7-12	1 4 0 5 0 2 0 3 0 1 0 5 2 2 0 0 1 0 2 3 6 30 8 8 8 8 8 8 8 8 8 8 8 8 8 8 8 8 8 8 8	5 2 3 1 5 5 4 0 1 5 0 36	2 1 2 1 3 2 1 1 3 2 1 1 3 2 1 1 3 2 1 1 3 2 1 1 1 2 1 1 1 1 1 1 1 1 1 1 1 1 1 1 1	7 5 1 16 2 2 2 1 5 2 5 1 0 2 10 2 10 0 0 0 2 0 7 45 Period	0 2 0 1 0 1 0 1 0 1 0 5 T	2 6 7 1 3 0 4 0 1 0 1 25 echn	0 0 0 0 1 0 0 0 0 1 0 0 0 1 0 0 0	0 0 0 0 1 1 0 0 0 2 Foult	0 -1 0 -1 1 - 0 -1 0 -1 0 -1 0 -1 0 -1 0	16 18 9 4 8 9 11 10 0	FT% 2nd FG% 3PT% FT% 3rd FG% 3PT% FT% 4th FG% 3PT% FT% GM FG% 3PT% FT%	0.1 4-13 1.4 2.3 4-10 1.2 2.4 4.9 0.3 3.4 18.42 2.10 7.12	0.0% 0% 30.8% 25.0% 66.7% 60.7% 50.% 50% 44.4% 0.0% 75% 42.9% 20.0% 58.3%	
12 Zask Willems 1 Kara Smith 3 Lavender Briggs 14 Kratina Moore 15 Nina Rickards 115 Emanuely de Oliveira 32 Ariel Johnson 44 Paige Robinson 22 Brjøre Bartram 25 Faith Dut Textal Stafth Dut Bøggest lead 20 (4°° 2) Bøst Scoring Run Bg/2 ⁶⁰ 2) 20 (4°° 2)	G 351 G 331 G 193 G 281 143 191 083 151 013 013 013	24 1-2 28 7-1 20 1-8 26 2-6 20 2-6 50 0-1 22 4-6 53 0-0 26 0-0 51 1-1 18-4 18-4 -2-26)	2 0-0 2 1-2 3 0-2 3 1-3 5 0-1 0-0 5 0-2 0 0-0 0 0-0 1 0-	3-7 1-1 0-0 1-2 0-0 2-2 0-0 0-0 0-0 0-0 1-7-12 i from vers	1 4 0 5 0 2 0 3 0 1 0 5 2 2 0 0 1 0 5 2 3 6 30 6 30 8 8 8 8 8 8 9 8 9 9 9 9 9 9 9 9 9 9 9	5 2 3 1 5 5 4 0 1 5 0 36 EN FL 1 5 6 26	2 1 3 2 3 1 1 2 1 1 3 2 1 1 3 2 1 1 3 2 1 1 1 2 1 1 2 1 1 2 1 1 2 1 1 2 1 1 2 1 1 2 1 1 2 1 1 1 1	7 5 1 16 2 2 2 5 5 5 1 0 2 10 1 0 0 0 2 10 1 0 0 0 2 10 1 0 0 0 2 10 1 0 0 7 45 Period	0 2 0 1 0 1 0 1 0 1 0 1 0 1 0 7 T	2 6 7 1 3 0 4 0 1 1 25 echn	0 0 0 0 1 0 0 0 0 1 0 0 0 1 0 0 0	0 0 0 1 1 0 0 0 0 0 0 7 7 0 0 0 0 7 7 7 7	0 -1 0 -1 1 - 0 -1 0 -1 0 -1 0 -1 0 -1 0	16 18 9 4 8 9 11 10 0	FT% 2nd FG% 3PT% FT% 3rd FG% 3PT% FT% 4th FG% 3PT% FT% GM FG% 3PT% FT%	0.1 4-13 1.4 2.3 4-10 1.2 2.4 4.9 0.3 3.4 18.42 2.10 7.12	0.0% 0% 30.8% 25.0% 66.7% 60.7% 50.% 50% 44.4% 0.0% 75% 42.9% 20.0% 58.3%	
12 Zask Willams 1 Kara Smith 3 Lavorder Brögs 14 Kristins Moore 15 Nan Rickards 11 Einanuely de Ulwin 22 Byte Bottam 25 Fath Dut Team Team Team D(cl*2) Best Scoring Run 8(cl*2) Best Scoring Run 8(cl*2)	G 351 G 331 G 193 G 281 143 191 083 151 013 013 013	24 1-2 28 7-1 20 1-8 26 2-6 20 2-6 50 0-1 22 4-6 53 0-0 26 0-0 51 1-1 18-4 18-4 -2-26)	2 0-0 2 1-2 3 0-2 3 1-3 5 0-1 1 0-0 5 0-2 0 0-0 0 0-0 0 0-0 0 0-0 1	3-7 1-1 0-0 1-2 0-0 2-2 0-0 0-0 0-0 17-12 from vers d Char	1 4 0 5 0 2 0 3 0 1 0 5 0 5 2 2 0 0 1 0 2 3 6 30 6 30 8 8 8 8 8 8 8 8 8 8 8 8 8 8 8 8 8 8 8	5 5 2 3 1 5 5 4 0 1 5 0 36 EN FL 1 5 2 2 3 3 5 5 2 3 3 5 5 5 5 7 2 3 1 5 5 5 7 8 7 8 7 8 7 8 7 8 7 8 7 8 7 8 7	2 1 3 2 3 1 1 2 1 1 0 0 0 0 16 1	7 5 1 16 2 2 5 5 1 0 2 10 1 0 0 2 0 0 7 45 Perioc	0 2 0 1 0 1 0 1 0 1 0 1 0 1 0 1 5 T	2 6 7 1 3 0 4 0 1 25 echn echn echn 5 14	0 0 0 0 1 0 0 0 0 1 0 0 0 1 0 0 0 1 1 0 0 0 1 1 0 0 0 1 1 0 0 0 0 1 0	0 0 0 0 1 1 0 0 0 0 7 0 0 0 7 0 7 0 0 0 0	0 -1 0 -1 1 - 0 -1 0 -1 0 -1 0 -1 0 -1 0	16 18 9 4 8 9 11 10 0	FT% 2nd FG% 3PT% FT% 3rd FG% 3PT% FT% 4th FG% 3PT% FT% GM FG% 3PT% FT%	0.1 4-13 1.4 2.3 4-10 1.2 2.4 4.9 0.3 3.4 18.42 2.10 7.12	0.0% 0% 30.8% 25.0% 66.7% 60.7% 50.% 50% 44.4% 0.0% 75% 42.9% 20.0% 58.3%	
12 Zask Willems 1 Kara Smith 3 Lavender Briggs 14 Kratina Moore 15 Nina Rickards 115 Emanuely de Oliveira 32 Ariel Johnson 44 Paige Robinson 22 Brjøre Bartram 25 Faith Dut Textal Stafth Dut Bøggest lead 20 (4°° 2) Bøst Scoring Run Bg/2 ⁶⁰ 2) 20 (4°° 2)	G 351 G 334 G 195 G 283 195 083 152 015 015 015 2015 7 20 7 20 7	24 1-2 28 7-1 20 1-8 26 2-6 20 2-6 30 0-1 22 4-6 33 0-0 26 0-0 51 1-1 18-4 2-26 8-52)	2 0-0 2 1-2 3 0-2 3 1-3 5 0-1 0-0 5 0-2 0 0-0 0 0-0 1 0-	3-7 1-1 0-0 0-0 1-2 0-0 1-2 0-0 0-0 0-0 0-0 0-0 1-2 1-2 0-0 0-0 0-0 1-2 1-2 1-2 0-0 0-0 1-2 1-2 1-2 1-2 1-2 1-2 1-2 1-2	1 4 0 5 0 2 0 3 0 1 0 5 2 2 0 0 1 0 5 2 3 6 30 6 30 8 8 8 8 8 8 9 8 9 9 9 9 9 9 9 9 9 9 9	5 5 2 3 1 5 5 4 0 1 5 0 36 FL 5 5 5 5 5 5 5 5 5 5 5	2 1 3 2 1	7 5 1 16 2 2 5 5 1 0 2 10 1 0 0 2 0 0 7 45 Perioc	0 2 0 1 0 1 0 1 0 1 0 1 0 1 0 5 T	2 6 7 1 3 0 4 0 1 25 echn echn echn 5 14	0 0 0 0 1 0 0 0 0 0 1 0 0 0 1 1 ical	0 0 0 0 1 1 0 0 0 0 7 0 0 7 0 0 7 0 7 0	0 -1 0 -1 1 - 0 -1 0 -1 0 -1 0 -1 0 -1 0	16 18 9 4 8 9 11 10 0	FT% 2nd FG% 3PT% FT% 3rd FG% 3PT% FT% 4th FG% 3PT% FT% GM FG% 3PT% FT%	0.1 4-13 1.4 2.3 4-10 1.2 2.4 4.9 0.3 3.4 18.42 2.10 7.12	0.0% 0% 30.8% 25.0% 66.7% 60.7% 50.% 50% 44.4% 0.0% 75% 42.9% 20.0% 58.3%	

2019-20 GAME REVIEWS

KENTUCKY 76, TEXAS A&M 54 - FINAL 17 Jan. 16, 2020 • Lexington, Ky. (Memorial Coliseum) Game Time: 11:00 PM Game Duration: 1:45 Attendence: 7 PM Official Basketball Box Score Texas A&M at Kent 01/18/20 Memorial Collegent J к az 2-6 18.29 50.09 54.59 54.59 50.09 759 43.89 0.09 09 37.39 37.59 3PT% FT% FG% 3PT% FG% 3PT% FT% FG% 3PT% 2.4 2.4 6.11 1.2 6.8 7.16 0.2 0.3 19.51 3.8 FG% 3PT% FT% FG% 3PT% FG% 3PT% FG% 3PT% FG% 3PT% FT% MFG% 3PT% FT% 1.9 3.3 8-14 5-7 0-0 6-15 0.3 4-4 10-12 5-6 2.3 28-57 57.19 71.49 09 40.09 1009 83.39 66.79 49.19 TAM 7) 24 (4th 2:51) 6(1st0:40) 11(4th 2:51

🗢 LIVESTATS

Notables: Two Wildcats scored 20+ points in the game marking the first time UK has accomplished that since Maci Morris and Rhyne Howard each had 20+ at Texas A&M on Jan. 27, 2019 ... UK scored 31 points off Florida turnovers, marking the 13th time this season UK has scored 20 or more points off opponent turnovers. UK has forced Florida into 25 turnovers, marking the 12th time UK has forced 20 or more turnovers.

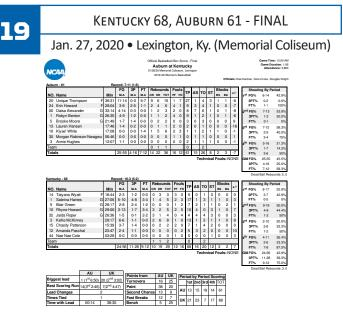
}_			KI	ΕN	ITI	JC	KY	5	9,	L	Sl	J	6	5	-	FIN	AL			
	Jan. 1	19, 2	02	0	•	Ba	to	n F	Ro	u	ge	<u>,</u>	Lä	э.	(N	/lara	avi	ch	Cent	er)
	NCAA						Maravich .	ntucky	at LSI	U Saton F		A					Game Du Attend	me: 7:00 PA anation: 2:10 fance: 2,53		
	Kentucky - 59			ord: 1										ot	ficials: M	ark Zentz, Luis	Gorzalez,	Arry Bonne		
i	Gentucky - 59		nec	FG	3P	FT	Rebou	inds F	ouls	-		Т	B	ocks		Shooti	ng By Po	boing		
	NO. Name		Min	M-A	M-A	M-A	OR DR		F FD	TP /	AS TO	os		BA		1 st FG%	3-13	23.1%		
	14 Tatyana Wyat			0-5	0-0	0-0	0 1	1 1			0 1		0 0	2		3PT%	0-4	0.0%		
	1 Sabrina Haine		35:12	2-11	1-7	6-8	3 0	3 4			0 0		3 0	1		FT%	3-4	75%		
	5 Blair Green 10 Bhyne Howar	G	18:38	1-6	0-1	1-2	1 4 8 4	5 3			1 1		0 0	0		2nd FG% 3PT%	2.13	15.4%		
	32 Jaida Roper	G		2.7	1-2	5-6	3 0	3 5			0 1					SP1% FT%	1-5 2-4	20.0%		
	21 Ogechi Anyac		11:05	0-1	0.0		1 1	2 1			0 0			0		3 rd FG%	1-12	8.3%		
	15 Chasity Patter	rson	26:41	1-6	0-2	2-4	0 2	2 3			2 2		2 0	1	0	3 10%	14	25.0%		
	12 Amanda Paso		27:36	1-2	0-0	3-4	0 2	2 4			1 3			1		FT%	8-12	66.7%		
	44 Nae Nae Cole	,	02:27	0-0	0-0	0-0	0 1	1 (0 0) 1	0	0	4 th FG%	8-22	36.4%		
	Team						2 1	3		0	2					3PT%	4-13	30.8%		
	Totals			14-60	6-26	25-34	18 16	34 2	4 24	59	6 1		1 2	6	-6 NONE	FT% GM EG%	12-14	85.7% 23.3%		
	.SU - 65		Rec	ord: 1	4-4 (4-2	9										3PT% FT% Dead	6-26 25-34 Ball Rebo	23.1% 73.5% ounds: 5,0		
1				FG	3P		Rebou		ouls	TP	AS TO	os		lock:		Shooti	ng By Po	ariod		
	NO. Name		Min	M-A	M-A		OR DR		F FD		-	-	85			1 st FG%	7-11	63.6%		
	5 Ayana Mitche 24 Faustine Aifus			6-8 4-11	0-0		2 4 9	6 4			0 1		0 1	0		3PT% FT%	0-1 2-4	0.0%		
	24 Faustille Adux 2 Tiara Young	wa c		0-2	0-0		0 2	2 0			0 3		0 0			and FG%	4.10	40.0%		
	3 Khayla Pointe			3-4			0 6	6 4			7 4		2 0			3PT%	0-0	0.0%		
	13 Jaelyn Richar			2-5	1-1		0 5	5 2	2 3	11	2 3		2 1			FT%	4.4	100%		
	0 Awa Trasi		18:49	0-3	0-1		1 0	1 3			1 3		2 1			3 rd FG%	6-15	40.0%		
	1 Jailin Cherry 12 Mercedes Brr	ala	23:03	4-7 0-0	0-0		2 4	6 3			1 2		0 0			3PT%	1-1	100.0%		
	23 Karli Seav	1045	05:41	0-0	0-0		0 0	0 3			0 0					FT%	4-8	50%		
	Team		100.41	5-0	10.01		0 2	2		0	0 0		010		1.0	4 th FG% 3PT%	2-4 0-0	50.0% 0.0%		
	Totals		-	19-40	1-2		10 32				11 2		7 6	2	6	SP1% FT%	16-22	72.7%		
											Tech	hnic	al Fo	uls::	NONE	GM FG%	19-40	47.5%		
																3PT%	1-2	50.0%		
																FT%	26-38	68.4%		
		UKY	LSU													Dead	Ball Rebo	ounds: 7, 0		
t	Biggest lead		18 (3 rd 2)			from	UK		Peri		y Per									
					Turno	vers	16			1st	2nd 3	3rd	4th T	OT						
	Best Scoring Run Lead Changes		6(3 rd 2:1		Paint	d Chan	12 10e 17		UKY	1 9	7	11	32	59						
	Lead Changes Times Tied	0				d Chan Ireaks	17 10		1	-		_	_							
							1 10				12	17	20	35						
ł	Time with Lead	00:00	39,49		Rench		۵	16	LSU	16	12	17	20 1	20						
l	Time with Lead	00:00	39:48		Bench		9	16	LSU	16	12	17	20	20						

EIVESTATS

Notables: UK scored just 16 points in the first half, its fewest since scoring 16 against LSU on March 3, 2012 in the SEC Tournament in Nashville, Tenn ... Kentucky went the final 8:39 in the third quarter without a field goal ... Kentucky went just 14-of-60 from the field in the game, which was its lowest percentage this season from the field ... UK hit a season high 25 free throws in the game.

🧫 LIVESTATS

Notables: Thursday's win was UK's first over a top-12 ranked team since defeating No. 11 Texas A&M on Feb. 28, 2016 in College Station ... Kentucky hit 11 3-pointers in the game, marking the ninth time this season UK has hit 10 or more 3s in a game with UK sitting 8-1 in those games ... The Aggies entered the game averaging 43.6 rebounds per game with a +11.9-rebounding margin but the Wildcats out rebounded TAMU 33-29.



😞 LIVESTATS

Notables: The Wildcats had their biggest lead of the game at 42-22 with 3:02 to go in the second quarter but could not sustain that momentum as Auburn answered with a 29-9 run over the next 14 minutes of the game – spanning three quarters – to tie the game 51-51 with 8:40 to go ... The Wildcats only scored seven points in the third quarter, which tied its fewest points scored in a quarter this season.



2019-20 GAME REVIEWS

21

KENTUCKY 62, MISSOURI 47 - FINAL

Jan. 30, 2020 • Columbia, Mo. (Mizzou Arena)

Official Basketball Box Score -- Game Totals -- Final Statistics Kentucky vs Mizzou 1/30/20 6 pm CT at Columbia, Mo. (Mizzou Arena) Kentucky 62 • 17-3, 6-2 SEC

20

	Indexy 02 • 17-3, 0-		Total	3-Ptr		Ret	ounds						
**	Plaver			FG-FGA	ET-ETA				тр	AT	O BI	k Stl	Min
01	Haines, Sabrina	*	4-9	0-4	1-1	0		0 3	9	2		0 4	22
01	Green, Blair	*	4-5	2-3	1-1	2		7 1	11			1 3	
12	Paschal, Amanda	*	8-14	1-2	1-2	1		5 3	18	3		0 0	
12	Wyatt, Tatyana	*	1-2	0-0	2-3	0			4	0		0 1	
14 32	Roper, Jaida	*	3-5	1-1	0-0	1		4 3	7	3		0 2	
32 03	McKinney, KeKe		0-4	0-2	1-2	1		6 4	1	1		0 0	
15	Patterson, Chasity		5-9	0-2	2-2	0		2 4	12	1		0 0	20
			0-5	0-2	0-0	0		1 0	0	0		0 1	
34 44	King, Emma Cole, Nae Nae		0-5	0-2	0-0	1		2 1	0	0		0 0	
44			0-1	0-0	0-0	0		4	0	U	0 1	0 0	13
	Team Totals		25-55	4-16	8-12	6	25 3		62	11 1	3	1 12	200
	TOLAIS		25-55	4-10	0-12	0	25 3	1 19	02	111 1		1 12	200
1st		10-15	66.7%	3rd: 4-12		4th:	6-14	42.9%	Gam	e: 25-55			Deadball
	3FG %: 1-3 33.3% FT %: 0-0 0.0%	1-4 2-3	25.0% 66.7%	1-4 4-6	25.0% 66.7%		1-5 2-3	20.0%		4-16 8-12	25.0		Rebounds 1
													1
MI	zzou 47 • 5-16, 2-6 S	SEC											
			Total	3-Ptr			ounds						
:2	Player			FG-FGA					TP			k Stl	
13	Schuchts, Hannah	*	0-2	0-2	0-0	0		1 1	0	0		2 0	16
22	Roundtree, Jordan	*	2-4	0-1	0-0	1		6 2	4			0 0	21
23	Smith, Amber	*	5-15	0-3	2-2	3		7 3	12	0		0 1	32
24	Chavis, Jordan	*	1-5	1-4	0-0	0		2 1	3	1		0 1	
33	Blackwell, Aijha	*	5-13	0-4	7-10	2		9 2	17	2	4	23	
10	Green, Nadia		0-2	0-0	0-0	1		1 2	0	2	1 (0 1	
11	Troup, Haley		0-1	0-1	0-0	1		2 0	0	2		0 0	
12	Brown, Elle		0-0	0-0	0-0	0		0 1	0	0	0 (0 0	4
43	Frank, Hayley		2-7	1-3	6-6	2		7 3	11	0	4 1	0 1	30
	Team					1		3			1		
	Totals		15-49	2-18	15-18	11	27 3	8 15	47	72	20 ·	47	200
144	- FG %: 2-8 25.0% 2nd:	4-17	23.5%	3rd: 5-15	33.3%	4th:	4-9	44,4%	Gam	e: 15-49	30.6	.04	Deadball
	3FG %: 0-4 0.0%	0-4	0.0%	1-6	16.7%	400.	1-4	25.0%	Guins	2-18	11.1	.96	Rebounds
	FT %: 3-4 75.0%	2-2	100.0%	3-4	75.0%		7-8	87.5%		15-18	83.3	196	1
	ials: Cameron Inouye, Fran			Baker									
	nical fouls: Kentucky-None. ndance: 3405	. Mizz	ou-None.										
Atte	ndance: 3405												
Sco	re by periods	1st	2nd 3rd	i 4th	Total			In	0	ff 2	nd	Fast	
	tucky	11	23 13	15	62		Points	Paint			ance I		Bench
Miz:		7	10 14		47		UK MU-W	22	2		3 6	8	13 11
								22					-1
	FG - UK 4th-01:47, MU-W 4th-									ied - 0 t			
	est lead - UK by 21 3rd-02:28, ed for 35:03. MU-W led for 04:				7			L	ead ch	hanged -	1 tim	e.	
/K. H	50 101 33.03. HO-W led for 04:	JU. Ga	me was te	50 IOI 00:2	/.								

Notables: UK started the second quarter on a 9-0 run and put together a dominating performance in the quarter on both sides of the ball ... The Wildcats held the Tigers without a field from 9:14 in the first quarter to 6:31 in the second quarter, which is 12:43 without a field goal ... Senior guard Amanda Paschal scored a career high 18 points in the game with five rebounds and three assists ... This was the first time in her career that Blair Green has led UK in rebounds.

22	K	ENTU	СК	Y	66,	Aı	_A	B	A	N	1A	62	2 - F	IN	IAL	
	Feb. 6, 2	020	• L	e>	king	tor	٦,	К	y.	(Me	en	nori	al	Col	iseum)
	NCAA				Micial Basketb Alabama 2017/20 Memoria 2019-20 We	at Kent	Lexin	1			Officia	ler Frie	Brewton, Kevin	Game Du Attend	e: 12:00 AM ration: 1:59 lance: 3,739	
	Alahama - 62	Pecord	13-10 (3-7)								Unicia	· · · · ·	ARRIVAL, PARA	recise, re	and construction	
	A BOATTA - OL	FG		FT	Rebounds	Fouls					Blocks		Shooti	ng By Pi	ariod	
	NO. Name	Min M-4	M-A	M-A	OR DR TOT	PF FD	TP	AS	то	ST	BS BA	+/-	1 st FG%	4-9	44.4%	
	22 Ariyah Copeland	F 18:40 1-3		2.2	3 5 8	0 1	4	0	3	0	0 1	-5	3PT%	1-3	33.3%	
	40 Jasmine Walker	F 33:02 7-1		0-0	2 5 7	1 0	17	2	1	0	0 1	-6	FT%	1-3	33.3%	
		G 24:12 2-3 G 07:03 0-1		1-1	0 1 1	1 1	6 0	2	3	0	0 0	-2	2 nd FG%	7-11	63.6%	
		G 29:47 2-9		1-2	2 2 4	1 0 3 4	5	5	1	0	0 0	4	3PT% FT%	1-2	50.0% 100%	
	24 De'Sha Benjamin	13:53 3-6		0-0	0 2 2	0 0	6	0	2	0	0 0	-8	and EG%	6.14	42.9%	
	4 Cierra Johnson	24:57 3-6		1-3	1 4 5	5 4	7	5	3	1	1 1	-2	3** PG%	2.5	40.0%	
	25 Ashley Knight	20:58 1-4		2.2	2 3 5	4 1	4	1	0	0	1 3	1	FT%	2.2	100%	
	23 Brittany Davis	18:09 3-1		2-4	0 1 1	0 2	10	0	0	0	0 1	3	4 th FG%	6-21	28.6%	
	5 Hannah Barber	07:57 1-1		0-0	0 1 1	1 0	3	0	0	0	0 0	-3	3PT%	3-9	33.3%	
	11 Destiny Rice	01:22 0-0	0-0	0-0	0 0 0	0 0	0	0	0	0	0 0	2	FT%	4-7	57.1%	
	Team				3 3 6		0		1				GM FG%	23-55	41.8%	
	Totals	23-5	15 7-19 9	9-14	13 27 40	16 13	62	16	17	1	2 7	-4	3PT%	7-19	36.8%	
								ъ	schn	ical I	Fouls::N	ONE	FT%	9-14	64.3% sunds: 1.0	
	Kentucky - 66	Record:	18-4 (7-3)										Dead	Dall NeD:	unda: 1, 0	
		FG		FT	Rebounds			AS	то	ST	Blocks	. 1	Shooti	ng By Pe	eriod	
	NO. Name	Min M-A		M-A	OR DR TO)	-	10	-	BS BA	+/*	1 st FG%	4-15	26.7%	
	3 KeKe McKinney	F 33:15 4-8		0-2	3 3 6	2 3	9	2	1	0	5 0	-1	3PT%	2.7	28.6%	
	21 Ogechi Anyagaligbo 1 Sabrina Haines	F 16:00 3-7 G 37:21 5-13		1-2	3 3 6	1 1	7	0	0	2	0 0	6	FT%	44	100%	
		G 33:16 2-8		2.2	2 1 3	2 1	6	0	1	2	0 0	8	2 nd FG% 3PT%	7-16 2-6	43.8%	
		G 24:51 1-4		7-8	1 3 4	3 7	10		0	2	0 0	-4	3P1%	1.2	50%	
	15 Chasity Patterson	24:32 5-13		0-0	0 3 3	1 2	11	4	1	0	0 1	3	and FG%	6-17	35.3%	
	5 Blair Green	17:03 0-3	0-1	2.2	0 2 2	0 1	2	3	1	1	0 0	0	397%	1-6	16.7%	
	14 Tatyana Wyatt	13:42 3-5	0-0	1-1	0 1 1	3 1	7	0	2	0	1 1	3	FT%	4.4	100%	
	Team				2 2 4		0		0				4 th FG%	6-13	46.2%	
	Totals	23-6	1 7-23 1	3-17	12 23 35	13 16	66	18	6	8	7 2	4	3PT%	2-4	50.0%	
								Т	echn	ical	Fouls::N	ONE	FT%	4-7	57.1%	
													GM FG%	23-61 7-23	37.7%	
													ET%	13-17	76.5%	
															unds: 3.0	
	UA	UK			UAU	-					_					
	Biggest lead 3 (1st 9:30)	10 (3 rd 5:30)	Points fre Turnover		2 2		iod t									
	Best Scoring Run 5(2 nd 8:43)	- (Paint	2	28 2			2nd	3rd	-	TOT					
			Second C	band			10	17	16	19	62					
			Fast Brea		4 1				-	-						
	Time with Lead 06:18	31:15	Bench		30 20	UK	14	17	17	18	66					
						_ ,										

😞 LIVESTATS

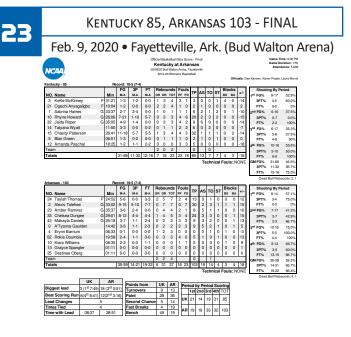
Notables: The Wildcats had 18 assists in the game, which was a season high for assists in an SEC game ... The Wildcats only committed six turnovers in the game, which tied a season-low ... UK had seven blocks in the game, which tied a season-high in blocks and was the most in an SEC game for UK this season ... Kentucky has now won nine straight games against Alabama ... Ogechi Anyagaligbo scored first for UK for the first time this season.

KENTUCKY 62, FLORIDA 70 - FINAL Feb. 2, 2020 • Lexington, Ky. (Memorial Coliseum) Game Time: 6:00 PM Game Duration: 2:07 VC44 0.4 3PT% FT% Kiara Smith Lavender E 4-6 1-3 3-4 2-2 0-0 4-6 2-4 14.3' 20.0' 62.5' 61.5' 60.0' 71.4' 57.1' 66.7' 53.8' 42.3' 40.0' Lavender Briggs Kristina Moore Nina Rickards Faith Dut Emanuely de Ol Ariel Johnson 3PT9 FT% FG% 3PT9 FT% FG% 3PT9 FT% AFG% 3PT9 0-1 1-5 5-8 8-13 3-5 5-7 8-14 4-6 7-13 22-52 8-20 Brylee Bartram FG% 3PT% FT% FG% 3PT9 FT% FG% 3PT9 FT% FG% 3PT9 FT% AFG% 3PT9 5-15 0-4 7-10 38.51 33.31 33.31 50.09 16.79 509 31.39 14.39 509 5-13 1-3 7-14 1-6 2-4 5-16 1-7 5-10 22-58 3-20 2-5

12 (4th 0:59) 14 (2nd 6:13) 9(2nd 2:13) 10(2nd 7:14)

😓 LIVESTATS

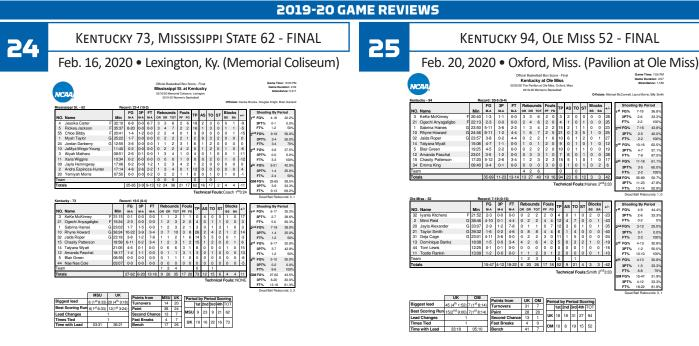
Notables: Kentucky started the fourth quarter on a 5-0 run and got its lead to eight at 51-43 with 7:31 to play but Florida finished the game on a 27-11 run to secure the win ... The Wildcats scored 25 points off Florida turnovers and have scored 20 or more points off turnovers in 17 games this season ... Junior guard Chasity Patterson scored a career-high 25 points ... UK's three 3PFG made was its fewest all season.



😞 LIVESTATS

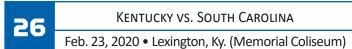
Notables: Arkansas went 14-of-21 from 3 in the game, which was the most 3s UK has allowed in a game this season ... UK went 11-of-30 from 3 in the game marking the 11th time this season that the Wildcats have hit 10 or more 3s ... Arkansas scored 103 points in the game, which is the most points UK has allowed in a game this season ... Junior guard Chasity Patterson scored a career-best 32 points in the game.

KENTUCKY



😄 LIVESTATS

Notables: Kentucky held Mississippi State to just nine first-quarter points which was a season-low in first-quarter points for the Bulldogs and tied the lowest they have scored in any quarter this season ... Howard surpassed 1,000 career points in the game becoming the second-fastest player in program history to reach 1,000 career points. Valerie Still accomplished 1,000 points in 44 games ... This was the 54th win for Kentucky over a ranked foe under Matthew Mitchell.



🧫 LIVESTATS

Notables: Kentucky shot 50.7 percent from the field, the third time this season that the Wildcats have made at least half their shots and the first time against an SEC opponent ... Kentucky went 11 of 23 (.478) from the 3-point line in the game and has hit 10 or more 3s in 12 games this season ... Kentucky dominated the rebounding 40-26, leading to a 13-1 edge in second-chance points ... UK is 3-0 when five or more players score in double figures this season.



Kentucky vs. Georgia

Feb. 27, 2020 • Lexington, Ky. (Memorial Coliseum)

Notables:



2019-20 Kentucky Women's Basketball Combined Team Statistics All games

				Score by Periods						
Overall	Home	Away	Neutral	Team	1st	2nd	3rd	4th	ОТ	тот
20-5	13-2	7-3	0-0		-				-	1820
9-4	5-1	4-3	0-0	,			-	-	-	
11-1	8-1	3-0	0-0	Opponents	356	342	365	388	0	1451
	20-5 9-4	20-5 13-2 9-4 5-1	20-5 13-2 7-3 9-4 5-1 4-3	20-5 13-2 7-3 0-0 9-4 5-1 4-3 0-0	Overall Home Away Neutral 20-5 13-2 7-3 0-0 9-4 5-1 4-3 0-0	Overall Home Away Neutral 20-5 13-2 7-3 0-0 9-4 5-1 4-3 0-0	Overall Home Away Neutral 20-5 13-2 7-3 0-0 9-4 5-1 4-3 0-0	Overall Home Away Neutral 20-5 13-2 7-3 0-0 9-4 5-1 4-3 0-0	Overall Home Away Neutral 20-5 13-2 7-3 0-0 9-4 5-1 4-3 0-0	Overall Home Away Neutral 20-5 13-2 7-3 0-0 9-4 5-1 4-3 0-0

Team Box Score

No	Player				Tota	I	3-Poi	nt	F-Thr	ow		Rebo	ounds									
NO.	Flayer	GP-GS	MIN	AVG	FG-FGA	FG%	3FG-FGA	3FG%	FT-FTA	FT%	OFF	DEF	тот	AVG	PF	DQ	Α	то	BLK	STL	PTS	AVG
10	HOWARD, Rhyne	22-22	674:56	30.7	174-394	.442	66-178	.371	94-119	.790	52	88	140	6.4	55	0	53	51	24	54	508	23.1
15	PATTERSON, Chasity	14-0	292:58	20.9	66-146	.452	19-63	.302	32-39	.821	8	26	34	2.4	30	0	22	24	1	22	183	13.1
1	HAINES, Sabrina	25-25	697:29	27.9	81-203	.399	50-119	.420	48-68	.706	36	67	103	4.1	55	1	45	30	3	38	260	10.4
32	ROPER, Jaida	25-14	633:17	25.3	64-158	.405	17-52	.327	53-73	.726	21	45	66	2.6	49	2	88	45	0	28	198	7.9
3	MCKINNEY, KeKe	21-18	600:48	28.6	53-106	.500	15-40	.375	10-20	.500	41	59	100	4.8	39	0	32	30	36	20	131	6.2
5	GREEN, Blair	25-7	518:13	20.7	58-158	.367	19-62	.306	19-28	.679	22	39	61	2.4	43	0	27	22	5	17	154	6.2
12	PASCHAL, Amanda	25-14	652:34	26.1	51-132	.386	11-28	.393	31-41	.756	22	52	74	3.0	47	0	72	31	4	31	144	5.8
14	WYATT, Tatyana	24-20	412:23	17.2	53-135	.393	9-21	.429	13-26	.500	35	59	94	3.9	59	3	4	28	9	6	128	5.3
21	ANYAGALIGBO, Ogechi	22-5	318:37	14.5	32-70	.457	0-0	.000	9-23	.391	26	51	77	3.5	35	0	7	19	6	17	73	3.3
44	COLE, Nae Nae	12-0	96:49	8.1	7-16	.438	0-0	.000	6-8	.750	4	6	10	0.8	17	0	0	8	2	3	20	1.7
34	KING, Emma	13-0	101:57	7.8	7-29	.241	4-17	.235	3-5	.600	0	3	3	0.2	11	0	6	4	0	2	21	1.6
Tea	im										42	48	90					11				
Tot	al	25	5000		646-1547	.418	210-580	.362	318-450	.707	309	543	852	34.1	440	6	356	303	90	238	1820	72.8
Op	ponents	25	5000		520-1300	.400	104-363	.287	307-449	.684	272	630	902	36.1	455	6	301	527	83	134	1451	58.0

Team Statistics

	UK	OPP	Da
Scoring	1820	1451	1
Points per game	72.8	58.0	1
Scoring margin	+14.8	-	1
Field goals-att	646-1547	520-1300	1
Field goal pct	.418	.400	1
3 point fg-att	210-580	104-363	1
3-point FG pct	.362	.287	1
3-pt FG made per game	8.4	4.2	1
Free throws-att	318-450	307-449	1
Free throw pct	.707	.684	1
F-Throws made per game	12.7	12.3	1
Rebounds	852	902	1
Rebounds per game	34.1	36.1	0
Rebounding margin	-2.0	-	0
Assists	356	301	0
Assists per game	14.2	12.0	0
Turnovers	303	527	0
Turnovers per game	12.1	21.1	0
Turnover margin	+9.0	-	0
Assist/turnover ratio	1.2	0.6	0
Steals	238	134	0
Steals per game	9.5	5.4	0
Blocks	90	83	0
Blocks per game	3.6	3.3	0
Winning streak	2	-	
Home win streak	2	-	
Attendance	69516	36516	
Home games-Avg/Game	15-4634	10-3652	
Neutral site-Avg/Game		0-0	

Date	Opponent		Score	Att.
11/05/2019	Mount St. Mary's	W	67-44	3575
11/10/2019	at Middle Tenn.	W	67-52	3809
11/13/2019	Stetson	w	67-48	3573
11/16/2019	at Virginia	W	50-47	2507
11/21/2019	Morehead St.	w	79-54	3932
11/26/2019	Grambling	w	81-35	3710
12/01/2019	Austin Peay	w	81-52	3902
12/04/2019	Charlotte	w	86-39	4646
12/08/2019	Samford	w	79-49	3795
12/11/2019	Winthrop	w	91-36	3779
12/15/2019	Louisville	L	66-67	11256
12/21/2019	at California	W	63-61	1426
01/02/2020	at South Carolina	L	72-99	12261
01/05/2020	Tennessee	W	80-76	5516
01/09/2020	at Alabama	w	81-71	2322
01/12/2020	at Florida	W	65-45	1431
01/16/2020	Texas A&M	w	76-54	3886
01/19/2020	at LSU	L	59-65	2537
01/27/2020	Auburn	w	68-61	3803
01/30/2020	at Missouri	W	62-47	3405
02/02/2020	Florida	L	62-70	5087
02/06/2020	Alabama	w	66-62	3739
02/09/2020	at Arkansas	L	85-103	5638
02/16/2020	Mississippi St.	W	73-62	5317
02/20/2020	at Ole Miss	W	94-52	1180





2019-20 Kentucky Women's Basketball Combined Team Statistics In Conference games

Game Records					Score by Periods								
Record	Overall	Home	Away	Neutral	Team	1st	2nd	3rd	4th	ОТ	тот		
ALL GAMES	9-4	5-1	4-3	0-0		236	255	196		0	-		
CONFERENCE	9-4	5-1	4-3	0-0	Kentucky				256	0	943		
NON-CONFERENCE	0-0	0-0	0-0	0-0	Opponents	206	233	203	225	0	867		

Team Box Score

No	No. Player				Tota	ıl	3-Poi	nt	F-Thro	w		Rebo	ounds									
NO.	Flayer	GP-GS	MIN	AVG	FG-FGA	FG%	3FG-FGA	3FG%	FT-FTA	FT%	OFF	DEF	тот	AVG	PF	DQ	Α	то	BLK	STL	PTS	AVG
10	HOWARD, Rhyne	10-10	325:52	32.6	86-187	.460	31-85	.365	54-72	.750	31	44	75	7.5	27	0	23	24	12	29	257	25.7
15	PATTERSON, Chasity	13-0	268:54	20.7	63-135	.467	18-58	.310	30-37	.811	7	23	30	2.3	28	0	22	21	1	18	174	13.4
1	HAINES, Sabrina	13-13	354:56	27.3	42-110	.382	26-65	.400	19-23	.826	18	28	46	3.5	33	1	22	18	3	19	129	9.9
32	ROPER, Jaida	13-13	331:00	25.5	28-81	.346	7-23	.304	33-42	.786	15	22	37	2.8	29	1	39	24	0	14	96	7.4
12	PASCHAL, Amanda	13-3	351:11	27.0	32-68	.471	9-17	.529	21-27	.778	8	21	29	2.2	30	0	26	14	0	16	94	7.2
3	MCKINNEY, KeKe	9-6	263:10	29.2	21-39	.538	8-17	.471	2-6	.333	22	24	46	5.1	25	0	13	12	13	4	52	5.8
5	GREEN, Blair	13-7	267:38	20.6	23-76	.303	10-33	.303	8-12	.667	8	22	30	2.3	24	0	16	8	2	11	64	4.9
14	WYATT, Tatyana	13-9	198:05	15.2	19-57	.333	3-11	.273	4-8	.500	8	23	31	2.4	36	2	1	12	5	1	45	3.5
21	ANYAGALIGBO, Ogechi	10-4	167:29	16.7	13-34	.382	0-0	.000	2-4	.500	14	23	37	3.7	21	0	3	9	3	8	28	2.8
44	COLE, Nae Nae	6-0	45:36	7.6	2-4	.500	0-0	.000	0-0	.000	1	4	5	0.8	5	0	0	2	2	2	4	0.7
34	KING, Emma	4-0	26:10	6.5	0-11	.000	0-5	.000	0-0	.000	0	1	1	0.3	3	0	1	0	0	2	0	0.0
Tea	am			-						-	26	20	46					7				
Tot	tal	13	2600		329-802	.410	112-314	.357	173-231	.749	158	255	413	31.8	261	4	166	151	41	124	943	72.5
Op	ponents	13	2600		304-687	.443	56-165	.339	203-284	.715	152	329	481	37.0	226	2	175	249	47	60	867	66.7

Team Statistics

	UK	OPP
Scoring	943	867
Points per game	72.5	66.7
Scoring margin	+5.8	-
Field goals-att	329-802	304-687
Field goal pct	.410	.443
3 point fg-att	112-314	56-165
3-point FG pct	.357	.339
3-pt FG made per game	8.6	4.3
Free throws-att	173-231	203-284
Free throw pct	.749	.715
F-Throws made per game	13.3	15.6
Rebounds	413	481
Rebounds per game	31.8	37.0
Rebounding margin	-5.2	-
Assists	166	175
Assists per game	12.8	13.5
Turnovers	151	249
Turnovers per game	11.6	19.2
Turnover margin	+7.5	-
Assist/turnover ratio	1.1	0.7
Steals	124	60
Steals per game	9.5	4.6
Blocks	41	47
Blocks per game	3.2	3.6
Winning streak	2	-
Home win streak	2	-
Attendance	27348	28774
Home games-Avg/Game	6-4558	7-4111
Neutral site-Avg/Game	-	0-0

Team Results

Date	Opponent		Score	Att.								
01/02/2020	at South Carolina	L	72-99	12261								
01/05/2020	Tennessee	W	80-76	5516								
01/09/2020	at Alabama	W	81-71	2322								
01/12/2020	at Florida	W	65-45	1431								
01/16/2020	Texas A&M	W	76-54	3886								
01/19/2020	at LSU	L	59-65	2537								
01/27/2020	Auburn	W	68-61	3803								
01/30/2020	at Missouri	W	62-47	3405								
02/02/2020	Florida	L	62-70	5087								
02/06/2020	Alabama	W	66-62	3739								
02/09/2020	at Arkansas	L	85-103	5638								
02/16/2020	Mississippi St.	W	73-62	5317								
02/20/2020	at Ole Miss	W	94-52	1180								





2019-20 Kentucky Women's Basketball Team Game-by-Game All games

				Total		3-Point	ers	Free th	rows		Rebo	ounds	6							
Opponent	Date	Score		FG-FGA	РСТ	3FG-FGA	РСТ	FT-FTA	РСТ	OFF	DEF	тот	AVG	PF	Α	то	BLK	STL	PTS	AVG
Mount St. Mary's	11/05/2019	67-44	W	22-66	.333	6-22	.273	17-24	.708	18	26	44	44.0	15	15	12	6	11	67	67.0
at Middle Tenn.	11/10/2019	67-52	W	25-64	.391	7-21	.333	10-14	.714	18	24	42	43.0	21	14	16	7	7	67	67.0
Stetson	11/13/2019	67-48	W	26-74	.351	4-20	.200	11-18	.611	19	22	41	42.3	9	18	12	4	9	67	67.0
at Virginia	11/16/2019	50-47	W	17-57	.298	6-20	.300	10-12	.833	11	27	38	41.3	20	7	23	0	7	50	62.8
Morehead St.	11/21/2019	79-54	W	29-73	.397	11-32	.344	10-19	.526	15	22	37	40.4	20	18	6	6	7	79	66.0
Grambling	11/26/2019	81-35	W	28-57	.491	10-29	.345	15-21	.714	11	26	37	39.8	11	18	13	5	11	81	68.5
Austin Peay	12/01/2019	81-52	W	34-60	.567	4-13	.308	9-17	.529	9	31	40	39.9	11	21	18	5	8	81	70.3
Charlotte	12/04/2019	86-39	W	29-62	.468	10-22	.455	18-23	.783	11	28	39	39.8	5	16	8	3	10	86	72.3
Samford	12/08/2019	79-49	W	30-57	.526	11-23	.478	8-15	.533	8	27	35	39.2	16	23	10	4	10	79	73.0
Winthrop	12/11/2019	91-36	W	33-63	.524	13-23	.565	12-22	.545	11	22	33	38.6	18	19	15	5	14	91	74.8
Louisville	12/15/2019	66-67	L	22-50	.440	10-19	.526	12-15	.800	7	10	17	36.6	9	11	8	2	7	66	74.0
at California	12/21/2019	63-61	W	22-62	.355	6-22	.273	13-19	.684	13	23	36	36.6	24	10	11	2	13	63	73.1
at South Carolina	01/02/2020	72-99	L	23-58	.397	7-21	.333	19-23	.826	11	9	20	35.3	24	8	14	1	9	72	73.0
Tennessee	01/05/2020	80-76	W	28-70	.400	13-27	.481	11-15	.733	18	18	36	35.4	21	16	13	5	8	80	73.5
at Alabama	01/09/2020	81-71	W	27-58	.466	16-31	.516	11-17	.647	12	20	32	35.1	25	14	14	5	10	81	74.0
at Florida	01/12/2020	65-45	W	22-70	.314	6-24	.250	15-18	.833	19	19	38	35.3	17	7	6	1	15	65	73.4
Texas A&M	01/16/2020	76-54	W	28-57	.491	11-25	.440	9-10	.900	11	22	33	35.2	20	14	11	4	5	76	73.6
at LSU	01/19/2020	59-65	L	14-60	.233	6-26	.231	25-34	.735	18	16	34	35.1	24	6	10	2	11	59	72.8
Auburn	01/27/2020	68-61	W	24-56	.429	11-28	.393	9-12	.750	10	19	29	34.8	12	16	20	3	12	68	72.5
at Missouri	01/30/2020	62-47	W	25-55	.455	4-16	.250	8-12	.667	6	25	31	34.6	19	11	13	1	12	62	72.0
Florida	02/02/2020	62-70	L	22-58	.379	3-20	.150	15-27	.556	12	15	27	34.2	27	8	14	1	9	62	71.5
Alabama	02/06/2020	66-62	W	23-61	.377	7-23	.304	13-17	.765	12	23	35	34.3	13	18	6	7	8	66	71.3
at Arkansas	02/09/2020	85-103	L	31-68	.456	11-30	.367	12-16	.750	7	16	23	33.8	23	13	7	4	7	85	71.9
Mississippi St.	02/16/2020	73-62	W	27-62	.435	6-20	.300	13-16	.813	9	26	35	33.8	17	12	15	4	6	73	71.9
at Ole Miss	02/20/2020	94-52	W	35-69	.507	11-23	.478	13-14	.929	13	27	40	34.1	19	23	8	3	12	94	72.8
Total		1820		646-1547	.418	210-580	.362	318-450	.707	309	543	852	34.1	440	356	303	90	238	1820	72.8
Opponents		1451		520-1300	.400	104-363	.287	307-449	.684	272	630	902	36.1	455	301	527	83	134	1451	58.0

Kentucky Averages

Games Played	Points/ game	FG Pct	3FG Pct	FT Pct	Rebounds/ game	Assists/ game	Turnovers/ game	Assist/Turnover ratio	Steals/ game	Blocks/ game	
25	72.8	41.8	36.2	70.7	34.1	14.2	12.1	1.2	9.5	3.6	

