





Sunday, Feb. 16 - 5 p.m. ET Memorial Coliseum (8,000) - Lexington, Ky.



UK Athletics Communication and Public Relations · (859) 257-3838 · ukathletics.com Evan Crane (wesley.crane@uky.edu) and Cami Moore (camiran.moore@uky.edu)

TV - ESPN2 PBP: Courtney Lyle Analyst: Carolyn Peck Radio - UK Sports Network PBP: Darren Headrick 630AM WLAP (Lexington)

**Live Stats** kentucky.statbroadcast.com Password: gocats1920 (home games only)

Tickets (home games) UKathleticstix.com Reserved - \$10 General Admission - \$8 Kids/Seniors - \$5

**Follow the Cats** Twitter: @KentuckyWBB Instagram: @KentuckyWBB Facebook: /KentuckyWBB

#### 2019-20 KENTUCKY WBB SCHEDULE

	LOIS LOKENTOCK	I WODD JCIILDOLI	_
Octo	ber/November 2019		
30	SOUTHERN INDIANA [EXH]		W, 80-44
5	MOUNT ST. MARY'S	SEC NETWORK+	W, 67-44
10	at Middle Tennessee	ESPN+	W, 67-52
13	STETSON	SEC NETWORK+	W, 67-48
16	at Virginia	ACCN Extra	W, 50-47
21	MOREHEAD STATE	SEC NETWORK+	W, 79-54
26	GRAMBLING STATE	SEC NETWORK+	W, 81-35
Dece	ember 2019		
1	AUSTIN PEAY	SEC NETWORK	W, 81-52
4	CHARLOTTE	SEC NETWORK+	W, 86-39
8	SAMFORD	SEC NETWORK+	W, 79-49
11	WINTHROP <sup>®</sup>	ESPN3	W, 91-36
15	#7/7 LOUISVILLE <sup>®</sup>	ESPN	L, 67-66
21	at California	Cal Live Stream	W, 63-61
Janu	ary 2020		
2	at #4/5 South Carolina*	SECN Whip.	L, 72-99
5	#22/23 TENNESSEE*	ESPN2	W. 80-76

Januar	y 2020		
2	at #4/5 South Carolina*	SECN Whip.	L, 72-99
5	#22/23 TENNESSEE*	ESPN2	W, 80-76
9	at Alabama*	SEC Network+	W, 81-71
12	at Florida*	ESPNU	W, 65-45
16	#12/12 TEXAS A&M*	SEC NETWORK	W, 76-54
19	at LSU*	SEC Network	L, 65-59
27	AUBURN*	SEC NETWORK	W, 68-61
30	at Missouri*	SEC NETWORK	W, 62-47

Februa	ary 2020		
2	FLORIDA*	SEC NETWORK	L, 70-62
6	ALABAMA*	SEC NETWORK+	W, 66-62
9	at #25/rv Arkansas*	ESPN2	L, 85-103
16	#6/5 MISSISSIPPI STATE*	ESPN2	5 P.M.
20	at Ole Miss*	SEC Network+	8 p.m.
23	SOUTH CAROLINA*	SECN/ESPN2	2 P.M.
27	GEORGIA*	SEC NETWORK+	7 P.M.

March	2020		
1	at Vanderbilt*	SECN Whip.	2:05 p.m.
4-8	SEC Tournament (N1)	SECN/ESPNU/2	TBD
20-23	NCAA First & Second Rounds (N2	2)	TBD
27-30	NCAA Regionals (N3)		TBD

#### April 2020

3 & 5 NCAA Final Four (N4) TBA

\* denotes SEC game; SEC Whip. = SEC Network Whiparound Coverage of all games (full game on SECN+); All game times are EST and subject to change due to TV selection; All home games are ALL CAPS and will be played at Memorial Coliseum unless noted otherwise; & denotes game at Rupp Arena; N1 – SEC Tournament – Greenville, S.C. (Bon Secours Wellness Arena); N2 – NCAA First & Second Rounds – TBD; N3 – NCAA Regionals – Greenville, S.C. (Bon Secours Wellness Arena), Fort Wayne, Ind. (Allen County War Memorial Coliseum), Portland, Ore. (Moda Center), Dallas, Texas (Moody Coliseum); N4 – NCAA Final Four - New Orleans, La. (Smoothie King Center)



Home: 12-2 | Away: 6-3 | Neutral: 0-0 Ranking: No. 18 (AP)/No. 19 (Coaches) Last Game: L, 85-103 at Arkansas (2/9) Coach: Matthew Mitchell (Miss. State, '95)

Overall: 329-159 (.674) (15th season) R at UK: 299-130 (.696) (13th season)



Record: 22-3, 10-1 SEC

Record: 18-5, 7-4 SEC

Home: 11-1 | Away: 7-1 | Neutral: 4-1 Ranking: No. 6 (AP)/No. 5 (Coaches) Last Game: W, 69-57 vs. 16/16 TAMU (2/9) Coach: Vic Schaefer (TAMU, 1984)

Overall: 296-169 (.636) (15th season) at MSU: 216-59 (.785) (8th season)

#### **QUICK NOTES**

- Kentucky is in its 46th season with a 841-545 (.607) all-time record.
- The Wildcats have had great success in Memorial Coliseum, sitting at 459-158 (.743) overall in the historic building, including a 172-32 (.843) mark under head coach Matthew Mitchell.
- For the fifth time under head coach Matthew Mitchell and the first since 2015-16, UK started its season with 10 straight wins. UK's best start under MM is 11-0 three times. The previous four times UK has won its first 10 games they have advanced to the NCAA Tournament Sweet 16 all four years and the NCAA Elite Eight twice.
- Kentucky is currently ranked No. 18 in the AP Top 25 after starting its season ranked or receiving votes for the 11th time under Mitchell.
- UK has played its best basketball this season at home, sitting 12-2 at home and 11-1 at Memorial Coliseum. In its 14 home games, UK is averaging 74.9 points per game, hitting 43.8 percent from the field and 38.0 percent from 3. The Wildcats are limiting opponents to 53.4 points per game at home and have a field-goal percentage defense of 37.7 forcing 22.6 turnovers per game with a +10.7 turnover margin.
- Kentucky has hit 10 or more 3s in 11 games this season, including a school record four straight games in December (Charlotte, Samford, Winthrop, Louisville). For the year, UK is hitting 35.9 percent from 3 ranking 24th nationally in 3s made and 30th nationally in 3PFG%.
- UK has forced 16 of its 22 opponents into 20+ turnovers. The Wildcats have forced 489 turnovers this year and scored 533 points off those miscues amassing 32% of its total scoring. UK has scored 20+ points off turnovers in 18 games, including 31 and 25 vs. Florida.
- Kentucky ranks second nationally and first in the SEC in turnover margin at +9.1. UK sits 15th nationally in turnovers forced per game and 13th nationally in fewest turnovers committed per game.
- Rhyne Howard tied a school record with 43 points vs. Alabama. She is the first player in school history to score 37 or more points in consecutive games and the first UK player to score 25+ points in five straight games. Currently, Howard ranks third nationally and leads the SEC in points per game at 23.1 while she is also ninth nationally in 3s per game and 13th nationally in total points scored with 461.
- In 45 years, Kentucky has 94 wins over ranked opponents, including 53 of those wins coming under Mitchell.





## **2019-20 KENTUCKY WBB ROSTER**

	NUMERICAL								
No.	Name	Pos.	Cl.	Ht.	Hometown/High School/Previous College				
1	Sabrina Haines	G	RSr.	5-10	Phoenix, Ariz./Desert Vista HS/Arizona State				
3	KeKe McKinney	F	Jr.	6-1	Knoxville, Tenn./Fulton HS				
5	Blair Green	G	So.	6-0	Harlan County, Ky./Harlan County HS				
10	Rhyne Howard	G	So.	6-2	Cleveland, Tenn./Bradley Central HS				
11	Deasia Merrill	F	Fr.	6-1	Villa Rica, Ga./Villa Rica HS				
12	Amanda Paschal	G	RSr.*	5-7	Brooklyn, N.Y./Chipley HS/Gulf Coast State				
14	Tatyana Wyatt	F	Jr.	6-2	Columbus, Ga./Columbus HS				
15	Chasity Patterson	G	Jr.	5-5	Houston, Texas/North Shore/Texas				
21	Ogechi Anyagaligbo	F	RSr.*	6-1	Miami, Fla./Miami Country Day/Stony Brook				
23	Kameron Roach	G	Jr.	5-6	Hopkins, S.C./Lower Richland HS				
32	Jaida Roper	G	Sr.	5-6	Memphis, Tenn./Houston HS				
34	Emma King	G	Fr.	5-10	Stanford, Ky./Lincoln County HS				
44	Nae Nae Cole	С	RSr.*	6-3	Gainesville, Va./Paul VI HS/NC State				
44%	Dre'una Edwards	F	So.	6-2	Las Vegas, Nev./Liberty HS/Utah				

ALPHABETICAL								
No.	Name	Pos.	Cl.	Ht.	Hometown/High School/Previous College			
21	Ogechi Anyagaligbo	F	RSr.*	6-1	Miami, Fla./Miami Country Day/Stony Brook			
44	Nae Nae Cole	С	RSr.*	6-3	Gainesville, Va./Paul VI HS/NC State			
44%	Dre'una Edwards	F	So.	6-2	Las Vegas, Nev./Liberty HS/Utah			
5	Blair Green	G	So.	6-0	Harlan, Ky/Harlan County HS			
1	Sabrina Haines	G	RSr.	5-10	Phoenix, Ariz./Desert Vista HS/Arizona State			
10	Rhyne Howard	G	So.	6-2	Cleveland, Tenn./Bradley Central HS			
34	Emma King	G	Fr.	5-10	Stanford, Ky./Lincoln County HS			
3	KeKe McKinney	F	Jr.	6-1	Knoxville, Tenn./Fulton HS			
11	Deasia Merrill	F	Fr.	6-1	Villa Rica, Ga./Villa Rica HS			
12	Amanda Paschal	G	RSr.*	5-7	Brooklyn, N.Y./Chipley HS/Gulf Coast State			
15	Chasity Patterson	G	Jr.	5-5	Houston, Texas/North Shore/Texas			
23	Kameron Roach	G	Jr.	5-6	Hopkins, S.C./Lower Richland HS			
32	Jaida Roper	G	Sr.	5-6	Memphis, Tenn./Houston HS			
14	Tatyana Wyatt	F	Jr.	6-2	Columbus, Ga./Columbus HS			
0/ -1	0/ departure planer will git aut 2010 20 according to NCAA transfer mules							

<sup>%</sup> denotes player will sit out 2019-20 season due to NCAA transfer rules

#### **Coaching Staff**

**Head Coach:** Matthew Mitchell (Mississippi State, 1995) – 15th season, 13th as Kentucky Head Coach **Associate Head Coach:** Kyra Elzy (Tennessee, 1999, 2001) – 4th season, 8th at Kentucky

**Assistant Coach:** Niya Butts (Tennessee, 2000; Tennessee Tech, 2002) – 4th season, 9th at Kentucky **Assistant Coach:** Amber Smith (Kentucky, 2011) – 2nd season, 9th at Kentucky (player/support staff)

#### **Support Staff**

Assistant Athletics Director/Women's Basketball: Amy Tilley (Kentucky, 2007; EKU, 2011 & 2014)

Special Assistant to the Head Coach: Lin Dunn (UT Martin, 1969)

Sr. Associate AD/Women's Basketball Admin.: Rachel Baker (Berea College, 1999; Ohio State, 2001)

Director of Recruiting: Aisha Foy (Radford, 2016; Southeast Missouri State, 2018)

Recruiting Assistant: Jackie Clark (Kentucky, 2015; Kentucky, 2017) Director of Player Development: Daniel Boice (Arizona, 2014, 2016) Coaching Video Coordinator: Tony Nakashima (Pacific Union, 2010)

Staff Support Associate: Carrie Marshall (Kentucky, 2003)

Creative Director: Kim Troxall (SCAD, 1994)

Senior Athletic Trainer: Courtney Jones (Purdue, 2001) Nutrition Coach: Monica Fowler (Kentucky, 2010) Team Physician: Dr. Robert Hosey (Virginia Tech, 1989)

Strength & Conditioning Coach: John Spurlock (Hanover College, 2005) Academic Counselor: Tiffany Hayden (Kentucky, 2001; Louisville, 2009) Communications and PR Director: Evan Crane (Kentucky, 2010) Communications and PR Assistant: Cami Moore (Kentucky, 2018)

Equipment Manager: Kortez Wilson (Kentucky, 2014)

#### **BY CLASS**

#### Seniors (5)

Ogechi Anyagaligbo Nae Nae Cole Sabrina Haines Amanda Paschal Jaida Roper

#### Juniors (4)

KeKe McKinney Chasity Patterson Kameron Roach Tatyana Wyatt

#### Sophomores (3)

Dre'una Edwards Blair Green Rhyne Howard

#### Freshmen (2)

Emma King Deasia Merrill

#### **BY HEIGHT**

5-5	Chasity Patterson
5-6	Jaida Roper
	Kameron Roach
5-7	Amanda Paschal
5-10	)Sabrina Haines
	Emma King
6-0	Blair Green
6-1	Ogechi Anyagaligbo
	KeKe McKinney
	Deasia Merrill
6-2	Tatyana Wyatt
	Rhyne Howard
	Dre'una Edwards
6-3	Nae Nae Cole

#### **PRONUNCIATION**

#### Ogechi Anyagaligbo

(oh-GECH-ee on-ya-gull-LEE-bo)

Jaida Roper (JAY-duh)

Tatyana Wyatt (TOT-e-on-uh)

**Amanda Paschal** (PAS-kel)

Rhyne Howard (pronounced like RYAN)

<sup>\*</sup> denotes player has already graduated from UK with a bachelor's degree



## 2019-20 RADIO/TELEVISION CHART




5-10 - R-Sr. - TR - G Phoenix, Ariz. (Arizona St./Desert Vista HS)



6-1 – Jr. – F Knoxville, Tenn. (Fulton HS)



6-0 - So. - GHarlan County, Ky. (Harlan County HS)



6-2 – So. – G Cleveland, Tenn. (Bradley Central HS)



6-1 – Fr. – F Villa Rica, Ga. (Villa Rica HS)



5-7 – R-Sr. – G Brooklyn, N.Y. (Chipley HS/Gulf Coast St. JC)



6-2 – Jr. – F Columbus, Ga. (Columbus HS)



5-5 – Jr. – T – G Houston, Texas (North Shore HS/Texas)



6-1 - R-Sr. - F Miami, Fla. (Miami County Day HS/Stony Brook)



5-6 – Jr. – G Hopkins, S.C. (Lower Richland HS)



5-6 – Sr. – G Memphis, Tenn. (Houston HS)



5-10 – Fr. – G Stanford, Ky. (Lincoln County HS)



6-3 – R-Sr. – TR – C Gainesville, Va. (NC State/Paul VI HS)



6-2 – So. – F Las Vegas, Nev. (Liberty HS/Utah)



\* sitting out 2019-20 season due to NCAA transfer rules



**Head Coach** 13th Season Louisville, Miss.



Associate Head Coach (8th overall at UK) LaGrange, Ky.



Assistant Coach (9th overall at UK) Americus, Ga.



**Assistant Coach** (9th overall at UK) Winter Haven, Fla.



Asst. AD/Director of Ops. (10th overall at UK) Somerset, Ky.





#### RHYNE HOWARD · 6-2 · SOPHOMORE · GUARD · CLEVELAND, TENN.

- Only player in program history to record 25+ points in 5 straight games. Scored 37 vs. Tennessee and school-record tying 43 at Alabama.
- Hit seven 3s against UT and Alabama, First UK player to hit seven or more 3s in consecutive games, First UK player to score 37+ in consecutive games.
- Three-time SEC Player of the Week. Was espnW Player of the Week on Dec. 6. Missed three games but returned vs. Ark and scored 20 points.



#### SABRINA HAINES · 5-10 · RS-JUNIOR · GUARD · PHOENIX, ARIZ.

- Is 46-of-108 from 3 this season, including hitting two or more 3s in 7 of last 10 games. Has 10+ points in 15 games. Has 3+ 3s in nine games.
- Clutch for Kentucky against Auburn with season-high tying 17 points hitting four 3s with five rebounds. Had 15 points vs. TAMU with three 3s.
- Huge for Kentucky in its win vs. Alabama at home, hitting four 3s with six rebounds and four assists. Played 37 minutes in the game with 14 points.



#### JAIDA ROPER $\cdot$ 5-6 $\cdot$ SENIOR $\cdot$ GUARD $\cdot$ MEMPHIS, TENN.

- Amazing performance vs. Winthrop with a career-high 30 points, going 12-of-13 from the field and 3-of-4 from 3 with four assists.
- Posted 10 points in UK's win vs. Alabama at home going 7-of-8 from the free-throw line with five assists. Has started the last 12 games for UK.
- Career-high eight assists against Stetson and leads Kentucky with 77 assists this season, adding 26 steals. Scored 10+ in eight games.



#### KEKE MCKINNEY · 6-1 · JUNIOR · FORWARD · KNOXVILLE. TENN.

- Missed 4 games due to severe headaches but returned vs. Auburn with 13 points (6-6 FG, 1-1 3FG) with eight rebounds. Had five blocks vs. Bama.
- Hit two big 3s and went 3-of-4 from the field against Tennessee with four rebounds, a block, assist and steal. Is 12-of-33 from 3 this season. First career double-double against Stetson with 10 points and 10 rebounds in 32 minutes of play. Leads UK this season with 31 blocks.



#### TATYANA WYATT · 6-2 · JUNIOR · FORWARD · COLUMBUS. GA.

- Started 20 games this season averaging 5.0 points and second with 4.0 rebounds. Career-high tying 10 rebounds against Stetson with nine points.
- Was 5-of-8 from the field and 2-of-3 from 3 against Louisville with 12 points and five rebounds in a season-high 28 minutes of play.
- Strong performance against Winthrop with 10 points and six rebounds going 4-of-8 from the field and 2-of-2 from 3. Is 8-of-19 from 3 this year.



#### BLAIR GREEN · 6-0 · SOPHOMORE · GUARD · HARLAN COUNTY. KY.

- Has started 7 games. Best game vs. TAMU with career-high tying 13 points hitting three 3s. Led UK in rebs vs. Mizzou for 1st time in career.
- Tied a career high in scoring against Winthrop with 13 points, going 5-of-13 from the field and 2-of-5 from 3 with four rebounds and two steals.
- Scored 12 points vs. Morehead State and Grambling State, marking the first time she has accomplished the feat in consecutive games in her career. AMANDA PASCHAL · 5-7 · RS-SENIOR · GUARD · BROOKLYN. N.Y. Started against Missouri and scored a career-high 18 points going 8-of-14 from the field with a 3-pointer, five rebounds, three assists.

  - Led Kentucky against Middle Tennessee scoring a team-high 16 points with six rebounds and three assists. Had career-high 8 assists against MSU.
  - Off the bench to score 13 points with three steals at South Carolina. Has 66 assists this season and has led UK in assists seven times this season.



#### EMMA KING · 5-10 · FRESHMAN · GUARD · STANFORD, KY.

- Played a season-high 17 minutes against Winthrop scoring three points with two rebounds and two assists. Has played in 12 games.
- Came off the bench to play 12 minutes and knocked down two 3s in the season opener vs. Mount St. Mary's. Hit a 3 against Charlotte.
- Led Lincoln County in scoring as a senior averaging 18.5 points and 7.3 rebounds while hitting 44.3 percent from the field and 38.2 percent from 3.



#### CHASITY PATTERSON · 5-6 · JUNIOR · GUARD · HOUSTON, TEXAS

- Career game against Arkansas scoring 32 points going 11-of-18 from the field, 5-of-7 from 3 and 5-of-5 from the FT line with four rebounds.
  - First game at Kentucky was win at Cal, scoring nine points with four steals and four rebounds. Had 12 points vs. Mizzou, including 10pts in 2nd qtr.
- Mid-year transfer from Texas who missed the 2019 spring semester and 2019 fall semester due to NCAA transfer rules. Led UK in steals 3 times.



#### OGECHI ANYAGALIGBO · 6-1 · RS-SENIOR · FORWARD · MIAMI. FLA.

- Strong performance off the bench against Tennessee, playing 21 minutes with six points and five rebounds, playing great interior defense.
- Huge 22 minutes in the post at Middle Tennessee with 10 points and seven rebounds, going 5-of-7 from the field. Started vs. Alabama with 7 pts.
- Best game came at Tennessee last season, recording a season-high 13 points on 6-of-7 shooting with three rebounds and a steal.



#### NAE NAE COLE · 6-3 · RS-SENIOR · CENTER · GAINESVILLE, VA.

- Huge career-high 22 minutes against Texas A&M scoring four points with two rebounds a block and a steal. Played great interior defense vs. TAMU.
- Played six minutes against Austin Peay and scored seven points with a rebound going 3-of-4 from the field and 1-of-2 from the free-throw line.
- Played 11 minutes at Virginia her home state scoring four points with one rebound. Was a perfect 4-of-4 from the free-throw line in the game.



#### KAMERON ROACH · 5-6 · JUNIOR · GUARD · HOPKINS. S.C.

- Played in 13 games in 2018-19 seeing 4.2 minutes per game before she tore her Achilles towards the end of 2018-19.
- Is still recovering from the injury last season but should be available for Kentucky closer to league play.
- Saw six minutes in the 2018-19 season opener vs. Alabama State with three steals, four rebounds and recorded her first 3 in a game



#### DEASIA MERRILL · 6-1 · FRESHMAN · FORWARD · VILLA RICA. GA.

- Will miss the 2019-20 season due to an ACL injury in her right knee that she sustained in preseason practice.
- Was a three-time Atlanta Journal-Constitution First-Team All-State performer and was class 5A player of the year as a senior averaging 25.6 points, 15.4 rebounds, 6.3 assists, 5.2 steals and 4.2 blocks per game



#### DRE'UNA EDWARDS · 6-2 · SOPHOMORE · FORWARD · LAS VEGAS. NEV.

- Transfered to UK after her freshman season at Utah averaging 11.6 points and 6.7 rebounds en route to Pac-12 Freshman of the Year honors.
- Scored 20 or more points three times for the Utes, including 18 double-digit scoring games. Had 21 points vs. UCLA and Arizona.
- Will miss the 2019-20 season due to NCAA transfer rules and a torn ACL she sustained at the end of the 2019 season.



#### **NATIONAL POLLS**

#### THE ASSOCIATED PRESS TOP 25 South Carolina(27) 22-1 747 2 Baylor(3) 21-1 716 697 Oregon 22-2 NC State 22-1 624 UConn 20-2 622 Mississippi State 22-3 605 UCLA 21-2 576 Stanford 547 21-3 Louisville 21-3 506 10 Maryland 20-4 450 19-5 428 Oregon State 11 Arizona 19-4 426 12 22-3 382 13 DePaul Florida State 20-4 368 Gonzaga 23-2 324 Texas A&M 18-5 251 16 243 17 Iowa 20-4 18-5 221 18 Kentucky 19 Northwestern 19-3 191 176 20 Indiana 19-6 South Dakota 22-2 146 21 128 Arizona State 16-8 22 23 Arkansas 19-5 118 Missouri State 20-3 25 Tennessee 17-6

Other UK opps receiving votes: LSU 10

	USA TODAY/COACHES PRESEASON TOP 25						
1	South Carolina(17)	23-1	782				
2	Baylor(12)	21-1	774				
3	Oregon(3)	22-2	748				
4	NC State	22-1	668				
5	Mississippi State	22-3	643				
6	UConn	20-3	620				
7	Stanford	21-3	610				
8	UCLA	21-2	604				
9	Louisville	21-3	538				
10	Maryland	20-4	490				
11	Oregon State	19-5	471				
12	Arizona	19-4	435				
13	DePaul	22-3	414				
14	Florida State	20-4	344				
15	Gonzaga	23-2	334				
16	South Dakota	22-2	297				
17	Missouri State	20-3	242				
18	Texas A&M	18-5	239				
19	Kentucky	18-5	212				
20	Iowa	20-4	210				
21	Northwestern	20-3	179				
22	Florida Gulf Coast	24-2	120				
23	Indiana	19-6	100				
24	Arizona State	16-8	88				
25	Princeton	17-1	86				
Other UK opps receiving votes: Arkansas 73, Tennessee 36,							

151110 FFK

			١٨	/FF	K.	R	V.	W	VI	F

March 18

	WEEK-BY-WEEK	
DATE	AP	COACHES
Preseason	13	16
Nov. 12	13	
Nov. 19	13	14
Nov. 26	14	14
Dec. 3	15	14
Dec. 10	14	11
Dec. 17	14	13
Dec. 24	13	13
Dec. 31	13	13
Jan. 7	14	14
Jan. 14	11	. 11
Jan. 21	12	13
Jan. 28	13	13
Feb. 4	15	15
Feb. 11	18	19
Feb. 18		
Feb. 25		
March 4		
March 11		

## BY THE BIG BLUE NUMBERS

wins in Kentucky Women's Basketball history

career points for Rhyne Howard, needing 14 more to join 1K club

points for Rhyne Howard this season, ranking top-15 nationally

wins by Coach Mitchell in his 13 seasons at Kentucky

3-pointers made this season which ranks 24th in the nation

percent graduation rate under Coach Mitchell

number of ranked teams UK had defeated under Coach Mitchell

players have received AII-SEC honors under Coach Mitchell

straight semesters with a overall team GPA above a 3.0

straight seasons ranking top 25 in national attendance

NCAA Tournament appearances under Coach Mitchell

Sweet 16 appearances under Coach Mitchell





WOMEN'S BASKETBALL

#### **KENTUCKY'S RECORD WHEN...**

	A 1 1	CEC
Leading or tied at halftime	ALL 15-2	SEC 6-1
Trailing at halftime	3-3	1-3
Trailing at halftime Shoot 50 percent or higher	3-0	0-0
Shoot 60 percent or higher	0-0	0-0
Shoot less than 50 percent	15-5	7-4
Shoot higher percentage than opp.	11-0	3-0
Shoot lower percentage than opp	7-5	4-4
Opp. shoot worse than 50 percent	18-2	7-2
Opp. shoot 50 percent or higher	0-3	0-2
Opp. shoot 60 percent or higher	0-1	0-1
Score less than 60 points	1-1	0-1
Score 60 or more points	17-4	7-3
Score 70 or more points	9-2	3-2
Score 80 or more points	6-1	2-1
Score 90 or more points	1-0	0-0
Score 100 or more points	0-0	0-0
Opp. score 30 or less points	0-0	0-0
Opp. score 40 or less points	3-0 9-0	0-0 2-0
Opp. score 50 or less points Opp. score 60 or less points	13-0	3-0
Opp. score 70 or less points	16-3	5-2
Opp. score 80 or less points	18-3	7-2
Opp. score 60 or more points	5-5	4-4
Opp. score 70 or more points	2-3	2-3
Opp. score 80 or more points	0-2	0-2
Opp. score 90 or more points	0-2	0-2
Outrebound or same as opponent	10-0	2-0
Outrebounded by opponent	8-5	5-4
Commit fewer turnovers than opp.	17-4	7-3
Commit same turnovers as opp.	0-0	0-0
Commit more turnovers than opp.	1-1	0-1
Commit single digit turnovers	3-1	1-0
Force 20 or more turnovers	14-2	4-2
Force 25 or more turnovers	5-0	2-0
Make 6 or more 3-pointers	15-4	6-3
Make 5 or fewer 3-pointers	3-1	1-1
Opp. make 6 or more 3-pointers	4-2	1-2
Opp. make 5 or fewer 3-pointers	13-3	5-2
Game decided by 10 pts or less:	6-3	4-2
Game decided by 1-5 pts:	4-1	2-0
Game decided by 6-10 pts:	2-2	2-2
Game decided by 11-15 pts:	2-0 10-2	1-0 2-2
Game decided by 16+ pts: Overtime games:	0-0	0-0
Televised games:	16-5	7-4
SEC Network+	9-0	2-0
ESPNU	1-0	1-0
ESPN2	1-1	1-1
ESPN+	1-0	0-0
SEC Network	3-3	3-3
ESPN	0-1	0-0
ACC Network Extra	1-0	0-0
Games vs. AP ranked opponents:	2-3	2-2
Games vs. AP Top 10	0-2	0-1
Games following a loss:	4-0	3-0
Games following a win:	13-5	4-4
More points in the paint than opp.:	6-1	0-1
Fewer points in the paint than opp.:	7-4 5-0	5-3 2-0
Same points in the paint than opp.: More points off turnovers:	5-0 17-3	2-0 7-2
Fewer points off turnovers:	1-2	0-2
Same points off turnovers:	0-0	0-2
More bench points than opp.:	11-2	5-2
Fewer bench points than opp.:	7-3	2-2
Same bench points as opp.:	0-0	0-0
More 2nd-chance points than opp.:	12-1	2-1
Fewer 2nd-chance points than opp.:	6-4	5-3
Same 2nd-chance points as opp.:	0-0	0-0
One UK player scores 10+:	1-0	0-0
Two UK players score 10+:	5-2	2-2
Three UK players score 10+	9-3	5-2
Four UK players score 10+:	1-0	0-0
Five UK players score 10+:	2-0 0-0	0-0 0-0
Six UK players score 10+: Seven UK players score 10+:	0-0	0-0
Eight UK players score 10+:	0-0	0-0
On Monday:	1-0	1-0
On Tuesday:	2-0	0-0
On Wednesday:	4-0	0-0
On Thursday:	5-1	4-1
On Friday:	0-0	0-0
On Saturday:	2-0	0-0
On Sunday:	4-4	2-3
In November:	6-0	0-0
In December:	5-1	0-0
In January:	6-2	6-2
In February:	1-2	1-2
In March:	0-0 0-0	0-0 0-0
In April:	0-0	0-0

#### **SERIES HISTORY VS. MISSISSIPPI STATE**

- Kentucky leads the all-time series in games played against Mississippi State, 27-21. The Wildcats also lead the series in games played in Lexington, 12-9.
- UK had won 11 straight meetings in the series before the Bulldogs have won each of the last four meetings. UK has won five of the last six meetings in Lexington.
- Matthew Mitchell is 12-5 against Mississippi State as UK's head coach.

#### PATTERSON'S CAREER DAY NOT ENOUGH AT NO. 25 ARKANSAS

- Rhyne Howard returned for the first time since injuring her finger against Arkansas and scored 20 points but it was junior guard Chasity Patterson that stole the show with a careerbest 32 points, going 11-of-18 from the field, 5-of-7 from 3 and 5-of-5 from the free-throw line. Patterson had four rebounds in the game as well.
- Her performance was the bright spot for Kentucky, who gave up a season-high 103 points to the Razorbacks, who went 14-of-21 from 3, shot 59.3 percent from the field as a team and outrebounded UK by 14. Arkansas scored 65 points in the second half.

#### WILDCATS FOUND WAYS TO WIN WITHOUT HOWARD

- UK's win vs. Alabama was Kentucky's second without its star guard Rhyne Howard, who missed three games with a fractured finger on her left (non-shooting) hand. It was Sabrina Haines that stepped up big for Kentucky against the Tide, scoring 14 points and hitting four 3s. Jaida Roper had 10 points while Chasity Patterson had 11 points. UK's three post players McKinney had 9 points while Wyatt and Anyagaligbo had 7 points played well vs. Alabama. It was the first time this season those three have each scored 7+ in the same game. UK hit seven 3s in the game vs. Alabama and scored 21 points off turnovers. UK's 18 assists against Alabama was a season-high in an SEC game for the Wildcats.
- Prior to UK's disappointing loss to Florida, UK played a complete game against Missouri
  defeating the Tigers 62-47 in Columbia. Amanda Paschal was the star for UK in the game
  scoring a career-high 18 points going 8-of-14 from the field with five rebounds. Blair Green
  scored 11 points, hitting two 3s and led UK for the first time in her career with 7 rebs.
- UK's loss to Florida came after the Wildcats had a 29-19 lead at halftime before allowing UF to score 51 points in the second half. The Wildcats hit just three 3s in the game and shot 37.9 percent from the field. UF outrebounded UK 45-27 including 17 offensive rebounds.
- In its three games without Howard, UK averaged 63.3 points per game, hit 40.2 percent from the field, 23.7 percent from 3 and allowed 59.7 points per game with a -10 rebounding margin. UK's turnover margin during that stretch was +9.3.

#### **KENTUCKY HANGS ON LATE VS. AUBURN**

- It looked to be another impressive SEC victory in the making vs. Auburn with Kentucky up 42-22 with 3:02 to go in the second quarter but things turned quickly as Auburn got hot from the field and the Wildcats got cold. AU went on a 29-9 run over the next 14 minutes to tie the game 51-51 with 8:40 to go. UK would end on a 17-10 run to secure the win.
- Sabrina Haines was the bright spot for Kentucky in the third quarter. The guard hit a free throw with 2:28 remaining in the quarter which was UK's first point of the stanza and followed with back-to-back 3s to propel UK to a 51-47 lead at the end of the quarter. Haines finished with a season-high tying 17 points, hitting four 3s with five rebounds.
- Howard, who left the game in the third quarter with a dislocated finger, provided heroics for Kentucky when she returned with just over four minutes remaining. The guard scored in the paint (with her injured left hand), hit two clutch free throws, got a steal and sunk another free throw and then went and got a block on the other end to secure the win.
- KeKe McKinney was huge in the game. She went 6-of-6 from the field, 1-of-1 from 3 for 13
  points and eight rebounds, adding a steal and block. She played a team-high 29 minutes.

#### CATS DOWN NO. 12 TEXAS A&M WITH BALANCED SCORING, DEFENSE

- It was an all-around great performance for the Wildcats against No. 12 Texas A&M with three players scoring in double figures including a career-high 13 points from Blair Green, who hit three 3s. Rhyne Howard led UK with 24 points 10 in the 4th quarter while Sabrina Haines hit three 3s and scored 15 points. Howard also had 11 rebounds for her third double-double of the season. TAMU's 54 points tied its fewest point total of the season.
- The second quarter was a bright spot in the game as Howard was sidelined most of the quarter with foul trouble but UK still scored 21 points with Green, Patterson and Haines combining for 14 points. Nae Nae Cole was huge defensively in the game, limiting TAMU's posts from scoring. Cole ended with four points in a career high 22 minutes of play.
- UK won the game 76-54 scoring 27 points in the 4th quarter marking back-to-back 20+ point wins in SEC play for the first time since 2012-13 when UK did it three times.
- The Aggies entered the game averaging 43.6 rebounds per game with a +11.9-rebounding
  margin but the Wildcats out rebounded TAMU 33-29. This is the second game in a row that
  the Wildcats have won the rebounding margin.



#### PATTERSON, DEFENSE SHINE IN ROAD WIN AT FLORIDA

- Chasity Patterson scored 20 points, including 13 in the first half when the Wildcats were struggling to score to lift UK past Florida, 65-45. Patterson hit two 3s late in the second quarter to push UK into a 28-23 halftime lead it would not relinquish. Sabrina Haines had 12 points hitting two 3s while Rhyne Howard led UK with 22 - scoring 18 in the second half.
- The UK defense was superb in the game, limiting Florida to a then-season-low 45 points. The Gators did not score more than 12 points in a quarter marking the fourth time this season UK has limited an opponent to 12 points or less in every quarter and the first time UK has done that in a road game. The Gators were coming off scoring 83 points at Auburn and 68 points at home to Vanderbilt. UK went just 22-of-70 from the field in the game and 6-of-24 from 3, but forced 25 turnovers and had 31 points off those miscues to secure the win.

#### **HOWARD TIES SCHOOL RECORD WITH 43 POINTS VS. ALABAMA**

- Rhyne Howard tied the Kentucky women's record with 43 points as the Wildcats beat Alabama 81-71 at Coleman Coliseum. Howard tied the school record of Jennifer O'Neill, who scored 43 points against Baylor on Dec. 6, 2013 in four overtimes.
- This night belonged to the sophomore as she played 39 minutes, making 14-of-21 from the floor, including 7-of-11 from behind the arc. The seven 3s tied her own school record as well. Howard also made 8-of-13 at the line and led the team with six rebounds.
- Howard became the first player in UK history to record five straight games with 25+ points.
   She also is the first player in program history to score 37+ points in consecutive games. The
   43 points are the most scored by an SEC player this year and the fourth most nationally.
- As a team, Kentucky hit 16-of-31 from behind the arc, setting a school record for most 3s made in a game. The previous record was 14, set on January 8, 2012 against Miss. State.

#### **HOWARD DAZZLES VS. TENNESSEE**

- Rhyne Howard scored 37 points, which was the most points a UK player has ever scored against Tennessee, leading the Wildcats to a 80-76 win over Tennessee in Memorial.
- Howard's 37 points are the third most points scored in a game by an SEC player this season
  as she hit a school-record tying seven 3s in the game while leading Kentucky in rebounds (9),
  assists (5), steals (3) and blocks (2). Howard is the fifth UK player ever to score 37+ points.
- Sabrina Haines scored 11 points in the game while KeKe McKinney scored eight points with four rebounds. As a team, Kentucky hit a 13 3-pointers while scoring 28 points off 21 Tennessee turnovers. UK's 80 points were the most UT has allowed in a game this season.
- The win was only the 13th all-time for the Wildcats against Tennessee, including 10th alltime win in Lexington against the Lady Vols. It also marked back-to-back wins against UT, marking only the second time in program history UK has won consecutive meetings.

#### **KENTUCKY'S POSTSEASON RESUME**

Kentucky has put together a strong postseason resume this season. Currently, UK has a 27 RPI with a 56 strength of schedule. UK has seven wins over top-100 RPI teams defeating Texas A&M (18), Tennessee (49), Virginia (51), Middle Tennessee (62), Alabama twice (67) and Charlotte (78). Three of those came on the road. The Wildcats only loss outside the top-40 RPI was its setback vs. Florida. It is worth noting UK did not have Howard for that game.

#### HISTORIC NIGHT IN A HISTORIC VENUE VS. WINTHROP

- It was the Jaida Roper show for Kentucky in its win vs. Winthrop in Rupp Arena as the senior guard scored a career high 30 points doubling her previous high of 15. Roper went 12-of-13 from the field in the game for 92.3% which is the third best field-goal percentage by a player in a single game in program history. Roper is the first UK player to hit over 90 percent from the field in a game since Jennifer Humphrey vs. Mississippi State on Jan. 25, 2007.
- As a team, Kentucky scored a season-best 91 points and went 33-of-63 from the field and 13-of-23 from long range. UK hit 11 3-pointers in the first half which tied the program record for most 3s hit in the first half. UK also hit 11 3s against Detroit on Dec. 1, 1993.

#### **DEPTH EVIDENT EARLY FOR WILDCATS**

- All 11 players on UK's roster that have played this season have scored 20 or more points.
- Kentucky has had three different players score 30+ points in a game this season marking only
  the third time in program history the Wildcats have accomplished that. The first time that
  happened was 1981-82 when Valerie Still, Leslie Nichols and Lea Wise accomplished the feat.
  The 1983-84 team also did it with Nichols, Lisa Collins and Karen Mosley each scoring 30+.
- Kentucky scored 50 bench points against Winthrop marking the first time UK has scored 50 bench points in a game since it had 50 against East Tennessee State in the first round of the NCAA Tournament on March 20, 2015. The Wildcats had 45 bench points against Arkansas. UK is 11-2 this year when it has more bench points.
- This is the first time in school history that Kentucky has had two different players score 30+ points in an SEC road game in the same season (Howard 43 at Alabama; Patterson 32 at Ark.)

#### KENTUCKY UNDER COACH MITCHELL

(2007 Brosset)	Takal
(2007-Present) Home Games	Total
Memorial Coliseum	
Rupp Arena	
Road Games	
Neutral Sites	36-21
SEC Games:	
Home	
Road	55-45
Regular season, non-conference	
Home	
Road	
Neutral	9-3
vs. ranked teams in non-conference	13-16
SEC Tournament	16-12
NCAA Tournament	17-9
WNIT	3-2
Leading or tied at halftime	. 243-31
Trailing at halftime	. 56-102
Shoot 50 percent or higher	50-5
Shoot less than 50 percent	
Shoot higher percentage than opp	
Shoot lower percentage than opp	. 79-111
Shooting same percentage as opp	2-2
Opp. shoots worse than 50 percent	289-88
Opp. shoots 50 percent or higher	10-42
Score fewer than 60 points	2/1-51
Score 60 or more points	260-75
Score 70 or more points	102.22
Score 80 or more points	
Score 90 or more points	109-0
Score 100 or more points	
Opp. scores 30 or fewer points	2-0
Opp. scores 40 or fewer points	
Opp. scores 50 or fewer points	/3-1
Opp. scores 60 or fewer points	. 1/5-13
Opp. scores 70 or fewer points	. 255-49
Opp. scores 80 or fewer points	
Opp. scores 60 or more points	
Opp. scores 70 or more points	40-75
Opp. scores 80 or more points	5-38
Opp. scores 90 or more points	2-12
Outrebounds or same as opponent	. 197-44
Outrebounded by opponent	
Commits fewer turnovers than opp	. 247-69
Commits same turnovers as opp	
Commits more turnovers than opp	
Force 30 or more turnovers	36-1
Makes 6 or more 3-pointers	. 166-42
Makes 5 or fewer 3-pointers	. 134-89
Game decided by 10 pts or fewer:	. 115-74
Game decided by 1-5 pts:	57-34
Game decided by 11-15 pts:	44-24
Game decided by 16+ pts:	. 136-24
Overtime games	11-5
Televised games	. 208-97
Games vs. ranked opponents	53-72
Games vs. top 10 ranked opponents	
Games following a loss	
Games following a win	. 203-95
More points in the paint than opp	. 203-33
Fewer points in the paint than opp	79-87
Same points in the paint than opp	
More bench points than opp	
Fewer bench points than opp	
Same bench points as opp	
More 2nd-chance points than opp	
Fewer 2nd-chance points than opp	
Same 2nd-chance points as opp	22-8
On Monday	14-10
On Tuesday	
On Wednesday	
On Thursday	
On Friday	
On Saturday	
On Sunday	
In November	
In December	
In January	
In February	
In March	
In April	
111 / 1p/1 II	∪-1





#### WOMEN'S RASKETRALI

#### SEC STANDINGS (2/14/20)

Team	SEC	Pct.	All
South Carolina	11-0	1.000	24-1
Mississippi State	10-1	.909	22-3
LSU	8-3	.727	18-5
Texas A&M	7-4	.636	19-5
Arkansas	7-4	.636	19-5
Kentucky	7-4	.636	18-5
Tennessee	7-4	.636	17-7
Alabama	4-7	.363	14-10
Georgia	4-7	.363	13-11
Florida	4-7	.363	13-11
Vanderbilt	3-8	.272	13-11
Missouri	3-8	.272	6-18
Auburn	2-9	.181	8-14
Ole Miss	0-11	.000	7-17

# - Regular season champions

^ - Tournament champions

#### **CAREER DOUBLE-DOUBLES**

### TATYANA WYATT: 1 CAREER (0 SEASON)

2017-18 (1)

20 points, 10 rebounds vs. Evansville, 12-5-17

#### **KEKE MCKINNEY: 1 CAREER (1 SEASON)**

2019-20 (1)

10 points, 10 rebounds vs. Stetson, 11-13-19

## RHYNE HOWARD: 9 CAREER (4 SEASON) 2019-20 (4)

14 points, 11 rebounds vs. Mount St. Mary's, 11-5-19

13 points, 11 rebounds at Virginia, 11-16-19

22 points, 11 rebounds vs. Texas A&M, 1-17-20

26 points, 12 rebounds at LSU, 1-19-20

2018-19 (5)

25 points, 12 rebounds vs. North Carolina, 11-24-18 17 points, 10 rebounds vs. Morehead State, 11-28-18

25 points, 10 rebounds at Louisville, 12-09-18

20 points, 11 rebounds vs. Ole Miss, 1-13-19

18 points, 14 rebounds vs. Arkansas, 2-17-19

#### **OFFENSE COMING TOGETHER**

- The seven-game home stretch (Nov. 21-Dec. 15) for UK brought the Wildcat offense back to life after a slow start to the season offensively in its first four games. During the homestand, UK bested or tied its season high in points five times. The stretched started with 79 points against Morehead State before 81 points against Grambling State and Austin Peay. UK scored 86 points against Charlotte, who was 6-1 to start the game and has two wins over Power 5 schools in Boston College and Wake Forest, before 79 points against Samford. UK posted a season-high 91 points against Winthrop.
- Against Austin Peay, UK shot a season-best 56.7 percent from the field with 21 assists.
   Against Charlotte, UK scored 29 points in the first quarter, which was the most in a first
   quarter this season and the second most in any quarter this year before the Wildcats busted
   open the gates against Winthrop with 32 first-quarter points. The 32 points were the most in
   any quarter this season for UK. UK had a season-best 23 assists against Samford.
- UK scored 54 first-half points against Winthrop, which was a season high.
- Although UK lost by 20+ at South Carolina to start league play, the Wildcat offense played well. Kentucky scored 72 points, which was the most points it has scored on the road this season before 81 at Alabama. The previous high was 63 against Cal. UK also scored its third most points in a road game against an AP Poll Top 5 opponent in the Matthew Mitchell era (72) (83 at No. 3 Notre Dame, Dec. 18, 2011; 75 at No. 5 Louisville, Dec. 9, 2018). The 72 points were the most that South Carolina had allowed an opponent this season.
- UK's 80 points against UT was the most the Lady Vols had allowed in a game this season. UK scored a combined 233 points in its first three SEC games, which was the most points scored in the first three games of league action for Kentucky since scoring 252 in 1982-83.
- UK's 85 points vs. Arkansas would have won 190 of 198 SEC regular season games in the Matthew Mitchell era

#### **IT'S RAINING 3S!**

- After a slow start, UK has found its range from outside siting 193-for-537 from 3-point range
  this season for 35.9 percent. The 193 makes ranks top-25 nationally and second in the SEC,
  while the percentage ranks third in the league and 30th nationally.
- The Wildcats hit 10 or more 3s in four straight games for the first time in program history. The stretch started with 10 against Charlotte before 11 against Samford and a season-best 13 against Winthrop. UK had 10 3s against UofL.
- UK has hit 10 or more 3s in 11 games this season.
- Kentucky set a school record for most made 3s in a single game (16) at Alabama.
- UK made 13+ 3s in consecutive games (UT and Bama) for the first time in school history.
- Prior to this season, Kentucky made at least 13 3s in a single game three times in school history. Kentucky has now made at least 13 3s in a single game three times this year.
- Overall this year, Howard leads UK with 62 3s made for 37 percent. She ranks top-10 nationally and 1st in the SEC in 3s made per game.
- Kentucky shot 36.4 percent from 3 last season which was the fourth-best 3-point field goal
  percentage for a season in program history and the second best ever during Coach Mitchell's
  tenure. UK hit 234 3-pointers, which was the second most in a season in program history. If
  UK plays 30 games this season it is on pace to hit 250 3s, which would be a school record.
- Against Auburn, seven different UK players hit a 3. UK has had seven or more players hit a 3
  in two games this season.

#### **DEFENSE POWERING CATS**

- Although SEC play has escalated UK's defensive numbers a bit especially SC's 99 points and Arkansas' 103 points - UK has allowed just 58.1 points per game which would be UK's best points allowed average since the 2012-13 team limited teams to 57.9 points per game. UK limited its first 10 opponents to 54 points or less, which was a new program record.
- In 88 quarters this season, UK has limited its opponent to 12 points or less in 45 quarters.
- Teams are shooting just 28.4 percent from long range against the Wildcats. UK has limited its opponents to four or less 3s made in 15 games this season.

#### **TURNOVERS TELL THE TALE**

- In 23 games, Kentucky has forced 489 turnovers and scored 532 points off turnovers. The
  points off turnovers stats comprises 32 percent of UK's total points.
- UK ranks second nationally and first in the SEC in turnover margin at 9.1 per game while it is also top-15 nationally and second in the SEC in turnovers forced per game at 21.59.
- UK has scored 20+ points off turnovers in 18 games and forced 20+ turnovers in 16 games.
- Against Winthrop, UK forced a season-high 35 turnovers and scored a season-high 46 points
  off turnovers. The 46 points scored off turnovers was the most for UK since scoring 51 points
  off turnovers vs. Alabama State in the season opener last year.
- UK forced Cal into a season-high tying 22 turnovers and scored 23 points off those miscues.
- Auburn turned it over 26 times vs. UK with the Cats scoring 25 points off those turnovers.





#### RHYNE HOWARD FOR NATIONAL PLAYER OF THE YEAR!

It has been an amazing season for the reigning national freshman of the year as Rhyne
Howard is averaging 23.1 points per game with 6.2 rebounds per game, 51 assists, 22 blocks
and 47 steals. Howard missed three games from Jan. 30 - Feb. 6 with a finger injury but
returned vs. Arkansas and scored 20 points. So far this season, she ranks high nationally in ...

\* Total Points: 13th nationally, 1st in SEC

\* Points Per Game: 3rd nationally, 1st in SEC

\* FG Made: 39th nationally, 1st in SEC

\* 3PFG Made: 35th nationally, 3rd in SEC

\* 3PFG Per Game: 9th nationally, 2nd in SEC

- Howard has scored 20+ points 14 times this year and vs. Auburn snapped a stretch with 20+
  in eight straight games. She is only the second UK player every to record 20+ in eight straight
  games. Valerie Still accomplished the feat in a school-record 10 straight games in 1982-83.
- Howard has four double-doubles this season. She had 14 points and 11 rebounds vs. The
  Mount, 13 points and 11 rebounds at UVA, 24 points and 11 rebounds against Texas A&M
  and 26 points and 12 rebounds against LSU. Howard is the first UK player since Evelyn
  Akhator in 2017 to record 10+ rebounds in back-to-back games. Howard is only the seventh
  player in program history to record back-to-back double-doubles scoring 20+ points in both
  games and the first since Akhator in 2017.
- Howard scored 29 points against Cal including 24 in the second half and 19 in the fourth quarter. The sophomore hit a jumper in the paint with 3.0 second remaining to give UK the 63-61 win. She was 5-of-5 from the free throw line and hit four 3-pointers.
- Howard scored 25 or more points in five straight games (UofL, Cal, South Carolina, Tennessee, Alabama) becoming the first player to accomplish that feat in program history.
- The guard scored an impressive 43 points at Alabama, tying the school record for most points in a game with Jennifer O'Neill, who did it vs. Baylor in a four-overtime game. Howard went 14-of-21 from the field, 7-of-11 from 3 and 8-of-13 from the free-throw line.
- Howard's 37 points vs. Tennessee marked the most points scored by a UK player against
  Tennessee in program history. The native of Cleveland, Tennessee, became the fifth UK
  player ever to score 37 or more points in the game and the first since Makayla Epps had 42
  against Mississippi State on Feb. 12, 2015. Howard is the first UK player to post multiple 30+
  point scoring games in the same season since Epps did it three times in 2016-17.
- The back-to-back career games for Howard make her the first player in program history to score 37 or more points in consecutive games. Howard is the first player in school history to have at least seven made three-point field goals in consecutive games.
- Howard has 986 career points, needing 34 more to join the 1,000 point club. She needs to
  eclipse the 1,000 points mark in the next 13 games played to become the second fastest to
  1,000 career points (Leslie Nichols scored 1,000 in 66 games).
- In 52 career games, Howard has ...
  - \* Hit at least one 3-pointer in 46 career games
  - \* Made three or more 3-pointers in 22 games
  - \* Made five or more 3-pointers in 9 games
  - \* Scored 10+ points in 45 games
  - \* Scored 15+ points in 46 games
  - \* Scored 20+ points in 24 games
  - \* Scored 25+ points in 15 games
  - \* Scored 30+ points in 4 games
  - \* Led UK in scoring in 31 games
  - \* Led UK in rebounding in 28 games

#### HOWARD 3X SEC PLAYER OF THE WEEK, 1X ESPNW NATIONAL POW

- Rhyne Howard's strong start to the SEC season led her to being named espnW National Player of the Week while she earned her second and third SEC Player of the Week honors as well. The national honor came after Howard started the new year by scoring 28 points with six rebounds and two assists at South Carolina, which was the most points she had scored in a SEC game in her career. She bested that performance against Tennessee, hitting a school-record tying seven 3-pointers with a career-best 37 points against the Lady Vols. Howard led Kentucky in points, rebounds (9), assists (5), steals (3) and blocks (2).
- Howard earned her third SEC Player of the Week honor after her school-record tying performance at Alabama and team-high 22 points against Florida, helping UK win two road games.
- Howard shined against Charlotte and Samford earning SEC Player of the Week honors on Dec. 10 for the first time in her career. After 29 against Charlotte, Howard scored 30 vs. Samford. Against Charlotte, Howard went 10-of-18 from the field and 7-of-8 from the free throw line, adding seven rebounds and four steals. She followed by going 11-of-19 from the field and 5-of-8 from 3 against Samford with six rebounds, three assists and three steals.

#### **20-POINT SCORING GAMES RHYNE HOWARD** 23 29 vs. Southern 11/11/18 20 vs. UCLA 11/23/18 25 vs. North Carolina 11/24/18 25 at Louisville 12/09/18 25 vs. Murray State 12/21/18 20 vs. Ole Miss 1/13/19 21 at Texas A&M 1/27/19 23 at Alabama 2/11/19 25 vs. Missouri 3/8/19 21 at NC State 3/25/19 24 vs. Stetson 11/13/19 vs. Morehead State 24 11/21/19 27 vs. Grambling State 11/26/19 29 12/04/19 vs. Charlotte 30 vs. Samford 12/08/19 26 vs. Louisville 12/15/19 29 12/21/19 at California 28 at South Carolina 01/02/20 37 vs. Tennessee 01/05/20 43 at Alabama 01/09/20 22 at Florida 01/12/20 24 vs. Texas A&M 01/16/20 26 at LSU 01/19/20 TATYANA WYATT vs. Evansville 12/5/17 JAIDA ROPER vs. Winthrop 12/11/19 **CHASITY PATTERSON** 01/12/20 20 at Florida 25 vs. Florida 02/02/20

#### **2019-20 HONORS**

#### RHYNE HOWARD

- Citizen Naismith Trophy Top 50 Watch List
- John R. Wooden Award Top 30 Watch List
- Cheryl Miller Award Preseason Watch List
- WBCA Preseason Wade Watch List
- Preseason All-SEC First Team (league media)
- Preseason All-SEC First Team (league coaches)
- USBWA Ann Meyers Drysdale Award Watch List
- SEC Player of the Week (12/10/19)
- SEC Player of the Week (1/07/20)
- SEC Player of the Week (1/12/20)
- espnW National Player of the Week (1/06/20)
- John R. Wooden Award Top-25 Midseason
- John R. Wooden Award Late Season Top 20
- Citizen Naismith Trophy Top 30 Midseason Watch List
- Cheryl Miller Award Finalist
- Dawn Staley Award Midseason Watch List



STARTING LINEUP RECORDS						
Team	G	G	G	F	F	Result
Mt. St. Mary's	Paschal	Haines	Howard	McKinney	Wyatt	W, 67-44
Middle Tenn.	Paschal	Haines	Howard	McKinney	Wyatt	W, 67-52
Stetson	Paschal	Haines	Howard	McKinney	Wyatt	W, 67-48
Virginia	Paschal	Haines	Howard	McKinney	Wyatt	W, 50-47
Morehead St.	Paschal	Haines	Howard	McKinney	Wyatt	W, 79-54
Grambling St.	Paschal	Haines	Howard	McKinney	Wyatt	W, 81-35
Austin Peay	Paschal	Haines	Howard	McKinney	Anyagaligbo	W, 81-52
Charlotte	Paschal	Haines	Howard	McKinney	Wyatt	W, 86-39
Samford	Paschal	Haines	Howard	McKinney	Wyatt	W, 79-49
Winthrop	Paschal	Haines	Howard	McKinney	Wyatt	W, 91-36
Louisville	Paschal	Haines	Howard	McKinney	Wyatt	L, 67-66
Cal	Roper	Haines	Howard	McKinney	Wyatt	W, 63-61
S. Carolina	Roper	Haines	Howard	McKinney	Wyatt	L, 72-99
Tennessee	Roper	Haines	Howard	McKinney	Wyatt	W, 80-76
Alabama	Roper	Haines	Howard	Green	Wyatt	W, 81-71
Florida	Roper	Haines	Howard	Green	Wyatt	W, 65-45
Texas A&M	Roper	Haines	Howard	Green	Wyatt	W, 76-54
LSU	Roper	Haines	Howard	Green	Wyatt	L, 65-59
Auburn	Roper	Haines	Howard	Green	Wyatt	W, 68-61
Missouri	Roper	Haines	Paschal	Green	Wyatt	W, 62-47
Florida	Roper	Haines	Paschal	Green	Wyatt	L, 62-70
Alabama	Roper	Haines	Paschal	McKinney	Anyagaligbo	W, 66-62
Arkansas	Roper	Haines	Howard	McKiney <sup>'</sup>	Anyagaligbo	L, 85-103
Miss. State	-			•		
Ole Miss						
S. Carolina						
Georgia						
Vanderbilt						
Record by Line	ups:					
1.	Paschal	Haines	Howard	McKinney	Wyatt	9-1
2.	Roper	Haines	Howard	McKinney	Wyatt	2-1
3.	Paschal	Haines	Howard	McKinney	Anyagaligbo	1-0
4.	Roper	Haines	Howard	Green	Wyatt	4-1
5.	Roper	Haines	Paschal	Green	Wyatt	1-1
6.	Roper	Haines	Paschal	McKinney	Anyagaligbo	1-0
7.	Roper	Haines	Howard	McKinney	Anyagaligbo	0-1
<b>bold</b> indicates I				,	7:0: 0:-	

#### **HOWARD ON MULTIPLE PLAYER OF THE YEAR WATCH LISTS**

- Howard is on nearly every national player of the year watch list this season. Most recently, she was tabbed a finalist for the Cheryl Miller Award and was named to the Citizen Naismith Trophy Midseason Top 30, John R. Wooden Award Late-Season Top 20 and Dawn Staley Award Midseason Watch List establishing her as a top candidate for player of the year.
- The reigning unanimous national freshman of the year, Howard earned countless preseason honors and was named to the Citizen Naismith Trophy Preseason Watch List, Cheryl Miller Award Preseason Watch List, WBCA Preseason Wade Watch List, USBWA Ann Meyers Drysdale Watch List and was Preseason All-SEC First Team by league coaches and media.
- Fans can vote for the 2020 Cheryl Miller Award at hoophallawards.com.

#### MCKINNEY, WYATT KEY IN POST FOR UK

- UK's two junior posts KeKe McKinney and Tatyana Wyatt have been key to the Wildcats' success this season. McKinney is averaging 28.9 minutes while Wyatt is averaging 17.1.
- Both players have played great so far this season. McKinney is posting 6.7 points and 4.8 rebounds per game while she recorded her first career double-double against Stetson with 10 points and 10 rebounds. McKinney led Kentucky with four assists against Middle Tennessee. The forward missed the final minutes of the UVA game due to injury but returned and started against Morehead State. She has a team-best 35 blocks this season, and had a season-best 5 against Alabama. McKinney had seven points and six rebounds against South Carolina and hits two 3s vs. Tennessee. McKinney missed four games in SEC play due to severe headaches but returned vs. Auburn and played a team-high 29 minutes with 13 points and eight rebounds going 6-of-6 from the field and 1-of-1 from 3.
- Wyatt scored 10 points in the opener with five rebounds and followed with seven points
  and five rebounds against Middle Tennessee. The junior nearly had a double-double against
  Stetson with 10 rebounds and nine points and Morehead with 10 points and eight rebounds.
  Against UofL, she scored 12 points with five rebounds hitting two 3s. She is averaging 5.0
  points and 4.0 rebounds per game this season.
- Kentucky's three post players had their best game vs. Alabama. KeKe McKinney scored nine points, while Tatyana Wyatt and Ogechi Anyagaligbo each scored seven. It was the first time this season that those three have each scored seven or more points in the same game.

#### **MEDIA INFORMATION**

#### **CREDENTIAL REQUESTS**

Requests for media credentials and parking passes for 2019-20 Kentucky WBB home games should be made to Evan Crane at wesley.crane@uky.edu. Requests for UK away games should go to the media relations office of the home team.

#### **UK WEBSITE -- UKATHLETICS.COM**

Visit the official University of Kentucky Athletics web site at ukathletics.com. The official Southeastern Conference web site is secsports.com.

#### **GET LIVE STATS ON YOUR LAPTOP!**

The University of Kentucky has partnered with StatBroadcast Systems to provide stats technologies, namely its StatMonitr wireless stat monitors and online media stats, at Kentucky home women's basketball games this season. To access live game stats on your personal laptop, go to: http://kentucky.statbroadcast.com.The password is gocats1920.

#### **UK MEDIA CONFERENCE**

Each game week in the UK Media Room head coach Matthew Mitchell will hold a press conference to discuss the upcoming game. Selected players are available following the press conference. Check with UK media relations for exact times and dates. Selected quotes from the media conference are available via ukathletics.com.

#### WEEKDAY INTERVIEWS

Interview Policies-General — All interviews with Kentucky women's basketball players or staff members must be arranged through the Athletics Communication and Public Relations office. Media should never contact a player or coach directly. In accordance with NCAA time management legislation, player interview requests must be submitted by Sunday at noon for the following week. Team locker rooms, and other team quarters are private team areas. Media members are not permitted in these areas unless accompanied by appropriate University personnel.

#### POST GAME INTERVIEWS

The visiting team coach and select players will be available in the Memorial Coliseum media room following a 10-minute cooling off period. UK's Matthew Mitchell will follow the visiting coach and UK players will be last. A member of the Athletics Communication and Public Relations staff will solicit media requests for players at the final media timeout. After the game, those players will be escorted to the interview area along with their coaches by a member of that school's media relations office as well as a representative of Athletics Communications and Public Relations. Quotes will be available for all working media in the Athletics Communications and Public Relations office and on the official UK web site, ukathletics.com.

#### PRACTICE SCHEDULE

Practice usually runs from 3:30 - 6 p.m. ET in the Joe Craft Center. Practices are open to the media. However, we ask you to please call in advance due to changing practice schedules during the season. Contact Evan Crane for further information.



#### HAINES FITTING RIGHT IN FOR CATS

- Sabrina Haines has been a perfect fit for the Wildcats so far, sitting third on the team with 10.5 points per game. Haines is 46-of-108 from long range for 42.6 percent, while she is averaging 4.2 rebounds per game with 43 assists. She has hit a 3 in 19 of her 23 games played.
- Haines started her season with seven points and eight rebounds against Mount St. Mary's, while she had 12 points going 4-of-6 from the 3-point line against Middle Tennessee. After recording eight points and six rebounds against Stetson, Haines led Kentucky in scoring at Virginia with 17 points, going 6-of-12 from the field and 2-of-4 from long range. She had 14 points and five rebounds against Morehead State. Against Charlotte, Haines scored 16 points going 3-of-4 from long range with five rebounds and three assist. She had 12 points with four rebounds against Samford, going 4-of-4 from the free-throw line.
- After five straight games with 10+ points, Haines scored three combined points against Cal and South Carolina. That slow stretch didn't last long as she has scored 10+ in five of her last eight games with 11 points and five rebounds vs. Tennessee, hitting three 3s. She also had 11 vs. Bama with three 3s and 5 boards. Haines scored 12 points at Florida with four rebounds and three steals and most recently had 15 points with three 3s and three assists vs. TAMU. Haines was UK's lead scorer vs. Auburn, posting a season-high tying 17 points with four 3s.
- Haines was huge vs. Alabama, hitting four 3s and scoring 14 points to led UK. The senior hit
  a 3 as time expired in the third quarter and added another one to start the fourth to give UK
  the momentum it needed to secure the win.

#### **KENTUCKY IN THE SPECIALTY STATS**

UK's success the past few seasons could be attributed to its edge in the specialty stats.
 Below is a look at how UK has used these typically very important stats to its advantage:

Points in the Paint	UK 558, Opps. 625
Points off Turnovers	UK 532, Opps. 297
Second-Chance Points	UK 250, Opps. 236
Fast Break Points	UK 175, Opps. 175
Bench Points	UK 511, Opps. 412

#### **KENTUCKY RANKED INSIDE TOP 20 IN BOTH MAJOR POLLS**

- For the 11th time under head coach Matthew Mitchell, UK began the season ranked or receiving votes in the Associated Press Top 25 and/or USA Today/Coaches' Top 25. The Wildcats sit at No. 18 in the AP listing while they are No. 19 in the coaches' poll.
- In the AP poll, UK will face No. 1 South Carolina and No. 6 Miss. State. In the coaches' poll, UK will play No. 2 South Carolina, No. 5 Miss. State.
- UK started the season ranked No. 13 in the AP poll and No. 16 in the coaches' poll, which
  was the highest preseason rankings for the Wildcats since the 2014-15 team started at No.
  11 in the AP Top 25 and No. 10 in the Coaches' Top 25. UK has finished its season ranked in
  the top 25 of both major listings nine of the last 10 seasons under Mitchell.
- Kentucky has been a mainstay in the AP poll over the last 10 years. In the last 207 polls, the Wildcats have been ranked or receiving votes 190 times only being left out of 17 polls.
- Kentucky has 53 wins against ranked teams under Matthew Mitchell, including a 2-2 mark this season. The wins are vs. then-No. 22 Tennessee and No. 12 Texas A&M.

#### **HOWARD WINS BACK-TO-BACK GOLDS FOR TEAM USA**

- In the summers of 2018 and 2019, Rhyne Howard traded in her UK Blue and White for USA Red, White and Blue and shined on the international stage.
- In 2018, Howard played in the FIBA U18 Women's Americas Championship earning MVP honors for the event after averaging 8.5 points and 4.7 rebounds. Howard hit 45.5% from the field and 31.8 percent from long range in the event with 18 assists, 11 steals and 8 blocks.
- The following summer, Howard continued her successful stretch playing for Team USA as she led the Red, White and Blue in scoring on its way to winning the 2019 FIBA U19 World Cup championship in Bangkok, Thailand. For her efforts, Howard was tabbed to the all-tournament team. Howard, who had 10 points, seven rebounds, three assists, two steals and two blocks in the championship game, led the USA in scoring throughout the week averaging 13.1 points per game with 5.1 rebounds per game and hitting 44.7 percent from long range.

#### THE MAGIC "80"

 The Wildcats hold a remarkable 355-24 (.936) record since 1974 when scoring 80 points or more. The last loss came at Arkansas on Feb. 9, 2020 when the Cats fell 103-85 inside Bud Walton Arena. UK is 109-6 (.947) under Mitchell when scoring 80 points or more.

#### **UK IN OVERTIME**

• UK is 30-27 all-time in overtime games, including a 11-5 mark under Mitchell, who is 13-6 in his 11-year career as a head coach in OT. UK is 0-0 this season.

UK IN NCAA/SEC STATS					
TEAM	(AS C	)F 2/14	/20)		
CATEGORY	NCAA	١	SEC	STAT	
Ast/TO Ratio	30		3	1.15	
Assists	123		5	321	
Assists/game	109		5	14.0	
Blocks	129		9	83	
Blocks/game	130		8	3.6	
Fewest Fouls	192		8	404	
Fewest TOs	13		2	280	
FG%	111		9	41.2	
FG% defense	210		12	40.4	
FT Attempts	113		6	420	
FT Made	108		7	292	
FT%	162		5	69.5	
Personal Fouls/game	220		9	17.6	
Rebound margin	257		11	-2.7	
Rebounds	302		14	777	
Rebounds/game	313		13	33.78	
Scoring Defense	52		5	58.1	
Scoring Margin	27		4	13.7	
Scoring Offense	54		5	71.9	
Steals	71		5	220	
Steals/game	64		4	9.6	
3FG% defense	52		4	28.4	
3FG made	56		2	537	
3FG/game	18		2	8.4	
3FG%	30		3	35.9	
TO margin	2		1	9.09	
TOs Forced	15		2	21.26	
TOs/game	15		2	12.2	
W-L%	38		5	78.3	
INDIVIDUAL					
CATEGORY		NCAA	SEC	STAT	
Ast-TO ratio- Roper		63	6	1.97	
Asts/game- Roper		236	11	3.3	
Blocks- McKinney		92	10	35	
Blocks/gm- McKinney	,	49	6	1.84	
Howard		184	14	1.10	
Field Goals- Howard		39	2	156	
FG%- Howard		193	13	43.2	
Points- Howard		13	1	461	
Points/gm- Howard		3	1	23.1	
Free Throws- Howard		72	4	87	
Free Throw%- Howard	d	146	6	78.4	
Steals- Howard		102	5	47	
Steals/gm- Howard		57	4	2.35	
3PT FG Att Howard		38	2	167	
3PT FG Made- Howar	d	35	3	62	
3PT FG/gm- Howard		9	2	3.1	
Haines		162	5	2.0	
3PT FG %- Haines		24	3	42.6	
Howard		82	5	37.1	





#### **STAT SUPERLATIVES**

Here are some UK career statistical superlatives among current players:

Most Games Played: 118 Jaida Roper 85 Amanda Paschal 82 KeKe McKinney

Most Games Started: 62 KeKe McKinney 53 Rhyne Howard

Consecutive Games Started: 53 Rhyne Howard

23 Sabrina Haines

Games with Double-Figure Scoring:

	2019-20	Career
Rhyne Howard	19	45
Tatyana Wyatt	4	19
Jaida Roper	8	21
Sabrina Haines	15	15
Amanda Paschal	4	9
KeKe McKinney	3	9
Blair Green	5	9
Ogechi Anyagaligbo	2	3
Chasity Patterson	6	6

Current Streak of Consecutive Games with Double-Figure Scoring:

17 by Rhyne Howard

3 by Chasity Patterson

Games with Double-Figure Rebounding:

2019-20	<u>Career</u>
4	10
1	3
1	2
0	1
	4 1 1

Consecutive Games with Double-Figure Rebounding: n/a

Games with a Double-Double:

	<u>2019-20</u>	Career
Rhyne Howard	4	9
Tatyana Wyatt	0	1
KeKe McKinney	1	1

Consecutive Games with Double-Double:

40-point games:	2019-20	Career
Rhyne Howard	1	1
30-point games:	2019-20	Career
Rhyne Howard	3	3
Jaida Roper	1	1
Chasity Patterson	1	1
20-point games:	2019-20	<u>Career</u>
Rhyne Howard	14	24
Tatyana Wyatt	0	1
Chasity Patterson	3	3

Consecutive 20-point games:

1 by Chasity Patterson

1 by Rhyne Howard

Consecutive Games with a 3-pointer:

4 by Jaida Roper

3 by KeKe McKinney, Chasity Patterson

2 by Sabrina Haines

1 by Rhyne Howard

1 by Amanda Paschal

Consecutive Games with at least one steal:

8 by Rhyne Howard

2 by Sabrina Haines, Blair Green

1 by KeKe McKinney, Chasity Patterson

#### **KENTUCKY ALL-TIME**

• Kentucky is 841-545 (.606) in its 46th year of varsity women's basketball, including 299-130 (.696) in 13 seasons under Matthew Mitchell.

#### **KENTUCKY ALL-TIME AT HOME**

- Kentucky is 487-175 all-time at home for a winning percentage of .735. UK is 459-158 (.743) all-time in Memorial Coliseum and 28-19 (.595) all-time in Rupp Arena.
- If you do the math, you will notice UK's losses in Memorial Coliseum and Rupp Arena are two
  more than UK has home losses. That reason is because UK's NCAA Tournament Sweet 16
  game vs. Washington at Rupp Arena on March 25, 2016 and its NCAA Tournament game vs.
  Indiana on March 18, 1983 at Memorial Coliseum cannot count towards UK's home record.

#### MITCHELL MOVES INTO ELITE SEC COMPANY

- Kentucky's dominating 89-57 victory over Ole Miss on Jan. 26, 2017 was an historic one for Kentucky head coach Matthew Mitchell. The win was his 97th all-time in SEC play as a head coach, which ranked him 10th all-time on the SEC's career wins list. UK's win at Arkansas on Feb. 16 was Mitchell's 100th career SEC win.
- Since arriving in Lexington in 2007, Mitchell has led Kentucky to unprecedented success. On top of leading UK to its first SEC Regular Season Championship in 30 years in 2012, Mitchell has four SEC Tournament title game appearances, 10 top-four finishes in the league and has coached 21 all-conference performances, including four SEC Player of the Year honorees.

#### **BEST STARTS UNDER MITCHELL**

- Kentucky started its season with 10 straight wins for the fifth time under Matthew Mitchell.
   The best start to a season under Mitchell has been 11-0 three times. Below is a look at the best starts under Mitchell and how the season ended.
- 2019-20: UK started 10-0 before falling to Louisville at Rupp Arena.
- 2015-16: UK started 11-0 before falling to Auburn to start league play. The Wildcats finished 25-8, 10-6 SEC that season and lost to Washington in the Sweet 16 at Rupp Arena.
- 2013-14: UK started 11-0 before falling to No. 2/2 Duke at Rupp Arena. The Wildcats finished 26-9, 10-6 SEC that season and lost to Baylor in the Sweet 16 in South Bend.
- 2011-12: UK started 10-0 before falling to No. 3/3 Notre Dame on the road. The Wildcats finished 28-7, 13-3 SEC and won the league regular-season title before falling to UCONN in the Elite Eight in Kingston, R.I.
- 2009-10: UK started 11-0 before falling at Middle Tennessee. The Wildcats went 28-8, 11-5 SEC that season and lost to Oklahoma in the Elite Eight that year in Kansas City.

#### 20+ WIN SEASONS UNDER MITCHELL

The Wildcats have won 20 or more games 19 times in 46 years of varsity basketball, including
a school-record eight in a row from 2010-2017. It's important to note that UK had just 10
20-win seasons in its first 33 years of varsity women's basketball, but has nine in 13 seasons
of the Matthew Mitchell era.

#### THE KENTUCKY WBB COACHING STAFF HAS ...

- Combined the Kentucky women's basketball staff has compiled over 80 years of experience
  at the Division I level, including coaching or playing in a combined 42 NCAA Tournaments
  with eight Final Fours, four national championships and a WNBA Championship.
- Elzy and Butts are in their second stint in Lexington after serving on Mitchell's staffs before. Butts was an associate head coach on Mitchell's first staff at Kentucky before Elzy joined the staff for four successful seasons. Amber Smith is in her second year as an assistant coach but has been a part of the Kentucky program for nearly a decade.

#### MATHIES ENSHRINED IN HALL OF FAME CLASS OF 2019

- A'dia Mathies was enshrined in the UK Athletics Hall of Fame in September of 2019 becoming the second Matthew Mitchell coached player to be inducted into the prestigious hall of fame. Victoria Dunalp was the first. Below is a recap of Mathies career at Kentucky.
  - AP All-American second team (2013) and third team (2012) ... Two-time finalist for the John R. Wooden Award and the Naismith Trophy ... SEC Player of the Year as a junior and senior ... UK's all-time leader in steals (320), games played (140) and started (139), while ranking second in scoring (2,014) and 3FG made (177), third in FG made (712), FT made (413) and ninth in assists (349) ... First player in UK history (men or women) to accumulate over 2,000 points, 600 rebounds, 300 assists and 300 steals in a career... Part of UK's all-time winningest class with an overall 111-30 (.787) record ... Helped UK claim an SEC regular-season title for the first time in 30 years in 2012 ... Advanced to four NCAA Tournament Sweet 16s and three Elite Eights.



#### CATS SHINE IN THE CLASSROOM

 Matthew Mitchell has put an emphasis on academics since arriving on campus as the Wildcats have had a 3.0 team GPA or better each of the last 13 semesters. In the fall of 2016, the Wildcats posted a 3.517 team GPA, which was the highest GPA for a semester in the Mitchell era. UK followed that with a 3.464 team GPA in the spring with four players earning 4.0s. Under Mitchell, 42 Wildcats have been tabbed to the SEC Academic Honor Roll and 100 percent of Mitchell's players have received their degrees.

#### **EIGHT CATS PLAYING OVERSEAS**

- Kentucky women's basketball currently has eight alumnae who signed professional contracts to play overseas for the 2019-20season.
  - Evelyn Akhator is playing for Avenida (Spain)
  - Azia Bishop is playing for Hume City B. (Australia)
  - Bria Goss is playing for Young Angels (Slovakia)
  - Maci Morris is playing for Empoli (Italy)
  - Taylor Murray is playing for Vasas Akademina (Hungary)
  - Jennifer O'Neill is playing for Artego Bydg. (Poland)
  - DeNesha Stallworth is playing for CCC Polkowice (Poland)
  - Janee Thompson is playing for Zabiny Brno (Czech Republic)

#### 10 STRAIGHT YEARS TOP 20 IN ATTENDANCE

- Big Blue Nation has shown its support once again as UK ranked 18th nationally in average attendance during the 2018-19 season with 4,767 fans per game. This marks the 10th straight year the Wildcats have finished in the top 20 in NCAA national average attendance.
- Kentucky has averaged 4,500 or more fans every year since 2009-10.
   The Wildcats have continuously pushed the school's attendance numbers to new altitudes. Kentucky was a part of two of the top-15 most attended games in the nation during the 2018-19 season.
- The Wildcats attracted large crowds not only in Lexington, but all across the country. A total of 154,112 fans attended Kentucky games, ranking the team 15th nationally.

#### MITCHELLS DONATE \$1 MILLION TO UK ATHLETICS

- In June of 2014, Coach Matthew Mitchell and his wife, Jenna, pledged \$1 million over the next 10 years to UK Athletics. The donation will provide UK Athletics \$100,000 per year over the next 10 years to be used for a variety of capital projects. The donation is the largest ever given by a UK athletics employee to the athletics department.
- Matthew and Jenna have been very active in the Lexington community since arriving in Lexington. In October 2016, Matthew and Jenna were presented the Community Service Award by the Urban League of Lexington.

#### MITCHELL IN THE SEC

Kentucky women's basketball head coach Matthew Mitchell has had a great tenure with the Wildcats and earned 126 career wins in Southeastern Conference play. That win total ranks him third amongst active coaches in the league in career SEC head coaching wins and top 10 all-time. An updated career win list is below.

1. 306 - Pat Summitt, Tennessee

2. 273 - Andy Landers, Georgia

3. 141 - Van Chancellor, Ole Miss/LSU (100 – Ole Miss / 41 – LSU)

4. 139 - Joe Ciampi, Auburn

5. 132 - Sue Gunter, LSU

6. 125 - Sharon Fanning, UK/Miss. St. (29 – Kentucky / 96 – MSU)

7. 138 - Gary Blair, A&M/Arkansas\* (82 – A&M / 56 – Arkansas)

8. 132 - Dawn Staley, South Carolina\*

9. 126 - Matthew Mitchell, Kentucky\*
10. 120 - Melanie Balcomb, Vanderbilt
\* denotes active coach

SEC Record: 126-72 (.636)

Home: 71-28 Away: 55-44

#### SEC Standings in the Mitchell Era:

2008: 4th (8-6), 4-3 (H), 4-3 (A) 2009: 10th (5-9), 3-4 (H), 2-5 (A) 2010: 2nd (11-5), 8-0 (H), 3-5 (A) 2011: 2nd (11-5), 6-2 (H), 5-3 (A) 2012: 1st (13-3), 8-0 (H), 5-3 (A)

SEC Champions 2013: 2nd (13-3), 7-1 (H), 6-2 (A) 2014: 4th (10-6), 5-3 (H), 5-3 (A) 2015: t4th (10-6), 6-2 (H), 4-4 (A) 2016: t4th (10-6), 6-2 (H), 4-4 (A) 2017: t3rd (11-5), 6-2 (H), 5-3 (A) 2018: 9th (6-10), 3-5 (H), 3-5 (A) 2019: 4th (11-5), 5-3 (H), 6-2 (A)

2020: TBD (7-4), 4-1 (H), 3-3 (A)

SEC Coach of the Year: 2010, 2019

SEC Scholar-Athlete of the Year:

Chelsea Chowning: 2008 Alyssa Rice: 2018 (three-way tie)

Maci Morris: 2019

#### SEC Player of the Year:

Victoria Dunlap: 2010 and 2011 A'dia Mathies: 2012 and 2013

#### SEC Freshman of the Year:

A'dia Mathies: 2010 Bria Goss: 2012 Rhyne Howard: 2019

#### SEC Defensive Player of the Year:

Victoria Dunlap: 2011

#### SEC 6th Woman of the Year:

Keyla Snowden: 2012 (Co-player) Jen O'Neill: 2015 and 2014 (Co-player)

#### **All-SEC First Team Members:**

Victoria Dunlap: 2010 and 2011 A'dia Mathies: 2012 and 2013 DeNesha Stallworth: 2013 Makayla Epps: 2015, 2016 and 2017

Evelyn Akhator: 2017 Maci Morris: 2019 Rhyne Howard: 2019

#### **All-SEC Second Team Members:**

Sarah Elliott: 2008 Samantha Mahoney: 2008 Victoria Dunlap: 2009 Eleia Roddy: 2009 A'dia Mathies: 2010 Samarie Walker: 2013 Jennifer O'Neill: 2014 and 2015 DeNesha Stallworth: 2014 Janee Thompson: 2016 Evelyn Akhator: 2016

#### All-SEC Freshman Team:

Maci Morris: 2018

Victoria Dunlap: 2008 Amber Smith: 2008 A'dia Mathies: 2010 Bernisha Pinkett: 2011 Bria Goss: 2012 Linnae Harper: 2014 Alexis Jennings: 2015 Maci Morris: 2016 Rhyne Howard: 2019 Blair Green: 2019

#### SEC All-Defensive Team:

Victoria Dunlap: 2010 and 2011 A'dia Mathies: 2011 and 2012 Samarie Walker: 2013 Linnae Harper: 2015

Taylor Murray: 2018 and 2019



#### WHEN WAS THE LAST TIME ...

#### **SCORING**

A player scored 40+ points: 43, Rhyne Howard, at Alabama, 1-9-20
A player scored 30+ points: 32, Chasity Patterson at Arkansas, 2-9-20
A player scored 25+ points: 32, Chasity Patterson at Arkansas, 2-9-20
A player scored 20+ points: 32, Chasity Patterson at Arkansas, 2-9-20
Player came off the bench to score 20 or more points: 32, Chasity
Patterson at Arkansas, 2-9-20

Two players score 20 or more points in a game: 20 Rhyne Howard and 32 Chasity Patterson at Arkansas, 2-9-20

Three players had 20 or more points in a game: vs. Morehead St., 11-18-15 (28, Alexis Jennings; 22, Janee Thompson; 21 Makayla Epps)

Two players score 30 points or more in a game: n/a

A player record five or more consecutive 20-plus point games: 8 by Rhyne Howard (26 vs. UofL, 12-15-19; 29 at Cal, 12-21-19; 28 at South Carolina, 1-2-20; 37 vs. Tenn., 1-5-20; 43 at Alabama, 1-9-20; 22 at UF, 1-12-20; 24 vs. TAMU, 1-16-20; 26 at LSU, 1-19-20)

A player record four or more consecutive 20-plus point games: 8 by Rhyne Howard (26 vs. UofL, 12-15-19; 29 at Cal, 12-21-19; 28 at South Carolina, 1-2-20; 37 vs. Tenn., 1-5-20; 43 at Alabama, 1-9-20; 22 at UF, 1-12-20; 24 vs. TAMU, 1-16-20; 26 at LSU, 1-19-20)

A player record three or more consecutive 20-plus point games: 8 by Rhyne Howard (26 vs. UofL, 12-15-19; 29 at Cal, 12-21-19; 28 at South Carolina, 1-2-20; 37 vs. Tenn., 1-5-20; 43 at Alabama, 1-9-20; 22 at UF, 1-12-20; 24 vs. TAMU, 1-16-20; 26 at LSU, 1-19-20)

A player record back-to-back 20-plus point games: 8 by Rhyne Howard (26 vs. UofL, 12-15-19; 29 at Cal, 12-21-19; 28 at South Carolina, 1-2-20; 37 vs. Tenn., 1-5-20; 43 at Alabama, 1-9-20; 22 at UF, 1-12-20; 24 vs. TAMU, 1-16-20; 26 at LSU, 1-19-20)

A player record four or more consecutive 25-plus point games: 5 by Rhyne Howard (26 vs. UofL, 12-15-19; 29 at Cal, 12-21-19; 28 at South Carolina, 1-2-20; 37 vs. Tennessee, 1-5-20; 43 at Alabama, 1-9-20)

A player record back-to-back 30-plus point games: Rhyne Howard 37 vs. Tennessee, 1-5-20; 43 at Alabama, 1-9-20

A player score 15 or more points in the 1st half: 17, Rhyne Howard at Alabama, 1-9-20

A player score 15 or more points in the 2nd half and OT: 16, Chasity Patterson, vs. Florida, 2-2-20

A player score 20+ points in the 1st half: 26, Rhyne Howard vs. Louisville, 12-15-19

A player score 20+ points in the 2nd half and OT: 26, Chasity Patterson at Arkansas, 2-9-20

A player hit a last-second shot to win the game: Rhyne Howard at Cal, 12-21-19 (hit the game-winning basket with 3.2 remaining in the contest to put Kentucky up 63-61)

A freshman score 25 points or more: 25, Rhyne Howard vs. Missouri, 3-8-19

All five starters in double figures: vs. Oklahoma, 3-21-16 No player scored in double figures: vs. LSU, 1-16-03

#### **DOUBLE-DOUBLES**

A player record a double-double: Rhyne Howard (26pts/12rebs) at LSU, 1-19-20

10-20 Game: Evelyn Akhator (14pts/23rebs), vs. Ohio State, 3-19-17 20-20 Game: Valerie Still (42 pts/20 rbs) vs. Charleston, 12-19-82 20-10 Game: Rhyne Howard (24pts/11rebs) vs. TAMU, 1-16-20 30-10 Game: Victoria Dunlap (33 pts/18 rbs) vs. Butler, 11-15-09

More than one player with a double-double in the same game: Taylor Murray (23pts/10asts) & Rhyne Howard (25pts/12rebs) vs. UNC, 11-24-18

Three players with a double-double in the same game: Alexis
Jennings (28pts/13rebs), Evelyn Akhator (12pts, 16rebs),
Makayla Epps (21pts, 11rebs,12asts) vs. Morehead State, 11-18-15

A player record back-to-back double-doubles: Rhyne Howard (2) (24pts/11rebs) vs. TAMU, 1-16-20; (26pts/12rebs) at LSU, 1-20-19

More than one player record back-to-back double-doubles: Victoria Dunlap (11 pts/12 rbs) and Eleia Roddy (13 pts/10 rbs) vs. NCAT, 1-1-09; Victoria Dunlap (20 pts/15 rbs) and Eleia Roddy (11 pts/10 rbs) vs. Miami (Ohio), 1-3-09

**Double-Double in Points and Rebs:** Rhyne Howard (26pts/12rebs) at LSU, 1-19-20

**Double-Double in Points and Assists:** Taylor Murray (23pts/10 ast) vs. UNC, 11-24-18

Double-Double in Points and Blocks: n/a

**Double-Double in Points and Steals:** Leslie Nichols (18 pts/11 steals) vs. Louisville, 2-14-86

A player record four or more consecutive double-doubles: 5 by Evelyn Akhator (10pts/14rebs) vs. Washington, 3-25-16, (18pts/10rebs) vs. Miami, 11-11-16, (28pts/13rebs) vs. Albany, 11-12-16, (17pts/11rebs) vs. New Hampshire, 11-17-16, (12pts/14rebs) at Colorado, 11-19-16

A player record five or more consecutive double-doubles: 5 by Evelyn Akhator (10pts/14rebs) vs. Washington, 3-25-16, (18pts/10rebs) vs. Miami, 11-11-16, (28pts/13rebs) vs. Albany, 11-12-16, (17pts/11rebs) vs. New Hampshire, 11-17-16, (12pts/14rebs) at Colorado, 11-19-16

A player record a triple-double in a game: (2nd in school history)
Makayla Epps, vs. Morehead State, (21pts, 12ast, 11 rebs) 11-18-15

A player record a perfect game (at least five FGs made): Makayla Epps vs. Middle Tennessee, 12-12-14 (6-of-6 FGs)

**5 or more players score in double figures:** 5 vs. Winthrop (12-11-19) - Howard (12), Green (13), Wyatt (10), Haines (11), Roper (30)

6 or more players score in double figures: 6 vs. WCU (12-18-18) - Wyatt (16), Morris (13), Howard (18), Murray (11), Paschal (11), Roper (12)

7 or more players score in double figures: 8 vs. Lipscomb (11-21-13) - Stallworth (14), Walker (10), Thompson (16), Goss (18), Evans (12), O'Neill (11), Pinkett (15), Harper (12)

#### FIELD GOALS

Made 12 FG in a game: 14, Rhyne Howard at Alabama, 1-9-20
Made 13 FG in a game: 14, Rhyne Howard at Alabama, 1-9-20
Made 14 FG in a game: 14, Rhyne Howard at Alabama, 1-9-20
Made 15 FG in a game: 18, Makayla Epps vs. Mississippi State, 1-12-15
Made 16 FG in a game: 18, Makayla Epps vs. Mississippi State, 1-12-15
Made 17 FG in a game: 18, Makayla Epps vs. Mississippi State, 1-12-15
Made 18 FG in a game: 18, Makayla Epps vs. Mississippi State, 1-12-15

#### **FIELD GOALS ATTEMPTED**

Attempted 29 FG in a game: 30, Makayla Epps vs. Miss. State, 1-12-15 Attempted 28 FG in a game: 30, Makayla Epps vs. Miss. State, 1-12-15 Attempted 27 FG in a game: 27, Rhyne Howard vs. Tennessee, 1-5-20 Attempted 26 FG in a game: 27, Rhyne Howard vs. Tennessee, 1-5-20 Attempted 25 FG in a game: 27, Rhyne Howard vs. Tennessee, 1-5-20 Attempted 24 FG in a game: 27, Rhyne Howard vs. Tennessee, 1-5-20 Attempted 23 FG in a game: 27, Rhyne Howard vs. Tennessee, 1-5-20 Attempted 22 FG in a game: 22, Rhyne Howard at LSU, 1-19-20 Attempted 21 FG in a game: 21, Rhyne Howard at Arkansas, 2-9-20 Attempted 20 FG in a game: 21, Rhyne Howard at Arkansas, 2-9-20

#### **THREE-POINTERS**

A player with 5 in a game: 5, Chasity Patterson at Arkansas, 2-9-20 A player with 6 in a game: \*7, Rhyne Howard at Alabama, 1-9-20 A player with 7 in a game: \*7, Rhyne Howard at Alabama, 1-9-20 Attempted 10 or more in a game: 14, Rhyne Howard at LSU, 1-19-20 Made 7+ in back-to-back games: \*7, Rhyne Howard at Alabama, 1-9-20



#### WHEN WAS THE LAST TIME ...

#### FREE THROWS

Made 10 FT in a game: 11, Taylor Murray vs. Florida, 2-3-19
Made 11 FT in a game: 11, Taylor Murray vs. Florida, 2-3-19
Made 12 FT or more in a game: 12, Makayla Epps at Ole Miss, 01-21-16
Attempted 10 FT in a game: 10, Rhyne Howard at LSU, 1-19-20
Attempted 11 FT in a game: 13, Taylor Murray vs. Florida, 2-3-19
Attempted 12 FT in a game: 13, Taylor Murray vs. Florida, 2-3-19
Attempted 15+ FTs in a game: 15, Makayla Epps vs. Miami,11-11-16
Hit 100% (10+ attempts): Jaida Roper, 11-28-18 (10-10) vs. Morehead St.

#### **REBOUNDS**

A player with 10+ rebounds: 12, Rhyne Howard at LSU, 1-19-20
A player with 11+ rebounds: 12, Rhyne Howard at LSU, 1-19-20
A player with 12+ rebounds: 12, Rhyne Howard at LSU, 1-19-20
A player with 13+ rebounds: 14, Rhyne Howard vs. Arkansas, 2-17-19
A player with 14+ rebounds: 14, Rhyne Howard vs. Arkansas, 2-17-19
A player with 15+ rebounds: 15, Rhyne Howard vs. SHU, 12-29-18
A player with 16+ rebounds: 23, Evelyn Akhator vs. Ohio St., 3-19-17
A player with 17+ rebounds: 23, Evelyn Akhator vs. Ohio St., 3-19-17
A player with 19+ rebounds: 23, Evelyn Akhator vs. Ohio St., 3-19-17
A player with 20+ rebounds: 23, Evelyn Akhator vs. Ohio St., 3-19-17
A player with 21+ rebounds: 23, Evelyn Akhator vs. Ohio St., 3-19-17
A player with 25+ rebounds: 27, Valerie Still vs. National College, 2-9-82
A player with back-to-back games with 15+ rebounds: Evelyn Akhator
15 rebs at Alabama (1-12-17); 16 rebs vs. Georgia (1-15-17)

10+ Rebs in 3 consecutive games: 2, Rhyne Howard (1-16 to 1-19-20) 10+ Rebs in four consecutive games: 5, Evelyn Akhator (3-25-16 -

11-19-16)

**10+ Rebs in five consecutive games:** 5, Evelyn Akhator (3-25-16 - 11-19-16)

10+ Rebs in six consecutive games: 7, Eleia Roddy (2008)
Two players grab 10+ rebounds in a game: 10, McKinney/Wyatt
vs. Stetson, 11-13-19

Three players grab 10+ rebounds in a game: 16, Akhator; 13, Jennings; 11, Epps vs. Morehead State, 11-18-15

#### **ASSISTS**

A player with 8+ assists in a game: 8, Amanda Paschal vs. Morehead State, 11-21-19

A player with 9+ assists in a game: 10, Taylor Murray vs. UNC, 11-24-18
A player with 10+ assists in a game: 10, Taylor Murray vs. UNC, 11-24-18
A player with 11+ assists in a game: 11, Taylor Murray vs. UF, 2-19-17
A player with 12+ assists in a game: 12, Makayla Epps vs. Morehead State, 11-18-15

#### **BLOCKS**

A player with 5 or more blocks in a game: 5, KeKe McKinney vs. Alabama, 1-6-20

A player with 6 or more blocks in a game: 6, Alexis Jennings vs. Oklahoma, 3-21-16

A player with 7 or more blocks in a game: \*7, DeNesha Stallworth vs. Texas A&M, 2-18-13

#### **STEALS**

A player with 5 steals in a game: 5, Rhyne Howard at LSU, 1-19-20
A player with 6 steals in a game: 6, Taylor Murray at Auburn, 2-7-19
A player with 7 steals in a game: 7, Rhyne Howard, vs. URI, 12-6-18
A player with 8 steals in a game: 9, A'dia Mathies vs. Neb.-Omaha, 11-23-11
A player with 9 steals in a game: 9, A'dia Mathies vs. Neb.-Omaha, 11-23-11
A player with 10 steals in a game: 10, Erica Jackson vs. EKU, 2-16-99
A player with 11 or more steals in a game: \*11, Leslie Nichols vs.
Louisville, 2-14-86

#### **MINUTES**

Played every minute of a game: 40 Taylor Murray vs. LSU, 2-4-18 Played over 40 minutes: 44, Taylor Murray vs. Missouri, 3-8-19 Played over 45 minutes: 45, Makayla Epps & Makenzie Cann at Louisville, 12-4-16

Played over 50 minutes: 51, Kastine Evans vs. Baylor - 4OT, 12-6-13

#### **FOULS**

Four or more UK players foul out in a game: Jennifer Humphrey, Sarah Elliott, Chanté Bowman, Brittany Edelen vs. Louisville, 12-3-06

#### THE LAST TIME KENTUCKY...

Won a game by 20 or more pts: +22 (76-54) vs. Texas A&M, 1-16-20 Won an SEC game by 20 or more pts:

Won a game by 30 or more pts: +55 (91-36) vs. Winthrop, 12-11-19 Won an SEC game by 30 or more pts: +32 (89-57) vs. Ole Miss, 1-26-17 Won a game by 40 or more pts: +55 (91-36) vs. Winthrop, 12-11-19 Won an SEC game by 40 or more points: +44 (97-53) vs. Auburn, 1-20-13 Won a game by 50 or more pts: +55 (91-36) vs. Winthrop, 12-11-19 Won an SEC game by 50 or more pts: \*+53 (100-47) vs. Miss. St., 1-17-13 Won a game by 60 or more pts: +60 (99-39) vs. WCU, 12-18-18 Won a game by 70 or more pts: +75 (100-25) vs. Jacksonville St., 11-15-11

Scored 100 pts or more in a game: 100 vs. Evansville, 12-5-17
Scored 100 pts or more in an SEC game: 108 vs. Ole Miss, 2-13-14
Scored 90 points or more in a game: 91 vs. Winthrop, 12-11-19
Scored 90 points or more in three straight games: 96 vs. Wagner, 11-10-13; 103 vs. Georgia Southern, 11-13-13; 96 vs. Central Michigan, 11-17-13

Scored 90 points or more in four straight games: 4 - 96 vs. Wagner, 11-10-13; 103 vs. Georgia Southern, 11-13-13; 96 vs. Central Michigan, 11-17-13, 116 vs. Lipscomb 11-12-13

Scored 80 points or more in a game: 81 at Alabama, 1-9-20 Scored 50 points or more in the first half: 54 vs. Winthrop, 12-11-19 Scored 50 points or more in the second half: 50 vs. Florida, 3-4-16 Scored 60 points or more in first half: 60 vs. Grambling, 12-29-13 Scored 60 points or more in second half: 60 vs. Ole Miss, 2-13-14 Lost a game by 20 or more points: -27 (99-72) at S. Carolina, 1-2-20 Lost a game by 30 or more points: -30 (93-63) vs. South Carolina, 3-5-16 Lost a game by 40 or more points: -44 (39-83) vs. Tennessee, 1-27-201 Lost an SEC game by 40 or more points: -72 (38-110) vs. Tennessee, 1-21-01 Lost a game by 50 or more points: -72 (38-110) vs. Tennessee, 1-21-01 Lost a game by 70 or more points: -72 (38-110) vs. Tennessee, 1-21-01 Allowed 100 points: 130 by Baylor, 12-6-13

Allowed 90 or more points: 99 by South Carolina, 1-2-20
Scored fewer than 50 points: 50 at Virginia, 11-16-19
Scored fewer than 40 points: 36 vs. LSU, 12-18-2005
Scored fewer than 25 points in a half: 16 (1st) at LSU, 1-19-20
Scored fewer than 20 points in a half: 16 (1st) at LSU, 1-19-20
Held opponent to 50 points or fewer: 47 at Missouri, 1-30-20
Held opponent to 40 points or fewer: 36 vs. Winthrop, 12-11-19
Held opponent to 30 points or fewer: 24 by Jackson St., 11-29-15
Held opponent to 20 pts or fewer in the 1st half: 19 vs. Florida, 2-2-20
Held opponent to 20 pts or fewer in the 1st half: 19 vs. Florida, 2-2-20
Held an opponent to 10 points or fewer in the first half: \*9 by
Charleston Southern, 12-10-04

**Held an opponent to 10 points or fewer in the second half:** \*7 by Jackson St., 11-29-15

Won a game after trailing at the half: Tennessee, 1-5-20 (33-35) Won a game after trailing 10+ at the half: at Arizona St., 11-15-15 (29-17) Won an SEC game after trailing at the half: at Tenn., 1-5-20 (33-35)



#### WHEN WAS THE LAST TIME ...

Won after trailing at the half at home: vs. Tennessee, 1-5-20 (33-35) Won after trailing at the half on the road: at Virginia, 11-16-19 (23-22) Scored 100 or more points and lost: n/a

Scored 80 points or more and lost: at Arkansas, 2-9-20 (103-85) Scored 50 points or fewer and won: 50 at Virginia, 11-16-19 Game decided by one point: vs. Louisville, 12-15-19 (L, 67-66)

Game decided by two points: at Cal, 12-21-19 (63-61) Game decided by three points: at Virginia, 11-16-19 (50-47)

Shot 50 percent or better vs. non-conference opponent: 52.4% (33-of-63) vs. Winthrop, 12-11-19

Shot 50% or better vs. SEC opponent: 51.9% (28-of-54) at Auburn, 2-7-19 Shot 50 percent or better in consecutive games: two - Samford (52.6%)12-08-19; WCU (52.4%) 12-11-19

Shot 55 percent or better: 56.7 vs. Austin Peay, 12-1-19 Shot 60 percent or better: 64.7 vs. Alabama, 1-25-18

Shot 70 percent or higher in a half: 71.4 (1st half) vs. Middle Tenn., 12-15-18

Shot 60 percent or higher from 3: 60.0 vs. Middle Tenn., 12-15-18

Shot 30 percent or lower: 23.3 at LSU, (14-of-60), 1-19-20
Shot 20 percent or lower: 20.0 vs. Georgia, (12-of-60), 3-02-07
Shot 15% or lower in a half: 13.6 (1st half) vs. USC (3-of-22), 3-2-08
Held an opponent to lower than 30 percent: 29.8% (14-of-47) by
Winthrop, 12-11-19

Held an opponent to lower than 20 percent: 15.6% (7-of-45) by Jackson State, 11-29-15

**Held an opponent to lower than 15 percent in a half:** 4.2% (2nd half) vs. Jackson State, 11-29-15

Opponent shot 50 percent or better: 59.3% by Arkansas (35-59), 2-9-20 Opponent shot 60 percent or better: 61.0% by SC (36-of-59), 1-2-20 Opponent shot 50 percent or better in consecutive games: Two

straight - Florida, 58.0% (29-of-50), 1-31-16; South Carolina, 52.0% (26-of-50), 2-4-16

Did not hit a 3-pointer: vs. Missouri, 3-8-19 (0-of-16)
Held opponent without a 3-pointer: Grambling, 11-26-19 (0-of-8)
Held consecutive opponents without a 3-pointer: Delaware State,
11-10-12 (0-of-0) and Baylor, 11-13-12 (0-3)

Opponent hit 10 or more 3-pointers: 14 by Arkansas, 2-9-20

Hit 10 or more 3-pointers: 11 at Arkansas, 2-9-20 Hit 11 or more 3-pointers: 11 at Arkansas, 2-9-20 Hit 12 or more 3-pointers: 16 at Alabama, 1-9-20 Hit 13 or more 3-pointers: \*16 at Alabama, 1-9-20

Hit 10+ 3s in three straight games: \*Four straight - Charlotte 10 (12/04), Samford 11 (12/08), Winthrop 13 (12/11), UofL (12/15)

Pulled down 60 or more rebounds: \*67 vs. Morehead State, 11-18-15 Pulled down 65 or more rebounds: \*67 vs. Morehead State, 11-18-15

**Had 20 or more Reb. than Opp:** 22 vs. SHU, 12-29-18 (57-35) **Had 30 or more assists in a game:** 32 vs. Morehead St., 11-18-15

Had 20 or more assists in a game: 32 vs. Noteriead 3t., 11-18

Had 20 or more assists in three straight games: 4 - 32 vs. Morehead St.,11-18-15; 24 vs. Colorado 11-22-15; 26 vs. Eastern Michigan 11-25-15; 22 vs. Jackson State 11-29-15

Had 20 or more assists in four straight games: 32 vs. Morehead St., 11-18-15; 24 vs. Colorado 11-22-15; 26 vs. Eastern Michigan 11-25-15; 22 vs. Jackson State 11-29-15

Had 20 or more assists in five straight games: 26 vs. Louisville (2/23/82); 25 vs. Alabama (2/26/82); 29 vs. LSU (2/27/82), 27 vs. Tennessee (2/28/82) and 24 vs. Illinois (3/14/82)

Had 19 or more blocks in a game: \*19 vs. North Carolina A&T, 12-6-05 Had 10 or more blocks in a game: 10 vs. Evansville, 12-5-17 Opponent had 10 or more blocks in a game: 12 vs. Tennessee, 1-5-20

Had 15 or more steals in a game: 15 at Alabama, 2-11-19 Had 20 or more steals in a game: 23 vs. Alabama State, 11-7-18 Had 25 or more steals in a game: \*28 vs. West Virginia, 12-12-93 Opponent had 15 or more steals in a game: 17 by LSU, 1-17-19 Forced 30 or more turnovers in a game: 35 vs. Winthrop, 12-11-19 Forced 30 or more turnovers in an SEC game: 31 vs. Tennessee, 3-3-13

Forced 40 or more turnovers in a game: 43 vs. Alabama State, 11-7-18 Committed 30 or more turnovers in a game: 30 at Florida, 1-31-16

Committed 30 or more turnovers and won: 34 vs. Green Bay, 3-19-12 Committed five turnovers or fewer: 5 vs. NC State, 3-25-19

Committed 10 turnovers or fewer in a non-con game: 8 vs. UofL, 12-15-19 Committed 10 turnovers or fewer in an SEC game: 7 at Ark., 2-9-20 Opponent committed fewer than 10 turnovers: 7 by UofL, 12-9-18

Attempted 40 FT: 42 vs. Tennessee St., 3-20-15

Attempted fewer than five FT: 4 vs. South Carolina, 1-13-11

Made **30 FT:** 31 vs. Tennessee St., 3-20-15 Made **40 FT:** 49\* vs. Baylor, 12-6-13

Hit 100 percent from the free-throw line (min. 10 made): \*12-of-12

vs. Missouri, 1-13-13

Won an overtime game: vs. UCLA, 11-24-18, (75-74) (N) 10T Lost an overtime game: vs. Missouri, 3-8-19 (70-68) (N) 10T

Played a double-overtime game: vs. Miss. State, 2-12-15 (92-90) (H)
Played a triple-overtime game: vs. Baylor, 12-6-13 (133-130) (N) 4OT
Played a quadruple-overtime game: vs. Baylor, 12-6-13 (133-130) (N) 4OT
Started three freshmen in a game: (Evans, Conwright, Drake) vs. UTC,
12-11-10

Started four freshmen in a game: (Mendeng, Helm, Hawthorne, Stoglin) vs. Tennessee, 1-27-2001

**Defeated a Top-5 opponent:** 2-23-17 - #22/rv UK 78 - #3/2 vs. Miss. State 75 (OT) (H)

**Defeated a Top-10 opponent:** 2-23-17 - #22/rv UK 78 - #3/2 vs. Miss. State 75 (OT) (H)

Defeated a Top-25 opponent: 1-16-20 - #11 UK 76 - #12 vs TAMU 54 (H)
Defeated a Top-25 non-conference opponent at home: 12-1-16 - #17
UK 82 - #12 Oklahoma 68 (H)

Defeated a Top-25 non-conference opponent on the road: 11-15-15 - #17/18 UK 68 - #15/15 Arizona State 64 (A)

Defeated a Top-25 opponent at a neutral site: 11-22-18 - #rv UK 85 - #17 vs. USF 63 (N) - 2018 Paradise Jam

Defeated a Top-10 SEC opponent at home: 2-23-17 - #22/rv UK 78 - #3/2 vs. Miss. State 75 (OT) (H)

Defeated a Top-25 SEC opponent at home: 1-16-20 - #11 UK 76 - #12 vs TAMU 54 (H)

Defeated a Top-25 opponent on the road: 2-21-19 - #16 UK 65 - #13 vs. South Carolina 57 (A)

Defeated a Top-25 SEC opponent on the road: 2-21-19 - #16 UK 65 - #13 vs. South Carolina 57 (A)

Defeated a Top-10 opponent on the road: 12-7-14 - UK 77 - #7/7 Louisville 68 (A)

**Defeated a Top-10 SEC opponent on the road:** 2-16-14 - UK 75 - #8/8 Tennessee 71 (A)

Was defeated by an unranked opp. (while ranked) at home: vs. Florida (70-62), 2-2-20 (#13/13)

Was defeated by an unranked opp. (while ranked) on the road: at LSU (59-65), 1-19-20 (#11/11)

Was defeated by an unranked opp. (while ranked) at a neutral site: vs. Missouri (70-68), 3-8-19 (#13/14)

\* Denotes a school record





# TOP-10 HOME GAMES ATTENDANCES (! INCLUDES RUPP ARENA)

1.	23,705	Duke !	12/22/13
2.	22,075	Baylor!	11/17/14
3.	18,488	DePaul!	12/07/12
4.	17,150	Duke!	12/20/15
5.	14,508	Duke!	12/08/11
6.	14,425	Louisville!	12/10/15
7.	13,689	Tennessee!	01/26/06
8.	10,622	Old Dominion	02/05/83
9.	10,390	Rutgers!	01/12/80
10.	10,192	Louisville!	12/28/06

# COLOR WITH THE PARTY OF THE PAR

#### Memorial Coliseum (8.000)

- The Coliseum covers an entire city block and has as much space as a seven-story office building. It currently has a capacity of 8,000.
- The Coliseum was built in 1950 and serves as a memorial to every Kentuckian who lost their life serving their country.
- A massive new LED video board spanning approximately 1,800 square feet with dimensions of 30 feet by 60 feet was installed in Memorial Coliseum in 2018.
- Wildcat fans are passionate about their basketball, that's why UK has ranked in the nation's top 25 and in the SEC's top four in attendance 16 straight years.
- The Cats are 172-32 at Memorial in the Matthew Mitchell Era.
- UK averaged 5,186 fans per game in 2017-18 which ranked 15th nationally.
- UK drew 116,164 fans for its home games in 2015-16 the second-highest total attendance in school history.

## TOP-10 MEMORIAL COLISEUM ATTENDANCES

1.	10,622	Old Dominion	02/06/83
2.	8,429	Tennessee	01/29/04
3.	8,223	Auburn	02/18/83
4.	8,200	Tennessee	02/09/83
5.	8,130	Tennessee	01/23/00
6.	7,965	Tennessee	03/03/13
7.	7,963	Louisville	12/11/13
8.	7,961	Tennessee	01/12/12
9.	7,951	Louisville	12/04/11
10.	7,888	Florida	01/22/12

# HOME COURT WINNING STREAKS (INCLUDES RUPP ARENA)

	Games	Began	Ended
1.	34	Feb. 13, 2011	Feb. 3, 2013
2	30	Feb. 12, 1980	Jan. 31, 1982
3.	25	March 19, 2009	Jan. 9, 2010
4.	19	Feb. 23, 1982	Feb. 9, 1983
5.	14	Jan. 31, 1990	Jan. 27, 1991
6.	13	Jan. 30, 1984	Jan. 13, 1985
	13	March 2, 2014	Jan. 29, 2015
8.	11	Feb. 7, 1987	Jan. 7, 1988
	11	Feb. 10, 1979	Feb. 2, 1980
10.	. 10	Nov. 19, 2004	Jan. 27, 2005

#### KENTUCKY ATTENDANCE AVERAGES LAST 15 YEARS

Year	Total	(Games) Rank	Avg. PG
2003-04	72,533	(14 games) 16th	5,182
2004-05	90,663	(19 games) 20th	4,772
2005-06	77,411	(15 games) 20th	5,161
2006-07	87,943	(15 games) 13th	5,863
2007-08	85,769	(18 games) 23rd	4,756
2008-09	75,194	(17 games) 21st	4,423
2009-10	95,615	(17 games) 14th	5,624
2010-11	95,453	(15 games) 11th	6,364
2011-12	113,068	(18 games) 13th	6,282
2012-13	104,447	(17 games) 11th	6,144
2013-14	121,089*	(18 games) 9th	6,727*
2014-15	108,436	(17 games) 8th	6,379
2015-16	116,164	(18 games) 8th	6,454
2016-17	104,252	(20 games) 14th	5,213
2017-18	82,984	(16 games) 15th	5,187
2018-19	85,807	(18 games) 18th	4,767
* - SCHOOL	RECORD		



## Rupp Arena (20,500)

- Rupp Arena is entering its 44th season.
- An awesome structure in sight and scope, the arena is divided into two seating
  areas. The lower level features 10,000 cushioned theater seats while the upper
  arena has new chairback seats on the sidelines. The latter can be visually isolated
  to provide more natural setting for small shows.
- The Wildcats command an exclusive and updated state-of-the-art locker room, while other amenities include six team-size dressing rooms and eight smaller units.
- In 2013-14, UK set the new single-game attendance record when 23,706 fans saw UK face No. 2 Duke in Rupp Arena on Dec. 22, 2013. The attendance marked the largest crowd ever to see a college women's hoops game in the Commonwealth the previous mark was 22,152 for the first Kentucky-Louisville game played in the KFC Yum! Center on Dec. 5, 2010.
- In 2015-16, Kentucky packed 17,150 fans in Rupp Arena on Dec. 20 against Duke, which was the fourth-largest home crowd in program history. On Dec. 10, the Wildcats had 14,425 fans at the historic arena, which was the sixth-largest home crowd in school history.
- Kentucky will play two games inside Rupp Arena in 2019-20.



Rhyne Howard has never been a big talker when it comes to basketball. Why would she with a game that speaks as loudly as hers? The 6-foot-2 guard has emerged as one of the nation's best players this season. With her unmatched combination of dynamic scoring, play-making ability, defensive prowess, unselfishness and discipline, Howard is a worthy candidate for NATIONAL PLAYER OF THE YEAR!

Tied school record with 43 points vs. Alabama

Has led UK in scoring 15 times, rebounding nine times, assists eight times, steals 11 times and blocks seven times

Hitting over 45% from the field with 10 seconds or less on the shot clock

3rd nationally and 1st in the SEC with 23.1 PPG

> 14 games of 20+ points this season

Averaging over three 3s per game ranking top-10 in nation

Has hit 3+ 3-pointers in 10 games this season





#### **MISCELLANEOUS AND SI** LEADING SCORER 20-PLUS REBOUNDING GAMES 15 Rhyne Howard Sabrina Haines 3 Chasity Patterson SEASON DOUBLE-DOUBLES 2 Amanda Paschal 2 Rhyne Howard Jaida Roper 1 KeKe McKinney 1 LEADING REBOUNDER **TECHNICAL FOULS** 9 2 Rhyne Howard Kentucky Tatyana Wyatt 6 Opponent 1 KeKe McKinney Ogechi Anyagaligbo 3 **UK'S FIRST SUBSTITUTION** Amanda Paschal 9 Jaida Roper Sabrina Haines Ogechi Anyagaligbo Blair Green Chasity Patterson 5 KeKe McKinney Chasity Patterson 3 1 Nae Nae Cole 1 LEADER IN ASSISTS Blair Green 1 Amanda Paschal 9 Amanda Paschal 1 Jaida Roper 9 Rhyne Howard 8 **FIRST TO SCORE** Chasity Patterson 7 Rhyne Howard 3 Tatyana Wyatt Sabrina Haines 4 KeKe McKinney 1 Sabrina Haines 4 KeKe McKinney Blair Green 1 2 Blair Green 2 CHARGES DRAWN Jaida Roper 2 Kentucky 42 Ogechi Anyagaligbo 2 Jaida Roper 12 Sabrina Haines JUMP BALLS CONTROLLED Tatyana Wyatt 12 Kentucky Rhyne Howard Amanda Paschal 5 Rhyne Howard 3 Tatyana Wyatt 4 KeKe McKinney Ogechi Anyagaligbo Ogechi Anyagalgibo 3 Opponent Nae Nae Cole 1 RUNS OF 10 OR BETTER **Chasity Patterson** Opponents 14 15 Opponent 5 10-SEC. BACKCOURT VIOLATION FORCED LARGEST HALFTIME LEAD Kentucky Opponent 1 vs. Winthrop 36 5-SEC. OUT-OF-BOUNDS CALLS FORCED LARGEST HALFTIME LEAD (SEC) Kentucky at Missouri Opponent LARGEST HALFTIME DEFICIT SHOT CLOCK VIOLATIONS FORCED at South Carolina Kentucky 17 LARGEST HALFTIME DEFICIT (SEC) Opponent 12 at South Carolina 21 **20-POINT SCORING GAMES** 14 Rhyne Howard LARGEST UK LEAD Chasity Patterson 56 3 vs. Winthrop Jaida Roper 1 LARGEST UK WIN **30-POINT SCORING GAMES** 55 vs. Winthrop 3 Rhyne Howard LARGEST UK WIN (SEC) Jaida Roper 1 Chasity Patterson 1 vs. Texas A&M 22 **40-POINT SCORING GAMES** LARGEST UK DEFICIT Rhvne Howard 1 at South Carolina 33 DOUBLE-FIGURE SCORING GAMES LARGEST UK DEFICIT (SEC) at South Carolina 33 Rhyne Howard 19 Sabrina Haines 15 LARGEST UK LOSS Jaida Roper 8 27 **Chasity Patterson** 6 at South Carolina

LARGEST UK LOSS (SEC)

MOST CONSECUTIVE POINTS vs. Mount St. Mary's

MOST CONSECUTIVE POINTS (SEC)

at South Carolina

vs. Grambling State

vs. Tennessee

vs. Texas A&M

2

3

1

27

15

15

11

11

at Virginia

LARGEST 2ND HALF DEFICIT IN WIN

Blair Green Tatyana Wyatt

Ogechi Anyagaligbo

**DOUBLE-FIGURE REBOUND GAMES** 

KeKe McKinney

Amanda Paschal

Rhyne Howard KeKe McKinney

Tatyana Wyatt

PECIALTY STATS
SPECIALTY STATS - Points in the paint; POT - Points off turnovers; 2nd - Second-chance points; - Fast break points; BP - Bench points
VENTUCKY/ORDONENT

PΡ

FB -

KENTUCKY/OPPONENT												
Opponent	PP	POT	2nd	FB	BP							
Mount St. Mary's	20/10	29/10	13/9	11/2	30/18							
Middle Tennessee	34/34	22/13	20/14	8/13	21/8							
Stetson	34/26	24/11	22/11	10/2	10/30							
Virginia	18/16	15/18	10/4	0/13	10/16							
Morehead State	26/26	35/9	15/10	5/4	22/32							
Grambling State	22/24	20/8	7/3	11/8	29/15							
Austin Peay	48/22	22/10	10/22	10/2	28/30							
Charlotte	24/24	24/8	11/3	6/8	22/24							
Samford	22/14	21/10	11/2	1/4	21/17							
Winthrop	28/18	46/16	10/9	8/3	50/12							
Louisville	16/36	14/9	6/11	2/6	7/16							
Cal	24/26	23/12	10/4	11/14	19/16							
South Carolina	24/60	18/24	7/25	7/12	30/37							
Tennessee	22/44	28/13	13/20	12/8	22/20							
Alabama	10/38	20/18	8/11	4/0	16/19							
Florida	26/26	31/5	13/5	15/5	27/12							
Texas A&M	22/24	23/13	7/11	8/2	17/2							
LSU	12/30	16/14	17/8	10/17	9/16							
Auburn	20/38	25/16	9/13	7/12	25/5							
Missouri	22/22	21/7	3/6	8/6	13/11							
Florida	34/26	25/16	14/15	6/11	37/17							
Alabama	22/28	21/2	9/6	1/4	20/30							
Arkansas	28/36	9/13	5/14	4/19	45/19							
Mississippi State												
Ole Miss												
South Carolina												
Georgia												
Vanderbilt												
Total	558/625	532/297	250/236	175/175	511/412							

#### **CLUTCH FREE THROWS - INDIVIDUAL/SEASON TOTALS**

(imai three minute	s of regulation and overti	me m a six-point game)
Player	FT-FTA	Pct.
Sabrina Haines	8-9	.888
Rhyne Howard	12-15	.800
Jaida Roper	6-6	1.000
Tatyana Wyatt	1-1	1.000
KeKe McKinney	0-2	.000
TOTAL	27-33	818

MOST CONSECUTIVE OPP. PO	14	LARGEST 1ST HALF DEFICIT IN at Alabama	N SEC WIN 7			
MOST CONSECUTIVE OPP. PTS Auburn	(SEC) 14	LARGEST 2ND HALF DEFICIT IN	N SEC WIN			
LARGEST LEAD IN 1ST HALF		LONGEST WINNING STREA	AK .			
vs. Winthrop	36	Nov. 5-Dec. 11	10			
LARGEST DEFICIT IN 1ST HALF		LONGEST SEC WINNING ST	TREAK			
at South Carolina	24	Jan. 05 - Jan. 16	4			
		LONGEST LOSING STREAK				
LARGEST LEAD IN 2ND HALF		LONGEST LOSING STREAK				
LARGEST LEAD IN 2ND HALF vs. Winthrop	56	LONGEST LOSING STREAK 5 times	1			
			_			
vs. Winthrop		5 times	_			
vs. Winthrop  LARGEST DEFICIT IN 2ND HALI at South Carolina	<u> </u>	5 times  LARGEST MEMORIAL COL. vs. Tennessee	CROWD			
vs. Winthrop  LARGEST DEFICIT IN 2ND HALI	<u> </u>	5 times  LARGEST MEMORIAL COL.	CROWD			
vs. Winthrop  LARGEST DEFICIT IN 2ND HALI at South Carolina  LARGEST LEAD IN LOSS	33	5 times  LARGEST MEMORIAL COL. vs. Tennessee  LARGEST HOME CROWD	<b>CROWD</b> 5,516			

LARGEST NEUTRAL CROWD



# **Head Coach Matthew Mitchell**



#### @UKCoachMitchell



### @UKCoachMitchell

- Became UK's all-time winningest coach on March 3, 2013 with 139 wins in just six seasons.
- · Including the storied history of the UK MBB program, he is the fifth Kentucky Basketball head coach to win 250 games with the Wildcats joining Adolph Rupp, Joe B Hall, Tubby Smith and John Calipari.
- Has 126 career SEC wins, which ranks 9th most in league history
- Two-time SEC Coach of the Year (2010 & 2019). Eighth coach in league history to win multiple honors.
- Led UK to postseason play in 11 of his 12 seasons. (2 WNIT, 9 NCAA)
   School-record eight consecutive NCAA Tournament appearances from 2010-2017.
- Three NCAA Elite Eight finishes. (2010, 2012 and 2013)
- Five Sweet 16 appearances. (2010, 2012, 2013, 2014, 2016)
- Led UK to its first SEC Regular Season Championship in 30 years during the 2011-12 season.
- Ten top-four finishes in the SEC in his 12 seasons.
- Four SEC Tournament title game appearances in the last six years. (2010, 2011, 2013, 2014)
- 132 consecutive appearances in the AP Top 25 poll from 2009-10 to 2017 (8th longest streak in poll history.)
- School-record eight straight 20-win seasons from 2010-2017.
- Compiled an impressive 181-41 (.815) mark at home (includes Rupp).
- Led UK to a school-record 30 wins in 2012-13.
- Led UK to a school-record 13 SEC wins in 2011-12 and 2012-13.
- · Sixteen NCAA Tournament wins.
- Fifty-three wins over ranked opponents, including 16 over top 10.
- Ten top-20 recruiting classes, including the nation's fifth-ranked class in 2009-10 and 2012-13.
- Has coached 21 All-Conference Performers, including two who were named SEC Player of the Year in Victoria Dunlap (twice) and A'dia Mathies (twice), three who were SEC Freshman of the Year winners in Rhyne Howard, A'dia Mathies and Bria Goss, and two SEC (Co) 6th Women of the Year winners in Keyla Snowden and Jennifer O'Neill (2014 and 2015).
- A UK player won the AP SEC Player of the Year four straight years, the first SEC school to accomplish that
- Under his leadership, 42 Wildcats have been SEC Academic Honor Roll members and 100 percent of Mitchell's players have received their degrees. UK has secured a team GPA of 3.0 or better for 13 straight semesters.
- Five WNBA draft picks, including three in the first round Dunlap was UK's first WNBA first round draft pick when she was chosen as the 11th overall pick in the 2011 WNBA Draft and A'dia Mathies was selected 10th overall by the Los Angeles Sparks in the 2013 draft. Last year, Evelyn Akhator became UK's highest ever pick when she went third overall to the Dallas Wings before Makayla Epps went 33rd overall to Chicago.

#### **DID YOU KNOW?**

- · Coach Mitchell and his three brothers (David, Mark, Stephen) are all Eagle Scouts.
- Named an honorary Rotarian in the Lexington chapter in 2011.
- Has three daughters, Lacy Lea Arant, Saylor Rose and Presley Blue ... Lacy is a 2012 graduate of Mississippi State ... Daughter, Saylor Rose, is named after former Wildcat, Victoria Essence Rose Dunlap.
- Became a grandfather in October 2017 as Lacy and her husband Stephen had their first son.
- Used to be the lead singer of a band called "Coach Mitchell and the B Team" and is now the lead singer of "Matthew Mitchell and the Nashville All-Stars" which played prior to the football team's season opener at Kroger Field in 2015.
- Gave \$100,000 of his new seven-year contract (May, 2012) back to the University of Kentucky for academ-
- In 2014, pledged \$1 million over the next 10 years to UK Athletics through the Mitchell Family Foundation.
- In 2016, Matthew and Jenna were presented the Community Service Award by the Urban League of

Year	School	Position	Record	SEC	Postseason
19-20	Kentucky	Head Coach	18-5	7-4	TBD
18-19	Kentucky	Head Coach	25-8	11-6	NCAA Second Round/SEC Tournament QF
17-18	Kentucky	Head Coach	15-17	6-10	SEC Tournament Quarterfinals
16-17	Kentucky	Head Coach	22-11	11-5	NCAA Second Round/SEC Semifinals
15-16	Kentucky	Head Coach	25-8	10-6	NCAA Sweet 16/SEC Semifinals
14-15	Kentucky	Head Coach	24-10	10-6	NCAA Second Round/SEC Semifinals
13-14	Kentucky	Head Coach	26-9	10-6	NCAA Sweet 16/SEC Tournament Finals
12-13	Kentucky	Head Coach	30-6	13-3	NCAA Elite Eight/SEC Tournament Finals
11-12	Kentucky	Head Coach	28-7	13-3	NCAA Elite Eight/SEC Regular Season Champions
10-11	Kentucky	Head Coach	25-9	11-5	NCAA Second Round/SEC Tournament Finals
09-10	Kentucky	Head Coach	28-8	11-5	NCAA Elite Eight/SEC Tournament Finals
08-09	Kentucky	Head Coach	16-16	5-9	WNIT Second Round
07-08	Kentucky	Head Coach	17-16	8-6	WNIT Quarterfinals/SEC Tournament Semifinals
06-07	Morehead St.	. Head Coach	14-16		Third-place OVC finish
05-06	Morehead St.	. Head Coach	16-13		OVC Tournament Semifinals
04-05	Kentucky	Asst. Coach	18-16		WNIT final four
03-04	Kentucky	Asst. Coach	11-17		-
02-03	Florida	Asst. Coach	9-19		-
01-02	Florida	Asst. Coach	18-11		NCAA Tournament
2000-01	Florida	Asst. Coach	24-6		NCAA Tournament
1999-00	Tennessee	Grad. Asst.	33-4		NCAA Runner-up
Total	at UK	Head Coach	299-130	(.697)	
	vs. SEC	Head Coach	126-75 (	.627)	
	Overall	Head Coach	329-159	(.674)	

## MITCHELL VS. OPPONEN

Alabama	UK	Overall
Alabama A&M	2-0	2-0
Alabama State	1-0	1-0
Appalachian State	1-0	1-0
Arizona State Arkansas Arkansas Pine-Bluff	14-7	14-2
Arkansas Pine-Bluff Auburn Austin Peay	14-3	14-3
Saylor	2-3	2-3
Belmont Binghamton Bradley	2-0	2-0 1-0
Boston	1-0	1-0
Butler	1-0	1-0
CentenaryCentral Michigan	2-0	1-0
Charlotte	1-0	1-0
Cincinnati	2-0	2-0
Colorado	1-1	1-1
Dayton Delaware	1-0	1-0
Delaware State DePaul	1-0	1-0
Duke	2-4	2-4
Eastern Illinois		3-1
Eastern Michigan Evansville	1-0	1-1
GCU	0-1	0-1
loridalorida Atlantic	1-0	1-0
lorida A&Murman	1-0	1-0
Gardner-Webb Georgia	10-8	10-8
Georgia Southern	1-0	1-0
GonzagaGrambling State	1-0 2-0	1-0
Green Bay	1-0	1-0
High Point	2-0	2-0
UPUIackson State	1-0	1-1
acksonville State	1-0	1-1
ames Madison Kentucky Christianiberty	1.0	1-0
ipscombong Island	2-0	2-0
SU	10-10	10-10
ouisville	2-0	2-0
Marshall	0-1	0-1
VicNeese State	1-1	1-1
Miami Ohio Michigan	0-2	0-2
Michigan State	9-3	9-3
Minnesota	0-1	0-1 12-6
Missouri	7-3	7-3
Montana Morehead State	10-0	10-0
Mount St. Mary's Murray State	1-0	1-0
NC State	0-1	0-1
Nebraska Nebraska Omaha	1-0	1-0
New Hampshire	1-0	1-0
Northern Kentucky	2-0	2-0
North Carolina A&T	1-0	1-0
Notre Dame	0-1	0-1
Oklahoma Dle Miss	9-4	9-4
Old Dominion	1-0	1-0
Pikeville College Princeton	1-0	1-0
RadfordRhode Island	1-0	1-0
Rice	1-0	1-C
acred Heartamford	1-0	1-0
outh Alabama	1-0	1-C
outh Carolina	11-17	11-17
South Florida	2-0	2-C
outhern Miss	1-0	1-0
tetson	1-0	1-C
ennessee ennesseecChattanooga	7-14	7-14
ennessee-Martin	2-0	5-2
ennessee Stateennessee Tech	2-0	3-4
exas A&M	5-6	5-e
JCLA JC Santa Barbara	3-0	3-C
JNC Asheville/anderbilt	13-5	13-5
/irginia/irginia Tech	2-0	2-0
VagnerVashington	1-0	1-0
Washington State	2-0	2-C
Western Kentucky William & Mary	0-2	0-3
Willam & Mary Winthrop Wisconsin	1-0	1-0
Wright State	1-0	1-0
Nofford	0-2	0-3
Yale Total	1-0	1-0



# 0

@triple\_og



@Triple\_Ogg



# **OGECHI ANYAGALIGBO**

#21 • FORWARD • RS-SR • 6-1

MIAMI, FLA./MIAMI COUNTRY DAY/STONY BROOK

#### **GENERAL**

Great athlete that is a physical player on both ends of the court ... Can finish around the basket and has strong rebounding skills ... Came to Kentucky after winning America East Conference Rookie of the Year honors at Stony Brook in 2016 ... Sat out the 2016-17 season due to NCAA transfer rules ... Graduated in May 2019.

- SEC Academic Honor Roll (2017, 2019)
- America East Conference Rookie of the Year (2016 at Stony Brook)

#### 2019-20 (REDSHIRT SENIOR)

Collected 10 points on 5-of-7 shooting at Middle Tennessee, adding seven rebounds... Made her second career start at UK, scoring 10 points and grabbing eight boards against Austin Peay ... Missed the Auburn and Missouri game due to being in concussion protocol.

#### 2018-19 (REDSHIRT JUNIOR)

Played in 28 games with one start in her first career action for Kentucky after missing the past two seasons due to injury and NCAA transfer rules ... Averaged 2.5 points and 3.0 rebounds per game ... Had three or more rebounds in 14 games and scored five or more points in six games ... Played big minutes down the stretch at Tennessee, recorded a season-high 13 points on 6-of-7 shooting, added three rebounds and a steal ... Provided a solid 25 minutes at LSU, led UK with six rebounds, posted five points and an assist ... Played 22 minutes vs. USF in the first game of the Paradise Jam, scoring six points on 3-of-3 shooting with three rebounds but got injured late in the game and did not play in the next four games ... Posted a career-high 10 rebounds against Murray State.

#### 2017-18 (JUNIOR)

Played six minutes going 2-for-2 from the field with one rebound in the team's lone exhibition game vs. Southern Indiana before sustaining a season-ending knee injury.

CA	REER HIGHS
POINTS:	23 vs. LIU, 12/21/15
FGM:	10 vs. LIU, 12/21/15
FGA:	16 vs. LIU, 12/21/15
FTM:	4(2x) LAST VS. WINTHROP, 12/11/19
FTA:	6(2x) LAST VS. WINTHROP, 12/11/19
3FGM:	-
3FGA:	-
O-REBOUNDS:	5(3x) last vs. Murray St., 12/21/18
D-REBOUNDS:	16 vs. Wagner, 12/18/15
TOTAL REBOUNDS:	19 vs. Wagner, 12/18/15
Assists:	3 vs. UMBC, 01/13/16
Вьоскя:	4 vs. New Hampshire, 01/16/16
STEALS:	3(2x) last vs. Alabama St., 11/07/18
MINUTES:	39 vs. St. Bonaventure, 12/01/15

	SEASON HIGHS
POINTS:	10(2x) last vs. Austin Peay, 12/01/19
FGM:	5(2x) last vs. Austin Peay, 12/01/19
FGA:	9 vs. Austin Peay, 12/01/19
FTM:	4 vs. Winthrop, 12/11/19
FTA:	6 vs. Winthrop, 12/11/19
3FGM:	<u>-</u>
3FGA:	<u>-</u>
O-REBOUNDS:	3(3x) last vs. Alabama, 2/6/20
D-REBOUNDS:	7 vs. Austin Peay, 12/01/19
TOTAL REBOUNDS:	8 vs. Austin Peay, 12/01/19
ASSISTS:	1(6x) last at Arkansas, 2/9/20
Вьоскя:	2 at Alabama, 1/9/20
STEALS:	2(6x) last vs. Alabama, 2/6/20
MINUTES:	24 AT FLORIDA, 1/12/20

	CAREER STATS															
Year	GP-GS	MIN	FG-FGA	PCT	3FG-FGA	PCT	FT-FTA	PCT	OFF-DEF	TOT-AVG	PF-FO	Α	то	BLK	ST	PTS-AVG
*2015-1	6 32-31	916-28.6	135-243	.556	0-0	.000	54-89	.607	75-214	289-9.0	81-2	23	81	41	26	324-10.1
2016-17							DN	IP - Trans	fer							
2017-18							D	NP - Inju	ry							
2018-19	28-1	365-13.0	32-86	.372	0-0	.000	6-18	.333	33-50	83-3.0	45-0	9	23	7	11	70-2.5
2019-20	20-3	278-13.9	28-64	.438	0-0	.000	9-23	.391	23-45	68-3.4	31-0	6	18	6	15	65-3.3
TOTAL	80-35	1559-19.5	195-393	.496	0-0	.000	69-130	.531	131-309	440-5.5	157-2	38	122	54	52	459-5.7
* at Sto	ny Brook															

#### 2016-17 (SOPHOMORE)

Practiced with the team, but had to sit out from game action due to NCAA transfer rules.

#### **AT STONY BROOK**

Was the 2015-16 America East Conference Rookie of the Year after averaging 10.1 points and 9.0 rebounds per game ... Played in all 32 games during her freshman season at Stony Brook, finishing first on the team in rebounds and blocks, and second on the team in scoring and steals ... Led the AEC in rebounds and was named the AEC Rookie of the Week nine times during the season, just one honor short of the conference record ... Averaged 9.0 rebounds per game, 1.3 blocks per game and hit .556 from the field – all which ranked top 10 in Stony Brook's single-season rankings ... Finished the season by scoring in double figures 16 times, including nine double-doubles ... Best performances came against LIU Brooklyn, where she scored a careerhigh 23 points, before an impressive 19-rebound performance against Wagner, which was the best rebounding performance by a Stony Brook player since 2005-06.

#### **HIGH SCHOOL**

During her time at Miami Country Day High School, she was an all-state honoree and three-year captain ... She won two state championships and nearly averaged a double-double with 11.0 points and 9.6 rebounds ... Was named the DICK's Sporting Goods High School Nationals Most Valuable Player her senior season after leading the Spartans to the state title ... Helped Miami Country Day to a 29-4 record and runner-up finish in the state tournament her freshman season ... Was a two-sport athlete, lettering two years in volleyball ... Played AAU ball on the Nike EYBL Circuit for the Miami Suns Team Fowles under head coach Erika Haney.

#### **PERSONAL**

Place of Birth: Miami, Fla. ... Parent(s): Eucharia and Chris Anyagaligbo ... Siblings: Four sisters (Uchenna, Oluchi, Nikiru, Onyekachi) ... Major: Biology with a minor in Psychology ... Shooting Hand: Left.

		EXTRA S	TATS		
	19-20	Career		19-20	Career
Scored 10+ Points	2	19	2+ Steals	6	14
Scored 15+ Points	-	4	Led UK in Scoring	-	-
Scored 20+ Points	-	1	Led UK in Rebounds	3	6
Made 3+ 3FG	-	-	Led UK in Assists	-	-
Double-figure Rebs.	-	13	Led UK in Steals	2	3
Double-doubles	-	9	Led UK in Blocks	2	4
3+ Assists	-	-			

#### **GAME-BY-GAME STATS**

Opponent	Min	FG-A	3PT-A	FT-A	O-D-T	PF	Α	TO	BS	ST	PTS
Iona	33	4-5	0-0	1-2	1-6-7	2	1	3	2	0	9
at Hofstra	24	4-7	0-0	4-6	2-7-9	5	0	3	2	0	12
at Saint Peter's	25	4-9	0-0	1-2	1-8-9	3	0	1	0	2	9
at Columbia	27	5-7	0-0	1-2	3-7-10	2	2	1	1	0	11
Ole Miss	25	2-2	0-0	0-4	1-4-5	2	1	3	0	1	4
St. Bonaventure	39	4-6	0-0	1-2	5-10-15	4	2	4	0	2	9
at Cornell	34	6-8	0-0	0-2	3-7-10	3	0	4	1	0	12
at Syracuse	33	7-15	0-0	3-6	1-8-9	1	0	1	3	1	17
at Yale	31	6-10	0-0	2-3	4-4-8	3	0	2	1	2	14
Morgan St.	26	3-6	0-0	2-4	0-9-9	3	0	5	1	0	8
at Wagner	37	3-8	0-0	2-4	3-16-19	2	0	6	1	1	8
LIU Brooklyn	33	10-16	0-0	3-5	4-8-12	3	2	1	1	0	23
Harvard	31	5-8	0-0	1-3	5-9-14	3	1	3	1	1	11
Binghamton	34	7-9	0-0	1-1	4-10-14	1	1	3	1	1	15
at UMass Lowell	24	2-5	0-0	4-4	0-5-5	2	2	3	0	1	8
at UMBC	29	2-5	0-0	1-2	3-5-8	1	0	4	2	0	5
New Hampshire	28	5-10	0-0	3-3	2-9-11	3	1	2	2	3	13
Hartford	23	7-9	0-0	2-2	2-6-8	1	0	3	1	0	16
at Albany (NY)	23	-8	0-0	0-0	1-2-3	4	0	1	1	0	14
at Maine	30	2-4	0-0	1-2	0-8-8	2	0	3	0	2	5
Vermont	30	4-8	0-0	0-2	3-8-11	3	3	2	1	0	8
at Binghamton	19	2-2	0-0	0-2	1-4-5	1	0	3	0	1	4
UMASS Lowell	25	4-8	0-0	0-0	4-3-7	2	1	1	1	0	8
at Hartford	28	3-9	0-0	3-5	3-7-10	3	0	2	3	2	9
UMBC	18	2-4	0-0	3-3	3-3-6	5	3	2	1	0	7
at New Hampshire	31	4-8	0-0	3-3	2-4-6	3	1	6	4	1	11
Albany (NY)	29	4-7	0-0	3-3	2-5-7	2	0	2	2	1	11
Maine	26	1-5	0-0	0-0	3-5-8	1	0	1	3	0	2
at Vermont	30	4-13	0-0	2-4	4-7-11	1	0	2	1	2	10
Hartford	31	3-6	0-0	4-4	1-9-10	2	1	2	3	0	10
Maine	36	5-8	0-0	2-2	3-8-11	3	0	1	3	1	12
Youngstown St.	24	4-8	0-0	1-2	1-3-4	4	1	1	0	1	9

(RS-Junior - 2018	10)										
Opponent	Min	FG-A	3PT-A	FT-A	O-D-T	PF	Α	то	BS	ST	PTS
Alabama State	16	1-6	0-0	0-0	3-1-4	3	0	1	0	3	2
Southern	12	3-4	0-0	0-1	1-2-3	0	1	0	0	0	6
Virginia	15	1-4	0-0	0-0	3-5-8	1	0	1	0	1	2
Hight Point	19	0-1	0-0	0-0	0-1-1	3	2	1	0	0	0
vs. USF	22	3-3	0-0	0-2	2-1-3	3	0	2	0	0	6
vs. UCLA	DNP										
vs. UNC	2	0-0	0-0	0-0	0-0-0	1	0	0	0	0	0
Morehead St.	DNP										
Rhode Island	DNP										
at Louisville	3	0-2	0-0	0-0	0-0-0	0	0	0	0	0	0
MTSU	4	0-0	0-0	0-0	0-0-0	1	0	0	0	0	0
W. Carolina	18	3-4	0-0	0-0	1-3-4	1	2	0	0	1	6
Murray St.	19	1-4	0-0	0-2	5-5-10	3	0	0	0	0	2

W. Carolina 18 3-4 0-0 0-0 1-3-4 1 2 0 0 1 6

Murray St. 19 1-4 0-0 0-2 55-10 3 0 0 0 0 0

Sacred Heart 10 0-4 0-0 0-0 3-5-8 1 0 1 2 0 0

Vanderbilt 11 3-4 0-0 0-0 1-1-2 2 0 2 1 1 6

at Miss. St. 21 1-4 0-0 0-2 2 2-1-3 2 1 2 1 1 6

at Tennessee 24 6-7 0-0 1-3 0-3-3 4 0 0 0 0 1 12

Ole Miss 7 1-3 0-0 0-0 1-0 1 0 0 1 1 0 0 1 1

Ole Miss 7 1-3 0-0 0-0 1-0 1 0 0 1 1 0 0 1

at LSU 25 2-4 0-0 1-2 1-5-6 2 1 5 0 0 5

St. Carolina 16 1-2 0-0 0-2 1-5-6 3 0 0 1 0 0

Florida DNP

at Alabama 6 0-0 0-0 0-0 0-0 0 0 0 0 0 0

Artanasa 6 0-3 0-0 0-0 1-1-2 0 0 0 0 0 0

Artanasa 6 0-3 0-0 0-0 1-1-2 0 0 0 0 0 0

Artanasa 6 0-3 0-0 0-0 0-0 0-0 0 0 0 0

Artanasa 6 0-3 0-0 0-0 0-1 1-2 0 0 0 0 0 0

Artanasa 6 0-3 0-0 0-0 0-0 0-0 0 0 0 0 0

Artanasa 6 0-3 0-0 0-0 0-0 1-1 0 0 0 0 0

Artanasa 6 0-3 0-0 0-0 0-1 1-2 0 0 0 0 0 0

	0.0	0.0	0.0	0.0.0	0		0		0	0
6	0-3	0-0	0-0	1-1-2	0	0	0	0	0	0
19	0-1	0-0	2-2	1-0-1	4	0	0	0	0	2
12	1-4	0-0	0-0	1-3-4	2	1	1	0	2	2
12	1-3	0-0	0-0	1-1-2	3	0	0	0	0	2
16	2-7	0-0	0-0	1-1-2	2	0	1	0	1	4
11	0-0	0-0	0-0	1-2-3	1	0	1	0	0	0
10	1-3	0-0	0-2	0-1-1	0	0	1	0	0	2
9	0-2	0-0	0-0	0-2-2	1	0	0	0	0	0
	6 19 12 12 16 11 10	6 0-3 19 0-1 12 1-4 12 1-3 16 2-7 11 0-0 10 1-3	6 0-3 0-0 19 0-1 0-0 12 1-4 0-0 12 1-3 0-0 16 2-7 0-0 11 0-0 0-0 10 1-3 0-0	6 0-3 0-0 0-0 19 0-1 0-0 2-2 12 1-4 0-0 0-0 12 1-3 0-0 0-0 16 2-7 0-0 0-0 11 0-0 0-0 0-0 10 1-3 0-0 0-2	6         0-3         0-0         0-0         1-1-2           19         0-1         0-0         2-2         1-0-1           12         1-4         0-0         0-0         1-3-4           12         1-3         0-0         0-0         1-1-2           16         2-7         0-0         0-0         1-1-2           11         0-0         0-0         0-0         1-2-3           10         1-3         0-0         0-0         0-1-1	6         0-3         0-0         0-0         1-1-2         0           19         0-1         0-0         2-2         1-0-1         4           12         1-4         0-0         0-0         1-3-4         2           12         1-3         0-0         0-0         1-1-2         3           16         2-7         0-0         0-0         1-1-2         2           11         0-0         0-0         0-0         1-2-3         1           10         1-3         0-0         0-2         0-1-1         0	6         0-3         0-0         0-0         1-1-2         0         0           19         0-1         0-0         2-2         1-0-1         4         0           12         1-4         0-0         0-0         1-3-3         2         1-3-3         2           12         1-3         0-0         0-0         1-1-2         3         0           16         2-7         0-0         0-0         1-1-2         2         0           11         0-0         0-0         0-1-2-3         1         0           10         1-3         0-0         0-2         0-1-1         0	6         0-3         0-0         0-0         1-1-2         0         0         0           19         0-1         0-0         2-2         1-0-1         4         0         0           12         1-4         0-0         0-0         1-3-4         2         1           12         1-3         0-0         0-0         1-1-2         3         0         0           15         2-7         0-0         0-0         1-1-2         2         0         1           11         0-0         0-0         0-0         1-2-3         1         0         1           10         1-3         0-0         0-2         0-1-1         0         0         1	6         0-3         0-0         0-0         1-1-2         0         0         0         0           19         0-1         0-0         2-2         1-0-1         4         0         0         0           12         1-4         0-0         0-0         1-3-4         2         1         1         1         0           12         1-3         0-0         0-0         1-1-2         3         0         0         0           12         1-3         0-0         0-0         1-1-2         2         0         1         0           15         0-0         0-0         1-1-2         2         0         1         0         0         0           11         0-0         0-0         0-1-2-3         1         0         1         0         1         0         1         0         1         0         1         0	6         0-3         0-0         0-0         1-1-2         0         0         0         0         0           19         0-1         0-0         2-2         1-0-1         4         0         0         0         0         0         0         1           12         1-4         0-0         0-0         1-3-4         2         1         1         0         0         0           12         1-3         0-0         0-0         1-1-2         3         0         0         0         0           16         2-7         0-0         0-0         1-1-2         2         0         1         0         1           11         0-0         0-0         0-1-2-3         1         0         1         0         0           10         1-3         0-0         0-2         0-1-1         0         0         0         0

(RS-Senior - 2019-	20)										
Opponent	Min	FG-A	3PT-A	FT-A	O-D-T	PF	Α	TO	BS	ST	PTS
Mount St. Mary's	6	0-3	0-0	1-2	0-2-2	2	0	0	0	0	1
at MTSU	22	5-7	0-0	0-0	3-4-7	2	1	2	0	0	10
Stetson	8	1-3	0-0	0-0	0-3-3	0	0	1	0	0	2
at Virginia	5	0-1	0-0	0-0	0-0-0	1	0	1	0	2	0
Morehead St.	9	1-1	0-0	0-0	0-1-1	2	0	0	0	0	2

at Virginia	5	0-1	0-0	0-0	0-0-0	1	U	1	U	2	U
Morehead St.	9	1-1	0-0	0-0	0-1-1	2	0	0	0	0	2
Grambling St.	9	2-2	0-0	1-4	2-1-3	0	1	1	0	0	5
Austin Peay	22	5-9	0-0	0-0	1-7-8	1	1	4	1	1	10
Charlotte	12	1-3	0-0	0-0	1-3-4	0	0	0	1	0	2
Samford	18	3-4	0-0	0-5	2-3-5	2	0	0	1	2	6
Winthrop	15	0-0	0-0	4-6	1-3-4	4	0	0	0	0	4
Louisville	7	0-0	0-0	0-0	1-0-1	0	0	1	0	2	0
at Cal	12	1-3	0-0	1-2	1-1-2	0	1	0	0	2	3
at S. Carolina	DNP										
Tennessee	21	3-8	0-0	0-0	3-2-5	3	0	2	0	0	6
at Alabama	17	0-2	0-0	0-0	0-4-4	4	0	2	2	1	0
at Florida	24	0-3	0-0	1-2	2-2-4	3	0	1	0	2	1
Texas A&M	10	0-3	0-0	0-0	0-2-2	3	1	1	1	0	0
at LSU	11	0-1	0-0	0-0	1-1-2	1	0	0	0	1	0
Auburn	DNP										
at Missouri	DNP										
Florida	19	2-2	0-0	0-0	0-1-1	1	0	2	0	0	4
Alabama	16	3-7	0-0	1-2	3-3-6	1	0	0	0	2	7

Miss. State
at Ole Miss
S. Carolina
Georgia
at Vandy





## @shesprettytall



## @NaeNaeBaller44



## **NAE NAE COLE**

#44 • CENTER • RS-SR • 6-3

**GAINESVILLE, VA./PAUL VI HS/NC STATE** 

#### **GENERAL**

Transferred after three years at NC State in May 2018 and spent the summer impressing the coaching staff with her work ethic ... Strong, physical post player that will help give the Wildcats depth in practice as she sits out the 2018-19 year due to NCAA transfer rules ... Graduated in May.

SEC Academic Honor Roll (2019)

#### 2019-20 (REDSHIRT SENIOR)

Scored four points at Virginia on 4-of-4 from the line... Played 22 minutes off the bench against Texas A&M, scored four points, added two rebounds, a steal and a block.

#### 2018-19 (REDSHIRT JUNIOR)

Practiced with the team but did not play due to NCAA transfer rules.

#### AT NC STATE

Played in 61 career games for the Wolfpack from 2015 to 2018 averaging 7.0 minutes per game during her career ... As a freshman, she played in 18 games averaging 1.8 points and 1.5 rebounds per game ... Had her best year in 2016-17, playing in 24 games and averaging 2.8 points and 1.3 rebounds per game while hitting 63 percent from the field ... Her final year at NC State, she played in 19 games averaging 3.9 minutes.

#### **HIGH SCHOOL**

Had a tremendous career at Paul VI Catholic High School, helping the Panthers win their ninth straight state championship title her senior season ... Was tabbed first-team All-Western Catholic Athletic Conference and a McDonald's All-American nominee as a senior ... ESPN HoopGurlz ranked her as the No. 100 overall prospect in the 2015 class as a four-star recruit and the 16th-best post player in the class ... Was second on her team in scoring as a senior averaging over 11 points per game ... Was ranked 33rd in the 2015 class by Blue Star Report.

**PERSONAL** 

	CAREER HIGHS
POINTS:	9 vs. UAB, 11/27/15
FGM:	4(4x) last vs. Virginia Tech, 02/12/17
FGA:	11 vs. UAB, 11/27/15
FTM:	4 AT VIRGINIA, 11/16/19
FTA:	4(2x) last at Virginia, 11/16/19
3FGM:	<u>-</u>
3FGA:	1 vs. EKU, 12/20/15
O-REBOUNDS:	3 vs. High Point, 11/15/15
D-REBOUNDS:	3(4x) last vs. South Alabama, 12/19/16
TOTAL REBOUNDS:	5 vs. High Point, 11/15/15
ASSISTS:	1(4x) last vs. North Carolina, 02/11/18
BLOCKS:	3 vs. North Florida, 12/04/16
STEALS:	1(4x) LAST VS. AUBURN, 1/27/20
MINUTES:	22 vs. Texas A&M, 1/16/20

	SEASON HIGHS
POINTS:	7 vs. Austin Peay, 12/01/19
FGM:	3 vs. Austin Peay, 12/01/19
FGA:	4(2x) last vs. Austin Peay, 12/01/19
FTM:	4 AT VIRGINIA, 11/16/19
FTA:	4 AT VIRGINIA, 11/16/19
3FGM:	<u> </u>
3FGA:	<u> </u>
O-REBOUNDS:	1(4x) LAST VS. MISSOURI, 1/30/20
D-REBOUNDS:	2 vs. Texas A&M, 1/16/20
TOTAL REBOUNDS:	2(2x) LAST VS. MISSOURI, 1/30/20
ASSISTS:	<u>-</u>
Вьоскя:	1(2x) last at LSU, 1/19/20
STEALS:	1(3x) LAST VS. AUBURN, 1/27/20
MINUTES:	22 vs. Texas A&M, 1/16/20

	CAREER STATS															
Year	GP-GS	MIN	FG-FGA	PCT	3FG-FGA	PCT	FT-FTA	PCT	OFF-DEF	TOT-AVG	PF-FO	Α	то	BLK	ST	PTS-AVG
*2015-1	6 18-0	134-7.4	14-36	.389	0-1	.000	4-14	.286	11-16	27-1.5	15-0	1	14	1	3	32-1.8
*2016-1	7 24-0	222-9.3	29-46	.630	0-0	.000	10-23	.435	11-19	30-1.3	21-1	1	18	9	2	68-2.8
*2017-1	8 19-0	74-3.9	4-11	.364	0-0	.000	1-6	.167	5-5	10-0.5	6-0	2	9	1	1	9-0.5
2018-19	)						DN	NP - Trans	fer							
2019-20	11-0	94-8.5	7-16	.438	0-0	.000	6-8	.750	4-6	10-0.9	17-0	0	8	2	3	20-1.8
Total	72-0	524-7.3	54-109	.495	0-1	.000	21-51	.412	31-46	77-1.1	59-1	4	49	13	9	129-1.8
* at NC	State															

Place of Birth: Chicago, Ill. ... Parent(s): John Cole, Jr. and Demetrice Cole ... Siblings: One sister, Demariyah Cole ... Major: Social Work ... Shooting Hand: Right.

		EXT	RA STATS			
	19-20	Career		19-20	Career	
Scored 10+ Points	-	-	2+ Steals	-	-	
Scored 15+ Points	-	-	Led UK in Scoring	-	-	
Scored 20+ Points	-	-	Led UK in Rebounds	-	-	
Made 3+ 3FG	-	-	Led UK in Assists	-	-	
Double-figure Rebs	-	-	Led UK in Steals	-	-	
Double-doubles	-	-	Led UK in Blocks	1	1	
3+ Assists	_	-				

GAMI	E-	BY	<b>/-G</b>	A	MI	Ē	5	T	A	T	5
(Freshman - 2015 Opponent Villanova	-16) Min DNP	FG-A	3PT-A	FT-A	O-D-	Г РЕ	Α	то	BS	ST	PTS
High Point Radford	12 15	2-3 2-4	0-0	0-2	3-2-5 2-0-2	1	0	1	0	0	4
at Liberty Davidson	13 7 7	0-0 0-0	0-0 0-0 0-0	0-0	1-1-2 0-1-1 0-2-2	. 3	0	0 3 1	0	0 1 0	0
vs. Seton Hall vs. UAB at Nebraska	17 13	0-2 4-11 1-5	0-0	0-0 1-3 1-3	1-2-3	2	0	1 0	0	0	9
Charlotte Elon Western Carolina	4 5 7	0-0 0-2 4-4	0-0 0-0 0-0	0-0 0-0 0-0	0-0-0 0-1-1 3-1-4	. 1	0	0 1	0	0	0
vs. EKU at Florida	9 DNP	1-2	0-1	1-2	0-3-3	1	0	2	0	0	3
at Miami Wake Forest	7	0-1	0-0	0-0 1-2	0-0-0	1	0	0	0	0	1
Georgia Tech at Pittsburgh at Duke	DNP DNP	0-0	0-0	0-0	0-0-0	0	0	0	0	0	0
Louisville at Virginia Tech	DNP 2	0-0	0-0	0-0	0-0-0	0	0	0	0	0	0
Virginia North Carolina at Notre Dame	DNP 1	0-0 0-2	0-0	0-0 0-2	0-1-1		0	0	0	0	0
at Wake Forest	DNP 1	0-0	0-0	0-0	0-0-0		0	0	0	0	0
Syracuse at North Carolina Florida State	DNP DNP DNP										
at Clemson vs. Boston College	DNP DNP										_
vs. Syracuse	DNP										_
(Sophomore - 201 Opponent Wofford	Min 13	<b>FG-A</b> 2-2	<b>3PT-A</b> 0-0	FT-A 2-4	0-D-1 1-3-4		<b>A</b>	<b>TO</b>	<b>BS</b>	<b>ST</b>	<u>PTS</u>
Hampton College of Char. MDES	8 11 4	2-2 2-3 0-0	0-0 0-0 0-0	0-0 1-2 0-0	1-3-4 1-1-2 0-0-0	. 0	0	3 0	2	0 1 0	4 5 0
vs. K-STATE	9	0-0 0-0 0-1	0-0	1-2 0-0	0-0-0	1	0	1 0	0	0	1 0
Indiana	20 7	4-4 1-1	0-0	0-0	2-1-3 0-1-1	5	0	2	0	0	8
North Florida UNCW N.C. Central	16 13 15	2-3 1-1 3-7	0-0 0-0 0-0	0-0 1-2 1-2	1-1-2 0-1-1 0-0-0	. 1	0	1 1 0	3 0 0	0	4 3 7
at Tulane at South Alabama	12 9	2-7 1-2	0-0 0-0	0-0 1-2	1-0-1 0-3-3	. 2	0	0	0	0	3
Notre Dame Miami at Wake Forest	17 7 2	2-2 0-0 0-0	0-0 0-0 0-0	0-0 0-2 0-0	0-0-0 0-1-1 0-0-0	. 0	0	1 0 0	0	0	4 0 0
at Syracuse Duke	DNP	0-0	0-0	0-0	0-0-0	, 1		-	-	-	
Clemson Pittsburgh	DNP 4	1-2	0-0	0-1	0-0-0	0	0	2	0	0	2
at North Carolina at Louisville at Georgia Tech	DNP DNP DNP										_
at Georgia Tech Virginia Tech at Boston College	16 4	4-5 1-2	0-0 0-0	0-2 0-0	2-0-2 1-1-2	. 0	0	0	0	0	2
Wake Forest North Carolina at Virginia	1 12 5	0-0 1-1 0-1	0-0 0-0 0-0	0-0 1-2 0-0	0-0-0 0-2-2 1-0-1	. 2	0	0 1 0	0	0	0 3 0
vs. Louisville vs. Auburn	DNP 2	0-0	0-0	2-2	0-1-1	. 0	0	0	0	0	
vs. Texas (Junior - 2017-18)	7	0-0	0-0	0-0	0-0-0	0	0	1	0	0	0
Opponent Jacksonville	Min 5	<b>FG-A</b> 0-0	<b>3PT-A</b> 0-0	<b>FT-A</b> 0-0	<b>O-D-</b> 1	0	<b>A</b>	<b>TO</b>	<b>BS</b>	0	<b>PTS</b> 0
Davidson UNC Asheville South Alabama	9 11 8	0-0 0-1 1-4	0-0 0-0 0-0	0-2 0-0 0-0	0-0-0 0-0-0 1-1-2	) 1	0	1 1 0	0	0	0 0 2
at Old Dominion vs. Alabama	3	0-0	0-0	1-2 0-0	1-0-1	. 0	0	0	0	1	1 0
vs .SD State at Rutgers Tulane	DNP DNP	0-0	0-0	0-0	0-1-1	0	0	0	1	0	0
Georgetown ETSU	1 2	0-0 0-2	0-0	0-0	0-0-0	0	0	0	0	0	0
Elon at Vanderbilt	DNP DNP										
at Virginia Tech Louisville Virginia	DNP										_
at Duke Georgia Tech	2	0-0 0-0	0-0 0-0	0-0 0-0	0-1-1 0-0-0		0	0	0	0	0
Syracuse at North Carolina at Wake Forest	DNP DNP DNP										=
at Clemson Florida State	5 DNP	0-0	0-0	0-0	0-0-0		0	3	0	0	0
Boston College at Miami North Carolina	DNP 3	0-0	0-0	0-0	0-0-0		1	0	0	0	0
Wake Forest at Pitt	DNP										
at Notre Dame vs. North Carolina vs. Duke	2 1 DNP	0-0 0-0	0-0 0-0	0-0 0-0	0-0-0	0	0	0	0	0	0
vs. Louisville Elon	DNP 4	1-2	0-0	0-0	1-0-1	. 2	0	1	0	0	
Maryland vs. Miss. State	4	0-0 2-2	0-0 0-0	0-0 0-0	0-0-0 1-0-1	. 0	0	0	0	0	0 4
(RS-Senior - 2019- Opponent	-20) Min	FG-A	3PT-A	FT-A	O-D-1	Г РЕ	Α	то	BS	ST	PTS
Mount St. Mary's at MTSU	7 DNP	1-1	0-0	0-0	1-0-1	. 3	0	2	0	0	2
Stetson at Virginia Morehead St.	6 11 9	0-1 0-1 0-4	0-0 0-0 0-0	0-0 4-4 1-2	0-0-0 1-0-1 0-1-1	. 3	0	1 1 1	0	0	0 4 1
Grambling St. Austin Peay	DNP 7	3-4	0-0	1-2	0-1-1	. 3	0	1	0	0	7
Charlotte Samford Winthrop	8 DNP DNP	1-1	0-0	0-0	1-0-1	. 0	0	0	0	1	2
Louisville at Cal	DNP DNP										$\equiv$
at S. Carolina Tennessee at Alabama	DNP DNP DNP										_
at Florida Texas A&M	DNP 22	2-3	0-0	0-0	0-2-2	. 2	0	2	1	1	4
at LSU Auburn	3	0-0	0-0 0-0	0-0	0-1-1	0	0	0	1	0	0
at Missouri Florida Alabama	13 1 DNP	0-1 0-0	0-0 0-0	0-0 0-0	1-1-2 0-0-0		0	0	0	0	0
at Arkansas Miss, State	DNP										=
at Ole Miss S. Carolina Georgia											
at Vandy											_





@bigdawg\_dree



@lhoopDrea44



## **DRE'UNA EDWARDS**

#44 • FORWARD • SOPH • 6-2 LAS VEGAS, NEV./LIBERTY HS/UTAH

#### **GENERAL**

The 2019 Pac-12 Freshman of the Year after an incredible rookie season at Utah ... Transferred to Kentucky in the spring of 2019 and will sit out the 2019-20 season due to NCAA transfer rules ... Sustained a torn ACL at the end of the 2019 season and is currently recovering from injury ... When healthy, is a difference marker all over the floor for the Wildcats ... Loves to be physical on the inside and can also run the floor and be dynamic on the fast break.

#### 2019-20 (SOPHOMORE)

Will practice with the team but miss the 2019-20 season due to NCAA transfer rules.

#### **AT UTAH**

Outstanding freshman season at Utah starting in 26 games and averaging 11.6 points and 6.7 rebounds per game en route to Pac-12 Freshman of the Year honors ... Scored 20 or more points three times for the Utes, including 18 double-digit scoring games ... Top performance on the year came against UCLA, scoring a career-high tying 21 points while shooting 50 percent from the field and a perfect 9-of-9 from the free-throw line ... Also had 21 points against Arizona and recorded a career-high 15 rebounds twice on the year ... Shot 54 percent from the field and 76.3 percent from the free-throw line ... Ranked as one of the best freshman in the nation in 2018-19 as evident by her earning six Pac-12 Freshman of the Week honors ... Strong field-goal percentage would have ranked second nationally among freshmen had she not missed the team's final four games due to injury ... Shot 50 percent or better from the field in 17 games and had five or more rebounds in 20 games ... Added 40 steals, 36 assists and 29 blocks.

#### HIGH SCHOOL

Was a two-time Southwest League Player of the Year for Liberty High School in Las Vegas averaging 18.4 points, 10.3 rebounds, 3.9 steals and 1.7 blocks per game as a senior ... Averaged 16.8 points and 14.0 rebounds per game as a junior ... Led her team to four straight regional championships and a state championship game appearance in 2018 ... Named Las Vegas Review-Journal First-Team All-State in 2018 and was a two-time USA Today All-USA Nevada Girls Basketball First-Team selection ... As a senior, she was tabbed to the Naismith Trophy Girls High

	CAREER HIGHS
POINTS:	21 vs. Arizona, 02/15/19
FGM:	9 AT WASHINGTON ST., 12/08/18
FGA:	17 AT ARIZONA, 02/15/19
FTM:	9 vs. UCLA, 02/10/19
FTA:	9 vs. UCLA, 02/10/19
3FGM:	<u>-</u> _
3FGA:	1 AT OREGON, 02/01/19
O-REBOUNDS:	8 vs. BYU, 12/08/18
D-REBOUNDS:	11 vs. Arizona, 01/06/19
TOTAL REBOUNDS:	15 vs. BYU, 12/08/19
ASSISTS:	4 vs. Cal, 01/25/19
BLOCKS:	3 vs. Hawaii, 12/21/18
STEALS:	4 vs. Seattle, 11/26/18
MINUTES:	35 vs. BYU, 12/08/18

SEASON HIGHS	
POINTS:	
FGM:	
FGA:	
FTM:	
FTA:	
3FGM:	
3FGA:	
O-REBOUNDS:	
D-REBOUNDS:	
TOTAL REBOUNDS:	
ASSISTS:	
BLOCKS:	
STEALS:	
MINUTES:	

	CAREER STATS															
Year	GP-GS	MIN	FG-FGA	PCT	3FG-FGA	PCT	FT-FTA	PCT	OFF-DEF	TOT-AVG	PF-FO	Α	то	BLK	ST	PTS-AVG
*2018-	19 26-26	597-23.0	128-237	.540	0-1	.000	45-59	.763	66-109	175-6.7	63-1	36	58	29	40	301-11.6
2019-2	0						10	NP-Trans	fer							
Total	26-26	597-23.0	128-237	.540	0-1	.000	45-59	.763	66-109	175-6.7	63-1	36	58	29	40	301-11.6
* at Ut	ah															

School Player of the Year watch list.

#### **PERSONAL**

Place of Birth: Compton, Calif. ... Parent(s): Shonnise Harston and Andre Edwards ... Siblings: Has nine brothers and sisters ... Major: Pre-Social Work ... Shooting Hand: Right.

## **GAME-BY-GAME STATS**

(Freshman - 2018-	19)										
Opponent	Min	FG-A	3PT-A	FT-A	O-D-T	PF	Α	то	BS	ST	PTS
at Nevada	24	6-16	0-0	4-5	6-9-15	3	1	2	1	0	16
Alabama	32	4-9	0-0	2-2	3-7-10	2	2	3	3	3	10
Long Beach St.	24	6-8	0-0	1-2	1-5-6	2	1	1	1	1	13
Idaho St.	18	2-6	0-0	2-2	0-1-1	2	0	2	1	3	6
at E. Washington	27	8-11	0-0	3-4	2-7-9	1	2	6	2	3	19
Seattle U	20	5-11	0-0	2-2	3-2-5	0	1	1	1	4	12
Utah Valley	18	2-8	0-0	3-4	4-2-6	4	2	2	3	3	7
BYU	35	6-11	0-0	0-2	8-7-15	1	1	2	1	3	12
Weber St.	24	9-13	0-0	1-2	6-6-12	3	1	2	1	2	19
Florida	32	6-10	0-0	0-0	5-3-8	1	2	3	2	2	12
Hawaii	24	4-9	0-0	2-2	2-3-5	3	0	3	3	0	10
at Colorado	20	7-14	0-0	0-0	4-2-6	4	2	1	1	1	14
Arizona St.	26	5-6	0-0	0-0	0-2-2	4	3	4	0	0	10
Arizona	21	4-7	0-0	3-4	1-11-12	4	1	0	0	0	11
at Washington St.	29	9-15	0-0	2-4	1-5-6	4	2	3	1	2	20
at Washington	31	7-9	0-0	0-0	2-8-10	2	4	3	2	2	14
Colorado	13	1-3	0-0	0-0	1-2-3	1	1	1	1	0	2
California	28	6-9	0-0	3-4	2-0-2	2	4	0	0	2	15
Stanford	23	1-5	0-0	2-2	2-3-5	1	1	2	1	2	4
at Oregon	16	4-6	0-1	1-2	0-1-1	5	1	2	0	1	9
at Oregon St.	12	2-4	0-0	0-0	2-4-6	4	1	4	2	0	4
Southern California	25	5-9	0-0	0-0	0-7-7	2	2	3	1	1	10
UCLA	28	6-12	0-0	9-9	4-2-6	3	1	1	0	1	21
at Arizona	24	8-17	0-0	5-7	5-5-10	1	0	1	1	2	21
at Arizona State	16	4-7	0-0	0-0	1-5-6	4	0	4	0	1	8
Washington	7	1-2	0-0	0-0	1-0-1	0	0	2	0	1	2

Opponent	Min	FG-A	3PT-A	FT-A	O-D-T	PF	Α	TO	BS	ST	PTS
Mount St. Mary's	DNP										
at MTSU	DNP										
Stetson	DNP										
at Virginia	DNP										
Morehead St.	DNP										
Grambling St.	DNP										
Austin Peay	DNP										
Charlotte	DNP										
Samford	DNP										
Winthrop	DNP										
Louisville	DNP										
at Cal	DNP										
at S. Carolina	DNP										
Tennessee	DNP										
at Alabama	DNP										
at Florida	DNP										
Texas A&M	DNP										
at LSU	DNP										
Auburn	DNP										
at Missouri	DNP										
Florida	DNP										
Alabama	DNP										
at Arkansas	DNP										
Miss. State											
at Ole Miss											
S. Carolina											
Coorgia											

	EXTRA STATS														
	19-20	Career	19-20	Career											
Scored 10+ Points	-	18	2+ Steals	-	12										
Scored 15+ Points	-	7	Led UK in Scoring	-	-										
Scored 20+ Points	-	3	Led UK in Rebounds	-	-										
Made 3+ 3FG	-	-	Led UK in Assists	-	-										
Double-figure Rebs	-	7	Led UK in Steals	-	-										
Double-doubles	-	7	Led UK in Blocks	-	-										
3+ Assists	-	3													





@blairgreen32



@greenblair32



## **BLAIR GREEN**

#5 • GUARD • SOPH • 6-0

HARLAN, KY./HARLAN COUNTY HS

#### **GENERAL**

Impressive in-state prospect that has a strong motor and high basketball IQ ... Athletic, versatile guard that can score from the perimeter but also create off the dribble ... Was named 2018 Naismith High School All-America Honorable Mention after scoring 93 points in three games to lead Harlan County to the KHSAA State Tournament ... Picked Kentucky over Louisville, Dayton, Tennessee and UCLA.

- SEC Academic Honor Roll (2019)
- SEC All-Freshman Team (2019)

#### 2019-20 (SOPHOMORE)

Scored 12 points against Morehead State, adding two rebounds and two steals... Recorded her second straight double-digit game scoring 12 points against Grambling State on 5-of-6 from the field and 2-of-3 from long range, adding three rebounds and three assists... Tied her career-high 13 points against Winthrop, adding four rebounds and two steals... Tied a career high with 13 points against Texas A&M, going 5-of-8 from the field and 3-of-5 from the arc ... Led Kentucky in rebounding for the first time in her career against Missouri with seven boards, while adding 11 points hitting two 3s.

#### 2018-19 (FRESHMAN)

Played in all 33 games for the Wildcats, averaging 5.3 points and 2.0 rebounds per game ... Played 17.6 minutes per game hitting .426 from the field and .364 from long range ... Scored 10 or more points in four games, including a season best 13 points with three rebounds, one assist and one steal in 22 minutes against Alabama State ... That performance in her varsity debut marked the seventh best scoring performance by a UK player in their first varsity game in program history ... Had four or more rebounds in five games including a season best six boards against Murray State with nine points ... Went 3-of-3 from long range against Middle Tennessee ... Rallied nine points at LSU going 4-of-7 from the field with a 3 and two rebounds ... Added defensive energy and intensity vs. Florida, earning eight points, five rebounds and led UK with two steals ... Scored 12 points at Auburn on a perfect 5-of-5 from the field and 2-of-2 from long

	CAREER HIGHS
Points:	13(3x) last vs. Texas A&M, 1/16/20
FGM:	5(6x) last vs. Texas A&M, 1/16/20
FGA:	13 vs. Winthrop, 12/11/19
FTM:	5 vs. Morehead, 11/21/19
FTA:	8 vs. Morehead, 11/21/19
3FGM:	3(2x) last vs. TEXAS A&M, 1/16/20
3FGA:	5(4x) last vs. Texas A&M, 1/16/20
O-Rebounds:	3(2x) last at Florida, 1/12/20
D-REBOUNDS:	5 AT MISSOURI, 1/30/20
TOTAL REBOUNDS:	7 AT MISSOURI, 1/30/20
Assists:	5 AT ALABAMA, 1/9/20
Blocks:	2 vs. Virginia, 11/15/18
Steals:	3 (2x) last at Missouri, 1/30/20
Minutes:	33 vs. Florida, 01/03/19

	SEASON HIGHS
POINTS:	13(2x) last vs. Texas A&M, 1/16/20
FGM:	5(3x) last vs. Texas A&M, 1/16/20
FGA:	13 vs. Winthrop, 12/11/19
FTM:	5 vs. Morehead, 11/21/19
FTA:	8 vs. Morehead, 11/21/19
3FGM:	3 vs. Texas A&M, 1/16/20
3FGA:	5(4x) last vs. Texas A&M, 1/16/20
O-REBOUNDS:	3(2x) last at Florida, 1/12/20
D-REBOUNDS:	5 AT MISSOURI, 1/30/20
TOTAL REBOUNDS:	7 AT MISSOURI, 1/30/20
ASSISTS:	5 at Alabama, 1/9/20
Вьоскя:	1(5x) last at Missouri, 1/30/20
STEALS:	3 AT MISSOURI, 1/30/20
MINUTES:	31 (2x) AT MISSOURI, 1/30/20

	CAREER STATS															
Year	GP-GS	MIN	FG-FGA	PCT	3FG-FGA	PCT	FT-FTA	PCT	OFF-DEF	TOT-AVG	PF-FO	Α	то	BLK	ST	PTS-AVG
2018-19	33-0	582-17.6	72-169	.426	16-44	.364	15-17	.882	14-52	66-2.0	48-1	13	41	8	20	175-5.3
2019-20	23-7	487-21.2	54-153	.353	17-60	.283	19-28	.679	22-36	58-2.5	40-0	27	21	5	16	144-6.3
TOTAL	56-7	1069-19.1	126-322	.391	33-104	.317	34-45	.756	36-88	124-2.2	88-1	40	62	13	36	319-5.7

#### **HIGH SCHOOL**

Shinned as a senior at Harlan County High School helping the Black Bears to the KHSAA State Tournament ... Impressive performance in the regional tournament starting with 23 points and five rebounds against Pineville before 38 points, eight rebounds, four assists and two steals vs. South Laurel in the semifinals ... In the regional championship against North Laurel, she had 32 points, six assists, five steals and four rebounds, shooting 12-of-19 from the field ... Averaged 26.0 points per game and 6.5 rebounds per game as a senior, hitting 59.3 percent from the field and was an impressive 157-of-186 (84.4 percent) from the free-throw line ... Strong senior campaign led her to be a McDonald's All-America nominee and a member of the Naismith Trophy Preseason Watch List ... Was a finalist for Kentucky Miss Basketball ... Four-star prospect according to ESPN.com and ProspectsNation.com ... ESPN.com ranked her as the ninth best wing in the 2018 class and praised her long-range shooting, ability to exploit mismatches, rebound, handle and pass in transition ... ProspectsNation.com ranked her as the 46th best player overall in the 2018 class ... Incredible junior season averaging 23.1 points per game with 7.2 rebounds per game ... Shot 53.8 percent from the floor as a junior, including 43.8 percent (39-for-89) from 3 and 77.2 percent from the free throw line ... The strong season paced Harlan County to a 28-3 record and a appearance in the regional championship game ... Averaged over 18 points per game with eight rebounds per game for the Black Bears as a sophomore, hitting over 50 percent from the field ... Coached in high school by her mother, Debbie Green, who was also a letterwinner one season at Kentucky ... Was named a first-team all-state performer by both the Lexington Herald-Leader and Louisville Courier-Journal in 2017 and 2018 ... Was second-team all-state by the Louisville Courier-Journal and Lexington Herald Leader in 2016 ... Honorable mention allstate as a freshman by multiple outlets ... Played for the AAU Kentucky Premier team coached by Jarrad Parmley.

#### **PERSONAL**

Place of Birth: Knoxville, Tenn. ... Parent(s): Debbie and Elgin Green ... Siblings: One brother, Blaine Green ... Major: Kinesiology ... Shooting Hand: Right.

#### **GAME-BY-GAME STATS**

(Freshman - 201											
Opponent	Min		3PT-A		O-D-T		Α	TO	BS		PTS
Alabama State	22	5-10	1-3	2-2	1-2-3	1	1	1	0	1	13
Southern	18	1-9	1-4	0-0	0-1-1	4	1	1	0	2	3
Virginia	17	3-5	1-2	2-2	0-1-1	1	0	2	2	3	9
Hight Point	28	5-10	0-1	0-0	1-3-4	0	3	1	1	0	10
vs. USF	12	2-3	0-1	0-0	0-1-1	5	0	1	0	0	4
vs. UCLA	24	2-6	0-1	2-2	0-2-2	2	1	0	0	1	6
vs. UNC	6	0-2	0-0	2-2	1-0-1	1	0	2	0	1	2
Morehead St.	32	33-9	0-1	2-2	2-3-5	4	0	5	0	1	8
Rhode Island	21	1-8	0-0	0-0	0-2-2	1	0	0	0	0	2
at Louisville	13	0-2	0-0	0-0	0-1-1	1	0	0	0	0	0
MTSU	21	3-5	3-3	2-2	0-1-1	2	1	2	0	0	11
W. Carolina	22	2-6	0-2	0-0	0-3-3	3	1	3	1	1	4
Murray St.	19	4-6	1-1	0-0	2-4-6	3	0	3	1	0	9
Sacred Heart	19	4-9	0-0	0-0	0-3-3	1	0	0	0	0	8
Vanderbilt	18	4-5	0-0	1-1	2-0-2	2	1	2	0	2	9
at Miss. St.	6	1-2	0-0	0-0	0-0-0	1	0	1	0	0	2
at Tennessee	12	1-1	0-0	0-0	0-1-1	0	1	1	0	1	2
Ole Miss	26	4-9	1-3	0-0	0-3-3	0	1	0	0	0	9
at LSU	24	4-7	1-3	0-0	0-2-2	3	0	3	0	0	9
Missouri	17	2-4	0-1	0-0	1-1-2	0	0	1	1	1	4
at Texas A&M	10	2-3	1-1	0-0	0-0-0	0	1	3	0	0	5
S. Carolina	13	0-3	0-1	0-0	0-1-1	1	0	0	0	0	0
Florida	33	3-11	1-3	1-2	2-3-5	2	0	2	0	2	8
at Auburn	19	5-5	2-2	0-0	0-3-3	1	1	2	1	0	12
at Alabama	19	2-4	2-3	0-0	0-2-2	0	0	0	0	1	6
Arkansas	24	2-5	0-0	0-0	2-3-5	1	0	2	0	0	4
at S. Carolina	18	2-5	0-1	0-0	0-0-0	1	0	1	0	2	4
LSU	13	0-2	0-0	1-2	0-0-0	2	0	0	0	0	1
Texas A&M	16	1-3	0-2	0-0	0-1-1	1	0	1	1	0	2
at Georgia	18	2-4	1-2	0-0	0-3-3	0	0	1	0	1	5
vs. Missouri	11	0-0	0-0	0-0	1-2-3	1	0	1	0	0	0
vs. Princeton	2	1-1	0-0	0-0	0-0-0	1	1	0	0	0	2
at NC State	6	0-2	0-2	0-0	0-1-1	2	0	0	0	0	0

(Sophomore - 201 Opponent	Min	FG-A	3PT-A	FT-A	O-D-T	PF	Α	то	BS	ST	PTS
Mount St. Mary's	22	3-10	0-3	1-2	2-3-5	0	1	1	0	0	7
at MTSU	23	3-9	0-3	0-0	3-2-5	3	1	1	0	0	6
Stetson	22	3-8	0-2	2-2	1-1-2	2	0	1	0	0	8
at Virginia	16	1-3	0-1	0-0	1-0-1	0	0	3	0	0	2
Morehead St.	26	3-9	1-5	5-8	1-1-2	2	1	3	0	2	12
Grambling St.	25	5-6	2-3	0-0	2-1-3	2	3	0	0	0	12
Austin Peay	22	4-6	0-0	0-0	0-1-1	1	2	2	0	0	8
Charlotte	19	1-6	1-2	2-2	1-2-3	1	1	1	1	1	5
Samford	20	4-6	1-2	0-0	1-3-4	2	1	0	0	1	9
Winthrop	28	5-13	2-5	1-2	1-3-4	3	1	2	1	2	13
Louisville	9	1-1	1-1	0-0	0-0-0	0	0	0	0	0	3
at Cal	11	2-5	1-2	0-0	1-0-1	3	0	0	1	0	5
at S. Carolina	15	1-7	0-3	0-0	0-1-1	1	1	0	0	1	2
Tennessee	15	2-6	0-1	1-2	0-1-1	1	1	1	1	1	5
at Alabama	27	2-7	1-3	2-2	1-1-2	4	5	2	0	1	7
at Florida	26	1-11	0-5	0-0	3-1-4	2	1	0	0	0	2
Texas A&M	31	5-8	3-5	0-0	0-2-2	4	0	0	0	1	13
LSU	18	1-6	0-1	1-2	1-4-5	3	1	1	0	0	3
Auburn	28	2-8	2-4	1-2	0-0-0	1	2	1	0	1	7
at Missouri	31	4-6	2-3	1-2	2-5-7	1	1	0	1	3	11
Florida	20	0-6	0-3	0-0	1-1-2	3	0	0	0	1	0
Alabama	17	0-3	0-1	2-2	0-2-2	0	3	1	0	1	2
at Arkansas	6	1-3	0-2	0-0	0-1-1	1	1	0	0	1	2
Miss. State											
at Ole Miss											

		EXTRA S	TATS			
	19-20	Career		19-20	Career	
Scored 10+ Points	5	8	2+ Steals	3	8	
Scored 15+ Points	-	-	Led UK in Scoring	-	-	
Scored 20+ Points	-	-	Led UK in Rebounds	1	1	
Made 3+ 3FG	1	2	Led UK in Assists	1	2	
Double-figure Rebs	-	-	Led UK in Steals	-	2	
Double-doubles	-	-	Led UK in Blocks	2	6	
3+ Assists	3	4				





## @sabrinahaines



#### @sabrinahaines



## **SABRINA HAINES**

#1 • GUARD • RS-SR • 5-10

#### PHOENIX, ARIZ./DESERT VISTA HS/ARIZONA STATE

#### **GENERAL**

Electric guard that will be a scoring threat when she returns to the court after sitting out the 2018-19 season due to NCAA transfer rules ... Transferred to Kentucky from Arizona State in June of 2018 and spent the summer working out with the team as she returns from a knee injury ... Played in Rupp Arena in 2016-17 for the Sun Devils against the Wildcats, scoring nine points with four rebounds and two assists.

• SEC Academic Honor Roll (2019)

#### 2019-20 (REDSHIRT SENIOR)

In her Kentucky debut against Mount St. Mary's, scored seven points and added eight rebounds... Recorded a game-high and career-high four steals at Middle Tennessee, while leading the team in 3FGM with a game-high and career-high four 3-pointers for 12 points... Led Kentucky in scoring at Virginia with 17 points on 6-of-12 shooting, adding three rebounds and two assists... Scored 14 points against Morehead State, adding six rebounds and four steals... Scored 10 points and posted nine rebounds against Austin Peay, while dishing out three assists... Scored 16 points with five rebounds and two steals against Charlotte... Recorded 12 points against Samford, went 4-of-4 from the line, added four boards... Scored 12 points against Louisville, including hitting three 3s, and led Kentucky with four assists... Scored 11 points against Tennessee going 3-of-6 from long range, added four assists... Scored 11 points at Alabama and hit three 3s in the game... Scored 12 points at Florida with four rebounds... Scored 15 points against Texas A&M on 5-of-8 from the field and 3-of-5 from the arc, added five rebounds and three assists... Scored a team-high 17 points against Alabama going 4-of-7 from the arc, adding six rebounds and four assists.

#### 2018-19 (REDSHIRT JUNIOR)

Practiced with the team but did not play due to NCAA transfer rules.

#### **AT ARIZONA STATE**

	CAREER HIGHS
POINTS:	19(2x) last vs. Sacramento St., 11/18/17
FGM:	6(2x) last at Virginia, 11/16/19
FGA:	13 vs. Alabama, 2/6/20
FTM:	7 at Washington State, 01/10/16
FTA:	9(2x) last vs. Stetson, 11/13/19
3FGM:	4(4x) last vs. Alabama, 2/6/20
3FGA:	8(2x) last vs. Auburn, 1/27/20
O-REBOUNDS:	4(2x) last vs. Texas A&M, 1/16/20
D-REBOUNDS:	8 AT FRESNO STATE, 11/15/17
TOTAL REBOUNDS:	9(2x) LAST VS. AUSTIN PEAY, 12/01/19
Assists:	6(2x) LAST AT USC, 01/29/17
BLOCKS:	1(7x) last vs. Alabama, 2/6/20
STEALS:	4(4x) last at Missouri, 1/30/20
MINUTES:	37 vs. Alabama, 2/6/20

	SEASON HIGHS
POINTS:	17(2x) last vs. Auburn, 1/27/20
FGM:	6 AT VIRGINIA, 11/16/19
FGA:	13 vs. Alabama, 2/6/20
FTM:	6 AT LSU, 1/19/20
FTA:	9 vs. Stetson, 11/13/19
3FGM:	4(3x) last vs. Alabama, 2/6/20
3FGA:	8(2x) last vs. Auburn, 1/27/20
O-REBOUNDS:	4(2x) last vs. Texas A&M, 1/16/20
D-REBOUNDS:	6(2x) last vs. Austin Peay, 12/01/19
TOTAL REBOUNDS:	9 vs. Austin Peay, 12/01/19
ASSISTS:	4(3x) last vs. Alabama, 2/6/20
Вьоскя:	1(2x) last vs. Alabama, 2/6/20
STEALS:	4(2x) last at Missouri, 1/30/20
MINUTES:	37 vs. Alabama, 2/6/20

	CAREER STATS															
Year	GP-GS	MIN	FG-FGA	PCT	3FG-FGA	PCT	FT-FTA	PCT	OFF-DEF	TOT-AVG	PF-FO	Α	то	BLK	ST	PTS-AVG
*2015-1	6 33-0	574-17.4	60-144	.416	15-47	.319	39-45	.867	25-47	72-2.2	53-0	27	24	4	23	174-5.2
*2016-1	7 33-32	896-27.2	70-195	.359	29-75	.387	58-67	.866	18-66	84-2.5	73	79	55	1	32	227-6.9
*2017-1	.8 9-6	220-24.4	29-72	.403	8-28	.286	26-30	.867	9-25	34-3.8	20-1	8	17	0	11	92-10.2
2018-19							DN	P - Trans	sfer							
2019-20	23-23	650-28.3	75-185	.405	46-108	.426	46-66	.697	34-62	96-4.2	51-1	43	28	2	34	242-10.5
TOTAL	98-61	2340-23.9	234-596	.393	98-258	.380	169-208	.813	86-200	286-2.9	197-3	157	124	7	100	735-7.5
* at Ariz	* at Arizona State															

Played in 75 career games with 38 starts at Arizona State before her third season was cut short after only nine games due to injury ... Shined on and off the court in Tempe, earning Pac-12 All-Freshman honorable mention honors in 2016, while she was Pac-12 All-Academic honorable mention in 2017 and second-team in 2018 ... As a freshman in 2015-16, she played in every game and led the team in free-throw percentage and was second in 3-point field-goal percentage and fourth in 3-pointers ... Best performance as a rookie was a season-high 19 points - including 14 in the second half - on 5-of-7 shooting against Washington State ... Added six rebounds against the Cougars ... Scored in double figures against Hawaii, Columbia and Oregon during the year on her way to Pac-12 All-Freshman honors ... Blossomed as a sophomore, playing in every game with 32 starts leading the team in 3s and free-throw percentage while sitting second in assists and fourth in scoring and steals ... Scored in double figures nine times during the 2016-17 season, including a season-best 17 against Washington State ... Was a star in Arizona State's four postseason games in 2016-17, averaging 13.3 points per game on 48 percent shooting from the field, including 50 percent from long range ... In the Pac-12 Tournament, she scored 12 points against Utah and 14 against UCLA and continued that hot scoring in the NCAA Tournament with 15 points in the opener vs. Michigan State before 12 points and three 3s against eventual national champion South Carolina in the second round ... Prior to her injury in 2017-18, she played in all nine of ASU's games and had scored in double figures five times, including a career-high tying 19 points against Sacramento State ... At the time of her injury, she was averaging 10.2 points per game, which ranked second on the team and had been named to the ASU Classic All-Tournament Team after averaging 14.5 points, shooting 56 percent from the field in wins over Buffalo and UC Riverside.

#### **HIGH SCHOOL**

A 2015 graduate of Desert Vista High School in Phoenix where she averaged 10.8 points, 4.5 rebounds, 2.5 assists and 2.5 steals during her high school career ... Was one of five players named to The Arizona Republic's All-Arizona girls basketball team in addition to earning All-Tribune First-Team honors following a senior season in which she averaged 15.1 points, 5.4 rebounds, 4.3 assists and 3.3 steals ... A participant in USA Basketball's 16-under National team trials in May of 2013 and the USA Basketball Women's U17 World Championship Team Trials in April 2014, she was a top-100 player in the class of 2015 out of high school.

#### **PERSONAL**

Place of Birth: Colorado Springs, Colo. ... Parent(s): Ryan Haines and Sharon Valdivia ... Major: Journalism with a minor in Sociology ... Shooting Hand: Right.

		EXTRA S	TATS		
	19-20	Career		19-20	Career
Scored 10+ Points	15	33	2+ Steals	10	27
Scored 15+ Points	4	10	Led UK in Scoring	3	3
Scored 20+ Points	-	-	Led UK in Rebounds	1	1
Made 3+ 3FG	9	13	Led UK in Assists	3	3
Double-figure Rebs	-	-	Led UK in Steals	4	4
Double-doubles	-	-	Led UK in Blocks	1	1
3+ Assists	8	25			

#### **GAME-BY-GAME STATS**

Opponent	Min	FG-A	3PT-A	FT-A	O-D-T	PF	Α	TO	BS	ST	PTS
Kentucky	3	0-1	0-1	0-0	0-0-0	1	0	1	0	0	0
at SMU	15	0-3	0-1	0-0	0-2-2	2	2	0	0	1	0
South Carolina	11	2-2	2-2	0-0	2-1-3	0	0	1	0	0	6
at Hawaii	29	3-7	0-2	5-5	0-4-4	3	0	0	1	0	11
CSU Bakersfield	23	3-6	1-3	0-0	0-2-2	4	0	2	0	0	7
VCU	18	3-4	1-1	0-0	1-3-4	1	1	3	0	0	7
Columbia	22	3-5	3-4	2-2	1-1-2	1	0	0	1	1	11
at Syracuse	22	0-3	0-2	0-0	1-2-3	2	1	0	1	0	0
at Hartford	22	2-4	0-0	2-2	0-1-1	0	0	0	0	2	6
Marquette	13	3-6	1-3	0-1	1-0-1	2	1	1	0	1	7
Florida St.	12	2-5	2-2	0-0	1-1-2	4	0	0	0	0	6
CSUN	18	2-5	0-0	2-2	3-1-4	1	2	1	0	3	6
California	14	1-5	0-2	0-0	0-0-0	0	1	0	0	0	2
Stanford	16	1-3	0-0	2-2	0-0-0	2	0	0	0	1	4
at Washington	14	2-6	0-4	0-0	0-1-1	1	1	0	0	0	4
at Washington St.	25	5-7	2-3	7-9	3-3-6	1	0	1	0	1	19
Colorado	18	2-6	0-0	0-0	1-0-1	1	0	1	0	2	4
Utah	25-2	4-1	2-1	2-0	2-2-1	1	0	0	0	0	6
Arizona	28	2-5	0-1	2-2	1-2-3	1	4	0	0	1	6
at Arizona	16	1-4	0-1	0-0	1-0-1	4	2	0	0	1	2
at Oregon	24	2-4	1-1	5-6	2-2-4	0	1	1	0	0	10
at Oregon St.	20	2-5	0-0	0-0	1-1-2	2	0	1	0	0	4
UCLA	12	1-5	0-2	0-0	0-2-2	1	0	1	0	0	2
USC	14	2-4	0-0	2-2	1-1-2	1	0	1	1	1	6
at California	13	1-2	0-1	2-2	0-0-0	2	0	2	0	0	4
at Stanford	19	4-8	0-1	0-0	1-1-2	2	3	2	0	1	8
Washington St.	19	1-5	0-1	0-0	1-2-3	2	2	1	0	3	2
Washington	10	0-0	0-0	2-2	1-2-3	1	0	1	0	0	2
at USC	19	2-4	0-0	3-4	1-3-4	2	2	1	0	1	7
at UCLA	10	0-3	0-2	0-0	1-0-1	1	1	0	0	0	0
vs. California	20	3-5	1-2	0-0	0-1-1	3	0	0	0	3	7
vs. New Mexico St		3-6	0-2	2-2	0-5-5	3	1	1	0	0	8
vs. Tennessee	9	0-2	0-1	0-0	0-1-1	1	1	1	0	0	0

(Sophomore - 201											
Opponent	Min		3PT-A		O-D-T	PF	Α	TO	BS		PT:
Illinois State	18	1-5	0-1	2-2	1-3-4	0	2	3	1	4	4
San Jose State	21	3-5	1-2	0-0	0-2-2	1	6	3	0	0	7
at Marquette	22	2-8	1-3	0-0	0-1-1	2	2	0	0	1	- 5
vs UMD	24	1-8	1-2	0-0	0-1-1	2	2	2	0	0	- 3
vs SJU	28	2-4	0-0	0-0	0-0-0	2	2	1	0	1	- 4
Boston University	21	3-5	2-4	4-5	0-3-3	3	5	4	0	0	12
Florida	26	0-5	0-2	3-3	0-0-0	3	4	4	0	2	- 3
at KENTUCKY	24	3-6	1-2	2-2	2-2-4	5	2	2	0	2	9
at Middle Tenness		2-2	1-1	1-2	0-2-2	2	4	3	0	2	6
Oral Roberts	25	2-5	0-1	0-0	0-1-1	2	5	1	0	0	- 4
Holy Cross	24	1-5	0-1	0-0	1-2-3	3	3	2	0	0	- 2
Stanford	30	4-10	0-3	0-0	1-2-3	2	3	2	0	0	8
California	28	0-5	0-3	0-0	0-3-3	2	0	2	0	0	(
at Utah	26	1-5	1-2	4-4	1-1-2	3	0	1	0	1	
at Colorado	30	2-7	1-4	3-3	0-7-7	4	1	1	0	3	
Washington State	33	2-7	1-2	2-2	1-4-5	3	2	3	0	1	_
Washington	35	4-8	1-1	0-0	1-4-5	3	3	1	0	0	-
at California	29	1-8	0-1	4-4	1-4-5	2	0	0	0	1	- 6
at Stanford	30	0-4	0-0	4-5	1-1-2	3	1	1	0	1	- 4
at #13 UCLA	28	1-5	0-2	0-0	1-3-4	1	1	2	0	0	- 2
at USC	27	1-3	1-2	0-0	1-0-1	2	6	0	0	0	- 3
Oregon State	25	1-4	0-1	0-0	1-1-2	0	3	0	0	0	
Oregon	26	5-8	4-5	0-0	2-3-5	3	0	2	0	1	14
at Washington St.	30	5-8	2-4	5-6	0-3-3	2	3	1	0	0	1
at Washington	27	1-5	0-2	0-0	1-0-1	1	2	2	0	2	
at Arizona	27	0-6	0-1	0-0	1-2-3	2	0	2	0	1	- (
Arizona	25	4-4	2-2	3-6	0-2-2	1	4	4	0	2	13
USC	32	0-3	0-2	2-2	0-1-1	0	3	1	ō	4	
UCLA	27	3-6	1-3	4-4	0-1-1	3	2	0	ō	1	1
vs Utah	29	3-8	0-1	6-6	1-3-4	3	2	0	0	2	12
vs #13 UCLA	31	4-9	2-7	4-4	0-2-2	4	2	0	ō	0	14
vs Michigan State	30	5-10	3-4	2-4	0-2-2	1	4	2	ō	ō	1
at South Carolina	29	3-4	3-4	3-3	0-0-0	3	0	3	0	0	12
caronna					- 5 0		_				

Opponent	(Junior - 2017-18)											
UTSA 23 5.8 2-3 4-5 0-3-3 1 3 2 0 0 16 6 at Frens CS 1 27 1-7 0-3 3-4 1 3 8-9 2 1 1 0 1 5 Scramento St. 23 6-10 1-5 6-7 0-1-1 1 2 2 0 1 19 Colgate 27 0-6 0-1 0-0 3-1-4 1 0 0 0 2 0 19 Colgate 27 0-6 0-1 0-0 3-1-4 1 0 0 0 2 0 0 19 Colgate 27 0-6 0-1 0-0 3-1-4 1 0 0 0 2 0 0 19 Colgate 27 0-6 0-1 0-0 3-1-4 1 0 0 0 2 0 0 19 Colgate 27 0-6 1-2 0-0 3-1-4 1 0 0 0 2 0 0 19 Colgate 27 0-6 1-2 0-0 3-1-4 1 0 0 0 2 0 0 19 Colgate 27 0-6 1-2 0-0 3-1-4 1 0 0 0 2 0 0 19 Colgate 27 0-6 1-2 0-0 3-1-4 1 0 0 0 2 0 0 1 10 Colgate 27 0-6 1-2 0-2 0 1 10 10 Colgate 27 0-6 1-2 0-2 0 1 10 10 Colgate 27 0-6 1-2 0-2 0 1 0 1 10 Colgate 27 0-6 1-2 0 1 0 1 10 Colgate 27 0-6 1-2 0 1 0 1 10 Colgate 27 0-6 1-2 0 1 0 1 10 Colgate 27 0-6 1-2 0 1 0 1 10 Colgate 27 0-6 1-2 0 1 0 1 10 Colgate 27 0-6 1-2 0 1 0 1 10 Colgate 27 0-6 1-2 0 1 0 1 10 Colgate 27 0-6 1-2 0 1 0 1 10 Colgate 27 0-6 1-2 0 1 10 Colgate 27 0-6 1-2 0 1 0 1 10 Colgate 27 0-6 1-2 0 1 10 Colgate 27 0-6 1		Min	EG-A	3DT-V	ET-A	O-D-T	DE	۸	TΩ	RS	ST	DTS
at Freson St. 27 1.7 0.3 3.4 1.8.9 2 1 1 0 1 5 Scramento St. 23 6.10 1.5 6.7 0.1-1 1 2 2 0 1 19 Colgate 27 0.6 0.1 0.0 3.1-4 1 0 0 0 2 0 1 19 Colgate 27 0.6 0.1 0.0 3.1-4 1 0 0 0 2 0 0 1 0 0 0.5 Mississippi St. 29 3.1 1 0.3 4.4 0.3-3 2 0 4 0 1 10 vs. Green Bay 21 2.7 0.4 1.2 2.2-4 5 0 1 0 1 5 Vs. Columbia 25 3.7 0.2 2.2 1.3-4 4 1 2 0 2 8 Buffalo 32 4-8 3-4 6-6 0.3-3 4 1 3 0 3 17 UCLA College 13 5-8 2-3 0.0 2.1-3 0 0 2 0 12 at Florida St. DNP at Colorado DNP at Utah DNP Colorado DNP at Utah DNP Colorado DNP at Utah DNP Colorado DNP at Oregon DNP at Green DNP Arkansa DNP at Green DNP DNP Arkansa DNP												
Sacramento St.   23   6-10   1-5   6-7   0-1-1   1   2   2   0   1   19												
Colgate         27         0-6         0-1         0-0         3-1-4         1         0         0         2         0           vs. Mississippl St.         29         3-11         0-3         4         0-3         2         0         4         1         1         0         1         10         vs. Forenasy         1         1         1         1         0         1         10         1         5         3         1         1         1         0         1         0         1         0         1         1         1         0         1         1         0         1         1         0         1         1         0         1         1         0         1         0         1         0         1         0         1         0         1         0         1         0         1         0         1         0         1         0         1         0         1         0         1         0         1         0         1         0         1         0         1         0         1         1         0         1         0         1         0         1         0         1         0			6-10				1	2	2	0	1	
vs. Mississippi St. 29 3-11 0-3 4-4 0-3-3 2 0 4 0 1 10 vs. Kersen Sp. 27 0-4 1-2 2-2-4 5 0 1 0 1 5 vs. Columbia 25 3-7 0-4 2-2 2-1 3-3-4 4 1 2 0 2 8 Buffalo 32 4-8 3-4 6-6 0-3-3 4 1 3 0 3 1 0 Vs. Columbia 25 3-7 0-2 2-2 13-4 4 1 2 0 2 8 Buffalo 32 4-8 3-4 6-6 0-3-3 4 1 3 0 3 1 0 Vs. Columbia 25 3-7 0-2 2-2 13-4 4 1 2 0 2 0 0 12 at part of the sp. 27 0-4 12 at pa												
vs. Green Bay 21 2.7 0.4 1.2 2.24 5 0 1 0 1 5   vs. Columbia 25 3.7 0.2 2.2 1.34 4 1 2 0 2 8   Buffalo 32 4.8 3.4 6-6 0.3-3 4 1 3 0 3 17   UcRiverside 13 5-8 2-3 0-0 2.1-3 0 0 2 0 12   at Florida St. ONP   data Colorado DNP   Arkansas DNP   at Colorado DNP   at Utah DNP   California DNP   Stanford DNP   at Oregon DNP   at Gregon DNP   at Arizona DNP   by S. Arizona DNP   vs. Arizona DNP   vs. Arizona DNP   vs. Oregon St. DNP   vs. Oregon St. DNP   vs. Steaford DNP   vs. Nebraske DNP   vs. Arizona DNP   vs. Nebraske DNP   vs. Arizona DNP   vs. Arizona DNP   vs. Nebraske DNP   vs. Arizona DNP   vs. Steaford DNP   vs. Arizona DNP   vs. Ariz	vs. Mississinni St.	29	3-11		4-4	0-3-3	2	0	4	0	1	10
vs. Columbia 25 3-7 0-2 2-2 1:3-4 4 1 2 0 2 8 Buffalo 32 4-8 3-4 6-6 0-3-3 4 1 3 0 3 17 UC Riverside 13 5-8 2-3 0-0 2-1-3 0 0 2 0 0 12 14 Florida St. No. No. No. No. No. No. No. No. No. No	vs. Green Bay		2-7		1-2	2-2-4	- 5	0	1	0	1	-5
UC Riverside 13 5-8 2-3 0-0 2-1-3 0 0 2 0 0 12 at Florida St. DNP Idaho DNP Arkansas DNP at Colorado DNP at UCLA DNP at Stanford DNP at USC. DNP at US	vs. Columbia	25	3-7	0-2	2-2		4	1	2	ō	2	
at Florida St. DNP  Idaho DNP  Arkansas DNP  at Colorado DNP  at Utah DNP  Stanford DNP  Stanford DNP  at Oregon St. DNP  at Oregon DNP  at Stanford DNP  at Oregon DNP  Tolorado DNP  at Stanford DNP  at Oregon DNP  Tolorado DNP  at Stanford DNP  Tolorado DNP  at Stanford DNP  Tolorado DNP  Tolor	Buffalo	32	4-8	3-4	6-6	0-3-3	4	1	3	0	3	17
Idaho	UC Riverside	13	5-8	2-3	0-0	2-1-3	0	0	2	0	0	12
Arkansas         DNP           at Colorado         DNP           at Utah         DNP           California         DNP           Stanford         DNP           Stanford         DNP           at Oregon St.         DNP           Utah         DNP           Colorado         DNP           at Stanford         DNP           at California         DNP           Washington         DNP           Washington         DNP           at USC         DNP           at USC         DNP           Arizona         DNP           Arizona         DNP           Oregon St.         DNP           vas Arizona         DNP           vs. Sorgon St.         DNP           vs. Sorgon St.         DNP           vs. Sorgon St.         DNP           vs. Straford         DNP           vs. Nebraska         DNP	at Florida St.	DNP										
at Colorado	Idaho	DNP										
AT ULTA	Arkansas	DNP										
Calfornia         DNP           Stanford         DNP           at Oregon St.         DNP           at Oregon St.         DNP           at Oregon St.         DNP           at Collegen St.         DNP           at Stanford DNP         DNP           at California DNP         Washington DNP           Washington St.         DNP           at UCLA         DNP           Arizona         DNP           Arizona DNP         DNP           Oregon DNP         DNP           vs. Arizona         DNP           vs. Oregon St.         DNP           vs. Oregon St.         DNP           vs. Stratonat         DNP           vs. Straford         DNP           vs. Nebraska         DNP	at Colorado	DNP										
Stanford		DNP										
at Oregon St. DNP at Oregon St. DNP UTah DNP UTah DNP Colorado DNP at Stanford DNP at California DNP Washington DNP Washington DNP at USC. DNP at USC. DNP at USC. DNP at USC. DNP oregon DNP Oregon DNP vs. Arizona DNP vs. Stepton St. DNP vs. Nebraska DNP		DNP										
at Oregon												
Utah DNP Colorado DNP at Stanford DNP at Stanford DNP at California DNP Washington DNP Washington St. DNP at USC DNP at USC DNP at UCL DNP Arizona DNP Arizona DNP Oregon DNP Oregon DNP Oregon DNP US. Arizona DNP US. Straford DNP US. Straford DNP US. SNebraska DNP												
Colorado         DNP           at Stanford         DNP           at California         DNP           Washington         DNP           Washington St.         DNP           at USC         DNP           at UCLA         DNP           Arizona         DNP           Arizona         DNP           Oregon         DNP           vs. Arizona         DNP           vs. Arizona         DNP           vs. Sorgon St.         DNP           vs. Sorgon St.         DNP           vs. Sorgon St.         DNP           vs. Straford         DNP           vs. Nebraska         DNP												
at Stanford												
at California DNP Washington DNP Washington St. DNP at USC. DNP at UCLA DNP Afziona DNP Afziona DNP Oregon DNP Oregon DNP Vs. Arizona Vs. Arizona Vs. Arizona Vs. Arizona Vs. Straford Vs. Straford Vs. Straford Vs. Nebrask												
Washington         DNP           Washington St.         DNP           at USC         DNP           at UCLA         DNP           Arizona         DNP           Arizona         DNP           Oregon         DNP           Oregon St.         DNP           vs. Arizona         DNP           vs. Oregon St.         DNP           vs. Straford         DNP           vs. Nebraska         DNP												
Washington St.         DNP           at USC         DNP           at UCLA         DNP           Arizona         DNP           Oregon         DNP           Oregon DNP         DNP           Vs. Arizona         DNP           vs. Arizona         DNP           vs. Straford         DNP           vs. Straford         DNP           vs. Straford         DNP           vs. Nebraska         DNP												
at USC. DNP at UCLA DNP Arizona DNP Arizona DNP Oregon DNP Oregon DNP Oregon DNP US. Arizona DNP US. Arizona DNP US. Arizona DNP US. Arizona DNP US. Stanford DNP US. Stanford DNP US. Shefansk DNP US. Stenford DNP US. Nebraska DNP												
at UCLA DNP Arizona DNP at Arizona DNP Oregon DNP Oregon St. DNP vs. Arizona DNP vs. Arizona DNP vs. Arizona DNP vs. Arizona DNP vs. Straford DNP vs. Stanford DNP vs. Straford DNP vs. Nebraska DNP												
Arizona         DNP           at Arizona         DNP           Oregon         DNP           Oregon St.         DNP           vs. Arizona         DNP           vs. Oregon St.         DNP           vs. Straford         DNP           vs. Straford         DNP           vs. Nebraska         DNP												
at Arizona DNP Oregon DNP Oregon St. DNP Vs. Arizona DNP Vs. Arizona DNP Vs. Straford DNP Vs. Straford DNP Vs. Straford DNP Vs. Stanford DNP Vs. Stanford DNP Vs. Stanford DNP												
Oregon         DNP           Oregon St.         DNP           vs. Arizona         DNP           vs. Oregon St.         DNP           vs. Tenford         DNP           vs. Stanford         DNP           vs. Nebraska         DNP												
Oregon St.         DNP           vs. Arizona         DNP           vs. Oregon St.         DNP           vs. Stanford         DNP           vs. Nebraska         DNP												
vs. Arizona         DNP           vs. Oregon St.         DNP           vs. Stanford         DNP           vs. Nebraska         DNP												
vs. Oregon St. DNP vs. Stanford DNP vs. Nebraska DNP	Oregon St.											
vs. Stanford DNP vs. Nebraska DNP												
vs. Nebraska DNP												
at Texas DNP												
	at Texas	DNP										

Opponent	Min	FG-A	3PT-A	FT-A	O-D-T	PF	Α	TO	BS	ST	PTS
Mount St. Mary's	26	2-7	1-2	2-2	2-6-8	0	3	2	0	3	7
at MTSU	22	4-9	4-6	0-0	1-1-2	4	2	0	0	4	12
Stetson	21	2-4	1-3	3-9	4-2-6	0	0	0	0	1	8
at Virginia	35	6-12	2-4	3-4	1-2-3	2	2	1	0	0	17
Morehead St.	29	4-9	3-7	3-4	2-3-5	1	1	1	0	0	14
Grambling St.	27	2-7	2-5	3-4	1-4-5	2	1	0	0	1	9
Austin Peay	28	4-7	1-3	1-2	3-6-9	1	3	2	0	3	10
Charlotte	31	5-8	3-4	3-5	1-4-5	1	3	0	0	2	16
Samford	29	3-10	2-6	4-4	1-3-4	2	1	3	0	2	12
Winthrop	27	4-8	2-5	1-3	1-3-4	3	3	2	0	2	11
Louisville	35	3-8	3-6	3-4	0-1-1	2	4	0	0	1	12
at Cal	26	0-4	0-3	3-4	1-4-5	4	0	1	0	0	3
at S. Carolina	17	0-3	0-1	0-0	1-0-1	2	0	0	0	0	0
Tennessee	26	3-7	3-6	2-2	0-5-5	2	4	0	0	1	11
at Alabama	31	4-12	3-8	0-0	2-3-5	3	1	3	0	0	11
at Florida	28	4-6	2-3	2-2	0-4-4	3	1	1	0	3	12
Texas A&M	32	5-8	3-5	2-2	4-1-5	3	3	3	0	0	15
at LSU	35	2-11	1-7	6-8	3-0-3	4	0	0	0	3	11
Auburn	27	5-10	4-8	3-4	1-4-5	2	1	3	1	1	17
at Missouri	22	4-9	0-4	1-1	0-0-0	3	2	3	0	4	9
Florida	18	2-6	0-1	1-2	3-1-4	5	2	2	0	0	5
Alabama	37	5-13	4-7	0-0	1-5-6	1	4	0	1	1	14
at Arkansas	33	2-7	2-4	0-0	1-0-1	1	2	1	0	2	6
Miss. State											
at Ole Miss											
S. Carolina											
Georgia											
at Vandv											





@rhyne.howard



@howard\_rhyne



## RHYNE HOWARD

#10 • GUARD • SOPH • 6-2

**CLEVELAND, TENN./BRADLEY CENTRAL HS** 

#### **GENERAL**

Started her time in Lexington as a highly touted recruit from Bradley Central High School in Cleveland, Tenn. ... Spent time in the summer of 2018 playing for USA Basketball's U18 National Team, helping USA win gold and was named the tournament's MVP ... Unanimous national freshman of the year in 2019 after making an immediate impact with her ability to score and incredible size at guard ... Was the 2018 Tennessee Gatorade Player of the Year and Tennessee Miss Basketball ... Picked Kentucky over South Carolina and Purdue.

- 2x SEC Player of the Week
- espnW National Player of the Week
- 8X SEC Freshman of the Week
- USBWA National Freshman of the Week
- SEC Freshman of the Year by league coaches (2019)
- All-SEC First Team by league coaches (2019)
- All-SEC Second Team by Associated Press (2019) SEC All-Freshman Team by league coaches (2019)
- SEC Newcomer of the Year by Associated Press (2019) espnW National Freshman of the Year (2019) WBCA National Freshman of the Year (2019)
- USBWA National Freshman of the Year (2019)
- WBCA All-America Honorable Mention (2019)

#### 2019-20 (SOPHOMORE)

In season opener against Mount St. Mary's, recorded a team-high 14 points, 11 rebounds, five assists and five steals, tabbing her sixth double-double of her career... Scored a game-high 24 points with five rebounds against Stetson, including 12 of UK's first 13 points in the first quarter... Howard recorded her second double-double of the season at Virginia, scoring 13 points, including 10 in the second half, and 11 rebounds... Posted 27 points against Grambling State, including recording four 3-pointers, added five rebounds and two assists... Scored 29 points against Austin Peay, adding seven rebounds and four steals... Scored 30 points against Samford on 11-of-19 shoooting and 5-of-8 3FG, added six rebounds three assists and three steals... Scored a game-high 26 points against Louisville, including 20 points in the first half, added four rebounds... Scored a game-high 29 points at Cal, including 24 points in the second half, added five rebounds and three assists... Recorded a game-high 28 points at South Carolina and led UK with six rebounds, two assists and one block... Scored 37 points against Tennessee on 12-of-27 shooting, including seven 3-pointers, adding team highs with nine rebounds, five assists, three steals and two blocks... Scored a school-record tying 43 points at Alabama on 7-of-11 3FG and 14-of-21 FG, while also leading the team with six rebounds, five steals and two blocks... Logged her third double-double of the season with a game-high 24 points and 11 rebounds against Texas A&M... Scored a game-high 26 points at LSU, adding 12 rebounds and five steal ... Fractured her left pinky finger vs. Auburn and is out until mid-February... Returned to action at Arkansas after sitting out three games becuase of injury, scoring 20 points with three rebounds, two steals and two assists.

	CAREER HIGHS
POINTS:	43 AT ALABAMA, 1/9/20
FGM:	14 AT ALABAMA, 1/9/20
FGA:	27 vs. Tennessee, 1/5/20
FTM:	8(3x) LAST AT LSU, 1/19/20
FTA:	13 ат Аlавама, 1/9/20
3FGM:	7(3x) last at Alabama, 1/9/20
3FGA:	14 AT LSU, 1/19/20
O-REBOUNDS:	8 AT LSU, 1/19/20
D-REBOUNDS:	8(4x) last vs. Texas A&M, 1/16/20
TOTAL REBOUNDS:	15 vs. Sacred Heart, 12/29/18
ASSISTS:	7 vs. Vanderbilt, 01/03/19
BLOCKS:	3(3x) LAST VS. AUSTIN PEAY, 12/01/19
STEALS:	7 vs. Rhode Island, 12/06/18
MINUTES:	39 vs. UCLA, 11/23/18

	SEASON HIGHS
POINTS:	43 AT ALABAMA, 1/9/20
FGM:	14 AT ALABAMA, 1/9/20
FGA:	27 vs. Tennessee, 1/5/20
FTM:	8(3x) last at LSU, 1/19/20
FTA:	13 AT ALABAMA, 1/9/20
3FGM:	7(2x) last at Alabama, 1/9/20
3FGA:	14 AT LSU, 1/19/20
O-REBOUNDS:	8 AT LSU, 1/19/20
D-REBOUNDS:	8(2x) last vs. Texas A&M, 1/16/20
TOTAL REBOUNDS:	12 AT LSU, 1/19/20
ASSISTS:	5(2x) last vs. Tennessee, 1/5/20
BLOCKS:	3(2x) LAST VS. AUSTIN PEAY, 12/01/19
STEALS:	5(3x) last at LSU, 1/19/20
MINUTES:	38(2x) last at Alabama, 1/9/20

	CAREER STATS															
Year	GP-GS	MIN	FG-FGA	PCT	3FG-FGA	PCT	FT-FTA	PCT	OFF-DEF	TOT-AVG	PF-FO	Α	то	BLK	ST	PTS-AVG
2018-19	32-32	990-30.9	190-426	.446	74-191	.387	71-105	.676	81-131	212-6.6	86-2	75	78	22	68	525-16.4
2019-20	20-20	613-30.7	156-361	.432	62-167	.371	87-111	.784	48-75	123-6.2	50-0	51	44	22	47	461-23.1
TOTAL	52-52	1603-30.8	346-787	.440	136-358	.380	158-216	.731	129-206	335-6.4	136-2	126	122	44	115	986-19.0

#### 2018-19 (FRESHMAN)

Unanimous national freshman of the year after one of the best rookie seasons in program history ... Averaged a team-best 16.4 points and 6.6 rebounds per game while she ranked second with 74 3s made and 68 steals and third with 75 assists and 22 blocks ... Earned countless honors during the year, including setting the school and league record for most SEC Freshman of the Week honors in a season ... put herself in elite company this season as she is only the second freshman in program history to lead the Wildcats in scoring and rebounding as a rookie, joining UK All-American Valerie Still ... Scored in double figures in 26 games with 20 or more points in 10 games and five double-doubles while she was the only freshman in the country with 500+ points, 70+ 3s, 75+ assists and 65+ steals ... Ranked third among freshmen nationally in points and points per game ... All over nearly every UK freshman single-season record, sitting second in points, second in points per game, fourth in rebounds per game, first in 3-pointers made, third in 3-point field goal percentage, third in steals, second in double-figure scoring games and fifth in double-figure rebounding games ... The first UK freshman in the Matthew Mitchell era to score at least 10 points in each of her first 10 games ... Had a four-game stretch of scoring 17+ points with 19 points and five 3s against Auburn before 23 points and four 3s vs. Alabama ... Followed with 18 points and 14 rebounds against Arkansas, hitting the game-winning shot with 1.3 second left and then getting a steal to clinch the win ... Had 17 points with four rebounds and three steals in Kentucky's win at top-15 ranked South Carolina ... Against Missouri in the SEC Tournament, scored 21 points after halftime to charge a UK comeback finishing the game with 11 made field goals and 25 points ... In season opener vs. Alabama State scored 15 points which was fifth most by a player in their varsity debut in program history ... Led the team with 29 points vs. Southern, the first time a freshman scored as many since 2014, while she went 7-of-11 from 3, which tied program leader Sara Potts for most 3s scored in a game ... Played key role in Paradise Jam, earned MVP of the Island Division... Played 23 minutes vs. USF, led UK with 18 points on 7-of-11 shooting, including two 3s while she played 39 minutes vs. UCLA with 20 points, seven rebounds, six steals ... In final game of the Paradise Jam vs. UNC, led UK with 25 points, including 4-of-6 from long range, 12 rebounds, which marked her first career double-double ... Had five double-doubles on the year ... Played 38 minutes at Louisville, led UK in scoring, rebounds and assists, with 25, 10 and six, respectively ... Hit three 3s and scored 15 points in her first NCAA Tournament game vs. Princeton leading UK with five rebounds and had four assists ... Led UK with 21 points at NC State in the NCAA Second Round, 15 of her 21 points were recorded in the first half with seven rebounds and three steals to lead the team in both.

#### **HIGH SCHOOL**

Named 2018 Tennessee Gatorade Player of the Year and Tennessee Miss Basketball after a brilliant senior season at Bradley Central High School ... Was tabbed one of 24 players to the 2018 Jordan Brand Classic game, scoring 13 points to lead the White team ... Was a McDonald's All-America Game nominee and was named to 2018 Naismith Trophy Preseason and Midseason Watch Lists ... All-Star Girl's Report ranked her as the eighth best player overall in the 2018 class evaluating her as "super athletic, leaper, strong, explosive in open court, finishes in traffic, likes up tempo game" ... Five-star prospect according to ESPN.com, which ranked her as the 10th best guard and 31st best overall player in the 2018 class ... ESPN.com evaluates her as, "athletic, versatile combo-guard that brings size to the back court; explosive in up-tempo game, attacks rim off dribble; elevates in mid-range game; quick-leaper, active on glass, mismatch producer; an elite prospect in the class of 2018" ... ProspectsNation.com ranked her as the 18th best player in the 2018 class ... Helped Bradley Central to over 30 wins as a senior including a appearance in the Class AA State Tournament . Was brilliant in leading the Bearettes to the state tournament, scoring 41 points on 16-of-25 shooting in the District 5-AAA championship before scoring 32 points on 14-of-17 shooting with six steals, five assists, four rebounds and two blocks in the Region 1-AAA quarterfinal ... Also helped the Bearettes clinch the sectional championship with 27 points and 15 rebounds for her 11th double-double of the season ... Posted 22.2 points per game, 7.7 rebounds per game, 5.3 steals per game and 4.1 assists per game as a senior shooting 54 percent from the field with 758 total points ... Averaged 19.6 points per game, 7.2 rebounds per game, 4.6 steals per game, 3.8 assists per game and 1.2 blocks per game as a junior ... Scored 647 points in 2016-17 for the Bears, hitting 55 percent from the field, 40 percent from 3 and 74 percent from the free throw line ... Her 153 steals as a junior ranked third overall in the state of Tennessee ... Was named 2017 TSSAA Class AAA Miss Basketball runner up ... Unanimous District 5 AAA Player of the Year in 2016 and 2017 and two-time Tennessee Sports Writer's Association All-State honoree ... Led Bradley Central to an undefeated regular season and state tournament appearance in 2016 averaging 18.5 points per game ... Added 233 rebounds (6.8 per game), 154 assists, 117 steals and 47 blocks her sophomore year, hitting 56 percent from the field and 40 percent from long range ... Named the Region 3-AAA MVP as a sophomore and junior ... Played AAU basketball with the FBC United under coach Keisha Hunt.

#### **PERSONAL**

Place of Birth: Chattanooga, Tenn. ... Parent(s): Rhvonja "RJ" Avery and James Howard ... Siblings: Two brothers, RaShawn Avery and James Howard, Jr.; Two sisters, Love Howard and Takema Sexton ... Major: Pre-Civil Engineering ... Shooting Hand: Right.

EVTBA CTATE
EXTRA STATS

	19-20	Career		19-20	Career
Scored 10+ Points	18	44	Double-doubles	4	9
Scored 15+ Points	14	36	3+ Assists	8	20
Scored 20+ Points	14	24	2+ Steals	13	28
Scored 25+ Points	9	14	Led UK in Scoring	15	31
Scored 30+ Points	3	3	Led UK in Rebounds	9	28
Scored 35+ Points	2	2	Led UK in Assists	8	14
Scored 40+ Points	1	1	Led UK in Steals	11	19
Made 3+ 3FG	10	22	Led UK in Blocks	7	16
Double-figure Rebs	4	10			

#### **GAME-BY-GAME STATS**

Opponent	Min	FG-A	3PT-A	FT-A	O-D-T	PF	Α	TO	BS	ST	PTS
Alabama State	20	5-11	3-5	2-2	3-3-6	3	3	3	3	3	15
Southern	28	10-17	7-11	2-2	1-3-4	1	4	4	1	1	29
Virginia	27	3-10	1-5	4-5	1-6-7	1	2	1	2	1	1:
Hight Point	25	4-12	2-5	0-0	2-4-6	4	2	3	2	0	10
vs. USF	23	7-11	2-3	2-5	0-3-3	3	0	3	0	0	18
vs. UCLA	39	8-17	2-5	2-5	3-4-7	3	1	4	1	6	20
vs. UNC	33	8-16	4-6	5-7	5-7-12	2	1	4	1	3	25
Morehead St.	30	5-10	2-5	5-7	3-7-10	4	2	2	2	4	17
Rhode Island	30	7-15	2-5	3-3	4-3-7	0	1	1	0	7	19
at Louisville	38	9-17	1-2	6-7	2-8-10	4	6	5	0	1	25
MTSU	26	3-4	0-0	2-2	1-3-4	1	3	1	1	1	8
W. Carolina	29	6-14	3-10	3-4	4-4-8	1	3	0	0	3	18
Murray St.	24	9-13	5-8	2-2	2-2-4	1	2	0	0	1	25
Sacred Heart	31	2-15	0-6	3-4	7-8-15	2	4	2	0	1	7
Vanderbilt	29	5-12	2-9	4-5	3-1-4	2	7	1	1	1	16
at Miss. St.	33	6-14	2-7	1-2	2-3-5	3	4	4	2	6	15
at Tennessee	14	3-8	0-1	0-0	4-1-5	5	1	3	0	1	E
Ole Miss	35	7-20	5-13	1-1	5-6-11	4	4	5	0	1	20
at LSU	DNP										
Missouri	32	1-8	1-4	1-4	3-5-8	1	1	3	0	2	4
at Texas A&M	36	7-15	5-10	2-3	4-4-8	4	2	1	0	4	21
S. Carolina	32	7-18	2-8	0-0	1-2-3	3	0	3	1	0	16
Florida	36	7-17	0-5	2-4	3-2-5	3	1	1	0	1	16
at Auburn	34	6-12	5-7	2-2	0-4-4	4	6	2	0	3	19
at Alabama	33	9-14	4-6	1-2	0-3-3	3	1	2	1	3	23
Arkansas	35	7-15	3-8	1-2	7-7-14	4	4	1	1	3	18
at S. Carolina	37	6-12	2-4	3-3	1-3-4	3	2	7	0	3	17
LSU	34	4-10	1-3	3-3	1-4-5	4	1	3	1	2	12
Texas A&M	22	3-11	1-5	0-0	0-3-3	5	0	2	1	1	7
at Georgia	34	3-9	1-4	0-3	2-7-9	1	2	3	0	2	7
vs. Missouri	38	11-19	0-6	3-4	4-2-6	4	0	1	0	0	25
vs. Princeton	36	4-9	3-6	4-8	1-4-5	2	4	1	1	1	15
at NC State	37	8-21	3-9	2-4	2-5-7	1	1	2	0	3	21

(Sophomore	-	2019-2	2
------------	---	--------	---

Opponent	Min	FG-A	3PT-A	FT-A	O-D-T	PF	Α	то	BS	ST	PTS
Mount St. Mary's	31	4-16	2-8	4-5	4-7-11	3	5	2	2	5	14
at MTSU	26	2-10	2-7	3-4	0-1-1	4	1	2	3	0	9
Stetson	34	11-21	2-8	0-0	3-2-5	3	2	2	1	1	24
at Virginia	25	4-14	2-6	3-3	3-8-11	3	2	6	0	3	13
Morehead St.	21	9-20	5-11	1-2	3-3-6	3	3	0	0	4	24
Grambling St.	34	8-20	4-13	7-8	0-5-5	2	2	1	1	0	27
Austin Peay	30	6-14	2-6	0-0	1-3-4	1	3	2	3	2	14
Charlotte	32	10-18	2-7	7-8	2-5-7	0	2	1	0	4	29
Samford	31	11-19	5-8	3-4	1-5-6	1	3	1	0	3	30
Winthrop	13	4-8	4-4	0-0	0-0-0	2	2	4	1	1	12
Louisville	38	9-23	1-5	7-8	1-3-4	3	2	5	0	2	26
at Cal	30	10-24	4-10	5-5	3-2-5	3	3	1	1	0	29
at S. Carolina	37	8-17	4-8	8-11	3-3-6	4	2	6	1	1	28
Tennessee	35	12-27	7-13	6-9	5-4-9	1	5	2	2	3	37
at Alabama	38	14-21	7-11	8-13	2-4-6	3	1	3	2	5	43
at Florida	31	8-14	0-1	6-6	3-3-6	3	1	2	1	2	22
Texas A&M	29	9-19	3-10	3-4	3-8-11	2	4	1	2	1	24
at LSU	37	7-22	4-14	8-10	8-4-12	3	2	0	1	5	26
Auburn	29	3-13	1-7	3-4	3-2-5	2	4	0	1	3	10
at Missouri	DNP										
Florida	DNP										
Alabama	DNP										
at Arkansas	26	7-21	1-10	5-7	0-3-3	4	2	3	0	2	20
Miss. State											
at Ole Miss											
S. Carolina											
Georgia											
at Vandy											





@emma\_king34



@emma\_king34



## **EMMA KING**

#34 • GUARD • FR • 5-10

STANFORD, KY./LINCOLN COUNTY HS

#### **GENERAL**

Impressive shooting guard that will come to Lexington with a reputation as a sharp shooter from long range and bring instant offense to the Wildcats ... Can also create off the dribble and score in a variety of ways ... Born and raised in the Commonwealth of Kentucky and has always been a Kentucky fan, dreaming of playing for the Wildcats ... Chose Kentucky over Wisconsin, Florida, Dayton and Louisville.

#### 2019-20 (FRESHMAN)

In her career debut against Mount St. Mary's, scored seven points, hitting two 3s.

#### **HIGH SCHOOL**

A three-star prospect by ESPN.com and ProspectsNation.com ... Led Lincoln County in scoring as a senior averaging 18.5 points per game and 7.3 rebounds per game while hitting 44.3 percent from the field and 38.2 percent from long range ... Was an 83.9 percent free-throw shooter as a senior, hitting 104 of 124 from the charity stripe ... Strong senior campaign led her to 2018-19 ALL-USA Kentucky Girls Basketball Team and was named to the Kentucky-Indiana All-Star Classic roster ... Played in all 32 games her junior year for Cassandra McWhorter at Lincoln County High School ... Led the Patriots to the 12th Region championship game as a junior and regional semifinal as a senior ... Averaged 20.6 points with 5.0 rebounds per game as a junior and showed off her impressive shooting skills, hitting 45.6 percent from the field and 37.3 percent from long range with a team-best 60 made 3s ... Strong junior season led her to be named all-state second-team by the Lexington Herald-Leader and Associated Press ... Averaged 17.9 points and 4.5 rebounds per game as a sophomore hitting 38.1 percent from the field and 30.5 percent from long range with a team-best 58 makes from long range ... Scored her 1,000 career point in high school as a sophomore where she averaged 15.2 points per game and hit 39.9 percent from the field ... Ended her high school career with over 2,500 career points and 750 rebounds ... Played for Kentucky Premier and helped the U17 Team win the Nike National Championship in July ... ESPN.com evaluated her at the Nike Tournament as a "agile off-guard who brings smooth release on jumper with range behind the arm; creates off the dribble, penetrates and passes in traffic; knocks down the jumper off of screens".

#### **PERSONAL**

Place of Birth: Danville, Ky. ... Parent(s): Eric and Nancy King ... Siblings: Two older sisters, Katie and Jenna ... Major: Pre-Clinical Laboratory Sciences ... Shooting Hand: Right

	CAREER HIGHS
POINTS:	7 vs. Mount St. Mary's, 11/05/19
FGM:	2 vs. Mount St. Mary's, 11/05/19
FGA:	5(2x) last at Missouri, 1/30/20
FTM:	1(3x) LAST VS. WINTHROP, 12/11/19
FTA:	2(2x) LAST VS. WINTHROP, 12/11/19
3FGM:	2 vs. Mount St. Mary's, 11/05/19
3FGA:	5 vs. Mount St. Mary's, 11/05/19
O-REBOUNDS:	<u> </u>
D-REBOUNDS:	2 vs. Winthrop, 12/11/19
TOTAL REBOUNDS:	2 vs. Winthrop, 12/11/19
Assists:	2(2x) LAST VS. WINTHROP, 12/11/19
BLOCKS:	<u> </u>
STEALS:	<u> </u>
MINUTES:	17 vs. Winthrop, 12/11/19

9	SEASON HIGHS
POINTS:	7 vs. Mount St. Mary's, 11/05/19
FGM:	2 vs. Mount St. Mary's, 11/05/19
FGA:	5(2x) last at Missouri, 1/30/20
FTM:	1(3x) LAST VS. WINTHROP, 12/11/19
FTA:	2(2x) LAST VS. WINTHROP, 12/11/19
3FGM:	2 vs. Mount St. Mary's, 11/05/19
3FGA:	5 vs. Mount St. Mary's, 11/05/19
O-REBOUNDS:	<u>-</u>
D-REBOUNDS:	2 vs. Winthrop, 12/11/19
TOTAL REBOUNDS:	2 vs. Winthrop, 12/11/19
ASSISTS:	2(2x) LAST VS. WINTHROP, 12/11/19
BLOCKS:	<u>-</u>
STEALS:	<u>-</u>
MINUTES:	17 vs. Winthrop, 12/11/19

	CAREER STATS															
Year	GP-GS	MIN	FG-FGA	PCT	3FG-FGA	PCT	FT-FTA	PCT	OFF-DEF	TOT-AVG	PF-FO	Α	то	BLK	ST	PTS-AVG
2019-20	12-0	93-7.8	7-25	.280	4-16	.250	3-5	.600	0-3	3-0.3	8-0	5	4	0	1	21-1.8
TOTAL	12-0	93-7.8	7-25	.280	4-16	.250	3-5	.600	0-3	3-0.3	8-0	5	4	0	1	21-1.8

## **GAME-BY-GAME STATS**

(Freshman - 2019-	-20)										
Opponent	Min	FG-A	3PT-A	FT-A	O-D-T	PF	Α	TO	BS	ST	PTS
Mount St. Mary's	12	2-5	2-5	1-2	0-0-0	1	0	0	0	0	7
at MTSU	1	0-0	0-0	0-0	0-0-0	0	0	0	0	0	0
Stetson	5	0-0	0-0	0-0	0-0-0	0	0	0	0	0	0
at Virginia	DNP										
Morehead St.	8	0-4	0-3	0-0	0-0-0	2	1	0	0	0	0
Grambling St.	5	1-1	0-0	0-0	0-0-0	2	0	0	0	0	2
Austin Peay	7	1-1	0-0	1-1	0-0-0	1	0	0	0	0	3
Charlotte	6	1-3	1-2	0-0	0-0-0	0	0	0	0	0	3
Samford	10	1-1	1-1	0-0	0-0-0	2	2	1	0	0	3
Winthrop	17	1-3	0-1	1-2	0-2-2	0	2	3	0	0	3
Louisville	DNP										
at Cal	DNP										
at S. Carolina	DNP										
Tennessee	DNP										
at Alabama	DNP										
at Florida	1	0-1	0-1	0-0	0-0-0	0	0	0	0	0	0
Texas A&M	DNP										
at LSU	DNP										
Auburn	DNP										
at Missouri	12	0-5	0-2	0-0	0-1-1	0	0	0	0	1	0
Florida	2	0-1	0-1	0-0	0-0-0	0	0	0	0	0	0
Alabama	DNP										
at Arkansas	DNP										
Miss. State											
at Ole Miss											
S. Carolina											
Georgia											
at Vandy											

## EXTRA STATS ...

	19-20	Career		19-20	Caree
Scored 10+ Points	-	-	3+ Assists	-	-
Scored 15+ Points	-	-	2+ Steals	-	-
Scored 20+ Points	-	-	Led UK in Scoring	-	-
Scored 25+ Points	-	-	Led UK in Rebounds	-	-
Made 3+ 3FG	-	-	Led UK in Assists	-	-
Double-figure Rebs	-	-	Led UK in Steals	-	-
Double-doubles	-	-	Led UK in Blocks	-	-





@ke\_mckinney



@ke\_baby05



# **KEKE MCKINNEY**

#3 • FORWARD • JR • 6-1

**KNOXVILLE, TENN./FULTON HS** 

#### **GENERAL**

All-around athlete that can play multiple positions and really defend the post or the perimeter ... Loves to play fast and get up and down the floor ... Became a vocal leader on the team in her rookie season ... Very active on the glass and can finish through contact in the post ... Chose Kentucky over Tennessee and Mississippi State.

SEC Academic Honor Roll (2018, 2019)

#### 2019-20 (JUNIOR)

Led Kentucky with a career-high four assists and four blocked shots at Middle Tennessee, added six rebounds ... Recorded her first double-double in her career with 10 points and 10 rebounds against Stetson, added four assists and two blocks... Scored nine points with six rebounds, three steals and four blocks against Grambling State... Scored 12 points against Austin Peay going 5-of-7 from the field, adding four rebounds... Recorded nine points against Louisville, went 3-of-5 from long range... McKinney played 29 minutes scoring a career-high 13 points on 6-of-6 from the field and 1-of-1 from the arc, adding a team-high eight rebounds... Scored nine points against Alabama, grabbing six boards and recording a career-tying five blocks.

#### 2018-19 (SOPHOMORE)

Played in 31 of the team's 33 games missing two due to injury ... Started 28 games averaging 4.3 points and 4.9 rebounds per game while earning a team-best 29 blocks with 33 steals and 34 assists ... Recorded five or more rebounds in 18 games while she had seven or more in nine games ... Posted a season-best 10 rebounds against South Carolina ... Scored five or more points in 15 games with two double-digit scoring performances ... Had three or more blocks in four games including a season-best five blocks against Middle Tennessee ... Hit 33.1 percent from the field knocking down 11 3s ... Led UK in rebounding nine times during the season and in blocks 13 times ... Scored 10 points vs. USF in first game of Paradise Jam, including two 3s ... Posted five rebounds in final game of Paradise Jam vs. UNC ... Played 27 minutes vs. MTSU, scored a careerhigh 13 points on 6-of-10 shooting and a 3, recorded a career-high five blocks, charted three boards, two assists and a steal ... Led the Wildcats with three steals and one block at LSU, post-

	CAREER HIGHS
POINTS:	13(2x) last vs. Auburn, 1/27/20
FGM:	6(3x) LAST VS. AUBURN, 1/27/20
FGA:	12 vs. South Carolina, 01/21/18
FTM:	4(2x) last vs. Alabama St., 11/07/18
FTA:	5 vs. Austin Peay, 12/01/19
3FGM:	3 vs. Louisville, 12/15/19
3FGA:	5 vs. USF, 11/22/18
O-REBOUNDS:	6 vs. Virginia, 11/15/18
D-REBOUNDS:	9 AT ARKANSAS, 01/29/18
TOTAL REBOUNDS:	12 AT ARKANSAS, 01/29/18
ASSISTS:	4(3) LAST VS. STETSON, 11/13/19
BLOCKS:	5(2x) last vs. Alabama, 2/6/20
STEALS:	4 vs. Winthrop, 12/11/19
MINUTES:	36 AT SOUTH CAROLINA, 1/2/20

	SEASON HIGHS
POINTS:	13 vs. Auburn, 1/27/20
FGM:	6 vs. Auburn, 1/27/20
FGA:	8(3x) last vs. Alabama, 2/6/20
FTM:	3 vs. Stetson, 11/13/19
FTA:	5 vs. Austin Peay, 12/01/19
3FGM:	3 vs. Louisville, 12/15/19
3FGA:	4(2x) last vs. Alabama, 2/6/20
O-REBOUNDS:	5 at South Carolina, 1/2/20
D-REBOUNDS:	6(2x) LAST VS. AUBURN, 1/27/20
TOTAL REBOUNDS:	10 vs. Stetson, 11/13/19
ASSISTS:	4(2x) last vs. Stetson, 11/13/19
Вьоскя:	5 vs. Alabama, 2/6/20
STEALS:	4 vs. Winthrop, 12/11/19
MINUTES:	36 AT SOUTH CAROLINA, 1/2/20
1	

	CAREER STATS															
Year	GP-GS	MIN	FG-FGA	PCT	3FG-FGA	PCT	FT-FTA	PCT	OFF-DEF	TOT-AVG	PF-FO	Α	то	BLK	ST	PTS-AVG
2017-18	30-17	601-20.0	52-136	.382	13-48	.271	23-30	.767	45-65	110-3.7	61-2	20	45	14	20	140-4.7
2018-19	31-28	754-24.3	52-157	.331	11-55	.200	18-32	.563	62-90	152-4.9	62-0	34	40	29	33	133-4.3
2019-20	19-16	547-28.8	52-102	.510	14-39	.359	10-20	.500	37-55	92-4.8	36-0	26	30	35	20	128-6.7
TOTAL	80-61	1902-23.8	156-395	.395	38-142	.268	51-82	.622	144-210	354-4.4	159-2	80	115	78	73	401-5.0

ed five boards and six points, including a 3 in the final 20 seconds to secure a Kentucky win.

#### 2017-18 (FRESHMAN)

Played in 30 games with 17 starts averaging 20 minutes per game ... Averaged 4.7 points and 3.7 rebounds per game ... Added 13 3-pointers, 20 assists, 20 steals and 14 blocks ... Scored 10 or more points four times all during conference play ... Led Kentucky in rebounding six times, in blocks six times and in steals three times ... Had five or more rebounds in 13 games and scored seven or more points 12 times ... First double-figure performance was 12 points with seven rebounds against South Carolina before 12 points and five rebounds against Alabama ... Had 10 points, including two 3s, against LSU ... Scored 11 points going 4-for-4 from the charity stripe against Arkansas at home ... Had a season-best 12 rebounds at Arkansas adding six points ... Missed both games in the SEC Tournament due to injury ... Averaged 6.0 points and 4.6 rebounds per game during league play ... Recorded a career-high four assists vs. Auburn to go with nine points and seven boards ... Strong from the free-throw line going 23-for-30 during the year.

#### **HIGH SCHOOL**

An impressive wing that led Fulton High School to a state tournament berth and 27 wins her senior season, averaging a double-double with over 16 points and 11 rebounds per game ... Also averaged two rebounds, two steals and three blocks per game as a senior for the Falcons ... Was named to the 2016-17 PrepXtra Girls Basketball Team and to the Tennessee Sports Writers Association All-State team as a senior ... Averaged 18 points, 11 rebounds, three assists and three blocks per game her junior season under head coach John Fisher ... Her strong junior season led Fulton High School to the Class AA state sectional for the third consecutive season ... Was named the District 3 AA Co-Most Valuable Player and a Class AA All-State honoree by the TSWA as a junior ... Helped the Falcons to a state runner-up showing in 2013-14 ... Named a 2017 McDonald's All-America nominee ... Ranked as a four-star wing by ProspectsNation.com, which listed her the 62nd best player in the nation and the 11th best wing ... Also a four-star prospect by ESPN.com, which tabbed her the 88th overall player in the 2017 class, including the 17th best wing ... Shined over the summer on the AAU circuit with the Tennessee Fight under head coach Tom Insell ... All-around athlete as she played volleyball for three years and was a two-year all-district honoree in volleyball ... Active outside of sports a member of the National Honors Society while also active in her school's theatre and community service.

#### **PERSONAL**

Place of Birth: Knoxville, Tenn. ... Parent(s): Shauna McKinney ... Siblings: One brother, Dashaun McKinney, three sisters, Alexondria McKinney, Nana Francis and DaiAunna Dover ... Major: Social Work with a minor in Psychology ... Shooting Hand: Right

#### EXTRA STATS ... 19-20 Career 19-20 Career Scored 10+ Points 3 9 2+ Steals 3 15 Scored 15+ Points Led UK in Scoring Scored 20+ Points Led UK in Rebounds 21 6 Made 3+ 3FG 1 1 Led UK in Assists 1 1 3 Led UK in Steals Double-figure Rebs 1 1 7 Double-doubles Led UK in Blocks 1 12 31 3 7 3+ Assists

#### **GAME-BY-GAME STATS**

Opponent	Min	FG-A	3PT-A	FT-Δ	O-D-T	PF	Α	TO	BS	ST	PTS
Sacramento St.	12	1-5	0-3	1-2	1-1-2	1	0	1	0	2	3
Gardner-Webb	18	3-9	1-3	0-0	5-2-7	1	0	1	0	0	7
at Montana	15	0-2	0-1	0-0	0-2-2	4	1	0	0	1	0
at Washington St.	12	0-1	0-1	0-0	0-0-0	1	0	0	0	0	0
Morehead St.	20	2-5	0-1	1-2	3-3-6	3	0	2	3	1	5
Marshall	23	2-6	1-1	2-4	2-3-5	2	1	2	1	1	7
at Baylor	15	0-2	0-1	0-0	0-1-1	2	1	0	0	0	0
Tennessee Tech	21	4-5	1-1	0-0	1-4-5	0	1	0	2	0	9
Evansville	15	1-4	0-2	0-0	3-1-4	2	1	2	0	0	2
at FGCU	5	0-2	0-0	0-0	0-0-0	1	0	1	0	0	0
at Miami (Fla.)	4	0-1	0-0	0-0	0-1-1	0	0	1	0	1	0
Louisville	8	1-2	1-1	0-0	0-1-1	4	0	3	0	0	3
California	15	0-3	0-1	0-0	0-0-0	0	0	1	0	1	0
at MTSU	19	2-4	2-4	2-2	0-2-2	2	0	2	0	0	8
Tennessee	16	0-5	0-2	0-0	0-0-0	0	1	3	1	1	0
at TAMU	22	1-4	0-2	0-0	1-4-5	3	0	1	0	2	2
Georgia	20	1-6	1-3	0-0	0-2-2	2	0	2	1	1	3
at Florida	7	0-2	0-1	0-0	1-0-1	0	0	1	0	0	0
at Vanderbilt	26	3-6	1-3	2-2	3-3-6	3	0	2	0	1	9
South Carolina	32	5-12	1-3	1-1	5-2-7	3	1	2	2	1	12
Alabama	35	6-7	0-1	0-0	2-3-5	1	1	2	0	0	12
at Arkansas	27	3-5	0-0	0-0	3-9-12	4	2	3	1	2	6
Auburn	35	3-9	0-2	3-4	4-3-7	1	4	2	1	2	9
LSU	34	4-5	2-3	0-0	1-2-3	5	2	3	1	0	10
at Missouri	27	3-6	0-1	1-1	1-2-3	5	0	1	0	1	7
at Mississippi St.	29	1-3	1-3	0-0	1-4-5	3	1	3	0	0	3
Arkansas	21	3-6	1-2	4-4	4-0-4	0	0	1	0	1	11
at South Carolina	18	0-2	0-1	1-2	1-4-5	4	0	1	1	1	1
at Ole Miss	22	3-7	0-1	3-4	3-3-6	2	2	0	0	0	9
Mississippi St.	29	0-0	0-0	2-2	0-3-3	2	1	2	0	0	2
vs. Alabama	DNP										
vs. Miss. State	DNP										

Opponent	Min	FG-A	3PT-A	FT-A	O-D-T	PF	Α	TO	BS	ST	PTS
Alabama State	24	1-4	1-3	4-4	3-4-7	3	2	3	3	2	7
Southern	24	2-4	0-1	1-2	0-5-5	0	3	1	2	3	5
Virginia	26	1-5	0-2	0-0	6-1-7	3	0	3	0	1	2
Hight Point	24	2-4	1-1	1-4	3-6-9	2	0	1	3	1	6
vs. USF	22	3-7	2-5	2-2	1-1-2	1	0	1	0	0	10
vs. UCLA	35	1-4	0-0	0-0	1-2-3	3	1	2	1	2	2
vs. UNC	28	0-4	0-1	0-0	3-2-5	3	1	1	0	1	0
Morehead St.	16	1-1	0-0	0-0	0-1-1	1	0	1	1	1	2
Rhode Island	22	1-5	0-3	0-0	2-5-7	0	1	2	0	3	2
at Louisville	32	2-8	1-4	0-0	5-3-8	4	0	1	1	0	5
MTSU	27	6-10	1-2	0-1	0-3-3	1	2	0	5	1	13
W. Carolina	17	3-7	0-1	0-0	2-3-5	0	1	2	1	1	6
Murray St.	22	0-3	0-1	1-2	0-4-4	0	3	2	0	3	1
Sacred Heart	23	4-8	0-1	1-2	2-3-5	4	0	2	0	0	9
Vanderbilt	26	4-7	1-2	0-0	0-3-3	2	1	2	0	0	9
at Miss. St.	18	2-2	1-1	0-0	3-1-4	4	0	2	1	1	5
at Tennessee	27	0-4	0-3	0-0	4-1-5	1	2	2	0	1	0
Ole Miss	30	3-10	0-0	0-2	2-6-8	2	1	3	3	0	6
at LSU	30	2-5	1-3	1-2	0-5-5	3	3	1	1	3	6
Missouri	24	1-3	0-2	1-2	2-1-3	4	1	0	1	1	3
at Texas A&M	32	4-8	0-2	1-1	5-2-7	2	1	0	1	0	9
S. Carolina	27	3-5	0-1	0-0	5-5-10	2	0	0	1	0	6
Florida	12	1-4	0-1	0-0	2-2-4	4	1	1	0	2	2
at Auburn	26	1-3	1-1	2-2	2-6-8	4	2	3	0	1	5
at Alabama	25	0-4	0-2	2-2	2-1-3	2	1	2	1	2	2
Arkansas	27	1-9	0-3	0-2	3-3-6	0	1	1	1	1	2
at S. Carolina	23	2-4	1-2	0-0	1-2-3	0	2	0	0	1	5
LSU	27	0-3	0-2	0-0	0-5-5	2	0	1	0	0	0
Texas A&M	29	1-6	0-3	1-2	1-1-2	3	1	0	1	1	3
at Georgia	DNP										
vs. Missouri	DNP										
vs. Princeton	11	0-3	0-0	0-0	0-0-0	1	1	0	0	0	0
at NC State	18	0-3	0-2	0-0	2-3-5	1	2	Ω	1	Λ	0

(Julioi - 2015-20)											
Opponent	Min	FG-A	3PT-A	FT-A	O-D-T	PF	Α	TO	BS	ST	PTS
Mount St. Mary's	27	3-6	0-1	0-0	4-3-7	0	1	1	3	0	6
at MTSU	34	1-5	0-2	0-0	1-5-6	2	4	1	4	1	2
Stetson	32	3-8	1-3	3-4	4-6-10	0	4	0	2	0	10
at Virginia	23	2-5	1-2	0-0	1-2-3	2	0	1	0	2	5
Morehead St.	21	3-4	0-0	0-0	1-1-2	1	0	0	4	1	6
Grambling St.	30	4-8	0-2	1-2	2-4-6	1	2	4	4	3	9
Austin Peay	28	5-7	0-2	2-5	1-3-4	2	2	3	0	1	12
Charlotte	23	3-5	1-2	0-0	0-2-2	0	1	2	0	1	7
Samford	26	3-5	1-2	0-0	1-2-3	1	3	2	2	1	7
Winthrop	24	1-5	0-1	2-3	4-1-5	3	1	0	4	3	4
Louisville	34	3-5	3-4	0-0	0-1-1	1	0	0	1	1	9
at Cal	30	1-4	0-2	0-0	0-5-5	1	1	4	0	1	2
at S. Carolina	36	3-5	1-2	0-0	5-1-6	4	1	2	0	0	7
Tennessee	27	3-4	2-2	0-0	3-1-4	4	1	1	1	1	8
at Alabama	DNP										
at Florida	DNP										
Texas A&M	DNP										
at LSU	DNP										
Auburn	29	6-6	1-1	0-0	2-6-8	1	1	3	1	1	13
at Missouri	30	0-4	0-2	1-2	1-5-6	4	1	2	0	0	1
Florida	24	3-5	1-3	1-2	3-1-4	4	1	3	1	1	8
Alabama	33	4-8	1-4	0-2	3-3-6	2	2	1	5	0	9
at Arkansas	31	1-3	1-2	0-0	1-3-4	3	0	0	4	1	3
Miss. State											
at Ole Miss											
S. Carolina											
Georgia											

(Junior - 2019-20)

at Vandy





@deasiamerrill



@deasia\_merrill



# **DEASIA MERRILL**

#11 • FORWARD • FR • 6-1

**VILLA RICA, GA./VILLA RICA HS** 

#### **GENERAL**

A skilled and physical inside player that should provide immediate depth at forward ... Coaching staff loves her versatility and ability to score all over the floor ... Picked Kentucky over Duke, Pittsburgh, Miami (Fla.), NC State, Rutgers, St. John's, Virginia, Ole Miss and Georgia Tech

#### 2019-20 (FRESHMAN)

Will miss the 2019-20 season after sustaining a torn ACL during preseason practice.

#### HIGH SCHOOL

Is a four-star prospect according to ESPN.com, ProspectsNation.com and All-Star Girls Report ... ESPN.com ranks her as the 66th best player in the 2019 class and the eighth best at the forward position ... ESPN.com evaluated her as a "strong front court prospect that rebounds, handles and passes in transition; offensive game stretches the defense to the arc; hands that can catch and finish plays in traffic; agile stretch-4 performer with deceptive quickness on the perimeter and physical in the paint; rebounds and attacks coast-to-coast in up-tempo game; deep range threat complemented by dribble-drive attack; exploits mismatches" ... Has been a star at Villa Rica High School under Tammy Norred as a three-time Atlanta Journal Constitution First-Team All-State selection while she was honorable mention in 2016 ... Earned Class 5A Player of the Year honors as a senior averaging 25.6 points per game with 15.4 rebounds per game, 6.3 assists per game, 4.2 blocks per game and 5.2 steals per game ... Averaged 16.2 points and 10.5 rebounds per game as a junior adding 3.4 assists and 2.7 steals per game ... Shined her sophomore season with 22.8 points, 10.4 rebounds, 5.8 assists and 1.8 steals per game ... Busted onto the scene with a dominating freshman season, averaging 25.8 points, 13.0 rebounds, 3.1 assists and 1.8 steals per game ... Was named the Georgia AAAAA Regional Player of the Year three times ... Helped guide Villa Rica to the GHSA Girls State Final Four her junior and senior years while the team made state tournament appearances her freshman and sophomore seasons.

#### **PERSONAL**

Place of Birth: Carrollton, Ga. ... Parent(s): Cornelius and Veronica Merrill ... Siblings: Dessiah and Ladarius Merrill ... Major: Undeclared/Exploratory Studies in AS ... Shooting Hand: Right

CAREER HIGHS	
POINTS:	
FGM:	
FGA:	
FTM:	
FTA:	
3FGM:	
3FGA:	
O-REBOUNDS:	
D-REBOUNDS:	
TOTAL REBOUNDS:	
Assists:	
BLOCKS:	
STEALS:	
MINUTES:	

SEASON HIGHS	
POINTS:	_
FGM:	_
FGA:	_
FTM:	_
FTA:	_
3FGM:	_
3FGA:	_
O-REBOUNDS:	_
D-REBOUNDS:	_
TOTAL REBOUNDS:	_
Assists:	_
BLOCKS:	_
STEALS:	_
MINUTES:	_

	CAREER STATS															
Year	GP-GS	MIN	FG-FGA	PCT	3FG-FGA	PCT	FT-FTA	PCT	OFF-DEF	TOT-AVG	PF-FO	Α	то	BLK	ST	PTS-AVG
2019-2	0						D	NP - Inju	ry							
TOTAL																

## **GAME-BY-GAME STATS**

(Freshman - 2019-	-20)										
Opponent	Min	FG-A	3PT-A	FT-A	O-D-T	PF	Α	то	BS	ST	PTS
Mount St. Mary's	DNP										
at MTSU	DNP										
Stetson	DNP										
at Virginia	DNP										
Morehead St.	DNP										
Grambling St.	DNP										
Austin Peay	DNP										
Charlotte	DNP										
Samford	DNP										
Winthrop	DNP										
Louisville	DNP										
at Cal	DNP										
at S. Carolina	DNP										
Tennessee	DNP										
at Alabama	DNP										
at Florida	DNP										
Texas A&M	DNP										
at LSU	DNP										
Auburn	DNP										
at Missouri	DNP										
Florida	DNP										
Alabama	DNP										
at Arkansas	DNP										
Miss. State											
at Ole Miss											
S. Carolina											
Georgia											
at Vandy											

## EXTRA STATS ...

	19-20	Career		19-20	Career
Scored 10+ Points	-	-	3+ Assists	-	-
Scored 15+ Points	-	-	2+ Steals	-	-
Scored 20+ Points	-	-	Led UK in Scoring	-	-
Scored 25+ Points	-	-	Led UK in Rebounds	-	-
Made 3+ 3FG	-	-	Led UK in Assists	-	-
Double-figure Rebs	-	-	Led UK in Steals	-	-
Double-doubles	-	-	Led UK in Blocks	-	-





@aboogie\_nohoodi



@RiP\_MoneyDart



## **AMANDA PASCHAL**

#12 • GUARD • RS-SR • 5-7

## **BROOKLYN, N.Y./CHIPLEY HS/GULF STATE COLLEGE**

#### **GENERAL**

Experienced player that won a junior college national championship ... Missed her second year of junior college with an injury ... Athletic guard that can create for herself and her teammates ... Strong finisher in traffic around the rim ... Hardnosed, tough guard that is strong on both ends of the court ... Choose Kentucky over Wichita State ... Graduated in May of 2019.

SEC Academic Honor Roll (2019)

#### 2019-20 (REDSHIRT SENIOR)

Led Kentucky in points scored for the first time in her career with 16 points at Middle Tennessee, added three assists and two steals...Dished out a career-high eight assists against Morehead State... Recorded a team-high five assists against Austin Peay, leading UK in assists four times this season... Scored 13 points at South Carolina and led UK with three steals... Scored 10 points at Alabama with all 10 points coming in the second quarter, went 4-of-6 FG and 2-of-3 3FG ... Career night against Missouri with 18 points, five rebounds and three assists going 8-of-14 from the field and 1-of-2 from 3.

## 2018-19 (REDSHIRT JUNIOR)

Played in all 33 of the team's games with six starts averaging 17.8 minutes per game ... Averaged 3.6 points and 2.3 rebounds per game with 45 assists and 26 steals ... Led UK in assists three times and rebounding twice ... Played 18 minutes vs. Southern, posting five points leading Kentucky with three steals ... Played 24 minutes in first game of Paradise Jam vs. USF with five points, three rebounds and career-high five assists, shot 12-of-13 from the line in the three-day span ... Played 20 minutes vs. WCU, scoring 11 points on 4-of-6 shooting, including 3-of-3 from the arc, a career-high 3-point makes ... Came out with a lot of energy vs. Florida, grabbed a career-high nine rebounds, scored six points on two 3s, logged a block, a steal and an assist ... Started vs. Princeton with six points, three rebounds and three assists in the NCAA Tournament.

#### 2017-18 (REDSHIRT SOPHOMORE)

	CAREER HIGHS
POINTS:	18 AT MISSOURI, 1/30/20
FGM:	8 AT MISSOURI, 1/30/20
FGA:	14 AT MISSOURI, 1/30/20
FTM:	5(3x) last at Middle Tennessee, 11/10/19
FTA:	7 vs. Mississippi State, 02/25/18
3FGM:	3 vs. WCU, 12/18/18
3FGA:	4(2x) last at Florida, 1/12/20
O-REBOUNDS:	4(3x) LAST vs. Florida, 01/03/19
D-REBOUNDS:	6(2x) last vs. Florida, 2/2/20
TOTAL REBOUNDS:	9(2x) last vs. Austin Peay, 12/01/19
ASSISTS:	8 vs. Morehead, 11/21/19
BLOCKS:	1(5x) last vs. Louisville, 12/15/19
STEALS:	4 vs. Grambling State, 11/26/19
MINUTES:	36(3x) LAST VS. MISSOURI, 03/08/19

S	EASON HIGHS
POINTS:	18 AT MISSOURI, 1/30/20
FGM:	8 AT MISSOURI, 1/30/20
FGA:	14 AT MISSOURI, 1/30/20
FTM:	5 AT MIDDLE TENNESSEE, 11/10/19
FTA:	6 AT MIDDLE TENNESSEE, 11/10/19
3FGM:	2 AT ALABAMA, 1/9/20
3FGA:	4 at Florida, 1/12/20
O-REBOUNDS:	3 vs. Austin Peay, 12/01/19
D-REBOUNDS:	6(2x) last vs. Florida, 2/2/20
TOTAL REBOUNDS:	9 vs. Austin Peay, 12/01/19
ASSISTS:	8 vs. Morehead, 11/21/19
BLOCKS:	1(4x) LAST VS. LOUISVILLE, 12/15/19
STEALS:	4 vs. Grambling State, 11/26/19
MINUTES:	34(3x) last vs. Florida, 2/2/20

	CAREER STATS															
Year	GP-GS	MIN	FG-FGA	PCT	3FG-FGA	PCT	FT-FTA	PCT	OFF-DEF	TOT-AVG	PF-FO	Α	то	BLK	ST	PTS-AVG
2017-18	30-2	501-16.7	53-119	.445	7-23	.304	27-43	.628	29-34	63-2.1	20-0	40	23	0	11	140-4.7
2018-19	33-6	589-17.8	37-123	.301	7-24	.292	38-49	.776	30-45	75-2.3	36-0	45	39	2	26	119-3.6
2019-20	23-14	613-26.7	47-123	.382	9-25	.360	31-41	.756	22-48	70-3.0	43-0	66	30	4	30	134-5.8
TOTAL	86-22	1703-19.8	137-365	.375	23-72	.319	96-133	.722	81-127	208-2.4	99-0	151	92	6	67	393-4.6

Played in 30 of the team's 32 games with two starts ... Averaged 4.7 points per game, 2.1 rebounds per game and had 40 assists during the season ... Shot 44.5 percent from the field and 30.4 percent from long range during the year ... Score in double figures five times during the season ... Had three or more assists in four games and two or more steals in three games while leading UK in steals twice ... Made her first career start in the opening game of the SEC Tournament vs. Alabama with six points, three rebounds and two assists ... Provided important minutes on both ends of the court against Washington State, posting eight points with three assists and three rebounds ... Came in clutch off the bench in the win over Florida, adding 12 points, 10 of which were in the second half ... First player off the bench for the Wildcats vs. Ole Miss, adding six points, four assists ... Scored 11 points vs. Mississippi State in the quarterfinals of the SEC Tournament with two assists ... Really started to play good ball the last few weeks of the season with two or more assists in each of her last four games ... Also went 11-of-20 from the field during that stretch, including 3-of-4 from long range with 15 rebounds.

#### **AT GULF COAST STATE COLLEGE**

Shined at Gulf Coast State College, where she helped the Commodores to the 2016 National Junior College Athletic Association National Championship, 2016 Panhandle Conference Championship and 2016 Florida College System Activities Association/NJCAA State Championship ... Started all 33 games her first season at GCSC, which went 32-1 overall to achieve one of the best winning percentages in school history ... Averaged 11.2 points per game as a freshman, hitting at a .469 clip from the field and .267 clip from beyond the arc ... Also averaged 3.9 rebounds per game and 2.5 assists per game ... Scored in double-digits 20 times during the season, including a season-best 19 points in three games ... Shined down the stretch for GCSC, scoring in double-digits in five of the team's seven postseason games, adding six or more assists in two games ... Season best in assists came against Pensacola State with seven, while she had a season-best 10 rebounds against Tallahassee ... Injured her knee and missed her sophomore season at GCSC, which also won the 2017 NJCAA National Championship.

### **HIGH SCHOOL**

Strong high school career at Chipley High School in Florida where she was a five-year starter, leading the Tigers to 20 or more wins every season ... Averaged 22.6 points, 8.7 rebounds, 5.2 assists and 4.5 steals per game as a senior ... Also averaged over 20 points per game, seven rebounds per game and five assists per game as a junior ... Helped Chipley advance to two class A state championship games ... Was named Class A All-State First Team her senior year by the Florida Association of High School Coaches ... Was named to her high school honor roll and was very active in community service.

#### **PERSONAL**

Place of Birth: Brooklyn, N.Y. ... Parent(s): Stacy Paschal-Bragman and Darwin Bragman ... Siblings: Three sisters, Kendra Paschal, Crystal Bragman and Kayla Bragman ... Major: Psychology ... Shooting Hand: Left

		EXTRA S	TATS		
	19-20	Career		19-20	Career
Scored 10+ Points	4	11	2+ Steals	11	20
Scored 15+ Points	2	2	Led UK in Scoring	2	2
Scored 20+ Points	-	-	Led UK in Rebounds	2	6
Double-figure Rebs	-	-	Led UK in Assists	8	11
Made 3+ 3FG	-	1	Led UK in Steals	4	7
Double-doubles	-	-	Led UK in Blocks	2	4
3+ Assists	12	23			

## **GAME-BY-GAME STATS**

(RS-Sophomore - : Opponent	Min		3PT-A	FT-A	O-D-T	PF	Α	то	BS	ST	PTS
Sacramento St.	17	1-2	0-1	3-4	0-0-0	0	2	0	0	0	5
Gardner-Webb	15	2-4	0-1	0-0	1-4-5	1	2	0	0	0	4
at Montana	8	0-2	0-1	0-0	0-1-1	1	1	1	0	0	0
at Washington St.	15	4-7	0-1	0-0	2-1-3	0	3	1	0	0	8
Morehead St.	20	5-8	0-1	1-3	1-1-2	0	2	0	0	0	11
Marshall	11	0-4	0-0	2-2	4-1-5	0	0	1	0	0	2
at Baylor	17	0-2	0-0	0-2	2-1-3	1	3	0	0	0	C
Tennessee Tech	15	1-2	0-0	1-2	1-1-2	1	2	2	0	0	3
Evansville	8	2-3	1-1	0-0	0-2-2	0	0	0	0	0	5
at FGCU	9	1-5	0-1	0-0	0-1-1	0	0	0	0	0	2
at Miami (Fla.)	20	1-3	0-1	2-2	1-1-2	3	1	0	0	1	4
Louisville	4	0-1	0-0	1-2	0-0-0	1	0	0	0	0	1
California	DNP										
at MSU	10	1-2	0-0	0-0	0-2-2	1	0	0	0	0	2
Tennessee	DNP										
at TAMU	3	0-1	0-0	0-0	0-0-0	0	0	1	0	0	0
Georgia	4	0-0	0-0	1-2	0-0-0	0	0	0	0	0	1
at Florida	21	5-8	2-3	0-0	0-0-0	1	1	1	0	2	12
at Vanderbilt	31	1-8	0-2	0-2	2-0-2	1	2	2	0	0	2
South Carolina	4	0-0	0-0	0-0	1-0-1	0	0	0	0	0	0
Alabama	10	1-1	0-0	0-0	1-0-1	0	2	0	0	0	2
at Arkansas	22	5-10	0-1	0-0	1-2-3	2	0	1	0	2	10
Auburn	28	2-4	0-2	1-1	1-2-3	0	2	2	0	1	5
LSU	26	4-6	1-2	1-3	2-2-4	1	4	1	0	1	10
at Missouri	13	1-3	0-1	0-0	1-0-1	0	0	0	0	1	2
at Mississippi St.	24	2-5	0-0	3-3	1-1-2	1	1	2	0	0	7
Arkansas	23	2-6	0-0	0-0	0-4-4	0	1	1	0	0	4
at South Carolina	18	1-2	0-0	0-0	0-0-0	0	1	1	0	1	2
at Ole Miss	21	1-4	0-0	4-4	4-1-5	1	4	1	0	2	6
Mississippi St.	22	3-6	0-0	5-7	2-1-3	1	2	2	0	0	11
vs. Alabama	26	2-4	1-2	1-2	1-2-3	3	2	1	0	0	6
vs. Miss. State	36	5-6	2-2	1-2	1-3-4	0	2	2	0	0	13

Opponent	IVIII
Alabama State	19
Southern	18
Virginia	13

Opponent	Min	FG-A	3PT-A	FT-A	O-D-T	PF	Α	TO	BS	ST	PTS
Alabama State	19	2-5	0-1	3-5	3-2-5	1	3	0	0	1	7
Southern	18	1-1	0-0	3-4	0-1-1	1	4	0	0	3	5
Virginia	13	1-2	0-0	0-2	0-1-1	0	1	0	0	0	2
Hight Point	19	1-3	0-0	4-4	1-2-2	1	3	0	0	1	6
vs. USF	24	1-3	0-0	3-3	0-3-3	1	5	0	0	1	5
vs. UCLA	19	0-2	0-0	5-6	1-2-3	1	2	2	0	0	5
vs. UNC	22	0-4	0-0	4-4	0-0-0	0	1	2	0	1	4
Morehead St.	11	1-2	0-0	0-2	3-3-6	0	1	2	0	2	2
Rhode Island	21	1-3	0-0	2-2	2-1-3	1	1	3	0	0	4
at Louisville	17	2-5	0-1	0-0	0-0-0	1	1	0	0	0	4
MTSU	17	0-1	0-0	0-0	3-0-3	1	0	1	0	1	0
W. Carolina	20	4-6	3-3	0-0	2-2-4	0	3	1	0	0	11
Murray St.	19	2-5	0-1	0-0	1-1-2	1	1	0	1	1	4
Sacred Heart	16	0-3	0-0	2-2	0-0-0	1	0	0	0	0	2
Vanderbilt	16	2-4	0-0	0-0	0-0-0	1	0	1	0	0	4
at Miss. St.	19	2-5	0-0	1-2	1-1-2	0	2	2	0	0	5
at Tennessee	30	1-8	0-1	2-3	0-3-3	2	2	2	0	2	4
Ole Miss	20	0-5	0-2	0-0	0-3-3	3	1	1	0	0	0
at LSU	36	1-6	1-2	0-0	3-1-4	2	4	5	0	2	3
Missouri	3	0-0	0-0	0-0	0-0-0	0	0	1	0	0	0
at Texas A&M	2	0-2	0-0	0-0	0-0-0	1	0	1	0	0	0
S. Carolina	5	0-1	0-1	0-0	1-0-1	0	1	1	0	0	0
Florida	27	2-6	2-3	0-0	4-5-9	3	1	0	1	1	6
at Auburn	19	2-3	0-0	0-0	0-1-1	2	0	3	0	0	4
at Alabama	13	0-1	0-0	0-0	0-0-0	2	0	1	0	1	0
Arkansas	9	1-1	0-0	0-0	0-0-0	2	0	0	0	0	2
at S. Carolina	17	0-2	0-0	2-2	0-3-3	2	1	2	0	1	2
LSU	9	0-1	0-0	2-2	0-0-0	0	0	2	0	0	2
Texas A&M	17	2-5	0-1	2-3	1-3-4	0	3	1	0	0	6
at Georgia	22	3-8	1-1	1-1	0-3-3	1	2	2	0	1	8
vs. Missouri	36	2-11	0-4	0-0	1-1-2	4	1	3	0	3	4
vs. Princeton	19	2-5	0-1	2-2	1-2-3	1	0	0	0	3	6
at NC State	15	1-4	0-2	0-0	2-1-3	0	1	0	0	1	2

#### (RS-Senior - 2019-20)

Opponent	Min	FG-A	3PT-A	FT-A	O-D-T	PF	<u>A</u>	TO	BS	ST	PTS
Mount St. Mary's	25	0-7	0-1	0-0	0-1-1	2	3	0	0	1	0
at MTSU	34	5-8	1-1	5-6	2-4-6	3	3	5	0	2	16
Stetson	24	3-9	0-0	0-0	1-0-1	2	4	1	0	2	6
at Virginia	31	0-5	0-2	0-0	2-3-5	3	2	5	0	0	0
Morehead St.	29	1-6	1-3	0-0	2-5-7	2	8	1	1	0	3
Grambling St.	20	0-1	0-1	0-0	1-0-1	1	1	2	0	4	0
Austin Peay	28	2-8	0-1	3-4	3-6-9	0	6	0	0	1	7
Charlotte	21	1-4	0-0	1-2	1-4-5	1	3	5	1	0	3
Samford	21	4-6	0-1	1-2	1-3-4	1	5	1	0	0	9
Winthrop	26	2-5	0-1	0-0	0-3-3	0	5	0	0	2	4
Louisville	17	0-2	0-0	0-0	1-1-2	1	2	1	1	1	0
at Cal	19	1-3	0-0	0-0	0-1-1	1	2	1	0	2	2
at S. Carolina	30	4-6	1-1	4-4	0-0-0	4	1	1	0	3	13
Tennessee	24	3-6	0-1	2-2	0-1-1	3	2	2	0	1	8
at Alabama	34	4-6	2-3	0-0	0-2-2	2	5	0	0	2	10
at Florida	22	1-7	1-4	3-4	1-1-2	2	0	0	0	2	6
Texas A&M	23	1-2	0-0	2-2	2-0-2	0	3	0	0	2	4
at LSU	27	1-2	0-0	3-4	0-2-2	4	1	3	0	0	5
Auburn	23	2-4	1-1	0-0	0-0-0	0	3	2	0	0	5
at Missouri	37	8-14	1-2	1-2	1-4-5	3	3	2	0	0	18
Florida	34	1-2	0-0	2-5	2-6-8	3	2	2	0	3	4
Alabama	33	2-8	0-1	2-2	2-1-3	2	0	1	0	2	6
at Arkansas	18	1-2	1-1	2-2	0-0-0	3	0	0	0	0	5
Miss. State											
at Ole Miss											
S. Carolina											





@Chazzthereal



@Chazzthereal



# **CHASITY PATTERSON**

#15 • GUARD • JR • 5-5

**HOUSTON, TEXAS/NORTH SHORE HS/TEXAS** 

#### **GENERAL**

The top ranked point guard in the class of 2017 according to ESPN.com and the Big 12 Preseason Freshman of the Year at Texas in 2017-18 ... Elite guard who can score multiple ways and also defend ... Fast and explosive on both ends of the court ... Will sit out the spring and fall semesters of 2019 and be eligible to compete for Kentucky after the fall semester next December ... Joined the team in December 2018 and practiced with the team in the spring of 2019

#### 2019-20 (JUNIOR)

Saw her first career playing time for the Wildcats at Cal, coming off the bench to play 24 minutes, scoring nine points and leading the team with four steals... Scored 15 points at South Carolina and led UK with two assists and three steals... Scored 20 points at Florida, going 7-of-14 from the field and 3-of-7 from 3, also leading UK with four steals and two assists... Patterson scored 25 points against Florida at home and led UK with four steals... Scored 11 points against Alabama, adding four assists and three rebounds... Scored a career-best 32 points at Arkansas on 11-of-17 FG and 5-of-7 3FG, adding four rebounds.

### 2018-19 (SOPHOMORE)

Played one game at Texas before transferring to Kentucky in January 2019.

#### **AT TEXAS**

Spent her freshman season at Texas, helping the Longhorns to the NCAA Tournament Sweet 16 by averaging 2.8 points in 7.6 minutes per game ... Played in one game during the 2018-19 season at Texas, scoring six points in nine minutes going 2-of-4 from the field and 1-of-2 from long range with two rebounds.

## **HIGH SCHOOL**

Had an incredible high school career at North Shore High School in Houston where she finished as the school's all-time leading scorer with 3,177 points ... Participated in the 2017 McDonald's All-American Game and won the 3-point shooting contest at the event ... Was ranked as the top

	CAREER HIGHS
POINTS:	32 at Arkansas, 2/9/20
FGM:	11 AT ARKANSAS, 2/9/20
FGA:	19 vs. Florida, 2/2/20
FTM:	6 vs. Florida, 2/2/20
FTA:	8 vs. Florida, 2/2/20
3FGM:	5 at Arkansas, 2/9/20
3FGA:	8 vs. Alabama, 2/6/20
O-REBOUNDS:	3 AT FLORIDA, 1/12/20
D-REBOUNDS:	5 vs. Northwestern State, 12/13/17
TOTAL REBOUNDS:	5(2x) last at Florida, 1/12/20
ASSISTS:	4(2x) last vs. Alabama, 2/6/20
BLOCKS:	1(3x) last vs. Northwestern State, 12/13/17
STEALS:	4(3x) vs. Florida, 2/2/20
MINUTES:	29 vs. Florida, 2/2/20

SEAS	ON HIGHS
POINTS:	32 at Arkansas, 2/9/20
FGM:	11 AT ARKANSAS, 2/9/20
FGA:	19 vs. Florida, 2/2/20
FTM:	6 vs. Florida, 2/2/20
FTA:	8 vs. Florida, 2/2/20
3FGM:	5 at Arkansas, 2/9/20
3FGA:	8 vs. Alabama, 2/6/20
O-REBOUNDS:	3 AT FLORIDA, 1/12/20
D-REBOUNDS:	3(3x) last at Arkansas, 2/9/20
TOTAL REBOUNDS:	5 at Florida, 1/12/20
ASSISTS:	4 vs. Alabama, 2/6/20
BLOCKS:	<u>-</u> _
STEALS:	4(3x) vs. Florida, 2/2/20
MINUTES:	29 vs. Florida, 2/2/20

	CAREER STATS															
Year	GP-GS	MIN	FG-FGA	PCT	3FG-FGA	PCT	FT-FTA	PCT	OFF-DEF	TOT-AVG	PF-FO	Α	то	BLK	ST	PTS-AVG
*2017-1	8 24-0	182-7.6	25-61	.410	6-27	.222	11-17	.647	2-26	28-1.2	19-0	15	14	3	5	67-2.8
*2018-1	9 1-0	9-9.0	2-4	.500	1-2	.500	1-2	.500	0-2	2-2.0	0-0	1	0	0	1	6-6.0
2019-20	12-0	260-21.7	55-123	.447	17-55	.309	26-31	.839	6-22	28-2.3	27-0	16	21	0	22	153-12.8
TOTAL	37-0	451-12.2	82-188	.436	24-84	.286	38-50	.760	8-50	58-1.6	46-0	32	35	3	28	226-6.1

<sup>\*</sup> at Texas

point guard and the fourth-best player overall in the 2017 class according to ESPN.com after averaging 28.7 points per game, 6.1 rebounds per game and 4.9 assists per game as a senior ... Her senior season was full of honors as she was named a Naismith Trophy Second-Team All-American, a WBCA Coaches All-American and a semifinalist for the Naismith High School Player of the Year award ... As a junior in 2015-16, Patterson averaged 24.5 points per game, 5.4 steals per game and 4.8 assists per game ... On top of being a Texas Association of Basketball Coaches All-State selection, she was the District 21-6A Most Valuable Player and was tabbed to the all-tournament team of the state tournament ... Led her team to the state semifinals with a 36-2 overall record as a junior. In a game against West Brook her junior season, she recorded a triple-double with 24 points, 12 assists and 11 steals.

#### **PERSONAL**

Place of Birth: Houston, Texas ... Parent(s): Greg and Sonya Patterson ... Siblings: Two sisters - Destiny and Makayla; Destiny played volleyball at the University of Houston. ... Major: Media arts and studies ... Shooting Hand: Right

## **GAME-BY-GAME STATS**

Opponent	Min	FG-A	3PT-A	FT-A	O-D-T	PF	Α	TO	BS	ST	PT:
Stetson	12	0-7	0-3	0-2	1-3-4	3	0	3	1	1	- (
McNeese State	15	3-7	0-2	0-0	0-3-3	3	4	0	0	0	
UTSA	11	5-7	1-1	2-4	0-1-1	0	2	0	0	0	1
vs. LSU	DNP										
vs WASHINGTON	11	2-3	0-1	2-2	0-2-2	0	2	0	0	0	
Louisiana Tech	10	2-2	1-1	0-0	0-1-1	1	2	2	1	1	
at Georgia	2	0-0	0-0	0-0	0-1-1	0	0	0	0	0	
at Tennessee	DNP										
Northwestern Stat	e 18	2-5	1-4	3-4	0-5-5	2	0	0	1	1	
Florida State	DNP										
at Oklahoma	2	0-0	0-0	0-0	0-0-0	0	1	0	0	1	
West Virginia	6	1-4	0-2	1-1	0-0-0	0	0	0	0	0	
Oklahoma State	DNP										
at Kansas State	4	0-1	0-1	0-0	0-1-1	0	0	2	0	0	
at TCU	DNP										
Kansas	11	1-5	0-3	0-0	0-1-1	1	0	0	0	0	
UCONN	DNP										
at Texas Tech	16	1-5	0-3	0-0	0-3-3	2	1	2	0	0	
at Baylor	DNP										
Iowa State	DNP										
at Kansas	DNP										
TCU	3	0-0	0-0	1-2	0-0-0	1	0	0	0	0	
at West Virgina	DNP										
Kansas State	4	0-0	0-0	0-0	0-0-0	0	0	0	0	1	
Texas Tech	13	3-4	1-2	0-0	0-0-0	1	0	2	0	0	
at Oklahoma State	9	2-2	0-0	0-0	0-1-1	1	2	2	0	0	
Baylor	4	0-0	0-0	0-0	0-0-0	2	0	0	0	0	
at Iowa State	1	0-0	0-0	0-0	0-0-0	0	0	0	0	0	
Oklahoma	2	0-1	0-1	0-0	0-0-0	1	0	0	0	0	
vs Iowa State	6	1-2	1-1	0-0	0-0-0	0	1	0	0	0	
vs West Virginia	4	0-1	0-1	2-2	0-0-0	0	0	0	0	0	_
Maine	16	2-5	1-1	0-0	1-4-5	1	0	1	0	0	
Arizona State	2	0-0	0-0	0-0	0-0-0	0	0	0	0	0	
vs UCLA	0	0-0	0-0	0-0	0-0-0	0	0	0	0	0	

#### (Sophomore- 2018-19

 Opponent
 Min
 FG-A
 3PT-A
 FT-A
 O-D-T
 PF
 A
 TO
 BS
 ST PTS

 Duquesne
 9
 2-4
 1-2
 1-2
 0-2-2
 0
 1
 0
 0
 1
 6

(Junior - 2019-20)											
Opponent	Min	FG-A	3PT-A	FT-A	O-D-T	PF	Α	TO	BS	ST	PTS
Mount St. Mary's	DNP										
at MTSU	DNP										
Stetson	DNP										
at Virginia	DNP										
Morehead St.	DNP										
Grambling St.	DNP										
Austin Peay	DNP										
Charlotte	DNP										
Samford	DNP										
Winthrop	DNP										
Louisville	DNP										
at Cal	24	3-11	1-5	2-2	1-3-4	2	0	3	0	4	9
at S. Carolina	25	5-12	1-5	4-4	0-1-1	1	2	1	0	3	15
Tennessee	9	1-3	1-2	0-0	0-1-1	1	0	1	0	1	3
at Alabama	6	2-3	2-2	0-0	1-1-2	4	0	0	0	0	6
at Florida	28	7-14	3-7	3-4	3-2-5	1	2	0	0	4	20
Texas A&M	20	3-8	1-4	2-2	0-2-2	0	1	3	0	0	9
at LSU	26	1-6	0-2	2-4	0-2-2	3	2	2	0	2	4
Auburn	15	3-7	1-4	0-0	0-2-2	2	1	4	0	2	7
at Missouri	20	5-9	0-2	2-2	0-2-2	4	1	2	0	1	12
Florida	29	9-19	1-7	6-8	0-0-0	4	2	3	0	4	25
Alabama	24	5-13	1-8	0-0	0-3-3	1	4	1	0	0	11
at Arkansas	26	11-18	5-7	5-5	1-3-4	4	1	1	0	1	32
Miss. State											
at Ole Miss											
S. Carolina											

## **EXTRA STATS...**

	19-20	Career	19-20	Career	
Scored 10+ Points	6	7	3+ Assists	1	2
Scored 15+ Points	4	4	2+ Steals	6	6
Scored 20+ Points	3	3	Led UK in Scoring	2	2
Scored 25+ Points	2	2	Led UK in Rebounds	1	1
Scored 30+ Points	1	1	Led UK in Assists	4	4
Double-figure Rebs	-	-	Led UK in Steals	4	4
Made 3+ 3FG	2	2	Led UK in Blocks	-	-
Double-doubles	-	-			





@kyr.23



@kameron\_roach



## **KAMERON ROACH**

#23 • GUARD • JR • 5-6

**HOPKINS, S.C./LOWER RICHLAND HS** 

#### **GENERAL**

Physical guard that has great court vision and a skilled passer ... Missed her senior year of high school with an injury, but performed well during summer conditioning and workouts ... Tore her Achilles towards the end of 2018-19 ... Choose Kentucky over Clemson, UNC Charlotte, Furman and South Carolina.

SEC Academic Honor Roll (2018, 2019)

#### 2019-20 (JUNIOR)

Still recovering from an injury sustained at the end of 2019, but slowly getting back to full speed.

#### 2018-19 (SOPHOMORE)

Played in 13 games averaging 4.2 minutes per game ... Saw six minutes in the season opener vs. Alabama State with three steals, four rebounds and reported her first 3 in a game ... Played five minutes vs. Southern, recorded two points on her only attempt and added a rebound ... Recorded seven minutes vs. High Point, tallied one rebound, one assist and one steal ... Saw eight minutes vs. Morehead State and charted three rebounds ... Played seven minutes vs. WCU, scored two points, charted one rebound and an assist.

#### **2017-18 (FRESHMAN)**

Played in 15 games during the season averaging 7.3 minutes per game ... Saw a season-high 16 minutes against Sacramento State with three assists, one steal and six points going 4-of-4 from the charity stripe ... Had four points on 2-of-2 shooting and added two defensive boards in nine minutes vs. Gardner-Webb. ... Also had four points against Evansville and Miami (Fla.).

#### **HIGH SCHOOL**

A four-year letterwinner and two-year starter for Lower Richland High School under head coach Deborah Wardlaw, helping the Diamond Hornets to a 26-0 record in 2012-13 and a regional and state championship ... Averaged over 10 points with 2.2 rebounds, 2.9 assists, and 2.9 steals per game as a junior, helping the team to the state playoffs where she scored 16 points in the

	CAREER HIGHS
POINTS:	6 vs. Sacramento St., 11/10/17
FGM:	2(3x) last at Miami, 12/10/17
FGA:	6(2x) last vs. Alabama St., 11/07/18
FTM:	4 vs. Sacramento St., 11/10/17
FTA:	4 vs. Sacramento St., 11/10/17
3FGM:	1 vs. Alabama St., 11/07/18
3FGA:	2(2x) last vs. Alabama St., 11/07/18
O-REBOUNDS:	2 vs. Alabama St., 11/07/18
D-REBOUNDS:	2(3x) last vs. Alabama St., 11/07/18
TOTAL REBOUNDS:	4 vs. Alabama St., 11/07/18
ASSISTS:	3 vs. Sacramento St., 11/10/17
BLOCKS:	1 vs. Sacramento St., 11/10/17
STEALS:	3 vs. Alabama St., 11/07/18
MINUTES:	16 vs. Sacramento St., 11/10/17

SEASON HIGHS
POINTS: -
FGM:
<u>FGA: -</u>
FTM: -
FTA:
<u>3FGM: -</u>
<u>3FGA: -</u>
O-REBOUNDS: -
D-REBOUNDS: -
TOTAL REBOUNDS: -
ASSISTS: -
BLOCKS: -
Steals: -
MINUTES: -

	CAREER STATS															
Year	GP-GS	MIN	FG-FGA	PCT	3FG-FGA	PCT	FT-FTA	PCT	OFF-DEF	TOT-AVG	PF-FO	Α	то	BLK	ST	PTS-AVG
2017-18	15-0	109-7.3	10-26	.385	0-4	.000	4-4	1.000	1-6	7-0.5	13-0	4	15	1	3	24-1.6
2018-19	13-0	54-4.2	4-19	.211	1-2	.500	1-2	.500	5-5	10-0.8	8-0	5	7	0	5	10-0.8
2019-20	0-0	0-0	0-0	.000	0-0	.000	0-0	.000	0-0	0-0	0-0	0	0	0	0	0-0
TOTAL	28-0	163-5.8	14-45	.311	1-6	.167	5-6	.833	6-11	17-0.6	21-0	9	22	1	8	34-1.2

team's first-round win ... Had 11.5 points, 2.2 rebounds, 3.7 assists and 2.1 steals per game as a sophomore, earning South Carolina Basketball Coaches Association All-State and All-Region honors ... Strong shooter that hit 41 percent from the field as a sophomore and 45 percent from the field as a junior ... Also played for Lower Richland's varsity team as a freshman and eighth grader, averaging 6.4 points, 2.5 steals and 2.3 assists per game as a freshman and 4.3 points, 1.6 steals and 1.6 assists per game as an eighth grader ... Named a 2017 McDonald's All-America nominee ... Was a four-star prospect according to ProspectsNation.com and three-star guard by ESPN.com ... Tabbed as the 87th best prospect overall and 22nd best guard in the class by ProspectsNation.com and the 23rd best guard by ESPN.com ... Played on the AAU circuit for Arne Morris and the Carolina Flames ... Participated in 2016 USA Basketball Women's U17 World Championship Team Trials ... Also played tennis and ran track in high school ... Very active outside of sports as a member of the student council, Fellowship of Christian Athletes, National Honor Society, National Technical Honor Society and Future Business Leaders of America ... Was tabbed a high school scholar and Urban League academic honoree ... Won her high school poetry contest in honor of Black History Month.

## **PERSONAL**

Place of Birth: Hopkins, S.C. ... Parent(s): Kendrick Roach, Sr. and Yolande Roach ... Siblings: One brother, Kendrick Roach, Jr. ... Major: Kinesiology and Health Promotion ... Shooting Hand: Right ... Father, Kendrick, ran track at Clemson and brother, Kendrick, Jr., played football at Charleston Southern.

3	(I	K	<b>9</b> I	A	15	•••

	19-20	Career		19-20	Career
Scored 10+ Points	-	-	2+ Steals	-	-
Scored 15+ Points	-	-	Led UK in Scoring	-	-
Scored 20+ Points	-	-	Led UK in Rebounds	-	-
Made 3+ 3FG	-	-	Led UK in Assists	-	1
Double-figure Rebs	-	-	Led UK in Steals	-	1
Double-doubles	-	-	Led UK in Blocks	-	1
2± Acciete		1			

## **GAME-BY-GAME STATS**

(Freshman - 2017-18)											
Opponent	Min	FG-A	3PT-A	FT-A	O-D-T	PF	Α	то	BS	ST	PTS
Sacramento St.	16	1-5	0-0	4-4	1-1-2	0	3	2	1	1	6
Gardner-Webb	9	2-2	0-0	0-0	0-2-2	1	0	2	0	0	4
at Montana	4	0-0	0-0	0-0	0-0-0	1	0	0	0	0	0
at Washington St.	DNP										
Morehead St.	14	1-3	0-0	0-0	0-0-0	2	0	1	0	0	2
Marshall	6	0-0	0-0	0-0	0-1-1	0	1	0	0	0	0
at Baylor	DNP										
Tennessee Tech	14	1-6	0-2	0-0	0-2-2	3	0	1	0	1	2
Evansville	11	2-3	0-0	0-0	0-0-0	2	0	0	0	1	4
at FGCU	DNP										
at Miami (Fla.)	15	2-4	0-1	0-0	0-0-0	0	0	4	0	0	4
Louisville	DNP										
California	8	0-1	0-0	0-0	0-0-0	1	0	0	0	0	0
at MTSU	1	0-0	0-0	0-0	0-0-0	1	0	0	0	0	0
Tennessee	DNP										
at TAMU	DNP										
Georgia	DNP										
at Florida	DNP										
at Vanderbilt	4	1-1	0-0	0-0	0-0-0	0	0	2	0	0	2
South Carolina	DNP										
Alabama	2	0-0	0-0	0-0	0-0-0	0	0	0	0	0	0
at Arkansas	DNP										
Auburn	2	0-0	0-0	0-0	0-0-0	1	0	1	0	0	0
LSU	DNP										
at Missouri	DNP										
at Mississippi St.	DNP										
Arkansas	2	0-0	0-0	0-0	0-0-0	1	0	0	0	0	0
at South Carolina	DNP										
at Ole Miss	DNP										
Mississippi St.	1	0-0	0-0	0-0	0-0-0	0	0	1	0	0	0
vs. Alabama	DNP										
vs. Miss. State	DNP										

(Sophomore - 20	18-19)										
Opponent	Min	FG-A	3PT-A	FT-A	O-D-T	PF	Α	TO	BS	ST	PTS
Alabama State	6	1-6	1-2	1-2	2-2-4	1	1	1	0	3	4
Southern	5	1-1	0-0	0-0	0-1-1	0	0	0	0	0	2
Virginia	DNP										
Hight Point	7	0-1	0-0	0-0	0-1-1	3	1	0	0	1	0
vs. USF	2	0-0	0-0	0-0	0-0-0	0	0	0	0	0	0
vs. UCLA	DNP										
vs. UNC	DNP										
Morehead St.	8	0-3	0-0	0-0	1-0-1	1	0	3	0	0	0
Rhode Island	3	0-1	0-0	0-0	1-0-1	0	0	0	0	0	0
at Louisville	DNP										
MTSU	1	0-0	0-0	0-0	0-0-0	1	0	0	0	0	0
W. Carolina	7	1-3	0-0	0-0	0-1-1	1	1	1	0	0	2
Murray St.	4	0-1	0-0	0-0	0-0-0	0	0	1	0	1	0
Sacred Heart	2	0-0	0-0	0-0	0-0-0	0	0	0	0	0	0
Vanderbilt	2	0-1	0-0	0-0	1-0-1	0	0	1	0	0	0
at Miss. St.	DNP										
at Tennessee	DNP										
Ole Miss	5	0-1	0-0	0-0	0-0-0	0	2	0	0	0	0
at LSU	2	1-1	0-0	0-0	0-0-0	1	0	0	0	0	2
Missouri	DNP										
at Texas A&M	DNP										
S. Carolina	DNP										
Florida	DNP										
at Auburn	DNP										
at Alabama	DNP										
Arkansas	DNP										
at S. Carolina	DNP										
LSU	DNP										
Texas A&M	DNP										
at Georgia	DNP										
vs. Missouri	DNP										
	0.110										

(Junior - 2019-20)											
Opponent	Min	FG-A	3PT-A	FT-A	O-D-T	PF	Α	TO	BS	ST	PTS
Mount St. Mary's	DNP										
at MTSU	DNP										
Stetson	DNP										
at Virginia	DNP										
Morehead St.	DNP										
Grambling St.	DNP										
Austin Peay	DNP										
Charlotte	DNP										
Samford	DNP										
Winthrop	DNP										
Louisville	DNP										
at Cal	DNP										
at S. Carolina	DNP										
Tennessee	DNP										
at Alabama	DNP										
at Florida	DNP										
Texas A&M	DNP										
at LSU	DNP										
Auburn	DNP										
at Missouri	DNP										
Florida	DNP										
Alabama	DNP										
at Arkansas	DNP										
Miss. State											
at Ole Miss											
S. Carolina											
Georgia											
at Vandy											

at NC State





@jkr\_



@jaida\_roper



## **JAIDA ROPER**

#32 • GUARD • SR • 5-6

**MEMPHIS, TENN./HOUSTON HS** 

#### **GENERAL**

Very athletic and fast guard who contributed right away in her first year on campus ... Loves to push the tempo and play in transition ... Always looking for the open teammate, but can score as well ... Incredible interior passer ... One of the more vocal players on the team that is a big/fun personality in the locker room.

SEC Academic Honor Roll (2017, 2018, 2019)

#### 2019-20 (SENIOR)

In season opener against Mount St. Mary's, scored 13 points going 3-of-3 from the field, 1-of-1 from the 3 and 6-of-8 from the line... Recorded a career-high eight assists against Stetson, including tying a career-high four steals... Scored 10 points against Grambling State, adding seven assists and three steals... Posted 10 points against Austin Peay, dishing out four assists... Led the team with seven assists against Samford... Led UK in points for the first time in her career against Winthrop, doubling her career high to score 30 points on 12-of-13 FG, including 3-of-4 3FG, which is the third-best FG percentage by a player in a single game in program history, added four assists and two steals... Scored 15 points against Florida, adding five rebounds... Scored 10 points against Alabama, with a team-best five assists and two steals.

#### 2018-19 (JUNIOR)

Played in all 33 of the team's games with two starts averaging 20.8 minutes per game ... Averaged 6.8 points per game finishing second on the team with 77 assists ... Also added 27 steals and 1.9 rebounds per game ... Hit 39.7 percent from the field, 34.6 percent from long range and 83.1 percent from the free-throw line ... Scored 10 or more points in eight games with one 15+ point performance ... Had three or more assists in 11 games and two or steals in six games ... Led UK in assists nine times during the year ... Hit at least one three in 20 of her 33 games played and had at least one assist in 29 games ... Led Kentucky in assists with six in season opener vs. Alabama State, scoring eight points with four steals in 22 minutes ... Played 24 minutes vs. USF in first game of Paradise Jam, scoring 13 points on 5-of-9 shooting with two 3s ... In second game of Paradise Jam vs. UCLA she went 3-of-4 from long range for nine points ... Shined vs.

	CAREER HIGHS
POINTS:	30 vs. Winthrop, 12/11/19
FGM:	12 vs. Winthrop, 12/11/19
FGA:	13(2x) vs. Florida, 2/2/20
FTM:	10 vs. MSU, 11/28/18
FTA:	10 vs. MSU, 11/28/18
3FGM:	3(3x) LAST VS. WINTHROP, 12/11/19
3FGA:	5(2x) last vs. Grambling State, 11/26/19
O-REBOUNDS:	3(4x) LAST VS. AUBURN, 1/27/20
D-REBOUNDS:	6 vs. Samford, 12/08/19
TOTAL REBOUNDS:	6(2x) last vs. Samford, 12/08/19
ASSISTS:	8 vs. Stetson, 11/13/19
Вьоскя:	2 vs. Marshall, 11/26/17
STEALS:	4(3x) last vs. Stetson, 11/13/19
MINUTES:	36 vs. Florida, 2/2/20

	SEASON HIGHS
POINTS:	30 vs. Winthrop, 12/11/19
FGM:	12 vs. Winthrop, 12/11/19
FGA:	13(2x) last vs. Florida, 2/2/20
FTM:	7 vs. Alabama, 2/6/20
FTA:	8(3x) last vs. Alabama, 2/6/20
3FGM:	3 vs. Winthrop, 12/11/19
3FGA:	5 vs. Grambling State, 11/26/19
O-REBOUNDS:	3(2x) LAST VS. AUBURN, 1/27/20
D-REBOUNDS:	6 vs. Samford, 12/08/19
TOTAL REBOUNDS:	6 vs. Samford, 12/08/19
ASSISTS:	8 vs. Stetson, 11/13/19
Вьоскя:	<u>-</u>
STEALS:	4 vs. Stetson, 11/13/19
MINUTES:	36 vs. Florida, 2/2/20

CAREER STATS																
Year	GP-GS	MIN	FG-FGA	PCT	3FG-FGA	PCT	FT-FTA	PCT	OFF-DEF	TOT-AVG	PF-FO	Α	то	BLK	ST	PTS-AVG
2016-17	32-2	385-12.0	28-88	.318	10-32	.313	17-21	.810	11-18	29-0.9	35-0	39	29	1	12	83-2.6
2017-18	30-2	538-17.9	49-135	.363	15-41	.366	33-50	.660	10-45	55-1.8	49-1	57	46	7	16	146-4.9
2018-19	33-2	685-20.8	69-174	.397	27-78	.346	59-71	.831	20-42	62-1.9	58-1	77	42	1	27	224-6.8
2019-20	23-12	585-25.4	58-142	.408	16-48	.333	42-61	.689	20-42	62-2.7	47-2	77	39	0	26	174-7.6
TOTAL	118-18	2193-18.6	204-539	.378	68-199	.342	151-203	.744	61-147	208-1.8	189-4	250	156	9	81	627-5.3

Murray State scoring a career-high 15 points on 5-of-8 shooting and led UK with six assists ... Played an instrumental role in win at Tennessee, scoring 10 points, including a 3 in the final minute to stretch Kentucky's lead by five ... Scored eight of Kentucky's last nine points in the game and led Wildcats with three assists ... Made her second start of the season at LSU, adding a valuable statline with 10 points, three assists, two steals and a rebound ... Huge minutes vs. Princeton in the NCAA Tournament playing 30 minutes with seven points, one 3, three rebounds, five assists and two steals.

#### 2017-18 (SOPHOMORE)

Played in 30 games with two starts ... Averaged 17.9 minutes per game ... Posted 4.9 points per game and finished second on the team with 57 assists during the year ... Hit 36.6 percent from long range ... Scored 10 or more points in six games ... Led Kentucky in rebounding once with a career-high six rebounds at Florida ... Paced the Wildcats in assists seven times and in steals four times ... Set career highs during the season in points scored, field-goals made, free-throws made, 3-pointers made, offensive rebounds, defensive rebounds, total rebounds, assists, blocks, steals and minutes ... Started the season by setting back-to-back-to-back career-high scoring performances with nine points against Sacramento State and 10 points vs. Gardner-Webb before 14 at Montana ... Added five rebounds and three assists against Montana ... Dished out five assists against Marshall with five rebounds ... Had back-to-back games with six assists against Tennessee Tech and Evansville adding 10 points against the Aces with twp rebounds ... Had two or more assists in 18 games ... Played a career-high 32 minutes vs. Georgia with eight points.

#### 2016-17 (FRESHMAN)

Played in 32 of the team's 33 games with two starts ... Averaged 12.0 minutes per game, 2.6 points per game and 1.2 assists per game with 12 steals ... First career start came against Radford when she played a season-best 25 minutes, scoring two points with four assists ... Also started against Washington State ... Showed her ability as an interior passer with three or more assists in five games, while leading Kentucky in assists three times ... Career-high eight points against Georgia, going 2-for-3 from long range with one assist ... Followed that performance with six points against Arkansas, hitting two 3s ... Scored seven points four times, including seven points and five assists against Ole Miss and seven points and four assists against Georgia ... Had a season-best six assists against New Hampshire.

#### **HIGH SCHOOL**

A four-star prospect according ProspectsNation.com and three-star guard according to ESPN. com ... Earned high praise for her performance in the 2015 EBA Super 64 Camp, as ProspectsNation.com listed her strengths as slasher, distributor and coachable ... Played in the Basketball Coach Association of Tennessee East-West All-Star game in 2016 ... Shined in her team's 15-AAA championship game last season, scoring 22 points to earn the tournament most valuable player award ... Scored over 1,500 career points for Houston High School under head coach Chad Becker ... Averaged 13.2 points per game, 5.2 assists per game, 4.1 rebounds per game and 2.8 steals per game her senior season ... The Commercial Appeal Best of Preps Class AAA honors fourth straight seasons ... Helped Houston High School to several championships ... As a sophomore, she led the team to the Division I Class AAA State Tournament, where she posted a team-high nine points in the team's loss to Blackman ... Was named the district most valuable player as a sophomore as Houston High finished with a 26-8 record and won a district and regional championship ... Was one of 17 Class AAA players to be named to the Tennessee Sports Writers Association All-State Team her sophomore year ... Averaged 17.8 points per game, 5.7 assists per game, 3.9 steals per game and 3.6 rebounds per game, shooting 40 percent from 3-point land as a sophomore .... Was named to the all-region tournament team her junior and sophomore seasons.

#### **PERSONAL**

Place of Birth: Chicago, Ill. ... Parent(s): John and Kina Roper ... Siblings: One brother (John) ... Major: Psychology ... Shooting Hand: Right

EXTRA STATS											
	19-20	Career		19-20	Career						
Scored 10+ Points	8	22	3+ Assists	14	34						
Scored 15+ Points	2	3	2+ Steals	8	17						
Scored 20+ Points	1	1	Led UK in Scoring	1	1						
Scored 25+ Points	1	1	Led UK in Rebounds	1	2						
Scored 30+ Points	1	1	Led UK in Assists	9	28						
Made 3+ 3FG	1	3	Led UK in Steals	3	9						
Double-figure Rebs	-	-	Led UK in Blocks	-	5						
Double-doubles	-	-									

## **GAME-BY-GAME STATS**

(Freshman - 2016	-17)										
Opponent	Min	FG-A	3PT-A		O-D-T	PF	Α	TO	BS		PTS
Miami (Fla.)	4	0-0	0-0	0-0	0-0-0	0	1	1	0	0	0
Albany	14	0-2	0-0	0-0	0-0-0	1	1	1	0	1	0
New Hampshire	21	1-5	0-0	0-0	0-1-1	0	6	1	0	0	2
at Colorado	10	1-3	0-1	2-2	0-1-1	2	0	3	0	0	4
MSU	9	0-2	0-0	2-4	0-0-0	1	0	3	0	0	2
Samford	4	0-0	0-0	0-0	0-0-0	1	0	0	0	0	0
Oklahoma	2	0-0	0-0	0-0	0-0-0	0	0	0	0	0	0
at Louisville	DNP										
MTSU	18	2-3	0-0	3-4	1-2-3	1	3	1	0	0	7
Arizona St.	5	0-1	0-0	0-0	0-0-0	0	0	0	0	1	0
Radford	25	1-5	0-2	0-0	0-1-1	1	4	2	0	2	2
Washington St.	16	0-0	0-0	0-0	0-0-0	2	1	2	0	1	0
at Duke	6	1-2	0-1	0-0	0-0-0	1	0	0	0	1	2
at Tennessee	9	1-3	0-1	0-0	0-0-0	2	1	1	0	0	2
Mizzou	21	2-7	1-3	0-0	1-2-3	1	2	1	0	0	5
TAMU	11	1-3	0-1	0-0	1-0-1	0	0	2	0	1	2
at Alabama	16	1-6	0-2	0-0	1-1-2	2	1	0	0	0	2
Georgia	24	2-4	1-1	2-2	0-2-2	2	4	1	0	0	7
at LSU	16	2-5	1-2	0-0	3-0-3	0	1	3	0	0	5
at Auburn	9	0-2	0-2	0-0	0-1-1	1	1	3	0	0	0
Ole Miss	18	2-4	1-1	2-2	1-0-1	4	5	1	0	0	7
at Mizzou	16	2-4	1-2	2-2	2-1-3	2	0	0	0	1	7
USC	13	0-1	0-1	1-2	0-1-1	1	1	1	0	1	1
Vandy	10	0-4	0-2	0-0	0-0-0	0	0	0	1	2	0
at Georgia	14	3-5	2-3	0-0	0-1-1	0	1	0	0	0	8
at Arkansas	7	2-2	2-2	0-0	0-0-0	0	0	0	0	0	6
Florida	12	1-2	1-1	2-2	0-0-0	3	0	1	0	0	5
Miss. St.	17	2-6	0-1	0-0	1-2-3	2	1	1	0	0	4
at USC	9	1-4	0-1	1-1	0-0-0	1	1	0	0	0	3
vs. Alabama	6	0-1	0-0	0-0	0-0-0	1	0	0	0	0	0
vs. USC	15	0-1	0-1	0-0	0-1-1	1	2	0	0	1	0
Belmont	5	0-0	0-0	0-0	0-1-1	1	1	0	0	0	0
Ohio State	3	0-1	0-1	0-0	0-0-0	1	1	0	0	0	0

(Sopnomore - 201	/-18)										
Opponent	Min	FG-A	3PT-A		O-D-T	PF	Α	TO	BS		PTS
Sacramento St.	21	3-6	1-2	2-2	2-0-2	2	3	1	1	0	9
Gardner-Webb	25	5-5	0-0	0-0	0-1-1	3	2	0	0	0	10
at Montana	26	5-10	1-5	3-3	1-4-5	1	3	3	0	1	14
at Washington St.		1-6	0-1	2-3	2-1-3	1	2	2	1	0	4
Morehead St.	25	3-6	0-1	4-7	0-2-2	4	3	2	0	1	10
Marshall	22	0-5	0-1	1-2	0-5-5	0	5	1	2	0	1
at Baylor	24	4-7	3-4	1-4	0-0-0	0	1	1	0	1	12
Tennessee Tech	24	1-5	1-3	4-6	1-3-4	3	6	2	1	1	7
Evansville	23	4-8	0-1	2-5	1-1-2	3	6	1	1	1	10
at FGCU	29	5-8	1-1	0-0	1-3-4	3	2	5	0	2	11
at Miami (Fla.)	DNP										
Louisville	24	3-5	1-2	2-2	0-1-1	2	2	3	0	0	9
California	25	2-10	1-2	1-2	0-1-1	2	2	3	0	2	6
at Middle Tenn.	21	1-3	1-2	1-2	0-1-1	1	1	3	0	1	4
Tennessee	32	2-7	1-4	0-0	0-4-4	4	2	2	0	1	5 3
at TAMU	5	1-3	1-1	0-0	0-0-0	2	1	0	0	0	3
Georgia	32	2-6	0-1	4-4	0-4-4	5	0	2	0	1	8
at Florida	24	1-7	1-2	0-0	1-5-6	1	1	2	0	0	3
at Vanderbilt	18	0-4	0-0	3-4	0-2-2	0	2	1	0	1	3
South Carolina	12	1-1	0-0	0-0	0-0-0	1	3	1	0	0	2
Alabama	12	1-3	0-1	0-0	0-0-0	0	2	3	0	1	2
at Arkansas	14	1-2	0-0	3-4	0-2-2	2	2	1	0	1	5
Auburn	7	0-2	0-0	0-0	0-0-0	0	2	0	0	1	0
LSU	DNP										
at Missouri	8	0-2	0-1	0-0	0-0-0	0	0	0	0	0	0
at Mississippi St.	11	1-1	1-1	0-0	1-1-2	2	2	1	0	0	3
Arkansas	13	1-4	0-1	0-0	0-1-1	1	1	0	0	0	2
at South Carolina	6	0-0	0-0	0-0	0-2-2	1	1	3	0	0	0
at Ole Miss	6	0-1	0-0	0-0	0-1-1	1	0	2	1	0	0

(Junior - 2018-19)											
Opponent	Min	FG-A	3PT-A	FT-A	O-D-T	PF	Α	TO	BS	ST	PTS
Alabama State	22	3-6	1-3	1-2	1-2-3	0	6	2	0	4	8
Southern	18	3-6	2-3	0-0	0-2-2	1	2	0	0	0	8
Virginia	19	4-7	1-2	2-2	0-0-0	1	3	1	0	0	11
Hight Point	23	1-6	1-2	0-0	0-1-1	1	2	2	`1	0	3
vs. USF	24	5-9	2-3	1-1	1-2-3	2	2	0	0	0	13
vs. UCLA	26	3-5	3-4	0-0	0-0-0	4	1	0	0	1	9
vs. UNC	17	1-4	1-2	3-4	0-1-1	4	0	1	0	1	6
Morehead St.	26	2-8	0-4	10-10	2-2-4	3	1	3	0	2	14
Rhode Island	20	0-5	0-0	4-5	3-0-3	1	3	0	0	0	4
at Louisville	11	2-3	1-2	0-1	0-2-2	3	0	1	0	0	5
MTSU	17	2-3	0-0	2-2	0-1-1	2	1	4	0	0	6
W. Carolina	23	5-8	2-4	0-0	1-2-3	1	7	1	0	1	12
Murray St.	23	5-8	1-4	4-5	0-2-2	1	6	0	0	1	15
Sacred Heart	25	5-8	2-4	0-0	1-2-3	2	5	3	0	1	12
Vanderbilt	24	2-6	1-4	3-4	0-2-2	2	5	2	0	1	8
at Miss. St.	22	2-5	1-4	0-0	0-0-0	3	1	4	0	0	5
at Tennessee	27	3-8	1-3	3-4	1-0-1	3	3	4	0	1	10
Ole Miss	25	1-3	0-2	5-7	0-1-1	4	4	3	0	1	7
at LSU	33	4-9	0-3	2-2	0-1-1	1	3	4	0	2	10
Missouri	18	1-5	1-3	0-0	2-0-2	1	0	0	0	0	3
at Texas A&M	19	1-5	0-1	0-0	2-3-5	3	1	1	0	2	2
S. Carolina	20	1-6	1-2	2-2	3-2-5	2	1	0	0	0	5
Florida	18	1-6	0-2	3-3	1-1-2	0	1	0	0	0	5
at Auburn	17	0-2	0-2	4-5	0-1-1	0	1	1	0	0	4
at Alabama	12	2-3	0-0	0-0	0-0-0	0	3	0	0	1	4
Arkansas	14	1-2	0-0	2-4	0-0-0	1	1	0	0	0	4
at S. Carolina	11	1-1	0-0	0-0	0-3-3	0	1	2	0	0	2
LSU	16	0-1	0-0	0-0	0-3-3	3	2	0	0	0	0
Texas A&M	16	2-6	1-4	0-0	1-1-2	0	0	0	0	1	5
at Georgia	26	2-6	2-3	2-2	0-1-1	1	3	2	0	4	8
vs. Missouri	16	1-4	0-1	2-2	0-1-1	5	2	1	0	1	4
vs. Princeton	30	2-5	1-3	2-2	0-3-3	1	5	0	0	2	7
at NC State	27	1-5	1-4	2-2	1-0-1	2	1	0	0	0	5

(Senior - 2019-20)											
Opponent	Min		3PT-A		O-D-T	PF	Α	TO	BS		PTS
Mount St. Mary's	23	3-3	1-1	6-8	0-1-1	1	2	2	0	2	13
at MTSU	18	2-7	0-2	1-2	2-2-4	0	2	3	0	0	5
Stetson	26	0-7	0-3	0-0	0-4-4	0	8	5	0	4	0
at Virginia	31	2-10	0-3	0-1	0-3-3	3	1	2	0	0	4
Morehead St.	24	3-9	1-3	0-0	1-0-1	4	4	0	0	0	7
Grambling St.	27	4-8	2-5	0-0	0-2-2	1	7	1	0	3	10
Austin Peay	23	4-4	1-1	1-3	0-1-1	1	4	3	0	1	10
Charlotte	23	2-6	1-4	5-6	0-2-2	0	4	1	0	0	10
Samford	28	1-4	1-3	0-0	0-6-6	1	7	1	0	1	3
Winthrop	28	12-13	3-4	3-6	2-1-3	2	4	2	0	2	30
Louisville	28	1-3	0-0	2-3	0-1-1	2	3	1	0	0	4
at Cal	17	2-3	0-0	2-2	1-0-1	5	3	0	0	1	6
at S. Carolina	25	2-4	0-0	3-4	0-1-1	3	0	3	0	1	7
Tennessee	29	1-7	0-2	0-0	0-1-1	3	3	3	0	0	2
at Alabama	17	0-2	0-1	1-2	2-2-4	1	2	1	0	1	1
at Florida	20	1-5	0-2	0-0	2-0-2	1	2	1	0	2	2
Texas A&M	22	2-4	1-1	0-0	1-1-2	3	2	0	0	0	5
at LSU	25	2-7	1-2	5-6	3-0-3	5	0	1	0	0	10
Auburn	26	1-5	0-1	2-2	3-1-4	0	4	4	0	3	13
at Missouri	21	3-5	1-1	0-0	1-3-4	3	3	4	0	2	7
Florida	36	5-13	1-3	4-8	1-4-5	1	1	1	0	1	15
Alabama	24	1-4	1-2	7-8	1-3-4	3	5	0	0	2	10
at Arkansas	35	4-9	1-4	0-0	0-3-3	4	6	0	0	0	9
Miss. State											
at Ole Miss											
S. Carolina											
Georgia											
at Vandy											







# TATYANA WYATT

#14 • FORWARD • JR • 6-2

**COLUMBUS, GA./COLUMBUS HS** 

#### **GENERAL**

Explosive athlete that was a star volleyball player and won a volleyball and basketball state championship in high school ... Very versatile player that can play outside the post and is very physical when she plays in the post ... Won a state championship in basketball her senior year by hitting a 3 late in overtime coming out of the post position ... Chose Kentucky over Georgetown, Vanderbilt and North Carolina.

SEC Academic Honor Roll (2018, 2019)

#### 2019-20 (JUNIOR)

In season opener against Mount St. Mary's, scored 10 points and added five rebounds ... Scored nine points and 10 rebounds, adding a block, against Stetson... Recorded 10 points and led Kentucky with eight rebounds against Morehead State... Posted nine points with five rebounds against Austin Peay... Scored 10 points and six rebounds against Winthrop, and went 2-of-2 from long range... Scored 12 points with five rebounds against Louisville, went 2-of-3 from long range... Led Kentucky with eight rebounds at Cal.

## 2018-19 (SOPHOMORE)

Played and started 32 of the Wildcats' 33 games averaging 20.2 minutes per game ... Posted 6.9 points per game with 3.8 rebounds per game ... Added 38 assists, 17 blocks and 16 steals ... Had 10 or more points in eight games and 15 or more points in two games ... Led UK in scoring once during the year, scoring 17 points at Georgia, while she led UK in rebounding three times and in blocks eight times ... Had five or more rebounds in 13 games including accomplishing the feat in four of her last six games ... Hit nine 3s during the year and shot 40.6 percent from the field overall ... Shined vs. WCU, playing 20 minutes with 16 points on 8-of-10 from the field and six rebounds ... Added to Kentucky's rebounding success vs. Sacred Heart, charting seven boards, while also posting five points and two blocks ... Contributed nine points and a 3 on her only attempt at LSU adding three rebounds and a block ... Scored in double figures vs. LSU with 12 points adding five defensive rebounds and two blocks ... Followed with 10 points vs. Texas A&M marking back-to-back double-figure games for the first time this season ... Led UK in scoring at

	CAREER HIGHS
POINTS:	20 vs. Evansville, 12/05/17
FGM:	8(2x) LAST VS. WCU, 12/18/18
FGA:	15 vs. Missouri, 03/08/19
FTM:	5(2x) LAST at Georgia, 03/03/19
FTA:	8 vs. MTSU, 12/15/18
3FGM:	3 vs. Arkansas, 02/15/18
3FGA:	4 at Miami, 12/10/17
O-REBOUNDS:	8 vs. Evansville, 12/05/17
D-REBOUNDS:	6(2x) last vs. Morehead, 11/21/19
TOTAL REBOUNDS:	10(2x) last vs. Stetson, 11/13/19
ASSISTS:	2(2x) last at Louisville, 12/10/18
Вьоскя:	3 vs. Tennessee Tech, 12/03/17
STEALS:	3 AT CAL, 12/21/19
MINUTES:	33(2x) vs. Missouri, 03/08/19

	SEASON HIGHS
POINTS:	12 vs. Louisville, 12/15/19
FGM:	5(2x) last vs. Louisville, 12/15/19
FGA:	13 vs. Stetson, 11/13/19
FTM:	3(2x) last vs. Grambling State, 11/26/19
FTA:	4 AT CAL, 12/21/19
3FGM:	2(2x) LAST VS. LOUISVILLE, 12/15/19
3FGA:	3(2x) last at Alabama, 1/9/20
O-REBOUNDS:	6 vs. Stetson, 11/13/19
D-REBOUNDS:	6 vs. Morehead, 11/21/19
TOTAL REBOUNDS:	10 vs. Stetson, 11/13/19
ASSISTS:	1(4x) last at South Carolina, 1/2/20
BLOCKS:	1(7x) last vs. Alabama, 2/6/20
STEALS:	3 AT CAL, 12/21/19
MINUTES:	28 vs. Louisville, 12/15/19

							CARE	ER S	STATS							
Year	GP-GS	MIN	FG-FGA	PCT	3FG-FGA	PCT	FT-FTA	PCT	OFF-DEF	TOT-AVG	PF-FO	Α	то	BLK	ST	PTS-AVG
2017-18	24-4	404-16.8	57-135	.422	15-46	.326	30-43	.698	35-48	83-3.5	49-1	7	21	8	8	159-6.6
2018-19	32-32	645-20.2	82-202	.406	9-32	.281	48-72	.667	49-73	122-3.8	99-4	5	38	17	16	221-6.9
2019-20	22-20	380-17.3	45-122	.369	8-19	.421	13-26	.500	34-53	87-4.0	54-3	4	27	7	6	111-5.0
TOTAL	78-56	1429-18.3	184-459	.401	32-97	.330	91-141	.645	118-174	292-3.7	202-8	16	86	32	30	491-6.3

Georgia with 17 points, the only Wildcat in doubles figures ... Had UK's only block in the game and grabbed four rebounds ... Had 12 points going 4-of-4 from the field against Princeton in the NCAA Tournament with five boards.

#### **2017-18 (FRESHMAN)**

Missed eight games due to injury during the season but played in 24 games with four starts throughout the season ... Averaged 6.6 points and 3.5 rebounds per game ... Shot 42.2 percent from the field and 32.6 percent from long range hitting 15 3-pointers ... Scored 10 or more points seven times leading Kentucky in scoring once ... Led UK in rebounding four times, in steals once and in blocks twice ... Had five or more rebounds seven times .... Started the year with 13 points on 5-of-6 shooting against Sacrament State ... Had 12 points against Tennessee Tech with three blocks and two assists ... Recorded her first career double-double against Evansville with 20 points and 10 rebounds, which was the first 20-10 game of the year for UK ... Had 11 points in her first career start at FGCU ... Made her third career start at Florida, adding six points and a career-high six defensive rebounds ... Came off the bench to score 11 points and hit a season-best three 3s against Arkansas with all three 3s coming in the second half after the Razor-backs had tied the game ... Hit a 3 in 11 games and scored at least one point in every game she played but one.

#### **HIGH SCHOOL**

A four-year starter for the Columbus High School, leading the Blue Devils to four straight 20-win seasons ... Scored 27 points and hit a buzzer-beating 3 to lift Columbus to the Class AAAA State Championship as a senior ... Averaged 22.2 points per game, 6.7 rebounds per game, 1.0 assists per game, 2.0 steals per game and 1.6 blocks per game as a senior to earn Region 1-4A Player of the Year and all-state by the Atlanta Journal-Constitution ... Earned the Sue Walton Outstanding Athlete of the Year Award at the 2017 Sportsvisions Female Athletes of the Year banquet ... Helped Columbus High School make the state quarterfinals last season, averaging over 20 points per game with 8.9 rebounds, 1.7 steals and 1.3 blocks per game, hitting an impressive 49% from the field ... Hit 48% from the field as a sophomore, averaging 18.8 points, 6.3 rebounds, 1.8 steals and 2.3 blocks ... Was a key player on Columbus High School's state runner-up team as a freshman, averaging 11.2 points, 4.5 rebounds and 1.0 blocks per game ... Was named Georgia Sportswriters Association Class AAAA Second-Team All-State as a junior ... All-around athlete that was a star volleyball player at Columbus High School, where she had over 1,000 career kills leading the team to a state championship title her junior year, state runner-up title her sophomore season and a state semifinal appearance her senior season ... Named a 2017 McDonald's All-America nominee ... A skilled post player that is ranked as the 63rd overall player in this class and 12th best forward by ProspectsNation.com ... A three-star prospect by ESPN.com ... Played AAU for FBC under head coach Alfred Motton ... Stellar volleyball career letting all four years as an outside hitter helping her team win multiple state championships ... Was a member of the National Honor Society and Spanish Honor Society ... Was named to her high school's honor roll.

#### **PERSONAL**

Place of Birth: Columbus, Ga. ... Parent(s): Tim and Nancy Wyatt ... Siblings: Two brothers, Quintavius Wyatt and Tim Wyatt, Jr., and one sister, Cierra Stokes ... Brother, Quintavius played basketball at Concordia College ... Major: Psychology ... Shooting Hand: Right

#### EXTRA STATS ... 19-20 Career 19-20 Career Scored 10+ Points 4 19 2+ Steals 1 6 Scored 15+ Points 3 Led UK in Scoring 2 Scored 20+ Points Led UK in Rebounds 13 Made 3+ 3FG 1 Led UK in Assists Led UK in Steals Double-figure Rebs 1 2 1 Double-doubles Led UK in Blocks 10

## **GAME-BY-GAME STATS**

Opponent	Min	FG-A	3PT-A	FT-A	O-D-T	PF	Α	TO	BS	ST	PTS
Sacramento St.	15	5-6	1-2	2-3	0-2-2	2	0	1	0	1	13
Gardner-Webb	DNP										
at Montana	DNP										
at Washington St.	DNP										
Morehead St.	DNP										
Marshall	DNP										
at Baylor	13	1-7	1-3	0-2	3-1-4	4	0	2	0	0	3
Tennessee Tech	16	6-9	0-1	0-1	2-1-3	3	2	2	3	0	12
Evansville	19	8-11	1-2	3-4	8-2-10	0	0	2	1	1	20
at FGCU	20*	5-12	0-2	1-1	5-3-8	4	1	4	1	1	11
at Miami (Fla.)	20*	2-8	2-4	0-0	1-1-2	2	0	1	0	0	6
Louisville	19	3-6	1-2	3-4	0-2-2	2	0	0	0	0	10
California	23	3-7	2-3	2-2	4-2-6	4	1	1	0	1	10
at Middle Tenn.	22	2-4	1-3	4-4	0-2-2	3	1	2	1	0	9
Tennessee	18	2-5	0-1	0-0	1-5-6	0	0	0	0	1	4
at TAMU	12	2-2	0-0	2-2	0-1-1	1	0	0	0	0	6
Georgia	10	0-4	0-0	2-4	0-1-1	1	0	1	1	0	2
at Florida	33*	3-11	0-2	0-0	0-6-6	2	0	2	0	0	6
at Vanderbilt	18*	1-8	0-1	0-0	0-4-4	5	0	1	0	1	2
South Carolina	DNP										
Alabama	DNP										
at Arkansas	DNP										
Auburn	1	0-0	0-0	0-0	0-1-1	0	0	0	0	0	0
LSU	8	1-1	0-0	0-0	1-2-3	2	1	0	0	0	2
at Missouri	18	1-3	1-3	3-3	1-0-1	4	0	0	0	1	6
at Mississippi St.	16	1-5	0-2	1-2	4-3-7	3	0	0	0	0	3
Arkansas	17	3-5	3-5	2-2	0-2-2	0	1	1	0	0	11
at South Carolina	21	2-7	0-5	4-5	3-2-5	1	0	1	0	0	8
at Ole Miss	21	3-5	1-1	1-4	1-0-1	3	0	0	0	1	8
Mississippi St.	9	1-3	0-1	0-0	1-2-3	0	0	0	0	0	2
vs. Alabama	16	1-5	0-2	0-0	0-1-1	1	0	0	1	0	2
vs. Miss. State	19	1-1	1-1	0-0	0-2-2	2	0	0	0	0	3

(Sophomore - 20	18-19)										
Opponent	Min	FG-A	3PT-A	FT-A	O-D-T	PF	Α	TO	BS	ST	PTS
Alabama State	17	1-7	0-1	2-2	4-2-6	2	0	2	0	0	4
Southern	23	2-6	0-0	4-6	4-1-5	2	0	1	0	2	8
Virginia	22	2-11	1-3	0-0	3-1-4	2	0	0	1	2	5
Hight Point	DNP										
vs. USF	19	2-9	0-2	0-0	1-4-5	3	0	1	0	1	4
vs. UCLA	1	0-0	0-0	0-0	0-0-0	0	0	0	0	0	0
vs. UNC	22	3-5	0-0	1-4	0-2-2	3	0	0	0	1	7
Morehead St.	13	0-2	0-0	0-2	1-2-3	3	0	0	0	0	0
Rhode Island	26	1-5	0-0	2-3	1-3-4	4	0	2	0	2	4
at Louisville	24	2-3	1-2	2-2	1-0-1	5	2	3	0	0	7
MTSU	23	2-5	1-2	3-8	2-3-5	2	0	0	0	0	8
W. Carolina	20	8-10	0-0	0-0	1-5-6	3	1	1	1	0	16
Murray St.	17	2-5	0-0	1-2	3-1-4	2	0	2	0	1	5
Sacred Heart	19	1-7	0-2	3-4	2-5-7	3	0	1	2	0	5
Vanderbilt	15	2-2	0-0	0-0	1-2-3	4	1	1	0	0	4
at Miss. St.	21	3-5	1-1	2-2	0-1-1	5	0	1	1	1	9
at Tennessee	19	1-2	0-1	0-0	0-2-2	4	0	1	1	0	2
Ole Miss	17	1-5	0-0	1-4	3-2-5	4	0	3	0	0	3
at LSU	15	4-5	1-1	0-1	2-1-3	5	0	1	1	0	9
Missouri	20	3-7	1-2	4-6	3-3-6	2	0	0	1	0	11
at Texas A&M	23	1-4	0-1	2-2	2-4-6	3	0	4	0	0	4
S. Carolina	19	3-6	1-3	1-1	1-3-4	3	1	1	0	0	8
Florida	11	1-2	0-0	0-0	0-2-2	2	0	3	0	0	2
at Auburn	23	4-5	0-0	1-2	1-2-3	5	0	0	0	1	9
at Alabama	30	4-9	0-1	2-2	0-2-2	2	0	2	0	2	10
Arkansas	16	2-7	0-2	0-0	0-1-1	3	0	2	1	0	4
at S. Carolina	12	2-9	0-1	0-0	1-3-4	4	0	0	1	0	4
LSU	28	3-12	1-3	5-6	0-5-5	3	0	1	2	0	12
Texas A&M	23	5-9	0-1	0-0	1-4-5	4	0	1	3	1	10
at Georgia	24	6-10	0-0	5-6	1-3-4	3	0	1	1	0	17
vs. Missouri	33	4-15	0-1	3-3	3-1-4	2	0	1	0	0	11
vs. Princeton	25	4-4	0-0	4-4	3-2-5	3	0	2	0	0	12
at NC State	25	3-9	1-2	0-0	4-1-5	4	0	0	1	2	7

(Junior - 2019-20) Opponent	Min	FG-A	3PT-A	FT-Δ	O-D-T	PF	Α	то	BS	ST	PTS
Mount St. Mary's	16	4-8	0-1	2-3	3-2-5	3	0	2	1	0	10
at MTSU	16	3-9	0-0	1-2	4-1-5	3	0	2	0	0	7
Stetson	17	3-13	0-1	3-3	6-4-10	1	0	1	1	1	9
at Virginia	18	2-6	1-2	0-0	0-4-4	3	0	3	0	0	5
Morehead St.	19	5-7	0-0	0-3	2-6-8	1	0	0	1	0	10
Grambling St.	19	2-4	0-0	3-3	2-3-5	0	1	4	0	0	7
Austin Peay	DNP										
Charlotte	20	4-8	1-1	0-0	3-2-5	2	0	1	0	0	9
Samford	12	0-2	0-0	0-0	0-2-2	4	1	1	1	0	0
Winthrop	18	4-8	2-2	0-0	1-5-6	1	1	1	0	1	10
Louisville	28	5-8	2-3	0-0	3-2-5	0	0	0	0	0	12
at Cal	27	2-5	0-0	0-4	3-5-8	5	0	1	0	3	4
at S. Carolina	15	0-4	0-1	0-0	2-0-2	5	1	1	0	0	0
Tennessee	10	0-2	0-0	0-0	0-1-1	3	0	1	1	0	0
at Alabama	27	1-5	1-3	0-0	2-2-4	4	0	3	1	0	3
at Florida	15	0-9	0-1	0-0	2-5-7	2	0	0	0	0	0
Texas A&M	7	1-2	0-0	0-0	1-2-3	3	0	0	0	0	2
at LSU	15	0-5	0-0	0-0	0-1-1	1	0	1	0	0	0
Auburn	16	2-3	1-2	0-0	0-3-3	3	0	1	0	0	5
at Missouri	14	1-2	0-0	2-3	0-0-0	0	0	0	0	1	4
Florida	14	0-4	0-2	1-2	0-1-1	5	0	0	0	0	1
Alabama	13	3-5	0-0	1-1	0-1-1	3	0	2	1	0	7
at Arkansas	11	3-3	0-0	0-2	0-1-1	2	0	2	0	0	6
Miss. State											
at Ole Miss											
S. Carolina											
Georgia											
at Vandy											

3+ Assists

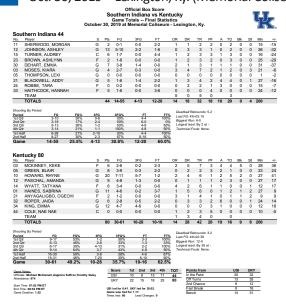


## EXH

2

## KENTUCKY 80, SOUTHERN INDIANA 44 - FINAL

Oct. 30, 2019 • Lexington, Ky. (Memorial Coliseum)



KENTUCKY 67, MOUNT ST. MARY'S 44 - FINAL

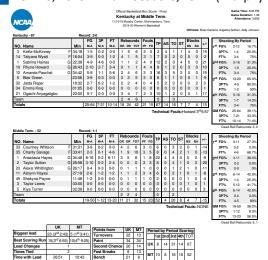
Nov. 5, 2019 • Lexington, Ky. (Memorial Coliseum)

						Offici	al Baske	rbelt	Box:	Scon	8 - Fi	nal								Same Tim	
							St. Ma													Game Du	ration:
NCAA					11		9 Memori					n, Ky.									
						-	2019-201	Worns	en's B	asket	bal			On	fired	r Jaco	e Dicke	reon	Arry Bonns	er Mearin	e Cours
Mt. St. Marv's - 44		Re	cord: 0-	4										511					,		
			FG	3P	FT	Re	bound	is	Foul	s.	TΡ	AS	то	ST	Blo	ocks	+/-	П	Shootin	ng By P	eriod
NO. Name		Min	M-A	M-A	M-A	OR	DR TO	т	PF F	o,	IP.	AS	10	51	BS	BA	+/-	18	t FG%	4-12	33.3
34 Rebecca Lee	С	21:39	0-4	0-0	1-2	0	5 5	5	3	5	1	1	4	0	3	1	-14		3PT%	2-5	40.0
3 Kendal Brese	e G	23:13	1-10	1-3	0-0	2	3 5	5	1 .	4	3	3	4	2	0	3	-5		FT%	2.2	100
4 Jatarrikah Set			3-9	2-3	2-2	1	5 6		3 !		10	5	4	1	0	2	-17	2 <sup>n</sup>	d FG%	3-13	23.
21 Kayla Agentov	wicz G		2-3	2-3	0-0	3	3 6				6	0	2	0	1	0	-15		3PT%	3-10	30.0
30 Michaela Harr	ison G	33:53	2-13	2-9	0-0	0	1 1		3 1		6	1	5	0	0	0	-18		FT%	0.0	- 0
11 Bridget Birkhe		13:33	1-3	0-2	1-1	0	1 1		3		3	1	2	0	0	0	-6	3"	d FG%	4-14	28.6
25 Taylor Addisor	n	11:39	1-2	0-0	0-0	0	2 2		1 (		2	1	1	1	0	0	-11	П	3PT%	2-4	50.0
13 Aryna Taylor		18:45	3-5	2-4	0-0	0					8	0	2	0	0	0	-19	1	FT%	1-1	100
23 Maqui Carrillo		09:51	1-2	0-0	0-0	1	2 3				2	1	2	0	0	0	-14	411	h FG%	4-15	26.7
12 Annaliese Wal		04:09	0-2	0-2	0-0	0					0	0	1	0	0	0	0		3PT%	3-8	37.5
22 Delaney Conn		04:01	1-1	1-1	0-0	1	2 3				3	0	0	1	0	0	2	П	FT%	1-2	51
Mikayla Watki	inson	00:42	0-0	0-0	0-0	0			0 1		0	0	0	0	0	0	2	GI	M FG%	15-54	27.1
Team						2		2			0	_	1					1	зрт%	10-27	37.0
Totals			15-54	10-27	4-5	10	26 3	6 2	20 1	5 4	44	13	28	5	4	6	-23	L	FT%	4-5	80.0
Centucky - 67			FG	3P	FT		eboun		Fou		TP	AS	то	ST		ocks	4/-	Г		ng By Pi	
NO. Name		Min	FG M-A	3P M-A	M-A	08	DR T	тот	PF	FD		_	_		BS	BA	+/-	18	f FG%	7-20	35.0
NO. Name 3 KeKe McKinn		Min 27:46	FG M-A 3-6	3P M-A 0-1	M-A 0-0	4	3	7	PF O	FD O	6	1	1	0	3	. BA	21	18	FG% 3PT%	7-20 1-3	35.0 33.3
NO. Name 3 KeKe McKinn 14 Tatyana Wyat	t F	Min 27:46 16:33	FG M-A 3-6 4-8	3P M-A 0-1 0-1	M-A 0-0 2-3	4 3	3 2	7 5	0	0 4	6	1	1 2	0	3	0 0	21 21	Ĺ	FG% 3PT% FT%	7-20 1-3 0-0	35.0 33.3
NO. Name 3 KeKe McKinn 14 Tatyana Wyat 1 Sabrina Haine	t F	Min 27:46 16:33 26:14	FG M-A 3-6 4-8 2-7	3P M-A 0-1 0-1 1-2	M-A 0-0 2-3 2-2	0# 4 3 2	3 2 6	7 5 8	0 3 0	0 4 1	6 10 7	1 0 3	1 2 2	0 0 3	3 1 0	0 0 0	21 21 14	Ĺ	FG% 3PT% FT% d FG%	7-20 1-3 0-0 5-15	35.0 33.1 33.1
NO. Name 3 KeKe McKinn 14 Tatyana Wyat 1 Sabrina Haine 10 Rhyne Howan	t F	Min 27:46 16:33 26:14 31:29	FG M-A 3-6 4-8 2-7 4-16	3P M-A 0-1 0-1 1-2 2-8	M-A 0-0 2-3 2-2 4-5	4 3 2 4	3 2 6 7	7 5 8 11	0 3 0 3	0 4 1 6	6 10 7 14	1 0 3 5	1 2 2 2	0 3 5	3 1 0 2	0 0 0 2	21 21 14 22	Ĺ	FG% 3PT% FT% d FG% 3PT%	7-20 1-3 0-0 5-15 0-6	35.0 33.1 33.1
NO. Name 3 KeKe McKinn 14 Tatyana Wyat 1 Sabrina Haine 10 Rhyne Howan 12 Amanda Pasc	t F	Min 27:46 16:33 26:14 31:29 25:16	FG M-A 3-6 4-8 2-7 4-16 0-7	3P M-A 0-1 0-1 1-2 2-8 0-1	M-A 0-0 2-3 2-2 4-5 0-0	4 3 2 4 0	3 2 6 7	7 5 8 11	0 3 0 3 2	0 4 1 6 0	6 10 7 14 0	1 0 3 5 3	1 2 2 2 0	0 3 5 1	3 1 0 2 0	0 0 0 0 2	21 21 14 22 -1	2 <sup>n</sup>	FG% 3PT% FT% d FG% 3PT% FT%	7-20 1-3 0-0 5-15 0-6 2-4	35.0 33.1 33.1 0.0
NO. Name 3 KeKe McKinn 14 Tatyana Wyat 1 Sabrina Haine 10 Rhyne Howan 12 Amanda Pasc 32 Jaida Roper	t F	Min 27:46 16:33 26:14 31:29 25:16 23:40	FG M-A 3-6 4-8 2-7 4-16 0-7 3-3	3P M-A 0-1 0-1 1-2 2-8 0-1 1-1	0-0 2-3 2-2 4-5 0-0 6-8	4 3 2 4 0	3 2 6 7 1	7 5 8 11 1 1	0 3 0 3 2 1	0 4 1 6 0	6 10 7 14 0 13	1 0 3 5 3 2	1 2 2 2 0 2	0 0 3 5 1	3 1 0 2 0	0 0 0 2 1	21 21 14 22 -1	2 <sup>n</sup>	FG% 3PT% FT% d FG% 3PT% FT%	7-20 1-3 0-0 5-15 0-6 2-4 4-14	35.0 33.1 33.1 0.0 50 28.6
NO. Name 3 KeKe McKinn 14 Tatyana Wyat 1 Sabrina Hain 10 Rhyne Howan 12 Amanda Pasc 32 Jaida Roper 5 Blair Green	t F s G d G thal G	Min 27:46 16:33 26:14 31:29 25:16 23:40 22:43	FG M-A 3-6 4-8 2-7 4-16 0-7 3-3 3-10	3P M-A 0-1 0-1 1-2 2-8 0-1 1-1 0-3	M-A 0-0 2-3 2-2 4-5 0-0 6-8 1-2	4 3 2 4 0 0	3 2 6 7 1 1 3	7 5 8 11 1 1 5	0 3 0 3 2 1	0 4 1 6 0 6	6 10 7 14 0 13 7	1 0 3 5 3 2 1	1 2 2 2 0 2	0 0 3 5 1 2	3 1 0 2 0 0	0 0 0 2 1 0	21 21 14 22 -1 11	2 <sup>n</sup>	FG% 3PT% FT% d FG% 3PT% FT% d FG% 3PT%	7-20 1-3 0-0 5-15 0-6 2-4 4-14 2-4	35.1 33.1 33.1 51 28.6 50.1
NO. Name 3 KeKe McKinn 14 Tatyana Wyat 1 Sabrina Haine 10 Rhyne Howan 12 Amanda Pasc 32 Jaida Roper 5 Blair Green 21 Ogechi Anyag	t F s G d G thal G	Min 27:46 16:33 26:14 31:29 25:16 23:40 22:43 06:24	FG M-A 3-6 4-8 2-7 4-16 0-7 3-3 3-10 0-3	3P M-A 0-1 0-1 1-2 2-8 0-1 1-1 0-3 0-0	M-A 0-0 2-3 2-2 4-5 0-0 6-8 1-2 1-2	0# 3 2 4 0 0 2	3 2 6 7 1 1 3 2 2	7 5 8 11 1 1	0 3 0 3 2 1	0 4 1 6 0 6 1	6 10 7 14 0 13 7	1 0 3 5 3 2 1 0	1 2 2 2 0 2 1	0 3 5 1 2 0	3 1 0 2 0 0 0	0 0 0 2 1 0	21 21 14 22 -1 11 10 1	2 <sup>m</sup>	FG% 3PT% FT% d FG% 3PT% FT% d FG% 3PT% FT%	7-20 1-3 0-0 5-15 0-6 2-4 4-14 2-4 7-9	35.1 33.1 0.1 51 28.1 50.1 77.1
NO. Name 3 KeKe McKinn 14 Tatyana Wyat 1 Sabrina Hain 10 Rhyne Howan 12 Amanda Pasc 32 Jaida Roper 5 Blair Green	t F s G d G thal G	Min 27:46 16:33 26:14 31:29 25:16 23:40 22:43	FG M-A 3-6 4-8 2-7 4-16 0-7 3-3 3-10	3P M-A 0-1 0-1 1-2 2-8 0-1 1-1 0-3	M-A 0-0 2-3 2-2 4-5 0-0 6-8 1-2	4 3 2 4 0 0	3 2 6 7 1 1 3 2 2	7 5 8 11 1 5 2	0 3 0 3 2 1 0 2	0 4 1 6 0 6	6 10 7 14 0 13 7	1 0 3 5 3 2 1	1 2 2 2 0 2	0 0 3 5 1 2	3 1 0 2 0 0	0 0 0 2 1 0	21 21 14 22 -1 11	2 <sup>m</sup>	FG% 3PT% FT% d FG% 3PT% FT% d FG% 3PT% FT%	7-20 1-3 0-0 5-15 0-6 2-4 4-14 2-4 7-9 6-17	35.0 33.1 0.0 50.0 28.0 77.0 35.1
NO. Name  3 KeKe McKinn  14 Tatyana Wyat  1 Sabrina Haine  10 Rihyne Howan  12 Amanda Pasc  32 Jaida Roper  5 Blair Green  21 Ogechi Anyag  34 Emma King  44 Nae Nae Cole	t F s G d G thal G	Min 27:46 16:33 26:14 31:29 25:16 23:40 22:43 06:24 12:39	FG M-A 3-6 4-8 2-7 4-16 0-7 3-3 3-10 0-3 2-5	3P M-A 0-1 1-2 2-8 0-1 1-1 0-3 0-0 2-5	M-A 0-0 2-3 2-2 4-5 0-0 6-8 1-2 1-2 1-2	4 3 2 4 0 0 2	3 2 6 7 1 1 3 2 0	7 5 8 11 1 5 2 0	0 3 0 3 2 1 0 2	0 4 1 6 0 6 1 1	6 10 7 14 0 13 7 1	1 0 3 5 3 2 1 0	1 2 2 2 0 2 1 0 0	0 0 3 5 1 2 0 0	3 1 0 2 0 0 0 0	0 0 0 2 1 0 1	21 21 14 22 -1 11 10 1 13	2 <sup>m</sup>	FG% 3PT% FT% d FG% 3PT% FT% d FG% 3PT% FT% h FG% 3PT%	7-20 1-3 0-0 5-15 0-6 2-4 4-14 2-4 7-9 6-17 3-9	35.1 33.1 0.1 51 28.1 50.1 77.1 35.1
NO. Name  3 KeKe McKinn  14 Tatyana Wyat  1 Sabrina Haine  10 Rhyne Howan  12 Amanda Pasc  32 Jaida Roper  5 Blair Green  5 Blair Green  10 Ogechi Anyag  34 Emma King	t F s G d G thal G	Min 27:46 16:33 26:14 31:29 25:16 23:40 22:43 06:24 12:39	FG M-A 3-6 4-8 2-7 4-16 0-7 3-3 3-10 0-3 2-5	3P M-A 0-1 1-2 2-8 0-1 1-1 0-3 0-0 2-5 0-0	M-A 0-0 2-3 2-2 4-5 0-0 6-8 1-2 1-2 1-2	08 4 3 2 4 0 0 0 2 0 0 0 1 1	3 2 6 7 1 1 3 2 0 0 0 1	7 5 8 11 1 5 2 0 1 3	0 3 0 3 2 1 0 2	0 4 1 6 0 6 1 1 1	6 10 7 14 0 13 7 1 7	1 0 3 5 3 2 1 0	1 2 2 2 0 2 1 0 0 2	0 0 3 5 1 2 0 0	3 1 0 2 0 0 0 0	0 0 0 2 1 0 1	21 21 14 22 -1 11 10 1 13	2 <sup>n</sup>	FG% 3PT% FT% d FG% 3PT% FT% d FG% 3PT% FT% h FG% 3PT% FT%	7-20 1-3 0-0 5-15 0-6 2-4 4-14 2-4 7-9 6-17 3-9 8-11	35.1 33.1 0.1 50.2 50.1 77.1 35.1 33.1 72.1
NO. Name  3 KeKe McKinn  14 Tatyana Wyat  1 Sabrina Haine  10 Rityne Howan  12 Amanda Pasc  32 Jaida Roper  5 Blair Green  21 Ogechi Anyag  34 Emma King  4 Nae Nae Cole  Team	t F s G d G thal G	Min 27:46 16:33 26:14 31:29 25:16 23:40 22:43 06:24 12:39	FG M-A 3-6 4-8 2-7 4-16 0-7 3-3 3-10 0-3 2-5 1-1	3P M-A 0-1 1-2 2-8 0-1 1-1 0-3 0-0 2-5 0-0	M-A 0-0 2-3 2-2 4-5 0-0 6-8 1-2 1-2 1-2 0-0	08 4 3 2 4 0 0 0 2 0 0 0 1 1	3 2 6 7 1 1 3 2 0 0 0 1	7 5 8 11 1 5 2 0 1 3	0 3 0 3 2 1 0 2 1 3	0 4 1 6 0 6 1 1 1	6 10 7 14 0 13 7 1 7 2	1 0 3 5 3 2 1 0 0 0	1 2 2 2 0 2 1 0 0 2 1 0 0 1 2	0 0 3 5 1 2 0 0 0	88 3 1 0 2 0 0 0 0 0 0	0 0 0 2 1 0 1 0 0	21 21 14 22 -1 11 10 1 13 3	2 <sup>n</sup>	FG% 3PT% FT% d FG% 3PT% FT% d FG% 3PT% FT% h FG% 3PT%	7-20 1-3 0-0 5-15 0-6 2-4 4-14 2-4 7-9 6-17 3-9	35.1 33.1 0.1 50.2 50.1 77.1 35.1 33.1 72.1
NO. Name  3 KeKe McKinn  14 Tatyana Wyat  1 Sabrina Haine  10 Rityne Howan  12 Amanda Pasc  32 Jaida Roper  5 Blair Green  21 Ogechi Anyag  34 Emma King  4 Nae Nae Cole  Team	t F s G d G thal G	Min 27:46 16:33 26:14 31:29 25:16 23:40 22:43 06:24 12:39	FG M-A 3-6 4-8 2-7 4-16 0-7 3-3 3-10 0-3 2-5 1-1	3P M-A 0-1 1-2 2-8 0-1 1-1 0-3 0-0 2-5 0-0	M-A 0-0 2-3 2-2 4-5 0-0 6-8 1-2 1-2 1-2 0-0	08 4 3 2 4 0 0 0 2 0 0 0 1 1	3 2 6 7 1 1 3 2 0 0 0 1	7 5 8 11 1 5 2 0 1 3	0 3 0 3 2 1 0 2 1 3	0 4 1 6 0 6 1 1 1	6 10 7 14 0 13 7 1 7 2	1 0 3 5 3 2 1 0 0 0	1 2 2 2 0 2 1 0 0 2 1 0 0 1 2	0 0 3 5 1 2 0 0 0	88 3 1 0 2 0 0 0 0 0 0	0 0 0 2 1 0 1 0 0	21 21 14 22 -1 11 10 1 13 3	2 <sup>n</sup>	FG% 3PT% FT% d FG% 3PT% FT% d FG% 3PT% FT% FT% FF% FF% M FG% 3PT% SPT% SPT%	7-20 1-3 0-0 5-15 0-6 2-4 4-14 2-4 7-9 6-17 3-9 8-11 22-66 6-22	35.1 33.1 0.1 51 28.1 50.1 77.1 35.1 33.1 72.1
NO. Name  3 KeKe McKinn  14 Tatyana Wyat  1 Sabrina Haine  10 Rityne Howan  12 Amanda Pasc  32 Jaida Roper  5 Blair Green  21 Ogechi Anyag  34 Emma King  4 Nae Nae Cole  Team	t F s G d G thal G	Min 27:46 16:33 26:14 31:29 25:16 23:40 22:43 06:24 12:39	FG M-A 3-6 4-8 2-7 4-16 0-7 3-3 3-10 0-3 2-5 1-1	3P M-A 0-1 1-2 2-8 0-1 1-1 0-3 0-0 2-5 0-0	M-A 0-0 2-3 2-2 4-5 0-0 6-8 1-2 1-2 1-2 0-0	08 4 3 2 4 0 0 0 2 0 0 0 1 1	3 2 6 7 1 1 3 2 0 0 0 1	7 5 8 11 1 5 2 0 1 3	0 3 0 3 2 1 0 2 1 3	0 4 1 6 0 6 1 1 1	6 10 7 14 0 13 7 1 7 2	1 0 3 5 3 2 1 0 0 0	1 2 2 2 0 2 1 0 0 2 1 0 0 1 2	0 0 3 5 1 2 0 0 0	88 3 1 0 2 0 0 0 0 0 0	0 0 0 2 1 0 1 0 0	21 21 14 22 -1 11 10 1 13 3	2 <sup>n</sup>	FG% 3PT% FT% d FG% 3PT% FT% d FG% 3PT% FT% FT% FF% FF% SPT% FT% FF% FF% FF% FF% FF% FF%	7-20 1-3 0-0 5-15 0-6 2-4 4-14 2-4 7-9 6-17 3-9 8-11 22-66	35.1 33.1 0.1 50.2 50.1 77.1 35.1 33.1 72.1 33.1 27.1
NO. Name  3 KeKe McKinn  14 Tatyana Wyat  1 Sabrina Haine  10 Rityne Howan  12 Amanda Pasc  32 Jaida Roper  5 Blair Green  21 Ogechi Anyag  34 Emma King  4 Nae Nae Cole  Team	t F s G d G thal G	Min 27:46 16:33 26:14 31:29 25:16 23:40 22:43 06:24 12:39	FG M-A 3-6 4-8 2-7 4-16 0-7 3-3 3-10 0-3 2-5 1-1	3P M-A 0-1 0-1 1-2 2-8 0-1 1-1 0-3 0-0 2-5 0-0	M-A 0-0 2-3 2-2 4-5 0-0 6-8 1-2 1-2 1-2 0-0	0# 4 3 2 4 0 0 0 2 0 0 1 1 2	3 2 6 7 1 1 3 2 0 0 1 3 26 ·	7 5 8 11 1 1 5 2 0 1 3 444	0 3 0 3 2 1 0 2 1 3	PD 0 4 1 6 0 6 1 1 1 0 20	6 10 7 14 0 13 7 1 7 2 0 67	1 0 3 5 3 2 1 0 0 0	1 2 2 2 0 2 1 0 0 0 2 0 12 echr	0 0 3 5 1 2 0 0 0 0	3 1 0 2 0 0 0 0 0 0 0 0	0 0 0 0 2 1 0 0 0 1 0 0 0 4	21 21 14 22 -1 11 10 1 13 3	2 <sup>n</sup>	FG% 3PT% FT% d FG% 3PT% FT% d FG% 3PT% FT% FT% FF% FF% SPT% FT% FF% FF% FF% FF% FF% FF%	7-20 1-3 0-0 5-15 0-6 2-4 4-14 2-4 7-9 6-17 3-9 8-11 22-66 6-22 17-24	35.1 33.1 0.1 50.2 50.1 77.1 35.1 33.1 72.1 33.1 27.1
NO. Name  3 KeKe McKinn 14 Tatyana Wyst 1 Sabrina Haine 10 Rityne Howan 10 Rityne Howan 21 Jaida Roper 5 Blair Green 22 Jaida Roper 5 Blair Green 21 Ogechi Anyag 34 Emma King 44 Nae Nae Cole Team Totals	t F s G d G chal G paligbo	Min 27:46 16:33 26:14 31:29 25:16 23:40 22:43 06:24 12:39 07:16	FG M-A 3-6 4-8 2-7 4-16 0-7 3-3 3-10 0-3 2-5 1-1 22-66	3P M-A 0-1 0-1 1-2 2-8 0-1 1-1 0-3 0-0 2-5 0-0 8-22	M-A 0-0 2-3 2-2 4-5 0-0 6-8 1-2 1-2 1-2 0-0	0# 4 3 2 4 0 0 0 2 0 0 1 1 2	3 2 6 7 1 1 3 2 0 0 0 1 3 26 4	7 5 8 11 1 1 5 2 0 1 3 44	0 3 0 3 2 1 0 2 1 3 1 5	PD 0 4 1 6 0 6 1 1 1 0 20	6 10 7 14 0 13 7 1 7 2 0 67	1 0 3 5 3 2 1 0 0 0 To	1 2 2 2 0 2 1 0 0 2 0 12 echr	0 0 3 5 1 2 0 0 0 0	88 3 1 0 2 0 0 0 0 0 0 0 0 0 0	0 0 0 0 2 1 0 0 1 0 0 0 0 4 4	21 21 14 22 -1 11 10 1 13 3 23 IONE	2 <sup>n</sup>	FG% 3PT% FT% d FG% 3PT% FT% d FG% 3PT% FT% FT% FF% FF% SPT% FT% FF% FF% FF% FF% FF% FF%	7-20 1-3 0-0 5-15 0-6 2-4 4-14 2-4 7-9 6-17 3-9 8-11 22-66 6-22 17-24	35.1 33.1 0.1 50.2 50.1 77.1 35.1 33.1 72.1 33.1 27.1
NO. Name  3 KeKe McKinn  14 Tatyana Wiyst  15 Sabrina Haine  10 Rityne Howan  12 Amanda Pasc  23 Jaida Roper  21 Ogechi Anyag  44 Nae Nae Cole  Team  Totals  Biggest lead	t F s G d G hal G hal G  MOUNT 1 (1 <sup>21</sup> 2:04) 25	Min 27:46 16:33 26:14 31:29 25:16 23:40 22:43 06:24 12:39 07:16	FG M-A 3-6 4-8 2-7 4-16 0-7 3-3 3-10 0-3 2-5 1-1 22-66	3P M-A 0-1 0-1 1-2 2-8 0-1 1-1 0-3 0-0 2-5 0-0 6-22	M-A 0-0 2-3 2-2 4-5 0-0 6-8 1-2 1-2 1-2 0-0	0# 4 3 2 4 0 0 0 0 1 1 2	3 2 6 7 1 1 3 2 0 0 1 1 3 26 4 MOUNT	7 5 8 11 1 1 5 2 0 1 3 44	0 3 0 3 2 1 0 2 1 3 15	PD 0 4 1 6 0 6 1 1 1 0 20	6 10 7 14 0 13 7 1 7 2 0 67	1 0 3 5 3 2 1 0 0 0 To	1 2 2 2 0 2 1 0 0 2 0 12 echr	0 0 3 5 1 2 0 0 0 0	3 1 0 2 0 0 0 0 0 0 0 0	0 0 0 0 2 1 0 0 0 0 2 1 0 0 0 0 0 0 0 0	21 21 14 22 -1 11 10 1 13 3	2 <sup>n</sup>	FG% 3PT% FT% d FG% 3PT% FT% d FG% 3PT% FT% FT% FF% FF% SPT% FT% FF% FF% FF% FF% FF% FF%	7-20 1-3 0-0 5-15 0-6 2-4 4-14 2-4 7-9 6-17 3-9 8-11 22-66 6-22 17-24	35.1 33.1 0.1 50.2 50.1 77.1 35.1 33.1 72.1 33.1 27.1
NO. Name  3 Keke McKmn  3 Keke McKmn  14 Tatyana Wyat  1 Sabrina Haine  12 Amanda Pasc  22 Jaida Roper  23 Jaida Roper  21 Ogechi Anyag  44 Nae Nae Cole  Team  Totals  Biggest lead  Best Scoring Run	t F F F S S G G G G G G G G G G G G G G G	Min 27:46 16:33 26:14 31:29 25:16 23:40 22:43 06:24 12:39 07:16	FG M-A 3-6 4-8 2-7 4-16 0-7 3-3 3-10 0-3 2-5 1-1 22-66 FG	3P M-A 0-1 0-1 1-2 2-8 0-1 1-1 0-3 0-0 2-5 0-0 6-22	M-A 0-0 2-3 2-2 4-5 0-0 6-8 1-2 1-2 1-2 0-0	0# 4 3 2 4 0 0 0 2 0 0 1 1 2 1 1 1 1	3 2 6 7 1 1 3 2 0 0 0 1 1 3 2 6 0 0 0 1 1 0 1 0 1 0 1 0 1 0 1 0 1 0 1	7 5 8 11 1 1 5 2 0 1 3 444	0 3 0 3 2 1 0 2 1 3 15 IK	PD 0 4 1 6 0 6 1 1 1 0 20	6 10 7 14 0 13 7 1 7 2 0 67	1 0 3 5 3 2 1 0 0 0 15 Te	1 2 2 2 0 0 2 1 0 0 2 0 12 schr	0 0 3 5 1 2 0 0 0 0 0 11 inical	88 3 1 0 2 0 0 0 0 0 0 0 0 0 0 0 0 0 0 0 0	0 0 0 0 2 1 0 0 1 0 0 0 0 0 0 0 0 0 0 0	21 21 14 22 -1 11 10 1 13 3 23 IONE	2 <sup>n</sup>	FG% 3PT% FT% d FG% 3PT% FT% d FG% 3PT% FT% FT% FF% FF% SPT% FT% FF% FF% FF% FF% FF% FF%	7-20 1-3 0-0 5-15 0-6 2-4 4-14 2-4 7-9 6-17 3-9 8-11 22-66 6-22 17-24	35.0 33.3 0.0 50 28.6 50.0 77.8 35.3 33.3 72.7 33.3 27.3
NO. Name  3 KeKe McKinn 14 Talyana Wyst 15 Sabrina Haine 10 Rityne Howan 12 Amanda Pasc 32 Jaida Roper 21 Ogechi Anyag 34 Emma King 44 Nae Nae Cole Team Totals  Biggest lead Best Scoring Run Lead Changes	t F s G d G hal G hal G  MOUNT 1 (1 <sup>21</sup> 2:04) 25	Min 27:46 16:33 26:14 31:29 25:16 23:40 22:43 06:24 12:39 07:16	FG M-A 3-6 4-8 2-7 4-16 0-7 3-3 3-10 0-3 2-5 1-1 22-66 F4 F64) Fi F64	3P M-A 0-1 1-2 2-8 0-1 1-1 0-3 0-0 2-5 0-0 6-22	M-A 0-0 2-3 2-2 4-5 0-0 6-8 1-2 1-2 1-2 0-0 17-24	0# 4 3 2 4 0 0 0 2 0 0 1 1 2 1 1 1 1	3 2 6 7 1 1 3 2 0 0 0 1 1 3 2 8 9 9 9 9 9 9 9 9 9 9 9 9 9 9 9 9 9 9	7 5 8 11 1 1 5 2 0 1 3 444	0 3 0 3 2 1 0 2 1 3 1 5 1 5 1 5 1 5 1 5 1 5 1 5 1 5 1 5	PD 0 4 1 6 0 6 1 1 1 0 20 Me	6 10 7 14 0 13 7 1 7 2 0 67	1 0 3 5 5 3 2 1 0 0 0 15 Te	1 2 2 2 0 2 1 0 0 2 0 12 echr	0 0 3 5 1 2 0 0 0 0 0 111 iical	88 3 1 0 2 0 0 0 0 0 0 0 0 0 0 0 0 0 0 0 1	0 0 0 0 2 1 1 0 0 0 0 0 0 0 0 0 0 0 0 0	21 21 14 22 -1 11 10 1 13 3 IONE	2 <sup>n</sup>	FG% 3PT% FT% d FG% 3PT% FT% d FG% 3PT% FT% FT% FF% FF% SPT% FT% FF% FF% FF% FF% FF% FF%	7-20 1-3 0-0 5-15 0-6 2-4 4-14 2-4 7-9 6-17 3-9 8-11 22-66 6-22 17-24	35.1 33.1 0.1 50.2 50.1 77.1 35.1 33.1 72.1 33.1 27.1
NO. Name  3 Keke McKmn  3 Keke McKmn  14 Tatyana Wyat  1 Sabrina Haine  12 Amanda Pasc  22 Jaida Roper  23 Jaida Roper  21 Ogechi Anyag  44 Nae Nae Cole  Team  Totals  Biggest lead  Best Scoring Run	## F F F F F F F F F F F F F F F F F F	Min 27:46 16:33 26:14 31:29 25:16 23:40 22:43 06:24 12:39 07:16	FG M-A 3-6 4-8 2-7 4-16 0-7 3-3 3-10 0-3 2-5 1-1 22-66 PT T P T T T T T T T T T T T T T T T	3P M-A 0-1 0-1 1-2 2-8 0-1 1-1 0-3 0-0 2-5 0-0 6-22	M-A 0-0 2-3 2-2 4-5 0-0 6-8 1-2 1-2 1-2 0-0 17-24	0# 4 3 2 4 0 0 0 2 0 0 1 1 2 1 1 1 1	3 2 6 7 1 1 3 2 0 0 0 1 1 3 2 6 0 0 0 1 1 0 1 0 1 0 1 0 1 0 1 0 1 0 1	7 5 8 11 1 1 5 2 0 1 3 444	0 3 0 3 2 1 0 2 1 3 15 IK	PD 0 4 1 6 0 6 1 1 1 0 20 Me	6 10 7 14 0 13 7 1 7 2 0 67	1 0 3 5 5 3 2 1 0 0 0 15 Te	1 2 2 2 0 2 1 0 0 2 0 12 schr	0 0 3 5 1 2 0 0 0 0 0 111 iical	88 3 1 0 2 0 0 0 0 0 0 0 0 0 0 0 0 0 0 0 1	0 0 0 0 2 1 1 0 0 0 0 0 0 0 0 0 0 0 0 0	#/- 21 21 14 22 -1 11 10 1 13 3 4 0 0 T 0 T 0 T 0 T 0 T 0 T 0 T 0 T 0 T	2 <sup>n</sup>	FG% 3PT% FT% d FG% 3PT% FT% d FG% 3PT% FT% FT% FF% FF% SPT% FT% FF% FF% FF% FF% FF% FF%	7-20 1-3 0-0 5-15 0-6 2-4 4-14 2-4 7-9 6-17 3-9 8-11 22-66 6-22 17-24	35.0 33.3 0.0 50 28.6 50.0 77.8 35.3 33.3 72.7 33.3 27.3

Notables: This was the second all-time meeting in an exhibition game between Kentucky and Southern Indiana. The Wildcats and Screaming Eagles also played in 2017 with the Wildcats earning a 87-56 win ... Kentucky used a 12-0 run over five minutes of play to end the first quarter on a 18-6 run and take a 22-10 lead into the first quarter break ... The Wildcats forced Southern Indiana into 20 turnovers and scored 35 points off those miscues.

KENTUCKY 67, MIDDLE TENNESSEE 55 - FINAL

Nov. 10, 2019 • Murfreesboro, Tenn. (Murphy Center)



## 

Notables: The Wildcats scored the first eight points of the game – including the first seven from Rhyne Howard ... Kentucky has scored exactly 67 points in each of its first three games this season ... UK had two players grab 10 or more rebounds tonight – McKinney with 10 and Wyatt with 10 – marking the first time UK has had two players record double-digit rebounds since Evelyn Akhator and Taylor Murray accomplished the feat at LSU in January 2017.

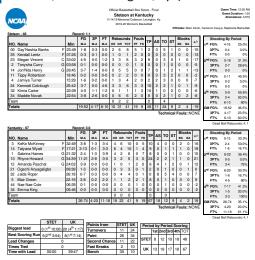
## DIVESTATS

Notables: After Mount St. Mary's tied the game 18-18 midway through the second quarter, UK went on a 9-0 run to open up the lead before Mount St. Mary's hit a 3-pointer at the buzzer to end the quarter with UK up 27-21 ... Kentucky's 27 points in the first half was its fewest in the first half against a non-conference team since it had 21 against Virginia last season inside Rupp Arena ... UK finished with 29 points off turnovers, 20 paint points and 30 bench points.

3

### KENTUCKY 67, STETSON 48 - FINAL

Nov. 13, 2019 • Lexington, Ky. (Memorial Coliseum)



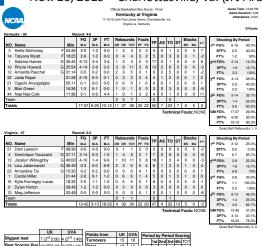
LIVESTATS

Notables: This was the 22nd all-time meeting between and Middle Tennessee in women's basketball with UK leading the all-time series in games played, 17-5 ... The Wildcats started the third quarter on a 13-0 run (15-0 counting the final two points of the second quarter), which was UK's biggest of the season and the second run of 10-0 or better this season ... Sabrina Haines hit four 3-pointers in the game tying a career high she set back at Arizona State vs. Oregon.

4

## KENTUCKY 50, VIRGINIA 47 - FINAL

Nov. 16, 2019 • Charlottesville, Va. (JPJ Arena)



E

## KENTUCKY 79, MOREHEAD STATE 54 - FINAL

Nov. 21, 2019 • Lexington, Ky. (Memorial Coliseum)

	200					N	lore	hea	etball d St.	at	Kei	ntuc	ky								Game Du	e: 12:00 / inition: 2: lance: 3,9
, are									Wome													
	head St 54			cord: 2												Officia	h: B	everly	Robe	erts, Felicia C	brinter, Hey	rinwa Seal
wore	neau or - 54		He	FG	3P	FT	Rei	bour	ıds	For	ıls			TΩ		Bloc	ks		Г	Shooti	ng By Pe	eriod
NO.	. Name		Min	M-A	M-A	M-A	OR	DR 1	гот	PF	FD	TP	AS	10	ST	BS	BA	+/-	1	st FG%	2.9	22.2%
2	Ellie Johnson		25:34	1-3	0-0	1-2	0	5	5	2	1	3	0	3	0	0	1	-19	Ш	3PT%	1-4	25.0%
10	Jaleesa Avery	, ,	21:39	0-3	0-0	6-6	3	5	8	1	3	6	1	0	1	1	0	-15	Ш	FT%	8-9	88.9%
1	Breuna Jacks	on C	22:34	3-9	0-4	4-4	0	4	4	2	3	10	1	3	0	0	3	-18	2	nd FG%	3-8	37.5%
11	Ariel Kirkwood		16:08	1-3	0-0	1-1	2	6	8	5	3	3	0	6	1	2	0	-13	Ш	3PT%	0.2	0.0%
25	Lakeita Chapp	el C	13:55	0-0	0-0	0-0	0	0	0	1	0	0	1	2	0	0	0	-7	Ш	FT%	5-6	83.3%
4	Tomiyah Alfor	d	29:55	4-9	0-0	3-4	3	5	8	1	5	11	1	2	1	0	1	-18	١,	rd FG%	7.16	43.8%
00	Alyssa Nieves	:	21:40	2-10	1-5	3-3	0	1	1	2	1	8	1	0	1	0	0	-13	۱ľ	3PT%	2-5	40.0%
5	Mackenzie Sc	hwarber	20:23	0-1	0-0	0-0	0	3	3	2	2	0	0	5	0	0	0	-11	Ш	FT%	3-3	100%
24	Jazzmyn Elst	on	17:49	4-8	2-5	1-4	1	0	1	2	2	11	0	2	1	0	1	-2	١.	th FG%	4:14	28.6%
23	Orlandra Hum	phries	10:22	1-1	0-0	0-0	1	4	5	1	0	2	0	1	0	1	0	-9	ľ	3PT%	0.3	0.0%
3	Mchale Grant		00:01	0-0	0-0	0-0	0	0	0	0	0	0	0	0	0	0	0	0	Ш	FT%	3.6	50%
Tear	m						0	0	0			0		1				_	L	M FG%	16-47	34.0%
Tota	nis			16-47	7 3-14	19-24	10	33	43	19	20	54	5	25	5	4	6	-25	ľ	3PT%	3.14	21.4%
								-								Foul			ч	FT%	19-24	79.2%
	Name		Min	FG M-A	3P	FT M-A	Ri	bou	nds TOT	Fo	ruis	TP	AS	то	ST	Blo	cks BA	+/-	П	Shootii	ng By Po	arlod 47.4%
3	KeKe McKinn	ev I		3-4	0-0	0-0	1	1	2	1	0	6	0	0	1	4	n.	31	1	3PT%	4.6	47.4% 66.7%
	Tatvana Wvat			5-7	0-0	0-3	2	6	8	1	1	10	0	0	0	1	0	21	Ш	FT%	5-10	50%
1	Sabrina Haine			4-9	3-7	3-4	2	3	5	1	4	14	1	1	0	0	0	35	Н.	nd FG%	9.18	50.0%
10	Rhyne Howan			9-20	5-11	1-2	3	3	6	3	3	24	3	0	4	0	1	21	2	3PT%	3.10	30.0%
	Amanda Pasc			1-6	1-3	0-0	2	5	7	2	2	3	8	1	0	1	ò	11	Ш	3P1% FT%	0.1	30.0%
5	Blair Green	1100	26:15	3-9	1-5	5-8	1	1	2	2	5	12	1	3	2	0	1	3	ш	rd FG%		
32	Jaida Roper		24:17	3-9	1-3	0-0	l i	0	1	4	2	7	4	0	0	0	0	7	3	PG%	8-17	47.1%
	Nae Nae Cole		09:38	0-4	0-0	1-2	0	1	1	2	2	1	0	1	0	0	2	-6	Ш	3PT% FT%	4-8 3-6	50.0%
34	Emma King		08:55	0-4	0-3	0-0	0	0	0	2	0	0	1	0	0	0	0	2		FT%	3.19	50%
21	Ogechi Anyag	ralinho	09:52	1-1	0-0	0-0	0	1	1	2	0	2	0	0	0	0	0	0	4			15.8%
Tear		tengero	03.02	1.01	3-0	3-0	3	1	4	۴	- 0	0		0	0	J	J	10	Ш	3PT% FT%	0.8	0.0%
Tota				29-72	11-32	10-19		22	37	20	19		18	6	7	6	4	25	۱	M FG%	29.73	39.7%
· JE				2570	Z 1 1 32	10.15	/ 10	- 22	ΨĬ	20	- 10	/5				Foul	-			3PT%	11/32	34.4%
													T	echn	ıcal	rouls	s::N	ONE		3PT% FT%	10.19	34.4% 52.6%
																			L			unda: 5.
		MSII	UK							_										Dead	Dalii Mebo	unus: 5,
Rigg	gest lead	0 (1 <sup>st</sup> 10:00)		1.11	Points		_ !	MSU	UK		Pe					coring						
	t Scorina Run				Turno	vers	_	9	35			15	t 2r	d 3r	d 4t	h TO	T					
		7(3 <sup>rd</sup> 1:25)	10(1 <sup>st</sup> 1	:56)	Paint		_	26	26		MS	U 1:	3 1	1 19	1	1 54	1					
	d Changes			_		d Char	ice	10	15	4		`	Ί.	11"	1	. 34	┚					
	es Tied			_	Fast B	reaks		4	5	_	UH	( 2	7 2	1 2	3 8	3 79	1					
Time	e with I ead	00:00	38:4	4	Rench			32	22	- 11	٠.	-  -		. 1	-1 -	. 1	1					

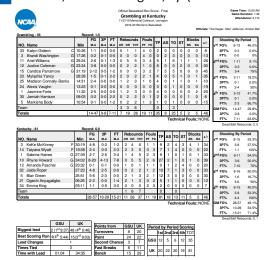
## EVENTATS

**Notables:** The Wildcats finished the win 50-47, marking the first time UK has scored 50 points or fewer in a win since defeating Louisville Dec. 2, 2012 ... UK forced 22 turnovers in the game and have forced 20 turnovers or more in every game this season ... This was the second all-time meeting between Kentucky and Virginia in women's basketball with UK holding a 2-0 lead ... The Wildcats lost the tip for the first time this season.

6

## KENTUCKY 81, GRAMBLING STATE 35 - FINAL

### Nov. 26, 2019 • Lexington, Ky. (Memorial Colisuem)



#### DIVESTATS

Notables: This was the 37th all-time meeting between Kentucky and Morehead State in women's basketball ... UK leads the all-time series 32-5, including 22-1 in Lexington ... UK has won 15 games in a row against the Eagles ... UK scored a season high 79 points behind a season-high 39.7 percent from the field ... UK had a season-high 18 assists in the game and a season-low six turnovers

7

## KENTUCKY 81, AUSTIN PEAY 52 - FINAL

### Dec. 1, 2019 • Lexington, Ky. (Memorial Coliseum)

						Offic	ial Ba	sketb	all Bo	ox Sco	ore - F	Final							Game Ti	
						Au	stin	Pea	y at	Kei	ntuc	ky							Game Du	ration:
NCAA						120	1/19 M					gton							Attend	ance:
							2019-	20 Wo	men's	Bask	etball							elicia Grimer, E		
Austin Peav - 52			cord: 5-													Offi	coats: F	esca Grinter, E	nc blaker, b	ousnes E
Austin Peay - 52		Hei	FG.	2 3P	FT	Da	nod	ada	For	de	_				Blo	aka		Cheek	ina By Po	
NO. Name		Min	M-A	M-A	M.A	OB		TOT		FD	TP	AS	TO	ST	RS	RA	+/-	at FG%	7.18	38.9
4 Arielle Gonzalez	z-Varner F	19:38	1-4	0-0	0-0	3	1	4	4	1	2	2	1	1	0	0	-27	3PT%	3.5	60.0
00 Tahanee Benne		17:58	1-7	1-5	0-0	0	2	2	4	1	3	3	4	2	0	2	-20	5F1%	0.0	00.0
14 Ella Sawver	ii G	22:02	1-4	0-1	0-0	0	2	2	3	2	2	2	4	0	0	0	-16	and FG%	3.16	18.8
15 Kasev Kidwell	G	21:08	1-4	1-2	1-2	1	2	3	2	2	4	3	4	1	0	0	-16	2 <sup>nd</sup> FG%		
23 Maggie Knowles		23:49	4-6	3-4	0-0	0	2	2	1	0	11	0	2	1	0	0	-20		0-6	0.0
		09:55	1-4	0-0	0-0	2	3	5	0	1	2	0	0	0	0	1	-7	FT%	0.0	(
		22:17	1-5	0-0	0-0	0	2	2	2	0	2	0	2	1	0	0	-14	3rd FG%	3-13	23.1
22 Shay-Lee Kirby																		3PT%	2.9	22.2
24 Kelen Kenol		12:58	1-3	0-0	1-2	2	1	3	2	2	3	1	1	0	0	1	4	FT%	2-4	50
33 Brandi Ferby		21:20	2-8	1-3	1-2	1	1	2	2	1	6	2	2	1	0	1	-6 -7	4th FG%	8-17	47.1
<ol> <li>Nieja Crawford</li> </ol>			1-3	0-0	0-0					0				0	0			3PT%	2-6	33.3
32 Brianah Ferby		16:00	6-13	1-5	0-0	2	0	2	0	1	13	1	0	1	0	0	-6	FT%	1-3	33.3
5 Myah Leflore		06:27	1-3	0-2	0-0	0	1	1	0	0	2	0	0	0	0	0	1	GM FG%	21-64	32.8
Team						1	2	3			0		1					3PT%	7-26	26.9
Totals			21-64	7-26	3-7	12	19	31	21	11	52	14	22	8	0	5	-29	FT%	3.7	42.9
emocky - 01		Rec	FG	0 3P	FT	R	ebou	ınds	Fo	uls	TO.			0.7	Blo	ocks		Shooti	ing By Po	eriod
NO. Name					FT M-A		ebou	unds		uls	TP	AS	то	ST	Blo	cks BA	+/-			
NO. Name	v F	Min 28:30	FG	3P					PF	FD				ST 1	BS	ВА	+/- 16		ing By Po	50.0
NO. Name 3 KeKe McKinney		Min 28:30	FG M-A 5-7	3P M-A 0-2	M-A 2-5	1	DR 3	тот	2	FD 5	12	2	3	1	0	BA 0		1 <sup>st</sup> FG%	10-20	50.0 33.3
NO. Name 3 KeKe McKinney 21 Ogechi Anyagal	ligbo F	Min 28:30 22:57	FG M-A	3P M-A	M-A	1 1	3 7	тот	2	FD		2	3 4	1	0 1	0 0	20	1 <sup>st</sup> FG% 3PT%	10-20 1-3 3-5	50.0 33.3 60
NO. Name 3 KeKe McKinney 21 Ogechi Anyagal 1 Sabrina Haines	ligbo F G	Min 28:30 22:57 28:28	FG M-A 5-7 5-9	3P M-A 0-2 0-0	M-A 2-5 0-0	1	3 7 6	4 8	2	5 0	12	2 1 3	3 4 2	1 1 3	0 1 0	0 0 0	20 34	1 <sup>81</sup> FG% 3PT% FT% 2 <sup>nd</sup> FG%	10-20 1-3 3-5 9-16	50.0 33.3 60 56.3
NO. Name 3 KeKe McKinney 21 Ogechi Anyagal	ligbo F G G	Min 28:30 22:57 28:28 30:03	FG M-A 5-7 5-9 4-7	3P M-A 0-2 0-0 1-3	2-5 0-0 1-2 0-0	1 1 3 1	3 7	4 8 9	2 1 1 1	5 0 3	12 10 10	2 1 3 3	3 4	1 1 3 2	0 1	0 0	20 34 22	1 <sup>81</sup> FG% 3PT% FT% 2 <sup>nd</sup> FG% 3PT%	10-20 1-3 3-5 9-16 2-5	50.0 33.3 60 56.3 40.0
NO. Name 3 KeKe McKinney 21 Ogechi Anyagal 1 Sabrina Haines 10 Rhyne Howard 12 Amanda Paschi	ligbo F G G	Min 28:30 22:57 28:28 30:03 28:14	FG M-A 5-7 5-9 4-7 6-14	3P M-A 0-2 0-0 1-3 2-6 0-1	M-A 2-5 0-0 1-2 0-0 3-4	1 1 3 1 3	3 7 6 3	4 8 9 4 9	2 1 1 1 0	5 0 3 2 3	12 10 10 14 7	2 1 3 3 6	3 4 2 2 0	1 1 3 2 0	0 1 0 3 1	0 0 0 0 0	20 34 22 31	1 <sup>81</sup> FG% 3PT% FT% 2 <sup>nd</sup> FG% 3PT% FT%	10-20 1-3 3-5 9-16 2-5 1-1	50.0 33.3 60 56.3 40.0
NO. Name 3 KeKe McKinney 21 Ogechi Anyagal 1 Sabrina Haines 10 Rhyne Howard 12 Amanda Paschi 32 Jaida Roper	ligbo F G G	Min 28:30 22:57 28:28 30:03 28:14 23:57	FG M-A 5-7 5-9 4-7 6-14 2-8 4-4	3P M-A 0-2 0-0 1-3 2-6 0-1 1-1	M-A 2-5 0-0 1-2 0-0 3-4 1-3	1 1 3 1 3 0	3 7 6 3 6	4 8 9 4 9	2 1 1 1 0 1	5 0 3 2 3 4	12 10 10 14 7 10	2 1 3 3 6 4	3 4 2 2 0 3	1 1 3 2 0	0 1 0 3 1 0	0 0 0 0 0	20 34 22 31 3	1 <sup>81</sup> FG% 3PT% FT% 2 <sup>nd</sup> FG% 3PT% FT% 3 <sup>rd</sup> FG%	10-20 1-3 3-5 9-16 2-5 1-1 6-12	50.0 33.3 60 56.3 40.0 100 50.0
NO. Name 3 KeKe McKinney 21 Ogechi Anyagal 1 Sabrina Haines 10 Rhyne Howard 12 Amanda Paschi 32 Jaida Roper 5 Blair Green	ligbo F G G	Min 28:30 22:57 28:28 30:03 28:14 23:57 22:31	FG M-A 5-7 5-9 4-7 6-14 2-8 4-4 4-6	3P M-A 0-2 0-0 1-3 2-6 0-1 1-1 0-0	M-A 2-5 0-0 1-2 0-0 3-4 1-3 0-0	1 1 3 1 3 0 0	3 7 6 3 6 1	4 8 9 4 9 1	2 1 1 1 0 1	5 0 3 2 3 4 2	12 10 10 14 7 10 8	2 1 3 3 6 4 2	3 4 2 2 0 3	1 1 3 2 0 1	0 1 0 3 1 0 0	0 0 0 0 0 0	20 34 22 31 3	1 <sup>st</sup> FG% 3PT% FT% 2 <sup>nd</sup> FG% 3PT% FT% 3 <sup>rd</sup> FG% 3PT%	10-20 1-3 3-5 9-16 2-5 1-1 6-12 1-4	50.0 33.3 60 56.3 40.0 100 50.0
NO. Name 3 KeKe McKinney 21 Ogechi Anyagal 1 Sabrina Haines 10 Rhyne Howard 12 Amanda Paschi 32 Jaida Roper 5 Blair Green 44 Nae Nae Cole	ligbo F G G	Min 28:30 22:57 28:28 30:03 28:14 23:57 22:31 07:45	FG M-A 5-7 5-9 4-7 6-14 2-8 4-4	3P M-A 0-2 0-0 1-3 2-6 0-1 1-1	M-A 2-5 0-0 1-2 0-0 3-4 1-3	1 1 3 1 3 0 0	3 7 6 3 6 1 1 1 1	4 8 9 4 9	2 1 1 1 0 1	5 0 3 2 3 4	12 10 10 14 7 10 8 7	2 1 3 3 6 4	3 4 2 2 0 3 2	1 1 3 2 0	0 1 0 3 1 0 0	0 0 0 0 0	20 34 22 31 3 9 6	1 <sup>81</sup> FG% 3PT% FT% 2 <sup>nd</sup> FG% 3PT% FT% 3 <sup>rd</sup> FG% 3PT% FT%	10-20 1-3 3-5 9-16 2-5 1-1 6-12 1-4 3-7	50.0 33.3 60 56.3 40.0 100 50.0 25.0 42.5
NO. Name  3 KeKe McKinney 21 Ogechi Anyagal 1 Sabrina Haines 1 Rhyne Howard 12 Amanda Pasch: 32 Jaida Roper 5 Blair Green 4 Nae Nae Cole 34 Emma King	ligbo F G G	Min 28:30 22:57 28:28 30:03 28:14 23:57 22:31	FG M-A 5-7 5-9 4-7 6-14 2-8 4-4 4-6 3-4	3P M-A 0-2 0-0 1-3 2-6 0-1 1-1 0-0 0-0	M-A 2-5 0-0 1-2 0-0 3-4 1-3 0-0 1-2	1 1 3 1 3 0 0 0	3 7 6 3 6 1 1	4 8 9 4 9 1 1 1 0	2 1 1 1 0 1 1 3	5 0 3 2 3 4 2	12 10 10 14 7 10 8 7 3	2 1 3 6 4 2 0	3 4 2 2 0 3	1 1 3 2 0 1 0	0 1 0 3 1 0 0	0 0 0 0 0 0 0	20 34 22 31 3	1 <sup>81</sup> FG% 3PT% FT% 2 <sup>nd</sup> FG% 3PT% FT% 3 <sup>nd</sup> FG% 3PT% FT%	10-20 1-3 3-5 9-16 2-5 1-1 6-12 1-4 3-7 9-12	50.0 33.3 60 56.3 40.0 100 50.0 25.0 42.5 75.0
NO. Name  3 KeKe McKinney 21 Ogechi Anyagal 1 Sabrina Haines 10 Rhyne Howard 12 Amanda Paschi 32 Jaida Roper 5 Blair Green 4 Nae Nae Cole 34 Emma King	ligbo F G G	Min 28:30 22:57 28:28 30:03 28:14 23:57 22:31 07:45	FG M-A 5-7 5-9 4-7 6-14 2-8 4-4 4-6 3-4 1-1	3P M-A 0-2 0-0 1-3 2-6 0-1 1-1 0-0 0-0	M-A 2-5 0-0 1-2 0-0 3-4 1-3 0-0 1-2 1-1	1 1 3 1 3 0 0 0 0	3 7 6 3 6 1 1 1 0	4 8 9 4 9 1 1 1 0	2 1 1 1 0 1 1 3 1	5 0 3 2 3 4 2 1	12 10 10 14 7 10 8 7 3	2 1 3 3 6 4 2 0	3 4 2 2 0 3 2 1 0	1 1 3 2 0 1 0 0	85 0 1 0 3 1 0 0 0 0	0 0 0 0 0 0 0 0	20 34 22 31 3 9 6 4	1st FG% 3PT% FT% 2nd FG% 3PT% FT% 3nd FG% 3PT% FT% 4th FG% 3PT%	10-20 1-3 3-5 9-16 2-5 1-1 6-12 1-4 3-7 9-12 0-1	50.0 33.3 60 56.3 40.0 100 50.0 25.0 42.3 75.0
NO. Name  3 KeKe McKinney 21 Ogechi Anyagal 1 Sabrina Haines 1 Rhyne Howard 12 Amanda Pasch: 32 Jaida Roper 5 Blair Green 4 Nae Nae Cole 34 Emma King	ligbo F G G	Min 28:30 22:57 28:28 30:03 28:14 23:57 22:31 07:45	FG M-A 5-7 5-9 4-7 6-14 2-8 4-4 4-6 3-4	3P M-A 0-2 0-0 1-3 2-6 0-1 1-1 0-0 0-0	M-A 2-5 0-0 1-2 0-0 3-4 1-3 0-0 1-2	1 1 3 1 3 0 0 0 0	3 7 6 3 6 1 1	4 8 9 4 9 1 1 1 0	2 1 1 1 0 1 1 3	5 0 3 2 3 4 2	12 10 10 14 7 10 8 7 3	2 1 3 3 6 4 2 0	3 4 2 2 0 3 2 1 0	1 1 3 2 0 1 0 0	88 0 1 0 3 1 0 0 0 0	BA 0 0 0 0 0 0 0 0 0 0 0 0 0 0	20 34 22 31 3 9 6 4	1 <sup>81</sup> FG% 3PT% FT% 2 <sup>nd</sup> FG% 3PT% FT% 3 <sup>rd</sup> FG% 3PT% FT% 4 <sup>th</sup> FG% 3PT% FT%	10-20 1-3 3-5 9-16 2-5 1-1 6-12 1-4 3-7 9-12 0-1 2-4	50.0 33.3 60 56.3 40.0 100 50.0 25.0 42.9 75.0 0.0
NO. Name  3 KeKe McKinney 21 Ogechi Anyagal 1 Sabrina Haines 10 Rhyne Howard 12 Amanda Paschi 32 Jaida Roper 5 Blair Green 4 Nae Nae Cole 34 Emma King	ligbo F G G	Min 28:30 22:57 28:28 30:03 28:14 23:57 22:31 07:45	FG M-A 5-7 5-9 4-7 6-14 2-8 4-4 4-6 3-4 1-1	3P M-A 0-2 0-0 1-3 2-6 0-1 1-1 0-0 0-0	M-A 2-5 0-0 1-2 0-0 3-4 1-3 0-0 1-2 1-1	1 1 3 1 3 0 0 0 0	3 7 6 3 6 1 1 1 0	4 8 9 4 9 1 1 1 0	2 1 1 1 0 1 1 3 1	5 0 3 2 3 4 2 1	12 10 10 14 7 10 8 7 3	2 1 3 3 6 4 2 0	3 4 2 2 0 3 2 1 0	1 1 3 2 0 1 0 0	88 0 1 0 3 1 0 0 0 0	BA 0 0 0 0 0 0 0 0 0 0 0 0 0 0	20 34 22 31 3 9 6 4	1 <sup>81</sup> FG% 3PT% FT% 2 <sup>nd</sup> FG% 3PT% FT% 3 <sup>rd</sup> FG% 3PT% FT% 4 <sup>th</sup> FG% 3PT% FT% GM FG%	10-20 1-3 3-5 9-16 2-5 1-1 6-12 1-4 3-7 9-12 0-1 2-4 34-60	50.0 33.3 60 56.3 40.0 50.0 25.0 42.9 75.0 50.0 50.0
NO. Name  3 KeKe McKinney 21 Ogechi Anyagal 1 Sabrina Haines 10 Rhyne Howard 12 Amanda Paschi 32 Jaida Roper 5 Blair Green 4 Nae Nae Cole 34 Emma King	ligbo F G G	Min 28:30 22:57 28:28 30:03 28:14 23:57 22:31 07:45	FG M-A 5-7 5-9 4-7 6-14 2-8 4-4 4-6 3-4 1-1	3P M-A 0-2 0-0 1-3 2-6 0-1 1-1 0-0 0-0	M-A 2-5 0-0 1-2 0-0 3-4 1-3 0-0 1-2 1-1	1 1 3 1 3 0 0 0 0	3 7 6 3 6 1 1 1 0	4 8 9 4 9 1 1 1 0	2 1 1 1 0 1 1 3 1	5 0 3 2 3 4 2 1	12 10 10 14 7 10 8 7 3	2 1 3 3 6 4 2 0	3 4 2 2 0 3 2 1 0	1 1 3 2 0 1 0 0	88 0 1 0 3 1 0 0 0 0	BA 0 0 0 0 0 0 0 0 0 0 0 0 0 0	20 34 22 31 3 9 6 4	1 <sup>81</sup> FG% 3PT% FT% 2 <sup>nd</sup> FG% 3PT% FT% 3 <sup>rd</sup> FG% 3PT% FT% 4 <sup>th</sup> FG% 3PT% GM FG% 3PT%	10:20 1:3 3:5 9:16 2:5 1:1 6:12 1:4 3:7 9:12 0:1 2:4 34:60 4:13	50.0 33.3 60 56.3 40.0 50.0 25.0 42.5 75.0 50.0 50.0 50.0
NO. Name  3 KeKe McKinney 21 Ogechi Anyagal 1 Sabrina Haines 10 Rhyne Howard 12 Amanda Paschi 32 Jaida Roper 5 Blair Green 4 Nae Nae Cole 34 Emma King	ligbo F G G	Min 28:30 22:57 28:28 30:03 28:14 23:57 22:31 07:45	FG M-A 5-7 5-9 4-7 6-14 2-8 4-4 4-6 3-4 1-1	3P M-A 0-2 0-0 1-3 2-6 0-1 1-1 0-0 0-0	M-A 2-5 0-0 1-2 0-0 3-4 1-3 0-0 1-2 1-1	1 1 3 1 3 0 0 0 0	3 7 6 3 6 1 1 1 0	4 8 9 4 9 1 1 1 0	2 1 1 1 0 1 1 3 1	5 0 3 2 3 4 2 1	12 10 10 14 7 10 8 7 3	2 1 3 3 6 4 2 0	3 4 2 2 0 3 2 1 0	1 1 3 2 0 1 0 0	88 0 1 0 3 1 0 0 0 0	BA 0 0 0 0 0 0 0 0 0 0 0 0 0 0	20 34 22 31 3 9 6 4	1 <sup>81</sup> FG% 3PT% FT% 2 <sup>nd</sup> FG% 3PT% FT% 3 <sup>nd</sup> FG% 3PT% FT% 4 <sup>th</sup> FG% 3PT% FT% GM FG% 3PT% FT%	10-20 1-3 3-5 9-16 2-5 1-1 6-12 1-4 3-7 9-12 0-1 2-4 34-60 4-13 9-17	50.0 33.3 60 56.3 40.0 50.0 25.0 42.3 75.0 50.0 50.3 50.3 50.3 50.3
NO. Name  3 KeKe McKinney 21 Ogechi Anyagal 1 Sabrina Haines 10 Rhyne Howard 12 Amanda Paschi 32 Jaida Roper 5 Blair Green 4 Nae Nae Cole 34 Emma King	ligbo F G G al G	Min 28:30 22:57 28:28 30:03 28:14 23:57 22:31 07:45 07:35	FG M-A 5-7 5-9 4-7 6-14 2-8 4-4 4-6 3-4 1-1	3P M-A 0-2 0-0 1-3 2-6 0-1 1-1 0-0 0-0 0-0	8-A 2-5 0-0 1-2 0-0 3-4 1-3 0-0 1-2 1-1	1 1 3 1 3 0 0 0 0	3 7 6 3 6 1 1 1 0	4 8 9 4 9 1 1 1 0	2 1 1 1 0 1 1 3 1	5 0 3 2 3 4 2 1	12 10 10 14 7 10 8 7 3	2 1 3 3 6 4 2 0	3 4 2 2 0 3 2 1 0	1 1 3 2 0 1 0 0	88 0 1 0 3 1 0 0 0 0	BA 0 0 0 0 0 0 0 0 0 0 0 0 0 0	20 34 22 31 3 9 6 4	1 <sup>81</sup> FG% 3PT% FT% 2 <sup>nd</sup> FG% 3PT% FT% 3 <sup>nd</sup> FG% 3PT% FT% 4 <sup>th</sup> FG% 3PT% FT% GM FG% 3PT% FT%	10:20 1:3 3:5 9:16 2:5 1:1 6:12 1:4 3:7 9:12 0:1 2:4 34:60 4:13	50.0 33.3 60 56.3 40.0 50.0 25.0 42.3 75.0 50.0 50.3 50.3 50.3 50.3
NO. Name  3 KeKe McKinney 21 Ogechi Anyagail 1 Sabrina Haines 10 Rhyne Howard 12 Amanda Pasch 32 Jaida Roper 5 Blair Green 44 Nae Nae Cole 34 Emma King Team	ligbo F G G al G	Min 28:30 22:57 28:28 30:03 28:14 23:57 22:31 07:45 07:35	FG M-A 5-7 5-9 4-7 6-14 2-8 4-4 4-6 3-4 1-1	3P M-A 0-2 0-0 1-3 2-6 0-1 1-1 0-0 0-0 0-0	8-A 2-5 0-0 1-2 0-0 3-4 1-3 0-0 1-2 1-1	1 1 3 1 3 0 0 0 0	3 7 6 3 6 1 1 1 0 3 3 31	## 1 1 1 0 3 3 40	2 1 1 1 1 0 1 1 3 1	FD 5 0 3 2 3 4 2 1 1 1	12 10 10 14 7 10 8 7 3 0	2 1 3 3 6 4 2 0	3 4 2 2 0 3 2 1 0 1 18 echr	1 1 3 2 0 1 0 0 0 0 8 nical	85 0 1 0 3 1 0 0 0 0	8A 0 0 0 0 0 0 0 0 0 0 0 0	20 34 22 31 3 9 6 4	1 <sup>81</sup> FG% 3PT% FT% 2 <sup>nd</sup> FG% 3PT% FT% 3 <sup>nd</sup> FG% 3PT% FT% 4 <sup>th</sup> FG% 3PT% FT% GM FG% 3PT% FT%	10-20 1-3 3-5 9-16 2-5 1-1 6-12 1-4 3-7 9-12 0-1 2-4 34-60 4-13 9-17	50.0 33.3 60 56.3 40.0 50.0 25.0 42.3 75.0 50.0 50.3 50.3 50.3 50.3
NO. Name 3 Kerke McKinney 21 Opechi Anyagail 1 Sabrina Haines 10 Rhyne Howard 12 Amanda Pasch 32 Jaida Roper 5 Blair Green 44 Nae Nae Cole 34 Emma King Team Totals	AP (1 <sup>st</sup> 10:00) 3	Min 28:30 22:57 28:28 30:03 28:14 23:57 22:31 07:45 07:35	FG M-A 5-7 5-9 4-7 6-14 2-8 4-4 4-6 3-4 1-1	3P MA 0-2 0-0 1-3 2-6 0-1 1-1 0-0 0-0 0-0 4-13	8-A 2-5 0-0 1-2 0-0 3-4 1-3 0-0 1-2 1-1	1 1 3 1 3 0 0 0 0	3 7 6 3 6 1 1 1 0 3 3 31	4 8 9 4 9 1 1 1 1 0 3 3 40	2 1 1 1 1 0 1 1 1 3 1 1 1 1 1 1 1 1 1 1 1	FD 5 0 3 2 3 4 2 1 1 1	12 10 10 14 7 10 8 7 3 0	2 1 3 3 6 4 2 0 0	3 4 2 2 0 3 2 1 0 1 18 echr	1 1 3 2 0 1 0 0 0 0 8 micel	88 0 1 0 3 1 0 0 0 0 0	BA 0 0 0 0 0 0 0 0 0 0 0 0 0 0 0 0 0 0 0	20 34 22 31 3 9 6 4	1 <sup>81</sup> FG% 3PT% FT% 2 <sup>nd</sup> FG% 3PT% FT% 3 <sup>nd</sup> FG% 3PT% FT% 4 <sup>th</sup> FG% 3PT% FT% GM FG% 3PT% FT%	10-20 1-3 3-5 9-16 2-5 1-1 6-12 1-4 3-7 9-12 0-1 2-4 34-60 4-13 9-17	50.0 33.3 60 56.3 40.0 50.0 25.0 42.3 75.0 50.0 50.3 50.3 50.3 50.3
NO. Name  3 KaKe McKinne; 21 Ogechi Anyagal 1 Sabrina Haines 10 Sabrina Haines 10 Amarda Pasch 22 Jaida Roper 5 Blair Green 44 Nae Nae Cole 34 Emma King Team Totals  Biggest lead 0 Best Scoring Run	AP (1st 10:00) 37(3rd 5:19) 1	Min 28:30 22:57 28:28 30:03 28:14 23:57 22:31 07:45 07:35	FG M-A 5-7 5-9 4-7 6-14 2-8 4-4 4-6 3-4 1-1 34-60	3P M-A 0-2 0-0 1-3 2-6 0-1 1-1 0-0 0-0 0-0 4-13	2-5 0-0 1-2 0-0 3-4 1-3 0-0 1-2 1-1	1 1 3 1 3 0 0 0 0 0 0	3 7 6 3 6 1 1 1 0 3 3 31 AF	4 8 9 4 9 1 1 1 1 0 3 3 40	2 1 1 1 1 0 1 1 1 3 1 1 1 1 1 1 1 1 1 1 1	FD 5 0 3 2 3 4 2 1 1 1	12 10 10 14 7 10 8 7 3 0 81	2 1 3 3 6 4 2 0 0 0	3 4 2 2 0 3 2 1 0 1 18 echr	1 1 3 2 0 1 0 0 0 0 8 8 micel	0 1 0 3 1 0 0 0 0 0 Four	8A 0 0 0 0 0 0 0 0 0 0 0 0 0 0 0 0 0 0 0	20 34 22 31 3 9 6 4	1 <sup>81</sup> FG% 3PT% FT% 2 <sup>nd</sup> FG% 3PT% FT% 3 <sup>nd</sup> FG% 3PT% FT% 4 <sup>th</sup> FG% 3PT% FT% GM FG% 3PT% FT%	10-20 1-3 3-5 9-16 2-5 1-1 6-12 1-4 3-7 9-12 0-1 2-4 34-60 4-13 9-17	50.0 33.3 60 56.3 40.0 50.0 25.0 42.3 75.0 50.0 50.3 50.3 50.3 50.3
NO. Name 3 KeKe McKinne, 21 Ogech Anyagai 1 Sabrina Haines 10 Rhyne Namarda Pasch 22 Jaida Royagai 2 Jaida Royagai 3 Jaida Royagai 3 Jaida Royagai 5 Blair Green 1 Emma King Totals  Biggest lead 0  Best Scoring Run 7 Lead Changes	AP (1st 10:00) 3 7(3rd 5:19) 1	Min 28:30 22:57 28:28 30:03 28:14 23:57 22:31 07:45 07:35	FG M-A 5-7 5-9 4-7 6-14 4-6 3-4 1-1 34-60 FG 4-23) FG 4-2	3P M-A 0-2 0-0 1-3 2-6 0-1 1-1 0-0 0-0 0-0 4-13	9-17 0-0 1-2 0-0 3-4 1-3 0-0 1-2 1-1	1 1 3 1 3 0 0 0 0 0 7 9	3 7 6 3 6 1 1 1 0 3 3 31 AF	1 1 1 0 3 40 4 40	2 1 1 1 1 0 1 1 1 3 1 1 1 1 1 1 1 1 1 1 1	FD 5 0 3 2 3 4 2 1 1 1	12 10 10 14 7 10 8 7 3 0 81	2 1 3 3 6 4 2 0 0	3 4 2 2 0 3 2 1 0 1 18 echr	1 1 3 2 0 1 0 0 0 0 8 micel	88 0 1 0 3 1 0 0 0 0 0	8A 0 0 0 0 0 0 0 0 0 0 0 0 0 0 0 0 0 0 0	20 34 22 31 3 9 6 4	1 <sup>81</sup> FG% 3PT% FT% 2 <sup>nd</sup> FG% 3PT% FT% 3 <sup>nd</sup> FG% 3PT% FT% 4 <sup>th</sup> FG% 3PT% FT% GM FG% 3PT% FT%	10-20 1-3 3-5 9-16 2-5 1-1 6-12 1-4 3-7 9-12 0-1 2-4 34-60 4-13 9-17	50.0 33.3 60 56.3 40.0 50.0 25.0 42.3 75.0 50.0 50.3 50.3 50.3 50.3
NO. Name 3 KeKe McKinney 21 Ogechi Anyagal 1 Sabrina Haines 10 Rihyne Howard 12 Amanda Pasch 22 Jaida Rigore 5 Blair Green 44 Nas Nas Cole 34 Emma King Team Totals  Biggest lead 0  Best Scoring Run 1 Lead Changes Times Tied	AP (13t 10:00) 3 7(3td 5:19) 1 0 0	Min 28:30 22:57 28:28 30:03 28:14 23:57 22:31 07:45 07:35	FG M-A 5-7 5-9 4-7 6-14 2-8 4-4 4-6 3-4 1-1 34-60	3P M-A 0-2 0-0 1-3 2-6 0-1 1-1 0-0 0-0 0-0 4-13	9-17 0-0 1-2 0-0 3-4 1-3 0-0 1-2 1-1	1 1 3 1 3 0 0 0 0 0 7 9	3 7 6 3 6 1 1 1 0 3 3 31	1 1 1 0 3 3 40 40	2 1 1 1 0 1 1 1 3 1 1 1 1 1 1 1 1 1 1 1 1	5 0 3 2 3 4 2 1 1	12 10 10 14 7 10 8 7 3 0 81	2 1 3 3 6 4 2 0 0 1 21 T	3 4 2 2 0 3 2 1 0 1 18 echr	1 1 3 2 0 1 0 0 0 0 0 8 mical 4th 19	85 0 1 0 3 1 0 0 0 0 0 0 Fou	8A 0 0 0 0 0 0 0 0 0 0 0 0 0 0 0 0 0 0 0	20 34 22 31 3 9 6 4	1 <sup>81</sup> FG% 3PT% FT% 2 <sup>nd</sup> FG% 3PT% FT% 3 <sup>nd</sup> FG% 3PT% FT% 4 <sup>th</sup> FG% 3PT% FT% GM FG% 3PT% FT%	10-20 1-3 3-5 9-16 2-5 1-1 6-12 1-4 3-7 9-12 0-1 2-4 34-60 4-13 9-17	50.0 33.3 60 56.3 40.0 100 50.0 25.0 42.9 75.0 0.0 50.7 50.7 50.7 50.8 52.9
NO. Name 3 KeKe McKinne, 21 Ogech Anyagai 1 Sabrina Haines 10 Rhyne Namarda Pasch 22 Jaida Royagai 2 Jaida Royagai 3 Jaida Royagai 3 Jaida Royagai 5 Blair Green 1 Emma King Totals  Biggest lead 0  Best Scoring Run 7 Lead Changes	AP (1st 10:00) 3 7(3rd 5:19) 1	Min 28:30 22:57 28:28 30:03 28:14 23:57 22:31 07:45 07:35	FG M-A 5-7 5-9 4-7 6-14 2-8 4-4 4-6 3-4 1-1 34-60	3P M-A 0-2 0-0 1-3 2-6 0-1 1-1 0-0 0-0 0-0 4-13	9-17 0-0 1-2 0-0 3-4 1-3 0-0 1-2 1-1	1 1 3 1 3 0 0 0 0 0 7 9	3 7 6 3 6 1 1 1 0 3 3 31 AF	1 1 1 0 3 3 40 40	2 1 1 1 1 0 1 1 1 3 1 1 1 1 1 1 1 1 1 1 1	FD 5 0 3 2 3 4 2 1 1 1	12 10 10 14 7 10 8 7 3 0 81	2 1 3 3 6 4 2 0 0 0	3 4 2 2 0 3 2 1 0 1 18 echr	1 1 3 2 0 1 0 0 0 0 8 8 micel	0 1 0 3 1 0 0 0 0 0 Four	8A 0 0 0 0 0 0 0 0 0 0 0 0 0 0 0 0 0 0 0	20 34 22 31 3 9 6 4	1 <sup>81</sup> FG% 3PT% FT% 2 <sup>nd</sup> FG% 3PT% FT% 3 <sup>nd</sup> FG% 3PT% FT% 4 <sup>th</sup> FG% 3PT% FT% GM FG% 3PT% FT%	10-20 1-3 3-5 9-16 2-5 1-1 6-12 1-4 3-7 9-12 0-1 2-4 34-60 4-13 9-17	50.1 33.1 61 56.1 10 50.1 25.1 75.1 9 9 9 9 9 9 9 9 9 9 9 9 9 9 9 9 9 9 9

#### <u> LIVESTATS</u>

Notables: The Wildcats' 42-17 (+25) lead at halftime was its largest halftime lead of the season ... Kentucky took control of the game by outscoring the Tigers 22-5 in the second quarter ... Overall, UK ended the first half on a 21-2 run which was part of a 13-0 run ... The Tigers scored five points in the second quarter and six points in the third quarter, which was their second and third fewest points scoring in a quarter this season ... GSU's 35 points was a season low.



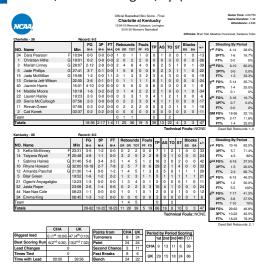
Notables: Kentucky scored 24 points in the first quarter, which was its second most first-quarter points this season ... Kentucky shot a season-high 56.7 percent from the field in the game, going 34-of-60 from the field ... UK had five players score in double figures in the game, which was a season high ... UK scored a season-high 48 points in the paint in the game ... UK took control of the game in the second quarter by starting the stanza on a 18-2 run.



8

## KENTUCKY 86, CHARLOTTE 36 - FINAL

## Dec. 4, 2019 • Lexington, Ky. (Memorial Coliseum)



## G

## KENTUCKY 79, SAMFORD 49 - FINAL

## Dec. 8, 2019 • Lexington, Ky. (Memorial Coliseum)

												re - F										uration: 1:
									rd a												Atten	
No.	'44								morial 0				gton									
_																0	fficial	i: Dou	g Knig	ght, Missay Br	ooks, Di	rren McCk
amf	ord - 49		Re	cord: 34							_	_		_	_			_				
			l	FG M-A	3P	FT		ne		Fou		TP	AS	то	ST	Blo	cks RA	+/-	Ц.,	Shootii		
	Name Natalie Armstr	rona C	Min 19:10	3-9	M-A 0-2	M-A 0-0	1	DR 1			2	6	3	1	0	n n	O.	-8	13	# FG%	5-12	41.7%
3	Shauntai Rattle			3-9	3-3	0-0	0	2			1	9	3	0	0	0	1	-8	Ш	SP1%	0.0	50.0%
11	Paige Serup	e G	24:13	3-7	2-2	0-0	0	0	0		0	8	2	2	0	0	0	-23	Ц.	nd FG%	2.13	15.4%
	Charity Brown			1-3	0-1	0-0	1	3			0	2	8	7	0	0	0	-15	12	3PT%	0.4	0.0%
	Sarah Myers	G	31:53	3-9	1-4	0-4	1	5			3	7	0	2	0	0	1	-24	Ш	FT%	2.4	50%
32	Olivia Crozer		21:36	2-7	0-1	2-2	0	3	3	1 :	2	6	0	1	0	0	2	-24	Ц.,	d FG%	7.14	50.0%
15	Ta'Naisha Hill		13:26	0-2	0-2	5-6	0	0	0	1 :	3	5	0	1	0	0	0	-16	Ιľ	3PT%	2.3	66.7%
	Katie Allen		11:54	0-2	0-2	0-0	0	1	1		1	0	0	0	0	1	0	-12	Ш	FT%	0.2	0%
	Samantha Fitz	egerald	09:48	2-3	1-2	0-0	0	2	2		2	5	0	1	0	0	0	-9	41	th FG%	3-7	42.9%
																		-6	Ш	3PT%	1-4	25.0%
		ard	03:05	0-0	0-0	1-4				0 :	2		0		1	0	0	-2	Ш	FT%	6-10	60%
Tear															_	_			G	M FG%	17-46	37.0%
I ota	ils			17-46	7-19	8-16	5	21	26	16 1	16	49						-30	11	3PT%	7-19	36.8%
							Audra Lepold 03:51 0-1 0-0 0-0 0 1 1 2 0 0 0 0 3 0 0 0 0 Makaila Woolard 03:05 0-0 0-0 1-4 0 1 1 0 0 1 0 0 0 1 0 0 0 0 0 0 0 0 0															50.0%
																	IS::IV	ONE	Ľ	FT%	8-16	
rantu	rolor - 79		P.	cord: 0	n												IS::N	ONE	L		0.10	
entu	ucky - 79		Re	cord: 94	3P	FT	Re	•hou	nds	For	uls				_	Bk			L	Dead	Ball Ret	ounds: 5,
	ucky - 79		Re			FT M-A	Re	bou	nds TOT		uls FD	TP	AS	то	ST	Ble	ocks BA	+/-		Dead i	Ball Ret	ounds: 5,
		ey F		FG	3P							<b>TP</b>	AS 3	TO 2	ST 1		ocks		11	Dead i	Ball Ret	ounds: 5,
NO.	. Name		Min	FG M-A	3P M-A	M-A	OR	2 2	тот	pr 1 4	0 2			2	1 0	BS	ocks BA	4/-	12	Shootii # FG%	Ball Ret ng By F 8-15	ounds: 5, eriod 53.3%
NO. 3 14 1	. Name KeKe McKinn Tatyana Wyat Sabrina Haine	t F	Min 26:07 12:22 29:54	FG M-A 3-5 0-2 3-10	3P M-A 1-2 0-0 2-6	M-A 0-0 0-0 4-4	0 1 0 1	2 2 3	3 2 4	1 4 2	0 2 2	7 0 12	3 1 1	2 1 3	1 0 2	2 1 0	BA 0 0	+/- 21 17 10	ľ	Shootii # FG% 3PT%	Ball Ret 19 By F 8-15 6-9	ounds: 5, eriod 53.3% 66.7%
NO. 3 14 1	Name KeKe McKinn Tatyana Wyat Sabrina Haine Rhyne Howan	f F s G d G	Min 26:07 12:22 29:54 31:13	FG M-A 3-5 0-2 3-10 11-19	3P M-A 1-2 0-0 2-6 5-8	M-A 0-0 0-0 4-4 3-4	0 1 0 1	2 2 3 5	3 2 4 6	1 4 2	0 2 2 5	7 0 12 30	3 1 1 3	2 1 3 1	1 0 2 3	2 1 0 0	0 0 0 1	+/- 21 17 10	ľ	Shootiin IFG% 3PT% FT% and FG% 3PT%	Ball Ret 19 By F 8-15 6-9 0-0 9-14 0-3	ounds: 5, eriod 53.3% 66.7% 0% 64.3% 0.0%
NO. 3 14 1 10 12	Name KeKe McKinn Tatyana Wyat Sabrina Haine Rhyne Howard Amanda Pasc	f F s G d G	Min 26:07 12:22 29:54 31:13 21:58	FG M-A 3-5 0-2 3-10 11-19 4-6	3P M-A 1-2 0-0 2-6 5-8 0-1	M-A 0-0 0-0 4-4 3-4 1-2	0 1 1 1 1 1	2 2 3 5 3	3 2 4 6 4	1 4 2 1	0 2 2 5	7 0 12 30 9	3 1 1 3 5	2 1 3 1 1	1 0 2 3 0	2 1 0 0	0 0 0 0 1	+/- 21 17 10 19 21	21	Shootis FG% 3PT% FT% ad FG% 3PT% FT%	8-15 6-9 0-0 9-14 0-3 1-4	ounds: 5, eriod 53.3% 66.7% 0% 64.3% 0.0% 25%
NO. 3 14 1 10 12 5	Name KeKe McKinn Tatyana Wyat Sabrina Haine Rhyne Howan Amanda Pasc Blair Green	t F s G d G thal G	Min 26:07 12:22 29:54 31:13 21:58 20:57	FG M-A 3-5 0-2 3-10 11-19 4-6 4-6	3P M-A 1-2 0-0 2-6 5-8 0-1 1-2	M-A 0-0 0-0 4-4 3-4 1-2 0-0	0R 1 0 1 1 1	2 2 3 5 3	3 2 4 6 4	1 4 2 1 1 2	0 2 2 5 1	7 0 12 30 9	3 1 1 3 5	2 1 3 1 1 0	1 0 2 3 0	2 1 0 0 0	0 0 0 0 1 0	+/- 21 17 10 19 21	ľ	Shootiin FG% 3PT% FT% and FG% 3PT% FT% and FG%	8all Ret 19 By F 8-15 6-9 0-0 9-14 0-3 1-4 7-14	ounds: 5, teriod 53.3% 66.7% 0% 64.3% 0.0% 25% 50.0%
NO. 3 14 1 10 12 5 21	Name KeKe McKinn Tatyana Wyat Sabrina Haine Rhyne Howan Amanda Pasc Blair Green Ogechi Anyag	t F s G d G thal G	Min 26:07 12:22 29:54 31:13 21:58 20:57 18:22	FG M-A 3-5 0-2 3-10 11-19 4-6 4-6 3-4	3P M-A 1-2 0-0 2-6 5-8 0-1 1-2 0-0	M-A 0-0 0-0 4-4 3-4 1-2 0-0 0-5	0R 1 0 1 1 1 1 2	2 2 3 5 3 3 3	3 2 4 6 4 4 5	1 4 2 1 1 2 2 2	0 2 2 5 1 0 4	7 0 12 30 9 9	3 1 1 3 5 1 0	2 1 3 1 1 0 0	1 0 2 3 0 1 2	2 1 0 0 0 1	0 0 0 1 0 0	+/- 21 17 10 19 21 19 6	21	Shootist FG% 3PT% FT% apT% FT% FT% FT% SPT% FT% SPT% SPT%	8-15 6-9 0-0 9-14 0-3 1-4 7-14 2-5	ounds: 5, eriod 53.3% 66.7% 0% 64.3% 0.0% 25% 50.0% 40.0%
NO. 3 14 1 10 12 5 21 32	Name KeKe McKinn Tatyana Wyat Sabrina Haine Rhyne Howan Amanda Pasc Blair Green Ogechi Anyag Jaida Roper	t F s G d G thal G	Min 26:07 12:22 29:54 31:13 21:58 20:57 18:22 28:45	FG M-A 3-5 0-2 3-10 11-19 4-6 4-6 3-4 1-4	3P M-A 1-2 0-0 2-6 5-8 0-1 1-2 0-0 1-3	M-A 0-0 0-0 4-4 3-4 1-2 0-0 0-5 0-0	0R 1 0 1 1 1 1 2 0	2 2 3 5 3 3 3 6	3 2 4 6 4 4 5 6	1 4 2 1 1 2 2 1	0 2 2 5 1 0 4 2	7 0 12 30 9 6 3	3 1 1 3 5 1 0 7	2 1 3 1 1 0 0	1 0 2 3 0 1 2	2 1 0 0 0 1	0 0 0 0 1 0 0	+/- 21 17 10 19 21 19 6 23	2"	Dead II  Shootist FG% 3PT% FT% ad FG% 3PT% FT% II  FG% 3PT% FT% FF%	8-15 6-9 0-0 9-14 0-3 1-4 7-14 2-5 3-5	ounds: 5, : eriod 53.3% 66.7% 0% 64.3% 0.0% 25% 50.0% 40.0%
NO. 3 14 1 10 12 5 21 32 34	Name KeKe McKinn Tatyana Wyat Sabrina Haine Rhyne Howari Amanda Pasc Blair Green Ogechi Anyag Jaida Roper Emma King	t F s G d G thal G	Min 26:07 12:22 29:54 31:13 21:58 20:57 18:22	FG M-A 3-5 0-2 3-10 11-19 4-6 4-6 3-4	3P M-A 1-2 0-0 2-6 5-8 0-1 1-2 0-0	M-A 0-0 0-0 4-4 3-4 1-2 0-0 0-5	0R 1 0 1 1 1 1 2 0 0	2 2 3 5 3 3 3 6 0	3 2 4 6 4 4 5 6	1 4 2 1 1 2 2 2	0 2 2 5 1 0 4	7 0 12 30 9 6 3	3 1 1 3 5 1 0	2 1 3 1 1 0 0 1 1	1 0 2 3 0 1 2	2 1 0 0 0 1	0 0 0 1 0 0	+/- 21 17 10 19 21 19 6	2"	Dead I  Shootin  FG% 3PT% FT% and FG% 3PT% FT% FT% FG% 3PT% FT% Short FG% 3PT% FT% Short FG% Short Short FG%	8-15 6-9 0-0 9-14 0-3 1-4 7-14 2-5 3-5 6-14	ounds: 5, eriod 53.3% 66.7% 0% 64.3% 0.0% 25% 40.0% 42.9%
NO. 3 14 1 10 12 5 21 32 34 Tear	Name KeKe McKinn Tatyana Wyat Sabrina Haine Rhyne Howan Amanda Pasc Blair Green Ogechi Anyag Jaida Roper Emma King	t F s G d G thal G	Min 26:07 12:22 29:54 31:13 21:58 20:57 18:22 28:45	FG M-A 3-5 0-2 3-10 11-19 4-6 4-6 3-4 1-4 1-1	3P M-A 1-2 0-0 2-6 5-8 0-1 1-2 0-0 1-3 1-1	M-A 0-0 0-0 4-4 3-4 1-2 0-0 0-5 0-0	0R 1 0 1 1 1 1 2 0 0	2 2 3 5 3 3 3 6 0	3 2 4 6 4 4 5 6 0	1 4 2 1 1 2 2 1 2	0 2 2 5 1 0 4 2	7 0 12 30 9 6 3 3	3 1 1 3 5 1 0 7 2	2 1 3 1 1 0 0 1 1 1	1 0 2 3 0 1 2 1 0	2 1 0 0 0 0 1 0 0	0 0 0 0 1 0 0 0 0	4/- 21 17 10 19 21 19 6 23 14	2"	Dead I  Shootli  FG% 3PT% FT% ad FG% 3PT% FT% FT% 4 FG% 3PT% FT% 5 FG% 3PT% 5 FG% 3PT%	8-15 6-9 0-0 9-14 0-3 1-4 7-14 2-5 3-5 6-14 3-6	ounds: 5, eriod 53.3% 66.7% 0% 64.3% 0.0% 25% 50.0% 40.0% 62.9% 50.0%
NO. 3 14 1 10 12 5 21 32 34	Name KeKe McKinn Tatyana Wyat Sabrina Haine Rhyne Howan Amanda Pasc Blair Green Ogechi Anyag Jaida Roper Emma King	t F s G d G thal G	Min 26:07 12:22 29:54 31:13 21:58 20:57 18:22 28:45	FG M-A 3-5 0-2 3-10 11-19 4-6 4-6 3-4 1-4	3P M-A 1-2 0-0 2-6 5-8 0-1 1-2 0-0 1-3	M-A 0-0 0-0 4-4 3-4 1-2 0-0 0-5 0-0	0R 1 0 1 1 1 1 2 0 0	2 2 3 5 3 3 3 6 0	3 2 4 6 4 4 5 6	1 4 2 1 1 2 2 1 2	0 2 2 5 1 0 4 2	7 0 12 30 9 6 3	3 1 1 3 5 1 0 7 2	2 1 3 1 1 0 0 1 1 1 0	1 0 2 3 0 1 2 1 0	2 1 0 0 0 0 1 0 0	0 0 0 0 1 0 0 0 0 0	+/- 21 17 10 19 21 19 6 23 14	2°	Dead I  Shootin  FG% 3PT% FT% ad FG% 3PT% FT% FF% FF% FF% FF% FF% FF% FF% FF%	8-15 6-9 0-0 9-14 0-3 1-4 7-14 2-5 3-5 6-14 3-6 4-6	ounds: 5, eriod 53.3% 66.7% 0% 64.3% 0.0% 25% 50.0% 40.0% 60% 50.0% 66.7%
NO. 3 14 1 10 12 5 21 32 34 Tear	Name KeKe McKinn Tatyana Wyat Sabrina Haine Rhyne Howan Amanda Pasc Blair Green Ogechi Anyag Jaida Roper Emma King	t F s G d G thal G	Min 26:07 12:22 29:54 31:13 21:58 20:57 18:22 28:45	FG M-A 3-5 0-2 3-10 11-19 4-6 4-6 3-4 1-4 1-1	3P M-A 1-2 0-0 2-6 5-8 0-1 1-2 0-0 1-3 1-1	M-A 0-0 0-0 4-4 3-4 1-2 0-0 0-5 0-0	0R 1 0 1 1 1 1 2 0 0	2 2 3 5 3 3 3 6 0	3 2 4 6 4 4 5 6 0	1 4 2 1 1 2 2 1 2	0 2 2 5 1 0 4 2	7 0 12 30 9 6 3 3	3 1 1 3 5 1 0 7 2	2 1 3 1 1 0 0 1 1 1 0	1 0 2 3 0 1 2 1 0	2 1 0 0 0 0 1 0 0	0 0 0 0 1 0 0 0 0 0	4/- 21 17 10 19 21 19 6 23 14	2°	Dead I  Shootli  FG% 3PT% FT% ad FG% 3PT% FT% FT% 4 FG% 3PT% FT% 5 FG% 3PT% 5 FG% 3PT%	8-15 6-9 0-0 9-14 0-3 1-4 7-14 2-5 3-5 6-14 3-6 4-6 30-57	ounds: 5, eriod 53.3% 66.7% 0% 64.3% 0.0% 25% 50.0% 40.0% 50.0% 50.0% 66.7% 52.6%
NO. 3 14 1 10 12 5 21 32 34 Tear	Name KeKe McKinn Tatyana Wyat Sabrina Haine Rhyne Howan Amanda Pasc Blair Green Ogechi Anyag Jaida Roper Emma King	t F s G d G thal G	Min 26:07 12:22 29:54 31:13 21:58 20:57 18:22 28:45	FG M-A 3-5 0-2 3-10 11-19 4-6 4-6 3-4 1-4 1-1	3P M-A 1-2 0-0 2-6 5-8 0-1 1-2 0-0 1-3 1-1	M-A 0-0 0-0 4-4 3-4 1-2 0-0 0-5 0-0	0R 1 0 1 1 1 1 2 0 0	2 2 3 5 3 3 3 6 0	3 2 4 6 4 4 5 6 0	1 4 2 1 1 2 2 1 2	0 2 2 5 1 0 4 2	7 0 12 30 9 6 3 3	3 1 1 3 5 1 0 7 2	2 1 3 1 1 0 0 1 1 1 0	1 0 2 3 0 1 2 1 0	2 1 0 0 0 0 1 0 0	0 0 0 0 1 0 0 0 0 0	+/- 21 17 10 19 21 19 6 23 14	2°	Dead I  Shootin  FG% 3PT% FT% ad FG% 3PT% FT% FF% 3PT% FT% A FG% 3PT% FT% M FG% M FG%	8-15 6-9 0-0 9-14 0-3 1-4 7-14 2-5 3-5 6-14 3-6 4-6	ounds: 5, eriod 53.3% 66.7% 0% 64.3% 0.0% 25% 50.0% 40.0% 60% 50.0% 66.7%
NO. 3 14 1 10 12 5 21 32 34 Tear	Name KeKe McKinn Tatyana Wyat Sabrina Haine Rhyne Howan Amanda Pasc Blair Green Ogechi Anyag Jaida Roper Emma King	t F s G d G thal G	Min 26:07 12:22 29:54 31:13 21:58 20:57 18:22 28:45	FG M-A 3-5 0-2 3-10 11-19 4-6 4-6 3-4 1-4 1-1	3P M-A 1-2 0-0 2-6 5-8 0-1 1-2 0-0 1-3 1-1	M-A 0-0 0-0 4-4 3-4 1-2 0-0 0-5 0-0	0R 1 0 1 1 1 1 2 0 0	2 2 3 5 3 3 3 6 0	3 2 4 6 4 4 5 6 0	1 4 2 1 1 2 2 1 2	0 2 2 5 1 0 4 2	7 0 12 30 9 6 3 3	3 1 1 3 5 1 0 7 2	2 1 3 1 1 0 0 1 1 1 0	1 0 2 3 0 1 2 1 0	2 1 0 0 0 0 1 0 0	0 0 0 0 1 0 0 0 0 0	+/- 21 17 10 19 21 19 6 23 14	2°	Dead I  Shootin  FG% 3PT% FT% ad FG% 3PT% FT% FT% 3PT% FT% FF% BFG% 3PT% FT% FF% FF% FF% FF% FF% FF% FF%	Ball Ret 19 By F 8-15 6-9 0-0 9-14 0-3 1-4 7-14 2-5 3-5 6-14 3-6 4-6 30-57 11-23 8-15	ounds: 5, leriod 53.3% 66.7% 0.0% 64.3% 0.0% 50.0% 60% 42.9% 50.0% 66.7% 47.8% 53.3%
NO. 3 14 1 10 12 5 21 32 34 Tear	Name KeKe McKinn Tatyana Wyat Sabrina Haine Rhyne Howan Amanda Pasc Blair Green Ogechi Anyag Jaida Roper Emma King	t F s G d G thal G	Min 26:07 12:22 29:54 31:13 21:58 20:57 18:22 28:45	FG M-A 3-5 0-2 3-10 11-19 4-6 4-6 3-4 1-4 1-1	3P M-A 1-2 0-0 2-6 5-8 0-1 1-2 0-0 1-3 1-1	M-A 0-0 0-0 4-4 3-4 1-2 0-0 0-5 0-0 0-0	0R 1 0 1 1 1 1 1 2 0 0 0 1 8	DR 2 2 3 5 3 3 6 0 0 27	3 2 4 6 4 4 5 6 0 1 35	1 4 2 1 1 2 2 1 2 1 6	0 2 2 5 1 0 4 2 0 16	7 0 12 30 9 6 3 3 0 79	3 1 1 3 5 1 0 7 2 23	2 1 3 1 1 0 0 1 1 1 0 0 1 1 0 0 0 0 0 0 0	1 0 2 3 0 1 2 1 0 10 nical	85 2 1 0 0 0 0 1 0 0 0 7	0 0 0 0 1 0 0 0 0 0 0 0 0 0 0 0 0 0 0 0	+/- 21 17 10 19 21 19 6 23 14	2°	Dead I  Shootin  FG% 3PT% FT% ad FG% 3PT% FT% FT% 3PT% FT% FF% BFG% 3PT% FT% FF% FF% FF% FF% FF% FF% FF%	Ball Ret 19 By F 8-15 6-9 0-0 9-14 0-3 1-4 7-14 2-5 3-5 6-14 3-6 4-6 30-57 11-23 8-15	ounds: 5, leriod 53.3% 66.7% 0.0% 64.3% 0.0% 50.0% 60% 42.9% 50.0% 66.7% 47.8% 53.3%
NO. 3 14 1 10 12 5 21 32 34 Tear Tota	Name KeKe McKinn Tatyana Wyat Sabrina Haine Rhyne Howar Amanda Pasc Blair Green Ogechi Anyag Jaida Roper Emma King m alls	t Fs Gd Ghhal G	Min 26:07 12:22 29:54 31:13 21:58 20:57 18:22 28:45 10:22	FG M-A 3-5 0-2 3-10 11-19 4-6 4-6 3-4 1-4 1-1	3P M-A 1-2 0-0 2-6 5-8 0-1 1-2 0-0 1-3 1-1	M-A 0-0 0-0 0-0 4-4 1-2 0-0 0-5 0-0 0-0 8-15	0R 1 0 1 1 1 1 1 2 0 0 0 1 8	2 2 3 5 3 3 3 6 0	3 2 4 6 4 4 5 6 0 1 35	1 4 2 1 1 2 2 1 2 1 6	0 2 2 5 1 0 4 2 0 16	7 0 12 30 9 6 3 3 0 79	3 1 1 3 5 1 0 7 2 23 Te	2 1 3 1 1 0 0 1 1 1 0 0 10 echr	1 0 2 3 0 1 2 1 0 1 10 Inical	85 2 1 0 0 0 1 0 0 0 4 Fou	0 0 0 0 0 0 0 1 1 Is::N	+/- 21 17 10 19 21 19 6 23 14	2°	Dead I  Shootin  FG% 3PT% FT% ad FG% 3PT% FT% FT% 3PT% FT% FF% BFG% 3PT% FT% FF% FF% FF% FF% FF% FF% FF%	Ball Ret 19 By F 8-15 6-9 0-0 9-14 0-3 1-4 7-14 2-5 3-5 6-14 3-6 4-6 30-57 11-23 8-15	ounds: 5, leriod 53.3% 66.7% 0.0% 64.3% 0.0% 50.0% 60% 42.9% 50.0% 66.7% 47.8% 53.3%
NO. 3 14 1 10 12 5 21 32 34 Tear Tota	Name Keke McKinn Tatyana Wyat Sabrina Haine Riyana Wyat Sabrina Haine Riyne Howana Amanda Pasc Blair Green Ogochi Anyas Jaida Roper Emma King m als	t F s G d G hal G saligbo	Min 26:07 12:22 29:54 31:13 21:58 20:57 18:22 28:45 10:22	FG M-A 3-5 0-2 3-10 11-19 4-6 4-6 3-4 1-4 1-1 1-1	3P M-A 1-2 0-0 2-6 5-8 0-1 1-2 0-0 1-3 1-1	M-A 0-0 0-0 0-0 4-4 1-2 0-0 0-5 0-0 0-0 8-15	0R 1 0 1 1 1 1 1 2 0 0 0 1 1 8	2 2 3 5 3 3 6 0 0 27	3 2 4 6 4 4 5 6 0 1 35	1 4 2 1 1 2 2 1 2 1 6	0 2 2 5 1 0 4 2 0 16	7 0 12 30 9 9 6 3 3 0 79	3 1 1 3 5 1 0 7 2 23 Te	2 1 3 1 1 0 0 1 1 1 0 0 1 1 1 2 1 3 1 1 1 1 1 1 1 1 1 1 1 1 1 1	1 0 2 3 0 1 2 1 0 10 10 iical	85 2 1 0 0 0 0 1 0 0 0 0 1 0 0 0 0 0 0 0	0 0 0 0 0 0 0 1 1 Is::N	+/- 21 17 10 19 21 19 6 23 14	2°	Dead I  Shootin  FG% 3PT% FT% ad FG% 3PT% FT% FT% 3PT% FT% FF% BFG% 3PT% FT% FF% FF% FF% FF% FF% FF% FF%	Ball Ret 19 By F 8-15 6-9 0-0 9-14 0-3 1-4 7-14 2-5 3-5 6-14 3-6 4-6 30-57 11-23 8-15	ounds: 5, leriod 53.3% 66.7% 0.0% 64.3% 0.0% 50.0% 60% 42.9% 50.0% 66.7% 47.8% 53.3%
NO. 3 14 1 10 12 5 21 32 34 Tear Tota	Name Keke McKinn Tatyana Wyat Sabrina Haine Riyana Wyat Sabrina Haine Riyne Howana Amanda Pasc Blair Green Ogochi Anyas Jaida Roper Emma King m als	t F s G d G hal G saligbo	Min 26:07 12:22 29:54 31:13 21:58 20:57 18:22 28:45 10:22	FG M-A 3-5 0-2 3-10 11-19 4-6 4-6 3-4 1-4 1-1 30-57	3P M-A 1-2 0-0 2-6 5-8 0-1 1-2 0-0 1-3 1-1 11-23	M-A 0-0 0-0 0-0 4-4 1-2 0-0 0-5 0-0 0-0 0-0 0-0 0-0 0-0 0-0 0-0	0R 1 0 1 1 1 1 1 2 0 0 0 1 1 8	2 2 3 5 3 3 6 0 0 27	TOT 3 2 4 6 4 4 5 6 0 1 35 UK 21	1 4 2 1 1 2 2 1 2 1 6	0 2 2 5 1 0 4 2 0 16	7 0 12 30 9 9 6 3 3 0 79	3 1 1 3 5 1 0 7 2 23 Te	2 1 3 1 1 0 0 1 1 1 0 0 10 echr	1 0 2 3 0 1 2 1 0 10 10 iical	85 2 1 0 0 0 1 0 0 0 4 Fou	0 0 0 0 0 0 0 1 1 Is::N	+/- 21 17 10 19 21 19 6 23 14	2°	Dead I  Shootin  FG% 3PT% FT% ad FG% 3PT% FT% FT% 3PT% FT% FF% BFG% 3PT% FT% FF% FF% FF% FF% FF% FF% FF%	Ball Ret 19 By F 8-15 6-9 0-0 9-14 0-3 1-4 7-14 2-5 3-5 6-14 3-6 4-6 30-57 11-23 8-15	ounds: 5, leriod 53.3% 66.7% 0.0% 64.3% 0.0% 50.0% 60% 42.9% 50.0% 66.7% 47.8% 53.3%
NO. 3 14 1 10 12 5 21 32 34 Tear Tota	Name Keke McKinn Tatyana Wyat Sabrina Haline Rhyne Howan Amanda Pasc Blair Green Ogochi Anyag Jaida Roper Emma King m gest lead	SAM 1 (181 3:32) 31 6(181 6:26) 111	Min 26:07 12:22 29:54 31:13 21:58 20:57 18:22 28:45 10:22	FG M-A 3-5 0-2 3-10 11-19 4-6 4-6 3-4 1-4 1-1 30-57	3P M-A 1-2 0-0 2-6 5-8 0-1 1-2 0-0 1-3 1-1 11-23	M-A 0-0 0-0 0-0 4-4 3-4 1-2 0-0 0-5 0-0 0-0 0-0 8-15	0R 1 0 1 1 1 1 1 2 0 0 1 8	2 2 3 5 3 3 3 6 0 0 27	TOT 3 2 4 6 6 4 4 5 6 6 0 1 35 UK 21 22	1 4 2 1 1 2 2 1 2 1 6 S	0 2 2 5 1 0 4 2 0	7 0 12 30 9 9 6 3 3 0 79	3 1 1 3 5 1 0 7 2 23 Te	2 1 3 1 1 0 0 1 1 1 0 0 1 1 1 2 1 3 1 1 1 1 1 1 1 1 1 1 1 1 1 1	1 0 2 3 0 1 2 1 0 10 nical	85 2 1 0 0 0 0 1 0 0 0 0 1 0 0 0 0 0 0 0	0 0 0 0 0 0 0 1 1 Is::N	+/- 21 17 10 19 21 19 6 23 14	2°	Dead I  Shootin  FG% 3PT% FT% ad FG% 3PT% FT% FT% 3PT% FT% FF% BFG% 3PT% FT% FF% FF% FF% FF% FF% FF% FF%	Ball Ret 19 By F 8-15 6-9 0-0 9-14 0-3 1-4 7-14 2-5 3-5 6-14 3-6 4-6 30-57 11-23 8-15	ounds: 5, : eriod 53.3% 66.7% 0% 64.3% 0.0% 25% 40.0% 42.9% 50.7% 66.7% 52.6% 47.8%

#### <u> LIVESTATS</u>

Notables: Kentucky ended the first quarter with a 29-9 lead, marking the most points it has scored in the first quarter of a game this season and the second most scored in any quarter this season ... UK has scored 80 or more points in three straight games for the first time since the 2015-16 squad accomplished the feat five straight times in late November and early December of 2015

## 10

## KENTUCKY 91, WINTHROP 36 - FINAL

## Dec. 11, 2019 • Lexington, Ky. (Rupp Arena)

							Officia	Basket	ball B	ox Sco	ore - F	inal								Game Tin	se: 12:00
							Wi	nthro	at	Kent	uck	v								Game Di	
W	'AA							12/19 Ru												Attent	dance:
							25	19-20 W	bmen	s Bask	etball										
																Officia	its: Soc	ott Y	arbrough, K	atie Lukani	ch, Eric
Vin#	rop - 36		Re	cord: 1-			_				_	_			_		_				
				FG	3P	FT		ounds		ouls	TP	ΔS	то	ST	Blo		+/-	ш		ng By P	
	Name		Min	M-A	M-A	M-A		DR TO		-	•••			ï	BS	BA		lŀ	# FG%	6.9	66.7
24	Kem Nwabudu	F	28:28	3-10	0-0	3-8	3	2 5	0	4	9	0	5	0	0	2	-36	Ш	3PT%	0.0	0.0
00	Maleeah Langstaff	G	19:33	1-4	0-1	1-1	1	4 5	4	2	3	2	1	2	1	1	-22	ш	FT%	0.0	(
10	Miquela Santoro	G	24:56	0-2	0-0	0-0	2	1 3	1	2	0	1	1	1	0	0	-31	2	nd FG%	2-11	18.2
15	Jah'Che Whitfield	G	26:36	4-7	0-0	0-0	2	4 6	0	3	8	1	5	2	0	0	-28	Ш	3PT%	1-1	100.0
21	Anika Riley	G	20:13	2-4	0-0	0-0		5 6	3	-1	4	2	4	2	0	0	-29	ш	FT%	1-4	25
20	Marissa Cantrell		04:19	0-0	0-0	0-0		0 0	0	0	0	1	2	0	0	0	-11	3	rd FG%	4-12	33.3
4	Sydney Buckley		15:20	0-2	0-0	0-0		0 0	0	0	0	1	4	1	0	0	-28	Ш	3PT%	0.2	0.0
3	Destinee Jamison-Whit	field	18:38	3-10	2-6	0-0	0	4 4	2		8	0	8	0	0	0	-25	Ш	FT%	4-7	57.1
12	Myra Strickland		11:15	0-3	0-3	0-0	0	1 1	1	0	0	0	1	0	0	0	-18	l	th FG%	2-15	13.3
23	Sydney Hunter		07:22	1-2	0-0	0-0		0 1	2		2	0	1	0	0	1	-11	Ш	3PT%	1.9	11.1
44	Tori Hall		12:09	0-3	0-2	0-0	0	1 1	0	0	0	1	0	0	0	1	-14	Ш	FT%	1.2	50
30	Uchechi Ulochukwu		06:35	0-0	0-0	1-2	1	1 2	4	1	1	0	0	0	0	0	-10	k	3M FG%	14-47	29.8
1	Imani Elliott		02:18	0-0	0-0	0-0		0 0	2	1	0	0	1	0	0	0	-6	Ш	3PT%	2-12	16.7
32	Sierra Hunter		02:18	0-0	0-0	1-2		0 0	0	1	1	0	1	0	0	0	-6	Ш	FT%	6-13	46.2
Tear	n						1	2 3			0		1					١-	Dead	Ball Reb	ounds:
<b>Tota</b>	ls			14-47	2-12	6-13	12	25 37	119	18	36	9	35	8	1	5	-55				
entu	ocky - 91		Re	cord: 10								Te	echr	ical		ls::N	ONE				
				FG	3P	FT		eboun		Foul					Ble	ocks	ONE	ı		ing By P	
NO.	Name		Min	FG M-A	3P M-A	M-A	Of	DR T	от	PF FC	TF	AS	тс	ST	Ble	ocks BA	+/-		# FG%	11-17	64.7
NO.	Name KeKe McKinney	F	Min 24:11	FG M-A 1-5	3P M-A 0-1	M-A 2-3	0#	DR T	от 5	3 3	TF 4	AS 1	TC	ST 4	Ble BS	ocks BA	+/-		# FG% 3PT%	11-17 8-11	64.7 72.7
NO. 3 14	Name KeKe McKinney Tatyana Wyatt	F	Min 24:11 18:20	FG M-A 1-5 4-8	3P M-A 0-1 2-2	M-A 2-3 0-0	4	1 5	от 5 6	3 3 1 5	4	AS	0 1	ST 4	Ble BS 3 0	ocks BA 0	4/- 29 24	Ш	# FG% 3PT% FT%	11-17 8-11 2-2	64.7 72.7
NO. 3 14 1	Name KeKe McKinney Tatyana Wyatt Sabrina Haines	F G	Min 24:11 18:20 27:57	FG M-A 1-5 4-8 4-8	3P M-A 0-1 2-2 2-5	M-A 2-3 0-0 1-3	0f 4 1	1 5 3	от 5 6 4	3 3 1 5 3 2	4 10	1 1 3	0 1 2	ST 4 1 2	3 0 0	DCKS BA 0 0	+/- 29 24 33	Ш	# FG% 3PT% FT% pnd FG%	11-17 8-11 2-2 9-22	72.7 100 40.9
NO. 3 14 1	Name KeKe McKinney Tatyana Wyatt Sabrina Haines Rhyne Howard	G G	Min 24:11 18:20 27:57 13:02	FG M-A 1-5 4-8 4-8 4-8	3P M-A 0-1 2-2 2-5 4-4	M-A 2-3 0-0 1-3 0-0	0f 4 1 1	1 5 3 0	от 5 6 4	3 3 1 5 3 2 2 0	4 10 11 12	1 1 3 2 2	0 1 2 4	9 ST 4 1 2	3 0 0	0 0 0 0	+/- 29 24 33 18	Ш	st FG% 3PT% FT% and FG% 3PT%	11-17 8-11 2-2 9-22 3-5	72.7 100 40.9 60.0
NO. 3 14 1 10 12	Name KeKe McKinney Tatyana Wyatt Sabrina Haines Rhyne Howard Amanda Paschal	F G	Min 24:11 18:20 27:57 13:02 26:56	FG M-A 1-5 4-8 4-8 4-8 2-5	3P M-A 0-1 2-2 2-5 4-4 0-1	2-3 0-0 1-3 0-0 0-0	0f 4 1 1 0 0	1 5 3 0 3	5 6 4 0	3 3 1 5 3 2 2 0 0 0	4 10 11 12 4	1 1 3 2 5	0 1 2 4	4 1 2 1 2	3 0 0 1	0 0 0 0 0 0 0	4/- 29 24 33 18 39	2	st FG% 3PT% FT% 2nd FG% 3PT% FT%	11-17 8-11 2-2 9-22 3-5 1-4	64.7 72.7 100 40.9 60.0
NO. 3 14 1 10 12 32	Name KeKe McKinney Tatyana Wyatt Sabrina Haines Rhyne Howard Amanda Paschal Jaida Roper	G G	Min 24:11 18:20 27:57 13:02 26:56 28:21	FG M-A 1-5 4-8 4-8 4-8 2-5 12-13	3P M-A 0-1 2-2 2-5 4-4 0-1 3-4	M-A 2-3 0-0 1-3 0-0 0-0 3-6	4 1 1 0 0 2	1 5 3 0 3 1	5 6 4 0 3	3 3 1 5 3 2 2 0 0 0 2 4	10 11 12 4 30	1 1 3 2 5 4	0 1 2 4 0 2	4 1 2 1 2	3 0 0 1 0	0 0 0 0 0 0 0 0 0 0 0 0 0 0 0 0 0 0 0	+/- 29 24 33 18 39 30	2	# FG% 3PT% FT% 2nd FG% 3PT% FT% and FG%	11-17 8-11 2-2 9-22 3-5 1-4 5-11	64.7 72.7 100 40.9 60.0 25 45.5
NO. 3 14 1 10 12 32 5	Name KeKe McKinney Tatyana Wyatt Sabrina Haines Rhyne Howard Amanda Paschal Jaida Roper Blair Green	G G	Min 24:11 18:20 27:57 13:02 26:56 28:21 28:30	FG M-A 1-5 4-8 4-8 4-8 2-5 12-13 5-13	3P M-A 0-1 2-2 2-5 4-4 0-1 3-4 2-5	8-A 2-3 0-0 1-3 0-0 0-0 3-6 1-2	0f 4 1 1 0 0 2	1 5 3 0 3 1 3 1 3	5 6 4 0 3 3	3 3 1 5 3 2 2 0 0 0 2 4 3 1	10 11 12 4 30	1 1 3 2 5 4 1 1	0 1 2 4 0 2	9 ST 4 1 2 1 2 2 2	3 0 0 1 0 0	0 0 0 0 0 0 1	+/- 29 24 33 18 39 30 46	2	# FG% 3PT% FT% 2nd FG% 3PT% FT% 3rd FG% 3PT%	11-17 8-11 2-2 9-22 3-5 1-4 5-11 1-4	64.3 72.3 100 40.5 60.0 25 45.5
NO. 3 14 1 10 12 32 5 21	Name KeKe McKinney Tatyana Wyatt Sabrina Haines Rhyne Howard Amanda Paschal Jaida Roper Blair Green Ogechi Anyagaligbo	G G	Min 24:11 18:20 27:57 13:02 26:56 28:21 28:30 15:14	FG M-A 1-5 4-8 4-8 4-8 2-5 12-13 5-13 0-0	3P M-A 0-1 2-2 2-5 4-4 0-1 3-4 2-5 0-0	M-A 2-3 0-0 1-3 0-0 0-0 3-6 1-2 4-6	0f 4 1 1 0 0 2 1	1 5 3 0 3 1 3 3 3	5 6 4 0 3 3 4	3 3 1 5 3 2 2 0 0 0 2 4 3 1 4 3	10 11 12 4 30 13	1 1 3 2 5 4 1 1 0	0 1 2 4 0 2 2	9 ST 4 1 2 1 2 2 2	3 0 0 1 0 1 0	0 0 0 0 0 0 0 1	+/- 29 24 33 18 39 30 46 25	2	# FG% 3PT% FT% 2nd FG% 3PT% FT% 3PT% FT%	11-17 8-11 2-2 9-22 3-5 1-4 5-11 1-4 5-9	64.3 72.3 100 40.9 60.0 25 45.5 25.0 55.6
NO. 3 14 1 10 12 32 5 21 34	Name KeKe McKinney Tatyana Wyatt Sabrina Haines Rhyne Howard Amanda Paschal Jaida Roper Blair Green Ogechi Anyagaligbo Emma King	G G	Min 24:11 18:20 27:57 13:02 26:56 28:21 28:30	FG M-A 1-5 4-8 4-8 4-8 2-5 12-13 5-13	3P M-A 0-1 2-2 2-5 4-4 0-1 3-4 2-5	8-A 2-3 0-0 1-3 0-0 0-0 3-6 1-2	0f 4 1 1 0 0 2 1	1 5 3 0 3 1 3 3 2	5 6 4 0 3 4 4 4	3 3 1 5 3 2 2 0 0 0 2 4 3 1	10 11 12 4 30 13 4 3	1 1 3 2 5 4 1 1	0 1 2 4 0 2	9 ST 4 1 2 1 2 2 2	3 0 0 1 0 0	0 0 0 0 0 0 1	+/- 29 24 33 18 39 30 46	2	# FG% 3PT% FT% 3PT% FT% 3PT% FG% 3PT% FT%	11-17 8-11 2-2 9-22 3-5 1-4 5-11 1-4 5-9 8-13	64.7 72.7 100 40.5 60.0 25 45.5 61.5 61.5
NO. 3 14 1 10 12 32 5 21 34	Name KeKe McKinney Tatyana Wyatt Sabrina Haines Rhyne Howard Amanda Paschal Jaida Roper Blair Green Ogechi Anyagaligbo Emma King	G G	Min 24:11 18:20 27:57 13:02 26:56 28:21 28:30 15:14	FG M-A 1-5 4-8 4-8 2-5 12-13 5-13 0-0 1-3	3P M-A 0-1 2-2 2-5 4-4 0-1 3-4 2-5 0-0 0-1	M-A 2-3 0-0 1-3 0-0 0-0 3-6 1-2 4-6 1-2	0# 4 1 1 0 0 2 1 1 0	1 5 3 0 3 1 3 3 2 1	5 6 4 0 3 3 4 4 4 2	3 3 3 1 5 3 2 0 0 0 0 2 4 3 1 4 3 0 1	4 10 11 12 4 30 13 4 3	1 1 3 2 5 4 1 1 0 2	0 1 2 4 0 2 2 0 3 1 1	\$1 4 1 2 1 2 2 2 0 0	Bis 3 0 0 1 0 0 1 0 0 0 0	0 0 0 0 0 0 0 1	4/- 29 24 33 18 39 30 46 25 31	2	2 <sup>st</sup> FG% 3PT% FT% 3PT% FT% 5 <sup>st</sup> FG% 3PT% FT% 3PT%	11-17 8-11 2-2 9-22 3-5 1-4 5-11 1-4 5-9 8-13 1-3	64.7 72.7 100 40.5 60.0 25 45.5 55.6 61.5 33.3
NO. 3 14 1 10 12 32 5 21	Name KeKe McKinney Tatyana Wyatt Sabrina Haines Rhyne Howard Amanda Paschal Jaida Roper Blair Green Ogechi Anyagaligbo Emma King	G G	Min 24:11 18:20 27:57 13:02 26:56 28:21 28:30 15:14	FG M-A 1-5 4-8 4-8 2-5 12-13 5-13 0-0 1-3	3P M-A 0-1 2-2 2-5 4-4 0-1 3-4 2-5 0-0	M-A 2-3 0-0 1-3 0-0 0-0 3-6 1-2 4-6 1-2	0# 4 1 1 0 0 2 1 1 0	1 5 3 0 3 1 3 3 2 1	5 6 4 0 3 3 4 4 4 2	3 3 1 5 3 2 2 0 0 0 2 4 3 1 4 3	4 10 11 12 4 30 13 4 3	AS 1 1 1 3 2 5 5 4 1 1 1 0 2 2	0 1 2 4 0 2 2 0 3 1 15	ST 4 1 2 1 2 2 2 2 0 0 0	Bis 3 0 0 0 1 0 0 0 0 0 0 0 0 0 0 0 0 0 0 0	0 0 0 0 0 0 1 0 0 0 0 0 0 0 0 0 0 0 0 0	+/- 29 24 33 18 39 30 46 25 31	3	at FG% 3PT% FT% and FG% 3PT% FT% and FG% 3PT% FT% FT% FT% SPT% FT%	11-17 8-11 2-2 9-22 3-5 1-4 5-11 1-4 5-9 8-13 1-3 4-7	64.7 72.7 100 40.5 60.0 25 45.5 61.5 33.3 57.1
NO. 3 14 1 10 12 32 5 21 34 Tear	Name KeKe McKinney Tatyana Wyatt Sabrina Haines Rhyne Howard Amanda Paschal Jaida Roper Blair Green Ogechi Anyagaligbo Emma King	G G	Min 24:11 18:20 27:57 13:02 26:56 28:21 28:30 15:14	FG M-A 1-5 4-8 4-8 2-5 12-13 5-13 0-0 1-3	3P M-A 0-1 2-2 2-5 4-4 0-1 3-4 2-5 0-0 0-1	M-A 2-3 0-0 1-3 0-0 0-0 3-6 1-2 4-6 1-2	0# 4 1 1 0 0 2 1 1 0	1 5 3 0 3 1 3 3 2 1	5 6 4 0 3 3 4 4 4 2	3 3 3 1 5 3 2 0 0 0 0 2 4 3 1 4 3 0 1	4 10 11 12 4 30 13 4 3	AS 1 1 1 3 2 5 5 4 1 1 1 0 2 2	0 1 2 4 0 2 2 0 3 1 15	ST 4 1 2 1 2 2 2 2 0 0 0	Bis 3 0 0 0 1 0 0 0 0 0 0 0 0 0 0 0 0 0 0 0	0 0 0 0 0 0 1 0 0 0 0 0 0 0 0 0 0 0 0 0	4/- 29 24 33 18 39 30 46 25 31	3	# FG% 3PT% FT% pd FG% 3PT% FT% pd FG% 3PT% FT% FT% SM FG% 3M FG%	11-17 8-11 2-2 9-22 3-5 1-4 5-11 1-4 5-9 8-13 1-3 4-7 33-63	64.7 72.1 100 40.5 60.0 25 45.5 25.0 61.5 33.3 57.1
NO. 3 14 1 10 12 32 5 21 34 Tear	Name KeKe McKinney Tatyana Wyatt Sabrina Haines Rhyne Howard Amanda Paschal Jaida Roper Blair Green Ogechi Anyagaligbo Emma King	G G	Min 24:11 18:20 27:57 13:02 26:56 28:21 28:30 15:14	FG M-A 1-5 4-8 4-8 2-5 12-13 5-13 0-0 1-3	3P M-A 0-1 2-2 2-5 4-4 0-1 3-4 2-5 0-0 0-1	M-A 2-3 0-0 1-3 0-0 0-0 3-6 1-2 4-6 1-2	0# 4 1 1 0 0 2 1 1 0	1 5 3 0 3 1 3 3 2 1	5 6 4 0 3 3 4 4 4 2	3 3 3 1 5 3 2 0 0 0 0 2 4 3 1 4 3 0 1	4 10 11 12 4 30 13 4 3	AS 1 1 1 3 2 5 5 4 1 1 1 0 2 2	0 1 2 4 0 2 2 0 3 1 15	ST 4 1 2 1 2 2 2 2 0 0 0	Bis 3 0 0 0 1 0 0 0 0 0 0 0 0 0 0 0 0 0 0 0	0 0 0 0 0 0 1 0 0 0 0 0 0 0 0 0 0 0 0 0	+/- 29 24 33 18 39 30 46 25 31	3	# FG% 3PT% FT% prd FG% 3PT% FT% prd FG% 3PT% FT% SM FG% 3PT% SM FG% 3PT%	11-17 8-11 2-2 9-22 3-5 1-4 5-11 1-4 5-9 8-13 1-3 4-7 33-63 13-23	64.7 72.7 100 40.5 60.0 25 45.5 25.0 61.5 33.3 57.1 52.4
NO. 3 14 1 10 12 32 5 21 34 Tear	Name KeKe McKinney Tatyana Wyatt Sabrina Haines Rhyne Howard Amanda Paschal Jaida Roper Blair Green Ogechi Anyagaligbo Emma King	G G	Min 24:11 18:20 27:57 13:02 26:56 28:21 28:30 15:14	FG M-A 1-5 4-8 4-8 2-5 12-13 5-13 0-0 1-3	3P M-A 0-1 2-2 2-5 4-4 0-1 3-4 2-5 0-0 0-1	M-A 2-3 0-0 1-3 0-0 0-0 3-6 1-2 4-6 1-2	0# 4 1 1 0 0 2 1 1 0	1 5 3 0 3 1 3 3 2 1	5 6 4 0 3 3 4 4 4 2	3 3 3 1 5 3 2 0 0 0 0 2 4 3 1 4 3 0 1	4 10 11 12 4 30 13 4 3	AS 1 1 1 3 2 5 5 4 1 1 1 0 2 2	0 1 2 4 0 2 2 0 3 1 15	ST 4 1 2 1 2 2 2 2 0 0 0	Bis 3 0 0 0 1 0 0 0 0 0 0 0 0 0 0 0 0 0 0 0	0 0 0 0 0 0 1 0 0 0 0 0 0 0 0 0 0 0 0 0	+/- 29 24 33 18 39 30 46 25 31	3	# FG% 3PT% FT% 3PT% FT% 4rd FG% 3PT% FT% 3PT% FF% 3PT% 3PT% FF% 3PT% FF% 3PT% FF% 3PT% FF% 3PT% FF% 3PT%	11-17 8-11 2-2 9-22 3-5 1-4 5-11 1-4 5-9 8-13 1-3 4-7 33-63 13-23 12-22	64.7 72.7 100 40.9 60.0 25 45.5 25.0 55.6 61.5 33.3 57.1 52.4 56.5 54.5
NO. 3 14 1 10 12 32 5 21 34 Tear	Name KeKe McKinney Talyana Wyatt Sabrina Haines Ribyne Howard Annanda Paschal Jaida Roper Blair Green Blair Green Gogeth Anyagaligbo Emma King	G G	Min 24:11 18:20 27:57 13:02 26:56 28:21 28:30 15:14 17:29	FG M-A 1-5 4-8 4-8 2-5 12-13 5-13 0-0 1-3	3P M-A 0-1 2-2 2-5 4-4 0-1 3-4 2-5 0-0 0-1	M-A 2-3 0-0 1-3 0-0 0-0 3-6 1-2 4-6 1-2	0# 4 1 1 0 0 2 1 1 0	1 5 3 0 3 1 3 3 2 1	5 6 4 0 3 3 4 4 4 2	3 3 3 1 5 3 2 0 0 0 0 2 4 3 1 4 3 0 1	4 10 11 12 4 30 13 4 3	AS 1 1 1 3 2 5 5 4 1 1 1 0 2 2	0 1 2 4 0 2 2 0 3 1 15	ST 4 1 2 1 2 2 2 2 0 0 0	Bis 3 0 0 0 1 0 0 0 0 0 0 0 0 0 0 0 0 0 0 0	0 0 0 0 0 0 1 0 0 0 0 0 0 0 0 0 0 0 0 0	+/- 29 24 33 18 39 30 46 25 31	3	# FG% 3PT% FT% 3PT% FT% 4rd FG% 3PT% FT% 3PT% FF% 3PT% 3PT% FF% 3PT% FF% 3PT% FF% 3PT% FF% 3PT% FF% 3PT%	11-17 8-11 2-2 9-22 3-5 1-4 5-11 1-4 5-9 8-13 1-3 4-7 33-63 13-23	64.7 72.7 100 40.9 60.0 25 45.5 25.0 55.6 61.5 33.3 57.1 52.4 56.5 54.5
NO. 3 14 1 10 12 32 5 21 34 Tear	Name KeKe McKinney Talyana Wyatt Sabrina Hanes Rhyne Howard Annanda Paschal Jaida Roper Blair Green Ogechi Anyagaligbo Emma King n	F G G G	Min 24:11 18:20 27:57 13:02 26:56 28:21 28:30 15:14 17:29	FG M-A 1-5 4-8 4-8 4-8 2-5 12-13 5-13 0-0 1-3	3P M-A 0-1 2-2 2-5 4-4 0-1 3-4 2-5 0-0 0-1 13-23	M-A 2-3 0-0 1-3 0-0 0-0 3-6 1-2 4-6 1-2	0f 4 1 1 1 0 0 2 1 1 1 0 0 1 1 2 1 1 2 1 1 1 1	1 5 3 0 3 1 3 3 2 1 1 22 3	0T 5 6 4 0 0 3 3 4 4 4 2 2 2 3 3 3	3 3 3 1 5 3 2 2 0 0 0 0 0 2 4 3 1 4 3 0 1 1 8 1 8 1 8	10 11 12 4 30 13 4 3 0 9 91	AS 1 1 1 3 2 2 5 5 4 1 1 0 2 2 1 1 9 Te	0 1 2 4 0 2 2 0 3 1 1 15	ST 4 1 2 2 2 0 0 0 14 hical	884 3 0 0 0 1 0 0 0 1 0 0 0 Four	0 0 0 0 0 0 0 0 0 0 0 1 0 0	+/- 29 24 33 18 39 30 46 25 31	3	# FG% 3PT% FT% 3PT% FT% 4rd FG% 3PT% FT% 3PT% FF% 3PT% 3PT% FF% 3PT% FF% 3PT% FF% 3PT% FF% 3PT% FF% 3PT%	11-17 8-11 2-2 9-22 3-5 1-4 5-11 1-4 5-9 8-13 1-3 4-7 33-63 13-23 12-22	64.1 72.1 100 40.5 60.0 25 45.5 25.0 55.6 61.5 57.1 52.4 56.5 54.5
NO. 3 14 1 10 12 32 5 21 34 Tear Tota	Name KeKe McKinney Talyana Wyatt Sabrina Haines Ribyne Howard Annanda Paschal Jaida Roper Blair Green Blair Green Gogeth Anyagaligbo Emma King	F G G G	Min 24:11 18:20 27:57 13:02 26:56 28:21 28:30 15:14 17:29	FG M-A 1-5 4-8 4-8 4-8 2-5 12-13 5-13 0-0 1-3 33-63	3P M-A 0-1 2-2 2-5 4-4 0-1 3-4 2-5 0-0 0-1	M-A 2-3 0-0 1-3 0-0 0-0 3-6 1-2 4-6 1-2	0f 4 1 1 1 0 0 2 1 1 1 0 0 1 1 1 2 1 1 1 1 1	1 5 3 0 3 1 3 3 2 1 1 22 3	5 6 4 0 3 3 4 4 4 2	3 3 3 1 5 3 2 2 0 0 0 0 0 2 4 3 1 4 3 0 1 1 8 1 8 1 8	100 110 112 4 4 30 113 4 3 3 0 9 91 91 91 91 91 91 91 91 91 91 91 91 9	AS 1 1 3 2 5 4 1 1 0 2 19 Te	0 1 2 4 0 2 2 0 3 1 1 15 echr	ST 4 1 2 2 2 0 0 0 14 14 15 15 15 15 15 15 15 15 15 15 15 15 15	Ble 88 3 0 0 1 1 0 0 1 0 0 Four	0 0 0 0 0 0 0 0 0 0 0 1 0 0	+/- 29 24 33 18 39 30 46 25 31	3	# FG% 3PT% FT% 3PT% FT% 4rd FG% 3PT% FT% 3PT% FF% 3PT% 3PT% FF% 3PT% FF% 3PT% FF% 3PT% FF% 3PT% FF% 3PT%	11-17 8-11 2-2 9-22 3-5 1-4 5-11 1-4 5-9 8-13 1-3 4-7 33-63 13-23 12-22	64.1 72.1 100 40.5 60.0 25 45.5 25.0 55.6 61.5 57.1 52.4 56.5 54.5
NO. 3 14 1 10 12 32 5 21 34 Tear Tota	Name Kafea McKinney Kafea McKinney Tatyaran Wyatt Sabrina Haines Rityne Howard Amarida Paschal Jarda Paschal Jarda Ropen Blair Green Ogechi Anyagaligbo Emma King 1 8 8	F G G G G	Min 24:11 18:20 27:57 13:02 26:56 28:21 28:30 15:14 17:29	FG M-A 1-5 4-8 4-8 4-8 2-5 12-13 5-13 0-0 1-3 33-63	3P M-A 0-1 2-2 2-5 4-4 0-1 3-4 2-5 0-0 0-1 13-23	M-A 2-3 0-0 1-3 0-0 0-0 3-6 1-2 4-6 1-2	0F 4 1 1 1 0 0 0 2 1 1 1 0 0 1 1 1 1 1 1 1 1	1 1 5 3 0 3 1 3 3 2 1 1 22 3	5 6 4 0 3 3 3 4 4 4 2 2 2 3 3 3	Peri	100 110 112 4 4 30 113 4 3 3 0 9 91 91 91 91 91 91 91 91 91 91 91 91 9	AS 1 1 1 3 3 2 5 5 1 4 1 1 0 2 2 1 1 9 To	0 1 2 4 0 2 2 0 3 1 1 15 echr	9 ST 4 1 2 2 2 2 0 0 0 0 114 hical	Blic 88 3 0 0 1 1 0 0 0 1 0 0 0 Four TOT	0 0 0 0 0 0 0 0 0 0 0 1 0 0	+/- 29 24 33 18 39 30 46 25 31	3	# FG% 3PT% FT% 3PT% FT% 4rd FG% 3PT% FT% 3PT% FF% 3PT% 3PT% FF% 3PT% FF% 3PT% FF% 3PT% FF% 3PT% FF% 3PT%	11-17 8-11 2-2 9-22 3-5 1-4 5-11 1-4 5-9 8-13 1-3 4-7 33-63 13-23 12-22	64.1 72.1 100 40.5 60.0 25 45.5 25.0 55.6 61.5 57.1 52.4 56.5 54.5
NO. 3 14 1 10 12 32 5 21 34 Tear Tota	Name Kaféa McKinney Tatyaria Wyatt Sabrina Haines Riftyne Howard Annanda Paschal Jaida Roper Blair Green Blair Green Ogeeth Anyagaligoo Emma King WU.  uest lead 2 (1 <sup>eta</sup> 5:1 Scoring Run [6] <sup>eta</sup> 6 2 Scoring Run [6] <sup>eta</sup> 6 2	F G G G G G G T 1) 12	Min 24:11 18:20 27:57 13:02 26:56 28:21 28:30 15:14 17:29	FG M-A 1-5 4-8 4-8 2-5 12-13 5-13 0-0 1-3 33-63	3P M-A 0-1 2-2 2-5 4-4 0-1 3-4 2-5 0-0 0-1 13-23	8-A 2-3 0-0 1-3 0-0 0-0 3-6 1-2 4-6 1-2 12-2 12-2 12-2 12-2 12-2 12-2 12-	0F 4 1 1 1 0 0 2 1 1 1 0 0 1 1 1 1 2 1 1 1 1	1 1 5 3 0 0 3 1 1 3 3 3 2 1 1 22 3	OT 5 6 4 4 0 3 3 3 4 4 4 2 2 2 3 3 3 3 3 3 3 3 3 3 3	3 3 3 1 5 3 2 2 0 0 0 0 0 2 4 3 1 4 3 0 1 1 8 1 8 1 8	100 110 112 4 4 30 113 4 3 3 0 9 91 91 91 91 91 91 91 91 91 91 91 91 9	AS 1 1 3 2 5 4 1 1 0 2 19 Te	0 1 2 4 0 2 2 0 3 1 1 15 echr	ST 4 1 2 2 2 0 0 0 14 14 15 15 15 15 15 15 15 15 15 15 15 15 15	Ble 88 3 0 0 1 1 0 0 1 0 0 Four	0 0 0 0 0 0 0 0 0 0 0 0 0 0 0 0 0 0 0	+/- 29 24 33 18 39 30 46 25 31	3	# FG% 3PT% FT% 3PT% FT% 4rd FG% 3PT% FT% 3PT% FF% 3PT% 3PT% 3PT% FF% 3PT% FF% 3PT% FF% 3PT% FF% 3PT% FF%	11-17 8-11 2-2 9-22 3-5 1-4 5-11 1-4 5-9 8-13 1-3 4-7 33-63 13-23 12-22	64.7 72.7 100 40.9 60.0 25 45.5 25.0 55.6 61.5 33.3 57.1 52.4 56.5 54.5
NO. 3 14 1 10 12 32 5 21 34 Tear Tota	Name Kafea McKinney Kafea McKinney Tatyaran Wyatt Sabrina Haines Bityne Howard Amanda Paschal Bair Green Ogechi Anyagaligbo Emma King  test  WU  test lead  2 (1 <sup>18</sup> 9:1 Sooring Run (60 <sup>19</sup> 6:3 Changes	F G G G G G G 11) 122 3	Min 24:11 18:20 27:57 13:02 26:56 28:21 28:30 15:14 17:29	FG M-A 1-5 4-8 4-8 4-8 2-5 12-13 5-13 0-0 1-3 33-63	3P M-A 0-1 2-2 2-5 4-4 0-1 3-4 2-5 0-0 0-1 13-23	8-A 2-3 0-0 1-3 0-0 0-0 0-0 3-6 1-2 4-6 1-2 12-2 12-2 Channers	0F 4 1 1 1 0 0 2 1 1 1 0 0 1 1 1 1 2 1 1 1 1	1 1 5 3 0 0 3 1 1 3 3 3 2 1 1 22 3 1 1 22 3 1 1 1 22 3 1 1 1 22 3 1 1 1 2 2 3 1 1 1 1	OT 5 6 4 4 0 3 3 3 4 4 4 2 2 2 3 3 3 3 3 3 3 3 3 3 3	Peri	10 11 12 4 30 13 13 14 3 10 11 12 12 12 12 12 12 12 12 12 12 12 12	AS 1 1 3 2 5 1 4 1 0 2 19 Te	0 1 2 4 0 2 2 0 3 1 15 eschr	Soc 4th 6	888 3 0 0 0 1 1 0 0 0 1 1 0 0 0 Four TOT 36	0 0 0 0 0 0 0 0 0 0 0 0 0 0 0 0 0 0 0	+/- 29 24 33 18 39 30 46 25 31	3	# FG% 3PT% FT% 3PT% FT% 4rd FG% 3PT% FT% 3PT% FF% 3PT% 3PT% 3PT% FF% 3PT% FF% 3PT% FF% 3PT% FF% 3PT% FF%	11-17 8-11 2-2 9-22 3-5 1-4 5-11 1-4 5-9 8-13 1-3 4-7 33-63 13-23 12-22	64.7 72.7 100 40.9 60.0 25 45.5 25.0 55.6 61.5 33.3 57.1 52.4 56.5 54.5
NO. 3 14 1 10 12 32 5 21 34 Tear Tota	Name Kaféa McKinney Tatyaria Wyatt Sabrina Haines Riftyne Howard Annanda Paschal Jaida Roper Blair Green Blair Green Gogeth Anyangaligho Emma King  WU uest lead 2 (1 1 2 - 1 2 1 2 1 2 1 2 1 2 1 2 1 2 1 2	F G G G G G G T 1) 12	Min 24:11 18:20 27:57 13:02 26:56 28:21 28:30 15:14 17:29 UK	FG M-A 1-5 4-8 4-8 2-5 12-13 5-13 0-0 1-3 33-63	3P M-A 0-1 2-2 2-5 4-4 0-1 3-4 2-5 0-0 0-1 13-23	8-A 2-3 0-0 1-3 0-0 0-0 0-0 3-6 1-2 4-6 1-2 12-2 12-2 Channers	000 44 11 1 1 0 0 0 2 1 1 1 0 0 1 1 1 1 1 1 1	1 1 5 3 0 3 3 1 3 3 2 1 1 22 3 1 1 22 3 1 1 3 3 3 3	OT 5 6 4 4 0 3 3 3 4 4 4 2 2 2 3 3 3 3 8 8 8 0 8	Peri	10 11 12 4 30 13 14 3 0 0 9 9 1 1 1 1 1	AS 1 1 1 3 3 2 5 5 1 4 1 1 0 2 2 1 1 9 To	0 1 2 4 0 2 2 0 3 1 15 eschr	9 ST 4 1 2 2 2 2 0 0 0 0 114 hical	Blic 88 3 0 0 1 1 0 0 0 1 0 0 0 Four TOT	0 0 0 0 0 0 0 0 0 0 0 0 0 0 0 0 0 0 0	+/- 29 24 33 18 39 30 46 25 31	3	# FG% 3PT% FT% 3PT% FT% 4rd FG% 3PT% FT% 3PT% FF% 3PT% 3PT% 3PT% FF% 3PT% FF% 3PT% FF% 3PT% FF% 3PT% FF%	11-17 8-11 2-2 9-22 3-5 1-4 5-11 1-4 5-9 8-13 1-3 4-7 33-63 13-23 12-22	644 722 11 40 60 60 25 56 61 33 57 52 56 54
NO. 3 14 1 10 12 32 5 21 34 Fear Fota	Name Kafea McKinney Kafea McKinney Tatyaran Wyatt Sabrina Haines Bityne Howard Amanda Paschal Bair Green Ogechi Anyagaligbo Emma King  test  WU  test lead  2 (1 <sup>18</sup> 9:1 Sooring Run (60 <sup>19</sup> 6:3 Changes	F G G G G G G 11) 122 3	Min 24:11 18:20 27:57 13:02 26:56 28:21 28:30 15:14 17:29	FG M-A 1-5 4-8 4-8 2-5 12-13 5-13 0-0 1-3 33-63	3P M-A 0-1 2-2 2-5 4-4 0-1 3-4 2-5 0-0 0-1 13-23	8-A 2-3 0-0 1-3 0-0 0-0 0-0 3-6 1-2 4-6 1-2 12-2 12-2 Channers	000 44 11 1 1 0 0 0 2 1 1 1 0 0 1 1 1 1 1 1 1	1 1 5 3 0 3 3 1 3 3 2 1 1 22 3 1 1 22 3 1 1 3 3 3 3	OT 5 6 4 4 0 3 3 3 4 4 4 2 2 2 3 3 3 3 3 3 3 3 3 3 3	Peri	10 11 12 4 30 13 13 14 3 10 11 12 12 12 12 12 12 12 12 12 12 12 12	AS 1 1 3 2 5 1 4 1 0 2 19 Te	0 1 2 4 0 2 2 0 3 1 15 eschr	Soc 4th 6	888 3 0 0 0 1 1 0 0 0 1 1 0 0 0 Four TOT 36	0 0 0 0 0 0 0 0 0 0 0 0 0 0 0 0 0 0 0	+/- 29 24 33 18 39 30 46 25 31	3	# FG% 3PT% FT% 3PT% FT% 4rd FG% 3PT% FT% 3PT% FF% 3PT% 3PT% 3PT% FF% 3PT% FF% 3PT% FF% 3PT% FF% 3PT% FF%	11-17 8-11 2-2 9-22 3-5 1-4 5-11 1-4 5-9 8-13 1-3 4-7 33-63 13-23 12-22	644 722 10 40 60 45 55 55 61 33 57 52 56 54

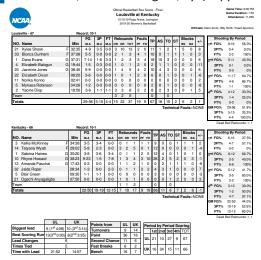
#### LIVESTATS

Notables: It was a game of runs in the first quarter. Kentucky started with a 9-0 run hitting three straight 3s to start the game (two by Howard and one by Haines) but Samford followed with a 12-2 run to a 12-11 lead. UK ended the quarter on a 11-2 run to take a 22-14 lead after the first stanza ... UK recorded a season-best 23 assists in the game and have recorded 20 or more assists in two of its last three games.

11

## KENTUCKY 66, LOUISVILLE 67 - FINAL

### Dec. 15, 2018 • Lexington, Ky. (Rupp Arena)



## <u>LIVESTATS</u>

Notables: UK scored 32 points in the first quarter which was UK's most in any quarter this season ... Jaida Roper scored a career high and game-best 30 points in the game ... She finished 12-of-13 from the field, which is the third best field-goal percentage by a player in a single game in program history ... Kentucky scored a season high 91 points in the game, while its 55-point margin was its largest of the season.

#### **LIVESTATS**

Notables: UK took its biggest lead of the game at 55-45 with 3:14 to go in the third quarter, but UofL responded by ending the quarter on a 13-0 run ... UofL's 13 straight points was the most consecutive opponent points UK has allowed this season ... The run continued in the fourth quarter to 17-2 giving UofL a 62-57 lead with 5:21 to go in the game ... Louisville had 67 points in the game, which is the most points UK has allowed an opponent this season.

## KENTUCKY 63, CALIFORNIA 61 - FINAL

Dec. 21, 2019 • Berkeley, Calif. (Haas Pavilion)

NCA	A.							9 Haas I 20 Wom	avic	on, Be	rkeley				Off	ficials	: Robe	rt Sco	field, Benn	Attend y Luna, RC	
Centucky	r - 63		Re	cord: 11					_	_	_	_	_	_			_	_			
				FG	3P	FT		unds		uls	ΤP	AS	то	ST	Blo		4/-			ng By Po	
NO. Na			Min	M-A	M-A	M-A	OR DI		PF						BS	BA		131	FG%	4-17	23.55
	Ke McKinney			1-4	0-2	0-0	0 5	- 5	1	3	2	1	4	1	0	0	-8	ı	3PT%	2-8	25.0
	ityana Wyatt	F	27:08	2-5	0-0	0-4	3 5	8	5	3	4	0	1	3	0	0	-4	_	FT%	2-2	100
	brina Haines	G		0-4	0-3	3-4	1 4	- 5	4	2	3	0	1	0	0	0	5	2 <sup>th</sup>	FG%	5-15	33.3
	nyne Howard	G		10-24	4-10	5-5	3 2	5	3	4	29	3	1	0	1	1	6		3PT%	0-4	0.0
	ida Roper	G	17:54	2-3	0-0	1-2	1 0	1 2	5	1	6	3	0	1	0	0	-3		FT%	0-2	01
	gechi Anyagal	ligbo					1 1		0	1			0	2		0	6	3,0	FG%	6-16	37.5
	air Green		11:31	2-5	1-2	0-0	1 0	- 1	3	0	5	0	0	0	1	1	7	1	3PT%	2.5	40.0
	nasity Pattersonanda Pascha		24:04	3-11	1-5	2-2	1 3	4	2	7	9	0	3	2	0	1	5	L	FT%	6-10	60
	nanda Paschi	aı	19:46	1-3	0-0	0-0	0 1	1	1	0		2		2	0	1	-4	4th	FG%	7-14	50.0
Team							2 2	4			0	_	0				_		3PT%	2-5	40.09
Totals				22-62	6-22	13-19	13 2	36	24	21	63	10	11	13	2	4	2		FT%	5-5	1009
												Te	echn	ical	Foul:	s::N	ONE		IFG%	22-62	35.5
																			3PT%	6-22	
alifornia	a - 61		Re	cord: 7-		ET	Raho	unde	Fo	ule					Rlov	nke l			3PT% FT% Dead	13-19 Ball Rebo	68.4° unds: 4
	-		Re	FG M-A	3 M-A	FT M-A	Rebo on or		Fo	uls FD	TP	AS	то	ST	Bloc	cks BA	+/-	121	3PT% FT% Dead	13-19	68.4° unds: 4
NO. Na	-	F		FG	3P						TP 5	AS 3	<b>TO</b>	ST 3			*/- -3		3PT% FT% Dead	13-19 Ball Rebo	68.4° unds: 4 riod 17.6°
NO. Na 4 Ala	ame	F	Min	FG M-A	3P M-A	M-A	OR DE	тот	PF	FD					BS	BA			3PT% FT% Dead Shooti FG%	13-19 Ball Rebo ng By Pe 3-17	68.4° unds: 4 riod 17.6° 0.0°
NO. Na 4 Ala 30 CJ 1 Lei	ame aysia Styles I West ilani McIntosh	n G	Min 32:39	FG M-A 1-7 3-5 3-4	3P M-A 0-1 0-0 1-1	M-A 3-4 0-1 2-3	2 4 2 5 1 1	6 7 2	3 2 4	3 1 5	5 6 9	3 0 3	5 1 4	3 0	1 0 1	8A 1 0	-3 5 2	188	3PT% FT% Dead Shooti FG% 3PT%	13-19 Ball Rebo ng By Po 3-17 0-7	68.4° unds: 4 riod 17.6° 0.0° 100°
NO. Na 4 Ala 30 CJ 1 Lei	ame aysia Styles I West	n G ska G	Min 32:39 17:10 26:13 23:18	FG M-A 1-7 3-5 3-4 3-8	3P M-A 0-1 0-0 1-1 0-4	M-A 3-4 0-1 2-3 1-3	2 4 2 5 1 1 0 4	6 7 2 4	PF 3 2 4 4	FD 3	5 6 9 7	3 0 3 0	5 1 4	3 0 1	1 0 1 0	BA 1 0	-3 5 2 -12	188	3PT% FT% Dead Shooti FG% 3PT% FT%	13-19 Ball Rebo ng By Pe 3-17 0-7 4-4	68.45 unds: 4 riod 17.65 0.05 1005 35.75
NO. Na 4 Ala 30 CJ 1 Lei 11 Sar 33 Jac	ame aysia Styles I West ilani McIntosh ra Anastasies elyn Brown	n G	Min 32:39 17:10 26:13 23:18 39:39	FG M-A 1-7 3-5 3-4 3-8 6-14	3P M-A 0-1 0-0 1-1 0-4 0-4	M-A 3-4 0-1 2-3 1-3 6-6	2 4 2 5 1 1 0 4 1 6	6 7 2 4 7	3 2 4 4	3 1 5 3 4	5 6 9 7	3 0 3 0 2	5 1 4 1 3	3 0 1 0 2	1 0 1 0 0	0 0 0 1	-3 5 2 -12 -2	188	Shooti FG% 3PT% FT% FF%	13-19 Ball Rebo ng By Pe 3-17 0-7 4-4 5-14	68.4° unds: 4 riod 17.6° 0.0° 100° 35.7° 0.0°
NO. Na 4 Ala 30 CJ 1 Lei 11 Sa 33 Jac 2 Ca	ame aysia Styles I West ilani McIntosh ra Anastasies elyn Brown allyn Crocker	n G ska G	Min 32:39 17:10 26:13 23:18 39:39 13:37	FG M-A 1-7 3-5 3-4 3-8 6-14 1-4	3P M-A 0-1 0-0 1-1 0-4 0-4 1-3	M-A 3-4 0-1 2-3 1-3 6-6 1-2	2 4 2 5 1 1 0 4 1 6 1 1	6 7 2 4 7	3 2 4 4 1	3 1 5 3 4 3	5 6 9 7 18 4	3 0 3 0 2	5 1 4 1 3 2	3 0 1 0 2	85 1 0 1 0 0 0	BA 1 0 0 0 1 0 0 1	-3 5 2 -12 -2 -7	1 <sup>31</sup>	3PT% FT% Dead Shooti FG% 3PT% FT% d FG% 3PT%	13-19 Ball Rebo ng By Pe 3-17 0-7 4-4 5-14 0-3	68.4° unds: 4 riod 17.6° 0.0° 100° 35.7° 0.0° 50°
NO. Na 4 Ala 30 CJ 1 Lei 11 Sa 33 Jac 2 Ca 24 Eve	ame aysia Styles I West ilani McIntosh ara Anastasies elyn Brown allyn Crocker relien Lutje Sc	n G ska G	Min 32:39 17:10 26:13 23:18 39:39 13:37 15:08	FG M-A 1-7 3-5 3-4 3-8 6-14 1-4 1-3	3P M-A 0-1 0-0 1-1 0-4 0-4 1-3 0-0	M-A 3-4 0-1 2-3 1-3 6-6 1-2 0-2	2 4 2 5 1 1 0 4 1 6 1 1 3 4	6 7 2 4 7 2 7	3 2 4 4 1 1 2	3 1 5 3 4 3	5 6 9 7 18 4	3 0 3 0 2 1	5 1 4 1 3 2 3	3 0 1 0 2 0	85 1 0 1 0 0 0 0	BA 1 0 0 0 1 0 0 0 0 0 0 0 0 0 0 0 0 0 0	-3 5 2 -12 -2 -7 -3	1 <sup>31</sup>	3PT% FT% Dead Shooti FG% 3PT% FT% 4 FG% 3PT% FT%	13-19 Ball Rebo ng By Pr 3-17 0-7 4-4 5-14 0-3 2-4	68.4° unds: 4 riod 17.6° 0.0° 100° 35.7° 0.0° 50°
NO. Na 4 Ala 30 CJ 1 Lei 11 Sa 33 Jac 2 Ca 24 Evi 10 Jac	ame aysia Styles I West illani McIntosh ara Anastasies elyn Brown allyn Crocker relien Lutje Sc zlen Green	n G ska G	Min 32:39 17:10 26:13 23:18 39:39 13:37 15:08 22:28	FG M-A 1-7 3-5 3-4 3-8 6-14 1-4 1-3 2-6	3P M-A 0-1 0-0 1-1 0-4 0-4 1-3 0-0 2-5	M-A 3-4 0-1 2-3 1-3 6-6 1-2 0-2 2-4	2 4 2 5 1 1 0 4 1 6 1 1 3 4 0 2	6 7 2 4 7 2 7 2	3 2 4 4 1 1 2 3	FD 3 1 5 3 4 3 1 3	5 6 9 7 18 4 2 8	3 0 3 0 2 1 0 2	5 1 4 1 3 2 3	3 0 1 0 2 0 0	8S 1 0 1 0 0 0 0 1 1	BA 1 0 0 0 1 0 0 0 0 0	-3 5 2 -12 -2 -7 -3 15	1 <sup>31</sup>	3PT% FT% Dead Shooti FG% 3PT% FT% 4 FG% 3PT% FT% FF%	13-19 Ball Rebo 3-17 0-7 4-4 5-14 0-3 2-4 4-8	68.4° unds: 4 17.6° 0.0° 100° 35.7° 0.0° 50.0° 50.0°
NO. Na 4 Ala 30 CJ 1 Lei 11 Sa 33 Jac 2 Ca 24 Ev 10 Jau 5 Ch	ame aysia Styles I West ilani McIntosh ara Anastasies elyn Brown allyn Crocker relien Lutje Sc	n G ska G	Min 32:39 17:10 26:13 23:18 39:39 13:37 15:08	FG M-A 1-7 3-5 3-4 3-8 6-14 1-4 1-3	3P M-A 0-1 0-0 1-1 0-4 0-4 1-3 0-0	M-A 3-4 0-1 2-3 1-3 6-6 1-2 0-2	2 4 2 5 1 1 0 4 1 6 1 1 3 4 0 2 1 0	6 7 2 4 7 2 7 2 7	3 2 4 4 1 1 2	3 1 5 3 4 3	5 6 9 7 18 4 2 8 2	3 0 3 0 2 1	5 1 4 1 3 2 3 1	3 0 1 0 2 0	85 1 0 1 0 0 0 0	BA 1 0 0 0 1 0 0 0 0 0 0 0 0 0 0 0 0 0 0	-3 5 2 -12 -2 -7 -3	1 <sup>11</sup>	3PT% FT% Dead Shooti FG% 3PT% FG% 3PT% FF% FG% 3PT%	13-19 Ball Rebo 3-17 0-7 4-4 5-14 0-3 2-4 4-8 1-2	68.49 unds: 4 17.69 0.09 1009 35.79 0.09 50.09 50.09 54.59
NO. Na 4 Ala 30 CJ 1 Lei 11 Sa 33 Jaa 2 Ca 24 Ev 10 Jaa 5 Ch Team	ame aysia Styles I West illani McIntosh ara Anastasies elyn Brown allyn Crocker relien Lutje Sc zlen Green	n G ska G	Min 32:39 17:10 26:13 23:18 39:39 13:37 15:08 22:28	FG M-A 1-7 3-5 3-4 3-8 6-14 1-4 1-3 2-6 1-1	3P M-A 0-1 0-0 1-1 0-4 0-4 1-3 0-0 2-5 0-0	M-A 3-4 0-1 2-3 1-3 6-6 1-2 0-2 2-4 0-0	2 4 2 5 1 1 0 4 1 6 1 1 3 4 0 2 1 0 2 2	6 7 2 4 7 2 7 2 7 2 1	9F 3 2 4 4 1 1 2 3	3 1 5 3 4 3 1 3	5 6 9 7 18 4 2 8 2	3 0 3 0 2 1 0 2 0	5 1 4 1 3 2 3 1 1	3 0 1 0 2 0 0 0	85 1 0 1 0 0 0 0 1 1 1	8A 1 0 0 0 1 0 0 0 0	-3 5 2 -12 -2 -7 -3 15 -5	1 <sup>11</sup>	3PT% FT% Dead Shooti FG% 3PT% FT% 4 FG% 3PT% FT% FG% 3PT% FT% FG% 3PT% FG% 3PT%	13-19 Ball Rebo ng By Pr 3-17 0-7 4-4 5-14 0-3 2-4 4-8 1-2 6-11 9-13 3-6	68.4° unds: 4 riod 17.6° 0.0° 100° 35.7° 0.0° 50.0° 50.0° 54.5° 69.2° 50.0°
NO. Na 4 Ala 30 CJ 1 Lei 11 Sa 33 Jac 2 Ca 24 Ev 10 Jau 5 Ch	ame aysia Styles I West illani McIntosh ara Anastasies elyn Brown allyn Crocker relien Lutje Sc zlen Green	n G ska G	Min 32:39 17:10 26:13 23:18 39:39 13:37 15:08 22:28	FG M-A 1-7 3-5 3-4 3-8 6-14 1-4 1-3 2-6	3P M-A 0-1 0-0 1-1 0-4 0-4 1-3 0-0 2-5 0-0	M-A 3-4 0-1 2-3 1-3 6-6 1-2 0-2 2-4 0-0	2 4 2 5 1 1 0 4 1 6 1 1 3 4 0 2 1 0	6 7 2 4 7 2 7 2 7 2 1	9F 3 2 4 4 1 1 2 3	FD 3 1 5 3 4 3 1 3	5 6 9 7 18 4 2 8 2	3 0 3 0 2 1 0 2 0	5 1 4 1 3 2 3 1 1 1 1	3 0 1 0 2 0 0 0	85 1 0 1 0 0 0 0 1 1 1 0	BA 1 0 0 0 1 0 0 0 0 0 0 0 0	-3 5 2 -12 -2 -7 -3 15 -5	1 <sup>21</sup>	3PT% FT% Dead Shooti FG% 3PT% FT% FG% 3PT% FT% FG% 3PT% FG% 3PT% FT%	13-19 Ball Rebo ng By Pr 3-17 0-7 4-4 5-14 0-3 2-4 4-8 1-2 6-11 9-13 3-6 3-6	68.4° unds: 4 riod 17.6° 0.0° 100° 50.0° 50.0° 54.5° 69.2° 50.0° 5
NO. Na 4 Ala 30 CJ 1 Lei 11 Sa 33 Jaa 2 Ca 24 Ev 10 Jaa 5 Ch Team	ame aysia Styles I West illani McIntosh ara Anastasies elyn Brown allyn Crocker relien Lutje Sc zlen Green	n G ska G	Min 32:39 17:10 26:13 23:18 39:39 13:37 15:08 22:28	FG M-A 1-7 3-5 3-4 3-8 6-14 1-4 1-3 2-6 1-1	3P M-A 0-1 0-0 1-1 0-4 0-4 1-3 0-0 2-5 0-0	M-A 3-4 0-1 2-3 1-3 6-6 1-2 0-2 2-4 0-0	2 4 2 5 1 1 0 4 1 6 1 1 3 4 0 2 1 0 2 2	6 7 2 4 7 2 7 2 7 2 1	9F 3 2 4 4 1 1 2 3	3 1 5 3 4 3 1 3	5 6 9 7 18 4 2 8 2	3 0 3 0 2 1 0 2 0	5 1 4 1 3 2 3 1 1 1 1	3 0 1 0 2 0 0 0	85 1 0 1 0 0 0 0 1 1 1	BA 1 0 0 0 1 0 0 0 0 0 0 0 0	-3 5 2 -12 -2 -7 -3 15 -5	1 <sup>21</sup>	3PT% FT% Dead Shoots FG% 3PT% FG% 3PT% FG% 3PT% FG% 3PT% FG% 3PT% FG% 3PT%	13-19 Ball Rebo ng By Pe 3-17 0-7 4-4 5-14 0-3 2-4 4-8 1-2 6-11 9-13 3-6 3-6 21-52	68.4° unds: 4 riod 17.6° 0.0° 100° 50.0° 50.0° 54.5° 69.2° 50.0
NO. Na 4 Ala 30 CJ 1 Lei 11 Sa 33 Jaa 2 Ca 24 Ev 10 Jaa 5 Ch Team	ame aysia Styles I West illani McIntosh ara Anastasies elyn Brown allyn Crocker relien Lutje Sc zlen Green	n G ska G	Min 32:39 17:10 26:13 23:18 39:39 13:37 15:08 22:28	FG M-A 1-7 3-5 3-4 3-8 6-14 1-4 1-3 2-6 1-1	3P M-A 0-1 0-0 1-1 0-4 0-4 1-3 0-0 2-5 0-0	M-A 3-4 0-1 2-3 1-3 6-6 1-2 0-2 2-4 0-0	2 4 2 5 1 1 0 4 1 6 1 1 3 4 0 2 1 0 2 2	6 7 2 4 7 2 7 2 7 2 1	9F 3 2 4 4 1 1 2 3	3 1 5 3 4 3 1 3	5 6 9 7 18 4 2 8 2	3 0 3 0 2 1 0 2 0	5 1 4 1 3 2 3 1 1 1 1	3 0 1 0 2 0 0 0	85 1 0 1 0 0 0 0 1 1 1 0	BA 1 0 0 0 1 0 0 0 0 0 0 0 0	-3 5 2 -12 -2 -7 -3 15 -5	1 <sup>21</sup>	3PT% FT% Dead Shooti FG% 3PT% FT% FG% 3PT% FG% 3PT% FG% 3PT% FG% 3PT% FG% 3PT%	13-19 Ball Rebo ng By Pe 3-17 0-7 4-4 5-14 0-3 2-4 4-8 1-2 6-11 9-13 3-6 3-6 21-52 4-18	68.41 unds: 4 17.61 0.01 1001 35.71 0.01 50.01 50.01 50.01 50.01 50.01 50.01 50.01 50.01 50.01 50.01 50.01 50.01 50.01
NO. Na 4 Ala 30 CJ 1 Lei 11 Sa 33 Jaa 2 Ca 24 Ev 10 Jaa 5 Ch Team	ame aysia Styles I West illani McIntosh ara Anastasies elyn Brown allyn Crocker relien Lutje Sc zlen Green	n G ska G	Min 32:39 17:10 26:13 23:18 39:39 13:37 15:08 22:28	FG M-A 1-7 3-5 3-4 3-8 6-14 1-4 1-3 2-6 1-1	3P M-A 0-1 0-0 1-1 0-4 0-4 1-3 0-0 2-5 0-0	M-A 3-4 0-1 2-3 1-3 6-6 1-2 0-2 2-4 0-0	2 4 2 5 1 1 0 4 1 6 1 1 3 4 0 2 1 0 2 2	6 7 2 4 7 2 7 2 7 2 1	9F 3 2 4 4 1 1 2 3	3 1 5 3 4 3 1 3	5 6 9 7 18 4 2 8 2	3 0 3 0 2 1 0 2 0	5 1 4 1 3 2 3 1 1 1 1	3 0 1 0 2 0 0 0	85 1 0 1 0 0 0 0 1 1 1 0	BA 1 0 0 0 1 0 0 0 0 0 0 0 0	-3 5 2 -12 -2 -7 -3 15 -5	1 <sup>21</sup>	3PT% FT% Dead Shooti FG% 3PT% FT% FG% 3PT% FF% FF% 3PT% FT% FT% FT% 3PT% FT% FT% FT% 3PT% FT%	13.19 Ball Rebo ng By Pi 3.17 0.7 4.4 5.14 0.3 2.4 4.8 1.2 6.11 9.13 3.6 3.6 21.52 4.18 15.25	50.09 50.09 50.09 50.09 50.09 54.59 50.09 50.09 50.09 50.09 50.09 50.09 50.09 50.09 50.09 50.09 50.09
NO. Na 4 Ala 30 CJ 1 Lei 11 Sa 33 Jaa 2 Ca 24 Ev 10 Jaa 5 Ch Team	ame aysia Styles I West illani McIntosh ara Anastasies elyn Brown allyn Crocker relien Lutje Sc zlen Green	n G ska G chipholt	Min 32:39 17:10 26:13 23:18 39:39 13:37 15:08 22:28 09:48	FG M-A 1-7 3-5 3-4 3-8 6-14 1-4 1-3 2-6 1-1	3P M-A 0-1 0-0 1-1 0-4 0-4 1-3 0-0 2-5 0-0	M-A 3-4 0-1 2-3 1-3 6-6 1-2 0-2 2-4 0-0	2 4 2 5 1 1 0 4 1 6 1 1 3 4 0 2 1 0 2 2	6 7 2 4 7 2 7 2 7 2 1	9F 3 2 4 4 1 1 2 3	3 1 5 3 4 3 1 3	5 6 9 7 18 4 2 8 2	3 0 3 0 2 1 0 2 0	5 1 4 1 3 2 3 1 1 1 1	3 0 1 0 2 0 0 0	85 1 0 1 0 0 0 0 1 1 1 0	BA 1 0 0 0 1 0 0 0 0 0 0 0 0	-3 5 2 -12 -2 -7 -3 15 -5	1 <sup>21</sup>	3PT% FT% Dead Shooti FG% 3PT% FT% FG% 3PT% FF% FF% 3PT% FT% FT% FT% 3PT% FT% FT% FT% 3PT% FT%	13-19 Ball Rebo ng By Pe 3-17 0-7 4-4 5-14 0-3 2-4 4-8 1-2 6-11 9-13 3-6 3-6 21-52 4-18	68.41 unds: 4 riod 17.61 0.01 1007 35.71 0.05 50.01 50.01 50.01 50.01 50.01 60.01
NO. Na 4 Ala 30 CJ 1 Lei 11 Sa 33 Jae 2 Ca 24 Evi 10 Jau 5 Ch Team Totals	ame aysia Styles aysia Styles I West illani McIntosh ra Anastasie eliyn Brown ailyn Crocker elien Lutje Sc allen Green	n G ska G Shipholt	Min 32:39 17:10 26:13 23:18 39:39 13:37 15:08 22:28 09:48	FG M-A 1-7 3-5 3-4 3-8 6-14 1-3 2-6 1-1	3P M-A 0-1 0-0 1-1 0-4 1-3 0-0 2-5 0-0 4-18	M-A 3-4 0-1 2-3 1-3 6-6 1-2 0-2 2-4 0-0 15-25	0R DB	7 2 4 7 2 7 2 1 4 42 Cal	3 2 4 4 1 1 2 3 1 1 21	70 3 1 5 3 4 3 1 3 1 24	5 6 9 7 18 4 2 8 2 0 61	3 0 3 0 2 1 0 2 0	5 1 4 1 3 2 3 1 1 1 1	3 0 1 0 2 0 0 0 0 0	85 1 0 1 0 0 0 0 1 1 0 4	BA 1 0 0 0 1 0 0 0 0 0 0 0 0	-3 5 2 -12 -2 -7 -3 15 -5	1 <sup>21</sup>	3PT% FT% Dead Shooti FG% 3PT% FT% FG% 3PT% FF% FF% 3PT% FT% FT% FT% 3PT% FT% FT% FT% 3PT% FT%	13.19 Ball Rebo ng By Pi 3.17 0.7 4.4 5.14 0.3 2.4 4.8 1.2 6.11 9.13 3.6 3.6 21.52 4.18 15.25	68.41 unds: 4 riod 17.61 0.01 1007 35.71 0.05 50.01 50.01 50.01 50.01 50.01 60.01
NO. Na 4 Ala 30 CJ 1 Lei 11 Sa 33 Jae 2 Ca 24 Evi 10 Jaa 5 Ch Team Totals	ame aysin Styles y West tilani McIntoshrar A nastasise eliyn Brown nilyn Crocker elein Lutje Sc zien Green	n G n G siska G G chipholt	Min 32:39 17:10 26:13 23:18 39:39 13:37 15:08 22:28 09:48	FG MA 1-7 3-5 3-4 3-8 6-14 1-4 1-3 2-6 1-1	3P M-A 0-1 0-0 1-1 0-4 0-4 1-3 0-0 2-5 0-0 4-18	M-A 3-4 0-1 2-3 1-3 6-6 1-2 0-2 2-4 0-0 15-25	0R DIFF	1 TOT 6 7 2 4 7 7 2 7 2 1 4 4 4 4 2	3 2 4 4 1 1 2 3 1 1 21	70 3 1 5 3 4 3 1 3 1 24	5 6 9 7 18 4 2 8 2 0 61	3 0 3 0 2 1 0 2 0	5 1 4 1 3 2 3 1 1 1 1 22 echn	3 0 1 0 2 0 0 0 0 0	85 1 0 1 0 0 0 0 1 1 0 4	BA 1 0 0 0 1 0 0 0 0 0 0 0 0	-3 5 2 -12 -2 -7 -3 15 -5	1 <sup>21</sup>	3PT% FT% Dead Shooti FG% 3PT% FT% FG% 3PT% FF% FF% 3PT% FT% FT% FT% 3PT% FT% FT% FT% 3PT% FT%	13.19 Ball Rebo ng By Pi 3.17 0.7 4.4 5.14 0.3 2.4 4.8 1.2 6.11 9.13 3.6 3.6 21.52 4.18 15.25	68.41 unda: 4 riod 17.61 0.01 1000 35.71 0.01 50.01 50.01 50.01 50.01 50.01 60
NO. Na	ame aysia Styles West ilani McIntoshir ar Anastasise elyn Brown allyn Crocker elien Lutje So, zien Green een Yue	n G n G siska G G chipholt	Min 32:39 17:10 26:13 23:18 39:39 13:37 15:08 22:28 09:48	FG M-A 1-7 3-5 3-4 3-8 6-14 1-4 1-3 2-6 1-1 21-52	3P M-A 0-1 0-0 1-1 0-4 1-3 0-0 2-5 0-0 4-18	M-A 3-4 0-1 2-3 1-3 6-6 1-2 0-2 2-4 0-0 15-25	08 bill 2 4 4 2 5 5 1 1 1 1 0 4 4 1 6 6 1 1 1 3 4 4 0 2 2 1 1 3 25 1 1 3 25 1 1 3 25 1 2 4 1 2 4 1 2 2 3 2 4 1 2 4	1 TOT 6 7 2 4 4 7 7 2 7 1 4 4 4 4 2	3 2 4 4 1 1 2 3 1 21	70 3 1 5 3 4 3 1 3 1 24	5 6 9 7 18 4 2 8 2 0 61	3 0 3 0 2 1 0 2 0	5 1 4 1 3 2 3 1 1 1 2 2 2 2 3 7 1 1 2 2 2 2 2 2 2 2 2 2 2 2 2 2 2 2 2	3 0 1 0 2 0 0 0 0 0 0 0	85 1 0 1 0 0 0 0 1 1 0 0 4 Foul:	BA 1 0 0 0 1 0 0 0 0 0 0 0 0	-3 5 2 -12 -2 -7 -3 15 -5	1 <sup>21</sup>	3PT% FT% Dead Shooti FG% 3PT% FT% FG% 3PT% FF% FF% 3PT% FT% FT% FT% 3PT% FT% FT% FT% 3PT% FT%	13.19 Ball Rebo ng By Pi 3.17 0.7 4.4 5.14 0.3 2.4 4.8 1.2 6.11 9.13 3.6 3.6 21.52 4.18 15.25	68.41 unds: 4 riod 17.61 0.01 1007 35.71 0.05 50.01 50.01 50.01 50.01 50.01 60.01
NO. Na 4 Ala 30 CJ 1 Lei 11 Sa 33 Jaa 2 Ca 24 Ev 10 Jaa 5 Ch Team Totals  Biggest Best So Lead Ch	ame aysia Styles I West ilani McIntosh iani	Ch G G G G G G G G G G G G G G G G G G G	Min 32:39 17:10 26:13 23:18 39:39 13:37 15:08 22:28 09:48	FG M-A 1-7 3-5 3-4 3-8 6-14 1-3 2-6 1-1 21-52 PF 1 F 1 F 1 F 1 F 1 F 1 F 1 F 1 F 1 F	3P M-A 0-1 0-0 1-1 0-4 1-3 0-0 2-5 0-0 4-18	M-A 3-4 0-1 2-3 1-3 6-6 1-2 0-2 2-4 0-0 15-25	2 4 2 5 1 1 0 4 1 6 1 1 0 2 2 2 1 1 3 25 1 1 3 25 1 1 1 2 2 1 1 2 2 2 2 1 3 2 5 1 1 2 2 2 2 1 3 2 5 1 2 5 1 1 2 5 1 1 2 5 1 1 1 2 5 1 1 1 2 5 1 1 1 2 5 1 1 1 2 5 1 1 1 2 5 1 1 1 2 5 1 1 1 1	1 TOT 6 7 2 4 4 7 7 2 7 1 4 4 4 4 2 1 2 6 4 4	3 2 4 4 1 1 2 3 1 21	70 3 1 5 3 4 3 1 3 1 24	5 6 9 7 18 4 2 8 2 0 61	3 0 3 0 2 1 0 2 0	5 1 4 1 3 2 3 1 1 1 2 2 2 2 3 7 1 1 2 2 2 2 2 2 2 2 2 2 2 2 2 2 2 2 2	3 0 1 0 2 0 0 0 0 0	85 1 0 1 0 0 0 0 1 1 0 0 4 Foul:	BA 1 0 0 0 1 0 0 0 0 0 0 0 0	-3 5 2 -12 -2 -7 -3 15 -5	1 <sup>21</sup>	3PT% FT% Dead Shooti FG% 3PT% FT% FG% 3PT% FF% FF% 3PT% FT% FT% FT% 3PT% FT% FT% FT% 3PT% FT%	13.19 Ball Rebo ng By Pi 3.17 0.7 4.4 5.14 0.3 2.4 4.8 1.2 6.11 9.13 3.6 3.6 21.52 4.18 15.25	68.41 unds: 4 riod 17.61 0.01 1007 35.71 0.05 50.01 50.01 50.01 50.01 50.01 60.01
NO. Na	ame aysia Styles a	n G n G siska G G chipholt	Min 32:39 17:10 26:13 23:18 39:39 13:37 15:08 22:28 09:48	FG MAA 1-7 3-5 3-4 3-8 6-14 1-4 1-3 2-6 1-1 21-52  07) P T H S Fi	3P M-A 0-1 0-0 1-1 0-4 1-3 0-0 2-5 0-0 4-18	M-A 3-4 0-1 2-3 1-3 6-6 1-2 0-2 2-4 0-0 15-25	08 bill 2 4 4 2 5 5 1 1 1 1 0 4 4 1 6 6 1 1 1 3 4 4 0 2 2 1 1 3 25 1 1 3 25 1 1 3 25 1 2 4 1 2 4 1 2 2 3 2 4 1 2 4	1 TOT 6 7 2 4 4 7 7 2 7 1 4 4 4 4 2	3 2 4 4 1 1 2 3 1 21	3 1 5 3 4 3 1 1 3 1 1 24 UK	5 6 9 7 18 4 2 8 2 0 61	3 0 3 0 2 1 0 2 0	5 1 4 1 3 2 3 1 1 1 1 2 2 ecchn	3 0 1 0 2 0 0 0 0 0 0 0	85 1 0 1 0 0 0 0 1 1 0 0 4 Foul:	BA 1 0 0 0 1 0 0 0 0 0 0 0 0	-3 5 2 -12 -2 -7 -3 15 -5	1 <sup>21</sup>	3PT% FT% Dead Shooti FG% 3PT% FT% FG% 3PT% FF% FF% 3PT% FT% FT% FT% 3PT% FT% FT% FT% 3PT% FT%	13.19 Ball Rebo ng By Pi 3.17 0.7 4.4 5.14 0.3 2.4 4.8 1.2 6.11 9.13 3.6 3.6 21.52 4.18 15.25	68.41 unds: 4 riod 17.61 0.01 1007 35.71 0.05 50.01 50.01 50.01 50.01 50.01 60.01

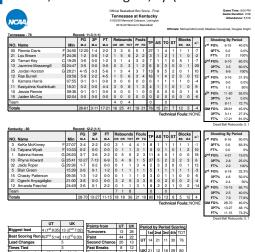
## EV MANAGE SAMOOT

Notables: Kentucky was up 55-44 with 4:57 left in the game but Cal answered with a 17-6 run to tie the game 61-61 with 9.0 seconds remaining ... Howard hit a jumper with just over :03 remaining to win the game ... UK hit six 3s in the game, ending a streak of four straight games with 10 or more 3s made ... Kentucky went 5-of-5 from the free throw line in the fourth quarter to help seal the win.

14

## KENTUCKY 80, TENNESSEE 76 - FINAL

## Jan. 5, 2020 • Lexington, Ky. (Memorial Coliseum)



#### <u>LIVESTATS</u>

Notables: Howard's 37 points is the most a UK player has ever scored against Tennessee .. Kentucky started the third quarter on a 11-0 run to take back control of the game and after backto-back Rhyne Howard 3s, UK had a 50-37 lead with 3:13 to go in the third quarter ... Kentucky is 5-0 this season when it scores 80 or more points ... Howard is the fifth player in program history to score 37 or more points in a game.

13

## KENTUCKY 72, SOUTH CAROLINA 99 - FINAL

Jan. 2, 2020 • Columbia, S.C. (Colonial Life Arena)

Official Basketball Box Score -- Game Totals -- Final Statistics Kentucky vs South Carolina

	ntucky 72		Total	3-Ptr		Poh	oun	de							
	Player			FG-FGA	LET ETA				PF	TP		то	Blk	CHI	Min
03	McKinney, KeKe	f	3-5	1-2	0-0	5	1	6	4	7	1	2	0	0	36
	Wyatt, Tatyana		0-4		0-0	2	0	2	5	ó	1	1	0	0	15
14		f		0-1											17
01	Haines, Sabrina	9	0-3	0-1	0-0	1	0	1	2	0	0	0	0	0	
10	Howard, Rhyne	9	8-17	4-8	8-11	3	3			28	2	6	1		37
32	Roper, Jaida	9	2-4	0-0	3-4	0	1	1	3	7	0	3	0	1	25
05	Green, Blair		1-7	0-3	0-0	0	1	1	1	2	1	0	0	1	15
12	Paschal, Amanda		4-6	1-1	4-4	0	0	0	4	13	1	1	0	3	30
15	Patterson, Chasity		5-12	1-5	4-4	0	1	1	1	15	2	1	0	3	25
	Team					0	2	2							
	Totals		23-58	7-21	19-23	11	9	20	24	72	8	14	1	9	200
	:-FG %: 4-16 25.0% 2nd: 3FG %: 2-7 28.6% FT %: 2-2 100.0%	7-17 2-4 0-1	41.2% 50.0% 0.0%	3rd: 5-10 2-5 12-1	40.0%	4th:	7-15 1-5 5-7	20	.7% 1.0% .4%	Game	7-:	21	39.7% 33.3% 82.6%	B	Deadba eboun 4
			Total	3-Ptr		Reh	oun	de							
	Player			FG-FGA	LET ETA				PF	TP	Α	то	Blk	StI	Min
04	BOSTON, Alivah	f	5-7	0-0	4-4	4	2	6	1	14	2	1	1	0	23
	HERBERT HARRIGAN.		3-5	0-0	2-2	0	3	3	3	8	0	2	0	0	22
01	COOKE, Zia	f	6-12	1-1	2-2	1	2	3	2	15	4	0	0	2	29
	BEAL, Brea	9	7-11	0-0	1-4	3	2	5	3	15	1	2	1	3	23
12	HARRIS, Tvasha	9	4-8	0-0	2-2	1	4	5	2	10	3	4	0	0	26
52		9					0								
00	THOMPSON, Olivia		0-0	0-0	0-0	0		0	0	0	0	1	0	0	1
03	HENDERSON, Destann	1	1-4	0-2	2-4		1						0		23
05	SAXTON, Victaria		2-2	0-0	7-8	0	4	4	2	11	0	0		1	19
15	AMIHERE, Laeticia		6-8	0-1	2-3	2	2	4	2	14	1	0	1	0	17
24	GRISSETT, LeLe		2-2	0-0	4-4	1	2	3	3	8	0	0	0	0	15
	WESOLEK, Elysa		0-0	0-0	0-0	0	0		1	0	0	0	0	0	2
32						5	1	6			_		3	_	
32	Team													9	200
32	Totals		36-59	1-6	26-33	17	23	40	20	99	19	13	3		
	Totals	10-17 0-2 5-6	36-59 58.8% 0.0% 83.3%	1-6 3rd: 8-14 0-2 14-1;	57.1% 0.0%		8-13 0-0 4-6	61	.5% 1.0% 1.7%	Game	: 36-	59	61.0% 16.7% 78.8%	E	
Offi Ted	Totals FG %: 10-15 66.7% 2nd: 3FG %: 1-2 50.0%	0-2 5-6 uffrei	58.8% 0.0% 83.3%	3rd: 8-14 0-2 14-1:	57.1% 0.0% 7 82.4%	4th:	8-13 0-0 4-6	61	.5%		: 36-	59	61.0% 16.7%	E	Deadboun 4,1
Offi Tec Atte	Totals - FG %: 10-15 66.7% 2nd: 3FG %: 1-2 50.0% FT %: 3-4 75.0% cials: Tina Napier, Angelica Shnical fouls: Kentucky-Pasch	0-2 5-6 uffrei al, An	58.8% 0.0% 83.3%	3rd: 8-14 0-2 14-1: ethtel uth Caroli	57.1% 0.0% 7 82.4%	4th:	8-13 0-0 4-6	61	.5%		: 36-	59	61.0% 16.7%	E	eboun

24 25 30 20 99 South Carolina

Notables: This was the first time that Kentucky has allowed 90 or more points since Baylor scored 90 on Nov. 30, 2017 ... Kentucky scored 72 points, which is its most points scored on the road this season. The previous high was 63 against Cal ... The 72 points were the most that South Caro-

lina has allowed an opponent this season ... The Gamecocks shot 61.0 percent from the field in

the game, which is their highest percentage from the field in a game this season  $% \left( 1\right) =\left( 1\right) \left( 1\right)$ 

## KENTUCKY 81, ALABAMA 71 - FINAL

### Jan. 9, 2020 • Tuscaloosa, Ala. (Coleman Coliseum)

NC44					01	/10/20 C	ucky	at A	laba ım, Tı	ama			01	Micials	ı: Carr	seron In	ouye, i	Brian Garl	Game Di Atten	me: 1:00 A aration: 1:5 dance: 2,30 Christense
ientucky - 81		Bi	FG	3-2 (2-1)	FT	D.t.	ounds	Fo	orter 1		_			Di-	cks		_			
NO. Name		Min	M-A	M-A	M-A	OR D			FD	TP	AS	то	ST	BIC BS	RA	+/-	, at	FG%	3.17	erioa 17.6%
14 Tatvana Wy	ott	F 27:30	1-5	1-3	0-0	2 :		4	0	3	0	3	0	1	0	16	1	3PT%	2.9	22.2%
1 Sahrina Hai		G 31:04	4-12	3-8	0-0	2 :		3	0	11	1	3	0	0	1	8	Ш	5F1%	1.2	50%
5 Blair Green		G 27:50	2-7	1-3	2-2	1 .		4	2	7	5	2	1	0	0	8		FG%	11:17	64.7%
10 Rhyne How		G 38:36	14-21	7-11	8-13	2 4		3	7	43	1	3	5	2	0	11	2"	3PT%		
32 Jaida Roper		G 17:00	0-2	0-1	1-2	2 :		1	2	1	2	1	1	0	1	-12		3PT% FT%	5-9 1-3	55.6%
21 Ogechi Any		17:14	0-2	0-0	0-0	0 4		4	0	0	0	2	1	2	1	1	١.			
12 Amanda Pa		34:09	4-6	2-3	0-0	0 :		2	1	10	5	0	2	0	0	18	310	FG%	8-13	61.5%
		06:37	2-3	2-3	0-0			4	0	6	0	0	0	0	0	0	Ш	3PT%	5-8	62.5%
	erson	06:37	2-3	2-2	0-0			4	U		U		0	U	U	U	ш	FT%	3-6	50%
Team								_	_	0	_	0	_	_		_	4th	FG%	5-11	45.5%
Totals			27-58	16-31	11-17	12 2	0 32	25	12	81	14	14	10	5	3	10		3PT%	4-5	80.0%
											Te	echn	ical	Fou	ls::N	ONE		FT%	6-6	100%
																	GN	FG%	27-58	46.6%
																				51.6%
																		3PT%	16-31	51.6%
labama - 71		Bi		0-6 (0-3													L	FT% Dead	11-17 Ball Reb	64.7% ounds: 2, 0
			FG	3P	FT	Rebo		Fot		TP	AS	то	ST		cks	+/-		FT% Dead Shootii	11-17 Ball Reb	64.7% bunds: 2, 0
NO. Name		Min	FG M-A	3P M-A	FT M-A	OR DI	тот	PF	FD				ï	88	ВА		181	PT% Dead Shootli FG%	11-17 Ball Reb ng By P 5-15	64.7% ounds: 2, 0 eriod 33.3%
NO. Name 22 Ariyah Cope		Min F 25:54	FG M-A 6-8	3P M-A 0-0	FT M-A 3-5	OR DI	3	pp 1	FD 3	15	1	2	1	88	BA 0	-5	1 <sup>st</sup>	Dead Shootli FG% 3PT%	11-17 Ball Reb ng By P 5-15 1-4	64.7% bunds: 2, 0 eriod 33.3% 25.0%
NO. Name 22 Ariyah Cope 40 Jasmine Wa	sker	Min F 25:54 F 35:31	FG M-A 6-8 4-8	3P M-A 0-0 3-4	FT M-A 3-5 4-6	0 3 2 6	3 8	1 0	3 4	15 15	1 0	2	1	8S 1 0	0 1	-5 -12	ĺ	Dead Shootli FG% 3PT% FT%	11-17 Ball Reb ng By P 5-15 1-4 4-4	64.7% bunds: 2, 0 eriod 33.3% 25.0% 100%
NO. Name 22 Ariyah Cope 40 Jasmine Wi 1 Megan Abra	sker ms	Min F 25:54 F 35:31 G 25:14	FG M-A 6-8 4-8 3-5	3P M-A 0-0 3-4 0-1	FT M-A 3-5 4-6 3-3	0 3 2 6 0 2	3 8 2	1 0 2	3 4 4	15 15 9	1 0 1	2 3 2	1 1 0	1 0 0	0 1 0	-5 -12 -1	ĺ	PT% Dead Shootil FG% 3PT% FT%	11-17 Ball Reb 5-15 1-4 4-4 3-9	64.7% bunds: 2, 0 eriod 33.3% 25.0% 100% 33.3%
NO. Name 22 Ariyah Cope 40 Jasmine Wa 1 Megan Abra 2 Amber Rich	nker ms ardson	Min F 25:54 F 35:31 G 25:14 G 09:21	FG M-A 6-8 4-8 3-5 1-2	3P M-A 0-0 3-4 0-1 0-0	FT M-A 3-5 4-6 3-3 0-0	0 3 2 6 0 2 0 0 0	3 8 2 0	1 0 2 2	3 4 4 1	15 15 9	1 0 1 0	2 3 2 0	1 1 0 0	1 0 0 0	0 1 0 0	-5 -12 -1 11	ĺ	PT% Dead Shootil FG% 3PT% FG% 3PT%	11-17 Ball Reb ng By P 5-15 1-4 4-4 3-9 0-3	64.7% bunds: 2, 0 eriod 33.3% 25.0% 100% 33.3% 0.0%
NO. Name  22 Ariyah Cope 40 Jasmine Wi 1 Megan Abra 2 Amber Rich 3 Jordan Lew	alker ms ardson s	Min F 25:54 F 35:31 G 25:14 G 09:21 G 38:49	FG M-A 6-8 4-8 3-5 1-2 3-11	3P M-A 0-0 3-4 0-1 0-0 1-3	FT M-A 3-5 4-6 3-3 0-0 4-5	0 3 2 6 0 2 0 0 1 3	3 8 2 0 4	1 0 2 2 2	3 4 4 1 6	15 15 9 2	1 0 1 0 7	2 3 2 0 3	1 1 0 0 0	1 0 0 0 0	0 1 0 0 0	-5 -12 -1 11 -9	200	Dead Shootii FG% 3PT% FG% 3PT% FF%	11-17 Ball Reb ng By P 5-15 1-4 4-4 3-9 0-3 3-4	64.7% ounds: 2, 0 erlod 33.3% 25.0% 100% 33.3% 0.0% 75%
NO. Name  22 Ariyah Cope  40 Jasmine Wi  1 Megan Abra  2 Amber Rich  3 Jordan Lew  25 Ashley Knig	alker ms ardson s	Min F 25:54 F 35:31 G 25:14 G 09:21 G 38:49 13:19	FG M-A 6-8 4-8 3-5 1-2 3-11 1-3	3P M-A 0-0 3-4 0-1 0-0 1-3 0-0	FT M-A 3-5 4-6 3-3 0-0 4-5 2-2	0 3 2 6 0 2 0 0 1 3 1 3	3 8 2 0 4	1 0 2 2 2 2	3 4 4 1 6	15 15 9 2 11 4	1 0 1 0 7	2 3 2 0 3 1	1 0 0 0 1	85 1 0 0 0 0 2	0 1 0 0 0 0	-5 -12 -1 11 -9 -8	200	FT% Dead Shootil FG% 3PT% FT% FG% 3PT% FT% FG%	11-17 Ball Reb ng By P 5-15 1-4 4-4 3-9 0-3 3-4 9-16	64.7% bunds: 2, 0 eriod 33.3% 25.0% 100% 33.3% 0.0% 75% 56.3%
NO. Name 22 Ariyah Cope 40 Jasmine W 1 Megan Abra 2 Amber Rich 3 Jordan Lew 25 Ashley Knig 4 Cierra John	alker ms ardson s ht	Min F 25:54 F 35:31 G 25:14 G 09:21 G 38:49 13:19 21:48	FG M-A 6-8 4-8 3-5 1-2 3-11 1-3 3-8	3P M-A 0-0 3-4 0-1 0-0 1-3 0-0 0-3	FT M-A 3-5 4-6 3-3 0-0 4-5 2-2 2-4	0 3 2 6 0 2 0 0 1 3 1 3 1 2	3 8 2 0 4 4 3	1 0 2 2 2 2 2	3 4 4 1 6 1 5	15 15 9 2 11 4 8	1 0 1 0 7 0	2 3 2 0 3 1	1 1 0 0 0 1	85 1 0 0 0 0 2 0	0 1 0 0 0 2 1	-5 -12 -1 11 -9 -8 -7	200	FT% Dead Shootil FG% 3PT% FG% 3PT% FG% 3PT% FG% 3PT%	11-17 Ball Reb 5-15 1-4 4-4 3-9 0-3 3-4 9-16 1-3	64.7% bunds: 2, 0 eriod 33.3% 25.0% 100% 33.3% 0.0% 75% 56.3% 33.3%
NO. Name 22 Ariyah Cope 40 Jasmine Wat 1 Megan Abra 2 Amber Risa 3 Jordan Lew 25 Ashley Knig 4 Cierra John 5 Hannah Bar	liker ms ardson s ht son ber	Min F 25:54 F 35:31 G 25:14 G 09:21 G 38:49 13:19 21:48 01:11	FG M-A 6-8 4-8 3-5 1-2 3-11 1-3 3-8 0-0	3P M-A 0-0 3-4 0-1 0-0 1-3 0-0 0-3 0-0	FT M-A 3-5 4-6 3-3 0-0 4-5 2-2 2-4 0-0	0R bi 0 3 2 6 0 2 0 0 1 3 1 3 1 2 0 0	3 8 2 0 4 4 3 0	1 0 2 2 2 2 2 2	3 4 4 1 6 1 5	15 15 9 2 11 4 8 0	1 0 1 0 7 0 1	2 3 2 0 3 1 1	1 1 0 0 0 1 1 0	85 1 0 0 0 0 2 0 0	0 1 0 0 0 2 1 0	-5 -12 -1 11 -9 -8 -7 -1	200	FT% Dead Shootil FG% 3PT% FT% FG% 3PT% FT% FG%	11-17 Ball Reb ng By P 5-15 1-4 4-4 3-9 0-3 3-4 9-16	64.7% bunds: 2, 0 eriod 33.3% 25.0% 100% 33.3% 0.0% 75% 56.3%
NO. Name 22 Ariyah Copu 40 Jasmine Wi 1 Megan Abri 2 Amber Rich 3 Jordan Lew 25 Ashley Knig 4 Cierra John 5 Hannah Bar 24 De'Sha Ben	elker ms ardson s ht son ber jamin	Min F 25:54 F 35:31 G 25:14 G 09:21 G 38:49 13:19 21:48 01:11 17:45	FG M-A 6-8 4-8 3-5 1-2 3-11 1-3 3-8 0-0 2-6	3P M-A 0-0 3-4 0-1 0-0 1-3 0-0 0-3 0-0 0-2	FT M-A 3-5 4-6 3-3 0-0 4-5 2-2 2-4 0-0 0-0	0R bi 0 3 2 6 0 2 0 0 0 1 3 1 3 1 2 0 0 0 2 2	3 8 2 0 4 4 4 3 0 4	1 0 2 2 2 2 2 0 0	3 4 4 1 6 1 5 0	15 15 9 2 11 4 8 0 4	1 0 1 0 7 0 1 0	2 3 2 0 3 1 1 1	1 0 0 0 1 1 0 0	85 1 0 0 0 0 2 0 0 0	0 1 0 0 0 2 1 0	-5 -12 -1 11 -9 -8 -7 -1	2 <sup>nd</sup>	FT% Dead Shootil FG% 3PT% FG% 3PT% FG% 3PT% FG% 3PT%	11-17 Ball Reb 5-15 1-4 4-4 3-9 0-3 3-4 9-16 1-3	64.7% bunds: 2, 0 eriod 33.3% 25.0% 100% 33.3% 0.0% 75% 56.3% 33.3%
NO. Name 22 Ariyah Cope 40 James Hagan Abra 2 Amber Rich 3 Jordan Lew 25 Ashley Knig 4 Cierra John 5 Hannah Bar 24 De'Sha Ben 23 Brittany Day	alker ms ardson s ht son ber jamin	Min F 25:54 F 35:31 G 25:14 G 09:21 G 38:49 13:19 21:48 01:11 17:45 09:54	FG M-A 6-8 4-8 3-5 1-2 3-11 1-3 3-8 0-0 2-6 1-1	3P M-A 0-0 3-4 0-1 0-0 1-3 0-0 0-3 0-0 0-2 0-0	FT M-A 3-5 4-6 3-3 0-0 4-5 2-2 2-4 0-0 0-0 1-2	OR DI 0 3 2 6 0 2 0 0 1 3 1 3 1 2 0 0 2 2 0 1	3 8 2 0 4 4 3 0 4	1 0 2 2 2 2 2 0 0	3 4 4 1 6 1 5 0 0	15 15 9 2 11 4 8 0 4 3	1 0 1 0 7 0 1 0 1 0	2 3 2 0 3 1 1 1 1 3	1 1 0 0 0 1 1 0 0 0	85 1 0 0 0 0 2 0 0 0 0	0 1 0 0 0 2 1 0 1 0	-5 -12 -1 11 -9 -8 -7 -1 -10 -9	2 <sup>nd</sup>	FT% Dead Shootil FG% 3PT% FT% FG% 3PT% FT% FG% 3PT% FT% FF% FF%	11-17 Ball Reb ng By P 5-15 1-4 4-4 3-9 0-3 3-4 9-16 1-3 6-8	64.7% bunds: 2,1 eriod 33.3% 25.0% 100% 33.3% 0.0% 75% 56.3% 33.3% 75%
NO. Name  22 Ariyah Copr 40 Jasmine W. 1 Megan Abra 2 Amber Rich 3 Jordan Lew 25 Ashley Krig 4 Cierra John 5 Hannah Bar 24 De'Sha Ben 23 Brittary Dan 12 Allie Craig C	alker ms ardson s ht son ber jamin	Min F 25:54 F 35:31 G 25:14 G 09:21 G 38:49 13:19 21:48 01:11 17:45	FG M-A 6-8 4-8 3-5 1-2 3-11 1-3 3-8 0-0 2-6	3P M-A 0-0 3-4 0-1 0-0 1-3 0-0 0-3 0-0 0-2	FT M-A 3-5 4-6 3-3 0-0 4-5 2-2 2-4 0-0 0-0	OR DI 0 3 2 6 0 2 0 0 1 3 1 3 1 2 0 0 2 2 0 1 0 0	3 8 2 0 4 4 3 0 4 1	1 0 2 2 2 2 2 0 0	3 4 4 1 6 1 5 0	15 15 9 2 11 4 8 0 4 3	1 0 1 0 7 0 1 0	2 3 2 0 3 1 1 1 1 3 0	1 0 0 0 1 1 0 0	85 1 0 0 0 0 2 0 0 0	0 1 0 0 0 2 1 0	-5 -12 -1 11 -9 -8 -7 -1	2 <sup>nd</sup>	FT% Dead Shootil FG% 3PT% FT% 3PT% FG% 3PT% FF% FG% 3PT% FF% FG% 3PT% FF% FG%	11-17 Ball Reb ng By P 5-15 1-4 4-4 3-9 0-3 3-4 9-16 1-3 6-8 7-12	64.7% bunds: 2,1 eriod 33.3% 25.0% 100% 33.3% 0.0% 75% 56.3% 33.3% 75%
NO. Name  22 Ariyah Copr 40 Jasmine W. 1 Megan Abra 2 Amber Rich 3 Jordan Lew 25 Ashley Krig 4 Cierra John 5 Hannah Bar 24 De'Sha Ben 23 Brittary Dan 12 Allie Craig C	alker ms ardson s ht son ber jamin	Min F 25:54 F 35:31 G 25:14 G 09:21 G 38:49 13:19 21:48 01:11 17:45 09:54	FG M-A 6-8 4-8 3-5 1-2 3-11 1-3 3-8 0-0 2-6 1-1	3P M-A 0-0 3-4 0-1 1-3 0-0 0-3 0-0 0-2 0-0 0-0	FT M-A 3-5 4-6 3-3 0-0 4-5 2-2 2-4 0-0 0-0 1-2 0-0	OR DI 0 3 2 6 0 2 0 0 1 3 1 3 1 2 0 0 2 2 0 1 0 0	3 8 2 0 4 4 4 3 0 4 1 0	1 0 2 2 2 2 2 2 0 0	3 4 4 1 6 1 5 0 0 1 0	15 15 9 2 11 4 8 0 4 3 0	1 0 1 0 7 0 1 0 1 0	2 3 2 0 3 1 1 1 1 3	1 1 0 0 0 1 1 0 0 0	85 1 0 0 0 0 2 0 0 0 0	0 1 0 0 0 2 1 0 1 0	-5 -12 -1 11 -9 -8 -7 -1 -10 -9	2 <sup>nd</sup> 3 <sup>rd</sup>	FT% Dead Shootil FG% 3PT% FT% FT% FT% FG% 3PT% FT% FT% FT% FT% FT% FT% FT% FT% FT% F	11-17 Ball Reb ng By P 5-15 1-4 4-4 3-9 0-3 3-4 9-16 1-3 6-8 7-12 2-3	64.7% bunds: 2, 0 arlod 33.3% 25.0% 100% 33.3% 0.0% 75% 56.3% 33.3% 75% 58.3% 66.7%
NO. Name  22 Ariyah Copr 40 Jasmine W. 1 Megan Abrs 2 Amber Rich 3 Jordan Lew 25 Ashley Knig 4 Cierra John 5 Hannah Bar 24 De'Sha Ben 23 Brittarry Dan 12 Allie Craig G	alker ms ardson s ht son ber jamin	Min F 25:54 F 35:31 G 25:14 G 09:21 G 38:49 13:19 21:48 01:11 17:45 09:54	FG M-A 6-8 4-8 3-5 1-2 3-11 1-3 3-8 0-0 2-6 1-1	3P M-A 0-0 3-4 0-1 1-3 0-0 0-3 0-0 0-2 0-0 0-0	FT M-A 3-5 4-6 3-3 0-0 4-5 2-2 2-4 0-0 0-0 1-2	OR DI 0 3 2 6 0 2 0 0 1 3 1 3 1 2 0 0 2 2 0 1 0 0	3 8 2 0 4 4 4 3 0 4 1 0	1 0 2 2 2 2 2 2 0 0	3 4 4 1 6 1 5 0 0 1 0	15 15 9 2 11 4 8 0 4 3	1 0 1 0 7 0 1 0 1 0	2 3 2 0 3 1 1 1 1 3 0	1 1 0 0 0 1 1 0 0 0	85 1 0 0 0 0 2 0 0 0 0	0 1 0 0 0 2 1 0 1 0	-5 -12 -1 11 -9 -8 -7 -1 -10 -9	2 <sup>nd</sup> 3 <sup>rd</sup>	FT% Dead Shootil FG% 3PT% FT% FT% FT% FT% FT% FT% FT% FT% FT% F	11-17 Ball Reb ng By P 5-15 1-4 4-4 3-9 0-3 3-4 9-16 1-3 6-8 7-12 2-3 6-11	64.7% bunds: 2, 0 eriod 33.3% 25.0% 100% 33.3% 0.0% 75% 56.3% 75% 58.3% 66.7% 54.5%
NO. Name  22 Ariyah Copr 40 Jasmine W. 1 Megan Abrs 2 Amber Rich 3 Jordan Lew 25 Ashley Knig 4 Cierra John 5 Hannah Bar 24 De'Sha Ben 23 Brittarry Dan 12 Allie Craig G	alker ms ardson s ht son ber jamin	Min F 25:54 F 35:31 G 25:14 G 09:21 G 38:49 13:19 21:48 01:11 17:45 09:54	FG M-A 6-8 4-8 3-5 1-2 3-11 1-3 3-8 0-0 2-6 1-1 0-0	3P M-A 0-0 3-4 0-1 1-3 0-0 0-3 0-0 0-2 0-0 0-0	FT M-A 3-5 4-6 3-3 0-0 4-5 2-2 2-4 0-0 0-0 1-2 0-0	OR DI 0 3 2 6 0 2 0 0 1 3 1 3 1 2 0 0 2 2 0 1 0 0	3 8 2 0 4 4 4 3 0 4 1 0	1 0 2 2 2 2 2 2 0 0	3 4 4 1 6 1 5 0 0 1 0	15 15 9 2 11 4 8 0 4 3 0	1 0 1 0 7 0 1 0 1 0 0 1	2 3 2 0 3 1 1 1 1 3 0 0	1 1 0 0 0 1 1 0 0 0 0	85 1 0 0 0 0 2 0 0 0 0 0 0	BA 0 1 0 0 0 2 1 0 0 0 0 0 0 0 0 0 0 0 0 0	-5 -12 -1 11 -9 -8 -7 -1 -10 -9 1	2 <sup>nd</sup> 3 <sup>rd</sup>	FT% Dead Shootil FG% 3PT% FT% FG% 3PT% FG% 3PT% FT% FG% 3PT% FG% 3PT% FT% FG% APT FT% FG% APT FT% FG% APT FT% FT% FG% APT FT% FT% FT% FT% FT% FT% FT% FT% FT% FT	11-17 Ball Reb 5-15 1-4 4-4 3-9 0-3 3-4 9-16 1-3 6-8 7-12 2-3 6-11 24-52	64.7% bunds: 2, 0 erlod 33.3% 25.0% 100% 33.3% 0.0% 75% 56.3% 33.5% 66.7% 54.5%
NO. Name  22 Ariyah Copr 40 Jasmine Wi 1 Megan Abra 2 Amber Rich 3 Jordan Lew 25 Ashley Krig 4 Cierra John 5 Hannah Bar 24 De'Sha Ben 13 Brittany Day 12 Allie Craig C	alker ms ardson s ht son ber jamin	Min F 25:54 F 35:31 G 25:14 G 09:21 G 38:49 13:19 21:48 01:11 17:45 09:54	FG M-A 6-8 4-8 3-5 1-2 3-11 1-3 3-8 0-0 2-6 1-1 0-0	3P M-A 0-0 3-4 0-1 1-3 0-0 0-3 0-0 0-2 0-0 0-0	FT M-A 3-5 4-6 3-3 0-0 4-5 2-2 2-4 0-0 0-0 1-2 0-0	OR DI 0 3 2 6 0 2 0 0 1 3 1 3 1 2 0 0 2 2 0 1 0 0	3 8 2 0 4 4 4 3 0 4 1 0	1 0 2 2 2 2 2 2 0 0	3 4 4 1 6 1 5 0 0 1 0	15 15 9 2 11 4 8 0 4 3 0	1 0 1 0 7 0 1 0 1 0 0 1	2 3 2 0 3 1 1 1 1 3 0 0	1 1 0 0 0 1 1 0 0 0 0	85 1 0 0 0 0 2 0 0 0 0 0 0	BA 0 1 0 0 0 2 1 0 0 0 0 0 0 0 0 0 0 0 0 0	-5 -12 -1 11 -9 -8 -7 -1 -10 -9 1	2 <sup>nd</sup> 3 <sup>rd</sup>	FT% Dead Shootil FG% 3PT% FT% SPT% FT% SPT% FT% SPT% FT% SPT% FT% SPT% FT% SPT% SPT% SPT% SPT% SPT% SPT% SPT% SP	11-17 Ball Reb 5-15 1-4 4-4 3-9 0-3 3-4 9-16 1-3 6-8 7-12 2-3 6-11 24-52 4-13 19-27	64.7% bunds: 2, 0
NO. Name  22 Ariyah Copr 40 Jasmine W. 1 Megan Abrs 2 Amber Rich 3 Jordan Lew 25 Ashley Knig 4 Cierra John 5 Hannah Bar 24 De'Sha Ben 23 Brittarry Dan 12 Allie Craig G	alker ms ardson s ht son ber jamin	Min F 25:54 F 35:31 G 25:14 G 09:21 G 38:49 13:19 21:48 01:11 17:45 09:54	FG M-A 6-8 4-8 3-5 1-2 3-11 1-3 3-8 0-0 2-6 1-1 0-0	3P M-A 0-0 3-4 0-1 0-0 1-3 0-0 0-3 0-0 0-2 0-0 0-0	FT M-A 3-5 4-6 3-3 0-0 4-5 2-2 2-4 0-0 0-0 1-2 0-0	OR DI 0 3 2 6 0 2 0 0 1 3 1 2 0 0 2 2 0 1 0 0 5 1 12 25	3 8 2 0 4 4 3 0 4 1 0 6	1 0 2 2 2 2 2 0 0 1 1 0 12	FD 3 4 4 1 6 1 5 0 0 1 0 25	15 15 9 2 11 4 8 0 4 3 0 71	1 0 1 0 7 0 1 0 0 0 0 TT Te	2 3 2 0 3 1 1 1 1 3 0 0 17	1 1 0 0 0 1 1 1 0 0 0 0 0 0 4 ical	85 1 0 0 0 0 0 0 0 0 0 0 0 0 0 0 0 0 0 0 0	BA 0 1 0 0 0 2 1 0 0 0 0 0 0 0 0 0 0 0 0 0	-5 -12 -1 11 -9 -8 -7 -1 -10 -9 1	2 <sup>nd</sup> 3 <sup>rd</sup>	FT% Dead Shootil FG% 3PT% FT% SPT% FG% 3PT% FT% FG% 3PT% FT% FG% 3PT% FT% FG% 3PT% FT% FFG% 3PT% FT% FFG% 3PT% FT% FFG% 3PT% FT% FFG% 3PT% FT% FT% FT% FT% FT% FT% FT% FT% FT% F	11-17 Ball Reb 5-15 1-4 4-4 3-9 0-3 3-4 9-16 1-3 6-8 7-12 2-3 6-11 24-52 4-13 19-27	64.7% bunds: 2, 0 bried 33.3% 100% 100% 33.3% 100% 75% 56.3% 75% 66.7% 54.5% 46.2% 30.8% 70.4%
NO. Name  22 Ariyah Cope 40 Jasmine Wi 1 Megan Abra 2 Amber Rich 3 Jordan Lew 25 Ashley Knig 4 Cierra John 5 Hannah Bar 4 De'Sha Ben 23 Brittany Dan 12 Alle Craig C Feam  Totals	elker ms aardson s s ht son ber jamin is	Min F 25:54 F 35:31 G 25:14 G 09:21 G 38:49 13:19 21:48 01:11 17:45 09:54 01:14	FG M-A 6-8 4-8 3-5 1-2 3-11 1-3 3-8 0-0 2-6 1-1 0-0	3P M-A 0-0 3-4 0-1 0-0 1-3 0-0 0-3 0-0 0-2 0-0 0-0 2 4-13	FT M-A 3-5 4-6 3-3 0-0 4-5 2-2 2-4 0-0 0-0 1-2 0-0 19-27	0R bit 0 3 2 6 0 2 0 0 1 3 1 3 1 2 2 2 2 2 1 1 1 2 2 3	3 8 2 0 4 4 3 0 4 1 1 0 6 6 8 35	1 0 2 2 2 2 2 0 0 1 1 0 12	90 3 4 4 4 1 6 1 5 0 0 1 0 25	15 15 9 2 11 4 8 0 4 3 0 71	1 0 1 0 7 0 1 0 0 0 0 1 1 Te	2 3 2 0 3 1 1 1 1 3 0 0 17 echn	1 1 0 0 0 1 1 1 0 0 0 0 4 ical	85 1 0 0 0 0 0 0 0 0 0 0 0 0 0 0 0 0 0 0 0	BA 0 1 0 0 0 2 1 0 0 0 0 0 0 0 0 0 0 0 0 0	-5 -12 -1 11 -9 -8 -7 -1 -10 -9 1	2 <sup>nd</sup> 3 <sup>rd</sup>	FT% Dead Shootil FG% 3PT% FT% SPT% FG% 3PT% FT% FG% 3PT% FT% FG% 3PT% FT% FG% 3PT% FT% FFG% 3PT% FT% FFG% 3PT% FT% FFG% 3PT% FT% FFG% 3PT% FT% FT% FT% FT% FT% FT% FT% FT% FT% F	11-17 Ball Reb 5-15 1-4 4-4 3-9 0-3 3-4 9-16 1-3 6-8 7-12 2-3 6-11 24-52 4-13 19-27	64.7% bunds: 2, 0 bried 33.3% 100% 100% 33.3% 100% 75% 56.3% 75% 66.7% 54.5% 46.2% 30.8% 70.4%
NO. Name  22 Ariyah Cope 40 Jasmine W. 1 Megan Abra 2 Amber Rich 3 Jordan Lew 25 Ashley Knig 4 Cierra John 5 Hannah Bar 24 De'Sha Ben 23 Brittarry Dav 12 Allie Craig Ci	uker ms andson s s ht son ber jamin is sruce	Min F 25:54 F 35:31 G 25:14 G 38:49 13:19 21:48 01:11 17:45 09:54 01:14	FG M-A 6-8 4-8 3-5 1-2 3-11 1-3 3-8 0-0 2-6 1-1 0-0	3P M-A 0-0 3-4 0-1 0-0 1-3 0-0 0-3 0-0 0-2 0-0 0-0	FT M-A 3-5 4-6 3-3 0-0 4-5 2-2 2-4 0-0 0-0 1-2 0-0 19-27	OR DI 0 3 2 6 0 2 0 0 1 3 1 2 0 0 2 2 0 1 0 0 5 1 12 25	3 8 2 0 4 4 3 0 4 1 0 6	1 0 2 2 2 2 2 2 0 0 1 1 0 12	70 3 4 4 4 1 6 1 5 0 0 1 1 0 25 25	15 15 9 2 11 4 8 0 4 3 0 71	1 0 1 0 7 0 1 0 0 0 1 1 Te	2 3 2 0 3 1 1 1 1 3 0 0 17 echn	1 1 0 0 0 1 1 1 0 0 0 0 0 4 ical	85 1 0 0 0 0 0 0 0 0 0 0 0 0 0 0 0 0 0 0	BA 0 1 0 0 0 2 1 0 0 0 0 0 0 0 0 0 0 0 0 0	-5 -12 -1 11 -9 -8 -7 -1 -10 -9 1	2 <sup>nd</sup> 3 <sup>rd</sup>	FT% Dead Shootil FG% 3PT% FT% SPT% FG% 3PT% FT% FG% 3PT% FT% FG% 3PT% FT% FG% 3PT% FT% FFG% 3PT% FT% FFG% 3PT% FT% FFG% 3PT% FT% FFG% 3PT% FT% FT% FT% FT% FT% FT% FT% FT% FT% F	11-17 Ball Reb 5-15 1-4 4-4 3-9 0-3 3-4 9-16 1-3 6-8 7-12 2-3 6-11 24-52 4-13 19-27	64.7% bunds: 2, 0 bried 33.3% 100% 100% 33.3% 100% 75% 56.3% 75% 66.7% 54.5% 46.2% 30.8% 70.4%
NO. Name  22 Ariyah Cope 40 Jasmine W. 1 Megan Abra 2 Amber Rich 3 Jordan Lew 25 Ashley Knig 4 Cierra John 5 Hannah Bar 24 De Sha Ben 12 Alie Craig C Team Totals  Biggest lead Best Scoring Ru	aker ms andson s ht son ber jamin is truce	Min F 25:54 F 35:31 G 25:14 G 09:21 G 38:49 13:19 21:48 01:11 17:45 09:54 01:14	FG MA 6-8 4-8 3-5 1-2 3-11 1-3 3-8 0-0 2-6 1-1 0-0 24-52 T220)	3P M-A 0-0 3-4 0-1 0-0 1-3 0-0 0-3 0-0 0-2 0-0 0-0 0-0 2-4-13	FT M-A 3-5 4-6 3-3 0-0 4-5 2-2 2-4 0-0 0-0 1-2 0-0 19-27	08 00 0 0 0 0 0 0 0 0 0 0 0 0 0 0 0 0 0	3 8 2 0 4 4 3 0 4 1 1 0 6 8 3 35	1 0 2 2 2 2 2 2 0 0 1 1 0 12	70 3 4 4 4 1 6 1 5 0 0 1 1 0 25 25	15 15 9 2 11 4 8 0 4 3 0 71	1 0 1 0 7 0 1 0 0 0 1 1 Te	2 3 2 0 3 1 1 1 1 3 0 0 17 echn	1 1 0 0 0 1 1 1 0 0 0 0 4 ical	85 1 0 0 0 0 0 0 0 0 0 0 0 0 0 0 0 0 0 0 0	BA 0 1 0 0 0 2 1 0 0 0 0 0 0 0 0 0 0 0 0 0	-5 -12 -1 11 -9 -8 -7 -1 -10 -9 1	2 <sup>nd</sup> 3 <sup>rd</sup>	FT% Dead Shootil FG% 3PT% FT% SPT% FG% 3PT% FT% FG% 3PT% FT% FG% 3PT% FT% FG% 3PT% FT% FFG% 3PT% FT% FFG% 3PT% FT% FFG% 3PT% FT% FFG% 3PT% FT% FT% FT% FT% FT% FT% FT% FT% FT% F	11-17 Ball Reb 5-15 1-4 4-4 3-9 0-3 3-4 9-16 1-3 6-8 7-12 2-3 6-11 24-52 4-13 19-27	64.7% bunds: 2, 0 bried 33.3% 100% 100% 33.3% 100% 75% 56.3% 75% 66.7% 54.5% 46.2% 30.8% 70.4%
22 Ariyah Copu 40 Jasmine Wi 1 Megan Abra 2 Amber Rich 3 Jordan Lew 25 Ashley Knig 4 Cierra John 5 Hannah Bar 24 De'Sha Ben 23 Brittany Day 12 Allie Craig C	alker ms ardson s s htt soon beer gamin is siruce   UK 15 (4 <sup>th</sup> 9:36) n 9 (2 <sup>nd</sup> 0:04)	Min F 25:54 F 35:31 G 25:14 G 09:21 G 38:49 13:19 21:48 01:11 17:45 09:54 01:14	FG MA 6-8 4-8 3-5 1-2 3-11 1-3 3-8 0-0 2-6 1-1 0-0 24-52	3P M-A 0-0 3-4 0-1 0-0 1-3 0-0 0-3 0-0 0-2 0-0 0-0 0-0 2-4-13	FT M-A 3-5 4-6 3-3 0-0 0-0 4-5 2-2 2-4 0-0 0-0 1-2 0-0 1-9 27 0-0 Trom	08 00 0 0 0 0 0 0 0 0 0 0 0 0 0 0 0 0 0	3 8 2 0 4 4 3 0 4 1 1 0 6 6 18 35	1 0 2 2 2 2 2 2 2 0 0 1 0 0 12	70 3 4 4 1 6 1 5 0 0 1 0 25 Perio	15 15 9 2 11 4 8 0 4 3 0 71	1 0 1 0 7 0 1 0 0 0 0 1 1 Te	2 3 2 0 3 1 1 1 1 1 3 0 0 17 echn	1 1 0 0 0 1 1 1 0 0 0 0 0 4 ical	85 1 0 0 0 0 0 0 0 0 0 0 0 0 0 0 0 0 0 0 0	BA 0 1 0 0 0 2 1 0 0 0 0 0 0 0 0 0 0 0 0 0	-5 -12 -1 11 -9 -8 -7 -1 -10 -9 1	2 <sup>nd</sup> 3 <sup>rd</sup>	FT% Dead Shootil FG% 3PT% FT% SPT% FG% 3PT% FT% FG% 3PT% FT% FG% 3PT% FT% FG% 3PT% FT% FFG% 3PT% FT% FFG% 3PT% FT% FFG% 3PT% FT% FFG% 3PT% FT% FT% FT% FT% FT% FT% FT% FT% FT% F	11-17 Ball Reb 5-15 1-4 4-4 3-9 0-3 3-4 9-16 1-3 6-8 7-12 2-3 6-11 24-52 4-13 19-27	64.7% bunds: 2, 0 bried 33.3% 100% 100% 33.3% 100% 75% 56.3% 75% 66.7% 54.5% 46.2% 30.8% 70.4%



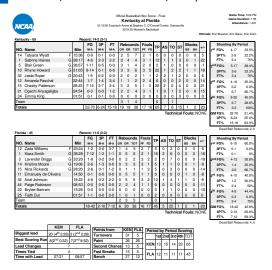
Notables: The Wildcats hit 16 3s in the game, which is the most 3s hit in a game in program history for UK ... Sophomore guard Rhyne Howard scored a school-record tying 43 points in the game ... Howard's 14 field-goals made were the most for a UK player since Makayla Epps hit 18 field goals against Mississippi State in 2015 ... Howard is the first UK player ever with 25 or more points in five straight games and 37+ in consecutive games.



16

## KENTUCKY 65, FLORIDA 45 - FINAL

## Jan. 12, 2020 • Gainesville, Fla. (O'Connell Center)



17

## KENTUCKY 76, TEXAS A&M 54 - FINAL

## Jan. 16, 2020 • Lexington, Ky. (Memorial Coliseum)

							il Basi													Game Tin	
							as A													Game Di	uration dance:
NC44							20 Mer 019-20					gton									
*						2	U19-20	wome	ns B	assat	zusli					Officia	da: Tina	Nac	ier, Denise	Brooks, 8	Brian G
Texas A&M - 54		Re	cord: 14	4-3 (2-2	2)																
			FG	3P	FT	Rel	boun	ds	Foul	ls ,	ГP	AS	τo	ST	Blo	cks	+/-	Г	Shooti	ng By P	eriod
NO. Name		Min	M-A	M-A	M-A	OR	DR 1	от	PF F	D,	IP	AS	10	51	BS	BA	+/-	1 85	FG%	4-13	30.
31 N'dea Jones		32:26	3-8	0-0	4-4	5	7	12	3 !	5 1	10	1	4	2	0	1	-16		3PT%	0.0	0.
40 Ciera Johns	on (	37:20	6-11	0-0	6-14	2	3			8 1	18	1	5	0	1	1	-21		FT%	5-7	71.
2 Aaliyah Wils		34:31	2-6	0-1	0-0	0	1				4	2	0	0	0	0	-16	2 <sup>th</sup>	d FG%	2-11	18.
4 Shambria W		37:11	1-6	0-2	0-0	0	1				2	10	1	0	0	1	-20		3PT%	2-4	50.
11 Kayla Wells		40:00	6-17	3-5	3-4	2	1				18	1	3	0	0	1	-22		FT%	2-4	5
12 Cheah Rael-		05:52	0-1	0-0	0-0	1	0				0	0	0	1	0	0	-2	3**	FG%	6-11	54.
1 Aahliyah Jas		04:23	0-0	0-0	0-0	0					0	0	1	0	0	0	-9		зрт%	1-2	50.
23 McKinzie Gr 15 Jasmine Wil		02:49	0-0	0-0	0-0	0					0	0	0	0	0	0	-2	ш	FT%	6-8	7
33 Anna Dreim		03:29	1-1	0-0	0-0	1	0				2	0	0	0	0	0	0	411	FG%	7-16	43.
00 11110 210111	ane	01:59	1-1	0-0	0-0	1		5	U		0	U	0	U	U	U	U		3PT%	0.2	0.
Team				11							54		14		_	4			FT%	0-3	
Totals			19-51	3-8	13-22	12	1/ .	29	12 2	20   1	54	15		3	1		-22	GM	#FG% 3PT%	19-51	37.
												T	echr	iical	Fou	ls::N	ONE		3PT% FT%	13.22	37. 59.
																		_	F139		
Centucky - 76		Re	cord: 15			D.	shou	nde	For	ile					RL	ncke		_		Ball Reb	
			FG	3P	FT		bou		For		TP	AS	то	ST		ocks	4/-		Shooti	ng By P	eriod
NO. Name	ott	Min	FG M-A	3P M-A	FT M-A	OR	DR	тот	PF	FD	•••			٠.	BS	BA		1 51	Shootii	ng By P 4-16	eriod 25.
		Min F 07:40	FG	3P	FT M-A 0-0			тот 3	3	FD 1	2	0	0	0	0	BA O	2	1 18	Shooti	ng By P	eriod 25.
NO. Name 14 Tatyana Wy	nes C	Min F 07:40	FG M-A	3P M-A 0-0	FT M-A 0-0 2-2	OR 1	DR 2	тот	PF	FD 1 2	•••			٠.	BS	BA		Ľ	Shooti FG% 3PT%	ng By P 4-16 1-9	25. 11.
NO. Name 14 Tatyana Wy 1 Sabrina Hair	nes (	Min 6 07:40 6 32:05	FG M-A 1-2 5-8	3P M-A 0-0 3-5	FT M-A 0-0 2-2 0-0	0R 1 4	2 1	3 5	3	1 2 0	2	0	0	0	0	0	2 25	Ľ	Shooti FG% 3PT% FT%	4-16 1-9 3-3	25. 11. 10 57.
NO. Name 14 Tatyana Wy 1 Sabrina Hair 5 Blair Green	nes (	Min F 07:40 3 32:05 3 31:30	FG M-A 1-2 5-8 5-8	3P M-A 0-0 3-5 3-5	FT M-A 0-0 2-2 0-0 3-4	1 4 0	2 1 2	3 5 2	3 3 4	1 2 0	2 15 13 24 5	0 3 0	0 3 0	0 0 1	0 0 0	0 0 0	2 25 20	Ľ	Shooti FG% 3PT% FT%	4-16 1-9 3-3 8-14	25. 11. 10 57. 71.
NO. Name 14 Tatyana Wy 1 Sabrina Hair 5 Blair Green 10 Rhyne How	nes (	Min F 07:40 G 32:05 G 31:30 G 29:20	FG M-A 1-2 5-8 5-8 9-19	3P M-A 0-0 3-5 3-5 3-10	FT M-A 0-0 2-2 0-0 3-4 0-0	1 4 0 3	2 1 2 8	3 5 2	3 3 4 2	1 2 0 4	2 15 13 24	0 3 0 4	0 3 0	0 1 1	0 0 0 2	0 0 0 0	2 25 20 14	Ľ	Shooti FG% 3PT% FT% d FG% 3PT% FT%	4-16 1-9 3-3 8-14 5-7	25. 11. 10 57. 71.
NO. Name  14 Tatyana Wy 1 Sabrina Hair 5 Blair Green 10 Rhyne How 32 Jaida Roper 15 Chasity Patt 21 Ogechi Any:	nes ( ard ( erson agaligbo	Min F 07:40 G 32:05 G 31:30 G 29:20 G 22:52 20:25 10:06	FG M-A 1-2 5-8 5-8 9-19 2-4 3-8 0-3	3P M-A 0-0 3-5 3-5 3-10 1-1 1-4 0-0	FT M-A 0-0 2-2 0-0 3-4 0-0 2-2 0-0	1 4 0 3 1 0	2 1 2 8 1 2	3 5 2 11 2 2	3 3 4 2 3 0 3	1 2 0 4 0	2 15 13 24 5 9	0 3 0 4 2 1	0 3 0 1 0 3	0 0 1 1 0 0	0 0 0 2 0 0	0 0 0 0 0 1	2 25 20 14 15 6	2 <sup>th</sup>	Shooti FG% 3PT% FT% d FG% 3PT% FT%	4-16 1-9 3-3 8-14 5-7 0-0	25.11.10 57.71.
NO. Name  14 Tatyana Wy 1 Sabrina Hair 5 Blair Green 10 Rhyne How. 32 Jaida Roper 15 Chasity Patt 21 Ogechi Any. 12 Amanda Pa:	nes ( ard ( erson agaligbo schal	Min 5 07:40 6 32:05 6 31:30 6 29:20 6 22:52 20:25 10:06 23:48	FG M-A 1-2 5-8 5-8 9-19 2-4 3-8 0-3 1-2	3P M-A 0-0 3-5 3-5 3-10 1-1 1-4 0-0	FT M-A 0-0 2-2 0-0 3-4 0-0 2-2 0-0 2-2	0 1 4 0 3 1 0 0 2	2 1 2 8 1 2 2 0	3 5 2 11 2 2 2	3 3 4 2 3 0 3	1 2 0 4 0 2 1	2 15 13 24 5 9 0 4	0 3 0 4 2 1 1 3	0 3 0 1 0 3 1	0 0 1 1 0 0 0 2	0 0 0 2 0 1	0 0 0 0 0 1 0	2 25 20 14 15 6 1	2 <sup>th</sup>	Shooti FG% 3PT% FT% d FG% 3PT% FT%	9 By P 4-16 1-9 3-3 8-14 5-7 0-0 6-15	25. 11. 10 57. 71. 40. 0.
NO. Name  14 Tatyana Wy 1 Sabrina Hair 5 Blair Green 10 Rhyne How. 32 Jaida Roper 15 Chasity Patt 21 Ogechi Any; 12 Amanda Pa; 44 Nae Nae Cc	nes ( ard ( erson agaligbo schal	Min F 07:40 G 32:05 G 31:30 G 29:20 G 22:52 20:25 10:06	FG M-A 1-2 5-8 5-8 9-19 2-4 3-8 0-3	3P M-A 0-0 3-5 3-5 3-10 1-1 1-4 0-0	FT M-A 0-0 2-2 0-0 3-4 0-0 2-2 0-0 2-2	1 4 0 3 1 0 0 2	2 1 2 8 1 2 2 0 2	3 5 2 11 2 2 2 2 2	3 3 4 2 3 0 3	1 2 0 4 0 2	2 15 13 24 5 9 0 4 4	0 3 0 4 2 1	0 3 0 1 0 3 1 0 2	0 0 1 1 0 0	0 0 0 2 0 0	0 0 0 0 0 1	2 25 20 14 15 6	2 <sup>m</sup>	Shooti FG% 3PT% FT% 4 FG% 3PT% FT% 5 FG% 3PT%	4-16 1-9 3-3 8-14 5-7 0-0 6-15 0-3	25. 11. 10 57. 71. 40. 0.
NO. Name  14 Tatyana Wy 1 Sabrina Hair 5 Blair Green 10 Rhyne How 32 Jaida Roper 15 Chasity Patt 21 Ogechi Any 12 Amanda Pat 44 Nae Nae Co	nes ( ard ( erson agaligbo schal	Min 5 07:40 6 32:05 6 31:30 6 29:20 6 22:52 20:25 10:06 23:48	FG M-A 1-2 5-8 5-8 9-19 2-4 3-8 0-3 1-2 2-3	3P M-A 0-0 3-5 3-5 3-10 1-1 1-4 0-0 0-0 0-0	FT M-A 0-0 2-2 0-0 3-4 0-0 2-2 0-0 2-2 0-0	0 1 4 0 3 1 0 0 2 0	DR 2 1 2 8 1 2 2 0 2 2	3 5 2 11 2 2 2 2 2 2	3 3 4 2 3 0 3 0 2	1 2 0 4 0 2 1 1 1 1	2 15 13 24 5 9 0 4 4	0 3 0 4 2 1 1 3 0	0 3 0 1 0 3 1 0 2	0 0 1 1 0 0 0 2	0 0 0 2 0 0 1 0	0 0 0 0 0 1 0 0	2 25 20 14 15 6 1 8 19	2 <sup>m</sup>	Shooti FG% 3PT% FT% d FG% 3PT% FT% 3PT% FF%	4-16 1-9 3-3 8-14 5-7 0-0 6-15 0-3 4-4	25.1 11.10 57.71.40.1 10
NO. Name  14 Tatyana Wy 1 Sabrina Hair 5 Blair Green 10 Rhyne How. 32 Jaida Roper 15 Chasity Patt 21 Ogechi Any; 12 Amanda Pa; 44 Nae Nae Cc	nes ( ard ( erson agaligbo schal	Min 5 07:40 6 32:05 6 31:30 6 29:20 6 22:52 20:25 10:06 23:48	FG M-A 1-2 5-8 5-8 9-19 2-4 3-8 0-3 1-2	3P M-A 0-0 3-5 3-5 3-10 1-1 1-4 0-0	FT M-A 0-0 2-2 0-0 3-4 0-0 2-2 0-0 2-2 0-0	1 4 0 3 1 0 0 2	2 1 2 8 1 2 2 0 2	3 5 2 11 2 2 2 2 2	3 3 4 2 3 0 3 0 2	1 2 0 4 0 2 1 1 1 1	2 15 13 24 5 9 0 4 4	0 3 0 4 2 1 1 3 0	0 3 0 1 0 3 1 0 2 1	0 0 1 1 0 0 0 2 1	0 0 0 2 0 0 1 0 1	0 0 0 0 0 1 0 0	2 25 20 14 15 6 1 8 19	2 <sup>th</sup>	Shootil FG% 3PT% FT% d FG% 3PT% FT% 3PT% FT% FG% 3PT% FT%	ng By P 4-16 1-9 3-3 8-14 5-7 0-0 6-15 0-3 4-4 10-12 5-6 2-3	25.11.10 57.71.40.110 83.283.266.
NO. Name  14 Tatyana Wy 1 Sabrina Hair 5 Blair Green 10 Rhyne How 32 Jaida Roper 15 Chasity Patt 21 Ogechi Any 12 Amanda Pat 44 Nae Nae Co	nes ( ard ( erson agaligbo schal	Min 5 07:40 6 32:05 6 31:30 6 29:20 6 22:52 20:25 10:06 23:48	FG M-A 1-2 5-8 5-8 9-19 2-4 3-8 0-3 1-2 2-3	3P M-A 0-0 3-5 3-5 3-10 1-1 1-4 0-0 0-0 0-0	FT M-A 0-0 2-2 0-0 3-4 0-0 2-2 0-0 2-2 0-0	0 1 4 0 3 1 0 0 2 0	DR 2 1 2 8 1 2 2 0 2 2	3 5 2 11 2 2 2 2 2 2	3 3 4 2 3 0 3 0 2	1 2 0 4 0 2 1 1 1 1	2 15 13 24 5 9 0 4 4	0 3 0 4 2 1 1 3 0	0 3 0 1 0 3 1 0 2 1	0 0 1 1 0 0 0 2 1	0 0 0 2 0 0 1 0 1	0 0 0 0 0 1 0 0	2 25 20 14 15 6 1 8 19	2 <sup>th</sup>	Shootil FG% 3PT% FT% d FG% 3PT% FG% 3PT% FG% 3PT% FG% 3PT% FG%	ng By P 4-16 1-9 3-3 8-14 5-7 0-0 6-15 0-3 4-4 10-12 5-6 2-3 28-57	eriod 25. 11. 10 57. 71. 40. 0. 10 83. 83. 66. 49.
NO. Name  14 Tatyana Wy 1 Sabrina Hair 5 Blair Green 10 Rhyne How 32 Jaida Roper 15 Chasity Patt 21 Ogechi Any 12 Amanda Pat 44 Nae Nae Co	nes ( ard ( erson agaligbo schal	Min 5 07:40 6 32:05 6 31:30 6 29:20 6 22:52 20:25 10:06 23:48	FG M-A 1-2 5-8 5-8 9-19 2-4 3-8 0-3 1-2 2-3	3P M-A 0-0 3-5 3-5 3-10 1-1 1-4 0-0 0-0 0-0	FT M-A 0-0 2-2 0-0 3-4 0-0 2-2 0-0 2-2 0-0	0 1 4 0 3 1 0 0 2 0	DR 2 1 2 8 1 2 2 0 2 2	3 5 2 11 2 2 2 2 2 2	3 3 4 2 3 0 3 0 2	1 2 0 4 0 2 1 1 1 1	2 15 13 24 5 9 0 4 4	0 3 0 4 2 1 1 3 0	0 3 0 1 0 3 1 0 2 1	0 0 1 1 0 0 0 2 1	0 0 0 2 0 0 1 0 1	0 0 0 0 0 1 0 0	2 25 20 14 15 6 1 8 19	2 <sup>th</sup>	Shootil FG% 3PT% FT% d FG% 3PT% FT% FG% 3PT% FF% FF% FF% FG% 3PT% FG% 3PT% FF% A FG% 3PT%	9 By P 4-16 1-9 3-3 8-14 5-7 0-0 6-15 0-3 4-4 10-12 5-6 2-3 28-57 11-25	25. 11. 10 57. 71. 40. 0. 10 83. 83. 66. 49.
NO. Name  14 Tatyana Wy 1 Sabrina Hair 5 Blair Green 10 Rhyne How 32 Jaida Roper 15 Chasity Patt 21 Ogechi Any 12 Amanda Pat 44 Nae Nae Co	nes ( ard ( erson agaligbo schal	Min 5 07:40 6 32:05 6 31:30 6 29:20 6 22:52 20:25 10:06 23:48	FG M-A 1-2 5-8 5-8 9-19 2-4 3-8 0-3 1-2 2-3	3P M-A 0-0 3-5 3-5 3-10 1-1 1-4 0-0 0-0 0-0	FT M-A 0-0 2-2 0-0 3-4 0-0 2-2 0-0 2-2 0-0	0 1 4 0 3 1 0 0 2 0	DR 2 1 2 8 1 2 2 0 2 2	3 5 2 11 2 2 2 2 2 2	3 3 4 2 3 0 3 0 2	1 2 0 4 0 2 1 1 1 1	2 15 13 24 5 9 0 4 4	0 3 0 4 2 1 1 3 0	0 3 0 1 0 3 1 0 2 1	0 0 1 1 0 0 0 2 1	0 0 0 2 0 0 1 0 1	0 0 0 0 0 1 0 0	2 25 20 14 15 6 1 8 19	2 <sup>th</sup>	Shootil FG% 3PT% FT% 3PT% FG% 3PT% FT% 1 FG%	9 By P 4-16 1-9 3-3 8-14 5-7 0-0 6-15 0-3 4-4 10-12 5-6 2-3 28-57 11-25 9-10	25. 11. 10 57. 71. 40. 0. 10 83. 83. 66. 49. 44.
NO. Name  14 Tatyana Wy 1 Sabrina Hair 5 Blair Green 10 Rhyne How 32 Jaida Roper 15 Chasity Patt 21 Ogechi Any 12 Amanda Pat 44 Nae Nae Co	es ( ard ( erson egaligbo schal	Min F 07:40 3 32:05 3 31:30 3 29:20 3 22:52 20:25 10:06 23:48 22:14	FG M-A 1-2 5-8 5-8 9-19 2-4 3-8 0-3 1-2 2-3	3P M-A 0-0 3-5 3-5 3-10 1-1 1-4 0-0 0-0 0-0	FT M-A 0-0 2-2 0-0 3-4 0-0 2-2 0-0 2-2 0-0	0 1 4 0 3 1 0 0 2 0	DR 2 1 2 8 1 2 2 0 2 2	3 5 2 11 2 2 2 2 2 2	3 3 4 2 3 0 3 0 2	1 2 0 4 0 2 1 1 1 1	2 15 13 24 5 9 0 4 4	0 3 0 4 2 1 1 3 0	0 3 0 1 0 3 1 0 2 1	0 0 1 1 0 0 0 2 1	0 0 0 2 0 0 1 0 1	0 0 0 0 0 1 0 0	2 25 20 14 15 6 1 8 19	2 <sup>th</sup>	Shootil FG% 3PT% FT% 3PT% FG% 3PT% FT% 1 FG%	9 By P 4-16 1-9 3-3 8-14 5-7 0-0 6-15 0-3 4-4 10-12 5-6 2-3 28-57 11-25	25. 11. 10 57. 71. 40. 0. 10 83. 83. 66. 49. 44.
NO. Name  14 Tatyana Wy 1 Sabrina Haii 5 Blair Green 10 Rhyne How 32 Jaida Roper 15 Chasily Patt 21 Ogechi Any: 12 Amanda Pat 44 Nae Nae Co- Team Totals	es ( ard ( erson spaligbo schal	Min F 07:40 3 32:05 3 31:30 3 29:52 3 29:52 10:06 23:48 22:14	FG M-A 1-2 5-8 5-8 9-19 2-4 3-8 0-3 1-2 2-3	3P MAA 0-0 3-5 3-5 3-10 1-1 1-4 0-0 0-0 0-0	FT M-A 0-0 2-2 0-0 3-4 0-0 2-2 0-0 2-2 0-0 5 9-10	0R 1 4 0 3 1 0 0 2 0 0 11	DR 2 1 2 8 1 2 2 0 2 2 22	3 5 2 11 2 2 2 2 2 2 33	3 3 4 2 3 0 3 0 2	FD 1 2 0 4 0 2 1 1 1 1 1 1 1 1 2	2 15 13 24 5 9 0 4 4 0 76	0 3 0 4 2 1 1 3 0	0 3 0 1 0 3 1 0 2 1 1 1	0 0 1 1 0 0 0 2 1	0 0 0 2 0 0 1 0 1	8A 0 0 0 0 0 0 0 0 0 0 0 0 1 1 0 0	2 25 20 14 15 6 1 8 19	2 <sup>th</sup>	Shootil FG% 3PT% FT% 3PT% FG% 3PT% FT% 1 FG%	9 By P 4-16 1-9 3-3 8-14 5-7 0-0 6-15 0-3 4-4 10-12 5-6 2-3 28-57 11-25 9-10	25. 11. 10 57. 71. 40. 0. 10 83. 83. 66. 49. 44.
NO. Name  14 Tatyana Wy 1 Sabrina Haii 5 Blair Green 10 Rhyne How 32 Jaida Roper 15 Chasity Patt 21 Ogechi Any; 12 Amanda Pat 44 Nae Nae Cc Team Totals	res (card (c	Min F 07:40 3 32:05 3 31:30 3 29:52 20:25 10:06 23:48 22:14 UK	FG M-A 1-2 5-8 5-8 9-19 2-4 3-8 0-3 1-2 2-3 28-57	3P M-A 0-0 3-5 3-5 3-10 1-1 1-4 0-0 0-0 0-0	FT M-A 0-0 2-2 0-0 3-4 0-0 2-2 0-0 2-2 0-0 5 9-10	0R 1 4 0 3 1 0 0 2 0 0 11	DR 2 1 2 8 1 2 2 0 2 2 2 22 22	3 5 2 11 2 2 2 2 2 2 2 3 3	3 3 4 2 3 0 3 0 2	FD 1 2 0 4 0 2 1 1 1 1 1 1 2	2 15 13 24 5 9 0 4 4 0 76	0 3 0 4 2 1 1 3 0	0 3 0 1 0 3 1 0 2 1 1 1 1 echr	0 0 1 1 0 0 2 1 5	0 0 0 2 0 0 1 0 1	8A 0 0 0 0 0 0 0 0 0 0 0 1 0 0 0	2 25 20 14 15 6 1 8 19	2 <sup>th</sup>	Shootil FG% 3PT% FT% 3PT% FG% 3PT% FT% 1 FG%	9 By P 4-16 1-9 3-3 8-14 5-7 0-0 6-15 0-3 4-4 10-12 5-6 2-3 28-57 11-25 9-10	25. 11. 10 57. 71. 40. 0. 10 83. 83. 66. 49. 44.
NO. Name  14 Tatyana Wy 1 Sabrina Haii 5 Blair Green 10 Rhyne How 32 Jaida Rope 15 Chasity Pat 12 Ogechi Any; 12 Amanda Pat 44 Nae Nae Ce Team Totals  Biggest lead  Best Scoring Ru	TAM 2 (158.37) 2 n 6 (150.00) 10 (150.00)	Min F 07:40 3 32:05 3 31:30 3 29:52 3 29:52 10:06 23:48 22:14	FG M-A 1-2 5-8 5-8 9-19 2-4 3-8 0-3 1-2 2-3 28-57	3P M.A. 0-0 0-0 3-5 3-10 1-1 1-4 0-0 0-0 0-0 0-0 0-1 11-2 0-1 0-1 11-2 0-1	FT M-A 0-0 2-2 0-0 3-4 0-0 2-2 0-0 2-2 0-0 5 9-10	0R 1 4 0 3 1 0 0 2 0 0	DR 2 1 1 2 8 1 1 2 2 0 2 2 2 2 2 2 2 2 2 4 MM 13 24	TOT 3 5 2 11 2 2 2 2 2 2 3 3 3 UK 23 22	3 3 4 2 3 0 0 2 2 20 P	FD 1 2 0 4 0 2 1 1 1 1 12	2 15 13 24 5 9 0 4 4 0 76	0 3 0 4 2 1 1 3 0 To	0 3 0 1 0 3 1 0 2 1 1 1 1 1 1 1 1 1 1 1 1 1 1 1 1 1	0 0 1 1 0 0 0 2 1 1 5 iical	85 0 0 0 2 0 0 1 1 0 1	8A 0 0 0 0 0 0 0 0 0 0 0 1 0 0 0	2 25 20 14 15 6 1 8 19	2 <sup>th</sup>	Shootil FG% 3PT% FT% 3PT% FG% 3PT% FT% 1 FG%	9 By P 4-16 1-9 3-3 8-14 5-7 0-0 6-15 0-3 4-4 10-12 5-6 2-3 28-57 11-25 9-10	25. 11. 10 57. 71. 40. 0. 10 83. 83. 66. 49. 44.
NO. Name  14 Tatyana Wy 1 Sabrina Haii 5 Blair Green 10 Rhyne How 13 Jaida Roper 15 Chasily Pal 12 Amanda Par 14 Nae Nae Co Team Totals  Biggest lead Best Scoring Ru Lead Changes	TAM 2 (1 <sup>41</sup> 8.37) 2 (1 <sup>41</sup> 8.37) 8 (1 <sup>41</sup> 0.30) 1 8 (1 <sup>41</sup> 0.30)	Min F 07:40 3 32:05 3 31:30 3 29:52 20:25 10:06 23:48 22:14 UK	FG M-A 1-2 5-8 5-8 9-19 2-4 3-8 0-3 1-2 2-3 28-57 Fill Fill Fill Fill Fill Fill Fill Fil	3P M.A. 0-0 3-5 3-10 1-1 1-4 0-0 0-0 0-0 11-2 0-0 0-0 0-0 0-0 0-0 0-0 0-0 0-0 0-0 0	FT M-A 0-0 0-0 2-2 0-0 0-0 0-0 2-2 0-0 0-0 5 9-10 from	0R 1 4 0 3 1 0 0 2 0 0	DR 2 1 1 2 8 1 1 2 2 0 0 2 2 2 2 2 2 2 2 2 4 11 1 1 1 1 1 1 1 1	TOT 3 5 2 11 2 2 2 2 2 2 2 33 3 S S S S S S S S S S	3 3 4 2 3 0 0 2 2 20 P	FD 1 2 0 4 0 2 1 1 1 1 12	2 15 13 24 5 9 0 4 4 0 76	0 3 0 4 2 1 1 3 0	0 3 0 1 0 3 1 0 2 1 1 1 1 echr	0 0 1 1 0 0 2 1 5	85 0 0 0 2 0 0 1 0 1	8A 0 0 0 0 0 0 0 0 0 0 0 1 0 0 0	2 25 20 14 15 6 1 8 19	2 <sup>th</sup>	Shootil FG% 3PT% FT% 3PT% FG% 3PT% FT% 1 FG%	9 By P 4-16 1-9 3-3 8-14 5-7 0-0 6-15 0-3 4-4 10-12 5-6 2-3 28-57 11-25 9-10	25. 11. 10 57. 71. 40. 0. 10 83. 83. 66. 49. 44.
NO. Name  14 Tatyana Wy 1 Sabrina Haii 5 Blair Green 10 Rhyne How 32 Jaida Rope 15 Chasity Pat 12 Ogechi Any; 12 Amanda Pat 44 Nae Nae Ce Team Totals  Biggest lead  Best Scoring Ru	TAM 2 (158.37) 2 n 6 (150.00) 10 (150.00)	Min F 07:40 3 32:05 3 31:30 3 29:52 20:25 10:06 23:48 22:14 UK	FG M-A 1-2 5-8 5-8 9-19 2-4 3-8 0-3 1-2 2-3 28-57 Fi Fi Fi	3P M.A. 0-0 0-0 3-5 3-10 1-1 1-4 0-0 0-0 0-0 0-0 0-1 11-2 0-1 0-1 11-2 0-1	FT M-A 0-0 0-0 2-2 0-0 0-0 0-0 2-2 0-0 0-0 5 9-10 from	0R 1 4 0 3 1 0 0 2 0 0	DR 2 1 1 2 8 1 1 2 2 0 2 2 2 2 2 2 2 2 2 4 MM 13 24	TOT 3 5 2 11 2 2 2 2 2 2 3 3 3 UK 23 22	3 3 4 2 3 0 3 0 2 2 20 P	FD 1 2 0 4 0 2 1 1 1 1 12	2 15 13 24 5 9 0 4 4 0 76	0 3 0 4 2 1 1 3 0 To	0 3 0 1 0 3 1 0 2 1 1 1 1 1 1 1 1 1 1 1 1 1 1 1 1 1	0 0 1 1 0 0 0 2 1 1 5 iical	85 0 0 0 2 0 0 1 1 0 1	8A 0 0 0 0 0 0 0 0 0 0 0 1 0 0 0	2 25 20 14 15 6 1 8 19	2 <sup>th</sup>	Shootil FG% 3PT% FT% 3PT% FG% 3PT% FT% 1 FG%	9 By P 4-16 1-9 3-3 8-14 5-7 0-0 6-15 0-3 4-4 10-12 5-6 2-3 28-57 11-25 9-10	25.7 11. 100 57. 71.7 40.0 100 83.2 83.2 66. 49. 44.9

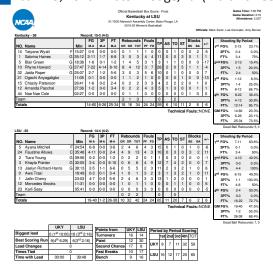
#### LIVESTATS

Notables: Two Wildcats scored 20+ points in the game marking the first time UK has accomplished that since Maci Morris and Rhyne Howard each had 20+ at Texas A&M on Jan. 27, 2019 ... UK scored 31 points off Florida turnovers, marking the 13th time this season UK has scored 20 or more points off opponent turnovers. UK has forced Florida into 25 turnovers, marking the 12th time UK has forced 20 or more turnovers.

18

## KENTUCKY 59, LSU 65 - FINAL

## Jan. 19, 2020 • Baton Rouge, La. (Maravich Center)



## ... LIVESTATS

Notables: UK scored just 16 points in the first half, its fewest since scoring 16 against LSU on March 3, 2012 in the SEC Tournament in Nashville, Tenn ... Kentucky went the final 8:39 in the third quarter without a field goal ... Kentucky went just 14-of-60 from the field in the game, which was its lowest percentage this season from the field ... UK hit a season high 25 free throws in the game.

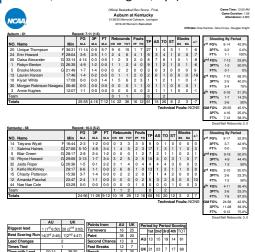
#### EVENTATS

Notables: Thursday's win was UK's first over a top-12 ranked team since defeating No. 11 Texas A&M on Feb. 28, 2016 in College Station ... Kentucky hit 11 3-pointers in the game, marking the ninth time this season UK has hit 10 or more 3s in a game with UK sitting 8-1 in those games ... The Aggies entered the game averaging 43.6 rebounds per game with a +11.9-rebounding margin but the Wildcats out rebounded TAMU 33-29.

19

## KENTUCKY 68, AUBURN 61 - FINAL

### Jan. 27, 2020 • Lexington, Ky. (Memorial Coliseum)



#### **UVESTATS**

Notables: The Wildcats had their biggest lead of the game at 42-22 with 3:02 to go in the second quarter but could not sustain that momentum as Auburn answered with a 29-9 run over the next 14 minutes of the game – spanning three quarters – to tie the game 51-51 with 8:40 to go ... The Wildcats only scored seven points in the third quarter, which tied its fewest points scored in a quarter this season.



## **Z**()

## KENTUCKY 62, MISSOURI 47 - FINAL

Jan. 30, 2020 • Columbia, Mo. (Mizzou Arena)

Kentucky vs Mizzou
1/30/20 6 pm CT at Columbia, Mo. (Mizzou Arena)

## Kentucky 62 • 17-3, 6-2 SEC Total 3-Ptr

			Iotai	3-Ptr		Red	oun	as .							
22	Player		FG-FGA	FG-FGA	FT-FTA	Off I	Def	Tot	PF	TP	Α	TO	Blk	Stl	Min
01	Haines, Sabrina	*	4-9	0-4	1-1	0	0	0	3	9	2	3	0	4	22
05	Green, Blair	*	4-6	2-3	1-2	2	5	7	1	11	1	0	1	3	31
12	Paschal, Amanda	*	8-14	1-2	1-2	1	4	5	3	18	3	2	0	0	37
14	Wyatt, Tatyana	*	1-2	0-0	2-3	0	0	0	0	4	0	0	0	1	14
32	Roper, Jaida	*	3-5	1-1	0-0	1	3	4	3	7	3	4	0	2	21
03	McKinney, KeKe		0-4	0-2	1-2	1	5	6	4	1	1	2	0	0	30
15	Patterson, Chasity		5-9	0-2	2-2	0	2	2	4	12	1	2	0	1	20
34	King, Emma		0-5	0-2	0-0	0	1	1	0	0	0	0	0	1	12
44	Cole, Nae Nae		0-1	0-0	0-0	1	1	2	1	0	0	0	0	0	13
	Team					0	4	4							
	Totals		25-55	4-16	8-12	6	25	31	19	62	11	13	1	12	200
1st	t - FG %: 5-14 35.7% 2 3FG %: 1-3 33.3% FT %: 0-0 0.0%	nd: 10-15 1-4 2-3	66.7% 25.0% 66.7%	3rd: 4-12 1-4 4-6	33.3% 25.0% 66.7%	4th:	6-1-5 1-5 2-3	21	2.9% 0.0% 5.7%	Game	e: 25- 4- 8-	16	45.5% 25.0% 66.7%		Deadball ebounds 1

#### Mizzou 47 • 5-16, 2-6 SEC

	•		Total	3-Ptr		Reb	oun	ds							
22	Player		FG-FGA	FG-FGA	FT-FTA	Off	Def	Tot	PF	TP	Α	TO	Blk	Stl	Min
13	Schuchts, Hannah	*	0-2	0-2	0-0	0	1	1	1	0	0	1	2	0	16
22	Roundtree, Jordan	*	2-4	0-1	0-0	1	5	6	2	4	0	0	0	0	21
23	Smith, Amber	*	5-15	0-3	2-2	3	4	7	3	12	0	5	0	1	32
24	Chavis, Jordan	*	1-5	1-4	0-0	0	2	2	1	3	1	3	0	1	27
33	Blackwell, Aijha	*	5-13	0-4	7-10	2	7	9	2	17	2	4	2	3	38
10	Green, Nadia		0-2	0-0	0-0	1	0	1	2	0	2	1	0	1	16
11	Troup, Haley		0-1	0-1	0-0	1	1	2	0	0	2	1	0	0	16
12	Brown, Elle		0-0	0-0	0-0	0	0	0	1	0	0	0	0	0	4
43	Frank, Hayley		2-7	1-3	6-6	2	5	7	3	11	0	4	0	1	30
	Team					1	2	3				1			
	Totals		15-49	2-18	15-18	11	27	38	15	47	7	20	4	7	200
1st	- FG %: 2-8 25.0% 3FG %: 0-4 0.0% FT %: 3-4 75.0%	2nd: 4-17 0-4 2-2	23.5% 0.0% 100.0%	3rd: 5-15 1-6 3-4	33.3% 16.7% 75.0%	4th:	4-9 1-4 7-8	2	4.4% 5.0% 7.5%	Game:	15- 2- 15-	18	30.6% 11.1% 83.3%		Deadball ebounds 1

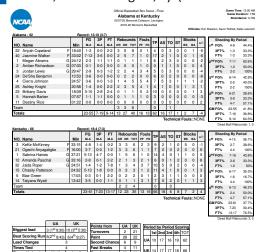
Score by periods	1st	2nd	3rd	4th	Total
Kentucky	11	23	13	15	62
Mizzou	7	10	14	16	47

Notables: UK started the second quarter on a 9-0 run and put together a dominating performance in the quarter on both sides of the ball ... The Wildcats held the Tigers without a field from 9:14 in the first quarter to 6:31 in the second quarter, which is 12:43 without a field goal ... Senior guard Amanda Paschal scored a career high 18 points in the game with five rebounds and three assists This was the first time in her career that Blair Green has led UK in rebounds

## 22

## KENTUCKY 66, ALABAMA 62 - FINAL

## Feb. 6, 2020 • Lexington, Ky. (Memorial Coliseum)



#### <u>LIVESTATS</u>

Notables: The Wildcats had 18 assists in the game, which was a season high for assists in an SEC game  $\dots$  The Wildcats only committed six turnovers in the game, which tied a season-low  $\dots$  UK had seven blocks in the game, which tied a season-high in blocks and was the most in an SEC game for UK this season ... Kentucky has now won nine straight games against Alabama ... Ogechi Anyagaligbo scored first for UK for the first time this season.

## KENTUCKY 62, FLORIDA 70 - FINAL

## Feb. 2, 2020 • Lexington, Ky. (Memorial Coliseum)

NC	CAA,						FI	Basketbi orida a 0 Memoria 119-20 Wo	t Ke	ntu	cky Lexin								Game D Atten	ime: 6:00 f uration: 2: dance: 5,0
Inch	da - 70		P.	cord: 1	2.10 (2.	6)										Offic	ista: T	ina Napier, Luis	Gonzalez,	Dawn Mar
1011	04 - 70		ne	FG	3P	FT	Rel	bounds	Fo	uls	TР	ΔS	τo	ST	Bk	cks	+/-	Shooti	ng By P	eriod
NO.	. Name		Min	M-A	M-A	M-A	OR	DR TOT	PF	FD	IP	AS	10	51	BS	BA	+/-	1 <sup>st</sup> FG%	4-11	36.4%
12		F	28:51	5-6	0-0	2-5	5	7 12	3	4	12	0	1	3	1	0	21	3PT%	0.4	0.0%
1	Kiara Smith	G		2-5	0-0	4-6	3	3 6	3	7	8	5	5	0	0	0	5	FT%	1-2	50%
3	Lavender Brigg		39:14	7-20	3-7	1-3	4	9 13	1	5	18	6	7	0	0	0	10	2nd FG%	2-14	14.3%
	Kristina Moore		14:56	0-1	0-1	3-4	0	2 2	2	2	3	1	1	0	0	0	0	3PT%	1-5	20.0%
	Nina Rickards	G	27:12	4-8	2-3	2-2	1	1 2	3	1	12	3	3	0	1	0	7	FT%	5-8	62.5%
	Faith Dut		11:09	0-1	0-0	0-0	1	0 1	2	0	0	0	0	0	0	1	-13	3rd FG%	8-13	61.5%
	Emanuely de 0	Oliveira	19:59	1-3	0-1	4-6	1	3 4	1	5	6	1	1	0	0	0	8	3PT%	3-5	60.0%
	Ariel Johnson		11:23	0-1	0-1	2-4	0	0 0	4	3	2	1	1	0	0	0	2	FT%	5-7	71.4%
	Brylee Bartran	1	17:34	3-7	3-7	0-0	0	2 2	2	0	9	0	3	0	0	0	0	4th FG%	8-14	57.1%
Tea							2	1 3	_		0	_	2					3PT%	4-6	66.7%
Tota	nis			22-52	8-20	18-30	17	28 45	22	27	70	17	24	3	2	1	8	FT%	7-13	53.8%
											Tec	hnic	al Fo	uls:	Coa	ch 1	1:22		22-52	42.3%
																		3PT%	8-20	40.0%
Cent	ucky - 62		Re	cord: 1	7-4 (6-3 3P		Re	hounds	IFe	uls					Ri	ncks				60.0% unds: 10,
NO.	. Name		Min	FG M-A	3P M-A	FT M-A	OR		PF	uls FD	ΤP	AS	то	ST	BS	ocks BA	<b>4/-</b>	Shooti	ng By P	unds: 10, eriod 33.3%
NO.	. Name Tatyana Wyatt		Min 14:20	FG M-A 0-4	3P M-A 0-2	FT M-A 1-2	OR 0	DR TO	PF 5	FD 2	1	0	0	0	0	BA 1	-6	Shooti 1 <sup>st</sup> FG% 3PT%	ing By P 5-15 0-4	unds: 10, eriod 33.3% 0.0%
NO. 14 1	Name Tatyana Wyatt Sabrina Haine	s G	Min 14:20 18:02	FG M-A 0-4 2-6	3P M-A 0-2 0-1	FT M-A 1-2 1-2	0 3	1 1 1 4	5 5	2 2	1 5	0 2	0 2	0	0	1 1	-6 -6	Shooti 1 <sup>st</sup> FG% 3PT% FT%	5-15 0-4 7-10	unds: 10, eriod 33.3% 0.0% 70%
14 1 5	Name Tatyana Wyatt Sabrina Haines Blair Green	s G	Min 14:20 18:02 20:39	FG M-A 0-4 2-6 0-6	3P M-A 0-2 0-1 0-3	FT M-A 1-2 1-2 0-0	0 3 1	DR TO	5 5 3	2 2 0	1 5 0	0 2 0	0 2	0 0	0 0	1 1 0	-6 -6 1	Shooti 1 <sup>st</sup> FG% 3PT%	ing By P 5-15 0-4	unds: 10, eriod 33.3% 0.0%
NO. 14 1 5	. Name Tatyana Wyatt Sabrina Haine: Blair Green Amanda Pasci	s G G hal G	Min 14:20 18:02 20:39 34:20	FG M-A 0-4 2-6 0-6 1-2	3P M-A 0-2 0-1 0-3 0-0	FT M-A 1-2 1-2 0-0 2-5	0 3 1 2	1 1 1 1 1 4 1 2 6 8	5 5 3	2 2 0 4	1 5 0 4	0 2 0 2	0 2 1 2	0 0 3	0 0 0 0	1 1 0 0	-6 -6 1 -1	Shooti 1st FG% 3PT% FT% 2nd FG% 3PT%	ng By P 5-15 0-4 7-10 5-13 1-3	unds: 10, eriod 33.3% 0.0% 70% 38.5% 33.3%
NO. 14 1 5 12 32	. Name Tatyana Wyatt Sabrina Haines Blair Green Amanda Pasci Jaida Roper	s G G hal G	Min 14:20 18:02 20:39 34:20 36:05	FG M-A 0-4 2-6 0-6 1-2 5-13	3P M-A 0-2 0-1 0-3 0-0 1-3	FT M-A 1-2 1-2 0-0 2-5 4-8	0 3 1 2	1 1 1 4 1 2 6 8 4 5	5 5 3 3	2 2 0 4 9	1 5 0 4 15	0 2 0 2	0 2 1 2	0 0 3 1	0 0 0 0 0	1 1 0 0	-6 -6 1 -1	Dead is Shooti 1st FG% 3PT% FT% 2nd FG% 3PT% FT%	5-15 0-4 7-10 5-13 1-3	unds: 10, eriod 33.3% 0.0% 70% 38.5% 33.3% 33.3%
NO. 14 1 5 12 32 3	Name Tatyana Wyatt Sabrina Haine: Blair Green Amanda Pasci Jaida Roper KeKe McKinne	s G G hal G	Min 14:20 18:02 20:39 34:20 36:05 24:14	FG M-A 0-4 2-6 0-6 1-2 5-13 3-5	3P M-A 0-2 0-1 0-3 0-0 1-3 1-3	FT M-A 1-2 1-2 0-0 2-5 4-8 1-2	0 3 1 2 1 3	1 1 1 4 1 2 6 8 4 5 1 4	5 5 3 3 1 4	2 2 0 4 9	1 5 0 4 15 8	0 2 0 2 1	0 2 1 2 1 3	0 0 0 3 1	0 0 0 0 0 1	1 1 0 0 0	-6 -6 1 -1 -7 -8	Shooti 1st FG% 3PT% FT% 2nd FG% 3PT% FT% 3PT% 3PT%	ng By P 5-15 0-4 7-10 5-13 1-3 1-3 7-14	unds: 10, eriod 33.3% 0.0% 70% 38.5% 33.3% 50.0%
NO. 14 1 5 12 32 3 15	Name Tatyana Wyatt Sabrina Haine: Blair Green Amanda Pasci Jaida Roper KeKe McKinne Chasity Patten	s G G hal G By son	Min 14:20 18:02 20:39 34:20 36:05 24:14 29:02	FG M-A 0-4 2-6 0-6 1-2 5-13 3-5 9-19	3P M-A 0-2 0-1 0-3 0-0 1-3 1-3 1-7	FT M-A 1-2 1-2 0-0 2-5 4-8 1-2 6-8	0 3 1 2 1 3 0	DR TO	5 5 3 3 1 4	2 2 0 4 9 1 3	1 5 0 4 15 8 25	0 2 0 2 1 1	0 2 1 2 1 3 3	0 0 0 3 1 1	0 0 0 0 0 1	1 1 0 0 0 0	-6 -6 1 -1 -7 -8 -7	Shooti 1st FG% 3PT% FT% 2nd FG% 3PT% FT% 3PT% 3PT% 3PT%	3all Rebo ing By P 5-15 0-4 7-10 5-13 1-3 1-3 7-14 1-6	unds: 10, eriod 33.3% 0.0% 70% 38.5% 33.3% 50.0% 16.7%
NO. 14 1 5 12 32 3 15 21	Name Tatyana Wyatt Sabrina Hainer Blair Green Amanda Pascl Jaida Roper KeKe McKinne Chasity Patter Ogechi Anyag	s G G hal G By son	Min 14:20 18:02 20:39 34:20 36:05 24:14 29:02 19:19	FG M-A 0-4 2-6 0-6 1-2 5-13 3-5 9-19 2-2	3P M-A 0-2 0-1 0-3 0-0 1-3 1-3 1-7 0-0	FT M-A 1-2 1-2 0-0 2-5 4-8 1-2 6-8 0-0	0 3 1 2 1 3 0	DR TO	5 5 3 3 1 4 4	2 2 0 4 9 1 3	1 5 0 4 15 8 25 4	0 2 0 2 1 1 2	0 2 1 2 1 3 3	0 0 0 3 1 1 4	0 0 0 0 0 1 0	1 1 0 0 0 0 0	-6 -6 1 -1 -7 -8 -7	Dead 6 Shooti 1st FG% 3PT% FT% 2nd FG% 3PT% FT% 3rd FG% 3PT% FT%	5-15 0-4 7-10 5-13 1-3 1-3 7-14 1-6 2-4	unds: 10, eriod 33.3% 0.0% 70% 38.5% 33.3% 50.0% 16.7% 50%
NO. 14 1 5 12 32 3 15 21 44	Name Tatyana Wyatt Sabrina Hainer Blair Green Amanda Pasci Jaida Roper KeKe McKinne Chasity Patter Ogechi Arryag Nae Nae Cole	s G G hal G By son	Min 14:20 18:02 20:39 34:20 36:05 24:14 29:02 19:19 01:20	FG M-A 0-4 2-6 0-6 1-2 5-13 3-5 9-19 2-2 0-0	3P M-A 0-2 0-1 0-3 0-0 1-3 1-7 0-0 0-0	FT M-A 1-2 1-2 0-0 2-5 4-8 1-2 6-8 0-0 0-0	0 3 1 2 1 3 0 0	DR TO	5 5 3 3 1 4 4 1	2 2 0 4 9 1 3 0	1 5 0 4 15 8 25 4 0	0 2 0 2 1 1 2 0	0 2 1 2 1 3 3 2 0	0 0 3 1 1 4 0	0 0 0 0 0 1 0 0	1 1 0 0 0 0 0 0	-6 -6 1 -1 -7 -8 -7 -2 0	Dead 6 Shooti 1st FG% 3PT% FT% 2nd FG% 3PT% FT% 3PT% FT% 4th FG%	5-15 0-4 7-10 5-13 1-3 1-3 7-14 1-6 2-4 5-16	unds: 10, eriod 33.3% 0.0% 70% 38.5% 33.3% 50.0% 16.7% 50% 31.3%
NO. 14 1 5 12 32 3 15 21 44 34	Name Tatyana Wyall Sabrina Haine: Sabrina Haine: Blair Green Amanda Pasci Jaida Roper KeKe McKinne Chasity Patten Ogechi Anyag; Nae Nae Cole Emma King	s G G hal G By son	Min 14:20 18:02 20:39 34:20 36:05 24:14 29:02 19:19	FG M-A 0-4 2-6 0-6 1-2 5-13 3-5 9-19 2-2	3P M-A 0-2 0-1 0-3 0-0 1-3 1-3 1-7 0-0	FT M-A 1-2 1-2 0-0 2-5 4-8 1-2 6-8 0-0	0 3 1 2 1 3 0 0 0	DR TO	5 5 3 3 1 4 4	2 2 0 4 9 1 3	1 5 0 4 15 8 25 4 0	0 2 0 2 1 1 2	0 2 1 2 1 3 3 2 0	0 0 0 3 1 1 4	0 0 0 0 0 1 0	1 1 0 0 0 0 0	-6 -6 1 -1 -7 -8 -7	Dead is Shooti 1st FG% 3PT% FT% 3PT% 5FG% 3PT% FF% 3PT% 4th FG% 3PT% 4th FG% 3PT%	ng By P 5-15 0-4 7-10 5-13 1-3 7-14 1-6 2-4 5-16	unds: 10, eriod 33.3% 0.0% 70% 38.5% 33.3% 50.0% 16.7% 50% 31.3% 14.3%
NO. 14 1 5 12 32 3 15 21 44 34	Name Tatyana Wyatt Sabrina Hainer Blair Green Amanda Pasci Jaida Roper KeKe McKinne Chasity Patten Ogechi Arnyag Nae Nae Cole Emma King	s G G hal G By son	Min 14:20 18:02 20:39 34:20 36:05 24:14 29:02 19:19 01:20	FG M-A 0-4 2-6 0-6 1-2 5-13 3-5 9-19 2-2 0-0 0-1	3P M-A 0-2 0-1 0-3 0-0 1-3 1-7 0-0 0-0 0-1	FT M-A 1-2 1-2 0-0 2-5 4-8 1-2 6-8 0-0 0-0	0 3 1 2 1 3 0 0 0 0	DR TO: 1 1 1 4 1 2 6 8 4 5 1 4 0 0 1 1 0 0 0 0 0 2	5 5 3 1 4 4 1 1	2 2 0 4 9 1 3 0 0	1 5 0 4 15 8 25 4 0 0	0 2 0 2 1 1 2 0 0	0 2 1 2 1 3 3 2 0 0	0 0 0 3 1 1 4 0 0	0 0 0 0 0 1 0 0 0	1 1 0 0 0 0 0 0 0 0 0 0 0	-6 -6 1 -1 -7 -8 -7 -2 0 -4	Dead 6 Shooti 1st FG% 3PT% 2nd FG% 3PT% FT% 3rd FG% 3PT% 4sh FG% 3PT% 4sh FG% 3PT% 4sh FG% 3PT%	ng By P 5-15 0-4 7-10 5-13 1-3 1-3 7-14 1-6 2-4 5-16 1-7 5-10	unds: 10, eriod 33.3% 0.0% 70% 38.5% 33.3% 50.0% 16.7% 50% 31.3% 14.3%
NO. 14 1 5 12 32 3 15 21 44 34	Name Tatyana Wyatt Sabrina Hainer Blair Green Amanda Pasci Jaida Roper KeKe McKinne Chasity Patten Ogechi Arnyag Nae Nae Cole Emma King	s G G hal G By son	Min 14:20 18:02 20:39 34:20 36:05 24:14 29:02 19:19 01:20	FG M-A 0-4 2-6 0-6 1-2 5-13 3-5 9-19 2-2 0-0	3P M-A 0-2 0-1 0-3 0-0 1-3 1-7 0-0 0-0 0-1	FT M-A 1-2 1-2 0-0 2-5 4-8 1-2 6-8 0-0 0-0	0 3 1 2 1 3 0 0 0	DR TO	5 5 3 3 1 4 4 1	2 2 0 4 9 1 3 0	1 5 0 4 15 8 25 4 0	0 2 0 2 1 1 2 0 0	0 2 1 2 1 3 3 2 0 0	0 0 0 3 1 1 4 0 0	0 0 0 0 0 0 1 0 0 0 0 0	1 1 0 0 0 0 0 0 0 0 0 0 0 0 0 0 0 0 0 0	-6 -6 1 -1 -7 -8 -7 -2 0 -4	Dead 6 Shoot 14 FG% 3PT% FT% 2nd FG% 3PT% FT% 3nd FG% 3PT% FT% 4th FG% 3PT% FT% GM FG%	ng By P 5-15 0-4 7-10 5-13 1-3 1-3 7-14 1-6 2-4 5-16 1-7 5-10 22-58	unds: 10, eriod 33.3% 0.0% 70% 38.5% 33.3% 50.0% 16.7% 50% 31.3% 14.3% 50% 37.9%
NO. 14 1 5 12 32 3 15 21 44 34	Name Tatyana Wyatt Sabrina Hainer Blair Green Amanda Pasci Jaida Roper KeKe McKinne Chasity Patten Ogechi Arnyag Nae Nae Cole Emma King	s G G hal G By son	Min 14:20 18:02 20:39 34:20 36:05 24:14 29:02 19:19 01:20	FG M-A 0-4 2-6 0-6 1-2 5-13 3-5 9-19 2-2 0-0 0-1	3P M-A 0-2 0-1 0-3 0-0 1-3 1-7 0-0 0-0 0-1	FT M-A 1-2 1-2 0-0 2-5 4-8 1-2 6-8 0-0 0-0	0 3 1 2 1 3 0 0 0 0	DR TO: 1 1 1 4 1 2 6 8 4 5 1 4 0 0 1 1 0 0 0 0 0 2	5 5 3 1 4 4 1 1	2 2 0 4 9 1 3 0 0	1 5 0 4 15 8 25 4 0 0	0 2 0 2 1 1 2 0 0	0 2 1 2 1 3 3 2 0 0	0 0 0 3 1 1 4 0 0	0 0 0 0 0 0 1 0 0 0 0 0	1 1 0 0 0 0 0 0 0 0 0 0 0 0 0 0 0 0 0 0	-6 -6 1 -1 -7 -8 -7 -2 0 -4	Doad E Shoot  Shoot  1st F6% 3PT% FT% 2nd F6% 3PT% 5T% 4th F6% 3PT% 6M F6% GM F6% 5PT%	ng By P 5-15 0-4 7-10 5-13 1-3 1-3 7-14 1-6 2-4 5-16 1-7 5-10 22-58 3-20	unds: 10, eriod 33.3% 0.0% 70% 38.5% 33.3% 50.0% 16.7% 50% 31.3% 14.3% 50% 37.9%
NO. 14 1 5 12 32 3 15 21 44 34	Name Tatyana Wyatt Sabrina Hainer Blair Green Amanda Pasci Jaida Roper KeKe McKinne Chasity Patten Ogechi Arnyag Nae Nae Cole Emma King	s G G hal G By son	Min 14:20 18:02 20:39 34:20 36:05 24:14 29:02 19:19 01:20	FG M-A 0-4 2-6 0-6 1-2 5-13 3-5 9-19 2-2 0-0 0-1	3P M-A 0-2 0-1 0-3 0-0 1-3 1-7 0-0 0-0 0-1	FT M-A 1-2 1-2 0-0 2-5 4-8 1-2 6-8 0-0 0-0	0 3 1 2 1 3 0 0 0 0	DR TO: 1 1 1 4 1 2 6 8 4 5 1 4 0 0 1 1 0 0 0 0 0 2	5 5 3 1 4 4 1 1	2 2 0 4 9 1 3 0 0	1 5 0 4 15 8 25 4 0 0	0 2 0 2 1 1 2 0 0	0 2 1 2 1 3 3 2 0 0	0 0 0 3 1 1 4 0 0	0 0 0 0 0 0 1 0 0 0 0 0	1 1 0 0 0 0 0 0 0 0 0 0 0 0 0 0 0 0 0 0	-6 -6 1 -1 -7 -8 -7 -2 0 -4	Dead 6 Shoote 144 FG% 3PT% FT% 2nd FG% 3PT% FT% 3rd FG% 3PT% FT% 4th FG% 3PT% FT% GM FG% 3PT% FT%	ng By P 5-15 0-4 7-10 5-13 1-3 1-3 7-14 1-6 2-4 5-16 1-7 5-10 22-58 3-20 15-27	unds: 10, erlod 33.3% 0.0% 70% 38.5% 33.3% 50.0% 16.7% 50% 31.3% 14.3% 50.9% 15.0% 55.6%
NO. 14 1 5 12 32 3 15 21 44 34	Name Tatyana Wyatt Sabrina Hainer Blair Green Amanda Pasci Jaida Roper KeKe McKinne Chasity Patten Ogechi Arnyag Nae Nae Cole Emma King	s G G hal G By son	Min 14:20 18:02 20:39 34:20 36:05 24:14 29:02 19:19 01:20	FG M-A 0-4 2-6 0-6 1-2 5-13 3-5 9-19 2-2 0-0 0-1	3P M-A 0-2 0-1 0-3 0-0 1-3 1-7 0-0 0-0 0-1	FT M-A 1-2 1-2 0-0 2-5 4-8 1-2 6-8 0-0 0-0 0-0	0 3 1 2 1 3 0 0 0 0	1 1 1 1 1 4 1 2 6 8 4 5 1 4 0 0 0 1 1 1 0 0 0 0 0 2 15 27	5 5 3 3 1 4 4 4 1 1 0 0 27	PD 2 2 0 4 9 1 3 0 0 0 21	1 5 0 4 15 8 25 4 0 0 62	0 2 0 2 1 1 2 2 0 0 0 0	0 2 1 2 1 3 3 2 0 0 0 14 echn	0 0 0 3 1 1 4 0 0 0	85 0 0 0 0 0 1 0 0 0 0 0 0 0 0 0 0 0 0 0	8A 1 1 0 0 0 0 0 0 0 0 0 0	-6 -6 1 -1 -7 -8 -7 -2 0 -4	Dead 6 Shoote 144 FG% 3PT% FT% 2nd FG% 3PT% FT% 3rd FG% 3PT% FT% 4th FG% 3PT% FT% GM FG% 3PT% FT%	ng By P 5-15 0-4 7-10 5-13 1-3 1-3 7-14 1-6 2-4 5-16 1-7 5-10 22-58 3-20 15-27	unds: 10, eriod 33.3% 0.0% 70% 38.5% 33.3% 50.0% 16.7% 50% 31.3% 14.3% 50% 37.9%
NO. 14 1 5 12 32 3 15 21 44 34 Tear	Name Tatyana Wyall Sabrina Hainer Blair Green Amanda Pasci Jaida Roper KeKe McKinne Chasity Patter Ogechi Anyag Nae Nae Cole Emma King m	s G G hal G G ey son aligbo	Min 14:20 18:02 20:39 34:20 36:05 24:14 29:02 19:19 01:20 02:39	FG M-A 0-4 2-6 0-6 1-2 5-13 3-5 9-19 2-2 0-0 0-1 22-58	3P M-A 0-2 0-1 0-3 0-0 1-3 1-7 0-0 0-0 0-1 3-20	FT M-A 1-2 1-2 0-0 2-5 4-8 1-2 6-8 0-0 0-0 0-0	0 3 1 2 1 3 0 0 0 0	1 1 1 1 1 4 1 2 6 8 4 5 1 4 0 0 1 1 1 0 0 0 0 0 2 15 27	5 5 3 3 1 4 4 4 1 1 0 27	PD 2 2 0 4 9 1 3 0 0 0 21	1 5 0 4 15 8 25 4 0 0 62 eriod	0 2 0 2 1 1 1 2 0 0 0 0 0 8 To	0 2 1 2 1 3 3 3 2 0 0 0 14 echn	0 0 0 3 1 1 4 0 0 0	85 0 0 0 0 0 0 1 0 0 0 0 0 0 0 0 0 0 0 0	8A 1 1 0 0 0 0 0 0 0 0 0 0 0	-6 -6 1 -1 -7 -8 -7 -2 0 -4	Dead 6 Shoote 144 FG% 3PT% FT% 2nd FG% 3PT% FT% 3rd FG% 3PT% FT% 4th FG% 3PT% FT% GM FG% 3PT% FT%	ng By P 5-15 0-4 7-10 5-13 1-3 1-3 7-14 1-6 2-4 5-16 1-7 5-10 22-58 3-20 15-27	unds: 10, erlod 33.3% 0.0% 70% 38.5% 33.3% 50.0% 16.7% 50% 31.3% 14.3% 50.9% 15.0% 55.6%
NO. 14 1 5 12 32 3 15 21 44 34 Tear	Name Tatyana Wyatt Sabrina Haines Blair Green Amanda Pasci Jaida Roper KeKe McKinne Chasity Patten Ogechi Anyaga Nae Nae Cole Emma King molls Jaida Roper Jaida Ro	s G G hal G G ay son aligbo  UF 12 (4 <sup>th</sup> 0.59)	Min 14:20 18:02 20:39 34:20 36:05 24:14 29:02 19:19 01:20 02:39	FG M-A 0-4 2-6 0-6 1-2 5-13 3-5 9-19 2-2 0-0 0-1 22-58	3P M-A 0-2 0-1 0-3 0-0 1-3 1-7 0-0 0-0 0-1	FT M-A 1-2 1-2 0-0 2-5 4-8 1-2 6-8 0-0 0-0 0-0	0 3 1 2 1 3 0 0 0 0	1 1 1 1 1 4 1 2 6 8 4 5 1 4 0 0 0 1 1 0 0 0 0 0 0 2 15 27	5 5 3 3 1 4 4 4 1 1 0 0 27	Pe Pe	1 5 0 4 15 8 25 4 0 0 0 62 riod	0 2 0 2 1 1 1 2 0 0 0 0 0 8 Te	0 2 1 2 1 3 3 3 2 0 0 0 14 echnological 3re	0 0 0 3 1 1 4 0 0 0 0 0 ical	0 0 0 0 0 1 0 0 0 0 0 0 1 0 0 0 0 0 0 0	8A 1 1 0 0 0 0 0 0 0 0 0 0 0 0 0 0 0 0 0 0	-6 -6 1 -1 -7 -8 -7 -2 0 -4	Dead 6 Shoote 144 FG% 3PT% FT% 2nd FG% 3PT% FT% 3rd FG% 3PT% 4th FG% 3PT% FT% GM FG% 3PT% FT%	ng By P 5-15 0-4 7-10 5-13 1-3 1-3 7-14 1-6 2-4 5-16 1-7 5-10 22-58 3-20 15-27	unds: 10, erlod 33.3% 0.0% 70% 38.5% 33.3% 50.0% 16.7% 50% 31.3% 14.3% 50.9% 15.0% 55.6%
NO. 14 1 5 12 32 3 15 21 44 34 Tear	Name Tatyana Wyatt Sabrina Haines Blair Green Amanda Pasci Jaida Roper KeKe McKinne Chasity Patten Ogechi Anyaga Nae Nae Cole Emma King molls Jaida Roper Jaida Ro	s G G hal G G ay son aligbo  UF 12 (4 <sup>th</sup> 0.59)	Min 14-20 18:02 20:39 34:20 34:20 36:05 24:14 29:02 19:19 01:20 02:39	FG M-A 0-4 2-6 0-6 1-2 5-13 3-5 9-19 2-2 0-0 0-1 22-58	3P MA 0-2 0-1 0-3 0-0 1-3 1-7 0-0 0-0 0-1 3-20 Points Turne Paint	FT M-A 1-2 1-2 0-0 2-5 4-8 1-2 6-8 0-0 0-0 0-0	0 3 1 2 1 3 0 0 0 0 2 12	1 1 1 1 1 4 1 2 6 8 4 5 1 4 0 0 0 1 1 0 0 0 0 0 2 15 27 UF 1 6 26	5 5 3 3 1 4 4 4 1 1 0 27	PD 2 2 0 4 9 1 3 0 0 0 21	1 5 0 4 15 8 25 4 0 0 0 62 riod	0 2 0 2 1 1 1 2 0 0 0 0 0 8 Te	0 2 1 2 1 3 3 3 2 0 0 0 14 echnological 3re	0 0 0 3 1 1 4 0 0 0 0 0 ical	0 0 0 0 0 1 0 0 0 0 0 0 1 0 0 0 0 0 0 0	8A 1 1 0 0 0 0 0 0 0 0 0 0 0 0 0 0 0 0 0 0	-6 -6 1 -1 -7 -8 -7 -2 0 -4	Dead 6 Shoote 144 FG% 3PT% FT% 2nd FG% 3PT% FT% 3rd FG% 3PT% 4th FG% 3PT% FT% GM FG% 3PT% FT%	ng By P 5-15 0-4 7-10 5-13 1-3 1-3 7-14 1-6 2-4 5-16 1-7 5-10 22-58 3-20 15-27	unds: 10, erlod 33.3% 0.0% 70% 38.5% 33.3% 50.0% 16.7% 50% 31.3% 14.3% 50.9% 15.0% 55.6%
NO. 14 1 5 12 32 3 15 21 44 34 Tear	Name Tatyana Wyatt Sabrina Haines Sabrina Haines Blair Green Amanda Pasci Jaida Roper Kerke McKinny Chasily Patter Ogechi Anyag Nan Nac Oce Emma King m sls ses gest lead t Scoring Run	S G G G G G G G G G G G G G G G G G G G	Min 14:20 18:02 20:39 34:20 36:05 24:14 29:02 19:19 01:20 02:39	FG M-A 0-4 2-6 0-6 1-2 5-13 3-5 9-19 2-2 0-0 0-1 22-58	3P MA 0-2 0-1 0-3 0-0 1-3 1-3 1-7 0-0 0-0 0-1 3-20 Points Turno Paint Secon	FT M-A 1-2 1-2 0-0 2-5 4-8 1-2 6-8 0-0 0-0 0-0 15-27	0 3 1 2 1 3 0 0 0 0 2 12	1 1 1 1 1 4 1 2 6 8 4 5 1 4 0 0 0 1 1 0 0 0 0 0 2 15 27 UF 1 6 26	5 5 3 3 1 4 4 1 1 1 0 27 JK 225 334	Pe Pe	1 5 0 4 15 8 25 4 0 0 0 62 riod	0 2 0 2 1 1 2 0 0 0 0 0 8 To	0 2 1 2 1 3 3 2 0 0 0 14 schn	0 0 0 3 1 1 4 0 0 0 0 9 ical	0 0 0 0 0 1 0 0 0 0 0 0 0 0 0 0 0 0 0 0	8A 1 1 0 0 0 0 0 0 0 0 0 0 0 0 0 0 0 0 0	-6 -6 1 -1 -7 -8 -7 -2 0 -4	Dead 6 Shoote 144 FG% 3PT% FT% 2nd FG% 3PT% FT% 3rd FG% 3PT% 4th FG% 3PT% FT% GM FG% 3PT% FT%	ng By P 5-15 0-4 7-10 5-13 1-3 1-3 7-14 1-6 2-4 5-16 1-7 5-10 22-58 3-20 15-27	unds: 10, erlod 33.3% 0.0% 70% 38.5% 33.3% 50.0% 16.7% 50% 31.3% 14.3% 50.9% 15.0% 55.6%

### DIVESTATS

Notables: Kentucky started the fourth quarter on a 5-0 run and got its lead to eight at 51-43 with 7:31 to play but Florida finished the game on a 27-11 run to secure the win ... The Wildcats scored 25 points off Florida turnovers and have scored 20 or more points off turnovers in 17 games this season ... Junior guard Chasity Patterson scored a career-high 25 points ... UK's three 3PFG made was its fewest all season

## KENTUCKY 85, ARKANSAS 103 - FINAL

### Feb. 9, 2020 • Fayetteville, Ark. (Bud Walton Arena)

NC44						Kei	ntuc o Bud	ky a Water	t Ar	rkar m, Fr	1SBS syette	3							Gentner, Kere		ration: 1 ance: 5
Centucky - 85		Bo	cord: 1	18-5 (7-4)												Offic	nata: D	lee F	Santner, Kane	n Presto,	.aura Mo
			FG	3P	FT		bou		For		ΤP	ΔS	TΩ	ST		cks	+/-	Γ		ng By Po	
NO. Name		Min	M-A	M-A	M-A			TOT		FD					BS	BA		1	at FG%	9-17	52.99
3 KeKe McKinn			1-3	1-2	0-0	1	3	4	3	1	3	0	0	1	4	0	-14	Ш	3PT%	3-5	60.09
21 Ogechi Anyaç			1-2	0-0	0-0	2	2	4	1	0	2	1	0	0	0	0	2	ш	FT%	0.0	0'
1 Sabrina Haine			2-7	2-4	0-0	1	0	1	1	1	6	2	1	2	0	1	-10	2	nd FG%	6-16	37.5
10 Rhyne Howar 32 Jaida Roper	d G		7-21	1-10	5-7	0	3	3	4	6	20 9	2	3	2	0	0	-15 -14	Ш	3PT%	0-7	0.0
		35:05	3-3	0-0	0-0	0	1	1	2	2	6	0	2	0	0	0	-7	ш	FT%	2.2	100
14 Tatyana Wyat 15 Chasity Patter		26:41	11-18		5-5	1	3	4	4	3	32	1	1	1	0	2		3	rd FG%	6-17	35.3
	rson										2						-14	Ш	3PT%	3-8	37.5
5 Blair Green		06:51 18:25	1-3	0-2	0-0	0	1	1	1	0	5	1	0	1	0	0	0	ш	FT%	4-8	50
12 Amanda Pasc	chal	18:25	1-2	1-1	2-2	2	0		3	3	0	0		0	0	0	-18	4	th FG%	10-18	55.6
Team			_					2					0	_	_			Ш	3PT%	5-10	50.0
Totals			31-68	11-30	12-16	7	16	23	23	18	85	13	7	7	4	3	-18	ш	FT%	6-6	100
												Te	chn	ical	Fou	ls::N	ONE	G	SM FG%	31-68	45.6
																		П	3PT% FT%	11-30	36.7 75.0
Arkansas - 103		Re	cord: 1	19-5 (7-4)	FT	Re	hou	nds	For	ıle					Rie	ncks		_ _		Ball Rebo	
Arkansas - 103 NO. Name		Min			FT M-A		bou			ıls FD	TP	AS	то	ST	Ble	ocks BA	+/-	ـ .]		all Rebo	riod
NO. Name 24 Taylah Thoma		Min 24:52	FG M-A 5-6	3P M-A 0-0	M-A 3-3	on 2	DR 5	тот	PF 2	FD 4	13	0	1	0	85	BA 0	+/-	F	Shootin at FG% 3PT%	8-14 3-4	57.11 75.0
NO. Name 24 Taylah Thoma 2 Alexis Tolefre	e G	Min 24:52 33:02	FG M-A 5-6 9-15	3P M-A 0-0 5-10	M-A 3-3 7-7	0R 2 0	<b>DR</b> 5 7	7 7	PF 2 0	FD 4 7	13	0 2	1 3	0	0	0 1	15	<u> </u>	Shootin	8-14	57.1 75.0
NO. Name 24 Taylah Thoma 2 Alexis Tolefre 23 Amber Ramin	e G	Min 24:52 33:02 35:37	FG M-A 5-6 9-15 3-6	3P M-A 0-0 5-10 2-4	M-A 3-3 7-7 0-0	0R 2 0	5 7 4	7 7 4	2 0 2	FD 4 7 1	13 30 8	0 2 5	1 3 1	0 1 1	0 1 0	0 1 0	15 10	ľ	Shootin at FG% 3PT%	8-14 3-4	57.1° 75.0°
NO. Name 24 Taylah Thoma 2 Alexis Tolefre 23 Amber Ramin 33 Chelsea Dung	e G ez G gee G	Min 24:52 33:02 35:37 29:01	FG M-A 5-6 9-15 3-6 8-12	3P M-A 0-0 5-10 2-4 4-4	M-A 3-3 7-7 0-0 4-4	0 0 0	5 7 4 4	7 7 4 5	2 0 2 3	FD 4 7 1 4	13 30 8 24	0 2 5 3	1 3 1 3	0 1 1 0	0 1 0 0	0 1 0	15 10 15	ľ	Shootin at FG% 3PT% FT%	8-14 3-4 0-0	57.1° 75.0° 0' 41.2°
NO. Name  24 Taylah Thoma  2 Alexis Tolefre  23 Amber Ramin  33 Chelsea Dung  43 Makayla Dani	e G ez G gee G	Min 24:52 33:02 35:37 29:01 25:18	FG M-A 5-6 9-15 3-6 8-12 3-7	3P M-A 0-0 5-10 2-4 4-4 1-1	M-A 3-3 7-7 0-0 4-4 2-4	0R 2 0 0 1	5 7 4 4 2	7 7 7 4 5	2 0 2 3 3	7 1 4 3	13 30 8 24 9	0 2 5 3	1 3 1 3 2	0 1 1 0 0	0 1 0 0 0	0 1 0 1 1	15 10 15 13	ľ	Shootin st FG% 3PT% FT% and FG%	8-14 3-4 0-0 7-17	57.1 75.0 0 41.2 42.9
NO. Name 24 Taylah Thoma 2 Alexis Tolefre 23 Amber Ramin 33 Chelsea Dung 43 Makayla Dani 0 A'Tyanna Gau	e G ez G gee G els G	Min 24:52 33:02 35:37 29:01 25:18 14:42	FG M-A 5-6 9-15 3-6 8-12 3-7 3-6	3P M-A 0-0 5-10 2-4 4-4 1-1 1-1	M-A 3-3 7-7 0-0 4-4 2-4 2-3	0 0 0 1 0	5 7 4 4 2 2	7 7 4 5 2	2 0 2 3 3	4 7 1 4 3	13 30 8 24 9	0 2 5 3 3 5	1 3 1 3 2 2	0 1 1 0 0	0 1 0 0 0 0	BA 0 1 0 1 1 1 1 1	15 10 15 13 5	2	Shootin at FG% 3PT% FT% and FG% 3PT%	8-14 3-4 0-0 7-17 3-7	57.1 75.0 0 41.2 42.9 66.7
NO. Name  24 Taylah Thoms 2 Alexis Tolefre 23 Amber Ramin 3 Chelsea Dung 43 Makayla Dani 0 ATyanna Gai 4 Erynn Barnum	e G ez G gee G els G ulden	Min 24:52 33:02 35:37 29:01 25:18 14:42 06:33	FG M-A 5-6 9-15 3-6 8-12 3-7 3-6 0-1	3P M-A 0-0 5-10 2-4 4-4 1-1 1-1 0-0	M-A 3-3 7-7 0-0 4-4 2-4 2-3 0-0	0 0 1 0 0 1	DR 5 7 4 4 2 2 2 2	7 7 7 4 5 2 2	2 0 2 3 3 3 0	7 1 4 3 3 0	13 30 8 24 9 9	0 2 5 3 3 5 0	1 3 1 3 2 2	0 1 1 0 0 1	0 1 0 0 0 0	0 1 0 1 1 1 1	15 10 15 13 5 -3	2	Shootings FG% 3PT% FT% and FG% 3PT% FT% pd FG% 3PT%	8-14 3-4 0-0 7-17 3-7 2-3 12-16 5-5	57.1 75.0 0 41.2 42.9 66.7 75.0
NO. Name 24 Taylah Thoms 2 Alexis Tolefre 23 Amber Ramin 33 Chelsea Dung 43 Makayla Dani 0 ATyanna Gau 4 Erynn Barnum 52 Rokia Doumbi	e G ez G gee G iels G ulden n ist	Min 24:52 33:02 35:37 29:01 25:18 14:42 06:33 19:58	FG M-A 5-6 9-15 3-6 8-12 3-7 3-6 0-1 2-4	3P M-A 0-0 5-10 2-4 4-4 1-1 1-1 0-0 1-1	3-3 7-7 0-0 4-4 2-4 2-3 0-0 0-0	0 0 1 0 1 0	5 7 4 4 2 2 2 3	7 7 7 4 5 2 2 3	2 0 2 3 3 3 0 4	7 1 4 3 3 0 0	13 30 8 24 9 0 5	0 2 5 3 3 5 0	1 3 1 3 2 2 1	0 1 1 0 0 1 0	0 1 0 0 0 0 1	0 1 0 1 1 1 1 0	15 10 15 13 5 -3	2	Shooting of FG% SPT% FG% SPT% FG% SPT% FG% FG% FG% FG% FG% FG% FG% FG% FG% FG	8-14 3-4 0-0 7-17 3-7 2-3 12-16	57.1 75.0 0 41.2 42.9 66.7 75.0
NO. Name 24 Taylah Thoms 2 Alexis Tolefre 23 Amber Ramin 33 Chelsea Dung 43 Makayla Dani 0 A'Tyanna Gai 4 Erynn Barnum 52 Rokia Doumbi 10 Kiara Williams	e G ez G gee G els G ulden n ist	Min 24:52 33:02 35:37 29:01 25:18 14:42 06:33 19:58 08:35	FG M-A 5-6 9-15 3-6 8-12 3-7 3-6 0-1 2-4 2-2	3P M-A 0-0 5-10 2-4 4-4 1-1 1-1 0-0 1-1	M-A 3-3 7-7 0-0 4-4 2-4 2-3 0-0 0-0 1-1	0 0 1 0 0 0 0 0 0 0 0 0 0 0 0 0 0 0 0 0	5 7 4 4 2 2 2 3 0	7 7 4 5 2 2 3 3 0	2 0 2 3 3 3 0 4	4 7 1 4 3 3 0 1	13 30 8 24 9 0 5	0 2 5 3 3 5 0 1	1 3 1 3 2 2 1 0	0 1 1 0 0 1 0 1	0 1 0 0 0 0 1 0	BA 0 1 0 1 1 1 0 0	15 10 15 13 5 -3 13 9	2	Shootings FG% 3PT% FT% and FG% 3PT% FT% pd FG% 3PT%	8-14 3-4 0-0 7-17 3-7 2-3 12-16 5-5	75.0 0 41.2 42.9 66.7 75.0 100.0
NO. Name  24 Taylah Thoma 2 Alexis Tolefre 23 Amber Ramin 33 Chelsea Dung 43 Makayla Dani 0 ATryanna Gau 4 Erynn Barnum 52 Rokia Doumb 10 Kiara Wiliams 13 Grayce Spang	e Gez Gez Gels Gulden	Min 24:52 33:02 35:37 29:01 25:18 14:42 06:33 19:58 08:35 01:11	FG M-A 5-6 9-15 3-6 8-12 3-7 3-6 0-1 2-4 2-2 0-0	3P M-A 0-0 5-10 2-4 4-4 1-1 1-1 0-0 1-1 0-0	M-A 3-3 7-7 0-0 4-4 2-4 2-3 0-0 0-0 1-1 0-0	0R 2 0 0 1 0 0 1 0 0	5 7 4 4 2 2 2 2 3 0	7 7 4 5 2 2 3 3 0 0	2 0 2 3 3 3 4 1	7 1 4 3 3 0 0 1 0	13 30 8 24 9 0 5 5	0 2 5 3 5 0 1 0	1 3 1 3 2 2 1 0 0	0 1 1 0 0 1 0 1 0	0 1 0 0 0 1 0 1 0	BA 0 1 0 1 1 1 0 0 0 0	15 10 15 13 5 -3 13 9	2	Shootingst FG% 3PT% FT% and FG% 3PT% FT% ord FG% 3PT% FT% FF%	8-14 3-4 0-0 7-17 3-7 2-3 12-16 5-5 4-4	57.1 75.0 0 41.2 42.9 66.7 75.0 100.0 66.7
NO. Name  24 Taylah Thoma  2 Alexis Tolefre  23 Amber Ramin  3 Chelsea Dung  43 Makayla Dani  0 ATyanna Ga.  4 Erynn Barnum  52 Rokia Doumb  10 Kiara Williams  13 Grayce Spang  25 Destinee Obe	e Gez Gez Gels Gulden	Min 24:52 33:02 35:37 29:01 25:18 14:42 06:33 19:58 08:35	FG M-A 5-6 9-15 3-6 8-12 3-7 3-6 0-1 2-4 2-2	3P M-A 0-0 5-10 2-4 4-4 1-1 1-1 0-0 1-1	M-A 3-3 7-7 0-0 4-4 2-4 2-3 0-0 0-0 1-1	0R 2 0 0 1 0 0 0 0 0 0 0	5 7 4 4 2 2 2 3 0 0	7 7 7 4 5 2 2 3 3 0 0	2 0 2 3 3 3 4 1	4 7 1 4 3 3 0 1	13 30 8 24 9 9 0 5 5 0	0 2 5 3 3 5 0 1	1 3 1 3 2 2 1 0	0 1 1 0 0 1 0 1	0 1 0 0 0 0 1 0	BA 0 1 0 1 1 1 0 0	15 10 15 13 5 -3 13 9	2	Shootin st FG% 3PT% FT% end FG% 3PT% FT% df FG% 3PT% FT% st FG%	8-14 3-4 0-0 7-17 3-7 2-3 12-16 5-5 4-4 8-12	57.1 75.0 0 41.2 42.9 66.7 75.0 100.0 66.7 60.0
NO. Name  24 Taylah Thoms 2 Alexis Tolefre 23 Amber Ramin 33 Chelsea Dung 43 Makayla Dari 0 ATyanna Gat 4 Erynn Barnur 52 Rokis Doumb 10 Kiara Wiliams 13 Grayce Spang 25 Destinee Obe	e Gez Gez Gels Gulden	Min 24:52 33:02 35:37 29:01 25:18 14:42 06:33 19:58 08:35 01:11	FG M-A 5-6 9-15 3-6 8-12 3-7 3-6 0-1 2-4 2-2 0-0 0-0	3P M-A 0-0 5-10 2-4 4-4 1-1 1-1 0-0 1-1 0-0 0-0	M-A 3-3 7-7 0-0 4-4 2-4 2-3 0-0 0-0 1-1 0-0 0-0	0R 2 0 0 1 0 0 0 0 0 2	5 7 4 4 2 2 2 2 3 0 0 0	7 7 4 5 2 2 3 3 0 0 0 4	2 0 2 3 3 3 0 4 1 0 0	7 1 4 3 3 0 0 1 0 0 0	13 30 8 24 9 9 0 5 5 0 0	0 2 5 3 3 5 0 1 0 0	1 3 1 3 2 2 1 0 0 0	0 1 1 0 0 1 0 1 0 0	0 1 0 0 0 0 1 0 1 0 0 0	BA 0 1 0 1 1 1 0 0 0 0	15 10 15 13 5 -3 13 9 1 0	3	Shootin st FG% 3PT% FT% end FG% 3PT% FT% df FG% 3PT% FT% ph FG% 3PT% FT% sm FG% 3PT% FT%	8-14 3-4 0-0 7-17 3-7 2-3 12-16 5-5 4-4 8-12 3-5 13-15 35-59	75.0 0 41.2 42.9 66.7 75.0 100.0 100.0 66.7 60.0 86.7
NO. Name  24 Taylah Thoma  2 Alexis Tolefre  23 Amber Ramin  3 Chelsea Dung  43 Makayla Dani  0 ATyanna Ga.  4 Erynn Barnum  52 Rokia Doumb  10 Kiara Williams  13 Grayce Spang  25 Destinee Obe	e Gez Gez Gels Gulden	Min 24:52 33:02 35:37 29:01 25:18 14:42 06:33 19:58 08:35 01:11	FG M-A 5-6 9-15 3-6 8-12 3-7 3-6 0-1 2-4 2-2 0-0	3P M-A 0-0 5-10 2-4 4-4 1-1 1-1 0-0 1-1 0-0 0-0	M-A 3-3 7-7 0-0 4-4 2-4 2-3 0-0 0-0 1-1 0-0	0R 2 0 0 1 0 0 0 0 0 2	5 7 4 4 2 2 2 3 0 0	7 7 7 4 5 2 2 3 3 0 0	2 0 2 3 3 3 4 1	7 1 4 3 3 0 0 1 0 0 0	13 30 8 24 9 9 0 5 5 0	0 2 5 3 3 5 0 1 0 0	1 3 1 3 2 2 2 1 0 0 0 0 1	0 1 1 0 0 1 0 1 0 0 0 4	0 1 0 0 0 0 1 0 1 0 0 0 0	BA 0 1 0 1 1 1 1 1 0 0 0 0 0 0 0	15 10 15 13 5 -3 13 9 1 0	3	Shootin st FG% SPT% FT% end FG% SPT% FT% d FG% SPT% FT% SPT% FT% SPT% SPT% SPT% SPT% SPT% SPT% SPT% SP	8-14 3-4 0-0 7-17 3-7 2-3 12-16 5-5 4-4 8-12 3-5 13-15 35-59 14-21	75.0° 0° 41.2° 42.9° 66.7° 75.0° 100.0° 66.7° 60.0° 86.7° 59.3° 66.7°
NO. Name  24 Taylah Thoms 2 Alexis Tolefre 23 Amber Ramin 33 Chelsea Dung 43 Makayla Dari 0 ATyanna Gat 4 Erynn Barnur 52 Rokis Doumb 10 Kiara Wiliams 13 Grayce Spang 25 Destinee Obe	e Gez Gez Gels Gulden	Min 24:52 33:02 35:37 29:01 25:18 14:42 06:33 19:58 08:35 01:11	FG M-A 5-6 9-15 3-6 8-12 3-7 3-6 0-1 2-4 2-2 0-0 0-0	3P M-A 0-0 5-10 2-4 4-4 1-1 1-1 0-0 1-1 0-0 0-0	M-A 3-3 7-7 0-0 4-4 2-4 2-3 0-0 0-0 1-1 0-0 0-0	0R 2 0 0 1 0 0 0 0 0 2	5 7 4 4 2 2 2 2 3 0 0 0	7 7 4 5 2 2 3 3 0 0 0 4	2 0 2 3 3 3 0 4 1 0 0	7 1 4 3 3 0 0 1 0 0 0	13 30 8 24 9 9 0 5 5 0 0	0 2 5 3 3 5 0 1 0 0	1 3 1 3 2 2 2 1 0 0 0 0 1	0 1 1 0 0 1 0 1 0 0 0 4	0 1 0 0 0 0 1 0 1 0 0 0 0	BA 0 1 0 1 1 1 0 0 0 0 0	15 10 15 13 5 -3 13 9 1 0	3	Shootin st FG% 3PT% FT% end FG% 3PT% FT% d FG% 3PT% FT% sp FT% 3PT% FT% 3PT% FT% 3PT% FT% 3PT% FT% 5M FG% 3PT% FT%	8-14 3-4 0-0 7-17 3-7 2-3 12-16 5-5 4-4 8-12 3-5 13-15 35-59 14-21 19-22	97.10 75.00 00 41.29 66.77 75.00 100.00 66.77 60.00 86.77 59.37 66.77
NO. Name  24 Taylah Thoms 2 Alexis Tolefre 23 Amber Ramin 33 Chelsea Dung 43 Makayla Dari 0 ATyanna Gat 4 Erynn Barnur 52 Rokis Doumb 10 Kiara Wiliams 13 Grayce Spang 25 Destinee Obe	e Gez Gez Gez Gez Gez Gez Gez Gez Gez Ge	Min 24:52 33:02 35:37 29:01 25:18 14:42 06:33 19:58 08:35 01:11 01:11	FG M-A 5-6 9-15 3-6 8-12 3-7 3-6 0-1 2-4 2-2 0-0 0-0	3P M-A 0-0 5-10 2-4 4-4 1-1 1-1 0-0 1-1 0-0 0-0	M-A 3-3 7-7 0-0 4-4 2-4 2-3 0-0 0-0 1-1 0-0 0-0	0R 2 0 0 1 0 0 0 0 0 2	5 7 4 4 2 2 2 2 3 0 0 0	7 7 4 5 2 2 3 3 0 0 0 4	2 0 2 3 3 3 0 4 1 0 0	7 1 4 3 3 0 0 1 0 0 0	13 30 8 24 9 9 0 5 5 0 0	0 2 5 3 3 5 0 1 0 0	1 3 1 3 2 2 2 1 0 0 0 0 1	0 1 1 0 0 1 0 1 0 0 0 4	0 1 0 0 0 0 1 0 1 0 0 0 0	BA 0 1 0 1 1 1 1 1 0 0 0 0 0 0 0	15 10 15 13 5 -3 13 9 1 0	3	Shootin st FG% 3PT% FT% end FG% 3PT% FT% d FG% 3PT% FT% sp FT% 3PT% FT% 3PT% FT% 3PT% FT% 3PT% FT% 5M FG% 3PT% FT%	8-14 3-4 0-0 7-17 3-7 2-3 12-16 5-5 4-4 8-12 3-5 13-15 35-59 14-21	97.10 75.00 00 41.29 66.77 75.00 100.00 66.77 60.00 86.77 59.37 66.77
NO. Name  24 Taylah Thomz 2 Alexis Tolefter 23 Amber Ramin 33 Chelsea Dung 43 Makayla Dani 0 A'Tyanna Gai 4 Erynn Barnur 52 Rokia Doumb 10 Kiara Williams 13 Grayce Sob	e Gez Gez Gebe Gez Gebe Gez Gebe Gebe Ge	Min 24:52 33:02 35:37 29:01 25:18 14:42 06:33 19:58 08:35 01:11 01:11	FG M-A 5-6 9-15 3-6 8-12 3-7 3-6 0-1 2-4 2-2 0-0 0-0 35-59	3P M-A 0-0 5-10 2-4 4-4 1-1 1-1 0-0 1-1 0-0 0-0 0-0	M-A 3-3 7-7 0-0 4-4 2-4 2-3 0-0 0-0 1-1 0-0 0-0	0R 2 0 0 1 0 0 1 0 0 0 2 6	5 7 4 4 2 2 2 2 3 0 0 0 2 31	7 7 4 5 2 2 3 3 0 0 0 4 37	2 0 2 3 3 3 0 4 1 0 0	7 1 4 3 3 0 0 1 0 0 23	13 30 8 24 9 9 0 5 5 0 0 103	0 2 5 3 3 5 0 1 0 0 0 Te	1 3 1 3 2 2 1 0 0 0 0 1 1 14 echn	0 1 1 0 0 1 0 1 0 0 0 4	85 0 1 0 0 0 0 1 0 1 0 0 0 7 7 8 7 8 9 9 9 9 9 9 9 9 9 9 9 9 9 9 9	BA 0 1 0 1 1 1 1 0 0 0 0 0 0 0 0 0 1	15 10 15 13 5 -3 13 9 1 0	3	Shootin st FG% 3PT% FT% end FG% 3PT% FT% d FG% 3PT% FT% sp FT% 3PT% FT% 3PT% FT% 3PT% FT% 3PT% FT% 5M FG% 3PT% FT%	8-14 3-4 0-0 7-17 3-7 2-3 12-16 5-5 4-4 8-12 3-5 13-15 35-59 14-21 19-22	75.0 41.2 42.9 66.7 75.0 100.0 100.0 66.7 60.0 86.7 59.3 66.7 86.4
NO. Name  24 Taylah Thoma 2 Alexis Tolefre 23 Amber Ramin 33 Chelsea Dung 34 Makayla Dari 0 ATyanna Gau 4 Erynn Banur 52 Rekia Doumb 10 Kirar Wilfams 13 Grayce Span 25 Destinee Obe Team Totals	e Gez Gez Gez Gez Gez Gez Gez Gez Gez Ge	Min 24:52 33:02 35:37 29:01 25:18 14:42 06:33 19:58 08:35 01:11 01:11	FG M-A 5-6 9-15 3-6 8-12 3-7 3-6 0-1 2-4 2-2 0-0 0-0 35-59	3P M-A 0-0 5-10 2-4 4-4 1-1 1-1 0-0 1-1 0-0 0-0 14-21	M-A 3-3 7-7 0-0 4-4 2-4 2-3 0-0 0-0 1-1 0-0 0-0	0R 2 0 0 1 0 0 1 0 0 0 2 6	5 7 4 4 2 2 2 3 0 0 0 2 31	77 7 4 5 2 2 3 3 0 0 0 4 37 AR 13	2 0 2 3 3 3 0 4 1 0 0	7 1 4 3 3 0 0 1 0 0 23	13 30 8 24 9 9 0 5 5 0 0 103	0 2 5 3 3 5 0 1 0 0 0 Te	1 3 1 3 2 2 1 0 0 0 0 1 1 14 echn	0 1 1 0 0 1 0 1 0 0 0 4	85 0 1 0 0 0 0 1 0 0 1 0 0 7 7 8 7 8 7 8 7 8 7 8 7 8 7 8 7 8 7	BA 0 1 0 1 1 1 1 0 0 0 0 0 0 0 0 0 1	15 10 15 13 5 -3 13 9 1 0	3	Shootin st FG% 3PT% FT% end FG% 3PT% FT% d FG% 3PT% FT% sp FT% 3PT% FT% 3PT% FT% 3PT% FT% 3PT% FT% 5M FG% 3PT% FT%	8-14 3-4 0-0 7-17 3-7 2-3 12-16 5-5 4-4 8-12 3-5 13-15 35-59 14-21 19-22	97.10 75.00 00 41.29 66.77 75.00 100.00 66.77 60.00 86.77 59.37 66.77
NO. Name  24 Taylah Thomz 2 Alexis Toletie 23 Amber Radesis Toletie 33 Chelsea Dung 33 Chelsea Dung 34 Makayla Dari 0 A'Tyanna Gau 4 Erynn Baru 52 Rokia Doumb 10 Karar Wiliams 25 Destinee Obe Team Totals  Biggest lead  Best Scoring Run	e e Gezz Gezz Gegez Geges Gelek Gulden n in	Min 24:52 33:02 35:37 29:01 25:18 14:42 06:33 19:58 08:35 01:11 01:11	FG M-A 5-6 9-15 3-6 8-12 3-7 3-6 12-4 2-2 0-0 0-0 35-59 F51) T16 F	3P M-A 0-0 5-10 2-4 4-4 1-1 1-1 0-0 1-1 0-0 0-0 0-0 14-21	MA 3-3 7-7 0-0 4-4 2-3 0-0 0-0 1-1 0-0 0-0 19-22	0R 2 0 0 1 0 0 1 0 0 0 0 2 6	5 7 4 4 2 2 2 2 3 0 0 0 0 2 31	7 7 4 5 2 2 3 3 0 0 0 4 37 AR 13 36	2 0 2 3 3 3 0 4 1 0 0 0	7 1 4 3 3 0 0 1 0 0 23	13 30 8 24 9 9 0 5 5 0 0 0 103	0 2 5 3 3 5 0 1 1 0 0 0 Te	1 3 1 3 2 2 1 0 0 0 0 1 1 14 echnoriod 3rd	0 1 1 0 0 1 0 1 0 0 0 4	85 0 1 0 0 0 0 1 0 1 0 0 0 7 7 8 7 8 9 9 9 9 9 9 9 9 9 9 9 9 9 9 9	BA 0 1 0 1 1 1 1 0 0 0 0 0 0 0 0 0 1	15 10 15 13 5 -3 13 9 1 0	3	Shootin st FG% 3PT% FT% end FG% 3PT% FT% d FG% 3PT% FT% sp FT% 3PT% FT% 3PT% FT% 3PT% FT% 3PT% FT% 5M FG% 3PT% FT%	8-14 3-4 0-0 7-17 3-7 2-3 12-16 5-5 4-4 8-12 3-5 13-15 35-59 14-21 19-22	97.10 75.00 00 41.29 66.77 75.00 100.00 66.77 60.00 86.77 59.37 66.77
NO. Name  24 Taylah Thoma  2 Alexis Tolefre  23 Amber Pamin  33 Chelsea Dung  34 Makayla Dari  40 ATyanna Gau  4 Erynn Bara  52 Rokia Doumb  10 Kirar William  13 Grayce Span  25 Destinee Obe  Team  Totals  Biggest lead  Beet Scoring Run  Lead Changes	e e G G ez G ez G G ez G G ez G G ez G G elek G G delek G G delek G G delek G G delek G G elek G G ez	Min 24:52 33:02 35:37 29:01 25:18 14:42 06:33 19:58 08:35 01:11 01:11	FG M-A 5-6 9-15 3-6 8-12 3-7 3-6 0-1 2-4 2-2 0-0 0-0 35-59 F51) T 16) F	3P M-A 0-0 5-10 2-4 4-4 1-1 1-1 0-0 1-1 0-0 0-0 0-0 14-21 Points I Furnowe	MA 3-3 7-7 0-0 4-4 2-4 2-3 0-0 0-0 19-22 rom rrs	0R 2 0 0 1 0 0 1 0 0 0 2 6	5 7 4 4 2 2 2 3 0 0 0 0 2 31	7 7 4 5 2 2 3 3 0 0 0 4 37 AR 13 36 14	2 0 2 3 3 3 0 4 1 0 0 0	7 1 4 3 3 0 0 1 0 0 23	13 30 8 24 9 9 0 5 5 0 0 0 103	0 2 5 3 3 5 0 1 1 0 0 0 Te	1 3 1 3 2 2 1 0 0 0 0 1 1 14 echnoriod 3rd	0 1 1 0 0 1 0 1 0 0 0 4 4 4th	85 0 1 0 0 0 0 1 0 0 1 0 0 7 7 8 7 8 7 8 7 8 7 8 7 8 7 8 7 8 7	BA 0 1 0 1 1 1 1 0 0 0 0 0 0 0 0 0 1	15 10 15 13 5 -3 13 9 1 0	3	Shootin st FG% 3PT% FT% end FG% 3PT% FT% d FG% 3PT% FT% sp FT% 3PT% FT% 3PT% FT% 3PT% FT% 3PT% FT% 5M FG% 3PT% FT%	8-14 3-4 0-0 7-17 3-7 2-3 12-16 5-5 4-4 8-12 3-5 13-15 35-59 14-21 19-22	97.10 75.00 00 41.29 66.77 75.00 100.00 66.77 60.00 86.77 59.37 66.77
NO. Name  24 Taylah Thomz 2 Alexis Toletie 23 Amber Radesis Toletie 33 Chelsea Dung 33 Chelsea Dung 34 Makayla Dari 0 A'Tyanna Gau 4 Erynn Baru 52 Rokia Doumb 10 Karar Wiliams 25 Destinee Obe Team Totals  Biggest lead  Best Scoring Run	e e Gezz Gezz Gegez Geges Gelek Gulden n in	Min 24:52 33:02 35:37 29:01 25:18 14:42 06:33 19:58 08:35 01:11 01:11	FG M-A 5-6 9-15 3-6 8-12 3-7 3-6 0-1 2-4 2-2 0-0 0-0 35-59 F51) T 16) F F	3P M-A 0-0 5-10 2-4 4-4 1-1 1-1 0-0 1-1 0-0 0-0 0-0 14-21	MA 3-3 7-7 0-0 4-4 2-4 2-3 0-0 0-0 19-22 rom rrs	0R 2 0 0 1 0 0 1 0 0 0 2 6	5 7 4 4 2 2 2 2 3 0 0 0 0 2 31	7 7 4 5 2 2 3 3 0 0 0 4 37 AR 13 36	2 0 2 3 3 3 0 4 1 0 0 0	7 1 4 3 3 0 0 1 0 0 0 23	13 30 8 24 9 9 0 5 5 0 0 0 103	0 2 5 3 3 5 0 1 0 0 0 Te	1 3 1 3 2 2 1 0 0 0 0 1 1 14 schn	0 1 1 0 0 1 0 1 0 0 0 4 4 4th	85 0 1 0 0 0 0 1 0 0 1 0 0 7 7 8 7 8 7 8 7 8 7 8 7 8 7 8 7 8 7	BA 0 1 0 1 1 1 1 0 0 0 0 0 0 0 0 0 1	15 10 15 13 5 -3 13 9 1 0	3	Shootin st FG% 3PT% FT% end FG% 3PT% FT% d FG% 3PT% FT% sp FT% 3PT% FT% 3PT% FT% 3PT% FT% 3PT% FT% 5M FG% 3PT% FT%	8-14 3-4 0-0 7-17 3-7 2-3 12-16 5-5 4-4 8-12 3-5 13-15 35-59 14-21 19-22	97.10 75.00 00 41.29 66.77 75.00 100.00 66.77 60.00 86.77 59.37 66.77

## EV GENTLE SPORTS

Notables: Arkansas went 14-of-21 from 3 in the game, which was the most 3s UK has allowed in a game this season ... UK went 11-of-30 from 3 in the game marking the 11th time this season that the Wildcats have hit 10 or more 3s ... Arkansas scored 103 points in the game, which is the most points UK has allowed in a game this season ... Junior guard Chasity Patterson scored a career-best 32 points in the game.



## 2019-20 Kentucky Women's Basketball Combined Team Statistics All games

Page 1/1 as of Feb 09, 2020

**Game Records** 

Record	Overall	Home	Away	Neutral
ALL GAMES	18-5	12-2	6-3	0-0
CONFERENCE	7-4	4-1	3-3	0-0
NON-CONFERENCE	11-1	8-1	3-0	0-0

1	Score by Periods						
	Team	1st	2nd	3rd	4th	ОТ	тот
	Kentucky	432	427	367	427	0	1653
l	Opponents	337	311	337	352	0	1337

**Team Box Score** 

Na	Player				Total		3-Poi	nt	F-Thre	ow		Rebo	ounds	,								
NO.	riayei	GP-GS	MIN	AVG	FG-FGA	FG%	3FG-FGA	3FG%	FT-FTA	FT%	OFF	DEF	TOT	AVG	PF	DQ	Α	то	BLK	STL	PTS	AVG
10	HOWARD, Rhyne	20-20	613:45	30.7	156-361	.432	62-167	.371	87-111	.784	48	75	123	6.2	50	0	51	44	22	47	461	23.1
15	PATTERSON, Chasity	12-0	256:39	21.4	55-123	.447	17-55	.309	26-31	.839	6	22	28	2.3	27	0	16	21	0	22	153	12.8
1	HAINES, Sabrina	23-23	650:37	28.3	75-185	.405	46-108	.426	46-66	.697	34	62	96	4.2	51	1	43	28	2	34	242	10.5
32	ROPER, Jaida	23-12	586:02	25.5	58-142	.408	16-48	.333	42-61	.689	20	42	62	2.7	47	2	77	39	0	26	174	7.6
3	MCKINNEY, KeKe	19-16	548:53	28.9	52-102	.510	14-39	.359	10-20	.500	37	55	92	4.8	36	0	26	30	35	20	128	6.7
5	GREEN, Blair	23-7	489:49	21.3	54-153	.353	17-60	.283	19-28	.679	22	36	58	2.5	40	0	27	21	5	16	144	6.3
12	PASCHAL, Amanda	23-14	611:16	26.6	47-123	.382	9-25	.360	31-41	.756	22	48	70	3.0	43	0	66	30	4	30	134	5.8
14	WYATT, Tatyana	22-20	376:11	17.1	45-122	.369	8-19	.421	13-26	.500	34	53	87	4.0	54	3	4	27	7	6	111	5.0
21	ANYAGALIGBO, Ogechi	20-3	280:49	14.0	28-64	.438	0-0	.000	9-23	.391	23	45	68	3.4	31	0	6	18	6	15	65	3.3
44	COLE, Nae Nae	11-0	93:42	8.5	7-16	.438	0-0	.000	6-8	.750	4	6	10	0.9	17	0	0	8	2	3	20	1.8
34	KING, Emma	12-0	92:17	7.7	7-25	.280	4-16	.250	3-5	.600	0	3	3	0.3	8	0	5	4	0	1	21	1.8
Tea	ım										37	43	80					10				
Tot	tal	23	4600		584-1416	.412	193-537	.359	292-420	.695	287	490	777	33.8	404	6	321	280	83	220	1653	71.9
Op	ponents	23	4600		480-1188	.404	97-342	.284	280-414	.676	254	586	840	36.5	418	6	276	489	76	128	1337	58.1

#### **Team Statistics**

	UK	OP
Scoring	1653	1337
Points per game	71.9	58.1
Scoring margin	+13.7	-
Field goals-att	584-1416	480-1188
Field goal pct	.412	.404
3 point fg-att	193-537	97-342
3-point FG pct	.359	.284
3-pt FG made per game	8.4	4.2
Free throws-att	292-420	280-414
Free throw pct	.695	.676
F-Throws made per game	12.7	12.2
Rebounds	777	840
Rebounds per game	33.8	36.5
Rebounding margin	-2.7	
Assists	321	276
Assists per game	14.0	12.0
Turnovers	280	489
Turnovers per game	12.2	21.3
Turnover margin	+9.1	
Assist/turnover ratio	1.1	0.6
Steals	220	128
Steals per game	9.6	5.6
Blocks	83	76
Blocks per game	3.6	3.3
Winning streak	0	
Home win streak	1	
Attendance	64199	35336
Home games-Avg/Game	14-4586	9-3926
Neutral site-Avg/Game	_	0-0

## **Team Results**

Date	Opponent		Score	Att.
11/05/2019	Mount St. Mary's	W	67-44	3575
11/10/2019	at Middle Tenn.	W	67-52	3809
11/13/2019	Stetson	W	67-48	3573
11/16/2019	at Virginia	W	50-47	2507
11/21/2019	Morehead St.	W	79-54	3932
11/26/2019	Grambling	W	81-35	3710
12/01/2019	Austin Peay	W	81-52	3902
12/04/2019	Charlotte	W	86-39	4646
12/08/2019	Samford	W	79-49	3795
12/11/2019	Winthrop	W	91-36	3779
12/15/2019	Louisville	L	66-67	11256
12/21/2019	at California	W	63-61	1426
01/02/2020	at South Carolina	L	72-99	12261
01/05/2020	Tennessee	W	80-76	5516
01/09/2020	at Alabama	W	81-71	2322
01/12/2020	at Florida	W	65-45	1431
01/16/2020	Texas A&M	w	76-54	3886
01/19/2020	at LSU	L	59-65	2537
01/27/2020	Auburn	W	68-61	3803
01/30/2020	at Missouri	W	62-47	3405
02/02/2020	Florida	L	62-70	5087
02/06/2020	Alabama	W	66-62	3739
02/09/2020	at Arkansas	L	85-103	5638





## 2019-20 Kentucky Women's Basketball Combined Team Statistics In Conference games

Page 1/1 as of Feb 09, 2020

**Game Records** 

Record	Overall	Home	Away	Neutral
ALL GAMES	7-4	4-1	3-3	0-0
CONFERENCE	7-4	4-1	3-3	0-0
NON-CONFERENCE	0-0	0-0	0-0	0-0

core	by	Periods	
			ī

Team	1st	2nd	3rd	4th	ОТ	TOT
Kentucky	199	221	143	213	0	776
Opponents	187	202	175	189	0	753

**Team Box Score** 

NI-	Diaman				Tota	ıl	3-Poi	int	F-Thro	ow		Rebo	ounds									
NO.	Player	GP-GS	MIN	AVG	FG-FGA	FG%	3FG-FGA	3FG%	FT-FTA	FT%	OFF	DEF	TOT	AVG	PF	DQ	Α	то	BLK	STL	PTS	AVG
10	HOWARD, Rhyne	8-8	264:41	33.1	68-154	.442	27-74	.365	47-64	.734	27	31	58	7.3	22	0	21	17	10	22	210	26.3
15	PATTERSON, Chasity	11-0	232:35	21.1	52-112	.464	16-50	.320	24-29	.828	5	19	24	2.2	25	0	16	18	0	18	144	13.1
1	HAINES, Sabrina	11-11	308:04	28.0	36-92	.391	22-54	.407	17-21	.810	16	23	39	3.5	29	1	20	16	2	15	111	10.1
12	PASCHAL, Amanda	11-3	309:53	28.2	28-59	.475	7-14	.500	21-27	.778	8	17	25	2.3	26	0	20	13	0	15	84	7.6
3	MCKINNEY, KeKe	7-4	211:15	30.2	20-35	.571	7-16	.438	2-6	.333	18	20	38	5.4	22	0	7	12	12	4	49	7.0
32	ROPER, Jaida	11-11	283:45	25.8	22-65	.338	6-19	.316	22-30	.733	14	19	33	3.0	27	1	28	18	0	12	72	6.5
5	GREEN, Blair	11-7	239:14	21.7	19-71	.268	8-31	.258	8-12	.667	8	19	27	2.5	21	0	16	7	2	10	54	4.9
14	WYATT, Tatyana	11-9	161:52	14.7	11-44	.250	2-9	.222	4-8	.500	7	17	24	2.2	31	2	1	11	3	1	28	2.5
21	ANYAGALIGBO, Ogechi	8-2	129:41	16.2	9-28	.321	0-0	.000	2-4	.500	11	17	28	3.5	17	0	2	8	3	6	20	2.5
44	COLE, Nae Nae	5-0	42:29	8.5	2-4	.500	0-0	.000	0-0	.000	1	4	5	1.0	5	0	0	2	2	2	4	0.8
34	KING, Emma	3-0	16:30	5.5	0-7	.000	0-4	.000	0-0	.000	0	1	1	0.3	0	0	0	0	0	1	0	0.0
Tea	im										21	15	36					6				
Tot	al	11	2200		267-671	.398	95-271	.351	147-201	.731	136	202	338	30.7	225	4	131	128	34	106	776	70.5
Op	ponents	11	2200		264-575	.459	49-144	.340	176-249	.707	134	285	419	38.1	189	2	150	211	40	54	753	68.5

## **Team Statistics**

	UK	OPF
Scoring	776	753
Points per game	70.5	68.5
Scoring margin	+2.1	-
Field goals-att	267-671	264-575
Field goal pct	.398	.459
3 point fg-att	95-271	49-144
3-point FG pct	.351	.340
3-pt FG made per game	8.6	4.5
Free throws-att	147-201	176-249
Free throw pct	.731	.707
F-Throws made per game	13.4	16.0
Rebounds	338	419
Rebounds per game	30.7	38.1
Rebounding margin	-7.4	-
Assists	131	150
Assists per game	11.9	13.6
Turnovers	128	211
Turnovers per game	11.6	19.2
Turnover margin	+7.5	-
Assist/turnover ratio	1.0	0.7
Steals	106	54
Steals per game	9.6	4.9
Blocks	34	40
Blocks per game	3.1	3.6
Winning streak	0	
Home win streak	1	-
Attendance	22031	27594
Home games-Avg/Game	5-4406	6-4599
Neutral site-Avg/Game	-	0-0

### **Team Results**

realli Nesults				
Date	Opponent		Score	Att.
01/02/2020	at South Carolina	L	72-99	12261
01/05/2020	Tennessee	W	80-76	5516
01/09/2020	at Alabama	W	81-71	2322
01/12/2020	at Florida	W	65-45	1431
01/16/2020	Texas A&M	W	76-54	3886
01/19/2020	at LSU	L	59-65	2537
01/27/2020	Auburn	W	68-61	3803
01/30/2020	at Missouri	W	62-47	3405
02/02/2020	Florida	L	62-70	5087
02/06/2020	Alabama	W	66-62	3739
02/09/2020	at Arkansas	L	85-103	5638





## 2019-20 Kentucky Women's Basketball Team Game-by-Game All games

Page 1/1 **as of Feb 09, 2020** 

				Total		3-Point	ers	Free thi	ows		Rebo	ounds	,							
Opponent	Date	Score		FG-FGA	PCT	3FG-FGA	PCT	FT-FTA	PCT	OFF	DEF	TOT	AVG	PF	Α	то	BLK	STL	PTS	AVG
Mount St. Mary's	11/05/2019	67-44	W	22-66	.333	6-22	.273	17-24	.708	18	26	44	44.0	15	15	12	6	11	67	67.0
at Middle Tenn.	11/10/2019	67-52	W	25-64	.391	7-21	.333	10-14	.714	18	24	42	43.0	21	14	16	7	7	67	67.0
Stetson	11/13/2019	67-48	W	26-74	.351	4-20	.200	11-18	.611	19	22	41	42.3	9	18	12	4	9	67	67.0
at Virginia	11/16/2019	50-47	W	17-57	.298	6-20	.300	10-12	.833	11	27	38	41.3	20	7	23	0	7	50	62.8
Morehead St.	11/21/2019	79-54	W	29-73	.397	11-32	.344	10-19	.526	15	22	37	40.4	20	18	6	6	7	79	66.0
Grambling	11/26/2019	81-35	W	28-57	.491	10-29	.345	15-21	.714	11	26	37	39.8	11	18	13	5	11	81	68.5
Austin Peay	12/01/2019	81-52	W	34-60	.567	4-13	.308	9-17	.529	9	31	40	39.9	11	21	18	5	8	81	70.3
Charlotte	12/04/2019	86-39	W	29-62	.468	10-22	.455	18-23	.783	11	28	39	39.8	5	16	8	3	10	86	72.3
Samford	12/08/2019	79-49	W	30-57	.526	11-23	.478	8-15	.533	8	27	35	39.2	16	23	10	4	10	79	73.0
Winthrop	12/11/2019	91-36	W	33-63	.524	13-23	.565	12-22	.545	11	22	33	38.6	18	19	15	5	14	91	74.8
Louisville	12/15/2019	66-67	L	22-50	.440	10-19	.526	12-15	.800	7	10	17	36.6	9	11	8	2	7	66	74.0
at California	12/21/2019	63-61	W	22-62	.355	6-22	.273	13-19	.684	13	23	36	36.6	24	10	11	2	13	63	73.1
at South Carolina	01/02/2020	72-99	L	23-58	.397	7-21	.333	19-23	.826	11	9	20	35.3	24	8	14	1	9	72	73.0
Tennessee	01/05/2020	80-76	W	28-70	.400	13-27	.481	11-15	.733	18	18	36	35.4	21	16	13	5	8	80	73.5
at Alabama	01/09/2020	81-71	W	27-58	.466	16-31	.516	11-17	.647	12	20	32	35.1	25	14	14	5	10	81	74.0
at Florida	01/12/2020	65-45	W	22-70	.314	6-24	.250	15-18	.833	19	19	38	35.3	17	7	6	1	15	65	73.4
Texas A&M	01/16/2020	76-54	W	28-57	.491	11-25	.440	9-10	.900	11	22	33	35.2	20	14	11	4	5	76	73.6
at LSU	01/19/2020	59-65	L	14-60	.233	6-26	.231	25-34	.735	18	16	34	35.1	24	6	10	2	11	59	72.8
Auburn	01/27/2020	68-61	W	24-56	.429	11-28	.393	9-12	.750	10	19	29	34.8	12	16	20	3	12	68	72.5
at Missouri	01/30/2020	62-47	W	25-55	.455	4-16	.250	8-12	.667	6	25	31	34.6	19	11	13	1	12	62	72.0
Florida	02/02/2020	62-70	L	22-58	.379	3-20	.150	15-27	.556	12	15	27	34.2	27	8	14	1	9	62	71.5
Alabama	02/06/2020	66-62	W	23-61	.377	7-23	.304	13-17	.765	12	23	35	34.3	13	18	6	7	8	66	71.3
at Arkansas	02/09/2020	85-103	L	31-68	.456	11-30	.367	12-16	.750	7	16	23	33.8	23	13	7	4	7	85	71.9
Total		1653		584-1416	.412	193-537	.359	292-420	.695	287	490	777	33.8	404	321	280	83	220	1653	71.9
Opponents		1337		480-1188	.404	97-342	.284	280-414	.676	254	586	840	36.5	418	276	489	76	128	1337	58.1

## **Kentucky Averages**

Games Played	Points/ game	FG Pct	3FG Pct	FT Pct	Rebounds/ game	Assists/ game	Turnovers/ game	Assist/Turnover ratio	Steals/ game	Blocks/ game
23	71.9	41.2	35.9	69.5	33.8	14.0	12.2	1.1	9.6	3.6

