

2010 20 COUEDIN F/DECINTO

MISSISSIPPI STATE BULLDOGS DMEN'S BASKETBALL

FEBRUARY 16. 2020 // LEXINGTON. KY. // MEMORIAL COLISEUM // 4 P.M. CT

GAME 26 • KENTUCKY

ZU19-ZU SCHEDULE/RESULIS	
OVERALL RECORD	
SEC	10-1
NON-CONFERENCE	12-2
HOME	11-1
AWAY	
NEUTRAL	4-1

UIKAL		••••			4-1
RNK. (AP/USAT)			
MSU	OPP		OPPONENT	TV	TIME/RESULTS
10/8	-/-		Lubbock Christian (Exh.)	SECN+	W, 78-57
10/8	-/-		Southern Miss	SECN+	W, 91-58
10/8			UT Martin	SECN+	W, 82-46
			Murray State	SECN+	W, 124-43
			Troy	SECN+	W, 122-82
	-/-				W, 92-53
					W, 74-68
		!	vs. San Francisco	FloHoops	W, 73-38
		ļ	vs. Green Bay	FloHoops	W, 83-58
		ļ		FloHoops	L, 67-62
		#	West Virginia	SECN	L, 71-65
			at Louisiana		W, 64-48
					W, 86-61
		\$			W, 72-59
					W, 89-50
					W, 93-47
					W, 73-66
					W, 79-64
					W, 64-60
		*	at South Carolina	ESPN2	L, 81-79
9/9	-/-	*	at Vanderbilt	SECN	W, 68-52
9/9	-/-	*	Ole Miss	SECN	W, 80-39
9/9 9/8	-/- -/-	*	Ole Miss Auburn	SECN SECN+	W, 80-39 W, 78-73
9/9 9/8 8/8	-/- -/- -/-	*	Ole Miss Auburn Georgia	SECN+ SECN+	W, 80-39 W, 78-73 W, 67-53
9/9 9/8 8/8 8/8	-/- -/- -/- 23/25	* *	Ole Miss Auburn Georgia at Tennessee	SECN SECN+ SECN SECN	W, 80-39 W, 78-73 W, 67-53 W, 72-55
9/9 9/8 8/8 8/8 8/8	-/- -/- -/- 23/25 16/16	* * *	Ole Miss Auburn Georgia at Tennessee Texas A&M	SECN SECN+ SECN SECN ESPN	W, 80-39 W, 78-73 W, 67-53 W, 72-55 W, 69-57
9/9 9/8 8/8 8/8	-/- -/- -/- 23/25	* * * *	Ole Miss Auburn Georgia at Tennessee Texas A&M at Kentucky	SECN SECN+ SECN SECN SECN ESPN ESPN	W, 80-39 W, 78-73 W, 67-53 W, 72-55 W, 69-57 4 p.m.
9/9 9/8 8/8 8/8 8/8	-/- -/- -/- 23/25 16/16	* * * * * * *	Ole Miss Auburn Georgia at Tennessee Texas A&M at Kentucky at Auburn	SECN SECN+ SECN SECN ESPN ESPN2 SECN	W, 80-39 W, 78-73 W, 67-53 W, 72-55 W, 69-57 4 p.m. 8 p.m.
9/9 9/8 8/8 8/8 8/8	-/- -/- -/- 23/25 16/16	* * * * * * *	Ole Miss Auburn Georgia at Tennessee Texas A&M at Kentucky at Auburn Alabama	SECN SECN+ SECN SECN SECN ESPN ESPN2 SECN ESPN2 SECN ESPN2 or SECN	W, 80-39 W, 78-73 W, 67-53 W, 72-55 W, 69-57 4 p.m.
9/9 9/8 8/8 8/8 8/8	-/- -/- -/- 23/25 16/16	* * * * * * *	Ole Miss Auburn Georgia at Tennessee Texas A&M at Kentucky at Auburn	SECN SECN+ SECN SECN ESPN ESPN2 SECN	W, 80-39 W, 78-73 W, 67-53 W, 72-55 W, 69-57 4 p.m. 8 p.m.
	MSU 10/8 10/8 10/8 10/8 10/8 10/8 10/8 10/8	RNK. (AP/USAT MSU OPP 10/8 -/- 10/8 -/- 10/8 -/- 10/8 -/- 10/8 -/- 10/8 -/- 10/8 -/- 10/8 -/- 10/8 -/- 10/8 -/- 10/8 -/- 15/14 -/- 15/15 -/- 15/14 -/- 15/14 -/- 15/14 -/- 15/14 -/- 13/12 -/- 10/9 -/- 9/9 1/2	RNK. (AP/USAT) MSU OPP 10/8 -/- 10/8 -/- 10/8 -/- 10/8 -/- 10/8 -/- 10/8 -/- 10/8 -/- 10/8 -/- 10/8 -/- 10/8 -/- 10/8 -/- 10/8 -/- 15/14 -/-	RNK. (AP/USAT) MSU OPP OPPONENT	RNK. (AP/USAT) MSU OPP OPPOMENT TV

SEC Tournament (Greenville, S.C.) Mar 4-8 Mar 20-23 NCAA First/Second Rounds NCAA Regionals Mar 27-30

NCAA Women's Final Four (New Orleans, La.) Anr 3-5

All Times Central Home Games In Rold

I — Greater Victoria Invitational

- Bia 12/SEC Challenge \$ — Duel in the Desert (Las Vegas, Nev.)

- SFC Game

#6/5 MISSISSIPPI STATE

'19-20 Record	22-3 (10-1 SEC)
Head Coach	Vic Schaefer
Record At MSU	216-59 (8th Season)
Career Record	296-169 (15th Season)

COMPARISON						
80.0 PPG 71.9						
58.0 OPPG 58.1						
.471FG%412						
.3273FG%359						
.672FT%695						
38.2 RPG 33.8						
14.014.0						
10.0 SPG 9.6						
4.7 BPG 3.6						



#18/19 KENTUCKY

'19-20 Record	18-5 (7-4 SEC)
Head Coach	Matthew Mitchell
Record At UK	299-130 (13th Season)
Career Record	329-159 (15th Season)

BULLDOG BITES

- With Mississippi State currently 10-1 in SEC play, the Bulldogs have their sights set on a third consecutive SEC title, a feat that no program has accomplished outright since 2001-04.
- Sunday's game marks the third-straight matchup against a ranked foe for the Bulldogs. A win would mark the first time MSU has defeated three ranked opponents in a row since State defeated NC State (21), UCLA (9) and Louisville (3) during its second National Finalist run during the 2017-18 campaign.
- Freshman Rickea Jackson leads all SEC freshmen in scoring (16.6 ppg) and ranks second in field goal percentage (.471) during SEC play. For the year, she leads the team in scoring [14.2 ppg] and is third in rebounding [4.7 rpg]. She has scored in double figures in 18 games on the year.
- Jackson marks the first true freshman to start the season for Schaefer since 2014-15 with Victoria Vivians, who was second team All-SEC during her first season after averaging 14.9 points and 5.0 rebounds per game. With five 20-point games during conference play. Jackson is the first MSU freshman to post multiple 20-point games in SEC play since Vivians had three.
- Graduate guard Jordan Danberry leads the team steals (2.7 spg) while ranking second in assists (3.2 apg) and third in scoring (12.6 ppg). She ranks 16th among Division I players in total steals (68) and 26th in steals per game to pace a Mississippi State defense that leads the SEC in turnovers forced per game (21.8).
- With the departure of SEC Player of the Year Teaira McCowan, Mississippi State had a major void to fill in the post this season. Sophomore forward Jessika Carter has helped answer that need, averaging 13.3 points, 9.0 rebounds and 1.9 blocks per game. As a sophomore, McCowan averaged 8.7 points, 7.1 rebounds and 1.5 blocks per game.
- Carter has been one of the nation's top rebounders this season, especially on the offensive end of the floor. She is averaging 4.3 offensive rebounds per game, which ranks 11th in the Division I. Her 225 rebounds are the 38th most in the country.
- During SEC play, State has three players that rank inside the top 10 in field goal percentage. Carter ranks second with a .644 clip, while Danberry (.504) is seventh and Jackson (.471) is 10th. As a team, MSU ranks second in the SEC with a .468 clip in league play.

PROJECTED STARTING LINEUP (Based On Previous Game)

MISSISSIPPI STATE

Olive Branch, Miss.

Warracknabeal, Australia

Waverly Hall, Ga.

Detroit, Mich.

Conway, Ark.

KENTUCKY

HOMETOWN

#HailStateHoops Communications Contacts

Josh Lively (Primary Contact)

Office: (662) 325-7556 Cell: (865) 235-9728 Email: jlively@athletics.msstate.edu

McRae Clay (Secondary Contact)

Office: (662) 325-7556 Cell: (601) 850-9610

Email: mclay@athletics.msstate.edu

@HailStateWBK







6-1

Hт.

5-7

6-5

6-2

5-8

CL

R-So

So.

Fr.

Gr.

Pos.

F/C

G

G/F

No.	Name	Pos.	HT.	CL.	Hometown	PPG	RPG	OTHER .
1	Sabrina Haines	G	5-10	R-Sr.	Phoenix, Ariz.	10.5	4.2	.426 3FG%
3	KeKe McKinney	F	6-1	Jr.	Knoxville, Tenn.	6.7	4.8	1.8 bpg
10	Rhyne Howard	G	6-2	So.	Cleveland, Tenn.	23.1	6.2	62 3FGs
21	Ogechi Anyagaligbo	F	6-1	R-Sr.	Miami, Fla.	3.3	3.4	.438 FG%
32	Jaida Roper	G	5-6	Sr.	Memphis, Tenn.	7.6	2.7	3.3 apg

SERIES HISTORY

NAME

24

55

Myah Taylor

Jessika Carter

Rickea Jackson

Jordan Danberry

Chloe Bibby

Overall - MSII trails 21-27 Home: Tied 10-10 Away: MSU trails 9-12 Neutral: MSU trails 2-5

Last Meeting: MSIJ won 86-71 vs. Kentucky (1/6/2019) Streak: MSU has won four straight

TV INFORMATION

Network - ESPN2 Play-by-Play: Courtney Lyle Analyst: Carolyn Peck

RADIO/STREAMING

Network - MSII Radio Network Play-by-Play: Jason Crowder Analyst: Charlie Winfield

PPG

6.0

13.3

14 2

12.6 38

8 4 5.6

RPG

OTHER

4.0 apg .589 FG%

471 FG%

2.7 spg

35 3FGs

MISSISSIPPI STATE 2019-20 RADIO/TV ROSTER



00 JAYLA HEMINGWAY G • 5-11 • Fr. • Collierville, Tenn.



MYAH TAYLOR G • 5-7 • RSo. • Olive Branch, Miss.



ANDRA ESPINOZA-HUNTER G • 5-11 • Jr. • Ossining, N.Y.



ALIYAH 3 MATHARU G • 5-7 • Fr. • Washington, D.C.



JESSIKA CARTER F/C • 6-5 • So. • Waverly Hall, Ga.



RICKEA **JACKSON** F • 6-2 • Fr. • Detroit, Mich.



JAMYA MINGO-YOUNG G • 5-8 • Fr. • Bogalusa, La.



11 XARIA WIGGINS G • 6-1 • So. • Virginia Beach, Va.



13 PROMIS PROMISE C • 6-5 • RSo. • Issaquah, Wash.



14 COOKS SIDNEY F/C • 6-4 • Jr. • Kenosha, Wis.



20 YEMIYAH MORRIS C • 6-6 • Jr. • San Bernardino, Calif.



JORDAN DANBERRY G • 5-8 • Gr. • Conway, Ark.



55 CHLOE BIBBY



G/F • 6-1 • Jr. • Warracknabeal, Australia



VIC SCHAEFER **Head Coach** 8th Season



JOHNNIE HARRIS Associate Head Coach 8th Season



DIONNAH JACKSON-DURRETT Associate Head Coach



ELENA LOVATO Assistant Coach 2nd Season (4th Overall)

PRONUNCIATIONS

Andra Espinoza-Hunter AHN-druh Dionnah Jackson-Durrett Dee-AHN-ah Jackson-DUR-et Elena Lovato E-LANE-Ah LO-Vah-Toe Aliyah Matharu uh-LEE-yuh muh-THAR-oo <u>Yemiyah</u> Morris yeh-MY-yuh Xaria Wiggins

ZAR-ee-ah

MISSISSIPPI STATE 2019-20 NUMERICAL ROSTER

	FIIOGIOGII I I GIAIL LOI7 LO NOPILRIOAL ROOTER						
No.	Player	Pos.	Ht.	Cl.	Hometown (High School/Previous School)		
00	Jayla Hemingway	G	5-11	Fr.	Collierville, Tenn. (Houston HS)		
1	Myah Taylor	G	5-7	R-So.	Olive Branch, Miss. (Olive Branch HS)		
2	Andra Espinoza-Hunter	G	5-11	Jr.	Ossining, N.Y. (UConn)		
3	Aliyah Matharu	G	5-7	Fr.	Washington, D.C. (Bishop McNamara HS)		
4	Jeśsika Carter	F/C	6-5	So.	Waverly Hall, Ga. (Harris County HS)		
5	Rickea Jackson	F	6-2	Fr.	Detroit, Mich. (Detroit Edison Public School Academy)		
10	JaMya Mingo-Young	G	5-8	Fr.	Bogalusa, La. (Loranger HS)		
11	Xaria Wiggins	G	6-1	So.	Virginia Beach, Va. (Princess Anne HS)		
13	Promise Taylor	С	6-5	R-So.	Issaguah, Wa. (Ole Miss)		
14	Sidney Cooks *	F/C	6-4	Jr.	Kenosha, Wis. (Michigan State)		
20	Yemiyah Morris	С	6-6	Jr.	San Bernardino, Calif. (Cochise College)		
24	Jordan Danberry	G	5-8	Gr.	Conway, Ark. (Arkansas)		
55	Chloe Bibby	G/F	6-1	Jr.	Warracknabeal, Australia (Rowville Secondary College)		
* Sitting out to	he 2019-20 season due to NCAA transfer rules				, ,		

COACHING STAFF	
Head Coach	Vic Schaefer — 8th Season
Associate Head Coach	Johnnie Harris — 8th Season
Associate Head Coach	Dionnah Jackson-Durrett — 5th Season
Assistant Coach	Elena Lovato — 2nd Season (4th Overall)

Dir. of Operations	Maryann Baker — 8th Season
Head Strength & Conditioning Coach	,
Certified Athletic Trainer	



DANBERRY DOMINATING ON BOTH ENDS OF THE COURT

- Jordan Danberry has been one of the best players on both ends of the floor in the SEC and the country this season.
- Danberry has made the most of her final season so far. The do-it-all guard leads the team in steals (2.7 spg) and ranks second in assists (3.2 apg) and third in scoring (12.6 ppg).
- Offensively, the Conway, Ark., native is shooting an impressive .516 percent clip from the field on the year and has posted four 20-point performances. She has scored in double figures in 13 of the last 16 games.
- On the defensive end of the floor, Danberry has recorded multiple steals in 18 games this season and has nine contests with four or more steals, including four during league play. Her 68 steals ranks 16th in the nation and second in the SEC.

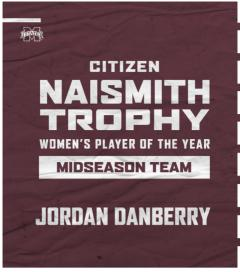
CARTER HAVING A BREAKOUT SEASON

- Jessika Carter has been a major bright spot on Mississippi State's roster and is having a breakout season.
- The sophomore forward ranks inside the top 10 in the league in rebounding (9.0 rpg/3rd), field goal percentage (.589/3rd) and blocks (1.9/5th) and is 13th in scoring at 13.3 ppq.
- The Waverly Hall, Ga., native ranks 11th in the nation in offensive rebounding (4.3 orpg) and is 62nd in rebounding.
- During league play, Carter ranks second in the SEC in field goal percentage, shooting a .644 clip. She's shot 70 percent or better from the floor in five games during conference play.
- Carter has led State in rebounding 14 times and has scored double-figures in 18 contests, including four 20-point performances. She has also posted eight double-doubles and has four games with four blocks.
- Carter was named SEC Player of the Week after dominating in State's wins over Murray State and Troy, averaging 22.0 points, 16.0 rebounds and 2.5 blocks per game.
- She grabbed a career-high 21 boards at Marguette to go along with 14 points.
- Carter earned a spot on the Duel in the Desert alltournament team after posting 13 points and 15 boards against Virginia in the championship game.
- · She had a strong couple of games back to back against Vanderbilt and Ole Miss, posting a pair of 20-point games.

SPLASH SISTERS FROM THREE

10 categories.

- Because of their shooting from beyond the arc, the duo of Chloe Bibby and Andra Espinoza-Hunter have been coined the title of splash sisters.
- This season, the pair has knocked down 50 percent (53 of 105) of MSU's threes. Bibby leads the charge with 35 treys, while Espinoza-Hunter is third on the team with 18.
- Bibby has knocked down a 3-pointer in all but six games this season and has nine contests with multiple threes.






- The junior forward is fourth on the team in scoring at 8.4 ppg, with 50 percent of it coming from deep (105 of 209).
- Against USF, Bibby went off from three, dropping five 3-pointers in the first quarter and posting a season-high 21
- Espinoza-Hunter has six games with multiple threes on the year and is averaging 4.7 ppg.
- In last year's SEC Championship game, Espinoza-Hunter knocked down eight 3-pointers, setting the SEC Tournament record and tying State's single-game record for made threes.

TAYLOR BRINGING ENERGY TO BOTH ENDS OF THE FLOOR

- Myah Taylor has spent the last two seasons learning from the two best point guards in program history in Jazzmun Holmes and Morgan William and has now stepped into the starting role as this year's floor general.
- So far, Taylor has made her presence felt on both ends of the floor. The redshirt sophomore leads the team in assists (101) and is second in steals (51). Her 2.66 assist/turnover ratio ranks second in the SEC and 13th in the country.
- Taylor is the best help defender on the team and constantly is creating issues for opposing teams as they try to get into their offense. She has led the squad in steals 10 times this
- Taylor scored all 16 of her points in the second half in State's win against No. 16 Texas A&M. She's averaging 6.0 ppg while shooting 48 percent from the field.
- But where Taylor has really excelled this season and energized the crowd has been her ability to take a charge. On the year, she already has 40 charges taken while no other person on the team has more than 13.

JACKSON HAVING STELLAR FRESHMAN SEASON

- Mississippi State knew it was going to rely on newcomers early and often this season, and McDonald's All-American Rickea **Jackson** has been stellar in her first season with the Bulldons
- Jackson leads the team in scoring (14.2 ppg) and is third rebounding (4.7 rpg). The freshman forward is shooting 47 percent from the field and 39 percent from beyond the arc on the year.
- The Detroit, Mich., native has finished with double-digit scoring in nine of State's 11 conference games and 18 times overall this season.
- During league play, she leads all SEC freshmen in scoring (16.6 ppg) and ranks second in field goal percentage (.471).
- Jackson has been named the SEC Freshman of the Week twice this season, most recently receiving the honor last week after averaging 23 points per game and shooting 60 percent from the field in State's wins against Auburn and Georgia.
- Jackson notched a career-high 24 points against Georgia, besting her previous career high of 22 points from the game before against Auburn.
- With five games of at least 20 points during SEC play, Jackson has surpassed Victoria Vivians (3) for the most 20-point efforts in conference play by a freshman Bulldog under
- She earned MVP honors in the Duel in the Desert tournament after notching the first double-double of her career with 17 points and 10 rebounds vs. USF and posting a team-high 17 points against Virginia.
- Jackson marked the first true freshman to start the season since 2014-15 with Vivians, who was second team All-SEC during her first season after averaging 14.9 points and 5.0 rebounds per game.



last five seasons.

/41 al 7						_, _,				
	Conference				Over	all				
V .	W-L	Pct.	н	Α	W-L	Pct.	н	Α	N	Strk
South Carolina	11-0	1.000	5-0	6-0	24-1	.960	12-0	10-0	2-1	W18
Mississippi State	10-1	.909	6-0	4-1	22-3	.880	11-1	7-1	4-1	W6
LSU	8-3	.727	6-0	2-3	18-5	.783	11-1	5-4	2-0	W4
Arkansas	7-4	.636	3-3	4-1	19-5	.792	12-3	4-2	3-0	W1
Kentucky	7-4	.636	4-1	3-3	18-5	.783	12-2	6-3	0-0	L1
Tennessee	7-4	.636	4-1	3-3	17-7	.708	11-2	6-5	0-0	L3
Texas A&M	7-4	.636	5-1	2-3	19-5	.792	13-1	4-3	2-1	W1
Alabama	4-7	.364	2-4	2-3	14-10	.583	8-6	5-3	1-1	W1
Georgia	4-7	.364	1-4	3-3	13-11	.542	8-7	3-4	2-0	W1
Florida	4-7	.364	2-4	2-3	13-11	.542	8-6	4-4	1-1	W1
Missouri	3-8	.273	1-4	2-4	6-18	.250	4-8	2-8	0-2	L1
Vanderbilt	3-8	.273	2-4	1-4	13-11	.542	9-5	3-4	1-2	L1
Auburn	2-9	.182	2-3	0-6	8-1	.364	6-4	1-8	1-2	L2
Ole Miss	0-11	.000	0-5	0-6	7-17	.292	6-8	0-8	1-1	L11

SEC STANDINGS (THROUGH 2/6)





100 of the RPI.



OFFENSE: EFFICIENT & HIGH-SCORING

STATE'S OFFENSE AMONG BEST IN THE COUNTRY

- Although Vic Schaefer's teams are widely known for their defense, Mississippi State has established itself as one of the best offensive teams in Division I.
- This season, State ranks sixth in the nation in scoring margin (+22.1) and 11th in scoring offense at 80.0 ppg.
- With four players shooting over 50 percent from the field, the Bulldogs rank ninth in the country and top the SEC in field goal percentage with a .471 clip.
- Another key to MSU's offensive success has been its ability to take care of the ball and make the extra passes for better shots. State ranks fourth in the SEC in assists per game (14.0 apg) and fifth in assist/turnover ratio (1.09).
- When the Bulldogs aren't knocking down shots, State is crashing the glass to get a second opportunity at a basket. With 347 offensive rebounds on the season, Mississippi State has gotten the rebound on 40 percent of its missed baskets and turned that into 370 second-chance points.

BULLDOGS SET MSU SINGLE-GAME SCORING RECORD

- In its win against Murray State, Mississippi State's offense exploded for 124 points against the Racer, breaking the MSU single-game scoring record.
- Standing for 33 years, the previous record was set on February 24, 1986, when Mississippi State defeated Judson College, 117-35.
- The 124 points also marks the fourth-highest scoring performance of any Division I team so far this season.
- State was just one point shy of tying the program record for margin of victory, which stands at 82 points set in the

contest against Judson College.

• MSU has now scored at least 100 points 23 times in Schaefer's eight seasons and has eclipsed the 110-point margin seven times with him at the helm.

MSU Single-Game Scoring Records

Rank	Team	Date	Points
1	Murray State	11/15/19	124
2	Troy	11/18/19	122
3	Judson College	2/24/86	117
4	Belhaven	11/30/93	115
5	Mississippi Valley	12/28/17	112

HIGH-SCORING OFFENSE UNDER SCHAEFER

- · Under Schaefer, Mississippi State has developed into one of the top scoring offenses in the nation.
- His teams have ranked inside the top 25 in scoring during each of the last three seasons, and his Bulldogs currently boast the NCAA's 11th-ranked scoring offense.

Season	Scoring	NCAA	SEC
2019-20	80.0	11	3
2018-19	86.2	2	1
2017-18	81.1	11	1
2016-17	75.9	22	2
2015-16	69.2	82	5
2014-15	73.1	30	3
2013-14	70.9	93	7
2012-13	55.2	287	14







DEFENSE: TENACIOUS & RELENTLESS

THE NUMBERS

The Bulldogs have held opposing offenses to less than 10 points in 15 quarters this season.

31%

Of its total scoring this season, 31% of State's points have come off turnovers (616 of 2001).

Mississippi State's opponents have a 0.47 assist/ turnover ratio against the Bulldogs.

SECRETARY OF DEFENSE

- Vic Schaefer's teams have always had a major emphasis on one area: defense. If you want to play for him, you have to play lockdown, tenacious and suffocating defense for 40 minutes every game. It's this expectation and mentality that has earned Schaefer the nickname "Secretary of Defense."
- So far this season, State's relentless defense has forced opponents into turning the ball over 545 times for an average of 21.8 turnovers per game. That number ranks eighth in the nation and tops the SEC. The Bulldogs have forced at least 20 turnovers in 20 games this season.
- The Bulldogs have been solid at rejecting shots with an average of 4.7 blocks per game, which is 29th in Division I. Jessika Carter has led the charge by posting 1.9 bpg this season to rank 45th in the country and fifth in the SEC.
- State's on-ball pressure has been suffocating all year, especially in the press. MSU ranks second in the SEC with 10.0 steals per game. **Jordan Danberry** is pacing the team in the category with 2.7 spg to rank second in league and 26th in the nation.
- While there is no ranking for the stat, Mississippi State certainly ranks amongst the country's best teams at drawing charges. So far, the Bulldogs have taken 83 charges, led by 40 from Myah Taylor.

BULLDOGS SHUTDOWN STANFORD'S WILLIAMS

• Stanford point guard **Kiana Williams** is one of the top point guards and players in the country, earning spots on the Naismith Trophy, John R. Wooden Award and Ann Meyers Drysdale Award preseason watch lists.

- Entering the game against Mississippi State, the All-Pac-12 performer ranked seventh in the country with an impressive 4.43 assist/turnover ratio. Against the Bulldogs. Williams had eight turnovers and just one assist.
- Eight turnovers marked the most in the junior's 79-game career with the Cardinal.

NOTADI E DEDEGDMANCEC

NUIADLE PERFURMANCES			
tal			
Ole Miss 39 Jan. 26 in Starkville Florida 47 Jan. 2 in Starkville			
47	Jan. 2 in Starkville		
52	Jan. 23 in Nashville, Tenn.		
	39 47		

Opponents' FG Pct.

Florida	.288	Jan. 2 in Starkville
Murray State	.296	Nov. 15 in Starkville
San Francisco	.317	Nov. 28 in Victoria, BC

Opponents' 3FG Pct.

Texas A&M	.000	Feb. 9 in Starkville
Ole Miss	.133	Jan. 26 in Starkville
Florida	.188	Jan. 2 in Starkville
'		

Opponents' Turnovers

Murray State	34	Nov. 15 in Starkville
Marquette	28	Nov. 25 in Milwaukee, Wisc.
Stanford	20	Nov. 30 in Victoria, BC

Blocks

Murray State	9	Nov. 15 in Starkville
Stanford	8	Nov. 30 in Victoria, BC
South Carolina	6	Jan. 20 in Columbia, S.C.

Steats		
Georgia	15	Feb. 3 in Starkville
Marquette	14	Nov. 25 in Milwaukee, Wisc.
South Carolina	9	Jan. 20 in Columbia, S.C.







ASSOCIATED PRESS TOP 25 POLL USA TODAY TOP 25 POLL February 11 February 10 Pts. Pvs. Rk School Rcd. Pts. Pvs. Rk School Rcd South Carolina (17) South Carolina (27) 23-1 747 23-1 782 Baylor (3) 21-1 716 Baylor (12) 21-1 77/ Oregon 22-2 697 Oregon (3) 22-2 7/8 NC State 624 NC State 22-1 22-1 668 Connecticut 622 5 Mississippi State 643 8 20-3 4 22-3 Mississippi State 22-3 605 R Connecticut 20-3 620 6 UCLA 21-2 576 10 Stanford 21-3 610 5 IICI A Stanford 21-3 5/,7 21-2 ۸N/ 10 6 Louisville (1) 21-3 506 Louisville 21-3 538 4 /5N 10 Maryland /.QN 12 10 Maryland 20-4 13 20-4 11 Oregon St. 19-5 /,28 11 Oregon St. 19-5 471 9 12 Arizona 19-4 426 12 12 Arizona 19-4 435 12 22-3 382 DePaul 22-3 414 14 13 **DePaul** 1/ 13 14 Florida State 368 17 Florida State 20-4 344 18 20-4 14 15 324 11 Gonzaga 33/ 11 23-2 15 23-2 Gonzaga 297 17 16 Texas A&M 18-5 251 16 16 South Dakota 22-2 17 19 lowa 20-4 243 20 17 Missouri St 20-3 747 221 15 18 Texas A&M 18-5 239 16 18 Kentucky 18-5 19 Northwestern 20-3 191 21 19 Kentucky 18-5 212 15 176 18 210 20 20 Indiana 10_6 20 lowa 20_/ South Dakota 22-2 146 22 21 Northwestern 20-3 179 23 22 Arizona State 128 19 Florida Gulf Coast 120 24 16-8 22 24-2 23 19-5 118 25 23 Indiana 19-6 100 22 Arkansas 24 Missouri St. 20-3 106 24 24 Arizona State 16-8 88 21 86 NR 17-6 23 25 Princeton 17-1 Tennessee

WEEK-BY-WEEK RANKINGS				
Week	AP	Coaches	NCA	
Preseason	10	8		

Week	AP	Coaches	NCAA RPI
Preseason	10	8	
Nov. 12	10	No Poll	
Nov. 19	10	8	
Nov. 26	10	8	
Dec. 3	10	8	
Dec. 10	15	14	11
Dec. 17	15	15	12
Dec. 24	15	14	13
Dec. 31	15	14	18
lan 7	13	12	13

Week	AP	Coaches	NCAA RPI
Jan. 14	10	9	13
Jan. 21	9	9	14
Jan. 28	9	8	11
Feb. 4	8	8	14
Feb. 11	6	5	9
Feb. 18	-	-	-
Feb. 25	-	-	-
Mar. 3	-	-	-
Mar. 10	-	-	-
Final	-	-	-



MISSISSIPPI STATE IN THE AP RANKINGS

- On Nov. 24, 2014, the Associated Press voted Mississippi State back into the top 25 for the first time in four years. With MSU earning a spot in the preseason poll heading into the 2019-20 season, the Bulldogs have now spent 109 consecutive weeks inside the AP Top 25, marking the longest streak in program history.
- During the stretch, State was ranked inside the top 10 for 68 total weeks, including 10 weeks this season.
- · Since beginning the streak, MSU has been ranked as a top-five team for 33 weeks, including a stretch of 14 straight weeks during the 2017-18 season.

DEEP DIVE INTO STATE'S SPECIALTY STATS

- When it comes to specialty stats, Mississippi State leads its opponents in all five categories this year.
- The Bulldogs have been able to score at will down low this season. MSU has posted 1132 of its points in the paint, which accounts for 57 percent of the team's total scoring. State has scored at least 50 points in the paint seven times.
- With defense being a top priority, Mississippi State has been able to turn its 545 turnovers forced into 616 points. That accounts for nearly a third of the team's scoring this year.
- MSU is one of the best teams in the country when it comes to field goal percentage, but when it does miss, State has been able to get an offensive rebound on 40 percent of its missed shots, which the Bulldogs have capitalized on and turned into 370 second-chance points.
- While MSU has three starters that are averaging doubledigit scoring, Mississippi State's bench has also provided a much-needed spark in several games this season. With 677 bench points this year, State is getting an average of 27.1 points per game from the reserves. During SEC play, MSU's bench has outscored opponents in all but two games.
- When the Bulldogs get a turnover, one of the things that MSU wants to do is turn that into quick points in transition. So far, State has 369 fast break points this season.

MSU BRINGS HOME DUEL IN THE DESERT TITLE

- After posting wins against USF and Virginia, Mississippi State brought home the Duel in the Desert title.
- The Bulldogs posted double-digit wins against both of their opponents en route to the team's first regular-season tournament championship since 2017, when State won the 2017 edition of the Duel in the Desert.
- MSU opened with a wire-to-wire victory against USF. Chloe **Bibby** knocked down five 3-pointers in the first quarter to fuel the offense. Rickea Jackson, who earned tournament MVP honors, posted the first double-double of her career with 17 points and 10 rebounds.
- Against Virginia, **Jessika Carter** finished with 13 points and 15 boards to earn a spot on the all-tournament team.

BULLDOGS PLACE 2ND IN GREATER VICTORIA INVITATIONAL

- Competing against a stacked field, Mississippi State finished second in the Greater Victoria Invitational after
- The Bulldogs won its first two games against San Francisco and Green Bay before falling in the championship to No. 3
- MSU erased a double-digit deficit in the fourth quarter to have a chance to tie the ballgame with less than 30 seconds remaining but the rally against the Cardinal came up short.
- After facing State, Green Bay went on to defeat No. 18 Syracuse to earn a third-place finish in the tournament, while San Francisco claimed a pair of victories over Bowling Green and Houston to take fifth place.
- Jordan Danberry earned a spot on the all-tournament team after averaging 15.0 points, 3.0 rebounds, 1.7 assists, and 1.7 steals per game.

BULLDOGS SIGN TWO TOP-100 PLAYERS IN 2020 CLASS

- Once again, Vic Schaefer and the Mississippi State women's basketball team found success on the recruiting trail, landing a pair of top-100 players in five star guard Madison Hayes and four star forward DeYona Gaston.
- Hayes, who is State's second-ever McDonald's All-American

- signee, is rated as the No. 29 player in the country by espnW. The 2019 USA Today Tennessee Player of the Year is the third top-30 prospect to sign with MSU in the last two
- Hayes earned a spot on the Naismith Trophy Player of the Year Midseason Team and the USA Today All-USA Preseason Team for the 2019-20 season. As a junior, she averaged 25.2 ppg, 12.2 rpg and 4.0 spg in helping her team to a district championship and received All-Tennessee first team honors by USA Today.
- Rated 95th in the country, Gaston was one of the most highly-touted players in the 2020 class early on. As a freshman at Pearland High School in Texas, she averaged a double-double with 17.5 ppg and 11.3 rpg to go along with 3.0 bpg and 2.0 spg. However, she missed all of her sophomore season due to injuries, dropping her in the rankings.
- Gaston proved she was still one of the best players in the country, posting 18.1 ppg on 52 percent shooting as a junior in 2018-19. She also averaged 9.5 rpg and 1.9 bpg. In two seasons, she's totaled 926 points, 542 rebounds, 128 blocks, 92 steals and 58 assists.
- With the goal of putting together an impressive senior year. Gaston is coming off a campaign where she claimed TGCA 6A District Player of the Year as well as the Defensive Player of the Year honors en route to earning a spot on the All-State team.

STATE GOING WIRE TO WIRE

- Mississippi State has been quick to get a lead over opponents this year to swing the momentum in its favor. The Bulldogs own eight wire-to-wire victories in which they never trailed.
- · Three of the games have come against SEC opponents, including an 80-39 win against Ole Miss that saw MSU open the game on a 12-0 run.
- In six of the wire-to-wire wins, State scored within a minute of the tip to get the offense rolling early.









SEASON HONORS

• Preseason Second Team All-SEC (Coaches)

JESSIKA CARTER

- Duel in the Desert All-Tournament Team
- SEC Player of the Week (11/19)

JORDAN DANBERRY

- Naismith Trophy Player of the Year Midseason TeamNaismith Defensive Player of the Year Midseason Team
- Preseason First Team All-SEC (Coaches)
- Greater Victoria Invitational All-Tournament Team
- College Sports Madness SEC Player of the Week (1/6)

RICKEA JACKSON

- 2x SEC Freshman of the Week (1/7, 2/4)
- College Sports Madness SEC Player of the Week (2/4)
- Duel in the Desert Most Valuable Player

ALIYAH MATHARU

• SEC Freshman of the Week (1/28)

MILESTONE WATCH

Scoring	Milestone	Career Total
Jordan Danberry	1000 points*	872
Jessika Carter	500 points	447
Andra Espinoza-Hunter	500 points*	425
Rebounding	Milestone	Career Total
Jessika Carter	400 rebounds	337
Jordan Danberry	300 rebounds*	255
Assists	Milestone	Career Total
Jordan Danberry	250 assists*	238
Myah Taylor	200 assists	158
Blocks	Milestone	Career Total
Jessika Carter	100 blocks	79
Steals	Milestone	Career Total
Jordan Danberry	200 steals*	155
Myah Taylor	100 steals	75
3-Point Field Goals	Milestone	Career Total
Chloe Bibby	100 3FGS	86
Andra Espinoza-Hunter	100 3FGS*	86

*Stats are only from time at Mississippi State

DANBERRY EARNS SPOT ON NAISMITH TROPHY PLAYER OF THE YEAR MIDSEASON TEAM

- In the midst of a stellar final season, **Jordan Danberry** was tabbed to the Naismith Trophy Women's Player of the Year 2020 Midseason Team by the Atlanta Tipoff Club on Tuesday morning.
- Danberry ranks inside the top 30 in the nation in both total steals and steals per game on the year despite defending the opposing team's best guard every game.
- Offensively, she's one of the team's top scorers and ranks second in assists.
- Danberry was one of 30 players from across the country to be selected for the midseason team.
- She also earned a spot on the Naismith Women's Defensive Player of the Year Midseason Team in January.

JACKSON. MATHARU EARN SEC FRESHMAN OF THE WEEK HONORS

- Entering the season, Mississippi State knew it would have to rely on freshmen in order to succeed and the group has lived up to the hype as the highest-rated signing class in program history. During conference play, Rickea Jackson (2x) and Alivah Matharu (1x) have been tabbed the SEC Freshman of the Week a total of three times
- Jackson most recently won the weekly award after averaging 23 points per game and shooting 60 percent from the field in State's wins against Auburn and Georgia.
- Jackson notched a career-high 24 points against Georgia, besting her previous career high of 22 points from the game before against Auburn.
- Matharu received the honor for averaging 12.5 points, 2.5 rebounds and 2.5 steals per game while coming off the bench in State's wins at Vanderbilt and against Ole Miss.
- Down by two possessions entering the fourth quarter at Vanderbilt, Matharu scored 11 of MSU's 22 points to fuel the offense and recorded three steals to spearhead a zone defense by State that held the Commodores to just two points in the period. She finished with 14 points, four rebounds and a career-high four steals.
- The Washington, D.C., native followed that performance up by posting her seventh double-digit scoring effort of the year with 11 points in the win against Ole Miss.
- A freshman has been recognized for the weekly honor by the SEC 14 times under head coach Vic Schaefer. Jackson and Matharu are the first freshman duo to win the award in the same season since Victoria Vivians and Morgan William achieved the same feat during the 2014-15 campaign.

STATE ASSISTANTS RECOGNIZED FOR COACHING EFFORTS

- Mississippi State's two associate head coaches have each been recognized for their professionalism, hard work and promise in the coaching field.
- Johnnie Harris, who was named the WBCA Assistant Coach of the Year in 2018, has been selected to participate in this year's NEXT UP program at the Final Four. This is a competitive program that promotes up-and-coming coaches in women's basketball that are likely to become
- Harris has been responsible for coaching some of the best post players in program history at State, including **Teaira** McCowan who she mentored during record-setting senior and junior campaigns in 2017-19.
- Dionnah Jackson-Durrett was honored last month at the 2019 Delux Power 100, which recognizes the top 100 professionals and influential leaders from St. Louis. She is considered one of the top up-and-coming coaches in the country
- An All-America point quard at Oklahoma, Jackson-Durrett's presence in Starkville has been felt since she arrived in 2015. Working with the point guards, Mississippi State recorded its top three assists marks for a single season each of the last three years under her guidance and coached and mentored arguably the two best point guards ever to play for the Bulldogs in Jazzmun Holmes and Morgan William.

STATE PICKED TO FINISH THIRD IN LEAGUE, DANBERRY AND BIBBY NAMED TO PRESEASON ALL-SEC TEAMS BY COACHES

- As two of Mississippi State's top returners from a year ago, Jordan Danberry and Chloe Bibby earned preseason All-SEC recognition from league coaches.
- Danberry earned first-team honors for her ability to get to any spot on the floor and score as well as her lockdown
- Despite coming off an injury and missing half of last season, league coaches are expecting Bibby to return to full strength and once again take her place among the country's best 3-point shooters, placing her on the second team.
- Mississippi State was picked to finish third in the SEC this season by both the media and coaches. The Bulldogs have placed inside the top three of the conference in each of the last five seasons.









ROSTER BREAKDOWN

- Mississippi State's 2019-20 roster features 13 players representing 11 states, Washington, D.C. as well as Australia.
- Players came to Starkville from Arkansas, California, Georgia, Louisiana, Michigan, Mississippi, New York, Tennessee, Virginia, Washington and Wisconsin.
- State has one graduate, four juniors, four sophomores and four freshmen.
- Mississippi State returned three starters from a year ago
 in Chloe Bibby, Jordan Danberry and Andra EspinozaHunter. Danberry was the only one to start all 36 games
 for the Bulldogs, who must replace three other players that
 started every game (Jazzmun Holmes, Anriel Howard and
 Teaira McCowan).

SCHAEFER BECOMES SECOND-FASTEST COACH TO WIN 200 GAMES AT SEC PROGRAM

- Vic Schaefer has been one of the most successful coaches in women's basketball since joining Mississippi State. With State's victory at Marquette on Nov. 25, 2019, the two-time National Coach of the Year became the second-fastest coach to reach 200 victories at an SEC school.
- Achieving the milestone in just 256 games, Schaefer ranks behind only Georgia's Andy Landers, who reached his 200th victory in 251 games.
- The next closest coach to have accomplished the feat is Auburn's Joe Ciampi (258), while legendary head coach Pat Summitt reached victory No. 200 in her 259th game at Tennessee
- Also worth noting, Schaefer was the fourth-fastest coach to reach the mark amongst active coaches at their current program, trailing only Duke's Joanne P. McCallie (240), Baylor's Kim Mulkey (245) and Stanford's Tara VanDerveer (255).

NCAA GRANTS DANBERRY FIFTH YEAR OF ELIGIBILITY

- On August 20, the NCAA informed Jordan Danberry that she had been granted a fifth year of eligibility after transferring to Mississippi State and not redshirting.
- Danberry sat out an entire year from December 2016 until
 making her Bulldog debut Dec. 10, 2017, against Little Rock.
 During this period, Danberry wasn't eligible for a redshirt due
 to playing in six games at Arkansas before transferring.
- Danberry is currently pursuing an MBA after earning her bachelor's degree in Business Economics last December.
- This past season, Danberry ranked third on the team in scoring with 13.1 ppg and second in assists (125) and steals (65) after starting in all 36 games. The Conway, Arkansas, native was eighth in the SEC in assist/turnover ratio (1.47). She scored in double figures in 13 of 16 SEC games to average 14.3 ppg in league play.

MCCOWAN IMPRESSES IN FIRST SEASON WITH FEVER

- After being selected third overall by the Indiana Fever in the 2019 WNBA Draft, **Teaira McCowan** made an immediate impact with her new team.
- The former All-American and SEC Player of the Year earned a spot on the WNBA All-Rookie Team.
- McCowan ranked second in the WNBA in rebounding (9.0 rpg), fifth in field goal percentage (51.7) and 10th in blocks (1.29 bpg) all rookie highs.
- McCowan set the Fever team records for single-season rebounds (305) and consecutive double-doubles (5).
- She was the third-leading rookie scorer with 10.0 ppg.

NON-CONF. RECAP

Opponent	Result	Record	RPI
Southern Miss	W, 82-46	12-11	204
UT Martin	W, 91-58	15-9	70
Murray State	W, 124-43	11-13	240
Troy	W, 122-82	19-4	52
at Jackson State	W, 92-53	13-8	157
at Marquette	W, 74-68	18-6	32
vs. San Francisco*	W, 73-38	9-16	231
vs. Green Bay*	W, 83-58	12-12	136
vs. #3/3 Stanford*	L, 62-67	21-3	10
West Virginia	L, 65-71	14-8	56
at Louisiana	W, 64-48	13-10	195
vs. USF^	W, 86-61	15-9	58
vs. Virginia^	W, 72-59	11-14	51
Little Rock	W, 89-50	10-13	198

- * Greater Victoria Invitational (Victoria, Canada)
- ^ <u>Duel in the Desert (Las Vegas, Nev.)</u>

Record: 12-2

Home: 5-1 | Away: 3-0 | Neutral: 4-1

Tournament Titles: Duel in the Desert

Top Wins (RPI): at Marquette (32), vs. Virginia (51), Troy (52), USF (58), UT Martin (70)

Strength of Non-Conf. Schedule: 41

MSU'S LAST FIVE GAMES



2019-20 Mississippi St. Women's Basketball Combined Team Statistics Specific games

Game Records

Record	Overall	Home	Away	Neutral
ALL GAMES	5-0	4-0	1-0	0-0
CONFERENCE	5-0	4-0	1-0	0-0
NON-CONFERENCE	0-0	0-0	0-0	0-0

Team Box Score

NI.	No. Player				Tota	ı	3-Poi	int	F-Th	row		Rebo	ounds	5								
NO.	Player	GP-GS	MIN	AVG	FG-FGA	FG%	3FG-FGA	3FG%	FT-FTA	FT%	OFF	DEF	TOT	AVG	PF	DQ	Α	то	BLK	STL	PTS	AVG
5	JACKSON, Rickea	5-3	163:30	32.7	36-77	.468	1-3	.333	20-27	.741	13	15	28	5.6	6	0	5	8	3	6	93	18.6
4	CARTER, Jessika	5-5	130:23	26.1	31-48	.646	0-0	.000	13-21	.619	17	20	37	7.4	19	1	1	5	4	2	75	15.0
55	BIBBY, Chloe	5-5	103:22	20.7	16-41	.390	4-17	.235	2-2	1.000	3	11	14	2.8	3	0	5	4	0	3	38	7.6
1	TAYLOR, Myah	5-5	133:29	26.7	14-23	.609	0-1	.000	6-10	.600	1	10	11	2.2	11	0	20	6	1	10	34	6.8
24	DANBERRY, Jordan	5-4	140:50	28.2	13-33	.394	1-1	1.000	7-12	.583	4	16	20	4.0	10	0	22	9	1	15	34	6.8
20	MORRIS, Yemiyah	4-0	50:11	12.5	8-14	.571	0-0	.000	7-8	.875	4	11	15	3.8	7	0	0	5	1	5	23	5.8
11	WIGGINS, Xaria	5-2	99:38	19.9	9-23	.391	6-14	.429	3-4	.750	1	8	9	1.8	10	0	12	10	2	3	27	5.4
3	MATHARU, Aliyah	5-0	34:37	6.9	6-15	.400	5-10	.500	1-5	.200	1	2	3	0.6	11	0	0	3	0	3	18	3.6
10	MINGO-YOUNG, JaMya	5-1	66:26	13.3	4-18	.222	0-1	.000	2-2	1.000	2	11	13	2.6	4	0	9	4	1	5	10	2.0
00	HEMINGWAY, Jayla	3-0	22:35	7.5	2-4	.500	0-2	.000	1-2	.500	0	1	1	0.3	3	0	1	0	0	0	5	1.7
2	ESPINOZA-HUNTER, Andra	5-0	35:33	7.1	2-13	.154	1-6	.167	2-2	1.000	1	2	3	0.6	4	0	5	4	0	2	7	1.4
13	TAYLOR, Promise	3-0	19:26	6.5	1-5	.200	0-0	.000	0-0	.000	2	1	3	1.0	4	0	0	0	0	0	2	0.7
Tea	im										9	7	16									
Tot	tal	5	1000		142-314	.452	18-55	.327	64-95	.674	58	115	173	34.6	92	1	80	58	13	54	366	73.2
Op	ponents	5	1000		105-262	.401	15-56	.268	52-75	.693	51	125	176	35.2	96	2	42	113	20	29	277	55.4



WELCOME TO THE HUMP



•••••	• • • •	• • • •	• • • •	••••	• • • •
YEAR-BY-YEAR					
YEAR	G	Rec.	Рст.	SEC	Non
1975-76	7	3-4	.429		
1976-77	11	4-7	.364		
1977-78	14	9-5	.391		
1978-79	12	9-3	.750		
1979-80	13	8-5	.615		
1980-81	13	11-2	.846		
1981-82 1982-83	14 15	8-6 10-5	.571 .667	0-4	10-1
1983-84	15 15	8-7	.533	0-4 0-5	8- <i>7</i>
1984-85	12	6-7 5-7	.933 .417	0-5 0-4	6-2 5-3
1985-86	13	5-7 6-7	.417 .462	0-4 0-4	5-3 6-3
1986-87	12	0-7 7-5	.402 .583	0-4 2-3	0-3 5-2
1987-88	14	7-5 9-5	.563 .643	2-3 0-5	9-0
1988-89	11	9-0 8-3	.043 .727	3-2	9-0 5-1
1989-90	13	5-8	.727	0-5	5-3
1990-91	13	5-8	.385	0-5 0-4	5-4
1991-92	13	10-3	.769	3-3	7-0
1992-93	11	8-3	.727	3-2	7-0 5-1
1993-94	14	7-7	.500	1-5	6-2
1994-95	10	6-4	.600	1-4	5-0
1995-96	12	9-3	.750	4-2	5-1
1996-97	12	6-6	.500	0-6	6-0
1997-98	13	9-4	.692	3-3	6-1
1998-99	13	11-2	.846	6-2	5-0
1999-00	15	13-2	.867	5-2	8-0
2000-01	15	9-6	.600	2-5	7-1
2001-02	13	11-2	.846	5-2	6-0
2002-03	13	12-1	.923	6-1	6-0
2003-04	11	8-3	.727	5-1	3-2
2004-05	17	13-4	.765	4-3	9-1
2005-06	14	4-10	.286	0-7	4-3
2006-07	17	9-8	.529	2-5	7-3
2007-08	16	11-5	.688	3-4	8-1
2008-09	16	12-4	.750	4-3	8-1
2009-10	16	12-4	.750	4-4	8-0
2010-11	14	6-8	.429	1-7	5-1
2011-12	16	10-6	.625	2-6	8-0
2012-13	17	12-5	.706	4-4	8-1
2013-14	21	16-5	.762	4-4	12-1
2014-15	18	17-1	.944	7-1	10-0
2015-16	18	16-2	.889	6-2	10-0
2016-17	13	12-1	.923	7-1	5-0
2017-18	18	18-0	1.000	8-0	10-0
2018-19	17	16-1	.941	7-1	7-0
2019-20	12	11-1	.917	6-0	5-1
411 TIME DEGG	DD (/ E V			,	

BULLDOGS AT HUMPHREY COLISEUM

- Mississippi State is in its 45th season at Humphrey
 Coliseum
- The Bulldogs are 90-6 in the Hump since 2014-15, including 41-5 in SEC play.
- State's top 20 single-game attendance marks have all occurred during Vic Schaefer's tenure.
- MSU had the largest crowd in the history of The Hump with 10,794 vs. No. 6 South Carolina (2/5/18).
- Six of Mississippi State's eight 10,000-plus crowds have occurred since the start of the 2017-18 season.

MSU'S RECORD AT HOME UNDER SCHAEFER

YEAR	O VERALL	Рст.	SEC	Рст.	Non	Рст.
2012-13	12-5	.706	4-4	.500	8-1	.889
2013-14	16-5	.762	4-4	.500	12-1	.923
2014-15	17-1	.944	7-1	.875	10-0	1.000
2015-16	16-2	.889	6-2	.750	10-0	1.000
2016-17	12-1	.923	7-1	.875	5-0	1.000
2017-18	18-0	1.000	8-0	1.000	10-0	1.000
2018-19	16-1	.941	7-1	.875	9-0	1.000
2019-20	11-1	.917	6-0	1.000	5-1	.833
TOTALS	118-16	.881	49-13	.790	69-3	.958

ATTENDANCE LAST 15 YEARS

- In the last 15 seasons, attendance at Mississippi State women's basketball games has grown exponentially.
- During the 2005-06 season, MSU averaged 647 per game. Now, State is averaging more than 10 times that with 7,682 people coming to games this season.
- The Bulldogs set the average attendance record each of the past six years and have ranked inside the top 15 nationally in total attendance four times since Schaefer took over.
- In 2018-19, Mississippi State set program records for total attendance (143,578) and average attendance (8,446), which ranked fourth and fifth in the country, respectively.

YEAR	GAMES	Total	Avg.
2019-20	12	92,194	7,683
2018-19	17	143,578	8,446
2017-18	18	133,906	7,439
2016-17	13	86,328	6,641
2015-16	18	92,914	5,162
2014-15	18	67,598	3,755
2013-14	21	48,733	2,321
2012-13	17	22,384	1,317
2011-12	16	23,073	1,442
2010-11	14	15,645	1,118
2009-10	16	26,206	1,638
2008-09	16	20,590	1,287
2007-08	16	16,065	1,004
2006-07	17	12,364	727
2005-06	14	9,058	647

TOP 20 HUMPHREY COLISEUM WOMEN'S CROWDS

IUF	ZU NUMF	HKEI CULIS	DEUM WUMEN 3 CK	פטעעט					
	Att.	date	opp.	score		Att.	date	opp.	score
1	10,794	2/5/18	South Carolina	W, 67-53	11	9,933	2/18/18	Texas A&M	W, 76-55
2	10,626	1/24/16	South Carolina	L, 51-57	12	9,881	3/19/18	Oklahoma St. (NCAA)	W, 71-56
3	10,500	2/26/17	Tennessee	L, 64-82	13	9,566	2/24/19	Vanderbilt	W, 86-70
4	10,337	1/27/19	Ole Miss	W, 80-49	14	9,520	2/11/18	Kentucky	W, 74-55
5	10,242	12/30/18	Louisiana	W, 104-36	15	9,503	1/26/20	Ole Miss	W, 80-39
6	10,211	3/17/18	Nicholls (NCAA)	W, 95-50	16	9,474	2/22/18	Auburn	W, 82-61
7	10,021	2/10/19	Tennessee	W, 91-63	17	9,010	1/14/18	Alabama	W, 75-61
8	10,006	1/17/19	South Carolina	W, 89-74	18	8,840	1/16/17	Ole Miss	W, 73-62
9	9,967	3/22/19	Southern (NCAA)	W, 103-46	19	8,830	1/6/19	Kentucky	W, 81-76
10	9,944	3/24/19	Clemson (NCAA)	W, 85-61	20	8,631	2/28/19	LSU	W, 76-56





ALL-TIME RECORD (45 YEARS): 428-198 (.684)



* Top 20 Crowds Set Under Vic Schaefer



VIC SCHAEFER

EAD COACH • EIGHTH SEASON AT MSU

- 2019 ESPNW NATIONAL COACH OF THE YEAR
- 2019 SEC COACH OF THE YEAR (AP & COACHES)
- 2018 NAISMITH, USBWA, WBCA & COLLEGE SPORTS MADNESS NATIONAL COACH OF THE YEAR
- 2018 SEC COACH OF THE YEAR (AP & COACHES)
- 2017 WBCA REGION COACH OF THE YEAR
- 2017 NAISMITH NATIONAL COACH OF THE YEAR FINALIST
- 2017 FSPY FOR BEST UPSET
- 2015 SEC COACH OF THE YEAR (AP & COACHES)
- 2015 NAISMITH NATIONAL COACH OF THE YEAR SEMIFINALIST
- Vic Schaefer embarks on his eighth season as the Bulldogs' coach. He owns the second-most victories in program history, and his winning percentage through his first seven campaigns is the best in program annals.
- Schaefer's Bulldogs have posted seven-straight seasons of 20-plus wins after the program had four 20-win campaigns in the 38 years prior to his arrival. His last three squads became the first MSU teams to eclipse 30 wins.
- Schaefer was named the 2019 ESPNW National Coach of the Year after leading Mississippi State to a third consecutive Elite Eight appearance, back-to-back SEC Championships and the program's first SEC Tournament Championship
- In 2018, he was tabbed National Coach of the Year by Naismith, WBCA and USBWA after guiding the Bulldogs to a National Finalist finish for the second year in a row.
- He guided the 2017-18 Bulldogs to a school-record and nation's-best 37 wins, the team also became the first SEC squad to post a perfect regular season since 1998.
- Under his watch, the Bulldogs won the program's first SEC Championship and SEC Tournament Championship, earning him SEC Coach of the Year honors during three of the last five seasons.
- In the last five seasons, his MSU squads have won 159 games, the fourth-most in Division I and the most in the SEC during that time.
- He has produced two All-Americans (Teaira McCowan & Victoria Vivians), one SEC Player of the Year (McCowan) and nine All-SEC performers along with numerous other accolades as well.
- He coached McCowan to a pair of National Defensive Player of the Year accolades by WBCA (2019) and Naismith (2018).
- He helped Vivians bring home the 2018 Naismith Starting Five Ann Meyers Drysdale Award given to the nation's best shooting quard in the country.
- Under his guidance, Mississippi State has spent 109 consecutive weeks in the AP Top 25 rankings, the fifth-longest streak in the country.
- In 2018-19, Mississippi State set program records for total attendance (143,578) and average attendance (8,446), which ranked fourth and fifth in the country, respectively.
- In just his 256th game at State, Schaefer became the second-fastest coach ever to achieve 200 victories with an SEC program ahead of hall-of-fame coaches Joe Ciampi (258 games), Pat Summitt (259), Van Chancellor (263), Jim Foster (280) and Sue Gunter (280). Only Georgia's Andy Landers (251) reached the mark at a faster pace.
- Schaefer also went to the Final Four in his previous two stops at Texas A&M and Arkansas. In nine seasons in College Station, he helped the Aggies to 212 wins and seven NCAA Tournament appearances, including the 2011 national championship.
- He was part of 121 wins in six seasons at Arkansas, taking the Razorbacks to the Final Four in his first season. The Razorbacks went to the NCAA Tournament four times and won a WNIT title during his time on the staff in Fayetteville.



SCHAEFER AT MSU, TEXAS A&M & ARKANSAS

Overall: 548-226 (.708) in 22 seasons

MISSISSIPPI ST	TATE — HEAD COACH		
Year	Record	Postseason	
2012-13	13-17	_	
2013-14	22-14	WNIT Quarterfinals	
2014-15	27-7	NCAA Second Round	
2015-16	28-8	NCAA Sweet 16	
2016-17	34-5	NCAA National Finalist	
2017-18	37-2	NCAA National Finalist	
2018-19	33-3	NCAA Elite Eight	
2019-20	22-3	3	

Record: 216-59 (.785) in 8 seasons

5 NCAA Tournament Appearances 2 NCAA National Finalists (2017, 2018) 2 Final Fours (2017, 2018)

3 NCAA Elite Eights (2017, 2018, 2019)

4 NCAA Sweet 16 (2016, 2017, 2018, 2019)

1 NCAA Second Round (2015, 2016, 2017, 2018, 2019)

1 WNIT Appearance

1 WNIT Quarterfinals (2014)

1 SEC Tournament Championship (2019)

4 SEC Tournament Title Games (2016, 2017, 2018, 2019)

2 SEC Regular-Season Championships (2018, 2019)

TEXAS A&M — ASSOCIATE HEAD COACH

Year	Record	Postseason
2003-04	9-19	_
2004-05	16-15	WNIT Quarterfinals
2005-06	23-9	NCAA First Round
2006-07	25-7	Big 12 Champion/
		NČAA Second Round
2007-08	29-8	Big 12 Tournament Champion/
		NČAA Elite Eight
2008-09	27-8	NCAA Sweet 16
2009-10	26-8	Big 12 Tournament Champion/
		NČAA Second Round
2010-11	33-5	NCAA National Champion
2011-12	24-11	NCAA Sweet 16

Record: 212-90 (.702) in 9 seasons

7 NCAA Tournament Appearances

1 NCAA National Championship (2011)

1 NCAA Elite Eight (2008)

2 NCAA Sweet 16 (2009, 2012) 2 NCAA Second Round (2007, 2010)

1 NCAA First Round (2006)

1 WNIT Annearance

1 WNIT Quarterfinals (2005)

Arkansas —	A SSOCIATE	HEAD	COACH

Year	Record	Postseason
1997-98	22-11	NCAA Final Four
1998-99	20-14	WNIT National Champion
1999-00	17-15	WNIT Semifinals .
2000-01	20-13	NCAA Second Round
2001-02	20-12	NCAA Second Round
2002-03	22-11	NCAA Second Round

Record: 121-76 (.614) in 6 seasons

4 NCAA Tournament Appearances

1 NCAA Final Four (1998)

3 NCAA Second Round (2001, 2002, 2003)

2 WNIT Appearances

1 WNIT National Championship (1999)

1 WNIT Semifinal (2000)











CHLOE BIBBY

Guard/Forward | 6-1 | Junior Warracknabeal, Australia | Rowville Secondary College

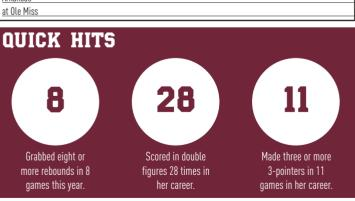
SEASON HIGHS	
Points	
Rebounds	15, at Jackson State (11-21-19)
FG Made	7, vs Green Bay (11-28-19)
	12, 3x, last at Tennessee(2-06-20)
	5, vs South Florida (12-19-19)
3PT FG Attempts	8, 2x, last at Missouri (1-9-20)
	4, 2x, last vs South Florida (12-19-19)
Assists	3, 3x, last vs Ole Miss(1-26-20)
Blocks	1, vs Green Bay (11-28-19)
Steals	2, 4x, last vs Florida (1-2-20)

CAREER HIGHS	
Points24, vs Georgia (
Rebounds	1-21-19)
FG Made8, 2x , last vs Georgia (
FG Attempts	(1-6-19)
3PT FG Made	2-19-19)
3PT FG Attempts	[1-9-20]
FT Made	(1-6-19)
FT Attempts8, vs Kentucky	
Assists	2-20-18)
Blocks	11-6-18)
Steals	1-24-18)

2019-20 GAME-BY	-GAME											
Opponent	ST	MIN	FG-A	3PT-A	FT-A	O-D-T	PF	AST	TO	BLK	STL	PTS
Southern Miss	F	25	5-7	2-3	4-4	2-4-6	1	11	0	0	0	16
UT Martin	F	28	5-6	2-2	0-0	2-5-7	1	0	0	0	0	12
Murray State	F	19	2-9	1-4	0-2	2-3-5	0	0	0	0	1	5
Troy	F	25	0-4	0-2	0-0	2-7-9	2	3	0	0	0	0
at Jackson State	F	23	2-9	1-5	0-0	9-6-15	2	1	0	0	2	5
at Marquette	F	25	4-10	1-3	2-2	0-1-1	2	0	1	0	1	11
vs. San Francisco	F	23	4-7	2-5	0-0	1-2-3	1	2	2	0	0	10
vs. Green Bay	F	26	7-12	4-7	0-0	4-2-6	0	2	2	1	0	18
vs. Stanford	F	27	3-10	1-3	1-2	0-3-3	2	0	2	0	0	8
West Virginia		21	2-5	2-4	1-2	1-3-4	1	0	0	0	2	7
at Louisiana	F	28	4-11	1-5	0-0	2-10-12	2	1	1	0	0	9
vs. South Florida	F	30	6-12	5-7	4-5	0-9-9	0	1	1	0	2	21
vs. Virginia	F	32	3-11	1-8	1-1	1-5-6	1	3	1	0	1	8
Little Rock		11	2-5	1-4	0-0	1-2-3	0	0	0	0	0	5
Florida	F	26	5-10	3-7	0-0	3-7-10	1	2	0	0	2	13
at Georgia	F	21	0-3	0-1	1-2	3-5-8	3	0	0	0	0	1
at Missouri	F	28	4-11	3-8	2-2	1-7-8	3	1	1	0	1	13
LSU	F	12	1-3	0-1	0-0	0-1-1	2	0	1	0	0	2
at South Carolina	F	33	3-8	1-2	0-0	1-8-9	1	0	1	0	11	7
at Vanderbilt	F	17	0-0	0-0	0-0	0-0-0	4	0	0	0	1	0
Ole Miss	F	23	3-7	2-4	0-0	1-5-6	0	3	0	0	0	8
Auburn	F	26	4-10	0-3	0-0	0-2-2	2	11	3	0	11	8
Georgia	F	17	3-9	1-3	2-2	0-1-1	1	0	0	0	1	9
at Tennessee	F	26	6-12	1-5	0-0	2-2-4	0	0	0	0	1	13
Texas A&M	F	12	0-3	0-2	0-0	0-1-1	0	11	1	0	0	0
at Kentucky												
at Auburn												
Alabama												
Arkansas												
at Ole Miss												

BULLDOG BITES...

- Named preseason All-SEC second team by league coaches heading into this year.
- One of the hardest workers on the team, often is in the gym trying to perfect her shot.
- One of only three returning upperclassmen on the roster (Jordan Danberry and Andra Espinoza-Hunter).
- Ranks fourth in MSU history with a 38.2 career 3FG%; Espinoza-Hunter is fifth with a .378 clip.
- Leads the team in threes made with 35.
- Second on the team in rebounding with 5.6 boards per game; Grabbed eight or more rebounds in eight contests this season.
- Has nine double-digit scoring efforts this season.
- Scored the 500th point for her career en route to also posting her first career double-double with 13 points and 10 rebounds against Florida (1/2).
- Matched a career high in 3-pointers with five against USF (12/19); finished with a season-high 21 points, nine rebounds and two steals.
- Missed 18 games last season after sustaining a left knee injury against South Carolina (1/17).
- Her and Andra Espinoza-Hunter are nicknamed the "Splash Sisters" for their 3-point shooting. Last year, the duo combined for 56 percent (104 of 185) of State's total threes.
- Ranked No. 22 in the country and third in the SEC in 3-point field goal percentage, shooting a 45-percent clip from beyond the arc, at the time of her injury.
- Was second on the team in 3-pointers with 36 a year ago despite missing half of the season.





						Total			3-Poin	t	F	-Thro	N		Reb	ounds									
Year	GP	GS	Min	Avg	FG	FGA	Pct	FG	FGA	Pct	FT	FTA	Pct	Off	Def	Tot	Avg	PF	FO	Ast	TO	Blk	Stl	Pts	Avg
2017-18	37	0	505	13.6	52	138	.377	15	47	.319	27	33	.818	25	54	79	2.1	33	1	14	33	4	13	146	3.9
2018-19	18	18	497	27.6	78	162	.481	36	80	.450	23	27	.852	26	48	74	4.1	19	0	28	29	9	15	215	11.9
2019-20	25	23	583	23.3	78	194	.402	35	98	.357	18	24	.750	38	101	139	5.6	32	0	23	17	1	17	209	8.4
TOTAL	80	41	1585	19.8	208	494	.421	86	225	.382	68	84	.810	89	203	292	3.7	84	1	65	79	14	45	570	7.1









JESSIKA CARTER

Forward/Center | 6-5 | Sophomore Waverly Hall, Ga. | Harris County HS

SEASON HIGHS	
Points	25, vs Murray State (11-15-19)
Rebounds	21, at Marquette (11-25-19)
FG Made	10, vs Ole Miss (01-26-20
FG Attempts	16, vs Murray State (11-15-19)
3PT FG Made	
3PT FG Attempts	
	9, vs Murray State (11-15-19)
	10, vs Murray State (11-15-19)
Assists	2, 2x, last vs Virginia (12-21-19)
Blocks	
Steals	3, vs LSU (1-16-20)

Points 25, vs Murray State (11-15-19) Rebounds 21, at Marquette [11-25-19] F6 Made 10, vs Ote Miss [01-26-20] FG Attempts 16,vs Murray State [11-15-19] 3PT F6 Made — 3PT F6 Attempts — FT Made .9, vs Murray State [11-15-19] FT Attempts 10, vs Murray State [11-15-19] Assists 2, 4x, last vs Virginia [12-21-18] Blocks 6, vs Jackson State [11-24-18] Steals 3, vs LSU [1-16-20]	CAREER HIGHS	
FG Made 10, vs Ote Miss [01-26-20] FG Attempts 16,vs Murray State [11-15-19] 3PT F6 Made — 3PT F6 Attempts — FT Made 9, vs Murray State [11-15-19] FT Attempts 10, vs Murray State [11-15-19] Assists 2, 4x, last vs Virginia [12-21-19] Blocks 6, vs Jackson State [11-24-18]		
FG Attempts 16.vs Murray State [11-15-19] 3PT FG Made — 3PT F6 Attempts — FT Made 9, vs Murray State [11-15-19] FT Attempts 10, vs Murray State [11-15-19] Assists 2, 4x, last vs Virginia [12-21-19] Blocks 6, vs Jackson State [11-24-18]		
3PT FG Made — 3PT F6 Attempts — FT Made 9, vs Murray State [11-15-19] FT Attempts 10, vs Murray State [11-15-19] Assists 2, 4x, last vs Virginia [12-21-19] Blocks 6, vs Jackson State [11-24-18]		
3PT FG Attempts — FT Made. .9, vs Murray State [11-15-19] FT Attempts 10, vs Murray State [11-15-19] Assists 2, 4x, last vs Virginia [12-21-19] Blocks 6, vs Jackson State [11-24-18]		
FT Made 9, vs Murray State [11-15-19] FT Attempts 10, vs Murray State [11-15-19] Assists 2, 4x, last vs Virginia [12-21-19] Blocks 6, vs Jackson State [11-24-18]		
FT Attempts 10, vs Murray State (11-15-19) Assists 2, 4x, last vs Virginia (12-21-19) Blocks 6, vs Jackson State (11-24-18)		
Assists . 2, 4x, last vs Virginia (12-21-19) Blocks . 6, vs Jackson State (11-24-18)		
Blocks	FT Attempts	10, vs Murray State (11-15-19)
Blocks		
Steals	Blocks	6, vs Jackson State (11-24-18)
	Steals	

2019-20 GAME-BY-	GAME											
Opponent	ST	MIN	FG-A	3PT-A	FT-A	O-D-T	PF	AST	то	BLK	STL	PTS
Southern Miss	F	24	5-8	0-0	2-3	3-6-9	2	0	1	3	1	12
UT Martin	F	28	7-9	0-0	5-9	4-4-8	0	0	2	2	1	19
Murray State	F	21	8-16	0-0	9-10	9-9-18	1	2	1	1	0	25
Troy	F	24	8-9	0-0	3-3	5-9-14	1	0	1	4	11	19
at Jackson State	F	28	9-11	0-0	3-6	6-2-8	3	0	2	2	1	21
at Marquette	F	37	4-13	0-0	6-6	9-12-21	3	0	2	1	0	14
vs. San Francisco	F	26	4-6	0-0	0-2	3-3-6	3	0	0	2	0	8
vs. Green Bay	F	32	1-9	0-0	6-8	6-6-12	3	1	1	4	0	8
vs. Stanford	F	39	4-12	0-0	2-2	2-4-6	2	0	1_	4	1	10
West Virginia	F	31	5-8	0-0	1-5	5-3-8	4	0	1_	1	1	11
at Louisiana	F	35	3-7	0-0	1-2	6-2-8	3	0	1	2	1	7
vs. South Florida	F	29	4-4	0-0	7-8	4-2-6	4	0	2	1	0	15
vs. Virginia	F	31	5-11	0-0	3-4	8-7-15	4	2	3	2	0	13
Little Rock	F	20	4-6	0-0	3-4	7-7-14	1	0	3	0	0	11
Florida	F	23	3-3	0-0	1-1	1-5-6	1	0	0	1	0	7
at Georgia	F	32	6-13	0-0	1-2	4-2-6	4	0	0	2	1	13
at Missouri	F	21	4-7	0-0	0-2	1-3-4	4	0	1	0	0	8
LSU	F	40	6-9	0-0	1-1	2-9-11	3	1	0	3	3	13
at South Carolina	F	24	0-1	0-0	2-2	1-0-1	4	0	2	5	0	2
at Vanderbilt	F	32	8-9	0-0	6-7	4-3-7	3	0	2	3	2	22
Ole Miss	F	26	10-14	0-0	4-6	6-5-11	3	0	1	1	0	24
Auburn	F	28	5-7	0-0	3-5	2-1-3	5	0	1_	0	1	13
Georgia	F	30	6-13	0-0	3-6	5-6-11	2	0	2	0	1	15
at Tennessee	F	15	4-5	0-0	0-0	2-3-5	4	1	0	2	0	8
Texas A&M	F	31	6-9	0-0	3-4	2-5-7	5	0	1_	11	0	15
at Kentucky												
at Auburn												
Alabama												
Arkansas												
at Ole Miss												

QUICK HITS 41% 10.1 2ND Ranks 2nd in the SEC Increased her scoring 41% of her scoring in FG% during league average by 10.1 ppg this year has been play with a .644 clip. as a sophomore. on second chances.

BULLDOG BITES...

- Coaches think she could be one of the best post players in the country.
- Great touch on her shots around the basket but is also comfortable with shooting the ball from
- Leads State in rebounding (9.0 rpg), blocks (1.9 bpg), field goal percentage (.589) and doubledoubles (8) and is second on the team in scoring (13.3 ppg).
- Backed up SEC Player of the Year and first-team All-American Teaira McCowan a year ago and has helped replace McCowan's production this season. As a sophomore, McCowan averaged 8.7 points, 7.1 rebounds and 1.5 blocks per game.
- Significantly increased her scoring (10.1 ppg) and rebounding (5.9 rpg) during her sophomore campaign compared to her freshman year.
- Ranks 11th in Division I in offensive rebounds per game at 4.3 and is 38th in total rebounds (225).
- 41 percent of her scoring this season has come on second-chance opportunities (136 of 333).
- Scored in double figures 18 times this year, including nine games with 15 or more points.
- Has 15 games with multiple blocks this season.
- Earned Duel in the Desert all-tournament honors after recording 13 points, 15 boards, two assists and two blocks against Virginia in the championship game.
- Named SEC Player of the Week after back-to-back double-doubles against Murray State and Troy, averaging 22.0 points and 16.0 rebounds per game.
- Recorded the first double-double of her career with 25 points and 18 rebounds in win over Murray State (11/15)



						Total			3-Poin	t	F	-Throv	N		Reb	ounds									
Year	GP	GS	Min	Avg	FG	FGA	Pct	FG	FGA	Pct	FT	FTA	Pct	Off	Def	Tot	Avg	PF	FO	Ast	то	Blk	Stl	Pts	Avg
2018-19	36	0	390	10.8	46	93	.495	0	0	.000	22	42	.524	47	65	112	3.1	50	1	7	22	32	7	114	3.2
2019-20	25	25	707	28.3	129	219	.589	0	0	.000	75	108	.694	107	118	225	9.0	72	2	7	31	47	15	333	13.3
TOTAL	61	25	1098	18.0	175	312	.561	0	0	.000	97	150	.647	54	183	337	5.5	122	2	14	53	79	22	447	7.3







SIDNEY COOKS

Forward/Center | 6-4 | Junior Kenosha, Wisc. | St. Joseph Catholic HS | Michigan State (2017-19)

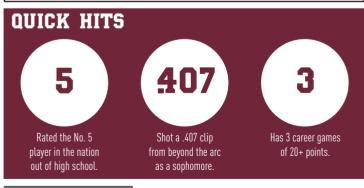
SEASON HIGHS	CAREER HIGHS
Points	Points
Rebounds	Rebounds
FG Made	FG Made
FG Attempts	FG Attempts
3PT FG Made	3PT FG Made
3PT FG Attempts	3PT FG Attempts
FT Made	FT Made
FT Attempts	FT Attempts
Assists	Assists
Blocks	Blocks
Ctoole	Ctoole

CAREER HIGHS	
	21, 2x*, last vs Central Michigan (3-23-19)
	12*, at Notre Dame (3-25-19)
FG Made	10*, vs Central Michigan (3-23-19)
FG Attempts	16*, at Illinois (1-16-18)
	3, 6x*, at Rutgers (1-20-19)
3PT FG Attempts	9*, at Michigan (1-23-18)
FT Made	5*, vs Rhode Island (12-9-17)
FT Attempts	6, 3x*, last vs Purdue (2-3-19)
Assists	4*, vs Florida Atlantic (12-21-18)
Blocks	4, 3x*, last at Indiana (1-6-19)
Steals	2, 6x*, last vs Northwestern (3-7-19)

2019-20 GAME-BY	-GAME											
Opponent	ST	MIN	FG-A	3PT-A	FT-A	O-D-T	PF	AST	TO	BLK	STL	PTS
Southern Miss					DNP							
UT Martin					DNP							
Murray State					DNP							
Troy					DNP							
at Jackson State					DNP							
at Marquette					DNP							
vs. San Francisco					DNP							
vs. Bowling Green/G	reen B	ay			DNP							
vs. Stanford					DNP							
West Virginia					DNP							
at Louisiana					DNP							
vs. South Florida					DNP							
vs. Virginia					DNP							
Little Rock					DNP							
<u>Florida</u>					DNP							
at Georgia					DNP							
at Missouri					DNP							
LSU					DNP							
at South Carolina					DNP							
at Vanderbilt					DNP							
Ole Miss					DNP							
Auburn					DNP							
<u>Georgia</u>					DNP							
at Tennessee					DNP							
Texas A&M					DNP							
at Kentucky												
at Auburn												
Alabama												
Arkansas												
at Ole Miss												

BULLDOG BITES..

- Must sit out the 2019-20 season after transferring to Mississippi State from Michigan State during the summer.
- Although she can't play, Cooks is making this year's team better as she competes against it on the practice squad.
- Plays center but is very efficient from beyond the arc, knocking down 49 3-pointers at a 37-percent clip while at Michigan State.
- Averaged 9.5 ppg and 4.7 rpg during her two seasons at Michigan State.
- Tabbed a 2017 McDonald's All-American and was the 2017 Wisconsin Girls Basketball Player of





						Total			3-Poin	t	F	-Throv	W		Reb	ounds									
Year	GP	GS	Min	Avg	FG	FGA	Pct	FG	FGA	Pct	FT	FTA	Pct	Off	Def	Tot	Avg	PF	FO	Ast	то	Blk	Stl	Pts	Avg
2017-18	32	22	638	19.9	121	247	.490	27	77	.351	36	45	.800	47	103	150	4.7	61	-	39	52	27	20	305	9.5
2018-19	30	8	581	19.4	116	241	.481	24	59	.407	29	38	.763	43	91	134	4.5	58	-	31	40	32	13	285	9.5
2019-20										– Redsh	irting t	his yea	r –												
TOTAL	62	30	1215	19.6	237	488	.486	51	136	.375	65	83	.783	90	194	284	4.6	119	-	70	92	59	33	590	9.5









JORDAN DANBERRY

Guard | 5-8 | Graduate Conway, Ark. | Conway HS | Arkansas (2015-17)

SEASON HIGHS
Points
Rebounds
FG Made10, vs Florida [01-02-20]
FG Attempts17, 2x, last at South Carolinia (1-20-20)
3PT FG Made
3PT FG Attempts
FT Made
FT Attempts
Assists
Blocks4, vs. Jackson State (11-21-19)
Steals

CAREER HIGHS	
Points	26, at Arkansas (1-3-19)
Rebounds	10, at Louisiana (12-18-19)
FG Made	11, at Arkansas (1-3-19)
FG Attempts	18, at Texas A&M (2-17-19)
3PT FG Made	2*, vs Louisiana Monroe (11-13-16)
3PT FG Attempts	4*, at San Diego State (11-18-15)
	8, at Marquette (11-25-19)
FT Attempts	11, 2x*, last vs Oregon (3-31-19)
	10*, vs Alabama (1-18-16)
	4, vs. Jackson State (11-21-19)
Steals	7, at Marquette (11-25-19)
	* includes games at Arkansas

2019-20 GAME-BY-	GAME											
Opponent	ST	MIN	FG-A	3PT-A	FT-A	O-D-T	PF	AST	TO	BLK	STL	PTS
Southern Miss	G	15	5-5	0-0	4-4	0-2-2	2	3	2	0	3	14
UT Martin	G	12	0-3	0-1	1-2	0-2-2	2	3	0	0	2	1
Murray State	G	21	2-5	0-0	1-4	1-2-3	0	5	2	11	6	5
Troy	G	19	9-17	0-0	6-6	5-1-6	3	4	0	0	11	24
at Jackson State	G	23	3-11	0-0	0-0	0-6-6	2	2	2	4	4	6
at Marquette	G	33	6-13	0-1	8-10	3-1-4	2	4	2	0	7	20
vs. San Francisco	G	27	8-12	0-0	1-2	0-4-4	2	11	2	0	2	17
vs. Green Bay	G	34	8-13	0-1	5-5	2-1-3	1	4	4	1	0	21
vs. Stanford	G	24	3-10	0-0	1-3	0-2-2	4	0	0	2	3	7
West Virginia	G	37	8-13	0-0	3-5	1-5-6	4	11	5	0	11	19
at Louisiana	G	25	5-10	0-0	2-5	3-7-10	3	3	4	0	2	12
vs. South Florida	G	25	4-8	0-0	4-5	0-2-2	2	5	1	2	4	12
vs. Virginia	G	23	5-8	0-0	0-0	0-4-4	4	2	4	0	11	10
Little Rock	G	27	5-7	0-0	5-6	0-2-2	2	3	0	0	4	15
<u>Florida</u>	G	25	10-11	0-0	1-2	1-0-1	2	8	3	0	4	21
at Georgia	G	36	6-14	0-0	5-8	3-2-5	3	3	0	0	11	17
at Missouri	G	32	8-15	0-0	2-6	0-4-4	1	3	2	0	4	18
LSU	G	32	7-11	0-0	2-5	3-2-5	2	1	4	0	0	16
at South Carolina	G	31	8-17	0-0	0-0	1-3-4	5	11	2	0	2	16
at Vanderbilt	G	26	5-12	0-0	0-0	0-1-1	1	1	2	0	2	10
Ole Miss	G	27	2-5	0-0	1-2	0-4-4	2	8	4	0	2	5
<u>Auburn</u>		29	5-7	1-1	2-4	1-5-6	3	5	1	0	2	13
Georgia	G	28	1-6	0-0	0-0	1-2-3	3	5	0	1	5	2
at Tennessee	G	31	5-13	0-0	1-2	1-3-4	2	2	1	0	5	11
Texas A&M	G	25	0-2	0-0	3-4	1-2-3	0	2	3	0	11	3
at Kentucky												
at Auburn												
Alabama												
Arkansas												
at Ole Miss												

BULLDOG BITES...

- Tabbed to the Citizen Naismith Trophy Watch List, which is given to the nation's top player, and was named preseason first team All-SEC by league coaches.
- Has the ability to get to any spot on the floor and score; one of the best defenders in the country.
- Team leader in steals [68]; ranks second in assists [79] and third in scoring [12.6 ppg].
- Ranks 16th among Division I players in total steals and 26th in steals per game (2.7) to pace a Mississippi State defense that leads the SEC in turnovers forced per game (21.8).
- Posted four games with 20 or more points this season; Scored in double figures in 18 games.
- Shot 50 percent or better from the field in 12 games on the season; ranks second on the team and seventh in the SEC in field-goal percentage (.516).
- Recorded multiple steals in 18 games this year, including nine contests with four or more.
- Ranks inside the top 10 in the SEC during conference play in steals (2.5/3rd), assists (3.9/7th) and field goal percentage (.504/7th) and is 23rd in scoring (12.0 ppg).
- Finished with 21 points on 10-of-11 shooting to go with eights assists and four steals vs. UF (1/2).
- Earned a spot on the Greater Victoria Invitational all-tournament team after averaging 15.0 points, 3.0 rebounds, 1.7 assists and 1.7 steals per game against the loaded field.
- Will don the "SEC Graduate" patch on her jersey this year after earning her bachelor's degree in Business Economics in December 2018. Currently pursuing an MBA with the aspirations of one day running her own business.





						Total			3-Point	t	F	-Throv	v		Rebo	ounds									
Year	GP	GS	Min	Avg	FG	FGA	Pct	FG	FGA	Pct	FT	FTA	Pct	Off	Def	Tot	Avg	PF	FO	Ast	TO	Blk	Stl	Pts	Avg
2015-16	30	13	575	19.2	77	233	.330	3	28	.107	44	71	.620	30	48	78	2.6	72	2	70	83	5	27	201	6.7
2016-17	6	0	72	12.0	8	19	.421	2	3	.667	10	13	.769	10	13	23	3.8	10	0	4	12	0	2	28	4.7
2017-18	31	0	298	9.6	35	96	.365	1	2	.500	15	28	.536	15	25	40	1.3	35	0	34	22	4	22	86	2.8
2018-19	36	36	1012	28.1	201	416	.483	0	5	.000	69	110	.627	54	68	122	3.4	84	0	125	85	17	65	471	13.1
2019-20	25	24	667	26.7	128	248	.516	1	4	.250	58	90	.644	27	69	96	3.8	57	1	79	50	9	68	315	12.6
TOTAL	128	73	2625	20.5	449	1012	.444	7	42	.167	196	312	.628	136	223	359	2.8	258	3	312	252	35	184	1101	8.6









ANDRA ESPINOZA-HUNTER

Guard | 5-11 | Junior

Ossining, N.Y. | Ossining HS | UConn (2017-18)




CAREER HIGHS	
Points	24, 2x, last vs. Arkansas (3-10-19)
	4, 2x, last at Jackson State (11-21-19)
FG Made	
	16, at Marquette (11-25-19)
3PT FG Made	
3PT FG Attempts	11, 2x, last vs. Arkansas (3-10-19)
FT Made	4, at Louisiana (12-18-19)
FT Attempts	4, 3x, last vs South Florida (12-19-19)
Assists	
Blocks	1, 4x, last at Louisiana (12-18-19)
Steals	2, 3x, last at Tennessee (2-6-20)

2019-20 GAME-BY-	GAME											\neg
Opponent	ST		FG-A	3PT-A	FT-A	O-D-T	PF	AST	то	BLK	STL	PTS
Southern Miss		12	0-1	0-0	0-0	0-0-0	0	0	0	0	1	0
UT Martin		19	4-6	1-3	0-2	1-1-2	3	3	2	0	0	9
Murray State		10	4-7	1-4	2-2	0-2-2	0	1	0	1	0	11
Troy		19	5-7	2-4	1-1	0-2-2	0	1	0	0	1	13
at Jackson State	G	28	4-12	2-7	2-2	2-2-4	0	0	2	0	1	12
at Marquette		24	5-16	2-8	1-1	1-1-2	1	0	1	0	0	13
vs. San Francisco		19	4-6	3-5	1-2	0-3-3	2	0	1	0	0	12
vs. Green Bay		14	0-8	0-3	0-0	1-0-1	1	0	0	0	0	0
vs. Stanford		14	3-7	2-5	0-0	1-1-2	2	0	0	0	0	8
West Virginia	G	19	1-6	0-3	0-0	0-1-1	0	0	1	0	11	2
at Louisiana		20	3-9	2-7	4-4	0-0-0	1	0	3	1	0	12
vs. South Florida		5	0-2	0-0	2-4	0-0-0	1	1	0	0	0	2
vs. Virginia		8	0-0	0-0	1-2	0-0-0	0	0	0	0	0	1
Little Rock		14	1-3	1-2	0-0	0-0-0	2	1	0	0	1	3
Florida		10	1-2	1-2	0-0	0-1-1	0	0	0	0	1	3
at Georgia		5	0-2	0-2	0-0	0-1-1	0	0	2	0	0	0
at Missouri		5	0-1	0-1	0-0	0-1-1	0	0	0	0	0	0
LSU	G	37	5-9	0-2	0-3	0-0-0	0	1	2	0	0	10
at South Carolina		1	0-0	0-0	0-0	0-0-0	0	0	0	0	0	0
at Vanderbilt		4	0-2	0-2	0-0	0-0-0	0	0	0	0	0	0
Ole Miss		11	1-4	0-1	0-0	0-2-2	3	0	1	0	0	2
Auburn		10	1-3	1-2	0-0	1-0-1	0	2	2	0	0	3
Georgia		2	0-1	0-1	0-0	0-0-0	0	0	0	0	0	0
at Tennessee		7	0-4	0-2	2-2	0-0-0	0	2	0	0	2	2
Texas A&M		5	0-1	0-0	0-0	0-0-0	1	11	1	0	0	0
at Kentucky												
at Auburn												
Alabama												
Arkansas												
at Ole Miss												

BULLDOG BITES...

- When she's locked in, Espinoza-Hunter is one of the best 3-point shooters in the country.
- One of only three returning upperclassmen on the roster (Chloe Bibby and Jordan Danberry).
- Ranks fifth in MSU history with a 37.8 career 3FG%; Bibby is fourth with a .382 clip.
- Ranks third on the team in threes made with 18.
- Her and Chloe Bibby are nicknamed the "Splash Sisters" for their 3-point shooting. This year, the duo has combined for 50 percent (52 of 103) of State's total threes.
- Scored in double figures in seven games this year.
- Earned the start against LSU (1/16) and finished with 10 points in 37 minutes of action.
- Made an MSU and SEC Tournament-record 8 three-pointers for 24 points in the SEC Championship game against Arkanas (3/10/19).
- Led the team in 3-pointers made last year with 68.
- She scored 66.4 percent of her points (204) off three-point shots and had 11 games with 3 or more made threes as a sophomore.
- Her 42.2 three-point shooting percentage as a sophomore ranked seventh in MSU single-season history.





						Total			3-Poin	t	F	-Thro	w		Reb	ounds									
Year	GP	GS	Min	Avg	FG	FGA	Pct	FG	FGA	Pct	FT	FTA	Pct	Off	Def	Tot	Avg	PF	FO	Ast	то	Blk	Stl	Pts	Avg
2017-18	7	0	49	7.0	5	13	.385	4	11	.364	0	0	.000	1	0	1	0.1	7	0	1	4	0	2	14	2.0
2018-19	34	17	755	22.2	110	258	.426	68	161	.422	19	23	.826	11	29	40	1.2	38	0	25	38	3	16	307	9.0
2019-20	25	3	321	12.8	42	119	.353	18	66	.273	16	25	.640	7	18	25	1.0	17	0	13	18	2	8	118	4.7
TOTAL	66	20	1129	17.1	157	390	.403	90	238	.378	35	48	.729	19	47	66	1.0	62	0	39	60	5	26	439	6.7







JAYLA HEMINGWAY

Guard | 5-11 | Freshman Collierville, Tenn. | Houston HS

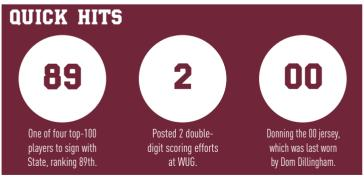


CAREER HIGHS	
Points	
Rebounds	4, at Jackson State (11-21-19)
FG Made	3, 2x, last vs Troy (11-19-19)
FG Attempts	6, 2x, last vs Troy (11-19-19)
3PT FG Made	
3PT FG Attempts	2, vs Southern Miss (11-9-19)
FT Made	2, vs Little Rock (12-29-19)
	2, 5x, last vs Georgia (2-3-20)
Assists	2, vs UT Martin (11-11-19)
Blocks	
Steals	3, vs Murray State

2019-20 GAME-BY-G	AME											
Opponent		MIN	FG-A	3PT-A	FT-A	O-D-T	PF	AST	то	BLK	STL	PTS
Southern Miss	•	11	1-4	0-2	1-7	0-2-2	1	1	0	0	0	3
UT Martin		8	0-1	0-0	0-0	0-1-1	2	2	0	0	0	0
Murray State		14	3-6	0-1	1-2	0-1-1	2	4	0	0	3	7
Troy		9	3-6	0-0	0-0	1-1-2	1	2	0	0	0	6
at Jackson State		7	1-4	0-0	1-2	1-3-4	1	0	0	0	0	7
at Marquette					DNP							
vs. San Francisco		6	1-2	0-1	1-1	0-1-1	0	0	0	0	0	3
vs. Green Bay		6	0-1	0-0	0-0	0-2-2	0	1	0	0	0	0
vs. Stanford					DNP							
West Virginia		11	0-0	0-0	0-0	0-0-0	0	0	0	0	0	0
at Louisiana		3	0-0	0-0	0-0	0-0-0	1	0	0	0	1	0
vs. South Florida		8	0-2	0-0	1-2	2-0-2	0	1	0	0	1	1
vs. Virginia		2	0-0	0-0	0-0	0-1-1	1	0	0	0	0	0
Little Rock		14	2-3	0-0	2-2	0-3-3	1	0	0	0	0	6
Florida		10	0-2	0-0	0-0	0-2-2	2	2	0	0	0	0
at Georgia					DNP							
at Missouri		5	0-1	0-0	0-0	0-0-0	0	0	0	0	0	0
LSU					DNP							
at South Carolina					DNP							
at Vanderbilt		1	0-1	0-1	0-0	0-0-0	1	0	0	0	0	0
Ole Miss		9	1-2	0-1	0-0	0-1-1	2	11	0	0	0	2
Auburn					DNP							
Georgia		2	0-0	0-0	1-2	0-0-0	0	0	0	0	0	1
at Tennessee					DNP							
Texas A&M		12	1-2	0-1	0-0	0-0-0	1	0	0	0	0	2
at Kentucky												
at Auburn												
Alabama												
Arkansas												
at Ole Miss												

BULLDOG BITES...

- Part of Mississippi State's highest-rated recruiting class in program history that ranked No. 6
- Natural instincts for driving the ball to the basket and crashing the glass.
- Saw significant action during State's win over #16 Texas A&M, playing the majority of the fourth quarter as MSU outscored the Aggies 26-8 and overcame an 11-point halftime deficit.
- Averaged 6.4 points and 3.0 rebounds per game during the World University Games and joined Rickea Jackson as the only newcomers to average more than 20 minutes per game.
- 2019 Gatorade Tennessee Player of the Year averaged 22.7 points, 7.5 rebounds, 3.2 steals and 1.9 assists per game as a senior at Houston HS.
- All-time leading scorer at Houston High School in Tennessee with 2,599 points.





						Total			3-Poin	t	F	-Thro	w		Reb	ounds									
Year	GP	GS	Min	Avg	FG	FGA	Pct	FG	FGA	Pct	FT	FTA	Pct	O	f Def	Tot	Avg	PF	FO	Ast	то	Blk	Stl	Pts	Avg
2019-20	18	0	129	7.1	13	37	.351	0	8	.000	7	11	.636	3	16	19	1.1	16	0	14	0	0	5	33	1.8
TOTAL	18	0	129	7.1	13	37	.351	0	8	.000	7	11	.636	3	16	19	1.1	16	0	14	0	0	5	33	1.8







5

RICKEA JACKSON

Forward | 6-2 | Freshman Detriot, Mich. | Detroit Edison Public School Academy

SEASON HIGHS	
Points	24, vs Georgia (2-3-20)
Rebounds	10, 2x, vs Texas A&M (2-09-20)
FG Made	10, vs Auburn (1-30-20)
	22, vs Texas A&M (2-09-20)
	2, vs Flordia (1-2-20)
3PT FG Attempts	
	8, vs Georgia (2-3-20)
FT Attempts	10 vs Georgia (2-3-20)
A a a factor	4, vs U,T Martin (11-11-19)
Blocks	2, 2x, last vs Georgia (2-3-20)
Steals	2, 4x, last at Tennessee (2-6-20)

Points 10, 2x, Rebounds 10, 2x, F6 Made 22, 3PT F6 Made 22,	10, vs Auburn (1-30-20)
FG Made	10, vs Auburn (1-30-20)
FG Attempts22,	
	vs Texas A&M (2-N9-2N)
3PT FG Made	
	2, vs Flordia (1-2-20)
3PT FG Attempts	an Fransisco (11-28-19)
FT Made	8, vs Georgia (2-3-20)
FT Attempts	.10 vs Georgia (2-3-20)
Assists4, N	s U,T Martin (11-11-19)
Blocks	last vs Georgia (2-3-20)
Steals	t at Tennessee (2-6-20)

2019-20 GAME-BY-	GAME											
Opponent	ST	MIN	FG-A	3PT-A	FT-A	O-D-T	PF	AST	то	BLK	STL	PTS
Southern Miss	F	27	1-5	0-1	0-0	2-2-4	2	1	2	1	1	2
UT Martin	F	29	3-13	0-1	2-2	0-1-1	2	4	5	1	0	8
Murray State	F	17	5-8	1-1	5-5	1-1-2	2	2	2	0	0	16
Troy	F	23	4-9	1-1	0-1	1-2-3	2	0	3	1	1	9
at Jackson State		20	6-13	1-3	0-4	1-3-4	2	1	1	1	0	13
at Marquette	F	24	5-10	1-2	0-0	0-1-1	3	0	3	0	0	11
vs.San Francisco	F	29	4-10	1-3	0-0	0-3-3	0	11	1	0	0	9
vs.Green Bay	F	26	7-9	1-1	3-5	1-1-2	3	0	0	1	0	18
vs. Stanford	F	36	6-11	1-1	2-3	2-2-4	3	1	0	0	1	15
West Virginia	F	37	5-13	0-1	5-8	3-6-9	4	1	6	1	1	15
at Louisiana	F	28	3-9	0-2	2-2	4-0-4	3	0	5	0	1	8
vs. South Florida	F	31	8-15	0-1	1-2	4-6-10	3	1	3	1	2	17
vs. Virginia	F	28	7-15	1-3	2-2	3-2-5	1	0	2	0	0	17
Little Rock	F	23	7-11	0-0	0-0	3-2-5	3	2	1	0	1	14
Florida	F	23	9-11	2-2	0-0	2-5-7	2	3	4	0	0	20
at Georgia	F	35	6-19	0-1	5-7	1-4-5	4	3	3	2	11	17
at Missouri	F	31	9-15	0-0	3-3	5-4-9	4	2	5	0	0	21
LSU		28	3-9	0-0	2-4	3-0-3	3	1	4	0	2	8
at South Carolina	F	39	6-14	0-1	4-6	0-5-5	0	0	4	0	1	16
at Vanderbilt	F	28	4-10	0-0	0-0	0-3-3	3	1	1	1	1	8
Ole Miss		22	4-7	1-2	3-5	1-2-3	0	2	0	0	0	12
Auburn		32	10-14	0-0	2-2	1-3-4	1	0	3	0	1	22
Georgia	F	38	8-16	0-0	8-10	1-1-2	0	1	1	2	2	24
at Tennessee	F	33	5-18	0-0	4-4	5-4-9	2	2	2	1	2	14
Texas A&M	F	38	9-22	0-1	3-6	5-5-10	3	0	2	0	11	21
at Kentucky												
at Auburn												
Alabama												
Arkansas												
at Ole Miss												

QUICK HITS 16.6 18 Shot at least 50 Posted 18 double-Averaging 16.6 percent or better from digits socring points per game during SEC play. the field 11 times. efforts this season.

BULLDOG BITES...

- Excels on the offensive end of the floor with her elite shooting ability, especially from mid range; can take over a game guickly when she has the hot hand.
- During league play, she leads all SEC freshmen in scoring (16.6 ppg) and ranks second in field goal percentage (.471).
- Scored in double digits in 12 of the last 14 games and 18 times this year.
- 13 of her double-figure scoring efforts have been 15 or more points.
- First Mississippi State freshman to score at least 20 points five times during SEC play under Schaefer, surpassing Victoria Vivians' three such efforts during the 2014-15 season.
- Notched her second double-double with 21 points and 10 rebounds in victory over #16 Texas A&M.
- Earned her second SEC Freshman of the Week honors after posting back-to-back 20-point efforts against Auburn and Georgia, averaging 23 points on 60 percent shooting in the two games.
- Named the SEC Freshman of the Week after averaging 18.5 points, 6.0 rebounds and 3.0 assists per game in wins over Florida and at Georgia.
- Named MVP of the Duel in the Desert after posting 17.0 points and 7.5 rebounds per game in wins versus USF and Virginia to win the tournament title.
- Narrowly missed a double-double at Missouri (1/9), finishing with 21 points and nine rebounds.
- Led State in scoring against No. 3 Stanford (11/30) with 15 points to go along with four boards.
- First McDonald's All-American to ever sign with Mississippi State women's basketball and is the highest rated recruit to sign with the program, ranking No. 5 in the country.
- Won a gold medal for Team USA at the 2019 FIBA 3x3 U18 World Cup.



						Total			3-Poin	t	F	-Thro	N		Reb	ounds									
Year	GP	GS	Min	Avg	FG	FGA	Pct	FG	FGA	Pct	FT	FTA	Pct	Off	Def	Tot	Avg	PF	FO	Ast	TO	Blk	Stl	Pts	Avg
2019-20	25	21	725	29.0	144	306	.471	11	28	.393	56	81	.691	49	68	117	4.7	55	0	29	63	12	19	355	14.2
TOTAL	25	21	725	29.0	144	306	.471	11	28	.393	56	81	.691	49	68	117	4.7	55	0	29	63	12	19	355	14.2









ALIYAH MATHARU

Guard | 5-7 | Freshman Washington, D.C. | Bishop McNamara HS

SEASON HIGHS	
Points	18, vs Little Rock (11-29-19)
Rebounds	5, vs Little Rock (11-29-19)
FG Made	7, vs Little Rock (11-29-19)
FG Attempts	13, vs Little Rock(11-29-19)
3PT FG Made	3, 3x, last vs Ole Miss (1-26-20)
3PT FG Attempts	7, 2x, 3x, last vs Ole Miss (1-26-20)
FT Made	5, vs Southern Miss (11-9-19)
FT Attempts	8, vs Southern Miss (11-9-19)
Assists	2, 3x last vs Troy (11-19-19)
Blocks	1, vs Murray State (11-15-19)
Steals	4, at Vanderbilt (1-23-20)

CAREER HIGHS	
Points	-29-19)
Rebounds	
FG Made7, vs Little Rock (11	
FG Attempts	
3PT FG Made	
3PT FG Attempts	
FT Made5, vs Southern Miss (1	
FT Attempts8, vs Southern Miss (1	1-9-19)
Assists	
Blocks	1-15-19)
Steals	-23-20)

2019-20 GAME-BY												
Opponent	ST			3PT-A						BLK		
Southern Miss		15	2-7	1-3	5-8	1-2-3	2	11	7	0	2	10
UT Martin		17	6-8	3-5	0-0	1-1-2	4	22	0	0	11	15
Murray State		14	3-8	3-7	0-0	0-3-3	2	2	1_	11	11	9
Troy		14	4-11	1-4	1-2	1-2-3	4	2	1_	0	11	10
at Jackson State		10	3-4	0-0	0-0	0-2-2	5	0	0	0	1	6
at Marquette		3	0-2	0-2	2-2	0-0-0	0	0	0	0	1_	2
vs. San Francisco		9	1-5	0-2	2-2	0-1-1	2	1	2	0	1	4
vs. Green Bay		7	1-2	1-2	0-0	0-1-1	0	0	0	0	0	3
vs. Stanford		7	2-6	1-2	0-0	0-1-1	2	1	0	0	0	5
West Virginia		2	0-1	0-0	1-2	0-0-0	0	0	0	0	0	1
at Louisiana		5	1-2	0-1	0-0	0-0-0	0	0	1	0	0	2
vs. South Florida		8	3-5	0-2	2-3	0-1-1	2	0	0	0	1	8
vs. Virginia		5	1-3	0-0	0-0	0-0-0	2	0	2	0	0	2
Little Rock		13	7-13	1-5	3-7	1-4-5	2	1	0	0	2	18
<u>Florida</u>		13	2-9	0-4	4-5	0-1-1	0	11	0	0	1	8
at Georgia		2	1-1	0-0	0-0	0-1-1	0	0	0	0	0	2
at Missouri		3	0-1	0-1	1-2	0-0-0	0	0	0	0	1	1
LSU		8	3-4	0-0	0-2	1-2-3	2	0	1	0	0	6
at South Carolina		8	4-8	2-2	0-0	0-0-0	1	0	1	0	2	10
at Vanderbilt		15	4-9	1-3	5-6	1-3-4	1	0	1	0	4	14
Ole Miss		14	4-8	3-7	0-1	1-0-1	4	0	2	0	1	11
Auburn		7	1-1	1-1	0-0	0-1-1	1	0	1	0	1	3
Georgia		6	0-3	0-0	0-0	0-1-1	3	0	0	0	0	0
at Tennessee		4	1-2	1-1	1-4	0-0-0	2	0	0	0	1	4
Texas A&M		3	0-1	0-1	0-0	0-0-0	1	0	0	0	0	0
at Kentucky												
at Auburn												
Alabama												
Arkansas												
at Ole Miss												

QUICK HITS ESPN Second on the team Helped her high Named the 2019 espnW HoopGurlz school team reach in threes made Stock-Riser of the Year. No. 1 in the rankings. with 19.

BULLDOG BITES...

- Speedy guard that has a quick first step when driving the ball, also not afraid to shoot from deep.
- Splitting time between point guard and two guard for the Bulldogs.
- Ranks second on the team in threes made with 19.
- Posted seven double-digit scoring efforts on the season, including two games with 15 or more points.
- Named SEC Freshman of the Week after averaging 12.5 points, 2.5 rebounds and 2.5 steals per game while coming off the bench against Vanderbilt and Ole Miss.
- Recorded 11 of State's 22 points in the fourth quarter at Vanderbilt (1/23); finished with 14 points, four steals and four rebounds.
- Scored all 10 of her points at No. 1 South Carolina (1/20) during a 2:05 stretch in the third quarter to spark the offense; also added two steals in the game.
- Went off in the fourth quarter against Little Rock (12/29), tallying 18 points, five rebounds, two steals and an assist during the period.
- Part of Mississippi State's highest-rated recruiting class in program history that ranked No. 6 in the country.
- Named the 2019 espnW HoopGurlz Stock-Riser of the Year after averaging 17.7 points and 3.5 steals per game as a senior.
- Rated as a five-star recruit by espnW HoopGurlz and was ranked No. 28 overall and seventh at the point guard position for the class of 2019.
- Helped Bishop McNamara climb to the top spot of the espnW 25 Power Rankings for five weeks during her senior season; finished ranked inside the top 10.



						Total			3-Poin	t	F	-Thro	W		Reb	ounds									
Year	GP	GS	Min	Avg	FG	FGA	Pct	FG	FGA	Pct	FT	FTA	Pct	Off	Def	Tot	Avg	PF	FO	Ast	то	Blk	Stl	Pts	Avg
2019-20	25	0	212	8.5	54	124	.435	19	55	.345	27	46	.587	7	27	34	1.4	42	1	11	20	1	22	154	6.2
TOTAL	25	0	212	8.5	54	124	.435	19	55	.345	27	46	.587	7	27	34	1.4	42	1	11	20	1	22	154	6.2







JAMYA MINGO-YOUNG

Guard | 5-8 | Freshman Bogalusa, La. | Loranger HS

SEASON HIGHS
Points14, 2x, last at South Carolina (1-20-20)
Rebounds6, 2x, last at Louisiana (12-18-19)
G Made6, at South Carolina (1-20-20)
G Attempts
IPT FG Made2, vs Virginia (12-21-19)
IPT FG Attempts
T Made5, vs Southern Miss (11-9-19)
T Attempts
ssists
Blocks
Steals4, 2x, last vs Stanford (11-30-19)

CAREER HIGHS	
Points	14, 2x, last at South Carolina (1-20-20)
Rebounds	6, 2x, last at Louisiana (12-18-19)
FG Made	6, at South Carolina (1-20-20)
FG Attempts	10, at South Carolina (1-20-20)
3PT FG Made	2, vs Virginia (12-21-19)
3PT FG Attempts	3, vs Stanford (11-30-19))
FT Made	5, vs Southern Miss (11-9-19)
FT Attempts	7, vs Southern Miss (11-9-19)
Assists	
Blocks	1, 5x last vs Ole Miss (1-26-20)
Steals	4, 2x, last vs Stanford (11-30-19)

2019-20 GAME-BY-G	AME											
Opponent	ST	MIN	FG-A	3PT-A	FT-A	O-D-T	PF	AST	TO	BLK	STL	PTS
Southern Miss		17	4-5	1-1	5-7	3-3-6	1	1	1	0	2	14
UT Martin		10	2-2	0-0	2-4	0-3-3	1	1	1	0	0	6
Murray State		18	3-8	1-1	2-2	2-1-3	2	3	1	0	0	9
Troy		8	2-3	0-0	2-2	0-0-0	1	1	1	0	2	6
at Jackson State		13	2-5	1-2	0-0	0-1-1	3	1	0	1	0	5
at Marquette		8	0-1	0-0	0-0	0-0-0	3	11	1	0	2	0
vs. San Francisco		11	1-3	0-1	1-1	1-0-1	1	11	0	0	11	3
vs. Green Bay		14	2-5	0-0	0-0	0-1-1	2	1	0	0	4	4
vs. Stanford		30	2-7	0-3	3-3	0-4-4	2	4	2	11	4	7
West Virginia		8	0-1	0-0	0-0	0-0-0	2	2	1	0	0	0
at Louisiana		18	2-6	0-1	0-0	2-4-6	3	1	4	1	0	4
vs. South Florida		11	0-3	0-1	0-0	0-0-0	3	4	0	0	0	0
vs. Virginia		12	2-2	2-2	4-5	0-1-1	1	1	3	1	0	10
Little Rock		17	1-3	0-2	0-1	1-0-1	1	1	4	0	0	2
Florida		16	1-3	0-0	3-4	0-4-4	4	1	3	0	11	5
at Georgia		2	1-1	0-0	0-0	0-0-0	0	0	0	0	0	2
at Missouri		17	4-6	0-0	0-0	2-0-2	2	0	0	0	0	8
LSU		4	1-2	0-0	0-0	0-1-1	1	2	0	0	0	2
at South Carolina		19	6-10	0-1	2-2	2-1-3	3	0	0	0	2	14
at Vanderbilt		10	0-3	0-0	0-0	1-1-2	1	1	2	0	0	0
Ole Miss		17	0-4	0-0	0-0	0-4-4	1	1	0	11	11	0
Auburn	G	17	1-5	0-0	2-2	2-2-4	1	3	2	0	11	4
Georgia		12	1-3	0-0	0-0	0-2-2	2	1	1	0	1	2
at Tennessee		13	0-3	0-0	0-0	0-2-2	0	3	1	0	0	0
Texas A&M		7	2-3	0-1	0-0	0-1-1	0	1	0	0	2	4
at Kentucky												
at Auburn												
Alabama												
Arkansas												
at Ole Miss												

BULLDOG BITES...

- Solid competitor at the guard spot, perfect fit for Schaefer's hard-nosed and high-energy style
- Ranks third on the team in assists (36) and steals (23).
- Posted three double-digit scoring efforts this season.
- Came off the bench to record 14 points on 6-of-10 shooting, three rebounds and two steals in 19 minutes of action at No. 1 South Carolina (1/20).
- Dropped seven points, four rebounds, four assists and four steals in 30 minutes of action off the bench against No. 3 Stanford.
- Finished with 10 points in State's win over Virginia (12/21) at the Duel in the Desert tournament.
- Part of Mississippi State's highest-rated recruiting class in program history that ranked No. 6
- Led Loranger High School to back-to-back Louisiana state titles in 2018 and 2019.
- The do-it-all player averaged 23.1 points, 8.6 rebounds, 5.4 assists, 3.4 steals and 2.8 blocks per game.
- Finished the World University Games strong with 12 points and two assists against Australia in the final.
- Father, JueMichael Young, played college basketball at LSU and Louisiana Tech.

QUICK HITS 10.5 Averaged 10.5 ppg One of four top-100 Has posted 7 games against Stanf<u>ord and</u> players to sign with with multiple State, ranking 97th. steals. South Carolina.



						Total			3-Poin	t	F	F-Thro	w		Reb	ounds									
Year	GP	GS	Min	Avg	FG	FGA	Pct	FG	FGA	Pct	FT	FTA	Pct	Off	Def	Tot	Avg	PF	FO	Ast	TO	Blk	Stl	Pts	Avg
2019-20		1	329	13.2	40	97	.412	5	16	.313	26	33	.788	16	36	52	2.1	41	0	36	28	4	23	111	4.4
TOTAL	25	1	329	13.2	40	97.	.412	5	16	.313	26	33	.788	16	36	52	2.1	41	0	36	28	4	23	111	4.4









YEMIYAH MORRIS

Center | 6-6 | Junior

San Bernardino, Calif. | Canyon Springs HS (Nev.) | Cochise College (Ariz.)



CAREER HIGHS	
PPoints	14, vs Murray State (11-15-19)
Rebounds	6, at Tennessee (2-6-20)
FG Made	6, vs Murray State (11-15-19)
FG Attempts	8, vs Auburn (1-30-20)
3PT FG Made	
3PT FG Attempts	
FT Made	7, at Tennessee (2-6-20)
FT Attempts	8, at Tennessee (2-6-20
Assists	
Blocks	4, 2x, last UT Martin (11-11-19)
Steals	3, at Tennessee (2-6-20)

2019-20 GAME-BY-	GAME ST	MINI	FC 4	2DT A	гт л	O-D-T	DE	AST	то	BLK	сті	пте
Opponent Southern Miss	31	<u>IVIIN</u> 5	0-2	3PT-A	0-2	1-0-1	<u> </u>	ASI	0	<u>BLN</u> 4	<u>SIL</u>	<u> </u>
UT Martin		<u> </u>	0-Z 0-0	<u> </u>	0-2 0-0	0-3-3	<u> </u>	0	U1	4	<u>U</u>	<u>U</u>
		12								3	0	14
Murray State			6-7	0-0	2-2	3-1-4	1	00	0			
Troy		8	2-2	0-0	0-0	1-2-3	00	00	<u>0</u> 1	0	00	4
at Jackson State		6	3-3	0-0	0-0	0-1-1	2	0		0	0	6
at Marquette			0.0	DNP	0.0	0.0.0						
vs. San Francisco		3	0-0	0-0	0-0	0-0-0	_1_	00	00	00	00	0
vs. Green Bay		1	0-0	0-0	0-0	0-1-1	1	0	0	0	0	0
vs. Stanford				DNP								
West Virginia		8	1-2	0-0	0-2	0-0-0	1_	0	0	_1_	0	2
at Louisiana		5	1-2	0-0	0-0	1-0-1	1_	0	1_	1	0	2
vs. South Florida		9	1-2	0-0	0-0	0-2-2	1_	0	0	0	0	2
vs. Virginia		8	0-1	0-0	0-0	1-1-2	2	1	0	1	0	0
Little Rock		14	2-2	0-0	0-0	0-3-3	3	0	1	11	0	4
Florida		9	3-4	0-0	2-2	1-2-3	1_	0	0	2	0	8
at Georgia		8	1-2	0-0	0-1	0-2-2	1_	0	0	0	0	2
at Missouri		9	1-5	0-0	0-0	1-0-1	1	0	1	0	0	2
LSU				DNP								
at South Carolina		8	1-1	0-0	0-0	2-1-3	3	0	0	0	0	2
at Vanderbilt		7	0-0	0-0	0-2	3-1-4	0	0	0	1	1	0
Ole Miss				DNP								
Auburn		12	4-8	0-0	0-0	2-0-2	3	0	0	0	1	8
Georgia		8	1-2	0-0	0-0	0-2-2	0	0	1	0	1	2
at Tennessee		22	2-2	0-0	7-8	2-4-6	4	0	3	0	3	11
Texas A&M		9	1-2	0-0	0-0	0-5-5	0	0	1	11	0	2
at Kentucky												
at Auburn												
Alabama												
Arkansas												
at Ole Miss												

QUICK HITS 146 10-10 Tallied 146 blocks Shot a .522 clip to Averaged a doubledouble in the medal rank third in JuCo during her two

seasons at Cochise.

BULLDOG BITES...

- At 6-6, Morris is the tallest player on the team and could help the Bulldogs adjust to life without
- Still trying to adjust to the level of play but has shown signs of her potential.
- Can dunk the ball.
- Starting to see more playing time as the speed of the game seems to be slowing down for her; had several key games recently where she gave MSU solid minutes with Carter in foul trouble.
- Second on the team in blocks (19); has three games with three or more blocks this season.
- Had a big game off the bench at #23 Tennessee (2/6), tallying 11 points, six rebounds and three steals.
- Posted a solid showing vs. Auburn (1/30), dropping eight points in 12 minutes of action.
- Recorded eight points, three rebounds and two blocks in just eight minutes of action against
- Finished with a season-high 14 points on 6-of-7 shooting in win over Murray State; also had four rebounds and three blocks.
- Earned First Team All-ACCAC honors after averaging 13.9 points and 8.7 rebounds per game as
- Averaged 6.3 points, 6.4 rebounds and 0.7 blocks per game during the World University Games.
- Her play improved as she went throughout the games, averaging 10.7 points, 10.7 rebounds and 1.3 blocks per game during the medal bracket.



CAREER STAT

last year.

						Total			3-Poin	t	F	-Thro	W		Reb	ounds									
Year	GP	GS	Min	Avg	FG	FGA	Pct	FG	FGA	Pct	FT	FTA	Pct	Off	Def	Tot	Avg	PF	FO	Ast	TO	Blk	Stl	Pts	Avg
2019-20	21	0	180	8.6	30	49	.612	0	0	.000	11	19	.579	18	31	49	2.3	28	0	1	10	19	6	71	3.4
TOTAL	21	0	181	8.6	30	49	.612	0	0	.000	11	19	.579	18	31	49	2.3	28	0	1	10	19	6	71	3.4

bracket of WUG.







MYAH TAYLOR

Guard | 5-7 | Redshirt Sophomore Olive Branch, Miss. | Olive Branch HS



CAREER HIGHS	
Points	20, vs Troy (11-19-19)
Rebounds	
FG Made	
FG Attempts	11, vs Troy (11-19-19)
3PT FG Made	2, 2x, last vs. Ole Miss (1-27-19)
3PT FG Attempts	4, vs. Jackson State (11-24-18)
FT Made	4, 4x, at Vanderbilt (1-23-20)
FT Attempts	6, 2x, last vs West Virginia (12-8-19)
Assists	8, vs Virginia (12-21-19)
Blocks	1, 2x, last vs Ole Miss (1-26-20)
Steals	

2019-20 GAME-BY	-GAME											
Opponent	ST	MIN	FG-A	3PT-A	FT-A	O-D-T	PF	AST	то	BLK	STL	PTS
Southern Miss	G	20	2-2	0-0	4-4	0-2-2	5	3	4	0	3	8
UT Martin	G	20	0-1	0-0	3-3	0-0-0	3	5	1	0	2	3
Murray State	G	22	5-6	1-2	0-0	0-1-1	1	3	0	0	3	11
Troy	G	26	8-11	0-1	4-6	0-3-3	3	7	1	0	5	20
at Jackson State	G	20	4-6	0-0	3-5	0-1-1	5	5	5	0	2	11
at Marquette	G	26	0-1	0-0	0-0	0-0-0	3	4	1	0	0	0
vs. San Francisco	G	23	1-3	0-1	0-0	0-0-0	2	3	1	0	11	2
vs. Green Bay	G	21	2-5	0-0	0-0	0-1-1	4	4	2	0	2	4
vs. Stanford	G	9	1-4	0-0	0-0	0-1-1	2	0	0	0	0	2
West Virginia	G	34	2-6	0-0	4-6	1-1-2	5	6	1	0	0	8
at Louisiana	G	28	3-4	0-0	2-2	0-1-1	3	6	4	0	3	8
vs. South Florida	G	29	1-7	0-0	0-2	0-0-0	2	2	3	0	5	2
vs. Virginia	G	33	2-5	0-1	1-3	0-0-0	0	8	0	0	2	5
Little Rock	G	23	2-3	0-0	2-5	0-0-0	0	1	1	0	1	6
Florida	G	26	1-4	0-0	0-0	0-2-2	3	6	1	0	0	2
at Georgia	G	40	2-6	0-0	2-2	0-2-2	3	4	2	0	4	6
at Missouri	G	22	2-3	0-0	0-0	0-3-3	2	2	2	0	3	4
LSU	G	36	2-9	0-1	3-4	0-3-3	4	4	1	0	1	7
at South Carolina	G	21	1-3	0-0	0-0	0-1-1	2	4	0	0	1	2
at Vanderbilt	G	31	1-4	0-0	4-4	0-1-1	3	4	2	0	3	6
Ole Miss	G	15	3-5	0-0	0-0	1-1-2	3	4	0	1	1	6
Auburn	G	27	0-1	0-1	2-4	0-1-1	3	2	4	0	4	2
Georgia	G	32	3-6	0-0	1-2	0-3-3	1	3	2	0	2	7
at Tennessee	G	27	1-2	0-0	1-2	0-3-3	2	5	0	0	0	3
Texas A&M	G	33	7-9	0-0	2-2	0-2-2	2	6	0	0	3	16
at Kentucky												
at Auburn												
Alabama												
Arkansas												
at Ole Miss												

QUICK HITS Boasts a career Led the team in Ranks sixth in the assist/turnover ratio steals 10 times this SEC with 4.0 assists

year.

BULLDOG BITES...

- Spent the last two years learning the offense behind Jazzmun Holmes and hopes to be the next great point quard to play at Mississippi State.
- Great on-ball defender that can prevent opponents from getting any clean looks at the basket.
- Schaefer has challenged her to be one of the leaders on the team.
- Ranks second in the SEC and 13th in the country in assist/turnover ratio at 2.66.
- Leads the team in assists (101) and charges taken (40); ranks second in steals (51).
- Finished with a positive assist/turnover ratio in 18 games this season.
- Has nine games with at least five assists on the year.
- Went off in the second half against #16 Texas A&M (2/9), scoring all 16 of her points on 7-of-9 shooting to rally MSU from an 11-point halftime deficit; finished with six assists and three steals
- Played nearly all 40 minutes at Georgia (1/5), recording six points, four assists and four steals.
- Posted then-career highs in points (20), assists (7) and steals (5) in win against Troy (11/18).
- Notched a career-high eight assists to go with five points and two steals in State's victory over Virginia (12/21) in the Duel in the Desert tournament.



CAREER STATS


of 2.14.

						Total			3-Poin	t	F	-Thro	W		Reb	ounds									
Year	GP	GS	Min	Avg	FG	FGA	Pct	FG	FGA	Pct	FT	FTA	Pct	Off	Def	Tot	Avg	PF	FO	Ast	то	Blk	Stl	Pts	Avg
2017-18											— R	EDSHII	RTED —												
2018-19	34	0	381	11.2	33	89	.371	10	38	.263	26	40	.650	6	23	29	0.9	39	0	57	36	1	24	102	3.0
2019-20	25	25	645	25.8	56	116	.483	1	7	.143	38	56	.679	2	33	35	1.4	66	3	101	38	1	51	151	6.0
TOTAL	59	25	1026	17.4	89	205	.434	11	45	.244	64	96	.667	8	56	64	1.1	105	3	158	74	2	75	253	4.3





per game.



PROMISE TAYLOR

Center | 6-5 | Redshirt Sophomore Issaquah, Wash. | Sammamish HS | Ole Miss (2017-18)

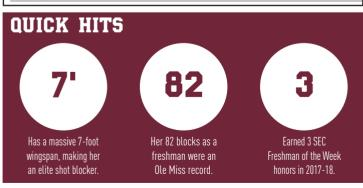
SEASON HIGHS
Points
Rebounds
FG Made
FG Attempts6, vs Murray State (11-15-19)
3PT FG Made
3PT FG Attempts
FT Made
FT Attempts
Assists
Blocks
Steals

CAREER HIGHS	
Points	19*, vs. Kennesaw State (11-13-17)
	13*, 2x, last vs. Mississippi State (1-28-18)
FG Made	9*, vs. Kennesaw State (11-13-17)
	11*, 2x, last at Temple (11-25-17)
3PT FG Made	
3PT FG Attempts	
FT Made	4*, 2x, last at Texas A&M (2-8-18)
FT Attempts	8*, at Texas A&M (2-8-18)
Assists	3*, vs. Florida (1-7-18)
Blocks	10*, at Texas A&M (2-8-18)
Steals	3*, 3x, last vs Southern Miss (11-9-19)
	* includes names at Ole Miss

2010 20 CAME DV	CAME											\neg
2019-20 GAME-BY-	GAME ST		FC 4	3PT-A	гт л	O-D-T	DE	AST	то	BLK	СТІ	рте
Opponent Couthern Mice	31	14	2-2	0-0	0-0	2-1-3	2	1	7	1	3	
Southern Miss UT Martin		3	0-0	0-0	0-0	0-0-0	0	0	0	0		4 0
		ა 17					3	<u>U</u> 1	1	2	0	
Murray State			5-6	0-0	0-0	6-1-7						10
Troy		8	1-2	0-0	0-0	0-0-0	1_1	11	00	11	0	2
at Jackson State		9	1-1	0-0	0-0	0-4-4	1	1	0	1	0	2
at Marquette		3	0-0	0-0	0-0	1-0-1	0	0	0	0	0	0
vs. San Francisco		14	0-1	0-0	0-0	0-3-3	2	0	0	3	0	0
vs. Green Bay		7	3-3	0-0	0-1	1-0-1	2	0	0	0	1	6
vs. Stanford		1	0-0	0-0	0-0	0-0-0	0	0	0	0	0	0
West Virginia		1	0-0	0-0	0-0	0-0-0	0	0	0	0	0	0
at Louisiana		0+	0-0	0-0	0-0	0-0-0	0	0	0	0	0	0
vs. South Florida		11	0-0	0-0	0-0	0-0-0	1	0	0	0	0	0
vs. Virginia					DNP							
Little Rock		8	1-1	0-0	0-0	1-1-2	0	1	0	1	0	2
<u>Florida</u>		8	1-2	0-0	0-0	0-2-2	2	0	0	2	0	2
at Georgia					DNP							
at Missouri		10	2-2	0-0	0-0	0-2-2	2	0	0	0	0	4
LSU					DNP							
at South Carolina		8	1-1	0-0	0-0	2-0-2	2	0	0	1	0	2
at Vanderbilt		0+	0-1	0-0	0-0	0-0-0	0	0	0	0	0	0
Ole Miss		4	1-5	0-0	0-0	1-1-2	3	0	0	0	0	2
Auburn					DNP							
Georgia		2	0-0	0-0	0-0	0-0-0	0	0	0	0	0	0
at Tennessee		4	0-0	0-0	0-0	1-0-1	1	0	0	0	0	0
Texas A&M					DNP							
at Kentucky												
at Auburn												
Alabama												\neg
Arkansas												\neg
at Ole Miss												
מנ טנד ויווסס												

BULLDOG BITES...

- Sat out the 2018-19 season after transferring to State from Ole Miss.
- Still recovering from a foot surgery in the spring, has made big strides to get back on the court in the last month.
- If she can play like she did as a freshman at Ole Miss, Taylor could be a major help in replacing the duo of Teaira McCowan and Anriel Howard.
- Set the Ole Miss single-season blocks record (82) in the same game she claimed the program's single-game record (10).
- Led the SEC in the field-goal percentage during league play, shooting a 65.5 clip as a freshman.
- Named to the SEC All-Freshman Team after averaging 8.3 points, 6.0 rebounds and 2.6 blocks per game in 2018.





						Total			3-Poin	t	F	-Thro	N		Reb	ounds									
Year	GP	GS	Min	Avg	FG	FGA	Pct	FG	FGA	Pct	FT	FTA	Pct	Off	Def	Tot	Avg	PF	FO	Ast	то	Blk	Stl	Pts	Avg
2017-18	31	13	717	23.1	111	183	.607	0	0	.000	35	73	.479	67	119	186	6.0	75	3	12	51	82	12	257	8.3
2018-19											— R	EDSHI	RTED —												
2019-20	20	0	133	6.7	18	27	.667	0	0	.000	0	1	.000	15	15	30	1.5	22	0	5	3	12	4	36	1.8
TOTAL	51	13	849	16.6	129	210	.614	0	0	.000	35	74	.473	82	134	216	4.2	97	3	17	54	94	16	293	5.7







XARIA WIGGINS

Guard | 6-1 | Sophomore Virginia Beach, Va. | Princess Anne HS

SEASON HIGHS	
	13, at Georgia (1-5-20)
	6, 2x, last at Vanderbilt (1-23-20)
FG Made	4, 2x, last at Georgia (1-5-20)
	9, 2x, last vs Texas A&M (2-9-20)
	2, 5x, last vs Texas A&M (2-9-20)
	5, vs Virginia (12-21-19)
FT Attempts	4, 2x, last vs Ole Miss (1-26-20)
	5, vs Ole Miss (1-26-20)
Blocks	2, 2x, last vs Texas A&M (2-9-20)
Steals	3, at Marquette (11-25-19)

CAREER HIGHS	
	13, at Georgia (1-5-20)
	6, 3x, last at Vanderbilt (1-23-20)
	4, 3x, last at Georgia (1-5-20)
	10, at Florida (1-24-19)
	2, 7x, last vs Texas A&M (2-9-20)
3PT FG Attempts	5, vs. Virginia (11-9-18)
FT Made	7, vs. Louisiana (12-30-18)
	10 , vs. Louisiana (12-30-18)
Assists	5, vs Ole Miss (1-26-20)
	2, 3x, last vs Texas A&M (2-9-20)
Steals	3, 2x, last at Marquette (11-25-19)

2019-20 GAME-BY	-GAME											
Opponent	ST	MIN	FG-A			O-D-T	PF	AST	TO	BLK	STL	
Southern Miss		15	4-9	0-3	0-2	0-3-3	2	0	2	0	0	8
UT Martin		17	3-5	2-2	1-2	1-1-2	0	2	1	1	0	9
Murray State		5	1-5	0-0	0-0	0-3-3	0	11	0	0	11	2
<u>Troy</u>		17	3-8	1-4	2-2	0-0-0	2	3	2	0	2	9
at Jackson State		12	1-4	1-4	0-0	0-0-0	1	0	4	0	0	7
at Marquette		17	1-4	0-0	1-2	1-0-1	1_	1	2	0	3	3
vs. San Francisco		10	2-3	1-1	0-1	1-0-1	2	11	2	0	0	5
vs. Green Bay		12	0-0	0-0	1-2	1-2-3	0	0	0	1	0	1
vs. Stanford		13	0-2	0-0	0-0	1-5-6	0	1	1	1	0	
West Virginia		11	0-0	0-0	0-0	0-0-0	1	0	2	0	0	(
at Louisiana		5	0-1	0-0	0-0	0-0-0	1	0	1	0	0	0
vs. South Florida		14	3-5	0-0	0-0	1-2-3	0	11	1	0	0	6
vs. Virginia		18	2-6	2-5	0-0	0-2-2	2	11	2	11	0	6
Little Rock	G	16	1-6	0-1	1-2	0-0-0	1	0	5	2	0	3
<u>Florida</u>		11	1-3	0-0	2-2	0-1-1	1	11	0	11	0	4
at Georgia		19	4-6	2-2	3-4	0-0-0	3	11	2	0	11	13
at Missouri		17	0-3	0-1	0-0	0-0-0	2	1	0	0	1	0
LSU		3	0-0	0-0	0-0	0-0-0	1	0	1	0	0	0
at South Carolina		8	3-4	0-0	2-2	2-1-3	0	0	0	0	0	8
at Vanderbilt		29	3-8	0-2	2-2	2-4-6	3	1	2	1	0	8
Ole Miss	G	22	2-4	1-2	3-4	0-2-2	0	5	3	0	0	8
Auburn	G	12	1-2	0-1	0-0	0-1-1	0	3	1	0	0	2
Georgia		23	2-4	1-2	0-0	0-1-1	4	2	2	0	2	5
at Tennessee		18	2-4	2-3	0-0	0-1-1	3	1	2	0	0	6
Texas A&M		25	2-9	2-6	0-0	1-3-4	3	1	2	2	11	6
at Kentucky												
at Auburn												
Alabama												
Arkansas												
at Ole Miss												

QUICK HITS Scored a career-high Had multiple Her 8 threes during 13 points at Georgia assists in 11 games SEC play are tied for this season. in her career. second on the team.

BULLDOG BITES...

- Athletic guard that can drive the ball or shoot from the perimeter and is an all-around player.
- Her long frame allows her to guard the 1-4 spots on the floor.
- Despite competing at one of the deepest positions on the team, she has seen a major uptick in her play time the last few weeks.
- Starting to provide a three-point threat for MSU; knocked down five 3-pointers in the last three
- Posted an all-around performance against #16 Texas A&M (2/9) with six points, four rebounds, two blocks, an assist and a steal.
- Provided a spark off the bench in the second quarter at No. 1 South Carolina (1/20), posting eight points and three rebounds.
- Recorded her best game of the season at Georgia (1/5), finishing with a career-high 13 points off the bench after knocking down a pair of big threes for State.
- Ranked third on the team in scoring (9.7 ppg) at the World University Games to go along with 3.3 rpg and 1.1 spg.
- Matched her career high in rebounds with six against No. 3 Stanford; played most of fourth quarter and helped State rally to have a chance to win the game.



						Total			3-Poin	t	F	-Thro	N		Reb	ounds									
Year	GP	GS	Min	Avg	FG	FGA	Pct	FG	FGA	Pct	FT	FTA	Pct	Off	Def	Tot	Avg	PF	FO	Ast	TO	Blk	Stl	Pts	Avg
2018-19	29	1	264	9.1	29	98	.296	11	43	.256	14	26	.538	12	28	40	1.4	26	0	26	19	8	14	83	2.9
2019-20	25	3	371	14.8	41	105	.390	15	39	.385	18	27	.667	11	32	43	1.7	33	0	30	37	10	12	115	4.6
TOTAL	54	4	635	11.8	70	203	.345	26	82	.317	32	53	.604	23	60	83	1.5	59	0	56	56	18	26	198	3.7





THE LAST TIME...

THE LAST TIME MSU...

Won 30 games in a row: 32 games (11/10/17-3/3/18) Won 20 games in a row: 32 games (11/10/17-3/3/18) **Won 10 home games in a row:** 32 games (3/17/17-2/10/19) **Won 10 road games in a row:** 14 games (12/20/18-1/9/20) **Lost 3 games in a row:** 3 games (1/16/14-1/23/14)

Defeated a Top-10 Team: at No. 10 Texas, 67-49 (12/2/18) **Defeated a Top-25 Team:** vs. No. 16 Texas A&M (2/9/20) Defeated a ranked team on the road: at No. 23 Tennessee (2/6/20)

Overcame a 10+ point halftime deficit to win: 11, vs. No. 16 Texas A&M (2/9/20)

Won an overtime game: 73-63 vs. Louisville (3/30/18) **Lost an overtime game:** 75-78 at Kentucky (2/23/17) Won a double overtime game: 74-66 vs. Southern Miss (3/24/14)

Lost a double overtime game: 90-92 at Kentucky (2/12/15)

Won regular-season tournament: Duel in the Desert (2019)

Scored 100 points: 122 vs. Trov [11/18/19] Scored 100+ points in 3 straight games: 4 games (11/15/18-11/24/18)

Scored 100 points on the road/at neutral sites: 101 vs.

Arkansas (3/10/19)

Scored 90 points: 93 vs. Florida (1/2/20)

Had 2 players score 30+ points in a game: Teaira McCowan [35], Victoria Vivians [30] vs. Oregon (12/13/17)

Had 3 players score 20+ points in a game: Andra Espinoza-Hunter [24], Teaira McCowan [24], Bre'Amber Scott [20] vs. Arkansas (3/10/19)

Had 2 players score 20+ points in a game: Jordan Danberry [21], Rickea Jackson [20] vs. Florida (1/2/20)

Made 50 field goals: 53 vs. Judson College (2/24/86) Made 40 field goals: 49 vs. Troy (11/18/19)

Attempted 100 field goals: 104 vs. Montevallo (11/19/79)

Shot 60% from the field: 62.5% vs. Arkansas (3/10/19) **Shot 55% from the field:** 55.2% vs. Auburn (1/30/20)

Made 10 3-point field goals: 12 vs. Arkansas (3/10/19) Made 8 3-point field goals: 8 vs. Murray State (11/15/19) Attempted 30 3-point field goals: 31 at Duke (3/22/15)

Made 30 free throws: 33 vs. Louisiana Tech (12/11/14) Made 25 free throws: 25 vs. Southern Miss (11/9/19) Attempted 45 free throws: 46 vs. Louisiana Tech (12/11/14) Attempted 30 free throws: 30 vs. West Virginia (12/8/19)

Had 75 rebounds: 78 vs. Judson College (2/24/86) **Had 70 rebounds:** 71 vs. Arkansas-Pine Bluff (11/13/09) **Had 65 rebounds:** 69 vs. SE Louisiana (12/7/14)

Had 35 assists: 37 vs. Memphis (1/3/80) Had 25 assists: 28 vs. Arkansas [SECT] (3/10/19)

Had 10 blocked shots in a game: 11 vs. Clemson (3/24/19)

Had 30 steals: 30 vs. New Orleans [11/17/13] **Had 20 steals:** 20 vs. Miss. Valley St. (11/24/15) **Had 15 steals:** 15 vs. Georgia (2/3/20)

Had four freshmen start a single game: 4. at Vanderbilt [1/12/06]

LAST TIME SOMEONE FOR MSU...

Scored 45 points: 47, Tan White vs. Vanderbilt (2/3/05, 20T) Scored 40 points: 41, Teaira McCowan vs. Miss. Valley St. (12/28/17)

Scored 30 points: 30, Teaira McCowan vs. Clemson (3/24/19)

Scored double figures in 100 straight games: 125 straight, LaToya Thomas (11/19/99-3/24/03)

Scored in double figures in 10 straight games: Jordan Danberry (11, 12/8/19-1/23/20)

Scored 30 points in 2 straight games: Tan White [38] vs. Arkansas (3/3/05) & Auburn (2/27/05)

Scored 20 points in 10 straight games: 12 straight, LaToya Thomas (2/1/01-3/20/01)

Scored 20 points in 5 straight games: 9 straight, Tan White (2/19/04-11/26/04)

5 players scored double figures: 5 vs. Troy (11/18/19) 5 scored double figures in 2 straight games: 2 straight games (11/15/19-11/18/19)

Made 20 field goals in a game: 20, LaToya Thomas vs. Tulsa (11/17/02)

Made 15 field goals in a game: 19, Teaira McCowan vs. Miss. Valley St. (12/28/17)

Made 10 field goals in a game: 10, Rickea Jackson vs. Auburn (1/30/20)

Made 8 3-pointers in a game: 8, Andra Espinoza-Hunter vs. Arkansas (3/10/19)

Made 7 3-pointers in a game: 8, Andra Espinoza-Hunter vs. Arkansas (3/10/19)

Made 6 3-pointers in a game: 8, Andra Espinoza-Hunter vs. Arkansas (3/10/19)

Made 15 free throws in a game: 18, Jennifer Fambrough vs. Northwestern St. (12/19/98)

Made 10 free throws in a game: 10, Teaira McCowan vs. Tennessee (2/10/19)

Had 25 rebounds: 25, Teaira McCowan vs. Louisville (3/30/18) Had 20 rebounds: 21, Jessika Carter at Marquette (11/25/19) **Had 15 rebounds:** 15, Jessika Carter vs. Virginia (12/21/19)

Had 10+ rebounds in 5 straight games: 7 straight, Teaira McCowan (2/28/19-3/24/19)

Had three players record 10 rebounds: vs. SE Louisiana (12/7/14)

Had 10 offensive rebounds: 10, Teaira McCowan vs. Missouri (2/14/19)

Had 10 defensive rebounds: 10, Chloe Bibby at Louisiana (12/16/19)

Dished 15 assists: 17. Polly Branch vs. Bryan (2/1/86) Dished 10 assists: 12, Jazzmun Holmes vs. Arkansas (3/10/19)

Blocked 10 shots in a game: 10. Martha Alwal vs. Jacksonville St. (11/11/11)

Blocked 5 shots in a game: 5, Jessika Carter vs. South Carolina (1/20/20)

Had 5 steals in a game: 5, Jordan Danberry at Tennessee (2/6/20)

20 points and 20 rebounds in a game: Teaira McCowan [26 points, 24 rebounds] vs. No. 15 South Carolina (1/17/19)

Had a double-double in 5 straight games: Teaira McCowan (8 straight, 2/28/19-3/29/19)

Had a double-double in 3 straight games: Teaira McCowan (8 straight, 2/28/19-3/29/19)

Had a double-double in 2 straight games: Jessika Carter (2 straight, 12/21/19-12/29/19)

Had three players record a double-double: vs. Arkansas-Pine Bluff (11/13/09)

Had two players record a double-double: Anriel Howard & Teaira McCowan vs. Clemson (3/24/19)

Had 10+ double-doubles in a season: 30. Teaira McCowan [2018-19]

Had a triple-double: Cynthia Hall, 12 pts., 10 rbds. and 12 assts. vs. La.-Lafayette (12/16/00)

LAST TIME AN OPPONENT...

Scored 50 points or less: 39 by Ole Miss (1/26/20) **Scored 40 points or less:** 39 by Ole Miss (1/26/20) **Scored 30 points or less:** 26 by Northwestern St. (12/28/16)

Shot 60% from the field: 62.7% by UConn (3/26/16) **Shot 50% from the field:** 51.1% by Georgia (1/5/20)

Made 10 3-point field goals in a game: 10 by Marquette (11/25/19)

Made 10 or fewer field goals: 8 by Savannah St. (11/29/15)







MSU'S RECORD WHEN			BREAKING I	NOWN	THE	BULLDOGS
	<u>2019-20</u>	Under Schaefer	Double-Doubles:	<u>2019-20</u>		Who Scored First
Scoring First	12-1	145-26	Jessika Carter Promise Taylor	8	8 5	Jessika Carter
Opponent Scores First	10-2	71-33	Jordan Danberry	1	2	Chloe Bibby4
Leads at Halftime	20-0	189-16	Rickea Jackson	2	2	Rickea Jackson4
Trails at Halftime	2-3	24-42	Chloe Bibby	1	1	Andra Espinoza-Hunter1 Myah Taylor1
Is Tied at Halftime	_	3-1	Double-Figure Scoring:	2019-20	Career	Xaria Wiggins
Shoots 45% or better from field	14-1	107-8	Jordan Danberry	18	51	
Shoots less than 45% from field	8-2	109-51	Chloe Bibby Andra Espinoza-Hunter	9 6	28 22	How The First Points Were Scored Layup11
	17-2		Jessika Carter	18	21	Free Throw
Opp. shoots less than 45% from field		184-28	Rickea Jackson	18	18	Jumper5
Opp. shoots 45% or better from field	5-1	32-31	Promise Taylor	1	13 7	3-Pointer1
Outrebounds the opponent	13-0	148-13	Aliyah Matharu Myah Taylor	4	, 5	Consecutive Free Throws Made (active)
Ties the opponent in rebounds	-	7-2	JaMya Mingo-Young	3	3	Chloe Bibby7
Outrebounded by the opponent	8-3	51-44	Xaria Wiggins	1	3	Yemiyah Morris
Fewer (or ties) TOs than opponent	19-2	183-32	Yemiyah Morris	2	2	JaMya Mingo-Young5 Jessika Carter
More TOs than opponent	3-1	33-27	20-Plus Point Games:	2019-20	Career	Jayla Hemingway
Holds opponents to 65 points or less	18-0	178-25	Jordan Danberry	4	9	Xaria Wiggins3
In games decided by 10 points or less	4-3	60-35	Rickea Jackson	5	5 4	Andra Espinoza-Hunter
3, . p			Jessika Carter Chloe Bibby	1	3	Myah Taylor2 Aliyah Matharu1
MSU'S RECORD IN			Andra Espinoza-Hunter	-	3	
MOO O RECORD IN	2019-20	Under Schaefer	Myah Taylor	1	1	Career Games Played
All Compo			30-Plus Point Games:	2019-20	Career	128 (36 at Arkansas)Jordan Danberry 80Chloe Bibby
All Games	22-3	216-59	-	-	<u>-</u>	67 (7 at UConn)Andra Espinoza-Hunter
Home Games	11-1	117-16				61Jessika Carter
Road Games	7-1	59-28	10+ Rebounds: Jessika Carter	2019-20	Career 10	59Myah Taylor 54Xaria Wiggins
Neutral-sites	4-1	40-15	Promise Taylor	7	3	51 (31 at Ole Miss) Promise Taylor
Non-SEC Games	12-2	129-22	Chloe Bibby	3	3	25Rickea Jackson
Non-SEC Home Games	5-1	69-3	Rickea Jackson	2 1	2 1	25Aliyah Matharu
Non-SEC Road Games	3-0	21-4	Jordan Danberry	1	1	25JaMya Mingo-Young 21Yemiyah Morris
Non-SEC Neutral-site Games	4-1	40-15	5+ Blocks:	2019-20	<u>Career</u>	18Jayla Hemingway
SEC Games	10-1	86-37	Jessika Carter	1	3	0
SEC Home Games	6-0	49-13	Promise Taylor	-	3	Career Games Started 73 (13 at Arkansas)Jordan Danberry
SEC Road Games	4-1	37-24	10+ Blocks:	2019-20	Career	40
SEC Tournament		10-6	Promise Taylor	-	1	25Jessika Carter
November Games	8-1	50-5	5+ Assists:	2019-20	Career	25Myah Taylor 21Rickea Jackson
December Games	4-1	51-5	Myah Taylor	8	13	20Andra Espinoza-Hunter
			Jordan Danberry	4	12	13 (13 at Ole Miss)Promise Taylor
January Games	7-1	45-20	10+ Assists:	2040.20	Caraar	4Xaria Wiggins 1JaMya Mingo-Young
February Games	3-0	37-15	10+ ASSISIS.	<u>2019-20</u>	-	Timiya Miliya-Tuuliy
March Games	-	32-12				Consecutive Games Started
April Games	-	0-2	5+ Steals:	2019-20		25 Jessika Carter
Monday Games	5-1	17-3	Jordan Danberry Myah Taylor	4 2	4 2	25Myah Taylor 11Chloe Bibby
Tuesday Games	-	8-2	i iyan tayto	2	2	3Jordan Danberry
Wednesday Games	-	14-3	Charges Taken:	2019-20		3Rickea Jackson
Thursday Games	9-0	51-24	Myah Taylor Jordan Danberry	40 10	54 16	
Friday Games	2-0	33-1	Jessika Carter	13	13	
Saturday Games	2-1	21-3	Andra Espinoza-Hunter	4	6	
Sunday Games	4-1	72-23	Rickea Jackson	6	6	
Overtime Games	- 41	8-6	Aliyah Matharu JaMya Mingo-Young	5 2	5 2	
Television Games	21-3	163-38	Xaria Wiggins	2	2	
			Chloe Bibby	-	1	
Games vs. Ranked Opponents	2-2	34-32	Jayla Hemingway	1	1	I







MSU IN THE SEC AND NCAA (Through 2/13/20)

TEAM STANDINGS — ALL GAMES

CATEGORY	NCAA	SEC	TOTAL
Scoring Offense Scoring Defense	11 48	3	80.0 58.0
Scoring Margin	6	4 2	20.0 22.1
FG Percentage	9	1	.471
FG Percentage Def.	117	6	.385
3PT FG Percentage	103	8	.327
3PT FG Percentage Def.	122	8	.300
3PT FG Per Game	299	10	4.2
Free Throw Percentage	217	9	.672
Rebounding	163	10	38.2
Rebounding Margin	124	10	2.2
Assists	107	4	14.0
Assist/Turnover Ratio	49	5	1.09
Blocked Shots	29	3	4.7
Steals	43	2	10.0
Turnovers Forced	8	1	21.8
Turnover Margin	3	2	9.0

INDIVIDUAL STANDINGS — ALL GAMES

CATEGORY Assist/Turnover Ratio	NCAA	SEC	TOTAL
Myah Taylor	13	2	2.66
Jordan Danberry	138	8	1.58
Assists Per Game	100	U	1.00
Myah Taylor	123	6	4.0
BLOCKS PER GAME	120		4.0
Jessika Carter	45	5	1.88
FIELD GOAL PERCENTAGE		·	1.00
Jessika Carter	16	3	.589
Jordan Danberry	60	7	.516
Rickea Jackson	117	11	.471
FIELD GOALS MADE			
Rickea Jackson	73	4	144
FREE THROWS MADE			
Jessika Carter	137	7	75
POINTS PER GAME			
_ Rickea Jackson	14.2	8	225
REBOUNDS PER GAME		_	
Jessika <u>Carter</u>	62	3	9.0
OFFENSIVE REBOUNDS PER GA			
Jessika Carter	11	2	4.3
STEALS PER GAME	0./	0	0.70
Jordan Danberry	26	2	2.72
Myah Taylor	119	6	2.04

	BULLDOG	GAME-BY-GA	AME LEAD/	DEFICIT		
	LARGEST	LARGEST	TIME	TIME	TIME	
OPPONENT	LEAD	DEFICIT	LED	TRAILED	TIED	RESULT
Southern Miss	35	2	38:08	1:39	0:13	W, 91-58
UT Martin	41	0	39:28	0:00	0:32	W, 82-46
Murray State	83	0	39:45	0:00	0:15	W, 124-43
Troy	40	0	38:58	0:00	1:02	W, 122-82
at Jackson State	41	3	37:38	1:46	0:36	W, 92-53
at Marquette	7	5	17:08	17:59	4:53	W, 74-68
vs. San Francisco	41	3	34:32	0:43	4:45	W, 73-38
vs. Green Bay	26	2	34:33	1:39	3:48	W, 83-58
vs. Stanford	4	14	7:22	26:41	5:57	L, 67-62
West Virginia	7	10	15:42	20:15	4:03	L, 71-65
at Louisiana	18	3	27:38	3:26	8:56	W, 64-48
vs. South Florida	25	0	38:10	0:00	1:50	W, 86-61
vs. Virginia	23	3	35:17	2:14	2:29	W, 72-59
Little Rock	41	0	39:26	0:00	0:34	W, 89-50
Florida	46	0	39:44	0:00	0:16	W, 93-47
at Georgia	10	3	34:47	3:36	1:37	W, 73-66
at Missouri	29	0	39:33	0:00	0:27	W, 79-64
LSU	20	2	34:32	1:14	4:14	W, 64-60
at South Carolina	9	12	11:00	26:28	2:32	L, 81-79
at Vanderbilt	16	4	32:37	5:35	1:48	W, 68-52
Ole Miss	46	0	39:36	0:00	0:24	W, 80-39
Auburn	9	9	21:27	13:16	5:17	W, 78-73
Georgia	22	6	28:26	11:05	0:29	W, 67-53
at Tennessee	20	4	30:31	7:10	2:19	W, 72-55
Texas A&M	12	12	14:14	25:26	0:20	W, 69-57
at Kentucky						
at Auburn						
Alabama						
Arkansas						
at Ole Miss						
Highs/Total	83	14	770:12	170:22	59:36	22-3

)PPONENT)		
OPPONENT	PAINT	Off TO	2nd Chance	FAST BREAK	BENCH
Southern Miss	48/36	36/14	18/9	31/10	39/28
UT Martin	32/22	29/10	22/13	14/5	39/4
Murray State	76/18	47/5	35/9	29/9	62/22
Troy	76/38	37/14	28/20	24/32	50/26
at Jackson State	64/32	25/8	22/16	22/9	37/12
at Marquette	34/16	32/12	13/11	11/13	18/12
vs. San Francisco	44/18	27/6	5/4	10/0	27/4
vs. Green Bay	40/24	26/8	19/6	10/6	14/17
vs. Stanford	28/36	14/4	9/15	4/4	20/24
West Virginia	38/30	12/26	16/13	5/15	10/22
at Louisiana	34/16	19/14	19/14	18/7	20/20
vs. South Florida	38/18	27/7	18/8	22/15	19/22
vs. Virginia	30/26	11/9	10/9	6/14	19/10
Little Rock	60/28	27/6	17/2	21/11	40/16
Florida	50/24	26/7	6/10	26/3	30/4
at Georgia	40/32	19/16	11/0	14/12	19/13
at Missouri	46/26	26/18	14/6	12/4	15/36
LSU	52/48	21/10	6/14	13/6	16/10
at South Carolina	54/48	7/11	18/13	6/22	36/6
at Vanderbilt	48/18	31/14	7/11	9/6	22/15
Ole Miss	40/18	27/2	10/2	9/2	29/4
Auburn	48/34	24/21	11/14	16/14	49/13
Georgia	40/22	24/9	10/4	17/8	10/11
at Tennessee	28/28	20/3	16/12	6/6	23/6
Texas A&M	44/32	22/12	10/12	14/14	14/4
at Kentucky					
at Auburn					
Alabama					
Arkansas					
at Ole Miss					
Total	1132/688	616/266	370/247	369/247	677/361
Totals/Game	45.3/27.5	24.6/10.6	14.8/9.9	14.8/9.9	27.1/14.4





	SC	CORIN	G BREA	KDO	WN	
MISSISS	IPPI ST	ATE				
Hinhaet Scr	orina Aus	rtar	PTS 38 (2nd)		P	DATE 11/18
Lowest Sco	ring Quar	ter	7 (2nd)	at V	'anderbilt	1/23
			. (=,			.,,
			67 (2nd)		ray State	
Lowest Sco	ring Half		26 (1st)	Texa	as A&M	2/9
Highort Co.	oring 1ct	Nuartor	34	Mur	ray Ctata	11/15
Inwest Sco	ring 1st (Juarter Juarter	11	Gen	rgia	2/3
2011001 000	g	2001101			.9.0	2,0
<u>Highest Sco</u>	oring 2nd	Quarter	38	Troy	1	11/18
Lowest Sco	ring 2nd	Quarter	7	at V	anderbilt (1/23
II:-k4 C		11-14	//	Т	_	11/10
Highest Sco	oring IST ring 1et k	Half Jalf	66 26	Iro) Tov	ne A.S.M	11/18
LUMEST 3CO	illiy isti	Idli	20	1670	15 ACITI	<u> </u>
Highest Sco	orina 3rd	Quarter	32	Mur	rav State	11/15
Lowest Sco	ring 3rd (Quarter	14	VS.	Stanford	11/30
Highest Sco					ray State	
Lowest Sco	ring 4th (Quarter	9	LSU		1/16
II:-L4 C	: 0	11-14	/7	М	01-1-	11/15
Lowest Sco			67 29		ray State Stanford	
LUWEST JUU	illiy Zilu	IIau	LI	V3.	Jannoru	11/30
<u>OPPONEN</u>	<u> </u>					
			PTS	0PI	P	DATE
			26 (3rd)		1	11/18
Lowest Sco	ring Quar	ter	2 (4th)	at V	anderbilt	1/23
Highart Sca	nring Half		44 (2nd)	Trov	ı	11/18
Lowest Sco	ring Half		13 (2nd)	VS.	San Francisc	
			(=,			
Highest Sco	oring 1st	Quarter	22		1arquette	
			22		outh Carolin	
Lowest Sco	ring 1st (Quarter	6	Ole	Miss	1/26
Highaet Sc	oring 2nd	Ouartor	26	Tov	ne A.S.M	2/0
			6		13 ACIT	1/16
LOWOOT GOO	ing zna	Quartor		LOO	·	1/10
Highest Sco	oring 1st	Half	43	at S	outh Carolin	
Lowest Sco	ring 1st H	Half	14	Ole	Miss	1/26
		0 .	0.4	-		11/10
Highest Sco Lowest Sco					<u>r</u> San Francisc	
LUMEST 3CO	illiy əlu t	Juditei	J	V5.	Jaii i iaiicisci	0 11/20
Highest Sco	orina 4th	Quarter	22	Wes	st Virginia	12/8
			22		1issouri	1/9
Lowest Sco	ring 4th (Quarter	2	at V	anderbilt (1/23
				_		44/40
			44			
Lowest Sco	ring zna	Нап	13	VS.	San Francisc	0 11/28
CUMULA	TIVE S	CORING	BY QUAF	RTER		
	1	2	3	4		TOTAL
MSU	500	499	521	481	-	2001
<u>OPP</u>	349	384	352	364	-	1449
SCORING	G AVER	AGE BY	QUARTE	R		
				_		
	1	2	3	4	ОТ	TOTAL
MSU	20.0	20.0	20.8	19.2	-	80.0

PI STAT	E MOI	MEN'S BA	5KET						
MSU SIN	MSU SINGLE GAME HIGHS/LOWS								
HIGHS									
TAT	VALUE	OPPONENT	DATE						
oints	124	Murray State	11/15						
G Made	49	Troy	11/18						
G Attempts	91	Murray State	11/15						
G Pct.	.578	Florida	1/2						
-pt FG Made	8 (2x)	Murray State	11/15						
-pt FG Attempts	22	at Jackson State	11/21						
-pt FG Pct.	.571	UT Martin	11/11						
T Made	25	Southern Miss	11/9						
T Attempts	36	Southern Miss	11/9						
T Pct.	.870	at Marquette	11/25						
ebounds	57	at Jackson State	11/21						
	0/(/)	01 14:	1 10 1						

Southern Miss Murray State

at Louisiana

at Jackson State

Ole Miss

57 24 (4x)

16

25

27

9 (2x)

LOWS

FT Pct.

Rebounds

Assists

Steals

Blocks

<u>Turnovers</u>

STAT	VALUE	OPPONENT	DATE
<u>Points</u>	62	vs. Stanford	11/30
FG Made	24 (2x)	West Virginia	12/8
FG Attempts	54	UT Martin	11/11
FG Pct.	.348	vs. Stanford	11/30
3-pt FG Made	0	LSU	1/16
3-pt FG Attempts	4	LSU	1/16
3-pt FG Pct.	.000	LSU	1/16
FT Made	6	vs. San Francisco	11/28
FT Attempts	11	vs. San Francisco	11/28
FT Pct.	.421	LSU	1/16
Rebounds	27	Auburn	1/30
Assists	5	at South Carolina	1/20
Steals	4	vs. Virginia	12/21
Blocks	0 (2x)	Auburn	1/30
Turnovers	6	vs. Stanford	11/30
Fouls	14	Murray State	11/15
		-	

OPP. SINGLE GAME HIGHS/LOWS <u>HIGHS</u>

STAT	VALUE	OPPONENT	DATE
Points	82	Troy	11/18
FG Made	32	at South Carolina	1/20
FG Attempts	82	Troy	11/18
FG Pct.	.511	at Georgia	1/5
3-pt FG Made	10	at Marquette	11/25
3-pt FG Attempts	25	Troy	11/18
3-pt FG Pct.	1.000	at Georgia	1/5
FT Made	17 (2x)	at Jackson State	11/21
FT Attempts	39	at Jackson State	11/21
FT Pct.	1.000	vs. San Francisco	11/28
Rebounds	51 (2x)	vs. Stanford	11/30
Assists	19	at Marquette	11/25
Steals	13	Auburn	1/30
Blocks	8 (2x)	Georgia	2/3
Turnovers	34	Murray State	11/15
Fouls	28	at Georgia	1/5

LOWS

1/26

11/9

11/15

12/16

11/21

STAT	VALUE	OPPONENT	DATE
Points	38	vs. San Francisco	11/28
FG Made	13	vs. San Francisco	11/28
FG Attempts	41	vs. San Francisco	11/28
FG Pct.	.288	Florida	1/2
3-pt FG Made	0 (3x)	Texas A&M	2/9
3-pt FG Attempts	2	Jackson State	11/21
3-pt FG Pct.	.000 (3x)	Texas A&M	2/9
FT Made	5	LSU	1/16
FT Attempts	9	vs. San Francisco	11/28
FT Pct.	.313	LSU	1/16
Rebounds	22	vs. San Francisco	11/28
Assists	2	vs. San Francisco	11/28
Steals	2	Georgia	2/3
Blocks	1 (4x)	Little Rock	12/29
Turnovers	11	at South Carolina	1/20
Fouls	13	at South Carolina	1/20

14.6

14.0

15.4

14.1





58.0

MISSISSIPPI STATE WOMEN'S BASKETBALL

RESULTS & GAME LEADERS

RECORD:	OVERALL	HOME	AWAY	NEUTRAL
ALL GAMES	22-3	11-1	7-1	4-1
CONFERENCE	10-1	6-0	4-1	0-0
NON-CONFERENCE	12-2	5-1	3-0	4-1

DATE	OPPONENT	W/L	SCORE	ATT	HIGH POINTS	HIGH REBOUNDS	HIGH ASSISTS	HIGH BLOCKS	HIGH STEALS
Nov. 9	Southern Miss	W	91-58	7591	(16) Chloe Bibby	(9) Jessika Carter	(3) Two Players	(4) Yemiyah Morris	(3) Three Players
Nov. 11	UT Martin	W	82-46	7667	(19) Jessika Carter	(8) Jessika Carter	(5) Myah Taylor	(4) Yemiyah Morris	(2) Two Players
Nov. 15	Murray State	W	124-43	7820	(25) Jessika Carter	(18) Jessika Carter	(5) Jordan Danberry	(3) Yemiyah Morris	(6) Jordan Danberry
Nov. 18	Troy	W	122-82	6839	(24) Jordan Danberry	(14) Jessika Carter	(7) Myah Taylor	(4) Jessika Carter	(5) Myah Taylor
Nov. 21	at Jackson State	W	92-53	2305	(21) Jessika Carter	(15) Chloe Bibby	(5) Myah Taylor	(2) Two Players	(4) Jordan Danberry
Nov. 25	at Marquette	W	74-68	2325	(20) Jordan Danberry	(21) Jessika Carter	(4) Two Players	(1) Jessika Carter	(7) Jordan Danberry
Nov. 28	! vs. San Francisco	W	73-38	723	(17) Jordan Danberry	(6) Jessika Carter	(3) Myah Taylor	(3) Promise Taylor	(2) Jordan Danberry
Nov. 29	! vs. Green Bay	W	83-58	934	(21) Jordan Danberry	(12) Jessika Carter	(4) Two Players	(4) Jessika Carter	(4) JaMya Mingo-Young
Nov. 30	! vs. #3/3 Stanford	L	67-62	2010	(15) Rickea Jackson	(6) Two Players	(4) JaMya Mingo-Young	(4) Jessika Carter	(4) JaMya Mingo-Young
Dec. 8	# West Virginia	L	71-65	7113	(19) Jordan Danberry	(9) Rickea Jackson	(6) Myah Taylor	(1) Three Players	(2) Chloe Bibby
Dec. 16	at Louisiana	W	64-48	3187	(12) Two Players	(12) Chloe Bibby	(6) Myah Taylor	(2) Jessika Carter	(3) Myah Taylor
Dec. 19	\$ vs. USF	W	86-61	641	(21) Chloe Bibby	(10) Rickea Jackson	(5) Jordan Danberry	(2) Jordan Danberry	(5) Myah Taylor
Dec. 21	\$ vs. Virginia	W	72-59	850	(17) Rickea Jackson	(15) Jessika Carter	(8) Myah Taylor	(2) Jessika Carter	(2) Myah Taylor
Dec. 29	Little Rock	W	89-50	7895	(18) Aliyah Matharu	(14) Jessika Carter	(3) Jordan Danberry	(2) Xaria Wiggins	(4) Jordan Danberry
Jan. 2	* Florida	W	93-47	7427	(21) Jordan Danberry	(10) Chloe Bibby	(8) Jordan Danberry	(2) Two Players	(4) Jordan Danberry
Jan. 5	* at Georgia	W	73-66	3006	(17) Two Players	(8) Chloe Bibby	(4) Myah Taylor	(2) Two Players	(4) Myah Taylor
Jan. 9	* at Missouri	W	79-64	3920	(21) Rickea Jackson	(9) Rickea Jackson	(3) Jordan Danberry	None	(4) Jordan Danberry
Jan. 16	* LSU	W	64-60	7842	(16) Jordan Danberry	(11) Jessika Carter	(4) Myah Taylor	(3) Jessika Carter	(3) Jessika Carter
Jan. 20	* at #1/2 South Carolina	L	81-79	13163	(16) Two Players	(9) Chloe Bibby	(4) Myah Taylor	(5) Jessika Carter	(2) Three Players
Jan. 23	* at Vanderbilt	W	68-52	2157	(22) Jessika Carter	(7) Jessika Carter	(4) Myah Taylor	(3) Jessika Carter	(4) Aliyah Matharu
Jan. 26	* Ole Miss	W	80-39	9503	(24) Jessika Carter	(11) Jessika Carter	(8) Jordan Danberry	(1) Three Players	(2) Jordan Danberry
Jan. 30	* Auburn	W	78-73	7249	(22) Rickea Jackson	(6) Jordan Danberry	(5) Jordan Danberry	None	(4) Myah Taylor
Feb. 3	* Georgia	W	67-53	6848	(24) Rickea Jackson	(11) Jessika Carter	(5) Jordan Danberry	(2) Rickea Jackson	(5) Jordan Danberry
Feb. 6	* at Tennessee	W	72-55	8124	(14) Rickea Jackson	(9) Rickea Jackson	(5) Myah Taylor	(2) Jessika Carter	(5) Jordan Danberry
Feb. 9	* Texas A&M	W	69-57	8400	(21) Rickea Jackson	(10) Rickea Jackson	(6) Myah Taylor	(2) Xaria Wiggins	(3) Myah Taylor
Feb. 16	* at Kentucky						. ,		

Feb. 20 * at Auburn Feb. 23 * Alabama

Feb. 27 * Arkansas * at Ole Miss Mar. 1

SEC Tournament (Greenville, S.C.) Mar. 4-8 Mar. 20-23 NCAA First/Second Rounds

Mar. 27-30 NCAA Regionals

NCAA Women's Final Four (New Orleans, La.) Apr. 3-5

!- Greater Victoria Invitational

#- Big 12/SEC Challenge

\$ — Duel in the Desert (Las Vegas, Nev.)

* — SEC Game

ATTENDANCE SUMMARY	GAMES	TOTALS	AVG/GAME
HOME	12	92,194	7,683
AWAY	8	38,187	4,773
NEUTRAL	5	5,158	1,032
TOTAL	25	135,539	5,422







MISSISSIPPI STATE WOMEN'S BASKETBALL

GAME-BY-GAME	CUMPABIEUN
L - / - 1 U U 1 U U	

Game	Pts	FG	FG%	3FG	3FG%	FT	FT%	Off	Def	Reb	Α	TO	Blk	Stl
MSU	91	31-57	.544	4-13	.308	25-36	.694	14	29	43	12	21	9	16
Southern Miss	58	23-57	.404	2-10	.200	10-19	.526	11	17	28	11	28	2	5
MSU	82	30-54	.556	8-14	.571	14-24	.583	13	23	36	22	13	8	6
UT Martin	46	14-47	.298	3-18	.167	15-21	.714	11	16	27	5	20	1	4
MSU	124	47-91	.516	8-20	.400	22-29	.759	27	29	56	24	8	9	15
Murray State	43	16-54	.296	1-11	.091	10-18	.556	13	20	33	6	34	2	5
MSU	122	49-89	.551	5-16	.313	19-23	.826	17	31	48	24	10	6	14
Troy	82	29-82	.354	7-25	.280	17-25	.680	27	24	51	12	22	11	4
MSU	92	39-83	.470	6-22	.273	8-17	.471	24	33	57	14	14	5	12
at Jackson State	53	18-59	.305	0-2	.000	17-39	.436	19	26	45	8	22	4	5
MSU	74	25-70	.357	4-16	.250	20-23	.870	16	17	33	10	13	1	14
at Marquette	68	26-53	.491	10-21	.476	6-10	.600	10	28	38	19	28	6	7
MSU	73	30-58	.517	7-19	.368	6-11	.545	11	21	32	10	11	5	5
vs. San Francisco	38	13-41	.317	3-10	.300	9-9	1.000	5	17	22	2	21	11	3
MSU	83	31-67	.463	6-14	.429	15-21	.714	18	18	36	13	9	8	7
vs. Green Bay	58	20-48	.417	6-15	.400	12-17	.706	11	19	30	14	20	4	3
MSU	62	24-69	.348	5-14	.357	9-13	.692	6	25	31	7	6	8	9
vs. #3/3 Stanford	67	24-61	.393	5-19	.263	14-17	.824	15	36	51	12	20	7	3
MSU	65	24-55	.436	2-8	.250	15-30	.500	12	22	34	10	17	3	6
West Virginia	71	26-64	.406	4-16	.250	15-24	.625	17	29	46	9	14	5	7
MSU	64	25-61	.410	3-16	.188	11-15	.733	19	24	43	11	25	5	8
at Louisiana	48	16-51	.314	3-9	.333	13-19	.684	11	19	30	10	20	2	11
MSU	86	30-65	.462	5-11	.455	21-31	.677	12	27	39	16	11	4	15
vs. USF	61	22-62	.355	9-23	.391	8-14	.571	16	27	43	12	24	5	8
MSU	72	27-62	.435	6-19	.316	12-17	.706	14	25	39	18	17	5	4
vs. Virginia	59	21-54	.389	4-13	.308	13-16	.813	9	24	33	12	16	2	5
MSU	89	35-63	.556	3-14	.214	16-27	.593	15	25	40	10	15	4	9
Little Rock	50	18-50	.360	0-4	.000	14-22	.636	11	18	29	10	23	1	4
MSU	93	37-64	.578	6-15	.400	13-16	.813	8	33	41	24	12	6	9
Florida	47	17-59	.288	3-16	.188	10-20	.500	15	20	35	5	21	3	5
MSU	73	27-67	.403	2-6	.333	17-26	.654	14	21	35	11	10	4	8
at Georgia	66	24-47	.511	3-3	1.000	15-20	.750	3	31	34	15	23	6	5
MSU	79	34-70	.486	3-11	.273	8-15	.533	13	25	38	9	12	0	10
at Missouri	64	23-50	.460	7-19	.368	11-20	.550	5	27	32	12	23	5	6
MSU	64	28-56	.500	0-4	.000	8-19	.421	11	22	33	10	15	3	6
LSU	60	27-56	.482	1-4	.250	5-16	.313	13	23	36	12	17	5	6
MSU	79	33-67	.493	3-6	.500	10-12	.833	12	23	35	5	10	6	9
at #1/2 South Carolina	81	32-68	.471	4-11	.364	13-19	.684	15	23	38	17	11	8	5
MSU	68	25-59	.424	1-8	.125	17-21	.810	13	19	32	9	14	6	14
at Vanderbilt	52	16-50	.320	4-8	.500	16-21	.762	18	24	42	9	26	6	4
MSU	80	31-65	.477	7-17	.412	11-18	.611	13	28	41	24	11	3	5
Ole Miss	39	14-45	.311	2-15	.133	9-15	.600	5	23	28	9	23	2	5
MSU	78	32-58	.552	3-9	.333	11-17	.647	9	18	27	16	18	0	12
Auburn	73	27-55	.491	6-12	.500	13-18	.722	12	22	34	9	24	2	13
MSU	67	25-63	.397	2-6	.333	15-22	.682	11	21	32	12	9	3	15
Georgia	53	20-47	.426	4-13	.308	9-12	.750	7	28	35	8	25	8	2
MSU	72	26-65	.400	4-11	.364	16-22	.727	16	23	39	16	9	3	14
at #23/25 Tennessee	55	21-58	.362	3-9	.333	10-15	.667	16	24	40	7	23	6	4
MSU	69	28-63	.444	2-12	.167	11-16	.688	9	25	34	12	11	4	8
at #16/16 Texas A&M	57	23-57	.404	0-7	.000	11-15	.733	11	28	39	9	18	2	5
Mississippi State	2001	773-1641	.471	105-321	.327	350-521	.672	347	607	954	349	321	118	250
Opponents	1449	530-1375	.385	94-313	.300	295-461	.640	306	593	899	254	545	96	134





GAME 1	GAME 2
SOUTHERN MISS 58 10/8 MISSISSIPPI ST. 91	UT MARTIN 46 10/8 MISSISSIPPI ST. 82
November 9, 2019 • Starkville, Miss.	November 11, 2019 • Starkville, Miss.
Official Baskethall Box Sorre - Final Game Time: 2:00 PM Southern Miss, vs Mississippi St. Game Toration: 2:11	Official Baskerball Box Score - Final Game Time: 7:00 PM UT Martin vs Mississippi St. Game Duration: 2:06
11/09/19 Humptrey Colseum, Starkville Southern Miss 58 • 1-1	11/11/19 Humphrey Colseum, Starkville UT Martin - 46 • 0-2
## Player Total 3-Ptr FT-FTA Rebounds FF TP A TO Blk St Min S4 Respect Leaphart F 2-8 O-0 2-2 3 1 4 3 6 0 0 0 0 19:36	## Player Total 3-Ptr FT-FTA Rebounds FT-FTA Rebounds
15 Amber Landing C 0-0 0-0 0-0 1 2 3 3 0 0 3 1 0 05:31 5 Shonte Hailes G 8-15 2-7 0-4 0 1 1 1 18 0 1 0 0 33:54	21 Maddie Waldrop F 2-6 1-3 1-2 0 3 3 4 6 0 0 1 1 29:44 22 Damiah Griffin F 2-5 0-1 6-6 4 4 8 2 10 0 2 0 1 36:19
21 Daishai Almond G 2.5 0.0 0.1 0 1 1 3 4 3 5 0 1 18:10 25 Alarie Mayze G 1.1 0-0 0.2 1 0 1 2 2 2 5 0 2 28:27 2 Allie Kennedy 0.5 0.3 0.0 0 1 1 3 0 1 3 0 1 14:27	13 Tamiah Stanford G 2-6 0-1 4-4 0 2 2 5 8 2 9 0 1 29:58 14 Zaire Hicks G 5-10 1-5 1-3 1 1 2 3 12 0 2 0 0 30:35 2 Sade' Hudson 0-1 0-0 0-2 0 0 0 2 0 0 1 0 0 0 33:48
42 Kelsey Jones 4-9 0-0 4-4 2 3 5 4 12 1 5 0 0 24:54 12 Imani Carter 4-6 0-0 1-2 0 2 2 1 9 0 2 1 0 24:10 3 Liz Gibbs 2-5 0-0 2-2 0 0 0 4 6 2 3 0 0 13:28	15 Brittni Moore 1-1 1-1 0-0 1 0 1 2 3 0 0 0 0 11:34 3 Macy Rippy 0-4 0-3 0-0 0 0 0 2 0 1 1 0 0 13:59 31 Kyannah Grant 0-1 0-0 1-2 0 1 1 0 0 0 0 03:35
4 Destiny Smith	00 Emma Davis
00 Camille Anderson	5 Anna Pierce 0-1 0-1 0-0 0 0 0 0 0 0 0 0 0 0 0 0 0 0
FG% 1st: 6-9 66.7% 2nd: 5-14 35.7% 3nd: 5-18 27.8% 4lln: 7-16 43.8% Game: 23-57 40.4% DeadBall 3PT% 1st: 0-2 0.0% 2nd: 1-2 50.0% 3nd: 0-3 0.0% 4lln: 1-3 33.3% Game: 2-10 2.00% Babounds FT% 1st: 7-10 70.0% 2nd: 2-2 10.00% 3nd: 0-2 0.00% 4lln: 1-5 0.00% Game: 10-19 52.6% 3.0	FG% 1st: 3-9 33.3% 2nd: 3-10 30.0% 3nd: 5-12 41.7% 4th: 3-16 18.8% Garne: 14-47 29.8% DeadBall SPT% 1st: 1-3 23.3% 2nd: 1-5 20.0% 3nd: 0-3 0.0% 4th: 1-7 14.5% Garne: 3-16 16.7% Rebounds FT% 1st: 0-0 0.0% 2nd: 6-10 0.00% 2nd: 3-5 0.00% 4th: 6-1 0.00% Garne: 15-2 17.14% 5.0
Mississippi St91 • 1-0	Mississippi St 82 • 2-0
## Player FG-FGA FG-FGA F1-F1A Ori Del Tot F1 F A 10 Bik Sti Mill 4 Jessika Carter F 5-8 0-0 2-3 3 6 9 2 12 0 1 3 1 24:19	## Player Total FT-FTA Reposition FT FT A TO Bik St Min
5 Rickea Jackson F 1.5 0.1 0.0 2 2 4 2 2 1 2 1 1 27.48 55 Chloe Bibby F 5.7 2.3 4.4 2 4 6 1 16 1 0 0 0 25:02 1 Myah Taylor G 2.2 0.0 4.4 0 2 5 8 5 4 0 3 18.46	55 Chloe Bibby F 5-6 2-2 0-0 2 5 7 1 12 0 0 0 0 28:10 1 Myah Taylor G 0-1 0-0 3-3 0 0 0 3 3 5 1 0 2 19:29
24 Jórdan Ďanberry G 5-5 0-0 4-4 0 2 2 2 2 14 1 2 0 3 14:29 2 Andra Espinoza-Hunter 0-1 0-0 0-0 0 0 0 0 0 0 0 1 13:23 3 Aliyah Matharu 2-7 1-3 5-8 1 2 3 2 10 1 7 0 2 15:25	24 Jordan Danberry G 0-3 0-1 1-2 0 2 2 2 1 3 0 0 2 12:10 3 Aliyah Matharu 6-8 3-5 0-0 1 1 2 4 15 2 0 0 1 17:20 11 Xaria Wiggins 3-5 2-2 1-2 1 1 2 0 9 2 1 1 0 16:08 2 Andra Espinoza-Hunter 4-6 1-3 0-2 1 1 2 3 9 3 2 0 0 18:56
13 Promise Taylor 2-2 0-0 0-0 2 1 3 2 4 1 2 1 3 13:55 11 Xaria Wiggins 4-9 0-3 0-2 0 3 3 2 8 0 2 0 0 14:33	2 Andra Espinoza-Hunter 4-6 1.3 0-2 1 1 2 3 9 3 2 0 0 18:56 10 JaMya Mingo-Young 2-2 0-0 2-4 0 3 3 1 6 1 1 0 0 10:31 00 Jayla Hemingway 0-1 0-0 0-0 0 1 2 0 2 0 0 0 08:24
10 Jah/ya Mingo-Young 4-5 1-1 5-7 3 3 6 1 14 1 1 0 2 16:31	13 Promise Taylor 0-0 0-0 0-0 0 0 0 0 0 0 0 0 0 0 0 02:47 20 Yemiyah Morris 0-0 0-0 0-0 0 0 3 3 2 0 0 1 4 0 08:50
Team	Team
PU% 18tt. 6-15 50-3.5% Zntt. 6-10 50.0% 3rt. 5-14 50.5% 4ltr. 6-12 50.0% Garne. 31-57 50-4% Deadfield 3PT% 18t 2-45 50.0% Zntr. 1-4 25.0% 3rt. 1-4 25.0% 3rt	39T% 1st: 24 50.0% 2nd: 22 100.0% 3nd: 22 100.0% 4th: 26 33.3% Game: 8-14 57.1% Rebounds FT% 1st: 1-1 100.0% 2nd: 4-12 33.3% 3nd: 6-7 85.7% 4th: 3-4 75.0% Game: 14-24 58.3% 5,0 Officials: Time Napier, Chris Saucoda, Salf Esho
Technical fouls: Southern Mss NONE Mssissippi St NONE Attendance: 7591	Technical folds: UT Martin - NONE Mississippi St NONE
Southern Miss. 19 13 10 16 58 Points Paint T/O Chance Break Bench	UT Martin 7 13 13 14 41 Total
Mississippi St. 22 27 27 15 91 USM 36 14 9 10 28 MSU 48 36 18 31 39 Score leaf - 1 time.	MSU 32 29 22 14 39 Last FG- UTM4th-0:00, MSU 4th - 1:01. Score field - 0 times.
Lastr 10- Codivide Cod In No. Val. 1-0.3. Largest Ideal Cod Stoky 2 1st - 9 274, RSU by 35 4th - 3.01 Logid Ideal Cod In 19-18 25 4th - 3.01 Logid Ideal Cod In 19-18 25 4th - 3.01 Logid Ideal Cod In 19-18 25 4th - 3.01	Largestlead - UTMby 0 1st - 10:00, NSU by 41 4h - 5:05 UTMled for 0:00, MSU led for 39:28. Game was fied for 00:32
GAME 3	GAME 4
MURRAY ST. 43	TROY 82
10/8 MISSISSIPPI ST. 124	10/8 MISSISSIPPI ST. 122
NOVEMBER 15, 2019 • STARKVILLE, MISS. Official Basketball Box Score - Final Game Time: 1:00 AM	NOVEMBER 18, 2019 • STARKVILLE, MISS. Official Basketball Box Score - Final Game Time: 1:00 AM
Murray St. at Mississippi St. 11/16/19 Humphory Colesum, Starkville 2019-20 Women's Baskerbal	Troy at Mississippi St. Game Duration: 1:59 11/1919 Humphrey Colseum, Starkvile Attendance: 6,839
Officials: Beverly Roberts, Missy Brooks, Margaret Tieman	11/19/19 Humphrey Colseum, Starkville 2019-20 Women's Basketball
Murray St 43 Record: 1-2 EG 3D ET Rehounde Foule Ricche Shooting By Period	2019-20 Women's Basketball Officials: Denise Books, Michael McConnel, Cameron house Troy - 82 Record: 3-1 Record: 5-1 R
NO. Name FG 3P FT Rebounds Fouls TP As TO ST Blocks +/- 1st Fouls TP As TO ST Blocks +/- 1st Fouls TP As TO ST Blocks +/- 1st Fouls TP As TO ST Shooting By Period TP As TO ST TP AS TO	2019-20 Women's Basketball Officials: Denise Brooks, Michael McConnel, Cameron Inouye Troy - 82 Record: 3-1
FG 3P FT Rebounds Fouls TP AS TO ST Blocks 50 St St St St St St St S	Troy - 82 Record: 3-1 NO. Name
NO. Name Min Ma	Troy = 2 Record: 3-1 Troy = 2 Record: 3-1 Rebounds Fouls
NO. Name MII MI MA MA MA MA MA M	Tray - 82
NO. Name Min M	Troy - 82 Record: 3-1 NO. Name
NO. Name Min Ma Ma Ma Ma Ma Ma Ma M	Tray - 82 Fec ord: 3-1 Tray - 82 Fec ord: 3-1 Fed 3P FT Rebounds Fouls Tray - 82 Fed ord: 3-1 Fed 3P FT Rebounds Fouls Tray - 82 Fed ord: 3-1 Fed or
NO. Name Min Ma Ma Ma Ma Ma Ma Ma M	Troy - 9.2 Record: 3-1 NO. Name
NO. Name	Troy - 82 Record: 3-1 NO. Name Min FG 3P FT Rebounds Fouls FF 1P AS TO ST Bis Ba 4-1 18 18 18 19 19 19 19 1
NO. Name	Troy - 92 Record: 3-1 Troy - 92 Record: 4-1 Troy - 92 Reco
NO. Name	Troy - 9.2 Record: 3-1 NO. Name
NO. Name	Troy - 92
NO. Name	Troy - 92 Record: 3-1 Troy - 92 Reco
NO. Name	Troy - 92









NC44

GAME 5

10/8 MISSISSIPPI ST. 92 JACKSON ST. 53

NOVEMBER 21, 2019 • JACKSON, MISS.

Official Basketball Box Score - Final Mississippi St. at Jackson St.

WISSI	ssippi St 92		Het	ord: 6-0	_																
				FG	3P	FT	Re	bou	nds	Fo	uls	тр	AS	то	ст	Blo	cks	+/-	Shooti	ng By Pe	eriod
NO.	Name		Min	M-A	M-A	M-A	OR	DR	TOT	PF	FD	11-	АЗ	10	31	BS	BA	+/-	1 st FG%	7-19	36.8%
4	Jessika Carter	F	28:39	9-11	0-0	3-6	6	2	8	3	4	21	0	2	1	2	0	33	3PT%	1-5	20.0%
55	Chloe Bibby	F	22:50	2-9	1-5	0-0	9	6	15	2	0	5	1	0	2	0	0	26	FT%	4-4	100%
1	Myah Taylor	G	20:18	4-6	0-0	3-5	0	1	1	5	4	11	5	5	2	0	0	19	2 nd FG%	12-23	52.2%
2	Andra Espinoza-Hunter	G	27:36	4-12	2-7	2-2	2	2	4	0	2	12	0	2	1	0	0	20	3PT%	1-5	20.0%
24	Jordan Danberry	G	23:25	3-11	0-0	0-0	0	6	6	2	1	6	2	2	4	2	2	32	FT%	1-5	20%
3	Aliyah Matharu		10:19	3-4	0-0	0-0	0	2	2	5	1	6	0	0	1	0	0	6	3rd FG%	9-19	47.4%
13	Promise Taylor		08:56	1-1	0-0	0-0	0	4	4	1	0	2	1	0	0	1	0	8	3PT%	3-5	60.0%
10	JaMya Mingo-Young		12:38	2-5	1-2	0-0	0	1	1	3	1	5	1	0	0	0	1	13	FT%	2-2	100%
20	Yemiyah Morris		06:15	3-3	0-0	0-0	0	1	1	2	0	6	0	1	0	0	0	2	4th FG%	11-22	50.0%
5	Rickea Jackson		19:47	6-13	1-3	0-4	1	3	4	2	5	13	1	1	0	0	1	16	3PT%	1-7	14.3%
11	Xaria Wiggins		11:51	1-4	1-4	0-0	0	0	0	1	1	3	3	1	1	0	0	11	FT%	1-6	16.7%
00	Jayla Hemingway		07:26	1-4	0-1	0-0	0	1	1	1	0	2	0	0	0	0	0	9	GM FG%	39-83	47.0%
Tear	am						6	4	10			0		0					3PT%	6-22	27.3%
Tota	ls			39-83	6-22	8-17	24	33	57	27	19	92	14	14	12	5	4	39	FT%	8-17	47.1%

lacks	on St 53		Re	cord: 1-	5														
				FG	3P	FT	Re	bou	nds	Fo	uls	TP	40	то	ст	Blo	cks	+/-	ΙĪ
NO.	Name		Min	M-A	M-A	M-A	OR	DR	TOT	PF	FD	11-	AS	10	31	BS	BA	+/-	Н
23	Marneisha Hamer	F	24:21	3-11	0-0	1-2	1	3	4	1	1	7	0	4	0	0	0	-33	Н
4	Ameshya Williams	С	29:59	6-13	0-0	8-16	7	7	14	4	8	20	1	1	2	3	0	-28	Н
1	Kaisah Lucky	G	24:15	1-5	0-0	2-4	1	3	4	0	3	4	3	7	2	0	0	-16	Н
10	Keshuna Luckett	G	29:20	3-11	0-0	2-3	1	2	3	4	3	8	1	3	1	0	2	-27	Н
24	Dayzsha Rogan	G	20:42	1-5	0-1	0-0	0	1	1	4	0	2	1	1	0	0	1	-23	Н
00	leisha Lacey		07:07	0-1	0-0	0-0	0	1	1	1	0	0	0	1	0	0	0	-13	П
35	Cherelle Jones		18:01	2-4	0-0	2-6	3	0	3	3	5	6	1	2	0	1	0	-8	Н
11	Sumer Williams		14:20	1-4	0-0	1-4	0	2	2	0	3	3	0	0	0	0	2	-11	Н
2	Antionette Womack		07:09	0-1	0-0	0-0	0	0	0	1	1	0	0	1	0	0	0	-4	П
20	Jniya Tallie		14:29	1-2	0-1	1-4	0	1	1	0	3	3	0	1	0	0	0	-16	Н
42	Shelby Augustine		00:30	0-0	0-0	0-0	0	0	0	0	0	0	0	0	0	0	0	-5	Н
3	D'Asia Mitchell		05:57	0-0	0-0	0-0	0	3	3	1	0	0	0	0	0	0	0	-7	Ш
13	Elexis Peyton		03:50	0-2	0-0	0-0	0	0	0	0	0	0	1	0	0	0	0	-4	П
Tea	n						6	3	9			0		1					П
Totals 18-59 0-2								26	45	20	27	53	8	22	5	4	5	-39	۱.

3-:	59	0-2	17-39	19	26	45	20	27	u)	i3	8	22	5	4	5
									Te	chi	nica	Fo	uls:E	Bench	1 st
1	Po	ints	from	1	MSU	JSL	J	Per	io	d b	y Pe	riod	Sco	oring	1
	Tu	rnov	ers/		25	8	1							TOT	
	Pa	int			64	32								92	
	Se	con	d Chan	ce	22	16		MSI	١	19	26	23	24	92	
	Fa	st B	reaks	Т	22	9	1	JSL		11	11	12	19	53	1
]	Вє	nch			37	12		JJC	'	**	"	12	19	33	

Technical Fouls::NONE

Shooti	ng By Pe	riod
1st FG%		33.3%
3PT%		0.0%
FT%	3-6	50%
2 nd FG%	4-14	28.6%
3PT%	0-0	0.0%
FT%	3-11	27.3%
3rd FG%	5-20	25.0%
3PT%	0-1	0.0%
FT%	2-4	50%
4 th FG%	5-13	38.5%
3PT%	0-1	0.0%
FT%	9-18	50%
GM FG%		
3PT%		0.0%
FT%	17-39	43.6%

h	nica	l Fo	uls:l	Benc	h 1 st	10:00	

GAME 6	
10/8 MISSISSIPPI ST.	74
MARQUETTE	68

NOVEMBER 25, 2019 • MILWAUKEE, WISC.

Official Basketball Box Score - Final Mississippi St. at Marquette 11/25/19 Al McGuire Center, Mwaukee, Wis 2019-20 Women's Basketball

Missis	sippi St 74		Re	ecord: 6	i-0																
				FG	3P	FT	Re	bou	ınds	Fo	uls	TD	40	то	ст	Blo	cks	+/-	Shooti	ng By P	eriod
NO.	Name		Min	M-A	M-A	M-A	OR	DR	TOT	PF	FD	IP	AS	10	31	BS	BA	+/-	1st FG%	7-18	38.9%
4	Jessika Carter	F	36:34	4-13	0-0	6-6	9	12	21	3	6	14	0	2	0	1	2	2	3PT%	2-5	40.0%
5	Rickea Jackson	F	23:31	5-10	1-2	0-0	0	1	1	3	0	11	0	3	0	0	1	6	FT%	6-6	100%
55	Chloe Bibby	F	25:07	4-10	1-3	2-2	0	1	1	2	2	11	0	1	1	0	0	2	2 nd FG%	6-19	31.6%
1	Myah Taylor	G	26:02	0-1	0-0	0-0	0	0	0	3	1	0	4	1	0	0	0	3	3PT%	0-3	0.0%
24	Jordan Danberry	G	33:26	6-13	0-1	8-10	3	1	4	2	8	20	4	2	7	0	2	12	FT%	1-1	100%
3	Aliyah Matharu		03:29	0-2	0-2	2-2	0	0	0	0	1	2	0	0	1	0	0	-1	3rd FG%	7-20	35.0%
2	Andra Espinoza-Hunter		23:24	5-16	2-8	1-1	1	1	2	1	2	13	0	1	0	0	1	-7	3PT%	1-4	25.0%
10	JaMya Mingo-Young		08:53	0-1	0-0	0-0	0	0	0	3	1	0	1	1	2	0	0	3	FT%	4-6	66.7%
11	Xaria Wiggins		16:08	1-4	0-0	1-2	1	0	1	1	1	3	1	2	3	0	0	6	4th FG%	5-13	38.5%
13	Promise Taylor		03:26	0-0	0-0	0-0	1	0	1	0	0	0	0	0	0	0	0	4	3PT%	1-4	25.0%
Tean	n						1	1	2			0		0		•			FT%	9-10	90%
Tota				25.70	4-16	20-23	16	17	33	18	22	74	10		14	1	6	6	GM FG%	25-70	35.7%
100	otais			25-10	4-10	20-20	10	- 17	55	10	22	74					_		3PT%	4-16	25.0%
													- 1	echr	nical	Fou	Is: N	ONE	FT%	20-23	87.0%

Marq	uette - 68		Re	cord: 4	-2															Dodd	Julii 1 100	ourus. 2, i
				FG	3P	FT	Re	bou	nds	Fo	uls	Ŧ	40	то	ст	Blo	cks	+/-		Shootin	ng By P	eriod
NO.	Name		Min	M-A	M-A	M-A	OR	DR	TOT	PF	FD	IP	AS	10	31	BS	BA	- /-	1 ^S	t FG%	9-17	52.9%
52	Chloe Marotta	T	18:43	1-4	0-0	0-0	2	4	6	5	1	2	5	1	0	0	0	13		3PT%	4-4	100.0%
23	Jordan King	G	35:06	7-17	1-5	1-1	1	6	7	3	5	16	3	7	1	1	0	-11		FT%	0-1	0%
24	Selena Lott	G	32:28	6-8	3-5	1-2	2	2	4	4	4	16	4	6	3	0	1	0	2 ⁿ	d FG%	5-13	38.5%
30	Isabelle Spingola	G	34:33	6-11	6-10	0-0	1	4	5	3	0	18	1	4	0	0	0	-8		3PT%	1-6	16.7%
42	Lauren Van Kleunen	G	29:22	2-6	0-0	0-0	1	6	7	2	0	4	3	3	0	0	0	-10		FT%	1-2	50%
20	Altia Anderson		25:24	3-5	0-0	1-3	2	5	7	3	5	7	3	5	1	3	0	-14	3r	fG%	6-9	66.7%
1	Nirel Lougbo		16:12	0-0	0-0	0-0	1	0	1	0	0	0	0	2	1	0	0	1		3PT%	2-4	50.0%
15	Camryn Taylor		06:31	1-1	0-0	3-4	0	0	0	2	2	5	0	0	0	2	0	-1		FT%	4-5	80%
10	Claire Kaifes		01:41	0-1	0-1	0-0	0	0	0	0	1	0	0	0	1	0	0	0	4ti	,-	6-14	42.9%
Tear	n						0	1	1			0		0						3PT%	3-7	42.9%
Tota				26.53	10-21	6-10		28	38	22	18	68	19	28	7	6	1	-6		FT%	1-2	50%
1010	iio			20-55	10-21	0-10	10	20	50	22	10	00				•		IONE	GI	ИFG%	26-53	49.1%
														ecni	nicai	FOL	IIS: IV	ONE		3PT%	10-21	47.6%
																				FT%	6-10	60.0%

Biggest lead 7 (3 rd 2.17) 5 (3 rd 7.22) Turnovers 32 12		MISS	MARQ	Points from	MICC	MARQ	D					
Best Scoring Run 12 (3/42/17) (4/8-550) Paint 34 16 Lead Changes 14 Second Chance 13 11 Early Franks 11 13 Second Chance 13 11 Second Chance 13 Second Chance 14 Second Chance 14	Riggest lead	7 (alth 0.47)	E (2M 7-22)			_						
Lead Changes 14 Second Chance 13 11 MISS 22 13 19 20 Times Tied 9 Fast Breaks 11 13 13 13 13 14 13 14 13 14 14 13 14 13 14 14 14 14 14 14 14 14 13 14 <th></th> <th></th> <th></th> <th></th> <th>32</th> <th>12</th> <th></th> <th>1st</th> <th>2nd</th> <th>3rd</th> <th>4th</th> <th>TOT</th>					32	12		1st	2nd	3rd	4th	TOT
Times Tied 9 Fast Breaks 11 13	Best Scoring Run	12 (3 rd 2:17)	9 (4 th 8:50)	Paint	34	16						
Times Tied 9 Fast Breaks 11 13	Lead Changes	1-	4	Second Chance	13	11	MISS	22	13	19	20	74
	Times Tied	9		Fast Breaks	11	13	***		40		•	-00
Time with Lead 17:08 17:59 Bench 18 12 MARQ 22 12 18 16	Time with Lead	17:08	17:59	Bench		12	MARQ	22	12	18	16	68

GA	М	F	7
UL	ш	_	ш

SAN FRANCISCO 38 10/8 MISSISSIPPI ST. **73**

41 (4th 0:22) 3 (1st 7:36) est Scoring Run 10(3rd 7:50) 5(1st 7:36)

November 28, 2019 • Victoria, British Columbia

Official Basketball Box Score -- Game Totals -- Final Statistics San Francisco vs Mississippi St. 11/28/19 1:30pm at Victoria, BC, Canada (CARSA Gym)

San Francisco 38 • 2-4

	Juli i i unicisco so s														
			Total	3-Ptr		Reb	ound	ds .							
1	# Player		FG-FGA	FG-FGA	FT-FTA	Off I	Def :	Tot	PF	TP	Α	TO	Blk	Stl	Min
(o WILLIAMS, Mikay	∕la f	3-10	0-0	2-2	0	6	6	4	8	1	2	0	1	26
2	25 BALOGUN, Dolap	0 f	0-1	0-1	0-0	0	1	1	1	0	0	1	0	0	19
1	13 HOSKOVA, Lucie	g	5-9	2-4	2-2	1	3	4	1	14	0	2	0	0	35
2	KRIMILI, Ioanna	g	3-5	1-1	2-2	0	0	0	3	9	0	6	0	0	21
5	55 RATHBUN, Abby	g	1-4	0-1	1-1	1	2	3	1	3	0	2	0	1	26
(1 SHARIFI, Rojeen		0-2	0-1	0-0	0	2	2	3	0	0	1	1	0	24
(2 VAALAVIRTA, Kia	ı	0-2	0-1	2-2	0	0	0	0	2	1	2	0	1	18
3	34 VIGIL, Leilah		1-7	0-0	0-0	3	3	6	2	2	0	2	0	0	19
5	50 HOLMES, Tiffany		0-1	0-1	0-0	0	0	0	2	0	0	0	0	0	12
	Team					0	0	0				3			
	Totals		13-41	3-10	9-9	5	17	22	17	38	2	21	1	3	200
	1st - FG %: 6-9 66.7% 3FG %: 2-2 100.0% FT %: 2-2 100.0%	2nd: 2-10 1-4 4-4	20.0% 25.0% 100.0%	3rd: 1-8 0-2 1-1	12.5% 0.0% 100.0%	4th:	4-14 0-2 2-2		3.6% 0.0% 0.0%	Game	: 13- 3- 9-	10	31.7% 30.0% 00.0%		Deadball ebounds 0.3

Mississippi St. 73 ● 7-0 Total 3-Ptr Rebounds															
			Total	3-Ptr		Reb	oun	ds							
00	Player		FG-FGA	FG-FGA	FT-FTA	Off I	Def	Tot	PF	TP	Α	TO	Blk	Stl	Min
04	Jessika Carter	f	4-6	0-0	0-2	3	3	6	3	8	0	0	2	0	26
05	Rickea Jackson	f	4-10	1-3	0-0	0	3	3	0	9	1	1	0	0	29
55	Chloe Bibby	f	4-7	2-5	0-0	1	2	3	1	10	2	2	0	0	23
01	Myah Taylor	g	1-3	0-1	0-0	0	0	0	2	2	3	1	0	1	23
24	Jordan Danberry	g	8-12	0-0	1-2	0	4	4	2	17	1	2	0	2	27
00	Jayla Hemingway		1-2	0-1	1-1	0	1	1	0	3	0	0	0	0	6
02	Andra Espinoza-Hunte		4-6	3-5	1-2	0	3	3	2	12	0	1	0	0	19
03	Aliyah Matharu		1-5	0-2	2-2	0	1	1	2	4	1	2	0	1	9
10	JaMya Mingo-Young		1-3	0-1	1-1	1	0	1	1	3	1	0	0	1	11
11	Xaria Wiggins		2-3	1-1	0-1	1	0	1	2	5	1	2	0	0	10
13	Promise Taylor		0-1	0-0	0-0	0	3	3	2	0	0	0	3	0	14
20	Yemiyah Morris		0-0	0-0	0-0	0	0	0	1	0	0	0	0	0	3
	Team					5	1	6							
	Totals		30-58	7-19	6-11	11	21	32	18	73	10	11	5	5	200
1st		8-12 1-4 2-3	66.7% 25.0% 66.7%	3rd: 8-17 1-2 1-2	47.1% 50.0% 50.0%	4th:	7-14 3-6 3-4	51	0.0% 0.0% 5.0%	Game	e: 30- 7- 6-	19	51.7% 36.8% 54.5%		Deadball debounds 2,2

Officials: Jennifer Rezac, Katrina Lyles, Angel Kent Technical fouls: San Francisco-None. Mississippi St.-None Attendance: 723 Greater Victoria Invitational

Score by periods	1st	2nd	3rd	4th	Total
San Francisco	16	9	3	10	38
Mississippi St.	16	19	18	20	73

Last FG - USF 4th-00:21, MSU 4th-02:21. Largest lead - USF by 3 1st-05:45, MSU by 41 4th-02:21. USF led for 00:43. MSU led for 34:32. Game was tied for 04:45.

Points USF MSU	In Paint 18 44	Off T/O 6 27	2nd Chance 4 5	Fast Break 0 10	Bench 4 27
----------------------	-------------------------	-----------------------	-------------------------	--------------------------	------------------

Score tied - 4 times. Lead changed - 3 times.

GAME 8

10/8 MISSISSIPPI ST. 83 **GREEN BAY** 58

November 29, 2019 • Victoria, British Columbia

Rebounds

Official Basketball Box Score -- Game Totals -- Final Statistics Mississippi St. vs Green Bay 11/29/19 5:00pm at Victoria, BC, Canada (CARSA Gym)

Total 3-Ptr

Mississippi St. 83 • 8-0

							JO 41								
##	Player		FG-FGA	FG-FGA	FT-FTA	Off	Def	Tot	PF	TP	Α	TO	Blk	Stl	Min
05	Rickea Jackson	f	7-9	1-1	3-5	1	1	2	3	18	0	0	1	0	26
55	Chloe Bibby	f	7-12	4-7	0-0	4	2	6	0	18	2	2	1	0	26
04	Jessika Carter	с	1-9	0-0	6-8	6	6	12	3	8	1	1	4	0	32
01	Myah Taylor	g	2-5	0-0	0-0	0	1	1	4	4	4	2	0	2	21
24	Jordan Danberry	g	8-13	0-1	5-5	2	1	3	1	21	4	4	1	0	34
00	Jayla Hemingway		0-1	0-0	0-0	0	2	2	0	0	1	0	0	0	6
02	Andra Espinoza-Hunte		0-8	0-3	0-0	1	0	1	1	0	0	0	0	0	14
03	Aliyah Matharu		1-2	1-2	0-0	0	1	1	0	3	0	0	0	0	7
10	JaMya Mingo-Young		2-5	0-0	0-0	0	1	1	2	4	1	0	0	4	14
11	Xaria Wiggins		0-0	0-0	1-2	1	2	3	0	1	0	0	1	0	12
13	Promise Taylor		3-3	0-0	0-1	1	0	1	2	6	0	0	0	1	7
20	Yemiyah Morris		0-0	0-0	0-0	0	1	1	1	0	0	0	0	0	1
	Team					2	0	2							
	Totals		31-67	6-14	15-21	18	18	36	17	83	13	9	8	7	200
15		5-20 1-4 4-6	30.0% 25.0% 66.7%	3rd: 9-13 1-2 3-5	69.2% 50.0% 60.0%	4th:	9-1 2-3 3-5	6	0.0% 6.7% 0.0%	Gam	e: 31- 6- 15-	14	46.3% 42.9% 71.4%		Deadball ebounds 3,2

FT 9	/o:	5-5	100.0%	4-6	66.7%	3-5	60.0%	3-5	60.0%	15-21	71.49

Green Bay 58 • 4-3

		Total	3-Ptr		ıds									
##	Player	FG-FGA	FG-FGA	FT-FTA	Off	Def	Tot	PF	TP	Α	TO	Blk	Stl	Min
25	Robson,Lyndsey f	1-6	0-3	2-2	1	0	1	2	4	2	6	1	0	31
32	Murphy, Karly f	4-10	0-0	0-0	2	5	7	2	8	0	2	0	0	25
44	Dier,Anna f	4-9	0-1	3-4	0	2	2	4	11	2	0	1	1	27
03	Wurtz,Frankie g	4-7	4-5	0-0	1	3	4	1	12	3	3	1	0	32
04	Hibner,Caitlyn g	2-5	0-1	2-2	1	3	4	2	6	2	3	0	0	22
10	Brecht, Anna	3-6	1-4	2-3	0	1	1	1	9	3	0	0	0	24
11	GallasovÃi,Patricia	1-2	1-1	0-0	0	2	2	1	3	1	0	0	1	16
52	Wolf, Madison	1-3	0-0	3-6	1	2	3	3	5	1	3	1	1	23
	Team				5	1	6				3			
	Totals	20-48	6-15	12-17	11	19	30	16	58	14	20	4	3	200

Team			5 1 6	3	
Totals	20-48	6-15 12-17	11 19 30 16	58 14 20 4	3 200
	3.8% 2nd: 7-12 58.3% 0.0% 4-6 66.7%	3rd: 3-12 25.0% 0-3 0.0%	4th: 3-11 27.3% 0-2 0.0%	Game: 20-48 41.7% 6-15 40.0%	Deadball Rebounds
FT %: 1-2 50	0.0% 1-1 100.0%	6-6 100.0%	4-8 50.0%	12-17 70.6%	2.2

Officials: Bruce Morris, Tyler Trimble, Ify Seales Technical fouls: Mississippi St.-None. Green Bay-None. Attendance: 943 Greater Victoria Invitational

Score by periods

Score by perious	151	ZIIU	3ru	4UI	IULai
Mississippi St.		17			83
Green Bay	17	19	12	10	58
	-				

Last FG - MSU 4th-00:41, GB 4th-01:07. Largest lead - MSU by 26 4th-01:31, GB by 2 1st-09:17. MSU led for 34:33. GB led for 01:39. Game was tied for 03:48.

Off 2nd Fast T/O Chance Break 26 19 10 8 6 6









3/3 STANFORD 67 10/8 MISSISSIPPI ST. 62

November 30, 2019 • Victoria, British Columbia

Official Basketball Box Score -- Game Totals -- Final Statistics Stanford vs Mississippi St. 11/30/19 7:30pm at Victoria, BC, Canada (CARSA Gym)

Stanford 67 • 8-0

			Total	3-Ptr		Reb	oun	ds							
##	Player		FG-FGA	FG-FGA	FT-FTA	Off	Def	Tot	PF	TP	Α	TO	Blk	Stl	Min
04	Fingall, Nadia	f	0-1	0-1	0-0	3	5	8	3	0	2	1	1	1	28
10	Jerome, Alyssa	f	3-6	1-2	0-1	0	5	5	2	7	1	2	1	0	25
12	Hull, Lexie	g	3-14	1-3	4-4	0	6	6	2	11	0	1	1	0	23
23	Williams, Kiana	g	4-10	1-6	3-3	1	3	4	1	12	1	8	0	1	27
30	Jones, Haley	g	5-12	0-1	3-4	3	5	8	0	13	4	3	1	0	36
03	Wilson, Anna		0-0	0-0	0-0	1	1	2	3	0	2	3	0	0	10
05	Belibi, Francesca		3-4	0-0	4-4	2	1	3	2	10	0	0	0	0	10
11	Prechtel, Ashten		0-0	0-0	0-0	0	2	2	0	0	0	0	0	0	2
24	Hull, Lacie		4-7	1-3	0-1	1	6	7	0	9	1	2	3	1	21
33	Jump, Hannah		1-2	1-2	0-0	0	0	0	1	3	0	0	0	0	10
54	Brown, Jenna		1-5	0-1	0-0	1	0	1	0	2	1	0	0	0	8
	Team					3	2	5							
	Totals		24-61	5-19	14-17	15	36	51	14	67	12	20	7	3	200
1st	- FG %: 5-18 27.8% 3FG %: 1-5 20.0% FT %: 6-6 100.0%	-18 0-4 4-5	38.9% 0.0% 80.0%	3rd: 8-14 4-8 0-1	57.1% 50.0% 0.0%	4th:	4-1: 0-2 4-5		5.4% 0.0% 0.0%	Gam	e: 24- 5-: 14-	19	39.3% 26.3% 82.4%	R	Deadball ebounds 0,4

Mississippi St. 62 • 8-1

			Total	3-Ptr		Ret	oun	as .							
##	Player		FG-FGA	FG-FGA	FT-FTA	Off	Def	Tot	PF	TP	Α	TO	Blk	Stl	Min
04	Jessika Carter	f	4-12	0-0	2-2	2	4	6	2	10	0	1	4	1	39
05	Rickea Jackson	f	6-11	1-1	2-3	2	2	4	3	15	1	0	0	1	36
55	Chloe Bibby	f	3-10	1-3	1-2	0	3	3	2	8	0	2	0	0	27
01	Myah Taylor	g	1-4	0-0	0-0	0	1	1	2	2	0	0	0	0	9
24	Jordan Danberry	g	3-10	0-0	1-3	0	2	2	4	7	0	0	2	3	24
02	Andra Espinoza-Hunte		3-7	2-5	0-0	1	1	2	2	8	0	0	0	0	14
03	Aliyah Matharu		2-6	1-2	0-0	0	1	1	2	5	1	0	0	0	7
10	JaMya Mingo-Young		2-7	0-3	3-3	0	4	4	2	7	4	2	1	4	30
11	Xaria Wiggins		0-2	0-0	0-0	1	5	6	0	0	1	1	1	0	13
13	Promise Taylor		0-0	0-0	0-0	0	0	0	0	0	0	0	0	0	1
	Team					0	2	2							
	Totals		24-69	5-14	9-13	6	25	31	19	62	7	6	8	9	200
1st	:-FG %: 8-19 42.1% 2nd: 6- 3FG %: 0-1 0.0% 4-		37.5% 57.1%	3rd: 6-18 1-3	33.3% 33.3%	4th:	4-10 0-3		5.0%	Game	: 24-		34.8% 35.7%		Deadball
	FT %: 1-3 33.3% 0-		0.0%	1-3	33.3%		7-7		0.0%		9-		69.2%		3

Officials: Bruce Morris, Tyler Trimble, Ify Seales Technical fouls: Stanford-None. Mississippi St.-None. Attendance: 2010 Greater Victoria Invitational Championship Game

Score by periods	1st	2nd	3rd	4th	Total
Stanford	17	18	20	12	67
Mississippi St.	17	16	14	15	62

_	_		=	-	_
C	٨	М	Б	1	N

WEST VIRGINIA 71 10/8 MISSISSIPPI ST. 65

DECEMBER 8, 2019 • STARKVILLE, MISS.

NC44

Official Basketball Box Score - Final West Virginia at Mississippi St.

West	Virginia - 71		Re	cord: 6-	1																
				FG	3P	FT	Re	bou	nds	Fo	uls		•	то	~=	Blo	cks	,	Shoo	ting By F	eriod
NO.	Name		Min	M-A	M-A	M-A	OR	DR	TOT	PF	FD	IP	AS	10	31	BS	BA	+/-	1 st FG%	5-17	29.4%
14	Kari Niblack	F	28:49	6-12	0-0	0-4	5	6	11	5	3	12	0	1	0	3	2	-2	3PT%	6 0-3	0.0%
31	Rochelle Norris	С	05:22	0-0	0-0	0-0	0	1	1	0	0	0	0	1	0	1	0	-1	FT%	3-4	75%
2	Kysre Gondrezick	G	37:26	7-18	1-6	1-2	3	2	5	3	4	16	0	3	0	0	0	5	2 nd FG%	9-16	56.3%
5	Tynice Martin	G	37:38	5-15	0-4	3-4	1	3	4	3	3	13	4	2	4	0	0	8	3PT%	6 2-2	100.0%
30	Madisen Smith	G	30:23	3-8	0-2	2-4	0	1	1	2	4	8	4	4	1	0	0	6	FT%	3-4	75%
22	Blessing Ejiofor		19:15	0-0	0-0	3-4	3	8	11	5	2	3	0	0	0	1	0	14	3rd FG%	4-15	26.7%
3	Kirsten Deans		19:13	4-8	3-4	6-6	1	3	4	4	6	17	0	1	1	0	1	11	3PT9		0.0%
12	Esmery Martinez		18:55	1-3	0-0	0-0	3	4	7	2	0	2	1	1	1	0	0	-6	FT%	5-10	50%
24	Arleighshya McElroy		02:59	0-0	0-0	0-0	0	0	0	1	0	0	0	1	0	0	0	-5	4th FG%	8-16	50.0%
Tear	n					-	1	1	2			0		0		•			3PT9		28.6%
Tota	ls			26-64	4-16	15-24	17	29	46	25	22	71	9	14	7	5	3	6	FT%	4-6	66.7%
												_	Te	echn	ical	Fou	s::N	ONE	GM FG%	26-64	40.6%
																			3PT9	6 4-16	25.0%
																			FT%	15-24	62.5%

				FG	3P	FT	Re	bou	nds	Fo	uls	TP		то	~=	Blo	cks		Shooti	ng By P	eriod
NO.	Name		Min	M-A	M-A	M-A	OR	DR	TOT	PF	FD	IP	AS	10	51	BS	BA	+/-	1st FG%	6-15	40.0%
4	Jessika Carter	F	30:31	5-8	0-0	1-5	5	3	8	4	3	11	0	1	1	1	1	-5	3PT%	0-3	0.0%
5	Rickea Jackson	F	36:40	5-13	0-1	5-8	3	6	9	4	6	15	1	6	1	1	2	-7	FT%	0-3	0%
1	Myah Taylor	G	33:12	2-6	0-0	4-6	1	1	2	5	5	8	6	1	0	0	1	-1	2 nd FG%	7-15	46.7%
2	Andra Espinoza-Hunter	G	19:14	1-6	0-3	0-0	0	1	1	0	1	2	0	1	1	0	0	-5	3PT%	0-2	0.0%
24	Jordan Danberry	G	37:31	8-13	0-0	3-5	1	5	6	4	6	19	1	5	1	0	1	-2	FT%	2-2	100%
10	JaMya Mingo-Young		08:20	0-1	0-0	0-0	0	0	0	2	0	0	2	1	0	0	0	-8	3rd FG%	9-11	81.8%
55	Chloe Bibby		21:15	2-5	2-4	1-2	1	3	4	1	2	7	0	0	2	0	0	5	3PT%	2-2	100.0%
11	Xaria Wiggins		01:13	0-0	0-0	0-0	0	0	0	1	0	0	0	2	0	0	0	-4	FT%	7-14	50%
13	Promise Taylor		01:13	0-0	0-0	0-0	0	0	0	0	0	0	0	0	0	0	0	-4	4th FG%	2-14	14.3%
20	Yemiyah Morris		08:16	1-2	0-0	0-2	0	0	0	1	1	2	0	0	0	1	0	3	3PT%	0-1	0.0%
00	Jayla Hemingway		00:38	0-0	0-0	0-0	0	0	0	0	0	0	0	0	0	0	0	1	FT%	6-11	54.5%
3	Aliyah Matharu		01:57	0-1	0-0	1-2	0	0	0	0	1	1	0	0	0	0	0	-3	GM FG%	24-55	43.6%
Tear	n						1	3	4			0		0					3PT%	2-8	25.0%
Tota	ls			24-55	2-8	15-30	12	22	34	22	25	65	10	17	6	3	5	-6	FT%	15-30	50.0%

	WVU	****									
	WVU	MSU	Points from	wvu	MSU	Perio	d b	v Do	riod	Coo	ring
gest lead	10 (2 nd 1:10)	7 (3rd 2·04)		_							
-	- (-,	,	Turnovers	26	12		1st	2nd	3rd	4th	TOT
t Scoring Run	8(2 nd 2:48)	7(3 rd 8:34)	Paint	30	38		40		13	- 0	
d Changes	13		Second Chance	13	16	wvu	13	23	13	22	/1
es Tied	8		Fast Breaks	15	5	MSU	40	10	07	10	65
e with Lead	20:15	15:42	Bench	22	10	MSU	12	16	21	10	65

^	A	M		4	и
G	Δ	W			- 1
U.	a.	ш	_	ш	ш

15/14 MISSISSIPPI ST. 64 LOUISIANA 48

DECEMBER 16, 2019 • LAFEYETTE, LA.



Mississippi State at Louisiana

Off 2nd Fast T/O Chance Break Bench 4 15 4 24 14 9 4 20

				FG	3P	FT	Re	bou	nds	Fo	uls			то		Blo	cks	+/-		Shootin	ng By Pe	eriod
NO.	Name		Min	M-A	M-A	M-A	OR	DR	тот	PF	FD	IP	AS	10	31	BS	BA	+/-	1 st F	G%	4-14	28.69
4	Jessika Carter	F	34:22	3-7	0-0	1-2	6	2	8	3	4	7	0	1	1	2	0	13	3	BPT%	0-4	0.09
5	Rickea Jackson	F	28:21	3-9	0-2	2-2	4	0	4	3	2	8	0	5	1	0	0	7	F	T%	4-4	1009
55	Chloe Bibby	F	27:29	4-11	1-5	0-0	2	10	12	2	0	9	1	1	0	0	0	12	2 nd I	G%	6-19	31.69
1	Myah Taylor	G	27:18	3-4	0-0	2-2	0	1	1	3	1	8	6	4	3	0	0	11	3	BPT%	1-8	12.59
24	Jordan Danberry	G	24:45	5-10	0-0	2-5	3	7	10	3	4	12	3	4	2	0	2	10		-T%	5-6	83.39
10	JaMya Mingo-Young		17:33	2-6	0-1	0-0	2	4	6	3	0	4	1	4	0	1	0	10	3rd I	G%	7-12	58.3
3	Aliyah Matharu		05:35	1-2	0-1	0-0	0	0	0	0	1	2	0	1	0	0	0	3		BPT%	1-1	100.0
11	Xaria Wiggins		05:30	0-1	0-0	0-0	0	0	0	1	0	0	0	1	0	0	0	0		-T%	1-2	509
20	Yemiyah Morris		05:08	1-2	0-0	0-0	1	0	1	1	0	2	0	1	0	1	0	3	₄th	G%	8-16	50.09
2	Andra Espinoza-Hunter		20:06	3-9	2-7	4-4	0	0	0	1	2	12	0	3	0	1	0	9	٠,	BPT%	1-3	33.3
00	Jayla Hemingway		03:23	0-0	0-0	0-0	0	0	0	1	0	0	0	0	1	0	0	2		T%	1-3	33.3
13	Promise Taylor		00:30	0-0	0-0	0-0	0	0	0	0	0	0	0	0	0	0	0	0	GM I	-G%	25-61	41.09
Tean	n						1	0	1			0		0						BPT%	3-16	18.89
Tota	ls			25-61	3-16	11-15	19	24	43	21	14	64	11	25	8	5	2	16		T%	11-15	73.39

														CCIII	iicai	. 00	11314	OIVE		Doud	Duii i i co	Julius. L., 0
Louis	iana - 48		Red	cord: 6-	3																	
				FG	3P	FT	Re	bou	nds	Fo	uls	TP	40	то	ст	Blo	cks	+/-		Shootii	ng By P	eriod
NO.	Name		Min	M-A	M-A	M-A	OR	DR	TOT	PF	FD	11-	AS	10	31	BS	BA	+/-	1 st	FG%	3-14	21.4%
1	Kimberly Burton	F	26:41	5-5	0-0	0-0	1	1	2	0	2	10	1	0	2	0	0	-5		3PT%	0-2	0.0%
35	Ty'Reona Doucet	С	25:40	1-6	0-0	1-2	1	4	5	1	2	3	0	2	1	2	2	-5		FT%	4-5	80%
2	Brandi Williams	G	25:40	1-8	0-3	2-2	0	1	1	2	1	4	2	4	2	0	1	-7	2 ^{nc}	FG%	4-13	30.8%
11	Skyler Goodwin	G	25:24	3-12	1-1	0-0	1	2	3	1	1	7	0	0	2	0	0	-5		3PT%	2-2	100.0%
13	Jasmine Thomas	G	19:14	0-4	0-1	4-4	1	0	1	0	3	4	2	3	2	0	0	-3		FT%	5-8	62.5%
10	Andrea Cournoyer		16:51	1-4	1-2	0-0	0	1	1	2	2	3	1	3	1	0	1	-13	3rd	FG%	5-14	35.7%
20	Caira Wren		12:21	1-1	0-0	1-2	1	3	4	1	1	3	0	3	0	0	0	-11	ľ	3PT%	0-2	0.0%
23	Kristen Daniels		13:19	0-0	0-0	4-6	1	0	1	1	3	4	1	0	0	0	0	-11		FT%	1-2	50%
4	Jomyra Mathis		13:41	1-3	0-0	1-3	0	1	1	4	4	3	3	3	1	0	0	-11	⊿ th	FG%	4-10	40.0%
15	Diamond Morrison		14:17	3-6	1-2	0-0	1	1	2	1	2	7	0	0	0	0	1	-9	7	3PT%	1-3	33.3%
00	Alexandria Goodly		02:54	0-2	0-0	0-0	0	0	0	0	0	0	0	1	0	0	0	0		FT%	3-4	75%
5	Makayia Hallmon		01:59		0-0	0-0	0	0	0	1	0	0	0	1	0	0	0	0	GN	IFG%	16-51	31.4%
25	Jazmyn Womack		01:59	0-0	0-0	0-0	0	1	1	0	0	0	0	0	0	0	0	0	1	3PT%	3-9	33.3%
Tear	n						4	4	8			0		0						FT%	13-19	68.4%
Tota	ls			16-51	3-9	13-19	11	19	30	15	21	48	10	20	11	2	5	-16	_	Dead	Ball Reb	ounds: 6. 0
							_			_						_		_				

Tecl	hnic	al Fo	uls:	Ben	ch 2 ⁿ	d3:2	

	MSU	LA									
			Points from	MSU	LA	Perio	nd h	v Pe	rind	Sco	rina
Biggest lead	18 (4th 1:42)	3 (2 nd 6:53)	Turnovers	19	14						TOT
Best Scoring Run	4474th 4:40)	erand e-eav	Paint	34	16		151	ZIIU	3i u	4(11	101
	11(4" 1:42)	6(2 6:53)				MSU	12	18	16	10	64
Lead Changes	8	3	Second Chance	19	14	MSU	12	10	10	10	04
Times Tied	9		Fast Breaks	18	7	LA	40	15		40	48
Time with Lead	27:38	03:26	Bench	20	20	LA	10	15	11	12	46

GAME 12

USF 61 15/15 MISSISSIPPI ST. 86

DECEMBER 19, 2019 • LAS VEGAS, NEV.

NC44

NO. Name

4 Jessika Carter
5 Rickea Jackson
55 Chloe Bibby
1 Myah Taylor
24 Jordan Danberry
24 Jordan Danberry
10 JaMya Mingo-Young
11 Xaria Wigglins
20 Yemiyah Morris
00 Jayla Heminigway
3 Aliyah Matharu
13 Promise Taylor
Team

Min F 28:41 4-4 F 30:32 8-15

USF MSU 0 (1st 10:00) 25 (4th 0:17)

Best Scoring Run 10(2nd 7:26) 13(3rd 1:10)

Time with Lead 00:00 38:10

F 30:32 8-15 0-1 F 29:35 6-12 5-7 G 28:19 1-7 0-0 G 25:11 4-8 0-0 05:45 0-2 0-0 10:44 0-3 0-1 14:12 3-5 0-0 07:51 0-2 0-0 07:51 3-5 0-2 01:24 0-0 0-0

Official Basketball Box Score - Final South Fla. at Mississippi St.

South	1 Fla 61		Re	cord: 7-	5																
				FG	3P	FT	Re	ebou	ınds	Fo	uls	TD	4	то	СТ	Blo	cks	+/-	Shooti	ng By Pe	eriod
NO.	Name		Min	M-A	M-A	M-A	OR	DR	TOT	PF	FD	"	AS	10	31	BS	BA	+/-	1 st FG%	5-14	35.7%
23	Tamara Henshaw	F	31:19	3-3	0-0	0-0	4	6	10	1	0	6	0	4	2	1	0	-8	3PT%	2-4	50.0%
31	Beatriz Jordao	С	15:21	3-6	0-0	0-0	0	0	0	1	3	6	0	0	1	1	0	3	FT%	3-4	75%
0	Enna Pehadzic	G	17:39	1-7	1-4	2-2	1	3	4	0	3	5	0	2	0	0	0	-22	2 nd FG%	7-17	41.2%
-1	Maria Alvarez	G	32:50	4-10	4-8	0-0	0	6	6	3	1	12	6	3	1	0	0	-21	3PT%	3-8	37.5%
5	Elena Tsineke	G	21:48	4-11	1-4	1-2	1	2	3	3	3	10	2	5	2	0	1	-18	FT%	5-10	50%
21	Shae Leverett		24:39	1-1	0-0	1-4	1	2	3	5	2	3	0	2	1	0	0	-28	3rd FG%	6-15	40.0%
3	Sydni Harvey		17:17	2-8	1-2	3-4	1	1	2	3	4	8	1	5	1	0	2	-10	3PT%	4-6	66.7%
12	Cristina Bermejo		08:41	0-0	0-0	0-0	1	0	- 1	1	2	0	1	2	0	0	0	-17	FT%	0-0	0%
22	Kristyna Brabencova		30:26	4-16	2-5	1-2	3	5	8	4	1	11	2	0	0	3	1	-4	4th FG%	4-16	25.0%
Tear	n						4	2	6			0		1					3PT%	0-5	0.0%
Tota	ls			22-62	9-23	8-14	16	27	43	23	19	61	12	24	8	5	4	-25	FT%	0-0	0%
								-	Techi	nica	l Fo	ule	Char	h 3rc	1.25	Coa	ch 3	d _{1:25}	GM FG%	22-62	35.5%
												u.o.	Jour	0		,000	00		3PT%	9-23	39.1%

																	FT%	8-14	57.1%
																	Dead	Ball Rebo	unds: 3, 0
e	FG	3P	FT	Re	bou	nds	Fo	uls					Blo	cks			Shooti	ng By Pe	riod
ı	M-A	M-A	M-A	OR	DR	тот	PF	FD	TP	AS	10	ST	BS	BA	+/-	1 st	FG%	10-21	47.6%
1	4-4	0-0	7-8	4	2	6	4	6	15	0	2	0	1	0	17		зрт%	5-7	71.4%
2	8-15	0-1	1-2	4	6	10	3	1	17	1	3	2	1	0	19		FT%	4-5	80%
5	6-12	5-7	4-5	0	9	9	0	3	21	1	1	2	0	0	8	2 ^{nc}	FG%	8-19	42.1%
9	1-7	0-0	0-2	0	0	0	2	2	2	2	3	5	0	-1	24		зрт%	0-3	0.0%
1	4-8	0-0	4-5	0	2	2	2	4	12	5	1	4	2	1	16		FT%	2-2	100%
5	0-2	0-0	2-4	0	0	0	1	1	2	1	0	0	0	-1	4	3 rd	FG%	5-13	38.5%
4	0-3	0-1	0-0	0	0	0	3	1	0	4	0	0	0	0	3	Ī	зрт%	0-1	0.0%
2	3-5	0-0	0-0	1	2	3	0	0	6	1	1	0	0	1	19		FT%	9-12	75%
5	1-2	0-0	0-0	0	2	2	1	0	2	0	0	0	0	0	9	⊿th	FG%	7-12	58.3%
1	0-2	0-0	1-2	2	0	2	0	1	1	1	0	1	0	1	4		3PT%	0-0	0.0%
1	3-5	0-2	2-3	0	1	1	2	2	8	0	0	1	0	0	3		FT%	6-12	50%
4	0-0	0-0	0-0	0	0	0	1	0	0	0	0	0	0	0	-1	GN	IFG%	30-65	46.2%
				1	3	4			0		0						3PT%	5-11	45.5%
	30-65	5-11	21-31	12	27	39	19	21	86	16	11	15	4	5	25		FT%	21-31	67.7%

Technical	Fouls::NONE	

USF	MSU	Perio	d b	y Pe	riod	Sco	ring
7	27		1st	2nd	3rd	4th	TOT
18	38	USF	4.5	00	4.0	•	61
8	18	USF	15	22	16	8	61
15	22	MSU	20	40	10	00	86
22	19	MSU	29	10	19	20	80







Biggest lead

Lead Changes



Turnovers Paint

Fast Breaks

Second Chance 8

NC44

VIRGINIA 59 15/15 MISSISSIPPI ST. **72**

DECEMBER 21, 2019 • LAS VEGAS, NEV.

Official Basketball Box Score - Final Mississippi St. at Virginia 12/21/19 Cox Pavilion, Las Vegas 2019-20 Women's Basketbal

				FG	3P	FT	Re	bou	nds	Fo	uls	í			~-	Blo	cks	,	Shooti	ng By Pe	riod
NO.	Name		Min	M-A	M-A	M-A	OR	DR	тот	PF	FD	TP	AS	то	ST	BS	ВА	+/-	1st FG%	6-17	35.39
4	Jessika Carter	F	31:09	5-11	0-0	3-4	8	7	15	4	5	13	2	3	0	2	1	28	3PT%	5-9	55.6%
5	Rickea Jackson	F	27:36	7-15	1-3	2-2	3	2	5	1	3	17	0	2	0	0	0	10	FT%	3-3	100%
55	Chloe Bibby	F	31:47	3-11	1-8	1-1	1	5	6	1	1	8	3	1	1	0	0	12	2 nd FG%	8-16	50.09
1	Myah Taylor	G	33:30	2-5	0-1	1-3	0	0	0	0	4	5	8	0	2	0	1	11	3PT%	0-1	0.09
24	Jordan Danberry	G	23:43	5-8	0-0	0-0	0	4	4	4	0	10	2	4	1	0	0	11	FT%	4-7	57.1%
11	Xaria Wiggins		18:43	2-6	2-5	0-0	0	2	2	2	1	6	1	2	0	1	0	12	3rd FG%	8-16	50.0%
10	JaMya Mingo-Young		11:43	2-2	2-2	4-5	0	1	1	1	2	10	1	3	0	1	0	-2	3PT%	1-6	16.7%
2	Andra Espinoza-Hunter		07:26	0-0	0-0	1-2	0	0	0	0	2	1	0	0	0	0	0	4	FT%	2-3	66.7%
3	Aliyah Matharu		04:27	1-3	0-0	0-0	0	0	0	2	0	2	0	2	0	0	0	-1	4th FG%	5-13	38.5%
20	Yemiyah Morris		08:22	0-1	0-0	0-0	1	1	2	2	0	0	1	0	0	1	0	-15	3PT%	0-3	0.0%
00	Jayla Hemingway		01:34	0-0	0-0	0-0	0	1	1	1	0	0	0	0	0	0	0	-5	FT%	3-4	75%
Tear	n						1	2	3			0		0					GM FG%	27-62	43.5%
Tota	ls			27-62	6-19	12-17	14	25	39	18	18	72	18	17	4	5	2	13	3PT%	6-19	31.6%
							_			•			Tr	chn	ical	Foul	eN	ONE	FT%	12-17	70.6%

√irgii	nia - 59		Re	cord: 5-	6														
				FG	3P	FT	Re	ebou	nds	Fo	uls	TD	AS	τ0	СТ	Blo	cks	. ,	Г
NO.	Name		Min	M-A	M-A	M-A	OR	DR	TOT	PF	FD	IP	AS	10	31	BS	BA	+/-	12
1	Carole Miller	G	19:51	0-1	0-0	0-2	0	0	0	0	2	0	0	0	0	0	0	-17	
4	Dominique Toussaint	G	31:26	3-8	1-1	4-4	0	2	2	3	4	11	3	3	1	0	1	-2	
13	Jocelyn Willoughby	G	36:56	8-20	2-7	3-3	2	4	6	4	5	21	2	4	3	0	3	-11	2
14	Lisa Jablonowski	G	34:59	3-4	0-0	4-4	1	2	3	1	3	10	0	3	0	1	0	-7	
23	Amandine Toi	G	21:37	3-6	1-3	0-0	0	0	0	2	0	7	4	2	0	0	0	-6	
10	Shemera Williams		11:32	1-2	0-1	0-0	0	1	1	2	0	2	0	1	0	0	0	-19	31
21	Dani Lawson		17:50	1-4	0-0	0-0	0	4	4	3	1	2	1	2	0	0	1	1	ľ
15	Kylie Kornegay-Lucas		25:49	2-9	0-1	2-3	3	4	7	3	3	6	2	1	1	1	0	-4	
Tear	n						3	7	10			0		0		•			41
Tota	ls			21-54	4-13	13-16	9	24	33	18	18	59	12	16	5	2	5	-13	ľ
					•								To	echn	ical	Fou	ls::N	IONE	

| Shooting By Per | IF FG% | 4-12 | 3PT% | 2-5 | FT% | 2-4 | 3PT% | 0-0 | 4P FG% | 5-12 | 3PT% | 0-0 | 4P FG% | 5-12 | 3PT% | 0-0 | 4P FG% | 5-12 | 3PT% | 0-0 | 4P FG% | 5-12 | 3PT% | 0-0 | 4P FG% | 5-12 | 3PT% | 0-0 | 4P FG% | 5-12 | 3PT% | 0-13 | FT% | 13-16 | 1-12 | 1-12 | 1-12 | 1-12 | 1-12 | 1-12 | 1-12 | 1-12 | 1-12 | 1-12 | 1-12 | 1-12 | 1-12 | 1-12 | 1-12 | 1-12 | 1-12 | 1-12 | 1-12 | 1-12 | 1-12 | 1-12 | 1-12 | 1-12 | 1-12 | 1-12 | 1-12 | 1-12 | 1-12 | 1-12 | 1-12 | 1-12 | 1-12 | 1-12 | 1-12 | 1-12 | 1-12 | 1-12 | 1-12 | 1-12 | 1-12 | 1-12 | 1-12 | 1-12 | 1-12 | 1-12 | 1-12 | 1-12 | 1-12 | 1-12 | 1-12 | 1-12 | 1-12 | 1-12 | 1-12 | 1-12 | 1-12 | 1-12 | 1-12 | 1-12 | 1-12 | 1-12 | 1-12 | 1-12 | 1-12 | 1-12 | 1-12 | 1-12 | 1-12 | 1-12 | 1-12 | 1-12 | 1-12 | 1-12 | 1-12 | 1-12 | 1-12 | 1-12 | 1-12 | 1-12 | 1-12 | 1-12 | 1-12 | 1-12 | 1-12 | 1-12 | 1-12 | 1-12 | 1-12 | 1-12 | 1-12 | 1-12 | 1-12 | 1-12 | 1-12 | 1-12 | 1-12 | 1-12 | 1-12 | 1-12 | 1-12 | 1-12 | 1-12 | 1-12 | 1-12 | 1-12 | 1-12 | 1-12 | 1-12 | 1-12 | 1-12 | 1-12 | 1-12 | 1-12 | 1-12 | 1-12 | 1-12 | 1-12 | 1-12 | 1-12 | 1-12 | 1-12 | 1-12 | 1-12 | 1-12 | 1-12 | 1-12 | 1-12 | 1-12 | 1-12 | 1-12 | 1-12 | 1-12 | 1-12 | 1-12 | 1-12 | 1-12 | 1-12 | 1-12 | 1-12 | 1-12 | 1-12 | 1-12 | 1-12 | 1-12 | 1-12 | 1-12 | 1-12 | 1-12 | 1-12 | 1-12 | 1-12 | 1-12 | 1-12 | 1-12 | 1-12 | 1-12 | 1-12 | 1-12 | 1-12 | 1-12 | 1-12 | 1-12 | 1-12 | 1-12 | 1-12 | 1-12 | 1-12 | 1-12 | 1-12 | 1-12 | 1-12 | 1-12 | 1-12 | 1-12 | 1-12 | 1-12 | 1-12 | 1-12 | 1-12 | 1-12 | 1-12 | 1-12 | 1-12 | 1-12 | 1-12 | 1-12 | 1-12 | 1-12 | 1-12 | 1-12 | 1-12 | 1-12 | 1-12 | 1-12 | 1-12 | 1-12 | 1-12 | 1-12 | 1-12 | 1-12 | 1-12 | 1-12 | 1-12 | 1-12 | 1-12 | 1-12 | 1-12 | 1-12 | 1-12 | 1-12 | 1-12 | 1-12 | 1-12 | 1-12 | 1-12 | 1-12 | 1-12 | 1-12 | 1-12 | 1-12 | 1-12 | 1-12 | 1-12 | 1-12 | 1-12 | 1-12 | 1-12 | 1-12 | 1-12 | 1-12 | 1-12 | 1-12 | 1-12 | 1-12 | 1-12 | 1-12 | 1-12 | 1-12 | 1-12 | 1-12 | 1-12 | 1-12 | 1-12 | 1-12 | 1-12 | 1-12 | 1-12 | 1-12 | 1-12 | 1-12 | 1-12 | 1-12 | 1-12 | 1-12 53.89 41.79 0.09 09 29.49 0.09 909

	MSU	UVA									
			Points from	MSU	UVA	Perio	nd h	v Pe	rind	Sco	ring
Biggest lead	23 (3 rd 2:35)	3 (1 st 9:15)	Turnovers	11	9						TOT
Best Scoring Run	11(1st 2:46)	7(2 nd 8:32)	Paint	30	26	-	-	_	_	Ė	
Lead Changes	3		Second Chance	10	9	MSU	20	20	19	13	72
Times Tied	3		Fast Breaks	6	14	UVA	40	18	10	40	59
Time with Lead	35:17	02:14	Bench	19	10	UVA	12	18	-0	5	59

GAME 14

LITTLE ROCK 15/14 MISSISSIPPI ST.

DECEMBER 29, 2019 • STARKVILLE, MISS.

NC44

Official Basketball Box Score - Final

Little Rock at Mississippi St.

12/29/19 Humphrey Colseum, Starkville
2019-20 Mississippi State Women's Basketbal

50

89

	Rock - 50			ord: 2-	3P	FT	D	hou	nds	Ea	uls					DIA	cks		Chooti	ng By Pe	oriod
										-	-	TP	AS	то	ST	-		+/-			
NO.	Name		Min	M-A	M-A	M-A	OR	DR	TOT	_	FD					BS	BA		1st FG%	5-14	35.7%
4	Kiana Anderson	F	22:03	0-3	0-0	2-4	1	6	7	2	3	2	0	2	0	1	1	-19	3PT%	0-0	0.0%
35	Teal Battle	F	35:45	6-9	0-0	4-8	1	2	3	4	5	16	0	1	2	0	0	-41	FT%	2-2	100%
5	Tori Lasker	G	01:36	0-2	0-0	0-0	0	0	0	0	0	0	0	1	0	0	1	-7	2 nd FG%	5-12	41.7%
12	Sydney Chastain	G	32:30	0-2	0-0	0-0	0	3	3	4	1	0	6	6	0	0	0	-29	3PT%	0-0	0.0%
23	Kyra Collier	G	39:52	4-11	0-1	8-10	1	5	6	2	5	16	3	2	1	0	0	-38	FT%	1-2	50%
25	Alayzha Knapp		27:33	5-13	0-1	0-0	0	0	0	2	1	10	0	2	0	0	1	-34	3rd FG%	6-14	42.9%
34	Angelique Francis		25:25	3-5	0-0	0-0	3	1	4	5	0	6	0	5	0	0	1	-8	3PT%	0-0	0.0%
1	Skyla Knight		80:80	0-4	0-2	0-0	1	0	1	2	1	0	1	2	0	0	0	-13	FT%	6-10	60%
2	Ky'lie Scott		07:08	0-1	0-0	0-0	1	0	1	2	0	0	0	1	1	0	0	-6	4th FG%	2-10	20.0%
Tear	n						3	1	4			0		1					3PT%	0-4	0.0%
Tota	ils			18-50	0-4	14-22	11	18	29	23	16	50	10	23	4	1	4	-39	FT%	5-8	62.5%
					•								Т	echn	ical	Fou	ls::N	ONE	GM FG%	18-50	36.0%
																			3PT%	0-4	0.0%

MISSI	SSIPPI St 89		nei	cora: 12																		
				FG	3P	FT	Re	bou	nds	Fo	uls	τ.	AS	τ0	СТ	Blo	cks	+/-	Sho	oting	By Pe	riod
NO.	Name		Min	M-A	M-A	M-A	OR	DR	TOT	PF	FD	IP	AS	10	31	BS	BA	+/-	1 st FG	6 6	-14	42.9%
4	Jessika Carter	F	19:43	4-6	0-0	3-4	7	7	14	1	2	11	0	3	0	0	0	20	3P1	% (0-1	0.0%
5	Rickea Jackson	F	22:26	7-11	0-0	0-0	3	2	5	3	0	14	2	1	1	0	0	15	FT9		6-8	75%
1	Myah Taylor	G	22:50	2-3	0-0	2-5	0	0	0	0	5	6	1	1	1	0	0	17	2 nd FG	6 8	-14	57.1%
11	Xaria Wiggins	G	15:43	1-6	0-1	1-2	0	0	0	1	2	3	0	5	0	2	1	15	3P1	%	1-3	33.3%
24	Jordan Danberry	G	26:57	5-7	0-0	5-6	0	2	2	2	3	15	3	0	4	0	0	23	FT9	6	2-4	50%
00	Jayla Hemingway		15:15	2-3	0-0	2-2	0	3	3	1	2	6	0	0	0	0	0	12	3rd FG	6 1	0-14	71.4%
20	Yemiyah Morris		14:00	2-2	0-0	0-0	0	3	3	3	0	4	0	1	0	1	0	13	3P1	%	1-2	50.0%
3	Aliyah Matharu		13:22	7-13	1-5	3-7	1	4	5	2	8	18	1	0	2	0	0	14	FT9	6	4-6	66.7%
2	Andra Espinoza-Hunter		14:04	1-3	1-2	0-0	0	0	0	2	0	3	1	0	1	0	0	17	4th FG	6 1	1-21	52.4%
	JaMya Mingo-Young		17:10	1-3	0-2	0-1	1	0	1	1	1	2	1	4	0	0	0	22	3P1	%	1-8	12.5%
13	Promise Taylor		07:46	1-1	0-0	0-0	1	1	2	0	0	2	1	0	0	1	0	11	FT9		4-9	44.4%
55	Chloe Bibby		10:44	2-5	1-4	0-0	1	2	3	0	0	5	0	0	0	0	0	16	GM FG	6 3	5-63	55.6%
Tean	n						1	1	2			0		0					3P1		-14	21.4%
Tota	ls			35-63	3-14	16-27	15	25	40	16	23	89	10	15	9	4	1	39	FT9	6 1	6-27	59.3%
													Τe	chn	ical	Foul	s::N	ONE	Di	ad Bal	l Rebo	unds: 5, 0

	LR	MSU									
			Points from	LR	MSU	Perio	nd h	v Do	riod	Sec	rina
Biggest lead	0 (1 st 10:00)	41 (4 th 1:43)	Turnovers	6	27						TOT
Best Scoring Run	4(3 rd 8:37)	13(4 th 5:35)	Paint	28	60		-	_		Ė	
Lead Changes)	Second Chance	2	17	LR	12	11	18	9	50
Times Tied)	Fast Breaks	11	21	MSU	40	19	25	07	89
Time with Lead	00:00	39:26	Bench	16	40	MSU	10	19	25	21	89

GAME 15

FLORIDA 47 15/14 MISSISSIPPI ST. 93

JANUARY 2, 2020 • STARKVILLE, MISS.



Official Basketball Box Score - Final Florida at Mississippi St.

FIOII	Ja - 47		ne	coru: 9-	5 (U-1)																
				FG	3P	FT	Re	bou	nds	Fo	uls	ΤP	40	то	ст	Blo	cks	+/-	Shooti	ng By Pe	eriod
NO.	Name		Min	M-A	M-A	M-A	OR	DR	TOT	PF	FD	11-	AS	10	31	BS	BA	+/-	1st FG%	5-14	35.7%
12	Zada Williams	F	17:34	1-6	0-0	2-4	4	2	6	3	2	4	0	1	1	0	1	-33	3PT%	0-1	0.0%
1	Kiara Smith	G	28:11	5-10	0-0	5-6	1	2	3	1	6	15	1	3	0	0	1	-37	FT%	2-3	66.7%
3	Lavender Briggs	G	35:11	6-16	1-2	2-4	1	2	3	1	2	15	2	1	0	0	1	-37	2 nd FG%	4-16	25.0%
14	Kristina Moore	G	24:28	2-10	2-7	1-2	2	2	4	2	3	7	0	8	1	1	- 1	-29	3PT%	2-5	40.0%
15	Nina Rickards	G	21:32	1-5	0-0	0-0	2	2	4	2	1	2	0	3	0	0	1	-40	FT%	2-5	40%
32	Ariel Johnson		17:37	0-4	0-1	0-2	0	0	0	2	2	0	2	3	1	0	1	-11	3rd FG%	4-12	33.3%
11	Emanuely de Oliveira		19:01	2-4	0-2	0-0	0	2	2	1	0	4	0	0	0	0	0	-3	3PT%	1-4	25.0%
44	Paige Robinson		14:46	0-0	0-0	0-0	1	2	3	1	2	0	0	1	2	1	0	-5	FT%	5-8	62.5%
22	Brylee Bartram		14:00	0-4	0-4	0-0	0	0	0	0	0	0	0	0	0	0	0	-27	4th FG%	4-17	23.5%
25	Faith Dut		07:40	0-0	0-0	0-2	1	2	3	2	1	0	0	1	0	1	0	-8	3PT%	0-6	0.0%
Tea	m						3	4	7			0		0					FT%	1-4	25%
Tota	nis			17-59	3-16	10-20	15	20	35	15	19	47	5	21	5	3	6	-46	GM FG%	17-59	28.8%
													Te	echn	ical	Fou	ls::N	ONE	3PT%	3-16	18.8%

FT% 10-20 50.0%

			\Box	FG	3P	FT	Re	bou	ınds	Fo	uls	ΤP	AS	τ0	ОТ.	Blo	cks		Shootin	ng By Pe	eriod
NO.	Name		Min	M-A	M-A	M-A	OR	DR	TOT	PF	FD	I۲	AS	10	51	BS	BA	+/-	1st FG%	13-18	72.2%
4	Jessika Carter	F	23:46	3-3	0-0	1-1	1	5	6	1	3	7	0	0	0	1	0	21	3PT%	0-2	0.0%
5	Rickea Jackson	F	22:28	9-11	2-2	0-0	2	5	7	2	0	20	3	4	0	0	0	32	FT%	1-1	100%
55	Chloe Bibby	F	26:39	5-10	3-7	0-0	3	7	10	1	0	13	2	0	2	0	0	20	2 nd FG%	10-18	55.6%
1	Myah Taylor	G	25:56	1-4	0-0	0-0	0	2	2	3	2	2	6	1	0	0	0	41	3PT%	3-3	100.0%
24	Jordan Danberry	G	25:22	10-11	0-0	1-2	1	0	1	2	2	21	8	3	4	0	1	41	FT%	5-6	83.3%
10	JaMya Mingo-Young		15:32	1-3	0-0	3-4	0	4	4	4	2	5	1	3	1	0	1	6	3rd FG%	9-13	69.29
11	Xaria Wiggins		11:13	1-3	0-0	2-2	0	1	1	1	1	4	1	0	0	1	0	30	3PT%	2-4	50.09
20	Yemiyah Morris		08:41	3-4	0-0	2-2	1	2	3	1	2	8	0	0	0	2	0	20	FT%	2-2	1009
00	Jayla Hemingway		09:30	0-2	0-0	0-0	0	2	2	2	0	0	2	0	0	0	0	4	4th FG%	5-15	33.39
2	Andra Espinoza-Hunter		10:39	1-2	1-2	0-0	0	1	1	0	0	3	0	0	1	0	0	2	3PT%	1-6	16.79
3	Aliyah Matharu		12:41	2-9	0-4	4-5	0	1	1	0	3	8	1	0	1	0	1	8	FT%	5-7	71.49
13	Promise Taylor		07:33	1-2	0-0	0-0	0	2	2	2	0	2	0	0	0	2	0	5	GM FG%	37-64	57.89
Tean	n	_					0	1	1			0		1					3PT%	6-15	40.0
Tota	de	-	$\overline{}$	37-64	6-15	13-16	8	33	41	19	15	93	24	12	q	6	3	46	ET%	12.16	91.0

•	UF	MSU	
Biggest lead	0 (1 st 10:00)	46 (4 th 1:57)	
Best Scoring Run	6(2 nd 1:57)	23(2 nd 5:36)	
Lead Changes)	
Times Tied)	
Time with Lead	00:00	39:44	

Points from	UF	MSU	Perio	d b	y Pei	riod	Sco	ring
Turnovers	7	26		1st	2nd	3rd	4th	TOT
Paint	24	50	UF				9	47
Second Chance	10	6	UF	12	12	14	9	4/
Fast Breaks	3	26	MSU	07	00	00	40	00
Bench	4	30	MSU	21	28	22	16	93

GAME 16

15/14 MISSISSIPPI ST. 73 **GEORGIA** 66

JANUARY 5, 2020 • ATHENS, GA.

NC44

Omcial Basketball Box Score - Final Mississippi St. at Georgia 01/05/20 Stegeman Coliseum, Athens 2019-20 Women's Basketball

sissippi St. Min FG 3P MA MA MA MA FG 32:02 6-13 0-0 FG 34:43 6-19 0-1 GG 35:26 6-14 0-0 GG 35:26 6-14 0-0 GG 35:26 0-2 GG 22:2 1-1 0-0 01:32 1-1 0-0 0 NO. Name

4 Jessika Carter
5 Rickea Jackson
55 Chloe Bibby
1 Myah Taylor
24 Jordan Damberry
11 Xaria Wiggins
2 Andra Espinoza-Hunter
20 Yemiyah Morris
10 JaMya Mingo-Young
3 Aliyah Matharu
Team 1-2 0-1 5-7 0-1 1-2 0-0 2-2 0-0 5-8 2-2 3-4 0-2 0-0 0-0 0-1 0-0 0-0

3PT% FT% 0.0% FT% FT% FG% 3PT% FG% 3PT% FT% 6-17 35.3% 0.0% 71.4% 28.6% 100.0% 50% 61.5% 100.0% 72.7% 40.3% 33.3% 65.4% FT% 3PT% FT% M FG% 3PT% FT% 8-13 1-1 8-11 27-67 2-6 17-26

Georg	jia - 66	Re	ord: 10	-5 (1-	1)														ao ban rice	. 4,
			FG	3P	FT	Re	bou	nds	Fo	uls	тп	40	то	ет	Blo	cks	+/-	Sho	oting By F	eriod
NO.	Name	Min	M-A	M-A	M-A	OR	DR	TOT	PF	FD	11-	AS	10	31	BS	BA	+/-	1st FG%	5-12	41.7%
3	Stephanie Paul F	32:56	5-9	0-0	5-6	0	9	9	2	6	15	2	1	1	2	0	3	3PT	6 2-2	100.0%
14	Jenna Staiti C	24:43	4-8	1-1	0-0	0	5	5	3	1	9	0	2	0	3	3	-5	FT%	1-2	50%
2	Gabby Connally G	31:22	4-12	0-0	3-3	0	1	1	4	3	11	4	5	1	0	0	-2	2 nd FG%	7-14	50.0%
11	Maya Caldwell G	20:40	2-2	0-0	0-0	1	1	2	5	1	4	1	1	1	1	0	-5	3PT	% 0-0	0.0%
23	Que Morrison G	32:38	4-5	2-2	4-7	0	4	4	4	6	14	3	5	1	0	0	-7	FT%	3-6	50%
20	Jordan Isaacs	04:34	0-1	0-0	0-0	0	1	1	1	1	0	0	0	0	0	0	-6	3rd FG%	6-11	54.5%
35	Javyn Nicholson	11:13	1-1	0-0	0-0	0	3	3	0	0	2	1	2	0	0	0	-4	3PT	% 0-0	0.0%
10	Caitlin Hose	17:32	1-2	0-0	0-0	0	1	1	3	1	2	2	0	0	0	0	2	FT%	5-5	100%
1	Chloe Chapman	16:33	1-5	0-0	1-2	0	3	3	2	1	3	2	3	1	0	1	-8	4th FG%	6-10	60.0%
22	Malury Bates	04:04	2-2	0-0	0-0	0	1	1	2	0	4	0	1	0	0	0	2	3PT	% 1-1	100.0%
21	Shaniya Jones	01:15	0-0	0-0	0-0	0	0	0	1	0	0	0	0	0	0	0	-1	FT%	6-7	85.7%
12	Kaila Hubbard	02:30	0-0	0-0	2-2	0	0	0	1	1	2	0	0	0	0	0	-4	GM FG%		51.1%
Tear	n					2	2	4			0		3					3PT		100.0%
Tota	ls		24-47	3-3	15-20	3	31	34	28	21	66	15	23	5	6	4	-7	FT%	15-20	75.0%
												T	echn	ical	Foul	s::N	ONE	De	ad Ball Reb	ounds: 4,

	MSU	UGA	Points from		UGA					_	
Biggest lead	10 (4 th 3:10)	o cond out o				Perio	od b	y Pe	riod	Scc	oring
	,	3 (2 2:16)	Turnovers	19	16		1st	2nd	3rd	4th	TOT
Best Scoring Run	8(4 th 7:57)	9(2 nd 2:16)	Paint	40	32						
Lead Changes	7	7	Second Chance	11	0	MSU	17	17	14	25	73
Times Tied	1		Fast Breaks	14	12	UGA	40	47	47	40	66
Time with Lead	34:47	03:36	Bench	19	13	UGA	13	17	17	19	99









13/12 MISSISSIPPI ST. 79 MISSOURI 64

JANUARY 9, 2020 • COLUMBIA, MO.

Official Basketball Box Score -- Game Totals -- Final Statistics Mississippi State vs Mizzou 1/9/20 6 PM CT at Columbia, Mo. (Mizzou Arena)

Mississippi State 79 • 15-2, 3-0 SEC

			Total	3-Ptr		Reb	oun	ds .							
##	Player		FG-FGA	FG-FGA	FT-FTA	Off	Def	Tot	PF	TP	Α	TO	Blk	Stl	Min
01	Taylor,Myah	*	2-3	0-0	0-0	0	3	3	2	4	2	2	0	3	22
04	Carter, Jessika	*	4-7	0-0	0-2	1	3	4	4	8	0	1	0	0	21
05	Jackson,Rickea	*	9-15	0-0	3-3	5	4	9	4	21	2	5	0	0	31
24	Danberry, Jordan	*	8-15	0-0	2-6	0	4	4	1	18	3	2	0	4	32
55	Bibby,Chloe	*	4-11	3-8	2-2	1	7	8	3	13	1	1	0	1	28
00	Hemingway,Jayla		0-1	0-0	0-0	0	0	0	0	0	0	0	0	0	5
02	Espinoza-Hunter,Andr		0-1	0-1	0-0	0	1	1	0	0	0	0	0	0	5
03	Matharu, Aliyah		0-1	0-1	1-2	0	0	0	0	1	0	0	0	1	3
10	Mingo-Young,JaMya		4-6	0-0	0-0	2	0	2	2	8	0	0	0	0	17
11	Wiggins,Xaria		0-3	0-1	0-0	0	0	0	2	0	1	0	0	1	17
13	Taylor,Promise		2-2	0-0	0-0	0	2	2	2	4	0	0	0	0	10
20	Morris,Yemiyah		1-5	0-0	0-0	1	0	1	1	2	0	1	0	0	9
	Team					3	1	4							
	Totals		34-70	3-11	8-15	13	25	38	21	79	9	12	0	10	200
1st	3FG %: 1-2 50.0%	1-15 2-5 1-5	60.0% 40.0% 20.0%	3rd: 7-20 0-3 4-6	35.0% 0.0% 66.7%	4th:	8-15 0-1 1-2		3.3% 0.0% 0.0%	Game:	34- 3-1 8-1	11 :	48.6% 27.3% 53.3%		Deadball ebounds 3

Mizzou 64 • 4-12, 1-2 SEC

			Total	3-Ptr		Reb	oun	ds							
##	Player		FG-FGA	FG-FGA	FT-FTA	Off	Def	Tot	PF	TP	Α	TO	Blk	Stl	Min
13	Schuchts, Hannah	*	2-4	1-2	0-0	0	6	6	3	5	0	2	2	0	28
22	Roundtree, Jordan	*	3-8	0-2	4-6	0	2	2	2	10	3	3	0	1	27
23	Smith, Amber	*	1-2	0-0	0-0	1	1	2	2	2	2	3	1	2	19
24	Chavis, Jordan	*	1-1	0-0	0-0	0	1	1	1	2	0	2	0	0	9
33	Blackwell, Aijha	*	4-12	0-3	1-4	2	4	6	4	9	5	7	1	0	28
10	Green, Nadia		2-4	0-0	5-8	2	1	3	3	9	1	2	0	3	23
11	Troup, Haley		5-7	4-5	0-0	0	2	2	1	14	0	2	0	0	29
12	Brown, Elle		0-0	0-0	0-0	0	1	1	0	0	0	0	0	0	9
43	Frank, Hayley		5-12	2-7	1-2	0	3	3	0	13	1	1	1	0	28
	Team					0	6	6				1			
	Totals		23-50	7-19	11-20	5	27	32	16	64	12	23	5	6	200
1st	- FG %: 3-9 33.3% 3FG %: 1-3 33.3% FT %: 4-8 50.0%	2nd: 5-11 0-2 1-2	45.5% 0.0% 50.0%	3rd: 8-18 3-9 1-2	44.4% 33.3% 50.0%	4th:	7-12 3-5 5-8	61	3.3% 0.0% 2.5%	Game	23- 7-1 11-	19	46.0% 36.8% 55.0%		Deadball ebounds 6

Officials: Karen Preato, Kevin Pethel, Bill Larance Technical fouls: Mississippi State-None. Mizzou-None. Attendance: 3920

Score by periods	1st	2nd	3rd	4th	Total		In	Off	2nd	Fast	
Mississippi State	23	21	18	17	79	Points	Paint	T/O	Chance		Bench
Mizzou	11	11	20	22	64	MS MU-W	46 26	26 18	14 6	12 4	15 36

GAME 18

LSU 10/9 MISSISSIPPI ST.

JANUARY 16, 2020 • STARKVILLE, MISS.

NC44

Official Basketball Box Score - Fina LSU at Mississippi St.

60

64

LSU -	60		Red	ord: 13	4 (3-	2)															
				FG	3P	FT	Re	bou	nds	Fo	uls	ΤP	40	то	СТ	Blo	cks	+/-	Shooti	ng By P	eriod
NO.	Name		Min	M-A	M-A	M-A	OR	DR	TOT	PF	FD	IP	AS	10	31	BS	BA	+/-	1st FG%	8-15	53.3%
5	Ayana Mitchell	F	36:42	10-12	0-0	2-7	7	5	12	3	8	22	2	2	3	0	0	-5	3PT%	0-1	0.0%
24	Faustine Aifuwa	С	35:18	5-9	0-0	0-1	3	9	12	2	2	10	2	1	0	3	2	-7	FT%	0-4	0%
2	Tiara Young	G	23:06	2-6	0-0	0-4	1	1	2	5	2	4	1	4	2	0	0	-11	2 nd FG%	3-11	27.3%
3	Khayla Pointer	G	27:03	5-12	1-2	3-4	0	0	0	2	3	14	1	3	0	0	1	4	3PT%	0-2	0.0%
13	Jaelyn Richard-Harris	G	24:10	0-3	0-0	0-0	0	0	0	5	0	0	5	0	0	0	0	-13	FT%	0-2	0%
1	Jailin Cherry		20:01	3-6	0-1	0-0	1	2	3	0	1	6	0	1	1	2	0	-2	3rd FG%	10-15	66.7%
00	Awa Trasi		13:03	1-4	0-0	0-0	0	3	3	5	0	2	0	1	0	0	0	5	3PT%	0-0	0.0%
23	Karli Seay		15:27	1-2	0-0	0-0	0	1	1	1	2	2	1	3	0	0	0	14	FT%	0-2	0%
21	Domonique Davis		01:46	0-0	0-0	0-0	0	0	0	1	0	0	0	2	0	0	0	-2	₄th FG%	6-15	40.0%
12	Mercedes Brooks		03:24	0-2	0-1	0-0	0	1	1	0	0	0	0	0	0	0	0	-3	3PT%	1-1	100.0%
Tear	n						1	1	2			0		0					FT%	5-8	62.5%
Tota	ls			27-56	1-4	5-16	13	23	36	24	18	60	12	17	6	5	3	-4	GM FG%	27-56	48.2%
					•	•							1	echi	nical	Fou	ıls::N	IONE	3PT%	1-4	25.0%
																			FT%	5-16	31.3%

Dead Ball Rebou

Missi	ssippi St 64		Red	ord: 16-	2 (4-0	0)															
				FG	3P	FT	Re	ebou	ınds	Fo	uls	TP	A.C.	то	ст	Blo	cks	+/-	Shoot	ing By Pe	riod
NO.	Name		Min	M-A	M-A	M-A	OR	DR	TOT	PF	FD	11-	AS	10	31	BS	BA	+/-	1st FG%	10-16	62.5%
4	Jessika Carter	F	40:00	6-9	0-0	1-1	2	9	11	3	4	13	1	0	3	3	1	4	3PT%	0-1	0.0%
55	Chloe Bibby	F	11:31	1-3	0-1	0-0	0	1	1	2	0	2	0	1	0	0	0	2	FT%	0-0	0%
1	Myah Taylor	G	35:59	2-9	0-1	3-4	0	3	3	4	9	7	4	1	1	0	2	0	2 nd FG%	6-13	46.2%
2	Andra Espinoza-Hunter	G	37:17	5-9	0-2	0-3	0	0	0	0	3	10	1	2	0	0	1	2	3PT%	0-1	0.0%
24	Jordan Danberry	G	32:04	7-11	0-0	2-5	3	2	5	2	3	16	1	4	0	0	1	-3	FT%	2-6	33.3%
5	Rickea Jackson		28:32	3-9	0-0	2-4	3	0	3	3	4	8	1	4	2	0	0	3	3rd FG%	10-16	62.5%
10	JaMya Mingo-Young		04:01	1-2	0-0	0-0	0	1	1	1	0	2	2	0	0	0	0	4	3PT%	0-1	0.0%
11	Xaria Wiggins		02:40	0-0	0-0	0-0	0	0	0	1	0	0	0	1	0	0	0	1	FT%	1-4	25%
3	Aliyah Matharu		07:56	3-4	0-0	0-2	1	2	3	2	1	6	0	1	0	0	0	7	₄th FG%	2-11	18.2%
Tear	n						2	4	6			0		1					3PT%	0-1	0.0%
Tota	ls			28-56	0-4	8-19	11	22	33	18	24	64	10	15	6	3	5	4	FT%	5-9	55.6%
													Т	echr	nical	Fou	ls::N	ONE	GM FG%	28-56	50.0%
																			3PT%	0-4	0.0%
																				0.40	40.40

	LSU	MSU	Points from	1 011	MSU						
Biggest lead	0.4810.00	20 (3 rd 7:53)				Perio	od b	y Pe	riod	Sco	ring
			Turnovers	10	21		1st	2nd	3rd	4th	TOT
Best Scoring Run	9(4 th 7:57)	8(3 rd 7:53)	Paint	48	52		40				
ead Changes		3	Second Chance	14	6	LSU	16	6	20	18	60
Times Tied		6	Fast Breaks	6	13	MSU	00	14	21	^	64
ime with Lead	01:14	34:32	Bench	10	16	WISU	20	14	21	9	64
							_			_	

GAME 19

9/9 MISSISSIPPI ST. 79 1/2 SOUTH CAROLINA 81

JANUARY 20. 2020 • COLUMBIA. S.C.

Official Basketball Box Score -- Game Totals -- Final Statistics #9/9 Mississippi St vs #1/2 South Carolina 01/20/20 7 p.m. at Columbia, S.C./Colonial Life Arena

#9/9 Mississippi St 79 • 16-3 (4-1 SEC)

							,,,,,,,,,,,,,,,,,,,,,,,,,,,,,,,,,,,,,,,								
##	Player		FG-FGA	FG-FGA	FT-FTA	Off	Def	Tot	PF	TP	Α	TO	Blk	Stl	Min
05	Jackson,Rickea	f	6-14	0-1	4-6	0	5	5	0	16	0	4	0	1	39
55	Bibby,Chloe	f	3-8	1-2	0-0	1	8	9	1	7	0	1	0	1	33
04	Carter, Jessika	С	0-1	0-0	2-2	1	0	1	4	2	0	2	5	0	24
01	Taylor, Myah	g	1-3	0-0	0-0	0	1	1	2	2	4	0	0	1	21
24	Danberry, Jordan	g	8-17	0-0	0-0	1	3	4	5	16	1	2	0	2	31
02	Espinoza-Hunter, Andr		0-0	0-0	0-0	0	0	0	0	0	0	0	0	0	1
03	Matharu,Aliyah		4-8	2-2	0-0	0	0	0	1	10	0	1	0	2	8
10	Mingo-Young,JaMya		6-10	0-1	2-2	2	1	3	3	14	0	0	0	2	19
11	Wiggins,Xaria		3-4	0-0	2-2	2	1	3	0	8	0	0	0	0	8
13	Taylor,Promise		1-1	0-0	0-0	2	0	2	2	2	0	0	1	0	8
20	Morris,Yemiyah		1-1	0-0	0-0	2	1	3	3	2	0	0	0	0	8
	Team					1	3	4							
	Totals		33-67	3-6	10-12	12	23	35	21	79	5	10	6	9	200
1st		-20 -0 -6	60.0% 0.0% 83.3%	3rd: 10-18 2-3 1-2	55.6% 66.7% 50.0%	4th:	6-16 0-1 2-2		7.5% 0.0% 0.0%	Game	33- 3- 10-	6	49.3% 50.0% 83.3%		Deadball ebounds 0

#1/2 South Carolina 81 • 18-1 (6-0 SEC)

			Total	3-Ptr		Reb	ooun	ds							
##	Player		FG-FGA	FG-FGA	FT-FTA	Off	Def	Tot	PF	TP	Α	TO	Blk	Stl	Min
04	BOSTON, Aliyah	f	10-14	0-0	1-1	4	8	12	3	21	3	1	1	0	31
21	HERBERT HARRIGAN,	f	4-11	1-1	5-5	0	6	6	3	14	3	1	2	0	33
01	COOKE, Zia	g	5-14	2-6	1-1	2	4	6	3	13	2	1	1	1	32
12	BEAL, Brea	g	2-5	0-0	0-0	2	2	4	2	4	0	1	1	3	25
52	HARRIS, Tyasha	g	8-15	1-2	6-7	0	1	1	0	23	7	2	0	1	36
03	HENDERSON, Destanni		1-3	0-2	0-1	0	1	1	0	2	2	2	0	0	16
05	SAXTON, Victaria		0-1	0-0	0-0	0	0	0	0	0	0	1	2	0	12
15	AMIHERE, Laeticia		0-1	0-0	0-2	2	0	2	1	0	0	2	0	0	4
24	GRISSETT, LeLe		2-4	0-0	0-2	2	0	2	1	4	0	0	1	0	11
	Team					3	1	4							
	Totals		32-68	4-11	13-19	15	23	38	13	81	17	11	8	5	200
15		-15 -2 -9	46.7% 0.0% 77.8%	3rd: 8-18 1-4 2-3	44.4% 25.0% 66.7%	4th:	8-18 0-1 3-4		1.4% 0.0% 5.0%	Game	e: 32- 4-1 13-	11 3	17.1% 36.4% 58.4%		Deadball ebounds 4,1

Officials: Tina Napier, Cameron Inouye, Billy Smith Technical fouls: #9/9 Mississippi St-None. #1/2 South Carolina-None. Attendance: 13163

Score by periods	1st	2nd	3rd	4th	Total
#9/9 Mississippi St	13	29	23	14	79
#1/2 South Carolina	22	21	19	19	81

Last FG - MSU 4th-03:26, SC 4th-02:01. Largest lead - MSU by 9 4th-07:59, SC by 12 2nd-06:31. MSU led for 11:00. SC led for 26:28. Game was tied for 02:32

NO. Name
23 Koi Love
34 Mariella Fasoula
2 Chelsie Hall
3 Jordyn Cambridge
12 Demi Washington
30 LeaLea Carter
50 Kaylon Smith
33 Kirar Pearl

33 Kiara Pearl

Lead Changes Times Tied

Time with Lead

NCAL

MSU VANDY 16 (4th 0:43) 4 (3rd 1:02) Best Scoring Run 16(4th 0:43) 10(2nd 2:31)

05:35 32:37

FG 3P M-A M-A 7-14 2-2

2-6 1-8 1-5 0-0 1-7 1-2

2-4 4-4 4-4 0-0 3-4 0-0

Min F 34:24 F 33:19 G 31:05 G 29:42 G 09:58 29:42

Points from Turnovers Paint
Second Chance 7
Foot Breaks 9

GAME 20

9/9 MISSISSIPPI ST. 68 **VANDERBILT** 52

JANUARY 23. 2020 • NASHVILLE, TENN.

Official Basketball Box Score - Final Mississippi St. at Vanderbilt

si	ssippi St 68		Re	cord: 17	-3 (5-	1)																
				FG	3P	FT	Re	bou	nds	Fo	uls	TP	AS	τ0	СТ	Blo	cks	+/-		Shooti	ng By Pe	riod
).	Name		Min	M-A	M-A	M-A	OR	DR	TOT	PF	FD	IP	AS	10	51	BS	BA	+/-	1 st	FG%	11-15	73.3%
	Jessika Carter	F	32:19	8-9	0-0	6-7	4	3	7	3	6	22	0	2	2	3	0	23		3PT%	0-1	0.0%
	Rickea Jackson	F	27:58	4-10	0-0	0-0	0	3	3	3	2	8	1	1	1	1	0	-1		FT%	2-2	100%
5	Chloe Bibby	F	18:00	0-0	0-0	0-0	0	0	0	4	0	0	1	0	1	0	0	20	2 ^{no}	FG%	3-16	18.8%
	Myah Taylor	G	30:03	1-4	0-0	4-4	0	1	1	3	3	6	4	2	3	0	0	25		3PT%	1-4	25.0%
1	Jordan Danberry	G	25:36	5-12	0-0	0-0	0	1	1	1	1	10	1	2	2	0	3	-2		FT%	0-2	0%
	Xaria Wiggins		28:50	3-8	0-2	2-2	2	4	6	3	4	8	1	2	0	1	0	22	3rd	FG%	5-17	29.4%
)	JaMya Mingo-Young		09:57	0-3	0-0	0-0	1	1	2	1	0	0	1	2	0	0	1	-9	ľ	3PT%	0-2	0.0%
	Andra Espinoza-Hunter		04:18	0-2	0-2	0-0	0	0	0	0	0	0	0	0	0	0	0	-7		FT%	5-6	83.3%
)	Yemiyah Morris		07:15	0-0	0-0	0-2	3	1	4	0	2	0	0	0	1	1	0	-7	4th	FG%	6-11	54.5%
	Aliyah Matharu		14:22	4-9	1-3	5-6	1	3	4	1	4	14	0	1	4	0	2	18	-	3PT%	0-1	0.0%
)	Jayla Hemingway		00:56	0-1	0-1	0-0	0	0	0	1	0	0	0	0	0	0	0	-2		FT%	10-11	90.9%
3	Promise Taylor		00:26	0-1	0-0	0-0	0	0	0	0	0	0	0	0	0	0	0	0	GN	IFG%	25-59	42.4%
aı	n						2	2	4			0		2		•			Ŭ.,		1-8	12.5%
ta	ls			25-59	1-8	17-21	13	19	32	20	22	68	9	14	14	6	6	16		FT%	17-21	81.0%
•				25-59	1-8	17-21	_		_	20	22			14		6	-	16	L			

Ш	Shooti	ng By P	eriod
1	st FG%	4-10	40.0%
Ш	3PT%	1-1	100.0%
Ш	FT%	5-6	83.3%
2	nd FG%	4-15	26.7%
Ш	3PT%	0-2	0.0%
Ш	FT%	8-11	72.7%
3	rd FG%	7-14	50.0%
Ш	3PT%	3-3	100.0%
Ш	FT%	3-4	75%
	h FG%	1-11	9.1%
	3PT%	0-2	0.0%
	FT%	0-0	0%
G	M FG%	16-50	32.0%
	3PT%	4-8	50.0%

NDY	Period					
14		1st	2nd	3rd	4th	TOT
18	MSU	24	7	15	22	68
6 15	VANDY	14	16	20	2	52









Score tied - 5 times. Lead changed - 10 times.

NC44

OLE MISS 9/9 MISSISSIPPI ST.

JANUARY 26, 2020 • STARKVILLE, MISS.

39

80

Official Basketball Box Score - Final
Ole Miss at Mississippi St.
01/26/20 Humphrey Colseum, Starkville
2019-20 Mississippi State Women's Basketb

50.09 36.49

55.69

50.09 20.09

41.7% 60.0% 66.7% 47.7% 41.2% 61.1%

				FG	3P	FT	Re	bou	ınds	Fo	uls	ΤP		то	~=	Blo	cks	,	Г
NO.	Name		Min	M-A	M-A	M-A	OR	DR	TOT	PF	FD	IP	AS	10	SI	BS	ВА	+/-	15
13	Dominique Banks	F	24:09	2-2	0-0	1-2	1	6	7	4	4	5	0	2	0	1	0	-22	
2	Mimi Reid	G	38:04	2-8	0-1	2-2	0	5	5	3	4	6	2	7	1	0	2	-37	
20	Jayla Alexander	G	36:59	4-8	0-3	2-5	2	3	5	1	8	10	5	5	2	0	0	-33	2 ^r
21	Taylor Smith	G	24:55	1-7	0-1	1-2	1	3	4	2	3	3	0	2	1	0	1	-19	
31	Deja Cage	G	33:45	4-16	1-8	2-2	0	2	2	3	1	11	2	3	1	1	0	-38	
25	Bryn Parker		12:17	0-0	0-0	0-0	0	1	1	1	0	0	0	0	0	0	0	-23	31
32	Iyanla Kitchens		13:07	0-0	0-0	0-0	0	2	2	3	0	0	0	1	0	0	0	-20	ľ
44	Torri Lewis		08:44	1-2	1-2	0-0	0	0	0	1	0	3	0	1	0	0	0	-14	
11	Tootie Rankin		08:00	0-2	0-0	1-2	0	0	0	2	1	1	0	0	0	0	0	1	4t
Tear	n						1	1	2			0		2					ľ
Tota	ils			14-45	2-15	9-15	5	23	28	20	21	39	9	23	5	2	3	-41	11

FG%
3PT%
FG%
3PT%
FG%
3PT%
FG%
3PT%
FG%
3PT%
FG%
3PT%
FG%
3PT% 3-14 0-6 0-2 3-10 2-4 0-0 4-11 0-4 0-0 4-10 0-1 9-13 14-45 2-15 0% 40.0% 0.0% 69.2% 31.1%

				FG	3P	FT	Re	bou	nds	Fo	uls	ΤP	40	то	ет	Blo	cks	+/-	Shooti	ng By P
NO.	Name		Min	M-A	M-A	M-A	OR	DR	тот	PF	FD	IP	AS	10	31	BS	BA	+/-	1 st FG%	10-18
4	Jessika Carter	П	25:54	10-14	0-0	4-6	6	5	11	3	5	24	0	1	0	1	1	42	3PT%	3-4
55	Chloe Bibby	F	23:15	3-7	2-4	0-0	1	5	6	0	0	8	3	0	0	0	0	35	FT%	7-11
1	Myah Taylor	G	14:42	3-5	0-0	0-0	1	1	2	3	1	6	4	0	1	1	0	29	2 nd FG%	8-19
11	Xaria Wiggins	G	22:20	2-4	1-2	3-4	0	2	2	0	2	8	5	3	0	0	0	24	3PT%	0-3
24	Jordan Danberry	G	27:23	2-5	0-0	1-2	0	4	4	2	2	5	8	4	2	0	0	45	FT%	1-2
10	JaMya Mingo-Young		17:18	0-4	0-0	0-0	0	4	4	1	1	0	1	0	1	1	1	14	3rd FG%	8-16
3	Aliyah Matharu		14:06	4-8	3-7	0-1	1	0	1	4	2	11	0	2	1	0	0	0	3PT%	1-5
13	Promise Taylor		14:06	1-5	0-0	0-0	1	1	2	3	1	2	0	0	0	0	0	-1	FT%	1-2
2	Andra Espinoza-Hunter		10:44	1-4	0-1	0-0	0	2	2	3	0	2	0	1	0	0	0	-3	4th FG%	5-12
00	Jayla Hemingway		08:33	1-2	0-1	0-0	0	1	1	2	2	2	1	0	0	0	0	6	3PT%	3-5
5	Rickea Jackson		21:39	4-7	1-2	3-5	1	2	3	0	4	12	2	0	0	0	0	14	FT%	2-3
Tear	n						2	1	3			0		0					GM FG%	31-65
Tota	ls			31-65	7-17	11-18	13	28	41	21	20	80	24	11	5	3	2	41	3PT%	7-17
													-				s::N	0115	FT%	11-18

Points from	OM	MSU	Perio	od b	v Pe	riod	Sco	rina
Turnovers	2	27		1st	2nd	3rd	4th	TOT
Paint	18	40	ОМ	6	_			
Second Chance	2	10	ОМ	ь	8	8	17	39
Fast Breaks	2	9	MSU	20	47	40	45	00
Damak	4	00	MSU	30	17	18	15	80

GAME 22

AUBURN 73 9/8 MISSISSIPPI ST. 78

JANUARY 30, 2020 • STARKVILLE, MISS.

NC44

Official Basketball Box Score - Final **Auburn at Mississippi St.** 01/31/20 Humphrey Colseum, Starkville 2019-20 Mississippi State Women's Basketl

od 43.8

53.3% 50.0%

58.39 0.0%

Aubu	rn - 73	Re	cord: 7-	12 (1-7)															
			FG	3P	FT	Re	bou	nds	Fo	uls		AS		~-	Blo	cks		Shooti	ng By P	eriod
NO.	Name	Min	M-A	M-A	M-A	OR	DR	TOT	PF	FD	IP	AS	10	SI	BS	BA	+/-	1st FG%	5-10	50.0%
20	Unique Thompson F	36:41	7-12	0-0	7-8	4	7	11	3	8	21	2	4	2	1	0	3	3PT%	2-2	100.0%
24	Erin Howard F	19:49	1-4	0-2	0-0	2	2	4	1	0	2	2	3	1	0	0	0	FT%	3-5	60%
00	Daisa Alexander G	36:10	8-18	4-6	0-0	0	4	4	4	4	20	1	3	2	0	0	-5	2 nd FG%	10-17	58.8%
1	Robyn Benton G	31:10	5-10	1-2	3-4	1	1	2	3	2	14	1	5	6	0	0	0	3PT%	3-5	60.0%
13	Lauren Hansen G	19:07	1-2	1-1	0-0	0	1	1	2	0	3	2	2	1	0	0	-5	FT%	2-2	100%
10	Kiyae' White	21:31	1-1	0-0	1-2	1	4	5	4	1	3	0	2	1	1	0	-9	3rd FG%	5-10	50.0%
30	Morgan Robinson-Nwagwu	03:45	0-1	0-0	0-0	0	0	0	1	0	0	0	1	0	0	0	0	3PT%	1-2	50.0%
2	Sania Wells	20:53	3-6	0-1	2-4	1	2	3	3	4	8	1	1	0	0	0	0	FT%	2-2	100%
35	Natalie Kelly	02:04	0-0	0-0	0-0	0	0	0	0	0	0	0	0	0	0	0	-4	4th FG%	7-18	38.9%
3	Annie Hughes	08:50	1-1	0-0	0-0	0	0	0	0	0	2	0	1	0	0	0	-5	3PT%	0-3	0.0%
Tea	n					3	1	4			0		2					FT%	6-9	66.7%
Tota	ls		27-55	6-12	13-18	12	22	34	21	19	73	9	24	13	2	0	-5	GM FG%	27-55	49.1%
												Te	chn	ical	Fou	s::N	ONE	3PT%	6-12	50.0%
																		FT%	13-18	72.2%

WIIOOII	saippi St 10		rici	Julu. 18	-3 (1-	''															
				FG	3P	FT	Re	bou	nds	Fo	uls	TD	AS	τ0	ОТ.	Blo	cks		Shooti	ng By P	e
NO.	Name		Min	M-A	M-A	M-A	OR	DR	TOT	PF	FD	IP	AS	10	31	BS	BA	+/-	1st FG%	7-16	
4	Jessika Carter	F	28:15	5-7	0-0	3-5	2	1	3	5	5	13	0	1	1	0	0	7	3PT%	1-5	
55	Chloe Bibby	F	26:14	4-10	0-3	0-0	0	2	2	2	0	8	1	3	1	0	1	13	FT%	0-0	
1	Myah Taylor	G	26:42	0-1	0-1	2-4	0	1	1	3	7	2	2	4	4	0	0	10	2 nd FG%	8-15	
10	JaMya Mingo-Young	G	16:59	1-5	0-0	2-2	2	2	4	1	1	4	3	2	1	0	1	-4	3PT%	2-4	
11	Xaria Wiggins	G	11:29	1-2	0-1	0-0	0	1	1	0	1	2	3	1	0	0	0	1	FT%	0-0	
5	Rickea Jackson		31:51	10-14	0-0	2-2	1	3	4	1	2	22	0	3	1	0	0	2	3rd FG%	10-15	
24	Jordan Danberry		29:27	5-7	1-1	2-4	1	5	6	3	3	13	5	1	2	0	0	10	3PT%	0-0	
20	Yemiyah Morris		11:45	4-8	0-0	0-0	2	0	2	3	0	8	0	0	1	0	0	-2	FT%	7-9	
2	Andra Espinoza-Hunter		10:02	1-3	1-2	0-0	1	0	1	0	0	3	2	2	0	0	0	-4	4th FG%	7-12	
3	Aliyah Matharu		07:16	1-1	1-1	0-0	0	1	1	1	2	3	0	1	1	0	0	-8	3PT%	0-0	
Tean	n						0	2	2			0		0					FT%	4-8	
Tota	ls			32-58	3-9	11-17	9	18	27	19	21	78	16	18	12	0	2	5	GM FG%	32-58	
					•					_		•	T	echn	ical	Foul	s::N	ONE	3PT%	3-9	
													•						1		

AU MSU Points from AU	MSU	-		_		_	
		Perio	od b	y Pe	riod	Scc	ring
9 (3 rd 9:29) 9 (3 rd 0:12) Turnovers 21	24		1st	2nd	3rd	4th	TOT
Best Scoring Run 11(3 rd 9:29) 10(3 rd 0:12) Paint 34	48		-	_		-	_
Lead Changes 23 Second Chance 14	11	AU	15	25	13	20	73
Times Tied 12 Fast Breaks 14	16	MSU	15	10	27	10	78
Time with Lead 13:16 21:27 Bench 13	49	wiSU	13	10	21	10	18

GAME 23

Biggest lead

Lead Changes Times Tied

0 (1st 10:00) 46 (4th 1:29) Best Scoring Run 5(4th 7:05) 12(1st 7:11)

GEORGIA 53 8/8 MISSISSIPPI ST. 67

FEBRUARY 3, 2020 • STARKVILLE, MISS.

Georgia at Mississippi St.

Geor	jia - 53		Re	cord: 12	-10 (3-	5)															
				FG	3P	FT	Re	bou	nds	Fo	uls	ΤP	40	то	ет	Blo	cks	+/-	Shooti	ng By Pe	riod
NO.	Name		Min	M-A	M-A	M-A	OR	DR	TOT	PF	FD	IP	AS	10	31	BS	BA	+/-	1 st FG%	7-14	50.09
3	Stephanie Paul	F	21:08	2-2	0-0	0-0	1	1	2	4	2	4	0	2	0	1	0	-1	3PT%	1-3	33.3
14	Jenna Staiti	C	22:49	1-2	0-0	0-0	1	8	9	2	0	2	0	2	0	4	0	-16	FT%	0-1	0'
2	Gabby Connally	G	13:05	3-8	0-2	0-0	0	1	1	0	1	6	1	4	0	0	2	-5	2 nd FG%	3-15	20.0
11	Maya Caldwell	G	30:14	3-9	2-7	4-6	0	2	2	4	5	12	1	4	1	0	0	2	3PT%	2-5	40.0
23	Que Morrison	G	39:02	7-17	1-2	3-4	2	5	7	2	6	18	5	3	0	1	1	-16	FT%	2-2	100
20	Jordan Isaacs		07:40	0-0	0-0	0-0	1	3	4	1	0	0	0	0	0	0	0	-13	3rd FG%	5-8	62.5
10	Caitlin Hose		10:44	0-0	0-0	0-0	0	1	1	1	0	0	0	3	0	0	0	-14	3PT%	1-2	50.0
35	Javyn Nicholson		01:35	0-0	0-0	0-0	0	0	0	1	0	0	0	0	0	0	0	0	FT%	2-2	100
1	Chloe Chapman		15:01	0-2	0-1	0-0	0	0	0	3	0	0	0	2	0	0	0	0	4th FG%	5-10	50.0
12	Kaila Hubbard		11:12	1-1	0-0	0-0	0	1	1	0	0	2	0	0	0	0	0	0	3PT%	0-3	0.0
21	Shaniya Jones		11:54	1-3	1-1	2-2	0	0	0	0	1	5	0	2	1	0	0	-9	FT%	5-7	71.4
22	Malury Bates		15:36	2-3	0-0	0-0	0	4	4	2	1	4	1	1	0	2	0	2	GM FG%	20-47	42.6
Tear	n	•					2	2	4			0		2					3PT%	4-13	30.8
Tota	ls			20-47	4-13	9-12	7	28	35	20	16	53	8	25	2	8	3	-14	FT%	9-12	75.0
													Т	echr	nical	Fou	ls::N	IONE	Dead	Ball Rebo	ounds: 1

Missi	ssippi St 67		Rec	ord: 20	-3 (8-	1)															
				FG	3P	FT	Re	bou	nds	Fo	uls	ТР	۸.	то	ет	Blo	cks	+/-	Shooti	ng By P	eriod
NO.	Name		Min	M-A	M-A	M-A	OR	DR	TOT	PF	FD	11-	AS	10	31	BS	BA	+/-	1st FG%	4-19	21.1%
4	Jessika Carter	F	30:06	6-13	0-0	3-6	5	6	11	2	5	15	0	2	1	0	3	15	3PT%	0-0	0.0%
5	Rickea Jackson	F	38:07	8-16	0-0	8-10	1	1	2	0	8	24	1	1	2	2	-1	22	FT%	3-4	75%
55	Chloe Bibby	F	17:11	3-9	1-3	2-2	0	1	1	1	1	9	0	0	1	0	1	7	2 nd FG%	7-18	38.9%
1	Myah Taylor	G	31:45	3-6	0-0	1-2	0	3	3	1	3	7	3	2	2	0	1	11	3PT%	1-3	33.3%
24	Jordan Danberry	G	27:44	1-6	0-0	0-0	1	2	3	3	2	2	5	0	5	1	1	16	FT%	8-12	66.7%
3	Aliyah Matharu		06:03	0-3	0-0	0-0	0	1	1	3	0	0	0	0	0	0	1	-6	3rd FG%	10-18	55.6%
10	JaMya Mingo-Young		12:29	1-3	0-0	0-0	0	2	2	2	0	2	1	1	1	0	0	3	3PT%	1-3	33.3%
11	Xaria Wiggins		22:49	2-4	1-2	0-0	0	1	1	4	0	5	2	2	2	0	0	11	FT%	1-2	50%
20	Yemiyah Morris		08:01	1-2	0-0	0-0	0	2	2	0	0	2	0	1	1	0	0	7	4th FG%	4-8	50.0%
2	Andra Espinoza-Hunter		01:59	0-1	0-1	0-0	0	0	0	0	0	0	0	0	0	0	0	0	3PT%	0-0	0.0%
00	Jayla Hemingway		01:53	0-0	0-0	1-2	0	0	0	0	1	1	0	0	0	0	0	-8	FT%	3-4	75%
13	Promise Taylor		01:53	0-0	0-0	0-0	0	0	0	0	0	0	0	0	0	0	0	-8	GM FG%	25-63	39.7%
Tean	n						4	2	6	1 -		0		0	1 -				3PT%	2-6	33.39
Tota	ls			25-63	2-6	15-22	11	21	32	16	20	67	12	9	15	3	8	14	FT%	15-22	68.2%

	UGA	MSU	Points from	UGA	MSII	Р
Biggest lead	6 (1st 5:56)	22 (4th 1:54)	Turnovers	9	24	P
Best Scoring Run	7(4 th 0:12)	15(2 nd 5:49)		22	40	ıH
Lead Changes		1	Second Chance	4	10	U
Times Tied		0	Fast Breaks	8	17	м
Time with Lead	11:05	28:26	Bench	11	10	·

			Te	chn	ical	Fouls	:::I
SU	Perio	d b	y Pe	riod	Sco	ring	
24		1st	2nd	3rd	4th	TOT	
10	UGA	15	10	13	15	53	
17	MSU	11	23	22	11	67	

GAME 24

NC44

8/8 MISSISSIPPI ST. 23/25 TENNESSEE

72 55 FEBRUARY 6, 2020 • KNOXVILLE, TENN.

Mississippi State at Tennessee
02/06/20 Thompson-Boling Arena, Knoxville, Tenn.
2019-20 Women's Basketball

41.2% 40.0% 75% 36.8%

50.0% 50%

46.79 0.09 66.79 35.79 0.09 1009

0.09

Record: 21Min FG
M-A
F 15:39 4-5
F 24:05 5-18
F 24:57 6-12
G 27:18 1-2
G 31:52 5-13
20:54 2-2
07:46 0-4
12:42 0-3
17:35 2-4
03:27 0-0
03:45 1-2 3P M-A 0-0 0-0 1-5 0-0 NO. Name

4 Jessika Carter
5 Rickea Jackson
55 Chloe Bibby
1 Myah Taylor FG% 3PT% FT% d FG% 5 9 4 3 0-0 4-4 0-0 1-2 3PT% FT% 3PT% FT% 3PT% FT% WIFG% 3PT% FT% 24 Jordan Danberry20 Yemiyah Morris 0-0 0-0 0-2 0-0 2-3 0-0 1-1 1-2 7-8 2-2 0-0 0-0 0-0 1-4 4 6 0 2 Andra Espinoza-Hunter
 JaMya Mingo-Young 11 Xaria Wiggins 13 Promise Taylor Aliyah Mathar

FG%

FT%
d FG%
3PT%
FT%
rd FG%
3PT%
FT%
4th FG%
22T% 3-12 0-1 3-3 3-13 0-2 4-6

3PT% FT% iM FG% 3PT% FT%

6-14 3-4 0-1 21-58 3-9 10-15 42.9% 75.0% 0%

TP AS TO ST Blocks FG 3P M-A M-A NO. Name

12 Rae Burrell
21 Lou Brown
20 Tamari Key 8-20 1-4 2-3 3-5 0-0 0-1 2-2 5-7 0-0 0-0 0-0 19:32 20 Tamari Key
13 Jazmine Massengill
25 Jordan Horston
11 Kasiyahna Kushkitua
15 Jaiden McCoy
10 Jessie Rennie
5 Kamera Harris G 38:26 G 37:21 21:51 11:18 10:24 4-10 3-10 3-8 0-1 0-0 0-2

Technical	Fouls::NONI

	MSU	TENN									
			Points from	MSU	TENN	Perio	d b	v Per	iod	Sco	rina
	20 (4 th 1:30)	,	Turnovers	20	3		1st	2nd	3rd	4th	тот
Best Scoring Run	10(2 nd 1:37)	7(1st 2:40)	Paint	28	28						
Lead Changes	9		Second Chance	16	12	MSU	19	19	18	16	72
Times Tied	4		Fast Breaks	6	6	TENN	04	9	10	15	55
Time with Lead	30:31	07:10	Bench	23	6	IENN	21	9	10	15	22







MISSISSIPPI STATE WOMEN'S BASKETBALL

GAME 26

18/19 KENTUCKY

6/5 MISSISSIPPI ST.

GAME 25

16/16 TEXAS A&M 8/8 MISSISSIPPI ST.

57 69

FEBRUARY 9, 2020 • STARKVILLE, MISS.

Official Basketball Box Score - Final **Texas A&M at Mississippi St.**02/09/20 Humphrey Cofiseum, Starkville
2019-20 Mississippi State Women's Basketbal

NC44

Fexas A&M - 57 Record: 18-5 (6-4)																		
				FG	3P	FT	Re	bou	ınds	Fo	uls	TP	AS	то	ςт	Blo	cks	+/-
NO.	Name		Min	M-A	M-A	M-A	OR	DR	TOT	PF	FD		~	10	٥.	BS	BA	T/-
31	N'dea Jones	F	39:23	6-8	0-0	4-6	3	12	15	5	6	16	0	3	1	1	0	-10
40	Ciera Johnson	С	22:03	2-5	0-0	3-4	5	3	8	5	3	7	0	1	1	1	1	-17
2	Aaliyah Wilson	G	40:00	6-16	0-2	0-0	0	6	6	0	0	12	2	0	2	0	0	-12
4	Shambria Washington	G	40:00	1-6	0-1	0-0	0	3	3	0	1	2	5	7	0	0	2	-12
11	Kayla Wells	G	40:00	7-20	0-3	2-3	1	1	2	1	5	16	2	2	0	0	1	-12
12	Cheah Rael-Whitsitt		01:55	0-0	0-0	0-0	0	0	0	0	0	0	0	1	0	0	0	-4
15	Jasmine Williams		16:39	1-2	0-1	2-2	0	1	1	3	1	4	0	2	1	0	0	7
Tear	Team											0		2				
Tota	ls			23-57	0-7	11-15	11	28	39	14	16	57	9	18	5	2	4	-12
	THE PROPERTY OF THE PROPERTY O																	

5-13 0-0 1-2 10-14 0-1 6-7 5-16 0-3 2-2 3-14 0-3 2-4 23-57 11-15 t FG%
3PT%
FT%
ad FG%
3PT%
FT%
d FG%
3PT%
FT%
FT%
M FG%
3PT%
FT%
FT% 0.0% 85.7% 31.3% 0.0% 100% 21.4% 0.0% 50% 40.4% 0.0% 73.3%

		٦		FG	3P	FT	Re	bou	ınds	Fo	uls	ТР	١,,,	то	ет	Blo	cks	+/-
NO.	Name		Min	M-A	M-A	M-A	OR	DR	TOT	PF	FD	1,2	AS	10	31	BS	BA	+/-
4	Jessika Carter	F	30:28	6-9	0-0	3-4	2	5	7	5	3	15	0	1	0	1	0	13
5	Rickea Jackson	F	37:47	9-22	0-1	3-6	5	5	10	3	4	21	0	2	1	0	1	16
55	Chloe Bibby	F	11:46	0-3	0-2	0-0	0	1	1	0	0	0	1 1	1	0	0	0	-1
1	Myah Taylor	G	33:02	7-9	0-0	2-2	0	2	2	2	2	16	6	0	3	0	0	2
24	Jordan Danberry	G	24:24	0-2	0-0	3-4	1	2	3	0	3	3	2	3	1	0	0	-3
20	Yemiyah Morris		09:32	1-2	0-0	0-0	0	5	5	0	1	2	0	1	0	1	0	-1
11	Xaria Wiggins	- '	25:25	2-9	2-6	0-0	1	3	4	3	0	6	1 1	2	1	2	0	13
10	JaMya Mingo-Young		06:58	2-3	0-1	0-0	0	1	1	0	0	4	1	0	2	0	0	-1
2	Andra Espinoza-Hunter	_ '	05:02	0-1	0-0	0-0	0	0	0	1	0	0	1	1 1	0	0	1	-8
3	Aliyah Matharu		03:27	0-1	0-1	0-0	0	0	0	1	0	0	0	0	0	0	0	-2
00	Jayla Hemingway	- '	12:09	1-2	0-1	0-0	0	0	0	1	1	2	0	0	0	0	0	1
Tean	n						0	1	1			0		0				
Tota	ls			28-63	2-12	11-16	9	25	34	16	14	69	12	11	8	4	2	1:

ing By Period
5-15 33.3%
0-2 0.0%
2-2 100%
7-17 41.2%
0-4 0.0%
0-1 0%
7-16 43.8%
1-2 50%
9-15 60.0%
8-11 72.7%
2-8-63 44.4%
2-12 16.7%
11-16 68.8% th FG%
3PT%
FT%
and FG%
3PT%
FT%
d FG%
3PT%
FT%
FT%
M FG%
3PT%
FT%
FT%

	TAM	MSU	В			
Biggest lead	12 (3 rd 7:14)	12 (4th 0:36)	T			
Best Scoring Run	10(2 nd 2:57)	11(4 th 7:26)	P			
Lead Changes	5					
Times Tied	1	1	F			
Time with Lead	25:26	14:14	В			

Points from	TAM	MSU	1	Period by Period Scoring										
Turnovers	13	22	1		1st	2nd	3rd	4th	TOT					
Paint	32	44		TAM			- 1		57					
Second Chance	12	10			11	20	12	8	5/					
Fast Breaks	14	14	1	MSU			į		69					
Bench	4	14			MSU	MSU	MSU 12		17	26	69			

GAME 28

ALABAMA MISSISSIPPI ST.

FEBRUARY 23, 2020 • STARKVILLE, MISS.

FEBRUARY 16, 2020 • LEXINGTON, KY.

GAME 27

MISSISSIPPI ST. **AUBURN**

FEBRUARY 19, 2020 • AUBURN, ALA.









2019-20 Mississippi St. Women's Basketball **Combined Team Statistics All games**

Page 1/1 as of Feb 09, 2020

Game Records

Record	Overall	Home	Away	Neutral
ALL GAMES	22-3	11-1	7-1	4-1
CONFERENCE	10-1	6-0	4-1	0-0
NON-CONFERENCE	12-2	5-1	3-0	4-1

,	Score by Periods						
l	Team	1st	2nd	3rd	4th	ОТ	тот
l	Mississippi St.	602	581	426	392	0	2001
l	Opponents	427	453	278	291	0	1449

Team Box Score

No. Player				Total		3-Poi	nt	F-Thre	ow		Rebo	unds										
NO.	Player	GP-GS	MIN	AVG	FG-FGA	FG%	3FG-FGA	3FG%	FT-FTA	FT%	OFF	DEF	TOT	AVG	PF	DQ	Α	то	BLK	STL	PTS	AVG
5	JACKSON, Rickea	25-21	724:13	29.0	144-306	.471	11-28	.393	56-81	.691	49	68	117	4.7	55	0	29	63	12	19	355	14.2
4	CARTER, Jessika	25-25	707:11	28.3	129-219	.589	0-0	.000	75-108	.694	107	118	225	9.0	72	1	7	31	47	15	333	13.3
24	DANBERRY, Jordan	25-24	670:07	26.8	128-248	.516	1-4	.250	58-90	.644	27	69	96	3.8	57	1	79	50	9	68	315	12.6
55	BIBBY, Chloe	25-23	583:51	23.4	78-194	.402	35-98	.357	18-24	.750	38	101	139	5.6	32	0	23	17	1	17	209	8.4
3	MATHARU, Aliyah	25-0	212:47	8.5	54-124	.435	19-55	.345	27-46	.587	7	27	34	1.4	42	1	11	20	1	22	154	6.2
1	TAYLOR, Myah	25-25	638:51	25.6	56-116	.483	1-7	.143	38-56	.679	2	33	35	1.4	66	3	101	38	1	51	151	6.0
2	ESPINOZA-HUNTER, Andra	25-3	324:39	13.0	42-119	.353	18-66	.273	16-25	.640	7	18	25	1.0	17	0	13	18	2	8	118	4.7
11	WIGGINS, Xaria	25-3	367:21	14.7	41-105	.390	15-39	.385	18-27	.667	11	32	43	1.7	33	0	30	37	10	12	115	4.6
10	MINGO-YOUNG, JaMya	25-1	329:22	13.2	40-97	.412	5-16	.313	26-33	.788	16	36	52	2.1	41	0	36	28	4	23	111	4.4
20	MORRIS, Yemiyah	21-0	180:57	8.6	30-49	.612	0-0	.000	11-19	.579	18	31	49	2.3	28	0	1	10	19	6	71	3.4
00	HEMINGWAY, Jayla	18-0	128:37	7.1	13-37	.351	0-8	.000	7-11	.636	3	16	19	1.1	16	0	14	0	0	5	33	1.8
13	TAYLOR, Promise	20-0	132:04	6.6	18-27	.667	0-0	.000	0-1	.000	15	15	30	1.5	22	0	5	3	12	4	36	1.8
Tea	im										47	43	90					6				
Tot	al	25	5000		773-1641	.471	105-321	.327	350-521	.672	347	607	954	38.2	481	6	349	321	118	250	2001	80.0
Op	ponents	25	5000		530-1375	.385	94-313	.300	295-461	.640	306	593	899	36.0	503	14	254	546	96	134	1449	58.0

Team Statistics

	MSU	OPF
Scoring	2001	1449
Points per game	80.0	58.0
Scoring margin	+22.1	-
Field goals-att	773-1641	530-1375
Field goal pct	.471	.385
3 point fg-att	105-321	94-313
3-point FG pct	.327	.300
3-pt FG made per game	4.2	3.8
Free throws-att	350-521	295-461
Free throw pct	.672	.640
F-Throws made per game	14.0	11.8
Rebounds	954	899
Rebounds per game	38.2	36.0
Rebounding margin	+2.2	-
Assists	349	254
Assists per game	14.0	10.2
Turnovers	321	546
Turnovers per game	12.8	21.8
Turnover margin	+9.0	-
Assist/turnover ratio	1.1	0.5
Steals	250	134
Steals per game	10.0	5.4
Blocks	118	96
Blocks per game	4.7	3.8
Winning streak	6	-
Home win streak	7	-
Attendance	92194	38187
Home games-Avg/Game	12-7683	8-4773
Neutral site-Avg/Game	-	5-1033

Team Results

Date	Opponent		Score	Att.
11/09/2019	Southern Miss.	W	91-58	7591
11/11/2019	UT Martin	W	82-46	7667
11/15/2019	Murray St.	W	124-43	7820
11/18/2019	Troy	W	122-82	6839
11/21/2019	at Jackson St.	W	92-53	2305
11/25/2019	at Marquette	W	74-68	2325
11/28/2019	vs San Francisco	W	73-38	723
11/29/2019	vs Green Bay	W	83-58	943
11/30/2019	vs Stanford	L	62-67	2010
12/08/2019	West Virginia	L	65-71	7113
12/16/2019	at Louisiana	W	64-48	3187
12/19/2019	vs South Fla.	W	86-61	641
12/21/2019	vs Virginia	W	72-59	850
12/29/2019	Little Rock	W	89-50	7895
01/02/2020	Florida	W	93-47	7427
01/05/2020	at Georgia	W	73-66	3006
01/09/2020	at Missouri	W	79-64	3920
01/16/2020	LSU	W	64-60	7842
01/20/2020	at South Carolina	L	79-81	13163
01/23/2020	at Vanderbilt	W	68-52	2157
01/26/2020	Ole Miss	W	80-39	9503
01/30/2020	Auburn	W	78-73	7249
02/03/2020	Georgia	W	67-53	6848
02/06/2020	at Tennessee	W	72-55	8124
02/09/2020	Texas A&M	W	69-57	8400









2019-20 Mississippi St. Women's Basketball **Combined Team Statistics** In Conference games

Page 1/1 as of Feb 09, 2020

Game Records

Record	Overall	Home	Away	Neutral
ALL GAMES	10-1	6-0	4-1	0-0
CONFERENCE	10-1	6-0	4-1	0-0
NON-CONFERENCE	0-0	0-0	0-0	0-0

Score by Periods										
Team	1st	2nd	3rd	4th	ОТ	тот				
Mississippi St.	261	229	174	158	0	822				
Opponents	188	209	127	123	0	647				

Team Box Score

Na.	No. Player				Tota	I	3-Po	int	F-Thre	ow		Rebo	bounds									
NO.	ridyei	GP-GS	MIN	AVG	FG-FGA	FG%	3FG-FGA	3FG%	FT-FTA	FT%	OFF	DEF	тот	AVG	PF	DQ	Α	то	BLK	STL	PTS	AVG
5	JACKSON, Rickea	11-8	347:11	31.6	73-155	.471	3-7	.429	34-47	.723	24	36	60	5.5	22	0	15	29	6	11	183	16.6
4	CARTER, Jessika	11-11	303:30	27.6	58-90	.644	0-0	.000	24-36	.667	30	42	72	6.5	38	1	2	10	18	8	140	12.7
24	DANBERRY, Jordan	11-10	322:20	29.3	57-113	.504	1-1	1.000	17-33	.515	12	28	40	3.6	24	1	39	22	1	28	132	12.0
55	BIBBY, Chloe	11-11	241:41	22.0	29-76	.382	11-36	.306	5-6	.833	11	39	50	4.5	17	0	9	7	0	8	74	6.7
1	TAYLOR, Myah	11-11	308:09	28.0	23-52	.442	0-2	.000	15-20	.750	1	22	23	2.1	28	0	44	14	1	22	61	5.5
11	WIGGINS, Xaria	11-2	186:56	17.0	20-47	.426	8-19	.421	12-14	.857	5	14	19	1.7	20	0	16	15	4	5	60	5.5
3	MATHARU, Aliyah	11-0	82:07	7.5	20-47	.426	8-20	.400	11-20	.550	3	9	12	1.1	15	0	1	6	0	11	59	5.4
20	MORRIS, Yemiyah	9-0	91:06	10.1	14-26	.538	0-0	.000	9-13	.692	11	17	28	3.1	13	0	0	6	4	6	37	4.1
10	MINGO-YOUNG, JaMya	11-1	134:18	12.2	17-43	.395	0-2	.000	7-8	.875	7	18	25	2.3	15	0	13	9	1	8	41	3.7
2	ESPINOZA-HUNTER, Andra	11-1	99:16	9.0	8-29	.276	2-15	.133	2-5	.400	1	5	6	0.5	4	0	6	8	0	3	20	1.8
13	TAYLOR, Promise	7-0	45:24	6.5	5-11	.455	0-0	.000	0-0	.000	4	5	9	1.3	10	0	0	0	3	0	10	1.4
00	HEMINGWAY, Jayla	6-0	38:01	6.3	2-8	.250	0-3	.000	1-2	.500	0	3	3	0.5	6	0	3	0	0	0	5	0.8
Tea	m										20	20	40					5				
Tot	al	11	2200		326-697	.468	33-105	.314	137-204	.672	129	258	387	35.2	212	2	148	131	38	110	822	74.7
Op	ponents	11	2200		244-592	.412	37-117	.316	122-191	.639	120	273	393	35.7	214	7	112	234	53	60	647	58.8

Team Statistics

	MSU	OPP
Scoring	822	647
Points per game	74.7	58.8
Scoring margin	+15.9	-
Field goals-att	326-697	244-592
Field goal pct	.468	.412
3 point fg-att	33-105	37-117
3-point FG pct	.314	.316
3-pt FG made per game	3.0	3.4
Free throws-att	137-204	122-191
Free throw pct	.672	.639
F-Throws made per game	12.5	11.1
Rebounds	387	393
Rebounds per game	35.2	35.7
Rebounding margin	-0.5	-
Assists	148	112
Assists per game	13.5	10.2
Turnovers	131	234
Turnovers per game	11.9	21.3
Turnover margin	+9.4	-
Assist/turnover ratio	1.1	0.5
Steals	110	60
Steals per game	10.0	5.5
Blocks	38	53
Blocks per game	3.5	4.8
Winning streak	6	-
Home win streak	6	-
Attendance	47269	30370
Home games-Avg/Game	6-7878	5-6074
Neutral site-Avg/Game	-	0-0

Team Results

Date	Opponent	Score	Att.	
01/02/2020	Florida	W	93-47	7427
01/05/2020	at Georgia	W	73-66	3006
01/09/2020	at Missouri	W	79-64	3920
01/16/2020	LSU	W	64-60	7842
01/20/2020	at South Carolina	L	79-81	13163
01/23/2020	at Vanderbilt	W	68-52	2157
01/26/2020	Ole Miss	W	80-39	9503
01/30/2020	Auburn	W	78-73	7249
02/03/2020	Georgia	W	67-53	6848
02/06/2020	at Tennessee	W	72-55	8124
02/09/2020	Texas A&M	W	69-57	8400







MISSIS (22-3)	SSIPPI STATE BULLDOGS					As As	sociate sociate	e Head e Head	Schaefer (8th Season) Coach: Johnnie Harris (8th Season) Coach: Dionnah Jackson-Durrett (5th Season) :: Elena Lovato (2nd Season, 4th Overall)
	00 • JAYLA HEMINGWAY G • 5-11 • Fr. Collierville, Tenn. (Houston HS)	2019-20 Career		RPG 1.0 1.0	0.7		3FG% .000 .000		Part of highest rated signing class in MSU history Played most of the fourth quarter in MSU's come-from-behind win against #16 Texas A&M (2/9) Averaged 6.4 points and 3.0 rebounds per game during WUG 2019 Gatorade Tennessee Player of the Year
	1 • MYAH TAYLOR G • 5-7 • R-So. Olive Branch, Miss. (Olive Branch HS)	2019-20 Career	PPG 6.0 4.3	1.4	4.0	.483	3FG% .143 .244	.679	 Leads team in assists (101) and charges (40); second in steals (51) Boasts a team-leading 2.66 assist/turnover ratio, which ranks second in the SEC and 13th in the country Recorded 16 points, 6 assists and 3 steals in win over #16 Texas A&M Posted then-career highs with 20 points, 7 assists and five steals in win vs. Troy
	2 • ANDRA ESPINOZA-HUNTER (AHN-drah) G • 5-11 • Jr. Ossining, N.Y. (Ossining HS/UConn)	2019-20 Career	PPG 4.7 6.7	RPG 1.0 1.0	0.5	.353	3FG% .273 .378	.640	One of only three returning upperclassmen on the roster Made an MSU and SEC Tournament-record 8 3-pointers vs. Arkansas Ranks fifth in MSU history with a 37.8 career 3FG% Third on the team in 3-pointers made this year with 18 46 percent of her points (54 of 118) have been off 3-pointers
	3 • ALIYAH MATHARU (uh-LEE-yuh muh-THAR-oo) G • 5-7 • Fr. Washington, D.C. (Bishop McNamara HS)	2019-20 Career	6.2	1.4	0.4	.435	3FG% .345 .345	.587	Posted seven double-digit scoring efforts this season Second on team in threes made (19) Named SEC Freshman of the Week after averaging 12.5 points, 2.5 rebounds and 2.5 steals per game against Vanderbilt and Ole Miss Was the 2019 espnW HoopGurlz Stock-Riser of the Year
	4 • JESSIKA CARTER F/C • 6-5 • So. Waverly Hall, Ga. (Harrison Central HS)	2019-20 Career	13.3	9.0	1.9	.589	3FG% .000 .000	.694	 Leads State in rebounding (9.0 rpg), blocks (1.9 bpg) and field goal percentage (.589) and is second in scoring (13.3) Recorded eight double-doubles this year Ranks second in the SEC during league play in shooting percentage with a .644 clip 41 percent of her scoring (136 of 333) has been on second chances
	5 • RICKEA JACKSON (<i>Ric-KEY-uh</i>) F • 6-2 • Fr. Detroit, Mich. (Detroit Edison PSA)	2019-20 Career	14.2	4.7	1.2	.471	3FG% .393 .393	.691	 In SEC play, leads all SEC freshmen in scoring (16.6 ppg) and ranks second in field goal percentage (.471) Named SEC FOW after averaging 23.0 ppg vs. Auburn and Georgia Team leader in scoring (14.2 ppg); scored in double digits 18 times Five performances with 20 points; All have come in SEC play First McDonald's All-American to ever sign with Mississippi State
	10 • JAMYA MINGO-YOUNG G • 5-8 • Fr. Bogalusa, La. (Loranger HS)	2019-20 Career	4.4	2.1	1.4	.412	3FG% .313 .313	.788	Part of highest rated signing class in MSU history Dropped 14 points on 6-of-10 shooting at No. 1 South Carolina Played 30 minutes against No. 3 Stanford, dropping 7 points, 4 rebounds, 4 assists and 4 steals Ranks third on the team in assists (36) and steals (23)
	11 • XARIA WIGGINS (ZAR-ee-ah) G/F • 6-1 • So. Virginia Beach, Va. (Princess Anne HS)	2019-20 Career	4.6	1.7	1.2	.390	3FG% .385 .317	.667	 Posted a career-high 13 points off the bench at Georgia (1/5); Hit a couple of big threes to spark the offense Athletic guard that can drive the ball or shoot from the perimeter and is an all-around player Solid role player off the bench that has shown ability to be a great defender; can guard 1-4 positions
	13 • PROMISE TAYLOR C • 6-5 • R-So. Issaquah, Wash. (Sammamish HS/Ole Miss)	2019-20 Career	1.8	1.5	0.6	.667	3FG% .000 .000	.000	Sat out the 2018-19 season after transferring from Ole Miss Set the Ole Miss records for single-season blocks (82) and single-game blocks (10) Named to the SEC All-Freshman Team Still recovering from offseason surgery; No. 2 in post rotation
	20 • YEMIYAH MORRIS (yeh-MY-yuh) C • 6-6 • Jr. San Bernardino, Calif. (Cochise College [Ariz.])	2019-20 Career	PPG 3.4 3.4	2.3	0.9	.612	3FG% .000 .000	.579	Tallied 146 blocks during her two seasons at Cochise College Shot a 522 clip to rank third among JuCo players last year Averaged 10.7 points, 10.7 rebounds and 1.3 blocks per game during the medal bracket Can dunk the ball Posted three games of three or more blocks this season
	24 • JORDAN DANBERRY G • 5-8 • Gr. Conway, Ark. (Conway HS/Arkansas)	2019-20 Career		RPG 3.8 2.8	2.7	.516	3FG% .250 .167	.644	Team leader in steals (67); ranks second in assists (79) and third in scoring (12.6 ppg) Posted four games with 20 or more points on the year Ranks ninth among DI guards in shooting percentage (.516) Shot 50 percent or better from the field in 11 games this season Recorded multiple steals in 18 games
	55 • CHLOE BIBBY G/F • 6-1 • Jr. Warracknabeal, Australia (Rowville Secondary)	2019-20 Career	8.4	RPG 5.6 3.7	0.9	.402	3FG% .357 .382	.750	Named preseason All-SEC second team by league coaches Leads team with 35 threes made this season Scored in double digits in nine games this season Ranks second on the team in rebounding (5.6 rpg) Ranks fourth in MSU history with a 38.2 career 3FG%





