

KENTUCKY WILDCATS



SCHEDULE/RESULTS

FEBR	UARY
------	------

FEE 14 15 16 21 22 23 25 26 28 29	at TCU at TCU at TCU SOUTHEAST MISSOURI APPALACHIAN STATE APPALACHIAN STATE APPALACHIAN STATE TENNESSEE TECH EASTERN KENTUCKY UNC WILMINGTON UNC WILMINGTON	7:30 p.m. 3 p.m. 1:30 p.m. 4 p.m. 4 p.m. 1 p.m. 4 p.m. 4 p.m. 4 p.m. 4 p.m. 4 p.m. 1 p.m.
1 3 4 6 7 8 10 13 14 15	RCH UNC WILMINGTON CINCINNATI MURRAY STATE BRADLEY BRADLEY BRADLEY WESTERN KENTUCKY at Vanderbilt* at Vanderbilt* at Vanderbilt*	1 p.m. 4 p.m. 4 p.m. 4 p.m. 1 p.m. 1 p.m. 4 p.m. 7:30 p.m. 3 p.m. 2 p.m.
17 20 21 22 24 27 28 29 APF 1	at Indiana FLORIDA* FLORIDA* FLORIDA* MOREHEAD STATE at Mississippi State* at Mississippi State* at Mississippi State*	6:05 p.m. 6:30 p.m. 2 p.m. 1 p.m. 6:30 p.m. 7:30 p.m. 2 p.m. 6:30 p.m.
3 4 5 7 9 10 11 16 17 18 21 23 24 25	ALABAMA* ALABAMA* ALABAMA* LOUISVILLE LSU* LSU* UT MARTIN at Auburn* at Auburn* at Auburn* at Louisville MISSOURI* MISSOURI*	6:30 p.m. 6:30 p.m. Noon 1 p.m. 7 p.m. 6:30 p.m. 2 p.m. 6:30 p.m. 7 p.m. 7 p.m. 7 p.m. 7 p.m. 7 s.0 p.m. 6:30 p.m. 6:30 p.m. Noon
MA 1 2 3 5 8 9 10 12 14 15 16	Y at Tennessee* at Tennessee* WRIGHT STATE SOUTH CAROLINA* SOUTH CAROLINA* SOUTH CAROLINA* SOUTH CAROLINA* NORTHERN KENTUCKY at Georgia* at Georgia* at Georgia*	6:30 p.m. 6 p.m. 2 p.m. 6:30 p.m. 6:30 p.m. 2 p.m. Noon 6:30 p.m. 7 p.m. 7 p.m. Noon

All times EST; *SEC game +Baseball America; ~D1Baseball; %Coaches Poll; !Perfect Game



SS - AUSTIN SCHULTZ (SO.) 3B - JOHN RHODES (FR.) CF - JAREN SHELBY (SR.) LF - CAM HILL (SO.) RF - BREYDON DANIEL (SR.) DH - Oraj Anu (Jr.)

AT THE BALLPARK

KENTUCKY AT TCU FEBRUARY 14-16 • 7:30 PM ET / 3 PM LUPTON STADIUM • FORT WORTH.

3 PM / 1:30 PM DRTH, TEXAS		
TCU HORNED	FROGS	40)

2019 Record: Coach: Nick Mingione (E Overall Record: 103-7 at UK:	26-29 (7-23 SEC) mbry-Riddle, 2000) 74 (.582) - 4th year same	Coach Overai	Record: LL Record CU:	:	759	CHLOSS 9-370 (NAGLE (E (.672) -	13 Big 12) Elon, 1992) 19th year 16th year
Date/Time: Location (Facility): All-Time Series: Last Meeting: Radio: TV/Online:	DN (Facility): Fort Worth, Texas (Lupton Stadium & Williams-Reilly Field) ME Series: First Meeting Ieeting: First Meeting UK Sports Network; UKathletics.com (Dick Gabriel)							
	PROBABLE S	5TARTIN	IG LIN	EUP				
C - Coltyn Kessler (Jr.) 1B - T.J. Collett (Sr.) 2B - Elliott Curtis (Sr.)	.297 .259	R H 28 49 26 44 20 29	2B 12 8 6	3B 1 1 0	HR 5 10 2	RBI 29 40 17	BB 17 15 9	SB 0/1 1/3 4/7

.297	28	49	12	1	5	29	17	0/1
.259	26	44	8	1	10	40	15	1/3
.296	20	29	6	0	2	17	9	4/7
.265	25	36	7	0	2	8	27	10/13
-	-	-	-	-	-	-	-	-
.273	22	44	10	0	6	35	23	13/16
.248	19	31	10	0	1	14	9	10/11
.238	32	38	6	1	7	20	23	17/22
-	-	-	-	-	-	-	-	-

KENTUCKY OPENS 2020 SEASON WITH TRIP TO TCU

- Coach Nick Mingione has 103 career victories, the most for a UK coach in his first three years.
- The Cats are 63-20 in non-conference play under Mingione.
- This is the fourth straight season UK has played in Texas. The Cats are 6-3 in those games.
- The Cats are riding a 119-game streak without being shutout and have scored in 195 of the last 196 games (the lone shutout was a seven-inning game) dating to April 2016. The current streak is the second-longest in UK history (see page seven for list) and fourth-longest active streak in Division I-A.
- UK's 2020 schedule is once again exceedingly difficult. The Cats play 31 games against teams that made the 2019 NCAA Tournament and 20 against teams in the preseason top 11.
- · Sophomore INF Austin Schultz posted a 27-game reached base streak last season, just the eighth time a UK player has had streak of at least 25 games since the start of 2012. He has reached in 40 of the past 42 games he's played and 13 straight.
- Junior C/INF Coltyn Kessler has at least one RBI in 10 of his last 12 games and currently has a 19-game reached base safely streak vs. non-conference opponents.
- · Senior 1B/DH T.J. Collett a Coaches Preseason All-SEC honoree is coming off a summer where he won the home run title in the famed Cape Cod League. He has seen 40 percent of his career hits go for extra-bases, including 21 home runs.
- Collett could become the first UK player in nearly 40 years to hit at least 10 home runs in three straight seasons if he reaches that mark in 2020. Jeff Shartzer accomplished that feat from 1979-81.
- The Cats return eight players who had at least 94 at bats and 24 starts in 2019.
- The 2019 recruiting class was ranked No. 17 nationally and saw three MLB draftees opt to attend school, including two-time JUCO All-American and two-time draftee Oraj Anu.

@UKBaseball / 🔘 @kentuckybaseball / 🚺 /UKBaseball





KENTUCKY 2020 ROSTER



				NUMI	ERIC	AL RO	DSTER		ALPHABETI	CAL
No.	Name	Pos.	B/T	Ht.	Wt.	CI.	Hometown/Previous School	28	Oraj Anu	OF
1	John Rhodes	IF/OF	R/R	6-0	200	FR	Soddy Daisy, Tenn./Chattanooga Christian HS	6	Jaden Brown	IF
2	Austin Schultz	IF	R/R	5-9	190	SO	Adams, Neb./Norris HS	36	Ron Cole	RHP
3	Ben Jordan	RHP	L/R	6-9	250	R-SO	Olive Hill, Ky./West Carter HS	34	Carson Coleman	RHP
4	Zeke Lewis	IF	S/R	5-9	165	R-SR	Atlanta, Ga./Mays HS	5	T.J. Collett	1B
5	T.J. Collett	1B	L/R	6-1	220	SR	Terre Haute, Ind./Terre Haute North Vigo HS	20	Braxton Cottongame	LHP
6	Jaden Brown	IF	R/R	6-1	190	FR	Mississauga, Ontario, Canada/St. Marcellinus S.S.	42	Elliott Curtis	IF
7	Drew Grace	IF	R/R	6-0	185	FR	Orwigsburg, Pa./Blue Mountain HS	9	Breydon Daniel	IF/OF
8	Tanner Holen	С	R/R	6-0	190	SR	Manhattan, Kan./Iowa Western CC	35	Cole Daniels	LHP
9	Breydon Daniel	IF/OF	S/R	6-1	210	SR	Bixby, Okla./Seminole State College	31	Alex Degen	RHP
10	Matt Golda	IF	R/R	6-0	190	JR	Acushnet, Mass./Western Oklahoma State	12	Chase Estep	IF
11	Trip Lockhart	RHP	R/R	6-3	190	JR	Lexington, Ky./Lexington Catholic HS	16	Will Gambino	RHP
12	Chase Estep	IF	L/R	6-0	190	FR	Corbin, Ky./Corbin HS	10	Matt Golda	IF
13	Brendan Hord	С	R/R	5-10	210	R-FR	Lexington, Ky./Paul Dunbar HS	7	Drew Grace	IF
16	Will Gambino	RHP	R/R	6-2	215	R-FR	Westmont, N.J./Paul VI Catholic HS	33	Trae Harmon	1B/DH
20	Braxton Cottongame	e LHP	L/L	6-3	205	SO	Hazard, Ky./Perry County Central HS	54	Daniel Harper	RHP
22	Dillon Marsh	LHP	L/L	6-1	220	SO	Elizabethtown, Pa./Lancaster Catholic HS	50	Mason Hazelwood	LHP
25	Coltyn Kessler	C/IF	L/R	6-2	220	JR	High Ridge, Mo./Rockwood Summit HS	37	Cam Hill	OF
28	Oraj Anu	OF	S/R	6-1	235	JR	Orlando, Fla./Wallace-Dothan CC	8	Tanner Holen	С
30	Jaren Shelby	OF	R/R	5-11	200	SR	Lexington, Ky./State College of Florida	13	Brendan Hord	С
31	Alex Degen	RHP	R/R	6-8	200	SO	Readington Township, N.J./Hunterdon Central HS	3	Ben Jordan	RHP
33	Trae Harmon	1B/OF	R/R	6-4	245	SO	Somerset, Ky./Somerset HS	25	Coltyn Kessler	C/IF
34	Carson Coleman	RHP	R/R	6-2	190	R-JR	Lexington, Ky./Lexington Catholic HS	48	Zack Lee	RHP
35	Cole Daniels	LHP	L/L	6-1	240	SO	Ann Arbor, Mich./Saline HS	4	Zeke Lewis	IF
36	Ron Cole	RHP	R/R	6-2	200	FR	Neptune City, N.J./Neptune HS	11	Trip Lockhart	RHP
37	Cam Hill	OF	L/R	5-10	185	R-SO	Georgetown, Ky./Scott County HS	41	Alex Margot	LHP
38	Jimmy Ramsey	RHP	L/R	6-9	250	JR	Tonka Bay, Minn./Minnetonka HS	22	Dillon Marsh	LHP
39	Hunter Rigsby	RHP	R/R	6-4	220	SO	Mount Vernon, Ky./Rockcastle County HS	44	Jared Payne	С
41	Alex Margot	LHP	L/L	6-4	200	FR	Collingswood, N.J./Collingswood HS	38	Jimmy Ramsey	RHP
42	Elliott Curtis	IF	L/R	6-0	205	SR	Waterloo, Ontario, Canada/Columbia State CC	1	John Rhodes	IF/OF
44	Jared Payne	С	R/R	6-0	195	FR	New Cumberland, Pa./Red Land HS	39	Hunter Rigsby	RHP
46	Sam Wibbels	RHP	R/R	6-1	205	FR	Hastings, Neb./Hastings Senior HS	2	Austin Schultz	IF
48	Zack Lee	RHP	R/R	6-4	200	FR	Effingham, III./Effingham HS	30	Jaren Shelby	OF
49	Cole Stupp	RHP	R/R	6-4	195	FR	Milton, Ga./Milton HS	49	Cole Stupp	RHP
50	Mason Hazelwood	LHP	L/L	6-5	205	JR	Salvisa, Ky./Mercer County HS	46	Sam Wibbels	RHP
54	Daniel Harper	RHP	R/R	6-4	225	JR	Fairway, Kan./Bishop Miege HS			

COACHING STAFF

Assistant Coach/Pitching: Dan Roszel, #15 (North Florida, 2000)
Assistant Coach/Recruiting Coordinator: Will Coggin, #17 (Mississippi State, 2010)

Volunteer Assistant Coach: Todd Guilliams, #29 (Eastern Kentucky, 1988) Director of Operations: Brock Doud

PRONUNCIATION GUIDE

Oraj Anu O-raj Uh-new
CollettCaw-LET
Degen Deeg-in
Estep E-step
Guilliams GWILL-yums
Jaren Jare-in
Holen
Margot Mar-got
Mingione Min-G-own
Zeke Zeek



2020 RADIQ/TV SPOT CHART



JOHN RHODES



BREYDON DANIEL



COLTYN KESSLER



2

З **AUSTIN SCHULTZ BEN JORDAN**



ZEKE LEWIS



T.J. COLLETT



16

WILL GAMBINO



20

35

BRAXTON COTTONGAME


JADEN BROWN



TANNER HOLEN




DILLON MARSH



RON COLE



37



49

COLE STUPP



28

38

50

Mason

HAZELWOOD

ORAJ ANU



30

39

JAREN SHELBY

12

CHASE ESTEP





TRAE HARMON

34 **CARSON COLEMAN**



SAM WIBBELS

31



ALEX DEGEN

ALEX MARGOT



ELLIOTT CURTIS







NICK MINGIONE HEAD COACH

DAN ROSZEL ASSISTANT COACH

















DANIEL HARPER













2020 QUICK FACTS

University of Kentucky

.ocation: Lexington, Ky	
ounded:	5
inrollment:	7
lickname:	\$
Colors:	e
Conference: Southeastern (Eastern Division))
President:)
aculty Representative:	<
(Philadelphia College of Pharmacy and Science, 1970))

Coaching Staff

Head Coach:	Nick Mingione (Embry-Riddle, 2000)
Career Record:	
Record at UK:	
Best Time to Call:	Contact SID
Assistant Coach: Da	an Roszel, 1st season (North Florida, 2000)
Assistant Coach: Will C	Coggin, 1st season (Mississippi State, 2010)
Volunteer Assistant Coach: Todo	d Guilliams, 4th season (E. Kentucky, 1988)
Director of Operations:	Brock Doud
Director of Communications/PR: .	
matt.may@uky.edu; (8	59) 806-7463 (cell); (859) 257-8504 (office)

2019 Review

Overall Record:
Home:
Away:
Neutral:
Conference Record:
Home:
Away:
Conference Finish:Seventh in SEC East

History

All-Time Record:	1,942-1,850-25 (.512)
All-Time Conference Record:	729-973-8 (.446)
All-Time Conference Tournament Record:	
Conference Tournament Titles:	none
Conference Titles:	
NCAA Tournament Appearances:	nine
NCAA Tournament Record:	
Super Regional Appearances:	
College World Series Appearances:	none

Facility

Stadium: Kentucky Proud	Park
First Year:	2019
Capacity:	,000,
Dimensions:	-320
Record	516)

2020 Outlook

Lettermen Returning/Lost	I
Redshirts Eligible 3	3
Starters Returning/Lost8 (6 positional, 2 pitchers) / 6 (5 positional, 1 pitcher)	
Newcomers)

Top Returning Position Players (2019 stats)

1B T.J. Collett (Sr.)	.259, 26 R, 8 2B, 10 HR, 40 RBI, .834 OPS
C/IF Coltyn Kessler (Jr.)	.297, 28 R, 12 2B, 5 HR, 29 RBI, .857 OPS
IF Austin Schultz (So.) 265,	25 R, 7 2B, 2 HR, 27 BB, 10 SB, .769 OPS
OF Jaren Shelby (Sr.)	2 R, 10 2B, 6 HR, 35 RBI, 13 SB, .822 OPS

Top Returning Pitchers (2019 stats)

RHP Carson Coleman* (R-Jr.) 2-5, 5.14, 5 SV, 23 app., 28.0 IP, 24 H, 36 K LHP Mason Hazelwood (Jr.). 2-3, 3.92, 13 app., 39.0 IP, 27 H, 39 K RHP Trip Lockhart (Jr.). 1-1, 4.55, 19 app., 1 SV, 29.2 IP, 30 H, 25 K *Drafted in 33rd round by Tampa Bay

Players Lost to MLB Draft (2019 stats)

LHP Zack Thompson* (1st Rd.) 6-1, 2.40, 90.0 IP, 59 H, 130 K *2019 All-American

Redshirts Eligible

RHP Will Gambino (RFr.) C Brendan Hord (RFr.) 1B/OF Justin Olson (RFr.), expected to miss 2020 season due to injury

Newcomers Selected in 2019 MLB Draft

OF Oraj Anu (16th Round, Boston), Junior, Orlando, Florida RHP Sam Wibbels (36th Round, Washington), Freshman, Hastings, Nebraska IF Jaden Brown (40th Round, Washington), Freshman, Mississauga, Ontario

Additional Newcomers

OF Chase Bryan, Junior (White Hall, Arkansas) RHP Ron Cole, Freshman (Neptune City, New Jersey) RHP Harrison Cook, Freshman (Solon, Iowa) IF Chase Estep, Freshman (Corbin, Kentucky) IF Matt Golda, Junior (Bradenton, Florida) IF Drew Grace, Freshman (Orwigsburg, Pennsylvania) RHP Zack Lee, Freshman (Effingham, Illinois) LHP Alex Margot, Freshman (Collingswood, New Jersey) C Jared Payne, Freshman (New Cumberland, Pennsylvania) IF/OF John Rhodes, Freshman (Soddy Daisy, Tennessee) RHP Cole Stupp, Freshman (Milton, Georgia) LHP Jake Tate, Freshman (Louisville, Tennessee)







Support Staff

Mitch Barnhart, Athletics Director Jason Cummins. AD for Baseball

Nicole Bianco, Nutrition

Tricia Brooks, Administrative Assistant Ryan DeVriendt, Strength & Conditioning Coach Dick Gabriel, UK Sports Network Scott Geisinger, Game Operations Greg Gorham, UK Sports Video Matt Hall, Videoboard Darren Headrick, Voice of UK Baseball Greg Herbert, Marketing Elliott Hess, UK Photo Aaron Hogue, FCA Dr. Robert Hosey, M.D., Team Physician Matthew Huether, Student Manager Brandon Kolditz, Creative Services Tim Letcher, UKAthletics.com Brad Link, Kentucky Proud Park PA Announcer Dr. Scott Mair, M.D., Team Physician Cliff Matekovich, SEC Network/UK Video Bryan Minrovic, Tickets Jeff Poole, Head Equipment Manager Kendall Roller, Student Manager Connor Scheitzach, Student Manager Tyler Schwalbach, Student Manager Jake Scott, Director of Player Development Kevin Sergent, Compliance Nick Simone, Student Manager Rob Slowik, Graduate Athletic Trainer Robbie Spagnola, Student Manager Troy Squires, Graduate Student Manager Michael Stone, Director of Academic Services Jason Thompson, Facility Operations Josh Walker. Athletic Trainer Chet White, UK Photo Brandon Wickey, SEC Network

MEDIA INFORMATION

CREDENTIALS

If you have a 2019-20 football or men's basketball season credential it is valid for home baseball games. All other media credential requests should be submitted at least 24 hours prior to home games. Credentials can be picked up the day of a game at the Will Call window at Kentucky Proud Park. Requests should be made through the athletics communications and public relations office by contacting Matt May.

Media may enter the ballpark via the left field gate or main gate behind home plate. Parking is available in the Purple Lot adjacent to the softball/soccer complex at the end of Wildcat Court.

PRESS BOX/RADIO/TV

The Kentucky Proud Park press box sits above the grandstand on level two. You must display credential for entry. There is limited seating in the Press Box with the majority of media seats available on a first-come, first-serve basis. Radio and TV booths are on this level as well. There is a media/photo work room adjacent to the press box.

MEDIA SERVICES

Final box scores will be available shortly following each game. UK ACPR will send postgame summaries, notes, photos (when available) and box scores via email and via UKathletics.com. Season stats will be updated online as quickly as possible.

POSTGAME INTERVIEWS

Interviews with players and coaches are conducted on the field following each game. Please let Matt May or a member of the UK ACPR staff know of any postgame interview requests and we will coordinate for you. For assistance in locating any member of the Kentucky team, find Matt May for help. For assistance with opposing players and coaches, please see the visiting team SID.

PRACTICE/INTERVIEWS

Practices are typically in the afternoon with the exception of Mondays (off day). Head coach Nick Mingione is available for interviews weekday mornings except Mondays, as well as before/after practice and postgame. Players are available for interviews before practice on Tuesday, Wednesday and Thursday. <u>DUE TO NCAA</u> TIME MANAGEMENT REGULATIONS, PLAYER INTERVIEW REQUESTS MUST BE TURNED IN BY SUNDAY AT 5 P.M. FOR THE FOLLOWING WEEK. Please arrange all interviews through the UK ACPR of-fice and baseball contact Matt May. PLEASE DO NOT REACH OUT DIRECTLY TO PLAYERS ON SOCIAL MEDIA.

PHOTOGRAPHS

Photographs and headshots are made available to the media for publication use. To obtain photos of any Wildcat player, please contact Matt May in the UK ACPR office. Please credit "UK Athletics" in any usage.

During games, photographers and videographers may shoot from anywhere on the Kentucky Proud Park concourse, terraces and grass berms, provided <u>NO SPECTATOR'S SIGHTLINE IS BLOCKED</u>. Dedicated photo/video areas have been established on each side of the concourse level near where the terrace and berm meet. NEW FOR 2020, THE PHOTO WELLS AT THE END OF EACH DUGOUT WILL BE RE-STRICTED TO INSTITUTION STAFF AND TELEVISION. A photo/video stadium map will be available in the press box for reference.

INTERNET ACCESS (*NEW FOR 2019*)

• There are several options for wireless internet access. Anyone can self-register and connect to ATH-GUEST, which is good for 90 days.

• You also can connect to the ATHMEDIA network at KPP, which requires a unique username and password. This username and password will be valid for the entire season (also, if you have already completed this process for another UK sport, you will not need to do so again), so you should only have to connect once. In order to receive a username and password to access wifi, please provide the following information for yourself to matt.may@uky.edu.
 Info Needed: First Name, Last Name, email address, cell phone number.

 How to log in with your username and password: When you arrive at KPP, connect to the ATHMEDIA network. If your Internet browser does not open automatically, open your preferred Internet browser, go to www.uky.edu and type in your unique username and password to connect. This username and password can connect up to three devices. For more information, see a member of UK ACPR.

LIVE STATS

Live, in-game statistics and play-by-play is available via StatBroadcast. To access live game stats go to: kentucky statbroadcast.com. There is a passcode to view games this season, which will be posted in the press box.

ON THE WEB

Updated results, statistics, game notes, 2020 Record Book and 2020 Season Guide are available 24 hours a day on the official website of Kentucky athletics, www.UKathletics.com. Player bios and additional information on the program also is available online.





WEEK 1 SCHEDULE FOR KENTUCKY BASEBALL						
MONDAY - 10	TUESDAY - 11	WEDNESDAY - 12	THURSDAY - 13	FRIDAY - 14	SATURDAY - 15	SUNDAY - 16
Off	Practice	Practice	Travel to TCU Practice	at TCU 7 p.m. HFTV (Free)	at TCU 3 p.m. HFTV (Free)	at TCU 1:30 p.m. HFTV (Free)

KEEPIN' IT 100

Kentucky fans have quickly created a bond with **Nick Mingione**, whose infectious and unrelenting enthusiasm and down-to-earth personality has earned legions of new fans. Although it is certainly an ingredient in Mingione's on-field success, getting the best out of his players has been the biggest factor in the success he's achieved everywhere he's been...In 17 years of coaching the teams he's been involved with have averaged 38 victories a year and advanced to the postseason 10 times with two national runner-up finishes.

Mingione had a brilliant playing career at Embry-Riddle - he ranks 10th on its career hits list - where he helped lead the program to 154 victories and three NAIA World Series appearances in three seasons as an assistant. When he arrived at Kentucky in 2006 he was immediately part of what is still the Cats' only SEC championship club, then smelled success at Mississippi State before returning to the one place he had always wanted to be a head coach - UK. First season, first Super Regional appearance for the Cats.

With 103 career wins and 39 in SEC play, Mingione is the winngest UK coach during the first three seasons of his tenure:

HEAD COACH	WINS	SEC
NICK MINGIONE (2017-19)	103	39
John Cohen (2004-06)	97	34
Keith Madison (1979-81)	92	34

COGGIN, ROSZEL JOIN COACHING STAFF

The UK coaching staff has a new look to it this season with the additions of Will Coggin and Dan Roszel as assistant coaches, the first changes to Mingione's staff during his tenure in Lexington. Coggin will work in concert with volunteer assistant coach Todd Guilliams on the hitting side of things, as well as serve as the recruiting coordinator, while Roszel is the pitching coordinator.

Roszel has a long-established track record of excellence, which includes mentoring 30 pitchers who have signed professional contracts, 11 who have made the major leagues and a pair of Top 15 overall MLB draft picks in Jeff Hoffman and Boston Red Sox star Chris Sale. He spent the past nine seasons at East Carolina, where the Pirates finished in the nation's top 50 in ERA seven times.

Coggin spent time with Mingione at Mississippi State and has proven to be a winner at every stop of his playing and coaching career. The Mississippi native has worked with 2017 SEC Player of the Year Brent Rooker, SEC all-time hits leader Jake Mangum, and current big-leaguers Nate Lowe and Myles Straw as part of 38 draft picks in relatively short coaching career that began as a student assistant with the Bulldogs in 2009.

BIGGIE BOX

One of the pillars of UK's offense is working its game goals in search of the big inning - "Biggie Box" - which is defined as any inning where the Cats put four or more runs on the scoreboard. The approach has been so effective the lineup has opened its "Biggie Box" 88 times since Mingione took over (37 in 2017 and 31 in 2018) and recorded 20 such innings last season. The Cats also are 76-16 under Mingione when scoring six or more runs. (See page 9 for chart on 2019 big innings)

MINGIONE VS. ALL OPPONENTS

MINGIONE VS. ALL OF	PONENTS
OPPONENT	RECORD
Alabama	
Arkansas	1-5
Auburn	
Austin Peay	
Boston College	
Canisius	
Cincinnati	
Delaware	
Eastern Kentucky	
Evansville	
Florida	
Georgia	
Houston	
Indiana	
Liberty	
Lipscomb	
Louisiana	
Louisville	
LSU	
Miami (Ohio)	
Michigan	
Middle Tennessee	
Mississippi State	
Missouri	
Morehead State	
Murray State	
North Carolina	0-3
North Carolina State	
Northern Kentucky	
Oakland	
Ohio	
Old Dominion	
Ole Miss	
Sam Houston State	
South Carolina	6-5
Southern Illinois-Edwardsville	1-0
St. Joseph's	1-0
Tennessee	4-5
Tennessee-Martin	
Texas A&M	
Texas Tech	
UC-Santa Barbara	
USC Upstate	
Vanderbilt	
Western Carolina	
Western Kentucky	
Wofford	
Wright State	
Xavier	
TOTALS:	103-74
(*2020 opponents in bold)	
(· · · · / P · · · · · · · · · · · · · ·	





WILDCATS RECORD WHEN...

WILDCATS		
	<u>2019</u>	MINGIONE
Record		
Home		
Away Neutral	10-14 0_0	31-40 7_4
SEC		
Home		
Road		
Non-Conference		
Home		
Road		
Neutral Non-Power Five		
Postseason		
Day games Night games	17-16	64-42
Night games	9-13	39-32
0	4.0	40.44
One-run games Two-run games		10-14
Five+-run games		10-10 52-27
Extra-inning games	0-2	
In shutouts	4-0	9-1
Scoring first	19-12	70-33
Opponent scores first		33-43
Scoring 10 or more runs		44-2
Allowing 10 or more runs		1-23
Scoring six runs or more Scoring four runs or less		
Allowing four runs or less		76-12
Allowing four runs or less Hitting home run(s)	16-17	74-47
l Allowing home run(s)		46-56
Out-hitting an opponent	23-3	
Out-hit by opponent Matching opponents hits		11-53
Matching opponents hits		3-1
vs. LHP	11_8	37-20
vs. RHP	15-21	
Leading after seventh inning		
Trailing after seventh inning	4-23	11-61
Tied after the seventh inning Decided in the last at bat	1-1	4-4
Decided in the last at bat		10-9
Not committing an error Committing two or more erro		43-10
	15 Z-14	17-32
vs. Top 25	4-22	32-46
vs. Top 10		13-27
On Sunday		23-15
On Monday		
On Tuesday		22-6
On Wednesday On Thursday		9-4
On Friday		26-20
On Friday On Saturday		
In February		16-9
In March	11-9	38-19
In April		28-24
In May		21-21
In June		
In 1st Base Dugout In 3rd Base Dugout	19-24	30-36
UNI WATCH		
HOME		
White top/White pants/Blue c	ap 3-2	18-6
Blue top/White pants/Blue ca	p 3-3	19-6
Blue top/Pinstripe pants/Blue Blue top/White pants/Black c	e cap 0-2 an 0-0	2-2 1_0
Black top/White pants/Black	can 1-2	8-5
Black top/White pants/Blue c	ap 0-0	1-0

Decided in the last at bat	3-4	
Not committing an error	. 13-1	
Committing two or more errors	2-14	
•		
vs. Top 25		
vs. Top 10	. 4-13	
On Sunday		
On Monday	0-0	1-0
On Tuesday		
On Wednesday		
On Thursday		
On Friday		
On Saturday		
In February		
In March	11-9	38-19
In April	. 6-10	
In May		
In June	0-0	
In 1st Base Dugout		
In 3rd Base Dugout	19-24	
UNI WATCH		
HOME		
White top/White pants/Blue cap	3-2	
Blue top/White pants/Blue cap	3-3	
Blue top/Pinstripe pants/Blue cap	0-2	
Blue top/White pants/Black cap		
Black top/White pants/Black cap.		
Black top/White pants/Blue cap	0-0	1-0
Black top/Pinstripe pants/Black cap	2_0	2_0
Creams/Blue cap		
Pinstripes/Blue cap		
		• • •
ROAD		
Gray top/Gray pants/Blue cap	1-3	12-14
Gray top/Gray pants/Black cap		
Blue top/Gray pants/Blue cap	4-6	12-16
Black ton/Gray pants/Black can	4.3	6-12
Black top/Gray pants/Blue cap	0-0	1-0
Black top/Gray pants/Black cap Black top/Gray pants/Blue cap	4-3 0-0	6-12 1-0

PRODUCTION AT THE PLATE

Kentucky's offense has been one of the nation's elite the past three seasons under Mingione and his staff, in particular renowned hitting guru Todd Guilliams. The Cats have been a devastating offensive club under Guilliams' direction, leading the SEC in a total of 14 offensive statistical categories, while also producing five All-Americans.

CATEGORY	THREE-YEAR TOTAL
Batting Average	.290
Runs per game	6.7
On-Base Percentage	.394
Slugging Percentage	.466
OPS	.860
Extra-Base Hits	596

In 2018, UK led the SEC in home runs per game, slugging percentage, on-base percentage, scoring, doubles per game and sacrifice bunts, while ranking in the nation's top 20 in five of those six categories - and top 10 in three. In 2017, the Cats registered the most hits in a single-season (706) in UK history and ranking near the top of the single-season charts in numerous other categories. The offense also ranked in the top 12 nationally in doubles (2nd), hits (4th), hit by pitches (4th), on-base percentage (7th), walks (10th), sacrifice bunts (10th), slugging percentage (11th) and batting average (12th).

YOU CAN PUT IT ON THE BOARD

UK enters the 2020 season with a streak of 119 consecutive games without being shutout, the second-longest such mark in school history. In fact, the Cats have scored in 195 consecutive nine-inning games, the lone exception being a loss to LSU in the 2017 SEC Tournament that was halted after seven innings.

CONSECUTIVE GAMES STREAKS W/O BEING SHUTOUT

GAMES	YEARS
124	1997-99
119*	2017-
105	2003-05
94	1958-62
94	1993-95
* 195 of the past 196	games

LONGEST ACTIVE SCORING **STREAKS IN DIVISION I**

The 119-game streak currently is the fourth-longest in Division I:

- 1. Eastern Kentucky 160
- 2. Oklahoma State 135
- 3. New Orleans 125
- 4. KENTUCKY 119

CATS LEAD THE SEC IN WEEKLY HONORS

Although the strength of our TEAM is our TEAM, the Cats have had standout individual performances that have caught the attention of observers across the country and in the SEC offices. Since the beginning of the 2017 season, UK players have been named either SEC Player or Pitcher of the Week fourteen times, the most for any school in the conference.

TEAM	HONORS
KENTUCKY	14
LSU	10
Auburn	9





Player	Doubles 2019 (career)	Triples 2019 (career)	Home Runs 2019 (career)	Totals 2019 (career)
T.J. COLLETT	8 (12)	1 (1)	10 (21)	19 (34)
Elliott Curtis	6 (6)	0 (0)	2 (2)	8 (8)
BREYDON DANIEL	6 (6)	1 (1)	7 (7)	14 (14)
TRAE HARMON	1 (1)	0 (0)	0 (0)	1 (1)
CAM HILL	10 (10)	0 (0)	1 (1)	11 (11)
COLTYN KESSLER	12 (13)	1 (1)	5 (5)	18 (19)
Zeke Lewis	4 (5)	0 (0)	2 (2)	6 (7)
Jaren Shelby	10 (10)	0 (0)	6 (6)	16 (16)
AUSTIN SCHULTZ	7 (7)	0 (0)	2 (2)	9 (9)
TOTALS	64 (70)	3 (3)	35 (46)	102 (119)

ON-BASE MACHINE

Sophomore infielder Austin Schultz was a catalyst at the top of the lineup last season as a rookie, using his combination of hitting ability and patience at the plate to find his way onto the bases. In fact, there have been only eight instances since the beginning of 2012 where a UK player has reached base safely in at least 25 consecutive games. Schultz is the only freshman to have accomplished the feat during that time.

- 44 Tristan Pompey (2017-18)
- 35 Luke Becker (2018)
- 32 AJ Reed (2014)
- 29 AJ Reed (2013-14)
- 28 Gunnar McNeill (2016)
- 27 AUSTIN SCHULTZ (2019)
- 25 Kole Cottam (2018)

Schultz enters the 2020 season having reached base safely in 40 of his past 42 games, including a current 13-game streak. In 2019, he batted .265 with a .409 on-base percentage and 10 stolen bases in 44 games but was even better in SEC play, hitting .297 with team highs in doubles (six), walks (11) and hit by pitch (six).

COLLETT'S COMMUNITY SERVICE

One of the tenets of Mingione's philosophy for the UK progam is that young men in it are students first, people second an players third. Senior 1B T.J. Collett was honored for the person part of that by being named to both the 2018 and 2019 SEC Community Service Teams. He also was recently inducted, along with Carson Coleman, into UK's prestigious Frank G. Ham Society of Character.

Collett, who hails from Terre Haute, Indiana, is heavily involved with the NEGU/Jessie Rees Foundation, whose mission is connecting with families of young cancer patients, bringing awareness to their stories, offering them a network of helpful resources and sending the entire family encouragement throughout their journey. NEGU, which stands for Never Ever Give Up, has worked with Collett on bringing children and their families to UK home baseball games to experience pregame activities on the field and in the dugout, as well as be announced during the game. As part of his work with NEGU, Collett has spearheaded an effort where members of the UK baseball team delivery Joy Jars to young cancer patients. The jars are stuffed with toys, games, and other things to brighten patients' days while fighting the disease. More information on NEGU can be found at negu.org.

MULTI-HIT GAMES

PLAYER	2019	CAREER
T.J. COLLETT	12	22
JAREN SHELBY	13	13
COLTYN KESSLER	11	12
ELLIOTT CURTIS	11	11
CAM HILL	10	10
BREYDON DANIEL	9	9
AUSTIN SCHULTZ	6	6
Zeke Lewis	3	4

MULTI-RBI GAMES								
2019	CAREER							
10	22							
10	10							
6	6							
5	5							
3	3							
3	3							
1	1							
1	1							
1	1							
	2019 10 10 6 5 3							

CURRENT HIT/REACH BASE STREAKS

(listed alphabetically; *career)								
PLAYER	LONGEST*	CURRENT	REACH SAFE					
COLLETT	13	-	-					
CURTIS	5	-	10					
DANIEL	4	-	-					
HARMON	1	1	1					
HILL	4	1	1					
Kessler	11	-	13					
Z. Lewis	4	2	2					
Shelby	5	-	4					
SCHULTZ	8	-	13					



KENTUCKY PROUD PARK

Kentucky baseball moved into a new home for the 2019 season, opening the \$49 million Kentucky Proud Park, a state-of-the-art facility immediately considered one of the top facilities in all of college baseball. The Wildcats won their first game in their new home, defeating Eastern Kentucky, 7-3, on Feb. 26, 2019.

The stadium features permanent seating for nearly 2,500 fans with additional space on grass berms to accommodate 5,000 fans for regular season games. Beyond the outfield wall, temporary bleachers can be installed for NCAA Tournament games to bring the seating capacity to more than 7,000. Fan amenities also include suites and a new club area.

The team areas were a priority and give our players and coaches everything they need to compete at a high level in a single location. The facility features a team lounge, locker room, training area, indoor hitting and pitching areas, and coaching offices, as well as a recruiting room. All spaces are either new to UK baseball or significantly larger than previous ones.

The playing surface is the AstroTurf® Rootzone Diamond Blend, which will allow the team to maximize usage in all weather conditions. The pitcher's mound will remain dirt.

The video board that looms large beyond the right-centerfield wall measures 48 feet wide by 30 feet tall, making it the eighth-largest in college baseball.

The name is a tribute to farmers and businesses of the Commonwealth of Kentucky and the Big Blue Nation. Kentucky Farm Bureau secured the rights to name the stadium from JMI Sports, UK Athletics' multimedia rights partner. In turn, Kentucky Farm Bureau elected to name the stadium for Kentucky Proud, the state's official agricultural marketing program housed at the Kentucky Department of Agriculture. No state taxpayer dollars were used in funding the agreement. The Kentucky Proud program is funded through the generosity of the Kentucky Agricultural Development Fund. The fund is directed by the Kentucky Agricultural Development Board and administered by the Governor's Office of Agricultural Policy.









2019 **SPLITS**

	G	AVG.	R	н	2B	3B	HR	RBI	BB	К	SB
OVERALL	55	.252	307	452	98	5	58	263	218	527	85
SEC	30	.235	118	228	41	1	29	107	90	309	29
NON-SEC	25	.273	189	224	57	4	29	156	128	218	56
HOME	31	.253	176	249	45	3	33	147	136	286	53
AWAY	24	.255	131	249	4J 53	2	25	147	82	200	32
NEUTRAL	24	.231	131	203	55	2	25	110	02	241	32
DAY	34	.257	191	286	56	2	37	168	135	335	61
NIGHT	21	.244	116	166	42	3	21	95	83	192	24
WINS	26	.289	194	239	58	2	32	162	129	221	54
LOSSES	29	.221	113	213	40	3	26	101	89	306	31
	-										
FEBRUARY	8	.261	58	72	20	1	8	44	35	77	24
MARCH	20	.256	123	170	31	1	22	105	99	193	36
APRIL	16	.254	76	132	30	2	23	70	47	159	14
MAY	11	.234	50	78	17	1	5	44	37	98	11

ALL RHODES LEAD TO LEXINGTON

UK coach Nick Mingione isn't big on hyperbole so when both he and hitting guru Todd Guilliams talk about the talent of freshman infielder/outfielder John Rhodes you're bound to pay a little closer attention. Rhodes, a 6-foot, 200-pounder from the Chattanooga, Tennessee area is an athletically-built five-tool player with a big future.

"John Rhodes is special," Mingione said. "He's a guy I think we're going to be sitting here looking back one day going, 'Wow, that's one of the better players we've had come through here."

Rhodes flashed his prodigious talent last summer when he tore up the Perfect Game Collegiate Baseball League despite being just weeks removed from high school. He was named the Most Valuable Player of the league's all-star game and the No. 11 overall prospect in the collegiate summer league after hitting .316 with 24 runs, 24 RBI, 15 extra-base hits and six steals in 36 games.

RUN, CATS, RUN

In the first year of Kentucky Proud Park, a more spacious home venue than Cliff Hagan Stadium, the Cats played to its identity, running at every opportunity on the way to 85 stolen bases for the season. That total is the seventh-highest dating to 1985 and the third-most in the past 23 seasons, with four different Cats swiped at least 10 bags. The coaching staff contends the 2020 team is the fastest team they've been a part of and will continue to heavily incorporate it in the gameplan.

Outfielder Jaren Shelby put his speed tool on display last season when he stole five bases against Eastern Kentucky in the first game ever played at Kentucky Proud Park. The five steals were the most for any SEC player in 25 years, dating back to 1994 when Vanderbilt's Boomer Whipple swiped five against Western Kentucky. Shelby stole second, third and home in the fifth inning against EKU and then second and third again an inning later.

MOST STOLEN BASES (SEASON)						
	STEALS	SEASON				
1.	142	1996				
2. 3.	135	1995				
3.	120	2010				
4.	97	2000				
5.	93	1988				
6.	88	1990				
7.	85	2019				



THE BIG INNING (2019)

(*4 or more runs scored)		
OPPONENT	INNING	RUNS
at Austin Peay	8	4
at Austin Peay	3	6
at Austin Peay	8	6
at Texas Tech	5	4
vs. Northern Kentucky	9	4
vs. Canisius	7	5
vs. Canisius	8	4
vs. Middle Tennessee	7	6
vs. SIU-Edwardsville	8	4
vs. Western Kentucky	1	4
vs. Western Kentucky	7	6
vs. Xavier	3	6
vs. Xavier	5	6
vs. Georgia	8	4
at Lipscomb	8	4
vs. Louisville	2	4
at Western Kentucky	8	4
at Florida	5	4
vs. Michigan	5	4
vs. Vanderbilt	7	5

	EOTA GOAL	IIIISIARIS
(*6 IP, 3	3 OR FEWER EARNED F	runs)
DATE	PITCHER (#)	IP (H, R-ER, BB, K)
2/27	Hazelwood (1)	6.0 (1, 0-0, 0, 11)
3/1	Thompson (1)	6.0 (6, 2-2, 2, 11)
3/8	Thompson (2)	7.0 (4, 1-1, 0, 9)
3/10	Macciocchi (1)	6.1 (1, 0-0, 0, 7)
3/16	Thompson (3)	6.0 (4, 0-0, 2, 9)
3/22	Thompson (4)	6.0 (7, 3-3, 1, 9)
3/26	Hazelwood (2)	6.0 (1, 0-0, 1, 7)
3/29	Thompson (5)	9.0 (2, 0-0, 4, 13)
4/6	Thompson (6)	6.0 (5, 3-1, 0, 6)
4/14	Thompson (7)	6.0 (5, 2-2, 5, 8)
4/18	Ramsey (1)	6.0 (3, 1-1, 3, 7)
4/27	Thompson (8)	9.0 (3, 1-0, 4, 11)
5/5	Thompson (9)	6.1 (5, 3-3, 6, 11)
5/12	Thompson (10)	6.0 (3, 2-2, 1, 8)

2019 OLIALITY STADTO


2019 SAVES						
DATE	PITCHER (#)	OPPONENT				
3/2	Coleman (1)	Canisius				
3/8	Ramsey (1)	MTSU				
4/5	Coleman (2)	Missouri				
4/14	Coleman (3)	Ole Miss				
4/14	Harper (1)	Ole Miss				
5/5	Coleman (4)	Arkansas				
5/7	Lockhart (1)	Indiana				
5/14	Coleman (5)	Michigan				
		-				





WHEN WAS THE LAST TIME...

	VS. No. 1 FLORIDA (2016)
Won a series vs. a No. 1 ranked foe: Won a Series vs. a Top 5 Foe:	vs. No. 3 Texas Tech, 2-1 (March 9-11, 2018)
Won a Series vs. a top 3 toe. Won a Series vs. Team ranked no. 6-10:	at No. 10 Ole Miss, 2-1 (April 12-14, 2019)
Won a Series vs. Team ranked no. 0-10. Won a Road Series vs. Ranked Opponent:	at No. 10 OLE MISS, 2-1 (APRIL 12-14, 2019) at No. 10 OLE MISS, 2-1 (APRIL 12-14, 2019)
Swept a Home Series (Three or more games):	vs. Middle Tennessee (March 8-10, 2019)
SWEPT A ROAD SERIES (THREE OF MORE GAMES):	at Austin Peay (February 15-17, 2019)
Recorded a Triple Play:	vs. Louisville (April 18, 2017; 7-6-2)
PLAYED AN EXTRA-INNING GAME:	10 INNINGS, VS. No. 4 GEORGIA; L, 8-10 (March 30, 2019)
Scored 20 or more runs in a game:	20, AT XAVIER (MARCH 20, 2018)
HIT SIX HOME RUNS IN A GAME:	at Western Kentucky (April 23, 2019; Bowling Green Ballpark)
HIT SEVEN HOME RUNS IN A GAME:	AT XAVIER (MARCH 20, 2018)
HIT FOUR HOME RUNS IN AN INNING:	8th, vs. Dayton (Feb. 21, 2016)
Drew 10 or more walks in a game:	10, vs. Canisius (March 2, 2019)
GOT HIT BY 10 OR MORE PITCHES IN A GAME:	10, vs. Monmouth (March 6, 2010) * TIED NCAA RECORD
HIT BY THREE OR MORE PITCHES IN A GAME (PLAYER):	Ryan Shinn (3, at Texas Tech, Feb. 24, 2019)
STOLE EIGHT BASES IN A GAME:	at Auburn (April 25, 2010)
TIED A GAME:	vs. LSU (March 25, 2007)
LED OFF A GAME WITH A HOME RUN:	Austin Schultz (at Missouri, April 7, 2019)
LED OFF A GAME WITH A TRIPLE:	Austin Cousino (vs. Georgia, March 31, 2013)
HIT A GRAND SLAM:	TRISTAN POMPEY (VS. MURRAY STATE, MAY 15, 2018)
HIT A WALK-OFF HOME RUN:	Ryan Shinn (vs. Middle Tennessee, Two-Run HR, March 10, 2019)
HIT AN EXTRA-INNING, GAME-WINNING HOME RUN:	Dorian Hairston (vs. South Carolina, May 8, 2016)
HIT TWO HOME RUNS IN A GAME:	Ryan Johnson (at Western Kentucky, April 23, 2019)
HIT TWO HOME RUNS IN AN INNING:	AJ REED (VS. ST. JOSEPH'S, FEB. 21, 2014)
HIT FIVE HOMERS IN A THREE-GAME SPAN:	AJ REED (FEB. 21-23, 2014)
HIT THREE HOME RUNS IN A GAME:	Ryan Johnson (at Western Kentucky, April 23, 2019)
HIT A NINTH-INNING, PINCH-HIT HOMER'	Riley Mahan (at LSU, March 29, 2015)
HIT A HOME RUN ON HIS BIRTHDAY:	Luke Becker (vs. South Carolina, April 8, 2018)
HAD A WALK-OFF WIN:	vs. Middle Tennessee, 5-4 (March 10, 2019)
HAD A WALK-OFF HIT (NON-HR):	Dalton Reed, single (vs. Northern Kentucky, Feb. 27, 2019)
HAD A WALK-OFF GRAND SLAM:	Riley Mahan (vs. Alabama, April 9, 2016)
HAD A WALK-OFF WALK:	THOMAS BERNAL (VS. BUFFALO, FEB. 26, 2012)
HIT AN INSIDE THE PARK HOMER:	RILEY MAHAN (AT LSU, VS. APRIL 4, 2015)
HOMERED IN CONSECUTIVE GAMES:	ZEKE LEWIS (VS. TENNESSEE, APR. 20, 2019; AT WESTERN KENTUCKY, APR. 23, 2019)
HOMERED IN THREE CONSECUTIVE GAMES:	T.J. COLLETT (VS. S. HOUSTON ST., MAR. 3; VS. LOUISIANA, MAR. 4; VS. EKU, MAR. 6, 2018)
HOMERED IN THREE CONSECUTIVE SEC GAMES:	T.J. COLLETT (AT OLE MISS, APR. 14 (DOUBLEHEADER), VS. TENNESSEE, APR. 18, 2019)
HOMERED IN FOUR CONSECUTIVE GAMES:	T.J. COLLETT (VS. XAVIER, FEB. 20; VS. OAKLAND, FEB. 23-25, 2018)
HOMERED IN FOUR CONSECUTIVE SEC GAMES:	Riley Mahan (vs. Georgia, May 6-7, vs. Tennessee, May 12-13, 2017)
HOMERED IN FIVE CONSECUTIVE SEC GAMES:	AJ REED (VS. FLORIDA, APRIL 4-6, VS. MISSOURI, APRIL 11-12, 2014)
HOMERED IN CONSECUTIVE AT BATS:	Ryan Johnson (at Western Kentucky, April 23, 2019)
HOMERED IN THREE CONSECUTIVE AT BATS:	Ryan Johnson (at Western Kentucky, April 23, 2019)
HOMERED IN FIRST AT-BAT OF THE SEASON:	Dalton Reed (at Austin Peay, Feb. 15, 2019)
HOMERED FOR FIRST CAREER HIT:	Dalton Reed and Jaren Shelby (at Austin Peay, Feb. 15, 2019)
HOMERED IN FIRST AT-BAT OF THEIR CAREER:	Dalton Reed (at Austin Peay, Feb. 15, 2019)
Homered in first home at bat of their career (GS) :	AJ REED (VS. BUFFALO, FEB. 24, 2012)
HOMERED IN FINAL HOME AT BAT OF THEIR CAREER (GS):	Marcus Nidiffer (vs. LSU, May 16, 2010)
HIT BACK-TO-BACK HOME RUNS (TEAM):	Coltyn Kessler and Ryan Shinn (vs. Arkansas, May 5, 2019)
HIT THREE CONSECUTIVE HOME RUNS (TEAM):	Lance Ray, Braden Kapteyn and Marcus Nidiffer (at Indiana, May 11, 2010)
SCORED FOUR OR MORE RUNS IN A GAME:	Ryan Johnson, 5 (at Western Kentucky, April 23, 2019)
SCORED SIX OR MORE RUNS IN A GAME:	ANDY BURNS (VS. MISSISSIPPI STATE, APRIL 19, 2009)
HAD A HIT IN SEVEN CONSECUTIVE OFFICIAL AT BATS:	Ryan Shinn (at Austin Peay and at Texas Tech, Feb. 17-23, 2019)
HAD FOUR OR MORE HITS IN A GAME:	Ryan Johnson, 4 (at Western Kentucky, April 23, 2019)
HAD FIVE OR MORE HITS IN A GAME:	Riley Mahan (vs. LSU, April 21, 2017)
Had five or more hits in a game: Had six hits in a game:	JT Riddle (vs. Niagara, Feb. 17, 2013)
Had five or more hits in a game: Had six hits in a game: Had five RBI in a game:	JT Riddle (vs. Niagara, Feb. 17, 2013) Kole Cottam (vs. Missouri, April 29, 2018)
HAD FIVE OR MORE HITS IN A GAME: HAD SIX HITS IN A GAME: HAD FIVE RBI IN A GAME: HAD SIX RBI IN A GAME:	JT Riddle (vs. Niagara, Feb. 17, 2013) Kole Cottam (vs. Missouri, April 29, 2018) Micheal Thomas (vs. Ball State, March 8, 2014)
HAD FIVE OR MORE HITS IN A GAME: HAD SIX HITS IN A GAME: HAD FIVE RBI IN A GAME: HAD SIX RBI IN A GAME: HAD SEVEN RBI IN A GAME:	JT Riddle (vs. Niagara, Feb. 17, 2013) Kole Cottam (vs. Missouri, April 29, 2018) Micheal Thomas (vs. Ball State, March 8, 2014) JaVon Shelby (at Georgia, March 20, 2016)
HAD FIVE OR MORE HITS IN A GAME: HAD SIX HITS IN A GAME: HAD FIVE RBI IN A GAME: HAD SIX RBI IN A GAME: HAD SEVEN RBI IN A GAME: HAD EIGHT RBI IN A GAME:	JT Riddle (vs. Niagara, Feb. 17, 2013) Kole Cottam (vs. Missouri, April 29, 2018) Micheal Thomas (vs. Ball State, March 8, 2014) JaVon Shelby (at Georgia, March 20, 2016) Luke Becker (vs. Miami, OH, March 12, 2017)
HAD FIVE OR MORE HITS IN A GAME: HAD SIX HITS IN A GAME: HAD FIVE RBI IN A GAME: HAD SIX RBI IN A GAME: HAD SEVEN RBI IN A GAME: HAD EIGHT RBI IN A GAME: HIT HOME RUNS FROM BOTH SIDES OF THE PLATE:	JT Riddle (vs. Niagara, Feb. 17, 2013) Kole Cottam (vs. Missouri, April 29, 2018) Micheal Thomas (vs. Ball State, March 8, 2014) JaVon Shelby (at Georgia, March 20, 2016) Luke Becker (vs. Miami, OH, March 12, 2017) Ryan Wilkes (vs. Wright State, May 6, 2008)
HAD FIVE OR MORE HITS IN A GAME: HAD SIX HITS IN A GAME: HAD FIVE RBI IN A GAME: HAD SIX RBI IN A GAME: HAD SEVEN RBI IN A GAME: HAD EIGHT RBI IN A GAME: HIT HOME RUNS FROM BOTH SIDES OF THE PLATE: HIT HR LEFTY/RIGHTY IN A SAME WEEK:	JT Riddle (vs. Niagara, Feb. 17, 2013) Kole Cottam (vs. Missouri, April 29, 2018) Micheal Thomas (vs. Ball State, March 8, 2014) JaVon Shelby (at Georgia, March 20, 2016) Luke Becker (vs. Miami, OH, March 12, 2017) Ryan Wilkes (vs. Wright State, May 6, 2008) Zeke Lewis (vs. Tennessee, Apr. 20, Left; at Western Kentucky, Apr. 23, 2019, Right)
HAD FIVE OR MORE HITS IN A GAME: HAD SIX HITS IN A GAME: HAD FIVE RBI IN A GAME: HAD SIX RBI IN A GAME: HAD SEVEN RBI IN A GAME: HAD EIGHT RBI IN A GAME: HIT HOME RUNS FROM BOTH SIDES OF THE PLATE: HIT HR LEFTY/RIGHTY IN A SAME WEEK: STOLE THREE OR MORE BASES IN A GAME:	JT Riddle (vs. Niagara, Feb. 17, 2013) Kole Cottam (vs. Missouri, April 29, 2018) Micheal Thomas (vs. Ball State, March 8, 2014) JaVon Shelby (at Georgia, March 20, 2016) Luke Becker (vs. Miami, OH, March 12, 2017) Ryan Wilkes (vs. Wright State, May 6, 2008) Zeke Lewis (vs. Tennessee, Apr. 20, Left; at Western Kentucky, Apr. 23, 2019, Right) Jaren Shelby (5, vs. Eastern Kentucky, Feb. 26, 2019)
HAD FIVE OR MORE HITS IN A GAME: HAD SIX HITS IN A GAME: HAD FIVE RBI IN A GAME: HAD SIX RBI IN A GAME: HAD SEVEN RBI IN A GAME: HAD EIGHT RBI IN A GAME: HIT HOME RUNS FROM BOTH SIDES OF THE PLATE: HIT HR LEFTY/RIGHTY IN A SAME WEEK: STOLE THREE OR MORE BASES IN A GAME: WALKED FOUR OR MORE TIMES IN A GAME:	JT Riddle (vs. Niagara, Feb. 17, 2013) Kole Cottam (vs. Missouri, April 29, 2018) Micheal Thomas (vs. Ball State, March 8, 2014) JaVon Shelby (at Georgia, March 20, 2016) Luke Becker (vs. Miami, OH, March 12, 2017) Ryan Wilkes (vs. Wright State, May 6, 2008) Zeke Lewis (vs. Tennessee, Apr. 20, Left; at Western Kentucky, Apr. 23, 2019, Right) Jaren Shelby (5, vs. Eastern Kentucky, Feb. 26, 2019) Ryan Johnson (vs. Indiana, May 7, 2019)
HAD FIVE OR MORE HITS IN A GAME: HAD SIX HITS IN A GAME: HAD FIVE RBI IN A GAME: HAD SIX RBI IN A GAME: HAD SEVEN RBI IN A GAME: HAD EIGHT RBI IN A GAME: HIT HOME RUNS FROM BOTH SIDES OF THE PLATE: HIT HOME RUNS FROM BOTH SIDES OF THE PLATE: HIT HR LEFTY/RIGHTY IN A SAME WEEK: STOLE THREE OR MORE BASES IN A GAME: WALKED FOUR OR MORE TIMES IN A GAME: STRUCK OUT 10 OR MORE IN A GAME:	JT Riddle (vs. Niagara, Feb. 17, 2013) Kole Cottam (vs. Missouri, April 29, 2018) Micheal Thomas (vs. Ball State, March 8, 2014) JaVon Shelby (at Georgia, March 20, 2016) Luke Becker (vs. Miami, OH, March 12, 2017) Ryan Wilkes (vs. Wright State, May 6, 2008) Zeke Lewis (vs. Tennessee, Apr. 20, Left; at Western Kentucky, Apr. 23, 2019, Right) Jaren Shelby (5, vs. Eastern Kentucky, Feb. 26, 2019) Ryan Johnson (vs. Indiana, May 7, 2019) Zack Thompson (11, vs. Arkansas, May 5, 2019)
HAD FIVE OR MORE HITS IN A GAME: HAD SIX HITS IN A GAME: HAD FIVE RBI IN A GAME: HAD SIX RBI IN A GAME: HAD SEVEN RBI IN A GAME: HAD EIGHT RBI IN A GAME: HIT HOME RUNS FROM BOTH SIDES OF THE PLATE: HIT HOME RUNS FROM BOTH SIDES OF THE PLATE: HIT HR LEFTY/RIGHTY IN A SAME WEEK: STOLE THREE OR MORE BASES IN A GAME: WALKED FOUR OR MORE TIMES IN A GAME: STRUCK OUT 10 OR MORE IN A GAME: PITCHED A NINE-INNING COMPLETE GAME:	JT Riddle (vs. Niagara, Feb. 17, 2013) Kole Cottam (vs. Missouri, April 29, 2018) Micheal Thomas (vs. Ball State, March 8, 2014) JaVon Shelby (at Georgia, March 20, 2016) Luke Becker (vs. Miami, OH, March 12, 2017) Ryan Wilkes (vs. Wright State, May 6, 2008) Zeke Lewis (vs. Tennessee, Apr. 20, Left; at Western Kentucky, Apr. 23, 2019, Right) Jaren Shelby (5, vs. Eastern Kentucky, Feb. 26, 2019) Ryan Johnson (vs. Indiana, May 7, 2019) Zack Thompson (11, vs. Arkansas, May 5, 2019) Zack Thompson (at Florida, April 27, 2019)
HAD FIVE OR MORE HITS IN A GAME: HAD SIX HITS IN A GAME: HAD FIVE RBI IN A GAME: HAD SIX RBI IN A GAME: HAD SEVEN RBI IN A GAME: HAD EIGHT RBI IN A GAME: HIT HOME RUNS FROM BOTH SIDES OF THE PLATE: HIT HOME RUNS FROM BOTH SIDES OF THE PLATE: HIT HR LEFTY/RIGHTY IN A SAME WEEK: STOLE THREE OR MORE BASES IN A GAME: WALKED FOUR OR MORE TIMES IN A GAME: STRUCK OUT 10 OR MORE IN A GAME:	JT Riddle (vs. Niagara, Feb. 17, 2013) Kole Cottam (vs. Missouri, April 29, 2018) Micheal Thomas (vs. Ball State, March 8, 2014) JaVon Shelby (at Georgia, March 20, 2016) Luke Becker (vs. Miami, OH, March 12, 2017) Ryan Wilkes (vs. Wright State, May 6, 2008) Zeke Lewis (vs. Tennessee, Apr. 20, Left; at Western Kentucky, Apr. 23, 2019, Right) Jaren Shelby (5, vs. Eastern Kentucky, Feb. 26, 2019) Ryan Johnson (vs. Indiana, May 7, 2019) Zack Thompson (11, vs. Arkansas, May 5, 2019)



MLB TRAINING GROUND

Kentucky has made its presence felt in the Major League Baseball Draft the past three years with 24 players selected, including 21 in 2017 and 2018, which was the most of any college program in the country over that span. In Evan White (2017) and Zack Thompson (2019) the Cats have had two first-round selections under coach Nick Mingione. In the last three drafts:

• 13 Wildcats were selected in the first 10 rounds.

• Six were selected in the first five rounds, including first-rounders Evan White (2017) and Zack Thompson (2019).

• The 13 picks in 2018 are the second-most for any school in a single draft since 2006 and tied for an SEC record with Texas A&M (2016) and national champion Vanderbilt (2019).

- The 14 underclassmen drafted during that span earned \$10.435 million in signing bonus money, an average of \$745,358 per player.
- All but one draftee was selected higher than previously selected.
- 15 of the draftees had not previously been drafted.



SHELBY CONTINUES FAMILY TRADITION

When UK began recruiting Jaren Shelby it had history and location on its side. The senior outfielder hailed from Lexington, played his prep baseball just down the street at Tates Creek High School and had spent much of his childhood watching older brothers John III and JaVon putting up big numbers for the Wildcats. The first family of Lexington baseball, which includes patriarch John Shelby, had a deep connection to the blue and white that proved to be too much for Jaren, the youngest brother, to pass up coming out of State College of Florida last season.

Jaren, a former Kentucky Gatorade Player of the Year in 2016, opted to follow in the footsteps of his brothers, both of whom were all-conference players with the Cats. John III played at UK from 2004-06, was on the program's first SEC championship team and served as a student assistant coach in 2018, while JaVon wore blue from 2014-16.

STRENGTH OF SCHEDULE

The Wildcats again will face one of the most difficult schedules in the country with 31 games slated against teams that made the 2019 NCAA Tournament, including 11 against College World Series participants and 20 against teams ranked in the preseason top 11.

The season opens on the road against perennial power TCU and after a 15-game homestand the Cats hit the road for the eighth straight season to open SEC play, drawing defending national champion Vanderbilt in Nashville on March 13-15. They will return home to host Florida on March 20-22 before traveling to 2019 College World Series participant Mississippi State to close out March. In all, 15 of the first 18 conference games are against teams ranked 11th or higher in the preseason polls, there is a non-conference home-and-home series with Louisville and road game at Indiana as well.



OPPONEN	TS IN	THE	PRESEA	SON PC	DLLS
TEAM	BA	D1	USA	PG	BWA
AUBURN	13	8	9	6	10
Florida	4	4	10	13	8
Georgia	7	5	4	10	4
Indiana	-	-	RV	-	RV
LOUISVILLE	2	1	2	1	2
LSU	14	11	12	20	13
MISSISSIPPI ST.	9	10	6	8	9
S. CAROLINA	-	-	RV	-	-
TCU	-	-	RV	-	RV
TENNESSEE	-	-	RV	-	RV
UNCW	-	-	RV	-	-
VANDERBILT	1	2	1	2	1

KENTUCKY WEEK-BY-WEEK IN THE NATIONAL POLLS								
TEAM	BA	D1	USA	PG	BWA			
Preseason	-	-	-	-	-			
Week 1								
Week 2								
Week 3								
Week 4								
Week 5								
Week 6								
Week 7								
Week 8								
Week 9								
Week 10								
Week 11								
WEEK 12								
WEEK 13								
WEEK 14								
WEEK 15								

(BA - Baseball America; D1 - D1Baseball; USA - Coaches Poll; PG -Perfect Game; BWA - Baseball Writers Assoc.)

2019 VS. RANKED OPPONENTS							
TEAM	HIGH RANK	RECORD					
AT TEXAS TECH	3%	0-3					
AT LSU	11*	0-3					
Texas A&M	13%	0-3					
Georgia	4%	1-2					
AT LOUISVILLE	8^	0-1					
AT OLE MISS	10!	2-1					
LOUISVILLE	7*	0-1					
TENNESSEE	22+	0-3					
Arkansas	5*	1-2					
VANDERBILT	2*	0-3					
TOTAL		4-22					
	vs. Top 10	4-13					

(^NCBWA; *Baseball America; +USA Coaches; %D1 Baseball; !Perfect Game)





HOME RUN BREAKDOWN

2019 HOME RUN TRACKER

BY LOCA	ΓΙΟΝ	NO	PLAYER (#)	OPPONENT	ON	INN.	OUT	COUNT	RHP/LHP
AT HOME	33	1	D. Reed (1)	@Austin Peay	0	2	1	0-0	LHP
ON ROAD	25	2	J. Shelby (1)	@Austin Peay		6	2	1-0	LHP
NEUTRAL	0	3	T. Collett (1)	@Austin Peay	0 2 0	8	0	1-2	LHP
		4	B. Daniel (1)	@Austin Peay		9	1	3-1	RHP
ВҮ РІТСН	ER	5	T. Collett (2)	@Austin Peay	1	3	1	1-0	LHP
VS. RIGHT	37	2 3 4 5 6 7	D. Reed (2)	@Austin Peay	2 2 1	6	2 2 2	0-0	LHP
VS. LEFT	21		R. Shinn (1)	@Texas Tech	2	5	2	1-0	LHP
VO. LEI I		8 9	T. Collett (3) R. Shinn (2)	Eastern Kentucky Canisius	0	2	2	3-1 0-1	RHP RHP
BY CONFI	ERENCE	10	D. Reed (3)	Canisius	1	6 8 9 3 6 5 5 3 6 3 4 4 5 9 1	1	0-0	LHP
vs. SEC	29	11	B. Daniel (2)	Canisius	1	3	ò	2-1	LHP
VS. NON-SEC	29	12	T. Collett (4)	Boston College	Ó	4	1	2-2	RHP
	20	13	C. Hill (1)	Middle Tennessee	1	4	2	0-1	RHP
BY OUTS		14	B. Daniel (3)	Middle Tennessee	0	5	0	2-1	RHP
WITH NO OUT	21	15	*R. Shinn (3)	Middle Tennessee	1	9	1	0-1	RHP
WITH ONE OUT	15	16 17	T. Collett (Š) T. Collett (6)	Western Kentucky @LSU	2		0	3-1 1-1	LHP RHP
WITH TWO OUT	22	18	Rodriguez (1)	Xavier	2	3	2	0-0	LHP
		19	T. Collett (7)	Xavier	0 2 2	5	2	3-1	RHP
BY RUNN	ERS ON	20	J. Shelby (2)	Xavier	ō	8 3 5 5	2 2 2 2	2-2	RHP
SOLO	35	21	B. Daniel (4)	Xavier	0	7	1	3-2	RHP
TWO-RUN	12	22	R. Shinn (4)	Texas A&M	0	1	1	3-1	LHP
THREE-RUN	11	23	R. Shinn (5)	Texas A&M	1	3 7	0	1-0	LHP
GRAND SLAM	0	24 25	E. Curtis (1) R. Shinn (6)	Texas A&M Texas A&M	0 0	1	2 1	1-1 0-1	lhp Rhp
GIVAND SEAM	0	25	B. Daniel (5)	Georgia	0	3	0	2-1	RHP
BY COUN	т	20	B. Daniel (6)	Georgia	Ő	3 5 2 8 8 8 7	1	0-2	RHP
AHEAD IN COUNT	26	28	C. Kessler (1)	Georgia	0	ž	2	0- <u>1</u>	RHP
EVEN IN COUNT	14	29	R. Shinn (7)	Georgia	2	8	0	0-0	RHP
BEHIND IN COUNT	17	30	J. Shelby (3)	Georgia	0	8	2	1-1	RHP
FULL COUNT	4	31	J. Shelby (4)	@Missouri	0	8	0	3-2	RHP
FIRST PITCH	6	32 33	C. Kessler (2)	@Missouri	0 2	/ 8	2 1	0-2 3-1	RHP
TWO STRIKE	17	33	J. Shelby (5) A. Schultz (1)	@Missouri @Missouri	0	o 1	0	3-1 1-0	RHP LHP
TWO STRIKE	11	35	R. Shinn (8)	@Missouri	Ő		Ő	1-2	LHP
BY TIME		36	J. Shelby (6)	@Lipscomb	2	4 8 2	2	3-2	RHP
(First pitch before/		37	T. Collett (8)	@Ole Miss	0	2	2 1	1-0	LHP
DAY GAMES	36	38	D. Reed (4)	@Ole Miss	1	4	2 2	1-0	LHP
NIGHT GAMES	22	39	T. Collett (9)	@Ole Miss	2	4	2	0-2	RHP
NIGHT GAMES		40 41	R. Shinn (9)	Louisville	0 1	1 2	1	1-2	RHP
		41	B. Daniel (́7́) R. Shinn (10)	Louisville Tennessee	0	2 6	0	1-2 0-1	RHP LHP
HR BY PO	DSITION	43	T. Collett (10)		Ő	6	2	1-2	LHP
		- 44	Z. Lewis (1)	Tennessee	ŏ	õ	1	2-2	RHP
C - 1	LF - 13	45	R. Shinn (11)	Tennessee	0	663556	2	1-2	RHP
1B - 7	CF - 3	46	R. Johnson (1) @Western Kentucky	0	3	0	2-1	RHP
2B - 5	RF - 10	47	Z. Lewis (2)	@Western Kentucky	0	5	0	0-1	LHP
SS - 2	DH - 9	48 49	R. Johnson (2) @Western Kentucky) @Western Kentucky	0 0	5	0 2	1-0 3-2	
3B - 8	PH - 0	49 50	A Schultz (2)	@Western Kentucky	1	0 7	2	3-2 0-1	RHP RHP
		51	A. Schultz (2) R. Shinn (12)	@Western Kentucky	2	8	0	2-1	RHP
HR BY IN	INING	52	C. Kessler (3)	@Florida	1	4	2	2-2	RHP
		- 53	D. Reed (5)	@Florida	1	8 2 2 2 4	2	3-1	RHP
1ѕт - 5	6тн - 9	54	C. Kessler (4)	Ārkansas	0	2	0	0-0	RHP
2ND - 7	7тн - 4	55	R. Shinn (13)	Arkansas	0	2	0	2-0	RHP
3RD - 7	8тн - 8	56	E. Curtis (2)	Arkansas	0		0	1-1	RHP
4тн - 8	9тн - 2	57	C. Kessler (5)		0 0	6 4	0 2	1-0	RHP
5тн - 7	10+ - 0	58 *walk-	D. Reed (6)	Vanderbilt	U	4	2	1-0	RHP
		walk-	UII						








KENTUCKY BATTING ORDER

GAME	1	2	3	4	5	6	7	8	9
TCU									
TCU									
TCU TCU TCU									







KENTUCKY STARTING LINEUP

GAME	C	1B	2 B	SS	3B	LF	CF	RF	DH
тси									
TCU									
TCU TCU TCU									





DID YOU KNOW? WILDCATS TRIVIA ...

Oraj Anu - Mother, Oralee Fowler, was member of the 1980 and 1984 Bahamas Olympic track team as a sprinter; Father, Linzey, played football at Florida for Steve Spurrier Jaden Brown - Played with the Canadian Junior National Team T.J. Collett - Hit a home run into upper deck at Houston Astros' Minute Maid Park Breydon Daniel - Father, Mike, was All-American at Oklahoma State and played pro ball Alex Degen - Has competed in multiple sprint triathlons Chase Estep - Father, Chad, and uncle, Chris, played baseball at UK Will Gambino - Former prep outfielder making transition to the mound Matt Golda - Mother is native of Dominican Republic Cam Hill - Grew up attending UK games and standing by the Cats' dugout Tanner Holen - Nearly died after internal infection in 2016 that collapsed both lungs Ben Jordan - Member of the 2019-20 Kentucky Basketball team Coltyn Kessler - Both parents were collegiate athletes (father - baseball, mother - soccer) Zeke Lewis - Accomplished musician by stage name of 4\$ound Trip Lockhart - Overcame childhood battle with scoliosis Justin Olson - Tied New York Yankees first baseman Greg Bird's single-season prep home run record in Colorado John Rhodes - Was a catcher until broken back in high school forced him to outfield Austin Schultz - 2017 Nebraska Gatorade Player of the Year Jaren Shelby - Third Shelby to play at UK, joining brothers John III and JaVon Cole Stupp - Self-described "Rock, Paper, Scissors" champion Sam Wibbels - Was diagnosed with and underwent surgery for rare condition called Fibromuscular Dysplasia last August where an artery in pitching shoulder area was deformed and twisted



TRACKING KENTUCKY CAREER HIGHS

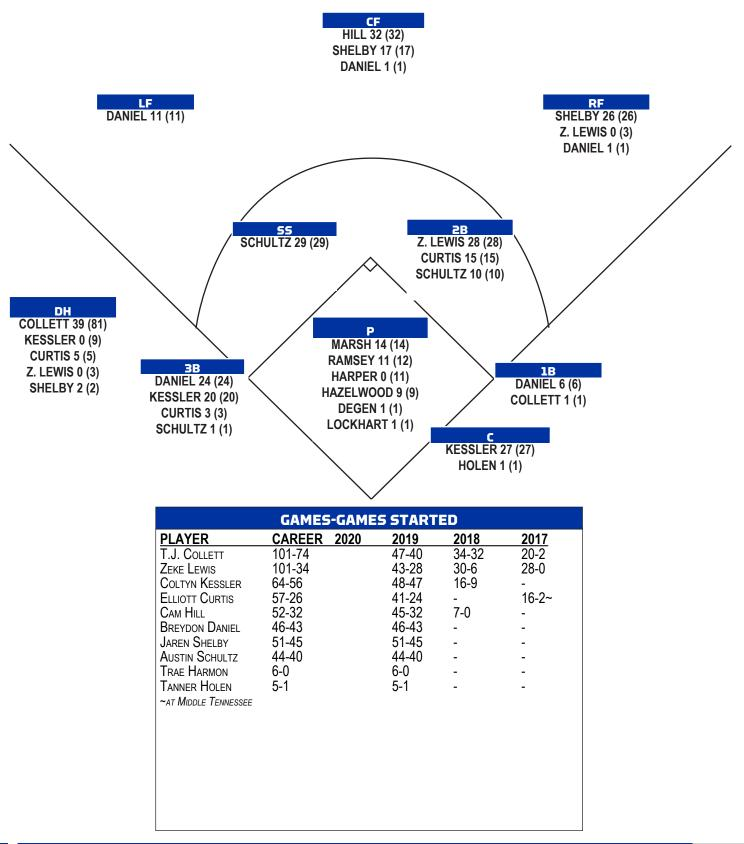
PLAYER	HITS (most recent)	RBI (most recent)	RUNS (most recent)
T.J. COLLETT	4 (vs. vs. Xavier; 3/20/18)	5 (vs. Oakland; 2/24/18)	3 (VS. XAVIER; 3/20/18)
ELLIOTT CURTIS	3 (AT LSU; 3/16/19)	2 (vs. Vanderbilt; 5/17/19)	2 (AT SOUTH CAROLINA; 5/12/19)
BREYDON DANIEL	3 (vs. Louisville; 4/16/19)	2 (vs. Georgia; 3/28/19)	3 (vs. Xavier; 3/19/19)
TRAE HARMON	1 (AT W. KENTUCKY; 4/23/19)	2 (AT W. KENTUCKY; 4/23/19)	1 (AT W. KENTUCKY; 4/23/19)
CAM HILL	2 (vs. Vanderbilt; 5/18/19)	2 (AT FLORIDA; 4/28/19)	2 (vs. MTSU; 3/10/19)
COLTYN KESSLER	3 (AT FLORIDA; 4/28/19)	3 (AT FLORIDA; 4/28/19)	2 (AT FLORIDA; 4/28/19)
Zeke Lewis	2 (AT W. KENTUCKY; 4/23/19)	4 (vs. Canisius; 3/2/19)	2 (vs. Vanderbilt; 5/16/19)
JAREN SHELBY	3 (vs. Georgia; 3/30/19)	3 (AT LIPSCOMB; 4/10/19)	2 (vs. Xavier; 3/19/19)
AUSTIN SCHULTZ	3 (vs. Georgia; 3/30/19)	2 (AT W. KENTUCKY; 4/23/19)	2 (AT FLORIDA; 4/26/19)

PITCHERS	INNINGS (most recent)	STRIKEOUTS (most recent)	PITCHES (most recent)
Tyler Burchett	1.0 (vs. W. Kentucky; 3/13/19)	1 (vs. W. Kentucky; 3/13/19)	13 (vs. W. KENTUCKY; 3/13/19)
CARSON COLEMAN	2.2 (AT WESTER CAROLINA; 4/11/18)	5 (AT MISSOURI; 4/5/19)	49 (vs. Vanderbilt; 5/18/19)
BRAXTON COTTONGAME	3.0 (vs. Vanderbilt; 5/17/19)	3 (vs. Vanderbilt; 5/17/19)	41 (vs. Vanderbilt; 5/17/19)
COLE DANIELS	1.0 (AT LSU; 3/17/19)	3 (vs. Canisius; 3/2/19)	28 (AT TEXAS TECH; 2/24/19)
ALEX DEGEN	2.2 (vs. Xavier; 3/19/19)	2 (vs. Tennessee; 4/19/19)	49 (vs. Xavier; 3/19/19)
Daniel Harper	6.0 (vs. Miami Univ.; 3/27/18)	8 (vs. Evansville; 2/18/18)	78 (vs. Evansville; 2/18/18)
MASON HAZELWOOD	6.0 (vs. Morehead St.; 3/26/19)	11 (vs. N. Kentucky; 2/27/19)	104 (vs. Tennessee; 4/19/19)
Ben Jordan	2.0 (AT LSU; 3/16/19)	2 (vs. Tennessee; 4/19/19)	56 (vs. TENNESSEE; 4/19/19)
TRIP LOCKHART	3.2 (vs. Arkansas; 5/3/19)	5 (vs. Arkansas; 5/3/19)	63 (vs. Arkansas; 5/3/19)
DILLON MARSH	5.0 (AT W. KENTUCKY; 4/23/19)	7 (AT W. KENTUCKY; 4/23/19)	85 (ат Lipscomb; 4/10/19)
JIMMY RAMSEY	6.0 (vs. Tennessee; 4/18/19)	9 (AT VANDERBILT; 5/18/18)	112 (vs. Tennessee; 4/18/19)
HUNTER RIGSBY	2.0 (vs. Canisius; 3/2/19)	2 (vs. Xavier; 3/19/19)	39 (AT TEXAS TECH; 2/23/19)





STARTS BY POSITION AT UK 2019 (CAREER)







SUMMER AND PRESEASON HONORS

ORAJ ANU (Jr., OF)

• No. 14 OUTFIELD PROSPECT, CAPE COD LEAGUE (D1BASEBALL, 2019)

CARSON COLEMAN (R-Jr., RHP)

• 2020 UK ATHLETICS FRANK G. HAM SOCIETY OF CHARACTER INDUCTEE

T.J. COLLETT (Jr., 1B/DH)

• 2020 UK ATHLETICS FRANK G. HAM SOCIETY OF CHARACTER NDUCTEE

- COACHES FIRST-TEAM PRESEASON ALL-SEC, 1B (2020)
- PERFECT GAME PRESEASON ALL-SEC, 1B (2020)
- PERFECT GAME PRESEASON ALL-SEC, TB (2020)
 PERFECT GAME NO. 7 SENIOR IN NATION (2020)
 NO. 27 FIRST BASEMAN, PRESEASON (D1BASEBALL, 2020)
 ALL-CAPE COD LEAGUE TEAM (SUMMER 2019)
 CAPE COD LEAGUE ALL-STAR (SUMMER 2019)
 CAPE COD LEAGUE HOME RUN DERBY (SUMMER 2019)

- ROCKET MORTGAGE BY QUICKEN LOANS COLLEGE HOME RUN DERBY (2019)

• No. 9 CORNER INFIELD PROSPECT, CAPE COD LEAGUE (D1BASEBALL, 2019)

ALEX DEGEN (So., RHP)

• FIRST-TEAM ALL-COASTAL PLAIN LEAGUE (SUMMER 2019)

TRAE HARMON (So., 1B/DH)

• 2019 Home Run Derby Champion, Perfect Game Collegiate BASEBALL LEAGUE

MASON HAZELWOOD (Jr., LHP)

• No. 15 LHP PROSPECT, CAPE COD LEAGUE (D1BASEBALL, 2019)

TANNER HOLEN (Sr., C)

• WESTERN CANADIAN BASEBALL LEAGUE ALL-STAR (SUMMER 2019)

BEN JORDAN (R-So., RHP)

- FIRST-TEAM ALL-CAL RIPKEN COLLEGIATE LEAGUE (2019)
- CAL RIPKEN COLLEGIATE LEAGUE ALL-STAR (2019)
- Southeast Collegiate Prospect Showcase (2019)
- No. 1 PROSPECT IN CAL RIPKEN COLLEGIATE LEAGUE (PERFECT GAME, 2019)

COLTYN KESSLER (Jr., C/IF)

 No. 17 CATCHER, PRESEASON (D1BASEBALL, 2020)
 No. 10 CATCHER PROSPECT, CAPE COD LEAGUE (D1BASEBALL, 2019)

JARED PAYNE (Fr., C)

• SECOND-TEAM ALL-PERFECT GAME COLLEGIATE BASEBALL LEAGUE (2019)

JOHN RHODES (Fr., OF/IF)

• PERFECT GAME COLLEGIATE BASEBALL LEAGUE ALL-STAR (2019) • PERFECT GAME COLLEGIATE BASEBALL LEAGUE ALL-STAR GAME

MVP (2019) • No. 11 prospect in PGCBL (Perfect Game, 2019)

HUNTER RIGSBY (So., RHP)

• ALASKA BASEBALL LEAGUE ALL-STAR (2019) • No. 7 PROSPECT IN ALASKA BASEBALL LEAGUE (PERFECT GAME, 2019)

AUSTIN SCHULTZ (So., IF)

No. 24 shortstop, preseason (D1Baseball, 2020)
 Coastal Plain League Select Team (Summer 2019)

COASTAL PLAIN LEAGUE ALL-STAR (SUMMER 2019)

CANADIAN CATS

Kentucky has made recruiting The Great White North a staple of its talent base, routinely traveling north of the border to bring Canadian players to the SEC. In fact, the program also has spent considerable time recruiting areas like Michigan, Minnesota and other corners of the Great Lakes region.

The Canadian pipeline continues this season as a pair of Ontario natives - freshman Jaden Brown and senior Elliott Curtis - suit up for the Cats. They join a group that includes the likes of current New York Yankees starter James Paxton, Tristan Pompey, Zach Pop, Chris Bisson and others as Canadian players to wear blue. Brown, who spent some time with Canada's national baseball program, wears No. 6 in homage to the nickname for Toronto.

COUNTDOWN TO 100

Senior T.J. Collett has logged 84 hits during his career, putting him within reach of joining UK's all-time 100-hit club. He would be the 53rd member of that exclusive group upon reaching the century mark.

UK CAREER 100-HIT CLUB

- Andy Green (1997-2000) 277 1.
- Aaron McGlone (1997-2000) 274 2.
- 3. Mike Botkin (1979-82) - 241
- 43. Taylor Black (2010-11) - 121 Marcus Nidiffer (2007-10) - 121
- Michael Williams (2009-12) 119 45.
- Troy Squires (2015-18) 118 46.
- 47. Gunner Glad (2009-10) - 115
- 48. Marcus Carson (2014-17) - 112
- 49. Shawn Lehmann (2005-06) - 111
- 50. Storm Wilson (2014-17) - 109
- 51. Micheal Thomas (2011-14) 107
- 52. Connor Heady (2014-17) 106

T.J. COLLETT (2017-20) - 84

2020 KENTUCKY GAME NOTES • WILDCAT BASEBALL • #WEAREUK





"THE HOOK"

One of the personal touches to the Wildcats' new home, Kentucky Proud Park, is "The Hook," which is the name of the visting bullpen just beyond the right field wall. The name is a tribute to former UK pitcher Jonathan Hooker, who pitched for the Cats from 1998-2001, and died in the plane crash of Comair Flight 5191 on Aug. 27, 2006 in Lexington.

Hooker and his wife, Scarlett Parsley, were married the night before and were on the early-morning flight headed to their honeymoon when the pilots attempted to take off from the wrong runway and crashed into a neighboring field. Forty-nine of the 50 people on board were killed, including both Hooker and Parsley.

The London, Ky. native was a beloved teammate and member of UK Baseball and his family was honored on Mar. 29, 2019 during an in-game ceremony to officially unveil "The Hook," which features a sign and memorial to the former Wildcat.



The Hooker Family was honored on March 29, 2019 in memory of the late Jonathan Hooker and his wife, Scarlett Parsley, who died in crash of Comair Flight 5191 in August 2006.

WALK IT OFF The Cats' 10 most recent walk-off victories

DATE	Opponent	SCORE	FINAL PLAY
3/10/19	Middle Tennessee	5-4	Two-Run Home Run
2/27/19	Northern Kentucky	5-4	RBI Single
3/23/18	No. 9 Auburn	5-4	Wild Pitch
2/27/18	Western Kentucky	4-3	Wild Pitch
5/8/16	No. 2 South Carolina	5-4 (12)	Solo Home Run
4/23/16	Arkansas	5-4 (7)	RBI Single
4/9/16	Alabama	6-2	Grand Slam
3/27/16	No. 1 Florida	5-4 (10)	Wild Pitch
3/6/16	Buffalo	9-8 (10)	RBI Single
2/27/15	Nebraska-Omaha	6-5 (14)	RBI Single

2019 CATS IN THE PROS

*highest level reached

MAJOR LEAGUE BASEBALL

TREVOR GOTT - SAN FRANCISCO GIANTS ANDY GREEN - SAN DIEGO PADRES (MANAGER) LUKE MAILE - TORONTO BLUE JAYS JAMES PAXTON - NEW YORK YANKEES TIM PETERSON - NEW YORK METS AJ REED - CHICAGO WHITE SOX JT RIDDLE - MIAMI MARLINS TAYLOR ROGERS - MINNESOTA TWINS CHRIS RUSIN - COLORADO ROCKIES CHANDLER SHEPHERD - BALTIMORE ORIOLES

TRIPLE-A

Dustin Beggs (Marlins) - New Orleans Baby Cakes Zack Brown (Brewers) - San Antonio Missions Collin Cowgill (Nationals) - Fresno Grizzlies Zach Reks (Dodgers) - Oklahoma City Dodgers Ka'ai Tom (Indians) - Columbus Clippers

DOUBLE-A

SEAN HJELLE (GIANTS) - RICHMOND FLYING SQUIRRELS ZACH LOGUE (BLUE JAYS) - NEW HAMPSHIRE FISHER CATS RILEY MAHAN (MARLINS) - JACKSONVILLE JUMBO SHRIMP ZACH POP (ORIOLES) - BOWIE BAYSOX LOGAN SALOW (DODGERS) - TULSA DRILLERS EVAN WHITE (MARINERS) - ARKANSAS TRAVELERS

A-ADVANCED

BEN AKLINSKI (PHILLIES) - CLEARWATER THRESHERS KOLE COTTAM (RED SOX) - SALEM RED SOX JUSTIN LEWIS (DIAMONDBACKS) - VISALIA RAWHIDE TRISTAN POMPEY (MARLINS) - JUPITER HAMMERHEADS ZACK THOMPSON (CARDINALS) - PALM BEACH CARDINALS

A-BALL

LUKE BECKER (PADRES) - FORT WAYNE TINCAPS TREY DAWSON (ASTROS) - QUAD CITIES RIVER BANDITS ZACH HAAKE (ROYALS) - LEXINGTON LEGENDS LUKE HEYER (DODGERS) - GREAT LAKES LOONS CHRIS MACHAMER (RED SOX) - GREENVILLE DRIVE

SHORT-SEASON/ROOKIE/IL

Kyle Cody (Rangers) Andrew Miller (Marlins) Ryan Shinn (Mets)







WILDCATS ON THE MAP

WILDCATS

ARKANSAS (1)

CHASE BRYAN (WHITE HALL)

COLORADO (1)

JUSTIN OLSON (COLORADO SPRINGS)

FLORIDA (1) ORAJ ANU (ORLANDO)

GEORGIA (2) ZEKE LEWIS (ATLANTA) COLE STUPP (MILTON)

ILLINOIS (1)

ZACK LEE (EFFINGHAM)

INDIANA (1) T.J. COLLETT (TERRE HAUTE)

IOWA (1) HARRISON COOK (SOLON)

KANSAS (2)

DANIEL HARPER (FAIRWAY) TANNER HOLEN (MANHATTAN)

KENTUCKY (11)

CARSON COLEMAN (LEXINGTON) BRAXTON COTTONGAME (HAZARD) CHASE ESTEP (CORBIN) MASON HAZELWOOD (SALVISA) TRAE HARMON (SOMERSET) CAM HILL (GEORGETOWN) BRENDAN HORD (LEXINGTON) BEN JORDAN (OLIVE HILL) TRIP LOCKHART (LEXINGTON) HUNTER RIGSBY (MOUNT VERNON) JAREN SHELBY (LEXINGTON)

MASSACHUSETTS (1)

MATT GOLDA (ACUSHNET)

MICHIGAN (1) COLE DANIELS (ANN ARBOR)

MINNESOTA (1) JIMMY RAMSEY (TONKA BAY)

MISSOURI (2) COLTYN KESSLER (HIGH RIDGE) BRANDON SULZER (SMITHVILLE)

NEBRASKA (2)

AUSTIN SCHULTZ (ADAMS) SAM WIBBELS (HASTINGS)

NEW JERSEY (4)

RON COLE (NEPTUNE CITY) ALEX DEGEN (READINGTON TOWNSHIP) WILL GAMBINO (WESTMONT) ALEX MARGOT (COLLINGSWOOD)

OKLAHOMA (1)

BREYDON DANIEL (BIXBY)

ONTARIO (2)

JADEN BROWN (MISSISSAUGA) ELLIOTT CURTIS (WATERLOO)

PENNSYLVANIA (4)

Tyler Burchett (Airville) DREW GRACE (ORWIGSBURG) DILLON MARSH (ELIZABETHTOWN) JARED PAYNE (New CUMBERLAND)

TENNESSEE (2)

JOHN RHODES (SODDY DAISY) JAKE TATE (LOUISVILLE)

NICK MINGIONE - 2017 NATIONAL AND SEC COACH OF THE YEAR

MINGIONE BY THE NUMBERS

275 - SEC Academic Honor Roll selections
77 - Players coached who have been selected in the Major League Baseball Draft

48 - All-Conference honors coached

43 - All-American honors coached

17 - Seasons as a college baseball coach

13 - Nationally-ranked recruiting classes (2006-07, 2009-19)

10 - NCAA Regionals (2003-06, 2011-14, 2016, 2017)

5 - Conference championships (2003-06, 2012, 2016)

5 - Conference Players of the Year coached (2004-06, 2012, 2016, 2017)


5 - College World Series (1999, 2003-05, 2013)

4 - SEC Scholar Athlete of the Year (2013, 2014, 2015, 2017)

2 - National Championship finalists (2005, 2013)

L - Senior CLASS Award winner (2018)

L - National and SEC Coach of the Year (2017)



Student. Person. Player.

COACH MINGIONE IS PASSIONATE ABOUT DEVELOPING STUDENT-ATHLETES IN THREE AREAS: STUDENT. PERSON. PLAYER.

EXAMPLE AND THE STREET STREET

1 • JOHN RHODES (FR., IF/OF)

Incredible athlete who can play all over the field...Spent time at 3B, 1B, RF and LF in the fall before emerging as frontrunner at third... Staff considers him best freshman they've had since arriving in 2017... Accomplished hitter who uses the whole field and puts the ball in play... Can run and put pressure on defense with his legs as one of fastest players on the team...Just barely removed from high school graduation was named a Perfect Game Collegiate Baseball League all-star and won all-star game MVP honors.

2 • AUSTIN SCHULTZ (SD., IF)

In 2019, started 29 games at shortstop, 10 at second base and one at third base...Batted .265 with 25 runs, seven doubles, two home runs and eight RBI in 136 at-bats...Led the team with 27 walks...Stole 10 bases in 13 attempts...Posted a team-best .409 on-base percentage...Batted .297 in SEC play with an .803 OPS as a true freshman...Batted .281 in 64 at-bats against ranked opponents...Became just the seventh UK player since the beginning of 2012 to reach base safely in 25 consecutive games or more, doing so in 27 straight...Ended the season reaching base safely in 40 of 42 games and the final 13 straight.

4 • ZEKE LEWIS (SR., IF)

Versatile utility player who has seen time at 2B, SS, 3B and in the outfield during his career...Switch-hitter who pounded SEC pitching from the right side of the plate last season... In 2019, drew 13 walks and struck out just 19 times...Stole seven bases in nine attempts...Did his best work against ranked opponents, hitting .269 with an OPS of .749... Hit his first career home run on April 20 vs. Tennessee, a left-handed shot...Followed that up with his second home run, this time from the right side, in the next game on April 23 at Western Kentucky...Batted .391 vs. left-handed pitchers.

5 • T.J. COLLETT (SR., 1B)

Elite power presence...Any swing has chance to leave the yard... Series of injuries has limited him at times but is healthy and has his body in the best shape it's been in his career... Needs 16 hits to join career 100-hit club... Played for Brewster in the famed Cape Cod League last summer, batting .281 with 19 runs scored and six doubles...Tied for the lead league in home runs with nine, the most in the CCBL since 2012...Ranked third in the CCBL with 32 RBI and fourth in the league with a .539 slugging percentage...Posted an .863 OPS in 128 at-bats...Named a 2019 Cape Cod League All-Star...Has hit 10 home runs each of the past two seasons.

6 • JADEN BROWN (FR., IF)

Canadian middle infielder who was selected in last summer's MLB Draft based on natural gifts and potential...Extremely athletic player who can run and has a plus arm...Tireless worker and tough kid...Has flashed 100 MPH exit velocities...Has international experience with Canadian baseball national program... Ranked the No. 58 player overall and No. 15 shortstop in the 2019 class by Perfect Game...Ranked the top player in Canada by Perfect Game...Participated in the 2018 Perfect Game All-American Classic.

7 • DREW GRACE (FR., IF)

Staff called him the biggest surprise of the fall and the most improved player from start of camp until end...Has aptitude for the game and a grittiness coaches love...Almost wills good things to happen on the field...Reliable player who brings consistency of effort and production... Will be heavily involved in the middle infield rotation... Rated No. 260 overall by Prep Baseball Report in Class of 2019.

8 • TANNER HOLEN (SR., C)

Catcher who can handle the bat...Strong catch and throw defender... Terrific kid who is a hard worker...Didn't see much action in 2019 but had strong summer where he gained experience...Has some thump in his bat...Slotted as the backup catcher...Has been through significantly more adversity than most players his age, having nearly died due to an internal infection in 2016 that caused both lungs to collapse and kept him hospitalized for more than a month...Did not see much action in 2019 but had terrific summer in Western Canadian Baseball League, hitting .321 in 190 at-bats with 29 runs, 17 doubles, two triples, six home runs and 47 RBI.

9 • BREYDON DANIEL (SR., IF/OF)

Switch-hitter the staff sees as one of the keys to the offense...Tools are evident...Extremely versatile with the ability to handle either corner infield spot and outfield...Has shown power from both sides of the plate and twice last season hit opposite field home runs off potential top overall 2020 draft pick Emerson Hancock...In 2019, started at five different positions (1B, 3B, LF, CF, RF)...Batted .238 with 32 runs scored, six doubles, a triple, seven home runs and 20 RBI...Drew 23 walks and was hit by 11 pitches...Led the team with 17 stolen bases, the most for a UK player since 2014 and second-most since 2010.

10 • MATT GOLDA (JR., IF)

Accomplished defensive player who was highly rated coming out of high school...Will play middle infield...Instinctive player...Sought out playing on the SEC stage...Needs experience at this level...Spent some time playing baseball in the Dominican Republic during his development... Played the past two seasons at Western Oklahoma State College... In two seasons, scored 97 runs, had 108 hits, 34 doubles, six triples, four home runs, drove in 72 and stole 24 bases...Drew nearly as many walks (66) as times he struck out (70).

12 • CHASE ESTEP (FR., IF)

Good athlete who was an accomplished multi-sport athlete in high school...Provides competitive at-bats from the left side and played a quality third base defensively in the fall...Staff is extremely high on his potential to be an impact player in his career... In high school was a three-time All-State selection in both baseball and football (2017-19)... Baseball America ranked him the No. 9 2019 MLB Draft prospect in Kentucky, which included college players...Ranked the No. 1 third baseman and No. 7 overall player in the state of Kentucky in Class of 2019 by Perfect Game...Father and uncle both played for the Cats.

EXAMPLE AND THE STREET STREET

13 • BRENDAN HORD (R-FR., C)

Local product in the mold of former catcher Marshall Gei...Relentless worker...Yes-sir, no-sir, do-anything-you-ask guy...Elite student... Earned consideration in vote for team captains as a true freshman... Impact on the team reaches further than just what he does on the field...Not satisfied with just being good locker room guy, wants to be a player...Legit power in his bat... Father's side of the family owned, lived on and serviced a large tobacco farm in Maysville, Ky. for generations.

25 • COLTYN KESSLER (JR., C/IF)

Currently has a 19-game reached base safely streak vs. non-conference opponents...Good athlete who has played both third base and catcher since arriving on campus...Accomplished hitter with impressive bat speed...Exceptional power from the left side...Can still go the other way and may actually have more power to opposite field than pull side... Has shown willingness and ability to work a count and take a walk with strong pitch recognition..as the clutch gene...Was difference maker in Cape Cod League playoffs over the summer as his team won title...In 2019, Batted .297 with 28 runs, 49 hits and 29 RBI in 165 at-bats... Had a team-best 11-game hit streak.

28 • ORAJ ANU (JR., OF)

Big-time raw talent who has twice been selected in the MLB Draft... Physical specimen whose mother was world-class track star and father a college football player...More athletic and quicker than people realize because of his size...Had 12 extra-base hits and 29 RBI over the summer in the Cape Cod League... Played the past two seasons at Wallace-Dothan (Ala.) Community College...In those two seasons hit a combined .390 with 155 hits, 115 runs scored, 37 doubles, one triple, 30 home runs and 125 RBI...Two-time JUCO All-American.

30 • JAREN SHELBY (SR., OF)

Comes from the first family of Lexington baseball...Brothers, John III and JaVon, were both all-conference players at UK...Father, John, has been involved with Major League Baseball for more than four decades...Tremendous power to all fields...Plus speed...Elite leader-ship qualities and presence...Tools are off the charts... In 2019, batted .273 with 22 runs scored, 10 doubles, six home runs and 35 RBI... Posted an .822 OPS...Stole 13 bases in 17 attempts, the second-most steals on the team...Hit .329 with a .946 OPS in non-conference games.

33 • TRAE HARMON (SO., 18/0F)

Greatest strength is his power from the right side...Has the highest exit velocities on the team...Coaches say he's more than just power threat, can really hit...Has learned to use the whole field...Staff has gained confidence in him as he continues to put up numbers in practice...Has made remarkable transformation with his body...Had a strong summer in the Perfect Game Collegiate Baseball League, batting .319 with an .845 OPS...Won the PGCBL Home Run Derby.

37 • CAM HILL (SQ., OF)

Brett Gardner type that gets under opponents' skin...Gritty...Hardnosed...Intense...Premier defender in outfield...Fearless...Can wreak havoc on the bases and create run...Last summer in Cape Cod League he ranked sixth in the league in stolen bases with 11...Led the CCBL with 10 hit by pitch...In 2019, flourished late in the year, raising his batting average more than 50 points over the final six weeks...Was a human highlight reel in centerfield, routinely providing jaw-dropping catches.

42 • ELLIOTT CURTIS (SR., IF)

Utility infielder who became one of most consistent offensive threats in lineup over final six weeks last season...Has some pop but also a terrific situational hitter...Hit over .300 in SEC play...Runs well and can bunt... Steady player who is hard to get out of the lineup... Took over as the starting second baseman midway through SEC play last season and batted .309 with an OPS of .841...Struck out just nine times in SEC games... Batted a team-high .286 in 26 games vs. ranked opponents.

44 • JARED PAYNE (FR., C)

Slated to be the team's third-string catcher as true freshman...Had strong summer in a collegiate league...Solid Division I player...Highly skilled but needs to get stronger as he matures...Willing learner and strong teammate... Played for the Oneonta Outlaws of the Perfect Game Collegiate Baseball League last summer despite being fresh out of high school...Named Second-Team All-PGCBL...Saw action in 29 games, hitting .390 with 15 runs and 23 RBI.

EXAMPLE AND THE STATES - PITCHERS

3 • BEN JORDAN (R-SO., RHP)

Didn't log many innings in 2019 regular season but was sensational in summer ball...Joined the UK basketball team in October and split his time between the two but is not expected to re-join the baseball team until basketball concludes its season...Changed his arm angle and action since arrival of new pitching coach and is more consistent with his delivery...Perfect Game tabbed him the top prospect in last summer's Cal Ripken Collegiate Baseball League.

11 • TRIP LOCKHART (JR., RHP)

Lexington product who showed marked improvement as a sophomore... Likely will remain in similar role to last season when he was a long man out of the bullpen...Perhaps more of a swing guy this season with late-game appearances if command improves...Good breaking ball and change-up...In 2019, ERA was 2.60 before allowing seven runs to Vanderbilt in his final outing of the season, which also was his first career start...In seven games vs. non-conference opponents, posted a 0.96 ERA in 9.1 innings of work...Posted the second-best ERA on the team in road games (3.86).

16 • WILL GAMBINO (R-FR., RHP)

Former prep outfielder who is relatively new to pitching...Raw but talented, which showed in him being selected in the 2018 Major League Baseball Draft...Strong, athletic build with confident east coast attitude...Had a great fall after redshirting the 2019 season... Ranked the No. 79 right-handed pitcher in the country by Perfect Game and the No. 215 player overall in the Class of 2018.

20 • BRAXTON COTTONGAME (SO., LHP)

Tough and competitive left-hander who goes right at hitters...Had a strong second half of his rookie season and then excellent summer in Alaska...As freshman last season he posted a 3.75 ERA in nine SEC games, striking out 10 in 12.0 innings...SEC opponents hit just .190 against him with only two extra-base hits...Ranked the No. 25 left-hand-ed pitcher in the country by Perfect Game and the No. 220 player overall in Class of 2018.

22 • DILLON MARSH (SQ., LHP)

Lefty who won't blow hitters away with power stuff but has knack for missing bats...Advanced pitchability with plus command of three pitches... Appeared in 14 games as a freshman, all starting assignments... Posted a 3-3 record with a 6.43 ERA in 49.0 innings...Struck out 45 hitters against 22 walks.

31 • ALEX DEGEN (SQ., RHP)

Tall, lanky right-hander in the mold of former Wildcats Justin Lewis and Alex Meyer...Terrific athleticism for his size...Throws on downhill plane... Can throw four pitches for strikes and saw his command take leap in the fall... Played for the Savannah Bananas of the Coastal Plain League last summer and was named First-Team All-CPL...Appeared in 17 games out of the bullpen...Went 3-1 with a 1.80 ERA in 20.0 innings and led the team with four saves.

34 • CARSON COLEMAN (R-JR., RHP)

Returned to school despite being selected in last summer's MLB Draft... Selected in the 33rd round by the Tampa Bay Rays...Has made his money by being able to throw high spin rate fastball up in the zone...Served as the Cats' closer last season and logged five saves...Has struck out nearly 13 hitters per nine innings for his career...Has gained experience with back-toback summers in the Cape Cod League.

35 • COLE DANIELS (SO., LHP)

Big, strong left-hander who has an exceptional breaking ball at this point in his career...Extremely tough on lefty hitters...Was the Cats' "fire extinguisher" the early part of last season... Appeared in 28 games in 2019, tied for most on the team...Went 3-0 with a 2.57 ERA...Had the second-lowest ERA on the staff behind only All-American Zack Thompson...Pitched 14.0 innings, allowing just nine hits and four earned runs...Struck out 21 hitters, an average of 13.5 strikeouts per nine innings pitched...Held opponents to a .188 batting average...Was even better in SEC play, posting a 1.29 ERA in 15 appearances.

36 • RON COLE (FR., RHP)

Competitive player with aggressive mentality on the mound...Fastball can reach into the low 90s...Relies mostly on sinker and change-up... Has a developing slider...Raw talent with lots of room for growth as his career moves along... Rated No. 226 overall by Prep Baseball Report in the Class of 2018...Participated in the 2018 Perfect Game National Showcase.

38 • JIMMY RAMSEY (JR., RHP)

Big, physical right-hander...Imposing presence...Sits low 90s...Very deceptive...Has served as both weekend starter and closer in his career...Made 18 appearances with 11 starts last season...Was undefeated in non-conference play...Earned a win in his final appearance after going 5.0 innings against eventual national runner-up Michigan the last week of the regular season.

EXAMPLE AND THE STREES - PITCHERS

39 • HUNTER RIGSBY (SQ., RHP)

Big, tall right-hander with a strong two-pitch arsenal featuring a power fastball and curve...Doesn't mess around on the mound, coming right at hitters...Freshman season was slowed by a nagging ankle injury... Had a sensational summer in Alaska, impressing scouts... In the ABL he appeared in 14 games out of the bullpen...Posted a 3-0 record with a 0.64 ERA in 28.1 innings...Was selected as a 2019 Alaska Baseball League All-Star.

41 • ALEX MARGOT (FR., LHP)

Rangy left-handed arm...Isn't afraid to work and improved as his first fall on campus went along...Working to add velocity...Three-pitch arsenal of fastball, change-up and slider...Likely slated for bullpen depth role as a freshman but could pitch his way into more high-leverage situations.

46 • SAM WIBBELS (FR., RHP)

Enrolled in January after a serious medical issue required surgery just before fall classes began...Hard-thrower who was selected in the 2019 MLB Draft...Ceiling is extremely high based on natural ability...Won't back down from a challenge...36th round draft pick of Washington Nationals in 2019 MLB Draft... Perfect Game ranked him the No. 67 right-handed pitcher and top overall prospect in Nebraska...Named 2019 MaxPreps Second-Team Small Schools All-American.

48 • ZACK LEE (FR., RHP)

Freshman with a big arm who impressed the coaching staff in his first fall on campus...Considered to have one of the best arms on the staff while running his fastball up to the mid-90s...Hard slider and developing change-up...Inexperienced but loads of potential and electric natural stuff... Rated No. 146 overall by Prep Baseball Report in Class of 2019.

49 • COLE STUPP (FR., RHP)

Extremely impressive in the fall, so much so the staff considered him to be the most ready to contribute of the new arms...Tremendous pitchability...Terrific athlete...Fastball command is excellent and sits low 90s with sink...Good change-up and slider to complement the fastball... Rated No. 225 overall by Prep Baseball Report in Class of 2019... Named Second-Team Class 7-A All-State by Georgia Dugout Preview

50 • MASON HAZELWOOD (JR., LHP)

Coaching staff said he had the best fall of anyone on the pitching staff...That comes on the heels of a tremendous showing in the famed Cape Cod League last summer...Really deceptive delivery that hides the baseball and allows it to jump at hitters... Posted a 2-0 record with a 1.80 ERA in 25.0 innings pitched on the Cape...Ranked seventh in the CCBL with 32 strikeouts in regular season play, the third-highest total for a reliever and held opponents to a .169 average...In 2019 vs. non-conference opponents, posting a 2.35 ERA in 23.0 innings, striking out 27 and posting a .139 batting average against.

54 • DANIEL HARPER (JR., RHP)

Experienced arm that has pitched in a multitude of roles through first two seasons...In 2019, appeared in a team-high 28 games...Posted a 3-3 record with a 4.70 ERA and one save in 46.0 innings...Allowed 43 hits, struck out 42 and walked 16 batters...In non-conference games he posted a 2.42 ERA and allowed opponents to hit just .169 against him in 22.1 innings.



2019 Kentucky Baseball Statistics Summary for Kentucky (as of May 20, 2019) (All games)



Record: 26-29 Home: 16-15 Away: 10-14 SEC: 7-23

Date Opponent	Score	Player	avg	gp-gs	ab	r	h	2b	3b	hr	rbi	bb	hbp		sb-att
2/15 at Austin Peay	w 8-4	25 Coltyn Kessler	.297	48-47	165	28	49	12	1	5	29	17	7	52	0-1
2/16 at Austin Peay	w 12-5	42 Elliott Curtis	.296	41-24	98	20	29	6	0	2	17	9	1	17	4-7
2/17 at Austin Peay	w 11-1	12 Ryan Shinn	.286	55-55	199	49	57	17	0	13	31	21	17	62	7-12
2/22 at #3 Texas Tech	L 4-7	30 Jaren Shelby	.273	51-45	161	22	44	10	0	6	35	23	5	45	13-16
2/23 at #3 Texas Tech	L 7-10	2 Austin Schultz	.265	44-40	136	25	36	7	0	2	8	27	7	44	10-13
2/24 at #3 Texas Tech	L 4-19	5 T.J. Collett	.259	47-40	170	26	44	8	1	10	40	15	7	50	1-3
2/26 EASTERN KENTUCKY	w 7-3	37 Cam Hill	.248	45-32	125	19	31	10	0	1	14	9	6	28	10-11
2/27 NORTHERN KENTUCKY	w 5-4	43 Breydon Daniel	.238	46-43	160	32	38	6	1	7	20	23	11	56	17-22
3/1 CANISIUS	w 10-2	10 Dalton Reed	.222	51-49	185	23	41	4	1	6	26	11	2	73	0-3
3/2 CANISIUS	w 12-3	8 Marshall Gei	.216	32-27	88	7	19	2	1	0	5	11	3	15	2-2
3/2 CANISIUS	w 4-3	4 Zeke Lewis	.213	43-28	94	17	20	4	0	2	12	13	0	19	7-9
3/6 BOSTON COLLEGE	L 3-12	19 Alex Rodriguez	.155	41-32	97	14	15	7	0	1	15	17	6	34	8-9
3/8 MIDDLE TENNESSEE	w 4-1														
3/10 MIDDLE TENNESSEE	w 7-0	28 Ryan Johnson	.349	22-19	63	16	22	2	0	3	8	15	6	11	3-4
3/10 MIDDLE TENNESSEE	w 5-4	7 Rook Ellington	.222	23-5	18	3	4	1	0	0	1	3	3	7	1-1
3/12 SIU-EDWARDSVILLE	w 6-4	33 Trae Harmon	.200	6-0	5	1	1	1	0	0	2	1	0	2	0-0
3/13 WESTERN KENTUCKY	w 15-0	21 Orlando Adams	.100	14-1	10	3	1	1	0	0	0	2	2	5	1-1
*3/16 at #10 LSU	L 1-2	41 Grant Macciocchi	.083	6-2	12	2	1	0	0	0	0	1	0	2	1-2
*3/16 at #10 LSU	∟ 4-16	52 Tanner Holen	.000	5-1	6	0	0	0	0	0	0	0	0	5	0-0
*3/17 at #10 LSU	L 2-7	22 Dillon Marsh	.000	2-2	0	0	0	0	0	0	0	0	0	0	0-0
3/19 XAVIER	w 16-3	50 Mason Hazelwoo	.000	1-1	0	0	0	0	0	0	0	0	0	0	0-0
*3/22 #13 TEXAS A&M	L 3-5	38 Jimmy Ramsey	.000	2-2	0	0	0	0	0	0	0	0	0	0	0-0
*3/23 #13 TEXAS A&M	L 3-9	Totals	.252	55	1792	307	452	98	5	58	263	218	83	527	85-116
*3/24 #13 TEXAS A&M	∟ 5-17	Opponents	.257	55	1858	344	477	102	13	51 3	316	241	48	526	30-44
3/26 MOREHEAD STATE	w 7-0														
*3/28 #4 GEORGIA	L 3-7	LOB - Team (412), C)pp (410	0). DPs	turne	d - T	eam	(25),	Opp	(25).	IBE	3 - T	eam	(7),	C.
*3/29 #4 GEORGIA	w 5-0	Kessler 2, Jr. Shelby	1, R. Jo	ohnson	1, D.	Reec	11, T	. Coll	ett 1,	A. R	odri	gue	z 1,		
*3/30 #4 GEORGIA	L 8-10	Opp (11). Picked off													
4/2 at #8 Louisville	L 3-8	E. Curtis 1.													
*4/5 at Mizzou	w 4-2														
*4/6 at Mizzou	L 4-5	Player	era	w-I	app	gs d	cg sh	sv	i	р	h	r	er	bb	SO
*4/7 at Mizzou	L 2-9	14 Zack Thompson	2.40	6-1	14	14	2 1	0	90.	0 5	9 2	29	24	34 -	130
4/10 at Lipscomb	w 6-2	38 Jimmy Ramsey	7.26	4-6	18	11	0 0	1	57.	0 7	6 !	54	46	21	68
*4/12 at #10 Ole Miss	L 2-8														
*4/14 at #10 Ole Miss	w 4-1	35 Cole Daniels	2.57	3-0	28	0	0 0	0	14.	0	9	6	4	14	21
*4/14 at #10 Ole Miss	w 4-2	50 Mason Hazelwoo	3.92	2-3	13	9	0 0	0	39.	0 2	7 2	21	17	19	39
4/16 #7 LOUISVILLE	∟ 6-18	13 Cole Ayers	4.05	0-2	26	0	0 0	0	20.	0 2	6 2	24	9	16	19
		<u> </u>	4 6 6	1-1	10	1	0 0	1	20	2 3	~				~ -
*4/18 #22 TENNESSEE	L 2-4	15 Trip Lockhart	4.55	1 - 1	19				29.		0	19	15	11	25
*4/18 #22 TENNESSEE *4/19 #22 TENNESSEE		15 Trip Lockhart 54 Daniel Harper	4.55 4.70	3-3	28		0 0	1	29. 46.			19 28		11 16	25 42
	∟ 2-4	1				0				0 4	3 2		15		
*4/19 #22 TENNESSEE *4/20 #22 TENNESSEE	∟ 2-4 ∟ 1-16	54 Daniel Harper	4.70	3-3	28	0	0 0	1	46.	0 4 1 2	3 2	28	15 24	16	42
*4/19 #22 TENNESSEE	∟ 2-4 ∟ 1-16 ∟ 2-8	54 Daniel Harper 20 Braxton Cottong 34 Carson Coleman	4.70 4.91	3-3 0-1	28 17	0 0	0 0 0 0	1 0 5	46. 18.	0 4 1 2 0 2	3 2 0 4 2	28 17	15 24 10	16 15	42 15
*4/19 #22 TENNESSEE *4/20 #22 TENNESSEE 4/23 at Western Kentucky	L 2-4 L 1-16 L 2-8 W 15-4 L 8-10	54 Daniel Harper 20 Braxton Cottong	4.70 4.91 5.14 5.60	3-3 0-1 2-5 1-0	28 17 23 16	0 0 0 1	0 0 0 0 0 0 0 0	1 0 5 0	46. 18. 28. 17.	0 4 1 2 0 2 2 2	3 0 4 2	28 17 20 14	15 24 10 16 11	16 15 15 17	42 15 36 19
 *4/19 #22 TENNESSEE *4/20 #22 TENNESSEE 4/23 at Western Kentucky *4/26 at Florida 	L 2-4 L 1-16 L 2-8 W 15-4	54 Daniel Harper 20 Braxton Cottong 34 Carson Coleman 31 Alex Degen	4.70 4.91 5.14	3-3 0-1 2-5	28 17 23	0 0 1 14	0 0 0 0 0 0	1 0 5 0 0	46. 18. 28. 17. 49.	0 4 1 2 0 2 2 2 0 5	3 0 4 2	28 17 20	15 24 10 16	16 15 15 17 22	42 15 36
 *4/19 #22 TENNESSEE *4/20 #22 TENNESSEE 4/23 at Western Kentucky *4/26 at Florida *4/27 at Florida 	L 2-4 L 1-16 L 2-8 W 15-4 L 8-10 W 5-1	54 Daniel Harper 20 Braxton Cottong 34 Carson Coleman 31 Alex Degen 22 Dillon Marsh	4.70 4.91 5.14 5.60 6.43	3-3 0-1 2-5 1-0 3-3	28 17 23 16 14	0 0 1 14 0	0 0 0 0 0 0 0 0 0 0	1 0 5 0 0	46. 18. 28. 17.	0 4 1 2 0 2 2 2 0 5 0	3 0 4 2 7 9	28 17 20 14 36	15 24 10 16 11 35	16 15 15 17	42 15 36 19 45
 *4/19 #22 TENNESSEE *4/20 #22 TENNESSEE 4/23 at Western Kentucky *4/26 at Florida *4/27 at Florida *4/28 at Florida *5/3 #5 ARKANSAS 	L 2-4 L 1-16 L 2-8 W 15-4 L 8-10 W 5-1 L 8-12	54 Daniel Harper 20 Braxton Cottong 34 Carson Coleman 31 Alex Degen 22 Dillon Marsh 24 Brett Marshall 41 Grant Macciocchi	4.70 4.91 5.14 5.60 6.43 6.43 6.75	3-3 0-1 2-5 1-0 3-3 0-0	28 17 23 16 14 8	0 0 1 14 0 5	0 0 0 0 0 0 0 0 0 0 0 0	1 5 0 0 0	46. 18. 28. 17. 49. 7. 34.	0 4 1 2 0 2 2 2 0 5 0 2 4	3 0 4 2 7 3 3	28 17 20 14 36 5	15 24 10 16 11 35 5	16 15 15 17 22 2 8	42 15 36 19 45 7 30
 *4/19 #22 TENNESSEE *4/20 #22 TENNESSEE 4/23 at Western Kentucky *4/26 at Florida *4/27 at Florida *4/28 at Florida *5/3 #5 ARKANSAS 	L 2-4 L 1-16 L 2-8 W 15-4 L 8-10 W 5-1 L 8-12 L 2-5	54 Daniel Harper 20 Braxton Cottong 34 Carson Coleman 31 Alex Degen 22 Dillon Marsh 24 Brett Marshall 41 Grant Macciocchi 3 Ben Jordan	4.70 4.91 5.14 5.60 6.43 6.43	3-3 0-1 2-5 1-0 3-3 0-0 1-3	28 17 23 16 14 8 11	0 0 1 14 0 5 0	0 0 0 0 0 0 0 0 0 0 0 0 0 0	1 5 0 0 0 0	46. 18. 28. 17. 49. 7.	0 4 1 2 0 2 2 2 0 5 0 2 4 2	3 0 4 2 7 9	28 17 20 14 36 5 35	15 24 10 16 11 35 5 26	16 15 15 17 22 2	42 15 36 19 45 7
 *4/19 #22 TENNESSEE *4/20 #22 TENNESSEE 4/23 at Western Kentucky *4/26 at Florida *4/27 at Florida *4/28 at Florida *5/3 #5 ARKANSAS *5/5 #5 ARKANSAS 	L 2-4 L 1-16 L 2-8 W 15-4 L 8-10 W 5-1 L 8-12 L 2-5 L 1-9 W 4-3	54 Daniel Harper 20 Braxton Cottong 34 Carson Coleman 31 Alex Degen 22 Dillon Marsh 24 Brett Marshall 41 Grant Macciocchi 3 Ben Jordan 55 Tyler Burchett	4.70 4.91 5.14 5.60 6.43 6.43 6.75 7.27 9.00	3-3 0-1 2-5 1-0 3-3 0-0 1-3 0-0	28 17 23 16 14 8 11 10	0 0 1 14 0 5 0 0	0 0 0 0 0 0 0 0 0 0 0 0 0 0 0 0 0 0	1 5 0 0 0 0 0	46. 18. 28. 17. 49. 7. 34. 8. 3.	0 4 1 2 2 2 0 5 0 2 4 2 0	3 4 2 7 3 3 8 4	28 17 20 14 36 5 35 8 6	15 24 10 16 11 35 5 26 7 3	16 15 17 22 2 8 12 3	42 15 36 19 45 7 30 8
 *4/19 #22 TENNESSEE *4/20 #22 TENNESSEE 4/23 at Western Kentucky *4/26 at Florida *4/27 at Florida *4/28 at Florida *5/3 #5 ARKANSAS *5/5 #5 ARKANSAS *5/5 #5 ARKANSAS *5/5 #5 ARKANSAS 5/7 INDIANA 	L 2-4 L 1-16 L 2-8 W 15-4 L 8-10 W 5-1 L 8-12 L 2-5 L 1-9 W 4-3 W 5-2	 54 Daniel Harper 20 Braxton Cottong 34 Carson Coleman 31 Alex Degen 22 Dillon Marsh 24 Brett Marshall 41 Grant Macciocchi 3 Ben Jordan 55 Tyler Burchett 39 Hunter Rigsby 	4.70 4.91 5.14 5.60 6.43 6.43 6.75 7.27	3-3 0-1 2-5 1-0 3-3 0-0 1-3 0-0 0-0 0-1	28 17 23 16 14 8 11 10 5	0 0 1 14 0 5 0 0 0	0 0 0 0 0 0 0 0 0 0 0 0 0 0 0 0 0 0 0 0	1 5 0 0 0 0 0 0 0	46. 18. 28. 17. 49. 7. 34. 8. 3. 11.	0 4 1 2 2 2 2 2 0 5 0 2 4 2 0 2 1	3 2 4 2 7 3 9 3 8 4 5	28 17 20 14 36 5 35 8 6 16	15 24 10 16 11 35 5 26 7 3 13	16 15 15 17 22 2 8 12	42 15 36 19 45 7 30 8 2 14
 *4/19 #22 TENNESSEE *4/20 #22 TENNESSEE 4/23 at Western Kentucky *4/26 at Florida *4/27 at Florida *4/28 at Florida *5/3 #5 ARKANSAS *5/5 #5 ARKANSAS *5/5 #5 ARKANSAS *5/5 #5 ARKANSAS 5/7 INDIANA *5/10 at South Carolina 	L 2-4 L 1-16 L 2-8 W 15-4 L 8-10 W 5-1 L 8-12 L 2-5 L 1-9 W 4-3 W 5-2 L 4-5	 54 Daniel Harper 20 Braxton Cottong 34 Carson Coleman 31 Alex Degen 22 Dillon Marsh 24 Brett Marshall 41 Grant Macciocchi 3 Ben Jordan 55 Tyler Burchett 39 Hunter Rigsby 28 Ryan Johnson 	4.70 4.91 5.14 5.60 6.43 6.43 6.75 7.27 9.00 10.03 12.46	3-3 0-1 2-5 1-0 3-3 0-0 1-3 0-0 0-0 0-1 0-0	28 17 23 16 14 8 11 10 5 15 10	0 0 1 14 0 5 0 0 0 0	0 0 0 0 0 0 0 0 0 0 0 0 0 0 0 0 0 0 0 0	1 0 5 0 0 0 0 0 0 0 0 0	46. 18. 28. 17. 49. 7. 34. 8. 3. 11. 4.	0 4 1 2 0 2 2 2 0 5 0 2 4 2 0 2 1 1	3 4 2 7 3 3 8 4 5 5	28 17 20 14 36 5 35 8 6 16 6	15 24 10 16 11 35 5 26 7 3 13 6	16 15 17 22 2 8 12 3 9 7	42 15 36 19 45 7 30 8 2 14 6
 *4/19 #22 TENNESSEE *4/20 #22 TENNESSEE 4/23 at Western Kentucky *4/26 at Florida *4/27 at Florida *4/28 at Florida *5/3 #5 ARKANSAS *5/5 #5 ARKANSAS *5/5 #5 ARKANSAS *5/5 #5 ARKANSAS 5/7 INDIANA *5/10 at South Carolina *5/11 at South Carolina 	L 2-4 L 1-16 L 2-8 W 15-4 L 8-10 W 5-1 L 8-12 L 2-5 L 1-9 W 4-3 W 5-2 L 4-5 L 3-11	54 Daniel Harper 20 Braxton Cottong 34 Carson Coleman 31 Alex Degen 22 Dillon Marsh 24 Brett Marshall 41 Grant Macciocchi 3 Ben Jordan 55 Tyler Burchett 39 Hunter Rigsby 28 Ryan Johnson Totals	4.70 4.91 5.14 5.60 6.43 6.43 6.75 7.27 9.00 10.03 12.46 5.10	3-3 0-1 2-5 1-0 3-3 0-0 1-3 0-0 0-0 0-1 0-0 26-29	28 17 23 16 14 8 11 10 5 15 10 55	0 0 1 14 0 5 0 0 0 0 55	0 0 0 0 0 0 0 0 0 0 0 0 0 0 0 0	1 0 5 0 0 0 0 0 0 0 0 8	46. 18. 28. 17. 49. 7. 34. 8. 3. 11. 4.	0 4 1 2 0 2 2 2 0 5 0 2 4 2 0 2 1 1 .0 47	3 2 4 2 7 3 3 3 4 3 5 5	28 17 20 14 36 5 35 8 6 16 6 344	15 24 10 16 11 35 5 26 7 3 13 6 271	16 15 15 17 22 2 8 12 3 9 7 241	42 15 36 19 45 7 30 8 2 14 6 526
 *4/19 #22 TENNESSEE *4/20 #22 TENNESSEE 4/23 at Western Kentucky *4/26 at Florida *4/27 at Florida *4/28 at Florida *5/3 #5 ARKANSAS *5/5 #5 ARKANSAS *5/5 #5 ARKANSAS *5/5 #5 ARKANSAS 5/7 INDIANA *5/10 at South Carolina *5/12 at South Carolina 	L 2-4 L 1-16 L 2-8 W 15-4 L 8-10 W 5-1 L 8-12 L 2-5 L 1-9 W 4-3 W 5-2 L 4-5 L 3-11 W 6-2	 54 Daniel Harper 20 Braxton Cottong 34 Carson Coleman 31 Alex Degen 22 Dillon Marsh 24 Brett Marshall 41 Grant Macciocchi 3 Ben Jordan 55 Tyler Burchett 39 Hunter Rigsby 28 Ryan Johnson 	4.70 4.91 5.14 5.60 6.43 6.43 6.75 7.27 9.00 10.03 12.46 5.10	3-3 0-1 2-5 1-0 3-3 0-0 1-3 0-0 0-0 0-1 0-0	28 17 23 16 14 8 11 10 5 15 10 55	0 0 1 14 0 5 0 0 0 0	0 0 0 0 0 0 0 0 0 0 0 0 0 0 0 0	1 0 5 0 0 0 0 0 0 0 0 0	46. 18. 28. 17. 49. 7. 34. 8. 3. 11. 4.	0 4 1 2 0 2 2 2 0 5 0 2 4 2 0 2 1 1	3 2 4 2 7 3 3 3 4 3 5 5	28 17 20 14 36 5 35 8 6 16 6 344	15 24 10 16 11 35 5 26 7 3 13 6 271	16 15 15 17 22 2 8 12 3 9 7 241	42 15 36 19 45 7 30 8 2 14 6
 *4/19 #22 TENNESSEE *4/20 #22 TENNESSEE 4/23 at Western Kentucky *4/26 at Florida *4/27 at Florida *4/28 at Florida *5/3 #5 ARKANSAS *5/5 #5 ARKANSAS *5/5 #5 ARKANSAS 5/7 INDIANA *5/10 at South Carolina *5/12 at South Carolina 5/14 MICHIGAN 	L 2-4 L 1-16 L 2-8 W 15-4 L 8-10 W 5-1 L 8-12 L 2-5 L 1-9 W 4-3 W 5-2 L 4-5 L 3-11 W 6-2 W 7-4	54 Daniel Harper 20 Braxton Cottong 34 Carson Coleman 31 Alex Degen 22 Dillon Marsh 24 Brett Marshall 41 Grant Macciocchi 3 Ben Jordan 55 Tyler Burchett 39 Hunter Rigsby 28 Ryan Johnson Totals Opponents	4.70 4.91 5.14 5.60 6.43 6.43 6.75 7.27 9.00 10.03 12.46 5.10 4.71	3-3 0-1 2-5 1-0 3-3 0-0 1-3 0-0 0-0 0-1 0-0 0-1 0-0 26-29 29-26	28 17 23 16 14 8 11 10 5 15 10 55 55	0 0 1 14 0 5 0 0 0 0 55 55	$\begin{array}{cccc} 0 & 0 \\ 0 & 0 \\ 0 & 0 \\ 0 & 0 \\ 0 & 0 \\ 0 & 0 \\ 0 & 0 \\ 0 & 0 \\ 0 & 0 \\ 0 & 0 \\ 0 & 0 \\ 0 & 0 \\ 0 & 0 \\ 0 & 0 \\ 0 & 0 \\ 0 & 0 \\ 0 & 0 \\ 0 & 0 \\ 0 & 0 \\ 0 & 0 \\ 0 & 0 \\ 0 & 0 \\ 0 & 0 \\ 0 & 0 \\ 0 & 0 \\ 0 & 0 \\ 0 & 0 \\ 0 & 0 \\ 0 & 0 \\ 0 & 0 \\ 0 & 0 \\ 0 & 0 \\ 0 & 0 \\ 0 & 0 \\ 0 & 0 \\ 0 & 0 \\ 0 & 0 \\ 0 & 0 \\ 0 & 0 \\ 0 & 0 \\ 0 & 0 \\ 0 & 0 \\ 0 & 0 \\ 0 & 0 \\ 0 & 0 \\ 0 & 0 \\ 0 & 0 \\ 0 & 0 \\ 0 & 0 \\ 0 & 0 \\ 0 & 0 \\ 0 & 0 \\ 0 & 0 \\ 0 & 0 \\ 0 & 0 \\ 0 & 0 \\ 0 & 0 \\ 0 & 0 \\ 0 & 0 \\ 0 & 0 \\ 0 & 0 \\ 0 & 0 \\ 0 & 0 \\ 0 & 0 \\ 0 & 0 \\ 0 & 0 \\ 0 & 0 \\ 0 & 0 \\ 0 & 0 \\ 0 & 0 \\ 0 & 0 \\ 0 & 0 \\ 0 & 0 \\ 0 & 0 \\ 0 & 0 \\ 0 & 0 \\ 0 & 0 \\ 0 & 0 \\ 0 & 0 \\ 0 & 0 \\ 0 & 0 \\ 0 & 0 \\ 0 & 0 \\ 0 & 0 \\ 0 & 0 \\ 0 & 0 \\ 0 & 0 \\ 0 & 0 \\ 0 & 0 \\ 0 & 0 \\ 0 & 0 \\ 0 & 0 \\ 0 & 0 \\ 0 & 0 \\ 0 & 0 \\ 0 & 0 \\ 0 & 0 \\ 0 & 0 \\ 0 & 0 \\ 0 & 0 \\ 0 & 0 \\ 0 & 0 \\ 0 & 0 \\ 0 & 0 \\ 0 & 0 \\ 0 & 0 \\ 0 & 0 \\ 0 & 0 \\ 0 & 0 \\ 0 & 0 \\ 0 & 0 \\ 0 & 0 \\ 0 & 0 \\ 0 & 0 \\ 0 & 0 \\ 0 & 0 \\ 0 & 0 \\ 0 & 0 \\ 0 & 0 \\ 0 & 0 \\ 0 & 0 \\ 0 & 0 \\ 0 & 0 \\ 0 & 0 \\ 0 & 0 \\ 0 & 0 \\ 0 & 0 \\ 0 & 0 \\ 0 & 0 \\ 0 & 0 \\ 0 & 0 \\ 0 & 0 \\ 0 & 0 \\ 0 & 0 \\ 0 & 0 \\ 0 & 0 \\ 0 & 0 \\ 0 & 0 \\ 0 & 0 \\ 0 & 0 \\ 0 & 0 \\ 0 & 0 \\ 0 & 0 \\ 0 & 0 \\ 0 & 0 \\ 0 & 0 \\ 0 & 0 \\ 0 & 0 \\ 0 & 0 \\ 0 & 0 \\ 0 & 0 \\ 0 & 0 \\ 0 & 0 \\ 0 & 0 \\ 0 & 0 \\ 0 & 0 \\ 0 & 0 \\ 0 & 0 \\ 0 & 0 \\ 0 & 0 \\ 0 & 0 \\ 0 & 0 \\ 0 & 0 \\ 0 & 0 \\ 0 & 0 \\ 0 & 0 \\ 0 & 0 \\ 0 & 0 \\ 0 & 0 \\ 0 & 0 \\ 0 & 0 \\ 0 & 0 \\ 0 & 0 \\ 0 & 0 \\ 0 & 0 \\ 0 & 0 \\ 0 & 0 \\ 0 & 0 \\ 0 & 0 \\ 0 & 0 \\ 0 & 0 \\ 0 & 0 \\ 0 & 0 \\ 0 & 0 \\ 0 & 0 \\ 0 & 0 \\ 0 & 0 \\ 0 & 0 \\ 0 & 0 \\ 0 & 0 \\ 0 & 0 \\ 0 & 0 \\ 0 & 0 \\ 0 & 0 \\ 0 & 0 \\ 0 & 0 \\ 0 & 0 \\ 0 & 0 \\ 0 & 0 \\ 0 & 0 \\ 0 & 0 \\ 0 & 0 \\ 0 & 0 \\ 0 & 0 \\ 0 & 0 \\ 0 & 0 \\ 0 & 0 \\ 0 & 0 \\ 0 & 0 \\ 0 & 0 \\ 0 & 0 \\ 0 & 0 \\ 0 & 0 \\ 0 & 0 \\ 0 & 0 \\ 0 & 0 \\ 0 & 0 \\ 0 & 0 \\ 0 & 0 \\ 0 & 0 \\ 0 & 0 \\ 0 & 0 \\ 0 & 0 \\ 0 & 0 \\ 0 & 0 \\ 0 & 0 \\ 0 & 0 \\ 0 & 0 \\ 0 & 0 \\ 0 & 0 \\ 0 & 0 \\ 0 & 0 \\ 0 & 0 \\ 0 & 0 \\ 0 & 0 \\ 0 & 0 \\ 0 & 0 \\ 0 & 0 \\ 0 & 0 \\ 0 & 0 \\ 0 & 0 \\ 0 & 0 \\ 0 & 0 \\ 0 & 0 \\ 0 & 0 \\ 0 & 0 \\ 0 & 0 \\ 0 & 0 \\ 0 & 0 \\ 0 & 0 \\ 0 & 0 \\ 0 & 0 \\ 0 & 0 \\ 0 & 0 \\ 0 & $	1 0 5 0 0 0 0 0 0 0 0 0 8 12	46. 18. 28. 17. 49. 7. 34. 8. 3. 11. 478. 475.	0 4 1 2 0 2 2 2 0 5 0 2 2 4 2 0 2 1 1 .2 45 .2 45	3 2 4 2 7 3 3 4 5 5 7 3 3 5 3 3 5 3 3 5 3 5 3 5 3 5 5 5 5 5 5 5 5 5 5 5 5 5	28 17 20 14 36 5 35 8 6 16 6 344 307	15 24 10 16 11 35 5 26 7 3 13 6 271 249	16 15 15 17 22 2 8 12 3 9 7 241 218	42 15 36 19 45 7 30 8 2 14 6 526
 *4/19 #22 TENNESSEE *4/20 #22 TENNESSEE 4/23 at Western Kentucky *4/26 at Florida *4/27 at Florida *4/28 at Florida *5/3 #5 ARKANSAS *5/5 #5 ARKANSAS *5/5 #5 ARKANSAS 5/7 INDIANA *5/10 at South Carolina *5/12 at South Carolina \$5/14 MICHIGAN *5/16 #2 VANDERBILT 	L 2-4 L 1-16 L 2-8 W 15-4 L 8-10 W 5-1 L 8-12 L 2-5 L 1-9 W 4-3 W 5-2 L 4-5 L 3-11 W 6-2 W 7-4 L 10-16	54 Daniel Harper 20 Braxton Cottong 34 Carson Coleman 31 Alex Degen 22 Dillon Marsh 24 Brett Marshall 41 Grant Macciocchi 3 Ben Jordan 55 Tyler Burchett 39 Hunter Rigsby 28 Ryan Johnson Totals Opponents PB - Team (11), C. K	4.70 4.91 5.14 5.60 6.43 6.43 6.75 7.27 9.00 10.03 12.46 5.10 4.71	3-3 0-1 2-5 1-0 3-3 0-0 1-3 0-0 0-0 0-1 0-0 26-29 29-26 7, M. G	28 17 23 16 14 8 11 10 5 15 10 55 55 ei 3, C	0 0 1 14 0 5 0 0 0 0 55 55	0 0 0 0 0 0 0 0 0 0 0 0 0 0 0 0	1 0 5 0 0 0 0 0 0 0 0 0 12 Ir. 1,	46. 18. 28. 17. 49. 7. 34. 8. 3. 11. 478. 475. Opp ($\begin{array}{cccc} 0 & 4 \\ 1 & 2 \\ 0 & 2 \\ 2 & 2 \\ 0 & 5 \\ 0 \\ 2 & 4 \\ 0 \\ 2 & 1 \\ 1 \\ 0 & 47 \\ .2 & 45 \\ (12). \end{array}$	3 2 0 4 2 7 7 3 7 7 3 7 5 7 7 3 5 7 7 3 5 7 7 3 5 7 7 3 7 7 7 3 7 7 7 7 7 7 7 7 7 7 7 7 7	28 17 20 14 36 5 35 8 6 16 6 344 807 \$	15 24 10 16 11 35 5 26 7 3 13 6 271 249 \$ - Te	16 15 15 17 22 2 8 12 3 9 7 241 218 eam	42 15 36 19 45 7 30 8 2 14 6 526
 *4/19 #22 TENNESSEE *4/20 #22 TENNESSEE 4/23 at Western Kentucky *4/26 at Florida *4/27 at Florida *4/28 at Florida *5/3 #5 ARKANSAS *5/5 #5 ARKANSAS *5/5 #5 ARKANSAS 5/7 INDIANA *5/10 at South Carolina *5/12 at South Carolina *5/12 at South Carolina *5/14 MICHIGAN *5/16 #2 VANDERBILT *5/17 #2 VANDERBILT 	L 2-4 L 1-16 L 2-8 W 15-4 L 8-10 W 5-1 L 8-12 L 2-5 L 1-9 W 4-3 W 5-2 L 4-5 L 3-11 W 6-2 W 7-4 L 10-16 L 4-12	54 Daniel Harper 20 Braxton Cottong 34 Carson Coleman 31 Alex Degen 22 Dillon Marsh 24 Brett Marshall 41 Grant Macciocchi 3 Ben Jordan 55 Tyler Burchett 39 Hunter Rigsby 28 Ryan Johnson Totals Opponents PB - Team (11), C. K (8), C. Kessler 2, C.	4.70 4.91 5.14 5.60 6.43 6.43 6.75 7.27 9.00 10.03 12.46 5.10 4.71 	3-3 0-1 2-5 1-0 3-3 0-0 1-3 0-0 0-1 0-0 0-1 0-0 26-29 29-26 7, M. G , B Cot	28 17 23 16 14 8 11 10 5 15 10 55 55 ei 3, C	0 0 1 14 0 5 0 0 0 0 55 55 0. Ad me 1	0 0 0 0 0 0 0 0 0 0 0 0 0 0 0 0 0 0 0 0	1 0 5 0 0 0 0 0 0 0 0 0 8 12 Ir. 1, Deger	46. 18. 28. 17. 49. 7. 34. 8. 3. 11. 478. 475. Opp (1, M	0 4 1 2 0 2 2 2 0 5 0 2 4 2 0 2 1 1 	3 2 0 4 2 7 7 3 7 3 8 4 5 7 7 3 5 5 Pick Pick	28 17 20 14 36 5 35 8 6 16 <u>6</u> 344 807 \$ \$	15 24 10 16 11 35 5 26 7 3 13 6 271 249 \$ - Tet 1, Z	16 15 15 17 22 2 8 12 3 9 7 2241 218 eam	42 15 36 19 45 7 30 8 2 14 <u>6</u> 526
 *4/19 #22 TENNESSEE *4/20 #22 TENNESSEE 4/23 at Western Kentucky *4/26 at Florida *4/27 at Florida *4/28 at Florida *5/3 #5 ARKANSAS *5/5 #5 ARKANSAS *5/5 #5 ARKANSAS 5/7 INDIANA *5/10 at South Carolina *5/12 at South Carolina \$5/14 MICHIGAN *5/16 #2 VANDERBILT 	L 2-4 L 1-16 L 2-8 W 15-4 L 8-10 W 5-1 L 8-12 L 2-5 L 1-9 W 4-3 W 5-2 L 4-5 L 3-11 W 6-2 W 7-4 L 10-16	54 Daniel Harper 20 Braxton Cottong 34 Carson Coleman 31 Alex Degen 22 Dillon Marsh 24 Brett Marshall 41 Grant Macciocchi 3 Ben Jordan 55 Tyler Burchett 39 Hunter Rigsby 28 Ryan Johnson Totals Opponents PB - Team (11), C. K (8), C. Kessler 2, C. Thompson 1, D. Mars	4.70 4.91 5.14 5.60 6.43 6.43 6.75 7.27 9.00 10.03 12.46 5.10 4.71 	3-3 0-1 2-5 1-0 3-3 0-0 1-3 0-0 0-1 0-0 0-1 0-0 26-29 29-26 7, M. G , B Cott op (6).	28 17 23 16 14 8 11 10 5 15 55 ei 3, C ttongai SBA/A	0 0 1 14 0 5 5 55 55 0. Ad me 1 \TT -	0 0 0 0 0 0 0 0 0 0 0 0 0 0 0 0 0 0 0 0	1 0 5 0 0 0 0 0 0 0 0 0 0 8 12 12 17. 1, , 20 9 17. 1, 1, 1, 1, 1, 1, 1, 1, 1, 1, 1, 1, 1,	46. 18. 28. 17. 49. 7. 34. 8. 3. 11. 478. 475. Opp (n 1, M 8-23),	0 4 1 2 0 2 2 2 2 2 0 5 0 2 4 2 0 2 1 1 .0 47 .2 45 (12) . Haz , C. k	3 2 4 2 7 3 7 3 8 4 5 5 77 3 3 52 3 Pick Zelw Kess	28 17 20 14 36 5 35 8 6 16 6 344 307 <offs ood ler (</offs 	15 24 10 16 11 35 5 26 7 3 13 6 271 249 \$\$ - Te 1, Z 12-1	16 15 17 22 8 12 3 9 7 241 218 7), J	42 15 36 19 45 7 30 8 2 14 <u>6</u> 526 527
 *4/19 #22 TENNESSEE *4/20 #22 TENNESSEE 4/23 at Western Kentucky *4/26 at Florida *4/27 at Florida *4/28 at Florida *5/3 #5 ARKANSAS *5/5 #5 ARKANSAS *5/5 #5 ARKANSAS 5/7 INDIANA *5/10 at South Carolina *5/12 at South Carolina *5/12 at South Carolina *5/14 MICHIGAN *5/16 #2 VANDERBILT *5/18 #2 VANDERBILT 	L 2-4 L 1-16 L 2-8 W 15-4 L 8-10 W 5-1 L 8-12 L 2-5 L 1-9 W 4-3 W 5-2 L 4-5 L 3-11 W 6-2 W 7-4 L 10-16 L 4-12	54 Daniel Harper 20 Braxton Cottong 34 Carson Coleman 31 Alex Degen 22 Dillon Marsh 24 Brett Marshall 41 Grant Macciocchi 3 Ben Jordan 55 Tyler Burchett 39 Hunter Rigsby 28 Ryan Johnson Totals Opponents PB - Team (11), C. K (8), C. Kessler 2, C. Thompson 1, D. Mars Ramsey (7-8), Z. Tho	4.70 4.91 5.14 5.60 6.43 6.43 6.75 7.27 9.00 10.03 12.46 5.10 4.71 cessler 7 Ayers 1 sh 1, Opompson	3-3 0-1 2-5 1-0 3-3 0-0 1-3 0-0 0-1 0-0 0-1 0-0 26-29 29-26 7, M. G , B Cott op (6). (6-7),	28 17 23 16 14 8 11 10 5 15 10 55 ei 3, C ttongai SBA/A D. Ha	0 0 1 14 0 5 55 55 0. Ad me 1 ATT - rper	0 0 0 0 0 0 0 0 0 0 0 0 0 0 0 0 0 0 0 0	1 0 5 0 0 0 0 0 0 0 0 0 0 0 0 0	46. 18. 28. 17. 49. 7. 34. 8. 3. 11. 478. 475. Opp (n 1, M 8-23), Marsh	0 4 1 2 0 2 2 2 0 5 0 2 4 2 0 2 1 1 4	3 :	28 17 20 14 36 5 35 8 6 16 6 344 807 koffs ood ler (x. De	15 24 10 16 11 35 5 26 7 3 13 <u>6</u> 271 249 3 - Te 1, Z 12-1 egen	16 15 17 22 8 12 3 9 7 241 218 eam 7), J (2-4	42 15 36 19 45 7 30 8 2 14 <u>6</u> 526 527
 *4/19 #22 TENNESSEE *4/20 #22 TENNESSEE 4/23 at Western Kentucky *4/26 at Florida *4/27 at Florida *4/28 at Florida *5/3 #5 ARKANSAS *5/5 #5 ARKANSAS *5/5 #5 ARKANSAS 5/7 INDIANA *5/10 at South Carolina *5/12 at South Carolina *5/12 at South Carolina *5/14 MICHIGAN *5/16 #2 VANDERBILT *5/17 #2 VANDERBILT 	L 2-4 L 1-16 L 2-8 W 15-4 L 8-10 W 5-1 L 8-12 L 2-5 L 1-9 W 4-3 W 5-2 L 4-5 L 3-11 W 6-2 W 7-4 L 10-16 L 4-12	54 Daniel Harper 20 Braxton Cottong 34 Carson Coleman 31 Alex Degen 22 Dillon Marsh 24 Brett Marshall 41 Grant Macciocchi 3 Ben Jordan 55 Tyler Burchett 39 Hunter Rigsby 28 Ryan Johnson Totals Opponents PB - Team (11), C. K (8), C. Kessler 2, C. Thompson 1, D. Mars Ramsey (7-8), Z. Tho C. Coleman (2-3), M	4.70 4.91 5.14 5.60 6.43 6.43 6.75 7.27 9.00 10.03 12.46 5.10 4.71 Cessler 7 Ayers 1 sh 1, Op ompson . Hazelv	3-3 0-1 2-5 1-0 3-3 0-0 1-3 0-0 0-1 0-0 0-1 0-0 26-29 29-26 7, M. G , B Cott op (6). (6-7), vood (1	28 17 23 16 14 8 11 10 5 55 55 ei 3, C ttongai SBA/A D. Ha I-3), B	0 0 1 14 0 5 55 55 0. Ad me 1 ATT - irper 6 Cott	0 0 0 0 0 0 0 0 0 0 0 0 0 0 0 0	1 5 0 0 0 0 0 0 0 0 0 0 8 12 9 7 12 9 7 12 9 7 14 12 9 7 14 14 14 14 14 14 14 14 14 14 14 14 14	46. 18. 28. 17. 49. 7. 34. 8. 3. 11. 478. 475. Opp (n 1, M 8-23), Marsh	0 4 1 2 0 2 2 2 0 5 0 2 4 2 0 2 1 1 4	3 :	28 17 20 14 36 5 35 8 6 16 6 344 807 koffs ood ler (x. De	15 24 10 16 11 35 5 26 7 3 13 <u>6</u> 271 249 3 - Te 1, Z 12-1 egen	16 15 17 22 8 12 3 9 7 241 218 eam 7), J (2-4	42 15 36 19 45 7 30 8 2 14 <u>6</u> 526 527
 *4/19 #22 TENNESSEE *4/20 #22 TENNESSEE 4/23 at Western Kentucky *4/26 at Florida *4/27 at Florida *4/28 at Florida *5/3 #5 ARKANSAS *5/5 #5 ARKANSAS *5/5 #5 ARKANSAS 5/7 INDIANA *5/10 at South Carolina *5/12 at South Carolina *5/12 at South Carolina *5/14 MICHIGAN *5/16 #2 VANDERBILT *5/18 #2 VANDERBILT 	L 2-4 L 1-16 L 2-8 W 15-4 L 8-10 W 5-1 L 8-12 L 2-5 L 1-9 W 4-3 W 5-2 L 4-5 L 3-11 W 6-2 W 7-4 L 10-16 L 4-12	54 Daniel Harper 20 Braxton Cottong 34 Carson Coleman 31 Alex Degen 22 Dillon Marsh 24 Brett Marshall 41 Grant Macciocchi 3 Ben Jordan 55 Tyler Burchett 39 Hunter Rigsby 28 Ryan Johnson Totals Opponents PB - Team (11), C. K (8), C. Kessler 2, C. Thompson 1, D. Mars Ramsey (7-8), Z. Tho	4.70 4.91 5.14 5.60 6.43 6.43 6.75 7.27 9.00 10.03 12.46 5.10 4.71 Cessler 7 Ayers 1 sh 1, Op ompson . Hazelv	3-3 0-1 2-5 1-0 3-3 0-0 1-3 0-0 0-1 0-0 0-1 0-0 26-29 29-26 7, M. G , B Cott op (6). (6-7), vood (1	28 17 23 16 14 8 11 10 5 55 55 ei 3, C ttongai SBA/A D. Ha I-3), B	0 0 1 14 0 5 55 55 0. Ad me 1 ATT - irper 6 Cott	0 0 0 0 0 0 0 0 0 0 0 0 0 0 0 0	1 5 0 0 0 0 0 0 0 0 0 0 8 12 9 7 12 9 7 12 9 7 14 12 9 7 14 14 14 14 14 14 14 14 14 14 14 14 14	46. 18. 28. 17. 49. 7. 34. 8. 3. 11. 478. 475. Opp (n 1, M 8-23), Marsh	0 4 1 2 0 2 2 2 0 5 0 2 4 2 0 2 1 1	3 :	28 17 20 14 36 5 35 8 6 16 6 344 807 koffs ood ler (x. De	15 24 10 16 11 35 5 26 7 3 13 <u>6</u> 271 249 3 - Te 1, Z 12-1 egen	16 15 17 22 8 12 3 9 7 241 218 eam 7), J (2-4	42 15 36 19 45 7 30 8 2 14 <u>6</u> 526 527
 *4/19 #22 TENNESSEE *4/20 #22 TENNESSEE 4/23 at Western Kentucky *4/26 at Florida *4/27 at Florida *4/28 at Florida *5/3 #5 ARKANSAS *5/5 #5 ARKANSAS *5/5 #5 ARKANSAS 5/7 INDIANA *5/10 at South Carolina *5/12 at South Carolina *5/12 at South Carolina *5/14 MICHIGAN *5/16 #2 VANDERBILT *5/18 #2 VANDERBILT 	L 2-4 L 1-16 L 2-8 W 15-4 L 8-10 W 5-1 L 8-12 L 2-5 L 1-9 W 4-3 W 5-2 L 4-5 L 3-11 W 6-2 W 7-4 L 10-16 L 4-12	54 Daniel Harper 20 Braxton Cottong 34 Carson Coleman 31 Alex Degen 22 Dillon Marsh 24 Brett Marshall 41 Grant Macciocchi 3 Ben Jordan 55 Tyler Burchett 39 Hunter Rigsby 28 Ryan Johnson Totals Opponents PB - Team (11), C. K (8), C. Kessler 2, C. Thompson 1, D. Mars Ramsey (7-8), Z. Tho C. Coleman (2-3), M Lockhart (0-2), C. Ay	4.70 4.91 5.14 5.60 6.43 6.43 6.75 7.27 9.00 10.03 12.46 5.10 4.71 cessler 7 Ayers 1 sh 1, Opompson . Hazelv yers (1-	3-3 0-1 2-5 1-0 3-3 0-0 1-3 0-0 0-1 0-0 26-29 29-26 7, M. G , B Cott op (6). 1 (6-7), vood (1 1), G M	28 17 23 16 14 8 11 10 5 55 55 ei 3, C tongai SBA/A D. Ha I-3), B Accioc	0 0 1 14 0 5 55 55 0. Ad me 1 \\TT - ; Coti ; Coti ; Coti	0 0 0 0 0 0 0 0 0 0 0 0 0 0 0 0	1 0 5 0 0 0 0 0 0 0 0 0 0 0 0 0 0 0 0 0	46. 18. 28. 17. 49. 7. 34. 8. 3. 11. 478. 475. Opp (n 1, M 8-23), Marsh 2-3),	0 4 1 2 0 2 2 2 0 5 0 2 2 4 2 0 2 1 1	3 : 0 · 2 · 7 : 9 · 3 : 5 · 7 · 3 · 5 · 7 · 3 · 5 · 7 · 6 · 7 · 7 · 7 · 7 · 7 · 7 · 7 · 7	28 17 20 14 36 5 35 8 6 6 34 4 307 \$ \$ \$ \$ \$ \$ \$ \$ \$ \$ \$ \$ \$ \$ \$ \$ \$ \$ \$	15 24 10 16 11 35 5 26 7 3 13 6 271 249 3 - Te 1, Z 12-1 egen 2-2),	16 15 17 22 8 12 3 9 7 241 218	42 15 36 19 45 7 30 8 2 14 <u>6</u> 526 527
 *4/19 #22 TENNESSEE *4/20 #22 TENNESSEE 4/23 at Western Kentucky *4/26 at Florida *4/27 at Florida *4/28 at Florida *5/3 #5 ARKANSAS *5/5 #5 ARKANSAS *5/5 #5 ARKANSAS 5/7 INDIANA *5/10 at South Carolina *5/12 at South Carolina *5/12 at South Carolina *5/14 MICHIGAN *5/16 #2 VANDERBILT *5/18 #2 VANDERBILT 	L 2-4 L 1-16 L 2-8 W 15-4 L 8-10 W 5-1 L 8-12 L 2-5 L 1-9 W 4-3 W 5-2 L 4-5 L 3-11 W 6-2 W 7-4 L 10-16 L 4-12	54 Daniel Harper 20 Braxton Cottong 34 Carson Coleman 31 Alex Degen 22 Dillon Marsh 24 Brett Marshall 41 Grant Macciocchi 3 Ben Jordan 55 Tyler Burchett 39 Hunter Rigsby 28 Ryan Johnson Totals Opponents PB - Team (11), C. K (8), C. Kessler 2, C. Thompson 1, D. Mars Ramsey (7-8), Z. Tho C. Coleman (2-3), M	4.70 4.91 5.14 5.60 6.43 6.43 6.75 7.27 9.00 10.03 12.46 5.10 4.71 Cessler 7 Ayers 1 sh 1, Op ompson . Hazelv	3-3 0-1 2-5 1-0 3-3 0-0 1-3 0-0 0-1 0-0 26-29 29-26 7, M. G , B Cott op (6). 1 (6-7), vood (1 1), G N	28 17 23 16 14 8 11 10 5 55 55 ei 3, C tongai SBA/A D. Ha I-3), B Maccioc	0 0 1 14 0 5 55 55 0. Ad me 1 ATT - irper 6 Cott	0 0 0 0 0 0 0 0 0 0 0 0 0 0 0 0	1 0 5 0 0 0 0 0 0 0 0 0 0 0 0 0 0 0 0 0	46. 18. 28. 17. 49. 7. 34. 8. 3. 11. 475. Opp (n 1, M 8-23), Marsh 2-3), 7 8	0 4 1 2 2 2 2 2 0 5 0 2 2 4 2 0 2 1 1	3 :	28 17 20 14 36 5 35 8 6 6 34 4 307 \$ \$ \$ \$ \$ \$ \$ \$ \$ \$ \$ \$ \$ \$ \$ \$ \$ \$ \$	15 24 10 16 11 35 5 26 7 3 13 <u>6</u> 271 249 3 - Te 1, Z (12-1 229, 2-2), Tot	16 15 17 22 8 12 3 9 7 241 218	42 15 36 19 45 7 30 8 2 14 <u>6</u> 526 527

Opponents

Win-loss breakouts: Day 18-16; Night 8-13; vs Left 11-8; vs Right 15-21; 1-run games 4-3; 2-run games 3-4; 5+run games 10-16; Extra inns 0-2; Shutouts 4-0. Current streak: Lost 3: Longest winning streak; 5: Longest Losing streak; 4

35 26 35 36 55 53 44 31 26

3

344