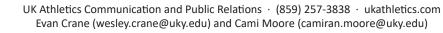






KENTUCKY

Friday, March 6 - approx. 8:30 p.m. ET
Bon Secours Wellness Arena (15,951) - Greenville, S.C.





Radio - UK Sports Network PBP: Darren Headrick 630AM WLAP (Lexington) Live Stats secsports.com

W, 76-54

L, 65-59

W, 68-61

W, 62-47

Tickets secsports.com Prices vary by session and seating areas Follow the Cats
Twitter: @KentuckyWBB
Instagram: @KentuckyWBB
Facebook: /KentuckyWBB

2019-20 KENTUCKY WBB SCHEDULE

October/November 2019						
30	SOUTHERN INDIANA [EXH]		W, 80-44			
5	MOUNT ST. MARY'S	SEC NETWORK+	W, 67-44			
10	at Middle Tennessee	ESPN+	W, 67-52			
13	STETSON	SEC NETWORK+	W, 67-48			
16	at Virginia	ACCN Extra	W, 50-47			
21	MOREHEAD STATE	SEC NETWORK+	W, 79-54			
26	GRAMBLING STATE	SEC NETWORK+	W, 81-35			
Decem	ber 2019					
1	AUSTIN PEAY	SEC NETWORK	W, 81-52			
4	CHARLOTTE	SEC NETWORK+	W, 86-39			
8	SAMFORD	SEC NETWORK+	W, 79-49			
11	WINTHROP [®]	ESPN3	W, 91-36			
15	#7/7 LOUISVILLE [®]	ESPN	L, 67-66			
21	at California	Cal Live Stream	W, 63-61			
Januar	y 2020					
2	at #4/5 South Carolina*	SECN Whip.	L, 72-99			
5	#22/23 TENNESSEE*	ESPN2	W, 80-76			
9	at Alabama*	SEC Network+	W, 81-71			
12	at Florida*	ESPNU	W, 65-45			

_	G C 7 11 G G G T T G	0_0
12	at Florida*	ESPNU
16	#12/12 TEXAS A&M*	SEC NETWORK
19	at LSU*	SEC Network
27	AUBURN*	SEC NETWORK
30	at Missouri*	SEC NETWORK

February 2020

· CDI G	ui y 2020		
2	FLORIDA*	SEC NETWORK	L, 70-62
6	ALABAMA*	SEC NETWORK+	W, 66-62
9	at #25/rv Arkansas*	ESPN2	L, 85-103
16	#6/5 MISSISSIPPI STATE*	ESPN2	W, 73-62
20	at Ole Miss*	SEC Network+	W, 94-52
23	#1/1 SOUTH CAROLINA*	ESPN2	L, 67-58
27	GEORGIA*	SEC NETWORK+	W, 88-77

March 2020

march 2020					
at Vanderbilt*	SECN Whip.	L, 64-70			
SEC Tournament QFs (N1)	SECN	8:30 p.m.			
NCAA First & Second Rounds	(N2)	TBD			
NCAA Regionals (N3)		TBD			
	at Vanderbilt* SEC Tournament QFs (N1) NCAA First & Second Rounds	at Vanderbilt* SECN Whip. SEC Tournament QFs (N1) SECN NCAA First & Second Rounds (N2)			

April 2020

3 & 5 NCAA Final Four (N4) TBA

* denotes SEC game; SEC Whip. = SEC Network Whiparound Coverage of all games (full game on SECN+); All game times are EST and subject to change due to TV selection; All home games are ALL CAPS and will be played at Memorial Coliseum unless noted otherwise; & denotes game at Rupp Arena; N1 – SEC Tournament – Greenville, S.C. (Bon Secours Wellness Arena); N2 – NCAA First & Second Rounds – TBD; N3 – NCAA Regionals – Greenville, S.C. (Bon Secours Wellness Arena), Fort Wayne, Ind. (Allen County War Memorial Coliseum), Portland, Ore. (Moda Center), Dallas, Texas (Moody Coliseum); N4 – NCAA Final Four – New Orleans, La. (Smoothie King Center)



Record: 21-7, 10-6 SEC

Home: 14-3 | Away: 7-4 | Neutral: 0-0 RPI: 25 | SOS: 38 | SEC seed: 3 Ranking: No. 16 (AP)/No. 18 (Coaches) Last Game: L, 70-64 at Vanderbilt (3/1) Coach: Matthew Mitchell (Miss. State, '95) Overall: 332-161 (.673) (15th season) at UK: 302-132 (.695) (13th season)

Record: 9-21, 5-11 SEC

RPI: 167 | SOS: 16 | SEC seed: 11

Home: 5-10 | Away: 3-9 | Neutral: 1-2

Ranking: not ranked

Last Game: W, 64-53 vs. Ole Miss

Head Coach: Robin Pingeton

Record: 20-9, 10-6 SEC
RPI: 59 | SOS: 113 | SEC seed: 6
Home: 13-3 | Away: 7-6 | Neutral: 0-0
Ranking: RV (AP)/NR (Coaches)
Last Game: W, 56-55 at Auburn
Head Coach: Kellie Harper

QUICK NOTES

- Kentucky is in its 46th season with a 844-547 (.606) all-time record.
- The Wildcats have had great success in Memorial Coliseum, sitting at 461-159 (.743) overall in the historic building, including a 173-33 (.839) mark under head coach Matthew Mitchell.
- Kentucky has secured its 20th 20-win season in program history and its 10th under head coach Matthew Mitchell this season. The Wildcats also earned 10 wins in league play for the 10th time under Matthew Mitchell. Prior to Mitchell, Kentucky had never won 10 league games in a season. (League moved to 11 games in 92).
- This is the 11th time that UK has finished top four in the SEC standings under Mitchell. This is the first ever 3-seed in the event for Kentucky, which has been a four seed six times, two seed three times and one seed once. Ten of the 11 top-four seeds are in MM's tenure.
- UK has played its best basketball this season at home, sitting 14-3 at home and 13-2 at Memorial Coliseum. In its 17 home games, UK is averaging 74.6 points per game, hitting 43.0 percent from the field and 38.1 percent from 3. The Wildcats are limiting opponents to 56.1 points per game at home and have a field-goal percentage defense of 38.9 forcing 21.2 turnovers per game with a +9.2 turnover margin.
- Kentucky has hit 10 or more 3s in 13 games this season, including a school record four straight games in December (Charlotte, Samford, Winthrop, Louisville). For the year, UK is hitting 36.4 percent from 3 ranking top-25 nationally in 3s made, 3s made per game and 3PFG%.
- UK has forced 17 of its 28 opponents into 20+ turnovers. The Wildcats have forced 567 turnovers this year and scored 630 points off those miscues amassing 31% of its total scoring. UK has scored 20+ points off turnovers in 21 games, including 31 vs. UF and Ole Miss.
- Kentucky ranks third nationally and first in the SEC in turnover margin at +8.25. UK sits 26th nationally in turnovers forced per game and 11th nationally in fewest turnovers committed per game.
- Rhyne Howard was named SEC Player of the Year, becoming the third player in school history and the first sophomore to achieve that honor. She is 3rd nationally & 1st in the SEC in points per game at 23.2. She was also All-SEC First Team and All-Defensive Team.
- In 45 years, Kentucky has 95 wins over ranked opponents, including 54 of those wins coming under Mitchell.





2019-20 KENTUCKY WBB ROSTER

NUMERICAL						
No.	Name	Pos.	Cl.	Ht.	Hometown/High School/Previous College	
1	Sabrina Haines	G	RSr.	5-10	Phoenix, Ariz./Desert Vista HS/Arizona State	
3	KeKe McKinney	F	Jr.	6-1	Knoxville, Tenn./Fulton HS	
5	Blair Green	G	So.	6-0	Harlan County, Ky./Harlan County HS	
10	Rhyne Howard	G	So.	6-2	Cleveland, Tenn./Bradley Central HS	
11	Deasia Merrill	F	Fr.	6-1	Villa Rica, Ga./Villa Rica HS	
12	Amanda Paschal	G	RSr.*	5-7	Brooklyn, N.Y./Chipley HS/Gulf Coast State	
14	Tatyana Wyatt	F	Jr.	6-2	Columbus, Ga./Columbus HS	
15	Chasity Patterson	G	Jr.	5-5	Houston, Texas/North Shore/Texas	
21	Ogechi Anyagaligbo	F	RSr.*	6-1	Miami, Fla./Miami Country Day/Stony Brook	
23	Kameron Roach	G	Jr.	5-6	Hopkins, S.C./Lower Richland HS	
32	Jaida Roper	G	Sr.	5-6	Memphis, Tenn./Houston HS	
34	Emma King	G	Fr.	5-10	Stanford, Ky./Lincoln County HS	
44	Nae Nae Cole	С	RSr.*	6-3	Gainesville, Va./Paul VI HS/NC State	
44%	Dre'una Edwards	F	So.	6-2	Las Vegas, Nev./Liberty HS/Utah	

ALPHABETICAL					
No.	Name	Pos.	Cl.	Ht.	Hometown/High School/Previous College
21	Ogechi Anyagaligbo	F	RSr.*	6-1	Miami, Fla./Miami Country Day/Stony Brook
44	Nae Nae Cole	С	RSr.*	6-3	Gainesville, Va./Paul VI HS/NC State
44%	Dre'una Edwards	F	So.	6-2	Las Vegas, Nev./Liberty HS/Utah
5	Blair Green	G	So.	6-0	Harlan, Ky/Harlan County HS
1	Sabrina Haines	G	RSr.	5-10	Phoenix, Ariz./Desert Vista HS/Arizona State
10	Rhyne Howard	G	So.	6-2	Cleveland, Tenn./Bradley Central HS
34	Emma King	G	Fr.	5-10	Stanford, Ky./Lincoln County HS
3	KeKe McKinney	F	Jr.	6-1	Knoxville, Tenn./Fulton HS
11	Deasia Merrill	F	Fr.	6-1	Villa Rica, Ga./Villa Rica HS
12	Amanda Paschal	G	RSr.*	5-7	Brooklyn, N.Y./Chipley HS/Gulf Coast State
15	Chasity Patterson	G	Jr.	5-5	Houston, Texas/North Shore/Texas
23	Kameron Roach	G	Jr.	5-6	Hopkins, S.C./Lower Richland HS
32	Jaida Roper	G	Sr.	5-6	Memphis, Tenn./Houston HS
14	Tatyana Wyatt	F	Jr.	6-2	Columbus, Ga./Columbus HS
0/ denotes player will sit out 2010, 20 seesen due to NCAA transfer rules					

[%] denotes player will sit out 2019-20 season due to NCAA transfer rules

Coaching Staff

Head Coach: Matthew Mitchell (Mississippi State, 1995) – 15th season, 13th as Kentucky Head Coach **Associate Head Coach:** Kyra Elzy (Tennessee, 1999, 2001) – 4th season, 8th at Kentucky

Assistant Coach: Niya Butts (Tennessee, 2000; Tennessee Tech, 2002) – 4th season, 9th at Kentucky **Assistant Coach:** Amber Smith (Kentucky, 2011) – 2nd season, 9th at Kentucky (player/support staff)

Support Staff

Assistant Athletics Director/Women's Basketball: Amy Tilley (Kentucky, 2007; EKU, 2011 & 2014)

Special Assistant to the Head Coach: Lin Dunn (UT Martin, 1969)

Sr. Associate AD/Women's Basketball Admin.: Rachel Baker (Berea College, 1999; Ohio State, 2001)

Director of Recruiting: Aisha Foy (Radford, 2016; Southeast Missouri State, 2018)

Recruiting Assistant: Jackie Clark (Kentucky, 2015; Kentucky, 2017) Director of Player Development: Daniel Boice (Arizona, 2014, 2016) Coaching Video Coordinator: Tony Nakashima (Pacific Union, 2010)

Staff Support Associate: Carrie Marshall (Kentucky, 2003)

Creative Director: Kim Troxall (SCAD, 1994)

Senior Athletic Trainer: Courtney Jones (Purdue, 2001) Nutrition Coach: Monica Fowler (Kentucky, 2010) Team Physician: Dr. Robert Hosey (Virginia Tech, 1989)

Strength & Conditioning Coach: John Spurlock (Hanover College, 2005) Academic Counselor: Tiffany Hayden (Kentucky, 2001; Louisville, 2009) Communications and PR Director: Evan Crane (Kentucky, 2010) Communications and PR Assistant: Cami Moore (Kentucky, 2018)

Equipment Manager: Kortez Wilson (Kentucky, 2014)

BY CLASS

Seniors (5)

Ogechi Anyagaligbo Nae Nae Cole Sabrina Haines Amanda Paschal Jaida Roper

Juniors (4)

KeKe McKinney Chasity Patterson Kameron Roach Tatyana Wyatt

Sophomores (3)

Dre'una Edwards Blair Green Rhyne Howard

Freshmen (2)

Emma King Deasia Merrill

BY HEIGHT

5-5	Chasity Patterson
5-6	Jaida Roper
	Kameron Roach
5-7	Amanda Paschal
5-10)Sabrina Haines
	Emma King
6-0	Blair Green
6-1	Ogechi Anyagaligbo
	KeKe McKinney
	Deasia Merrill
6-2	Tatyana Wyatt
	Rhyne Howard
	Dre'una Edwards
6-3	Nae Nae Cole

PRONUNCIATION

Ogechi Anyagaligbo

(oh-GECH-ee on-ya-gull-LEE-bo)

Jaida Roper (JAY-duh)

Tatyana Wyatt (TOT-e-on-uh)

Amanda Paschal (PAS-kel)

Rhyne Howard (pronounced like RYAN)

^{*} denotes player has already graduated from UK with a bachelor's degree



2019-20 RADIO/TELEVISION CHART



5-10 - R-Sr. - TR - G Phoenix, Ariz. (Arizona St./Desert Vista HS)



6-1 – Jr. – F Knoxville, Tenn. (Fulton HS)



6-0 - So. - GHarlan County, Ky. (Harlan County HS)



6-2 – So. – G Cleveland, Tenn. (Bradley Central HS)



6-1 – Fr. – F Villa Rica, Ga. (Villa Rica HS)



5-7 – R-Sr. – G Brooklyn, N.Y. (Chipley HS/Gulf Coast St. JC)



6-2 – Jr. – F Columbus, Ga. (Columbus HS)



5-5 – Jr. – T – G Houston, Texas (North Shore HS/Texas)



6-1 - R-Sr. - F Miami, Fla. (Miami County Day HS/Stony Brook)



5-6 – Jr. – G Hopkins, S.C. (Lower Richland HS)



5-6 – Sr. – G Memphis, Tenn. (Houston HS)



5-10 – Fr. – G Stanford, Ky. (Lincoln County HS)



6-3 – R-Sr. – TR – C Gainesville, Va. (NC State/Paul VI HS)



6-2 – So. – F Las Vegas, Nev. (Liberty HS/Utah)



* sitting out 2019-20 season due to NCAA transfer rules



Head Coach 13th Season Louisville, Miss.



Associate Head Coach (8th overall at UK) LaGrange, Ky.



Assistant Coach (9th overall at UK) Americus, Ga.



Assistant Coach (9th overall at UK) Winter Haven, Fla.



Asst. AD/Director of Ops. (10th overall at UK) Somerset, Ky.





RHYNE HOWARD · 6-2 · SOPHOMORE · GUARD · CLEVELAND, TENN.

- SEC Player of the Year. First-Team All-SEC. SEC All-Defensive Team. Ranks first in league and third in nation with 23.3 ppg. Scored 20+ in 19 games.
- Only player in program history to record 25+ points in 5 straight games. Scored 37 vs. Tennessee and school-record tying 43 at Alabama.
- Hit seven 3s against UT and Alabama. First UK player to hit seven or more 3s in consecutive games. First UK player to score 37+ in consecutive games.



SABRINA HAINES · 5-10 · RS-JUNIOR · GUARD · PHOENIX, ARIZ.

- Is 54-of-135 from 3 this season, including hitting two or more 3s in 9 of last 15 games. Has 10+ points in 17 games. Has 3+ 3s in 11 games.
- Clutch for Kentucky against Auburn with season-high tying 17 points hitting four 3s with five rebounds. Had 15 points vs. TAMU with three 3s.
- Huge for Kentucky in its win vs. Alabama at home, hitting four 3s with six rebounds and four assists. Played 37 minutes in the game with 14 points.



JAIDA ROPER \cdot 5-6 \cdot SENIOR \cdot GUARD \cdot MEMPHIS, TENN.

- Amazing performance vs. Winthrop with a career-high 30 points, going 12-of-13 from the field and 3-of-4 from 3 with four assists.
- Has started the last 17 games for UK. Had 6 assists at Ole Miss. Leads UK with 96 assists this season, adding 30 steals. Scored 10+ in 11 games.
- Went 11-11 from FT line vs. UGA and has hit 26 straight free throws which is tied for the fourth-best streak in program history.



KEKE MCKINNEY · 6-1 · JUNIOR · FORWARD · KNOXVILLE. TENN.

- Missed 4 games due to severe headaches but returned vs. Auburn with 13 points (6-6 FG, 1-1 3FG) with eight rebounds. Had five blocks vs. Bama.
- Hit two big 3s and went 3-of-4 from the field against Tennessee with four rebounds, a block, assist and steal. Is 21-of-52 from 3 this season. First career double-double against Stetson with 10 points and 10 rebounds in 32 minutes of play. Leads UK this season with 40 blocks.



OGECHI ANYAGALIGBO • 6-1 • RS-SENIOR • FORWARD • MIAMI. FLA.

- Strong performance off the bench against Tennessee, playing 21 minutes with six points and five rebounds, playing great interior defense.
- Huge 22 minutes in the post at Middle Tennessee with 10 points and seven rebounds, going 5-of-7 from the field. Started vs. Alabama with 7 pts.
- Shined on Senior Night playing 20 minutes and scoring 10 points with four rebounds going 5-of-8 from the field.



BLAIR GREEN · 6-0 · SOPHOMORE · GUARD · HARLAN COUNTY. KY.

- Has started 7 games. Best game vs. TAMU with career-high tying 13 points hitting three 3s. At Ole Miss, went 4-of-5 from FG, 2-2 from 3 for 10 pts.
- Tied a career high in scoring against Winthrop with 13 points, going 5-of-13 from the field and 2-of-5 from 3 with four rebounds and two steals.
- Scored 12 points vs. Morehead State and Grambling State, marking the first time she has accomplished the feat in consecutive games in her career.



AMANDA PASCHAL · 5-7 · RS-SENIOR · GUARD · BROOKLYN. N.Y.

- Started against Missouri and scored a career-high 18 points going 8-of-14 from the field with a 3-pointer, five rebounds, three assists.
- Led Kentucky against Middle Tennessee scoring a team-high 16 points with six rebounds and three assists. Had career-high 8 assists against MSU. Off the bench to score 13 points with three steals at South Carolina. Has 76 assists this season and has led UK in assists eight times this season.
- EMMA KING · 5-10 · FRESHMAN · GUARD · STANFORD, KY.
 - Played a season-high 17 minutes against Winthrop scoring three points with two rebounds and two assists. Has played in 12 games.
 - Came off the bench to play 12 minutes and knocked down two 3s in the season opener vs. Mount St. Mary's. Hit a 3 against Charlotte.
 - Led Lincoln County in scoring as a senior averaging 18.5 points and 7.3 rebounds while hitting 44.3 percent from the field and 38.2 percent from 3.



CHASITY PATTERSON · 5-6 · JUNIOR · GUARD · HOUSTON, TEXAS

- SEC 6th Woman of the Year after scoring 10 or more points in eight games, including 15 or more points in six games. Has three 20+ games.
- Career game against Arkansas scoring 32 points going 11-of-18 from the field, 5-of-7 from 3 and 5-of-5 from the FT line with four rebounds.
- Great performance against Mississippi State with 15 points, going 6-of-11 from the field and 3-of-4 from the free-throw line with three rebounds.



TATYANA WYATT · 6-2 · JUNIOR · FORWARD · COLUMBUS. GA.

- Started 20 games this season averaging 5.1 points and second with 3.7 rebounds. Career-high tying 10 rebounds against Stetson with nine points.
- Played key minutes in Kentucky's win vs. Mississippi State with eight points and six rebounds adding a block. Had 9 points and a block at Ole Miss.
- Strong performance against Winthrop with 10 points and six rebounds going 4-of-8 from the field and 2-of-2 from 3. Is 9-of-21 from 3 this year.



NAE NAE COLE · 6-3 · RS-SENIOR · CENTER · GAINESVILLE, VA.

- Huge career-high 22 minutes against Texas A&M scoring four points with two rebounds a block and a steal. Played great interior defense vs. TAMU.
- Played six minutes against Austin Peay and scored seven points with a rebound going 3-of-4 from the field and 1-of-2 from the free-throw line.
- Played 11 minutes at Virginia her home state scoring four points with one rebound. Was a perfect 4-of-4 from the free-throw line in the game.



KAMERON ROACH · 5-6 · JUNIOR · GUARD · HOPKINS, S.C.

- Played in 13 games in 2018-19 seeing 4.2 minutes per game before she tore her Achilles towards the end of 2018-19.
- Is still recovering from the injury last season but should be available for Kentucky closer to league play.
- Saw six minutes in the 2018-19 season opener vs. Alabama State with three steals, four rebounds and recorded her first 3 in a game



DEASIA MERRILL · 6-1 · FRESHMAN · FORWARD · VILLA RICA. GA.

- Will miss the 2019-20 season due to an ACL injury in her right knee that she sustained in preseason practice.
- Was a three-time Atlanta Journal-Constitution First-Team All-State performer and was class 5A player of the year as a senior averaging 25.6 points, 15.4 rebounds, 6.3 assists, 5.2 steals and 4.2 blocks per game



DRE'UNA EDWARDS · 6-2 · SOPHOMORE · FORWARD · LAS VEGAS. NEV.

- Transfered to UK after her freshman season at Utah averaging 11.6 points and 6.7 rebounds en route to Pac-12 Freshman of the Year honors.
- Scored 20 or more points three times for the Utes, including 18 double-digit scoring games. Had 21 points vs. UCLA and Arizona.
- Will miss the 2019-20 season due to NCAA transfer rules and a torn ACL she sustained at the end of the 2019 season.



NATIONAL POLLS

THE ASSOCIATED PRESS TOP 25				
1	South Carolina(27)	29-1	747	
2	Baylor(2)	27-1	713	
3	Oregon(1)	28-2	700	
4	Louisville	27-3	641	
5	UConn	25-3	618	
6	Maryland	25-4	615	
7	Stanford	25-5	550	
8	UCLA	25-4	541	
9	Mississippi State	25-5	489	
10	NC State	25-4	459	
11	Northwestern	26-3	450	
12	Gonzaga	28-2	447	
13	Arizona	23-6	372	
14	Oregon State	22-8	331	
15	Texas A&M	22-7	293	
16	Kentucky	21-7	259	
17	South Dakota	27-2	254	
18	DePaul	25-5	247	
19	lowa	23-6	232	
20	Indiana	23-7	211	
21	Princeton	24-1	153	
22	Florida State	22-7	142	
23	Missouri State	24-4	104	
24	Arizona State	20-10	75	
25	Arkansas	22-7	44	

Other UK opps receiving votes: Tennessee 2, LSU 2

USA TODAY/COACHES PRESEASON TOP 25

1	South Carolina(23)	29-1	789	
2	Baylor(6)	27-1	765	
3	Oregon(3)	28-2	749	
4	UConn	26-3	690	
5	Louisville	27-3	674	
6	Maryland	25-4	629	
7	UCLA	25-4	584	
8	Stanford	25-5	582	
9	Mississippi State	25-5	526	
10	NC State	25-4	488	
11	Gonzaga	28-2	480	
12	South Dakota	27-2	400	
13	Northwestern	26-3	396	
14	Arizona	23-6	363	
15	Oregon State	22-8	351	
16	DePaul	25-5	283	
17	Princeton	24-1	254	
18	Kentucky	21-7	250	
19	Texas A&M	22-7	246	
20	lowa	23-6	206	
21	Missouri State	24-4	197	
22	Indiana	23-7	180	
23	Florida State	22-7	100	
24	Florida Gulf Coast	28-3	57	
25	Arizona State	20-10	47	
Oth	Other UK opps receiving votes: Arkansas 44, Alabama 8			

ther UK opps receiving votes: **Arkansas 44, Alabama 8**

WEEK-BY-WEEK

DATE		AΡ	COACHES
Preseason		13	16
Nov. 12		13	
Nov. 19	:	13	14
Nov. 26	:	14	14
Dec. 3	:	15	14
Dec. 10	:	14	11
Dec. 17	:	14	13
Dec. 24	:	13	13
Dec. 31		13	13
Jan. 7	:	14	14
Jan. 14	:	11	11
Jan. 21		12	13
Jan. 28		13	13
Feb. 4	:	15	15
Feb. 11		18	19
Feb. 18		14	16
Feb. 25	:	15	16
March 4		16	18
March 11			
March 18			

BY THE BIG BLUE NUMBERS

career points for Rhyne Howard, ranking 28th all-time at UK

wins in Kentucky Women's Basketball history

points for Rhyne Howard this season, ranking 4th nationally

wins by Coach Mitchell in his 13 seasons at Kentucky

3-pointers made this season which ranks 22nd in the nation

percent graduation rate under Coach Mitchell

number of ranked teams UK had defeated under Coach Mitchell

players have received All-SEC honors under Coach Mitchell

straight semesters with a overall team GPA above a 3.0

straight seasons ranking top 25 in national attendance

NCAA Tournament appearances under Coach Mitchell

Sweet 16 appearances under Coach Mitchell





WOMEN'S BASKETBALL

KENTUCKY'S RECORD WHEN...

KENTOCKT 3 KECOKE	WILLIA	•••
	ALL	SEC
Leading or tied at halftime	18-2	9-1
Trailing at halftime	3-5	1-5
Shoot 50 percent or higher	4-0	1-0
Shoot 60 percent or higher	0-0	0-0
Shoot less than 50 percent	17-7	9-6
Shoot higher percentage than opp.	13-0	5-0
Shoot lower percentage than opp	8-7	5-6
Opp. shoot worse than 50 percent	21-3	10-3
Opp. shoot 50 percent or higher	0-4	0-3
	0-4	0-3
Opp. shoot 60 percent or higher		
Score less than 60 points	1-2	0-2
Score 60 or more points	20-5	10-4
Score 70 or more points	12-2	6-2
Score 80 or more points	8-1	4-1
Score 90 or more points	2-0	1-0
Score 100 or more points	0-0	0-0
Opp. score 30 or less points	0-0	0-0
Opp. score 40 or less points	3-0	0-0
Opp. score 50 or less points	9-0	2-0
Opp. score 60 or less points	14-0	4-0
Opp. score 70 or less points	18-5	7-4
Opp. score 80 or less points	21-5	10-4
Opp. score 60 or more points	7-7	6-6
Opp. score 70 or more points	3-4	3-4
Opp. score 80 or more points	0-2	0-2
Opp. score 90 or more points	0-2	0-2
	11-0	
Outrebound or same as opponent		3-0
Outrebounded by opponent	10-7	7-6
Commit fewer turnovers than opp.	20-5	10-4
Commit same turnovers as opp.	0-0	0-0
Commit more turnovers than opp.	1-2	0-2
Commit single digit turnovers	4-1	2-0
Force 20 or more turnovers	15-2	5-2
Force 25 or more turnovers	5-0	2-0
Make 6 or more 3-pointers	18-6	9-5
Make 5 or fewer 3-pointers	3-1	1-1
Opp. make 6 or more 3-pointers	5-2	2-2
Opp. make 5 or fewer 3-pointers	14-5	6-4
Game decided by 10 pts or less:	6-5	4-4
Game decided by 1-5 pts:	4-1	2-0
Game decided by 6-10 pts:	2-4	2-4
	4-0	3-0
Game decided by 11-15 pts: Game decided by 16+ pts:	11-2	3-2
Overtime games:	0-0	0-0
Overtime games:		
Televised games:	19-7	10-6
SEC Network+	11-1	4-1
ESPNU	1-0	1-0
ESPN2	2-2	2-2
ESPN+	1-0	0-0
SEC Network	3-3	3-3
ESPN	0-1	0-0
ACC Network Extra	1-0	0-0
Games vs. AP ranked opponents:	3-3	3-2
Games vs. AP Top 10	1-2	1-1
Games following a loss:	6-0	5-0
Games following a win:	14-7	5-6
More points in the paint than opp.:	7-1	1-1
Fewer points in the paint than opp.:	9-6	7-5
Same points in the paint than opp.:	5-0	2-0
More points off turnovers:	20-4	10-3
Fewer points off turnovers:	1-3	0-3
Same points off turnovers:	0-0	0-0
More bench points than opp.:	13-3	7-3
Fewer bench points than opp.:	8-4	3-3
	8-4 0-0	0-0
Same bench points as opp.:		
More 2nd-chance points than opp.:	13-2	3-2
Fewer 2nd-chance points than opp.:		7-3
Same 2nd-chance points as opp.:	0-1	0-1
One UK player scores 10+:	1-1	0-1
Two UK players score 10+:	5-3	2-3
Three UK players score 10+	10-3	6-2
Four UK players score 10+:	2-0	1-0
Five UK players score 10+:	3-0	1-0
Six UK players score 10+:	0-0	0-0
Seven UK players score 10+:	0-0	0-0
Eight UK players score 10+:	0-0	0-0
On Monday:	1-0	1-0
On Tuesday:	2-0	0-0
On Wednesday:	4-0	0-0
On Thursday:	7-1	6-1
On Friday:	0-0	0-0
On Saturday:	2-0	0-0
On Sunday:	5-6	3-5
	6-0	0-0
In November:		0-0
In December:	5-1 6-2	
In January:	6-2	6-2
In February:	4-3	4-3
In March:	0-1	0-1
In April:	0-0	0-0
1		

SERIES HISTORY VS. TENNESSEE

- The Wildcats have won three of the last five meetings against the Lady Vols, including the lone meeting this season in Lexington, 80-76 back con Jan. 5.
- Even with the recent success, Tennessee still leads the overall series 55-13. The Wildcats have never beat the Lady Vols at a neutral site and are 1-7 against Tennessee in the SEC Tournament, including a 0-4 mark under Mitchell.
- Seven of UK's 13 all-time wins vs. Tennessee have come under Mitchell.

SERIES HISTORY VS. MISSOURI

- Kentucky and Missouri met last season in the SEC Tournament and put together an instant classic with the Tigers prevailing in overtime, 70-68. That was the lone ever meeting between the two teams in the event.
- UK leads the all-time series in games played against Missouri, 8-4, after taking down the Tigers in Columbia earlier this season, 64-47.
- Ten of the 12 all-time meetings have come under MM, holding a 7-3 record.

SEC TOURNAMENT HISTORY (MORE ON PAGE 20)

- Kentucky holds a 35-40 (.466) all-time record in the SEC Tournament, including a 16-12 mark under Matthew Mitchell. UK is 15-14 all-time in quarterfinal games, 5-10 in semifinal games and 1-4 in championship games.
- Last season, UK lost in the quarterfinals vs. Missouri marking only the second time under Mitchell that UK has not won at least one game in the event.
- Kentucky has been a top-four seed in the event 11 times with 10 of those under MM. This is the first ever three seed for Kentucky in the event.

SENIORS SHINE IN SENIOR DAY WIN VS. GEORGIA

- It was another successful Senior Day for Kentucky against Georgia as the Wildcats earned
 a key 88-77 victory and got strong contributions from its five seniors. Three seniors scored
 in double figures with Sabrina Haines scoring 15 while Jaida Roper had 14 and Ogechi
 Anyagaligbo had 10. Amanda Paschal had four points and four rebounds while Nae Nae Cole
 played five minutes in the game.
- Rhyne Howard led Kentucky with 25 points, including 13 in the fourth quarter. UK scored 53 points in the first half its most in a league game this season while it had 20 assists marking the second time in the last three games the Wildcats have had 20 or more dimes.

CATS SHOW IMPROVEMENT AGAINST NO. 1 SOUTH CAROLINA

- After allowing South Carolina to 99 points including 60 points in the paint and getting outrebounded by 20 boards including a 17-11 margin on the offensive glass and 25-7 edge in second-chance points, the Wildcats toughened up and showed some fight second time around against the Gamecocks on Feb. 23.
- UK limited South Carolina to 67 points in the latest outing its second-fewest in league play
 this season while it closed the rebounding margin to just -7 while the teams were tied
 10-10 on the offensive glass. Second-chance points were also tied in the game 6-6 while UK
 cut the paint points down to 38, including allowing just 14 in the second half.

OFFENSE EXPLODES AT OLE MISS

- Kentucky's 42-point win was its fourth largest margin of victory in an SEC game in program history, largest margin of victory in an SEC road game in program history, and largest margin of victory in an SEC game since Jan. 20, 2013 vs. Auburn (44 points).
- UK's 94 points in the game was a season high and the most points UK has scored in an SEC road game since also scoring 94 against Vanderbilt on Jan. 23, 2983.
- The 58 points scored in the second half by Kentucky was more than 14 of their opponents' total points scored in a game this season. UK also had a +14 rebounding margin in the game which was its best in an SEC road game since +15 at LSU on Jan. 19, 2017. UK's 23 assists was also its most assists in an SEC game since Jan. 26, 2016 vs. Ole Miss.
- Five Wildcats scored in double figures in the game for the third time this season and the first time in league play. UK is 3-0 when five or more players scoring 10+ this season.
- UK hit 11 3s in the game with seven players hitting a shot from long range.

DEFENSE ANSWERS CALL IN WIN VS. NO. 6 MISSISSIPPI STATE

- Kentucky earned its biggest win of the season vs. No. 6 Mississippi State, limiting the
 Bulldogs to a season-low tying 62 points en route to a 73-62 win. The Wildcats held the
 Bulldogs to nine points in each the first and third quarter tying a season-low points scored in
 a quarter for MSU and the first time they had been held to single digits twice in a game.
- The win for Kentucky was its first over a top-10 team since taking down No. 2/3 Mississippi State back in February 2017 in Lexington.



Rhyne Howard led Kentucky with 26 points adding 10 rebounds for her 5th double-double
of the season. Chasity Patterson scored 15 points while Jaida Roper scored 14 points going
7-of-8 from the free-throw line. UK outscored the Bulldogs 22-9 in the third quarter and then
scored the first four points of the fourth quarter to take its lead to 20 before MSU ended the
game on a 21-12 run to close the gap late.

PATTERSON'S CAREER DAY NOT ENOUGH AT NO. 25 ARKANSAS

- Rhyne Howard returned for the first time since injuring her finger against Arkansas and scored 20 points but it was junior guard Chasity Patterson that stole the show with a careerbest 32 points, going 11-of-18 from the field, 5-of-7 from 3 and 5-of-5 from the free-throw line. Patterson had four rebounds in the game as well.
- Her performance was the bright spot for Kentucky, who gave up a season-high 103 points to the Razorbacks, who went 14-of-21 from 3, shot 59.3 percent from the field as a team and outrebounded UK by 14. Arkansas scored 65 points in the second half.

WILDCATS FOUND WAYS TO WIN WITHOUT HOWARD

- UK's win vs. Alabama was Kentucky's second without its star guard Rhyne Howard, who missed three games with a fractured finger on her left (non-shooting) hand. It was Sabrina Haines that stepped up big for Kentucky against the Tide, scoring 14 points and hitting four 3s. Jaida Roper had 10 points while Chasity Patterson had 11 points. UK's three post players McKinney had 9 points while Wyatt and Anyagaligbo had 7 points played well vs. Alabama. It was the first time this season those three have each scored 7+ in the same game. UK hit seven 3s in the game vs. Alabama and scored 21 points off turnovers. UK's 18 assists against Alabama was a season-high in an SEC game for the Wildcats.
- Prior to UK's disappointing loss to Florida, UK played a complete game against Missouri
 defeating the Tigers 62-47 in Columbia. Amanda Paschal was the star for UK in the game
 scoring a career-high 18 points going 8-of-14 from the field with five rebounds. Blair Green
 scored 11 points, hitting two 3s and led UK for the first time in her career with 7 rebs.
- UK's loss to Florida came after the Wildcats had a 29-19 lead at halftime before allowing UF to score 51 points in the second half. The Wildcats hit just three 3s in the game and shot 37.9 percent from the field. UF outrebounded UK 45-27 including 17 offensive rebounds.
- In its three games without Howard, UK averaged 63.3 points per game, hit 40.2 percent from the field, 23.7 percent from 3 and allowed 59.7 points per game with a -10 rebounding margin. UK's turnover margin during that stretch was +9.3.

KENTUCKY HANGS ON LATE VS. AUBURN

- It looked to be another impressive SEC victory in the making vs. Auburn with Kentucky up 42-22 with 3:02 to go in the second quarter but things turned quickly as Auburn got hot from the field and the Wildcats got cold. AU went on a 29-9 run over the next 14 minutes to tie the game 51-51 with 8:40 to go. UK would end on a 17-10 run to secure the win.
- Sabrina Haines was the bright spot for Kentucky in the third quarter. The guard hit a free throw with 2:28 remaining in the quarter which was UK's first point of the stanza and followed with back-to-back 3s to propel UK to a 51-47 lead at the end of the quarter. Haines finished with a season-high tying 17 points, hitting four 3s with five rebounds.
- Howard, who left the game in the third quarter with a finger injury, provided heroics for Kentucky when she returned with just over four minutes remaining. The guard scored in the paint (with her injured left hand), hit two clutch free throws, got a steal and sunk another free throw and then went and got a block on the other end to secure the win.
- KeKe McKinney was huge in the game. She went 6-of-6 from the field, 1-of-1 from 3 for 13
 points and eight rebounds, adding a steal and block. She played a team-high 29 minutes.

CATS DOWN NO. 12 TEXAS A&M WITH BALANCED SCORING, DEFENSE

- It was an all-around great performance for the Wildcats against No. 12 Texas A&M with
 three players scoring in double figures including a career-high 13 points from Blair Green,
 who hit three 3s. Rhyne Howard led UK with 24 points 10 in the 4th quarter while Sabrina
 Haines hit three 3s and scored 15 points. Howard also had 11 rebounds for her third double-double of the season. TAMU's 54 points tied its fewest point total of the season.
- The second quarter was a bright spot in the game as Howard was sidelined most of the quarter with foul trouble but UK still scored 21 points with Green, Patterson and Haines combining for 14 points. Nae Nae Cole was huge defensively in the game, limiting TAMU's posts from scoring. Cole ended with four points in a career high 22 minutes of play.
- UK won the game 76-54 scoring 27 points in the 4th quarter marking back-to-back 20+ point wins in SEC play for the first time since 2012-13 when UK did it three times.
- The Aggies entered the game averaging 43.6 rebounds per game with a +11.9-rebounding margin but the Wildcats out rebounded TAMU 33-29. This is the second game in a row that the Wildcats have won the rebounding margin.

KENTUCKY UNDER COACH MITCHELL

(2007-Present)	Total
(2007-Present) Home Games	101di
Memorial Coliseum	
Rupp Arena	
Road Games	
Neutral Sites	120.76
SEC Games:	
Home	. /3-29
Road	. 56-47
Regular season, non-conference	
Home	
Road	27-21
Neutral	9-3
vs. ranked teams in non-conference	
SEC Tournament	. 16-12
NCAA Tournament	17-9
WNIT	3-2
Leading or tied at halftime	
Trailing at halftime	56-104
Shoot 50 percent or higher	51-5
Shoot less than 50 percent	
Shoot higher percentage than opp	
Shoot lower percentage than opp	20-113
Shooting same percentage as opp	2.2
Opp. shoots worse than 50 percent	202 00
Opp. shoots worse than 30 percent Opp. shoots 50 percent or higher	10 42
Opp. Shoots 50 percent of higher	. 10-43
Score fewer than 60 points	. 24-52
Score 60 or more points	2/2-/6
Score 70 or more points	196-32
Score 80 or more points	
Score 90 or more points	45-1
Score 100 or more points	18-0
Opp. scores 30 or fewer points	
Opp. scores 40 or fewer points	23-0
Opp. scores 50 or fewer points	73-1
Opp. scores 60 or fewer points	
Opp. scores 70 or fewer points	
Opp. scores 80 or fewer points	
Opp. scores 60 or more points 1	
Opp. scores 70 or more points	
Opp. scores 80 or more points	
Opp. scores 90 or more points	
Outrebounds or same as opponent	100 11
Outrebounded by opponent	104 00
Commits fewer turnovers than opp	250-70
Commits same turnovers as opp	
Commits more turnovers than opp	
Force 30 or more turnovers	36-1
Makes 6 or more 3-pointers	169-44
Makes 5 or fewer 3-pointers	134-89
Game decided by 10 pts or fewer:	115-76
Game decided by 1-5 pts:	. 57-34
Game decided by 11-15 pts:	46-24
Game decided by 16+ pts:	137-24
Overtime games	11-5
Televised games	211-99
Games vs. ranked opponents	
Games vs. top 10 ranked opponents	
Games following a loss	
Games following a win	204-97
More points in the paint than opp	204-33
Fewer points in the paint than opp	
Same points in the paint than opp	17-10
More bench points than opp	222.50
Fewer bench points than opp	
Same bench points as opp.	100.63
More 2nd-chance points than opp	
Fewer 2nd-chance points than opp	. 82-60
Same 2nd-chance points as opp	22-9
On Monday	
On Tuesday	
On Wednesday	22-2
On Thursday	
On Friday	
On Saturday	. 30-12
On Sunday	102-56
In November	74-9
In December	
In January	
In February	
In March	
In April	
r	• -



SEC STA	ANDINGS	5 (3/2/20	ענ
Team	SEC	Pct.	All
South Carolina#	16-0	1.000	29-1
Mississippi State	13-3	.812	25-5
Kentucky	10-6	.625	21-7
Texas A&M	10-6	.625	22-7
Arkansas	10-6	.625	22-7
Tennessee	10-6	.625	20-9
LSU	9-7	.562	19-9
Alabama	8-8	.500	18-11
Georgia	7-9	.437	16-13
Florida	6-10	.375	15-14
Missouri	5-11	.312	8-21
Vanderbilt	4-12	.250	14-15
Auburn	4-12	.250	10-17
Ole Miss	0-16	000	7-22

CAREER DOUBLE-DOUBLES

TATYANA WYATT: 1 CAREER (0 SEASON)

- Regular season champions

- Tournament champions

2017-18 (1)

20 points, 10 rebounds vs. Evansville, 12-5-17

KEKE MCKINNEY: 1 CAREER (1 SEASON)

2019-20 (1)

10 points, 10 rebounds vs. Stetson, 11-13-19

RHYNE HOWARD: 11 CAREER (6 SEASON)

2019-20 (6)

14 points, 11 rebounds vs. Mount St. Mary's, 11-5-19

13 points, 11 rebounds at Virginia, 11-16-19

22 points, 11 rebounds vs. Texas A&M, 1-17-20

26 points, 12 rebounds at LSU, 1-19-20

26 points, 10 rebounds vs. Miss. State, 2-16-20

24 points, 11 rebounds vs. South Carolina, 2-23-20 2018-19 (5)

25 points, 12 rebounds vs. North Carolina, 11-24-18

17 points, 10 rebounds vs. Morehead State, 11-28-18

25 points, 10 rebounds at Louisville, 12-09-18

20 points, 11 rebounds vs. Ole Miss, 1-13-19

18 points, 14 rebounds vs. Arkansas, 2-17-19

PATTERSON, DEFENSE SHINE IN ROAD WIN AT FLORIDA

- Chasity Patterson scored 20 points, including 13 in the first half when the Wildcats were struggling to score to lift UK past Florida, 65-45. Patterson hit two 3s late in the second quarter to push UK into a 28-23 halftime lead it would not relinquish. Sabrina Haines had 12 points hitting two 3s while Rhyne Howard led UK with 22 - scoring 18 in the second half.
- The UK defense was superb in the game, limiting Florida to a then-season-low 45 points. The Gators did not score more than 12 points in a quarter marking the fourth time this season UK has limited an opponent to 12 points or less in every quarter and the first time UK has done that in a road game. The Gators were coming off scoring 83 points at Auburn and 68 points at home to Vanderbilt. UK went just 22-of-70 from the field in the game and 6-of-24 from 3, but forced 25 turnovers and had 31 points off those miscues to secure the win.

HOWARD TIES SCHOOL RECORD WITH 43 POINTS VS. ALABAMA

- Rhyne Howard tied the Kentucky women's record with 43 points as the Wildcats beat Alabama 81-71 at Coleman Coliseum. Howard tied the school record of Jennifer O'Neill, who scored 43 points against Baylor on Dec. 6, 2013 in four overtimes.
- This night belonged to the sophomore as she played 39 minutes, making 14-of-21 from the floor, including 7-of-11 from behind the arc. The seven 3s tied her own school record as well. Howard also made 8-of-13 at the line and led the team with six rebounds.
- Howard became the first player in UK history to record five straight games with 25+ points. She also is the first player in program history to score 37+ points in consecutive games. The 43 points are the most scored by an SEC player this year and the fourth most nationally.
- As a team, Kentucky hit 16-of-31 from behind the arc, setting a school record for most 3s made in a game. The previous record was 14, set on January 8, 2012 against Miss. State.

HOWARD DAZZLES VS. TENNESSEE

- Rhyne Howard scored 37 points, which was the most points a UK player has ever scored against Tennessee, leading the Wildcats to a 80-76 win over Tennessee in Memorial.
- Howard's 37 points are the third most points scored in a game by an SEC player this season as she hit a school-record tying seven 3s in the game while leading Kentucky in rebounds (9), assists (5), steals (3) and blocks (2). Howard is the fifth UK player ever to score 37+ points.
- Sabrina Haines scored 11 points in the game while KeKe McKinney scored eight points with four rebounds. As a team, Kentucky hit a 13 3-pointers while scoring 28 points off 21 Tennessee turnovers. UK's 80 points were the most UT has allowed in a game this season.
- The win was only the 13th all-time for the Wildcats against Tennessee, including 10th alltime win in Lexington against the Lady Vols. It also marked back-to-back wins against UT, marking only the second time in program history UK has won consecutive meetings.

HISTORIC NIGHT IN A HISTORIC VENUE VS. WINTHROP

- It was the Jaida Roper show for Kentucky in its win vs. Winthrop in Rupp Arena as the senior guard scored a career high 30 points - doubling her previous high of 15. Roper went 12-of-13 from the field in the game for 92.3% which is the third best field-goal percentage by a player in a single game in program history. Roper is the first UK player to hit over 90 percent from the field in a game since Jennifer Humphrey vs. Mississippi State on Jan. 25, 2007.
- As a team, Kentucky scored 91 points and went 33-of-63 from the field and 13-of-23 from long range. UK hit 11 3-pointers in the first half which tied the program record for most 3s hit in the first half. UK also hit 11 3s against Detroit on Dec. 1, 1993.

DEPTH EVIDENT EARLY FOR WILDCATS

- All 11 players on UK's roster that have played this season have scored 20 or more points.
- Kentucky has had three different players score 30+ points in a game this season marking only the third time in program history the Wildcats have accomplished that. The first time that happened was 1981-82 when Valerie Still, Leslie Nichols and Lea Wise accomplished the feat. The 1983-84 team also did it with Nichols, Lisa Collins and Karen Mosley each scoring 30+.
- Kentucky scored 50 bench points against Winthrop marking the first time UK has scored 50 bench points in a game since it had 50 against East Tennessee State in the first round of the NCAA Tournament on March 20, 2015. The Wildcats had 45 bench points against Arkansas. UK is 13-3 this year when it has more bench points.
- This is the first time in school history that Kentucky has had two different players score 30+ points in an SEC road game in the same season (Howard 43 at Alabama; Patterson 32 at Ark.)

OFFENSE COMING TOGETHER

• The seven-game home stretch (Nov. 21-Dec. 15) for UK brought the Wildcat offense back to life after a slow start to the season offensively in its first four games. During the homestand, UK bested or tied its season high in points five times. The stretched started with 79 points against Morehead State before 81 points against Grambling State and Austin Peay. UK scored



86 points against Charlotte, who was 6-1 to start the game and has two wins over Power 5 schools in Boston College and Wake Forest, before 79 points against Samford. UK posted a then-season-high 91 points against Winthrop.

- Against Austin Peay, UK shot a season-best 56.7 percent from the field with 21 assists. Against Charlotte, UK scored 29 points in the first quarter, which was the most in a first quarter this season and the second most in any quarter this year before the Wildcats busted open the gates against Winthrop with 32 first-quarter points. The 32 points were the most in any quarter this season for UK. UK had a season-best 23 assists against Samford.
- UK scored 54 first-half points against Winthrop, which was a season high.
- Although UK lost by 20+ at South Carolina to start league play, the Wildcat offense played well. UK scored its third most points in a road game against an AP Poll Top 5 opponent in the Mitchell era (72) (83 at No. 3 Notre Dame, Dec. 18, 2011; 75 at No. 5 Louisville, Dec. 9, 2018). The 72 points were the most that SC had allowed an opponent this season.
- UK's 80 points against UT was the most the Lady Vols had allowed in a game this season. UK scored a combined 233 points in its first three SEC games, which was the most points scored in the first three games of league action for Kentucky since scoring 252 in 1982-83.
- UK's 85 points vs. Arkansas would have won 190 of 198 SEC games in the Mitchell era.

IT'S RAINING 3S!

- After a slow start, UK has found its range from outside siting 235-for-646 from 3-point range this season for 36.4 percent. The 235 3s already ranks second most in program history needing just 5 more to tie the school record. UK is averaging 8.4 3s per game - top-20 nationally.
- The 2020 team is the quickest to 200 made 3s in program history (25 games played). The quickest prior to this season was 27 games played, by last season's squad.
- The Wildcats hit 10 or more 3s in four straight games for the first time in program history. The stretch started with 10 against Charlotte before 11 against Samford and a season-best 13 against Winthrop. UK had 10 3s against UofL.
- UK has hit 10 or more 3s in 13 games this season.
- Kentucky set a school record for most made 3s in a single game (16) at Alabama.
- UK made 13+ 3s in consecutive games (UT and Bama) for the first time in school history.
- Prior to this season, Kentucky made at least 13 3s in a single game three times in school history. Kentucky has now made at least 13 3s in a single game three times this year.
- Overall this year, Howard leads UK with 77 3s made for 38.5 percent. She ranks top-10 nationally and 2nd in the SEC in 3s made per game at 3.8.
- Kentucky shot 36.4 percent from 3 last season which was the fourth-best 3-point field goal percentage for a season in program history and the second best ever during Coach Mitchell's tenure. UK hit 234 3-pointers, which was the second most in a season in program history.
- UK has had seven or more players hit a 3 in three games this season.

DEFENSE POWERING CATS

- Although SEC play has escalated UK's defensive numbers a bit especially SC's 99 points and Arkansas' 103 points - UK has allowed 59.5 points per game. UK limited its first 10 opponents to 54 points or less, which was a new program record.
- In 112 quarters this season, UK has limited its opponent to 12 points or less in 50 quarters.
- Teams are shooting just 29.6 percent from long range against the Wildcats. UK has limited its opponents to four or less 3s made in 19 games this season.
- Kentucky held Miss. State to a season-low tying 62 points while holding them to just nine points in the first and third quarters. It was the first time this season the Bulldogs - who were averaging over 80 points per game - scored single digits in two quarters of the same game.
- South Carolina's 67 points was its second-fewest in league play this season. UK limited South Carolina to just 27 second-half points which was its lowest in league play this season and the second lowest for the Gamecocks this year overall. South Carolina's eight points in the fourth quarter was its lowest in a quarter in SEC play this season and only SC's second quarter scoring in single digits in league play this season.

TURNOVERS TELL THE TALE

- In 28 games, Kentucky has forced 567 turnovers and scored 629 points off turnovers. The points off turnovers stats comprises 31 percent of UK's total points.
- UK ranks third nationally and first in the SEC in turnover margin at 8.25 per game while it is also top-30 nationally and second in the SEC in turnovers forced per game at 20.25.
- UK has scored 20+ points off turnovers in 21 games and forced 20+ turnovers in 17 games.
- Against Winthrop, UK forced a season-high 35 turnovers and scored a season-high 46 points off turnovers. The 46 points scored off turnovers was the most for UK since scoring 51 points off turnovers vs. Alabama State in the season opener last year.
- Auburn turned it over 26 times vs. UK with the Cats scoring 25 points off those turnovers.
- Kentucky forced Ole Miss into 23 turnovers and scored 31 points off those miscues.

20-POINT SCORING GAMES

LU	FOIRT SCORING G	Alvico
RHYNE HOV	WARD	29
29	vs. Southern	11/11/18
20	vs. UCLA	11/23/18
25	vs. North Carolina	11/24/18
25	at Louisville	12/09/18
25	vs. Murray State	12/21/18
20	vs. Ole Miss	1/13/19
21	at Texas A&M	1/27/19
23	at Alabama	2/11/19
25	vs. Missouri	3/8/19
21	at NC State	3/25/19
24	vs. Stetson	11/13/19
24	vs. Morehead State	11/21/19
27	vs. Grambling State	11/26/19
29	vs. Charlotte	12/04/19
30	vs. Samford	12/08/19
26	vs. Louisville	12/15/19
29	at California	12/21/19
28	at South Carolina	01/02/20
37	vs. Tennessee	01/05/20
43	at Alabama	01/09/20
22	at Florida	01/12/20
24	vs. Texas A&M	01/16/20
26	at LSU	01/19/20
20	at Arkansas	02/09/20
26	vs. Mississippi State	02/16/20
21	at Ole Miss	02/20/20
24	vs. South Carolina	02/23/20
25	vs. Georgia	02/27/20
26	at Vanderbilt	03/01/20
TATYANA V	VYATT	1
20	vs. Evansville	12/5/17
JAIDA ROPI	ER	1

JAIDAK	1	
30	vs. Winthrop	12/11/19
		_

CHASITY PATTERSON 3				
20	at Florida	01/12/20		
25	vs. Florida	02/02/20		
32	at Arkansas	02/09/20		

2019-20 HONORS

RHYNE HOWARD

- Citizen Naismith Trophy Top 50 Watch List
- John R. Wooden Award Top 30 Watch List
- Cheryl Miller Award Preseason Watch List • WBCA Preseason Wade Watch List
- Preseason All-SEC First Team (league media)
- Preseason All-SEC First Team (league coaches)
- USBWA Ann Meyers Drysdale Award Watch List
- SEC Player of the Week (12/10/19)
- SEC Player of the Week (1/07/20)
- SEC Player of the Week (1/12/20)
- SEC Player of the Week (2/18/20)
- espnW National Player of the Week (1/06/20)
- John R. Wooden Award Top-25 Midseason
- John R. Wooden Award Late Season Top 20
- Citizen Naismith Trophy Top 30 Midseason Watch List
- Chervl Miller Award Finalist
- Dawn Staley Award Midseason Watch List
- Wade Watch Midseason Watch List
- Citizen Naismith Trophy Semifinalist
- SEC Player of the Year (league coaches)
- First-Team All-SEC (league coaches)
- SEC All-Defensive Team (league coaches)

CHASITY PATTERSON

SEC 6th Woman of the Year (league coaches)



STARTING LINEUP RECORDS						
Team	G	G	G	F	F	Result
Mt. St. Mary's	Paschal	Haines	Howard	McKinney	Wyatt	W, 67-44
Middle Tenn.	Paschal	Haines	Howard	McKinney	Wyatt	W, 67-52
Stetson	Paschal	Haines	Howard	McKinney	Wyatt	W, 67-48
Virginia	Paschal	Haines	Howard	McKinney	Wyatt	W, 50-47
Morehead St.	Paschal	Haines	Howard	McKinney	Wyatt	W, 79-54
Grambling St.	Paschal	Haines	Howard	McKinney	Wyatt	W, 81-35
Austin Peay	Paschal	Haines	Howard	McKinney	Anyagaligbo	W, 81-52
Charlotte	Paschal	Haines	Howard	McKinney	Wyatt	W, 86-39
Samford	Paschal	Haines	Howard	McKinney	Wyatt	W, 79-49
Winthrop	Paschal	Haines	Howard	McKinney	Wyatt	W, 91-36
Louisville	Paschal	Haines	Howard	McKinney	Wyatt	L, 67-66
Cal	Roper	Haines	Howard	McKinney	Wyatt	W, 63-61
S. Carolina	Roper	Haines	Howard	McKinney	Wyatt	L, 72-99
Tennessee	Roper	Haines	Howard	McKinney	Wyatt	W, 80-76
Alabama	Roper	Haines	Howard	Green	Wyatt	W, 81-71
Florida	Roper	Haines	Howard	Green	Wyatt	W, 65-45
Texas A&M	Roper	Haines	Howard	Green	Wyatt	W, 76-54
LSU	Roper	Haines	Howard	Green	Wyatt	L, 65-59
Auburn	Roper	Haines	Howard	Green	Wyatt	W, 68-61
Missouri	Roper	Haines	Paschal	Green	Wyatt	W, 62-47
Florida	Roper	Haines	Paschal	Green	Wyatt	L, 62-70
Alabama	Roper	Haines	Paschal	McKinney	Anyagaligbo	W, 66-62
Arkansas	Roper	Haines	Howard	McKinney	Anyagaligbo	L, 85-103
Miss. State	Roper	Haines	Howard	McKinney	Anyagaligbo	W, 73-62
Ole Miss	Roper	Haines	Howard	McKinney	Anyagaligbo	W, 94-52
S. Carolina	Roper	Haines	Howard	McKinney	Anyagaligbo	L, 67-58
Georgia	Roper	Haines	Howard	McKinney	Anyagaligbo	W, 88-77
Vanderbilt	Roper	Haines	Howard	McKinney	Anyagaligbo	L, 70-64
Record by Line	ups:					
1.	Paschal	Haines	Howard	McKinney	Wyatt	9-1
2.	Roper	Haines	Howard	McKinney	Wyatt	2-1
3.	Paschal	Haines	Howard	McKinney	Anyagaligbo	1-0
4.	Roper	Haines	Howard	Green	Wyatt	4-1
5.	Roper	Haines	Paschal	Green	Wyatt	1-1
6.	Roper	Haines	Paschal	McKinney	Anyagaligbo	1-0
7.	Roper	Haines	Howard	McKinney	Anyagaligbo	3-3
bold indicates la	ast starting li	neup used		-		

RHYNE HOWARD FOR NATIONAL PLAYER OF THE YEAR! RHYNEHOWARD.COM

- It has been an amazing season for the reigning national freshman of the year as Rhyne Howard is averaging 23.3 points per game with 6.4 rebounds per game, 60 assists, 27 blocks and 58 steals. Howard missed three games from Jan. 30 Feb. 6 with a finger injury. So far this season, she ranks high nationally in ...
 - * Total Points: 5th nationally, 1st in SEC
 - * Points Per Game: 3rd nationally, 1st in SEC
 - * FG Made: 29th nationally, 2nd in SEC
 - * 3PFG Made: 24th nationally, 3rd in SEC
 - * 3PFG Per Game: 10th nationally, 2nd in SEC
 - * Free Throws Made: 41st nationally, 2nd in SEC
 - * Steals Per Game: 54th nationally, 3rd in SEC
- Howard has scored 20+ points 19 times this year and vs. Auburn snapped a stretch with 20+
 in eight straight games. She is only the second UK player every to record 20+ in eight straight
 games. Valerie Still accomplished the feat in a school-record 10 straight games in 1982-83.
- Howard has six double-doubles this season. She had 14 points and 11 rebounds vs. The Mount, 13 points and 11 rebounds at UVA, 24 points and 11 rebounds against Texas A&M, 26 points and 12 rebounds against LSU, 26 points and 10 rebounds vs. Miss. State and 24 points and 11 rebounds vs. South Carolina. Howard is the first UK player since Evelyn Akhator in 2017 to record 10+ rebounds in back-to-back games. Howard is only the seventh player in program history to record back-to-back double-doubles scoring 20+ points in both games and the first since Akhator in 2017.
- Howard scored 29 points against Cal including 24 in the second half and 19 in the fourth quarter. The sophomore hit a jumper in the paint with 3.0 second remaining to give UK the 63-61 win. She was 5-of-5 from the free throw line and hit four 3-pointers.
- Howard scored 25 or more points in five straight games (UofL, Cal, South Carolina, Tennessee, Alabama) becoming the first player to accomplish that feat in program history.

MEDIA INFORMATION

CREDENTIAL REQUESTS

Requests for media credentials and parking passes for 2019-20 Kentucky WBB home games should be made to Evan Crane at wesley.crane@uky.edu. Requests for UK away games should go to the media relations office of the home team.

UK WEBSITE -- UKATHLETICS.COM

Visit the official University of Kentucky Athletics web site at ukathletics.com. The official Southeastern Conference web site is secsports.com.

GET LIVE STATS ON YOUR LAPTOP!

The University of Kentucky has partnered with StatBroadcast Systems to provide stats technologies, namely its StatMonitr wireless stat monitors and online media stats, at Kentucky home women's basketball games this season. To access live game stats on your personal laptop, go to: http://kentucky.statbroadcast.com.The password is gocats1920.

UK MEDIA CONFERENCE

Each game week in the UK Media Room head coach Matthew Mitchell will hold a press conference to discuss the upcoming game. Selected players are available following the press conference. Check with UK media relations for exact times and dates. Selected quotes from the media conference are available via ukathletics.com.

WEEKDAY INTERVIEWS

Interview Policies-General — All interviews with Kentucky women's basketball players or staff members must be arranged through the Athletics Communication and Public Relations office. Media should never contact a player or coach directly. In accordance with NCAA time management legislation, player interview requests must be submitted by Sunday at noon for the following week. Team locker rooms, and other team quarters are private team areas. Media members are not permitted in these areas unless accompanied by appropriate University personnel.

POST GAME INTERVIEWS

The visiting team coach and select players will be available in the Memorial Coliseum media room following a 10-minute cooling off period. UK's Matthew Mitchell will follow the visiting coach and UK players will be last. A member of the Athletics Communication and Public Relations staff will solicit media requests for players at the final media timeout. After the game, those players will be escorted to the interview area along with their coaches by a member of that school's media relations office as well as a representative of Athletics Communications and Public Relations. Quotes will be available for all working media in the Athletics Communications and Public Relations office and on the official UK web site, ukathletics.com.

PRACTICE SCHEDULE

Practice usually runs from 3:30 - 6 p.m. ET in the Joe Craft Center. Practices are open to the media. However, we ask you to please call in advance due to changing practice schedules during the season. Contact Evan Crane for further information.



UK IN NCAA/SEC STATS

- The guard scored an impressive 43 points at Alabama, tying the school record for most points in a game with Jennifer O'Neill, who did it vs. Baylor in a four-overtime game. Howard went 14-of-21 from the field, 7-of-11 from 3 and 8-of-13 from the free-throw line.
- Howard's 37 points vs. Tennessee marked the most points scored by a UK player against
 Tennessee in program history. The native of Cleveland, Tennessee, became the fifth UK
 player ever to score 37 or more points in the game and the first since Makayla Epps had 42
 against Mississippi State on Feb. 12, 2015. Howard is the first UK player to post multiple 30+
 point scoring games in the same season since Epps did it three times in 2016-17.
- The back-to-back career games for Howard made her the first player in program history to score 37 or more points in consecutive games. Howard is the first player in school history to have at least seven made three-point field goals in consecutive games.
- Howard has hit 77 3-pointers this season, which ranks second most in program history, needing just four more makes from 3 to tie the program record set by Sara Potts in 2004-05.
 Howard's 23.3 scoring average is the most for a UK player under Matthew Mitchell and the fourth-best average in program history.
- Howard has 1,108 career points and became the second-fastest player in program history to 1,000 when she did it in her 53rd career game. Valerie Still hit the mark in 44 games. Now her climb up the career scoring list begins. Follow that on page 14 of the game notes.
- In 57 career games, Howard has ...
 - * Hit at least one 3 in 51 career games, including 24 this season
 - * Made three or more 3s in 25 career games, including 13 this season
 - * Made five or more 3s in 10 career games, including 5 this season
 - * Scored 10+ points in 50 career games, including 24 this season
 - * Scored 15+ points in 41 career games, including 19 this season
 - * Scored 20+ points in 29 career games, including 19 this season
 - * Scored 25+ points in 17 career games, including 12 this season
 - * Scored 30+ points in 3 career games all happening this season
 - * Led UK in scoring in 36 games, including 20 times this season
 - * Led UK in rebounding in 31 games, including 12 this season
 - * Led UK in assists in 15 career games, including nine this season
 - * Led UK in steals in 22 career games, including 14 this season
 - * Led UK in blocks in 20 career games, including 11 this season

HOWARD NAMED SEC PLAYER OF THE YEAR

- Rhyne Howard has been named the SEC Player of the Year by league coaches who also tabbed the guard on the All-SEC First Team and SEC All-Defensive Team. Howard becomes the third player in program history to win the league's top honor joining Victoria Dunlap and A'dia Mathies while she is the first UK player to accomplish the feat as a sophomore. This is also her first all-defensive team honor and her second straight all-sec first-team honor.
- The native of Cleveland, Tennessee, has been named SEC Player of the Week four times this season and was espnW National Player of the Week in early January.

HOWARD A CITIZEN NAISMITH TROPHY SEMIFINALIST

- Rhyne Howard has been tabbed one of 10 players nationally and the only sophomore as
 a semifinalist for the 2020 Citizen Naismith Trophy Women's Player of the Year Award.
- Howard is on nearly every national player of the year watch list this season. Most recently, she was named to the WBCA Wade Trophy Midseason Watch List. She has also been tabbed a finalist for the Cheryl Miller Award, which annually honors the best small forward in women's college basketball, John R. Wooden Award Late-Season Top 20 and Dawn Staley Award Midseason Watch List, establishing her as a top candidate for national player of the year.

HOWARD WINS BACK-TO-BACK GOLDS FOR TEAM USA

- In the summers of 2018 and 2019, Rhyne Howard shined playing for USA Basketball.
- In 2018, Howard played in the FIBA U18 Women's Americas Championship earning MVP honors for the event after averaging 8.5 points and 4.7 rebounds. Howard hit 45.5% from the field and 31.8 percent from long range in the event with 18 assists, 11 steals and 8 blocks.
- The following summer, Howard continued her successful stretch playing for Team USA as she led the Red, White and Blue in scoring on its way to winning the 2019 FIBA U19 World Cup championship in Bangkok, Thailand. For her efforts, Howard was tabbed to the all-tournament team. Howard, who had 10 points, seven rebounds, three assists, two steals and two blocks in the championship game, led the USA in scoring throughout the week averaging 13.1 points per game with 5.1 rebounds per game and hitting 44.7 percent from long range.

PATTERSON NAMED SEC 6TH WOMAN OF THE YEAR

 Chasity Patterson earned her first league honor as league coaches named her the SEC 6th Woman of the Year. She joins Keyla Snowden and Jennifer O'Neill as the only UK players to claim the 6th woman of the year award.

UK IN NCAA/SEC STATS				
	vi (AS C		-	
CATEGORY	NCAA		SEC	STAT
Ast/TO Ratio	27		2	1.17
Assists	100		5	393
Assists/game	102		5	14.0
Blocks	128		9	99
Blocks/game	129		9	3.5
Fewest Fouls	220		8	497
Fewest TOs	11		2	336
FG%	111		10	41.2
FG% defense	234		10	41.0
FT Attempts	101		7	519
FT Made	77		6	375
FT%	97		4	72.3
Personal Fouls/game	231		9	17.8
Rebound margin	247		11	-2.2
Rebounds	300		12	949
Rebounds/game	312		13	33.89
Scoring Defense	62		3	59.5
Scoring Margin	27		4	13.0
Scoring Offense	44		4	72.5
Steals	89		5	253
Steals/game	87		5	9.0
3FG% defense	83		4	29.6
3FG made	22		2	235
3FG/game	19		2	8.4
3FG%	18		2	36.4
TO margin	3		1	8.25
TOs Forced	26		2	20.25
TOs/game	12		2	12.0
W-L%	42	DIIAI	5	75.0
	INDIVI		CEC.	CTAT
CATEGORY		NCAA	SEC 5	STAT
Ast-TO ratio- Roper Asts/game- Roper		53 216	13	2.0 3.4
			10	
Blocks- McKinney Blocks/gm- McKinney		106 69	9	40 1.67
Howard	/	188	15	1.08
Field Goals- Howard		26	2	194
FG%- Howard		193	15	43.2
Points- Howard		4	1	583
Points/gm- Howard		3	1	23.3
Free Throws- Howard	4	40	2	118
Free Throw%- Howard		117	5	79.7
Roper	u	151	6	78.0
Steals- Howard		89	5	58
Steals/gm- Howard		54	3	2.32
3PT FG Att Howard		37	2	200
3PT FG Att Howard	.q	22	3	77
3PT FG/gm- Howard	u	10	2	3.08
Haines		174	6	1.93
3PT FG %- Howard		57	3	38.5
2		٠,		23.3



STAT SUPERLATIVES

Here are some UK career statistical superlatives among current players:

Most Games Played: 123 Jaida Roper 90 Amanda Paschal 87 KeKe McKinney

Most Games Started: 67 KeKe McKinney 58 Rhyne Howard

Consecutive Games Started: 58 Rhyne Howard 28 Sabrina Haines

Games with Double-Figure Scoring:

	2019-20	Career
Rhyne Howard	24	50
Tatyana Wyatt	4	19
Jaida Roper	11	24
Sabrina Haines	17	17
Amanda Paschal	4	9
KeKe McKinney	4	10
Blair Green	6	10
Ogechi Anyagaligbo	3	4
Chasity Patterson	8	8

Current Streak of Consecutive Games with Double-Figure Scoring:

22 by Rhyne Howard 1 by KeKe McKinney

Games with Double-Figure Rebounding:

	<u>2019-20</u>	Career
Rhyne Howard	6	12
KeKe McKinney	1	3
Tatyana Wyatt	1	2
Ogechi Anyagaligbo	0	1

Consecutive Games with Double-Figure Rebounding:

Games with a Double-Double:

	<u>2019-20</u>	Career
Rhyne Howard	6	11
Tatyana Wyatt	0	1
KeKe McKinney	1	1

Consecutive Games with Double-Double: n/a

40-point games:	2019-20	Career
Rhyne Howard	1	1
30-point games:	2019-20	Career
Rhyne Howard	3	3
Jaida Roper	1	1
Chasity Patterson	1	1
20-point games:	2019-20	Career
Rhyne Howard	19	29
Tatyana Wyatt	0	1
Chasity Patterson	3	3

Consecutive 20-point games: 6 by Rhyne Howard

Consecutive Games with a 3-pointer:

6 by Rhyne Howard

4 by KeKe McKinney

1 by Chasity Patterson

Consecutive Games with at least one steal:

2 by Rhyne Howard

1 by KeKe McKinney

• After missing the first half of the season due to NCAA transfer rules, Patterson has been a force for the Wildcats off the bench in league play sitting second on the team in scoring at 11.4 points per game while she has 22 steals and 28 assists. In 17 games played, she has scored 10 or more points in eight games, including 15+ points in six games. The native of Houston, has three 20-plus point performances – all in league play – scoring 20 points at Florida, 25 points vs. Florida at home and a career-best 32 at Arkansas hitting a career-best five 3s. Patterson has two or more steals in six games and has led UK in steals four times while she has led UK in scoring twice, rebounding once and assists five times.

MCKINNEY, WYATT KEY IN POST FOR UK

- UK's two junior posts KeKe McKinney and Tatyana Wyatt have been key to the Wildcats' success this season. McKinney is averaging 29.2 minutes while Wyatt is averaging 16.7.
- Both players have played great so far this season. McKinney is posting 6.6 points and 4.8 rebounds per game while she recorded her first career double-double against Stetson with 10 points and 10 rebounds. McKinney led Kentucky with four assists against Middle Tennessee. The forward missed the final minutes of the UVA game due to injury but returned and started against Morehead State. She has a team-best 39 blocks this season, and had a season-best 5 against Alabama. McKinney had seven points and six rebounds against South Carolina and hits two 3s vs. Tennessee. McKinney missed four games in SEC play due to severe headaches but returned vs. Auburn and played a team-high 29 minutes with 13 points and eight rebounds going 6-of-6 from the field and 1-of-1 from 3.
- Wyatt scored 10 points in the opener with five rebounds and followed with seven points and five rebounds against Middle Tennessee. The junior nearly had a double-double against Stetson with 10 rebounds and nine points and Morehead with 10 points and eight rebounds. Against UofL, she scored 12 points with five rebounds hitting two 3s. She is averaging 5.1 points and 3.7 rebounds per game this season. Wyatt had eight points and six rebounds in UK's win vs. Mississippi State. It was the first time she had recorded 8+ points and 6+ rebounds in a game in league play. She had nine points at Ole Miss, hitting one 3.
- Kentucky's three post players had their best game vs. Alabama. KeKe McKinney scored nine points, while Tatyana Wyatt and Ogechi Anyagaligbo each scored seven. It was the first time this season that those three have each scored seven or more points in the same game.

HAINES FITTING RIGHT IN FOR CATS

- Sabrina Haines has been a perfect fit for the Wildcats so far, sitting third on the team with 10.0 points per game. Haines is 54-of-135 from long range and has hit a 3 in 23 games.
- Haines started her season with seven points and eight rebounds against Mount St. Mary's, while she had 12 points going 4-of-6 from the 3-point line against Middle Tennessee. After recording eight points and six rebounds against Stetson, Haines led Kentucky in scoring at Virginia with 17 points, going 6-of-12 from the field and 2-of-4 from long range. She had 14 points and five rebounds against Morehead State. Against Charlotte, Haines scored 16 points going 3-of-4 from long range with five rebounds and three assist. She had 12 points with four rebounds against Samford, going 4-of-4 from the free-throw line.
- After five straight games with 10+ points, Haines scored three combined points against Cal and South Carolina. That slow stretch didn't last long as she has scored 10+ in eight SEC games including 11 points and five rebounds vs. Tennessee, hitting three 3s. She also had 11 vs. Bama with three 3s and 5 boards. Haines scored 12 points at Florida with four rebounds and three steals and most recently had 15 points with three 3s and three assists vs. TAMU. Haines was UK's lead scorer vs. Auburn, posting a season-high tying 17 points with four 3s.
- Haines was huge vs. Alabama, hitting four 3s and scoring 14 points to led UK. The senior hit a 3 as time expired in the third quarter and added another one to start the fourth to give UK the momentum it needed to secure the win.

KENTUCKY IN THE SPECIALTY STATS

UK's success the past few seasons could be attributed to its edge in the specialty stats. Below is a look at how UK has used these typically very important stats to its advantage:

> UK 670, Opps. 793 Points in the Paint Points off Turnovers UK 629, Opps. 344 Second-Chance Points UK 311, Opps. 282 Fast Break Points UK 192, Opps. 205 **Bench Points** UK 320, Opps. 495

KENTUCKY RANKED INSIDE TOP 20 IN BOTH MAJOR POLLS

- For the 11th time under head coach Matthew Mitchell, UK began the season ranked or receiving votes in the Associated Press Top 25 and/or USA Today/Coaches' Top 25. The Wildcats sit at No. 16 in the AP listing while they are No. 18 in the coaches' poll.
- UK started the season ranked No. 13 in the AP poll and No. 16 in the coaches' poll, which





was the highest preseason rankings for the Wildcats since the 2014-15 team started at No. 11 in the AP Top 25 and No. 10 in the Coaches' Top 25. UK has finished its season ranked in the top 25 of both major listings nine of the last 10 seasons under Mitchell.

- Kentucky has been a mainstay in the AP poll over the last 10 years. In the last 210 polls, the Wildcats have been ranked or receiving votes 193 times only being left out of 17 polls.
- Kentucky has 54 wins against ranked teams under Mitchell, including a 3-4 mark this season. The wins are vs. then-No. 6 Miss. State, then-No. 22 Tennessee and No. 12 TAMU.

THE MAGIC "80"

 The Wildcats hold a remarkable 357-24 (.937) record since 1974 when scoring 80 points or more. The last loss came at Arkansas on Feb. 9, 2020 when the Cats fell 103-85 inside Bud Walton Arena. UK is 111-6 (.948) under Mitchell when scoring 80 points or more.

UK IN OVERTIME

 UK is 30-27 all-time in overtime games, including a 11-5 mark under Mitchell, who is 13-6 in his 15-year career as a head coach in OT.

KENTUCKY ALL-TIME

 Kentucky is 844-547 (.606) in its 46th year of varsity women's basketball, including 302-132 (.695) in 13 seasons under Matthew Mitchell.

KENTUCKY ALL-TIME AT HOME

- UK is 489-176 all-time at home (.735). Kentucky is 461-159 (.743) all-time in Memorial Coliseum and 28-19 (.595) all-time in Rupp Arena.
- If you do the math, you will notice UK's losses in Memorial Coliseum and Rupp Arena are 2 more than UK has home losses. That reason is UK's NCAA Tournament Sweet 16 game vs. Washington at Rupp Arena on March 25, 2016 and its NCAA Tournament game vs. Indiana on March 18, 1983 at Memorial Coliseum cannot count towards UK's home record.

MITCHELL MOVES INTO ELITE SEC COMPANY

- Kentucky's dominating 89-57 victory over Ole Miss on Jan. 26, 2017 was
 an historic one for Kentucky head coach Matthew Mitchell. The win was
 his 97th all-time in SEC play as a head coach, which ranked him 10th alltime on the SEC's career wins list. UK's win at Arkansas on Feb. 16 was
 Mitchell's 100th career SEC win.
- Since arriving in Lexington in 2007, Mitchell has led Kentucky to unprecedented success. On top of leading UK to its first SEC Regular Season Championship in 30 years in 2012, Mitchell has four SEC Tournament title game appearances, 10 top-four finishes in the league and has coached 21 all-conference performances, including four SEC Player of the Year honorees.

BEST STARTS UNDER MITCHELL

- Kentucky started its season with 10 straight wins for the fifth time under Matthew Mitchell. The best start to a season under Mitchell has been 11-0 three times. Below is a look at the best starts under Mitchell and how the season ended.
- 2019-20: UK started 10-0 before falling to Louisville at Rupp Arena.
- 2015-16: UK started 11-0 before falling to Auburn to start league play. The Wildcats finished 25-8, 10-6 SEC that season and lost to Washington in the Sweet 16 at Rupp Arena.
- 2013-14: UK started 11-0 before falling to No. 2/2 Duke at Rupp Arena. The Wildcats finished 26-9, 10-6 SEC that season and lost to Baylor in the Sweet 16 in South Bend.
- 2011-12: UK started 10-0 before falling to No. 3/3 Notre Dame on the road. The Wildcats finished 28-7, 13-3 SEC and won the league regular-season title before falling to UCONN in the Elite Eight in Kingston, R.I.
- 2009-10: UK started 11-0 before falling at Middle Tennessee. The Wildcats went 28-8, 11-5 SEC that season and lost to Oklahoma in the Elite Eight that year in Kansas City.

MITCHELL IN THE SEC

Kentucky women's basketball head coach Matthew Mitchell has had a great tenure with the Wildcats and earned 129 career wins in Southeastern Conference play. That win total ranks him third amongst active coaches in the league in career SEC head coaching wins and top 10 all-time. An updated career win list is below.

1. 306 - Pat Summitt, Tennessee

2. 273 - Andy Landers, Georgia

3. 141 - Van Chancellor, Ole Miss/LSU (100 – Ole Miss / 41 – LSU)

4. 140 - Gary Blair, A&M/Arkansas* (84 – A&M / 56 – Arkansas)

5. 139 - Joe Ciampi, Auburn

6. 136 - Dawn Staley, South Carolina*

7. 132 - Sue Gunter, LSU

8. 129 - Matthew Mitchell, Kentucky*

9. 125 - Sharon Fanning, UK/Miss. St. (29 – Kentucky / 96 – MSU) 10. 120 - Melanie Balcomb, Vanderbilt * denotes active coach

SEC Record: 129-76 (.629)

Home: 73-29 Away: 56-47

SEC Standings in the Mitchell Era:

2008: 4th (8-6), 4-3 (H), 4-3 (A) 2009: 10th (5-9), 3-4 (H), 2-5 (A) 2010: 2nd (11-5), 8-0 (H), 3-5 (A) 2011: 2nd (11-5), 6-2 (H), 5-3 (A) 2012: 1st (13-3), 8-0 (H), 5-3 (A) SEC Champions

2013: 2nd (13-3), 7-1 (H), 6-2 (A) 2014: 4th (10-6), 5-3 (H), 5-3 (A) 2015: t4th (10-6), 6-2 (H), 4-4 (A) 2016: t4th (10-6), 6-2 (H), 4-4 (A) 2017: t3rd (11-5), 6-2 (H), 5-3 (A) 2018: 9th (6-10), 3-5 (H), 3-5 (A) 2019: 4th (11-5), 5-3 (H), 6-2 (A) 2020: T3rd (10-6), 6-2 (H), 4-4 (A) SEC Coach of the Year: 2010, 2019

SEC Scholar-Athlete of the Year:

Chelsea Chowning: 2008 Alyssa Rice: 2018 (three-way tie)

Maci Morris: 2019

SEC Player of the Year:

Victoria Dunlap: 2010 and 2011 A'dia Mathies: 2012 and 2013 Rhyne Howard: 2020

SEC Freshman of the Year:

A'dia Mathies: 2010 Bria Goss: 2012 Rhyne Howard: 2019

SEC Defensive Player of the Year:

Victoria Dunlap: 2011

SEC 6th Woman of the Year:

Keyla Snowden: 2012 (Co-player) Jen O'Neill: 2015 and 2014 (Co-player) Chasity Patterson: 2020

All-SEC First Team Members:

Victoria Dunlap: 2010 and 2011 A'dia Mathies: 2012 and 2013 DeNesha Stallworth: 2013 Makayla Epps: 2015, 2016 and 2017

Evelyn Akhator: 2017

Maci Morris: 2019 Rhyne Howard: 2019 and 2020

All-SEC Second Team Members:

Sarah Elliott: 2008 Samantha Mahoney: 2008 Victoria Dunlap: 2009 Eleia Roddy: 2009 A'dia Mathies: 2010 Samarie Walker: 2013 Jennifer O'Neill: 2014 and 2015 DeNesha Stallworth: 2014 Janee Thompson: 2016 Evelyn Akhator: 2016 Maci Morris: 2018

All-SEC Freshman Team:

Victoria Dunlap: 2008 Amber Smith: 2008 A'dia Mathies: 2010 Bernisha Pinkett: 2011 Bria Goss: 2012 Linnae Harper: 2014 Alexis Jennings: 2015 Maci Morris: 2016 Rhyne Howard: 2019 Blair Green: 2019

SEC All-Defensive Team:

Victoria Dunlap: 2010 and 2011 A'dia Mathies: 2011 and 2012 Samarie Walker: 2013 Linnae Harper: 2015 Taylor Murray: 2018 and 2019

Rhyne Howard: 2020



20+ WIN SEASONS UNDER MITCHELL

The Wildcats have won 20 or more games 20 times in 46 years of varsity basketball, including a school-record eight in a row from 2010-2017. It's important to note that UK had just 10 20-win seasons in its first 33 years of varsity women's basketball, but has 10 in 13 seasons under Mitchell.

THE KENTUCKY WBB COACHING STAFF HAS ...

- Combined the Kentucky women's basketball staff has compiled over 80 years of experience at the Division I level, including coaching or playing in a combined 42 NCAA Tournaments with eight Final Fours, four national championships and a WNBA Championship.
- Elzy and Butts are in their second stint in Lexington after serving
 on Mitchell's staffs before. Butts was an associate head coach on
 Mitchell's first staff at Kentucky before Elzy joined the staff for four
 successful seasons. Amber Smith is in her second year as an assistant
 coach but has been a part of the UK program for nearly a decade.

MATHIES ENSHRINED IN HALL OF FAME CLASS OF 2019

- A'dia Mathies was enshrined in the UK Athletics Hall of Fame in September of 2019 becoming the second Matthew Mitchell coached player to be inducted into the prestigious hall of fame. Victoria Dunalp was the first. Below is a recap of Mathies career at Kentucky.
- AP All-American second team (2013) and third team (2012) ... Two-time finalist for the John R. Wooden Award and the Naismith Trophy ... SEC Player of the Year as a junior and senior ... UK's all-time leader in steals (320), games played (140) and started (139), while ranking second in scoring (2,014) and 3FG made (177), third in FG made (712), FT made (413) and ninth in assists (349) ... First player in UK history (men or women) to accumulate over 2,000 points, 600 rebounds, 300 assists and 300 steals in a career... Part of UK's all-time winningest class with an overall 111-30 (.787) record ... Helped UK claim an SEC regular-season title for the first time in 30 years in 2012 ... Advanced to four NCAA Tournament Sweet 16s .

CATS SHINE IN THE CLASSROOM

 Matthew Mitchell has put an emphasis on academics since arriving on campus as the Wildcats have had a 3.0 team GPA or better each of the last 13 semesters. In the fall of 2016, the Wildcats posted a 3.517 team GPA, which was the highest GPA for a semester in the Mitchell era. UK followed that with a 3.464 team GPA in the spring with four players earning 4.0s. Under Mitchell, 42 Wildcats have been tabbed to the SEC Academic Honor Roll and 100 percent of Mitchell's players have received their degrees.

EIGHT CATS PLAYING OVERSEAS

- UK women's basketball currently has eight alumnae who signed professional contracts to play overseas for the 2019-20 season.
 - Evelyn Akhator is playing for Avenida (Spain)
 - Azia Bishop is playing for Hume City B. (Australia)
 - Bria Goss is playing for Young Angels (Slovakia)
 - Maci Morris is playing for Empoli (Italy)
 - Taylor Murray is playing for Vasas Akademina (Hungary)
 - Jennifer O'Neill is playing for Artego Bydg. (Poland)
 - DeNesha Stallworth is playing for CCC Polkowice (Poland)
 - Janee Thompson is playing for Zabiny Brno (Czech Republic)

10 STRAIGHT YEARS TOP 20 IN ATTENDANCE

- Big Blue Nation has shown its support once again as UK ranked 18th nationally in average attendance during the 2018-19 season with 4,767 fans per game. This marks the 10th straight year the Wildcats have finished in the top 20 in NCAA national average attendance.
- Kentucky has averaged 4,500 or more fans every year since 2009-10. The Wildcats have continuously pushed the school's attendance numbers to new altitudes. Kentucky was a part of two of the top-15 most attended games in the nation during the 2018-19 season.

 The Wildcats attracted large crowds not only in Lexington, but all across the country. A total of 154,112 fans attended Kentucky games, ranking the team 15th nationally.

MITCHELLS DONATE \$1 MILLION TO UK ATHLETICS

- In June of 2014, Coach Mitchell and his wife, Jenna, pledged \$1 million over the next 10 years to UK Athletics. The donation will provide UK Athletics \$100,000 per year over the next 10 years to be used for a variety of capital projects. The donation is the largest ever given by a UK athletics employee to the athletics department.
- Matthew and Jenna have been very active in the Lexington community since arriving in Lexington. In October 2016, Matthew and Jenna were presented the Community Service Award by the Urban League of Lexington.

ATE IN THE DECORD POOKS

CATS IN THE RECORD BOOKS				
TEAM RECORDS		3PFG %		
SCORING MARGIN		1. Maci Morris, 41.1 2. Kristi Cushenberry, 39.7		
1. 1979-80 17.7				
2. 2012-13 17.5		3. RHYNE HOWARD, 38.6		
3. 1989-90 16.0		4. Sara Potts, 37.7		
4. 2011-12 14.5		5. Keyla Snowden, 36.9		
5. 1980-81 14.4				
6. 2009-10 14.3		1,000 POINT CLUB		
7. 2015-16 14.1		1. Valerie Still, 2,763		
8. 2019-20 13.0		2. A'dia Mathies, 2,014		
9. 1982-83 12.9		3. Victoria Dunlap, 1,846		
10. 2013-14 12.8		4. Leslie Nichols, 1,797		
		5. Makayla Epps, 1,790		
3PFG MADE		6. Maci Morris, 1,692		
1. 2012-13 240		7. Samantha Mahoney, 1,601		
2. 2019-20 235		8. Pam Browning, 1,598		
3. 2018-19 234		9. Sara Potts, 1,563		
		10. Sarah Elliott, 1,502		
IND. SEASON RECOR	DS	11. Elisabeth Lukschu, 1,488		
SCORING AVERAGE		12. Selia "SeSe" Helm, 1,487		
1. Pam Browning 1976-77	25.5	13. Stacey Reed, 1,482		
2. Valerie Still 1982-83	25.0	14. Jennifer O'Neill, 1,449		
3. Valerie Still 1981-82	24.8	15. Tiffany Wait, 1,445		
4. Rhyne Howard 2019-20	23.3	16. Jodie Whitaker, 1,433		
5. Valerie Still 1979-80	22.1	17. Taylor Murray, 1,359		
		18. Kristi Cushenberry, 1,358		
3PFG MADE		19. Belitta Croley, 1,339		
1. Sara Potts 2004-05	81	20. Bria Goss, 1,318		
2. Rhyne Howard 2019-20	77	21. Stacy McIntyre, 1,215		
3. Maci Morris 2017-18	75	22. Maria Donhoff, 1,187	·	
4. Maci Morris 2018-19	75	23. LaTonya McDole, 1,180		
5. Rhyne Howard 2018-19	74	24. Lea Wise, 1,179		
Sara Potts 2002-03	74	25. Patty Jo Hedges, 1,176		
		26. Jocelyn Mills, 1,170		
IND. CAREER RECOR	DS	27. Karen Mosley, 1,135		
SCORING AVERAGE		28. RHYNE HOWARD, 1,108		
1. Valerie Still, 23.2		29. Janet Timperman, 1,080 30. Tedra Eberhart, 1,071 31. Kim Denkins, 1,057 32. Debbie Miller, 1,031		
2. RHYNE HOWARD, 19.4				
3. Leslie Nichols, 18.2				
4. Pam Browning, 14.9				
5. A'dia Mathies, 14.4		33. Laura Meadows, 1,024		
		Janee Thompson, 1,024		
3PFG MADE 1. Sara Potts, 271 2. Maci Morris, 252 3. Jennifer O'Neill, 197 4. A'dia Mathies, 177		35. Sandy Harding, 1,023		
		CONSECUTIVE FTS MADE	2.4	
		1. Bria Goss 2014-15	31	
		2. Alexis Jennings 2015-16	27	
5. Keyla Snowden, 176		Jenny Pfeiffer 2005-06	27	
6. Stacey Reed, 175		4. Jaida Roper 2019-20	26	
7. Jenny Pfeiffer, 162		Taylor Murray 2018-19	26	
8. RHYNE HOWARD, 151		Debbie Miller 1986-87	26	
		Jenny Pfeiffer 2005-06	26	



WHEN WAS THE LAST TIME ...

SCORING

A player scored 40+ points: 43, Rhyne Howard, at Alabama, 1-9-20
A player scored 30+ points: 32, Chasity Patterson at Arkansas, 2-9-20
A player scored 25+ points: 26, Rhyne Howard at Vandy, 3-1-20
A player scored 20+ points: 26, Rhyne Howard at Vandy, 3-1-20
Player came off the bench to score 20 or more points: 32, Chasity
Patterson at Arkansas, 2-9-20

Two players score 20 or more points in a game: 20 Rhyne Howard and 32 Chasity Patterson at Arkansas, 2-9-20

Three players had 20 or more points in a game: vs. Morehead St., 11-18-15 (28, Alexis Jennings; 22, Janee Thompson; 21 Makayla Epps)

Two players score 30 points or more in a game: n/a

A player record five or more consecutive 20-plus point games: 6 by Rhyne Howard (20 at Arkansas, 2-9-20; 26 vs. MSU, 2-16-20; 21 at Ole Miss, 2-20-20; 24 vs. SC, 2-23-20; 25 vs. UGA, 2-27-20; 26 at VU, 3-1-20)

A player record four or more consecutive 20-plus point games: 6 by Rhyne Howard (20 at Arkansas, 2-9-20; 26 vs. MSU, 2-16-20; 21 at Ole Miss, 2-20-20; 24 vs. SC, 2-23-20; 25 vs. UGA, 2-27-20; 26 at VU, 3-1-20)

A player record three or more consecutive 20-plus point games: 6 by Rhyne Howard (20 at Arkansas, 2-9-20; 26 vs. MSU, 2-16-20; 21 at Ole Miss, 2-20-20; 24 vs. SC, 2-23-20; 25 vs. UGA, 2-27-20; 26 at VU, 3-1-20)

A player record back-to-back 20-plus point games: 6 by Rhyne Howard (20 at Arkansas, 2-9-20; 26 vs. MSU, 2-16-20; 21 at Ole Miss, 2-20-20; 24 vs. SC, 2-23-20; 25 vs. UGA, 2-27-20; 26 at VU, 3-1-20)

A player record four or more consecutive 25-plus point games: 5 by Rhyne Howard (26 vs. UofL, 12-15-19; 29 at Cal, 12-21-19; 28 at South Carolina, 1-2-20; 37 vs. Tennessee, 1-5-20; 43 at Alabama, 1-9-20)

A player record back-to-back 30-plus point games: Rhyne Howard 37 vs. Tennessee, 1-5-20; 43 at Alabama, 1-9-20

A player score 15 or more points in the 1st half: 17, Rhyne Howard at Alabama, 1-9-20

A player score 15 or more points in the 2nd half and OT: 16, Chasity Patterson, vs. Florida, 2-2-20

A player score 20+ points in the 1st half: 26, Rhyne Howard vs. Louisville, 12-15-19

A player score 20+ points in the 2nd half and OT: 26, Chasity Patterson at Arkansas, 2-9-20

A player hit a last-second shot to win the game: Rhyne Howard at Cal, 12-21-19 (hit the game-winning basket with 3.2 remaining in the contest to put Kentucky up 63-61)

A freshman score 25 points or more: 25, Rhyne Howard vs. Missouri, 3-8-19

All five starters in double figures: vs. Oklahoma, 3-21-16 No player scored in double figures: vs. LSU, 1-16-03

DOUBLE-DOUBLES

A player record a double-double: Rhyne Howard (24pts/11) vs. S. Carolina, 2-23-20

10-20 Game: Evelyn Akhator (14pts/23rebs), vs. Ohio State, 3-19-17 20-20 Game: Valerie Still (42 pts/20 rbs) vs. Charleston, 12-19-82 20-10 Game: Rhyne Howard (26pts/10rebs) vs. Miss. State, 2-16-20 30-10 Game: Victoria Dunlap (33 pts/18 rbs) vs. Butler, 11-15-09 More than one player with a double-double in the same game:

Taylor Murray (23pts/10asts) & Rhyne Howard (25pts/12rebs) vs. UNC, 11-24-18

Three players with a double-double in the same game: Alexis
Jennings (28pts/13rebs), Evelyn Akhator (12pts, 16rebs),
Makayla Epps (21pts, 11rebs,12asts) vs. Morehead State, 11-18-15

A player record back-to-back double-doubles: Rhyne Howard (2) (24pts/11rebs) vs. TAMU, 1-16-20; (26pts/12rebs) at LSU, 1-20-19

More than one player record back-to-back double-doubles: Victoria Dunlap (11 pts/12 rbs) and Eleia Roddy (13 pts/10 rbs) vs. NCAT, 1-1-09; Victoria Dunlap (20 pts/15 rbs) and Eleia Roddy (11 pts/10 rbs) vs. Miami (Ohio), 1-3-09

Double-Double in Points and Rebs: Rhyne Howard (24pts/11rebs) vs. S. Carolina, 2-23-20

Double-Double in Points and Assists: Taylor Murray (23pts/10 ast) vs. UNC, 11-24-18

Double-Double in Points and Blocks: n/a

Double-Double in Points and Steals: Leslie Nichols (18 pts/11 steals) vs. Louisville, 2-14-86

A player record four or more consecutive double-doubles: 5 by Evelyn Akhator (10pts/14rebs) vs. Washington, 3-25-16, (18pts/10rebs) vs. Miami, 11-11-16, (28pts/13rebs) vs. Albany, 11-12-16, (17pts/11rebs) vs. New Hampshire, 11-17-16, (12pts/14rebs) at Colorado, 11-19-16

A player record five or more consecutive double-doubles: 5 by Evelyn Akhator (10pts/14rebs) vs. Washington, 3-25-16, (18pts/10rebs) vs. Miami, 11-11-16, (28pts/13rebs) vs. Albany, 11-12-16, (17pts/11rebs) vs. New Hampshire, 11-17-16, (12pts/14rebs) at Colorado, 11-19-16

A player record a triple-double in a game: (2nd in school history)
Makayla Epps, vs. Morehead State, (21pts, 12ast, 11 rebs) 11-18-15

A player record a perfect game (at least five FGs made): Makayla Epps vs. Middle Tennessee, 12-12-14 (6-of-6 FGs)

5 or more players score in double figures: 5 at Ole Miss (2-20-20) -Howard (21), Green (10), Patterson (15), Haines (15), Roper (10)

6 or more players score in double figures: 6 vs. WCU (12-18-18) - Wyatt (16), Morris (13), Howard (18), Murray (11), Paschal (11), Roper (12)

7 or more players score in double figures: 8 vs. Lipscomb (11-21-13) - Stallworth (14), Walker (10), Thompson (16), Goss (18), Evans (12), O'Neill (11), Pinkett (15), Harper (12)

FIELD GOALS

Made 12 FG in a game: 14, Rhyne Howard at Alabama, 1-9-20
Made 13 FG in a game: 14, Rhyne Howard at Alabama, 1-9-20
Made 14 FG in a game: 14, Rhyne Howard at Alabama, 1-9-20
Made 15 FG in a game: 18, Makayla Epps vs. Mississippi State, 1-12-15
Made 16 FG in a game: 18, Makayla Epps vs. Mississippi State, 1-12-15
Made 17 FG in a game: 18, Makayla Epps vs. Mississippi State, 1-12-15
Made 18 FG in a game: 18, Makayla Epps vs. Mississippi State, 1-12-15

FIELD GOALS ATTEMPTED

Attempted 29 FG in a game: 30, Makayla Epps vs. Miss. State, 1-12-15 Attempted 28 FG in a game: 30, Makayla Epps vs. Miss. State, 1-12-15 Attempted 27 FG in a game: 27, Rhyne Howard vs. Tennessee, 1-5-20 Attempted 26 FG in a game: 27, Rhyne Howard vs. Tennessee, 1-5-20 Attempted 25 FG in a game: 27, Rhyne Howard vs. Tennessee, 1-5-20 Attempted 24 FG in a game: 27, Rhyne Howard vs. Tennessee, 1-5-20 Attempted 23 FG in a game: 27, Rhyne Howard vs. Tennessee, 1-5-20 Attempted 22 FG in a game: 22, Rhyne Howard vs. S.Carolina, 2-23-20 Attempted 21 FG in a game: 22, Rhyne Howard vs. S.Carolina, 2-23-20 Attempted 20 FG in a game: 22, Rhyne Howard vs. S.Carolina, 2-23-20

THREE-POINTERS

A player with 5 in a game: 5, Rhyne Howard at Vanderbilt, 3-1-20 A player with 6 in a game: *7, Rhyne Howard at Alabama, 1-9-20 A player with 7 in a game: *7, Rhyne Howard at Alabama, 1-9-20 Attempted 10 or more in a game: 11, Rhyne Howard at VU, 3-1-20 Made 7+ in back-to-back games: *7, Rhyne Howard at Alabama, 1-9-20



WHEN WAS THE LAST TIME ...

FREE THROWS

Made 10 FT in a game: 11, Jaida Roper vs. Georgia, 02-27-20
Made 11 FT in a game: 11, Jaida Roper vs. Georgia, 02-27-20
Made 12 FT or more in a game: 12, Rhyne Howard vs. SC, 02-23-20
Attempted 10 FT in a game: 11, Jaida Roper vs. Georgia, 02-27-20
Attempted 11 FT in a game: 11, Jaida Roper vs. Georgia, 02-27-20
Attempted 12 FT in a game: 14, Rhyne Howard vs. S. Carolina, 02-23-20
Attempted 15+ FTs in a game: 15, Makayla Epps vs. Miami,11-11-16
Hit 100% (10+ attempts): Jaida Roper, 02-27-20 (11-11) vs. Georgia

REBOUNDS

A player with 10+ rebounds: 11, Rhyne Howard vs. S.Carolina, 2-23-20 A player with 11+ rebounds: 11, Rhyne Howard vs. S.Carolina, 2-23-20 A player with 12+ rebounds: 12, Rhyne Howard at LSU, 1-19-20 A player with 13+ rebounds: 14, Rhyne Howard vs. Arkansas, 2-17-19 A player with 14+ rebounds: 14, Rhyne Howard vs. Arkansas, 2-17-19 A player with 15+ rebounds: 15, Rhyne Howard vs. SHU, 12-29-18 A player with 16+ rebounds: 23, Evelyn Akhator vs. Ohio St., 3-19-17 A player with 17+ rebounds: 23, Evelyn Akhator vs. Ohio St., 3-19-17 A player with 18+ rebounds: 23, Evelyn Akhator vs. Ohio St., 3-19-17 A player with 19+ rebounds: 23, Evelyn Akhator vs. Ohio St., 3-19-17 A player with 20+ rebounds: 23, Evelyn Akhator vs. Ohio St., 3-19-17 A player with 21+ rebounds: 23, Evelyn Akhator vs. Ohio St., 3-19-17 A player with 25+ rebounds: *27, Valerie Still vs. National College, 2-9-82 A player with back-to-back games with 15+ rebounds: Evelyn Akhator 15 rebs at Alabama (1-12-17); 16 rebs vs. Georgia (1-15-17) 10+ Rebs in 3 consecutive games: 2, Rhyne Howard (1-16 to 1-19-20) 10+ Rebs in four consecutive games: 5, Evelyn Akhator (3-25-16 -11-19-16)

10+ Rebs in five consecutive games: 5, Evelyn Akhator (3-25-16 - 11-19-16)

10+ Rebs in six consecutive games: 7, Eleia Roddy (2008)
Two players grab 10+ rebounds in a game: 10, McKinney/Wyatt
vs. Stetson, 11-13-19

Three players grab 10+ rebounds in a game: 16, Akhator; 13, Jennings; 11, Epps vs. Morehead State, 11-18-15

ASSISTS

A player with 8+ assists in a game: 8, Amanda Paschal vs. Morehead State, 11-21-19

A player with 9+ assists in a game: 10, Taylor Murray vs. UNC, 11-24-18
A player with 10+ assists in a game: 10, Taylor Murray vs. UNC, 11-24-18
A player with 11+ assists in a game: 11, Taylor Murray vs. UF, 2-19-17
A player with 12+ assists in a game: 12, Makayla Epps vs. Morehead State, 11-18-15

BLOCKS

A player with 5 or more blocks in a game: 5, KeKe McKinney vs. Alabama, 1-6-20

A player with 6 or more blocks in a game: 6, Alexis Jennings vs. Oklahoma, 3-21-16

A player with 7 or more blocks in a game: *7, DeNesha Stallworth vs. Texas A&M, 2-18-13

STEALS

A player with 5 steals in a game: 5, Rhyne Howard at LSU, 1-19-20
A player with 6 steals in a game: 6, Taylor Murray at Auburn, 2-7-19
A player with 7 steals in a game: 7, Rhyne Howard, vs. URI, 12-6-18
A player with 8 steals in a game: 9, A'dia Mathies vs. Neb.-Omaha, 11-23-11
A player with 9 steals in a game: 9, A'dia Mathies vs. Neb.-Omaha, 11-23-11
A player with 10 steals in a game: 10, Erica Jackson vs. EKU, 2-16-99
A player with 11 or more steals in a game: *11, Leslie Nichols vs.
Louisville, 2-14-86

MINUTES

Played every minute of a game: 40 Taylor Murray vs. LSU, 2-4-18 Played over 40 minutes: 44, Taylor Murray vs. Missouri, 3-8-19 Played over 45 minutes: 45, Makayla Epps & Makenzie Cann at Louisville, 12-4-16

Played over 50 minutes: 51, Kastine Evans vs. Baylor - 40T, 12-6-13

FOULS

Four or more UK players foul out in a game: Jennifer Humphrey, Sarah Elliott, Chanté Bowman, Brittany Edelen vs. Louisville, 12-3-06

THE LAST TIME KENTUCKY...

Won a game by 20 or more pts: +42 (94-52) at Ole Miss, 2-20-20
Won an SEC game by 20 or more pts: +42 (94-52) at Ole Miss, 2-20-20
Won a game by 30 or more pts: +42 (94-52) at Ole Miss, 2-20-20
Won an SEC game by 30 or more pts: +42 (94-52) at Ole Miss, 2-20-20
Won a game by 40 or more pts: +42 (94-52) at Ole Miss, 2-20-20
Won an SEC game by 40 or more points: +42 (94-52) at Ole Miss, 2-20-20
Won an SEC game by 40 or more points: +42 (94-52) at Ole Miss, 2-20-20
Won an SEC game by 50 or more pts: +55 (91-36) vs. Winthrop, 12-11-19
Won an SEC game by 50 or more pts: *+53 (100-47) vs. Miss. St., 1-17-13
Won a game by 60 or more pts: +60 (99-39) vs. WCU, 12-18-18
Won a game by 70 or more pts: +75 (100-25) vs. Jacksonville St., 11-15-11

Scored 100 pts or more in a game: 100 vs. Evansville, 12-5-17
Scored 100 pts or more in an SEC game: 108 vs. Ole Miss, 2-13-14
Scored 90 points or more in a game: 94 at Ole Miss, 2-20-20
Scored 90 points or more in three straight games: 96 vs. Wagner, 11-10-13; 103 vs. Georgia Southern, 11-13-13; 96 vs. Central Michigan, 11-17-13

Scored 90 points or more in four straight games: 4 - 96 vs. Wagner, 11-10-13; 103 vs. Georgia Southern, 11-13-13; 96 vs. Central Michigan, 11-17-13, 116 vs. Lipscomb 11-12-13

Scored 80 points or more in a game: 88 vs. Georgia, 2-27-20
Scored 50 points or more in the first half: 53 vs. Georgia, 2-27-20
Scored 50 points or more in the second half: 58 at Ole Miss, 2-20-20
Scored 60 points or more in first half: 60 vs. Grambling, 12-29-13
Scored 60 points or more in second half: 60 vs. Ole Miss, 2-13-14
Lost a game by 20 or more points: -27 (99-72) at S. Carolina, 1-2-20
Lost a game by 30 or more points: -30 (93-63) vs. South Carolina, 3-5-16
Lost a game by 40 or more points: -44 (39-83) vs. Tennessee, 1-27-2001
Lost an SEC game by 40 or more points: -72 (38-110) vs. Tennessee, 1-21-01
Lost a game by 50 or more points: -72 (38-110) vs. Tennessee, 1-21-01
Lost a game by 70 or more points: -72 (38-110) vs. Tennessee, 1-21-01
Allowed 100 points: 130 by Baylor, 12-6-13

Allowed 90 or more points: 99 by South Carolina, 1-2-20
Scored fewer than 50 points: 50 at Virginia, 11-16-19
Scored fewer than 40 points: 36 vs. LSU, 12-18-2005
Scored fewer than 25 points in a half: 16 (1st) at LSU, 1-19-20
Scored fewer than 20 points in a half: 16 (1st) at LSU, 1-19-20
Held opponent to 50 points or fewer: 47 at Missouri, 1-30-20
Held opponent to 40 points or fewer: 36 vs. Winthrop, 12-11-19
Held opponent to 30 points or fewer: 24 by Jackson St., 11-29-15
Held opponent to 20 pts or fewer in the 1st half: 18 at Ole Miss, 2-20-20
Held opponent to 20 pts or fewer in the 2nd half: 18 vs. Winthrop, 12-11-19
Held SEC opp. to 20 pts or fewer in the 1st half: 18 at Ole Miss, 2-20-20
Held an opponent to 10 points or fewer in the first half: *9 by

Charleston Southern, 12-10-04

Held an opponent to 10 points or fewer in the second half: *7 by Jackson St., 11-29-15

Won a game after trailing at the half: Tennessee, 1-5-20 (33-35) Won a game after trailing 10+ at the half: at Arizona St., 11-15-15 (29-17) Won an SEC game after trailing at the half: at Tenn., 1-5-20 (33-35)



WHEN WAS THE LAST TIME ...

Won after trailing at the half at home: vs. Tennessee, 1-5-20 (33-35) Won after trailing at the half on the road: at Virginia, 11-16-19 (23-22) Scored 100 or more points and lost: n/a

Scored 80 points or more and lost: at Arkansas, 2-9-20 (103-85) Scored 50 points or fewer and won: 50 at Virginia, 11-16-19 Game decided by one point: vs. Louisville, 12-15-19 (L, 67-66)

Game decided by two points: at Cal, 12-21-19 (63-61) Game decided by three points: at Virginia, 11-16-19 (50-47)

Shot 50 percent or better vs. non-conference opponent: 52.4% (33of-63) vs. Winthrop, 12-11-19

Shot 50% or better vs. SEC opponent: 50.7% (35-of-69) at Ole Miss, 2-20-20 Shot 50 percent or better in consecutive games: two - Samford (52.6%) 12-08-19; WCU (52.4%) 12-11-19

Shot 55 percent or better: 56.7 vs. Austin Peay, 12-1-19 Shot 60 percent or better: 64.7 vs. Alabama, 1-25-18

Shot 70 percent or higher in a half: 71.4 (1st half) vs. Middle Tenn., 12-15-18

Shot 60 percent or higher from 3: 60.0 vs. Middle Tenn., 12-15-18 **Shot 30 percent or lower:** 29.6 vs. S.Carolina, (16-of-54), 2-23-20 **Shot 20 percent or lower:** 20.0 vs. Georgia, (12-of-60), 3-02-07 Shot 15% or lower in a half: 13.6 (1st half) vs. USC (3-of-22), 3-2-08

Held an opponent to lower than 30 percent: 29.8% (14-of-47) by Winthrop, 12-11-19

Held an opponent to lower than 20 percent: 15.6% (7-of-45) by Jackson State, 11-29-15

Held an opponent to lower than 15 percent in a half: 4.2% (2nd half) vs. Jackson State, 11-29-15

Opponent shot 50 percent or better: 50.0% by Vanderbilt (28-56), 3-1-20 Opponent shot 60 percent or better: 61.0% by SC (36-of-59), 1-2-20 Opponent shot 50 percent or better in consecutive games: Two

straight - Florida, 58.0% (29-of-50), 1-31-16; South Carolina, 52.0% (26-of-50), 2-4-16

Did not hit a 3-pointer: vs. Missouri, 3-8-19 (0-of-16) Held opponent without a 3-pointer: S.Carolina, 12-23-20 (0-of-5) Held consecutive opponents without a 3-pointer: Delaware State, 11-10-12 (0-of-0) and Baylor, 11-13-12 (0-3)

Opponent hit 10 or more 3-pointers: 14 by Arkansas, 2-9-20

Hit 10 or more 3-pointers: 12 vs. Georgia, 2-27-20 Hit 11 or more 3-pointers: 12 vs. Georgia, 2-27-20 Hit 12 or more 3-pointers: 12 vs. Georgia, 2-27-20 Hit 13 or more 3-pointers: *16 at Alabama, 1-9-20

Hit 10+ 3s in three straight games: *Four straight - Charlotte 10 (12/04), Samford 11 (12/08), Winthrop 13 (12/11), UofL (12/15)

Pulled down 60 or more rebounds: *67 vs. Morehead State, 11-18-15 Pulled down 65 or more rebounds: *67 vs. Morehead State, 11-18-15

Had 20 or more Reb. than Opp: 22 vs. SHU, 12-29-18 (57-35) Had 30 or more assists in a game: 32 vs. Morehead St., 11-18-15

Had 20 or more assists in a game: 20 vs. Georgia, 2-27-20

Had 20 or more assists in three straight games: 4 - 32 vs. Morehead St.,11-18-15; 24 vs. Colorado 11-22-15; 26 vs. Eastern Michigan 11-25-15; 22 vs. Jackson State 11-29-15

Had 20 or more assists in four straight games: 32 vs. Morehead St., 11-18-15; 24 vs. Colorado 11-22-15; 26 vs. Eastern Michigan 11-25-15; 22 vs. Jackson State 11-29-15

Had 20 or more assists in five straight games: 26 vs. Louisville (2/23/82); 25 vs. Alabama (2/26/82); 29 vs. LSU (2/27/82), 27 vs. Tennessee (2/28/82) and 24 vs. Illinois (3/14/82)

Had 19 or more blocks in a game: *19 vs. North Carolina A&T, 12-6-05 Had 10 or more blocks in a game: 10 vs. Evansville, 12-5-17 Opponent had 10 or more blocks in a game: 12 vs. Tennessee, 1-5-20

Had 15 or more steals in a game: 15 at Alabama, 2-11-19 Had 20 or more steals in a game: 23 vs. Alabama State, 11-7-18 Had 25 or more steals in a game: *28 vs. West Virginia, 12-12-93

Opponent had 15 or more steals in a game: 17 by LSU, 1-17-19 Forced 30 or more turnovers in a game: 35 vs. Winthrop, 12-11-19 Forced 30 or more turnovers in an SEC game: 31 vs. Tennessee, 3-3-13 Forced 40 or more turnovers in a game: 43 vs. Alabama State, 11-7-18 Committed 30 or more turnovers in a game: 30 at Florida, 1-31-16 Committed 30 or more turnovers and won: 34 vs. Green Bay, 3-19-12 Committed five turnovers or fewer: 5 vs. NC State, 3-25-19 Committed 10 turnovers or fewer in a non-con game: 8 vs. UofL, 12-15-19 Committed 10 turnovers or fewer in an SEC game: 8 at Ole Miss,

Opponent committed fewer than 10 turnovers: 7 by UofL, 12-9-18 Attempted 40 FT: 42 vs. Tennessee St., 3-20-15

Attempted fewer than five FT: 4 vs. South Carolina, 1-13-11

Made 30 FT: 31 vs. Tennessee St., 3-20-15 Made 40 FT: 49* vs. Baylor, 12-6-13

Hit 100 percent from the free-throw line (min. 10 made): *12-of-12 vs. Missouri, 1-13-13

Won an overtime game: vs. UCLA, 11-24-18, (75-74) (N) 1OT Lost an overtime game: vs. Missouri, 3-8-19 (70-68) (N) 10T Played a double-overtime game: vs. Miss. State, 2-12-15 (92-90) (H) Played a triple-overtime game: vs. Baylor, 12-6-13 (133-130) (N) 4OT Played a quadruple-overtime game: vs. Baylor, 12-6-13 (133-130) (N) 4OT Started three freshmen in a game: (Evans, Conwright, Drake) vs. UTC, 12-11-10

Started four freshmen in a game: (Mendeng, Helm, Hawthorne, Stoglin) vs. Tennessee, 1-27-2001

Defeated a Top-5 opponent: 2-23-17 - #22/rv UK 78 - #3/2 vs. Miss. State 75 (OT) (H)

Defeated a Top-10 opponent: 2-16-20 - #18/19 UK 73 - #6/5 vs. Miss. State 62 (H)

Defeated a Top-25 opponent: 2-16-20 - #18/19 UK 73 - #6/5 vs. Miss. State 62 (H)

Defeated a Top-25 non-conference opponent at home: 2-16-20 -#18/19 UK 73 - #6/5 vs. Miss. State 62 (H)

Defeated a Top-25 non-conference opponent on the road: 11-15-15 -#17/18 UK 68 - #15/15 Arizona State 64 (A)

Defeated a Top-25 opponent at a neutral site: 11-22-18 - #rv UK 85 -#17 vs. USF 63 (N) - 2018 Paradise Jam

Defeated a Top-10 SEC opponent at home: 2-16-20 - #18/19 UK 73 -#6/5 vs. Miss. State 62 (H)

Defeated a Top-25 SEC opponent at home: 2-16-20 - #18/19 UK 73 -#6/5 vs. Miss. State 62 (H)

Defeated a Top-25 opponent on the road: 2-21-19 - #16 UK 65 -#13 vs. South Carolina 57 (A)

Defeated a Top-25 SEC opponent on the road: 2-21-19 - #16 UK 65 -#13 vs. South Carolina 57 (A)

Defeated a Top-10 opponent on the road: 12-7-14 - UK 77 - #7/7 Louisville 68 (A)

Defeated a Top-10 SEC opponent on the road: 2-16-14 - UK 75 - #8/8 Tennessee 71 (A)

Was defeated by an unranked opp. (while ranked) at home: vs. Florida (70-62), 2-2-20 (#13/13)

Was defeated by an unranked opp. (while ranked) on the road: at Vanderbilt (64-70), 3-1-20 (#15/16)

Was defeated by an unranked opp. (while ranked) at a neutral site: vs. Missouri (70-68), 3-8-19 (#13/14)

* Denotes a school record



TOP-10 HOME G

TOP-10 HOME GAMES ATTENDANCES (! INCLUDES RUPP ARENA)

1.	23,705	Duke!	12/22/13
2.	22,075	Baylor!	11/17/14
3.	18,488	DePaul!	12/07/12
4.	17,150	Duke!	12/20/15
5.	14,508	Duke!	12/08/11
6.	14,425	Louisville!	12/10/15
7.	13,689	Tennessee!	01/26/06
8.	10,622	Old Dominion	02/05/83
9.	10,390	Rutgers!	01/12/80
10.	10,192	Louisville!	12/28/06

MEMORIAL COLISEUM of PRINCIPAL COLISEUM OF THE PRINCIPAL COLISEUM OF T	KENLDCKY.

Memorial Coliseum (8.000)

- The Coliseum covers an entire city block and has as much space as a seven-story office building. It currently has a capacity of 8,000.
- The Coliseum was built in 1950 and serves as a memorial to every Kentuckian who lost their life serving their country.
- A massive new LED video board spanning approximately 1,800 square feet with dimensions of 30 feet by 60 feet was installed in Memorial Coliseum in 2018.
- Wildcat fans are passionate about their basketball, that's why UK has ranked in the nation's top 25 and in the SEC's top four in attendance 16 straight years.
- The Cats are 174-33 at Memorial in the Matthew Mitchell Era.
- UK averaged 5,186 fans per game in 2017-18 which ranked 15th nationally.
- UK drew 116,164 fans for its home games in 2015-16 the second-highest total attendance in school history.

TOP-10 MEMORIAL COLISEUM ATTENDANCES

1.	10,622	Old Dominion	02/06/83
2.	8,429	Tennessee	01/29/04
3.	8,223	Auburn	02/18/83
4.	8,200	Tennessee	02/09/83
5.	8,130	Tennessee	01/23/00
6.	7,965	Tennessee	03/03/13
7.	7,963	Louisville	12/11/13
8.	7,961	Tennessee	01/12/12
9.	7,951	Louisville	12/04/11
10.	7,888	Florida	01/22/12

HOME COURT WINNING STREAKS (INCLUDES RUPP ARENA)

	Games	Began	Ended
1.	34	Feb. 13, 2011	Feb. 3, 2013
2	30	Feb. 12, 1980	Jan. 31, 1982
3.	25	March 19, 2009	Jan. 9, 2010
4.	19	Feb. 23, 1982	Feb. 9, 1983
5.	14	Jan. 31, 1990	Jan. 27, 1991
6.	13	Jan. 30, 1984	Jan. 13, 1985
	13	March 2, 2014	Jan. 29, 2015
8.	11	Feb. 7, 1987	Jan. 7, 1988
	11	Feb. 10, 1979	Feb. 2, 1980
10	. 10	Nov. 19, 2004	Jan. 27, 2005

KENTUCKY ATTENDANCE AVERAGES LAST 15 YEARS

Year	Total	(Games) Rank	Avg. PG
2003-04	72,533	(14 games) 16th	5,182
2004-05	90,663	(19 games) 20th	4,772
2005-06	77,411	(15 games) 20th	5,161
2006-07	87,943	(15 games) 13th	5,863
2007-08	85,769	(18 games) 23rd	4,756
2008-09	75,194	(17 games) 21st	4,423
2009-10	95,615	(17 games) 14th	5,624
2010-11	95,453	(15 games) 11th	6,364
2011-12	113,068	(18 games) 13th	6,282
2012-13	104,447	(17 games) 11th	6,144
2013-14	121,089*	(18 games) 9th	6,727*
2014-15	108,436	(17 games) 8th	6,379
2015-16	116,164	(18 games) 8th	6,454
2016-17	104,252	(20 games) 14th	5,213
2017-18	82,984	(16 games) 15th	5,187
2018-19	85,807	(18 games) 18th	4,767
* - SCHOO	L RECORD		



Rupp Arena (20,500)

- Rupp Arena is entering its 44th season.
- An awesome structure in sight and scope, the arena is divided into two seating
 areas. The lower level features 10,000 cushioned theater seats while the upper
 arena has new chairback seats on the sidelines. The latter can be visually isolated
 to provide more natural setting for small shows.
- The Wildcats command an exclusive and updated state-of-the-art locker room, while other amenities include six team-size dressing rooms and eight smaller units
- In 2013-14, UK set the new single-game attendance record when 23,706 fans saw UK face No. 2 Duke in Rupp Arena on Dec. 22, 2013. The attendance marked the largest crowd ever to see a college women's hoops game in the Commonwealth the previous mark was 22,152 for the first Kentucky-Louisville game played in the KFC Yum! Center on Dec. 5, 2010.
- In 2015-16, Kentucky packed 17,150 fans in Rupp Arena on Dec. 20 against Duke, which was the fourth-largest home crowd in program history. On Dec. 10, the Wildcats had 14,425 fans at the historic arena, which was the sixth-largest home crowd in school history.
- Kentucky will play two games inside Rupp Arena in 2019-20.



RHYNEHOWARD.COM

Rhyne Howard has never been a big talker when it comes to basketball. Why would she with a game that speaks as loudly as hers? The 6-foot-2 guard has emerged as one of the nation's best players this season. With her unmatched combination of dynamic scoring, play-making ability, defensive prowess, unselfishness and discipline, Howard is a worthy candidate for **NATIONAL PLAYER OF THE YEAR!**

Tied school record with 43 points vs. Alabama

Has led UK in scoring 20 times, rebounding 12 times, assists nine times, steals 14 times and blocks 11 times

Hitting 41% from the field with 10 seconds or less on the shot clock

Only player in school history with 37+ points in consecutive games

3rd nationally and 1st in the SEC with 23.3 PPG

19 games of 20+ points this season

Averaging three 3s per game ranking top-15 in nation

Has hit 3+ 3-pointers in 13 games this season

Responsible for two
of the top-12 scoring
performances in program
history



UK IN THE SEC TOURNAMENT

SEC TOURNAMENT RECORDS

TEAM RECORDS

Most Points In a Game

UK: 106 vs. Mississippi State 1/30/1981 Opp: 100 (Tennessee) 3/5/1988

Fewest Points In a Game

UK: 40 vs. Georgia 3/2/2007 Opp: 38 (Georgia) 3/9/2013

Most Rebounds

UK: 57 vs. Arkansas 3/6/1992 Opp: 61 (Florida) 3/2/1990

Fewest Rebounds

UK: 25 vs. LSU 3/4/2006 and 25 vs. Alabama 2/26/1982 Opp: 26 (Mississippi State) 2/28/2002

Highest Field Goal Percentage

UK: 66.7% vs. Mississippi State 1/30/1981 Opp: 58.0% (LSU) 3/1/2001

Lowest Field Goal Percentage

UK: 20.0% vs. Georgia 3/2/2007 Opp: 22.2% (Georgia) 3/9/2013

Highest Free Throw Percentage

UK: 94.7% vs. Missouri 3/8/19 Opp: 93.3% (Auburn) 3/3/2005

Lowest Free Throw Percentage

UK: 30.4% (7-of-23) vs. Florida 3/2/1990 Opp: 40.0% (Mississippi St.) 2/23/1985, (LSU) 3/4/11

Highest 3-Point Field Goal Percentage UK: 62.5% vs. Vanderbilt 3/4/1988

Opp: 77.8% (UGA) 3/5/2009

Lowest 3-Point Field Goal Percentage UK: 0.0% vs. LSU 3/1/2001

0.0% vs. Missouri 3/8/19 Opp: 0.0% (Tennessee) 3/4/1995

Field Goals Made

UK: 37 vs. Alabama 2/26/1982 Opp: 37 (Tennessee) 3/5/1988 37 (South Carolina) 3/5/2016

Field Goals Attempted

UK: 85 vs. Alabama 3/7/1992 Opp: 82 (Tennessee) 3/5/1988

3-Point Field Goals Made

UK: 10 vs. Auburn 3/3/1995 Opp: 16 (Tennessee) 3/6/11

3-Point Field Goals Attempted

UK: 24 vs. Texas A&M 3/10/2013 Opp: 33 (South Carolina) 3/4/1994

Free Throws Made

UK: 30 vs. LSU 2/26/1999 Opp: 34 (LSU) 3/3/2012

Free Throws Attempted

UK: 40 vs. LSU 2/26/1999 40 vs. LSU 3/3/2016 Opp: 43 (LSU) 3/3/2012

UK: 29 vs 1SU 2/27/1982 Opp: 29 (Tennessee) 3/28/1982

UK: 14 vs. Vanderbilt 3/8/2013; LSU 2/26/1999; Auburn 1/31/1981 Opp: 13 (Alabama) 3/7/1992

UK: 8 vs. Texas A&M 3/10/13: LSU 2/26/1999 Opp: 10 (Tennessee) 3/6/11

Turnovers- High

UK: 25 vs. Mississippi State 2/23/1985 Opp: 28 (Mississippi State) 3/6/2010

Turnovers- Low

UK: 5 vs. South Carolina 3/8/2014 Opp: 6 (South Carolina) 3/4/17

Margin of Victory

24 vs. Auburn 3/4/1995 and MSU 1/30/1981

2003 N. Little Rock 9

Greenville 10 N. Little Rock 4

2004 Nashville

Margin of Defeat

34 (Tennessee) 3/5/1988

INDIVIDUAL RECORDS BY KENTUCKY

Valerie Still vs. LSU 2/27/1982

19

Jennifer Humphrey vs. Arkansas 3/1/2007

Field Goals Made

- Valerie Still vs. Tennessee 2/28/1982
- 13 Valerie Still vs. Mississippi State 1/30/1981

Field Goals Attempted

- Jodie Whitaker vs. Tennessee 3/5/1988
- 26 Makayla Epps vs. So. Carolina 3/4/17

Free Throws Made

- Stacey Reed vs. South Carolina 3/4/1994
- A'dia Mathies vs. Mississippi St. 3/6/2010

Free Throws Attempted

Stacey Reed vs. South Carolina 3/4/1994

3-Point Goals Made

- Sara Potts vs. Auburn 3/6/2003
- Keyla Snowden vs. LSU 3/3/2012

3-Point Goals Attempted

- 13 Shaunda Roberts vs. Auburn 3/1/1996
- Keyla Snowden vs. LSU 3/3/2012 13
- Jennifer O'Neill vs. Texas A&M 3/10/2013

Assists

Patty Jo Hedges vs. LSU 2/27/1982

- Steals Leslie Nichols vs. LSU 3/1/1986
- Valerie Still vs. Auburn 1/31/1981
- Taylor Murray vs. Missouri 3/8/19

Blocked Shots

Victoria Dunlap vs. Mississippi St. 3/6/2010

Turnovers

62-68

41-60

57-62

88-70

- Sandy Harding vs. Georgia 3/8/1987
- Laurie Hudgens vs. Mississippi State 2/23/1985

W

INDIVIDUAL RECORDS BY OPPONENTS

Points

- 29 Seimone Augustus (LSU) 3/4/2006
- Sophie Cunningham (Missouri) 3/8/19

- Lori Monroe (Auburn) 3/3/1983
- 17 Tiffany Clarke (Vanderbilt) 3/5/2011

Field Goals Made

- Sonya Meadows (Mississippi State) 1/30/1981
- Seimone Augustus (LSU) 3/4/2006

Field Goals Attempted 26 Daisy Casher (MSU) 2/23/1985

Free Throws Made

Shannon Johnson (South Carolina) 3/4/1994

Free Throws Attempted

Shannon Johnson (South Carolina) 3/4/1994

3-Point Goals Made

- Angie Bjorklund (Tennessee) 3/6/2011
- Jasmine Lister (Vanderbilt) 3/8/2013

3-Point Goals Attempted

- Christi Timmons (USC) 3/4/1994
- Hannah Cook (Alabama) 3/3/17

Assists

12 Lea Henry (UT) 2/28/1982

Steals

Armelie Lumanu (MSU) 3/6/2010

Blocked Shots

Carla Thomas (Vanderbilt) 3/4/2004

- Turnovers Bonita Branch (LSU) 3/1/1986
- Armelie Lumanu (MSU) 3/6/2010

KENTUCKY'S SEC TOURNAMENT HISTORY

		Seed			
1980	Knoxville		Alabama (QF)	77-69	W
			Ole Miss (SF)	62-79	L
1981	Baton Rouge		Miss. State (QF)	106-82	W
			Auburn (SF)	66-70	L
			Georgia (Con.)	62-72	L
1982	Lexington		Florida (1st)	89-87	W
			Alabama (QF)	82-76	W
			LSU (SF)	85-71	W
			Tennessee (F)	80-74	W
1983	Knoxville	E2	Auburn (QF)	70-85	L
1984	Athens	E3	LSU (QF)	81-91	L
1985	Lexington	E4	Miss. State (1st)	55-58	L
1986	Athens	6	LSU (QF)	66-67	L
1987	Albany	7	Florida (1st)	75-53	W
			Georgia (QF)	64-67	L
1988	Albany	10	Vanderbilt (1st)	75-67	W
	-		Tennessee (QF)	66-100	L
1989	Albany	8	Florida (1st)	64-67	L
1990	Albany	8	Florida (1st)	54-70	L
1991	Albany	5	LSU (QF)	79-96	L
12 Tea	am Format	UK S	eed		
1992	Albany	6	Arkansas (1st)	79-63	W
			Alabama (QF)	95-87	W
			Tennessee (SF)	84-90	L
1993	Chattanooga	6	Miss. State (1st)	84-73	W
			Vanderbilt (QF)	61-68	L
1994	Chattanooga	7	South Carolina (1st)	83-80	W
	_		Vanderbilt (QF)	67-72	L

Auhurn (1st)

Auburn (1st)

Arkansas (1st)

Ole Miss (1st)

Georgia (SF)

Alabama (1st)

Georgia (QF)

LSU (QF)

LSU (1st) Miss. State (1st) LSU (QF)

Miss. State (1st)

Tennessee (QF)

75-51

62-74

60-71

75-59

81-71 62-68

67-63

62-74

W

W

			LSU(SF)	52-79	L
2007	Duluth, Ga.	7	Arkansas (1st)	72-57	W
			Georgia (QF)	40-72	L
2008	Nashville	4	Georgia (QF)	57-50	W
			LSU (SF)	49-66	L
2009	N. Little Rock	10	Georgia (1st)	64-82	L
2010	Duluth, Ga.	2	Auburn (QF)	65-54	W
			Miss.State (SF)	76-65	W
			Tennessee (F)	62-70	L
2011	Nashville	2	LSU (QF)	60-58	W
			Vanderbilt (SF)	69-56	W
			Tennessee (F)	65-90	L
2012	Nashville	1	Florida (QF)	71-67	W
			LSU (SF)	61-72	L
14 Tea	m Format	UK S	eed		
2013	Duluth, Ga.	2	Vanderbilt (QF)	76-65	W
			Georgia (SF)	60-38	W
			Texas A&M (F)	67-75	L
2014	Duluth, Ga.	4	Florida (QF)	75-70	W
			South Carolina (SF)	68-58	W
			Tennessee (F)	70-71	L
2015	Little Rock, Ark	. 6	Vanderbilt (2nd)	67-61	W
			Miss. State (QF)	76-67	W
			Tennessee (SF)	75-64	L
2016	Jacksonville, Fla	. 4	LSU (2nd)	79-71	W
			Florida (QF)	92-69	W
			South Carolina (SF)	93-63	L
2017	Greenville, S.C.	4	Alabama (QF)	65-55	W
			South Carolina (SF)	89-77	L
2018	Nashville	9	Alabama (2nd)	71-64	W
			Miss. State (QF)	81-54	L
2019	Greenville, S.C		Missouri (QF)	70-68ot	L
2020	Greenville, S.C	. 3	TBD (QF)		

Auburn (1st)

Auburn (1st)

Florida (QF)

Vanderbilt (1st)

11

10

KENTUCKY IN THE SEC TOURNAMENT (1980-2017)

SEC TOURNAMENT RECORD: 35-40 (.466)

First Round Games: 11-11 (.500) Second Round Games: 3-0 (1.000) Quarterfinal Games: 15-14 (.517) Semifinal Games: 5-10 (.333) Consolation Game: 0-1 (.000)

vs. Alab vs. Arka vs. Aub vs. Flor vs. Geo vs. LSU vs. Ole vs. Mis

vs. Miss

vs. Vanderbilt:

Championship Games: 1-4 (.200) 1982 - W, Tennessee, 80-74 (H) 2010 - L, Tennessee, 70-62 (N) 2011 - L, Tennessee, 90-65 (N) 2013 - L, Texas A&M, 75-67 (N)

2014 - L, Tennessee, 71-70 (N)

SEC Championship Titles: 1 - 1982 (UK 80, UT 74)

	UK vs. SEC	MM Era
ama:	6-0	.2-0
insas:	2-1	.0-0
urn:	2-5	.1-0
ida:	6-2	.3-0
rgia:	2-6*	.2-1
	4-8	.2-2
Miss:	1-1	.0-0
souri	0-1	.0-1
sissippi St.:	5-3	.2-1
th Carolina:	2-2	.1-2
nessee:	1-7	.0-4
as A&M:	0-1	.0-1

*Includes 1981 consolation game vs. Georgia

1995 Chattanooga 9

1996 Chattanooga 12

1997 Chattanooga 10

Chattanooga

1998 Columbus

2000 Chattanooga

2001 Memphis



							®		
		MISCELLANEC	US AI	ND SPECIALTY S1	ATS				
LEADING SCORER		20-PLUS REBOUNDING GAM							
Rhvne Howard	20	TBD	<u>E3</u>			CIALTY			
Sabrina Haines	3	TBD		PP - Points in the pair			novers; 2nd -	Second-ch	ance poin
	2	CEACON DOUBLE DOUBLES		FB - Fast break points	s; BP - Bench p	ooints			
Chasity Patterson	2	SEASON DOUBLE-DOUBLES Rhyne Howard	6						
Amanda Paschal							PPONENT		
aida Roper	1	KeKe McKinney	1	Opponent	PP	POT	2nd	<u>FB</u>	BP
FARING REPOUNDER		TECHNICAL FOLLIC		Mount St. Mary's	20/10	29/10	13/9	11/2	30/18
EADING REBOUNDER		TECHNICAL FOULS		Middle Tennessee	34/34	22/13	20/14	8/13	21/8
Rhyne Howard	12	Kentucky	3	Stetson	34/26	24/11	22/11	10/2	10/30
CeKe McKinney	7	Opponent	2	Virginia	18/16	15/18	10/4	0/13	10/16
atyana Wyatt	6			Morehead State	26/26	35/9	15/10	5/4	22/32
Ogechi Anyagaligbo	3	UK'S FIRST SUBSTITUTION		Grambling State	22/24	20/8	7/3	11/8	29/15
manda Paschal	2	Jaida Roper	9	Austin Peay	48/22	22/10	10/22	10/2	28/30
abrina Haines	2	Ogechi Anyagaligbo	8	Charlotte	24/24	24/8	11/3	6/8	22/24
lair Green	1	Chasity Patterson	8	Samford	22/14	21/10	11/2	1/4	21/17
hasity Patterson	1	Amanda Paschal	3	Winthrop	28/18	46/16	10/9	8/3	50/12
ilasity i attersori	_	KeKe McKinney	3						
EADED IN ASSISTS				Louisville	16/36	14/9	6/11	2/6	7/16
EADER IN ASSISTS		Tatyana Wyatt	3	Cal	24/26	23/12	10/4	11/14	19/16
aida Roper	11	Blair Green	2	South Carolina	24/60	18/24	7/25	7/12	30/37
Amanda Paschal	10	Nae Nae Cole	1	Tennessee	22/44	28/13	13/20	12/8	22/20
Rhyne Howard	9			Alabama	10/38	20/18	8/11	4/0	16/19
Chasity Patterson	3	FIRST TO SCORE		Florida	26/26	31/5	13/5	15/5	27/12
abrina Haines	3	Rhyne Howard	8	Texas A&M	22/24	23/13	7/11	8/2	17/2
CeKe McKinney	1	Ogechi Anyagaligbo	4	LSU	12/30	16/14	17/8	10/17	9/16
Blair Green	1	Tatyana Wyatt	4	Auburn	20/38	25/16	9/13	7/12	25/5
Dgechi Anyagaligbo	1	Sabrina Haines	4	Missouri	22/22	21/7	3/6	8/6	13/11
gechi Anyagangbo	1								37/17
		Jaida Roper	3	Florida	34/26	25/16	14/15	6/11	
HARGES DRAWN		KeKe McKinney	3	Alabama	22/28	21/2	9/6	1/4	20/30
entucky	45	Blair Green	2	Arkansas	28/36	9/13	5/14	4/19	45/19
Jaida Roper	14			Mississippi State	24/38	20/14	7/13	7/4	26/17
Sabrina Haines	8	JUMP BALLS CONTROLLED		Ole Miss	28/20	31/7	13/1	0/0	41/7
Tatyana Wyatt	7	Kentucky	13	South Carolina	14/38	9/13	6/6	3/12	10/17
Amanda Paschal	5	Rhyne Howard	8	Georgia	22/30	22/7	15/16	7/6	16/21
Rhyne Howard	3	Tatyana Wyatt	4	Vanderbilt	24/42	15/6	15/10	0/8	16/11
	3		1	Total		629/344		192/205	320/49
KeKe McKinney		Ogechi Anyagaligbo		iotai	070/755	023/344	311/202	132/203	320/43.
Ogechi Anyagalgibo	3	Opponent	15	CHITCHE	REE THROW	C INIDIA	/IDIIAI /CEA	CON TOTA	
Nae Nae Cole	1								
Chasity Patterson	1	RUNS OF 10 OR BETTER		(final three min	nutes of regul		a overtime in		game)
pponents	19	Kentucky	20	Player		FT-FTA		Pct.	
		Opponent	7	Sabrina Haines		8-9		.888	
.0-SEC. BACKCOURT VIOLATION	N FORCED			Rhyne Howard		12-15		.800	
Centucky	4	LARGEST HALFTIME LEAD		Jaida Roper		6-6		1.000	
Opponent	1	vs. Winthrop	36	Tatyana Wyatt		1-1		1.000	
pponene	-	vs. vviiitii op	30	KeKe McKinney		0-2		.000	
-SEC. OUT-OF-BOUNDS CALLS	EODCED	LARGEST HALFTIME LEAD (S	EC)	TOTAL		27-33		.818	
			_			_, 00		.020	
Centucky	6	at Ole Miss	18						
pponent	3								
		LARGEST HALFTIME DEFICIT							
HOT CLOCK VIOLATIONS I	FORCED	at South Carolina	21						
entucky	20								
Opponent	15	LARGEST HALFTIME DEFICIT	(SEC)						
- P. P C C C C C C		at South Carolina	21	MAGET CONTROL			A D O F C T 4 C T .		T IN CEC:
0-POINT SCORING GAMES	:	at Journ Caronna		MOST CONSECUTIVE			ARGEST 1ST H	IALF DEFICE	I IN SEC
		LARGESTUKUTAN		South Carolina	1		t Alabama		
Rhyne Howard	19	LARGEST UK LEAD	F.C				t Ole Miss		
Chasity Patterson	3	vs. Winthrop	56	MOST CONSECUTIVE	OPP. PTS (SE	C)			
aida Roper	1			South Carolina	1		ARGEST 2ND I	HALF DEFICE	T IN SEC
		LARGEST UK WIN			-	_	BD		
0-POINT SCORING GAMES	<u> </u>	vs. Winthrop	55	LARGEST LEAD IN 19	THAIF				
hyne Howard	3	•					ONGEST WII	NNING ST	DEAK
aida Roper	1	LARGEST UK WIN (SEC)		vs. Winthrop	3	_			
Chasity Patterson	1	at Ole Miss	42		40=	N	ov. 5-Dec. 11	-	:
masity i attersori	1	at OIC IVII33	74	LARGEST DEFICIT IN					
IO DOINT COORING CASSES		LABORET LIK DESIGIT		at South Carolina	2	4 <u>L</u>	ONGEST SEC	WINNING	STREAM
10-POINT SCORING GAMES		LARGEST UK DEFICIT				Já	an. 05 - Jan. 1	.6	
Rhyne Howard	1	at South Carolina	33	LARGEST LEAD IN 21	ND HALF				
				vs. Winthrop		6 L	ONGEST LOS	ING STRE	ΑK
OUBLE-FIGURE SCORING	GAMES	LARGEST UK DEFICIT (SEC)	_	.s. ••••••	3	_	times	311112	
hyne Howard	24	at South Carolina	33	LARGEST DEFICIT IN	SND HALE	0	uille2		
abrina Haines	17			LARGEST DEFICIT IN			A D.C.E.C.T. 5.4	MODIA: 6	01 656
aida Roper	11	LARGEST UK LOSS		at South Carolina	3		ARGEST MEI		
Chasity Patterson	8	at South Carolina	27			V:	s. South Caro	Iina	71
		at Jouth Carollia	21	LARGEST LEAD IN LO					
Blair Green	6	LABORET IIV LOCG (CTC)		vs. Florida	1		ARGEST HO	ME CROWI	
Tatyana Wyatt	4	LARGEST UK LOSS (SEC)					Louisvilla		11 25

at Alabama

at Ole Miss

at Virginia

LARGEST 1ST HALF DEFICIT IN WIN

LARGEST 2ND HALF DEFICIT IN WIN

27

15

15

15

12

LARGEST UK LOSS (SEC)

MOST CONSECUTIVE POINTS

MOST CONSECUTIVE POINTS (SEC)

at South Carolina

vs. Mount St. Mary's vs. Grambling State

vs. Mississippi State

at Ole Miss

4

4

6

Tatyana Wyatt

KeKe McKinney

Amanda Paschal

Rhyne Howard

KeKe McKinney Tatyana Wyatt

Ogechi Anyagaligbo

DOUBLE-FIGURE REBOUND GAMES



LARGEST ROAD CROWD

LARGEST NEUTRAL CROWD

vs. Louisville

at South Carolina

11,256

12,261



Head Coach Matthew Mitchell



@UKCoachMitchell



@UKCoachMitchell

- Became UK's all-time winningest coach on March 3, 2013 with 139 wins in just six seasons.
- · Including the storied history of the UK MBB program, he is the third Kentucky Basketball head coach to win 300 games with the Wildcats joining Adolph Rupp and John Calipari.
- Has 129 career SEC wins, which ranks 8th most in league history
- Two-time SEC Coach of the Year (2010 & 2019). Eighth coach in league history to win multiple honors.
- Led UK to postseason play in 11 of his 12 seasons. (2 WNIT, 9 NCAA)
 School-record eight consecutive NCAA Tournament appearances from 2010-2017.
- Three NCAA Elite Eight finishes. (2010, 2012 and 2013)
- Five Sweet 16 appearances. (2010, 2012, 2013, 2014, 2016)
- Led UK to its first SEC Regular Season Championship in 30 years during the 2011-12 season.
- Eleven top-four finishes in the SEC in his 13 seasons.
- Four SEC Tournament title game appearances in the last six years. (2010, 2011, 2013, 2014)
- 132 consecutive appearances in the AP Top 25 poll from 2009-10 to 2017 (8th longest streak in poll history.)
- School-record eight straight 20-win seasons from 2010-2017.
- Compiled an impressive 183-42 (.813) mark at home (includes Rupp). Led UK to a school-record 30 wins in 2012-13.
- Led UK to a school-record 13 SEC wins in 2011-12 and 2012-13.
- Sixteen NCAA Tournament wins.
- Fifty-four wins over ranked opponents, including 17 over top 10.
- Ten top-20 recruiting classes, including the nation's fifth-ranked class in 2009-10 and 2012-13.
- Has coached 22 All-Conference Performers, including three who were named SEC Player of the Year in Rhyne Howard, Victoria Dunlap (twice) and A'dia Mathies (twice), three who were SEC Freshman of the Year winners in Rhyne Howard, A'dia Mathies and Bria Goss, and three SEC 6th Women of the Year winners in Chasity Patterson, Keyla Snowden and Jennifer O'Neill (2014 and 2015).
- A UK player won the AP SEC Player of the Year 4 straight years, the first SEC school to accomplish that feat.
- Under his leadership, 42 Wildcats have been SEC Academic Honor Roll members and 100 percent of Mitchell's players have received their degrees. UK has secured a team GPA of 3.0 or better for 13 straight semesters.
- Five WNBA draft picks, including three in the first round Dunlap was UK's first WNBA first round draft pick when she was chosen as the 11th overall pick in the 2011 WNBA Draft and A'dia Mathies was selected 10th overall by the Los Angeles Sparks in the 2013 draft. Last year, Evelyn Akhator became UK's highest ever pick when she went third overall to the Dallas Wings before Makayla Epps went 33rd overall to Chicago

DID YOU KNOW?

- Coach Mitchell and his three brothers (David, Mark, Stephen) are all Eagle Scouts.
- Named an honorary Rotarian in the Lexington chapter in 2011.
- Has three daughters, Lacy Lea Arant, Saylor Rose and Presley Blue ... Lacy is a 2012 graduate of Mississippi State ... Daughter, Saylor Rose, is named after former Wildcat, Victoria Essence Rose Dunlap.
- Became a grandfather in October 2017 as Lacy and her husband Stephen had their first son.
- Used to be the lead singer of a band called "Coach Mitchell and the B Team" and is now the lead singer of "Matthew Mitchell and the Nashville All-Stars" which played prior to the football team's season opener at Kroger Field in 2015.
- Gave \$100,000 of his new seven-year contract (May, 2012) back to the University of Kentucky for academic purposes.
- In 2014, pledged \$1 million over the next 10 years to UK Athletics through the Mitchell Family Foundation.
- In 2016, Matthew and Jenna were presented the Community Service Award by the Urban League of

Year	School	Position	Record	SEC	Postseason
19-20	Kentucky	Head Coach	21-7	10-6	TBD
18-19	Kentucky	Head Coach	25-8	11-6	NCAA Second Round/SEC Tournament QF
17-18	Kentucky	Head Coach	15-17	6-10	SEC Tournament Quarterfinals
16-17	Kentucky	Head Coach	22-11	11-5	NCAA Second Round/SEC Semifinals
15-16	Kentucky	Head Coach	25-8	10-6	NCAA Sweet 16/SEC Semifinals
14-15	Kentucky	Head Coach	24-10	10-6	NCAA Second Round/SEC Semifinals
13-14	Kentucky	Head Coach	26-9	10-6	NCAA Sweet 16/SEC Tournament Finals
12-13	Kentucky	Head Coach	30-6	13-3	NCAA Elite Eight/SEC Tournament Finals
11-12	Kentucky	Head Coach	28-7	13-3	NCAA Elite Eight/SEC Regular Season Champions
10-11	Kentucky	Head Coach	25-9	11-5	NCAA Second Round/SEC Tournament Finals
09-10	Kentucky	Head Coach	28-8	11-5	NCAA Elite Eight/SEC Tournament Finals
08-09	Kentucky	Head Coach	16-16	5-9	WNIT Second Round
07-08	Kentucky	Head Coach	17-16	8-6	WNIT Quarterfinals/SEC Tournament Semifinals
06-07	Morehead St.	. Head Coach	14-16		Third-place OVC finish
05-06	Morehead St.	. Head Coach	16-13		OVC Tournament Semifinals
04-05	Kentucky	Asst. Coach	18-16		WNIT final four
03-04	Kentucký	Asst. Coach	11-17		-
02-03	Florida	Asst. Coach	9-19		-
01-02	Florida	Asst. Coach	18-11		NCAA Tournament
2000-01	Florida	Asst. Coach	24-6		NCAA Tournament
1999-00	Tennessee	Grad. Asst.	33-4		NCAA Runner-up
Total	at UK	Head Coach	302-132	(.696)	•
	vs. SEC	Head Coach	129-77 (
	Overall	Head Coach	332-161		

MITCHELL VS. OPPONEN

Alabama	UK	Overall
Alabama A&M	2-0	2-0
AlbanyAlcorn State	1-0	1-0
Appalachian State	1-0	1-0
Arkansas Arkansas Pine-Bluff Auburn	14-2	14-2
Austin Peay	1-0	5-1
Baylor	2-0	2-0
Binghamton Bradley Boston	1-0	1-0
Boston Butler Cal	1-0	1-0
Centenary	2-0	1-0
Charlotte	1-0	1-0
Chattanooga Cincinnati. College of Charleston Colorado	2-0 1 ₋ 1	1-0
Connecticut Dayton	0-2	0-2
Delaware	1-0	1-0
DePaul Duke East Tennessee State	2-4	2-0
Fastern Illinois		3-1
Eastern Kentucky Eastern Michigan Evansville	1-0	1-1
FGCUFlorida	15-4	15-5
Florida A&M	1-0	1-0
Furman	1-0	1-0
Georgia Southern	1-0 1-1	1-0
GonzagaGrambling State	1-0	1-0
Green Bay	1-0	1-0
High Point	0-1	0-1
Jackson State	1-0	1-0
James Madison Kentucky Christian	1-0	1-0
Liberty	2-0	2-0
Long Island	1-0 10-10	1-0
Louisville Marist Marshall	1-0	1-2
Marquette McNeese State	0-1	0-1
Miami (Fla.) Miami Ohio. Michigan	4-n	4-0
Michigan State	1-0	1-0
Minnesota Mississippi State Mississippi Valley Missis	0-1	0-1
Missouri	7-3	7-3
Montana Morehead State Mount St. Mary's	10-0	10-0
Murray State	2-0	3-3
Navy Nebraska	1-0 1-0	1-0 1-0
New Hampshire	1-0	1-0
Northeastern	2-0	2-0
North Carolina A&T Notre Dame	1-0 1-1	1-0
Ohio StateOklahoma	3-1	3-1
Ole Miss	0-1	0-1
Pikeville College		1-0
RadfordRhode Island	1-0	1-0
Rice	1-0	1-0
Sacramento State Sacred Heart Samford Sam Houston State	1-0	1-0
South AlabamaSouth Carolina.	1-0	1-0
South Carolina-Upstate	2-0	2-0
Southern	1-0	1-0
Southern Miss	1.0	1.0
Syracuse	7-14 2-0	7-14
Tennessee-Martin	2-0 3-0	5-2
Tennessee Tech	0-1	0-1
Texas A&M	1-0	1-0
UNC AshevilleVanderbilt	1-0 13-6	1-0
Virginia Virginia Tech Wagner	2-0	2-0
Washington	0-1	0-1
Washington State	1-0	1-0
William & Mary	1-0	1-0
Wisconsin	0-1 1-0	0-1 1-0
WoffordXavier	1-0 0-2	1-0
Yale Total	302-132 .	332-161







@triple_og



@Triple_Ogg



OGECHI ANYAGALIGBO

#21 • FORWARD • RS-SR • 6-1

MIAMI, FLA./MIAMI COUNTRY DAY/STONY BROOK

GENERAL

Great athlete that is a physical player on both ends of the court ... Can finish around the basket and has strong rebounding skills ... Came to Kentucky after winning America East Conference Rookie of the Year honors at Stony Brook in 2016 ... Sat out the 2016-17 season due to NCAA transfer rules ... Graduated in May 2019.

- SEC Academic Honor Roll (2017, 2019)
- America East Conference Rookie of the Year (2016 at Stony Brook)

2019-20 (REDSHIRT SENIOR)

Collected 10 points on 5-of-7 shooting at Middle Tennessee, adding seven rebounds... Made her second career start at UK, scoring 10 points and grabbing eight boards against Austin Peay ... Missed the Auburn and Missouri game due to being in concussion protocol... Scored 10 points vs. Georgia on 5-of-8 shooting, adding four rebounds and one steal.

2018-19 (REDSHIRT JUNIOR)

Played in 28 games with one start in her first career action for Kentucky after missing the past two seasons due to injury and NCAA transfer rules ... Averaged 2.5 points and 3.0 rebounds per game ... Had three or more rebounds in 14 games and scored five or more points in six games ... Played big minutes down the stretch at Tennessee, recorded a season-high 13 points on 6-of-7 shooting, added three rebounds and a steal ... Provided a solid 25 minutes at LSU, led UK with six rebounds, posted five points and an assist ... Played 22 minutes vs. USF in the first game of the Paradise Jam, scoring six points on 3-of-3 shooting with three rebounds but got injured late in the game and did not play in the next four games ... Posted a career-high 10 rebounds against Murray State.

2017-18 (JUNIOR)

Played six minutes going 2-for-2 from the field with one rebound in the team's lone exhibition game vs. Southern Indiana before sustaining a season-ending knee injury.

C#	AREER HIGHS
POINTS:	23 vs. LIU, 12/21/15
FGM:	10 vs. LIU, 12/21/15
FGA:	16 vs. LIU, 12/21/15
FTM:	4(2x) last vs. Winthrop, 12/11/19
FTA:	6(2x) last vs. Winthrop, 12/11/19
3FGM:	<u>-</u>
3FGA:	
O-REBOUNDS:	5(3x) last vs. Murray St., 12/21/18
D-REBOUNDS:	16 vs. Wagner, 12/18/15
TOTAL REBOUNDS:	19 vs. Wagner, 12/18/15
Assists:	3(2x) last at Vanderbilt, 3/1/20
BLOCKS:	4 vs. New Hampshire, 01/16/16
Steals:	3(2x) last vs. Alabama St., 11/07/18
MINUTES:	39 vs. St. Bonaventure, 12/01/15

	SEASON HIGHS
POINTS:	10(3x) last vs. Georgia, 2/27/20
FGM:	5(3x) last vs. Georgia, 2/27/20
FGA:	9 vs. Austin Peay, 12/01/19
FTM:	4 vs. Winthrop, 12/11/19
FTA:	6 vs. Winthrop, 12/11/19
3FGM:	<u>-</u> _
3FGA:	<u>-</u>
O-REBOUNDS:	3(3x) last vs. Alabama, 2/6/20
D-REBOUNDS:	7 vs. Austin Peay, 12/01/19
TOTAL REBOUNDS:	8 vs. Austin Peay, 12/01/19
ASSISTS:	3 AT VANDERBILT, 3/1/20
BLOCKS:	2 at Alabama, 1/9/20
STEALS:	2(6x) last vs. Alabama, 2/6/20
MINUTES:	24 AT FLORIDA, 1/12/20

							CARE	ER S	STATS							
Year	GP-GS	MIN	FG-FGA	PCT	3FG-FGA	PCT	FT-FTA	PCT	OFF-DEF	TOT-AVG	PF-FO	Α	то	BLK	ST	PTS-AVG
*2015-1	6 32-31	916-28.6	135-243	.556	0-0	.000	54-89	.607	75-214	289-9.0	81-2	23	81	41	26	324-10.1
2016-17							DN	IP - Trans	fer							
2017-18							D	NP - Inju	ry							
2018-19	28-1	365-13.0	32-86	.372	0-0	.000	6-18	.333	33-50	83-3.0	45-0	9	23	7	11	70-2.5
2019-20	25-8	367-14.7	40-84	.476	0-0	.000	10-26	.385	29-58	87-3.5	43-0	10	22	6	18	90-3.6
TOTAL	85-40	1648-19.4	207-413	.501	0-0	.000	70-133	.526	137-322	459-5.4	169-2	42	126	54	55	484-5.7
* at Stor	* at Stony Brook															

2016-17 (SOPHOMORE)

Practiced with the team, but had to sit out from game action due to NCAA transfer rules.

AT STONY BROOK

Was the 2015-16 America East Conference Rookie of the Year after averaging 10.1 points and 9.0 rebounds per game ... Played in all 32 games during her freshman season at Stony Brook, finishing first on the team in rebounds and blocks, and second on the team in scoring and steals ... Led the AEC in rebounds and was named the AEC Rookie of the Week nine times during the season, just one honor short of the conference record ... Averaged 9.0 rebounds per game, 1.3 blocks per game and hit .556 from the field – all which ranked top 10 in Stony Brook's single-season rankings ... Finished the season by scoring in double figures 16 times, including nine double-doubles ... Best performances came against LIU Brooklyn, where she scored a careerhigh 23 points, before an impressive 19-rebound performance against Wagner, which was the best rebounding performance by a Stony Brook player since 2005-06.

HIGH SCHOOL

During her time at Miami Country Day High School, she was an all-state honoree and three-year captain ... She won two state championships and nearly averaged a double-double with 11.0 points and 9.6 rebounds ... Was named the DICK's Sporting Goods High School Nationals Most Valuable Player her senior season after leading the Spartans to the state title ... Helped Miami Country Day to a 29-4 record and runner-up finish in the state tournament her freshman season ... Was a two-sport athlete, lettering two years in volleyball ... Played AAU ball on the Nike EYBL Circuit for the Miami Suns Team Fowles under head coach Erika Haney.

PERSONAL

Place of Birth: Miami, Fla. ... Parent(s): Eucharia and Chris Anyagaligbo ... Siblings: Four sisters (Uchenna, Oluchi, Nikiru, Onyekachi) ... Major: Biology with a minor in Psychology ... Shooting Hand: Left.

EXTRA STATS											
	19-20	Career		19-20	Career						
Scored 10+ Points	3	20	2+ Steals	6	14						
Scored 15+ Points	-	4	Led UK in Scoring	-	-						
Scored 20+ Points	-	1	Led UK in Rebounds	3	6						
Made 3+ 3FG	-	-	Led UK in Assists	1	1						
Double-figure Rebs.	-	13	Led UK in Steals	2	3						
Double-doubles	-	9	Led UK in Blocks	2	4						
3+ Assists	1	1									

GAME-BY-GAME STATS

Opponent	Min	FG-A	3PT-A	FT-A	O-D-T	PF	Α	TO	BS	ST	PTS
Iona	33	4-5	0-0	1-2	1-6-7	2	1	3	2	0	9
at Hofstra	24	4-7	0-0	4-6	2-7-9	5	0	3	2	0	12
at Saint Peter's	25	4-9	0-0	1-2	1-8-9	3	0	1	0	2	9
at Columbia	27	5-7	0-0	1-2	3-7-10	2	2	1	1	0	11
Ole Miss	25	2-2	0-0	0-4	1-4-5	2	1	3	0	1	4
St. Bonaventure	39	4-6	0-0	1-2	5-10-15	4	2	4	0	2	9
at Cornell	34	6-8	0-0	0-2	3-7-10	3	0	4	1	0	12
at Syracuse	33	7-15	0-0	3-6	1-8-9	1	0	1	3	1	17
at Yale	31	6-10	0-0	2-3	4-4-8	3	0	2	1	2	14
Morgan St.	26	3-6	0-0	2-4	0-9-9	3	0	5	1	0	8
at Wagner	37	3-8	0-0	2-4	3-16-19	2	0	6	1	1	8
LIU Brooklyn	33	10-16	0-0	3-5	4-8-12	3	2	1	1	0	23
Harvard	31	5-8	0-0	1-3	5-9-14	3	1	3	1	1	11
Binghamton	34	7-9	0-0	1-1	4-10-14	1	1	3	1	1	15
at UMass Lowell	24	2-5	0-0	4-4	0-5-5	2	2	3	0	1	8
at UMBC	29	2-5	0-0	1-2	3-5-8	1	0	4	2	0	5
New Hampshire	28	5-10	0-0	3-3	2-9-11	3	1	2	2	3	13
Hartford	23	7-9	0-0	2-2	2-6-8	1	0	3	1	0	16
at Albany (NY)	23	-8	0-0	0-0	1-2-3	4	0	1	1	0	14
at Maine	30	2-4	0-0	1-2	0-8-8	2	0	3	0	2	5
Vermont	30	4-8	0-0	0-2	3-8-11	3	3	2	1	0	8
at Binghamton	19	2-2	0-0	0-2	1-4-5	1	0	3	0	1	4
UMASS Lowell	25	4-8	0-0	0-0	4-3-7	2	1	1	1	0	8
at Hartford	28	3-9	0-0	3-5	3-7-10	3	0	2	3	2	9
UMBC	18	2-4	0-0	3-3	3-3-6	5	3	2	1	0	7
at New Hampshire	31	4-8	0-0	3-3	2-4-6	3	1	6	4	1	11
Albany (NY)	29	4-7	0-0	3-3	2-5-7	2	0	2	2	1	11
Maine	26	1-5	0-0	0-0	3-5-8	1	0	1	3	0	2
at Vermont	30	4-13	0-0	2-4	4-7-11	1	0	2	1	2	10
Hartford	31	3-6	0-0	4-4	1-9-10	2	1	2	3	0	10
Maine	36	5-8	0-0	2-2	3-8-11	3	0	1	3	1	12
Youngstown St.	24	4-8	0-0	1-2	1-3-4	4	1	1	0	1	9

Youngstown St.	24	4-8	0-0	1-2	1-3-4	4	1	1	0	1	9
(RS-Junior - 2018	3-19)										
Opponent	Min	FG-A	3PT-A	FT-A	O-D-T	PF	Α	то	BS	ST	PTS
Alabama State	16	1-6	0-0	0-0	3-1-4	3	0	1	0	3	2
Southern	12	3-4	0-0	0-1	1-2-3	0	1	0	0	0	6
Virginia	15	1-4	0-0	0-0	3-5-8	1	0	1	0	1	2
Hight Point	19	0-1	0-0	0-0	0-1-1	3	2	1	0	0	C
vs. USF	22	3-3	0-0	0-2	2-1-3	3	0	2	0	0	6
vs. UCLA	DNP										
vs. UNC	2	0-0	0-0	0-0	0-0-0	1	0	0	0	0	C
Morehead St.	DNP										
Rhode Island	DNP										
at Louisville	3	0-2	0-0	0-0	0-0-0	0	0	0	0	0	C
MTSU	4	0-0	0-0	0-0	0-0-0	1	0	0	0	0	C
W. Carolina	18	3-4	0-0	0-0	1-3-4	1	2	0	0	1	6
Murray St.	19	1-4	0-0	0-2	5-5-10	3	0	0	0	0	2
Sacred Heart	10	0-4	0-0	0-0	3-5-8	1	0	1	2	0	C
Vanderbilt	11	3-4	0-0	0-0	1-1-2	2	0	2	1	1	6
at Miss. St.	21	1-4	0-0	2-2	2-1-3	2	1	2	1	1	4
at Tennessee	24	6-7	0-0	1-3	0-3-3	4	0	0	0	1	13

at LSU	25	2-4	0-0	1-2	1-5-6	2	1	5	U	0	5
Missouri	15	1-4	0-0	0-0	3-1-4	0	1	3	1	0	2
at Texas A&M	5	0-3	0-0	0-0	0-0-0	2	0	0	0	0	0
S. Carolina	16	1-2	0-0	0-2	1-5-6	3	0	0	1	0	2
Florida	DNP										
at Auburn	DNP										
at Alabama	6	0-0	0-0	0-0	0-0-0	0	0	0	0	0	0
Arkansas	6	0-3	0-0	0-0	1-1-2	0	0	0	0	0	0
at S. Carolina	19	0-1	0-0	2-2	1-0-1	4	0	0	0	0	2
LSU	12	1-4	0-0	0-0	1-3-4	2	1	1	0	2	2
Texas A&M	12	1-3	0-0	0-0	1-1-2	3	0	0	0	0	2
at Georgia	16	2-7	0-0	0-0	1-1-2	2	0	1	0	1	4
vs. Missouri	11	0-0	0-0	0-0	1-2-3	1	0	1	0	0	0
vs. Princeton	10	1-3	0-0	0-2	0-1-1	0	0	1	0	0	2
at NC State	9	0-2	0-0	0-0	0-2-2	1	0	0	0	0	0

1-3 0-0 0-0 1-0-1 0 0 1 1 0

(RS-Senior - 2019-20)												
Opponent	Min	FG-A	3PT-A	FT-A	O-D-T	PF	Α	TO	BS	ST	PTS	
Mount St. Mary's	6	0-3	0-0	1-2	0-2-2	2	0	0	0	0	1	
at MTSU	22	5-7	0-0	0-0	3-4-7	2	1	2	0	0	10	
Stetson	8	1-3	0-0	0-0	0-3-3	0	0	1	0	0	2	
at Virginia	5	0-1	0-0	0-0	0-0-0	1	0	1	0	2	0	
Morehead St.	9	1-1	0-0	0-0	0-1-1	2	0	0	0	0	2	
Grambling St.	9	2-2	0-0	1-4	2-1-3	0	1	1	0	0	5	
Austin Peay	22	5-9	0-0	0-0	1-7-8	1	1	4	1	1	10	
Charlotte	12	1-3	0-0	0-0	1-3-4	0	0	0	1	0	2	
Samford	18	3-4	0-0	0-5	2-3-5	2	0	0	1	2	6	
Winthrop	15	0-0	0-0	4-6	1-3-4	4	0	0	0	0	4	
Louisville	7	0-0	0-0	0-0	1-0-1	0	0	1	0	2	0	
at Cal	12	1-3	0-0	1-2	1-1-2	0	1	0	0	2	3	
at S. Carolina	DNP											
Tennessee	21	3-8	0-0	0-0	3-2-5	3	0	2	0	0	6	
at Alabama	17	0-2	0-0	0-0	0-4-4	4	0	2	2	1	0	
at Florida	24	0-3	0-0	1-2	2-2-4	3	0	1	0	2	1	
Texas A&M	10	0-3	0-0	0-0	0-2-2	3	1	1	1	0	0	
at LSU	11	0-1	0-0	0-0	1-1-2	1	0	0	0	1	0	
Auburn	DNP											
at Missouri	DNP											
Florida	19	2-2	0-0	0-0	0-1-1	1	0	2	0	0	4	
Alabama	16	3-7	0-0	1-2	3-3-6	1	0	0	0	2	7	
at Arkansas	10	1-2	0-0	0-0	2-2-4	1	1	0	0	0	2	
Miss. State	15	2-3	0-0	0-0	1-2-3	2	0	1	0	1	4	
at Ole Miss	23	2-3	0-0	0-0	2-4-6	2	1	0	0	1	4	
S. Carolina	13	2-3	0-0	1-3	0-1-1	3	0	1	0	0	5	
Georgia	19	5-8	0-0	0-0	2-2-4	2	0	0	0	1	10	
at Vandy	18	1-3	0-0	0-0	1-4-5	3	3	2	0	0	2	





@shesprettytall



@NaeNaeBaller44



NAE NAE COLE

#44 • CENTER • RS-SR • 6-3

GAINESVILLE, VA./PAUL VI HS/NC STATE

GENERAL

Transferred after three years at NC State in May 2018 and spent the summer impressing the coaching staff with her work ethic ... Strong, physical post player that will help give the Wildcats depth in practice as she sits out the 2018-19 year due to NCAA transfer rules ... Graduated in May.

SEC Academic Honor Roll (2019)

2019-20 (REDSHIRT SENIOR)

Scored four points at Virginia on 4-of-4 from the line... Played 22 minutes off the bench against Texas A&M, scored four points, added two rebounds, a steal and a block.

2018-19 (REDSHIRT JUNIOR)

Practiced with the team but did not play due to NCAA transfer rules.

AT NC STATE

Played in 61 career games for the Wolfpack from 2015 to 2018 averaging 7.0 minutes per game during her career ... As a freshman, she played in 18 games averaging 1.8 points and 1.5 rebounds per game ... Had her best year in 2016-17, playing in 24 games and averaging 2.8 points and 1.3 rebounds per game while hitting 63 percent from the field ... Her final year at NC State, she played in 19 games averaging 3.9 minutes.

HIGH SCHOOL

Had a tremendous career at Paul VI Catholic High School, helping the Panthers win their ninth straight state championship title her senior season ... Was tabbed first-team All-Western Catholic Athletic Conference and a McDonald's All-American nominee as a senior ... ESPN HoopGurlz ranked her as the No. 100 overall prospect in the 2015 class as a four-star recruit and the 16th-best post player in the class ... Was second on her team in scoring as a senior averaging over 11 points per game ... Was ranked 33rd in the 2015 class by Blue Star Report.

	CAREER HIGHS
POINTS:	9 vs. UAB, 11/27/15
FGM:	4(4x) last vs. Virginia Tech, 02/12/17
FGA:	11 vs. UAB, 11/27/15
FTM:	4(2x) last vs. South Carolina, 2/23/20
FTA:	4(3x) last vs. South Carolina, 2/23/20
3FGM:	
3FGA:	1 vs. EKU, 12/20/15
O-REBOUNDS:	3 vs. High Point, 11/15/15
D-REBOUNDS:	3(4x) last vs. South Alabama, 12/19/16
TOTAL REBOUNDS:	5 vs. High Point, 11/15/15
ASSISTS:	1(4x) last vs. North Carolina, 02/11/18
BLOCKS:	3 vs. North Florida, 12/04/16
STEALS:	1(4x) LAST VS. AUBURN, 1/27/20
MINUTES:	22 vs. Texas A&M, 1/16/20

	SEASON HIGHS
POINTS:	7 vs. Austin Peay, 12/01/19
FGM:	3 vs. Austin Peay, 12/01/19
FGA:	4(2x) LAST VS. AUSTIN PEAY, 12/01/19
FTM:	4(2X) last vs. South Carolina, 2/23/20
FTA:	4(2x) last vs. South Carolina, 2/23/20
3FGM:	<u>-</u> _
3FGA:	<u>-</u>
O-REBOUNDS:	1(5x) last vs. South Carolina, 2/23/20
D-REBOUNDS:	2 vs. Texas A&M, 1/16/20
TOTAL REBOUNDS:	2(3x) last vs. South Carolina, 2/23/20
ASSISTS:	<u>-</u>
BLOCKS:	1(2x) last at LSU, 1/19/20
STEALS:	1(3x) LAST VS. AUBURN, 1/27/20
MINUTES:	22 vs. Texas A&M, 1/16/20

	CAREER STATS															
Year	GP-GS	MIN	FG-FGA	PCT	3FG-FGA	PCT	FT-FTA	PCT	OFF-DEF	TOT-AVG	PF-FO	Α	то	BLK	ST	PTS-AVG
*2015-1	6 18-0	134-7.4	14-36	.389	0-1	.000	4-14	.286	11-16	27-1.5	15-0	1	14	1	3	32-1.8
*2016-1	7 24-0	222-9.3	29-46	.630	0-0	.000	10-23	.435	11-19	30-1.3	21-1	1	18	9	2	68-2.8
*2017-1	8 19-0	74-3.9	4-11	.364	0-0	.000	1-6	.167	5-5	10-0.5	6-0	2	9	1	1	9-0.5
2018-19)						DN	NP - Trans	fer							
2019-20	15-0	118-7.9	7-19	.368	0-0	.000	10-12	.833	5-7	12-0.8	23-0	0	11	2	3	24-1.6
Total	76-0	548-7.2	54-112	.482	0-1	.000	25-55	.455	32-47	79-1.0	65-1	4	52	13	9	133-1.8
* at NC	State															

PERSONAL

Place of Birth: Chicago, Ill. ... Parent(s): John Cole, Jr. and Demetrice Cole ... Siblings: One sister, Demariyah Cole ... Major: Social Work ... Shooting Hand: Right.

EXTRA STATS											
	19-20	Career		19-20	Career						
Scored 10+ Points	-	-	2+ Steals	-	-						
Scored 15+ Points	-	-	Led UK in Scoring	-	-						
Scored 20+ Points	-	-	Led UK in Rebounds	-	-						
Made 3+ 3FG	-	-	Led UK in Assists	-	-						
Double-figure Rebs	-	-	Led UK in Steals	-	-						
Double-doubles	-	-	Led UK in Blocks	1	1						
3+ Assists	-	-									

GAME-BY-GAME STATS

GAMI	-	BY	'-G	A	ME		5	T	A	T!	5
(Freshman - 2015- Opponent Villanova	16) Min	FG-A	3PT-A	FT-A	O-D-T	PF	Α	то	BS	ST	<u>PTS</u>
High Point Radford	12 15	2-3 2-4	0-0	0-2 0-0	3-2-5 2-0-2	0	0	1	0	0	4
at Liberty Davidson	13 7	0-0	0-0	0-0 0-0	1-1-2 0-1-1	3	0	3	0	0	0
vs. Seton Hall vs. UAB at Nebraska	7 17 13	0-2 4-11 1-5	0-0 0-0 0-0	0-0 1-3 1-3	0-2-2 1-2-3 1-2-3	2	0	1 0	0	0	9
Charlotte Elon	4 5	0-0 0-2	0-0	0-0 0-0	0-0-0 0-1-1	0	0	0	0	0	0
Western Carolina vs. EKU	7	4-4 1-2	0-0	0-0	3-1-4 0-3-3	0	1	1	0	1	0 8 3
at Florida at Miami	DNP 6 7	0-1	0-0	0-0	0-0-0	0	0	1	0	0	0
Wake Forest Georgia Tech at Pittsburgh	2 DNP	0-0 0-0	0-0 0-0	0-0	0-0-0	0	0	0	0	0	0
at Duke Louisville	DNP DNP										
at Virginia Tech Virginia North Carolina	DNP 1	0-0	0-0	0-0	0-0-0	0	0	0	0	0	0
at Notre Dame at Wake Forest	6 DNP	0-0	0-0	0-0	0-0-0	2	0	1	0	1	0
vs. Boston College Syracuse	1 DNP	0-0	0-0	0-0	0-0-0	0	0	0	0	0	0
at North Carolina Florida State at Clemson	DNP DNP DNP										
vs. Boston College vs. Syracuse	DNP										
(Sophomore - 201	6-17)										
Opponent Wofford Hampton	13 8	2-2 2-2	0-0 0-0	2-4 0-0	0-D-T 1-3-4 1-3-4	PF 1	0 0	1 3	1 0	ST 0	PTS 6 4
College of Char.	11	2-2 2-3 0-0	0-0	1-2	1-1-2	0	0	0	2	1 0	5
vs. K-STATE vs. UTFP	9	0-0 0-1	0-0	1-2 0-0	0-0-0	1	0	1	0	0	1
Indiana	7	4-4 1-1 2-3	0-0 0-0 0-0	0-0	2-1-3 0-1-1	5 1	0	1	0	0	8 2 4
North Florida UNCW N.C. Central	16 13 15	1-1 3-7	0-0	0-0 1-2 1-2	1-1-2 0-1-1 0-0-0	1 0	0	1 0	0	0	- 4 - 7
at Tulane at South Alabama	12 9	2-7 1-2	0-0	0-0 1-2	1-0-1 0-3-3	2	0	0	0	0	3
Notre Dame Miami	17 7	2-2 0-0	0-0 0-0	0-0 0-2	0-0-0 0-1-1	0	0	0	0	0	4 0
at Wake Forest at Syracuse Duke	DNP DNP	0-0	0-0	0-0	0-0-0	1	0	0	0	0	0
Clemson Pittsburgh	DNP 4	1-2	0-0	0-1	0-0-0	0	0	2	0	0	2
at North Carolina at Louisville	DNP										
at Georgia Tech Virginia Tech at Boston College	DNP 16 4	4-5 1-2	0-0	0-2	2-0-2 1-1-2	1	1	2	1	0	8
Wake Forest North Carolina	1 12	0-0 1-1	0-0	0-0	0-0-0 0-2-2	1	0	0	0	0	3
at Virginia vs. Louisville	5 DNP	0-1	0-0	0-0	1-0-1	1	0	0	0	0	0
vs. Auburn vs. Texas	7	0-0 0-0	0-0 0-0	2-2 0-0	0-1-1 0-0-0	0	0	0	0	0	0
(Junior - 2017-18) Opponent	Min	FG-A	3PT-A	FT-A	O-D-T	PF	Α	то	BS	ST	PTS
Jacksonville Davidson	5 9 11	0-0 0-0 0-1	0-0	0-0 0-2 0-0	1-2-3 0-0-0	0	0	1	0	0	0
UNC Asheville South Alabama at Old Dominion	8	1-4 0-0	0-0 0-0 0-0	0-0 0-0 1-2	0-0-0 1-1-2 1-0-1	1 0	0	0	0	0	2
vs. Alabama vs. SD State	3 DNP	0-0	0-0	0-0	0-0-0	0	0	1	Ö	0	0
at Rutgers Tulane	DNP 6	0-0	0-0	0-0	0-1-1	0	0	0	1	0	0
Georgetown ETSU Elon	2 DNP	0-0 0-2	0-0 0-0	0-0 0-0	0-0-0 0-0-0	0	0	0	0	0	0
at Vanderbilt at Virginia Tech	DNP DNP										
Louisville Virginia at Duke	DNP DNP 2	0-0	0-0	0-0	0-1-1	0	0	0	0	0	0
Georgia Tech Syracuse	2 DNP	0-0	0-0	0-0	0-0-0	1	0	0	0	0	0
at Wake Forest	DNP DNP										=
at Clemson Florida State Boston College	5 DNP 1	0-0	0-0	0-0	0-0-0	0	0	3	0	0	0
at Miami North Carolina	DNP 3	0-0	0-0	0-0	0-0-0	0	1	1	0	0	0
Wake Forest at Pitt	DNP DNP					_					_
at Notre Dame vs. North Carolina vs. Duke	2 1 DNP	0-0 0-0	0-0 0-0	0-0 0-0	0-0-0	0	0	0	0	0	0
vs. Louisville Elon	DNP 4	1-2	0-0	0-0	1-0-1	2	0	1	0	0	2
Maryland vs. Miss. State	2 4	0-0 2-2	0-0 0-0	0-0 0-0	0-0-0 1-0-1	0	0	0	0	0	0 4
(RS-Senior - 2019-		FG-A	3PT-A	FT-A	O-D-T	PF	Α	то	BS	ST	PTS
Mount St. Mary's at MTSU	7 DNP	1-1	0-0	0-0	O-D-T 1-0-1	3	0	2	0	0	2
Stetson at Virginia	6 11	0-1 0-1	0-0	0-0 4-4	0-0-0 1-0-1	3	0	1	0	0	4
Morehead St. Grambling St. Austin Peay	9 DNP 7	0-4 3-4	0-0	1-2	0-1-1	2	0	1	0	0	7
Charlotte Samford	8 DNP	1-1	0-0	0-0	1-0-1	0	0	0	0	1	2
Winthrop Louisville	DNP										
at Cal at S. Carolina Tennessee	DNP DNP DNP										_
at Alabama at Florida	DNP DNP										_
Texas A&M at LSU	22	2-3 0-0	0-0	0-0 0-0	0-2-2 0-1-1	0	0	0	1	0	4 0 0
Auburn	3 13 1	0-0 0-1 0-0	0-0 0-0 0-0	0-0 0-0 0-0	0-0-0 1-1-2 0-0-0	1 1	0	0	1 0 0	0	0
at Missouri		0-0	0-0	U-U	J-U-U	1	U	U	U	U	0
at Missouri Florida Alabama	DNP										
at Missouri Florida Alabama at Arkansas Miss. State at Ole Miss	DNP DNP 3 DNP	0-0	0-0	0-0	0-0-0	0	0	0	0	0	0
at Missouri Florida Alabama at Arkansas Miss. State	DNP DNP	0-0 0-1 0-1	0-0 0-0 0-0	0-0 4-4 0-0	0-0-0 1-1-2 0-0-0	2 3	0	1 1	0	0 0 0	0 4 0





@bigdawg_dree



@lhoopDrea44



DRE'UNA EDWARDS

#44 • FORWARD • SOPH • 6-2 LAS VEGAS, NEV./LIBERTY HS/UTAH

GENERAL

The 2019 Pac-12 Freshman of the Year after an incredible rookie season at Utah ... Transferred to Kentucky in the spring of 2019 and will sit out the 2019-20 season due to NCAA transfer rules ... Sustained a torn ACL at the end of the 2019 season and is currently recovering from injury ... When healthy, is a difference marker all over the floor for the Wildcats ... Loves to be physical on the inside and can also run the floor and be dynamic on the fast break.

2019-20 (SOPHOMORE)

Will practice with the team but miss the 2019-20 season due to NCAA transfer rules.

AT UTAH

Outstanding freshman season at Utah starting in 26 games and averaging 11.6 points and 6.7 rebounds per game en route to Pac-12 Freshman of the Year honors ... Scored 20 or more points three times for the Utes, including 18 double-digit scoring games ... Top performance on the year came against UCLA, scoring a career-high tying 21 points while shooting 50 percent from the field and a perfect 9-of-9 from the free-throw line ... Also had 21 points against Arizona and recorded a career-high 15 rebounds twice on the year ... Shot 54 percent from the field and 76.3 percent from the free-throw line ... Ranked as one of the best freshman in the nation in 2018-19 as evident by her earning six Pac-12 Freshman of the Week honors ... Strong field-goal percentage would have ranked second nationally among freshmen had she not missed the team's final four games due to injury ... Shot 50 percent or better from the field in 17 games and had five or more rebounds in 20 games ... Added 40 steals, 36 assists and 29 blocks.

HIGH SCHOOL

Was a two-time Southwest League Player of the Year for Liberty High School in Las Vegas averaging 18.4 points, 10.3 rebounds, 3.9 steals and 1.7 blocks per game as a senior ... Averaged 16.8 points and 14.0 rebounds per game as a junior ... Led her team to four straight regional championships and a state championship game appearance in 2018 ... Named Las Vegas Review-Journal First-Team All-State in 2018 and was a two-time USA Today All-USA Nevada Girls Basketball First-Team selection ... As a senior, she was tabbed to the Naismith Trophy Girls High

	CAREER HIGHS
POINTS:	21 vs. Arizona, 02/15/19
FGM:	9 AT WASHINGTON ST., 12/08/18
FGA:	17 AT ARIZONA, 02/15/19
FTM:	9 vs. UCLA, 02/10/19
FTA:	9 vs. UCLA, 02/10/19
3FGM:	<u>-</u>
3FGA:	1 AT OREGON, 02/01/19
O-REBOUNDS:	8 vs. BYU, 12/08/18
D-REBOUNDS:	11 vs. Arizona, 01/06/19
TOTAL REBOUNDS:	15 vs. BYU, 12/08/19
ASSISTS:	4 vs. Cal, 01/25/19
BLOCKS:	3 vs. Hawaii, 12/21/18
STEALS:	4 vs. Seattle, 11/26/18
MINUTES:	35 vs. BYU, 12/08/18

SEASON HIGHS	
POINTS:	_
FGM:	_
FGA:	_
FTM:	_
FTA:	
3FGM:	_
<u>3FGA:</u> -	_
O-REBOUNDS:	_
D-Rebounds:	_
TOTAL REBOUNDS:	_
ASSISTS:	_
BLOCKS:	_
STEALS:	_
MINUTES:	_

	CAREER STATS															
Year	GP-GS	MIN	FG-FGA	PCT	3FG-FGA	PCT	FT-FTA	PCT	OFF-DEF	TOT-AVG	PF-FO	Α	то	BLK	ST	PTS-AVG
*2018-	19 26-26	597-23.0	128-237	.540	0-1	.000	45-59	.763	66-109	175-6.7	63-1	36	58	29	40	301-11.6
2019-2	0						DI	NP-Trans	fer							
Total	26-26	597-23.0	128-237	.540	0-1	.000	45-59	.763	66-109	175-6.7	63-1	36	58	29	40	301-11.6
* at Uta	* at Utah															

School Player of the Year watch list.

PERSONAL

Place of Birth: Compton, Calif. ... Parent(s): Shonnise Harston and Andre Edwards ... Siblings: Has nine brothers and sisters ... Major: Pre-Social Work ... Shooting Hand: Right.

GAME-BY-GAME STATS

Opponent	Min	FG-A	3PT-A	FT-A	O-D-T	PF	Α	TO	BS	ST	PTS
at Nevada	24	6-16	0-0	4-5	6-9-15	3	1	2	1	0	16
Alabama	32	4-9	0-0	2-2	3-7-10	2	2	3	3	3	10
Long Beach St.	24	6-8	0-0	1-2	1-5-6	2	1	1	1	1	13
Idaho St.	18	2-6	0-0	2-2	0-1-1	2	0	2	1	3	6
at E. Washington	27	8-11	0-0	3-4	2-7-9	1	2	6	2	3	19
Seattle U	20	5-11	0-0	2-2	3-2-5	0	1	1	1	4	12
Utah Valley	18	2-8	0-0	3-4	4-2-6	4	2	2	3	3	7
BYU	35	6-11	0-0	0-2	8-7-15	1	1	2	1	3	12
Weber St.	24	9-13	0-0	1-2	6-6-12	3	1	2	1	2	19
Florida	32	6-10	0-0	0-0	5-3-8	1	2	3	2	2	12
Hawaii	24	4-9	0-0	2-2	2-3-5	3	0	3	3	0	10
at Colorado	20	7-14	0-0	0-0	4-2-6	4	2	1	1	1	14
Arizona St.	26	5-6	0-0	0-0	0-2-2	4	3	4	0	0	10
Arizona	21	4-7	0-0	3-4	1-11-12	4	1	0	0	0	11
at Washington St.	29	9-15	0-0	2-4	1-5-6	4	2	3	1	2	20
at Washington	31	7-9	0-0	0-0	2-8-10	2	4	3	2	2	14
Colorado	13	1-3	0-0	0-0	1-2-3	1	1	1	1	0	2
California	28	6-9	0-0	3-4	2-0-2	2	4	0	0	2	15
Stanford	23	1-5	0-0	2-2	2-3-5	1	1	2	1	2	4
at Oregon	16	4-6	0-1	1-2	0-1-1	5	1	2	0	1	9
at Oregon St.	12	2-4	0-0	0-0	2-4-6	4	1	4	2	0	4
Southern California	25	5-9	0-0	0-0	0-7-7	2	2	3	1	1	10
UCLA	28	6-12	0-0	9-9	4-2-6	3	1	1	0	1	21
at Arizona	24	8-17	0-0	5-7	5-5-10	1	0	1	1	2	21
at Arizona State	16	4-7	0-0	0-0	1-5-6	4	0	4	0	1	8
Washington	7	1-2	0-0	0-0	1-0-1	0	0	2	0	1	2

Opponent	Min	FG-A	3PT-A	FT-A	O-D-T	PF	Α	TO	BS	ST	PTS
Mount St. Mary's	DNP										
at MTSU	DNP										
Stetson	DNP										
at Virginia	DNP										
Morehead St.	DNP										
Grambling St.	DNP										
Austin Peay	DNP										
Charlotte	DNP										
Samford	DNP										
Winthrop	DNP										
Louisville	DNP										
at Cal	DNP										
at S. Carolina	DNP										
Tennessee	DNP										
at Alabama	DNP										
at Florida	DNP										
Texas A&M	DNP										
at LSU	DNP										
Auburn	DNP										
at Missouri	DNP										
Florida	DNP										
Alabama	DNP										
at Arkansas	DNP										
Miss. State	DNP										
at Ole Miss	DNP										
S. Carolina	DNP										
Georgia	DNP										
at Vandy	DNP										

EXT	DAC	TAT	
	NA Z	UAU	

	19-20	Career		19-20	Career
Scored 10+ Points	-	18	2+ Steals	-	12
Scored 15+ Points	-	7	Led UK in Scoring	-	-
Scored 20+ Points	-	3	Led UK in Rebounds	-	-
Made 3+ 3FG	-	-	Led UK in Assists	-	-
Double-figure Rebs	-	7	Led UK in Steals	-	-
Double-doubles	-	7	Led UK in Blocks	-	-
3+ Assists	-	3			





@blairgreen32



@greenblair32



BLAIR GREEN

#5 • GUARD • SOPH • 6-0

HARLAN, KY./HARLAN COUNTY HS

GENERAL

Impressive in-state prospect that has a strong motor and high basketball IQ ... Athletic, versatile guard that can score from the perimeter but also create off the dribble ... Was named 2018 Naismith High School All-America Honorable Mention after scoring 93 points in three games to lead Harlan County to the KHSAA State Tournament ... Picked Kentucky over Louisville, Dayton, Tennessee and UCLA.

- SEC Academic Honor Roll (2019)
- SEC All-Freshman Team (2019)

2019-20 (SOPHOMORE)

Scored 12 points against Morehead State, adding two rebounds and two steals... Recorded her second straight double-digit game scoring 12 points against Grambling State on 5-of-6 from the field and 2-of-3 from long range, adding three rebounds and three assists... Tied her career-high 13 points against Winthrop, adding four rebounds and two steals... Tied a career high with 13 points against Texas A&M, going 5-of-8 from the field and 3-of-5 from the arc ... Led Kentucky in rebounding for the first time in her career against Missouri with seven boards, while adding 11 points hitting two 3s ... Went 4-of-5 from the field and 2-of-2 from long range at Ole Miss scoring 10 points.

2018-19 (FRESHMAN)

Played in all 33 games for the Wildcats, averaging 5.3 points and 2.0 rebounds per game ... Played 17.6 minutes per game hitting .426 from the field and .364 from long range ... Scored 10 or more points in four games, including a season best 13 points with three rebounds, one assist and one steal in 22 minutes against Alabama State ... That performance in her varsity debut marked the seventh best scoring performance by a UK player in their first varsity game in program history ... Had four or more rebounds in five games including a season best six boards against Murray State with nine points ... Went 3-of-3 from long range against Middle Tennessee ... Rallied nine points at LSU going 4-of-7 from the field with a 3 and two rebounds ... Added defensive energy and intensity vs. Florida, earning eight points, five rebounds and led UK with

	CAREER HIGHS
Points:	13(3x) last vs. Texas A&M, 1/16/20
FGM:	5(6x) last vs. Texas A&M, 1/16/20
FGA:	13 vs. Winthrop, 12/11/19
FTM:	5 vs. Morehead, 11/21/19
FTA:	8 vs. Morehead, 11/21/19
3FGM:	3(2x) last vs. TEXAS A&M, 1/16/20
3FGA:	5(4x) last vs. Texas A&M, 1/16/20
O-Rebounds:	3(2x) last at Florida, 1/12/20
D-REBOUNDS:	5 AT MISSOURI, 1/30/20
TOTAL REBOUNDS:	7 AT MISSOURI, 1/30/20
Assists:	5 at Alabama, 1/9/20
Blocks:	2 vs. Virginia, 11/15/18
Steals:	3 (2x) last at Missouri, 1/30/20
Minutes:	33 vs. Florida, 01/03/19

	SEASON HIGHS
POINTS:	13(2x) last vs. Texas A&M, 1/16/20
FGM:	5(3x) last vs. Texas A&M, 1/16/20
FGA:	13 vs. Winthrop, 12/11/19
FTM:	5 vs. Morehead, 11/21/19
FTA:	8 vs. Morehead, 11/21/19
3FGM:	3 vs. Texas A&M, 1/16/20
3FGA:	5(4x) last vs. Texas A&M, 1/16/20
O-REBOUNDS:	3(2x) last at Florida, 1/12/20
D-REBOUNDS:	5 AT MISSOURI, 1/30/20
TOTAL REBOUNDS:	7 AT MISSOURI, 1/30/20
ASSISTS:	5 at Alabama, 1/9/20
Вьоскя:	1(6x) last vs. Georgia, 2/27/20
STEALS:	3 AT MISSOURI, 1/30/20
MINUTES:	31 (2x) AT MISSOURI, 1/30/20
1	

	CAREER STATS															
Year	GP-GS	MIN	FG-FGA	PCT	3FG-FGA	PCT	FT-FTA	PCT	OFF-DEF	TOT-AVG	PF-FO	Α	то	BLK	ST	PTS-AVG
2018-19	33-0	582-17.6	72-169	.426	16-44	.364	15-17	.882	14-52	66-2.0	48-1	13	41	8	20	175-5.3
2019-20	28-7	550-19.6	62-165	.376	20-65	.308	19-28	.679	23-41	64-2.3	43-0	28	23	6	17	163-5.8
TOTAL	61-7	1132-18.6	134-334	.401	36-109	.330	34-45	.756	37-93	130-2.1	91-1	41	64	14	37	338-5.5

two steals ... Scored 12 points at Auburn on a perfect 5-of-5 from the field and 2-of-2 from long range, adding three rebounds.

HIGH SCHOOL

Shinned as a senior at Harlan County High School helping the Black Bears to the KHSAA State Tournament ... Impressive performance in the regional tournament starting with 23 points and five rebounds against Pineville before 38 points, eight rebounds, four assists and two steals vs. South Laurel in the semifinals ... In the regional championship against North Laurel, she had 32 points, six assists, five steals and four rebounds, shooting 12-of-19 from the field ... Averaged 26.0 points per game and 6.5 rebounds per game as a senior, hitting 59.3 percent from the field and was an impressive 157-of-186 (84.4 percent) from the free-throw line ... Strong senior campaign led her to be a McDonald's All-America nominee and a member of the Naismith Trophy Preseason Watch List ... Was a finalist for Kentucky Miss Basketball ... Four-star prospect according to ESPN.com and ProspectsNation.com ... ESPN.com ranked her as the ninth best wing in the 2018 class and praised her long-range shooting, ability to exploit mismatches, rebound, handle and pass in transition ... ProspectsNation.com ranked her as the 46th best player overall in the 2018 class ... Incredible junior season averaging 23.1 points per game with 7.2 rebounds per game ... Shot 53.8 percent from the floor as a junior, including 43.8 percent (39-for-89) from 3 and 77.2 percent from the free throw line ... The strong season paced Harlan County to a 28-3 record and a appearance in the regional championship game ... Averaged over 18 points per game with eight rebounds per game for the Black Bears as a sophomore, hitting over 50 percent from the field ... Coached in high school by her mother, Debbie Green, who was also a letterwinner one season at Kentucky ... Was named a first-team all-state performer by both the Lexington Herald-Leader and Louisville Courier-Journal in 2017 and 2018 ... Was second-team all-state by the Louisville Courier-Journal and Lexington Herald Leader in 2016 ... Honorable mention allstate as a freshman by multiple outlets ... Played for the AAU Kentucky Premier team coached by Jarrad Parmley.

PERSONAL

Place of Birth: Knoxville, Tenn. ... Parent(s): Debbie and Elgin Green ... Siblings: One brother, Blaine Green ... Major: Kinesiology ... Shooting Hand: Right.

GAME-BY-GAME STATS

Opponent	Min	FG-A	3PT-A	FT-A	O-D-T	PF	Α	TO	BS	ST	PTS
Alabama State	22	5-10	1-3	2-2	1-2-3	1	1	1	0	1	13
Southern	18	1-9	1-4	0-0	0-1-1	4	1	1	0	2	3
Virginia	17	3-5	1-2	2-2	0-1-1	1	0	2	2	3	9
Hight Point	28	5-10	0-1	0-0	1-3-4	0	3	1	1	0	10
vs. USF	12	2-3	0-1	0-0	0-1-1	5	0	1	0	0	4
vs. UCLA	24	2-6	0-1	2-2	0-2-2	2	1	0	0	1	6
vs. UNC	6	0-2	0-0	2-2	1-0-1	1	0	2	0	1	2
Morehead St.	32	33-9	0-1	2-2	2-3-5	4	0	5	0	1	8
Rhode Island	21	1-8	0-0	0-0	0-2-2	1	0	0	0	0	2
at Louisville	13	0-2	0-0	0-0	0-1-1	1	0	0	0	0	0
MTSU	21	3-5	3-3	2-2	0-1-1	2	1	2	0	0	11
W. Carolina	22	2-6	0-2	0-0	0-3-3	3	1	3	1	1	4
Murray St.	19	4-6	1-1	0-0	2-4-6	3	0	3	1	0	9
Sacred Heart	19	4-9	0-0	0-0	0-3-3	1	0	0	0	0	8
Vanderbilt	18	4-5	0-0	1-1	2-0-2	2	1	2	0	2	9
at Miss. St.	6	1-2	0-0	0-0	0-0-0	1	0	1	0	0	2
at Tennessee	12	1-1	0-0	0-0	0-1-1	0	1	1	0	1	2
Ole Miss	26	4-9	1-3	0-0	0-3-3	0	1	0	0	0	9
at LSU	24	4-7	1-3	0-0	0-2-2	3	0	3	0	0	9
Missouri	17	2-4	0-1	0-0	1-1-2	0	0	1	1	1	4
at Texas A&M	10	2-3	1-1	0-0	0-0-0	0	1	3	0	0	5
S. Carolina	13	0-3	0-1	0-0	0-1-1	1	0	0	0	0	0
Florida	33	3-11	1-3	1-2	2-3-5	2	0	2	0	2	8
at Auburn	19	5-5	2-2	0-0	0-3-3	1	1	2	1	0	12
at Alabama	19	2-4	2-3	0-0	0-2-2	0	0	0	0	1	6
Arkansas	24	2-5	0-0	0-0	2-3-5	1	0	2	0	0	4
at S. Carolina	18	2-5	0-1	0-0	0-0-0	1	0	1	0	2	4
LSU	13	0-2	0-0	1-2	0-0-0	2	0	0	0	0	1
Texas A&M	16	1-3	0-2	0-0	0-1-1	1	0	1	1	0	2
at Georgia	18	2-4	1-2	0-0	0-3-3	0	0	1	0	1	5
vs. Missouri	11	0-0	0-0	0-0	1-2-3	1	0	1	0	0	0
vs. Princeton	2	1-1	0-0	0-0	0-0-0	1	1	0	0	0	2
at NC State	6	0-2	0-2	0-0	0-1-1	2	0	0	0	0	0

at NC State	6	0-2	0-2	0-0	0-1-1	2	0	0	0	0	0
(Sophomore - 201	9-20)										
Opponent	Min	FG-A	3PT-A	FT-A	O-D-T	PF	Α	то	BS	ST	PTS
Mount St. Mary's	22	3-10	0-3	1-2	2-3-5	0	1	1	0	0	7
at MTSU	23	3-9	0-3	0-0	3-2-5	3	1	1	0	0	6
Stetson	22	3-8	0-2	2-2	1-1-2	2	0	1	0	0	8
at Virginia	16	1-3	0-1	0-0	1-0-1	0	0	3	0	0	2
Morehead St.	26	3-9	1-5	5-8	1-1-2	2	1	3	0	2	12
Grambling St.	25	5-6	2-3	0-0	2-1-3	2	3	0	0	0	12
Austin Peay	22	4-6	0-0	0-0	0-1-1	1	2	2	0	0	8
Charlotte	19	1-6	1-2	2-2	1-2-3	1	1	1	1	1	5
Samford	20	4-6	1-2	0-0	1-3-4	2	1	0	0	1	9
Winthrop	28	5-13	2-5	1-2	1-3-4	3	1	2	1	2	13
Louisville	9	1-1	1-1	0-0	0-0-0	0	0	0	0	0	3
at Cal	11	2-5	1-2	0-0	1-0-1	3	0	0	1	0	- 5
at S. Carolina	15	1-7	0-3	0-0	0-1-1	1	1	0	0	1	5 2 5 7
Tennessee	15	2-6	0-1	1-2	0-1-1	1	1	1	1	1	- 5
at Alabama	27	2-7	1-3	2-2	1-1-2	4	5	2	0	1	7
at Florida	26	1-11	0-5	0-0	3-1-4	2	1	0	0	0	2
Texas A&M	31	5-8	3-5	0-0	0-2-2	4	0	0	0	1	13
LSU	18	1-6	0-1	1-2	1-4-5	3	1	1	0	0	3
Auburn	28	2-8	2-4	1-2	0-0-0	1	2	1	0	1	7
at Missouri	31	4-6	2-3	1-2	2-5-7	1	1	0	1	3	11
Florida	20	0-6	0-3	0-0	1-1-2	3	0	0	0	1	0
Alabama	17	0-3	0-1	2-2	0-2-2	0	3	1	0	1	2
at Arkansas	6	1-3	0-2	0-0	0-1-1	1	1	0	0	1	2
Miss. State	8	0-0	0-0	0-0	0-1-1	1	0	0	0	0	0
at Ole Miss	17	4-5	2-2	0-0	0-2-2	2	0	1	0	1	10
S. Carolina	1	0-0	0-0	0-0	0-0-0	0	0	0	0	0	0
Georgia	14	2-4	1-2	0-0	1-2-3	0	1	0	1	0	5
at Vandy	16	2-3	0-1	0-0	0-0-0	0	0	1	0	0	4

	EXTRA STATS											
	19-20	Career		19-20	Career							
Scored 10+ Points	6	10	2+ Steals	3	8							
Scored 15+ Points	-	-	Led UK in Scoring	-	-							
Scored 20+ Points	-	-	Led UK in Rebounds	1	1							
Made 3+ 3FG	1	2	Led UK in Assists	1	2							
Double-figure Rebs	-	-	Led UK in Steals	-	2							
Double-doubles	-	-	Led UK in Blocks	3	7							
3+ Assists	3	4										





@sabrinahaines



@sabrinahaines



SABRINA HAINES

#1 • GUARD • RS-SR • 5-10

PHOENIX, ARIZ./DESERT VISTA HS/ARIZONA STATE

GENERAL

Electric guard that will be a scoring threat when she returns to the court after sitting out the 2018-19 season due to NCAA transfer rules ... Transferred to Kentucky from Arizona State in June of 2018 and spent the summer working out with the team as she returns from a knee injury ... Played in Rupp Arena in 2016-17 for the Sun Devils against the Wildcats, scoring nine points with four rebounds and two assists.

- SEC Academic Honor Roll (2019)
- CoSIDA Academic All-District (2020)

2019-20 (REDSHIRT SENIOR)

In her Kentucky debut against Mount St. Mary's, scored seven points and added eight rebounds... Recorded a game-high and career-high four steals at Middle Tennessee, while leading the team in 3FGM with a game-high and career-high four 3-pointers for 12 points... Led Kentucky in scoring at Virginia with 17 points on 6-of-12 shooting, adding three rebounds and two assists... Scored 14 points against Morehead State, adding six rebounds and four steals... Scored 10 points and posted nine rebounds against Austin Peay, while dishing out three assists... Scored 16 points with five rebounds and two steals against Charlotte... Recorded 12 points against Samford, went 4-of-4 from the line, added four boards... Scored 12 points against Louisville, including hitting three 3s, and led Kentucky with four assists... Scored 11 points against Tennessee going 3-of-6 from long range, added four assists... Scored 11 points at Alabama and hit three 3s in the game... Scored 12 points at Florida with four rebounds... Scored 15 points against Texas A&M on 5-of-8 from the field and 3-of-5 from the arc, added five rebounds and three assists... Scored a team-high 17 points against Auburn, including hitting four 3s, added five rebounds... Led UK with 14 points against Alabama going 4-of-7 from the arc, adding six rebounds and four assists ... Shined at Ole Miss scoring 15 points, hitting three 3s with four rebounds... Haines scored 15 points on 5-of-11 FG and 3-of-9 3FG vs. Georgia, adding four assists.

2018-19 (REDSHIRT JUNIOR)

Practiced with the team but did not play due to NCAA transfer rules.

	CAREER HIGHS
POINTS:	19(2x) last vs. Sacramento St., 11/18/17
FGM:	6(2x) last at Virginia, 11/16/19
FGA:	13 vs. Alabama, 2/6/20
FTM:	7 AT WASHINGTON STATE, 01/10/16
FTA:	9(2x) last vs. Stetson, 11/13/19
3FGM:	4(4x) last vs. Alabama, 2/6/20
3FGA:	9 vs. Georgia, 2/27/20
O-REBOUNDS:	4(2x) last vs. Texas A&M, 1/16/20
D-REBOUNDS:	8 AT FRESNO STATE, 11/15/17
TOTAL REBOUNDS:	9(2x) last vs. Austin Peay, 12/01/19
ASSISTS:	6(2x) last at USC, 01/29/17
Вьоскя:	1(8x) LAST VS. MISSISSIPPI STATE, 2/16/20
STEALS:	4(4x) last at Missouri, 1/30/20
MINUTES:	37 vs. Alabama, 2/6/20

S	EASON HIGHS
POINTS:	17(2x) last vs. Auburn, 1/27/20
FGM:	6 AT VIRGINIA, 11/16/19
FGA:	13 vs. Alabama, 2/6/20
FTM:	6 AT LSU, 1/19/20
FTA:	9 vs. Stetson, 11/13/19
3FGM:	4(3x) last vs. Alabama, 2/6/20
3FGA:	9 vs. Georgia, 2/27/20
O-REBOUNDS:	4(2x) last vs. Texas A&M, 1/16/20
D-REBOUNDS:	6(2x) last vs. Austin Peay, 12/01/19
TOTAL REBOUNDS:	9 vs. Austin Peay, 12/01/19
ASSISTS:	4(4x) last vs. Georgia, 2/27/20
BLOCKS:	1(3x) last vs. Mississippi State, 2/16/20
STEALS:	4(2x) last at Missouri, 1/30/20
MINUTES:	37 vs. Alabama, 2/6/20

	CAREER STATS															
Year	GP-GS	MIN	FG-FGA	PCT	3FG-FGA	PCT	FT-FTA	PCT	OFF-DEF	TOT-AVG	PF-FO	Α	то	BLK	ST	PTS-AVG
*2015-1	6 33-0	574-17.4	60-144	.416	15-47	.319	39-45	.867	25-47	72-2.2	53-0	27	24	4	23	174-5.2
*2016-1	7 33-32	896-27.2	70-195	.359	29-75	.387	58-67	.866	18-66	84-2.5	73	79	55	1	32	227-6.9
*2017-1	8 9-6	220-24.4	29-72	.403	8-28	.286	26-30	.867	9-25	34-3.8	20-1	8	17	0	11	92-10.2
2018-19)						DN	IP - Trans	fer							
2019-20	28-28	774-27.6	88-224	.393	54-135	.400	50-70	.714	36-77	113-4.0	63-1	50	31	3	41	280-10.0
TOTAL	103-66	2464-23.9	247-635	.389	106-285	.372	173-212	.816	88-215	303-2.9	209-3	164	127	8	107	773-7.5
* at Ariz	zona State	<u> </u>														

AT ARIZONA STATE

Played in 75 career games with 38 starts at Arizona State before her third season was cut short after only nine games due to injury ... Shined on and off the court in Tempe, earning Pac-12 All-Freshman honorable mention honors in 2016, while she was Pac-12 All-Academic honorable mention in 2017 and second-team in 2018 ... As a freshman in 2015-16, she played in every game and led the team in free-throw percentage and was second in 3-point field-goal percentage and fourth in 3-pointers ... Best performance as a rookie was a season-high 19 points - including 14 in the second half - on 5-of-7 shooting against Washington State ... Added six rebounds against the Cougars ... Scored in double figures against Hawaii, Columbia and Oregon during the year on her way to Pac-12 All-Freshman honors ... Blossomed as a sophomore, playing in every game with 32 starts leading the team in 3s and free-throw percentage while sitting second in assists and fourth in scoring and steals ... Scored in double figures nine times during the 2016-17 season, including a season-best 17 against Washington State ... Was a star in Arizona State's four postseason games in 2016-17, averaging 13.3 points per game on 48 percent shooting from the field, including 50 percent from long range ... In the Pac-12 Tournament, she scored 12 points against Utah and 14 against UCLA and continued that hot scoring in the NCAA Tournament with 15 points in the opener vs. Michigan State before 12 points and three 3s against eventual national champion South Carolina in the second round ... Prior to her injury in 2017-18, she played in all nine of ASU's games and had scored in double figures five times, including a career-high tying 19 points against Sacramento State ... At the time of her injury, she was averaging 10.2 points per game, which ranked second on the team and had been named to the ASU Classic All-Tournament Team after averaging 14.5 points, shooting 56 percent from the field in wins over Buffalo and UC Riverside.

HIGH SCHOOL

A 2015 graduate of Desert Vista High School in Phoenix where she averaged 10.8 points, 4.5 rebounds, 2.5 assists and 2.5 steals during her high school career ... Was one of five players named to The Arizona Republic's All-Arizona girls basketball team in addition to earning All-Tribune First-Team honors following a senior season in which she averaged 15.1 points, 5.4 rebounds, 4.3 assists and 3.3 steals ... A participant in USA Basketball's 16-under National team trials in May of 2013 and the USA Basketball Women's U17 World Championship Team Trials in April 2014, she was a top-100 player in the class of 2015 out of high school.

PERSONAL

Place of Birth: Colorado Springs, Colo. ... Parent(s): Ryan Haines and Sharon Valdivia ... Major: Journalism with a minor in Sociology ... Shooting Hand: Right.

	EXTRA STATS													
	19-20	Career		19-20	Career									
Scored 10+ Points	17	35	2+ Steals	12	29									
Scored 15+ Points	6	12	Led UK in Scoring	3	3									
Scored 20+ Points	-	-	Led UK in Rebounds	1	1									
Made 3+ 3FG	11	15	Led UK in Assists	3	3									
Double-figure Rebs	-	-	Led UK in Steals	6	6									
Double-doubles	-	-	Led UK in Blocks	2	2									
3+ Assists	9	26												

GAME-BY-GAME STATS

Opponent	Min		3PT-A		O-D-T	PF	Α	TO	BS	ST	PTS
Kentucky	3	0-1	0-1	0-0	0-0-0	1	0	1	0	0	0
at SMU	15	0-3	0-1	0-0	0-2-2	2	2	0	0	1	0
South Carolina	11	2-2	2-2	0-0	2-1-3	0	0	1	0	0	6
at Hawaii	29	3-7	0-2	5-5	0-4-4	3	0	0	1	0	11
CSU Bakersfield	23	3-6	1-3	0-0	0-2-2	4	0	2	0	0	7
VCU	18	3-4	1-1	0-0	1-3-4	1	1	3	0	0	7
Columbia	22	3-5	3-4	2-2	1-1-2	1	0	0	1	1	11
at Syracuse	22	0-3	0-2	0-0	1-2-3	2	1	0	1	0	0
at Hartford	22	2-4	0-0	2-2	0-1-1	0	0	0	0	2	6
Marquette	13	3-6	1-3	0-1	1-0-1	2	1	1	0	1	7
Florida St.	12	2-5	2-2	0-0	1-1-2	4	0	0	0	0	6
CSUN	18	2-5	0-0	2-2	3-1-4	1	2	1	0	3	6
California	14	1-5	0-2	0-0	0-0-0	0	1	0	0	0	2
Stanford	16	1-3	0-0	2-2	0-0-0	2	0	0	0	1	4
at Washington	14	2-6	0-4	0-0	0-1-1	1	1	0	0	0	4
at Washington St.	25	5-7	2-3	7-9	3-3-6	1	0	1	0	1	19
Colorado	18	2-6	0-0	0-0	1-0-1	1	0	1	0	2	4
Utah	25-2	4-1	2-1	2-0	2-2-1	1	0	0	0	0	6
Arizona	28	2-5	0-1	2-2	1-2-3	1	4	0	0	1	6
at Arizona	16	1-4	0-1	0-0	1-0-1	4	2	0	0	1	2
at Oregon	24	2-4	1-1	5-6	2-2-4	0	1	1	0	0	10
at Oregon St.	20	2-5	0-0	0-0	1-1-2	2	0	1	0	0	4
UCLA	12	1-5	0-2	0-0	0-2-2	1	0	1	0	0	2
USC	14	2-4	0-0	2-2	1-1-2	1	0	1	1	1	6
at California	13	1-2	0-1	2-2	0-0-0	2	0	2	0	0	4
at Stanford	19	4-8	0-1	0-0	1-1-2	2	3	2	0	1	8
Washington St.	19	1-5	0-1	0-0	1-2-3	2	2	1	0	3	2
Washington	10	0-0	0-0	2-2	1-2-3	1	0	1	0	0	2
at USC	19	2-4	0-0	3-4	1-3-4	2	2	1	0	1	7
at UCLA	10	0-3	0-2	0-0	1-0-1	1	1	0	0	0	0
vs. California	20	3-5	1-2	0-0	0-1-1	3	0	0	0	3	7
vs. New Mexico St.		3-6	0-2	2-2	0-5-5	3	1	1	0	0	8
vs. Tennessee	9	0-2	0-1	0-0	0-1-1	1	1	1	0	0	0

Opponent	Min		3PT-A		O-D-T	PF	Α	TO	BS		PT
Illinois State	18	1-5	0-1	2-2	1-3-4	0	2	3	1	4	
San Jose State	21	3-5	1-2	0-0	0-2-2	1	6	3	0	0	
at Marquette	22	2-8	1-3	0-0	0-1-1	2	2	0	0	1	
vs UMD	24	1-8	1-2	0-0	0-1-1	2	2	2	0	0	
vs SJU	28	2-4	0-0	0-0	0-0-0	2	2	1	0	1	-
Boston University	21	3-5	2-4	4-5	0-3-3	3	5	4	0	0	1
Florida	26	0-5	0-2	3-3	0-0-0	3	4	4	0	2	
at KENTUCKY	24	3-6	1-2	2-2	2-2-4	5	2	2	0	2	-
at Middle Tenness	ee29	2-2	1-1	1-2	0-2-2	2	4	3	0	2	
Oral Roberts	25	2-5	0-1	0-0	0-1-1	2	5	1	0	0	_
Holy Cross	24	1-5	0-1	0-0	1-2-3	3	3	2	0	0	
Stanford	30	4-10	0-3	0-0	1-2-3	2	3	2	0	0	
California	28	0-5	0-3	0-0	0-3-3	2	0	2	0	0	
nt Utah	26	1-5	1-2	4-4	1-1-2	3	0	1	0	1	
at Colorado	30	2-7	1-4	3-3	0-7-7	4	1	1	0	3	
Washington State	33	2-7	1-2	2-2	1-4-5	3	2	3	0	1	
Washington	35	4-8	1-1	0-0	1-4-5	3	3	1	0	0	-
et California	29	1-8	0-1	4-4	1-4-5	2	0	0	0	1	
at Stanford	30	0-4	0-0	4-5	1-1-2	3	1	1	0	1	_
at #13 UCLA	28	1-5	0-2	0-0	1-3-4	1	1	2	0	0	
at USC	27	1-3	1-2	0-0	1-0-1	2	6	0	0	0	
Oregon State	25	1-4	0-1	0-0	1-1-2	0	3	0	0	0	
Oregon	26	5-8	4-5	0-0	2-3-5	3	0	2	0	1	1
at Washington St.	30	5-8	2-4	5-6	0-3-3	2	3	1	0	Ω	1
at Washington	27	1-5	0-2	0-0	1-0-1	1	2	2	ō	2	_
at Arizona	27	0-6	0-1	0-0	1-2-3	2	0	2	0	1	
Arizona	25	4-4	2-2	3-6	0-2-2	1	4	4	0	2	1
USC	32	0-3	0-2	2-2	0-1-1	0	3	1	0	4	
UCLA	27	3-6	1-3	4-4	0-1-1	3	2	0	0	1	1
vs Utah	29	3-8	0-1	6-6	1-3-4	3	2	0	0	2	1
vs #13 UCLA	31	4-9	2-7	4-4	0-2-2	4	2	ō	ō	0	1
vs Michigan State	30	5-10	3-4	2-4	0-2-2	1	4	2	ō	ō	1
at South Carolina	29	3-4	3-4	3-3	0-0-0	3	0	3	0	0	1

(Junior - 2017-18)

Opponent	Min		3PT-A		O-D-T	PF	Α	то	BS		PTS
UTSA	23	5-8	2-3	4-5	0-3-3	1	3	2	0	0	16
at Fresno St.	27	1-7	0-3	3-4	1-8-9	2	1	1	0	1	5
Sacramento St.	23	6-10	1-5	6-7	0-1-1	1	2	2	0	1	19
Colgate	27	0-6	0-1	0-0	3-1-4	1	0	0	0	2	0
vs. Mississippi St.	29	3-11	0-3	4-4	0-3-3	2	0	4	0	1	10
vs. Green Bay	21	2-7	0-4	1-2	2-2-4	5	0	1	0	1	5
vs. Columbia	25	3-7	0-2	2-2	1-3-4	4	1	2	0	2	8
Buffalo	32	4-8	3-4	6-6	0-3-3	4	1	3	0	3	17
UC Riverside	13	5-8	2-3	0-0	2-1-3	0	0	2	0	0	12
at Florida St.	DNP										
Idaho	DNP										
Arkansas	DNP										
at Colorado	DNP										
at Utah	DNP										
California	DNP										
Stanford	DNP										
at Oregon St.	DNP										
at Oregon	DNP										
Utah	DNP										
Colorado	DNP										
at Stanford	DNP										
at California	DNP										
Washington	DNP										
Washington St.	DNP										
at USC	DNP										
at UCLA	DNP										
Arizona	DNP										
at Arizona	DNP										
Oregon	DNP										
Oregon St.	DNP										
vs. Arizona	DNP										
vs. Oregon St.	DNP										
vs. Stanford	DNP										
vs. Nebraska	DNP										
at Texas	DNP										

(RS-Senior - 2019-	20)										
Opponent	Min	FG-A	3PT-A	FT-A	O-D-T	PF	Α	TO	BS	ST	PT:
Mount St. Mary's	26	2-7	1-2	2-2	2-6-8	0	3	2	0	3	7
at MTSU	22	4-9	4-6	0-0	1-1-2	4	2	0	0	4	12
Stetson	21	2-4	1-3	3-9	4-2-6	0	0	0	0	1	
at Virginia	35	6-12	2-4	3-4	1-2-3	2	2	1	0	0	17
Morehead St.	29	4-9	3-7	3-4	2-3-5	1	1	1	0	0	14
Grambling St.	27	2-7	2-5	3-4	1-4-5	2	1	0	0	1	
Austin Peay	28	4-7	1-3	1-2	3-6-9	1	3	2	0	3	10
Charlotte	31	5-8	3-4	3-5	1-4-5	1	3	0	0	2	16
Samford	29	3-10	2-6	4-4	1-3-4	2	1	3	0	2	12
Winthrop	27	4-8	2-5	1-3	1-3-4	3	3	2	0	2	1:
Louisville	35	3-8	3-6	3-4	0-1-1	2	4	0	0	1	12
at Cal	26	0-4	0-3	3-4	1-4-5	4	0	1	0	0	- 3
at S. Carolina	17	0-3	0-1	0-0	1-0-1	2	0	0	0	0	(
Tennessee	26	3-7	3-6	2-2	0-5-5	2	4	0	0	1	1:
at Alabama	31	4-12	3-8	0-0	2-3-5	3	1	3	0	0	11
at Florida	28	4-6	2-3	2-2	0-4-4	3	1	1	0	3	12
Texas A&M	32	5-8	3-5	2-2	4-1-5	3	3	3	0	0	15
at LSU	35	2-11	1-7	6-8	3-0-3	4	0	0	0	3	11
Auburn	27	5-10	4-8	3-4	1-4-5	2	1	3	1	1	17
at Missouri	22	4-9	0-4	1-1	0-0-0	3	2	3	0	4	-
Florida	18	2-6	0-1	1-2	3-1-4	5	2	2	0	0	
Alabama	37	5-13	4-7	0-0	1-5-6	1	4	0	1	1	14
at Arkansas	33	2-7	2-4	0-0	1-0-1	1	2	1	0	2	- 6
Miss. State	23	1-7	1-5	0-0	1-2-3	2	0	1	1	3	3
at Ole Miss	24	5-11	3-6	2-2	1-3-4	2	2	1	0	1	15
S. Carolina	16	1-2	1-1	0-0	0-4-4	3	0	0	0	2	- 3
Georgia	34	5-11	3-9	2-2	0-3-3	2	4	1	0	1	15
at Vandy	26	1-8	0-6	0-0	0-3-3	3	1	0	0	0	- 2





@rhyne.howard



@howard_rhyne



RHYNE HOWARD

#10 • GUARD • SOPH • 6-2

CLEVELAND, TENN./BRADLEY CENTRAL HS

- 4x SEC Player of the Week
- espnW National Player of the Week
- 8X SEC Freshman of the Week
- USBWA National Freshman of the Week
- SEC Player of the Year by league coaches (2020)
- SEC Freshman of the Year by league coaches (2019)
- All-SEC First Team by league coaches (2019, 2020)
 SEC All-Defensive Team (2020)
- All-SEC Second Team by Associated Press (2019)
- SEC All-Freshman Team by league coaches (2019)
- SEC Newcomer of the Year by Associated Press (2019)
- espnW, WBCA, USBWA National Freshman of the Year (2019)
- WBCA All-America Honorable Mention (2019)

2019-20 (SOPHOMORE)

In season opener against Mount St. Mary's, recorded a team-high 14 points, 11 rebounds, five assists and five steals, tabbing her sixth double-double of her career... Scored a game-high 24 points with five rebounds against Stetson, including 12 of UK's first 13 points in the first quarter... Howard recorded her second double-double of the season at Virginia, scoring 13 points, including 10 in the second half, and 11 rebounds... Posted 27 points against Grambling State, including recording four 3-pointers, added five rebounds and two assists... Scored 29 points against Austin Peay, adding seven rebounds and four steals... Scored 30 points against Samford on 11-of-19 shoooting and 5-of-8 3FG, added six rebounds three assists and three steals... Scored a game-high 26 points against Louisville, including 20 points in the first half, added four rebounds... Scored a game-high 29 points at Cal, including 24 points in the second half, added five rebounds and three assists... Recorded a game-high 28 points at South Carolina and led UK with six rebounds, two assists and one block... Scored 37 points against Tennessee on 12-of-27 shooting, including seven 3-pointers, adding team highs with nine rebounds, five assists, three steals and two blocks... Scored a school-record tying 43 points at Alabama on 7-of-11 3FG and 14-of-21 FG, while also leading the team with six rebounds, five steals and two blocks... Logged her third double-double of the season with a game-high 24 points and 11 rebounds against Texas A&M... Scored a game-high 26 points at LSU, adding 12 rebounds and five steal ... Fractured her left pinky finger vs. Auburn and is out until mid-February... Returned to action at Arkansas after sitting out three games becuase of injury, scoring 20 points with three rebounds, two steals and two assists... Surpassed 1,000 career points vs. Mississippi State, recording a double-double on 26 points and 10 rebounds, as she became the second fastest to reach 1,000 points in program history ... Efficient at Ole Miss playing 25 minutes and scoring 21 points going 8-of-11 from the field with 7 boards and 5 steals... Scored a game-high 24 points vs. South Carolina, adding 11 points for her sixth double-double this season... Scored a game-high 25 points vs. Georgia, including hitting 4-of-6 from the arc... Scored a game-high 26 points at Vander-

	CAREER HIGHS
POINTS:	43 AT ALABAMA, 1/9/20
FGM:	14 AT ALABAMA, 1/9/20
FGA:	27 vs. Tennessee, 1/5/20
FTM:	12 vs. South Carolina, 2/23/20
FTA:	14 vs. South Carolina, 2/23/20
3FGM:	7(3x) last at Alabama, 1/9/20
3FGA:	14 AT LSU, 1/19/20
O-REBOUNDS:	8 AT LSU, 1/19/20
D-REBOUNDS:	8(4x) LAST VS. TEXAS A&M, 1/16/20
TOTAL REBOUNDS:	15 vs. Sacred Heart, 12/29/18
ASSISTS:	7 vs. Vanderbilt, 01/03/19
BLOCKS:	3(3x) LAST VS. AUSTIN PEAY, 12/01/19
STEALS:	7 vs. Rhode Island, 12/06/18
MINUTES:	39(2x) last vs. South Carolina, 2/23/20

	SEASON HIGHS
POINTS:	43 at Alabama, 1/9/20
FGM:	14 ат Аlabama, 1/9/20
FGA:	27 vs. Tennessee, 1/5/20
FTM:	12 vs. South Carolina, 2/23/20
FTA:	14 vs. South Carolina, 2/23/20
3FGM:	7(2x) last at Alabama, 1/9/20
3FGA:	14 AT LSU, 1/19/20
O-REBOUNDS:	8 AT LSU, 1/19/20
D-REBOUNDS:	8(2x) last vs. Texas A&M, 1/16/20
TOTAL REBOUNDS:	12 AT LSU, 1/19/20
Assists:	5(2x) last vs. Tennessee, 1/5/20
BLOCKS:	3(2x) LAST VS. AUSTIN PEAY, 12/01/19
STEALS:	5(3x) last at LSU, 1/19/20
MINUTES:	39 vs. South Carolina, 2/23/20

	CAREER STATS															
Year	GP-GS	MIN	FG-FGA	PCT	3FG-FGA	PCT	FT-FTA	PCT	OFF-DEF	TOT-AVG	PF-FO	Α	то	BLK	ST	PTS-AVG
2018-19	32-32	990-30.9	190-426	.446	74-191	.387	71-105	.676	81-131	212-6.6	86-2	75	78	22	68	525-16.4
2019-20	25-25	772-30.9	194-449	.432	77-200	.385	118-148	.797	60-100	160-6.4	63-0	60	56	27	58	583-23.3
TOTAL	57-57	1762-30.9	384-875	.439	151-391	.386	189-253	.747	141-231	372-6.5	149-2	135	134	49	126	1108-19.4

2018-19 (FRESHMAN)

Unanimous national freshman of the year after one of the best rookie seasons in program history ... Averaged a team-best 16.4 points and 6.6 rebounds per game while she ranked second with 74.3s made and 68 steals and third with 75 assists and 22 blocks ... Earned countless honors during the year, including setting the school and league record for most SEC Freshman of the Week honors in a season ... put herself in elite company this season as she is only the second freshman in program history to lead the Wildcats in scoring and rebounding as a rookie, joining UK All-American Valerie Still ... Scored in double figures in 26 games with 20 or more points in 10 games and five double-doubles while she was the only freshman in the country with 500+ points, 70+ 3s, 75+ assists and 65+ steals ... Ranked third among freshmen nationally in points and points per game ... All over nearly every UK freshman single-season record, sitting second in points, second in points per game, fourth in rebounds per game, first in 3-pointers made, third in 3-point field goal percentage, third in steals, second in double-figure scoring games and fifth in double-figure rebounding games ... The first UK freshman in the Matthew Mitchell era to score at least 10 points in each of her first 10 games ... Had a four-game stretch of scoring 17+ points with 19 points and five 3s against Auburn before 23 points and four 3s vs. Alabama ... Followed with 18 points and 14 rebounds against Arkansas, hitting the game-winning shot with 1.3 second left and then getting a steal to clinch the win ... Had 17 points with four rebounds and three steals in Kentucky's win at top-15 ranked South Carolina ... Against Missouri in the SEC Tournament, scored 21 points after halftime to charge a UK comeback finishing the game with 11 made field goals and 25 points ... In season opener vs. Alabama State scored 15 points which was fifth most by a player in their varsity debut in program history ... Led the team with 29 points vs. Southern, the first time a freshman scored as many since 2014, while she went 7-of-11 from 3, which tied program leader Sara Potts for most 3s scored in a game ... Played key role in Paradise Jam, earned MVP of the Island Division... Played 23 minutes vs. USF, led UK with 18 points on 7-of-11 shooting, including two 3s while she played 39 minutes vs. UCLA with 20 points, seven rebounds, six steals ... In final game of the Paradise Jam vs. UNC, led UK with 25 points, including 4-of-6 from long range, 12 rebounds, which marked her first career double-double ... Had five double-doubles on the year ... Played 38 minutes at Louisville, led UK in scoring, rebounds and assists, with 25, 10 and six, respectively ... Hit three 3s and scored 15 points in her first NCAA Tournament game vs. Princeton leading UK with five rebounds and had four assists ... Led UK with 21 points at NC State in the NCAA Second Round, 15 of her 21 points were recorded in the first half with seven rebounds and three steals to lead the team in both.

HIGH SCHOOL

Named 2018 Tennessee Gatorade Player of the Year and Tennessee Miss Basketball after a brilliant senior season at Bradley Central High School ... Was tabbed one of 24 players to the 2018 Jordan Brand Classic game, scoring 13 points to lead the White team ... Was a McDonald's All-America Game nominee and was named to 2018 Naismith Trophy Preseason and Midseason Watch Lists ... All-Star Girl's Report ranked her as the eighth best player overall in the 2018 class evaluating her as "super athletic, leaper, strong, explosive in open court, finishes in traffic, likes up tempo game" ... Five-star prospect according to ESPN.com, which ranked her as the 10th best guard and 31st best overall player in the 2018 class ... ESPN.com evaluates her as, "athletic, versatile combo-guard that brings size to the back court; explosive in up-tempo game, attacks rim off dribble; elevates in mid-range game; quick-leaper, active on glass, mismatch producer; an elite prospect in the class of 2018" ... ProspectsNation.com ranked her as the 18th best player in the 2018 class ... Helped Bradley Central to over 30 wins as a senior including a appearance in the Class AA State Tournament ... Was brilliant in leading the Bearettes to the state tournament, scoring 41 points on 16-of-25 shooting in the District 5-AAA championship before scoring 32 points on 14-of-17 shooting with six steals, five assists, four rebounds and two blocks in the Region 1-AAA quarterfinal ... Also helped the Bearettes clinch the sectional championship with 27 points and 15 rebounds for her 11th double-double of the season ... Posted 22.2 points per game, 7.7 rebounds per game, 5.3 steals per game and 4.1 assists per game as a senior shooting 54 percent from the field with 758 total points ... Averaged 19.6 points per game, 7.2 rebounds per game, 4.6 steals per game, 3.8 assists per game and 1.2 blocks per game as a junior ... Scored 647 points in 2016-17 for the Bears, hitting 55 percent from the field, 40 percent from 3 and 74 percent from the free throw line ... Her 153 steals as a junior ranked third overall in the state of Tennessee ... Was named 2017 TSSAA Class AAA Miss Basketball runner up ... Unanimous District 5 AAA Player of the Year in 2016 and 2017 and two-time Tennessee Sports Writer's Association All-State honoree ... Led Bradley Central to an undefeated regular season and state tournament appearance in 2016 averaging 18.5 points per game ... Added 233 rebounds (6.8 per game), 154 assists, 117 steals and 47 blocks her sophomore year, hitting 56 percent from the field and 40 percent from long range ... Named the Region 3-AAA MVP as a sophomore and junior ... Played AAU basketball with the FBC United under coach Keisha Hunt.

PERSONAL

Place of Birth: Chattanooga, Tenn. ... Parent(s): Rhvonja "RJ" Avery and James Howard ... Siblings: Two brothers, RaShawn Avery and James Howard, Jr.; Two sisters, Love Howard and Takema Sexton ... Major: Pre-Civil Engineering ... Shooting Hand: Right.

		EX.	TRA STATS		
	19-20	Career		19-20	Career
Scored 10+ Points	23	49	Double-doubles	6	11
Scored 15+ Points	19	41	3+ Assists	9	21
Scored 20+ Points	19	29	2+ Steals	17	32
Scored 25+ Points	12	17	Led UK in Scoring	20	36
Scored 30+ Points	3	3	Led UK in Rebounds	12	31
Scored 35+ Points	2	2	Led UK in Assists	9	15
Scored 40+ Points	1	1	Led UK in Steals	14	22
Made 3+ 3FG	13	25	Led UK in Blocks	11	20
Double-figure Rebs	6	12			

GAME-BY-GAME STATS

Opponent	Min	FG-A	3PT-A	FT-A	O-D-T	PF	Α	TO	BS	ST	PTS
Alabama State	20	5-11	3-5	2-2	3-3-6	3	3	3	3	3	15
Southern	28	10-17	7-11	2-2	1-3-4	1	4	4	1	1	29
Virginia	27	3-10	1-5	4-5	1-6-7	1	2	1	2	1	1:
Hight Point	25	4-12	2-5	0-0	2-4-6	4	2	3	2	0	10
vs. USF	23	7-11	2-3	2-5	0-3-3	3	0	3	0	0	18
vs. UCLA	39	8-17	2-5	2-5	3-4-7	3	1	4	1	6	20
vs. UNC	33	8-16	4-6	5-7	5-7-12	2	1	4	1	3	25
Morehead St.	30	5-10	2-5	5-7	3-7-10	4	2	2	2	4	17
Rhode Island	30	7-15	2-5	3-3	4-3-7	0	1	1	0	7	19
at Louisville	38	9-17	1-2	6-7	2-8-10	4	6	5	0	1	25
MTSU	26	3-4	0-0	2-2	1-3-4	1	3	1	1	1	8
W. Carolina	29	6-14	3-10	3-4	4-4-8	1	3	0	0	3	18
Murray St.	24	9-13	5-8	2-2	2-2-4	1	2	0	0	1	25
Sacred Heart	31	2-15	0-6	3-4	7-8-15	2	4	2	0	1	7
Vanderbilt	29	5-12	2-9	4-5	3-1-4	2	7	1	1	1	16
at Miss. St.	33	6-14	2-7	1-2	2-3-5	3	4	4	2	6	15
at Tennessee	14	3-8	0-1	0-0	4-1-5	5	1	3	0	1	6
Ole Miss	35	7-20	5-13	1-1	5-6-11	4	4	5	0	1	20
at LSU	DNP										
Missouri	32	1-8	1-4	1-4	3-5-8	1	1	3	0	2	4
at Texas A&M	36	7-15	5-10	2-3	4-4-8	4	2	1	0	4	2:
S. Carolina	32	7-18	2-8	0-0	1-2-3	3	0	3	1	0	16
Florida	36	7-17	0-5	2-4	3-2-5	3	1	1	0	1	16
at Auburn	34	6-12	5-7	2-2	0-4-4	4	6	2	0	3	19
at Alabama	33	9-14	4-6	1-2	0-3-3	3	1	2	1	3	23
Arkansas	35	7-15	3-8	1-2	7-7-14	4	4	1	1	3	18
at S. Carolina	37	6-12	2-4	3-3	1-3-4	3	2	7	0	3	17
LSU	34	4-10	1-3	3-3	1-4-5	4	1	3	1	2	12
Texas A&M	22	3-11	1-5	0-0	0-3-3	5	0	2	1	1	7
at Georgia	34	3-9	1-4	0-3	2-7-9	1	2	3	0	2	7
vs. Missouri	38	11-19	0-6	3-4	4-2-6	4	0	1	0	0	25
vs. Princeton	36	4-9	3-6	4-8	1-4-5	2	4	1	1	1	15
at NC State	37	8-21	3-9	2-4	2-5-7	1	1	2	0	3	2:

(Sophomore	-	2019-2

(30pilolilole - 201	.5-201										
Opponent	Min	FG-A	3PT-A	FT-A	O-D-T	PF	Α	TO	BS	ST	PTS
Mount St. Mary's	31	4-16	2-8	4-5	4-7-11	3	5	2	2	5	14
at MTSU	26	2-10	2-7	3-4	0-1-1	4	1	2	3	0	9
Stetson	34	11-21	2-8	0-0	3-2-5	3	2	2	1	1	24
at Virginia	25	4-14	2-6	3-3	3-8-11	3	2	6	0	3	13
Morehead St.	21	9-20	5-11	1-2	3-3-6	3	3	0	0	4	24
Grambling St.	34	8-20	4-13	7-8	0-5-5	2	2	1	1	0	27
Austin Peay	30	6-14	2-6	0-0	1-3-4	1	3	2	3	2	14
Charlotte	32	10-18	2-7	7-8	2-5-7	0	2	1	0	4	29
Samford	31	11-19	5-8	3-4	1-5-6	1	3	1	0	3	30
Winthrop	13	4-8	4-4	0-0	0-0-0	2	2	4	1	1	12
Louisville	38	9-23	1-5	7-8	1-3-4	3	2	5	0	2	26
at Cal	30	10-24	4-10	5-5	3-2-5	3	3	1	1	0	29
at S. Carolina	37	8-17	4-8	8-11	3-3-6	4	2	6	1	1	28
Tennessee	35	12-27	7-13	6-9	5-4-9	1	5	2	2	3	37
at Alabama	38	14-21	7-11	8-13	2-4-6	3	1	3	2	5	43
at Florida	31	8-14	0-1	6-6	3-3-6	3	1	2	1	2	22
Texas A&M	29	9-19	3-10	3-4	3-8-11	2	4	1	2	1	24
at LSU	37	7-22	4-14	8-10	8-4-12	3	2	0	1	5	26
Auburn	29	3-13	1-7	3-4	3-2-5	2	4	0	1	3	10
at Missouri	DNP										
Florida	DNP										
Alabama	DNP										
at Arkansas	26	7-21	1-10	5-7	0-3-3	4	2	3	0	2	20
Miss. State	36	10-22	3-9	3-4	3-7-10	3	2	4	1	2	26
at Ole Miss	25	8-11	1-2	4-4	1-6-7	2	0	3	1	5	21
S. Carolina	39	5-22	2-5	12-14	6-5-11	3	3	3	1	0	24
						_	_	_		_	

5-11 7-10

7-19





@emma_king34



@emma_king34



EMMA KING

#34 • GUARD • FR • 5-10

STANFORD, KY./LINCOLN COUNTY HS

GENERAL

Impressive shooting guard that will come to Lexington with a reputation as a sharp shooter from long range and bring instant offense to the Wildcats ... Can also create off the dribble and score in a variety of ways ... Born and raised in the Commonwealth of Kentucky and has always been a Kentucky fan, dreaming of playing for the Wildcats ... Chose Kentucky over Wisconsin, Florida, Dayton and Louisville.

2019-20 (FRESHMAN)

In her career debut against Mount St. Mary's, scored seven points, hitting two 3s ... Recorded her first career steal at Missouri and also had one at Ole Miss.

HIGH SCHOOL

A three-star prospect by ESPN.com and ProspectsNation.com ... Led Lincoln County in scoring as a senior averaging 18.5 points per game and 7.3 rebounds per game while hitting 44.3 percent from the field and 38.2 percent from long range ... Was an 83.9 percent free-throw shooter as a senior, hitting 104 of 124 from the charity stripe ... Strong senior campaign led her to 2018-19 ALL-USA Kentucky Girls Basketball Team and was named to the Kentucky-Indiana All-Star Classic roster ... Played in all 32 games her junior year for Cassandra McWhorter at Lincoln County High School ... Led the Patriots to the 12th Region championship game as a junior and regional semifinal as a senior ... Averaged 20.6 points with 5.0 rebounds per game as a junior and showed off her impressive shooting skills, hitting 45.6 percent from the field and 37.3 percent from long range with a team-best 60 made 3s ... Strong junior season led her to be named all-state second-team by the Lexington Herald-Leader and Associated Press ... Averaged 17.9 points and 4.5 rebounds per game as a sophomore hitting 38.1 percent from the field and 30.5 percent from long range with a team-best 58 makes from long range ... Scored her 1,000 career point in high school as a sophomore where she averaged 15.2 points per game and hit 39.9 percent from the field ... Ended her high school career with over 2,500 career points and 750 rebounds ... Played for Kentucky Premier and helped the U17 Team win the Nike National Championship in July ... ESPN.com evaluated her at the Nike Tournament as a "agile off-guard who brings smooth release on jumper with range behind the arm; creates off the dribble, penetrates and passes in traffic; knocks down the jumper off of screens".

PERSONAL

Place of Birth: Danville, Ky. ... Parent(s): Eric and Nancy King ... Siblings: Two older sisters, Katie and Jenna ... Major: Pre-Clinical Laboratory Sciences ... Shooting Hand: Right

	CAREER HIGHS
POINTS:	7 vs. Mount St. Mary's, 11/05/19
FGM:	2 vs. Mount St. Mary's, 11/05/19
FGA:	5(2x) last at Missouri, 1/30/20
FTM:	1(3x) LAST VS. WINTHROP, 12/11/19
FTA:	2(2x) LAST VS. WINTHROP, 12/11/19
3FGM:	2 vs. Mount St. Mary's, 11/05/19
3FGA:	5 vs. Mount St. Mary's, 11/05/19
O-REBOUNDS:	
D-REBOUNDS:	2 vs. Winthrop, 12/11/19
TOTAL REBOUNDS:	2 vs. Winthrop, 12/11/19
ASSISTS:	2(2x) LAST VS. WINTHROP, 12/11/19
BLOCKS:	<u> </u>
STEALS:	1(2x) last at Ole Miss, 2/20/20
MINUTES:	17 vs. Winthrop, 12/11/19

	SEASON HIGHS
POINTS:	7 vs. Mount St. Mary's, 11/05/19
FGM:	2 vs. Mount St. Mary's, 11/05/19
FGA:	5(2x) last at Missouri, 1/30/20
FTM:	1(3x) last vs. Winthrop, 12/11/19
FTA:	2(2x) last vs. Winthrop, 12/11/19
3FGM:	2 vs. Mount St. Mary's, 11/05/19
3FGA:	5 vs. Mount St. Mary's, 11/05/19
O-REBOUNDS:	<u>-</u> _
D-REBOUNDS:	2 vs. Winthrop, 12/11/19
TOTAL REBOUNDS:	2 vs. Winthrop, 12/11/19
ASSISTS:	2(2x) last vs. Winthrop, 12/11/19
BLOCKS:	<u>-</u>
STEALS:	1(2x) last at Ole Miss, 2/20/20
MINUTES:	17 vs. Winthrop, 12/11/19

CAREER STATS																
Year	GP-GS	MIN	FG-FGA	PCT	3FG-FGA	PCT	FT-FTA	PCT	OFF-DEF	TOT-AVG	PF-FO	Α	то	BLK	ST	PTS-AVG
2019-20	14-0	104-7.4	7-29	.241	4-17	.235	3-5	.600	0-3	3-0.2	11-0	6	4	0	2	21-1.5
TOTAL	14-0	104-7.4	7-29	.241	4-17	.235	3-5	.600	0-3	3-0.2	11-0	6	4	0	2	21-1.5

GAME-BY-GAME STATS

(Freshman - 2019-	-20)										
Opponent	Min	FG-A	3PT-A	FT-A	O-D-T	PF	Α	TO	BS	ST	PTS
Mount St. Mary's	12	2-5	2-5	1-2	0-0-0	1	0	0	0	0	7
at MTSU	1	0-0	0-0	0-0	0-0-0	0	0	0	0	0	0
Stetson	5	0-0	0-0	0-0	0-0-0	0	0	0	0	0	0
at Virginia	DNP										
Morehead St.	8	0-4	0-3	0-0	0-0-0	2	1	0	0	0	0
Grambling St.	5	1-1	0-0	0-0	0-0-0	2	0	0	0	0	2
Austin Peay	7	1-1	0-0	1-1	0-0-0	1	0	0	0	0	3
Charlotte	6	1-3	1-2	0-0	0-0-0	0	0	0	0	0	3
Samford	10	1-1	1-1	0-0	0-0-0	2	2	1	0	0	3
Winthrop	17	1-3	0-1	1-2	0-2-2	0	2	3	0	0	3
Louisville	DNP										
at Cal	DNP										
at S. Carolina	DNP										
Tennessee	DNP										
at Alabama	DNP										
at Florida	1	0-1	0-1	0-0	0-0-0	0	0	0	0	0	0
Texas A&M	DNP										
at LSU	DNP										
Auburn	DNP										
at Missouri	12	0-5	0-2	0-0	0-1-1	0	0	0	0	1	0
Florida	2	0-1	0-1	0-0	0-0-0	0	0	0	0	0	0
Alabama	DNP										
at Arkansas	DNP										
Miss. State	DNP										
at Ole Miss	10	0-4	0-1	0-0	0-0-0	3	1	0	0	1	0
S. Carolina	DNP										
Georgia	1	0-0	0-0	0-0	0-0-0	0	0	0	0	0	0
at Vandy	DNP										

EXTRA STATS ...

	19-20	Career		19-20	Caree
Scored 10+ Points	-	-	3+ Assists	-	-
Scored 15+ Points	-	-	2+ Steals	-	-
Scored 20+ Points	-	-	Led UK in Scoring	-	-
Scored 25+ Points	-	-	Led UK in Rebounds	-	-
Made 3+ 3FG	-	-	Led UK in Assists	-	-
Double-figure Rebs	-	-	Led UK in Steals	-	-
Double-doubles	-	-	Led UK in Blocks	-	-





@ke_mckinney



@ke_baby05



KEKE MCKINNEY

#3 • FORWARD • JR • 6-1

KNOXVILLE, TENN./FULTON HS

GENERAL

All-around athlete that can play multiple positions and really defend the post or the perimeter ... Loves to play fast and get up and down the floor ... Became a vocal leader on the team in her rookie season ... Very active on the glass and can finish through contact in the post ... Chose Kentucky over Tennessee and Mississippi State.

- SEC Academic Honor Roll (2018, 2019)
- SEC Community Service Team (2020)

2019-20 (JUNIOR)

Led Kentucky with a career-high four assists and four blocked shots at Middle Tennessee, added six rebounds ... Recorded her first double-double in her career with 10 points and 10 rebounds against Stetson, added four assists and two blocks... Scored nine points with six rebounds, three steals and four blocks against Grambling State... Scored 12 points against Austin Peay going 5-of-7 from the field, adding four rebounds... Recorded nine points against Louisville, went 3-of-5 from long range... McKinney played 29 minutes scoring a career-high 13 points on 6-of-6 from the field and 1-of-1 from the arc, adding a team-high eight rebounds... Scored nine points against Alabama, grabbing six boards and recording a career-tying five blocks... Went 3-of-7 from the arc against South Carolina, tying a career high in 3s made... Scored 10 points at Vanderbilt, adding a team-best seven rebounds.

2018-19 (SOPHOMORE)

Played in 31 of the team's 33 games missing two due to injury ... Started 28 games averaging 4.3 points and 4.9 rebounds per game while earning a team-best 29 blocks with 33 steals and 34 assists ... Recorded five or more rebounds in 18 games while she had seven or more in nine games ... Posted a season-best 10 rebounds against South Carolina ... Scored five or more points in 15 games with two double-digit scoring performances ... Had three or more blocks in four games including a season-best five blocks against Middle Tennessee ... Hit 33.1 percent from the field knocking down 11 3s ... Led UK in rebounding nine times during the season and in blocks 13 times ... Scored 10 points vs. USF in first game of Paradise Jam, including two 3s ... Posted five

	CAREER HIGHS
POINTS:	13(2x) last vs. Auburn, 1/27/20
FGM:	6(3x) last vs. Auburn, 1/27/20
FGA:	12 vs. South Carolina, 01/21/18
FTM:	4(2x) last vs. Alabama St., 11/07/18
FTA:	5 vs. Austin Peay, 12/01/19
3FGM:	3(2x) last vs. South Carolina, 2/23/20
3FGA:	7 vs. South Carolina, 2/23/20
O-REBOUNDS:	6 vs. Virginia, 11/15/18
D-REBOUNDS:	9 AT ARKANSAS, 01/29/18
TOTAL REBOUNDS:	12 AT ARKANSAS, 01/29/18
Assists:	4(4x) LAST VS. MISSISSIPPI STATE, 2/16/20
BLOCKS:	5(2x) last vs. Alabama, 2/6/20
STEALS:	4 vs. Winthrop, 12/11/19
MINUTES:	38 vs. South Carolina, 2/23/20

	SEASON HIGHS
POINTS:	13 vs. Auburn, 1/27/20
FGM:	6 vs. Auburn, 1/27/20
FGA:	8(4x) last at Vanderbilt, 3/1/20
FTM:	3 vs. Stetson, 11/13/19
FTA:	5 vs. Austin Peay, 12/01/19
3FGM:	3(2x) last vs. South Carolina, 2/23/20
3FGA:	7 vs. South Carolina, 2/23/20
O-REBOUNDS:	5 AT SOUTH CAROLINA, 1/2/20
D-REBOUNDS:	6(2x) LAST VS. AUBURN, 1/27/20
TOTAL REBOUNDS:	10 vs. Stetson, 11/13/19
ASSISTS:	4(3x) last vs. Mississippi State, 2/16/20
Вьоскя:	5 vs. Alabama, 2/6/20
STEALS:	4 vs. Winthrop, 12/11/19
MINUTES:	38 vs. South Carolina, 2/23/20

							CARE	ER S	STATS							
Year	GP-GS	MIN	FG-FGA	PCT	3FG-FGA	PCT	FT-FTA	PCT	OFF-DEF	TOT-AVG	PF-FO	Α	то	BLK	ST	PTS-AVG
2017-18	30-17	601-20.0	52-136	.382	13-48	.271	23-30	.767	45-65	110-3.7	61-2	20	45	14	20	140-4.7
2018-19	31-28	754-24.3	52-157	.331	11-55	.200	18-32	.563	62-90	152-4.9	62-0	34	40	29	33	133-4.3
2019-20	24-21	698-29.1	63-127	.496	21-52	.404	11-22	.500	47-67	114-4.8	44-0	33	32	40	23	158-6.6
TOTAL	85-66	2053-24.2	167-420	.398	45-155	.290	52-84	.619	154-222	376-4.4	167-2	87	117	83	76	431-5.1

rebounds in final game of Paradise Jam vs. UNC ... Played 27 minutes vs. MTSU, scored a career-high 13 points on 6-of-10 shooting and a 3, recorded a career-high five blocks, charted three boards, two assists and a steal ... Led the Wildcats with three steals and one block at LSU, posted five boards and six points, including a 3 in the final 20 seconds to secure a Kentucky win.

2017-18 (FRESHMAN)

Played in 30 games with 17 starts averaging 20 minutes per game ... Averaged 4.7 points and 3.7 rebounds per game ... Added 13 3-pointers, 20 assists, 20 steals and 14 blocks ... Scored 10 or more points four times all during conference play ... Led Kentucky in rebounding six times, in blocks six times and in steals three times ... Had five or more rebounds in 13 games and scored seven or more points 12 times ... First double-figure performance was 12 points with seven rebounds against South Carolina before 12 points and five rebounds against Alabama ... Had 10 points, including two 3s, against LSU ... Scored 11 points going 4-for-4 from the charity stripe against Arkansas at home ... Had a season-best 12 rebounds at Arkansas adding six points ... Missed both games in the SEC Tournament due to injury ... Averaged 6.0 points and 4.6 rebounds per game during league play ... Recorded a career-high four assists vs. Auburn to go with nine points and seven boards ... Strong from the free-throw line going 23-for-30 during the year.

HIGH SCHOOL

An impressive wing that led Fulton High School to a state tournament berth and 27 wins her senior season, averaging a double-double with over 16 points and 11 rebounds per game ... Also averaged two rebounds, two steals and three blocks per game as a senior for the Falcons ... Was named to the 2016-17 PrepXtra Girls Basketball Team and to the Tennessee Sports Writers Association All-State team as a senior ... Averaged 18 points, 11 rebounds, three assists and three blocks per game her junior season under head coach John Fisher ... Her strong junior season led Fulton High School to the Class AA state sectional for the third consecutive season ... Was named the District 3 AA Co-Most Valuable Player and a Class AA All-State honoree by the TSWA as a junior ... Helped the Falcons to a state runner-up showing in 2013-14 ... Named a 2017 McDonald's All-America nominee ... Ranked as a four-star wing by ProspectsNation.com, which listed her the 62nd best player in the nation and the 11th best wing ... Also a four-star prospect by ESPN.com, which tabbed her the 88th overall player in the 2017 class, including the 17th best wing ... Shined over the summer on the AAU circuit with the Tennessee Fight under head coach Tom Insell ... All-around athlete as she played volleyball for three years and was a two-year all-district honoree in volleyball ... Active outside of sports a member of the National Honors Society while also active in her school's theatre and community service.

PERSONAL

Place of Birth: Knoxville, Tenn. ... Parent(s): Shauna McKinney ... Siblings: One brother, Dashaun McKinney, three sisters, Alexondria McKinney, Nana Francis and DaiAunna Dover ... Major: Social Work with a minor in Psychology ... Shooting Hand: Right

EXTRA STATS ... 19-20 Career 19-20 Career Scored 10+ Points 4 10 2+ Steals 4 16 Scored 15+ Points Led UK in Scoring Scored 20+ Points 7 22 Led UK in Rebounds Made 3+ 3FG 2 2 Led UK in Assists 1 1 3 Led UK in Steals 2 Double-figure Rebs 1 8 Double-doubles Led UK in Blocks 1 16 35 4 8 3+ Assists

GAME-BY-GAME STATS

Opponent	Min	FG-A	3PT-A	FT-A	O-D-T	PF	Α	TO	BS	ST	PT:
Sacramento St.	12	1-5	0-3	1-2	1-1-2	1	0	1	0	2	3
Gardner-Webb	18	3-9	1-3	0-0	5-2-7	1	0	1	0	0	7
at Montana	15	0-2	0-1	0-0	0-2-2	4	1	0	0	1	(
at Washington St.	12	0-1	0-1	0-0	0-0-0	1	0	0	0	0	(
Morehead St.	20	2-5	0-1	1-2	3-3-6	3	0	2	3	1	
Marshall	23	2-6	1-1	2-4	2-3-5	2	1	2	1	1	7
at Baylor	15	0-2	0-1	0-0	0-1-1	2	1	0	0	0	(
Tennessee Tech	21	4-5	1-1	0-0	1-4-5	0	1	0	2	0	9
Evansville	15	1-4	0-2	0-0	3-1-4	2	1	2	0	0	
at FGCU	5	0-2	0-0	0-0	0-0-0	1	0	1	0	0	- (
at Miami (Fla.)	4	0-1	0-0	0-0	0-1-1	0	0	1	0	1	- (
Louisville	8	1-2	1-1	0-0	0-1-1	4	0	3	0	0	- 3
California	15	0-3	0-1	0-0	0-0-0	0	0	1	0	1	-
at MTSU	19	2-4	2-4	2-2	0-2-2	2	0	2	0	0	- 1
Tennessee	16	0-5	0-2	0-0	0-0-0	0	1	3	1	1	-
at TAMU	22	1-4	0-2	0-0	1-4-5	3	0	1	0	2	
Georgia	20	1-6	1-3	0-0	0-2-2	2	0	2	1	1	- 3
at Florida	7	0-2	0-1	0-0	1-0-1	0	0	1	0	0	-
at Vanderbilt	26	3-6	1-3	2-2	3-3-6	3	0	2	0	1	-
South Carolina	32	5-12	1-3	1-1	5-2-7	3	1	2	2	1	1
Alabama	35	6-7	0-1	0-0	2-3-5	1	1	2	0	0	1
at Arkansas	27	3-5	0-0	0-0	3-9-12	4	2	3	1	2	
Auburn	35	3-9	0-2	3-4	4-3-7	1	4	2	1	2	-
LSU	34	4-5	2-3	0-0	1-2-3	5	2	3	1	0	1
at Missouri	27	3-6	0-1	1-1	1-2-3	5	0	1	0	1	
at Mississippi St.	29	1-3	1-3	0-0	1-4-5	3	1	3	0	0	- 3
Arkansas	21	3-6	1-2	4-4	4-0-4	0	0	1	0	1	1:
at South Carolina	18	0-2	0-1	1-2	1-4-5	4	0	1	1	1	
at Ole Miss	22	3-7	0-1	3-4	3-3-6	2	2	0	0	0	9
Mississippi St.	29	0-0	0-0	2-2	0-3-3	2	1	2	0	0	
vs. Alabama	DNP										
vs. Miss. State	DNP										

Opponent	Min	FG-A	3PT-A	FT-A	O-D-T	PF	Α	TO	BS	ST	PTS
Alabama State	24	1-4	1-3	4-4	3-4-7	3	2	3	3	2	7
Southern	24	2-4	0-1	1-2	0-5-5	0	3	1	2	3	5
Virginia	26	1-5	0-2	0-0	6-1-7	3	0	3	0	1	2
Hight Point	24	2-4	1-1	1-4	3-6-9	2	0	1	3	1	6
vs. USF	22	3-7	2-5	2-2	1-1-2	1	0	1	0	0	10
vs. UCLA	35	1-4	0-0	0-0	1-2-3	3	1	2	1	2	2
vs. UNC	28	0-4	0-1	0-0	3-2-5	3	1	1	0	1	0
Morehead St.	16	1-1	0-0	0-0	0-1-1	1	0	1	1	1	2
Rhode Island	22	1-5	0-3	0-0	2-5-7	0	1	2	0	3	2
at Louisville	32	2-8	1-4	0-0	5-3-8	4	0	1	1	0	5
MTSU	27	6-10	1-2	0-1	0-3-3	1	2	0	5	1	13
W. Carolina	17	3-7	0-1	0-0	2-3-5	0	1	2	1	1	6
Murray St.	22	0-3	0-1	1-2	0-4-4	0	3	2	0	3	1
Sacred Heart	23	4-8	0-1	1-2	2-3-5	4	0	2	0	0	9
Vanderbilt	26	4-7	1-2	0-0	0-3-3	2	1	2	0	0	9
at Miss. St.	18	2-2	1-1	0-0	3-1-4	4	0	2	1	1	5
at Tennessee	27	0-4	0-3	0-0	4-1-5	1	2	2	0	1	0
Ole Miss	30	3-10	0-0	0-2	2-6-8	2	1	3	3	0	6
at LSU	30	2-5	1-3	1-2	0-5-5	3	3	1	1	3	6
Missouri	24	1-3	0-2	1-2	2-1-3	4	1	0	1	1	3
at Texas A&M	32	4-8	0-2	1-1	5-2-7	2	1	0	1	0	9
S. Carolina	27	3-5	0-1	0-0	5-5-10	2	0	0	1	0	6
Florida	12	1-4	0-1	0-0	2-2-4	4	1	1	0	2	2
at Auburn	26	1-3	1-1	2-2	2-6-8	4	2	3	0	1	5
at Alabama	25	0-4	0-2	2-2	2-1-3	2	1	2	1	2	2
Arkansas	27	1-9	0-3	0-2	3-3-6	0	1	1	1	1	2
at S. Carolina	23	2-4	1-2	0-0	1-2-3	0	2	0	0	1	5
LSU	27	0-3	0-2	0-0	0-5-5	2	0	1	0	0	0
Texas A&M	29	1-6	0-3	1-2	1-1-2	3	1	0	1	1	3
at Georgia	DNP										
vs. Missouri	DNP										
vs. Princeton	11	0-3	0-0	0-0	0-0-0	1	1	0	0	0	0
at NC State	18	0-3	0-2	0-0	2-3-5	1	2	0	1	0	0

Opponent	Min	FG-A	3PT-A	FT-A	O-D-T	PF	Α	TO	BS	ST	PTS
Mount St. Mary's	27	3-6	0-1	0-0	4-3-7	0	1	1	3	0	6
at MTSU	34	1-5	0-2	0-0	1-5-6	2	4	1	4	1	2
Stetson	32	3-8	1-3	3-4	4-6-10	0	4	0	2	0	10
at Virginia	23	2-5	1-2	0-0	1-2-3	2	0	1	0	2	5
Morehead St.	21	3-4	0-0	0-0	1-1-2	1	0	0	4	1	6
Grambling St.	30	4-8	0-2	1-2	2-4-6	1	2	4	4	3	9
Austin Peay	28	5-7	0-2	2-5	1-3-4	2	2	3	0	1	12
Charlotte	23	3-5	1-2	0-0	0-2-2	0	1	2	0	1	7
Samford	26	3-5	1-2	0-0	1-2-3	1	3	2	2	1	7
Winthrop	24	1-5	0-1	2-3	4-1-5	3	1	0	4	3	4
Louisville	34	3-5	3-4	0-0	0-1-1	1	0	0	1	1	9
at Cal	30	1-4	0-2	0-0	0-5-5	1	1	4	0	1	2
at S. Carolina	36	3-5	1-2	0-0	5-1-6	4	1	2	0	0	7
Tennessee	27	3-4	2-2	0-0	3-1-4	4	1	1	1	1	8
at Alabama	DNP										
at Florida	DNP										
Texas A&M	DNP										
at LSU	DNP										
Auburn	29	6-6	1-1	0-0	2-6-8	1	1	3	1	1	13
at Missouri	30	0-4	0-2	1-2	1-5-6	4	1	2	0	0	1
Florida	24	3-5	1-3	1-2	3-1-4	4	1	3	1	1	8
Alabama	33	4-8	1-4	0-2	3-3-6	2	2	1	5	0	9
at Arkansas	31	1-3	1-2	0-0	1-3-4	3	0	0	4	1	3
Miss. State	31	0-1	0-0	0-0	1-1-2	1	4	0	1	0	0
at Ole Miss	23	1-3	1-1	0-0	3-3-6	2	2	0	0	0	3
S. Carolina	38	3-7	3-7	0-0	0-4-4	2	0	0	2	1	9
Georgia	25	3-6	2-3	0-0	2-1-3	1	1	1	1	0	8
at Vandy	35	4-8	1-2	1-2	4-3-7	2	0	1	1	2	10





@deasiamerrill



@deasia_merrill



DEASIA MERRILL

#11 • FORWARD • FR • 6-1

VILLA RICA, GA./VILLA RICA HS

GENERAL

A skilled and physical inside player that should provide immediate depth at forward ... Coaching staff loves her versatility and ability to score all over the floor ... Picked Kentucky over Duke, Pittsburgh, Miami (Fla.), NC State, Rutgers, St. John's, Virginia, Ole Miss and Georgia Tech

2019-20 (FRESHMAN)

Will miss the 2019-20 season after sustaining a torn ACL during preseason practice.

HIGH SCHOOL

Is a four-star prospect according to ESPN.com, ProspectsNation.com and All-Star Girls Report ... ESPN.com ranks her as the 66th best player in the 2019 class and the eighth best at the forward position ... ESPN.com evaluated her as a "strong front court prospect that rebounds, handles and passes in transition; offensive game stretches the defense to the arc; hands that can catch and finish plays in traffic; agile stretch-4 performer with deceptive quickness on the perimeter and physical in the paint; rebounds and attacks coast-to-coast in up-tempo game; deep range threat complemented by dribble-drive attack; exploits mismatches" ... Has been a star at Villa Rica High School under Tammy Norred as a three-time Atlanta Journal Constitution First-Team All-State selection while she was honorable mention in 2016 ... Earned Class 5A Player of the Year honors as a senior averaging 25.6 points per game with 15.4 rebounds per game, 6.3 assists per game, 4.2 blocks per game and 5.2 steals per game ... Averaged 16.2 points and 10.5 rebounds per game as a junior adding 3.4 assists and 2.7 steals per game ... Shined her sophomore season with 22.8 points, 10.4 rebounds, 5.8 assists and 1.8 steals per game ... Busted onto the scene with a dominating freshman season, averaging 25.8 points, 13.0 rebounds, 3.1 assists and 1.8 steals per game ... Was named the Georgia AAAAA Regional Player of the Year three times ... Helped guide Villa Rica to the GHSA Girls State Final Four her junior and senior years while the team made state tournament appearances her freshman and sophomore seasons.

PERSONAL

Place of Birth: Carrollton, Ga. ... Parent(s): Cornelius and Veronica Merrill ... Siblings: Dessiah and Ladarius Merrill ... Major: Undeclared/Exploratory Studies in AS ... Shooting Hand: Right

CAREER HIGHS	
POINTS:	
FGM:	
FGA:	
FTM:	
FTA:	
3FGM:	
3FGA:	
O-REBOUNDS:	
D-REBOUNDS:	
TOTAL REBOUNDS:	
Assists:	
BLOCKS:	
STEALS:	
MINUTES:	

SEASON HIGHS	
POINTS:	
FGM:	
FGA:	
FTM:	
FTA:	
3FGM:	
<u>3FGA:</u>	
O-REBOUNDS:	
D-REBOUNDS:	
TOTAL REBOUNDS:	
ASSISTS:	
BLOCKS:	
STEALS:	
MINUTES:	

							CARE	ER S	STATS							
Year	GP-GS	MIN	FG-FGA	PCT	3FG-FGA	PCT	FT-FTA	PCT	OFF-DEF	TOT-AVG	PF-FO	Α	то	BLK	ST	PTS-AVG
2019-2	0						D	NP - Inju	ry							
TOTAL																

GAME-BY-GAME STATS

(Freshman - 2019	-20)										
Opponent	Min	FG-A	3PT-A	FT-A	O-D-T	PF	Α	то	BS	ST	PTS
Mount St. Mary's	DNP										
at MTSU	DNP										
Stetson	DNP										
at Virginia	DNP										
Morehead St.	DNP										
Grambling St.	DNP										
Austin Peay	DNP										
Charlotte	DNP										
Samford	DNP										
Winthrop	DNP										
Louisville	DNP										
at Cal	DNP										
at S. Carolina	DNP										
Tennessee	DNP										
at Alabama	DNP										
at Florida	DNP										
Texas A&M	DNP										
at LSU	DNP										
Auburn	DNP										
at Missouri	DNP										
Florida	DNP										
Alabama	DNP										
at Arkansas	DNP										
Miss. State	DNP										
at Ole Miss	DNP										
S. Carolina	DNP										
Georgia	DNP										
at Vandy	DNP										

EXTRA STATS ...

	19-20	Career		19-20	Career
Scored 10+ Points	-	-	3+ Assists	-	-
Scored 15+ Points	-	-	2+ Steals	-	-
Scored 20+ Points	-	-	Led UK in Scoring	-	-
Scored 25+ Points	-	-	Led UK in Rebounds	-	-
Made 3+ 3FG	-	-	Led UK in Assists	-	-
Double-figure Rebs	-	-	Led UK in Steals	-	-
Double-doubles	-	-	Led UK in Blocks	-	-





@aboogie_nohoodi



@RiP_MoneyDart



AMANDA PASCHAL

#12 • GUARD • RS-SR • 5-7

BROOKLYN, N.Y./CHIPLEY HS/GULF STATE COLLEGE

GENERAL

Experienced player that won a junior college national championship ... Missed her second year of junior college with an injury ... Athletic guard that can create for herself and her teammates ... Strong finisher in traffic around the rim ... Hardnosed, tough guard that is strong on both ends of the court ... Choose Kentucky over Wichita State ... Graduated in May of 2019.

SEC Academic Honor Roll (2019)

2019-20 (REDSHIRT SENIOR)

Led Kentucky in points scored for the first time in her career with 16 points at Middle Tennessee, added three assists and two steals...Dished out a career-high eight assists against Morehead State... Recorded a team-high five assists against Austin Peay, leading UK in assists four times this season... Scored 13 points at South Carolina and led UK with three steals... Scored 10 points at Alabama with all 10 points coming in the second quarter, went 4-of-6 FG and 2-of-3 3FG ... Career night against Missouri with 18 points, five rebounds and three assists going 8-of-14 from the field and 1-of-2 from 3.

2018-19 (REDSHIRT JUNIOR)

Played in all 33 of the team's games with six starts averaging 17.8 minutes per game ... Averaged 3.6 points and 2.3 rebounds per game with 45 assists and 26 steals ... Led UK in assists three times and rebounding twice ... Played 18 minutes vs. Southern, posting five points leading Kentucky with three steals ... Played 24 minutes in first game of Paradise Jam vs. USF with five points, three rebounds and career-high five assists, shot 12-of-13 from the line in the three-day span ... Played 20 minutes vs. WCU, scoring 11 points on 4-of-6 shooting, including 3-of-3 from the arc, a career-high 3-point makes ... Came out with a lot of energy vs. Florida, grabbed a career-high nine rebounds, scored six points on two 3s, logged a block, a steal and an assist ... Started vs. Princeton with six points, three rebounds and three assists in the NCAA Tournament.

	CAREER HIGHS
POINTS:	18 AT MISSOURI, 1/30/20
FGM:	8 AT MISSOURI, 1/30/20
FGA:	14 AT MISSOURI, 1/30/20
FTM:	5(3x) last at Middle Tennessee, 11/10/19
FTA:	7 vs. Mississippi State, 02/25/18
3FGM:	3 vs. WCU, 12/18/18
3FGA:	4(3x) last vs. Georgia, 2/27/20
O-REBOUNDS:	4(3x) LAST vs. Florida, 01/03/19
D-REBOUNDS:	6(2x) last vs. Florida, 2/2/20
TOTAL REBOUNDS:	9(2x) last vs. Austin Peay, 12/01/19
ASSISTS:	8 vs. Morehead, 11/21/19
BLOCKS:	1(5x) last vs. Louisville, 12/15/19
STEALS:	4 vs. Grambling State, 11/26/19
MINUTES:	36(3x) last vs. Missouri, 03/08/19

S	EASON HIGHS
POINTS:	18 AT MISSOURI, 1/30/20
FGM:	8 AT MISSOURI, 1/30/20
FGA:	14 AT MISSOURI, 1/30/20
FTM:	5 AT MIDDLE TENNESSEE, 11/10/19
FTA:	6 AT MIDDLE TENNESSEE, 11/10/19
3FGM:	2 at Alabama, 1/9/20
3FGA:	4(2x) last vs. Georgia, 2/27/20
O-REBOUNDS:	3 vs. Austin Peay, 12/01/19
D-REBOUNDS:	6(2x) last vs. Florida, 2/2/20
TOTAL REBOUNDS:	9 vs. Austin Peay, 12/01/19
ASSISTS:	8 vs. Morehead, 11/21/19
Вьоскя:	1(4x) LAST VS. LOUISVILLE, 12/15/19
STEALS:	4 vs. Grambling State, 11/26/19
MINUTES:	34(3x) last vs. Florida, 2/2/20

	CAREER STATS															
Year	GP-GS	MIN	FG-FGA	PCT	3FG-FGA	PCT	FT-FTA	PCT	OFF-DEF	TOT-AVG	PF-FO	Α	то	BLK	ST	PTS-AVG
2017-18	30-2	501-16.7	53-119	.445	7-23	.304	27-43	.628	29-34	63-2.1	20-0	40	23	0	11	140-4.7
2018-19	33-6	589-17.8	37-123	.301	7-24	.292	38-49	.776	30-45	75-2.3	36-0	45	39	2	26	119-3.6
2019-20	28-14	722-25.8	54-148	.365	12-33	.364	33-45	.733	24-62	86-3.1	53-0	76	36	4	32	153-5.5
TOTAL	91-22	1812-19.9	144-390	.369	26-80	.325	98-137	.715	83-141	224-2.5	109-0	161	98	6	69	412-4.5

2017-18 (REDSHIRT SOPHOMORE)

Played in 30 of the team's 32 games with two starts ... Averaged 4.7 points per game, 2.1 rebounds per game and had 40 assists during the season ... Shot 44.5 percent from the field and 30.4 percent from long range during the year ... Score in double figures five times during the season ... Had three or more assists in four games and two or more steals in three games while leading UK in steals twice ... Made her first career start in the opening game of the SEC Tournament vs. Alabama with six points, three rebounds and two assists ... Provided important minutes on both ends of the court against Washington State, posting eight points with three assists and three rebounds ... Came in clutch off the bench in the win over Florida, adding 12 points, 10 of which were in the second half ... First player off the bench for the Wildcats vs. Ole Miss, adding six points, four assists ... Scored 11 points vs. Mississippi State in the quarterfinals of the SEC Tournament with two assists ... Really started to play good ball the last few weeks of the season with two or more assists in each of her last four games ... Also went 11-of-20 from the field during that stretch, including 3-of-4 from long range with 15 rebounds.

AT GULF COAST STATE COLLEGE

Shined at Gulf Coast State College, where she helped the Commodores to the 2016 National Junior College Athletic Association National Championship, 2016 Panhandle Conference Championship and 2016 Florida College System Activities Association/NJCAA State Championship ... Started all 33 games her first season at GCSC, which went 32-1 overall to achieve one of the best winning percentages in school history ... Averaged 11.2 points per game as a freshman, hitting at a .469 clip from the field and .267 clip from beyond the arc ... Also averaged 3.9 rebounds per game and 2.5 assists per game ... Scored in double-digits 20 times during the season, including a season-best 19 points in three games ... Shined down the stretch for GCSC, scoring in double-digits in five of the team's seven postseason games, adding six or more assists in two games ... Season best in assists came against Pensacola State with seven, while she had a season-best 10 rebounds against Tallahassee ... Injured her knee and missed her sophomore season at GCSC, which also won the 2017 NJCAA National Championship.

HIGH SCHOOL

Strong high school career at Chipley High School in Florida where she was a five-year starter, leading the Tigers to 20 or more wins every season ... Averaged 22.6 points, 8.7 rebounds, 5.2 assists and 4.5 steals per game as a senior ... Also averaged over 20 points per game, seven rebounds per game and five assists per game as a junior ... Helped Chipley advance to two class A state championship games ... Was named Class A All-State First Team her senior year by the Florida Association of High School Coaches ... Was named to her high school honor roll and was very active in community service.

PERSONAL

Place of Birth: Brooklyn, N.Y. ... Parent(s): Stacy Paschal-Bragman and Darwin Bragman ... Siblings: Three sisters, Kendra Paschal, Crystal Bragman and Kayla Bragman ... Major: Psychology ... Shooting Hand: Left

EXTRA STATS ... 19-20 Career 19-20 Career Scored 10+ Points 4 11 2+ Steals 11 20 Scored 15+ Points 2 2 Led UK in Scoring 2 2 Scored 20+ Points Led UK in Rebounds 2 6 Double-figure Rebs Led UK in Assists 9 12 Made 3+ 3FG Led UK in Steals 4 7 1 Double-doubles Led UK in Blocks 2 4 13 24 3+ Assists

GAME-BY-GAME STATS

Opponent	Min	FG-A	3PT-A	FT-A	O-D-T	PF	Α	TO	BS	ST	PTS
Sacramento St.	17	1-2	0-1	3-4	0-0-0	0	2	0	0	0	5
Gardner-Webb	15	2-4	0-1	0-0	1-4-5	1	2	0	0	0	4
at Montana	8	0-2	0-1	0-0	0-1-1	1	1	1	0	0	0
at Washington St.	15	4-7	0-1	0-0	2-1-3	0	3	1	0	0	8
Morehead St.	20	5-8	0-1	1-3	1-1-2	0	2	0	0	0	11
Marshall	11	0-4	0-0	2-2	4-1-5	0	0	1	0	0	2
at Baylor	17	0-2	0-0	0-2	2-1-3	1	3	0	0	0	С
Tennessee Tech	15	1-2	0-0	1-2	1-1-2	1	2	2	0	0	3
Evansville	8	2-3	1-1	0-0	0-2-2	0	0	0	0	0	5
at FGCU	9	1-5	0-1	0-0	0-1-1	0	0	0	0	0	2
at Miami (Fla.)	20	1-3	0-1	2-2	1-1-2	3	1	0	0	1	4
Louisville	4	0-1	0-0	1-2	0-0-0	1	0	0	0	0	1
California	DNP										
at MSU	10	1-2	0-0	0-0	0-2-2	1	0	0	0	0	2
Tennessee	DNP										
at TAMU	3	0-1	0-0	0-0	0-0-0	0	0	1	0	0	0
Georgia	4	0-0	0-0	1-2	0-0-0	0	0	0	0	0	1
at Florida	21	5-8	2-3	0-0	0-0-0	1	1	1	0	2	12
at Vanderbilt	31	1-8	0-2	0-2	2-0-2	1	2	2	0	0	2
South Carolina	4	0-0	0-0	0-0	1-0-1	0	0	0	0	0	0
Alabama	10	1-1	0-0	0-0	1-0-1	0	2	0	0	0	2
at Arkansas	22	5-10	0-1	0-0	1-2-3	2	0	1	0	2	10
Auburn	28	2-4	0-2	1-1	1-2-3	0	2	2	0	1	5
LSU	26	4-6	1-2	1-3	2-2-4	1	4	1	0	1	10
at Missouri	13	1-3	0-1	0-0	1-0-1	0	0	0	0	1	2
at Mississippi St.	24	2-5	0-0	3-3	1-1-2	1	1	2	0	0	7
Arkansas	23	2-6	0-0	0-0	0-4-4	0	1	1	0	0	4
at South Carolina	18	1-2	0-0	0-0	0-0-0	0	1	1	0	1	2
at Ole Miss	21	1-4	0-0	4-4	4-1-5	1	4	1	0	2	6
Mississippi St.	22	3-6	0-0	5-7	2-1-3	1	2	2	0	0	11
vs. Alabama	26	2-4	1-2	1-2	1-2-3	3	2	1	0	0	6
vs. Miss. State	36	5-6	2-2	1-2	1-3-4	0	2	2	0	0	13

Opponent	Min	FG-A	3PT-A	FT-A	O-D-T	PF	Α	TO	BS	ST	PTS
Alabama State	19	2-5	0-1	3-5	3-2-5	1	3	0	0	1	7
Southern	18	1-1	0-0	3-4	0-1-1	1	4	0	0	3	5
Virginia	13	1-2	0-0	0-2	0-1-1	0	1	0	0	0	2
Hight Point	19	1-3	0-0	4-4	1-2-2	1	3	0	0	1	6
vs. USF	24	1-3	0-0	3-3	0-3-3	1	5	0	0	1	5
vs. UCLA	19	0-2	0-0	5-6	1-2-3	1	2	2	0	0	5
vs. UNC	22	0-4	0-0	4-4	0-0-0	0	1	2	0	1	4
Morehead St.	11	1-2	0-0	0-2	3-3-6	0	1	2	0	2	2
Rhode Island	21	1-3	0-0	2-2	2-1-3	1	1	3	0	0	4
at Louisville	17	2-5	0-1	0-0	0-0-0	1	1	0	0	0	4
MTSU	17	0-1	0-0	0-0	3-0-3	1	0	1	0	1	0
W. Carolina	20	4-6	3-3	0-0	2-2-4	0	3	1	0	0	11
Murray St.	19	2-5	0-1	0-0	1-1-2	1	1	0	1	1	4
Sacred Heart	16	0-3	0-0	2-2	0-0-0	1	0	0	0	0	2
Vanderbilt	16	2-4	0-0	0-0	0-0-0	1	0	1	0	0	4
at Miss. St.	19	2-5	0-0	1-2	1-1-2	0	2	2	0	0	5
at Tennessee	30	1-8	0-1	2-3	0-3-3	2	2	2	0	2	4
Ole Miss	20	0-5	0-2	0-0	0-3-3	3	1	1	0	0	0
at LSU	36	1-6	1-2	0-0	3-1-4	2	4	5	0	2	3
Missouri	3	0-0	0-0	0-0	0-0-0	0	0	1	0	0	0
at Texas A&M	2	0-2	0-0	0-0	0-0-0	1	0	1	0	0	0
S. Carolina	5	0-1	0-1	0-0	1-0-1	0	1	1	0	0	0
Florida	27	2-6	2-3	0-0	4-5-9	3	1	0	1	1	6
at Auburn	19	2-3	0-0	0-0	0-1-1	2	0	3	0	0	4
at Alabama	13	0-1	0-0	0-0	0-0-0	2	0	1	0	1	0
Arkansas	9	1-1	0-0	0-0	0-0-0	2	0	0	0	0	2
at S. Carolina	17	0-2	0-0	2-2	0-3-3	2	1	2	0	1	2
ICII	_		0.0	2.2	0.0.0	-	_	_	_	_	_

(RS-Junior - 2018-19)

Texas A&M

at Georgia vs. Missouri

at NC State

Opponent	Min	FG-A	3PT-A	FT-A	O-D-T	PF	Α	TO	BS	ST	PTS
Mount St. Mary's	25	0-7	0-1	0-0	0-1-1	2	3	0	0	1	0
at MTSU	34	5-8	1-1	5-6	2-4-6	3	3	5	0	2	16
Stetson	24	3-9	0-0	0-0	1-0-1	2	4	1	0	2	6
at Virginia	31	0-5	0-2	0-0	2-3-5	3	2	5	0	0	0
Morehead St.	29	1-6	1-3	0-0	2-5-7	2	8	1	1	0	3
Grambling St.	20	0-1	0-1	0-0	1-0-1	1	1	2	0	4	0
Austin Peay	28	2-8	0-1	3-4	3-6-9	0	6	0	0	1	7
Charlotte	21	1-4	0-0	1-2	1-4-5	1	3	5	1	0	3
Samford	21	4-6	0-1	1-2	1-3-4	1	5	1	0	0	9
Winthrop	26	2-5	0-1	0-0	0-3-3	0	5	0	0	2	4
Louisville	17	0-2	0-0	0-0	1-1-2	1	2	1	1	1	0
at Cal	19	1-3	0-0	0-0	0-1-1	1	2	1	0	2	2
at S. Carolina	30	4-6	1-1	4-4	0-0-0	4	1	1	0	3	13
Tennessee	24	3-6	0-1	2-2	0-1-1	3	2	2	0	1	8
at Alabama	34	4-6	2-3	0-0	0-2-2	2	5	0	0	2	10
at Florida	22	1-7	1-4	3-4	1-1-2	2	0	0	0	2	6
Texas A&M	23	1-2	0-0	2-2	2-0-2	0	3	0	0	2	4
at LSU	27	1-2	0-0	3-4	0-2-2	4	1	3	0	0	5
Auburn	23	2-4	1-1	0-0	0-0-0	0	3	2	0	0	5
at Missouri	37	8-14	1-2	1-2	1-4-5	3	3	2	0	0	18
Florida	34	1-2	0-0	2-5	2-6-8	3	2	2	0	3	4
Alabama	33	2-8	0-1	2-2	2-1-3	2	0	1	0	2	6
at Arkansas	18	1-2	1-1	2-2	0-0-0	3	0	0	0	0	5
Miss. State	18	1-4	1-1	0-0	0-1-1	3	0	1	0	0	3
at Ole Miss	23	3-5	1-2	0-0	0-3-3	1	6	0	0	1	7
S. Carolina	30	2-6	0-0	0-0	1-3-4	4	2	1	0	1	4
Georgia	17	1-5	1-4	1-2	0-4-4	1	1	2	0	0	4
at Vandy	19	0-5	0-1	1-2	1-3-4	1	1	2	0	0	1





@Chazzthereal



@Chazzthereal



CHASITY PATTERSON

#15 • GUARD • JR • 5-5

HOUSTON, TEXAS/NORTH SHORE HS/TEXAS

GENERAL

The top ranked point guard in the class of 2017 according to ESPN.com and the Big 12 Preseason Freshman of the Year at Texas in 2017-18 ... Elite guard who can score multiple ways and also defend ... Fast and explosive on both ends of the court ... Will sit out the spring and fall semesters of 2019 and be eligible to compete for Kentucky after the fall semester next December ... Joined the team in December 2018 and practiced with the team in the spring of 2019

SEC 6th Woman of the Year by league coaches (2020)

2019-20 (JUNIOR)

Saw her first career playing time for the Wildcats at Cal, coming off the bench to play 24 minutes, scoring nine points and leading the team with four steals... Scored 15 points at South Carolina and led UK with two assists and three steals... Scored 20 points at Florida, going 7-of-14 from the field and 3-of-7 from 3, also leading UK with four steals and two assists... Patterson scored 25 points against Florida at home and led UK with four steals... Scored 11 points against Alabama, adding four assists and three rebounds... Scored a career-best 32 points at Arkansas on 11-of-17 FG and 5-of-7 3FG, adding four rebounds... Scored 15 points vs. Mississippi State, going 6-of-11 from the field and 3-of-4 from the line ... Also had 15 points at Ole Miss with a career-best five assists and recorded her first block at Kentucky.

2018-19 (SOPHOMORE)

Played one game at Texas before transferring to Kentucky in January 2019.

AT TEXAS

Spent her freshman season at Texas, helping the Longhorns to the NCAA Tournament Sweet 16 by averaging 2.8 points in 7.6 minutes per game ... Played in one game during the 2018-19 season at Texas, scoring six points in nine minutes going 2-of-4 from the field and 1-of-2 from long range with two rebounds.

	CAREER HIGHS
POINTS:	32 at Arkansas, 2/9/20
FGM:	11 AT ARKANSAS, 2/9/20
FGA:	19 vs. Florida, 2/2/20
FTM:	6 vs. Florida, 2/2/20
FTA:	8 vs. Florida, 2/2/20
3FGM:	5 AT ARKANSAS, 2/9/20
3FGA:	8 vs. Alabama, 2/6/20
O-REBOUNDS:	3 AT FLORIDA, 1/12/20
D-REBOUNDS:	5 vs. Northwestern State, 12/13/17
TOTAL REBOUNDS:	5(2x) last at Florida, 1/12/20
ASSISTS:	5 vs. Georgia, 2/27/20
BLOCKS:	1(4x) LAST AT OLE MISS, 2/20/20
STEALS:	4(3x) vs. Florida, 2/2/20
MINUTES:	29 vs. Florida, 2/2/20

SEAS	ON HIGHS
POINTS:	32 AT ARKANSAS, 2/9/20
FGM:	11 AT ARKANSAS, 2/9/20
FGA:	19 vs. Florida, 2/2/20
FTM:	6 vs. Florida, 2/2/20
FTA:	8 vs. Florida, 2/2/20
3FGM:	5 at Arkansas, 2/9/20
3FGA:	8 vs. Alabama, 2/6/20
O-REBOUNDS:	3 AT FLORIDA, 1/12/20
D-REBOUNDS:	3(3x) last at Arkansas, 2/9/20
TOTAL REBOUNDS:	5 AT FLORIDA, 1/12/20
ASSISTS:	5 vs. Georgia, 2/27/20
BLOCKS:	1 AT OLE MISS, 2/20/20
STEALS:	4(3x) vs. Florida, 2/2/20
MINUTES:	29 vs. Florida, 2/2/20

	CAREER STATS															
Year	GP-GS	MIN	FG-FGA	PCT	3FG-FGA	PCT	FT-FTA	PCT	OFF-DEF	TOT-AVG	PF-FO	Α	то	BLK	ST	PTS-AVG
*2017-1	18 24-0	182-7.6	25-61	.410	6-27	.222	11-17	.647	2-26	28-1.2	19-0	15	14	3	5	67-2.8
*2018-1	19 1-0	9-9.0	2-4	.500	1-2	.500	1-2	.500	0-2	2-2.0	0-0	1	0	0	1	6-6.0
2019-20	0 17-0	331-19.5	70-159	.440	20-69	.290	34-41	.829	11-26	37-2.2	35-0	28	28	1	22	194-11.4
TOTAL	42-0	522-12.4	97-224	.433	27-98	.276	46-60	.767	13-54	67-1.6	54-0	44	42	4	28	267-6.4

^{*} at Texas

HIGH SCHOOL

Had an incredible high school career at North Shore High School in Houston where she finished as the school's all-time leading scorer with 3,177 points ... Participated in the 2017 McDonald's All-American Game and won the 3-point shooting contest at the event ... Was ranked as the top point guard and the fourth-best player overall in the 2017 class according to ESPN.com after averaging 28.7 points per game, 6.1 rebounds per game and 4.9 assists per game as a senior ... Her senior season was full of honors as she was named a Naismith Trophy Second-Team All-American, a WBCA Coaches All-American and a semifinalist for the Naismith High School Player of the Year award ... As a junior in 2015-16, Patterson averaged 24.5 points per game, 5.4 steals per game and 4.8 assists per game ... On top of being a Texas Association of Basketball Coaches All-State selection, she was the District 21-6A Most Valuable Player and was tabbed to the all-tournament team of the state tournament ... Led her team to the state semifinals with a 36-2 overall record as a junior. In a game against West Brook her junior season, she recorded a triple-double with 24 points, 12 assists and 11 steals.

PERSONAL

Place of Birth: Houston, Texas ... Parent(s): Greg and Sonya Patterson ... Siblings: Two sisters - Destiny and Makayla; Destiny played volleyball at the University of Houston. ... Major: Media arts and studies ... Shooting Hand: Right

GAME-BY-GAME STATS

Opponent	Min	FG-A	3PT-A	FT-A	O-D-T	PF	Α	TO	BS	ST	PTS
Stetson	12	0-7	0-3	0-2	1-3-4	3	0	3	1	1	(
McNeese State	15	3-7	0-2	0-0	0-3-3	3	4	0	0	0	6
UTSA	11	5-7	1-1	2-4	0-1-1	0	2	0	0	0	13
vs. LSU	DNP										
vs WASHINGTON	11	2-3	0-1	2-2	0-2-2	0	2	0	0	0	6
Louisiana Tech	10	2-2	1-1	0-0	0-1-1	1	2	2	1	1	
at Georgia	2	0-0	0-0	0-0	0-1-1	0	0	0	0	0	(
at Tennessee	DNP										
Northwestern Stat	e 18	2-5	1-4	3-4	0-5-5	2	0	0	1	1	8
Florida State	DNP										
at Oklahoma	2	0-0	0-0	0-0	0-0-0	0	1	0	0	1	(
West Virginia	6	1-4	0-2	1-1	0-0-0	0	0	0	0	0	- 3
Oklahoma State	DNP										
at Kansas State	4	0-1	0-1	0-0	0-1-1	0	0	2	0	0	(
at TCU	DNP										
Kansas	11	1-5	0-3	0-0	0-1-1	1	0	0	0	0	- 2
UCONN	DNP										
at Texas Tech	16	1-5	0-3	0-0	0-3-3	2	1	2	0	0	- 2
at Baylor	DNP										
Iowa State	DNP										
at Kansas	DNP										
TCU	3	0-0	0-0	1-2	0-0-0	1	0	0	0	0	
at West Virgina	DNP										
Kansas State	4	0-0	0-0	0-0	0-0-0	0	0	0	0	1	- (
Texas Tech	13	3-4	1-2	0-0	0-0-0	1	0	2	0	0	
at Oklahoma State	9	2-2	0-0	0-0	0-1-1	1	2	2	0	0	-
Baylor	4	0-0	0-0	0-0	0-0-0	2	0	0	0	0	- (
at Iowa State	1	0-0	0-0	0-0	0-0-0	0	0	0	0	0	- (
Oklahoma	2	0-1	0-1	0-0	0-0-0	1	0	0	0	0	- (
vs Iowa State	6	1-2	1-1	0-0	0-0-0	0	1	0	0	0	- 3
vs West Virginia	4	0-1	0-1	2-2	0-0-0	0	0	0	0	0	
Maine	16	2-5	1-1	0-0	1-4-5	1	0	1	0	0	
Arizona State	2	0-0	0-0	0-0	0-0-0	0	0	0	0	0	- (
vs UCLA	0	0-0	0-0	0-0	0-0-0	0	0	0	0	0	-

(Sophomore- 2018-19

 Opponent
 Min
 FG-A
 3PT-A
 FT-A
 O-D-T
 PF
 A
 TO
 BS
 ST
 PTS

 Duquesne
 9
 2-4
 1-2
 1-2
 0-2-2
 0
 1
 0
 0
 1
 6

Duquesne	9	2-4	1-2	1-2	0-2-2	0	1	0	0	1	6
(Junior - 2019-20)											
Opponent	Min	FG-A	3PT-A	FT-A	O-D-T	PF	Α	то	BS	ST	PTS
Mount St. Mary's	DNP										
at MTSU	DNP										
Stetson	DNP										
at Virginia	DNP										
Morehead St.	DNP										
Grambling St.	DNP										
Austin Peay	DNP										
Charlotte	DNP										
Samford	DNP										
Winthrop	DNP										
Louisville	DNP										
at Cal	24	3-11	1-5	2-2	1-3-4	2	0	3	0	4	9
at S. Carolina	25	5-12	1-5	4-4	0-1-1	1	2	1	0	3	15
Tennessee	9	1-3	1-2	0-0	0-1-1	1	0	1	0	1	3
at Alabama	6	2-3	2-2	0-0	1-1-2	4	0	0	0	0	6
at Florida	28	7-14	3-7	3-4	3-2-5	1	2	0	0	4	20
Texas A&M	20	3-8	1-4	2-2	0-2-2	0	1	3	0	0	9
at LSU	26	1-6	0-2	2-4	0-2-2	3	2	2	0	2	4
Auburn	15	3-7	1-4	0-0	0-2-2	2	1	4	0	2	7
at Missouri	20	5-9	0-2	2-2	0-2-2	4	1	2	0	1	12
Florida	29	9-19	1-7	6-8	0-0-0	4	2	3	0	4	25
Alabama	24	5-13	1-8	0-0	0-3-3	1	4	1	0	0	11
at Arkansas	26	11-18	5-7	5-5	1-3-4	4	1	1	0	1	32
Miss. State	18	6-11	0-2	3-4	1-2-3	1	1	2	0	0	15
at Ole Miss	17	5-12	2-6	3-4	1-2-3	2	5	1	1	0	15
S. Carolina	7	0-1	0-1	0-0	1-0-1	0	0	2	0	0	0
Georgia	16	1-6	0-2	0-0	1-0-1	1	5	2	0	0	2
at Vandy	10	3-6	1-3	2-2	1-0-1	4	1	0	0	0	9

EXTRA STATS ...

	19-20	Career	19-20	Career	
Scored 10+ Points	8	9	3+ Assists	3	4
Scored 15+ Points	6	6	2+ Steals	6	6
Scored 20+ Points	3	3	Led UK in Scoring	2	2
Scored 25+ Points	2	2	Led UK in Rebounds	1	1
Scored 30+ Points	1	1	Led UK in Assists	5	5
Double-figure Rebs	-	-	Led UK in Steals	4	4
Made 3+ 3FG	2	2	Led UK in Blocks	1	1
Double-doubles	_	_			





@kyr.23



@kameron_roach



KAMERON ROACH

#23 • GUARD • JR • 5-6

HOPKINS, S.C./LOWER RICHLAND HS

GENERAL

Physical guard that has great court vision and a skilled passer ... Missed her senior year of high school with an injury, but performed well during summer conditioning and workouts ... Tore her Achilles towards the end of 2018-19 ... Choose Kentucky over Clemson, UNC Charlotte, Furman and South Carolina.

SEC Academic Honor Roll (2018, 2019)

2019-20 (JUNIOR)

Still recovering from an injury sustained at the end of 2019, but slowly getting back to full speed.

2018-19 (SOPHOMORE)

Played in 13 games averaging 4.2 minutes per game ... Saw six minutes in the season opener vs. Alabama State with three steals, four rebounds and reported her first 3 in a game ... Played five minutes vs. Southern, recorded two points on her only attempt and added a rebound ... Recorded seven minutes vs. High Point, tallied one rebound, one assist and one steal ... Saw eight minutes vs. Morehead State and charted three rebounds ... Played seven minutes vs. WCU, scored two points, charted one rebound and an assist.

<u>2017-18 (FRESHMAN)</u>

Played in 15 games during the season averaging 7.3 minutes per game ... Saw a season-high 16 minutes against Sacramento State with three assists, one steal and six points going 4-of-4 from the charity stripe ... Had four points on 2-of-2 shooting and added two defensive boards in nine minutes vs. Gardner-Webb. ... Also had four points against Evansville and Miami (Fla.).

HIGH SCHOOL

A four-year letterwinner and two-year starter for Lower Richland High School under head coach Deborah Wardlaw, helping the Diamond Hornets to a 26-0 record in 2012-13 and a regional and state championship ... Averaged over 10 points with 2.2 rebounds, 2.9 assists, and 2.9 steals per game as a junior, helping the team to the state playoffs where she scored 16 points in the

	CAREER HIGHS
POINTS:	6 vs. Sacramento St., 11/10/17
FGM:	2(3x) last at Miami, 12/10/17
FGA:	6(2x) last vs. Alabama St., 11/07/18
FTM:	4 vs. Sacramento St., 11/10/17
FTA:	4 vs. Sacramento St., 11/10/17
3FGM:	1 vs. Alabama St., 11/07/18
3FGA:	2(2x) last vs. Alabama St., 11/07/18
O-REBOUNDS:	2 vs. Alabama St., 11/07/18
D-REBOUNDS:	2(3x) last vs. Alabama St., 11/07/18
TOTAL REBOUNDS:	4 vs. Alabama St., 11/07/18
ASSISTS:	3 vs. Sacramento St., 11/10/17
BLOCKS:	1 vs. Sacramento St., 11/10/17
STEALS:	3 vs. Alabama St., 11/07/18
MINUTES:	16 vs. Sacramento St., 11/10/17

SEASON HIGHS
POINTS: -
FGM:
<u>FGA:</u> -
FTM:
FTA:
<u>3FGM: -</u>
<u>3FGA:</u> -
O-REBOUNDS: -
D-Rebounds: -
TOTAL REBOUNDS: -
ASSISTS: -
BLOCKS: -
STEALS: -
MINUTES: -

	CAREER STATS															
Year	GP-GS	MIN	FG-FGA	PCT	3FG-FGA	PCT	FT-FTA	PCT	OFF-DEF	TOT-AVG	PF-FO	Α	то	BLK	ST	PTS-AVG
2017-18	15-0	109-7.3	10-26	.385	0-4	.000	4-4	1.000	1-6	7-0.5	13-0	4	15	1	3	24-1.6
2018-19	13-0	54-4.2	4-19	.211	1-2	.500	1-2	.500	5-5	10-0.8	8-0	5	7	0	5	10-0.8
2019-20	0-0	0-0	0-0	.000	0-0	.000	0-0	.000	0-0	0-0	0-0	0	0	0	0	0-0
TOTAL	28-0	163-5.8	14-45	.311	1-6	.167	5-6	.833	6-11	17-0.6	21-0	9	22	1	8	34-1.2

team's first-round win ... Had 11.5 points, 2.2 rebounds, 3.7 assists and 2.1 steals per game as a sophomore, earning South Carolina Basketball Coaches Association All-State and All-Region honors ... Strong shooter that hit 41 percent from the field as a sophomore and 45 percent from the field as a junior ... Also played for Lower Richland's varsity team as a freshman and eighth grader, averaging 6.4 points, 2.5 steals and 2.3 assists per game as a freshman and 4.3 points, 1.6 steals and 1.6 assists per game as an eighth grader ... Named a 2017 McDonald's All-America nominee ... Was a four-star prospect according to ProspectsNation.com and three-star guard by ESPN.com ... Tabbed as the 87th best prospect overall and 22nd best guard in the class by ProspectsNation.com and the 23rd best guard by ESPN.com ... Played on the AAU circuit for Arne Morris and the Carolina Flames ... Participated in 2016 USA Basketball Women's U17 World Championship Team Trials ... Also played tennis and ran track in high school ... Very active outside of sports as a member of the student council, Fellowship of Christian Athletes, National Honor Society, National Technical Honor Society and Future Business Leaders of America ... Was tabbed a high school scholar and Urban League academic honoree ... Won her high school poetry contest in honor of Black History Month.

PERSONAL

Place of Birth: Hopkins, S.C. ... Parent(s): Kendrick Roach, Sr. and Yolande Roach ... Siblings: One brother, Kendrick Roach, Jr. ... Major: Kinesiology and Health Promotion ... Shooting Hand: Right ... Father, Kendrick, ran track at Clemson and brother, Kendrick, Jr., played football at Charleston Southern.

		EXTRA STATS									
	19-20	Career		19-20	Career						
Scored 10+ Points	-	-	2+ Steals	-	-						
Scored 15+ Points	-	-	Led UK in Scoring	-	-						
Scored 20+ Points	-	-	Led UK in Rebounds	-	-						

 Scored 10+ Points

 Scored 15+ Points
 Led UK in Scoring

 Scored 20+ Points
 Led UK in Rebounds

 Made 3+ 3FG
 Led UK in Assists
 1

 Double-figure Rebs
 Led UK in Steals
 1

 Double-doubles
 Led UK in Blocks
 1

GAME-BY-GAME STATS

								- 1	7
	3PT-A				Α		BS		
1-5	0-0	4-4	1-1-2	0	3	2	1	1	- 6
2-2	0-0	0-0	0-2-2	1	0	2	0	0	4
0-0	0-0	0-0	0-0-0	1	0	0	0	0	(
IP									
1-3	0-0	0-0	0-0-0	2	0	1	0	0	- 2
0-0	0-0	0-0	0-1-1	0	1	0	0	0	(
IP									
1-6	0-2	0-0	0-2-2	3	0	1	0	1	- 2
1 2-3	0-0	0-0	0-0-0	2	0	0	0	1	4
IP									
5 2-4	0-1	0-0	0-0-0	0	0	4	0	0	4
IP									
0-1	0-0	0-0	0-0-0	1	0	0	0	0	(
0-0	0-0	0-0	0-0-0	1	0	0	0	0	(
IP									
IP									
IP									
IP									
1-1	0-0	0-0	0-0-0	0	0	2	0	0	- 2
IP									
0-0	0-0	0-0	0-0-0	0	0	0	0	0	(
IP									
0-0	0-0	0-0	0-0-0	1	0	1	0	0	(
IP									
IP									
IP									
0-0	0-0	0-0	0-0-0	1	0	0	0	0	(
IP.				-	÷			_	
IP.									
0-0	0-0	0-0	0-0-0	0	0	1	0	0	(
IP.				_	_		_	_	
	P	P	P	P	P	P	P	P	P

(Sophomore - 20	18-19)										
Opponent	Min	FG-A	3PT-A	FT-A	O-D-T	PF	Α	TO	BS	ST	PTS
Alabama State	6	1-6	1-2	1-2	2-2-4	1	1	1	0	3	4
Southern	5	1-1	0-0	0-0	0-1-1	0	0	0	0	0	2
Virginia	DNP										
Hight Point	7	0-1	0-0	0-0	0-1-1	3	1	0	0	1	0
vs. USF	2	0-0	0-0	0-0	0-0-0	0	0	0	0	0	0
vs. UCLA	DNP										
vs. UNC	DNP										
Morehead St.	8	0-3	0-0	0-0	1-0-1	1	0	3	0	0	0
Rhode Island	3	0-1	0-0	0-0	1-0-1	0	0	0	0	0	0
at Louisville	DNP										
MTSU	1	0-0	0-0	0-0	0-0-0	1	0	0	0	0	0
W. Carolina	7	1-3	0-0	0-0	0-1-1	1	1	1	0	0	2
Murray St.	4	0-1	0-0	0-0	0-0-0	0	0	1	0	1	0
Sacred Heart	2	0-0	0-0	0-0	0-0-0	0	0	0	0	0	0
Vanderbilt	2	0-1	0-0	0-0	1-0-1	0	0	1	0	0	0
at Miss. St.	DNP										
at Tennessee	DNP										
Ole Miss	5	0-1	0-0	0-0	0-0-0	0	2	0	0	0	0
at LSU	2	1-1	0-0	0-0	0-0-0	1	0	0	0	0	2
Missouri	DNP										
at Texas A&M	DNP										
S. Carolina	DNP										
Florida	DNP										
at Auburn	DNP										
at Alabama	DNP										
Arkansas	DNP										
at S. Carolina	DNP										
LSU	DNP										
Texas A&M	DNP										
at Georgia	DNP										
vs. Missouri	DNP										
vs. Princeton	DNP										

at NC State

Opponent	Min	FG-A	3PT-A	FT-A	O-D-T	PF	Α	TO	BS	ST	PTS
Mount St. Mary's	DNP										
at MTSU	DNP										
Stetson	DNP										
at Virginia	DNP										
Morehead St.	DNP										
Grambling St.	DNP										
Austin Peay	DNP										
Charlotte	DNP										
Samford	DNP										
Winthrop	DNP										
Louisville	DNP										
at Cal	DNP										
at S. Carolina	DNP										
Tennessee	DNP										
at Alabama	DNP										
at Florida	DNP										
Texas A&M	DNP										
at LSU	DNP										
Auburn	DNP										
at Missouri	DNP										
Florida	DNP										
Alabama	DNP										
at Arkansas	DNP										
Miss. State	DNP										
at Ole Miss	DNP										
S. Carolina	DNP										
Georgia	DNP										
at Vandy	DNP										

3+ Assists





@jkr_



@jaida_roper



JAIDA ROPER

#32 • GUARD • SR • 5-6

MEMPHIS, TENN./HOUSTON HS

GENERAL

Very athletic and fast guard who contributed right away in her first year on campus ... Loves to push the tempo and play in transition ... Always looking for the open teammate, but can score as well ... Incredible interior passer ... One of the more vocal players on the team that is a big/fun personality in the locker room.

SEC Academic Honor Roll (2017, 2018, 2019)

2019-20 (SENIOR)

In season opener against Mount St. Mary's, scored 13 points going 3-of-3 from the field, 1-of-1 from the 3 and 6-of-8 from the line... Recorded a career-high eight assists against Stetson, including tying a career-high four steals... Scored 10 points against Grambling State, adding seven assists and three steals... Posted 10 points against Austin Peay, dishing out four assists... Led the team with seven assists against Samford... Led UK in points for the first time in her career against Winthrop, doubling her career high to score 30 points on 12-of-13 FG, including 3-of-4 3FG, which is the third-best FG percentage by a player in a single game in program history, added four assists and two steals... Scored 15 points against Florida, adding five rebounds... Scored 10 points against Alabama, with a team-best five assists and two steals... Recorded 14 points vs. Mississippi State on 7-of-8 from the line, adding five assists ... Six assists at Ole Miss, scoring 10 points and going 4-of-4 from the free-throw line... Roper scored 14 points vs. Georgia, going 11-of-11 from the stripe and one from long range, while also leading UK with five rebounds and adding five assists.

2018-19 (JUNIOR)

Played in all 33 of the team's games with two starts averaging 20.8 minutes per game ... Averaged 6.8 points per game finishing second on the team with 77 assists ... Also added 27 steals and 1.9 rebounds per game ... Hit 39.7 percent from the field, 34.6 percent from long range and 83.1 percent from the free-throw line ... Scored 10 or more points in eight games with one 15+ point performance ... Had three or more assists in 11 games and two or steals in six games ... Led UK in assists nine times during the year ... Hit at least one three in 20 of her 33 games played and had at least one assist in 29 games ... Led Kentucky in assists with six in season opener vs. Alabama State, scoring eight points with four steals in 22 minutes ... Played 24 minutes vs.

	CAREER HIGHS
POINTS:	30 vs. Winthrop, 12/11/19
FGM:	12 vs. Winthrop, 12/11/19
FGA:	13(2x) vs. Florida, 2/2/20
FTM:	11 vs. Georgia, 2/27/20
FTA:	11 vs. Georgia, 2/27/20
3FGM:	3(3x) LAST VS. WINTHROP, 12/11/19
3FGA:	5(2x) last vs. Grambling State, 11/26/19
O-REBOUNDS:	3(4x) LAST VS. AUBURN, 1/27/20
D-REBOUNDS:	6 vs. Samford, 12/08/19
TOTAL REBOUNDS:	6(2x) last vs. Samford, 12/08/19
ASSISTS:	8 vs. Stetson, 11/13/19
BLOCKS:	2 vs. Marshall, 11/26/17
STEALS:	4(3x) last vs. Stetson, 11/13/19
MINUTES:	36 vs. Florida, 2/2/20

SEA	SON HIGHS
POINTS:	30 vs. Winthrop, 12/11/19
FGM:	12 vs. Winthrop, 12/11/19
FGA:	13(2x) last vs. Florida, 2/2/20
FTM:	11 vs. Georgia, 2/27/20
FTA:	11 vs. Georgia, 2/27/20
3FGM:	3 vs. Winthrop, 12/11/19
3FGA:	5 vs. Grambling State, 11/26/19
O-REBOUNDS:	3(2x) LAST VS. AUBURN, 1/27/20
D-REBOUNDS:	6 vs. Samford, 12/08/19
TOTAL REBOUNDS:	6 vs. Samford, 12/08/19
ASSISTS:	8 vs. Stetson, 11/13/19
BLOCKS:	1 AT VANDERBILT, 3/1/20
STEALS:	4 vs. Stetson, 11/13/19
MINUTES:	36 vs. Florida, 2/2/20
1	

	CAREER STATS															
Year	GP-GS	MIN	FG-FGA	PCT	3FG-FGA	PCT	FT-FTA	PCT	OFF-DEF	TOT-AVG	PF-FO	Α	то	BLK	ST	PTS-AVG
2016-17	32-2	385-12.0	28-88	.318	10-32	.313	17-21	.810	11-18	29-0.9	35-0	39	29	1	12	83-2.6
2017-18	30-2	538-17.9	49-135	.363	15-41	.366	33-50	.660	10-45	55-1.8	49-1	57	46	7	16	146-4.9
2018-19	33-2	685-20.8	69-174	.397	27-78	.346	59-71	.831	20-42	62-1.9	58-1	77	42	1	27	224-6.8
2019-20	28-17	709-25.3	69-174	.397	18-54	.333	71-91	.780	23-51	74-2.6	51-2	96	48	1	30	227-8.1
TOTAL	123-23	2317-18.8	215-571	.377	70-205	.341	180-233	.773	64-156	220-1.8	193-4	269	165	10	85	680-5.5

USF in first game of Paradise Jam, scoring 13 points on 5-of-9 shooting with two 3s ... In second game of Paradise Jam vs. UCLA she went 3-of-4 from long range for nine points ... Shined vs. Murray State scoring a career-high 15 points on 5-of-8 shooting and led UK with six assists ... Played an instrumental role in win at Tennessee, scoring 10 points, including a 3 in the final minute to stretch Kentucky's lead by five ... Scored eight of Kentucky's last nine points in the game and led Wildcats with three assists ... Made her second start of the season at LSU, adding a valuable statline with 10 points, three assists, two steals and a rebound ... Huge minutes vs. Princeton in the NCAA Tournament playing 30 minutes with seven points, one 3, three rebounds, five assists and two steals.

2017-18 (SOPHOMORE)

Played in 30 games with two starts ... Averaged 17.9 minutes per game ... Posted 4.9 points per game and finished second on the team with 57 assists during the year ... Hit 36.6 percent from long range ... Scored 10 or more points in six games ... Led Kentucky in rebounding once with a career-high six rebounds at Florida ... Paced the Wildcats in assists seven times and in steals four times ... Set career highs during the season in points scored, field-goals made, free-throws made, 3-pointers made, offensive rebounds, defensive rebounds, total rebounds, assists, blocks, steals and minutes ... Started the season by setting back-to-back-to-back career-high scoring performances with nine points against Sacramento State and 10 points vs. Gardner-Webb before 14 at Montana ... Added five rebounds and three assists against Montana ... Dished out five assists against Marshall with five rebounds ... Had back-to-back games with six assists against Tennessee Tech and Evansville adding 10 points against the Aces with twp rebounds ... Had two or more assists in 18 games ... Played a career-high 32 minutes vs. Georgia with eight points.

2016-17 (FRESHMAN)

Played in 32 of the team's 33 games with two starts ... Averaged 12.0 minutes per game, 2.6 points per game and 1.2 assists per game with 12 steals ... First career start came against Radford when she played a season-best 25 minutes, scoring two points with four assists ... Also started against Washington State ... Showed her ability as an interior passer with three or more assists in five games, while leading Kentucky in assists three times ... Career-high eight points against Georgia, going 2-for-3 from long range with one assist ... Followed that performance with six points against Arkansas, hitting two 3s ... Scored seven points four times, including seven points and five assists against Ole Miss and seven points and four assists against Georgia ... Had a season-best six assists against New Hampshire.

HIGH SCHOOL

A four-star prospect according ProspectsNation.com and three-star guard according to ESPN. com ... Earned high praise for her performance in the 2015 EBA Super 64 Camp, as ProspectsNation.com listed her strengths as slasher, distributor and coachable ... Played in the Basketball Coach Association of Tennessee East-West All-Star game in 2016 ... Shined in her team's 15-AAA championship game last season, scoring 22 points to earn the tournament most valuable player award ... Scored over 1,500 career points for Houston High School under head coach Chad Becker ... Averaged 13.2 points per game, 5.2 assists per game, 4.1 rebounds per game and 2.8 steals per game her senior season ... The Commercial Appeal Best of Preps Class AAA honors fourth straight seasons ... Helped Houston High School to several championships ... As a sophomore, she led the team to the Division I Class AAA State Tournament, where she posted a team-high nine points in the team's loss to Blackman ... Was named the district most valuable player as a sophomore as Houston High finished with a 26-8 record and won a district and regional championship ... Was one of 17 Class AAA players to be named to the Tennessee Sports Writers Association All-State Team her sophomore year ... Averaged 17.8 points per game, 5.7 assists per game, 3.9 steals per game and 3.6 rebounds per game, shooting 40 percent from 3-point land as a sophomore Was named to the all-region tournament team her junior and sophomore seasons.

<u>PERSONAL</u>

Place of Birth: Chicago, Ill. ... Parent(s): John and Kina Roper ... Siblings: One brother (John) ... Major: Psychology ... Shooting Hand: Right

	EXTRA STATS												
	19-20	Career		19-20	Career								
Scored 10+ Points	11	25	3+ Assists	17	37								
Scored 15+ Points	2	3	2+ Steals	9	18								
Scored 20+ Points	1	1	Led UK in Scoring	1	1								
Scored 25+ Points	1	1	Led UK in Rebounds	2	3								
Scored 30+ Points	1	1	Led UK in Assists	12	31								
Made 3+ 3FG	1	3	Led UK in Steals	3	9								
Double-figure Rebs	-	-	Led UK in Blocks	1	6								
Double-doubles	-	-											

GAME-BY-GAME STATS

(Freshman - 2016	-17)										
Opponent	Min	FG-A	3PT-A		O-D-T	PF	Α	TO	BS	ST	PTS
Miami (Fla.)	4	0-0	0-0	0-0	0-0-0	0	1	1	0	0	0
Albany	14	0-2	0-0	0-0	0-0-0	1	1	1	0	1	C
New Hampshire	21	1-5	0-0	0-0	0-1-1	0	6	1	0	0	2
at Colorado	10	1-3	0-1	2-2	0-1-1	2	0	3	0	0	4
MSU	9	0-2	0-0	2-4	0-0-0	1	0	3	0	0	2
Samford	4	0-0	0-0	0-0	0-0-0	1	0	0	0	0	С
Oklahoma	2	0-0	0-0	0-0	0-0-0	0	0	0	0	0	0
at Louisville	DNP										
MTSU	18	2-3	0-0	3-4	1-2-3	1	3	1	0	0	7
Arizona St.	5	0-1	0-0	0-0	0-0-0	0	0	0	0	1	C
Radford	25	1-5	0-2	0-0	0-1-1	1	4	2	0	2	2
Washington St.	16	0-0	0-0	0-0	0-0-0	2	1	2	0	1	С
at Duke	6	1-2	0-1	0-0	0-0-0	1	0	0	0	1	2
at Tennessee	9	1-3	0-1	0-0	0-0-0	2	1	1	0	0	2
Mizzou	21	2-7	1-3	0-0	1-2-3	1	2	1	0	0	5
TAMU	11	1-3	0-1	0-0	1-0-1	0	0	2	0	1	2
at Alabama	16	1-6	0-2	0-0	1-1-2	2	1	0	0	0	2
Georgia	24	2-4	1-1	2-2	0-2-2	2	4	1	0	0	7
at LSU	16	2-5	1-2	0-0	3-0-3	0	1	3	0	0	5
at Auburn	9	0-2	0-2	0-0	0-1-1	1	1	3	0	0	C
Ole Miss	18	2-4	1-1	2-2	1-0-1	4	5	1	0	0	7
at Mizzou	16	2-4	1-2	2-2	2-1-3	2	0	0	0	1	7
USC	13	0-1	0-1	1-2	0-1-1	1	1	1	0	1	1
Vandy	10	0-4	0-2	0-0	0-0-0	0	0	0	1	2	С
at Georgia	14	3-5	2-3	0-0	0-1-1	0	1	0	0	0	8
at Arkansas	7	2-2	2-2	0-0	0-0-0	0	0	0	0	0	6
Florida	12	1-2	1-1	2-2	0-0-0	3	0	1	0	0	5
Miss. St.	17	2-6	0-1	0-0	1-2-3	2	1	1	0	0	4
at USC	9	1-4	0-1	1-1	0-0-0	1	1	0	0	0	3
vs. Alabama	6	0-1	0-0	0-0	0-0-0	1	0	0	0	0	С
vs. USC	15	0-1	0-1	0-0	0-1-1	1	2	0	0	1	C
Belmont	5	0-0	0-0	0-0	0-1-1	1	1	0	0	0	0
Ohio State	3	0-1	0-1	0-0	0-0-0	1	1	0	0	0	С

(Sophomore - 201											
Opponent	Min	FG-A	3PT-A	FT-A	O-D-T	PF	Α	TO	BS	ST	PTS
Sacramento St.	21	3-6	1-2	2-2	2-0-2	2	3	1	1	0	9
Gardner-Webb	25	5-5	0-0	0-0	0-1-1	3	2	0	0	0	10
at Montana	26	5-10	1-5	3-3	1-4-5	1	3	3	0	1	14
at Washington St.		1-6	0-1	2-3	2-1-3	1	2	2	1	0	4
Morehead St.	25	3-6	0-1	4-7	0-2-2	4	3	2	0	1	10
Marshall	22	0-5	0-1	1-2	0-5-5	0	5	1	2	0	1
at Baylor	24	4-7	3-4	1-4	0-0-0	0	1	1	0	1	12
Tennessee Tech	24	1-5	1-3	4-6	1-3-4	3	6	2	1	1	7
Evansville	23	4-8	0-1	2-5	1-1-2	3	6	1	1	1	10
at FGCU	29	5-8	1-1	0-0	1-3-4	3	2	5	0	2	11
at Miami (Fla.)	DNP										
Louisville	24	3-5	1-2	2-2	0-1-1	2	2	3	0	0	9
California	25	2-10	1-2	1-2	0-1-1	2	2	3	0	2	6
at Middle Tenn.	21	1-3	1-2	1-2	0-1-1	1	1	3	0	1	4
Tennessee	32	2-7	1-4	0-0	0-4-4	4	2	2	0	1	5
at TAMU	5	1-3	1-1	0-0	0-0-0	2	1	0	0	0	3
Georgia	32	2-6	0-1	4-4	0-4-4	5	0	2	0	1	8
at Florida	24	1-7	1-2	0-0	1-5-6	1	1	2	0	0	3
at Vanderbilt	18	0-4	0-0	3-4	0-2-2	0	2	1	0	1	3
South Carolina	12	1-1	0-0	0-0	0-0-0	1	3	1	0	0	2
Alabama	12	1-3	0-1	0-0	0-0-0	0	2	3	0	1	2
at Arkansas	14	1-2	0-0	3-4	0-2-2	2	2	1	0	1	5
Auburn	7	0-2	0-0	0-0	0-0-0	0	2	0	0	1	0
LSU	DNP										
at Missouri	8	0-2	0-1	0-0	0-0-0	0	0	0	0	0	0
at Mississippi St.	11	1-1	1-1	0-0	1-1-2	2	2	1	0	0	3
Arkansas	13	1-4	0-1	0-0	0-1-1	1	1	0	0	0	2
at South Carolina	6	0-0	0-0	0-0	0-2-2	1	1	3	0	0	0

(Junior - 2018-19)											
Opponent	Min	FG-A	3PT-A	FT-A	O-D-T	PF	Α	TO	BS	ST	PTS
Alabama State	22	3-6	1-3	1-2	1-2-3	0	6	2	0	4	8
Southern	18	3-6	2-3	0-0	0-2-2	1	2	0	0	0	8
Virginia	19	4-7	1-2	2-2	0-0-0	1	3	1	0	0	11
Hight Point	23	1-6	1-2	0-0	0-1-1	1	2	2	`1	0	3
vs. USF	24	5-9	2-3	1-1	1-2-3	2	2	0	0	0	13
vs. UCLA	26	3-5	3-4	0-0	0-0-0	4	1	0	0	1	9
vs. UNC	17	1-4	1-2	3-4	0-1-1	4	0	1	0	1	6
Morehead St.	26	2-8	0-4	10-10	2-2-4	3	1	3	0	2	14
Rhode Island	20	0-5	0-0	4-5	3-0-3	1	3	0	0	0	4
at Louisville	11	2-3	1-2	0-1	0-2-2	3	0	1	0	0	5
MTSU	17	2-3	0-0	2-2	0-1-1	2	1	4	0	0	6
W. Carolina	23	5-8	2-4	0-0	1-2-3	1	7	1	0	1	12
Murray St.	23	5-8	1-4	4-5	0-2-2	1	6	0	0	1	15
Sacred Heart	25	5-8	2-4	0-0	1-2-3	2	5	3	0	1	12
Vanderbilt	24	2-6	1-4	3-4	0-2-2	2	5	2	0	1	8
at Miss. St.	22	2-5	1-4	0-0	0-0-0	3	1	4	0	0	5
at Tennessee	27	3-8	1-3	3-4	1-0-1	3	3	4	0	1	10
Ole Miss	25	1-3	0-2	5-7	0-1-1	4	4	3	0	1	7
at LSU	33	4-9	0-3	2-2	0-1-1	1	3	4	0	2	10
Missouri	18	1-5	1-3	0-0	2-0-2	1	0	0	0	0	3
at Texas A&M	19	1-5	0-1	0-0	2-3-5	3	1	1	0	2	2
S. Carolina	20	1-6	1-2	2-2	3-2-5	2	1	0	0	0	5 5 4
Florida	18	1-6	0-2	3-3	1-1-2	0	1	0	0	0	- 5
at Auburn	17	0-2	0-2	4-5	0-1-1	0	1	1	0	0	
at Alabama	12	2-3	0-0	0-0	0-0-0	0	3	0	0	1	4
Arkansas	14	1-2	0-0	2-4	0-0-0	1	1	0	0	0	4
at S. Carolina	11	1-1	0-0	0-0	0-3-3	0	1	2	0	0	2
LSU	16	0-1	0-0	0-0	0-3-3	3	2	0	0	0	0
Texas A&M	16	2-6	1-4	0-0	1-1-2	0	0	0	0	1	5
at Georgia	26	2-6	2-3	2-2	0-1-1	1	3	2	0	4	8
vs. Missouri	16	1-4	0-1	2-2	0-1-1	5	2	1	0	1	4
vs. Princeton	30	2-5	1-3	2-2	0-3-3	1	5	0	0	2	7
at NC State	27	1-5	1-4	2-2	1-0-1	2	1	0	0	0	5

(Senior - 2019-20)											
Opponent	Min		3PT-A		O-D-T	PF	Α_	TO	BS		PTS
Mount St. Mary's	23	3-3	1-1	6-8	0-1-1	1	2	2	0	2	13
at MTSU	18	2-7	0-2	1-2	2-2-4	0	2	3	0	0	5
Stetson	26	0-7	0-3	0-0	0-4-4	0	8	5	0	4	0
at Virginia	31	2-10	0-3	0-1	0-3-3	3	1	2	0	0	- 4
Morehead St.	24	3-9	1-3	0-0	1-0-1	4	4	0	0	0	7
Grambling St.	27	4-8	2-5	0-0	0-2-2	1	7	1	0	3	10
Austin Peay	23	4-4	1-1	1-3	0-1-1	1	4	3	0	1	10
Charlotte	23	2-6	1-4	5-6	0-2-2	0	4	1	0	0	10
Samford	28	1-4	1-3	0-0	0-6-6	1	7	1	0	1	3
Winthrop	28	12-13	3-4	3-6	2-1-3	2	4	2	0	2	30
Louisville	28	1-3	0-0	2-3	0-1-1	2	3	1	0	0	- 4
at Cal	17	2-3	0-0	2-2	1-0-1	5	3	0	0	1	6
at S. Carolina	25	2-4	0-0	3-4	0-1-1	3	0	3	0	1	7
Tennessee	29	1-7	0-2	0-0	0-1-1	3	3	3	0	0	2
at Alabama	17	0-2	0-1	1-2	2-2-4	1	2	1	0	1	1
at Florida	20	1-5	0-2	0-0	2-0-2	1	2	1	0	2	2
Texas A&M	22	2-4	1-1	0-0	1-1-2	3	2	0	0	0	5
at LSU	25	2-7	1-2	5-6	3-0-3	5	0	1	0	0	10
Auburn	26	1-5	0-1	2-2	3-1-4	0	4	4	0	3	13
at Missouri	21	3-5	1-1	0-0	1-3-4	3	3	4	0	2	7
Florida	36	5-13	1-3	4-8	1-4-5	1	1	1	0	1	15
Alabama	24	1-4	1-2	7-8	1-3-4	3	5	0	0	2	10
at Arkansas	35	4-9	1-4	0-0	0-3-3	4	6	0	0	0	9
Miss. State	23	3-8	1-2	7-8	1-1-2	1	5	5	0	0	14
at Ole Miss	24	3-8	0-2	4-4	0-2-2	1	6	1	0	2	10
S. Carolina	26	2-9	0-1	3-3	0-1-1	1	2	1	0	1	7
Georgia	26	1-2	1-1	11-11	2-3-5	0	5	0	0	1	14
at Vandy	24	2-5	0-0	4-4	0-2-2	1	1	2	1	0	8







TATYANA WYATT

#14 • FORWARD • JR • 6-2

COLUMBUS, GA./COLUMBUS HS

GENERAL

Explosive athlete that was a star volleyball player and won a volleyball and basketball state championship in high school ... Very versatile player that can play outside the post and is very physical when she plays in the post ... Won a state championship in basketball her senior year by hitting a 3 late in overtime coming out of the post position ... Chose Kentucky over Georgetown, Vanderbilt and North Carolina.

SEC Academic Honor Roll (2018, 2019)

2019-20 (JUNIOR)

In season opener against Mount St. Mary's, scored 10 points and added five rebounds ... Scored nine points and 10 rebounds, adding a block, against Stetson... Recorded 10 points and led Kentucky with eight rebounds against Morehead State... Posted nine points with five rebounds against Austin Peay... Scored 10 points and six rebounds against Winthrop, and went 2-of-2 from long range... Scored 12 points with five rebounds against Louisville, went 2-of-3 from long range... Led Kentucky with eight rebounds at Cal... Recorded eight points and six rebounds vs. Mississippi State ... Scored nine points going 4-of-7 from the field at Ole Miss.

2018-19 (SOPHOMORE)

Played and started 32 of the Wildcats' 33 games averaging 20.2 minutes per game ... Posted 6.9 points per game with 3.8 rebounds per game ... Added 38 assists, 17 blocks and 16 steals ... Had 10 or more points in eight games and 15 or more points in two games ... Led UK in scoring once during the year, scoring 17 points at Georgia, while she led UK in rebounding three times and in blocks eight times ... Had five or more rebounds in 13 games including accomplishing the feat in four of her last six games ... Hit nine 3s during the year and shot 40.6 percent from the field overall ... Shined vs. WCU, playing 20 minutes with 16 points on 8-of-10 from the field and six rebounds ... Added to Kentucky's rebounding success vs. Sacred Heart, charting seven boards, while also posting five points and two blocks ... Contributed nine points and a 3 on her only attempt at LSU adding three rebounds and a block ... Scored in double figures vs. LSU with 12 points adding five defensive rebounds and two blocks ... Followed with 10 points vs. Texas A&M

	CAREER HIGHS
POINTS:	20 vs. Evansville, 12/05/17
FGM:	8(2x) LAST VS. WCU, 12/18/18
FGA:	15 vs. Missouri, 03/08/19
FTM:	5(2x) LAST at Georgia, 03/03/19
FTA:	8 vs. MTSU, 12/15/18
3FGM:	3 vs. Arkansas, 02/15/18
3FGA:	4 AT MIAMI, 12/10/17
O-REBOUNDS:	8 vs. Evansville, 12/05/17
D-REBOUNDS:	6(3x) last vs. Mississippi State, 2/16/20
TOTAL REBOUNDS:	10(2x) LAST VS. STETSON, 11/13/19
ASSISTS:	2(2x) last at Louisville, 12/10/18
Вьоскя:	3 vs. Tennessee Tech, 12/03/17
STEALS:	3 AT CAL, 12/21/19
MINUTES:	33(2x) vs. Missouri, 03/08/19

	SEASON HIGHS
POINTS:	12 vs. Louisville, 12/15/19
FGM:	5(2x) last vs. Louisville, 12/15/19
FGA:	13 vs. Stetson, 11/13/19
FTM:	3(2x) last vs. Grambling State, 11/26/19
FTA:	4 AT CAL, 12/21/19
3FGM:	2(2x) last vs. Louisville, 12/15/19
3FGA:	3(2x) last at Alabama, 1/9/20
O-REBOUNDS:	6 vs. Stetson, 11/13/19
D-REBOUNDS:	6(2x) last vs. Mississippi State, 2/16/20
TOTAL REBOUNDS:	10 vs. Stetson, 11/13/19
ASSISTS:	1(6x) last vs. Georgia, 2/27/20
Вьоскя:	1(9x) LAST AT OLE MISS, 2/20/20
STEALS:	3 AT CAL, 12/21/19
MINUTES:	28 vs. Louisville, 12/15/19

							CARE	ER S	STATS							
Year	GP-GS	MIN	FG-FGA	PCT	3FG-FGA	PCT	FT-FTA	PCT	OFF-DEF	TOT-AVG	PF-FO	Α	то	BLK	ST	PTS-AVG
2017-18	24-4	404-16.8	57-135	.422	15-46	.326	30-43	.698	35-48	83-3.5	49-1	7	21	8	8	159-6.6
2018-19	32-32	645-20.2	82-202	.406	9-32	.281	48-72	.667	49-73	122-3.8	99-4	5	38	17	16	221-6.9
2019-20	27-20	455-16.9	56-146	.384	9-21	.429	16-31	.516	36-64	100-3.7	68-3	6	32	9	7	137-5.1
TOTAL	83-56	1504-18.1	195-483	.404	33-99	.333	94-146	.644	120-185	305-3.7	216-8	18	91	34	31	517-6.2

marking back-to-back double-figure games for the first time this season ... Led UK in scoring at Georgia with 17 points, the only Wildcat in doubles figures ... Had UK's only block in the game and grabbed four rebounds ... Had 12 points going 4-of-4 from the field against Princeton in the NCAA Tournament with five boards.

2017-18 (FRESHMAN)

Missed eight games due to injury during the season but played in 24 games with four starts throughout the season ... Averaged 6.6 points and 3.5 rebounds per game ... Shot 42.2 percent from the field and 32.6 percent from long range hitting 15 3-pointers ... Scored 10 or more points seven times leading Kentucky in scoring once ... Led UK in rebounding four times, in steals once and in blocks twice ... Had five or more rebounds seven times Started the year with 13 points on 5-of-6 shooting against Sacrament State ... Had 12 points against Tennessee Tech with three blocks and two assists ... Recorded her first career double-double against Evansville with 20 points and 10 rebounds, which was the first 20-10 game of the year for UK ... Had 11 points in her first career start at FGCU ... Made her third career start at Florida, adding six points and a career-high six defensive rebounds ... Came off the bench to score 11 points and hit a season-best three 3s against Arkansas with all three 3s coming in the second half after the Razor-backs had tied the game ... Hit a 3 in 11 games and scored at least one point in every game she played but one.

HIGH SCHOOL

A four-year starter for the Columbus High School, leading the Blue Devils to four straight 20-win seasons ... Scored 27 points and hit a buzzer-beating 3 to lift Columbus to the Class AAAA State Championship as a senior ... Averaged 22.2 points per game, 6.7 rebounds per game, 1.0 assists per game, 2.0 steals per game and 1.6 blocks per game as a senior to earn Region 1-4A Player of the Year and all-state by the Atlanta Journal-Constitution ... Earned the Sue Walton Outstanding Athlete of the Year Award at the 2017 Sportsvisions Female Athletes of the Year banquet ... Helped Columbus High School make the state quarterfinals last season, averaging over 20 points per game with 8.9 rebounds, 1.7 steals and 1.3 blocks per game, hitting an impressive 49% from the field ... Hit 48% from the field as a sophomore, averaging 18.8 points, 6.3 rebounds, 1.8 steals and 2.3 blocks ... Was a key player on Columbus High School's state runner-up team as a freshman, averaging 11.2 points, 4.5 rebounds and 1.0 blocks per game ... Was named Georgia Sportswriters Association Class AAAA Second-Team All-State as a junior ... All-around athlete that was a star volleyball player at Columbus High School, where she had over 1,000 career kills leading the team to a state championship title her junior year, state runner-up title her sophomore season and a state semifinal appearance her senior season ... Named a 2017 McDonald's All-America nominee ... A skilled post player that is ranked as the 63rd overall player in this class and 12th best forward by ProspectsNation.com ... A three-star prospect by ESPN.com ... Played AAU for FBC under head coach Alfred Motton ... Stellar volleyball career letting all four years as an outside hitter helping her team win multiple state championships ... Was a member of the National Honor Society and Spanish Honor Society ... Was named to her high school's honor roll.

PERSONAL

Place of Birth: Columbus, Ga. ... Parent(s): Tim and Nancy Wyatt ... Siblings: Two brothers, Quintavius Wyatt and Tim Wyatt, Jr., and one sister, Cierra Stokes ... Brother, Quintavius played basketball at Concordia College ... Major: Psychology ... Shooting Hand: Right

		EXT	RA STATS			
	19-20	Career		19-20	Career	
Scored 10+ Points	4	19	2+ Steals	1	6	
Scored 15+ Points	-	3	Led UK in Scoring	-	2	
Scored 20+ Points	-	1	Led UK in Rebounds	6	13	
Made 3+ 3FG	-	1	Led UK in Assists	-	-	
Double-figure Rebs	1	2	Led UK in Steals	-	1	
Double-doubles	-	1	Led UK in Blocks	2	12	
3+ Assists	-	-				

GAME-BY-GAME STATS

Opponent			3PT-A		O-D-T	PF	Α	TO	BS	ST	PT
Sacramento St.	15	5-6	1-2	2-3	0-2-2	2	0	1	0	1	1
Gardner-Webb	DNP										
at Montana	DNP										
at Washington St.	DNP										
Morehead St.	DNP										
Marshall	DNP										
at Baylor	13	1-7	1-3	0-2	3-1-4	4	0	2	0	0	
Tennessee Tech	16	6-9	0-1	0-1	2-1-3	3	2	2	3	0	- :
Evansville	19	8-11	1-2	3-4	8-2-10	0	0	2	1	1	- 2
at FGCU	20*	5-12	0-2	1-1	5-3-8	4	1	4	1	1	- :
at Miami (Fla.)	20*	2-8	2-4	0-0	1-1-2	2	0	1	0	0	
Louisville	19	3-6	1-2	3-4	0-2-2	2	0	0	0	0	
California	23	3-7	2-3	2-2	4-2-6	4	1	1	0	1	
at Middle Tenn.	22	2-4	1-3	4-4	0-2-2	3	1	2	1	0	
Tennessee	18	2-5	0-1	0-0	1-5-6	0	0	0	0	1	
at TAMU	12	2-2	0-0	2-2	0-1-1	1	0	0	0	0	
Georgia	10	0-4	0-0	2-4	0-1-1	1	0	1	1	0	
at Florida	33*	3-11	0-2	0-0	0-6-6	2	0	2	0	0	
at Vanderbilt	18*	1-8	0-1	0-0	0-4-4	5	0	1	0	1	
South Carolina	DNP										
Alabama	DNP										
at Arkansas	DNP										
Auburn	1	0-0	0-0	0-0	0-1-1	0	0	0	0	0	
LSU	8	1-1	0-0	0-0	1-2-3	2	1	0	0	0	
at Missouri	18	1-3	1-3	3-3	1-0-1	4	0	0	0	1	
at Mississippi St.	16	1-5	0-2	1-2	4-3-7	3	0	0	0	0	
Arkansas	17	3-5	3-5	2-2	0-2-2	0	1	1	0	0	
at South Carolina	21	2-7	0-5	4-5	3-2-5	1	0	1	0	0	
at Ole Miss	21	3-5	1-1	1-4	1-0-1	3	0	0	0	1	
Mississippi St.	9	1-3	0-1	0-0	1-2-3	0	0	0	0	0	
vs. Alabama	16	1-5	0-2	0-0	0-1-1	1	0	0	1	0	_
vs. Miss. State	19	1-1	1-1	0-0	0-2-2	2	0	0	0	0	

(Sophomore - 20											
Opponent	Min		3PT-A		O-D-T	PF	Α_	TO	BS		PTS
Alabama State	17	1-7	0-1	2-2	4-2-6	2	0	2	0	0	4
Southern	23	2-6	0-0	4-6	4-1-5	2	0	1	0	2	8
Virginia	22	2-11	1-3	0-0	3-1-4	2	0	0	1	2	5
Hight Point	DNP										
vs. USF	19	2-9	0-2	0-0	1-4-5	3	0	1	0	1	4
vs. UCLA	1	0-0	0-0	0-0	0-0-0	0	0	0	0	0	0
vs. UNC	22	3-5	0-0	1-4	0-2-2	3	0	0	0	1	7
Morehead St.	13	0-2	0-0	0-2	1-2-3	3	0	0	0	0	0
Rhode Island	26	1-5	0-0	2-3	1-3-4	4	0	2	0	2	4
at Louisville	24	2-3	1-2	2-2	1-0-1	5	2	3	0	0	7
MTSU	23	2-5	1-2	3-8	2-3-5	2	0	0	0	0	8
W. Carolina	20	8-10	0-0	0-0	1-5-6	3	1	1	1	0	16
Murray St.	17	2-5	0-0	1-2	3-1-4	2	0	2	0	1	5
Sacred Heart	19	1-7	0-2	3-4	2-5-7	3	0	1	2	0	5
Vanderbilt	15	2-2	0-0	0-0	1-2-3	4	1	1	0	0	4
at Miss. St.	21	3-5	1-1	2-2	0-1-1	5	0	1	1	1	9
at Tennessee	19	1-2	0-1	0-0	0-2-2	4	0	1	1	0	2
Ole Miss	17	1-5	0-0	1-4	3-2-5	4	0	3	0	0	3
at LSU	15	4-5	1-1	0-1	2-1-3	5	0	1	1	0	9
Missouri	20	3-7	1-2	4-6	3-3-6	2	0	0	1	0	11
at Texas A&M	23	1-4	0-1	2-2	2-4-6	3	0	4	0	0	4
S. Carolina	19	3-6	1-3	1-1	1-3-4	3	1	1	0	0	8
Florida	11	1-2	0-0	0-0	0-2-2	2	0	3	0	0	2
at Auburn	23	4-5	0-0	1-2	1-2-3	5	0	0	0	1	9
at Alabama	30	4-9	0-1	2-2	0-2-2	2	0	2	0	2	10
Arkansas	16	2-7	0-2	0-0	0-1-1	3	0	2	1	0	4
at S. Carolina	12	2-9	0-1	0-0	1-3-4	4	0	0	1	0	4
LSU	28	3-12	1-3	5-6	0-5-5	3	0	1	2	0	12
Texas A&M	23	5-9	0-1	0-0	1-4-5	4	0	1	3	1	10
at Georgia	24	6-10	0-0	5-6	1-3-4	3	0	1	1	0	17
vs. Missouri	33	4-15	0-1	3-3	3-1-4	2	0	1	0	0	11
vs. Princeton	25	4-4	0-0	4-4	3-2-5	3	0	2	0	0	12
at NC State	25	3-0	1-2	0-0	1-1-5	1	0	0	1	2	7

Opponent	Min	FG-A	3PT-A	FT-A	O-D-T	PF	Α	TO	BS	ST	PTS
Mount St. Mary's	16	4-8	0-1	2-3	3-2-5	3	0	2	1	0	10
at MTSU	16	3-9	0-0	1-2	4-1-5	3	0	2	0	0	7
Stetson	17	3-13	0-1	3-3	6-4-10	1	0	1	1	1	9
at Virginia	18	2-6	1-2	0-0	0-4-4	3	0	3	0	0	5
Morehead St.	19	5-7	0-0	0-3	2-6-8	1	0	0	1	0	10
Grambling St.	19	2-4	0-0	3-3	2-3-5	0	1	4	0	0	7
Austin Peay	DNP										
Charlotte	20	4-8	1-1	0-0	3-2-5	2	0	1	0	0	9
Samford	12	0-2	0-0	0-0	0-2-2	4	1	1	1	0	0
Winthrop	18	4-8	2-2	0-0	1-5-6	1	1	1	0	1	10
Louisville	28	5-8	2-3	0-0	3-2-5	0	0	0	0	0	12
at Cal	27	2-5	0-0	0-4	3-5-8	5	0	1	0	3	4
at S. Carolina	15	0-4	0-1	0-0	2-0-2	5	1	1	0	0	0
Tennessee	10	0-2	0-0	0-0	0-1-1	3	0	1	1	0	0
at Alabama	27	1-5	1-3	0-0	2-2-4	4	0	3	1	0	3
at Florida	15	0-9	0-1	0-0	2-5-7	2	0	0	0	0	0
Texas A&M	7	1-2	0-0	0-0	1-2-3	3	0	0	0	0	2
at LSU	15	0-5	0-0	0-0	0-1-1	1	0	1	0	0	0
Auburn	16	2-3	1-2	0-0	0-3-3	3	0	1	0	0	5
at Missouri	14	1-2	0-0	2-3	0-0-0	0	0	0	0	1	4
Florida	14	0-4	0-2	1-2	0-1-1	5	0	0	0	0	1
Alabama	13	3-5	0-0	1-1	0-1-1	3	0	2	1	0	7
at Arkansas	11	3-3	0-0	0-2	0-1-1	2	0	2	0	0	6
Miss. State	21	4-6	0-1	0-0	0-6-6	3	0	0	1	0	8
at Ole Miss	14	4-7	1-1	0-0	1-0-1	2	0	1	1	0	9
S. Carolina	13	1-3	0-0	0-0	0-0-0	2	1	3	0	0	2
Georgia	15	2-6	0-0	1-1	0-2-2	3	1	0	0	1	5 2
at Vandy	10	0-2	0-0	2-4	1-3-4	4	0	1	0	0	2

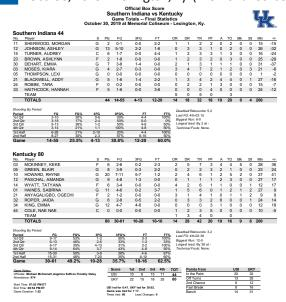


EXH

2

KENTUCKY 80, SOUTHERN INDIANA 44 - FINAL

Oct. 30, 2019 • Lexington, Ky. (Memorial Coliseum)



KENTUCKY 67, MOUNT ST. MARY'S 44 - FINAL

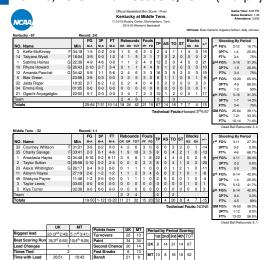
Nov. 5, 2019 • Lexington, Ky. (Memorial Coliseum)

Mt. St	t. Mary's - 44		Re	cord: 0	1 3P	-	_			_		_	_	_	_	_		_	_			
NO	Name		Min	FG M-A	M-A	FT		bouni		Fou		P	AS	то	ST	BIC	CKS	+/-	at FC		ng By Po	33.5
	Rebecca Lee	C		0-4	0-0	1-2	0	5				1	1	4	0	3	1	-14		T%	2.5	40.0
3	Kendal Bresee	G	23:13	1-10	1-3	0-0	2	3	5	1	4 :	3	3	4	2	0	3	-5	FI	%	2-2	100
4	Jatarrikah Settle	G	32:11	3-9	2-3	2-2	1	5	3	3	5 1	10	5	4	1	0	2	-17	and FO	3%	3-13	23.1
21	Kayla Agentowic	z G	26:24	2-3	2-3	0-0	3	3	3	1	0	6	0	2	0	1	0	-15	3F	PT%	3-10	30.0
30	Michaela Harriso	ın G	33:53	2-13	2-9	0-0	0	1		3		6	1	5	0	0	0	-18	F	1%	0.0	
11	Bridget Birkhead		13:33	1-3	0-2	1-1	0	1	1	3		3	1	2	0	0	0	-6	ard F0	3%	4-14	28.6
25	Taylor Addison		11:39	1-2	0-0	0-0	0	2	2	1) :	2	1	1	1	0	0	-11	3F	T%	2-4	50.0
13	Aryna Taylor		18:45	3-5	2-4	0-0	0					8	0	2	0	0	0	-19	F	P%	1-1	100
	Maqui Carrillo Ad		09:51	1-2	0-0	0-0	1					2	1	2	0	0	0	-14	4th F0	3%	4-15	26.7
	Annaliese Watkin		04:09	0-2	0-2	0-0	0					0	0	1	0	0	0	0	3F	T%	3-8	37.5
	Delaney Connors		04:01	1-1	1-1	0-0	1					3	0	0	1	0	0	2	F	1%	1-2	50
	Mikayla Watkinsi	on	00:42	0-0	0-0	0-0	0			0		0	0	0	0	0	0	2	GM F	3%	15-54	27.8
Tean	n						2		2			0		1					3F	T%	10-27	37.0
Total	ıls			15-54	10-27	4-5	10	26 3	6	20 1	5 4	14	13	28	5	4	6	-23	FT	1%	4-5	80.0
	ncky - 67			FG	3P	FT		ebour		For		TP	AS	то	ST		ocks	one	SI		ng By Po	
NO.	Name		Min	FG M-A	3P M-A	M-A	OF	DR '	от	PF	FD		_			88	ВА	4/-	Si 1 st FC	nootin	7-20	35.0
NO.	Name KeKe McKinney	F	Min 27:46	FG M-A	3P M-A 0-1	M-A 0-0	4	3	от 7	PF O	FD O	6	1	1	0	3	BA 0	+/- 21	1 st FC	nootin	7-20 1-3	35.0 33.3
NO. 3 14	Name KeKe McKinney Tatyana Wyatt	F	Min 27:46 16:33	FG M-A 3-6 4-8	3P M-A 0-1 0-1	M-A 0-0 2-3	4 3	3 2	7 5	0	0 4	6	1	1 2	0	3	0	#/- 21 21	SI 1 st FC 3F F1	nootin 3% T%	7-20 1-3 0-0	35.0 33.3
NO. 3 14 1	Name KeKe McKinney Tatyana Wyatt Sabrina Haines	F	Min 27:46 16:33 26:14	FG M-A 3-6 4-8 2-7	3P M-A 0-1 0-1 1-2	M-A 0-0 2-3 2-2	4 3 2	3 2 6	7 5 8	0 3 0	0 4 1	6 10 7	1 0 3	1 2 2	0 0 3	3 1 0	0 0 0	+/- 21 21 14	1 st FC 3F F1 2nd F6	nootin 3% 'T% '%	7-20 1-3 0-0 5-15	35.0 33.3 0 33.3
NO. 3 14 1 10	Name KeKe McKinney Tatyana Wyatt Sabrina Haines Rhyne Howard	F G G	Min 27:46 16:33 26:14 31:29	FG M-A 3-6 4-8 2-7 4-16	3P M-A 0-1 0-1 1-2 2-8	M-A 0-0 2-3 2-2 4-5	4 3 2 4	3 2 6 7	7 5 8	0 3 0 3	0 4 1 6	6 10 7 14	1 0 3 5	1 2 2 2	0 3 5	3 1 0 2	0 0 0 2	+/- 21 21 14 22	Si 1 st FC 3F F1 2 nd FC 3F	nootin 3% 17% 1% 3%	7-20 1-3 0-0 5-15 0-6	35.0 33.3 0 33.3
NO. 3 14 1 10 12	Name KeKe McKinney Tatyana Wyatt Sabrina Haines Rhyne Howard Amanda Paschai	F G G	Min 27:46 16:33 26:14 31:29 25:16	FG M-A 3-6 4-8 2-7 4-16 0-7	3P M-A 0-1 0-1 1-2 2-8 0-1	M-A 0-0 2-3 2-2 4-5 0-0	4 3 2 4 0	3 2 6 7	7 5 8 11	0 3 0 3 2	0 4 1 6 0	6 10 7 14 0	1 0 3 5 3	1 2 2 2 0	0 0 3 5	3 1 0 2 0	0 0 0 2 1	4/- 21 21 14 22 -1	1 st F0 3F F1 2nd F0 3F	nootin 3% 1% 3% 3% 21%	7-20 1-3 0-0 5-15 0-6 2-4	35.0 33.3 0 33.3 0.0 50
NO. 3 14 1 10 12 32	Name KeKe McKinney Tatyana Wyatt Sabrina Haines Rhyne Howard Amanda Paschal Jaida Roper	F G G	Min 27:46 16:33 26:14 31:29 25:16 23:40	FG M-A 3-6 4-8 2-7 4-16 0-7 3-3	3P M-A 0-1 0-1 1-2 2-8 0-1 1-1	M-A 0-0 2-3 2-2 4-5	4 3 2 4 0	3 2 6 7 1	7 5 8	0 3 0 3	0 4 1 6 0 6	6 10 7 14 0 13	1 0 3 5	1 2 2 2	0 3 5	3 1 0 2 0	0 0 0 2	+/- 21 21 14 22 -1	SI 1 st FC 3F F1 2 nd FC 3F F1 3 rd FC	nootin 3% 17% 3% 21% 21%	7-20 1-3 0-0 5-15 0-6 2-4 4-14	35.0 33.3 0 33.3 0.0 50 28.6
NO. 3 14 1 10 12 32 5	Name KeKe McKinney Tatyana Wyatt Sabrina Haines Rhyne Howard Amanda Paschai	F G G	Min 27:46 16:33 26:14 31:29 25:16	FG M-A 3-6 4-8 2-7 4-16 0-7	3P M-A 0-1 0-1 1-2 2-8 0-1	0-0 2-3 2-2 4-5 0-0 6-8	4 3 2 4 0	3 2 6 7 1 1 3	7 5 8 11 1	0 3 0 3 2	0 4 1 6 0 6	6 10 7 14 0	1 0 3 5 3 2	1 2 2 2 0 2	0 0 3 5 1	3 1 0 2 0	0 0 0 2 1	4/- 21 21 14 22 -1	SI 1 st FC 3F F1 2 nd FC 3F 3 rd FC 3F	nootin 3% 1% 3% 3% 21%	7-20 1-3 0-0 5-15 0-6 2-4	35.0 33.3 0.0 33.3 0.0 50 28.6 50.0
NO. 3 14 1 10 12 32 5 21	Name KeKe McKinney Tatyana Wyatt Sabrina Haines Rhyne Howard Amanda Paschal Jaida Roper Blair Green	F G G	Min 27:46 16:33 26:14 31:29 25:16 23:40 22:43	FG M-A 3-6 4-8 2-7 4-16 0-7 3-3 3-10	3P M-A 0-1 0-1 1-2 2-8 0-1 1-1 0-3	0-0 2-3 2-2 4-5 0-0 6-8 1-2	4 3 2 4 0 0 2	3 2 6 7 1 1 3 2	7 5 8 11 1	0 3 0 3 2 1	0 4 1 6 0 6 1	6 10 7 14 0 13 7	1 0 3 5 3 2 1	1 2 2 2 0 2	0 0 3 5 1 2	3 1 0 2 0 0 0	0 0 0 2 1 0	+/- 21 21 14 22 -1 11	SI 1 st FC 3F F1 2 nd FC 3F SI ^d FC 3F	nootin 3% 1% 3% 3% 1% 1% 3%	7.20 1.3 0.0 5-15 0.6 2.4 4.14 2.4 7.9	35.0 33.3 0 33.3 0.0 50 28.6 50.0 77.8
NO. 3 14 1 10 12 32 5 21 34	Name KeKe McKinney Tatyana Wyatt Sabrina Haines Rhyne Howard Amanda Pascha Jaida Roper Blair Green Ogechi Anyagalig	F G G	Min 27:46 16:33 26:14 31:29 25:16 23:40 22:43 06:24	FG M-A 3-6 4-8 2-7 4-16 0-7 3-3 3-10 0-3	3P M-A 0-1 0-1 1-2 2-8 0-1 1-1 0-3 0-0	0-0 2-3 2-2 4-5 0-0 6-8 1-2 1-2	4 3 2 4 0 0 2	3 2 6 7 1 1 3 2	7 5 8 11 1 1 5	0 3 0 3 2 1 0 2	0 4 1 6 0 6 1 1	6 10 7 14 0 13 7	1 0 3 5 3 2 1 0	1 2 2 2 0 2 1	0 0 3 5 1 2 0	3 1 0 2 0 0 0	0 0 0 2 1 0 1	+/- 21 21 14 22 -1 11 10	Sill for Sil	nootin 3% 1% 3% 3% 1% 1% 3%	7-20 1-3 0-0 5-15 0-6 2-4 4-14 2-4 7-9 6-17	35.0 33.3 0 33.3 0.0 50 28.6 50.0 77.8 35.3
NO. 3 14 1 10 12 32 5 21 34	Name KeKe McKinney Tatyana Wyatt Sabrina Haines Rhyne Howard Amanda Paschai Jaida Roper Blair Green Ogechi Anyagalie Emma King Nae Nae Cole	F G G	Min 27:46 16:33 26:14 31:29 25:16 23:40 22:43 06:24 12:39	FG M-A 3-6 4-8 2-7 4-16 0-7 3-3 3-10 0-3 2-5	3P M-A 0-1 0-1 1-2 2-8 0-1 1-1 0-3 0-0 2-5	M-A 0-0 2-3 2-2 4-5 0-0 6-8 1-2 1-2 1-2	4 3 2 4 0 0 2 0 0	3 2 6 7 1 1 3 2 0	7 5 8 11 1 1 5 2 0	0 3 0 3 2 1 0 2	0 4 1 6 0 6 1 1 1	6 10 7 14 0 13 7	1 0 3 5 3 2 1 0	1 2 2 2 0 2 1 0	0 0 3 5 1 2 0	3 1 0 2 0 0 0 0	0 0 0 2 1 0 1 0	+/- 21 21 14 22 -1 11 10 1 13	Sit FC 3F FT 2nd FC 3rd FC 3rd FC 3rd FC 3rd FC 3rd FC	nootin 3% 17% 3% 97% 17% 17% 17% 17%	7.20 1.3 0.0 5-15 0.6 2.4 4.14 2.4 7.9	35.0 33.3 0 33.3 0.0 50 28.6 50.0 77.8 35.3 33.3
NO. 3 14 1 10 12 32 5 21 34 44	Name KeKe McKinney Tatyana Wyatt Sabrina Haines Rhyne Howard Amanda Paschai Jaida Roper Blair Green Ogechi Anyagaliç Emma King Nae Nae Cole n	F G G	Min 27:46 16:33 26:14 31:29 25:16 23:40 22:43 06:24 12:39	FG M-A 3-6 4-8 2-7 4-16 0-7 3-3 3-10 0-3 2-5	3P M-A 0-1 0-1 1-2 2-8 0-1 1-1 0-3 0-0 2-5 0-0	M-A 0-0 2-3 2-2 4-5 0-0 6-8 1-2 1-2 1-2	4 3 2 4 0 0 2 0 0 1	3 2 6 7 1 1 3 2 0 0 1	7 5 8 11 1 1 5 2 0 1	0 3 0 3 2 1 0 2	0 4 1 6 0 6 1 1 0	6 10 7 14 0 13 7 1 7	1 0 3 5 3 2 1 0	1 2 2 2 0 2 1 0 0 2	0 0 3 5 1 2 0	3 1 0 2 0 0 0 0	0 0 0 2 1 0 1 0	+/- 21 21 14 22 -1 11 10 1 13	Sit FC 3F FT 2nd FC 3rd FC 3rd FC 3rd FC 3rd FC 3rd FC	1% 1% 3% 1% 3% 1% 3% 1% 1% 3%	7-20 1-3 0-0 5-15 0-6 2-4 4-14 2-4 7-9 6-17 3-9	35.0 33.3 0 33.3 0.0 50 28.6 50.0 77.8 35.3 33.3 72.7
NO. 3 14 1 10 12 32 5 21 34 44 Tean	Name KeKe McKinney Tatyana Wyatt Sabrina Haines Rhyne Howard Amanda Paschai Jaida Roper Blair Green Ogechi Anyagaliç Emma King Nae Nae Cole n	F G G	Min 27:46 16:33 26:14 31:29 25:16 23:40 22:43 06:24 12:39	FG M-A 3-6 4-8 2-7 4-16 0-7 3-3 3-10 0-3 2-5 1-1	3P M-A 0-1 0-1 1-2 2-8 0-1 1-1 0-3 0-0 2-5 0-0	M-A 0-0 2-3 2-2 4-5 0-0 6-8 1-2 1-2 1-2 0-0	4 3 2 4 0 0 2 0 0 1	3 2 6 7 1 1 3 2 0 0 1	7 5 8 8 11 1 1 5 2 0 1 1 3	0 3 0 3 2 1 0 2 1 3	0 4 1 6 0 6 1 1 0	6 10 7 14 0 13 7 1 7 2	1 0 3 5 3 2 1 0 0 0	1 2 2 2 0 2 1 0 0 2 1 0 2	0 0 3 5 1 2 0 0 0	88 3 1 0 2 0 0 0 0 0 0	0 0 0 2 1 0 1 0 0	+/- 21 21 14 22 -1 11 10 1 13 3	Sit FC 3F FT 2nd FC 3F FT 3rd FC 3F FT 4 th FC GM FC	1% 1% 3% 1% 3% 1% 3% 1% 1% 3%	7-20 1-3 0-0 5-15 0-6 2-4 4-14 2-4 7-9 6-17 3-9 8-11	35.0 33.3 0 33.3 0.0 50 28.6 50.0 77.8 35.3 33.3 72.7
NO. 3 14 1 10 12 32 5 21 34 44 Tean	Name KeKe McKinney Tatyana Wyatt Sabrina Haines Rhyne Howard Amanda Paschai Jaida Roper Blair Green Ogechi Anyagaliç Emma King Nae Nae Cole n	F G G	Min 27:46 16:33 26:14 31:29 25:16 23:40 22:43 06:24 12:39	FG M-A 3-6 4-8 2-7 4-16 0-7 3-3 3-10 0-3 2-5 1-1	3P M-A 0-1 0-1 1-2 2-8 0-1 1-1 0-3 0-0 2-5 0-0	M-A 0-0 2-3 2-2 4-5 0-0 6-8 1-2 1-2 1-2 0-0	4 3 2 4 0 0 2 0 0 1	3 2 6 7 1 1 3 2 0 0 1	7 5 8 8 11 1 1 5 2 0 1 1 3	0 3 0 3 2 1 0 2 1 3	0 4 1 6 0 6 1 1 0	6 10 7 14 0 13 7 1 7 2	1 0 3 5 3 2 1 0 0 0	1 2 2 2 0 2 1 0 0 2 1 0 2	0 0 3 5 1 2 0 0 0	88 3 1 0 2 0 0 0 0 0 0	0 0 0 2 1 0 1 0 0	+/- 21 21 14 22 -1 11 10 1 13 3	Sit FC 3F FT 2nd FC 3rd FC 3rd FC 3rd FC 3rd FC 3rd FC 3rd FC 3rd FC	nootin 3% 1T% 1% 53% PT% 1% 33% PT% 1% 33% PT% 1%	7-20 1-3 0-0 5-15 0-6 2-4 4-14 2-4 7-9 6-17 3-9 8-11 22-66	35.0 33.3 0 33.3 0.0 50 28.6 50.0 77.8 35.3 33.3 72.7 33.3 27.3
NO. 3 14 1 10 12 32 5 21 34 44 Tean	Name KeKe McKinney Tatyana Wyatt Sabrina Haines Rhyne Howard Amanda Paschai Jaida Roper Blair Green Ogechi Anyagaliç Emma King Nae Nae Cole n	F G G	Min 27:46 16:33 26:14 31:29 25:16 23:40 22:43 06:24 12:39	FG M-A 3-6 4-8 2-7 4-16 0-7 3-3 3-10 0-3 2-5 1-1	3P M-A 0-1 0-1 1-2 2-8 0-1 1-1 0-3 0-0 2-5 0-0	M-A 0-0 2-3 2-2 4-5 0-0 6-8 1-2 1-2 1-2 0-0	4 3 2 4 0 0 2 0 0 1	3 2 6 7 1 1 3 2 0 0 1	7 5 8 8 11 1 1 5 2 0 1 1 3	0 3 0 3 2 1 0 2 1 3	0 4 1 6 0 6 1 1 0	6 10 7 14 0 13 7 1 7 2	1 0 3 5 3 2 1 0 0 0	1 2 2 2 0 2 1 0 0 2 1 0 2	0 0 3 5 1 2 0 0 0	88 3 1 0 2 0 0 0 0 0 0	0 0 0 2 1 0 1 0 0	+/- 21 21 14 22 -1 11 10 1 13 3	Sill 1st FC 3FF 2nd FC 3rd FC	00000000000000000000000000000000000000	7-20 1-3 0-0 5-15 0-6 2-4 4-14 2-4 7-9 6-17 3-9 8-11 22-66 6-22	35.0 33.3 0.0 50 28.6 50.0 77.8 35.3 33.3 72.7 33.3 27.3
NO. 3 14 1 10 12 32 5 21 34 44 Tean	Name Keke McKinney Tatyana Wyatt Sabrina Haines Rityne Howard Amanda Pascha Jaida Roper Blair Green Ogechi Anyagali Emma King Nae Nae Cole In Ils	F G G	Min 27:46 16:33 26:14 31:29 25:16 23:40 22:43 06:24 12:39	FG M-A 3-6 4-8 2-7 4-16 0-7 3-3 3-10 0-3 2-5 1-1	3P M-A 0-1 1-2 2-8 0-1 1-1 0-3 0-0 2-5 0-0	M-A 0-0 2-3 2-2 4-5 0-0 6-8 1-2 1-2 0-0 17-24	0# 4 3 2 4 0 0 2 0 0 1 1 2	3 2 6 7 1 1 3 2 0 0	7 5 8 11 1 1 5 2 0 1 3 44	0 3 0 3 2 1 0 2 1 3	0 4 1 6 0 6 1 1 1 0	6 10 7 14 0 13 7 1 7 2 0 67	1 0 3 5 3 2 1 0 0 0	1 2 2 2 0 0 2 1 0 0 0 12 echn	0 0 3 5 1 2 0 0 0 0	88 3 1 0 2 0 0 0 0 0 0 0 0 Fou	8A 0 0 0 2 1 0 0 0 0 4	4/- 21 21 14 22 -1 11 10 1 13 3 23 ONE	Sill 1st FC 3FF 2nd FC 3rd FC	00000000000000000000000000000000000000	7-20 1-3 0-0 5-15 0-6 2-4 4-14 2-4 7-9 6-17 3-9 8-11 22-66 6-22 17-24	35.0 33.3 0.0 50 28.6 50.0 77.8 35.3 33.3 72.7 33.3 27.3
NO. 3 14 1 10 12 32 5 21 34 44 Team	Name Keke McKinney Tatyana Wyatt Sabrina Haina Ribyne Howard Amanda Pascha Jaida Roper Blair Green Ogechi Anyagali Emma King Nae Nae Cole T	G G G G G G G G G G G G G G G G G G G	Min 27:46 16:33 26:14 31:29 25:16 23:40 22:43 06:24 12:39 07:16	FG M-A 3-6 4-8 2-7 4-16 0-7 3-3 3-10 0-3 2-5 1-1	3P M-A 0-1 0-1 1-2 2-8 0-1 1-1 0-3 0-0 2-5 0-0 6-22	M-A 0-0 2-3 2-2 4-5 0-0 6-8 1-2 1-2 1-2 0-0	0# 4 3 2 4 0 0 2 0 0 1 1 2	3 2 6 7 1 1 3 2 0 0 1 3 26 MOUN	7 5 8 11 1 1 5 2 0 1 3 444	0 3 0 3 2 1 0 2 1 3	0 4 1 6 0 6 1 1 1 0	6 10 7 14 0 13 7 1 7 2 0 67	1 0 3 5 3 2 1 0 0 0 Te	1 2 2 2 0 2 1 0 0 2 0 12 echn	0 0 3 5 1 2 0 0 0 0	85 3 1 0 2 0 0 0 0 0 0 0 0	8A 0 0 0 2 1 0 0 0 0 0 4 4 Is::N	4/- 21 21 14 22 -1 11 10 1 13 3	Sill 1st FC 3FF 2nd FC 3rd FC	00000000000000000000000000000000000000	7-20 1-3 0-0 5-15 0-6 2-4 4-14 2-4 7-9 6-17 3-9 8-11 22-66 6-22 17-24	35.0 33.3 0.0 50 28.6 50.0 77.8 35.3 33.3 72.7 33.3 27.3
NO. 3 14 1 10 12 32 5 21 34 44 Tean	Name Keke McKinney Tatyana Wyatt Sabrina Haines Rityne Howard Amanda Paschis Jaida Roper Blair Green Ogechi Anyagalie Emma King Nan Nac Cole n Ils Ils Ils Ill Ils Ill Ill Ill Ill	F G G G G J G G G G G G G G G G G G G G	Min 27:46 16:33 26:14 31:29 25:16 23:40 22:43 06:24 07:16	FG M-A 3-6 4-8 2-7 4-16 0-7 3-3 3-10 0-3 2-5 1-1 22-66	3P M-A 0-1 0-1 1-2 2-8 0-1 1-1 0-3 0-0 2-5 0-0 6-22	M-A 0-0 2-3 2-2 4-5 0-0 6-8 1-2 1-2 1-2 0-0	0# 4 3 2 4 0 0 2 0 0 1 1 2	3 2 6 7 1 1 3 2 0 0 0 1 3 26 WOUN 10	7 5 8 11 1 1 5 2 0 1 3 3 444	0 3 0 3 2 1 0 2 1 3 3 1 5 1 5 1 5 1 5 1 5 1 5 1 5 1 5 1	0 4 1 6 0 6 1 1 1 0	6 10 7 14 0 13 7 1 7 2 0 67	1 0 3 5 3 2 1 0 0 0 Te	1 2 2 2 0 2 1 0 0 2 0 12 echn	0 0 3 5 1 2 0 0 0 0	85 3 1 0 2 0 0 0 0 0 0 0 0	8A 0 0 0 2 1 0 0 0 0 4	4/- 21 21 14 22 -1 11 10 1 13 3	Sill 1st FC 3FF 2nd FC 3rd FC	00000000000000000000000000000000000000	7-20 1-3 0-0 5-15 0-6 2-4 4-14 2-4 7-9 6-17 3-9 8-11 22-66 6-22 17-24	35.0 33.3 0.0 50 28.6 50.0 77.8 35.3 33.3 72.7 33.3 27.3
NO. 3 14 1 10 12 32 5 21 34 44 Tean Tota	Name Keike McKinney Tatyana Wyatt Tatyana Wyatt Sabrina Haines Rityne Howard Amanda Pasach Jaida Roper Blair Green Ogechi Anyagali Emma King Nao Nao Cole In Jest Lead I (1) Scoring Run 6(F G G G G G G G G G G G G G G G G G G G	Min 27:46 16:33 26:14 31:29 25:16 23:40 22:43 06:24 12:39 07:16	FG M-A 3-6 4-8 2-7 4-16 0-7 3-3 3-10 0-3 2-5 1-1 22-66 FG	3P M-A 0-1 0-1 1-2 2-8 0-1 1-1 0-3 0-0 2-5 0-0 6-22	M-A 0-0 2-3 2-2 4-5 0-0 6-8 1-2 1-2 1-2 0-0	0# 4 3 2 4 0 0 0 2 0 0 1 1 2 18	3 2 6 7 1 1 3 2 0 0 1 1 3 3 26 WOUN 10 10	7 5 8 111 1 1 5 2 0 1 3 444	0 3 0 3 2 1 0 2 1 3 3 15	FD 0 4 1 6 0 6 1 1 1 0 0 20	6 10 7 14 0 13 7 1 7 2 0 67	1 0 3 5 3 2 1 0 0 0 15 Te	1 2 2 2 0 2 1 0 0 2 0 12 echnoy Pe	0 0 3 5 1 2 0 0 0 0 0	3 1 0 2 0 0 0 0 0 0 0 0 0 0 0 0 0 0 0 0	8A 0 0 0 0 2 1 0 0 1 0 0 0 0 0 0 0 0 0 0 0	4/- 21 21 14 22 -1 11 10 1 13 3	Sill 1st FC 3FF 2nd FC 3rd FC	00000000000000000000000000000000000000	7-20 1-3 0-0 5-15 0-6 2-4 4-14 2-4 7-9 6-17 3-9 8-11 22-66 6-22 17-24	35.0 33.3 0.0 50 28.6 50.0 77.8 35.3 33.3 72.7 33.3 27.3
NO. 3 14 1 10 12 32 5 21 34 44 Tean Tota	Name KeKe McKinney Tatyana Wyatt Tatyana Wyatt Sabrina Haines Rityne Howard Amanda Pasach Amanda Pasach Jaida Roper Blair Green Ogechi Anyagali Emma King Nae Nae Cole n Is Interpret Isaad I (I Secretary Blair Green Is	F G G G G J G G J G G G J G G G G G G G	Min 27:46 16:33 26:14 31:29 25:16 23:40 22:43 06:24 07:16	FG M-A 3-6 4-8 2-7 4-16 0-7 3-3 3-10 0-3 2-5 1-1 22-66 F4 F64) Fi F64	3P M-A 0-1 0-1 1-2 2-8 0-1 1-1 0-3 0-0 2-5 0-0 6-22	M-A 0-0 2-3 2-2 4-5 0-0 6-8 1-2 1-2 1-2 0-0 17-24	0# 4 3 2 4 0 0 0 2 0 0 1 1 2 18	3 2 6 7 1 1 3 2 0 0 1 1 3 3 26 WOUN 10 10 9	7 5 8 111 1 1 5 2 0 1 1 3 444	0 3 0 3 2 1 0 2 1 3 1 5 1 5 1 5 1 5 1 5 1 5 1 5 1 5 1 5	FD 0 4 1 6 0 6 1 1 1 0 0 20	6 10 7 14 0 13 7 1 7 2 0 67	1 0 3 5 3 2 1 0 0 0 15 Te	1 2 2 2 0 2 1 0 0 2 0 12 echnoy Pe	0 0 3 5 1 2 0 0 0 0 0	3 1 0 2 0 0 0 0 0 0 0 0 0 0 0 0 0 0 0 0	8A 0 0 0 0 2 1 1 0 0 1 1 0 0 0 0 0 0 0 0 0	+/- 21 21 14 22 -1 11 10 1 13 3 23 ONE	Sill 1st FC 3FF 2nd FC 3rd FC	00000000000000000000000000000000000000	7-20 1-3 0-0 5-15 0-6 2-4 4-14 2-4 7-9 6-17 3-9 8-11 22-66 6-22 17-24	35.0 33.3 0.0 50 28.6 50.0 77.8 35.3 33.3 72.7 33.3 27.3
NO. 3 14 1 10 12 32 5 21 34 44 Team Tota Bigg Best Lead Time	Name Reife McKinney Tatyana Wyatt Sabrina Hanse Rityne Howard Armanda Pascha Jaida Roper Blair Green Ogechi Anyagali Emma Ring Nae Nae Cole II Jest Hande Hande Hande Hande Hande II Jest Hande	F G G G G G G G G G G G G G G G G G G G	Min 27:46 16:33 26:14 31:29 25:16 23:40 22:43 06:24 07:16	FG M-A 3-6 4-8 2-7 4-16 0-7 3-3 3-10 0-3 2-5 1-1 22-66 PT T P T T T T T T T T T T T T T T T	3P M-A 0-1 0-1 1-2 2-8 0-1 1-1 0-3 0-0 2-5 0-0 6-22	M-A 0-0 2-3 2-2 4-5 0-0 6-8 1-2 1-2 1-2 0-0 17-24	0# 4 3 2 4 0 0 0 2 0 0 1 1 2 18	3 2 6 7 1 1 3 2 0 0 1 1 3 3 26 WOUN 10 10	7 5 8 111 1 1 5 2 0 1 1 3 444	0 3 0 3 2 1 0 2 1 3 3 15	FD 0 4 1 1 6 0 6 1 1 1 0 0 20 MC	6 10 7 14 0 13 7 1 7 2 0 67	1 0 3 5 5 3 2 1 0 0 0 15 Te	1 2 2 2 0 2 1 0 0 2 0 12 echnology Person 2 2 1 2 1 2 1 2 1 2 1 2 1 2 1 2 1 2 1	0 0 3 5 1 2 0 0 0 0 0 111 inical erioe	88 3 1 0 2 0 0 0 0 0 0 0 0 0 0 0 0 0 0 0 0 0	8A 0 0 0 0 2 1 0 0 1 0 0 0 0 4 4 1s::N	+/- 21 21 14 22 -1 11 10 1 13 3 23 ONE	Sill 1st FC 3FF 2nd FC 3rd FC	00000000000000000000000000000000000000	7-20 1-3 0-0 5-15 0-6 2-4 4-14 2-4 7-9 6-17 3-9 8-11 22-66 6-22 17-24	35.0 33.3 0.0 50 28.6 50.0 77.8 35.3 33.3 72.7 33.3 27.3

Notables: This was the second all-time meeting in an exhibition game between Kentucky and Southern Indiana. The Wildcats and Screaming Eagles also played in 2017 with the Wildcats earning a 87-56 win ... Kentucky used a 12-0 run over five minutes of play to end the first quarter on a 18-6 run and take a 22-10 lead into the first quarter break ... The Wildcats forced Southern Indiana into 20 turnovers and scored 35 points off those miscues.

KENTUCKY 67, MIDDLE TENNESSEE 55 - FINAL

Nov. 10, 2019 • Murfreesboro, Tenn. (Murphy Center)



<u> LIVESTATS</u>

Notables: After Mount St. Mary's tied the game 18-18 midway through the second quarter, UK went on a 9-0 run to open up the lead before Mount St. Mary's hit a 3-pointer at the buzzer to end the quarter with UK up 27-21 ... Kentucky's 27 points in the first half was its fewest in the first half against a non-conference team since it had 21 against Virginia last season inside Rupp Arena ... UK finished with 29 points off turnovers, 20 paint points and 30 bench points.

3

KENTUCKY 67, STETSON 48 - FINAL

Nov. 13, 2019 • Lexington, Ky. (Memorial Coliseum)

						Official	Research	all Bo	x Sco	re - F	inal								Game Tim	
							etson												Game Du	ration: I
NCAA					11		Aemorial				on, Ky.									
						20	19-20 Wo	men's	Bask	etball			or	ticials	c Mark	Zentz.	Сат	neron Inouy	e, Stephan	ie Barkso
Stetson - 48		Re	cord: 1-	1													_			
			FG	3P	FT		ounds	Fo		TP	ΔS	то	ST	Blo		+/-	Г		ng By Po	
NO. Name		Min	M-A	M-A	M-A	OR E		PF	FD	•••			-	85	BA		12	- PG%	4-16	25.09
00 Day'Neshia I			1-8	0-3	0-0	2 1		5	1	2	3	5	1	0	0	-15	П	3PT%	0-4	0.0
35 Kendall Lenta			0-3	0-1	0-0	1 (2	0	0	0	0	0	0	0	-13	L	FT%	0-0	01
23 Megan Vince			4-5	0-0	1-2		3 6	3	2	9	0	3	0	1	0	-17	2"	rd FG%	5-16	31.3
2 Tonysha Cur			0-1	0-0	0-0	0 1		1	0	0	0	1	0	0	0	-5	П	3PT%	2-7	28.69
14 Jon'Nita Hen			3-7	1-4	0-0		5 5	0	0	7	0	1	2	1	1	-13	н	FT%	0-0	09
11 Tippy Robert		18:46	0-2	0-0	0-0		2 2	0	0	0	3	3	2	0	0	-2	31		5-11	45.5
4 Jamiya Turn		15:29	1-6	0-2	0-0		3 4	2	0	2	2	3	0	0	0	-7	П	3PT%	0-2	0.09
24 Kennedi Colo		25:42	3-7	0-0	4-6		3 6	3	3	10	2	2	1	0	1	-9	L	FT%	0-0	09
32 Kimia Carter		22:09	4-5	1-1	1-2		1 1	1	3	10	1	0	2	0	0	-6	41	h FG%	5-9	55.69
34 Maddie Nova	ak	22:54	3-8	2-6	0-0		6 6	2	0	8	0	2	1	0	2	-8	П	3PT%	2-4	50.09
Team							2 2			0		4					П	FT%	6-10	609
Totals			19-52	4-17	6-10	10 3	11 41	19	9	48	11	24	9	2	4	-19	GI	M FG%	19-52	38.59
											Te	echr	nical	Eou					4.17	23.59
																ONE		3PT%		
Kentucky - 67		Re	cord: 34					-	_							ONE	L	FT% Dead	6-10 Ball Rebo	unds: 4
			FG	3P	FT		oound:		ouls	ТР	AS	то	ST	Ble	ocks		L	FT% Dead I	6-10 Ball Rebo	unds: 4
NO. Name		Min	FG M-A	3P M-A	M-A	OR	DR TO	T PF	FD					Ble	ocks BA	+./-	ļ,	Dead I Shootin	6-10 Ball Rebo ng By Po 5-15	ariod 33.39
NO. Name 3 KeKe McKin		Min 32:49	FG M-A 3-8	3P M-A 1-3	M-A 3-4	on 4	6 10	T PF	FD 5	10	4	0	0	Ble ss	ocks BA 0	+/-	,,	Shootin # FG% 3PT%	6-10 Ball Rebo ng By Pe 5-15 2-4	33.35 50.05
NO. Name 3 KeKe McKin 14 Tatyana Wya	att F	Min 32:49 17:21	FG M-A 3-8 3-13	3P M-A 1-3 0-1	M-A 3-4 3-3	on 4 6	6 10 4 10	0 0	5 4	10 9	4	0	0	Ble BS	ocks BA 0 0	+/- 16 19	Ľ	Dead I Shootin FG% 3PT% FT%	6-10 Ball Rebo ng By Pe 5-15 2-4 1-6	33.31 50.01 16.71
NO. Name 3 KeKe McKin 14 Tatyana Wya 1 Sabrina Hain	att F	Min 32:49 17:21 21:32	FG M-A 3-8 3-13 2-4	3P M-A 1-3 0-1 1-3	M-A 3-4 3-3 3-9	on 4 6 4	6 10 4 10 2 6	0 0 0 1 0 0	5 4 7	10 9 8	4 0 0	0 1 0	0 1 1	Blo 85 2 1 0	DCKS BA 0 0	+/- 16 19 15	Ľ	Dead I Shooting FG% SPT% FT% FT%	6-10 Ball Rebo ng By Pe 5-15 2-4 1-6 8-22	33.39 50.09 16.79 36.49
NO. Name 3 KeKe McKin 14 Tatyana Wya 1 Sabrina Hain 10 Rhyne Howa	att F nes G ard G	Min 32:49 17:21 21:32 34:39	FG M-A 3-8 3-13 2-4 11-21	3P M-A 1-3 0-1 1-3 2-8	M-A 3-4 3-3 3-9 0-0	om 4 6 4 3	6 10 4 10 2 6 2 5	0 0 1 1 0 3	5 4 7 0	10 9 8 24	4 0 0 2	0 1 0 2	0 1 1 1 1	Ble 85 2 1 0 1	0 0 0 0	+/- 16 19 15 21	Ľ	Shootin FG% 3PT% FT% od FG% 3PT%	6-10 Ball Rebo ng By Pe 5-15 2-4 1-6 8-22 0-5	33.39 50.09 16.79 36.49
NO. Name 3 KeKe McKin 14 Tatyana Wya 1 Sabrina Hain 10 Rhyne Howa 12 Amanda Pas	att F nes G ard G schal G	Min 32:49 17:21 21:32 34:39 24:02	FG M-A 3-8 3-13 2-4 11-21 3-9	3P M-A 1-3 0-1 1-3 2-8 0-0	M-A 3-4 3-3 3-9 0-0 0-0	OR 4 6 4 3 1	6 10 4 10 2 6 2 5 0 1	0 0 1 0 3 2	5 4 7 0	10 9 8 24 6	4 0 0 2 4	0 1 0 2	0 1 1 1 2	Ble 85 2 1 0 1 0	0 0 0 0 0	+/- 16 19 15 21	2"	Shooter Shooter FG% 3PT% FT% 4 FG% 3PT% FT%	6-10 Ball Rebo ng By Pe 5-15 2-4 1-6 8-22 0-5 3-4	33.31 50.01 16.71 36.41 0.01
NO. Name 3 KeKe McKin 14 Tatyana Wya 1 Sabrina Hain 10 Rhyne Howa 12 Amanda Pas 21 Ogechi Anya	att F nes G ard G schal G	Min 32:49 17:21 21:32 34:39 24:02 08:39	FG M-A 3-8 3-13 2-4 11-21 3-9 1-3	3P M-A 1-3 0-1 1-3 2-8 0-0 0-0	M-A 3-4 3-3 3-9 0-0 0-0 0-0	0R 4 6 4 3 1	6 10 4 10 2 6 2 5 0 1 3 3	0 0 1 0 3 2 0	5 4 7 0 0	10 9 8 24 6 2	4 0 0 2 4 0	0 1 0 2 1	0 1 1 1 2 0	Ble 85 2 1 0 1 0	0 0 0 0 1	+/- 16 19 15 21 12 0	2"	Dead I Shooting FG% SPT% FT% SPT% FT% SPT% FT% FF% FF%	6-10 Ball Rebo ng By Pv 5-15 2-4 1-6 8-22 0-5 3-4 6-20	33.39 50.09 16.79 36.49 0.09 759
NO. Name 3 KeKe McKin 14 Tatyana Wya 1 Sabrina Hain 10 Rhyne Howa 12 Amanda Pas 21 Ogechi Anya 32 Jaida Roper	att F nes G ard G schal G	Min 32:49 17:21 21:32 34:39 24:02 08:39 26:18	FG M-A 3-8 3-13 2-4 11-21 3-9 1-3 0-7	3P M-A 1-3 0-1 1-3 2-8 0-0 0-0 0-3	8-A 3-4 3-3 3-9 0-0 0-0 0-0	0R 4 6 4 3 1 0 0	6 10 4 10 2 6 2 5 0 1 3 3 4 4	0 0 1 0 3 2 0 0 0	5 4 7 0 0 1 1	10 9 8 24 6 2	4 0 0 2 4 0 8	0 1 0 2 1 1 5	0 1 1 1 2 0 4	Bis 2 1 0 1 0 0 0 0	0 0 0 0 1 1	+/- 16 19 15 21 12 0 7	2"	FT% Dead I Shootin FG% SPT% FT% SPT% FT% SPT% FT% SPT% SPT% FT% SPT% SPT% SPT% SPT% SPT% SPT% SPT% SP	6-10 Ball Rebo ng By Pv 5-15 2-4 1-6 8-22 0-5 3-4 6-20 1-6	33.31 50.01 16.71 36.41 0.01 751 30.01 16.71
NO. Name 3 KeKe McKin 14 Tatyana Wya 1 Sabrina Hain 10 Rhyne Howa 12 Amanda Pas 21 Ogechi Anya 32 Jaida Roper 5 Blair Green	att F nes G ard G schal G agaligbo	Min 32:49 17:21 21:32 34:39 24:02 08:39 26:18 22:19	FG M-A 3-8 3-13 2-4 11-21 3-9 1-3 0-7 3-8	3P M-A 1-3 0-1 1-3 2-8 0-0 0-0 0-3 0-2	M-A 3-4 3-3 3-9 0-0 0-0 0-0 0-0 2-2	0R 4 6 4 3 1 0 0	DR TO 6 10 4 10 2 6 2 5 0 1 3 3 4 4 1 2	0 0 1 1 0 3 2 0 0 0 2	5 4 7 0 0 1 1	10 9 8 24 6 2 0 8	4 0 0 2 4 0 8	0 1 0 2 1 1 5	0 1 1 1 2 0 4	Bli ss 2 1 0 1 0 0 0 0 0 0	0 0 0 0 0 1 1 0	+/- 16 19 15 21 12 0 7	2 ^r	Dead I Shootin FG% SPT% FT% SPT% FT% FT% FT% FT% FT% FT% FT% FT% FT% F	6-10 Ball Rebo ng By Po 5-15 2-4 1-6 8-22 0-5 3-4 6-20 1-6 4-5	33.31 50.01 16.71 36.41 0.01 751 30.01 16.71 801
NO. Name 3 KeKe McKin 14 Tatyana Wya 1 Sabrina Hain 10 Rhyne Howa 12 Amanda Pas 21 Ogechi Anya 32 Jaida Roper 5 Blair Green 44 Nae Nae Col	att F nes G ard G schal G agaligbo	Min 32:49 17:21 21:32 34:39 24:02 08:39 26:18 22:19 06:35	FG M-A 3-8 3-13 2-4 11-21 3-9 1-3 0-7 3-8 0-1	3P MA 1-3 0-1 1-3 2-8 0-0 0-0 0-3 0-2 0-0	M-A 3-4 3-3 3-9 0-0 0-0 0-0 0-0 2-2 0-0	0R 4 6 4 3 1 0 0 1	08 TO 6 10 4 10 2 6 2 5 0 1 3 3 4 4 1 2 0 0	0 0 0 1 0 3 2 0 0 0 2 1	5 4 7 0 0 1 1 1	10 9 8 24 6 2 0 8	4 0 0 2 4 0 8 0	0 1 0 2 1 1 5	0 1 1 1 2 0 4 0 0	Bli ss 2 1 0 1 0 0 0 0 0 0 0	0 0 0 0 1 1 0 0	+/- 16 19 15 21 12 0 7 9	2 ^r	Dead I Shootin FG% SPT% FT% SPT% FT% SPT% FT% FT% FT% FT% FF% FF% FF% SPT% FF% FF%	6-10 Ball Rebo ng By Pe 5-15 2-4 1-6 8-22 0-5 3-4 6-20 1-6 4-5 7-17	33.31 50.01 16.71 36.41 0.01 751 30.01 16.71 801
NO. Name 3 KeKe McKin 14 Tatyana Wya 1 Sabrina Hain 10 Rhyne Howa 12 Amanda Pas 21 Ogechi Anya 32 Jaida Roper 5 Blair Green 4 Nae Nae Col 34 Emma King	att F nes G ard G schal G agaligbo	Min 32:49 17:21 21:32 34:39 24:02 08:39 26:18 22:19	FG M-A 3-8 3-13 2-4 11-21 3-9 1-3 0-7 3-8	3P M-A 1-3 0-1 1-3 2-8 0-0 0-0 0-3 0-2	M-A 3-4 3-3 3-9 0-0 0-0 0-0 0-0 2-2	0R 4 6 4 3 1 0 0 0	DR TO 6 10 4 10 2 6 2 5 0 1 3 3 4 4 1 2 0 0 0 0	0 0 1 1 0 3 2 0 0 0 2	5 4 7 0 0 1 1	10 9 8 24 6 2 0 8 0	4 0 0 2 4 0 8	0 1 0 2 1 1 5 1 1	0 1 1 1 2 0 4	Bli ss 2 1 0 1 0 0 0 0 0 0	0 0 0 0 0 1 1 0	+/- 16 19 15 21 12 0 7	2 ^r	FT% Dead I Shootin I FG% 3PT% FT% SPT% FT% SPT% SPT% SPT% SPT% SPT% SPT% SPT% SP	6-10 Ball Rebo ng By Pe 5-15 2-4 1-6 8-22 0-5 3-4 6-20 1-6 4-5 7-17 1-5	33.31 50.01 16.71 36.41 0.01 751 30.01 16.71 801 41.21
NO. Name 3 KeKe McKin 14 Tatyana Wys 1 Sabrina Hain 10 Rhyne Howa 12 Amanda Pas 21 Ogechi Anya 32 Jaida Roper 5 Blair Green 44 Nae Nae Col 34 Emma King Team	att F nes G ard G schal G agaligbo	Min 32:49 17:21 21:32 34:39 24:02 08:39 26:18 22:19 06:35	FG M-A 3-8 3-13 2-4 11-21 3-9 1-3 0-7 3-8 0-1 0-0	3P M-A 1-3 0-1 1-3 2-8 0-0 0-0 0-3 0-2 0-0 0-0	M-A 3-4 3-3 3-9 0-0 0-0 0-0 2-2 0-0 0-0	OR 4 6 4 3 1 0 0 0 1 0 0 0 0	DR TO 6 10 4 10 2 6 2 5 0 1 3 3 4 4 4 1 2 0 0 0 0 0 0	0 0 1 0 3 2 0 0 0 2 1 0 0	7 0 0 1 1 1 0 0	10 9 8 24 6 2 0 8 0	4 0 0 2 4 0 8 0 0	0 1 0 2 1 1 5 1 1 0	0 1 1 1 2 0 4 0 0	Bli 85 2 1 0 1 0 0 0 0 0 0 0 0	0 0 0 0 1 1 0 0 0	+/- 16 19 15 21 12 0 7 9 -2 -2	2" 3" 4 ^t	FT% Dead I Shootin I FG% 3PT% FT% SPT% FT% SPT% SPT% SPT% SPT% SPT% FF% SPT% FF% SPT% FT% FF% SPT% FT% FT% FT% SPT% FT% SPT% FT% SPT% SPT% SPT% FT% SPT% SPT% FT% SPT% SPT% FT% SPT% SPT% FT% SPT% SPT% FT% FT% SPT% FT% FT% FT% FT% FT% FT% FT% FT% FT% F	6-10 Ball Rebo ng By Pe 5-15 2-4 1-6 8-22 0-5 3-4 6-20 1-6 4-5 7-17 1-5 3-3	33.39 50.09 16.79 36.49 0.09 759 30.09 16.79 809 41.29 20.09
NO. Name 3 KeKe McKin 14 Tatyana Wya 1 Sabrina Hain 10 Rhyne Howa 12 Amanda Pas 21 Ogechi Anya 32 Jaida Roper 5 Blair Green 4 Nae Nae Col 34 Emma King	att F nes G ard G schal G agaligbo	Min 32:49 17:21 21:32 34:39 24:02 08:39 26:18 22:19 06:35	FG M-A 3-8 3-13 2-4 11-21 3-9 1-3 0-7 3-8 0-1	3P MA 1-3 0-1 1-3 2-8 0-0 0-0 0-3 0-2 0-0	M-A 3-4 3-3 3-9 0-0 0-0 0-0 0-0 2-2 0-0	OR 4 6 4 3 1 0 0 0 1 0 0 0 0	DR TO 6 10 4 10 2 6 2 5 0 1 3 3 4 4 1 2 0 0 0 0	0 0 1 0 3 2 0 0 0 2 1 0 0	5 4 7 0 0 1 1 1	10 9 8 24 6 2 0 8 0	4 0 0 2 4 0 8 0 0	0 1 0 2 1 1 5 1 1 0 0	0 1 1 1 2 0 4 0 0 0	Ble 85 2 1 0 0 1 0 0 0 0 0 0 0 0 0	0 0 0 0 0 1 1 0 0 0	+/- 16 19 15 21 12 0 7 9 -2 -2	2" 3" 4 ^t	FT% Dead! Shoote # FG% 3PT% FT% FT% # FG% 3PT% FT% # FG% 3PT% FT% # FG% 3PT% FT% M FG% M FG%	6-10 Ball Rebo 5-15 2-4 1-6 8-22 0-5 3-4 6-20 1-6 4-5 7-17 1-5 3-3 26-74	33.31 50.01 16.71 36.41 0.01 751 30.01 16.71 801 41.21 20.01 1001 35.11
NO. Name 3 KeKe McKin 14 Tatyana Wys 1 Sabrina Hain 10 Rhyne Howa 12 Amanda Pas 21 Ogechi Anya 32 Jaida Roper 5 Blair Green 44 Nae Nae Col 34 Emma King Team	att F nes G ard G schal G agaligbo	Min 32:49 17:21 21:32 34:39 24:02 08:39 26:18 22:19 06:35	FG M-A 3-8 3-13 2-4 11-21 3-9 1-3 0-7 3-8 0-1 0-0	3P M-A 1-3 0-1 1-3 2-8 0-0 0-0 0-3 0-2 0-0 0-0	M-A 3-4 3-3 3-9 0-0 0-0 0-0 2-2 0-0 0-0	OR 4 6 4 3 1 0 0 0 1 0 0 0 0	DR TO 6 10 4 10 2 6 2 5 0 1 3 3 4 4 4 1 2 0 0 0 0 0 0	0 0 1 0 3 2 0 0 0 2 1 0 0	7 0 0 1 1 1 0 0	10 9 8 24 6 2 0 8 0	4 0 0 2 4 0 8 0 0	0 1 0 2 1 1 5 1 1 0 0	0 1 1 1 2 0 4 0 0 0	Ble 85 2 1 0 0 1 0 0 0 0 0 0 0 0 0	0 0 0 0 0 1 1 0 0 0	+/- 16 19 15 21 12 0 7 9 -2 -2	2" 3" 4 ^t	FT% Dead! Shoode FG% SPT% SPT%	6-10 Ball Rebo 5-15 2-4 1-6 8-22 0-5 3-4 6-20 1-6 4-5 7-17 1-5 3-3 26-74 4-20	33.31 50.01 16.71 36.41 0.01 751 30.01 16.71 801 41.21 20.01 1001 35.11 20.01
NO. Name 3 KeKe McKin 14 Tatyana Wys 1 Sabrina Hain 10 Rhyne Howa 12 Amanda Pas 21 Ogechi Anya 32 Jaida Roper 5 Blair Green 44 Nae Nae Col 34 Emma King Team	att F nes G ard G schal G agaligbo	Min 32:49 17:21 21:32 34:39 24:02 08:39 26:18 22:19 06:35	FG M-A 3-8 3-13 2-4 11-21 3-9 1-3 0-7 3-8 0-1 0-0	3P M-A 1-3 0-1 1-3 2-8 0-0 0-0 0-3 0-2 0-0 0-0	M-A 3-4 3-3 3-9 0-0 0-0 0-0 2-2 0-0 0-0	OR 4 6 4 3 1 0 0 0 1 0 0 0 0	DR TO 6 10 4 10 2 6 2 5 0 1 3 3 4 4 4 1 2 0 0 0 0 0 0	0 0 1 0 3 2 0 0 0 2 1 0 0	7 0 0 1 1 1 0 0	10 9 8 24 6 2 0 8 0	4 0 0 2 4 0 8 0 0	0 1 0 2 1 1 5 1 1 0 0	0 1 1 1 2 0 4 0 0 0	Ble 85 2 1 0 0 1 0 0 0 0 0 0 0 0 0	0 0 0 0 0 1 1 0 0 0	+/- 16 19 15 21 12 0 7 9 -2 -2	2" 3" 4 ^t	FT% Dead Shootin FG% SPT% FT% FG% SPT% FT% FG% SPT% FT% FT% M FG% SPT% FT% M FG% SPT% FT% FT%	6-10 Ball Rebo ng By Pe 5-15 2-4 1-6 8-22 0-5 3-4 6-20 1-6 4-5 7-17 1-5 3-3 26-74 4-20 11-18	33.31 50.01 16.71 36.41 0.01 751 30.01 16.71 801 41.21 20.01 1001 35.11 20.01 61.11
NO. Name 3 KeKe McKin 14 Tatyana Wys 1 Sabrina Hain 10 Rhyne Howa 12 Amanda Pas 21 Ogechi Anya 32 Jaida Roper 5 Blair Green 44 Nae Nae Col 34 Emma King Team	es G ard G ard G galigbo	Min 32:49 17:21 21:32 34:39 24:02 08:39 26:18 22:19 06:35 05:46	FG M-A 3-8 3-13 2-4 11-21 3-9 1-3 0-7 3-8 0-1 0-0	3P M-A 1-3 0-1 1-3 2-8 0-0 0-0 0-3 0-2 0-0 0-0	M-A 3-4 3-3 3-9 0-0 0-0 0-0 2-2 0-0 0-0	OR 4 6 4 3 1 0 0 0 1 0 0 0 0	DR TO 6 10 4 10 2 6 2 5 0 1 3 3 4 4 4 1 2 0 0 0 0 0 0	0 0 1 0 3 2 0 0 0 2 1 0 0	7 0 0 1 1 1 0 0	10 9 8 24 6 2 0 8 0	4 0 0 2 4 0 8 0 0	0 1 0 2 1 1 5 1 1 0 0	0 1 1 1 2 0 4 0 0 0	Ble 85 2 1 0 0 1 0 0 0 0 0 0 0 0 0	0 0 0 0 0 1 1 0 0 0	+/- 16 19 15 21 12 0 7 9 -2 -2	2" 3" 4 ^t	FT% Dead Shootin FG% SPT% FT% FG% SPT% FT% FG% SPT% FT% FT% M FG% SPT% FT% M FG% SPT% FT% FT%	6-10 Ball Rebo 5-15 2-4 1-6 8-22 0-5 3-4 6-20 1-6 4-5 7-17 1-5 3-3 26-74 4-20	33.31 50.01 16.71 36.41 0.01 751 30.01 16.71 801 41.21 20.01 1001 35.11 20.01 61.11
NO. Name 3 Keke McKin 14 Tatyana Wyt 15 Sabrina Hain 10 Rityne Howa 12 Amanda Pas 21 Ogechi Anya 32 Jarda Roper 5 Blair Green 44 Nae Nae Col 34 Emma King Team Totals	att Fees Gerea Ger	Min 32:49 17:21 21:32 34:39 24:02 08:39 26:18 22:19 06:35 05:46	FG M-A 3-8 3-13 2-4 11-21 3-9 1-3 0-7 3-8 0-1 0-0	3P MA 1-3 0-1 1-3 2-8 0-0 0-0 0-3 0-2 0-0 0-0 0-0	M-A 3-4 3-3 3-9 0-0 0-0 0-0 2-2 0-0 0-0 11-18	OR 4 6 4 3 1 0 0 0 1 0 0 0 0 1 9 19	00 TO 6 10 4 10 2 6 2 5 0 1 3 3 3 4 4 4 1 1 2 0 0 0 0 0 0 22 41	T PF 0 0 0 0 1 0 3 2 0 0 0 2 1 0 0	5 4 7 0 0 1 1 1 0 0	10 9 8 24 6 2 0 8 0 0 67	4 0 0 2 4 0 0 8 0 0 0 0 18 Te	0 1 0 2 1 1 5 1 1 0 0 12 Peri	0 1 1 1 2 0 4 0 0 0 0 9 mical	Bli	0 0 0 0 0 0 0 0 0 0 0 0 0 0 0 0 0 0 0	+/- 16 19 15 21 12 0 7 9 -2 -2	2" 3" 4 ^t	FT% Dead Shootin FG% SPT% FT% FG% SPT% FT% FG% SPT% FT% FT% M FG% SPT% FT% M FG% SPT% FT% FT%	6-10 Ball Rebo ng By Pe 5-15 2-4 1-6 8-22 0-5 3-4 6-20 1-6 4-5 7-17 1-5 3-3 26-74 4-20 11-18	33.31 50.01 16.71 36.41 0.01 751 30.01 16.71 801 41.21 20.01 1001 35.11 20.01 61.11
NO. Name 3 Keke McKin 14 Tatyara Wyt 1 Sabrina Hain 10 Rhyne Howa 12 Amanda Pas 21 Ogechi Anya 32 Jaida Roper 5 Blair Green 44 Nae Nae Col 34 Emma King Totals Biggest lead	es G ard G achal G agaligbo STET 0 (1 st 10:00)	Min 32:49 17:21 21:32 34:39 26:18 22:19 06:35 05:46 UK 20 (4 th 1	FG M-A 3-8 3-13 2-4 11-21 3-9 1-3 0-7 3-8 0-1 0-0 26-74	3P MA 1-3 0-1 1-3 2-8 0-0 0-0 0-3 0-2 0-0 0-0 0-0 0-0 0-0 0-0 0-0	M-A 3-4 3-3 3-9 0-0 0-0 0-0 2-2 0-0 0-0 11-18	OR 4 6 4 3 1 0 0 0 1 0 0 0 0 1 9 19	DR TO 6 10 4 10 2 6 2 5 0 1 3 3 4 4 4 1 2 0 0 0 0 0 22 41	T PP* 0 0 0 1 0 3 3 2 0 0 0 0 2 1 0 0 0 0 0 0 0 0 0 0 0 0 0	5 4 7 0 0 1 1 1 0 0	10 9 8 24 6 2 0 8 0 0 0 67	4 0 0 2 4 0 0 8 0 0 0 0 18 Te	0 1 0 2 1 1 5 1 1 0 0 0	0 1 1 1 2 0 4 0 0 0 0 9 mical	Bli 85 2 1 0 1 0 0 0 0 0 4	0 0 0 0 0 0 0 0 0 0 0 0 0 0 0 0 0 0 0	+/- 16 19 15 21 12 0 7 9 -2 -2	2" 3" 4 ^t	FT% Dead Shootin FG% SPT% FT% FG% SPT% FT% FG% SPT% FT% FT% M FG% SPT% FT% M FG% SPT% FT% FT%	6-10 Ball Rebo ng By Pe 5-15 2-4 1-6 8-22 0-5 3-4 6-20 1-6 4-5 7-17 1-5 3-3 26-74 4-20 11-18	33.31 50.01 16.71 36.41 0.01 751 30.01 16.71 801 41.21 20.01 1001 35.11 20.01 61.11
NO. Name 3 KeKe McKin 14 Tatyana Wiya 15 Sabrina Hain 10 Rhyne Howa 12 Amanda Pas 21 Ogechi Anya 22 Jaida Roper 15 Blair Green 44 Nao Nao Col 34 Emma King Toam Totals Biggest lead Best Scoring Rur	es G rd G schal G sgaligbo STET 0 (1 st 10:00)	Min 32:49 17:21 21:32 34:39 24:02 08:39 26:18 22:19 06:35 05:46	FG M-A 3-8 3-13 2-4 111-21 3-9 1-3 0-7 3-8 0-1 0-0 26-74	3P MA 1-3 0-1 1-3 2-8 0-0 0-0 0-3 0-2 0-0 0-0 0-0 0-0 0-0 0-0 0-0	M-A 3-4 3-3 3-9 0-0 0-0 0-0 0-0 2-2 0-0 0-0 11-18	0m 4 6 4 3 1 0 0 0 1 1 0 0 0 0 S 8 19	DR TO 6 10 6 10 2 6 10 2 6 2 5 0 1 3 3 3 4 4 4 4 11 2 0 0 0 0 0 0 0 0 0 0 0 0 0 0 0 0 0 0 0	T PF	7 0 0 1 1 1 0 0 19	10 9 8 24 6 2 0 8 0 0 0 67	4 0 0 0 2 4 0 0 8 0 0 0 0 18 To	0 1 0 2 1 1 5 1 1 0 0 12 1 1 5 1 1 1 0 1 1 1 1 1 1 1 1 1 1 1 1 1	0 1 1 1 1 2 0 4 0 0 0 0 0	88 2 1 0 0 0 0 0 0 0 0 0 0 0 0 0 0 0 0 0 0	0 0 0 0 0 0 0 0 0 0 0 0 0 0 0 0 0 0 0	+/- 16 19 15 21 12 0 7 9 -2 -2	2" 3" 4 ^t	FT% Dead Shootin FG% SPT% FT% FG% SPT% FT% FG% SPT% FT% FT% M FG% SPT% FT% M FG% SPT% FT% FT%	6-10 Ball Rebo ng By Pe 5-15 2-4 1-6 8-22 0-5 3-4 6-20 1-6 4-5 7-17 1-5 3-3 26-74 4-20 11-18	33.31 50.01 16.71 36.41 0.01 751 30.01 16.71 801 41.21 20.01 1001 35.11 20.01 61.11
3 KeKe McKin 14 Tatyana Wya 1 Sabrina Hain 10 Rhyne Howa 12 Amanda Pas 21 Ogechi Anya 32 Jaida Roper 5 Blair Green 44 Nae Nae Col 34 Emma King	STET 0 (1st 10:00); 15(2:04 3:54)	Min 32:49 17:21 21:32 34:39 26:18 22:19 06:35 05:46 UK 20 (4 th 1	FG M-A 3-8 3-13 2-4 11-21 3-9 1-3 0-7 3-8 0-1 0-0 26-74	3P MA 1-3 0-1 1-3 2-8 0-0 0-0 0-3 0-2 0-0 0-0 0-0 0-0 0-0 0-0 0-0	M-A 3-4 3-3 3-9 0-0 0-0 0-0 0-0 0-0 0-0 11-18 from yers	0m 4 6 4 3 1 0 0 0 1 1 0 0 0 0 S 8 19	DR TO 6 10 4 10 2 6 2 5 0 1 3 3 4 4 4 4 4 4 4 4 4 4 4 4 4 4 4 4 4	T PP* 0 0 0 1 0 3 3 2 0 0 0 0 2 1 0 0 0 0 0 0 0 0 0 0 0 0 0	7 0 0 1 1 1 0 0 0 19 ST	10 9 8 24 6 2 0 8 0 0 0 67	4 0 0 0 2 4 0 0 0 0 0 0 1 18 To	0 1 0 2 1 1 5 1 1 0 0 12 echr	0 1 1 1 2 0 4 4 0 0 0 0 9 mical	Bli ss 2 1 0 0 0 0 0 0 0 0 0 0 0 0 0 0 0 0 0 0	0 0 0 0 1 1 0 0 0 0 0 0 0 0 0 0 0 0 0 0	+/- 16 19 15 21 12 0 7 9 -2 -2	2" 3" 4 ^t	FT% Dead Shootin FG% SPT% FT% FG% SPT% FT% FG% SPT% FT% FT% M FG% SPT% FT% M FG% SPT% FT% FT%	6-10 Ball Rebo ng By Pe 5-15 2-4 1-6 8-22 0-5 3-4 6-20 1-6 4-5 7-17 1-5 3-3 26-74 4-20 11-18	33.31 50.01 16.71 36.41 0.01 751 30.01 16.71 801 41.21 20.01 1001 35.11 20.01 61.11

EV ELIVESTATS

Notables: This was the 22nd all-time meeting between and Middle Tennessee in women's basketball with UK leading the all-time series in games played, 17-5 ... The Wildcats started the third quarter on a 13-0 run (15-0 counting the final two points of the second quarter), which was UK's biggest of the season and the second run of 10-0 or better this season ... Sabrina Haines hit four 3-pointers in the game tying a career high she set back at Arizona State vs. Oregon.

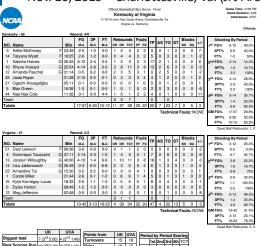
LIVESTATS

Notables: The Wildcats scored the first eight points of the game – including the first seven from Rhyne Howard ... Kentucky has scored exactly 67 points in each of its first three games this season ... UK had two players grab 10 or more rebounds tonight – McKinney with 10 and Wyatt with 10 – marking the first time UK has had two players record double-digit rebounds since Evelyn Akhator and Taylor Murray accomplished the feat at LSU in January 2017.

4

KENTUCKY 50, VIRGINIA 47 - FINAL

Nov. 16, 2019 • Charlottesville, Va. (JPJ Arena)



E

KENTUCKY 79, MOREHEAD STATE 54 - FINAL

Nov. 21, 2019 • Lexington, Ky. (Memorial Coliseum)

NC	гда						1/22/19	Memorial 9-20 Wor	Colisa	eum, L	exing				Offici	ata- R	mark I	Boherte I	Felirio (1		dance: 3,9
forel	head St 54		Re	cord: 2-	3										UIILL		reny .	-southern to	ucao		yema Jua
				FG	3P	FT	Reb	ounds	Fo	uls	TP	AS	то	ST	Blo	cks	+/-	8	Shootin	ng By P	eriod
	. Name		Min	M-A	M-A	M-A		R TOT		FD		,	-		BS	BA		1 st F		2.9	22.2%
2	Ellie Johnson	F		1-3	0-0	1-2		5 5	2	1	3	0	3	0	0	1	-19		PT%	1-4	25.0%
10	Jaleesa Avery	F		0-3	0-0	6-6		5 8	1	3	6	1	0	1	1	0	-15	F	-T%	8-9	88.9%
1	Breuna Jackson	G		3-9	0-4	4-4		4 4	2	3	10	1	3	0	0	3	-18	2nd F	G%	3-8	37.5%
11	Ariel Kirkwood	G		1-3	0-0	1-1		6 8	5	3	3	0	6	1	2	0	-13	3	PT%	0.2	0.0%
25	Lakeita Chappel	G		0-0	0-0	0-0		0 0	1	0	0	1	2	0	0	0	-7	F	T%	5-6	83.3%
4	Tomiyah Alford		29:55	4-9	0-0	3-4		5 8	1		11	1	2	1	0	1	-18	3rd F	G%	7-16	43.8%
00	Alyssa Nieves		21:40	2-10	1-5	3-3	0	1 1	2	1	8	1	0	1	0	0	-13	3	PT%	2-5	40.0%
5	Mackenzie Schwarb	er	20:23	0-1	0-0	0-0	0	3 3	2	2	0	0	5	0	0	0	-11	F	-T%	3-3	100%
24	Jazzmyn Elston		17:49	4-8	2-5	1-4		0 1	2	2	11	0	2	1	0	1	-2	4th F	-G%	4-14	28.6%
23	Orlandra Humphries		10:22	1-1	0-0	0-0		4 5	1	0	2	0	1	0	1	0	-9		PT%	0-3	0.09
3	Mchale Grant		00:01	0-0	0-0	0-0	0	0 0	0	0	0	0	0	0	0	0	0		T%	3.6	50%
Tear	n		•				0	0 0			0		1					GM F	9%	16-47	34.0%
Tota	ıls			16-47	3-14	19-24	10 3	3 43	19	20	54	5	25	5	4	6	-25		PT%	3-14	21,4%
						_	_	_			-	To			-	-			T%	19-24	79.29
entu	ucky - 79		Re	cord: 5-		ET	Del	hound	l E	oule			scnn				ONE	_	Dead I	Ball Reb	ounds: 3,
			Re	FG M-A	O 3P M-A	FT M-A	Rel	bound:		ouls FD	TP		TO	ST		s::N	⊕/-	8	Dead I	Ball Reb	ounds: 3,
	Name KeKe McKinney	F		FG	3P						TP				Blo	ocks		1 st F	Dead I	Ball Reb	ounds: 3, eriod 47.4%
NO.	Name	F	Min	FG M-A	3P M-A	M-A	OR	DR TO	T PF	FD		AS 0	то	ST	Blo	cks BA	4/-	1 st F	Dead I Shootin	Ball Reb ng By P 9-19	eriod 47.4% 66.7%
NO.	Name KeKe McKinney		Min 21:21	FG M-A 3-4	3P M-A 0-0	M-A 0-0	OR 1	DR TO	1	FD 0	6	AS 0	TO 0	ST 1	BIG BS	BA 0	+/- 31	1 st F	Dead in Shooting G%	ng By P 9-19 4-6	eriod 47.4% 66.7% 50%
NO. 3 14	Name KeKe McKinney Tatyana Wyatt	F	Min 21:21 19:37 29:01	FG M-A 3-4 5-7	3P M-A 0-0 0-0	M-A 0-0 0-3	0R 1 2	1 2 6 8	1 1	0 1	6	0 0	0 0	ST 1 0	Blo BS 4	BA 0 0	+/- 31 21	1 st F 3 F 2 nd F	Dead in Shooting G%	9-19 4-6 5-10	eriod 47.4% 66.7% 50%
NO. 3 14 1 10	Name KeKe McKinney Tatyana Wyatt Sabrina Haines	F	Min 21:21 19:37 29:01	FG M-A 3-4 5-7 4-9	3P M-A 0-0 0-0 3-7	M-A 0-0 0-3 3-4	0R 1 2 2	1 2 6 8 3 5	1 1 1 1	0 1 4 3	6 10 14	0 0 1	0 0 1	ST 1 0 0	Blc 88 4 1 0	BA 0 0	+/- 31 21 35	1 st F 3 F 2 nd F	Dead in Shooting G% IPT% FT% FG%	9-19 4-6 5-10 9-18	eriod 47.4% 66.7% 50% 50.0%
NO. 3 14 1 10	Name KeKe McKinney Tatyana Wyatt Sabrina Haines Rhyne Howard	F G	Min 21:21 19:37 29:01 21:35	FG M-A 3-4 5-7 4-9 9-20	3P M-A 0-0 0-0 3-7 5-11	M-A 0-0 0-3 3-4 1-2	0R 1 2 2 3	DR TO	1 1 1 3	0 1 4 3 2	6 10 14 24	0 0 1 3 8	0 0 1	ST 1 0 0 4	888 4 1 0 0	0 0 0 1	*/- 31 21 35 21	1 st F 3 F 2 nd F 3 F	Dead in Shooting G% IPT% FT% IPT% IPT% IPT% IPT% IPT% IPT% IPT% IP	9-19 4-6 5-10 9-18 3-10	sunds: 3, eriod 47.4% 66.7% 50.0% 30.0% 0%
NO. 3 14 1 10 12	Name KeKe McKinney Tatyana Wyatt Sabrina Haines Rhyne Howard Amanda Paschal	F G	Min 21:21 19:37 29:01 21:35 29:29	FG M-A 3-4 5-7 4-9 9-20 1-6	3P M-A 0-0 0-0 3-7 5-11 1-3	M-A 0-0 0-3 3-4 1-2 0-0	1 2 2 3 2	1 2 6 8 3 5 3 6 5 7	1 1 1 1 3 2	0 1 4 3 2 5	6 10 14 24 3	0 0 1 3 8	0 0 1 0	ST 1 0 0 4	88 4 1 0 0	0 0 0 1	+/- 31 21 35 21	1 st F 3 F 2 nd F 3 rd F	Dead in Shooting G% IPT% FT% IPT% IPT% IPT% IPT% IPT% IPT% IPT% IP	9-19 4-6 5-10 9-18 3-10 0-1	sunds: 3, 47.4% 66.7% 50.0% 30.0% 0% 47.1%
NO. 3 14 1 10 12 5 32	Name KeKe McKinney Tatyana Wyatt Sabrina Haines Rhyne Howard Amanda Paschal Blair Green	F G	Min 21:21 19:37 29:01 21:35 29:29 26:15	FG M-A 3-4 5-7 4-9 9-20 1-6 3-9	3P M-A 0-0 0-0 3-7 5-11 1-3 1-5	M-A 0-0 0-3 3-4 1-2 0-0 5-8	0R 1 2 2 3 2 1	1 2 6 8 3 5 3 6 5 7 1 2	1 1 1 1 3 2 2 2	0 1 4 3 2 5	6 10 14 24 3 12	0 0 1 3 8	0 0 1 0 1 3	ST 1 0 0 4 0 2	Bic 88 4 1 0 0 1	0 0 0 1 0	+/- 31 21 35 21 11 3	1 ⁸¹ F 3 F 2 nd F 3 F 3 rd F	Dead i Shootin G% IPT% FG% IPT% FT%	9-19 4-6 5-10 9-18 3-10 0-1 8-17 4-8	eriod 47.4% 66.7% 50.0% 30.0% 0% 47.1%
NO. 3 14 1 10 12 5 32	Name KeKe McKinney Tatyana Wiyatt Sabrina Haines Rhyne Howard Amanda Paschal Blair Green Jaida Roper	F G	Min 21:21 19:37 29:01 21:35 29:29 26:15 24:17	FG M-A 3-4 5-7 4-9 9-20 1-6 3-9 3-9	3P M-A 0-0 0-0 3-7 5-11 1-3 1-5 1-3	M-A 0-0 0-3 3-4 1-2 0-0 5-8 0-0	0R 1 2 2 3 2 1	1 2 6 8 3 5 3 6 5 7 1 2 0 1	1 1 1 1 3 2 2	0 1 4 3 2 5 2	6 10 14 24 3 12 7	0 0 1 3 8 1 4	0 0 1 0 1 3	1 0 0 4 0 2	4 1 0 0 1 0 0	0 0 0 1 0 1	4/- 31 21 35 21 11 3 7	2 nd F 3 rd F 3 rd F	Dead I	9-19 4-6 5-10 9-18 3-10 0-1 8-17	90 annual seriod 47.4% 66.7% 50% 50.0% 90.0% 47.1% 50.0% 50.0% 50.0%
NO. 3 14 1 10 12 5 32 44	Name KeKe McKinney Tatyana Wyatt Sabrina Haines Rhyne Howard Amanda Paschal Blair Green Jaida Roper Nae Nae Cole	F G	Min 21:21 19:37 29:01 21:35 29:29 26:15 24:17 09:38	FG M-A 3-4 5-7 4-9 9-20 1-6 3-9 3-9 0-4	3P M-A 0-0 0-0 3-7 5-11 1-3 1-5 1-3 0-0	M-A 0-0 0-3 3-4 1-2 0-0 5-8 0-0 1-2	0R 1 2 2 3 2 1 1	DR TO 1 2 6 8 3 5 3 6 5 7 1 2 0 1 1 1	1 1 1 1 3 2 2 4	0 1 4 3 2 5 2	6 10 14 24 3 12 7	0 0 1 3 8 1 4	0 0 1 0 1 3 0	ST 1 0 4 0 2 0 0	Bic 88 4 1 0 0 1 0 0 0	0 0 0 0 1 0 1 0 2	+/- 31 21 35 21 11 3 7 -6	2 nd F 2 nd F 3 rd F 3 rd F	Dead I	9-19 4-6 5-10 9-18 3-10 0-1 8-17 4-8 3-6 3-19	sunds: 3, eriod 47.4% 66.7% 50.0% 30.0% 0% 47.1% 50.0% 50.0%
NO. 3 14 1 10 12 5 32 44 34	Name KeKe McKinney Tatyana Wyatt Sabrina Haines Rhyne Howard Amanda Paschal Blair Green Jaida Roper Nae Nae Cole Emma King Ogechi Anyagaligbo	F G	Min 21:21 19:37 29:01 21:35 29:29 26:15 24:17 09:38 08:55	FG M-A 3-4 5-7 4-9 9-20 1-6 3-9 3-9 0-4 0-4	3P M-A 0-0 0-0 3-7 5-11 1-3 1-5 1-3 0-0 0-3	M-A 0-0 0-3 3-4 1-2 0-0 5-8 0-0 1-2 0-0	0R 1 2 2 3 2 1 1 0 0	DR TO	1 1 1 1 3 2 2 4 2 2 2	0 1 4 3 2 5 2 2	6 10 14 24 3 12 7 1	0 0 1 3 8 1 4 0	0 0 1 0 1 3 0 1	1 0 0 4 0 2 0 0 0	Bic BS 4 1 0 0 1 0 0 0 0	0 0 0 0 1 0 1 0 2	+/- 31 21 35 21 11 3 7 -6	2 nd F 2 nd F 3 rd F 3 rd F 4 th F	Dead I	9-19 4-6 5-10 9-18 3-10 0-1 8-17 4-8 3-6	90 ounda: 3, eriod 47.4% 66.7% 50.9% 30.0% 0% 47.1% 50.9% 50.9% 15.8% 0.0%
NO. 3 14 1 10 12 5 32 44 34 21	Name KeKe McKinney Tatyana Wyatt Sabrina Haines Rityne Howard Amanda Paschal Blair Green Jaida Roper Nae Nae Cole Emma King Ogechi Anyagaligbo	F G	Min 21:21 19:37 29:01 21:35 29:29 26:15 24:17 09:38 08:55	FG M-A 3-4 5-7 4-9 9-20 1-6 3-9 3-9 0-4 0-4 1-1	3P M-A 0-0 0-0 3-7 5-11 1-3 1-5 1-3 0-0 0-3	M-A 0-0 0-3 3-4 1-2 0-0 5-8 0-0 1-2 0-0 0-0	OR 1 2 2 3 2 1 1 0 0 0	DR TO 1 2 6 8 3 5 3 6 5 7 1 2 0 1 1 1 0 0 1 1 1 4	1 1 1 1 3 2 2 4 2 2 2 2	0 1 4 3 2 5 2 2	6 10 14 24 3 12 7 1 0 2	0 0 1 3 8 1 4 0 1 0	TO 0 0 1 0 1 3 0 1 0 0	1 0 0 4 0 2 0 0 0	Bic BS 4 1 0 0 1 0 0 0 0	0 0 0 0 1 0 1 0 2	+/- 31 21 35 21 11 3 7 -6	2 nd F 2 nd F 3 4 th F 3 4 th F	Dead in Shooting G% in the second in the sec	9-19 4-6 5-10 9-18 3-10 0-1 8-17 4-8 3-6 3-19 0-8	90 miles (1) mil
NO. 3 14 1 10 12 5 32 44 34 21 Tear	Name KeKe McKinney Tatyana Wyatt Sabrina Haines Rityne Howard Amanda Paschal Blair Green Jaida Roper Nae Nae Cole Emma King Ogechi Anyagaligbo	F G	Min 21:21 19:37 29:01 21:35 29:29 26:15 24:17 09:38 08:55	FG M-A 3-4 5-7 4-9 9-20 1-6 3-9 3-9 0-4 0-4 1-1	3P M-A 0-0 0-0 3-7 5-11 1-3 1-5 1-3 0-0 0-3 0-0	M-A 0-0 0-3 3-4 1-2 0-0 5-8 0-0 1-2 0-0 0-0	OR 1 2 2 3 2 1 1 0 0 0	DR TO 1 2 6 8 3 5 3 6 5 7 1 2 0 1 1 1 0 0 1 1 1 4	1 1 1 1 3 2 2 4 2 2 2 2	0 1 4 3 2 5 2 2 0	6 10 14 24 3 12 7 1 0 2	AS 0 0 1 3 8 1 4 0 1 0 1 0	TO 0 0 1 0 1 3 0 0 0 0 6	ST 1 0 0 4 0 2 0 0 0 0 0 7	Bic 85 4 1 0 0 1 1 0 0 0 0 0 0 0 0	0 0 0 0 1 0 1 0 2 0 0	4/- 31 21 35 21 11 3 7 -6 2 0	1 st F 3 F 2 nd F 3 3rd F 3 4th F	Dead in Shooting G% in the second in the sec	Ball Reb 9-19 4-6 5-10 9-18 3-10 0-1 8-17 4-8 3-6 3-19 0-8 2-2 29-73	sunda: 3, eriod 47.4% 66.7% 50.0% 30.0% 0% 47.1% 50.0% 15.8% 0.0% 10.0% 39.7%
NO. 3 14 1 10 12 5 32 44 34 21 Tear	Name KeKe McKinney Tatyana Wyatt Sabrina Haines Rityne Howard Amanda Paschal Blair Green Jaida Roper Nae Nae Cole Emma King Ogechi Anyagaligbo	F G	Min 21:21 19:37 29:01 21:35 29:29 26:15 24:17 09:38 08:55	FG M-A 3-4 5-7 4-9 9-20 1-6 3-9 3-9 0-4 0-4 1-1	3P M-A 0-0 0-0 3-7 5-11 1-3 1-5 1-3 0-0 0-3 0-0	M-A 0-0 0-3 3-4 1-2 0-0 5-8 0-0 1-2 0-0 0-0	OR 1 2 2 3 2 1 1 0 0 0	DR TO 1 2 6 8 3 5 3 6 5 7 1 2 0 1 1 1 0 0 1 1 1 4	1 1 1 1 3 2 2 4 2 2 2 2	0 1 4 3 2 5 2 2 0	6 10 14 24 3 12 7 1 0 2	AS 0 0 1 3 8 1 4 0 1 0 1 0	TO 0 0 1 0 1 3 0 0 0 0 6	ST 1 0 0 4 0 2 0 0 0 0 0 7	Bic 85 4 1 0 0 1 1 0 0 0 0 0 0 0 0	0 0 0 0 1 0 1 0 2 0 0	4/- 31 21 35 21 11 3 7 -6 2 0	S 1st F 3 F 2nd F 3rd F 3rd F 4th F 3 F GM F 3	Dead in Shooting G% in T% in T	9-19 4-6 5-10 9-18 3-10 0-1 8-17 4-8 3-6 3-19 0-8 2-2	sunda: 3, eriod 47.4% 66.7% 50.0% 30.0% 0% 47.1% 50.0% 15.8% 0.0% 10.0% 39.7% 34.4%
NO. 3 14 1 10 12 5 32 44 34 21 Tear	Name Kerke McKinney Tatyana Wyatt Sabrina Haines Rityne Howard Amanda Paschal Biair Green Jaida Roper Nae Nae Cole Emma King Ogechi Anyagaligbo n	G G G	Min 21:21 19:37 29:01 21:35 29:29 26:15 24:17 09:38 08:55 09:52	FG M-A 3-4 5-7 4-9 9-20 1-6 3-9 3-9 0-4 0-4 1-1	3P M-A 0-0 0-0 3-7 5-11 1-3 1-5 1-3 0-0 0-3 0-0	M-A 0-0 0-3 3-4 1-2 0-0 5-8 0-0 1-2 0-0 0-0	OR 1 2 2 3 2 1 1 0 0 0	DR TO 1 2 6 8 3 5 3 6 5 7 1 2 0 1 1 1 0 0 1 1 1 4	1 1 1 1 3 2 2 4 2 2 2 2	0 1 4 3 2 5 2 2 0	6 10 14 24 3 12 7 1 0 2	AS 0 0 1 3 8 1 4 0 1 0 1 0	TO 0 0 1 0 1 3 0 0 0 0 6	ST 1 0 0 4 0 2 0 0 0 0 0 7	Bic 85 4 1 0 0 1 1 0 0 0 0 0 0 0 0	0 0 0 0 1 0 1 0 2 0 0	4/- 31 21 35 21 11 3 7 -6 2 0	S 1st F 3 F 2nd F 3rd F 3rd F 4th F 3 F GM F 3	Dead I G% IPT% FG% BPT% FG% BPT% FG% BPT% FG% BPT% FG% BPT% FT% FG% BPT% FT% FG% FT% FG% FT% FG% FT%	9-19 4-6 5-10 9-18 3-10 0-1 8-17 4-8 3-6 3-19 0-8 2-2 29-73 11-32 10-19	sunds: 3, eriod 47.4% 66.7% 50.0% 30.0% 0%
NO. 3 14 1 10 12 5 32 44 34 21 Tear Tota	Name KeKe McKinney Tatyarar Wyatt Sabrira Haines Rityne Howard Armanda Paschal Blair Green Jaida Roper Nae Nae Cole Emma King Ogechi Anyagaligbo Is Is MS	G G G	Min 21:21 19:37 29:01 21:35 29:29 26:15 24:17 09:38 08:55 09:52	FG M-A 3-4 5-7 4-9 9-20 1-6 3-9 3-9 0-4 0-4 1-1 29-73	3P M-A 0-0 0-0 3-7 5-11 1-3 1-5 1-3 0-0 0-3 0-0	M-A 0-0 0-3 3-4 1-2 0-0 5-8 0-0 1-2 0-0 0-0	0R 1 2 2 3 2 1 1 0 0 0 3 3 1 1 1 5 1 1 1 1 1 1 1 1 1 1 1 1 1 1	DR TO 1 2 6 8 3 5 3 6 5 7 1 2 0 1 1 1 0 0 1 1 1 4	1 1 1 1 3 2 2 2 4 2 2 2 2 2 2 2 2 2 2 2 2 2 2 2	0 1 4 3 2 5 2 2 2 0 0	6 10 14 24 3 12 7 1 0 2 0 79	AS 0 0 1 3 8 1 4 0 0 1 0 18 Te	TO 0 0 1 0 1 3 0 1 0 0 6 echn	ST 1 0 0 4 0 2 0 0 0 0 7 ical	Bic BS 4 1 0 0 1 0 0 0 0 0 0	0 0 0 1 0 1 0 2 0 0	4/- 31 21 35 21 11 3 7 -6 2 0	S 1st F 3 F 2nd F 3rd F 3rd F 4th F 3 F GM F 3	Dead I G% IPT% FG% BPT% FG% BPT% FG% BPT% FG% BPT% FG% BPT% FT% FG% BPT% FT% FG% FT% FG% FT% FG% FT%	9-19 4-6 5-10 9-18 3-10 0-1 8-17 4-8 3-6 3-19 0-8 2-2 29-73 11-32 10-19	sunda: 3, eriod 47.4% 66.7% 50.0% 30.0% 0.0% 47.1% 50.0% 15.8% 0.0% 39.7% 34.4% 52.6%
NO. 3 14 1 10 12 5 32 44 34 21 Tear Tota	Name Kacka McKinney Tatyana Wyatt Sabrina Haines Rityne Howard Amanda Paschal Blair Green Jaida Roper Nae Nae Cole Emma King Ogechi Anyagaligbo n Iss Jest lead Ogtiff MSS Jest lead Ogtiff Jest Jest Lead Ogtiff MSS	G G G	Min 21:21 19:37 29:01 21:35 29:29 26:15 24:17 09:38 08:55 09:52	FG M-A 3-4 5-7 4-9 9-20 1-6 3-9 3-9 0-4 0-4 1-1	3P M-A 0-0 0-0 3-7 5-11 1-3 1-5 1-3 0-0 0-3 0-0	M-A 0-0 0-3 3-4 1-2 0-0 5-8 0-0 1-2 0-0 0-0	OR 1 2 2 3 2 1 1 1 0 0 0 3 3 1 1 5	DR TO 1 2 6 8 3 5 3 6 5 7 1 2 0 1 1 1 0 0 1 1 1 1 4 22 37	1 1 1 1 3 2 2 4 4 2 2 2 2 2 2 1 2 2 K	0 1 4 3 2 5 2 2 2 0 0	6 10 14 24 3 12 7 1 0 2 0 79	AS 0 0 0 1 3 8 1 4 0 0 1 1 0 E Te	0 0 1 0 1 3 0 1 0 0 6 echn	ST 1 0 0 4 0 2 0 0 0 0 7 ical	888 4 1 0 0 1 1 0 0 0 0 0 0 0 Foul	0 0 0 1 0 1 0 2 0 0 4	4/- 31 21 35 21 11 3 7 -6 2 0	S 1st F 3 F 2nd F 3rd F 3rd F 4th F 3 F GM F 3	Dead I G% IPT% FG% BPT% FG% BPT% FG% BPT% FG% BPT% FG% BPT% FT% FG% BPT% FT% FG% FT% FG% FT% FG% FT%	9-19 4-6 5-10 9-18 3-10 0-1 8-17 4-8 3-6 3-19 0-8 2-2 29-73 11-32 10-19	sunda: 3, eriod 47.4% 66.7% 50.0% 30.0% 0.0% 47.1% 50.0% 15.8% 0.0% 39.7% 34.4% 52.6%
NO. 3 14 1 10 12 5 32 44 34 21 Tear Tota	Name KeKe McKinney Tatyara Wyatt Sabrina Haines Rityne Howard Amanda Paschal Blair Green Jaida Roper Nae Nae Cole Emma King Ogechi Anyagaligbo 11 Ist MS pest lead 0 (1 st 10 st	F G G G G	Min 21:21 19:37 29:01 21:35 29:29 26:15 24:17 09:38 08:55 09:52	FG M-A 3-4 5-7 4-9 9-20 1-6 3-9 3-9 0-4 0-4 1-1 29-73	3P M-A 0-0 0-0 3-7 5-11 1-3 1-5 1-3 0-0 0-3 0-0	M-A 0-0 0-3 3-4 1-2 0-0 5-8 0-0 1-2 0-0 0-0	OR 1 2 2 3 3 2 1 1 1 0 0 0 3 3 1 15	1 2 6 8 3 5 3 6 5 7 1 2 0 1 1 1 0 0 1 1 1 4 22 37	1 1 1 1 3 2 2 4 4 2 2 2 2 2 2 5 5 5	90 0 1 4 3 2 5 2 2 2 0 0	6 10 14 24 3 12 7 1 0 2 0 79	AS 0 0 1 3 8 1 4 0 1 0 18 Te	0 0 1 0 1 3 0 1 0 0 0 0 0 0 0 0 0 0 0 0	ST 1 0 0 4 0 2 0 0 0 0 7 ical d Si d 4t	Bic 88 4 1 0 0 0 1 0 0 0 0 0 0 0 0 0 0 0 0 0 0	0 0 0 1 0 0 0 0 0 0 0 0 0 0 0 0 0 0 0 0	4/- 31 21 35 21 11 3 7 -6 2 0	S 1st F 3 F 2nd F 3rd F 3rd F 4th F 3 F GM F 3	Dead I G% IPT% FG% BPT% FG% BPT% FG% BPT% FG% BPT% FG% BPT% FT% FG% BPT% FT% FG% FT% FG% FT% FG%	9-19 4-6 5-10 9-18 3-10 0-1 8-17 4-8 3-6 3-19 0-8 2-2 29-73 11-32 10-19	sunda: 3, eriod 47.4% 66.7% 50.0% 30.0% 0.0% 47.1% 50.0% 15.8% 0.0% 39.7% 34.4% 52.6%
NO. 3 14 1 10 12 5 32 44 34 21 Tear Tota	Name Kacka McKinney Tatyana Wyatt Sabrina Haines Rityne Howard Amanda Paschal Blair Green Jaida Roper Nae Nae Cole Emma King Ogechi Anyagaligbo n Iss Jest lead Ogtiff MSS Jest lead Ogtiff Jest Jest Lead Ogtiff MSS	F G G G G	Min 21:21 19:37 29:01 21:35 29:29 26:15 24:17 09:38 09:52 UK	FG MAA 3-4 5-7 4-9 9-20 1-6 3-9 0-4 1-1 29-73	3P MA 0-0 0-0 3-7 5-11 1-3 1-5 1-3 0-0 0-3 0-0 11-32	M-A 0-0 0-3 3-4 1-2 0-0 5-8 0-0 1-2 0-0 0-0	OR 1 2 2 3 3 2 1 1 1 0 0 0 3 3 1 15	1 2 6 8 3 5 3 6 5 7 1 2 0 1 1 1 0 0 1 1 1 4 22 37	1 1 1 1 3 2 2 4 4 2 2 2 2 2 1 20 K 5 6	0 1 4 3 2 5 2 2 2 0 0	6 10 14 24 3 12 7 1 0 2 0 79	AS 0 0 1 3 8 1 4 0 1 0 18 Te	0 0 1 0 1 3 0 1 0 0 6 echn	ST 1 0 0 4 0 2 0 0 0 0 7 ical d Si d 4t	Bic 88 4 1 0 0 0 1 0 0 0 0 0 0 0 0 0 0 0 0 0 0	0 0 0 1 0 0 0 0 0 0 0 0 0 0 0 0 0 0 0 0	4/- 31 21 35 21 11 3 7 -6 2 0	S 1st F 3 F 2nd F 3rd F 3rd F 4th F 3 F GM F 3	Dead I G% IPT% FG% BPT% FG% BPT% FG% BPT% FG% BPT% FG% BPT% FT% FG% BPT% FT% FG% FT% FG% FT% FG%	9-19 4-6 5-10 9-18 3-10 0-1 8-17 4-8 3-6 3-19 0-8 2-2 29-73 11-32 10-19	sunda: 3, eriod 47.4% 66.7% 50.0% 30.0% 0.0% 47.1% 50.0% 15.8% 0.0% 39.7% 34.4% 52.6%
NO. 3 14 1 10 12 5 32 44 34 21 Tear Tota	Name Keké NcKinney Kaké NcKinney Tatyana Wyatt Sabrina Haines Rityne Howard Amanda Paschal Bilár Green Jaida Roper Nae Nae Cole Emma King Ogechi Anyagaligbo n life MS MS Joseph Anyagaligbo Septil Rad Joseph Anyagal	F G G G G 10:00) 3	Min 21:21 19:37 29:01 21:35 29:29 26:15 24:17 09:38 09:52 UK	FG M-A 3-4 5-7 4-9 9-20 1-6 3-9 0-4 1-1 29-73	3P MA 0-0 0-0 3-7 5-11 1-3 1-5 1-3 0-0 0-3 0-0 11-32	M-A 0-0 0-3 3-4 1-2 0-0 5-8 0-0 1-2 0-0 0-0 10-15 10-15 from	0R 1 2 2 3 2 2 1 1 1 0 0 0 3 3 1 1 1 5	1 2 6 8 3 5 7 1 2 0 1 1 1 0 0 1 1 1 1 4 22 37	1 1 1 1 1 3 2 2 4 4 2 2 2 2 2 2 5 5 6 6 5 5	90 0 1 4 3 2 5 2 2 2 0 0	6 10 14 24 3 12 7 1 0 2 0 79	AS 0 0 0 1 3 8 1 4 0 0 1 0 0 1 18 Te	0 0 0 1 0 1 3 0 0 0 0 6 cchn	ST 1 0 0 4 0 2 0 0 0 0 0 7 ical d St dd 4tt	Bic 88 4 1 0 0 0 0 0 0 0 0 0 0 0 0 0 0 0 0 0 0	0 0 0 1 0 0 1 0 0 0 0 0 0 0 0 0 0 0 0 0	4/- 31 21 35 21 11 3 7 -6 2 0	S 1st F 3 F 2nd F 3rd F 3rd F 4th F 3 F GM F 3	Dead I G% IPT% FG% BPT% FG% BPT% FG% BPT% FG% BPT% FG% BPT% FT% FG% BPT% FT% FG% FT% FG% FT% FG%	9-19 4-6 5-10 9-18 3-10 0-1 8-17 4-8 3-6 3-19 0-8 2-2 29-73 11-32 10-19	sunda: 3, eriod 47.4% 66.7% 50.0% 30.0% 0.0% 47.1% 50.0% 15.8% 0.0% 39.7% 34.4% 52.6%

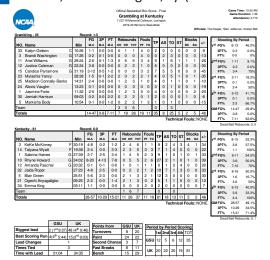
DIVESTATS

Notables: The Wildcats finished the win 50-47, marking the first time UK has scored 50 points or fewer in a win since defeating Louisville Dec. 2, 2012 ... UK forced 22 turnovers in the game and have forced 20 turnovers or more in every game this season ... This was the second all-time meeting between Kentucky and Virginia in women's basketball with UK holding a 2-0 lead ... The Wildcats lost the tip for the first time this season.

6

KENTUCKY 81, GRAMBLING STATE 35 - FINAL

Nov. 26, 2019 • Lexington, Ky. (Memorial Colisuem)



ELIVESTATS

Notables: This was the 37th all-time meeting between Kentucky and Morehead State in women's basketball ... UK leads the all-time series 32-5, including 22-1 in Lexington ... UK has won 15 games in a row against the Eagles ... UK scored a season high 79 points behind a season-high 39.7 percent from the field ... UK had a season-high 18 assists in the game and a season-low six turnovers

7

KENTUCKY 81, AUSTIN PEAY 52 - FINAL

Dec. 1, 2019 • Lexington, Ky. (Memorial Coliseum)

iustin	n Peay - 52		Re	cord: 5		_	_					_				_			_			
				FG	3P	FT		bou		For		TP	AS	то	ST		cks	+/-			ing By Po	
	Name		Min	M-A	M-A	M-A	OR		тот		FD				-	BS	BA		1 st	FG%	7-18	38.9
4	Arielle Gonzalez-		19:38	1-4	0-0	0-0	3	1	4	4	1	2	2	1	1	0	0	-27		3PT%	3-5	60.0
00	Tahanee Bennell	G	17:58	1-7	1-5	0-0	0	2	2	4	1	3	3	4	2	0	2	-20		FT%	0.0	0
	Ella Sawyer	G	22:02	1-4	0-1	0-0	0	2	2	3	2	2	2	4	0	0	0	-16	2 nd	FG%	3-16	18.8
	Kasey Kidwell	G	21:08	1-4	1-2	1-2	1	2	3	2	2	4	3	4	1	0	0	-20		3PT%	0-6	0.0
	Maggie Knowles	G	23:49	4-6	3-4	0-0	0	2	2	1	0	11	0	2	1	0	0	-27		FT%	0.0	0
	D'Shara Booker		09:55	1-4	0-0	0-1	2	3	5	0	1	2	0	0	0	0	1	-7	3 rd	FG%	3-13	23.1
	Shay-Lee Kirby		22:17	1-5	0-4	0-0	0	2	2	2	0	2	0	2	1	0	0	-14	Ш	3PT%	2.9	22.2
	Kelen Kenol		12:58	1-3	0-0	1-2	2	1	3	2	2	3	1	1	0	0	1	4	П	FT%	2-4	50
	Brandi Ferby		21:20	2-8	1-3	1-2	1	1	2	2	1	6	2	2	1	0	1	-6	4th	FG%	8-17	47.1
2	Nieja Crawford		06:28	1-3	0-0	0-0	0	0	0	1	0	2	0	1	0	0	0	-7	1	3PT%	2.6	33.3
32	Brianah Ferby		16:00	6-13	1-5	0-0	2	0	2	0	1	13	1	0	1	0	0	-6		FT%	1-3	33.3
5	Myah Leflore		06:27	1-3	0-2	0-0	0	1	1	0	0	2	0	0	0	0	0	1	GM	FG%	21.64	32.8
Tean	n						1	2	3			0		1						3PT%	7,26	26.9
Total	le			21-64	7-26	3-7	12	19	31	21	11	52	14	22	8	0	5	-29	Ш	FT%	3.7	42.9
entu				FG	3P	FT		ebou			ouls	ΤP	ΔS	то	ST		ocks	4/-			ing By Po	
	Name		Min	FG M-A	3P M-A	M-A		t DR	тот	PF	FD	ΤP			ST	88	BA	4/-	1 st	Shooti	ing By Po	
NO.	Name KeKe McKinney	F	Min 28:30	FG M-A 5-7	3P M-A 0-2	M-A 2-5		3	тот	2	FD 5	12	2	3	1	0	0	+/- 16	1 st	FG% 3PT%	10-20	50.0 33.3
NO.	Name KeKe McKinney Ogechi Anyagalig		Min 28:30 22:57	FG M-A 5-7 5-9	3P M-A 0-2 0-0	M-A 2-5 0-0	1 1	3 7	4 8	2	5 0	12 10	2	3 4	1	0 1	0 0	20	1 st	FG%	10-20	50.0 33.3
NO. 3 21 1	Name KeKe McKinney Ogechi Anyagalig Sabrina Haines	G	Min 28:30 22:57 28:28	FG M-A 5-7 5-9 4-7	3P M-A 0-2 0-0 1-3	M-A 2-5 0-0 1-2	1 1 3	3 7 6	4 8 9	2 1 1	5 0 3	12 10 10	2 1 3	3 4 2	1 1 3	0 1 0	0 0 0	20 34	ľ	FG% 3PT%	10-20	50.0 33.3 60
NO. 3 21 1	Name KeKe McKinney Ogechi Anyagalig Sabrina Haines Rhyne Howard	G G	Min 28:30 22:57 28:28 30:03	FG M-A 5-7 5-9 4-7 6-14	3P M-A 0-2 0-0 1-3 2-6	2-5 0-0 1-2 0-0	1 1 3 1	3 7 6 3	4 8 9 4	2 1 1 1	5 0 3 2	12 10 10 14	2 1 3 3	3 4 2 2	1 3 2	0 1 0 3	0 0 0 0	20 34 22	ľ	FG% 3PT% FT%	10-20 1-3 3-5	50.0 33.3 60 56.3
NO. 3 21 1 10 12	Name KeKe McKinney Ogechi Anyagalig Sabrina Haines Rhyne Howard Amanda Paschal	G G	Min 28:30 22:57 28:28 30:03 28:14	FG M-A 5-7 5-9 4-7 6-14 2-8	3P M-A 0-2 0-0 1-3 2-6 0-1	M-A 2-5 0-0 1-2 0-0 3-4	1 1 3 1 3	3 7 6 3 6	4 8 9 4 9	2 1 1 1 0	5 0 3 2 3	12 10 10 14 7	2 1 3 3 6	3 4 2 2 0	1 1 3 2 0	0 1 0 3 1	0 0 0 0 0	20 34 22 31	ľ	FG% 3PT% FT% FG%	10-20 1-3 3-5 9-16	50.0 33.3 60 56.3 40.0
NO. 3 21 1 10 12 32	Name KeKe McKinney Ogechi Anyagalig Sabrina Haines Rhyne Howard Amanda Paschal Jaida Roper	G G	Min 28:30 22:57 28:28 30:03 28:14 23:57	FG M-A 5-7 5-9 4-7 6-14 2-8 4-4	3P M-A 0-2 0-0 1-3 2-6 0-1 1-1	M-A 2-5 0-0 1-2 0-0 3-4 1-3	1 1 3 1 3 0	3 7 6 3 6	# 8 9 4 9 1	2 1 1 1 0 1	5 0 3 2 3 4	12 10 10 14 7	2 1 3 6 4	3 4 2 2 0 3	1 1 3 2 0	0 1 0 3 1	0 0 0 0 0	20 34 22 31 3	2 nd	FG% 3PT% FT% FG% 3PT%	10-20 1-3 3-5 9-16 2-5	50.0 33.3 60 56.3 40.0 100
NO. 3 21 1 10 12 32 5	Name KeKe McKinney Ogechi Anyagalig Sabrina Haines Rihyne Howard Amanda Paschal Jaida Roper Blair Green	G G	Min 28:30 22:57 28:28 30:03 28:14 23:57 22:31	FG M-A 5-7 5-9 4-7 6-14 2-8 4-4 4-6	3P M-A 0-2 0-0 1-3 2-6 0-1 1-1 0-0	M-A 2-5 0-0 1-2 0-0 3-4 1-3 0-0	1 1 3 1 3 0 0	3 7 6 3 6	# 8 9 4 9 1 1 1	2 1 1 1 0 1	5 0 3 2 3 4 2	12 10 10 14 7 10 8	2 1 3 6 4 2	3 4 2 2 0 3	1 1 3 2 0 1	0 1 0 3 1 0	0 0 0 0 0 0	20 34 22 31 3 9	2 nd	FG% 3PT% FT% FG% 3PT% FT%	10-20 1-3 3-5 9-16 2-5 1-1	50.0 33.3 60 56.3 40.0 100 50.0
NO. 3 21 1 10 12 32 5 44	Name KeKe McKinney Ogechi Anyagalig Sabrina Haines Rhyne Howard Amanda Paschal Jaida Roper Blair Green Nae Nae Cole	G G	Min 28:30 22:57 28:28 30:03 28:14 23:57 22:31 07:45	FG M-A 5-7 5-9 4-7 6-14 2-8 4-4 4-6 3-4	3P M-A 0-2 0-0 1-3 2-6 0-1 1-1 0-0 0-0	M-A 2-5 0-0 1-2 0-0 3-4 1-3 0-0 1-2	1 1 3 1 3 0 0	3 7 6 3 6 1 1 1	4 8 9 4 9 1 1	2 1 1 1 0 1 1 3	5 0 3 2 3 4 2	12 10 10 14 7 10 8 7	2 1 3 6 4 2 0	3 4 2 2 0 3 2	1 1 3 2 0 1 0	0 1 0 3 1 0 0	0 0 0 0 0 0 0	20 34 22 31 3 9 6	2 nd	FG% 3PT% FT% FG% 3PT% FT%	10-20 1-3 3-5 9-16 2-5 1-1 6-12	50.0 33.3 60 56.3 40.0 100 50.0 25.0
NO. 3 21 1 10 12 32 5 44	Name KeKe McKinney Ogechi Anyagalig Sabrina Haines Rihyne Howard Amanda Paschal Jaida Roper Blair Green	G G	Min 28:30 22:57 28:28 30:03 28:14 23:57 22:31	FG M-A 5-7 5-9 4-7 6-14 2-8 4-4 4-6	3P M-A 0-2 0-0 1-3 2-6 0-1 1-1 0-0	M-A 2-5 0-0 1-2 0-0 3-4 1-3 0-0	1 1 3 1 3 0 0 0	3 7 6 3 6 1 1	# 8 9 4 9 1 1 1 0 0	2 1 1 1 0 1	5 0 3 2 3 4 2	12 10 10 14 7 10 8 7 3	2 1 3 6 4 2	3 4 2 2 0 3 2 1	1 1 3 2 0 1	0 1 0 3 1 0	0 0 0 0 0 0	20 34 22 31 3 9	2nd 3rd	FG% 3PT% FT% FG% 3PT% FT% FG% 3PT%	10-20 1-3 3-5 9-16 2-5 1-1 6-12 1-4	50.0 33.3 60 56.3 40.0 100 50.0 25.0 42.9 75.0
NO. 3 21 1 10 12 32 5 44	Name KeKe McKinney Ogechi Anyagalig Sabrina Haines Rhyne Howard Amanda Paschal Jaida Roper Blair Green Nae Nae Cole Emma King	G G	Min 28:30 22:57 28:28 30:03 28:14 23:57 22:31 07:45	FG M-A 5-7 5-9 4-7 6-14 2-8 4-4 4-6 3-4	3P M-A 0-2 0-0 1-3 2-6 0-1 1-1 0-0 0-0	M-A 2-5 0-0 1-2 0-0 3-4 1-3 0-0 1-2	1 1 3 1 3 0 0	3 7 6 3 6 1 1 1	4 8 9 4 9 1 1	2 1 1 1 0 1 1 3	5 0 3 2 3 4 2	12 10 10 14 7 10 8 7	2 1 3 6 4 2 0	3 4 2 2 0 3 2	1 1 3 2 0 1 0	0 1 0 3 1 0 0	0 0 0 0 0 0 0	20 34 22 31 3 9 6	2nd 3rd	FG% 3PT% FT% FG% 3PT% FG% 3PT% FF%	10-20 1-3 3-5 9-16 2-5 1-1 6-12 1-4 3-7	50.0 33.3 60 56.3 40.0 100 50.0 25.0 42.9
NO. 3 21 1 10 12 32 5 44 34	Name KeKe McKinney Ogechi Anyagalig Sabrina Haines Rhyne Howard Amanda Paschal Jaida Roper Blair Green Nae Nae Cole Emma King	G G	Min 28:30 22:57 28:28 30:03 28:14 23:57 22:31 07:45	FG M-A 5-7 5-9 4-7 6-14 2-8 4-4 4-6 3-4 1-1	3P M-A 0-2 0-0 1-3 2-6 0-1 1-1 0-0 0-0	M-A 2-5 0-0 1-2 0-0 3-4 1-3 0-0 1-2 1-1	1 1 3 1 3 0 0 0	3 7 6 3 6 1 1 1 0	# 8 9 4 9 1 1 1 0 0	2 1 1 1 0 1 1 3	5 0 3 2 3 4 2 1	12 10 10 14 7 10 8 7 3	2 1 3 6 4 2 0	3 4 2 2 0 3 2 1	1 1 3 2 0 1 0	0 1 0 3 1 0 0	0 0 0 0 0 0 0	20 34 22 31 3 9 6	2nd 3rd	FG% 3PT% FT% FG% 3PT% FG% 3PT% FT% FF%	10-20 1-3 3-5 9-16 2-5 1-1 6-12 1-4 3-7 9-12	50.0 33.3 60 56.3 40.0 100 50.0 25.0 42.9 75.0
NO. 3 21 1 10 12 32 5 44 34 Tean	Name KeKe McKinney Ogechi Anyagalig Sabrina Haines Rhyne Howard Amanda Paschal Jaida Roper Blair Green Nae Nae Cole Emma King	G G	Min 28:30 22:57 28:28 30:03 28:14 23:57 22:31 07:45	FG M-A 5-7 5-9 4-7 6-14 2-8 4-4 4-6 3-4 1-1	3P M-A 0-2 0-0 1-3 2-6 0-1 1-1 0-0 0-0	M-A 2-5 0-0 1-2 0-0 3-4 1-3 0-0 1-2 1-1	1 1 3 1 3 0 0 0	3 7 6 3 6 1 1 1 0	4 8 9 4 9 1 1 1 0	2 1 1 1 0 1 1 3 1	5 0 3 2 3 4 2 1	12 10 10 14 7 10 8 7 3	2 1 3 6 4 2 0 0	3 4 2 2 0 3 2 1 0	1 1 3 2 0 1 0 0	0 1 0 3 1 0 0 0 0 0 5	0 0 0 0 0 0 0 0	20 34 22 31 3 9 6 4	2 nd 3 rd	FG% 3PT% FG% 3PT% FT% FG% 3PT% FF% FG% 3PT% FT%	10-20 1-3 3-5 9-16 2-5 1-1 6-12 1-4 3-7 9-12 0-1	50.0 33.3 60 56.3 40.0 100 50.0 25.0 42.9 75.0 0.0
NO. 3 21 1 10 12 32 5 44 34 Tean	Name KeKe McKinney Ogechi Anyagalig Sabrina Haines Rhyne Howard Amanda Paschal Jaida Roper Blair Green Nae Nae Cole Emma King	G G	Min 28:30 22:57 28:28 30:03 28:14 23:57 22:31 07:45	FG M-A 5-7 5-9 4-7 6-14 2-8 4-4 4-6 3-4 1-1	3P M-A 0-2 0-0 1-3 2-6 0-1 1-1 0-0 0-0	M-A 2-5 0-0 1-2 0-0 3-4 1-3 0-0 1-2 1-1	1 1 3 1 3 0 0 0	3 7 6 3 6 1 1 1 0	4 8 9 4 9 1 1 1 0	2 1 1 1 0 1 1 3 1	5 0 3 2 3 4 2 1	12 10 10 14 7 10 8 7 3	2 1 3 6 4 2 0 0	3 4 2 2 0 3 2 1 0	1 1 3 2 0 1 0 0	0 1 0 3 1 0 0 0 0 0 5	0 0 0 0 0 0 0 0	20 34 22 31 3 9 6 4	2 nd 3 rd	FG% 3PT% FG% 3PT% FT% FG% 3PT% FG% 3PT% FG%	10-20 1-3 3-5 9-16 2-5 1-1 6-12 1-4 3-7 9-12 0-1 2-4	50.0 33.3 60 56.3 40.0 100 50.0 25.0 42.9 75.0 0.0 50.7
NO. 3 21 1 10 12 32 5 44 34 Tean	Name KeKe McKinney Ogechi Anyagalig Sabrina Haines Rhyne Howard Amanda Paschal Jaida Roper Blair Green Nae Nae Cole Emma King	G G	Min 28:30 22:57 28:28 30:03 28:14 23:57 22:31 07:45	FG M-A 5-7 5-9 4-7 6-14 2-8 4-4 4-6 3-4 1-1	3P M-A 0-2 0-0 1-3 2-6 0-1 1-1 0-0 0-0	M-A 2-5 0-0 1-2 0-0 3-4 1-3 0-0 1-2 1-1	1 1 3 1 3 0 0 0	3 7 6 3 6 1 1 1 0	4 8 9 4 9 1 1 1 0	2 1 1 1 0 1 1 3 1	5 0 3 2 3 4 2 1	12 10 10 14 7 10 8 7 3	2 1 3 6 4 2 0 0	3 4 2 2 0 3 2 1 0	1 1 3 2 0 1 0 0	0 1 0 3 1 0 0 0 0 0 5	0 0 0 0 0 0 0 0	20 34 22 31 3 9 6 4	2 nd 3 rd	FG% 3PT% FT% FG% 3PT% FG% 3PT% FT% FG% 3PT% FT% FG%	10-20 1-3 3-5 9-16 2-5 1-1 6-12 1-4 3-7 9-12 0-1 2-4 34-60	50.0 33.3 60 56.3 40.0 100 50.0 25.0 42.9 75.0 0.0 50.7 50.7 50.7
NO. 3 21 1 10 12 32 5 44 34 Tean	Name KeKe McKinney Ogechi Anyagalig Sabrina Haines Rhyne Howard Amanda Paschal Jaida Roper Blair Green Nae Nae Cole Emma King	G G	Min 28:30 22:57 28:28 30:03 28:14 23:57 22:31 07:45	FG M-A 5-7 5-9 4-7 6-14 2-8 4-4 4-6 3-4 1-1	3P M-A 0-2 0-0 1-3 2-6 0-1 1-1 0-0 0-0	M-A 2-5 0-0 1-2 0-0 3-4 1-3 0-0 1-2 1-1	1 1 3 1 3 0 0 0	3 7 6 3 6 1 1 1 0	4 8 9 4 9 1 1 1 0	2 1 1 1 0 1 1 3 1	5 0 3 2 3 4 2 1	12 10 10 14 7 10 8 7 3	2 1 3 6 4 2 0 0	3 4 2 2 0 3 2 1 0	1 1 3 2 0 1 0 0	0 1 0 3 1 0 0 0 0 0 5	0 0 0 0 0 0 0 0	20 34 22 31 3 9 6 4	2 nd 3 rd	FG% 3PT% FT% FG% 3PT% FG% 3PT% FG% 3PT% FG% 3PT% FG% 3PT% FG% 3PT% FG%	10:20 1:3 3:5 9:16 2:5 1:1 6:12 1:4 3:7 9:12 0:1 2:4 34:60 4:13	50.0 33.3 60 56.3 40.0 100 50.0 25.0 42.9 75.0 0.0 50.7 30.8 52.9
NO. 3 21 1 10 12 32 5 44 34 Tean	Name KeKe McKinney Ogechi Anyagalig Sabrina Haines Rhyne Howard Amanda Paschal Jaida Roper Blair Green Nae Nae Cole Emma King	G G	Min 28:30 22:57 28:28 30:03 28:14 23:57 22:31 07:45	FG M-A 5-7 5-9 4-7 6-14 2-8 4-4 4-6 3-4 1-1	3P M-A 0-2 0-0 1-3 2-6 0-1 1-1 0-0 0-0 0-0	8-A 2-5 0-0 1-2 0-0 3-4 1-3 0-0 1-2 1-1	00 1 1 1 3 1 3 0 0 0 0 0 0 0	3 7 6 3 6 1 1 1 0 3 31	101 4 8 9 4 9 1 1 1 0 3 3	2 1 1 1 0 1 1 3 1	5 0 3 2 3 4 2 1 1	12 10 10 14 7 10 8 7 3 0	2 1 3 3 6 4 2 0 0	3 4 2 2 0 3 2 1 0 1 1 18	1 1 3 2 0 1 0 0 0	85 0 1 0 3 1 0 0 0 0 0	BA 0 0 0 0 0 0 0 0 0 0 0 0 0 0 0 0 0 0 0	20 34 22 31 3 9 6 4	2 nd 3 rd	FG% 3PT% FT% FG% 3PT% FG% 3PT% FG% 3PT% FG% 3PT% FG% 3PT% FG% 3PT% FG%	10-20 1-3 3-5 9-16 2-5 1-1 6-12 1-4 3-7 9-12 0-1 2-4 34-60 4-13 9-17	50.0 33.3 60 56.3 40.0 100 50.0 25.0 42.9 75.0 0.0 50.7 50.7 50.7 50.8 52.9
NO. 3 21 1 10 12 32 5 44 34 Team	Name Kerke McKinney Ogochi Anyagaigi Sabrina Haines Rityne Howard Amanda Paschal Jaida Roper Blair Green Nae Nae Cole Emma King I Is	G G G	Min 28:30 22:57 28:28 30:03 28:14 23:57 22:31 07:45 07:35	FG M-A 5-7 5-9 4-7 6-14 2-8 4-4 4-6 3-4 1-1	3P M-A 0-2 0-0 1-3 2-6 0-1 1-1 0-0 0-0 0-0	8-A 2-5 0-0 1-2 0-0 3-4 1-3 0-0 1-2 1-1	00 1 1 1 3 1 3 0 0 0 0 0 0 0	3 7 6 3 6 1 1 1 0 3 31	101 4 8 9 4 9 1 1 1 0 3 3 40	2 1 1 1 1 0 1 1 3 1	5 0 3 2 3 4 2 1 1	12 10 10 14 7 10 8 7 3 0 81	2 1 3 3 6 4 2 0 0 0 T	3 4 2 2 0 3 2 1 0 1 1 18 echr	1 1 3 2 0 1 1 0 0 0 0 8 mical	85 0 1 0 3 1 0 0 0 0 0	BA 0 0 0 0 0 0 0 0 0 0 0 0 0 0 0 0 0 0 0	20 34 22 31 3 9 6 4	2 nd 3 rd	FG% 3PT% FT% FG% 3PT% FG% 3PT% FG% 3PT% FG% 3PT% FG% 3PT% FG% 3PT% FG%	10-20 1-3 3-5 9-16 2-5 1-1 6-12 1-4 3-7 9-12 0-1 2-4 34-60 4-13 9-17	50.0 33.3 60 56.3 40.0 100 50.0 25.0 42.9 75.0 0.0 50.7 50.7 50.7 50.8 52.9
NO. 3 21 1 10 12 32 5 44 34 Team	Name Keke McKinney Ogechi Anyagalig Sabrina Haines Rihyne Howard Amanda Pasch Jaida Roper Blair Green Nae Nae Cole Emma King n Iss	AP	Min 28:30 22:57 28:28 30:03 28:14 23:57 22:31 07:45 07:35	FG M-A 5-7 5-9 4-7 6-14 2-8 4-4 4-6 3-4 1-1	3P MA 0-2 0-0 1-3 2-6 0-1 1-1 0-0 0-0 0-0 4-13	8-A 2-5 0-0 1-2 0-0 3-4 1-3 0-0 1-2 1-1	00 1 1 1 3 1 3 0 0 0 0 0 0 0	3 7 6 3 6 1 1 1 0 3 3 31	101 4 8 9 4 9 1 1 1 1 0 0 3 3 40	2 1 1 1 1 0 1 1 3 1 1 1 1	5 0 3 2 3 4 2 1 1	12 10 10 14 7 10 8 7 3 0	2 1 3 3 6 4 2 0 0 0 T	3 4 2 2 0 3 2 1 0 1 1 18	1 1 3 2 0 1 1 0 0 0 0 8 mical	85 0 1 0 3 1 0 0 0 0 0	BA 0 0 0 0 0 0 0 0 0 0 0 0 0 0 0 0 0 0 0	20 34 22 31 3 9 6 4	2 nd 3 rd	FG% 3PT% FT% FG% 3PT% FG% 3PT% FG% 3PT% FG% 3PT% FG% 3PT% FG% 3PT% FG%	10-20 1-3 3-5 9-16 2-5 1-1 6-12 1-4 3-7 9-12 0-1 2-4 34-60 4-13 9-17	50.0 33.3 60 56.3 40.0 100 50.0 25.0 42.9 75.0 0.0 50.7 30.8 52.9
NO. 3 21 1 10 12 32 5 44 34 Team Tota	Name Kerke McKinney Ogechi Anyagain Sabrina Haianie Rihyne Howard Amanda Paschal Jaida Roper Blair Green Nae Nae Cole Emma King In Is Scoring Run 7 Scoring Run 7 7	AP 10:00) 33'd 5:19) 1	Min 28:30 22:57 28:28 30:03 28:14 23:57 22:31 07:45 07:35	FG MA 5-7 5-9 4-7 6-14 2-8 4-4 4-6 3-4 1-1 34-60	3P M-A 0-2 0-0 1-3 2-6 0-1 1-1 0-0 0-0 0-0 4-13	2-5 0-0 1-2 0-0 3-4 1-3 0-0 1-2 1-1	0# 1 1 3 1 3 0 0 0 0 0 0 0 0 0 0 0 0 0 0 0	3 7 6 3 6 1 1 1 0 3 3 3 1 AE	101 4 8 9 4 9 9 1 1 1 1 0 0 3 3 40	2 1 1 1 1 0 1 1 1 3 1 1 1 1 1 1 1 1 1 1 1	5 0 3 2 3 4 2 1 1 1 Pe	12 10 10 10 14 7 10 8 7 3 0 81	2 1 3 3 6 4 2 0 0 0	3 4 2 2 0 3 2 1 0 1 1 18 echr	1 1 3 2 0 1 0 0 0 0 0 8 mical	0 1 0 0 0 0 0 0 0 0 0 0 0 0 0 0 0 0 0 0	8A 0 0 0 0 0 0 0 0 0 0 0 0 0 0 0 0 0 0 0	20 34 22 31 3 9 6 4	2 nd 3 rd	FG% 3PT% FT% FG% 3PT% FG% 3PT% FG% 3PT% FG% 3PT% FG% 3PT% FG% 3PT% FG%	10-20 1-3 3-5 9-16 2-5 1-1 6-12 1-4 3-7 9-12 0-1 2-4 34-60 4-13 9-17	50.0 33.3 60 56.3 40.0 100 50.0 25.0 42.9 75.0 0.0 50.7 50.7 50.7 50.8 52.9
NO. 3 21 1 10 12 32 5 44 34 Tean Tota	Name KeKe McKinney Ogechi Anyagaligi Sabrina Haines Rihyne Howard Amanda Paschal Jaida Roper Blair Green Nae Nae Cole Emma King n Is sest lead O(1) Scoring Run 7(5) Changes	AP 1st 10:00) 33rd 5:19) 1	Min 28:30 22:57 28:28 30:03 28:14 23:57 22:31 07:45 07:35	FG M-A 5-7 5-9 4-7 6-14 2-8 4-4 4-6 3-4 1-1 34-60	3P M-A 0-2 0-0 1-3 2-6 0-1 1-1 0-0 0-0 0-0 4-13	9-17 0-0 1-2 0-0 3-4 1-3 0-0 1-2 1-1	0# 1 1 3 3 1 3 0 0 0 0 0 0 0 0 0 0 0 0 0 0	3 7 6 3 6 1 1 1 0 3 3 3 1 1 1 1 0 2 2 2 2 2 2 2 2 2 2 2 2 2 2 2	4 8 9 4 9 1 1 1 1 0 3 3 40	2 1 1 1 1 0 1 1 1 3 1 1 1 1 1 1 1 1 1 1 1	5 0 3 2 3 4 2 1 1	12 10 10 10 14 7 10 8 7 3 0 81	2 1 3 3 6 4 2 0 0 0 T	3 4 2 2 0 3 2 1 0 1 18 echr	1 1 3 2 0 1 0 0 0 0 0 8 mical	0 1 0 0 0 0 0 0 0 0 0 0 0 0 0 0 0 0 0 0	8A 0 0 0 0 0 0 0 0 0 0 0 0 0 0 0 0 0 0 0	20 34 22 31 3 9 6 4	2 nd 3 rd	FG% 3PT% FT% FG% 3PT% FG% 3PT% FG% 3PT% FG% 3PT% FG% 3PT% FG% 3PT% FG%	10-20 1-3 3-5 9-16 2-5 1-1 6-12 1-4 3-7 9-12 0-1 2-4 34-60 4-13 9-17	50.0 33.3 60 56.3 40.0 100 50.0 25.0 42.9 75.0 0.0 50.7 50.7 50.7 50.8 52.9
NO. 3 21 1 10 12 32 5 44 34 Team Tota	Name Keke McKinney Geek McKinney Ogechi Anyagalig Sabrina Haines Pihyne Howard Haines Pihyne Howard Blair Green Blair Green Nae Nae Cole Emma King n tes gest lead 0 (1 Scoring Run 7(5) C Changes se Tied	AP 10:00) 33'd 5:19) 1	Min 28:30 22:57 28:28 30:03 28:14 23:57 22:31 07:45 07:35	FG M-A 5-7 5-9 4-7 6-14 2-8 4-4 4-6 3-4 1-1 34-60	3P M-A 0-2 0-0 1-3 2-6 0-1 1-1 0-0 0-0 0-0 4-13	9-17 0-0 1-2 0-0 3-4 1-3 0-0 1-2 1-1	0# 1 1 3 3 1 3 0 0 0 0 0 0 0 0 0 0 0 0 0 0	3 7 6 3 6 1 1 1 0 3 3 3 1 AE	1 1 0 3 40 40	2 1 1 1 1 0 1 1 1 3 1 1 1 1 1 1 1 1 1 1 1	5 0 3 2 3 4 2 1 1 1 Pe	12 10 10 10 14 7 10 8 7 3 0 81	2 1 3 3 6 4 2 0 0 0	3 4 2 2 0 3 2 1 0 1 18 echr	1 1 3 2 0 1 0 0 0 0 0 8 mical	88 0 1 0 0 3 1 1 0 0 0 0 0 0 0 0 0 0 0 0 0	0 0 0 0 0 0 0 0 0 0 0 0 0 0 0 0 0 0 0	20 34 22 31 3 9 6 4	2 nd 3 rd	FG% 3PT% FT% FG% 3PT% FG% 3PT% FG% 3PT% FG% 3PT% FG% 3PT% FG% 3PT% FG%	10-20 1-3 3-5 9-16 2-5 1-1 6-12 1-4 3-7 9-12 0-1 2-4 34-60 4-13 9-17	50.0 33.3 60 56.3 40.0 100 50.0 25.0 42.9 75.0 0.0 50.7 50.7 50.7 50.8 52.9

<u> LIVESTATS</u>

Notables: The Wildcats' 42-17 (+25) lead at halftime was its largest halftime lead of the season ... Kentucky took control of the game by outscoring the Tigers 22-5 in the second quarter ... Overall, UK ended the first half on a 21-2 run which was part of a 13-0 run ... The Tigers scored five points in the second quarter and six points in the third quarter, which was their second and third fewest points scoring in a quarter this season ... GSU's 35 points was a season low.



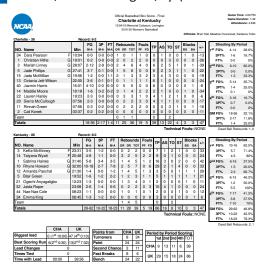
Notables: Kentucky scored 24 points in the first quarter, which was its second most first-quarter points this season ... Kentucky shot a season-high 56.7 percent from the field in the game, going 34-of-60 from the field ... UK had five players score in double figures in the game, which was a season high ... UK scored a season-high 48 points in the paint in the game ... UK took control of the game in the second quarter by starting the stanza on a 18-2 run.



8

KENTUCKY 86, CHARLOTTE 36 - FINAL

Dec. 4, 2019 • Lexington, Ky. (Memorial Coliseum)



9

KENTUCKY 79, SAMFORD 49 - FINAL

Dec. 8, 2019 • Lexington, Ky. (Memorial Coliseum)

						-	al Bas	ord a												Game D	
мсда								morial												Atten	dance: 3,7
WC244								D Wom													
															Off	iciate	: Doug	Knig	ht, Missy B	rooks, Ds	rren McCl
Samford - 49		Re	cord: 34		_			_		_	_	_	_	_		_	_	-		-	
NO. Name			FG M-A	3P	FT		boui	nds	Foul		РΑ	ST	os		Bloc	ks RA	4/-	Ш.		ng By P	
NO. Name 45 Natalie Armstror	na C	Min 19:10	3-9	M-A 0-2	M-A 0-0	1	1	2	2 2			3	+			O.	-8	13	FG%	5-12	41.79
3 Shauntai Battle	ng C	29:10	3-9	3-3	0-0	0	2	2	2 1							1	-23	Ш	3P1% FT%	0.0	50.09
11 Paige Serup	G		3-7	2-2	0-0	0	0	0	1 (0	-23	ш.	d FG%	2.13	15.49
12 Charity Brown	G		1-3	0-1	0-0	1	3	4	3 (B .				0	-15	2"			
25 Sarah Myers	G		3-9	1-4	0-4	1	5	6	2 3							1	-24	Ш	3PT% FT%	0.4	0.09
32 Olivia Crozer	G	21:36	2-7	0-1	2.2	0	3	3	1 2							2	-24	Ш.	d FG%	7.14	
15 Ta'Naisha Hill		13:26	0-2	0.2	5-6	0	0	0	1 2							0	-16	3"	3PT%	2.3	50.09
21 Katie Allen		11:54	0-2	0-2	0-0	0	1	1	1 1							0	-12	Ш	3P1% FT%	0.2	66.79
35 Samantha Fitzge	erald	09:48	2-3	1-2	0-0	0	2	2	1 2							0	-9	Н.	h FG%	3.7	42.99
4 Audra Leipold		03:51	0-1	0-0	0-0	0	1	1	2 (0	0	-6	41	n FG%	1.4	42.99 25.09
33 Makaila Woolard	d	03:05	0-0	0-0	1-4	0	1	1	0 2	1	10	0) :	1	0	0	-2	Ш	3P1% FT%	6.10	25.09
Team		1				2	2	4		- 0	1)			_		١.	M FG%	17:46	37.09
Totals			17-46	7-19	8-16	5	21	26	16 1	6 4	9 1	6 1	R ·	1 I	1	4	-30	G,	3PT%	7.19	36.89
						÷				- 1 -	1.			ol E	ouls			ш	FT%	8-16	50.09
																	ONE	L		Ball Reb	ounds: 5.
ientucky - 79		Re	cord: 94														ONE	_		Ball Reb	ounds: 5,
			FG	3P	FT			ınds	Fou		P A	AS.	n s		Bloc			L	Dead i	ng By P	eriod
NO. Name		Min	FG M-A	3P M-A	M-A	Off	DR	тот	PF I	FD		-	- 1	ST	BS	ВА	+/-	13	Shooting FG%	ng By P 8-15	eriod 53.39
NO. Name 3 KeKe McKinney		Min 26:07	FG M-A 3-5	3P M-A 1-2	M-A 0-0	OR	DR 2	тот	pp i	0	7	3	2	ST 1	88 2	BA O	+/-	13	Shootii FG% 3PT%	8-15 6-9	eriod 53.39 66.79
NO. Name 3 KeKe McKinney 14 Tatyana Wyatt	F	Min 26:07 12:22	FG M-A 3-5 0-2	3P M-A 1-2 0-0	M-A 0-0 0-0	Off 1 0	2 2	тот 3 2	1 4	0 2	7	3	2	1 0	88 2 1	0	+/- 21 17	Ľ	Shootii FG% 3PT% FT%	8-15 6-9 0-0	53.39 66.79
NO. Name 3 KeKe McKinney 14 Tatyana Wyatt 1 Sabrina Haines	F G	Min 26:07 12:22 29:54	FG M-A 3-5 0-2 3-10	3P M-A 1-2 0-0 2-6	M-A 0-0 0-0 4-4	0 1 0 1	2 2 3	3 2 4	PF 1 4 2	0 2 1	7 0 12	3 1 1	2 1 3	1 0 2	2 1 0	0 0 0	+/- 21 17 10	Ľ	Shootii FG% 3PT% FT%	8-15 6-9 0-0 9-14	53.39 66.79 09 64.39
NO. Name 3 KeKe McKinney 14 Tatyana Wyatt 1 Sabrina Haines 10 Rhyne Howard	F G G	Min 26:07 12:22 29:54 31:13	FG M-A 3-5 0-2 3-10 11-19	3P M-A 1-2 0-0 2-6 5-8	M-A 0-0 0-0 4-4 3-4	08 1 0 1	2 2 3 5	3 2 4 6	1 4 2 1	0 2 2 5 3	7 0 12	3 1 1 3	2 1 3 1	1 0 2 3	2 1 0 0	0 0 0 1	+/- 21 17 10	Ľ	Shootiin FG% 3PT% FT% ad FG% 3PT%	8-15 6-9 0-0 9-14 0-3	53.39 66.79 09 64.39
NO. Name 3 KeKe McKinney 14 Tatyana Wyatt 1 Sabrina Haines 10 Rhyne Howard 12 Amanda Pascha	F G G	Min 26:07 12:22 29:54 31:13 21:58	FG M-A 3-5 0-2 3-10 11-19 4-6	3P M-A 1-2 0-0 2-6 5-8 0-1	M-A 0-0 0-0 4-4 3-4 1-2	08 1 0 1 1	2 2 3 5 3	3 2 4 6 4	1 4 2 1 1 1	0 2 2 1 5	7 0 12 90	3 1 1 3 5	2 1 3 1 1 1	1 0 2 3	2 1 0 0 0	0 0 0 1	+/- 21 17 10 19 21	2"	Shooting FG% 3PT% FT% ad FG% 3PT% FT%	8-15 6-9 0-0 9-14 0-3 1-4	53.39 66.79 09 64.39 0.09 259
NO. Name 3 KeKe McKinney 14 Tatyana Wyatt 1 Sabrina Haines 10 Rhyne Howard 12 Amanda Pascha 5 Blair Green	F G G	Min 26:07 12:22 29:54 31:13 21:58 20:57	FG M-A 3-5 0-2 3-10 11-19 4-6 4-6	3P M-A 1-2 0-0 2-6 5-8 0-1 1-2	M-A 0-0 0-0 4-4 3-4 1-2 0-0	08 1 0 1 1 1 1	2 2 3 5 3	3 2 4 6 4	1 4 2 1 1 2 2	0 2 2 1 5 3	7 0 12 90 9	3 1 1 3 5	2 1 3 1 1 1 0	1 0 2 3 0	2 1 0 0 0 0	0 0 0 1 0	+/- 21 17 10 19 21	2"	Shootiin FG% 3PT% FT% ad FG% 3PT% FT% d FG%	8-15 6-9 0-0 9-14 0-3 1-4 7-14	53.39 66.79 09 64.39 0.09 259 50.09
NO. Name 3 KeKe McKinney 14 Tatyana Wyatt 1 Sabrina Haines 10 Rhyne Howard 12 Arnanda Pascha 5 Blair Green 21 Ogechi Anyagali	F G G	Min 26:07 12:22 29:54 31:13 21:58 20:57 18:22	FG M-A 3-5 0-2 3-10 11-19 4-6 4-6 3-4	3P M-A 1-2 0-0 2-6 5-8 0-1 1-2 0-0	M-A 0-0 0-0 4-4 3-4 1-2 0-0 0-5	08 1 0 1 1 1 1 1 2	2 2 3 5 3 3	3 2 4 6 4 4 5	1 4 2 1 1 2 2 2	0 2 2 5 5 1 0	7 0 12 90 9	3 1 1 3 5 1	2 1 3 1 1 1 0 0	1 0 2 3 0 1 2	2 1 0 0 0 0	0 0 0 1 0 0	+/- 21 17 10 19 21 19 6	2"	Dead I Shootis I FG% 3PT% FT% 3PT% FT% I FG% 3PT%	8-15 6-9 0-0 9-14 0-3 1-4 7-14 2-5	66.79 66.79 09 64.39 0.09 259 50.09 40.09
NO. Name 3 KeKe McKinney 14 Tatyana Wyatt 1 Sabrina Haines 10 Rhyne Howard 12 Amanda Pascha 5 Blair Green 10 Ogechi Anyagali 32 Jaida Roper	F G G	Min 26:07 12:22 29:54 31:13 21:58 20:57 18:22 28:45	FG M-A 3-5 0-2 3-10 11-19 4-6 4-6 3-4 1-4	3P M-A 1-2 0-0 2-6 5-8 0-1 1-2 0-0 1-3	M-A 0-0 0-0 4-4 3-4 1-2 0-0 0-5 0-0	08 1 0 1 1 1 1 2 0	2 2 3 5 3 3 3 6	3 2 4 6 4 4 5 6	1 4 2 1 1 2 2 1 1	0 2 2 2 1 5 3 1 0 4	7 0 12 90 9 6 3	3 1 1 3 5 1 0 7	2 1 3 1 1 0 0	1 0 2 3 0 1 2	2 1 0 0 0 0 1	0 0 0 1 0 0 0	+/- 21 17 10 19 21 19 6 23	2" 3"	Shootii FG% 3PT% FT% d FG% 3PT% FT% d FG% 3PT% FT%	8-15 6-9 0-0 9-14 0-3 1-4 7-14 2-5 3-5	66.79 66.79 09 64.39 0.09 259 50.09 40.09
NO. Name 3 KeKe McKinney 14 Tatyana Wyatt 1 Sabrina Haines 18 Rhyne Howard 12 Amanda Pascha 5 Blair Green 21 Ogechi Anyagali 32 Jaida Roper 34 Emma King	F G G	Min 26:07 12:22 29:54 31:13 21:58 20:57 18:22	FG M-A 3-5 0-2 3-10 11-19 4-6 4-6 3-4	3P M-A 1-2 0-0 2-6 5-8 0-1 1-2 0-0	M-A 0-0 0-0 4-4 3-4 1-2 0-0 0-5	0 1 1 1 1 1 2 0 0 0	2 2 3 5 3 3 3 6 0	3 2 4 6 4 4 5 6	1 4 2 1 1 2 2 1 1	0 2 2 1 5 3 1 0 4 2 0	7 0 12 90 9 9 6 3	3 1 1 3 5 1	2 1 3 1 1 0 0 1 1 1 1	1 0 2 3 0 1 2	2 1 0 0 0 0	0 0 0 1 0 0	+/- 21 17 10 19 21 19 6	2" 3"	Shooting FG% SPT% FT% SPT% SPT% SPT% FG% SPT% FF% SPT% FF% SPT% FF% SPT% FF% SPT% FF% SPT% SPT% FF% SPT% SPT% SPT% SPT% SPT% SPT% SPT% SPT	9-14 0-3 1-4 7-14 2-5 3-5 6-14	66.79 66.79 09 64.39 0.09 259 50.09 40.09 609
NO. Name 3 KeKe McKinney 14 Tatyana Wyatt 1 Sabrina Haines 10 Rityne Howard 12 Amanda Pascha 5 Blair Green 21 Ogechi Anyagali 32 Jaida Roper 34 Emma King	F G G	Min 26:07 12:22 29:54 31:13 21:58 20:57 18:22 28:45	FG M-A 3-5 0-2 3-10 11-19 4-6 4-6 3-4 1-4 1-1	3P M-A 1-2 0-0 2-6 5-8 0-1 1-2 0-0 1-3 1-1	M-A 0-0 0-0 4-4 3-4 1-2 0-0 0-5 0-0	1 0 1 1 1 1 1 2 0 0	2 2 3 5 3 3 6 0	3 2 4 6 4 4 5 6 0	1 4 2 1 1 2 2 1 2 2 1 2	0 2 2 1 5 3 1 0 4 2	7 0 12 90 9 6 3 3	3 1 1 3 5 1 0 7 2	2 1 3 1 1 0 0 1 1	1 0 2 3 0 1 2 1 0	2 1 0 0 0 0 1 0	BA 0 0 0 1 0 0 0 0 0 0 0	4/- 21 17 10 19 21 19 6 23 14	2" 3"	Dead I Shootin FG% 3PT% FT% 3PT% FT% 4 FG% 3PT% FT% 5 FG% 3PT% FT% 1 FG% 3PT% 1 FG% 3PT%	9-14 0-3 1-4 7-14 2-5 3-5 6-14 3-6	66.79 66.79 64.39 0.09 259 50.09 40.09 42.99 50.09
NO. Name 3 KeKe McKinney 14 Tatyana Wyatt 1 Sabrina Haines 18 Rhyne Howard 12 Amanda Pascha 5 Blair Green 21 Ogechi Anyagali 32 Jaida Roper 34 Emma King	F G G	Min 26:07 12:22 29:54 31:13 21:58 20:57 18:22 28:45	FG M-A 3-5 0-2 3-10 11-19 4-6 4-6 3-4 1-4	3P M-A 1-2 0-0 2-6 5-8 0-1 1-2 0-0 1-3	M-A 0-0 0-0 4-4 3-4 1-2 0-0 0-5 0-0	1 0 1 1 1 1 1 2 0 0	2 2 3 5 3 3 3 6 0	3 2 4 6 4 4 5 6	1 4 2 1 1 2 2 1 2 2 1 2	0 2 2 1 5 3 1 0 4 2	7 0 12 90 9 6 3 3	3 1 1 3 5 1 0 7 2	2 1 3 1 1 0 0 1 1 1	1 0 2 3 0 1 2 1 0	85 2 1 0 0 0 0 1 0 0	BA 0 0 0 0 1 0 0 0 0 0 0 1	+/- 21 17 10 19 21 19 6 23 14	2" 3"	Dead I Shootin FG% 3PT% FT% ad FG% 3PT% FT% FT% 4 FG% 3PT% FT% 5 FG% 3PT% FT% FF%	9.14 0.3 1.4 7.14 2.5 3.5 6.14 3.6 4.6	66.79 66.79 64.39 0.09 259 50.09 40.09 607 50.09 66.79
NO. Name 3 KeKe McKinney 14 Tatyana Wyatt 1 Sabrina Haines 10 Rityne Howard 12 Amanda Pascha 5 Blair Green 21 Ogechi Anyagali 32 Jaida Roper 34 Emma King	F G G	Min 26:07 12:22 29:54 31:13 21:58 20:57 18:22 28:45	FG M-A 3-5 0-2 3-10 11-19 4-6 4-6 3-4 1-4 1-1	3P M-A 1-2 0-0 2-6 5-8 0-1 1-2 0-0 1-3 1-1	M-A 0-0 0-0 4-4 3-4 1-2 0-0 0-5 0-0	1 0 1 1 1 1 1 2 0 0	2 2 3 5 3 3 6 0	3 2 4 6 4 4 5 6 0	1 4 2 1 1 2 2 1 2 2 1 2	0 2 2 1 5 3 1 0 4 2	7 0 12 90 9 6 3 3	3 1 1 3 5 1 0 7 2	2 1 3 1 1 0 0 1 1 1	1 0 2 3 0 1 2 1 0	2 1 0 0 0 0 1 0	BA 0 0 0 0 1 0 0 0 0 0 0 1	+/- 21 17 10 19 21 19 6 23 14	2" 3"	Dead I Shootin FG% 3PT% FT% SPT% FT% 3PT% FT% 3PT% FT% SPT% FT% M FG% M FG%	ng By P 8-15 6-9 0-0 9-14 0-3 1-4 7-14 2-5 3-5 6-14 3-6 4-6 30-57	64.39 64.39 64.39 65.09 64.39 50.09 609 42.99 50.09 66.79
NO. Name 3 KeKe McKinney 14 Tatyana Wyatt 1 Sabrina Haines 10 Rityne Howard 12 Amanda Pascha 5 Blair Green 21 Ogechi Anyagali 32 Jaida Roper 34 Emma King	F G G	Min 26:07 12:22 29:54 31:13 21:58 20:57 18:22 28:45	FG M-A 3-5 0-2 3-10 11-19 4-6 4-6 3-4 1-4 1-1	3P M-A 1-2 0-0 2-6 5-8 0-1 1-2 0-0 1-3 1-1	M-A 0-0 0-0 4-4 3-4 1-2 0-0 0-5 0-0	1 0 1 1 1 1 1 2 0 0	2 2 3 5 3 3 6 0	3 2 4 6 4 4 5 6 0	1 4 2 1 1 2 2 1 2 2 1 2	0 2 2 1 5 3 1 0 4 2	7 0 12 90 9 6 3 3	3 1 1 3 5 1 0 7 2	2 1 3 1 1 0 0 1 1 1	1 0 2 3 0 1 2 1 0	85 2 1 0 0 0 0 1 0 0	BA 0 0 0 0 1 0 0 0 0 0 0 1	+/- 21 17 10 19 21 19 6 23 14	2" 3"	Dead Shootin FG% 3PT% FT% dFG% 3PT% FT% 4 FG% 3PT% FT% FT% FT% NFG% 3PT% APT% APT% APT% APT% APT% APT% APT% A	ng By P 8-15 6-9 0-0 9-14 0-3 1-4 7-14 2-5 3-5 6-14 3-6 4-6 30-57 11-23	64.39 66.79 64.39 0.09 259 50.09 40.09 60.79 52.69 47.89
NO. Name 3 KeKe McKinney 14 Tatyana Wyatt 1 Sabrina Haines 10 Rityne Howard 12 Amanda Pascha 5 Blair Green 21 Ogechi Anyagali 32 Jaida Roper 34 Emma King	F G G	Min 26:07 12:22 29:54 31:13 21:58 20:57 18:22 28:45	FG M-A 3-5 0-2 3-10 11-19 4-6 4-6 3-4 1-4 1-1	3P M-A 1-2 0-0 2-6 5-8 0-1 1-2 0-0 1-3 1-1	M-A 0-0 0-0 4-4 3-4 1-2 0-0 0-5 0-0	1 0 1 1 1 1 1 2 0 0	2 2 3 5 3 3 6 0	3 2 4 6 4 4 5 6 0	1 4 2 1 1 2 2 1 2 2 1 2	0 2 2 1 5 3 1 0 4 2	7 0 12 90 9 6 3 3	3 1 1 3 5 1 0 7 2	2 1 3 1 1 0 0 1 1 1	1 0 2 3 0 1 2 1 0	85 2 1 0 0 0 0 1 0 0	BA 0 0 0 0 1 0 0 0 0 0 0 1	+/- 21 17 10 19 21 19 6 23 14	2" 3"	Dead Shootin FG% 3PT% FT% FT%	9-14 0-3 1-4 7-14 2-5 3-5 6-14 3-6 4-6 30-57 11-23 8-15	97 (18) (18) (18) (18) (18) (18) (18) (18)
14 Tatyana Wyatt 1 Sabrina Haines 10 Rhyne Howard 12 Amanda Pascha 5 Blair Green 21 Ogechi Anyagali 32 Jaida Roper 34 Emma King	F G G	Min 26:07 12:22 29:54 31:13 21:58 20:57 18:22 28:45	FG M-A 3-5 0-2 3-10 11-19 4-6 4-6 3-4 1-4 1-1	3P M-A 1-2 0-0 2-6 5-8 0-1 1-2 0-0 1-3 1-1	M-A 0-0 0-0 4-4 3-4 1-2 0-0 0-5 0-0 0-0	0H 1 0 1 1 1 1 1 2 0 0 0	2 2 3 5 3 3 3 6 0 0	TOT 3 2 4 6 4 4 5 6 0 1 35	1 4 2 1 1 2 2 1 2 1 6 16	0 2 2 1 5 5 1 0 4 4 2 0 0	7 0 12 12 180 9 9 9 9 9 9 9 9 9 9 9 9 9 9 9 9 9 9 9	3 1 1 3 5 1 0 7 2	2 1 1 3 1 1 1 1 1 1 1 0 0 0 0 1 1 1 1 1 1	1 0 2 3 0 1 2 1 0 mal F	85 2 1 0 0 0 0 1 0 0 0 4	BA 0 0 0 0 1 0 0 0 0 0 0 1	+/- 21 17 10 19 21 19 6 23 14	2" 3"	Dead Shootin FG% 3PT% FT% FT%	9-14 0-3 1-4 7-14 2-5 3-5 6-14 3-6 4-6 30-57 11-23 8-15	97 (18) (18) (18) (18) (18) (18) (18) (18)
NO. Name 3 KeKe McKinney 14 Talyana Wyati 1 Sabrina Haines 10 Rihyne Howard 12 Amanda Pasche 5 Blair Green 21 Ogech Anyagali 32 Jaida Roper 34 Emma King Team Totals	F G G G G G G G G G G G G G G G G G G G	Min 26:07 12:22 29:54 31:13 21:58 20:57 18:22 28:45 10:22	FG M-A 3-5 0-2 3-10 11-19 4-6 4-6 3-4 1-4 1-1	3P M-A 1-2 0-0 2-6 5-8 0-1 1-2 0-0 1-3 1-1	M-A 0-0 0-0 0-0 4-4 1-2 0-0 0-5 0-0 0-0 0-0	0H 1 0 1 1 1 1 1 2 0 0 0	2 2 3 5 3 3 3 6 0 0 27	101 3 2 4 6 4 4 5 6 0 1 1 35	1 4 2 1 1 2 2 1 2 1 6 16	0 2 2 1 5 3 1 0 4 2 0 0 16 7	7 0 12 90 9 9 9 6 3 3 3 3	3 1 1 3 5 1 0 7 2 23 Tec	2 1 1 3 1 1 1 1 1 0 0 0 0 1 1 1 1 1 1 0 0 0 0	1 0 2 3 0 1 2 1 0 cal F	85 2 1 0 0 0 0 1 0 0 0 4 Fouls	BA 0 0 0 0 1 0 0 0 0 0 0 1	+/- 21 17 10 19 21 19 6 23 14	2" 3"	Dead Shootin FG% 3PT% FT% FT%	9-14 0-3 1-4 7-14 2-5 3-5 6-14 3-6 4-6 30-57 11-23 8-15	97 (18) (18) (18) (18) (18) (18) (18) (18)
NO. Name 3 KeKe McKinney 14 Talyana Wyati 1 Sabrina Haines 10 Rhyne Howate 10 Rhyne Howate 12 Amanda Pasche 5 Blair Green 21 Ogechi Anyagali 32 Jaida Roper 34 Emma King Team Totals Biggest lead 1	F G G G G G G G G G G G G G G G G G G G	Min 26:07 12:22 29:54 31:13 21:58 20:57 18:22 28:45 10:22 UK (4 th 2:1	FG M-A 3-5 0-2 3-10 11-19 4-6 4-6 3-4 1-4 1-1 30-57	3P M-A 1-2 0-0 2-6 5-8 0-1 1-2 0-0 1-3 1-1 11-23	M-A 0-0 0-0 0-0 4-4 1-2 0-0 0-5 0-0 0-0 0-0	0H 1 0 1 1 1 1 1 2 0 0 0	2 2 3 5 3 3 6 0 0 27	TOT 3 2 4 6 6 4 4 5 6 0 1 35	1 4 2 1 1 2 2 1 2 1 6 16	0 2 2 1 5 3 1 0 4 2 0 0 16 7	7 0 12 90 9 9 9 6 3 3 3 3	3 1 1 3 5 1 0 7 2	2 1 1 3 1 1 1 1 1 0 0 0 0 1 1 1 1 1 1 0 0 0 0	1 0 2 3 0 1 2 1 0 cal F	85 2 1 0 0 0 0 1 0 0 0 4	BA 0 0 0 0 1 0 0 0 0 0 0 1	+/- 21 17 10 19 21 19 6 23 14	2" 3"	Dead Shootin FG% 3PT% FT% FT%	9-14 0-3 1-4 7-14 2-5 3-5 6-14 3-6 4-6 30-57 11-23 8-15	97 (18) (18) (18) (18) (18) (18) (18) (18)
NO. Name 3 KeKe McKinney 14 Tatyana Wyatt 1 Sabrina Haines 10 Rityne Howard 12 Amanda Pasche 12 Ogech Anyagai 32 Jaida Rope 134 Emma King Team Totals Biggest lead 1 Best Scoring Run g	F G G G G G G G G G G G G G G G G G G G	Min 26:07 12:22 29:54 31:13 21:58 20:57 18:22 28:45 10:22	FG M-A 3-5 0-2 3-10 11-19 4-6 4-6 3-4 1-4 1-1 30-57	3P MA 1-2 0-0 2-6 5-8 0-1 1-2 0-0 1-3 1-1 11-23	M-A 0-0 0-0 0-0 0-0 4-4 3-4 1-2 0-0 0-5 0-0 0-0 0-0 0-0 0-0 0-0 0-0 0-0	0ff 1 0 1 1 1 1 1 2 0 0 1 1 8	2 2 3 5 3 3 3 6 0 0 27 27 56AM 10 14	TOT 3 2 4 6 4 4 5 6 0 1 35 UK 21 22	1 4 2 1 1 2 2 1 2 1 6 P	0 2 2 1 5 3 1 0 4 4 2 0 0 16 16 1	7 0 12 90 9 9 9 6 3 3 3 3	3 1 1 3 5 1 0 7 2 23 Tec	2 1 1 3 3 1 1 1 1 1 1 1 1 1 1 1 1 1 1 1	1 0 2 3 0 1 2 1 0 cal F	85 2 1 0 0 0 0 1 0 0 0 4 Fouls	BA 0 0 0 0 1 0 0 0 0 0 0 1	+/- 21 17 10 19 21 19 6 23 14	2" 3"	Dead Shootin FG% 3PT% FT% FT%	9-14 0-3 1-4 7-14 2-5 3-5 6-14 3-6 4-6 30-57 11-23 8-15	64.39 66.79 64.39 0.09 259 50.09 40.09 60.79 52.69 47.89
NO. Name 3 KeKe McKinney 14 Talyana Wyati 1 Sabrina Haines 10 Rhyne Howate 10 Rhyne Howate 12 Amanda Pasche 5 Blair Green 21 Ogechi Anyagali 32 Jaida Roper 34 Emma King Team Totals Biggest lead 1	F G G G G G G G G G G G G G G G G G G G	Min 26:07 12:22 29:54 31:13 21:58 20:57 18:22 28:45 10:22 UK (4 th 2:1	FG M-A 3-5 0-2 3-10 11-19 4-6 4-6 3-4 1-4 1-1 30-57	3P M-A 1-2 0-0 2-6 5-8 0-1 1-2 0-0 1-3 1-1 11-23	8-15 8-15 8-15 8-15	0ff 1 0 1 1 1 1 1 2 0 0 1 1 8	2 2 3 5 3 3 6 0 0 27	TOT 3 2 4 6 6 4 4 5 6 0 1 35	1 1 4 2 1 1 1 2 2 1 1 2 2 1 1 6 Si	0 2 2 1 5 3 5 1 0 4 4 2 0 0 116 7	7 0 12 12 190 9 9 9 6 6 3 3 3 10 15 15 15 15 15 15 15 15 15 15 15 15 15	3 1 1 3 5 1 0 7 2 2 23 Tec	2 11 33 31 11 10 00 00 11 11 00 00 11 11 00 00 11 11	1 0 2 3 0 1 2 1 0 0 10 cal F	85 2 1 0 0 0 0 0 1 0 0 0 4 Fouls	BA 0 0 0 0 1 0 0 0 0 0 0 1	+/- 21 17 10 19 21 19 6 23 14	2" 3"	Dead Shootin FG% 3PT% FT% FT%	9-14 0-3 1-4 7-14 2-5 3-5 6-14 3-6 4-6 30-57 11-23 8-15	97 (18) (18) (18) (18) (18) (18) (18) (18)

<u> LIVESTATS</u>

Notables: Kentucky ended the first quarter with a 29-9 lead, marking the most points it has scored in the first quarter of a game this season and the second most scored in any quarter this season ... UK has scored 80 or more points in three straight games for the first time since the 2015-16 squad accomplished the feat five straight times in late November and early December of 2015.

10

KENTUCKY 91, WINTHROP 36 - FINAL

Dec. 11, 2019 • Lexington, Ky. (Rupp Arena)

24																					
Ministracy Min								Official	Basket	all B	ox So	ore - F	Final								
State Proceed Procee								Wi	nthro	at	Kent	tuck	v								
Monte Mont	W	2020						12/	12/19 Ru	op Are	na, Le	oxingto	n							Atten	dance: 3
Ministration Mini								20	19-20 W	omen'	s Basi	ketball									
No. Name																	Officia	ts: Soo	et Yarbrough, I	Catie Lukan	ch, Eric I
No. Name Min. Min	Vin#	rop - 36	_	Rei									_	_		_		_			
No. Name No. Name No. Name Nam												тв	AS	то	ет			46			
Magnatis Name Magnatis Nam															ï				1 100		66.7
10 Magnatisanton																					0.0
15 Jan 1																					0
22 Annies Risky																			2 nd FG%	2-11	18.2
20 Mariesa Camerel 4 (147 2) 4 (147																					100.0
4 Sydrey Buckley 1 Settlere Jameson William 2 Settlere Jameson William 2 Settlere Jameson William 2 Settlere Jameson William 3 Settlere J			G																	1-4	25
3 Desire James American Welfried 1828 3-0 0 26 0 0 4 2 2 8 0 8 0 0 0 25 25 25 25 25																					33.3
12 Myra Shekahari																			3PT%	0.2	0.0
23 Spirich Nuter			ild																FT%	4-7	57.1
44 TO Half 1 To Half																			4th FG%	2-15	13.3
30 Delector Mochalese 0.25 0.0																			3PT%	1-9	11.1
1 than a file of the control of the																			FT%	1-2	50
23 Sierra Huster 02:18 0.0 0.0 1.0 0.0 0.0 0.1 0.1 0.0 0.0 0.0 FFN 6.1 0.0 0.0 0.0 0.0 0.0 0.0 0.0 FFN 6.1 0.0 0.0 0.0 0.0 0.0 0.0 FFN 6.1 0.0 0.0 0.0 0.0 0.0 FFN 6.1 0.0 0.0 FFN 6.1 0.0 0.0 FFN 6.1 0.0 0.0 FFN 6.1 FFN 6.1 0.0 FFN 6.1 FFN 6.1																			GM FG%	14-47	29.8
Totals												0									16.7
Totals				02:18	0-0	0-0	1-2			0	1	1	0		0	0	0	-6	FT%	6-13	46.2
						_				_			_			_		_	Dea	d Ball Reb	ounds: 5
Mo. Name	ota	is			14-4/	2-12	6-13	12 3	25 3/	15	18	36	9	35	8	1	5	-55			
NO. Name																					
14 Talyana Wyali							FT						Δ.	тс	1 91			46			
1. Satirna Names G 2757 48 25 13 3 3 4 3 2 11 3 2 2 2 0 30 20 20 20					M-A	M-A	M-A	Off	DR T	от	PF FI	TE			-	88	ВА	4/-	1st FG%	11-17	64.7
10 Riyme Howard	3	KeKe McKinney		24:11	M-A 1-5	M-A 0-1	M-A 2-3	OR 4	DR T	от I	9F FI	B 4	1	0	4	3	BA 0		1st FG% 3PT%	11-17 8-11	64.7 72.7
12 Aminor Preschat C 2550 25 0.1 0.1 0.3 0.0 0.4 5 0.2 0.0 0.5	3	KeKe McKinney Tatyana Wyatt	F	24:11 18:20	M-A 1-5 4-8	M-A 0-1 2-2	M-A 2-3 0-0	4	1 5	от I 5	9F FE	B 4	1	0	4	3 0	0	24	1# FG% 3PT% FT%	11-17 8-11 2-2	64.7 72.7 100
22 Jaids Roper 221 (2/15) 24 3 6 2 1 3 2 4 30 4 2 2 0 0 50 5 5 1 2 5 5 2 1 3 2 4 5 5 1 2 5 5 1 2 5 5 5 2 1 3 2 4 5 5 1 2 5 5 1 2 1 3 2 4 5 5 1 2 5 5 1 2 1 3 2 4 5 5 1 2 1 3 2 4 5 5 1 2 1 3 2 4 5 5 1 2 1 3 2 4 5 1 2 2 1 1 1 4 5 2 1 0 0 4 5 5 1 2 1 3 2 4 5 1 2 1 1 1 4 5 1 2 1 1 1 4 5 1 2 1 1 1 4 5 1 2 1 1 1 4 5 1 2 1 1 1 4 5 1 2 1 1 1 4 5 1 2 1 1 1 4 5 1 2 1 1 1 4 5 1 1 2 1 1 1 4 1 1 1 1 1 1 1 1 1 1 1 1 1	3 14 1	KeKe McKinney Tatyana Wyatt Sabrina Haines	F	24:11 18:20 27:57	M-A 1-5 4-8 4-8	M-A 0-1 2-2 2-5	M-A 2-3 0-0 1-3	08 4 1	1 5 3	от I 5 6 4	3 3 1 5 3 2	3 4 5 10	1 1 3	0 1 2	1 2	3 0 0	0 0 0	24 33	1 st FG% 3PT% FT% 2 nd FG%	11-17 8-11 2-2 9-22	64.7 72.7 100 40.9
5 Blac Cheen 2 300 510 25 12 1 3 4 3 1 13 1 2 2 1 1 4 5 2 1 3 4 3 1 1 3 1 1 2 1 2 1 1 4 5 2 1 1 4 5 2 1 3 1 4 5 1 1 4 5 1 1 4 5 1 1 4 5 1 1 4 5 1 1 1 4 5 1 1 1 4 5 1 1 1 1	3 14 1 10	KeKe McKinney Tatyana Wyatt Sabrina Haines Rhyne Howard	FGG	24:11 18:20 27:57 13:02	M-A 1-5 4-8 4-8 4-8	M-A 0-1 2-2 2-5 4-4	M-A 2-3 0-0 1-3 0-0	4 1 1 0	1 5 3 0	6 4 0	3 3 1 5 3 2 2 0	3 4 5 10 2 11 0 12	1 3 2 2	0 1 2 4	1 2 1	3 0 0 1	0 0 0 0	24 33 18	1 st FG% 3PT% FT% 2 nd FG% 3PT%	11-17 8-11 2-2 9-22	64.7 72.7 100 40.9 60.0
21 Open Anyagadpo 1514 0.0 0.0 4.0 1.3 4.4 0.5 0.0 0.0 0.0 0.5 23 Emma King 1729 1.3 0.1 1.2 0.2 0.1 3.2 0.0 0.1 24 Emma King 1729 1.3 0.1 1.2 0.0 1.3 0.0 0.1 25 Emma King 1729 1.3 0.1 1.2 0.0 0.0 0.0 0.0 0.0 26 Emma King 1729 1.3 0.0 0.0 0.0 0.0 0.0 25 Emma King 1729 1.3 0.0 0.0 0.0 0.0 0.0 25 Emma King 1729 1.3 0.0 0.0 0.0 0.0 0.0 26 Emma King 1729 1.3 0.0 0.0 0.0 0.0 0.0 0.0 27 Emma King 1.3 0.0 0.0 0.0 0.0 0.0 28 Emma King 1.3 0.0 0.0 0.0 0.0 0.0 0.0 29 Emma King 1.3 0.0 0.0 0.0 0.0 0.0 20 Emma King 1.3 0.0 0.0 0.0 0.0 0.0 25 Emma King 1.3 0.0 0.0 0.0 0.0 0.0 26 Emma King 1.3 0.0 0.0 0.0 0.0 0.0 27 Emma King 1.3 0.0 0.0 0.0 0.0 0.0 28 Emma King 1.3 0.0 0.0 0.0 0.0 0.0 29 Emma King 1.3 0.0 0.0 0.0 0.0 20 Emma King 1.3 0.0 0.0 0.0 20 Emma King 1.3 0.0 0.0 0.0 20 Emma King 1.3 0.0 20 Emma King 1.3 0.	3 14 1 10 12	KeKe McKinney Tatyana Wyatt Sabrina Haines Rhyne Howard Amanda Paschal	FGGG	24:11 18:20 27:57 13:02 26:56	M-A 1-5 4-8 4-8 4-8 2-5	M-A 0-1 2-2 2-5 4-4 0-1	2-3 0-0 1-3 0-0 0-0	4 1 1 0 0	1 5 3 0 3	5 6 4 0	3 3 1 5 3 2 2 0 0 0	3 4 5 10 2 11 0 12 0 4	1 3 2 2 5	0 1 2 4 0	4 1 2 1 2	3 0 0 1 0	0 0 0 0	24 33 18 39	1st FG% 3PT% FT% 2 nd FG% 3PT% FT%	11-17 8-11 2-2 9-22 3-5 1-4	64.7 72.7 100 40.9 60.0 25
34 EmmaNring 17.29 1-3 0-1 1-2 0 2-2 0-1 3 2-2 0-1 3 2-2 0-1 3 1-2 0-1 3-1 2-1 1-2 0-1 3-1 1-2 0-1 3-1 1-2 0-1	3 14 1 10 12 32	KeKe McKinney Tatyana Wyatt Sabrina Haines Rhyne Howard Amanda Paschal Jaida Roper	FGGG	24:11 18:20 27:57 13:02 26:56 28:21	1-5 4-8 4-8 4-8 2-5 12-13	M-A 0-1 2-2 2-5 4-4 0-1 3-4	M-A 2-3 0-0 1-3 0-0 0-0 3-6	0H 4 1 1 0 0 2	1 5 3 0 3 1	5 6 4 0 3	3 3 1 5 3 2 2 0 0 0 2 4	3 4 5 10 2 11 0 12 0 4 4 30	1 3 2 2 5 5 4	0 1 2 4 0 2	4 1 2 1 2 2	3 0 0 1 0 0	0 0 0 0 0	24 33 18 39 30	1st FG% 3PT% FT% 2 nd FG% 3PT% FT%	11-17 8-11 2-2 9-22 3-5 1-4	64.7 72.7 100 40.9 60.0 25
Totale	3 14 1 10 12 32 5	KeKe McKinney Tatyana Wyatt Sabrina Haines Rityne Howard Amanda Paschal Jaida Roper Blair Green	FGGG	24:11 18:20 27:57 13:02 26:56 28:21 28:30	M-A 1-5 4-8 4-8 4-8 2-5 12-13 5-13	0-1 2-2 2-5 4-4 0-1 3-4 2-5	8-A 2-3 0-0 1-3 0-0 0-0 3-6 1-2	0H 4 1 1 0 0 2	1 5 3 0 3 1 3	5 6 4 0 3 3	3 3 1 5 3 2 0 0 0 0 0 2 4 3 1	3 4 5 10 2 11 0 12 0 4 4 30	1 3 2 2 5 4 3 1	0 1 2 4 0 2	4 1 2 1 2 2 2	3 0 0 1 0 0	0 0 0 0 0 0	24 33 18 39 30 46	1 st FG% 3PT% FT% 2 nd FG% 3PT% 3 nd FG% 3PT%	11-17 8-11 2-2 9-22 3-5 1-4 5-11	64.7 72.7 100 40.9 60.0 25 45.5 25.0
Technical Fourier 33-63 13-22 12-22 11-22 33 10-15 15 15 14 5 1 52	3 14 1 10 12 32 5 21	KeKe McKinney Tatyana Wyatt Sabrina Haines Rhyne Howard Amanda Paschal Jaida Roper Blair Green Ogechi Anyagaligbo	FGGG	24:11 18:20 27:57 13:02 26:56 28:21 28:30 15:14	M-A 1-5 4-8 4-8 4-8 2-5 12-13 5-13 0-0	M-A 0-1 2-2 2-5 4-4 0-1 3-4 2-5 0-0	M-A 2-3 0-0 1-3 0-0 0-0 3-6 1-2 4-6	0H 4 1 1 0 0 2 1	1 5 3 0 3 1 3 3 3	5 6 4 0 3 3 4 4	3 3 3 1 5 3 2 0 0 0 0 0 0 2 4 3 1 4 3	3 4 5 10 2 11 0 12 0 4 4 30 1 13 3 4	1 3 2 2 5 5 4 B 1 0	0 1 2 4 0 2 2	4 1 2 1 2 2 2 0	85 0 0 1 0 0 1 0	0 0 0 0 0 0 1	24 33 18 39 30 46 25	1 st FG% 3PT% FT% 2 nd FG% 3PT% FT% 3 nd FG% 3PT%	11-17 8-11 2-2 9-22 3-5 1-4 5-11	64.7 72.7 100 40.9 60.0 25 45.5 25.0
Technical Pouts: NONE Date From NONE Principle Pouts: NONE Principle Princip	3 14 1 10 12 32 5 21 34	KeKe McKinney Tatyana Wyatt Sabrina Haines Rhyne Howard Amanda Paschal Jaida Roper Blair Green Ogechi Anyagaligbo Emma King	FGGG	24:11 18:20 27:57 13:02 26:56 28:21 28:30 15:14	M-A 1-5 4-8 4-8 4-8 2-5 12-13 5-13 0-0	M-A 0-1 2-2 2-5 4-4 0-1 3-4 2-5 0-0	M-A 2-3 0-0 1-3 0-0 0-0 3-6 1-2 4-6	0H 4 1 1 0 0 2 1	1 5 3 0 3 1 3 3 2	5 6 4 0 3 3 4 4 4	3 3 3 1 5 3 2 0 0 0 0 0 0 2 4 3 1 4 3	3 4 5 10 2 11 0 12 0 4 3 4 3 4 1 3	1 3 2 2 5 5 4 B 1 0	0 1 2 4 0 2 2 0 3	4 1 2 1 2 2 2 0	85 0 0 1 0 0 1 0	0 0 0 0 0 0 1	24 33 18 39 30 46 25	1 st FG% 3PT% FT% 2 nd FG% 3PT% FT% 3 nd FG% 3PT%	11-17 8-11 2-2 9-22 3-5 1-4 5-11 1-4 5-9	64.7 72.7 100 40.9 60.0 25 45.5 25.0 55.6
WU UK	3 14 1 10 12 32 5 21 34 Tear	KeKe McKinney Tatyana Wyatt Sabrina Haines Rhyne Howard Amanda Paschal Jaida Roper Blair Green Ogechi Anyagaligbo Emma King	FGGG	24:11 18:20 27:57 13:02 26:56 28:21 28:30 15:14	M-A 1-5 4-8 4-8 4-8 2-5 12-13 5-13 0-0 1-3	M-A 0-1 2-2 2-5 4-4 0-1 3-4 2-5 0-0 0-1	M-A 2-3 0-0 1-3 0-0 0-0 3-6 1-2 4-6 1-2	08 4 1 1 0 0 2 1 1 1 0	1 5 3 0 3 1 3 3 2 1	5 6 4 9 9 9 9 9 9 9 9 9 9 9 9 9 9 9 9 9 9	3 3 3 1 5 3 2 2 0 0 0 0 2 4 3 1 4 3 0 1	3 4 5 10 2 11 0 12 0 4 4 30 1 13 3 4 1 3	1 1 3 2 2 5 4 3 1 0 2	0 1 2 4 0 2 2 0 3	4 1 2 1 2 2 2 0 0	85 3 0 0 1 0 0 1 0 0	0 0 0 0 0 0 0 1 0	24 33 18 39 30 46 25 31	1 st FG% 3PT% FT% 2 nd FG% 3PT% FT% 3 nd FG% 4 th FG%	11-17 8-11 2-2 9-22 3-5 1-4 5-11 1-4 5-9 8-13	64.7 72.7 100 40.9 60.0 25 45.5 25.0 55.6 61.5
WU UK	3 14 1 10 12 32 5 21 34 Tear	KeKe McKinney Tatyana Wyatt Sabrina Haines Rhyne Howard Amanda Paschal Jaida Roper Blair Green Ogechi Anyagaligbo Emma King	FGGG	24:11 18:20 27:57 13:02 26:56 28:21 28:30 15:14	M-A 1-5 4-8 4-8 4-8 2-5 12-13 5-13 0-0 1-3	M-A 0-1 2-2 2-5 4-4 0-1 3-4 2-5 0-0 0-1	M-A 2-3 0-0 1-3 0-0 0-0 3-6 1-2 4-6 1-2	08 4 1 1 0 0 2 1 1 1 0	1 5 3 0 3 1 3 3 2 1	5 6 4 9 9 9 9 9 9 9 9 9 9 9 9 9 9 9 9 9 9	3 3 3 1 5 3 2 2 0 0 0 0 2 4 3 1 4 3 0 1	3 4 5 10 2 11 0 12 0 4 4 30 1 13 3 4 1 3	1 1 3 2 2 2 5 5 4 8 1 0 2	0 1 2 4 0 2 2 0 3 1	4 1 2 1 2 2 2 0 0	88 0 0 1 0 0 1 0 0	BA 0 0 0 0 0 0 0 1 0 0	24 33 18 39 30 46 25 31	1 st FG% 3PT% FT% 2 nd FG% 3PT% FT% 3 nd FG% 3PT% 4 th FG% 3PT%	11-17 8-11 2-2 9-22 3-5 1-4 5-11 1-4 5-9 8-13 1-3	64.7 72.7 100 40.9 60.0 25 45.5 25.0 55.6 61.5 33.3
Biggest lead	3 14 1 10 12 32 5 21 34 Tear	KeKe McKinney Tatyana Wyatt Sabrina Haines Rhyne Howard Amanda Paschal Jaida Roper Blair Green Ogechi Anyagaligbo Emma King	FGGG	24:11 18:20 27:57 13:02 26:56 28:21 28:30 15:14	M-A 1-5 4-8 4-8 4-8 2-5 12-13 5-13 0-0 1-3	M-A 0-1 2-2 2-5 4-4 0-1 3-4 2-5 0-0 0-1	M-A 2-3 0-0 1-3 0-0 0-0 3-6 1-2 4-6 1-2	08 4 1 1 0 0 2 1 1 1 0	1 5 3 0 3 1 3 3 2 1	5 6 4 9 9 9 9 9 9 9 9 9 9 9 9 9 9 9 9 9 9	3 3 3 1 5 3 2 2 0 0 0 0 2 4 3 1 4 3 0 1	3 4 5 10 2 11 0 12 0 4 4 30 1 13 3 4 1 3	1 1 3 2 2 2 5 5 4 8 1 0 2	0 1 2 4 0 2 2 0 3 1	4 1 2 1 2 2 2 0 0	88 0 0 1 0 0 1 0 0	BA 0 0 0 0 0 0 0 1 0 0	24 33 18 39 30 46 25 31	1 st FG% 3PT% FT% 2 nd FG% 3PT% FT% 3 nd FG% 3PT% FT% 4 th FG% 3PT% FT% GM FG%	11-17 8-11 2-2 9-22 3-5 1-4 5-11 1-4 5-9 8-13 1-3 4-7 33-63	64.7 72.7 100 40.9 60.0 25 45.5 25.0 55.6 61.5 33.3 57.1
WU UK Points from WU UK	3 14 1 10 12 32 5 21 34 Tear	KeKe McKinney Tatyana Wyatt Sabrina Haines Rhyne Howard Amanda Paschal Jaida Roper Blair Green Ogechi Anyagaligbo Emma King	FGGG	24:11 18:20 27:57 13:02 26:56 28:21 28:30 15:14	M-A 1-5 4-8 4-8 4-8 2-5 12-13 5-13 0-0 1-3	M-A 0-1 2-2 2-5 4-4 0-1 3-4 2-5 0-0 0-1	M-A 2-3 0-0 1-3 0-0 0-0 3-6 1-2 4-6 1-2	08 4 1 1 0 0 2 1 1 1 0	1 5 3 0 3 1 3 3 2 1	5 6 4 9 9 9 9 9 9 9 9 9 9 9 9 9 9 9 9 9 9	3 3 3 1 5 3 2 2 0 0 0 0 2 4 3 1 4 3 0 1	3 4 5 10 2 11 0 12 0 4 4 30 1 13 3 4 1 3	1 1 3 2 2 2 5 5 4 8 1 0 2	0 1 2 4 0 2 2 0 3 1	4 1 2 1 2 2 2 0 0	88 0 0 1 0 0 1 0 0	BA 0 0 0 0 0 0 0 1 0 0	24 33 18 39 30 46 25 31	1 st FG% 3PT% FT% 2 nd FG% 3PT% FT% 3 nd FG% 3PT% FT% 4 th FG% 3PT% GM FG% 3PT%	11-17 8-11 2-2 9-22 3-5 1-4 5-11 1-4 5-9 8-13 1-3 4-7 33-63 13-23	64.7 72.7 100 40.9 60.0 25 45.5 25.0 55.6 61.5 33.3 57.1 52.4
Biggest lead 2 (1 9-18) 56 (4 1 - 10) Foints from WU UK	3 14 1 10 12 32 5 21 34 Tear	KeKe McKinney Tatyana Wyatt Sabrina Haines Rhyne Howard Amanda Paschal Jaida Roper Blair Green Ogechi Anyagaligbo Emma King	FGGG	24:11 18:20 27:57 13:02 26:56 28:21 28:30 15:14	M-A 1-5 4-8 4-8 4-8 2-5 12-13 5-13 0-0 1-3	M-A 0-1 2-2 2-5 4-4 0-1 3-4 2-5 0-0 0-1	M-A 2-3 0-0 1-3 0-0 0-0 3-6 1-2 4-6 1-2	08 4 1 1 0 0 2 1 1 1 0	1 5 3 0 3 1 3 3 2 1	5 6 4 9 9 9 9 9 9 9 9 9 9 9 9 9 9 9 9 9 9	3 3 3 1 5 3 2 2 0 0 0 0 2 4 3 1 4 3 0 1	3 4 5 10 2 11 0 12 0 4 4 30 1 13 3 4 1 3	1 1 3 2 2 2 5 5 4 8 1 0 2	0 1 2 4 0 2 2 0 3 1	4 1 2 1 2 2 2 0 0	88 0 0 1 0 0 1 0 0	BA 0 0 0 0 0 0 0 1 0 0	24 33 18 39 30 46 25 31	1# FG% 3PT% FT% 2nd FG% 3PT% FF% 3nd FG% 3PT% FF% 4th FG% 3PT% FF% GM FG% 3PT% FF%	11-17 8-11 2-2 9-22 3-5 1-4 5-11 1-4 5-9 8-13 1-3 4-7 33-63 13-23 12-22	64.7 72.7 100 40.9 60.0 25 45.5 25.0 55.6 61.5 33.3 57.1 52.4 56.5 54.5
Biggest lead 2 1" 9-18 10 6 (4" 1-104)	3 14 1 10 12 32 5 21 34 Tear	KeKe McKinney Tatyana Wyatt Sabrina Haines Rityne Howard Amanda Paschal Jaida Roper Blair Green Ogechi Anyagaligbo Emma King n	FGGG	24:11 18:20 27:57 13:02 26:56 28:21 28:30 15:14 17:29	M-A 1-5 4-8 4-8 4-8 2-5 12-13 5-13 0-0 1-3	M-A 0-1 2-2 2-5 4-4 0-1 3-4 2-5 0-0 0-1	M-A 2-3 0-0 1-3 0-0 0-0 3-6 1-2 4-6 1-2	08 4 1 1 0 0 2 1 1 1 0	1 5 3 0 3 1 3 3 2 1	5 6 4 9 9 9 9 9 9 9 9 9 9 9 9 9 9 9 9 9 9	3 3 3 1 5 3 2 2 0 0 0 0 2 4 3 1 4 3 0 1	3 4 5 10 2 11 0 12 0 4 4 30 1 13 3 4 1 3	1 1 3 2 2 2 5 5 4 8 1 0 2	0 1 2 4 0 2 2 0 3 1	4 1 2 1 2 2 2 0 0	88 0 0 1 0 0 1 0 0	BA 0 0 0 0 0 0 0 1 0 0	24 33 18 39 30 46 25 31	1# FG% 3PT% FT% 2nd FG% 3PT% FF% 3nd FG% 3PT% FF% 4th FG% 3PT% FF% GM FG% 3PT% FF%	11-17 8-11 2-2 9-22 3-5 1-4 5-11 1-4 5-9 8-13 1-3 4-7 33-63 13-23 12-22	64.7 72.7 100 40.9 60.0 25 45.5 25.0 55.6 61.5 33.3 57.1 52.4 56.5 54.5
Best Scoring Run (6(3 rd 6-31) 12(2 rd 6-47) Paint 18 28	3 14 1 10 12 32 5 21 34 Tear	Kelée McKirney Tatyana Wyatt Sabrina Haines Rityne Howard Armanda Paschal Jaida Roper Blair Green Ogech's Anyagaligbo Emma King n	F G G G	24:11 18:20 27:57 13:02 26:56 28:21 28:30 15:14 17:29	M-A 1-5 4-8 4-8 4-8 2-5 12-13 5-13 0-0 1-3 33-63	M-A 0-1 2-2 2-5 4-4 0-1 3-4 2-5 0-0 0-1	M-A 2-3 0-0 1-3 0-0 0-0 3-6 1-2 4-6 1-2	08 4 1 1 0 0 2 1 1 0 1 1 0 1 1 2 1 1 1 1 1 1	1 DR T	5 6 4 0 0 3 3 3 3 4 4 4 4 2 2 3 3 3	3 3 3 1 5 3 2 2 0 0 0 0 0 0 1 4 3 1 1 1 1 1 1 1 1 1 1 1 1 1 1 1 1 1	TF T	1 1 3 2 2 2 5 5 6 1 0 2 2 T	0 1 2 4 0 2 2 2 0 3 1 1 9 15 echr	4 1 2 1 2 2 2 0 0	85 3 0 0 0 1 0 0 1 0 0 0 1 5 5 1 Four	8A 0 0 0 0 0 0 0 0 0 0 1 0 0	24 33 18 39 30 46 25 31	1# FG% 3PT% FT% 2nd FG% 3PT% FF% 3nd FG% 3PT% FF% 4th FG% 3PT% FF% GM FG% 3PT% FF%	11-17 8-11 2-2 9-22 3-5 1-4 5-11 1-4 5-9 8-13 1-3 4-7 33-63 13-23 12-22	64.7 72.7 100 40.9 60.0 25 45.5 25.0 55.6 61.5 33.3 57.1 52.4 56.5 54.5
Lead Changes 3 Second Chance 9 10 WU 12 6 12 6 36 Times Tied 0 Fast Breaks 3 8 IMM 23 23 18 13 03	3 14 1 10 12 32 5 21 34 Tear Tota	Kelée McKirney Tatyana Wyatt Sabrina Haines Rityne Howard Armanda Paschal Jaida Roper Blair Green Ogech's Anyagaligbo Emma King n	F G G G	24:11 18:20 27:57 13:02 26:56 28:21 28:30 15:14 17:29	M-A 1-5 4-8 4-8 4-8 2-5 12-13 5-13 0-0 1-3	M-A 0-1 2-2 2-5 4-4 0-1 3-4 2-5 0-0 0-1 13-23	M-A 2-3 0-0 1-3 0-0 0-0 3-6 1-2 4-6 1-2	08 4 1 1 0 0 2 1 1 1 0 0 1 1 1 2 1 1 1 1 1 1	1 DR T	5 6 4 0 0 3 3 3 4 4 4 4 2 2 2 3 3 3 4 4 4 4 4 4 4	3 3 3 1 5 3 2 2 0 0 0 0 0 0 1 4 3 1 1 1 1 1 1 1 1 1 1 1 1 1 1 1 1 1	0 TF 3 4 5 10 2 11 12 13 3 4 3 4 3 4 3 9 9	1 1 3 2 2 2 5 5 5 6 1 1 1 1 1 1 1 1 1 1 1 1 1 1 1 1	0 1 2 4 0 2 2 0 3 1 1 1 5 echr	4 1 2 1 2 2 2 0 0	85 3 0 0 1 1 0 0 1 0 0 0 0 1 0 0 0 0 0 0 0	8A 0 0 0 0 0 0 0 0 0 0 1 0 0	24 33 18 39 30 46 25 31	1# FG% 3PT% FT% 2nd FG% 3PT% FF% 3nd FG% 3PT% FF% 4th FG% 3PT% FF% GM FG% 3PT% FF%	11-17 8-11 2-2 9-22 3-5 1-4 5-11 1-4 5-9 8-13 1-3 4-7 33-63 13-23 12-22	64.7 72.7 100 40.9 60.0 25 45.5 25.0 55.6 61.5 33.3 57.1 52.4 56.5 54.5
Times Tied 0 Fast Breaks 3 8	3 14 1 10 12 32 5 21 34 Tear Tota	Kefés McKinney Tatyana Wyatt Sabrina Haines Rityne Howard Amanda Paschal Jaida Roper Blair Green Ogechi Anyagaligbo Emma King n Isls WU uest lead 2 (1 st 9-18)	F G G G	24:11 18:20 27:57 13:02 26:56 28:21 28:30 15:14 17:29 UK (4 th 1:0	M-A 1-5 4-8 4-8 4-8 2-5 12-13 5-13 0-0 1-3 33-63	M-A 0-1 2-2 2-5 4-4 0-1 3-4 2-5 0-0 0-1 13-23	M-A 2-3 0-0 1-3 0-0 0-0 3-6 1-2 4-6 1-2	080 4 1 1 1 0 0 0 2 1 1 1 0 0 1 1 2 1 1 1 1 0 0 1 1 1 2 1 1 1 1	1 1 5 3 0 0 3 1 1 3 3 2 1 1 222 3	6 4 4 4 4 4 4 4 4 4 4 6 6 6 6	90 Per	0 TF 3 4 5 10 2 11 12 13 3 4 3 4 3 4 3 9 9	1 1 3 2 2 2 5 5 5 6 7 7 7 7 7 7 7 7 7 7 7 7 7 7 7 7	0 1 2 4 0 2 2 0 3 1 1 3 15 echr	4 1 2 1 2 2 2 0 0 0 14 14 Mical	85 3 0 0 0 1 1 0 0 0 1 5 1 Fou	8A 0 0 0 0 0 0 0 0 0 0 1 0 0	24 33 18 39 30 46 25 31	1# FG% 3PT% FT% 2nd FG% 3PT% FF% 3nd FG% 3PT% FF% 4th FG% 3PT% FF% GM FG% 3PT% FF%	11-17 8-11 2-2 9-22 3-5 1-4 5-11 1-4 5-9 8-13 1-3 4-7 33-63 13-23 12-22	64.7 72.7 100 40.9 60.0 25 45.5 25.0 55.6 61.5 33.3 57.1 52.4 56.5 54.5
	3 14 1 10 12 32 5 21 34 Tear Tota	Kofe McKrney Tatyne Wynt Tatyne Wynt Sabran Hones Rhyne Honard Amanda Paschal Jadá Roper Blair Green Gyeri Anyagaigho Emma King II Lest lead 2 (1 ⁴² 9.18) Scoring Run (3 ⁴³ 6.23)	F G G G G 12	24:11 18:20 27:57 13:02 26:56 28:21 28:30 15:14 17:29 UK (4 th 1:0	M-A 1-5 4-8 4-8 4-8 2-5 12-13 5-13 0-0 1-3 33-63	M-A 0-1 2-2 2-5 4-4 0-1 3-4 2-5 0-0 0-1 13-23	8-A 2-3 0-0 1-3 0-0 0-0 3-6 1-2 4-6 1-2 12-2 12-2 12-2 12-2 12-2 12-2 12-	000 4 1 1 1 0 0 2 1 1 1 0 0 1 1 1 1 2 1 1 1 1	1 1 5 3 0 0 3 1 3 3 2 1 1 22 3 1 1 1 22 3 1	OT	90 Per	D IF I S I S I S I S I S I S I S I S I S	1 1 3 2 2 2 5 5 5 6 7 7 7 7 7 7 7 7 7 7 7 7 7 7 7 7	0 1 2 4 0 2 2 0 3 1 1 3 15 echr	4 1 2 1 2 2 2 0 0 0 14 14 Mical	85 3 0 0 0 1 1 0 0 0 1 5 1 Fou	8A 0 0 0 0 0 0 0 0 0 0 1 0 0	24 33 18 39 30 46 25 31	1# FG% 3PT% FT% 2nd FG% 3PT% FF% 3nd FG% 3PT% FF% 4th FG% 3PT% FF% GM FG% 3PT% FF%	11-17 8-11 2-2 9-22 3-5 1-4 5-11 1-4 5-9 8-13 1-3 4-7 33-63 13-23 12-22	64.7 72.7 100 40.9 60.0 25 45.5 25.0 55.6 61.5 33.3 57.1 52.4 56.5 54.5
Time with Lead 00.00 30.22 Dentil 12 00	3 14 1 10 12 32 5 21 34 Tear Tota	Kerke McKreney Tadyane Wyat Tadyane Wyat Sabrina Harnes Bhyne Howard Annanda Pauchal Jaida Roper Blair Gren Ogeth Anyagaigho Emma King n n tes WU Lest lead 2 (1 ¹⁶ 9.18) W Ckhanges Ckoning Run (0 ¹⁶ 6.21) Changes	F G G G G	24:11 18:20 27:57 13:02 26:56 28:21 28:30 15:14 17:29 UK (4 th 1:0	MA 1-5 4-8 4-8 4-8 4-8 12-13 5-13 0-0 1-3 33-63	M-A 0-1 2-2 2-5 4-4 0-1 3-4 2-5 0-0 0-1 13-23	8-A 2-3 0-0 1-3 0-0 0-0 0-0 3-6 1-2 4-6 1-2 12-2 12-2 Channers	088 4 4 1 1 1 0 0 0 2 1 1 1 0 0 0 1 1 1 1 1 1 1	1 1 5 3 0 0 3 1 1 3 3 2 1 1 22 3 1 1 22 3 1	OT	Per WU	D IF I I I I I I I I I I I I I I I I I I	1 1 3 2 2 5 5 6 1 1 1 1 1 1 1 1 1 1 1 1 1 1 1 1 1	0 1 2 4 0 2 2 0 3 1 1 5 1 5 6 6 6 7 7 8 7 8 8 7 8 8 7 8 8 7 8 8 8 8	4 1 2 1 1 2 2 2 2 0 0 0 1 14 Mical	88 3 0 0 1 1 0 0 1 0 0 0 1 5 Four	8A 0 0 0 0 0 0 0 0 0 0 1 0 0	24 33 18 39 30 46 25 31	1# FG% 3PT% FT% 2nd FG% 3PT% FF% 3nd FG% 3PT% FF% 4th FG% 3PT% FF% GM FG% 3PT% FF%	11-17 8-11 2-2 9-22 3-5 1-4 5-11 1-4 5-9 8-13 1-3 4-7 33-63 13-23 12-22	64.7 72.7 100 40.9 60.0 25 45.5 25.0 55.6 61.5 33.3 57.1 52.4 56.5 54.5
	3 14 1 10 12 32 5 21 34 Tear Tota Bigg	Kefe McKinney Talyana Wyatt Sabrina Hansea Hilyne Howard Amanda Paschal Judid Roper Blair Green Ogech's Anyagidyo Emma King I I I I I I I I I I I I I I I I I I I	F G G G G	24:11 18:20 27:57 13:02 26:56 28:21 28:30 15:14 17:29 UK (4 th 1:0 (2 nd 6:4	MA 1-5 4-8 4-8 4-8 4-8 5-13 0-0 1-3 33-63 Primary Prim	M-A 0-1 2-2 2-5 4-4 0-1 3-4 2-5 0-0 0-1 13-23	8-A 2-3 0-0 1-3 0-0 0-0 0-0 3-6 1-2 4-6 1-2 12-2 12-2 Channers	084 4 1 1 1 0 0 0 2 1 1 1 0 0 1 1 1 1 1 1 1 1	1 1 5 3 0 3 3 1 3 3 2 1 1 222 3	OT	Per WU	D IF I I I I I I I I I I I I I I I I I I	1 1 3 2 2 5 5 6 1 1 1 1 1 1 1 1 1 1 1 1 1 1 1 1 1	0 1 2 4 0 2 2 0 3 1 1 5 1 5 6 6 6 7 7 8 7 8 8 7 8 8 7 8 8 7 8 8 8 8	4 1 2 1 1 2 2 2 2 0 0 0 1 14 Mical	88 3 0 0 1 1 0 0 1 0 0 0 1 5 Four	8A 0 0 0 0 0 0 0 0 0 0 1 0 0	24 33 18 39 30 46 25 31	1# FG% 3PT% FT% 2nd FG% 3PT% FF% 3nd FG% 3PT% FF% 4th FG% 3PT% FF% GM FG% 3PT% FF%	11-17 8-11 2-2 9-22 3-5 1-4 5-11 1-4 5-9 8-13 1-3 4-7 33-63 13-23 12-22	64.7 72.7 100 40.9 60.0 25 45.5 25.0 55.6 61.5 33.3 57.1 52.4 56.5 54.5

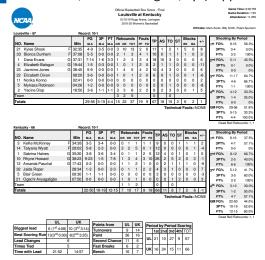
ELIVESTATS

Notables: It was a game of runs in the first quarter. Kentucky started with a 9-0 run hitting three straight 3s to start the game (two by Howard and one by Haines) but Samford followed with a 12-2 run to a 12-11 lead. UK ended the quarter on a 11-2 run to take a 22-14 lead after the first stanza ... UK recorded a season-best 23 assists in the game and have recorded 20 or more assists in two of its last three games.

11

KENTUCKY 66, LOUISVILLE 67 - FINAL

Dec. 15, 2018 • Lexington, Ky. (Rupp Arena)



<u>LIVESTATS</u>

Notables: UK scored 32 points in the first quarter which was UK's most in any quarter this season ... Jaida Roper scored a career high and game-best 30 points in the game ... She finished 12-of-13 from the field, which is the third best field-goal percentage by a player in a single game in program history ... Kentucky scored a season high 91 points in the game, while its 55-point margin was its largest of the season.

LIVESTATS

Notables: UK took its biggest lead of the game at 55-45 with 3:14 to go in the third quarter, but UofL responded by ending the quarter on a 13-0 run ... UofL's 13 straight points was the most consecutive opponent points UK has allowed this season ... The run continued in the fourth quarter to 17-2 giving UofL a 62-57 lead with 5:21 to go in the game ... Louisville had 67 points in the game, which is the most points UK has allowed an opponent this season.

KENTUCKY 63, CALIFORNIA 61 - FINAL

Dec. 21, 2019 • Berkeley, Calif. (Haas Pavilion)

NCA	A.							9 Haas I 20 Wom	avic	on, Be	rkeley				Off	ficials	: Robe	rt Sco	field, Benn	Attend y Luna, RC	
Centucky	- 63		Re	cord: 11					_	_	_	_	_	_			_	_			
				FG	3P	FT		unds		uls	ΤP	AS	то	ST	Blo		4/-			ng By Po	
NO. Na			Min	M-A	M-A	M-A	OR DI		PF						BS	BA		131	FG%	4-17	23.55
	Ke McKinney			1-4	0-2	0-0	0 5	- 5	1	3	2	1	4	1	0	0	-8	ı	3PT%	2-8	25.0
	ityana Wyatt	F	27:08	2-5	0-0	0-4	3 5	8	5	3	4	0	1	3	0	0	-4	_	FT%	2-2	100
	brina Haines	G		0-4	0-3	3-4	1 4	- 5	4	2	3	0	1	0	0	0	5	2 th	FG%	5-15	33.3
	nyne Howard	G		10-24	4-10	5-5	3 2	5	3	4	29	3	1	0	1	1	6		3PT%	0-4	0.0
	ida Roper	G	17:54	2-3	0-0	1-2	1 0	1 2	5	1	6	3	0	1	0	0	-3		FT%	0-2	01
	gechi Anyagal	ligbo					1 1		0	1			0	2		0	6	3,0	FG%	6-16	37.5
	air Green		11:31	2-5	1-2	0-0	1 0	- 1	3	0	5	0	0	0	1	1	7	1	3PT%	2.5	40.0
	nasity Pattersonanda Pascha		24:04	3-11	1-5	2-2	1 3	4	2	7	9	0	3	2	0	1	5	L	FT%	6-10	60
	nanda Paschi	aı	19:46	1-3	0-0	0-0	0 1	1	1	0		2		2	0	1	-4	4th	FG%	7-14	50.0
Team							2 2	4			0	_	0				_		3PT%	2-5	40.09
Totals				22-62	6-22	13-19	13 2	36	24	21	63	10	11	13	2	4	2		FT%	5-5	1009
												Te	echn	ical	Foul:	s::N	ONE		IFG%	22-62	35.5
																			3PT%	6-22	
alifornia	a - 61		Re	cord: 7-		ET	Raho	unde	Fo	ule					Rlov	nke l			3PT% FT% Dead	13-19 Ball Rebo	68.4° unds: 4
	-		Re	FG M-A	3 M-A	FT M-A	Rebo on or		Fo	uls FD	TP	AS	то	ST	Bloc	cks BA	+/-	121	3PT% FT% Dead	13-19	68.4° unds: 4
NO. Na	-	F		FG	3P						TP 5	AS 3	TO	ST 3			*/- -3		3PT% FT% Dead	13-19 Ball Rebo	68.4° unds: 4 riod 17.6°
NO. Na 4 Ala	ame	F	Min	FG M-A	3P M-A	M-A	OR DE	тот	PF	FD					BS	BA			3PT% FT% Dead Shooti FG%	13-19 Ball Rebo ng By Pe 3-17	68.4° unds: 4 riod 17.6° 0.0°
NO. Na 4 Ala 30 CJ 1 Lei	ame aysia Styles I West ilani McIntosh	n G	Min 32:39	FG M-A 1-7 3-5 3-4	3P M-A 0-1 0-0 1-1	M-A 3-4 0-1 2-3	2 4 2 5 1 1	6 7 2	3 2 4	3 1 5	5 6 9	3 0 3	5 1 4	3 0	1 0 1	BA 1 0 0	-3 5 2	188	3PT% FT% Dead Shooti FG% 3PT%	13-19 Ball Rebo ng By Po 3-17 0-7	68.4° unds: 4 riod 17.6° 0.0° 100°
NO. Na 4 Ala 30 CJ 1 Lei	ame aysia Styles I West	n G ska G	Min 32:39 17:10 26:13 23:18	FG M-A 1-7 3-5 3-4 3-8	3P M-A 0-1 0-0 1-1 0-4	M-A 3-4 0-1 2-3 1-3	2 4 2 5 1 1 0 4	6 7 2 4	PF 3 2 4 4	FD 3	5 6 9 7	3 0 3 0	5 1 4	3 0 1	1 0 1 0	BA 1 0	-3 5 2 -12	188	3PT% FT% Dead Shooti FG% 3PT% FT%	13-19 Ball Rebo ng By Pe 3-17 0-7 4-4	68.45 unds: 4 riod 17.65 0.05 1005 35.75
NO. Na 4 Ala 30 CJ 1 Lei 11 Sar 33 Jac	ame aysia Styles I West ilani McIntosh ra Anastasies elyn Brown	n G	Min 32:39 17:10 26:13 23:18 39:39	FG M-A 1-7 3-5 3-4 3-8 6-14	3P M-A 0-1 0-0 1-1 0-4 0-4	M-A 3-4 0-1 2-3 1-3 6-6	2 4 2 5 1 1 0 4 1 6	6 7 2 4 7	3 2 4 4	3 1 5 3 4	5 6 9 7	3 0 3 0 2	5 1 4 1 3	3 0 1 0 2	1 0 1 0 0	0 0 0 1	-3 5 2 -12 -2	188	Shooti FG% 3PT% FT% FF%	13-19 Ball Rebo ng By Pe 3-17 0-7 4-4 5-14	68.4° unds: 4 riod 17.6° 0.0° 100° 35.7° 0.0°
NO. Na 4 Ala 30 CJ 1 Lei 11 Sa 33 Jac 2 Ca	ame aysia Styles I West ilani McIntosh ra Anastasies elyn Brown allyn Crocker	n G ska G	Min 32:39 17:10 26:13 23:18 39:39 13:37	FG M-A 1-7 3-5 3-4 3-8 6-14 1-4	3P M-A 0-1 0-0 1-1 0-4 0-4 1-3	M-A 3-4 0-1 2-3 1-3 6-6 1-2	2 4 2 5 1 1 0 4 1 6 1 1	6 7 2 4 7	3 2 4 4 1	3 1 5 3 4 3	5 6 9 7 18 4	3 0 3 0 2	5 1 4 1 3 2	3 0 1 0 2	85 1 0 1 0 0 0	BA 1 0 0 0 1 0 0 1	-3 5 2 -12 -2 -7	1 ³¹	3PT% FT% Dead Shooti FG% 3PT% FT% d FG% 3PT%	13-19 Ball Rebo ng By Pe 3-17 0-7 4-4 5-14 0-3	68.4° unds: 4 riod 17.6° 0.0° 100° 35.7° 0.0° 50°
NO. Na 4 Ala 30 CJ 1 Lei 11 Sa 33 Jac 2 Ca 24 Eve	ame aysia Styles I West ilani McIntosh ara Anastasies elyn Brown allyn Crocker relien Lutje Sc	n G ska G	Min 32:39 17:10 26:13 23:18 39:39 13:37 15:08	FG M-A 1-7 3-5 3-4 3-8 6-14 1-4 1-3	3P M-A 0-1 0-0 1-1 0-4 0-4 1-3 0-0	M-A 3-4 0-1 2-3 1-3 6-6 1-2 0-2	2 4 2 5 1 1 0 4 1 6 1 1 3 4	6 7 2 4 7 2 7	3 2 4 4 1 1 2	3 1 5 3 4 3	5 6 9 7 18 4	3 0 3 0 2 1	5 1 4 1 3 2 3	3 0 1 0 2 0	85 1 0 1 0 0 0 0	BA 1 0 0 0 1 0 0 0 0 0 0 0 0 0 0 0 0 0 0	-3 5 2 -12 -2 -7 -3	1 ³¹	3PT% FT% Dead Shooti FG% 3PT% FT% 4 FG% 3PT% FT%	13-19 Ball Rebo ng By Pr 3-17 0-7 4-4 5-14 0-3 2-4	68.4° unds: 4 riod 17.6° 0.0° 100° 35.7° 0.0° 50°
NO. Na 4 Ala 30 CJ 1 Lei 11 Sa 33 Jac 2 Ca 24 Evi 10 Jac	ame aysia Styles I West ilani McIntosh ara Anastasies elyn Brown allyn Crocker relien Lutje Sc zlen Green	n G ska G	Min 32:39 17:10 26:13 23:18 39:39 13:37 15:08 22:28	FG M-A 1-7 3-5 3-4 3-8 6-14 1-4 1-3 2-6	3P M-A 0-1 0-0 1-1 0-4 0-4 1-3 0-0 2-5	M-A 3-4 0-1 2-3 1-3 6-6 1-2 0-2 2-4	2 4 2 5 1 1 0 4 1 6 1 1 3 4 0 2	6 7 2 4 7 2 7 2	3 2 4 4 1 1 2 3	FD 3 1 5 3 4 3 1 3	5 6 9 7 18 4 2 8	3 0 3 0 2 1 0 2	5 1 4 1 3 2 3	3 0 1 0 2 0 0	8S 1 0 1 0 0 0 0 1 1	BA 1 0 0 0 1 0 0 0 0 0	-3 5 2 -12 -2 -7 -3 15	1 ³¹	3PT% FT% Dead Shooti FG% 3PT% FT% 4 FG% 3PT% FT% FF%	13-19 Ball Rebo 3-17 0-7 4-4 5-14 0-3 2-4 4-8	68.4° unds: 4 17.6° 0.0° 100° 35.7° 0.0° 50.0° 50.0°
NO. Na 4 Ala 30 CJ 1 Lei 11 Sa 33 Jac 2 Ca 24 Ev 10 Jau 5 Ch	ame aysia Styles I West ilani McIntosh ara Anastasies elyn Brown allyn Crocker relien Lutje Sc	n G ska G	Min 32:39 17:10 26:13 23:18 39:39 13:37 15:08	FG M-A 1-7 3-5 3-4 3-8 6-14 1-4 1-3	3P M-A 0-1 0-0 1-1 0-4 0-4 1-3 0-0	M-A 3-4 0-1 2-3 1-3 6-6 1-2 0-2	2 4 2 5 1 1 0 4 1 6 1 1 3 4 0 2 1 0	6 7 2 4 7 2 7 2 7	3 2 4 4 1 1 2	3 1 5 3 4 3	5 6 9 7 18 4 2 8 2	3 0 3 0 2 1	5 1 4 1 3 2 3 1	3 0 1 0 2 0	85 1 0 1 0 0 0 0	BA 1 0 0 0 1 0 0 0 0 0 0 0 0 0 0 0 0 0 0	-3 5 2 -12 -2 -7 -3	1 ¹¹	3PT% FT% Dead Shooti FG% 3PT% FG% 3PT% FF% FG% 3PT%	13-19 Ball Rebo 3-17 0-7 4-4 5-14 0-3 2-4 4-8 1-2	68.49 unds: 4 17.69 0.09 1009 35.79 0.09 50.09 50.09 54.59
NO. Na 4 Ala 30 CJ 1 Lei 11 Sa 33 Jaa 2 Ca 24 Ev 10 Jaa 5 Ch Team	ame aysia Styles I West ilani McIntosh ara Anastasies elyn Brown allyn Crocker relien Lutje Sc zlen Green	n G ska G	Min 32:39 17:10 26:13 23:18 39:39 13:37 15:08 22:28	FG M-A 1-7 3-5 3-4 3-8 6-14 1-4 1-3 2-6 1-1	3P M-A 0-1 0-0 1-1 0-4 0-4 1-3 0-0 2-5 0-0	M-A 3-4 0-1 2-3 1-3 6-6 1-2 0-2 2-4 0-0	2 4 2 5 1 1 0 4 1 6 1 1 3 4 0 2 1 0 2 2	6 7 2 4 7 2 7 2 7 2 1	9F 3 2 4 4 1 1 2 3	3 1 5 3 4 3 1 3	5 6 9 7 18 4 2 8 2	3 0 3 0 2 1 0 2 0	5 1 4 1 3 2 3 1 1	3 0 1 0 2 0 0 0	85 1 0 1 0 0 0 0 1 1 1	8A 1 0 0 0 1 0 0 0 0	-3 5 2 -12 -2 -7 -3 15 -5	1 ¹¹	3PT% FT% Dead Shooti FG% 3PT% FT% 4FG% 3PT% FT% FG% 3PT% FG% 3PT% FG% 3PT%	13-19 Ball Rebo ng By Pr 3-17 0-7 4-4 5-14 0-3 2-4 4-8 1-2 6-11 9-13 3-6	68.4° unds: 4 riod 17.6° 0.0° 100° 35.7° 0.0° 50.0° 50.0° 54.5° 69.2° 50.0°
NO. Na 4 Ala 30 CJ 1 Lei 11 Sa 33 Jac 2 Ca 24 Ev 10 Jau 5 Ch	ame aysia Styles I West ilani McIntosh ara Anastasies elyn Brown allyn Crocker relien Lutje Sc zlen Green	n G ska G	Min 32:39 17:10 26:13 23:18 39:39 13:37 15:08 22:28	FG M-A 1-7 3-5 3-4 3-8 6-14 1-4 1-3 2-6	3P M-A 0-1 0-0 1-1 0-4 0-4 1-3 0-0 2-5 0-0	M-A 3-4 0-1 2-3 1-3 6-6 1-2 0-2 2-4 0-0	2 4 2 5 1 1 0 4 1 6 1 1 3 4 0 2 1 0	6 7 2 4 7 2 7 2 7 2 1	9F 3 2 4 4 1 1 2 3	FD 3 1 5 3 4 3 1 3	5 6 9 7 18 4 2 8 2	3 0 3 0 2 1 0 2 0	5 1 4 1 3 2 3 1 1 1 1	3 0 1 0 2 0 0 0	85 1 0 1 0 0 0 0 1 1 1 0	BA 1 0 0 0 1 0 0 0 0 0 0 0 0	-3 5 2 -12 -2 -7 -3 15 -5	1 ²¹	3PT% FT% Dead Shooti FG% 3PT% FT% FG% 3PT% FT% FG% 3PT% FT% FG% 3PT% FT%	13-19 Ball Rebo ng By Pr 3-17 0-7 4-4 5-14 0-3 2-4 4-8 1-2 6-11 9-13 3-6 3-6	68.4° unds: 4 riod 17.6° 0.0° 100° 50.0° 50.0° 54.5° 69.2° 50.0° 5
NO. Na 4 Ala 30 CJ 1 Lei 11 Sa 33 Jaa 2 Ca 24 Ev 10 Jaa 5 Ch Team	ame aysia Styles I West ilani McIntosh ara Anastasies elyn Brown allyn Crocker relien Lutje Sc zlen Green	n G ska G	Min 32:39 17:10 26:13 23:18 39:39 13:37 15:08 22:28	FG M-A 1-7 3-5 3-4 3-8 6-14 1-4 1-3 2-6 1-1	3P M-A 0-1 0-0 1-1 0-4 0-4 1-3 0-0 2-5 0-0	M-A 3-4 0-1 2-3 1-3 6-6 1-2 0-2 2-4 0-0	2 4 2 5 1 1 0 4 1 6 1 1 3 4 0 2 1 0 2 2	6 7 2 4 7 2 7 2 7 2 1	9F 3 2 4 4 1 1 2 3	3 1 5 3 4 3 1 3	5 6 9 7 18 4 2 8 2	3 0 3 0 2 1 0 2 0	5 1 4 1 3 2 3 1 1 1 1	3 0 1 0 2 0 0 0	85 1 0 1 0 0 0 0 1 1 1	BA 1 0 0 0 1 0 0 0 0 0 0 0 0	-3 5 2 -12 -2 -7 -3 15 -5	1 ²¹	3PT% FT% Dead Shoots FG% 3PT% FG% 3PT% FG% 3PT% FG% 3PT% FG% 3PT% FG% 3PT% FG%	13-19 Ball Rebo ng By Pe 3-17 0-7 4-4 5-14 0-3 2-4 4-8 1-2 6-11 9-13 3-6 3-6 21-52	68.4° unds: 4 riod 17.6° 0.0° 100° 50.0° 50.0° 54.5° 69.2° 50.0
NO. Na 4 Ala 30 CJ 1 Lei 11 Sa 33 Jaa 2 Ca 24 Ev 10 Jaa 5 Ch Team	ame aysia Styles I West ilani McIntosh ara Anastasies elyn Brown allyn Crocker relien Lutje Sc zlen Green	n G ska G	Min 32:39 17:10 26:13 23:18 39:39 13:37 15:08 22:28	FG M-A 1-7 3-5 3-4 3-8 6-14 1-4 1-3 2-6 1-1	3P M-A 0-1 0-0 1-1 0-4 0-4 1-3 0-0 2-5 0-0	M-A 3-4 0-1 2-3 1-3 6-6 1-2 0-2 2-4 0-0	2 4 2 5 1 1 0 4 1 6 1 1 3 4 0 2 1 0 2 2	6 7 2 4 7 2 7 2 7 2 1	9F 3 2 4 4 1 1 2 3	3 1 5 3 4 3 1 3	5 6 9 7 18 4 2 8 2	3 0 3 0 2 1 0 2 0	5 1 4 1 3 2 3 1 1 1 1	3 0 1 0 2 0 0 0	85 1 0 1 0 0 0 0 1 1 1 0	BA 1 0 0 0 1 0 0 0 0 0 0 0 0	-3 5 2 -12 -2 -7 -3 15 -5	1 ²¹	3PT% FT% Dead Shooti FG% 3PT% FT% FG% 3PT% FG% 3PT% FG% 3PT% FG% 3PT% FG% 3PT%	13-19 Ball Rebo ng By Pe 3-17 0-7 4-4 5-14 0-3 2-4 4-8 1-2 6-11 9-13 3-6 3-6 21-52 4-18	68.41 unds: 4 17.61 0.01 1001 35.71 0.01 50.01 50.01 54.51 69.21 50.01 50.01 50.01 50.01 50.01 50.01 50.01 50.01 50.01
NO. Na 4 Ala 30 CJ 1 Lei 11 Sa 33 Jaa 2 Ca 24 Ev 10 Jaa 5 Ch Team	ame aysia Styles I West ilani McIntosh ara Anastasies elyn Brown allyn Crocker relien Lutje Sc zlen Green	n G ska G	Min 32:39 17:10 26:13 23:18 39:39 13:37 15:08 22:28	FG M-A 1-7 3-5 3-4 3-8 6-14 1-4 1-3 2-6 1-1	3P M-A 0-1 0-0 1-1 0-4 0-4 1-3 0-0 2-5 0-0	M-A 3-4 0-1 2-3 1-3 6-6 1-2 0-2 2-4 0-0	2 4 2 5 1 1 0 4 1 6 1 1 3 4 0 2 1 0 2 2	6 7 2 4 7 2 7 2 7 2 1	9F 3 2 4 4 1 1 2 3	3 1 5 3 4 3 1 3	5 6 9 7 18 4 2 8 2	3 0 3 0 2 1 0 2 0	5 1 4 1 3 2 3 1 1 1 1	3 0 1 0 2 0 0 0	85 1 0 1 0 0 0 0 1 1 1 0	BA 1 0 0 0 1 0 0 0 0 0 0 0 0	-3 5 2 -12 -2 -7 -3 15 -5	1 ²¹	3PT% FT% Dead Shooti FG% 3PT% FT% FG% 3PT% FG% 3PT% FT% FF% 3PT% FT% FT% FT% FT% FT% FT%	13.19 Ball Rebo ng By Pr 3-17 0-7 4-4 5-14 0-3 2-4 4-8 1-2 6-11 9-13 3-6 3-6 21-52 4-18 15-25	50.09 50.09 50.09 50.09 50.09 54.59 50.09 50.09 50.09 50.09 50.09 50.09 50.09 50.09 50.09 50.09 50.09
NO. Na 4 Ala 30 CJ 1 Lei 11 Sa 33 Jaa 2 Ca 24 Ev 10 Jaa 5 Ch Team	ame aysia Styles I West ilani McIntosh ara Anastasies elyn Brown allyn Crocker relien Lutje Sc zlen Green	n G ska G chipholt	Min 32:39 17:10 26:13 23:18 39:39 13:37 15:08 22:28 09:48	FG M-A 1-7 3-5 3-4 3-8 6-14 1-4 1-3 2-6 1-1	3P M-A 0-1 0-0 1-1 0-4 0-4 1-3 0-0 2-5 0-0	M-A 3-4 0-1 2-3 1-3 6-6 1-2 0-2 2-4 0-0	2 4 2 5 1 1 0 4 1 6 1 1 3 4 0 2 1 0 2 2	6 7 2 4 7 2 7 2 7 2 1	9F 3 2 4 4 1 1 2 3	3 1 5 3 4 3 1 3	5 6 9 7 18 4 2 8 2	3 0 3 0 2 1 0 2 0	5 1 4 1 3 2 3 1 1 1 1	3 0 1 0 2 0 0 0	85 1 0 1 0 0 0 0 1 1 1 0	BA 1 0 0 0 1 0 0 0 0 0 0 0 0	-3 5 2 -12 -2 -7 -3 15 -5	1 ²¹	3PT% FT% Dead Shooti FG% 3PT% FT% FG% 3PT% FG% 3PT% FT% FF% 3PT% FT% FT% FT% FT% FT% FT%	13-19 Ball Rebo ng By Pe 3-17 0-7 4-4 5-14 0-3 2-4 4-8 1-2 6-11 9-13 3-6 3-6 21-52 4-18	68.41 unds: 4 riod 17.61 0.01 1007 35.71 0.05 50.01 50.01 50.01 50.01 50.01 60.01
NO. Na 4 Ala 30 CJ 1 Lei 11 Sa 33 Jae 2 Ca 24 Evi 10 Jau 5 Ch Team Totals	ame aysia Styles aysia Styles I West illani McIntosh ra Anastasie eliyn Brown ailyn Crocker elien Lutje Sc allen Green	n G ska G Shipholt	Min 32:39 17:10 26:13 23:18 39:39 13:37 15:08 22:28 09:48	FG M-A 1-7 3-5 3-4 3-8 6-14 1-3 2-6 1-1	3P M-A 0-1 0-0 1-1 0-4 1-3 0-0 2-5 0-0 4-18	M-A 3-4 0-1 2-3 1-3 6-6 1-2 0-2 2-4 0-0 15-25	0R DB	7 2 4 7 2 7 2 1 4 42 Cal	3 2 4 4 1 1 2 3 1 1 21	70 3 1 5 3 4 3 1 3 1 24	5 6 9 7 18 4 2 8 2 0 61	3 0 3 0 2 1 0 2 0	5 1 4 1 3 2 3 1 1 1 1	3 0 1 0 2 0 0 0 0 0	85 1 0 1 0 0 0 0 1 1 0 4	BA 1 0 0 0 1 0 0 0 0 0 0 0 0	-3 5 2 -12 -2 -7 -3 15 -5	1 ²¹	3PT% FT% Dead Shooti FG% 3PT% FT% FG% 3PT% FG% 3PT% FT% FF% 3PT% FT% FT% FT% FT% FT% FT%	13.19 Ball Rebo ng By Pi 3.17 0.7 4.4 5.14 0.3 2.4 4.8 1.2 6.11 9.13 3.6 3.6 21.52 4.18 15.25	68.41 unds: 4 riod 17.61 0.01 1007 35.71 0.05 50.01 50.01 50.01 50.01 50.01 60.01
NO. Na 4 Ala 30 CJ 1 Lei 11 Sa 33 Jae 2 Ca 24 Evi 10 Jaa 5 Ch Team Totals	ame aysin Styles y West tilani McIntoshrar A nastasise eliyn Brown nilyn Crocker elein Lutje Sc zien Green	n G n G siska G G chipholt	Min 32:39 17:10 26:13 23:18 39:39 13:37 15:08 22:28 09:48	FG MA 1-7 3-5 3-4 3-8 6-14 1-4 1-3 2-6 1-1	3P M-A 0-1 0-0 1-1 0-4 0-4 1-3 0-0 2-5 0-0 4-18	M-A 3-4 0-1 2-3 1-3 6-6 1-2 0-2 2-4 0-0 15-25	0R DIFF	1 TOT 6 7 2 4 7 7 2 7 2 1 4 4 4 4 2	3 2 4 4 1 1 2 3 1 1 21	70 3 1 5 3 4 3 1 3 1 24	5 6 9 7 18 4 2 8 2 0 61	3 0 3 0 2 1 0 2 0	5 1 4 1 3 2 3 1 1 1 1 22 echn	3 0 1 0 2 0 0 0 0 0	85 1 0 1 0 0 0 0 1 1 0 4	BA 1 0 0 0 1 0 0 0 0 0 0 0 0	-3 5 2 -12 -2 -7 -3 15 -5	1 ²¹	3PT% FT% Dead Shooti FG% 3PT% FT% FG% 3PT% FG% 3PT% FT% FF% 3PT% FT% FT% FT% FT% FT% FT%	13.19 Ball Rebo ng By Pi 3.17 0.7 4.4 5.14 0.3 2.4 4.8 1.2 6.11 9.13 3.6 3.6 21.52 4.18 15.25	68.41 unda: 4 riod 17.61 0.01 1000 35.71 0.01 50.01 50.01 50.01 50.01 50.01 60
NO. Na	ame aysia Styles West ilani McIntoshir ar Anastasise elyn Brown allyn Crocker elien Lutje So, zien Green een Yue	n G n G siska G G chipholt	Min 32:39 17:10 26:13 23:18 39:39 13:37 15:08 22:28 09:48	FG M-A 1-7 3-5 3-4 3-8 6-14 1-4 1-3 2-6 1-1 21-52	3P M-A 0-1 0-0 1-1 0-4 1-3 0-0 2-5 0-0 4-18	M-A 3-4 0-1 2-3 1-3 6-6 1-2 0-2 2-4 0-0 15-25	08 bill 2 4 4 2 5 5 1 1 1 0 4 4 1 6 6 1 1 1 3 4 4 0 2 2 1 1 3 25 1 1 3 25 1 1 3 25 1 1 3 25 1 2 4 1 2 1 2 1 2 1 2 1 3 2 1 2 1 3 2 1 2 1 2	1 TOT 6 7 2 4 4 7 7 2 7 1 4 4 4 4 2	3 2 4 4 1 1 2 3 1 21	70 3 1 5 3 4 3 1 3 1 24	5 6 9 7 18 4 2 8 2 0 61	3 0 3 0 2 1 0 2 0	5 1 4 1 3 2 3 1 1 1 2 2 2 2 3 7 1 1 2 2 2 2 2 2 2 2 2 2 2 2 2 2 2 2 2	3 0 1 0 2 0 0 0 0 0 0 0	85 1 0 1 0 0 0 0 1 1 0 0 4 Foul:	BA 1 0 0 0 1 0 0 0 0 0 0 0 0	-3 5 2 -12 -2 -7 -3 15 -5	1 ²¹	3PT% FT% Dead Shooti FG% 3PT% FT% FG% 3PT% FG% 3PT% FT% FF% 3PT% FT% FT% FT% FT% FT% FT%	13.19 Ball Rebo ng By Pi 3.17 0.7 4.4 5.14 0.3 2.4 4.8 1.2 6.11 9.13 3.6 3.6 21.52 4.18 15.25	68.41 unds: 4 riod 17.61 0.01 1007 35.71 0.05 50.01 50.01 50.01 50.01 50.01 60.01
NO. Na 4 Ala 30 CJ 1 Lei 11 Sa 33 Jaa 2 Ca 24 Ev 10 Jaa 5 Ch Team Totals Biggest Best So Lead Ch	ame aysia Styles I West ilani McIntosh iani	Ch G G G G G G G G G G G G G G G G G G G	Min 32:39 17:10 26:13 23:18 39:39 13:37 15:08 22:28 09:48	FG M-A 1-7 3-5 3-4 3-8 6-14 1-3 2-6 1-1 21-52 PF 1 F 1 F 1 F 1 F 1 F 1 F 1 F 1 F 1 F	3P M-A 0-1 0-0 1-1 0-4 1-3 0-0 2-5 0-0 4-18	M-A 3-4 0-1 2-3 1-3 6-6 1-2 0-2 2-4 0-0 15-25	2 4 2 5 1 1 0 4 1 6 1 1 0 2 2 2 1 1 3 25 1 1 3 25 1 1 1 2 5 1 1 1 2 5 1 1 1 2 5 1 1 1 2 5 1 1 1 1	1 TOT 6 7 2 4 4 7 7 2 7 1 4 4 4 4 2 1 2 6 4 4	3 2 4 4 1 1 2 3 1 21	70 3 1 5 3 4 3 1 3 1 24	5 6 9 7 18 4 2 8 2 0 61	3 0 3 0 2 1 0 2 0	5 1 4 1 3 2 3 1 1 1 2 2 2 2 3 7 1 1 2 2 2 2 2 2 2 2 2 2 2 2 2 2 2 2 2	3 0 1 0 2 0 0 0 0 0	85 1 0 1 0 0 0 0 1 1 0 0 4 Foul:	BA 1 0 0 0 1 0 0 0 0 0 0 0 0	-3 5 2 -12 -2 -7 -3 15 -5	1 ²¹	3PT% FT% Dead Shooti FG% 3PT% FT% FG% 3PT% FG% 3PT% FT% FF% 3PT% FT% FT% FT% FT% FT% FT%	13.19 Ball Rebo ng By Pi 3.17 0.7 4.4 5.14 0.3 2.4 4.8 1.2 6.11 9.13 3.6 3.6 21.52 4.18 15.25	68.41 unds: 4 riod 17.61 0.01 1007 35.71 0.05 50.01 50.01 50.01 50.01 50.01 60.01
NO. Na	ame aysia Styles a	n G n G siska G G chipholt	Min 32:39 17:10 26:13 23:18 39:39 13:37 15:08 22:28 09:48	FG MAA 1-7 3-5 3-4 3-8 6-14 1-4 1-3 2-6 1-1 21-52 07) P1 70 85 Fi	3P M-A 0-1 0-0 1-1 0-4 1-3 0-0 2-5 0-0 4-18	M-A 3-4 0-1 2-3 1-3 6-6 1-2 0-2 2-4 0-0 15-25	08 bill 2 4 4 2 5 5 1 1 1 0 4 4 1 6 6 1 1 1 3 4 4 0 2 2 1 1 3 25 1 1 3 25 1 1 3 25 1 1 3 25 1 2 4 1 2 1 2 1 2 1 2 1 3 2 1 2 1 3 2 1 2 1 2	1 TOT 6 7 2 4 4 7 7 2 7 1 4 4 4 4 2	3 2 4 4 1 1 2 3 1 21	3 1 5 3 4 3 1 1 3 1 1 24 UK	5 6 9 7 18 4 2 8 2 0 61	3 0 3 0 2 1 0 2 0	5 1 4 1 3 2 3 1 1 1 1 2 2 ecchn	3 0 1 0 2 0 0 0 0 0 0 0	85 1 0 1 0 0 0 0 1 1 0 0 4 Foul:	BA 1 0 0 0 1 0 0 0 0 0 0 0 0	-3 5 2 -12 -2 -7 -3 15 -5	1 ²¹	3PT% FT% Dead Shooti FG% 3PT% FT% FG% 3PT% FG% 3PT% FT% FF% 3PT% FT% FT% FT% FT% FT% FT%	13.19 Ball Rebo ng By Pi 3.17 0.7 4.4 5.14 0.3 2.4 4.8 1.2 6.11 9.13 3.6 3.6 21.52 4.18 15.25	68.41 unds: 4 riod 17.61 0.01 1007 35.71 0.05 50.01 50.01 50.01 50.01 50.01 60.01

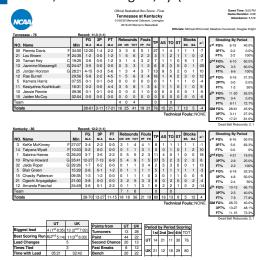
DIVESTATS

Notables: Kentucky was up 55-44 with 4:57 left in the game but Cal answered with a 17-6 run to tie the game 61-61 with 9.0 seconds remaining ... Howard hit a jumper with just over :03 remaining to win the game ... UK hit six 3s in the game, ending a streak of four straight games with 10 or more 3s made ... Kentucky went 5-of-5 from the free throw line in the fourth quarter to help seal the win.

14

KENTUCKY 80, TENNESSEE 76 - FINAL

Jan. 5, 2020 • Lexington, Ky. (Memorial Coliseum)



EVENTATS

Notables: Howard's 37 points is the most a UK player has ever scored against Tennessee .. Kentucky started the third quarter on a 11-0 run to take back control of the game and after backto-back Rhyne Howard 3s, UK had a 50-37 lead with 3:13 to go in the third quarter ... Kentucky is 5-0 this season when it scores 80 or more points ... Howard is the fifth player in program history to score 37 or more points in a game.

13

KENTUCKY 72, SOUTH CAROLINA 99 - FINAL

Jan. 2, 2020 • Columbia, S.C. (Colonial Life Arena)

Official Basketball Box Score -- Game Totals -- Final Statistics Kentucky vs South Carolina

	ntucky 72		Total	3-Ptr		Reh	oun	de							
	Player			FG-FGA	FT-FTA		Def :		PF	TP	Δ	то	Blk	Sti	Min
03	McKinney, KeKe	f	3-5	1-2	0-0	5	1	6	4	7	1	2	0	0	36
14	Wyatt, Tatyana	f	0-4	0-1	0-0	2	Ô	2	5	ó	1	1	0	0	15
01	Haines, Sabrina	q	0-3	0-1	0-0	1	Ö	1	2	ő	Ô	ô	ő	0	17
10	Howard, Rhyne	q	8-17	4-8	8-11	3	3	6	4	28	2	6	1	1	37
32	Roper, Jaida	q	2-4	0-0	3-4	0	1	1	3	7	0	3	0	1	25
05	Green, Blair	,	1-7	0-3	0-0	0	1	1	1	2	1	0	0	1	15
12	Paschal, Amanda		4-6	1-1	4-4	ō	0	0	4	13	1	1	0	3	30
	Patterson, Chasity		5-12	1-5	4-4	Õ	1	1	1	15	2	1	0	3	25
	Team					0	2	2							
	Totals		23-58	7-21	19-23	11			24	72	8	14	1	9	200
		7-17 2-4 0-1	41.2% 50.0% 0.0%	3rd: 5-10 2-5 12-1	40.0%	-	7-15 1-5 5-7	71	.7% .0% .4%	Game	7-2	1 :	39.7% 33.3% 32.6%		Deadb ebour 4
			Total	3-Ptr			oun	ds							
==	Player		FG-FGA	FG-FGA	FT-FTA	Off	Def '	Tot	PF	TP	Α	TO	Blk	Stl	Mir
04	BOSTON, Aliyah	f	5-7	0-0	4-4	4	2	6	1	14	2	1	1	0	23
21	HERBERT HARRIGAN,	f	3-5	0-1	2-2	0	3	3	3	8	0	2	0	0	22
01	COOKE, Zia	g	6-12	1-1	2-2	1	2	3	2	15	4	0	0	2	29
12	BEAL, Brea	9	7-11	0-0	1-4	3	2	5	3	15	1	2	1	3	23
52	HARRIS, Tyasha	g	4-8	0-1	2-2	1	4	5	2	10	3	4	0	0	26
00	THOMPSON, Olivia		0-0	0-0	0-0	0	0	0	0	0	0	1	0	0	1
03	HENDERSON, Destanni		1-4	0-2	2-4	0	1	1	1	4	8	3	0	3	23
05	SAXTON, Victaria		2-2	0-0	7-8	0	4	4	2	11	0	0	0	1	19
15	AMIHERE, Laeticia		6-8	0-1	2-3	2	2	4	2	14	1	0	1	0	17
24	GRISSETT, LeLe		2-2	0-0	4-4	1	2	3	3	8	0	0	0	0	15
32	WESOLEK, Elysa		0-0	0-0	0-0	0	0	0	1	0	0	0	0	0	- 2
	Team					5	1	6							
	Totals		36-59	1-6	26-33	17	23	40	20	99	19	13	3	9	200
			58.8%	3rd: 8-14	57.1%	4th:	8-13		.5%	Game	: 36-	59 /	51.0%		Deadb

24 25 30 20 **99**

Notables: This was the first time that Kentucky has allowed 90 or more points since Baylor scored 90 on Nov. 30, 2017 ... Kentucky scored 72 points, which is its most points scored on the road this season. The previous high was 63 against Cal ... The 72 points were the most that South Carolina has allowed an opponent this season ... The Gamecocks shot 61.0 percent from the field in

the game, which is their highest percentage from the field in a game this season $% \left(1\right) =\left(1\right) \left(1\right)$

KENTUCKY 81, ALABAMA 71 - FINAL

Jan. 9. 2020 • Tuscaloosa, Ala, (Coleman Coliseum)

J	Jan. 9, 20	0									•				٠.						
MC	20.0						Ker	Basketb tucky Coleman	at /	Alab	ama	3								Game Di	me: 1:00 A aration: 1:5 sance: 2,3
	*						201	9-20 Wo	men's	Baske	Redh										Christens
entuc	cky - 81		Re	cord: 13	3-2 (2-1)									Oi	nicuso	E Car	seron in	ouye, c	orian Gari	ano, Mess	Critisiana
	.,			FG	3P	FT	Rel	ound	F	ouls	TР	AS	то	ST	Blo	cks	+/-		Shootii	ng By P	eriod
	Name		Min	M-A	M-A	M-A	OR		PF				!		BS	BA		1 st	FG%	3-17	17.6%
14	Tatyana Wyatt		27:30	1-5	1-3	0-0	2	2 4	4	0	3	0	3	0	1	0	16	1	3PT%	2.9	22.2%
	Sabrina Haines		31:04	4-12	3-8	0-0	2	3 5	3		11	1	3	0	0	1	8	1	FT%	1-2	50%
	Blair Green		27:50	2-7	1-3	2-2	1	1 2	4	2	7	5	2	1	0	0	8	2 nd	FG%	11-17	64.7%
	Rhyne Howard		38:36	14-21	7-11	8-13	2	4 6	3		43	1	3	5	2	0	11		3PT%	5-9	55.6%
	Jaida Roper	G	17:00	0-2	0-1	1-2	2	2 4	1	2	1	2	1	1	0	1	-12		FT%	1-3	33.3%
	Ogechi Anyagaligbo		17:14	0-2	0-0	0-0	0	4 4	4		0	0	2	1	2	1	1	3rd	FG%	8-13	61.5%
12	Amanda Paschal		34:09	4-6	2-3	0-0	0	2 2	2		10	5	0	2	0	0	18	П	3PT%	5-8	62.5%
15	Chasity Patterson		06:37	2-3	2-2	0-0	1	1 2	4	0	6	0	0	0	0	0	0	1	FT%	3-6	50%
Team	1						2	1 3			0		0					4th	FG%	5-11	45.5%
Total	ls			27-58	16-31	11-17	12	20 32	25	5 12	81	14	14	10	5	3	10	T.	3PT%	4.5	80.0%
												Tr	chn	ical	Fou	le::N	ONE		FT%	6-6	100%
															. 00			GM	FG%	27-58	46.6%
																			3PT%	16-31	51.6%
																				11:17	
																			FT%		64.7%
																		L			
Mabar	ma - 71		Re	cord: 10	0-6 (0-3	,												L			
				FG	3P	FT		ounds		ouls	TO	AC	TO	от		cks	.,		Dead		ounds: 2, 0
NO.	Name		Min	FG M-A	3P M-A	FT M-A	OR E	R TO	PF	FD	ΤP	AS	то	ST	Blo	ВА	+/-	1 ⁸¹	Dead	Ball Reb	ounds: 2, 0
NO.		F	Min 25:54	FG	3P M-A 0-0	FT M-A 3-5	OR E	R TO1	pr 1		15	AS 1	2	ST 1	88	BA 0	-5	1 st	Shootil FG% 3PT%	ng By P 5-15 1-4	ounds: 2, 0 eriod 33.3% 25.0%
NO. 22 40	Name Ariyah Copeland Jasmine Walker	F	Min 25:54 35:31	FG M-A 6-8 4-8	3P M-A 0-0 3-4	FT M-A 3-5 4-6	0 c	3 3 6 8	1 0	FD	15 15		2	1	88 1 0	BA 0 1	-5 -12	1 st	Dead Shootle FG%	ng By P 5-15	ounds: 2, 0 erlod 33.3%
NO. 22 40	Name Ariyah Copeland		Min 25:54	FG M-A 6-8	3P M-A 0-0	FT M-A 3-5	0 c	R TO1	1 0 2	FD 3	15 15 9	1	2	1	88	BA 0	-5	Ľ	Shootil FG% 3PT%	ng By P 5-15 1-4	ounds: 2, 0 eriod 33.3% 25.0%
NO. 22 40	Name Ariyah Copeland Jasmine Walker	F	Min 25:54 35:31	FG M-A 6-8 4-8	3P M-A 0-0 3-4	FT M-A 3-5 4-6	0 0 0 0 0 0 0 0 0 0 0 0 0 0 0 0 0 0 0	3 3 6 8	1 0	FD 3	15 15	1 0	2	1	88 1 0	BA 0 1	-5 -12	Ľ	Dead Shootii FG% 3PT% FT%	Ball Reb ng By P 5-15 1-4 4-4	eriod 33.3% 25.0% 100%
NO. 22 40 1	Name Ariyah Copeland Jasmine Walker Megan Abrams	F	Min 25:54 35:31 25:14	FG M-A 6-8 4-8 3-5	3P M-A 0-0 3-4 0-1	FT M-A 3-5 4-6 3-3	0 2 0 0	3 3 6 8 2 2	1 0 2	3 4 4	15 15 9	1 0	2 3 2	1 1 0	88 1 0 0	0 1 0	-5 -12 -1	Ľ	Shootli FG% 3PT% FT%	Ball Reb ng By P 5-15 1-4 4-4 3-9	eriod 33.3% 25.0% 100% 33.3%
NO. 22 40 1 2	Name Ariyah Copeland Jasmine Walker Megan Abrams Amber Richardson	FGG	Min 25:54 35:31 25:14 09:21	FG M-A 6-8 4-8 3-5 1-2	3P M-A 0-0 3-4 0-1 0-0	8-A 3-5 4-6 3-3 0-0	0 2 0 0 1	3 3 6 8 2 2 0 0	1 0 2	3 4 4 1	15 15 9 2	1 0 1 0	2 3 2 0	1 1 0 0	85 1 0 0	0 1 0 0	-5 -12 -1 11	2 nd	Dead Shooth FG% 3PT% FT% FG% 3PT%	Ball Reb ng By P 5-15 1-4 4-4 3-9 0-3	ounds: 2, 0 eriod 33.3% 25.0% 100% 33.3% 0.0%
NO. 22 40 1 2 3	Name Ariyah Copeland Jasmine Walker Megan Abrams Amber Richardson Jordan Lewis	FGG	Min 25:54 35:31 25:14 09:21 38:49	FG M-A 6-8 4-8 3-5 1-2 3-11	3P M-A 0-0 3-4 0-1 0-0 1-3	FT M-A 3-5 4-6 3-3 0-0 4-5	OR 0 2 0 0 1	3 3 6 8 2 2 0 0 3 4	1 0 2 2 2 2	3 4 4 1 6	15 15 9 2 11	1 0 1 0 7	2 3 2 0 3	1 1 0 0 0	85 1 0 0 0 0	0 1 0 0 0	-5 -12 -1 11 -9	2 nd	Dead Shootli FG% 3PT% FT% FG% 3PT% FT%	5-15 1-4 4-4 3-9 0-3 3-4	ounds: 2, 0 33.3% 25.0% 100% 33.3% 0.0% 75%
NO. 22 40 1 2 3 25 4	Name Ariyah Copeland Jasmine Walker Megan Abrams Amber Richardson Jordan Lewis Ashley Knight	FGG	Min 25:54 35:31 25:14 09:21 38:49 13:19	FG M-A 6-8 4-8 3-5 1-2 3-11 1-3	3P M-A 0-0 3-4 0-1 0-0 1-3 0-0	FT M-A 3-5 4-6 3-3 0-0 4-5 2-2	0 2 0 0 1 1 1 1	3 3 6 8 2 2 0 0 3 4 3 4	1 0 2 2 2 2 2	FD 3 4 4 1 6 1	15 15 9 2 11 4	1 0 1 0 7	2 3 2 0 3 1	1 0 0 0 1	88 1 0 0 0 0 2	0 1 0 0 0 0	-5 -12 -1 11 -9 -8	2 nd	Dead Shooth FG% 3PT% FT% FG% 3PT% FT% FG%	5-15 1-4 4-4 3-9 0-3 3-4 9-16	sunds: 2, 0 eriod 33.3% 25.0% 100% 33.3% 0.0% 75% 56.3%
NO. 22 40 1 2 3 25 4	Name Ariyah Copeland Jasmine Walker Megan Abrams Amber Richardson Jordan Lewis Ashley Knight Cierra Johnson	FGG	Min 25:54 35:31 25:14 09:21 38:49 13:19 21:48	FG M-A 6-8 4-8 3-5 1-2 3-11 1-3 3-8	3P M-A 0-0 3-4 0-1 0-0 1-3 0-0 0-3	FT M-A 3-5 4-6 3-3 0-0 4-5 2-2 2-4	0 0 0 0 0 1 1 1 1 0 0	8 8 8 2 2 2 0 0 0 3 4 4 3 4 2 3	1 0 2 2 2 2 2 2	3 4 4 1 6 1	15 15 9 2 11 4 8 0 4	1 0 1 0 7 0	2 3 2 0 3 1	1 1 0 0 0 1	88 1 0 0 0 0 2	BA 0 1 0 0 0 0 2 1	-5 -12 -1 11 -9 -8 -7	2 nd	Dead Shooti FG% 3PT% FT% FG% 3PT% FG% 3PT%	Ball Reb ng By P 5-15 1-4 4-4 3-9 0-3 3-4 9-16 1-3 6-8	seriod 33.3% 25.0% 100% 33.3% 0.0% 75% 56.3% 33.3%
NO. 22 40 1 2 3 25 4 5	Name Ariyah Copeland Jasmine Walker Megan Abrams Amber Richardson Jordan Lewis Ashley Knight Cierra Johnson Hannah Barber	FGG	Min 25:54 35:31 25:14 09:21 38:49 13:19 21:48 01:11	FG M-A 6-8 4-8 3-5 1-2 3-11 1-3 3-8 0-0	3P M-A 0-0 3-4 0-1 0-0 1-3 0-0 0-3 0-0	FT M-A 3-5 4-6 3-3 0-0 4-5 2-2 2-4 0-0	0 0 0 0 0 0 1 1 1 0 0 2	3 3 3 8 8 8 2 2 2 0 0 0 3 4 4 3 4 2 3 0 0	1 0 2 2 2 2 2 2 0	3 4 4 1 6 1 5 0	15 15 9 2 11 4 8 0	1 0 1 0 7 0 1	2 3 2 0 3 1 1 1	1 1 0 0 0 1 1	85 1 0 0 0 0 2 0	0 1 0 0 0 2 1 0	-5 -12 -1 11 -9 -8 -7 -1	2 nd	Dead Shootii FG% 3PT% FG% 3PT% FT% FG% 3PT% FG%	5-15 1-4 4-4 3-9 0-3 3-4 9-16 1-3 6-8 7-12	eriod 33.3% 25.0% 100% 33.3% 0.0% 75% 56.3% 33.3% 75%
NO. 22 40 1 2 3 25 4 5 24 23	Name Ariyah Copeland Jasmine Walker Megan Abrams Amber Richardson Jordan Lewis Ashley Knight Cierra Johnson Hannah Barber De'Sha Benjamin	FGG	Min 25:54 35:31 25:14 09:21 38:49 13:19 21:48 01:11 17:45	FG M-A 6-8 4-8 3-5 1-2 3-11 1-3 3-8 0-0 2-6	3P M-A 0-0 3-4 0-1 0-0 1-3 0-0 0-3 0-0 0-2	FT M-A 3-5 4-6 3-3 0-0 4-5 2-2 2-4 0-0 0-0	0 0 0 0 0 1 1 1 1 0 2 0 0	3 3 3 8 8 8 2 2 2 0 0 0 3 4 3 4 2 3 0 0 0 2 4	1 0 2 2 2 2 2 0 0	3 4 4 1 6 1 5 0	15 15 9 2 11 4 8 0 4	1 0 1 0 7 0 1 0 1	2 3 2 0 3 1 1 1 1	1 1 0 0 0 1 1 0 0	85 1 0 0 0 0 2 0 0 0	BA 0 1 0 0 0 2 1 0	-5 -12 -1 11 -9 -8 -7 -1 -10	2 nd	Dead Shooti FG% 3PT% FG% 3PT% FG% 3PT% FF% FG% 3PT% FF%	Ball Reb ng By P 5-15 1-4 4-4 3-9 0-3 3-4 9-16 1-3 6-8 7-12 2-3	sunds: 2, 0 arlod 33.3% 25.0% 100% 33.3% 0.0% 75% 56.3% 33.3% 75% 58.3%
NO. 22 40 1 2 3 25 4 5 24 23 12	Name Ariyah Copeland Jasmine Walker Megan Abrams Amber Richardson Jordan Lewis Ashley Knight Cierra Johnson Hannah Barber De'Sha Benjamin Brittany Davis Allie Craig Cruce	FGG	Min 25:54 35:31 25:14 09:21 38:49 13:19 21:48 01:11 17:45 09:54	FG M-A 6-8 4-8 3-5 1-2 3-11 1-3 3-8 0-0 2-6 1-1	3P M-A 0-0 3-4 0-1 0-0 1-3 0-0 0-3 0-0 0-2 0-0	FT M-A 3-5 4-6 3-3 0-0 4-5 2-2 2-4 0-0 0-0 1-2	0 0 0 0 0 1 1 1 1 0 2 0 0	3 3 3 8 8 8 2 2 2 0 0 0 3 4 4 3 4 4 2 3 0 0 0 2 4 1 1	1 0 2 2 2 2 2 0 0	3 4 4 1 6 1 5 0	15 15 9 2 11 4 8 0 4 3	1 0 1 0 7 0 1 0 1	2 3 2 0 3 1 1 1 1 3	1 1 0 0 0 1 1 1 0 0	85 1 0 0 0 0 2 0 0 0 0	0 1 0 0 0 2 1 0 1 0	-5 -12 -1 11 -9 -8 -7 -1 -10 -9	2 nd	Dead Shooti FG% 3PT% FG% 3PT% FG% 3PT% FG% 3PT% FG% 3PT% FG%	ng By P 5-15 1-4 4-4 3-9 0-3 3-4 9-16 1-3 6-8 7-12 2-3 6-11	sunds: 2, 0 arlod 33.3% 25.0% 100% 33.3% 0.0% 75% 56.3% 33.3% 75% 58.3% 66.7% 54.5%
NO. 22 40 1 2 3 25 4 5 24 23 12 Team	Name Ariyah Copeland Jasminie Walker Megan Abrams Ariber Richardson Jordan Lewis Ashley Knight Cierra Johnson Hannah Barber De Sha Benjamin Britany Davis Allie Craig Cruce 3	FGG	Min 25:54 35:31 25:14 09:21 38:49 13:19 21:48 01:11 17:45 09:54	FG M-A 6-8 4-8 3-5 1-2 3-11 1-3 3-8 0-0 2-6 1-1 0-0	3P M-A 0-0 3-4 0-1 0-0 1-3 0-0 0-3 0-0 0-2 0-0 0-0	FT M-A 3-5 4-6 3-3 0-0 4-5 2-2 2-4 0-0 0-0 1-2 0-0	OR 1 0 2 0 0 1 1 1 1 0 2 0 0 5	3 3 3 8 8 2 2 2 0 0 0 3 4 4 3 4 4 2 3 0 0 0 2 4 1 1 1 0 0 0 1 6	1 0 2 2 2 2 2 2 0 0 1 1 0	3 4 4 1 6 1 5 0 0	15 15 9 2 11 4 8 0 4 3 0	1 0 1 0 7 0 1 0 1 0	2 3 2 0 3 1 1 1 1 3 0	1 1 0 0 0 1 1 1 0 0 0	85 1 0 0 0 0 2 0 0 0 0 0	BA 0 1 0 0 0 2 1 0 0 1 0 0 0 0 0 0 0 0 0 0	-5 -12 -1 11 -9 -8 -7 -1 -10 -9 1	2 nd	Dead Shootil FG% 3PT% FT% FG% 3PT% FG% 3PT% FG% 3PT% FG% 3PT% FG%	Ball Reb 5-15 1-4 4-4 3-9 0-3 3-4 9-16 1-3 6-8 7-12 2-3 6-11 24-52	sunds: 2, 0 arlod 33.3% 25.0% 100% 33.3% 0.0% 75% 56.3% 33.3% 66.7% 54.5%
NO. 22 40 1 2 3 25 4 5 24 23	Name Ariyah Copeland Jasminie Walker Megan Abrams Ariber Richardson Jordan Lewis Ashley Knight Cierra Johnson Hannah Barber De Sha Benjamin Britany Davis Allie Craig Cruce 3	FGG	Min 25:54 35:31 25:14 09:21 38:49 13:19 21:48 01:11 17:45 09:54	FG M-A 6-8 4-8 3-5 1-2 3-11 1-3 3-8 0-0 2-6 1-1	3P M-A 0-0 3-4 0-1 0-0 1-3 0-0 0-3 0-0 0-2 0-0 0-0	FT M-A 3-5 4-6 3-3 0-0 4-5 2-2 2-4 0-0 0-0 1-2	OR 1 0 2 0 0 1 1 1 0 2 0 0	3 3 3 8 8 2 2 2 0 0 0 3 4 4 3 4 4 2 3 0 0 0 2 4 1 1 1 0 0 0 1 6	1 0 2 2 2 2 2 0 0	3 4 4 1 6 1 5 0 1 0	15 15 9 2 11 4 8 0 4 3	1 0 1 0 7 0 1 0 1 0 0 1 0 0	2 3 2 0 3 1 1 1 1 3 0	1 1 0 0 0 1 1 1 0 0 0	85 1 0 0 0 0 0 0 0 0 0 0 0 0 0 0 0	BA 0 1 0 0 0 2 1 0 0 0 0 0 0 0 0 0 0 0 0 0	-5 -12 -1 11 -9 -8 -7 -1 -10 -9 1	2 nd	Dead Shootil FG% 3PT% FT% FG% 3PT% FG% 3PT% FG% 3PT% FG% 3PT% FG% 3PT%	Ball Reb 5-15 1-4 4-4 3-9 0-3 3-4 9-16 1-3 6-8 7-12 2-3 6-11 24-52 4-13	sunds: 2, 0 ariod 33.3% 25.0% 100% 33.3% 0.0% 75% 56.3% 33.3% 66.7% 54.5% 46.2% 30.8%
NO. 22 40 1 2 3 25 4 5 24 23 12 Team	Name Ariyah Copeland Jasminie Walker Megan Abrams Ariber Richardson Jordan Lewis Ashley Knight Cierra Johnson Hannah Barber De Sha Benjamin Britany Davis Allie Craig Cruce 3	FGG	Min 25:54 35:31 25:14 09:21 38:49 13:19 21:48 01:11 17:45 09:54	FG M-A 6-8 4-8 3-5 1-2 3-11 1-3 3-8 0-0 2-6 1-1 0-0	3P M-A 0-0 3-4 0-1 0-0 1-3 0-0 0-3 0-0 0-2 0-0 0-0	FT M-A 3-5 4-6 3-3 0-0 4-5 2-2 2-4 0-0 0-0 1-2 0-0	OR 1 0 2 0 0 1 1 1 1 0 2 0 0 5	3 3 3 8 8 2 2 2 0 0 0 3 4 4 3 4 4 2 3 0 0 0 2 4 1 1 1 0 0 0 1 6	1 0 2 2 2 2 2 2 0 0 1 1 0	3 4 4 1 6 1 5 0 0	15 15 9 2 11 4 8 0 4 3 0	1 0 1 0 7 0 1 0 1 0 0 1 0 0	2 3 2 0 3 1 1 1 1 3 0	1 1 0 0 0 1 1 1 0 0 0	85 1 0 0 0 0 0 0 0 0 0 0 0 0 0 0 0	BA 0 1 0 0 0 2 1 0 0 0 0 0 0 0 0 0 0 0 0 0	-5 -12 -1 11 -9 -8 -7 -1 -10 -9 1	2 nd	Dead Shooth FG% 3PT% FT% FG% 3PT% FT% SPT% FG% 3PT% FG% 3PT% FG% 3PT% FT% FFG% 3PT% FT% FFG% SPT% FFG% SPT% FFG%	9-16 1-3 6-8 7-12 2-3 6-11 24-52 4-13 19-27	sunds: 2, 0 arlod 33.3%, 25.0%, 100%, 33.3%, 0.0%, 75%, 56.3%, 33.3%, 75%, 58.3%, 66.7%, 54.5%, 46.2%, 90.8%, 70.4%,
NO. 22 40 1 2 3 25 4 5 24 23 12 Team	Name Ariyah Copeland Ariyah Copeland Jasmine Welker Megan Abrams Amber Richardson Jordan Lewis Asahiya Knight Cerra Johnson Harnah Barber De Sha Benjamin Brittany Davis Allie Craig Cruce	FGG	Min 25:54 35:31 25:14 09:21 38:49 13:19 21:48 01:11 17:45 09:54 01:14	FG M-A 6-8 4-8 3-5 1-2 3-11 1-3 3-8 0-0 2-6 1-1 0-0	3P M-A 0-0 3-4 0-1 0-0 1-3 0-0 0-3 0-0 0-2 0-0 0-0	FT MA 3-5 4-6 3-3 0-0 4-5 2-2 2-4 0-0 0-0 1-2 0-0	0 2 0 0 1 1 1 1 0 2 0 0 0 5 12 2	8 8 8 8 2 2 2 0 0 0 3 4 4 3 4 4 2 3 0 0 0 2 4 1 1 0 0 0 1 6 2 3 3 5	1 0 2 2 2 2 2 2 2 0 0 1 1 0 12	3 4 4 1 6 1 5 0 0	15 15 9 2 11 4 8 0 4 3 0	1 0 1 0 7 0 1 0 1 0 0 1 0 0	2 3 2 0 3 1 1 1 1 3 0	1 1 0 0 0 1 1 1 0 0 0 0	85 1 0 0 0 0 0 0 0 0 0 0 0 0 0 0 0	BA 0 1 0 0 0 2 1 0 0 0 0 0 0 0 0 0 0 0 0 0	-5 -12 -1 11 -9 -8 -7 -1 -10 -9 1	2 nd	Dead Shooth FG% 3PT% FT% FG% 3PT% FT% SPT% FG% 3PT% FG% 3PT% FG% 3PT% FT% FFG% 3PT% FT% FFG% SPT% FFG% SPT% FFG%	9-16 1-3 6-8 7-12 2-3 6-11 24-52 4-13 19-27	sunds: 2, 0 ariod 33.3% 25.0% 100% 33.3% 0.0% 75% 56.3% 33.3% 66.7% 54.5% 46.2% 30.8%
NO. 22 40 1 2 3 25 4 1 5 24 23 12 Team	Name Ariyah Copeland Jasminie Walker Megan Abrams Ariber Richardson Jordan Lewis Ashley Knight Cierra Johnson Hannah Barber De Sha Benjamin Britany Davis Allie Craig Cruce 3	F G G G	Min 25:54 35:31 25:14 09:21 38:49 13:19 21:48 11:11 17:45 09:54 01:14	FG M-A 6-8 4-8 3-5 1-2 3-11 1-3 3-8 0-0 2-6 1-1 0-0	3P M-A 0-0 3-4 0-1 0-0 1-3 0-0 0-3 0-0 0-2 0-0 0-0 4-13	FT M-A 3-5 4-6 3-3 0-0 4-5 2-2 2-4 0-0 0-0 1-2 0-0	0 2 0 0 1 1 1 1 0 2 0 0 5 12 2	3 3 3 3 3 3 6 8 8 2 2 2 0 0 0 3 4 4 3 4 4 2 2 3 0 0 0 2 4 1 1 1 0 0 0 1 6 13 35	1 0 2 2 2 2 2 2 2 0 0 1 1 0 12	3 4 4 1 6 1 5 0 0 1 0 Perio	15 15 9 2 11 4 8 0 4 3 0 71	1 0 1 0 7 0 1 0 0 0 1 Te	2 3 2 0 3 1 1 1 1 3 0 0 17 rechn	1 1 0 0 0 1 1 1 0 0 0 0 0 0 0 0 0 0 0 0	85 1 0 0 0 0 0 0 0 0 0 0 0 0 0 0 0 0 0 0 0	BA 0 1 0 0 0 0 2 1 0 0 0 0 5 ls::N	-5 -12 -1 11 -9 -8 -7 -1 -10 -9 1	2 nd	Dead Shooth FG% 3PT% FT% FG% 3PT% FT% SPT% FG% 3PT% FG% 3PT% FG% 3PT% FT% FFG% 3PT% FT% FFG% SPT% FFG% SPT% FFG%	9-16 1-3 6-8 7-12 2-3 6-11 24-52 4-13 19-27	sunds: 2, 0 arlod 33.3%, 25.0%, 100%, 33.3%, 0.0%, 75%, 56.3%, 33.3%, 75%, 58.3%, 66.7%, 54.5%, 46.2%, 90.8%, 70.4%,
NO. 22 40 1 2 3 25 4 1 5 24 23 12 Team Total	Name Ariyah Copeland Ariyah Copeland Jasmine Walker Megan Abrami Amber Richardson Jordan Lewis Ashiey Knight Cerra Johnson Hannah Barber Der Sha Benjamin Brittany Davis Julyah Cruce UK	F G G G	Min 25:54 35:31 25:14 09:21 38:49 13:19 21:48 11:74 09:54 01:14	FG M-A 6-8 4-8 3-5 1-2 3-11 1-3 3-8 0-0 2-6 1-1 0-0	3P M-A 0-0 3-4 0-1 0-0 1-3 0-0 0-3 0-0 0-2 0-0 0-0	FT M-A 3-5 4-6 3-3 0-0 4-5 2-2 2-4 0-0 0-0 1-2 0-0	0 2 0 0 1 1 1 1 0 2 0 0 0 5 12 2	88 TOTAL 33 3 3 3 3 3 3 3 3 3 3 3 3 3 3 3 3 3 3	1 0 2 2 2 2 2 2 2 0 0 1 1 0 12	3 4 4 1 6 1 5 0 0 1 0	15 15 9 2 11 4 8 0 4 3 0 71	1 0 1 0 7 0 1 0 0 0 1 1 Te	2 3 2 0 3 1 1 1 1 3 0 0 0 17 echn	1 1 0 0 0 1 1 1 0 0 0 0 0 0 0 0 0 0 0 0	88 1 0 0 0 0 0 0 0 0 0 0 0 0 0 0 0 0 0 0 0	BA 0 1 0 0 0 0 2 1 0 0 0 0 5 ls::N	-5 -12 -1 11 -9 -8 -7 -1 -10 -9 1	2 nd	Dead Shooth FG% 3PT% FT% FG% 3PT% FT% SPT% FG% 3PT% FG% 3PT% FG% 3PT% FT% FFG% 3PT% FT% FFG% 3PT% FFG% 3PT% FFG%	9-16 1-3 6-8 7-12 2-3 6-11 24-52 4-13 19-27	sunds: 2, 0 arlod 33.3%, 25.0%, 100%, 33.3%, 0.0%, 75%, 56.3%, 33.3%, 75%, 58.3%, 66.7%, 54.5%, 46.2%, 90.8%, 70.4%,
NO. 22 40 1 2 3 25 4 5 24 23 12 Team Total	Name Ariyah Copeland Jasmine Waker Megan Arams Amber Richardson Jordan Lewis Asthey Knight Cerra Johnson Hannish Barber De Sha Benjamin Brittany Davis Is UK est lead UK Sooning Run 92% 024 Sooning Run 92% 024	F G G G 3) 7	Min 25:54 35:31 25:14 09:21 38:49 13:19 21:18 01:11 17:45 09:54 01:14	FG M-A 6-8 4-8 3-5 1-2 3-11 1-3 3-8 0-0 2-6 1-1 0-0 24-52 Pi 12) Pi 120 Pi 200 Pi	3P M-A 0-0 3-4 0-1 0-0 1-3 0-0 0-0 0-0 0-0 0-0 4-13	FT MA 3-5 4-6 3-3 0-0 4-5 2-2 2-4 0-0 0-0 1-2 0-0 19-27	0 2 2 0 0 1 1 1 1 0 2 0 0 5 12 2 1 1 1 1 1 2 2 1 1 1 1 1 1 1 1 1	33 3 3 3 3 3 3 3 3 3 3 3 4 3 3 4 4 3 3 4 1 1 1 1	1 0 2 2 2 2 2 2 0 0 1 1 0 12	3 4 4 1 6 1 5 0 0 1 0	15 15 9 2 11 4 8 0 4 3 0 71	1 0 1 0 7 0 1 0 0 0 1 1 Te	2 3 2 0 3 1 1 1 1 3 0 0 0 17 echn	1 1 0 0 0 1 1 1 0 0 0 0 0 0 0 0 0 0 0 0	85 1 0 0 0 0 0 0 0 0 0 0 0 0 0 0 0 0 0 0 0	BA 0 1 0 0 0 0 2 1 0 0 0 0 5 ls::N	-5 -12 -1 11 -9 -8 -7 -1 -10 -9 1	2 nd	Dead Shooth FG% 3PT% FT% FG% 3PT% FT% SPT% FG% 3PT% FG% 3PT% FG% 3PT% FT% FFG% 3PT% FT% FFG% 3PT% FFG% 3PT% FFG%	9-16 1-3 6-8 7-12 2-3 6-11 24-52 4-13 19-27	sunds: 2, 0 arlod 33.3%, 25.0%, 100%, 33.3%, 0.0%, 75%, 56.3%, 33.3%, 75%, 58.3%, 66.7%, 54.5%, 46.2%, 90.8%, 70.4%,
NO. 22 40 1 2 3 25 4 5 24 23 12 Team Total Biggst Lead	Name Arlysh Copeland Algamine Walker Megan Akrams Amber Richardson Jordan Lewis Ashley Krigita Ashley Krigita Hannah Barber De Sha Benjamin Brittany Davis Alle Craig Cruce 3 15 (4 th 9:3/4 Cruce 15	F G G G	Min 25:54 35:31 25:14 09:21 38:49 13:19 21:18 01:11 17:45 09:54 01:14	FG MAA 6-8 4-8 3-5 1-2 3-11 1-3 3-8 0-0 2-6 1-1 0-0 24-52 PT 12 12 17 17 12 10 PT 15 10	3P M-A 0-0 3-4 0-1 0-0 1-3 0-0 0-0 0-0 0-0 0-0 4-13	FT MA 3-5 4-6 3-3 0-0 0-0 4-5 2-2 4-4 0-0 0-0 1-2 0-0 19-27 rom	0 2 2 0 0 1 1 1 1 0 2 0 0 5 12 2 1 1 1 1 1 2 2 1 1 1 1 1 1 1 1 1	33 3 3 3 3 3 3 3 3 3 3 3 4 3 3 4 4 1 1 1 1	1 0 2 2 2 2 2 2 0 0 1 1 0 12	3 4 4 1 6 1 5 0 0 1 0 0 Perio	15 15 9 2 11 4 8 0 4 3 0 71	1 0 1 0 7 0 1 0 0 0 0 1 1 Te	2 3 2 0 3 1 1 1 1 1 3 0 0 0 17 echn	1 1 0 0 0 1 1 1 0 0 0 0 0 0 0 0 0 0 0 0	88 1 0 0 0 0 0 0 0 0 0 0 0 0 0 0 0 0 0 0 0	BA 0 1 0 0 0 0 2 1 0 0 0 0 5 ls::N	-5 -12 -1 11 -9 -8 -7 -1 -10 -9 1	2 nd	Dead Shooth FG% 3PT% FT% FG% 3PT% FT% SPT% FG% 3PT% FG% 3PT% FG% 3PT% FT% FFG% 3PT% FT% FFG% 3PT% FFG% 3PT% FFG%	9-16 1-3 6-8 7-12 2-3 6-11 24-52 4-13 19-27	sunds: 2, 0 arlod 33.3%, 25.0%, 100%, 33.3%, 0.0%, 75%, 56.3%, 33.3%, 75%, 58.3%, 66.7%, 54.5%, 46.2%, 90.8%, 70.4%,



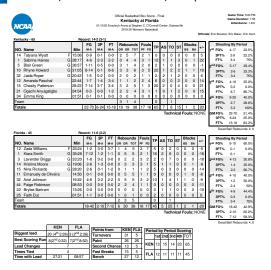
Notables: The Wildcats hit 16 3s in the game, which is the most 3s hit in a game in program history for UK ... Sophomore guard Rhyne Howard scored a school-record tying 43 points in the game ... Howard's 14 field-goals made were the most for a UK player since Makayla Epps hit 18 field goals against Mississippi State in 2015 ... Howard is the first UK player ever with 25 or more points in five straight games and 37+ in consecutive games.



16

KENTUCKY 65, FLORIDA 45 - FINAL

Jan. 12, 2020 • Gainesville, Fla. (O'Connell Center)



17

KENTUCKY 76, TEXAS A&M 54 - FINAL

Jan. 16, 2020 • Lexington, Ky. (Memorial Coliseum)

																		Game D	uration: dance: 3
							as A&												Garico
NCAA							20 Memor				gton							Autum	
						2	019-20 W	omen'	s Baska	itbali							Napier, Denise		
															Officia	da: Tin	a Napier, Dentse	Brooks, b	Brian Ga
Texas A&M - 54		Re	FG	4-3 (2-)	FT FT	_	ounds	1-	. 1	_	_	_	_	_		_		na By P	
		l	H-A	M-A	M-A		DR TO		ouls	TP	AS	то	ST	Blo	CKS RA	4/-			
NO. Name 31 Nidea lones		Min	3-8	0-0	4-4		7 12					-	_	n n			1st FG%	4-13	30.8
		32:26				5		3	5	10	1	4	2		1	-16	3PT% FT%	0-0 5-7	0.0
40 Ciera Johnso		37:20	6-11 2-6	0-0	6-14	2	3 5	3	8	18	1	5	0	1	1	-21			71.4
 Aaliyah Wilso Shambria Wa 		34:31	1-6	0-1	0-0	0	1 1	1	3	2	10	0	0	0	0	-16 -20	2nd FG%	2-11	18.2
11 Kayla Wells		3 40:00	6-17	3-5	3-4	2	1 3	3	2	18	1	3	0	0	1	-20	3PT%	2-4	50.0
12 Cheah Rael-1		05:52	0-17	0-0	0-0	1	0 1	0	0	0	0	0	1	0	0	-22	FT%	2-4	50
1 Aahivah Jac		04:23	0-1	0-0	0-0		0 0	0	0	0	0	1	0	0	0	-9	3rd FG%	6-11	54.5
23 McKinzie Gr		04:23	0-0	0-0	0-0	0	0 0	0	0	0	0	0	0	0	0	-2	3PT% FT%	1.2	50.0
15 Jasmine Will		03:29	0-0	0-0	0-0		0 0	0	0	0	0	0	0	0	0	-2			75
33 Anna Dreima		01:59	1-1	0-0	0-0	1	0 1	0	0	2	0	0	0	0	0	0	4th FG%	7-16	43.8
Team	I IC	01.05	1-1	0.0	0.0	1	4 5	-	U	0	0	0	U	U	U	U	3PT%	0.2	0.0
				1		_	17 29	-	20	54	15		3	_		-22	FT%	0.3	
Totals			19-51	3-8	13-22	12	1/ 29	12	20	54		14		1	4		GM FG% 3PT%	19-51	37.3
											T	echr	iical	Foul				3-8	37.5
																UNE			
																UNE	FT%	13-22 Ball Reb	
Centucky - 76		Re	cord: 1							_						ONE	FT% Dead	Ball Reb	ounds:
			FG	3P	FT		bound		ouls	ТР	AS	то	ST		cks	+/-	FT% Dead Shooti	Ball Reb	ounds:
NO. Name		Min	FG M-A	3P M-A	FT M-A	OR	DR TO	T P	F FD				٠.	BS	cks BA	4/-	FT% Dead Shooti 1 st FG%	ng By P 4-16	ounds: eriod 25.0
NO. Name 14 Tatyana Wya		Min F 07:40	FG M-A 1-2	3P M-#	M-A	OR 1	DR TO	T P	F FD	2	0	0	0	88	ecks BA	*/- 2	FT% Dead Shooti 1 st FG% 3PT%	ng By P 4-16 1-9	eriod 25.0
NO. Name 14 Tatyana Wya 1 Sabrina Hain	es (Min 5 07:40 3 32:05	FG M-A 1-2 5-8	3P M-A 0-0 3-5	FT M-A 0-0 2-2	OR 1 4	2 3 1 5	T P	F FD	2	0	0	0	0	ocks BA 0 0	+/- 2 25	FT% Dead Shooti 1st FG% 3PT% FT%	ng By P 4-16 1-9 3-3	eriod 25.0 11.1
NO. Name 14 Tatyana Wya 1 Sabrina Hain 5 Blair Green	es (Min 07:40 3 32:05 3 31:30	FG M-A 1-2 5-8 5-8	3P M-A 0-0 3-5 3-5	FT M-A 0-0 2-2 0-0	0R 1 4 0	2 3 1 5 2 2	T P	F FD	2 15 13	0 3 0	0 3 0	0 0	0 0	BA 0 0 0	+/- 2 25 20	FT% Dead Shooti 1st FG% 3PT% FT% 2nd FG%	ng By P 4-16 1-9 3-3 8-14	eriod 25.0 11.1 100 57.1
NO. Name 14 Tatyana Wya 1 Sabrina Hain 5 Blair Green 10 Rhyne Howa	es (Min F 07:40 G 32:05 G 31:30 G 29:20	FG M-A 1-2 5-8 5-8 9-19	3P M-3 0-0 3-5 3-5 3-1	FT M-A 0-0 i 2-2 i 0-0 0 3-4	0R 1 4 0 3	2 3 1 5 2 2 8 1	T P	F FD 3 1 3 2 4 0 2 4	2 15 13 24	0 3 0 4	0 3 0	0 1 1	0 0 0 2	BA 0 0 0 0 0	+/- 2 25 20 14	FT% Dead Shooti 1st FG% 3PT% FT% 2nd FG% 3PT%	Ball Reb ng By P 4-16 1-9 3-3 8-14 5-7	25.0 25.0 11.1 100 57.1
NO. Name 14 Tatyana Wya 1 Sabrina Hain 5 Blair Green 10 Rhyne Howa 32 Jaida Roper	es (Min F 07:40 G 32:05 G 31:30 G 29:20 G 22:52	FG M-A 1-2 5-8 5-8 9-19 2-4	3P M-3 0-0 3-5 3-5 3-1 1-1	FT M-A 0 0-0 5 2-2 6 0-0 0 3-4 0-0	0R 1 4 0 3	2 3 1 5 2 2 8 1 1 2	T P	F FD 3 1 3 2 4 0 2 4	2 15 13 24 5	0 3 0 4 2	0 3 0 1	0 0 1 1 0	0 0 0 2 0	0 0 0 0 0	+/- 2 25 20 14 15	FT% Dead Shooti 1st FG% 3PT% FT% 2nd FG% 3PT% FT%	Ball Reb ng By P 4-16 1-9 3-3 8-14 5-7 0-0	25.0 11.1 100 57.1 71.4
NO. Name 14 Tatyana Wya 1 Sabrina Hain 5 Blair Green 10 Rhyne Howa 32 Jaida Roper 15 Chasity Patte	es (Min F 07:40 G 32:05 G 31:30 G 29:20 G 22:52 20:25	FG M-A 1-2 5-8 5-8 9-19 2-4 3-8	3P M-A 0-0 3-5 3-5 3-1 1-1 1-4	FT M-A 0-0 i 2-2 i 0-0 0 3-4 0-0 1 2-2	0R 1 4 0 3 1	2 3 1 5 2 2 8 1 1 2 2 2	T P	F FD 3 1 3 2 4 0 2 4 3 0	2 15 13 24 5 9	0 3 0 4 2	0 3 0 1 0 3	0 0 1 1 0 0	0 0 0 2 0	0 0 0 0 0 1	+/- 2 25 20 14 15 6	FT% Dead Shooti 1st FG% 3PT% FT% 2nd FG% 3PT% FT% 3PT% 3PT% 3PT%	Ball Reb 9 P 4-16 1-9 3-3 8-14 5-7 0-0 6-15	25.0 25.0 11.1 100 57.1 71.4 (
NO. Name 14 Tatyana Wya 1 Sabrina Hain 5 Blair Green 10 Rhyne Howa 32 Jaida Roper 15 Chasity Patte 21 Ogechi Anya	rd (erson galigbo	Min F 07:40 3 32:05 3 31:30 3 29:20 3 22:52 20:25 10:06	FG M-A 1-2 5-8 5-8 9-19 2-4 3-8 0-3	3P M-3 0-0 3-5 3-5 3-1 1-1 1-4 0-0	FT M-A 0-0 0-0 0-0 0-0 0-0 0-0 0-0 0-0 0-0 0	0R 1 4 0 3 1 0 0	2 3 1 5 2 2 8 1 1 2 2 2 2 2 2 2 2 2 2 2 2 2 2 2	T P	F FD 3 1 3 2 4 0 2 4 3 0 2 1	2 15 13 24 5 9	0 3 0 4 2 1	0 3 0 1 0 3	0 0 1 1 0 0 0	0 0 0 2 0 0	0 0 0 0 0 0 1	+/- 2 25 20 14 15 6	FT% Dead Shooti 1st FG% 3PT% FT% 2nd FG% 3PT% FT% 3td FG% 3PT% 3PT%	Ball Reb ng By P 4-16 1-9 3-3 8-14 5-7 0-0 6-15 0-3	25.0 25.0 11.1 100 57.1 71.4 0.0
NO. Name 14 Tatyana Wys 1 Sabrina Hain 5 Blair Green 10 Rhyne Howa 32 Jaida Roper 15 Chasity Patte 21 Ogechi Anya 12 Amanda Pas	es (rd (erson galigbo chal	Min F 07:40 3 32:05 3 31:30 3 29:20 3 22:52 20:25 10:06 23:48	FG M-A 1-2 5-8 5-8 9-19 2-4 3-8 0-3 1-2	3P M-J 0-0 3-5 3-1 1-1 1-4 0-0 0-0	FT M-A 0 0-0 0-0 0-0 0-0 0-0 0-0 0-0 0-0 0-0	0R 1 4 0 3 1 0 0 2	DR TO 2 3 1 5 2 2 8 1 1 2 2 2 2 2 0 2	T P	F FD 3 1 3 2 4 0 2 4 3 0 2 3 1 1 1	2 15 13 24 5 9 0 4	0 3 0 4 2 1 1	0 3 0 1 0 3 1	0 0 1 1 0 0 0 2	0 0 0 2 0 0 1	0 0 0 0 0 0 1	+/- 2 25 20 14 15 6 1 8	FT% Dead Shooti 1st FG% 3PT% FT% 2nd FG% 3PT% FT% 3st FG% 3PT% FT%	Ball Reb ng By P 4-16 1-9 3-3 8-14 5-7 0-0 6-15 0-3 4-4	25.0 11.1 100 57.1 71.4 40.0 100
NO. Name 14 Tatyana Wys 1 Sabrina Hain 5 Blair Green 10 Rhyne Howa 32 Jaida Roper 15 Chasity Patte 21 Ogechi Anya 12 Amanda Pas 44 Nae Nae Col	es (rd (erson galigbo chal	Min F 07:40 3 32:05 3 31:30 3 29:20 3 22:52 20:25 10:06	FG M-A 1-2 5-8 5-8 9-19 2-4 3-8 0-3	3P M-3 0-0 3-5 3-5 3-1 1-1 1-4 0-0	FT M-A 0 0-0 0-0 0-0 0-0 0-0 0-0 0-0 0-0 0-0	0R 1 4 0 3 1 0 0 2	DR TO 2 3 1 5 2 2 8 1 1 2 2 2 2 2 0 2 2 2	T P	F FD 3 1 3 2 4 0 2 4 3 0 2 3 1 1 1	2 15 13 24 5 9 0 4	0 3 0 4 2 1	0 3 0 1 0 3 1 0 2	0 0 1 1 0 0 0	0 0 0 2 0 0	0 0 0 0 0 0 1	+/- 2 25 20 14 15 6	FT% Dead Shootil 1st FG% 3PT% FT% 2nd FG% 3PT% FT% 3rd FG% 3PT% FT% 4th FG%	Ball Reb ng By P 4-16 1-9 3-3 8-14 5-7 0-0 6-15 0-3 4-4 10-12	57.1 60.0 60.0 60.0 60.0 60.0 60.0 60.0 60
NO. Name 14 Tatyana Wya 1 Sabrina Hain 5 Blair Green 10 Rhyne Howa 32 Jaida Roper 15 Chasity Patte 21 Ogechi Anya 12 Amanda Pas 44 Nae Nae Col	es (rd (erson galigbo chal	Min F 07:40 3 32:05 3 31:30 3 29:20 3 22:52 20:25 10:06 23:48	FG M-A 1-2 5-8 5-8 9-19 2-4 3-8 0-3 1-2 2-3	3P M-4 0-0 3-5 3-5 3-1 1-1 1-4 0-0 0-0	FT M-A 0 0-0 0-0 0-0 0-0 0-0 0-0 0-0 0-0 0-0	0R 1 4 0 3 1 0 0 2 0	DR TO 2 3 1 5 2 2 8 1 1 2 2 2 2 2 0 2 2 2 2 2	T P	F FD 3 1 3 2 4 0 2 4 3 0 2 1 3 1 1 1 2 1	2 15 13 24 5 9 0 4 4	0 3 0 4 2 1 1 3 0	0 3 0 1 0 3 1 0 2	0 0 1 1 0 0 0 2	0 0 0 2 0 0 1 0	0 0 0 0 0 0 1 0 0	+/- 2 25 20 14 15 6 1 8 19	FT% Dead Shooti 1 ^{at} F6% 3PT% FT% 2 nd F6% 3PT% FT% 3 nd F6% 3PT% 4 th F6% 3PT%	Ball Reb ng By P 4-16 1-9 3-3 8-14 5-7 0-0 6-15 0-3 4-4 10-12 5-6	900 ounds: 100 25.0 11.1 100 57.1 71.4 0.0 100 83.2 83.2
NO. Name 14 Tatyana Wya 1 Sabrina Hain 5 Blair Green 10 Rhyne Howa 32 Jaida Roper 15 Chasity Patte 21 Ogechi Anya 12 Amanda Pas 44 Nae Nae Col	es (rd (erson galigbo chal	Min F 07:40 3 32:05 3 31:30 3 29:20 3 22:52 20:25 10:06 23:48	FG M-A 1-2 5-8 5-8 9-19 2-4 3-8 0-3 1-2	3P M-4 0-0 3-5 3-5 3-1 1-1 1-4 0-0 0-0	FT M-A 0 0-0 0-0 0-0 0-0 0-0 0-0 0-0 0-0 0-0	0R 1 4 0 3 1 0 0 2 0	DR TO 2 3 1 5 2 2 8 1 1 2 2 2 2 2 0 2 2 2	T P	F FD 3 1 3 2 4 0 2 4 3 0 2 3 1 1 1	2 15 13 24 5 9 0 4	0 3 0 4 2 1 1 3 0	0 3 0 1 0 3 1 0 2 1	0 0 1 1 0 0 0 2 1	0 0 0 2 0 0 1 0 1	0 0 0 0 0 0 1 0 0	+/- 2 25 20 14 15 6 1 8 19	FT% Dead Shooti 1st FG% 3PT% FT% 2st FG% 3PT% 3st FG% 3PT% FT% 4st FG% 3PT% FT% 4st FG% 3PT% FT%	Ball Reb ng By P 4-16 1-9 3-3 8-14 5-7 0-0 6-15 0-3 4-4 10-12 5-6 2-3	eriod 25.0 11.1 100 57.1 71.4 0.0 100 83.2 83.2 66.3
14 Tatyana Wya 1 Sabrina Hain 5 Blair Green 10 Rhyne Howa 32 Jaida Roper 15 Chasity Patte 21 Ogechi Anya 12 Amanda Pas 44 Nae Nae Col	es (rd (erson galigbo chal	Min F 07:40 3 32:05 3 31:30 3 29:20 3 22:52 20:25 10:06 23:48	FG M-A 1-2 5-8 5-8 9-19 2-4 3-8 0-3 1-2 2-3	3P M-4 0-0 3-5 3-5 3-1 1-1 1-4 0-0 0-0	FT M-A 0 0-0 0-0 0-0 0-0 0-0 0-0 0-0 0-0 0-0	0R 1 4 0 3 1 0 0 2 0	DR TO 2 3 1 5 2 2 8 1 1 2 2 2 2 2 0 2 2 2 2 2	T P	F FD 3 1 3 2 4 0 2 4 3 0 2 1 3 1 1 1 2 1	2 15 13 24 5 9 0 4 4	0 3 0 4 2 1 1 3 0	0 3 0 1 0 3 1 0 2 1	0 0 1 1 0 0 0 2 1	0 0 0 2 0 0 1 0 1	0 0 0 0 0 0 1 0 0	+/- 2 25 20 14 15 6 1 8 19	FT% Dead Shootil 1st FG% 3PT% FT% 2nd FG% 3PT% FT% 3rd FG% 3PT% FT% 4th FG% 3PT% FT% GM FG%	Ball Reb ng By P 4-16 1-9 3-3 8-14 5-7 0-0 6-15 0-3 4-4 10-12 5-6 2-3 28-57	eriod 25.0 11.1 100 57.1 71.4 40.0 100 83.1 83.1 66.1
NO. Name 14 Tatyana Wya 1 Sabrina Hain 5 Blair Green 10 Rhyne Howa 3 Jaida Roper 15 Chasity Patte 21 Ogechi Anya 12 Amanda Pas 44 Nae Nae Col	es (rd (erson galigbo chal	Min F 07:40 3 32:05 3 31:30 3 29:20 3 22:52 20:25 10:06 23:48	FG M-A 1-2 5-8 5-8 9-19 2-4 3-8 0-3 1-2 2-3	3P M-4 0-0 3-5 3-5 3-1 1-1 1-4 0-0 0-0	FT M-A 0 0-0 0-0 0-0 0-0 0-0 0-0 0-0 0-0 0-0	0R 1 4 0 3 1 0 0 2 0	DR TO 2 3 1 5 2 2 8 1 1 2 2 2 2 2 0 2 2 2 2 2	T P	F FD 3 1 3 2 4 0 2 4 3 0 2 1 3 1 1 1 2 1	2 15 13 24 5 9 0 4 4	0 3 0 4 2 1 1 3 0	0 3 0 1 0 3 1 0 2 1	0 0 1 1 0 0 0 2 1	0 0 0 2 0 0 1 0 1	0 0 0 0 0 0 1 0 0	+/- 2 25 20 14 15 6 1 8 19	FT% Dead Shootil 18 FG% 3PT% FT% 2nd FG% 3PT% FT% 30 FG% 3PT% 4th FG% 3PT% FT% GM FG% 3PT%	Ball Reb ng By P 4-16 1-9 3-3 8-14 5-7 0-0 6-15 0-3 4-4 10-12 5-6 2-3 28-57 11-25	eriod 25.0 11.1 100 57.1 71.4 40.0 100 83.1 86.1 49.1
NO. Name 14 Tatyana Wya 1 Sabrina Hain 5 Blair Green 10 Rhyne Howa 3 Jaida Roper 15 Chasity Patte 21 Ogechi Anya 12 Amanda Pas 44 Nae Nae Col	es (rd (erson galigbo chal	Min F 07:40 3 32:05 3 31:30 3 29:20 3 22:52 20:25 10:06 23:48	FG M-A 1-2 5-8 5-8 9-19 2-4 3-8 0-3 1-2 2-3	3P M-4 0-0 3-5 3-5 3-1 1-1 1-4 0-0 0-0	FT M-A 0 0-0 0-0 0-0 0-0 0-0 0-0 0-0 0-0 0-0	0R 1 4 0 3 1 0 0 2 0	DR TO 2 3 1 5 2 2 8 1 1 2 2 2 2 2 0 2 2 2 2 2	T P	F FD 3 1 3 2 4 0 2 4 3 0 2 1 3 1 1 1 2 1	2 15 13 24 5 9 0 4 4	0 3 0 4 2 1 1 3 0	0 3 0 1 0 3 1 0 2 1	0 0 1 1 0 0 0 2 1	0 0 0 2 0 0 1 0 1	0 0 0 0 0 0 1 0 0	+/- 2 25 20 14 15 6 1 8 19	FT% Dead Shootil 1st FG% 3PT% FT% 2std FG% 3PT% FT% 3std FG% 3PT% FT% GM FG% 3PT% FT% FT% FT% FT% FT% FT% FT% FT% FT%	Ball Reb 19 4-16 1-9 3-3 8-14 5-7 0-0 6-15 0-3 4-4 10-12 5-6 2-3 28-57 11-25 9-10	25.6 25.0 11.1 100 57.7 71.A 40.0 100 83.2 66.3 49.0 90.0 90.0
NO. Name 14 Tatyana Wya 1 Sabrina Hain 5 Blair Green 10 Rhyne Howa 3 Jaida Roper 15 Chasity Patte 21 Ogechi Anya 12 Amanda Pas 44 Nae Nae Col	es (rd (erson galigbo chal	Min F 07:40 3 32:05 3 31:30 3 29:20 3 22:52 20:25 10:06 23:48	FG M-A 1-2 5-8 5-8 9-19 2-4 3-8 0-3 1-2 2-3	3P M.J 0-C 3-5 3-11 1-1 1-4 0-C 0-C 0-C	FT M-A 0 0-0 0-0 0-0 0-0 0-0 0-0 0-0 0-0 0-0	0R 1 4 0 3 1 0 0 2 0 0	DR TO 2 3 1 5 2 2 8 1 1 2 2 2 2 2 2 2 2 2 2 2 2 2 2 2 2 2 2	T P	F FD 3 1 3 2 4 0 2 4 3 0 2 3 1 1 2 1	2 15 13 24 5 9 0 4 4	0 3 0 4 2 1 1 3 0	0 3 0 1 0 3 1 0 2 1	0 0 1 1 0 0 0 2 1	0 0 0 2 0 0 1 0 1	0 0 0 0 0 0 1 0 0	+/- 2 25 20 14 15 6 1 8 19	FT% Dead Shootil 1st FG% 3PT% FT% 2std FG% 3PT% FT% 3std FG% 3PT% FT% GM FG% 3PT% FT% FT% FT% FT% FT% FT% FT% FT% FT%	Ball Reb ng By P 4-16 1-9 3-3 8-14 5-7 0-0 6-15 0-3 4-4 10-12 5-6 2-3 28-57 11-25	25.6 25.0 11.1 100 57.7 71.A 40.0 100 83.2 66.3 49.0 90.0 90.0
NO. Name 14 Tatyana Wya 1 Sabrina Hain 5 Blair Grae 10 Rityne Howa 32 Jaida Roper 15 Chasily Patte 21 Ogechi Anya 12 Amanda Pas 44 Nae Nae Col Team Totals	es (rd (erson galigbo chal e	Min F 07:40 3 32:05 3 31:30 3 29:20 3 22:52 20:25 10:06 23:48 22:14	FG M-A 1-2 5-8 5-8 9-19 2-4 3-8 0-3 1-2 2-3	3P M.J. 0-C 3-5 3-5 3-11 1-1-4 0-C 0-C 0-C	FT M-A 0 0-0 0-0 0-0 0-0 0-0 0-0 0-0 0-0 0-0	OR 1 4 0 3 3 1 0 0 0 2 0 0 111	DR TO 2 3 1 5 2 2 8 1 1 2 2 2 2 2 2 2 2 2 2 2 2 2 2 2 2 2 2	T P	F FD 3 1 3 2 4 3 0 0 2 4 3 0 1 2 1 0 12	2 15 13 24 5 9 0 4 4 4 0 76	0 3 0 4 2 1 1 3 0	0 3 0 1 0 3 1 0 2 1 1 1 1	0 0 1 1 0 0 2 1	0 0 0 2 0 0 1 0 1	0 0 0 0 0 0 0 0 0 0 0 1 0 0 0	+/- 2 25 20 14 15 6 1 8 19	FT% Dead Shootil 1st FG% 3PT% FT% 2std FG% 3PT% FT% 3std FG% 3PT% FT% GM FG% 3PT% FT% FT% FT% FT% FT% FT% FT% FT% FT%	Ball Reb 19 4-16 1-9 3-3 8-14 5-7 0-0 6-15 0-3 4-4 10-12 5-6 2-3 28-57 11-25 9-10	25.6 25.0 11.1 100 57.7 71.A 40.0 100 83.2 66.3 49.0 90.0 90.0
NO. Name 14 Tatyana Wya 1 Sabrina Hain 5 Blair Green 10 Rhyne Howa 29 Jaida Roper 15 Chasily Palt 21 Ogochi Anya 12 Amanda Pas 44 Nae Nae Col Team Totals Biggest lead	rd (graphicson (Min F 07:40 3 32:05 3 31:30 3 29:20 3 22:52 20:25 10:06 23:48 22:14 UK	FG M-A 1-2 5-8 5-8 9-19 2-4 3-8 0-3 1-2 2-3 28-57	3P 0-0 3-5 3-5 3-11 1-1 1-4 0-0 0-0 111-2	FT M-A 0 0-0 0-0 0-0 0-0 0-0 0-0 0-0 0-0 0-0	OR 1 4 0 3 1 0 0 0 2 0 0 11	2 3 1 5 2 2 8 1 1 2 2 2 2 2 2 2 2 2 2 2 2 2 2 2	T P	F FD 3 1 3 2 4 3 0 0 2 4 3 0 1 2 1 0 12	2 15 13 24 5 9 0 4 4 0 76	0 3 0 4 2 1 1 3 0	0 3 0 1 0 3 1 0 2 1 1 1 1 echr	0 0 1 1 0 0 2 1 5	85 0 0 0 2 0 0 1 1 0 1	0 0 0 0 0 0 1 0 0 0	+/- 2 25 20 14 15 6 1 8 19	FT% Dead Shootil 1st FG% 3PT% FT% 2std FG% 3PT% FT% 3std FG% 3PT% FT% GM FG% 3PT% FT% FT% FT% FT% FT% FT% FT% FT% FT%	Ball Reb 19 4-16 1-9 3-3 8-14 5-7 0-0 6-15 0-3 4-4 10-12 5-6 2-3 28-57 11-25 9-10	25.6 25.0 11.1 100 57.7 71.A 40.0 100 83.2 66.3 49.0 90.0 90.0
NO. Name 14 Tatyana Wya 1 Sabrina Hain 5 Blaid Tean 10 Rhyne Howa 23 Jaida Roper 15 Chasily Patt 21 Ogechi Anya 12 Amanda Pas 44 Nao Nao Col Team Totals Biggest lead Best Scoring Rur	rd (graphicson (Min F 07:40 3 32:05 3 31:30 3 29:20 3 22:52 20:25 10:06 23:48 22:14	FG MAA 1-2 5-8 5-8 9-19 2-4 3-8 0-3 1-2 2-3 28-57	3P M.s. 10-0-0-0-0-0-0-0-0-0-0-0-0-0-0-0-0-0-0-	FT M-A	OR 1 4 0 3 1 0 0 2 0 0 11	DR TO 2 3 1 5 2 2 8 1 1 2 2 2 2 2 0 2 2 2 2 2 22 3 AM U 13 2 24 2	K 3 2	Peri	2 15 13 24 5 9 0 4 4 0 76	0 3 0 4 2 1 1 3 0 1 1 4 To	0 3 0 1 0 3 1 0 2 1 1 1 1 1 1 1 1 1 1 1 1 1 1 1 1 1	0 0 1 1 0 0 0 2 1 1 5 iical	85 0 0 0 2 0 0 1 0 1 1	0 0 0 0 0 0 1 0 0 0	+/- 2 25 20 14 15 6 1 8 19	FT% Dead Shootil 1st FG% 3PT% FT% 2std FG% 3PT% FT% 3std FG% 3PT% FT% GM FG% 3PT% FT% FT% FT% FT% FT% FT% FT% FT% FT%	Ball Reb 19 4-16 1-9 3-3 8-14 5-7 0-0 6-15 0-3 4-4 10-12 5-6 2-3 28-57 11-25 9-10	eriod 25.0 11.1 100 57.1 71.4 0 40.0 100 83.3 86.7 49.1 44.0 90.0
NO. Name 14 Tatyana Wya 1 Sabirina Hain 5 Blair Green 10 Rhyne Howa 13 Jaida Rope 15 Chasily Patt 12 Ogochi Anya 12 Amanda Pas 44 Nae Nae Col Team Totals Biggest lead Best Scoring Rur Lead Changes	rd (6 (7 (8 (8 (8 (8 (8 (8 (8 (8 (8 (8 (8 (8 (8	Min F 07:40 3 32:05 3 31:30 3 29:20 3 22:52 20:25 10:06 23:48 22:14 UK	FG M-A 1-2 5-8 5-8 9-19 2-4 3-8 0-3 1-2 2-3 28-57 F51) PT T51 S51 S51 S51 S51 S51 S51 S51 S51 S51 S	3P M.s. 0-C 3-E 3-E 1-1-1-1-2-1-2-1-1-2-1-1-2-1-1-2-1-1-2-1-1-2-1-1-2-1-1-2-1-1-2-1-1-2-1-1-2-1-2-1-1-2-1-1-2-1-1-2-1-1-2-1-1-2-1-1-2-1-1-2-1-1-2-1-1-2-1-1-2-1-2-1-1-2-1-1-2-1-1-2-1-1-2-1-1-2-1-1-2-1-1-2-1-1-2-1-1-2-1-1-2-1-2-1-1-2-1-1-2-1-1-2-1-1-2-1-1-2-1-1-2-1-1-2-1-1-2-1-1-2-1-1-2-1-2-1-1-2-1-1-2-1-1-2-1-1-2-1-1-2-1-1-2-1-1-2-1-1-2-1-1-2-1-1-2-1-2-1-1-2-1-1-2-1-1-2-1-1-2-1-1-2-1-1-2-1-1-2-1-1-2-1-1-2-1-1-2-1-2-1-1-2-1-1-2-1-1-2-1-1-2-1-1-2-1-1-2-1-1-2-1-1-2-1-1-2-1-1-2-1-2-1-1-2-1-1-2-1-1-2-1-1-2-1-1-2-1-1-2-1-1-2-1-1-2-1-1-2-1-1-2-1-2-1-1-2-1-1-2-1-1-2-1-1-2-1-1-2-1-1-2-1-1-2-1-1-2-1-1-2-1-1-2-1-2-1-1-2-1-1-2-1-1-2-1-1-2-1-1-2-1-1-2-1-1-2-1-1-2-1-1-2-1-1-2-1-2-1-1-2-1-1-2-1-1-2-1-1-2-1-1-2-1-1-2-1-1-2-1-1-2-1-1-2-1-1-2-1-2-1-1-2-1-1-2-1-1-2-1-1-2-1-1-2-1-2-1-1-2-1-	FT MAA 0 0 0 0 0 0 0 0 0 0 0 0 0 0 0 0 0 0	OR 1 4 0 3 1 0 0 2 0 0 11	DR TC 2 3 1 5 2 2 3 8 1 1 2	T P 3 3 3 2 3 3 2 5 5 6 6 7 7 7 7 7 7 7 7 7 7 7 7 7 7 7 7	F FD 3 1 3 2 4 3 0 0 2 4 3 0 1 2 1 0 12	2 15 13 24 5 9 0 4 4 0 76	0 3 0 4 2 1 1 3 0	0 3 0 1 0 3 1 0 2 1 1 1 1 echr	0 0 1 1 0 0 2 1 5	85 0 0 0 2 0 0 1 1 0 1	0 0 0 0 0 0 1 0 0 0	+/- 2 25 20 14 15 6 1 8 19	FT% Dead Shootil 1st FG% 3PT% FT% 2std FG% 3PT% FT% 3std FG% 3PT% FT% GM FG% 3PT% FT% FT% FT% FT% FT% FT% FT% FT% FT%	Ball Reb 19 4-16 1-9 3-3 8-14 5-7 0-0 6-15 0-3 4-4 10-12 5-6 2-3 28-57 11-25 9-10	eriod 25.0 11.1 100 57.1 71.4 0 40.0 100 83.3 86.7 49.1 44.0 90.0
NO. Name 14 Tatyana Wya 1 Sabrina Hain 5 Blair Green 10 Rhyne Howa 22 Jaida Roper 15 Chasihy Patte 21 Ogechi Anya 12 Amanda Pas 44 Nao Nao Col Team Totals Biggest lead Best Scoring Rur	rd (rrd (rrson galigbo chal e TAM 2 (181 8.37) 2 6(181 0.40)	Min F 07:40 3 32:05 3 31:30 3 29:20 3 22:52 20:25 10:06 23:48 22:14 UK	FG M-A 1-2 5-8 5-8 9-19 2-4 3-8 0-3 1-2 2-3 28-57 F51) PT T51 S51 S51 S51 S51 S51 S51 S51 S51 S51 S	3P M.s. 10-0-0-0-0-0-0-0-0-0-0-0-0-0-0-0-0-0-0-	FT MAA 0 0 0 0 0 0 0 0 0 0 0 0 0 0 0 0 0 0	OR 1 4 0 3 1 0 0 2 0 0 11	DR TO 2 3 1 5 2 2 8 1 1 2 2 2 2 2 0 2 2 2 2 2 22 3 AM U 13 2 24 2	T P 3 3 3 2 3 3 2 5 5 6 6 7 7 7 7 7 7 7 7 7 7 7 7 7 7 7 7	Peri	2 15 13 24 5 9 0 4 4 0 76	0 3 0 4 2 1 1 1 3 0	0 3 0 1 0 3 1 0 2 1 1 1 1 1 1 1 1 1 1 1 1 1 1 1 1 1	0 0 1 1 0 0 0 2 1 1 5 iical	85 0 0 0 2 0 0 1 0 1 1	0 0 0 0 0 0 1 0 0 0	+/- 2 25 20 14 15 6 1 8 19	FT% Dead Shootil 1st FG% 3PT% FT% 2std FG% 3PT% FT% 3std FG% 3PT% FT% GM FG% 3PT% FT% FT% FT% FT% FT% FT% FT% FT% FT%	Ball Reb 19 4-16 1-9 3-3 8-14 5-7 0-0 6-15 0-3 4-4 10-12 5-6 2-3 28-57 11-25 9-10	25.0 11.1 100 57.1 71.4 0 40.0 100 83.3 66.7 49.1 44.0

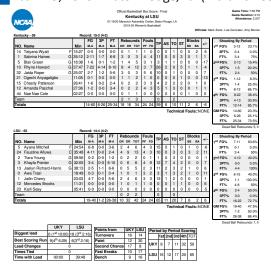
DIVESTATS

Notables: Two Wildcats scored 20+ points in the game marking the first time UK has accomplished that since Maci Morris and Rhyne Howard each had 20+ at Texas A&M on Jan. 27, 2019 ... UK scored 31 points off Florida turnovers, marking the 13th time this season UK has scored 20 or more points off opponent turnovers. UK has forced Florida into 25 turnovers, marking the 12th time UK has forced 20 or more turnovers.

18

KENTUCKY 59, LSU 65 - FINAL

Jan. 19, 2020 • Baton Rouge, La. (Maravich Center)



... LIVESTATS

Notables: UK scored just 16 points in the first half, its fewest since scoring 16 against LSU on March 3, 2012 in the SEC Tournament in Nashville, Tenn ... Kentucky went the final 8:39 in the third quarter without a field goal ... Kentucky went just 14-of-60 from the field in the game, which was its lowest percentage this season from the field ... UK hit a season high 25 free throws in the game.

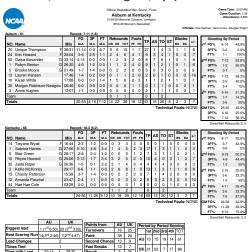
DIVESTATS

Notables: Thursday's win was UK's first over a top-12 ranked team since defeating No. 11 Texas A&M on Feb. 28, 2016 in College Station ... Kentucky hit 11 3-pointers in the game, marking the ninth time this season UK has hit 10 or more 3s in a game with UK sitting 8-1 in those games ... The Aggies entered the game averaging 43.6 rebounds per game with a +11.9-rebounding margin but the Wildcats out rebounded TAMU 33-29.

19

KENTUCKY 68, AUBURN 61 - FINAL

Jan. 27, 2020 • Lexington, Ky. (Memorial Coliseum)



... LIVESTATS

Notables: The Wildcats had their biggest lead of the game at 42-22 with 3:02 to go in the second quarter but could not sustain that momentum as Auburn answered with a 29-9 run over the next 14 minutes of the game – spanning three quarters – to tie the game 51-51 with 8:40 to go ... The Wildcats only scored seven points in the third quarter, which tied its fewest points scored in a quarter this season.

20

KENTUCKY 62, MISSOURI 47 - FINAL

Jan. 30, 2020 • Columbia, Mo. (Mizzou Arena)

Official Basketball Box Score -- Game Totals -- Final Statistics Kentucky vs Mizzou 1/30/20 6 pm CT at Columbia, Mo. (Mizzou Arena)

Kentucky 62 • 17-3, 6-2 SEC Total 3-Ptr

			TOLAI	3"PU		Ken	Juliu	15 .							
22	Player		FG-FGA	FG-FGA	FT-FTA	Off D	ef T	Tot	PF	TP	Α	TO	Blk	Stl	Min
01	Haines, Sabrina	*	4-9	0-4	1-1	0	0	0	3	9	2	3	0	4	22
05	Green, Blair		4-6	2-3	1-2	2	5	7	1	11	1	0	1	3	31
12	Paschal, Amanda	*	8-14	1-2	1-2	1	4	5	3	18	3	2	0	0	37
14	Wyatt, Tatyana		1-2	0-0	2-3	0	0	0	0	4	0	0	0	1	14
32	Roper, Jaida	*	3-5	1-1	0-0	1	3	4	3	7	3	4	0	2	21
03	McKinney, KeKe		0-4	0-2	1-2	1	5	6	4	1	1	2	0	0	30
15	Patterson, Chasity		5-9	0-2	2-2	0	2	2	4	12	1	2	0	1	20
34	King, Emma		0-5	0-2	0-0	0	1	1	0	0	0	0	0	1	12
44	Cole, Nae Nae		0-1	0-0	0-0	1	1	2	1	0	0	0	0	0	13
	Team					0	4	4							
	Totals		25-55	4-16	8-12	6 2	25 3	31	19	62	11	13	1	12	200
1st	- FG %: 5-14 35.7% 3FG %: 1-3 33.3% FT %: 0-0 0.0%	2nd: 10-15 1-4 2-3	66.7% 25.0% 66.7%	3rd: 4-12 1-4 4-6	33.3% 25.0% 66.7%	4th:	6-14 1-5 2-3	20	.9% .0% .7%	Game	e: 25- 4- 8-	16	45.5% 25.0% 66.7%		Deadball ebounds

Mizzou 47 • 5-16, 2-6 SEC

			Total	3-Ptr		Rel	ooun	ds							
	Player		FG-FGA	FG-FGA	FT-FTA	Off	Def	Tot	PF	TP	Α	TO	Blk	Stl	Min
13	Schuchts, Hannah	*	0-2	0-2	0-0	0	1	1	1	0	0	1	2	0	16
22	Roundtree, Jordan	*	2-4	0-1	0-0	1	5	6	2	4	0	0	0	0	21
23	Smith, Amber	*	5-15	0-3	2-2	3	4	7	3	12	0	5	0	1	32
24	Chavis, Jordan	*	1-5	1-4	0-0	0	2	2	1	3	1	3	0	1	27
33	Blackwell, Aijha	*	5-13	0-4	7-10	2	7	9	2	17	2	4	2	3	38
10	Green, Nadia		0-2	0-0	0-0	1	0	1	2	0	2	1	0	1	16
11	Troup, Haley		0-1	0-1	0-0	1	1	2	0	0	2	1	0	0	16
12	Brown, Elle		0-0	0-0	0-0	0	0	0	1	0	0	0	0	0	4
43	Frank, Hayley		2-7	1-3	6-6	2	5	7	3	11	0	4	0	1	30
	Team					1	2	3				1			
	Totals		15-49	2-18	15-18	11	27	38	15	47	7	20	4	7	200
1	st - FG %: 2-8 25.0% 2nd: 3FG %: 0-4 0.0% FT %: 3-4 75.0%	4-17 0-4 2-2	23.5% 0.0% 100.0%	3rd: 5-15 1-6 3-4	33.3% 16.7% 75.0%	4th:	4-9 1-4 7-8	2	4.4% 5.0% 7.5%	Game	2: 15- 2- 15-	18	30.6% 11.1% 83.3%		Deadbal Sebound

Officials: Cameron Inouye, Frank Steratoe, Eric Baker Technical fouls: Kentucky-None. Mizzou-None.

Score by periods	1st	2nd	3rd	4th	Total
Kentucky	11	23	13	15	62
Mizzou	7	10	14	16	47

Largest lead - UK by 21 3rd-02:28, MU-W by 5 1st-07:17.
UK led for 35:03. MU-W led for 04:30. Game was tied for 00:27

| In Off 2nd Fast | Points | Paint T/O Chance Break Bencl UK | 22 | 21 | 3 | 8 | 13 | MU-W | 22 | 7 | 6 | 6 | 11 |

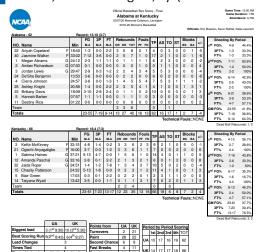
Score tied - 0 times.

Notables: UK started the second quarter on a 9-0 run and put together a dominating performance in the quarter on both sides of the ball ... The Wildcats held the Tigers without a field from 9:14 in the first quarter to 6:31 in the second quarter, which is 12:43 without a field goal ... Senior guard Amanda Paschal scored a career high 18 points in the game with five rebounds and three assists. This was the first time in her career that Blair Green has led UK in rehounds.

22

KENTUCKY 66, ALABAMA 62 - FINAL

Feb. 6, 2020 • Lexington, Ky. (Memorial Coliseum)



<u> LIVESTATS</u>

Notables: The Wildcats had 18 assists in the game, which was a season high for assists in an SEC game ... The Wildcats only committed six turnovers in the game, which tied a season-low ... UK had seven blocks in the game, which tied a season-high in blocks and was the most in an SEC game for UK this season ... Kentucky has now won nine straight games against Alabama ... Ogechi Anyagaligbo scored first for UK for the first time this season.

21

KENTUCKY 62, FLORIDA 70 - FINAL

Feb. 2, 2020 • Lexington, Ky. (Memorial Coliseum)

NC	ZAA						F	l Baske lorida 20 Meme 019-20 V	at F	Kent	ucky	,				Offic	ists: T	ina Napier, Lu	Game I Atter	Fime: 6:00 i Duration: 2: ndance: 5,0
loric	da - 70		Re	cord: 1	2-10 (3-	6)														
				FG	3P	FT	Re	boun	is I	Foul	ТР	ΔS	то	ST	Blo	cks	+/-	Sho	oting By I	Period
NO.	. Name		Min	M-A	M-A	M-A	OR	DR T	OT I	PF F		АЗ	10	31	BS	BA	*/*	1 st FG%	4-11	36.4%
12		F	28:51	5-6	0-0	2-5	5			3 4		0	1	3	1	0	21	3PT		0.0%
1	Kiara Smith	G	29:42	2-5	0-0	4-6	3			3 7	8	5	5	0	0	0	5	FT%	1-2	50%
3	Lavender Brigg		39:14	7-20	3-7	1-3	4			1 5	18	6	7	0	0	0	10	2nd FG%		14.3%
	Kristina Moore	G	14:56	0-1	0-1	3-4	0			2 2	3	1	1	0	0	0	0	3PT		20.0%
	Nina Rickards	G	27:12	4-8	2-3	2-2	1			3 1	12	3	3	0	1	0	7	FT%	5-8	62.5%
	Faith Dut		11:09	0-1	0-0	0-0	1	0		2 (0	0	0	0	0	1	-13	3rd FG%	8-13	61.5%
	Emanuely de C	Diverra	19:59	1-3	0-1	4-6	1			1 5	6	1	1	0	0	0	8	3PT		60.0%
	Ariel Johnson		11:23	0-1	0-1	2-4	0			4 3		1	1	0	0	0	2	FT%	5-7	71.4%
22	Brylee Bartram		17:34	3-7	3-7	0-0	0			2 (0	3	0	0	0	0	4th FG%	8-14	57.1%
Tear							2		3		0	_	2					3PT	s 4-6	66.7%
Tota	nis			22-52	8-20	18-30	17	28 4	5 2	22 2	70	17	24	3	2	1	8	FT%	7-13	53.8%
											Ter	hnic	al Fo	uls:	Coa	ch 1 ^s	1:22	GM FG%		42.3%
																		3PT		40.0%
Centu	ucky - 62		Re	cord: 1	7-4 (6-3 1 3P) FT	Re	houn	de l	Foul					Bid	ncks				60.0% ounds: 10,
NO.	. Name		Min	FG M-A	3P M-A	FT M-A	OR	DR T	от	PF F	TF	_		ST	BS	BA	4/-	Sho 1st FG%	i Ball Reb bting By I 5-15	ounds: 10, Period 33.3%
NO.	. Name Tatyana Wyatt	F	Min 14:20	FG M-A 0-4	3P M-A 0-2	FT M-A 1-2	OR O	DR T	от 1	PF F	TF 1	0	0	0	0	BA 1	-6	Sho 1 st FG% 3PT	ti Ball Reb oting By I 5-15 6 0-4	ounds: 10, Period 33.3% 0.0%
NO. 14 1	Name Tatyana Wyatt Sabrina Haines	G	Min 14:20 18:02	FG M-A 0-4 2-6	3P M-A 0-2 0-1	FT M-A 1-2 1-2	OR 0 3	DR T	OT 1	5 : 5 :	1 1 5	0 2	0 2	0	0	1 1	-6 -6	Sho 1 st FG% 3PT%	5-15 6 0-4 7-10	ounds: 10, Period 33.3% 0.0% 70%
NO. 14 1 5	Name Tatyana Wyatt Sabrina Haines Blair Green	G G	Min 14:20 18:02 20:39	FG M-A 0-4 2-6 0-6	3P M-A 0-2 0-1 0-3	FT M-A 1-2 1-2 0-0	0 3 1	DR T	or 1 4	5 : 5 : 3 :	1 1 5 0	0 2 0	0 2 1	0 0	0 0	1 1 0	-6 -6 1	Sho 1 st FG% 3PT' FT% 2 nd FG%	5-15 6 0-4 7-10	ounds: 10, Period 33.3% 0.0% 70% 38.5%
NO. 14 1 5	Name Tatyana Wyatt Sabrina Haines Blair Green Amanda Pasch	G G nal G	Min 14:20 18:02 20:39 34:20	FG M-A 0-4 2-6 0-6 1-2	3P M-A 0-2 0-1 0-3 0-0	FT M-A 1-2 1-2 0-0 2-5	0 3 1 2	DR T	0T 1 4 2	5 : 5 : 3 : 3 :	1 5 0 4	0 2 0 2	0 2 1 2	0 0 3	0 0 0 0	1 1 0 0	-6 -6 1 -1	Dea Sho 1** FG% 3PT* FT% 2**d FG% 3PT*	bting By I 5-15 6 0-4 7-10 5-13 6 1-3	ounds: 10, Period 33.3% 0.0% 70% 38.5% 33.3%
NO. 14 1 5 12 32	Name Tatyana Wyatt Sabrina Haines Blair Green Amanda Pasch Jaida Roper	G nal G	Min 14:20 18:02 20:39 34:20 36:05	FG M-A 0-4 2-6 0-6 1-2 5-13	3P M-A 0-2 0-1 0-3 0-0 1-3	FT M-A 1-2 1-2 0-0 2-5 4-8	0 3 1 2	DR T	or 1 4 2 8	5 : 5 : 3 : 3 :	1 5 0 4 15	0 2 0 2	0 2 1 2	0 0 3 1	0 0 0	1 1 0 0	-6 -6 1 -1	Dea Sho 1 ⁸¹ FG% 3PT% FT% 2 nd FG% 3PT' FT%	bting By I 5-15 6 0-4 7-10 5-13 1-3	ounds: 10, Period 33.3% 0.0% 70% 38.5% 33.3% 33.3%
NO. 14 1 5 12 32 3	Name Tatyana Wyatt Sabrina Haines Blair Green Amanda Pasch Jaida Roper KeKe McKinne	G G G	Min 14:20 18:02 20:39 34:20 36:05 24:14	FG M-A 0-4 2-6 0-6 1-2 5-13 3-5	3P M-A 0-2 0-1 0-3 0-0 1-3 1-3	FT M-A 1-2 1-2 0-0 2-5 4-8 1-2	OR 0 3 1 2 1 3	DR T	0T 1 4 2 8 5 4	5 : 5 : 3 : 4 : 4 :	1 5 0 4 15 8	0 2 0 2 1	0 2 1 2 1 3	0 0 3 1 1	0 0 0 0 0 1	BA 1 1 0 0 0 0 0 0	-6 -6 1 -1 -7	Sho 1st FG% 3PT% 2nd FG% 3PT FT% 3PT FT%	bting By I 5-15 6 0-4 7-10 5-13 1-3 1-3	ounds: 10, Period 33.3% 0.0% 70% 38.5% 33.3% 50.0%
NO. 14 1 5 12 32 3 15	Name Tatyana Wyatt Sabrina Haines Blair Green Amanda Pasch Jaida Roper KeKe McKinne Chasity Patters	G G G G G G G G G G G G G G G G G G G	Min 14:20 18:02 20:39 34:20 36:05 24:14 29:02	FG M-A 0-4 2-6 0-6 1-2 5-13 3-5 9-19	3P M-A 0-2 0-1 0-3 0-0 1-3 1-3 1-7	FT M-A 1-2 1-2 0-0 2-5 4-8 1-2 6-8	OR 0 3 1 2 1 3 0	DR T 1 1 1 6 4 1 0	OT 1 4 2 8 5 4 4 0 0	5 : 5 : 3 : 4 : 4 : 4 : 5	TF 1 5 0 4 15 8 25	0 2 0 2 1 1	0 2 1 2 1 3 3	0 0 0 3 1 1	0 0 0 0 0 1	8A 1 1 0 0 0 0	-6 -6 1 -1 -7 -8 -7	Sho 1** FG% 3PT% 2** FG% 3PT FT% 3** FG% 3PT	bling By I 5-15 6 0-4 7-10 5-13 1-3 7-14 16 1-6	Period 33.3% 0.0% 70% 38.5% 33.3% 33.3% 50.0% 16.7%
NO. 14 1 5 12 32 3 15 21	Name Tatyana Wyatt Sabrina Haines Blair Green Amanda Pasch Jaida Roper KeKe McKinne Chasity Patters Ogechi Anyags	G G G G G G G G G G G G G G G G G G G	Min 14:20 18:02 20:39 34:20 36:05 24:14 29:02 19:19	FG M-A 0-4 2-6 0-6 1-2 5-13 3-5 9-19 2-2	3P M-A 0-2 0-1 0-3 0-0 1-3 1-3 1-7 0-0	FT M-A 1-2 1-2 0-0 2-5 4-8 1-2 6-8 0-0	0R 0 3 1 2 1 3 0	DR T 1 1 1 6 4 1 0 1	OT 1 4 2 8 5 4 0 1 1	5 3 4 3 4 4 3 4 1 1 1	1 5 5 4 4 15 8 8 25 4	0 2 0 2 1 1 2 0	0 2 1 2 1 3 3	0 0 0 3 1 1 4	0 0 0 0 0 1 0	8A 1 1 0 0 0 0 0	-6 -6 1 -1 -7 -8 -7 -2	Dea Sho 1st FG% 3PT% FT% 2nd FG% 3PT FT% 3rd FG% 3PT FT%	bing By i 5-15 6 0.4 7-10 5-13 1-3 1-3 1-16 2-4	Period 33.3% 0.0% 70% 38.5% 33.3% 50.0% 16.7% 50%
NO. 14 1 5 12 32 3 15 21 44	Name Tatyana Wyatt Sabrina Haines Blair Green Amanda Pasch Jaida Roper KeKe McKinne Chasity Patters Ogechi Anyags Nae Nae Cole	G G G G G G G G G G G G G G G G G G G	Min 14:20 18:02 20:39 34:20 36:05 24:14 29:02 19:19 01:20	FG M-A 0-4 2-6 0-6 1-2 5-13 3-5 9-19 2-2 0-0	3P M-A 0-2 0-1 0-3 0-0 1-3 1-7 0-0 0-0	FT M-A 1-2 1-2 0-0 2-5 4-8 1-2 6-8 0-0 0-0	0R 0 3 1 2 1 3 0 0	DR T 1 1 1 6 4 1 0 1	0T 1 4 2 8 5 4 0 1	5 3 4 3 4 3 4 3 1 1 1 1 1 1 1 1 1 1 1 1 1	1 1 5 0 4 15 8 25 4 0 0	0 2 0 2 1 1 2 0	0 2 1 2 1 3 3 2 0	0 0 0 3 1 1 4 0	0 0 0 0 0 1 0 0	8A 1 1 0 0 0 0 0 0	-6 -6 1 -1 -7 -8 -7 -2 0	Dea Sho 1st FG% 3PT* E7% 2nd FG% 3PT* FT% 3rd FG% 3PT* FT% 4th FG%	bing By i 5-15 6 0.4 7-10 5-13 1-3 7-14 16 1-6 2-4 5-16	Period 33.3% 0.0% 70% 38.5% 33.3% 50.0% 16.7% 50% 31.3%
NO. 14 1 5 12 32 3 15 21 44 34	Name Tatyana Wyatt Sabrina Haines Blair Green Amanda Pasch Jaida Roper KeKe McKinne Chasity Patters Nae Nae Cole Emma King	G G G G G G G G G G G G G G G G G G G	Min 14:20 18:02 20:39 34:20 36:05 24:14 29:02 19:19	FG M-A 0-4 2-6 0-6 1-2 5-13 3-5 9-19 2-2	3P M-A 0-2 0-1 0-3 0-0 1-3 1-3 1-7 0-0	FT M-A 1-2 1-2 0-0 2-5 4-8 1-2 6-8 0-0	0R 0 3 1 2 1 3 0 0 0	DR T 1 1 1 6 4 1 0 1 0 0	0T 1 4 4 2 8 8 5 4 0 0 1 0 0	5 3 4 3 4 4 3 4 1 1 1	1 1 5 0 4 15 8 25 4 0 0 0 0 0 0	0 2 0 2 1 1 2 0	0 2 1 2 1 3 3 2 0	0 0 0 3 1 1 4	0 0 0 0 0 1 0	8A 1 1 0 0 0 0 0	-6 -6 1 -1 -7 -8 -7 -2	Dear Sho 1st FG% 3PT' FT% 2nd FG% 3PT' FT% 3rd FG% 3PT' FT% 4th FG% 3PT'	bting By I 5-15 6 0-4 7-10 5-13 1-3 1-3 7-14 1-6 2-4 5-16 1-7	punds: 10, Period 33.3% 0.0% 70% 38.5% 33.3% 50.0% 16.7% 50% 31.3%
NO. 14 1 5 12 32 3 15 21 44 34 Tear	Name Tatyana Wyatt Sabrina Haines Blair Green Amanda Pasch Jaida Roper KeKe McKinne Chasity Patters Ogechi Anyags Nae Nae Cole Emma King	G G G G G G G G G G G G G G G G G G G	Min 14:20 18:02 20:39 34:20 36:05 24:14 29:02 19:19 01:20	FG M-A 0-4 2-6 0-6 1-2 5-13 3-5 9-19 2-2 0-0 0-1	3P M-A 0-2 0-1 0-3 0-0 1-3 1-7 0-0 0-0 0-1	FT M-A 1-2 1-2 0-0 2-5 4-8 1-2 6-8 0-0 0-0	0R 0 3 1 2 1 3 0 0 0 0	DR T 1 1 1 6 4 1 0 1 0 0	1 1 4 4 2 2 8 8 5 5 4 4 0 0 0 0 0 0 0 0 0 0 0 0 0 0 0 0	5 : 5 : 3 : 4 : 4 : 4 : 1 : 1 : 1 : 0 : 1	TF 1 5 5 1 0 4 15 8 25 4 0 0 0 0	0 2 0 2 1 1 2 0 0	0 2 1 2 1 3 3 2 0 0	0 0 0 3 1 1 4 0 0	0 0 0 0 0 1 0 0 0	BA 1 1 0 0 0 0 0 0 0	-6 -6 1 -1 -7 -8 -7 -2 0 -4	Dear	bting By I 5-15 6 0-4 7-10 5-13 1-3 1-3 7-14 1-6 2-4 5-16 1-7 5-10	punds: 10, Period 33.3% 0.0% 70% 38.5% 33.3% 50.0% 16.7% 50% 31.3% 14.3%
NO. 14 1 5 12 32 3 15 21 44 34	Name Tatyana Wyatt Sabrina Haines Blair Green Amanda Pasch Jaida Roper KeKe McKinne Chasity Patters Ogechi Anyags Nae Nae Cole Emma King	G G G G G G G G G G G G G G G G G G G	Min 14:20 18:02 20:39 34:20 36:05 24:14 29:02 19:19 01:20	FG M-A 0-4 2-6 0-6 1-2 5-13 3-5 9-19 2-2 0-0	3P M-A 0-2 0-1 0-3 0-0 1-3 1-7 0-0 0-0 0-1	FT M-A 1-2 1-2 0-0 2-5 4-8 1-2 6-8 0-0 0-0	0R 0 3 1 2 1 3 0 0 0 0	DR T 1 1 1 6 4 1 0 1 0 0	1 1 4 4 2 2 8 8 5 5 4 4 0 0 0 0 0 0 0 0 0 0 0 0 0 0 0 0	5 3 4 3 4 3 4 3 1 1 1 1 1 1 1 1 1 1 1 1 1	TF 1 5 5 1 0 4 15 8 25 4 0 0 0 0	0 2 0 2 1 1 2 0 0 0	0 2 1 2 1 3 3 2 0 0	0 0 0 3 1 1 4 0 0	0 0 0 0 0 1 0 0 0 0	BA 1 1 0 0 0 0 0 0 0 0	-6 -6 1 -1 -7 -8 -7 -2 0 -4	Sho Sho 1st FG% 3PT' FT% 2nd FG% 3PT' FT% 3rd FG% 3PT' FT% 4th FG% 3PT' FT% GM FG%	bling By I 5-15 6 0-4 7-10 5-13 1-3 7-14 1-3 7-14 1-3 5-16 1-7 5-10 1-7 1-7 1-7 1-7 1-7 1-7 1-7 1-7	punds: 10, Period 33.3% 0.0% 70% 38.5% 33.3% 50.0% 16.7% 50% 31.39 14.39 50% 37.9%
NO. 14 1 5 12 32 3 15 21 44 34 Tear	Name Tatyana Wyatt Sabrina Haines Blair Green Amanda Pasch Jaida Roper KeKe McKinne Chasity Patters Ogechi Anyags Nae Nae Cole Emma King	G G G G G G G G G G G G G G G G G G G	Min 14:20 18:02 20:39 34:20 36:05 24:14 29:02 19:19 01:20	FG M-A 0-4 2-6 0-6 1-2 5-13 3-5 9-19 2-2 0-0 0-1	3P M-A 0-2 0-1 0-3 0-0 1-3 1-7 0-0 0-0 0-1	FT M-A 1-2 1-2 0-0 2-5 4-8 1-2 6-8 0-0 0-0	0R 0 3 1 2 1 3 0 0 0 0	DR T 1 1 1 6 4 1 0 1 0 0	1 1 4 4 2 2 8 8 5 5 4 4 0 0 0 0 0 0 0 0 0 0 0 0 0 0 0 0	5 : 5 : 3 : 4 : 4 : 4 : 1 : 1 : 1 : 0 : 1	TF 1 5 5 1 0 4 15 8 25 4 0 0 0 0	0 2 0 2 1 1 2 0 0 0	0 2 1 2 1 3 3 2 0 0	0 0 0 3 1 1 4 0 0	0 0 0 0 0 1 0 0 0 0	BA 1 1 0 0 0 0 0 0 0 0	-6 -6 1 -1 -7 -8 -7 -2 0 -4	Dead Shoot S	bling By I Self Reb S	punds: 10, Period 33.39 0.09 709 38.59 33.39 50.09 16.79 509 31.39 14.39 50.99 15.09 15.09
NO. 14 1 5 12 32 3 15 21 44 34 Tear	Name Tatyana Wyatt Sabrina Haines Blair Green Amanda Pasch Jaida Roper KeKe McKinne Chasity Patters Ogechi Anyags Nae Nae Cole Emma King	G G G G G G G G G G G G G G G G G G G	Min 14:20 18:02 20:39 34:20 36:05 24:14 29:02 19:19 01:20	FG M-A 0-4 2-6 0-6 1-2 5-13 3-5 9-19 2-2 0-0 0-1	3P M-A 0-2 0-1 0-3 0-0 1-3 1-7 0-0 0-0 0-1	FT M-A 1-2 1-2 0-0 2-5 4-8 1-2 6-8 0-0 0-0	0R 0 3 1 2 1 3 0 0 0 0	DR T 1 1 1 6 4 1 0 1 0 0	1 1 4 4 2 2 8 8 5 5 4 4 0 0 0 0 0 0 0 0 0 0 0 0 0 0 0 0	5 : 5 : 3 : 4 : 4 : 4 : 1 : 1 : 1 : 0 : 1	TF 1 5 5 1 0 4 15 8 25 4 0 0 0 0	0 2 0 2 1 1 2 0 0 0	0 2 1 2 1 3 3 2 0 0	0 0 0 3 1 1 4 0 0	0 0 0 0 0 1 0 0 0 0	BA 1 1 0 0 0 0 0 0 0 0	-6 -6 1 -1 -7 -8 -7 -2 0 -4	Dear	d Ball Reb oting By I 5-15 6 0-4 7-10 5-13 1-3 7-14 1-6 2-4 5-16 1-7 5-16 1-7 5-16 1-7 5-16 1-7 5-16 1-7 1-7 1-7 1-7 1-7 1-7 1-7	ounds: 10, Period 33.39 0.09 709 38.59 33.39 50.09 16.79 509 31.39 14.39 57.99 15.09 15.09 15.09 15.09 15.09
NO. 14 1 5 12 32 3 15 21 44 34 Tear	Name Tatyana Wyatt Sabrina Haines Blair Green Amanda Pasch Jaida Roper KeKe McKinne Chasity Patters Ogechi Anyags Nae Nae Cole Emma King	G G G G G G G G G G G G G G G G G G G	Min 14:20 18:02 20:39 34:20 36:05 24:14 29:02 19:19 01:20 02:39	FG M-A 0-4 2-6 0-6 1-2 5-13 3-5 9-19 2-2 0-0 0-1	3P M-A 0-2 0-1 0-3 0-0 1-3 1-7 0-0 0-0 0-1	FT M-A 1-2 1-2 0-0 2-5 4-8 1-2 6-8 0-0 0-0 0-0	0R 0 3 1 2 1 3 0 0 0 0	DR T 1 1 1 6 4 1 0 1 0 0 15 1	00T 11 44 22 88 55 44 00 11 00 00 22	PF F 5 : 5 : 3 : 1 : 1 : 1 : 1 : 1 : 1 : 1 : 1 : 1	TF 1 5 5 1 0 4 15 8 25 4 0 0 0 0	0 2 0 2 1 1 2 0 0 0	0 2 1 2 1 3 3 2 0 0	0 0 0 3 1 1 4 0 0	0 0 0 0 0 1 0 0 0 0	BA 1 1 0 0 0 0 0 0 0 0	-6 -6 1 -1 -7 -8 -7 -2 0 -4	Dear	d Ball Reb oting By I 5-15 6 0-4 7-10 5-13 1-3 7-14 1-6 2-4 5-16 1-7 5-16 1-7 5-16 1-7 5-16 1-7 5-16 1-7 1-7 1-7 1-7 1-7 1-7 1-7	punds: 10, Period 33.39 0.09 709 38.59 33.39 50.09 16.79 509 31.39 14.39 50.99 15.09 15.09
NO. 14 1 5 12 32 3 15 21 44 34 Tear	Name Tatyana Wyatt Sabrina Haines Blair Green Amanda Päsch Jaida Roper KeKe McKinne Chasity Patters Ogechi Anyaga Nae Nae Cole Emma King m	G G G G G G G G G G G G G G G G G G G	Min 14:20 18:02 20:39 34:20 36:05 24:14 29:02 19:19 01:20 02:39	FG M-A 0-4 2-6 0-6 1-2 5-13 3-5 9-19 2-2 0-0 0-1 22-58	3P M-A 0-2 0-1 0-3 0-0 1-3 1-7 0-0 0-0 0-1 3-20	FT M-A 1-2 1-2 0-0 2-5 4-8 1-2 6-8 0-0 0-0 0-0	0R 0 3 1 2 1 3 0 0 0 0	DR T	07 1 4 4 2 8 8 5 4 4 0 0 1 1 0 0 2 2 7	5 : 5 : 3 : 4 : 1 : 1 : 1 : 1 : 1 : 1 : 1 : 1 : 1	TF 1 1 5 5 1 0 0 1 1 5 8 8 1 2 5 1 4 1 0 0 0 0 1 1 6 6 2	0 2 0 2 1 1 1 2 0 0 0 0 0 8 8 T	0 2 1 2 1 3 3 2 0 0	0 0 0 3 1 1 4 0 0 0	0 0 0 0 0 1 0 0 0 0 0 0 0 0 0 0 0 0 0 0	8A 1 1 0 0 0 0 0 0 0 0 0 0	-6 -6 1 -1 -7 -8 -7 -2 0 -4	Dear	d Ball Reb oting By I 5-15 6 0-4 7-10 5-13 1-3 7-14 1-6 2-4 5-16 1-7 5-16 1-7 5-16 1-7 5-16 1-7 5-16 1-7 1-7 1-7 1-7 1-7 1-7 1-7	ounds: 10, Period 33.39 0.09 709 38.59 33.39 50.09 16.79 509 31.39 14.39 57.99 15.09 15.09 15.09 15.09 15.09
NO. 14 1 5 12 32 3 15 21 44 34 Tear Tota	Name Tatyana Wyatt Sabrina Haines Blair Green Amanda Pasch Jaida Roper KeKe McKinne Chasily Patters Ogechi Anyags Nae Nae Cole Emma King mills Jest Lead	G G G G G G G G G G G G G G G G G G G	Min 14:20 18:02 20:39 34:20 36:05 24:14 29:02 19:19 01:20 02:39	FG M-A 0-4 2-6 0-6 1-2 5-13 3-5 9-19 2-2 0-0 0-1 22-58	3P MA 0-2 0-1 0-3 0-0 1-3 1-7 0-0 0-0 0-1 3-20	FT M-A 1-2 1-2 0-0 2-5 4-8 1-2 6-8 0-0 0-0 0-0	0R 0 3 1 2 1 3 0 0 0 0	1 1 1 1 6 4 1 1 0 0 0 15 15 15 16 16 16 16 16 16 16 16 16 16 16 16 16	0T 1 4 4 2 8 8 5 5 4 4 4 0 0 1 1 0 0 0 2 2 7 1	5 : 5 : 3 : 4 : 4 : 4 : 1 : 1 : 1 : 1 : 1 : 1 : 1	TF 1 1 5 5 1 0 0 1 1 5 8 8 1 2 5 1 4 1 0 0 0 0 1 1 6 6 2	0 2 0 2 1 1 1 2 0 0 0 0 1 8 T	0 2 1 2 1 3 3 2 0 0 0 14	0 0 0 3 1 1 4 0 0 0	85 0 0 0 0 0 0 1 0 0 0 0 0 0 0 0 0 0 0 0	8A 1 1 0 0 0 0 0 0 0 0 0 0 2 4s::N	-6 -6 1 -1 -7 -8 -7 -2 0 -4	Dear	d Ball Reb oting By I 5-15 6 0-4 7-10 5-13 1-3 7-14 1-6 2-4 5-16 1-7 5-16 1-7 5-16 1-7 5-16 1-7 5-16 1-7 1-7 1-7 1-7 1-7 1-7 1-7	ounds: 10, Period 33.39 0.09 709 38.59 33.39 50.09 16.79 509 31.39 14.39 57.99 15.09 15.09 15.09 15.09 15.09
NO. 14 1 5 12 32 3 15 21 44 34 Tear Tota	Name Tatyana Wyati Sabrina Haines Blair Green Amanda Pasch Jaida Roper KeKe McKinne Chasity Patters Nae Nae Cole Emma King m gest lead 1 1 1 1 1 1 1 1 1	G G G G G G G G G G G G G G G G G G G	Min 14:20 18:02 20:39 34:20 36:05 24:14 29:02 19:19 01:20 02:39	FG M-A 0-4 2-6 0-6 1-2 5-13 3-5 9-19 2-2 0-0 0-1 22-58	3P MA 0-2 0-1 0-3 0-0 1-3 1-7 0-0 0-0 0-1 3-20 Points Turne Paint	FT M-A 1-2 1-2 0-0 2-5 4-8 1-2 6-8 0-0 0-0 15-27 s from wers	0R 0 3 1 2 1 3 0 0 0 0 2 12	1 1 1 6 4 1 0 1 0 0 0 1 15 : UF 16 26	OT 1 1 4 4 2 8 8 5 4 4 0 0 1 1 0 0 0 2 2 7 1 UK	5 : 5 : 5 : 5 : 5 : 6 : 6 : 6 : 6 : 6 :	TF 1 1 5 0 0 0 0 1 1 62 1 1 62	0 2 0 2 1 1 1 2 0 0 0 0 0 1 8 T	0 2 1 2 1 3 3 2 0 0 0 14 echn	0 0 0 3 1 1 4 0 0 0 0 0 ical	0 0 0 0 0 0 1 0 0 0 0 0 0 0 0 0 0 0 0 0	8A 1 1 0 0 0 0 0 0 0 0 0 0 0 0	-6 -6 1 -1 -7 -8 -7 -2 0 -4	Dear	d Ball Reb oting By I 5-15 6 0-4 7-10 5-13 1-3 7-14 1-6 2-4 5-16 1-7 5-16 1-7 5-16 1-7 5-16 1-7 5-16 1-7 1-7 1-7 1-7 1-7 1-7 1-7	ounds: 10, Period 33.39 0.09 709 38.59 33.39 50.09 16.79 509 31.39 14.39 57.99 15.09 15.09 15.09 15.09 15.09
NO. 14 1 5 12 32 3 15 21 44 34 Tear Tota	Name Tatyana Wyatt Sabrina Haines Biair Green Amanda Pasch Jaida Roper Kerke McKimne Chassiy Patters Ogechi Anyaga Nae Nae Cole Emma King The Cole Cole Cole The Cole Cole The	G G G G G G G G G G G G G G G G G G G	Min 14:20 18:02 20:39 34:20 36:05 24:14 29:02 19:19 01:20 02:39	FG M-A 0-4 2-6 0-6 1-2 5-13 3-5 9-19 2-2 0-0 0-1 22-58	3P MA 0-2 0-1 0-3 0-0 1-3 1-3 1-7 0-0 0-0 0-1 3-20 Points Turno Paint Secon	FT M-A 1-2 1-2 0-0 2-5 4-8 1-2 6-8 0-0 0-0 15-27 15-27 as from weers	0 0 3 1 2 1 3 0 0 0 0 2 1 1 2	1 1 1 6 4 1 0 1 0 0 0 15 15 16 16 15 15 15 16 15 16 15 16 15 16 15 16 15 16 15 16 15 16 15 16 15 16 15 16 15 16 15 16 15 16 16 15 16 16 15 16 16 15 16 16 16 16 16 16 16 16 16 16 16 16 16	OT 1 1 4 4 2 2 8 8 5 4 4 0 0 1 1 0 0 2 2 7 1 UK 25 34 14	5 : 5 : 5 : 5 : 5 : 6 : 6 : 6 : 6 : 6 :	TF 1 1 5 1 0 0 1 1 5 8 8 1 2 5 1 0 0 0 0 0 1 6 6 2	0 2 0 2 1 1 1 2 0 0 0 0 0 1 8 T	0 2 1 2 1 3 3 2 0 0 0 14 echn	0 0 0 3 1 1 4 0 0 0 0 0 ical	0 0 0 0 0 0 1 0 0 0 0 0 0 0 0 0 0 0 0 0	8A 1 1 0 0 0 0 0 0 0 0 0 0 0 0	-6 -6 1 -1 -7 -8 -7 -2 0 -4	Dear	d Ball Reb oting By I 5-15 6 0-4 7-10 5-13 1-3 7-14 1-6 2-4 5-16 1-7 5-16 1-7 5-16 1-7 5-16 1-7 5-16 1-7 1-7 1-7 1-7 1-7 1-7 1-7	ounds: 10, Period 33.39 0.09 709 38.59 33.39 50.09 16.79 509 31.39 14.39 57.99 15.09 15.09 15.09 15.09 15.09
NO. 14 1 5 12 32 3 15 21 44 34 Tear Tota	Name Tatyana Wyati Sabrina Haines Blair Green Amanda Pasch Jaida Roper KeKe McKinne Chasity Patters Nae Nae Cole Emma King m gest lead 1 1 1 1 1 1 1 1 1	G G G G G G G G G G G G G G G G G G G	Min 14:20 18:02 20:39 34:20 36:05 24:14 29:02 19:19 01:20 02:39	FG M-A 0-4 2-6 0-6 1-2 5-13 3-5 9-19 2-2 0-0 0-1 22-58	3P MA 0-2 0-1 0-3 0-0 1-3 1-3 1-7 0-0 0-0 0-1 3-20 Points Turno Paint Secon	FT M-A 1-2 1-2 1-2 1-2 1-2 1-2 1-2 1-2 1-2 1-2	0 0 3 1 2 1 3 0 0 0 0 2 1 1 2	1 1 1 6 4 1 0 1 0 0 0 1 15 : UF 16 26	OT 1 1 4 4 2 8 8 5 4 4 0 0 1 1 0 0 0 2 2 7 1 UK	5 : 5 : 5 : 5 : 5 : 5 : 5 : 5 : 5 : 5 :	TF 1 1 5 0 0 0 0 1 1 62 1 1 62	0 2 0 2 1 1 1 2 0 0 0 0 0 0 1 1 1 1 2 1 1 1 1	0 2 1 2 1 3 3 2 0 0 0 0 14 Helphonechin	0 0 0 3 1 1 4 0 0 0 0 0 ical	88 0 0 0 0 0 0 0 0 0 0 0 0 0 0 0 0 0 0	8A 1 1 0 0 0 0 0 0 0 0 0 0 0 0 0 0 0 0 0	-6 -6 1 -1 -7 -8 -7 -2 0 -4	Dear	d Ball Reb oting By I 5-15 6 0-4 7-10 5-13 1-3 7-14 1-6 2-4 5-16 1-7 5-16 1-7 5-16 1-7 5-16 1-7 5-16 1-7 1-7 1-7 1-7 1-7 1-7 1-7	ounds: 10, Period 33.39 0.09 709 38.59 33.39 50.09 16.79 509 31.39 14.39 57.99 15.09 15.09 15.09 15.09 15.09

ELIVESTATS

Notables: Kentucky started the fourth quarter on a 5-0 run and got its lead to eight at 51-43 with 7:31 to play but Florida finished the game on a 27-11 run to secure the win ... The Wildcats scored 25 points off Florida turnovers and have scored 20 or more points off turnovers in 17 games this season ... Junior guard Chasity Patterson scored a career-high 25 points ... UK's three 3PFG made was its fewest all season.

23

KENTUCKY 85, ARKANSAS 103 - FINAL

Feb. 9, 2020 • Fayetteville, Ark. (Bud Walton Arena)

NC44						Ke	ntuc to Bud	ketbal ky a Wato Wom	n Are	rkar na, Fa	1SBS syette	3				Office	late O		Sentner, Kare		aration: 1 dance: 5,
Kentucky - 85		Re	cord: 1	8-5 (7-4)												Ome	Mark: D	00 N	amener, Name	n Presso,	Laura Mo
nemocky - 60			FG	3P	FT	Re	ebou	ınds	Fo	uls				_	Blo	cks		Г	Shootin	ng By P	eriod
NO. Name		Min	M-A	M-A	M-A	OR	DR	TOT	PF	FD	TP	AS	то	ST	BS	BA	+/-	1	st FG%	9-17	52.9
3 KeKe McKinn	ey F	31:21	1-3	1-2	0-0	1	3	4	3	1	3	0	0	1	4	0	-14	П	3PT%	3-5	60.0
21 Ogechi Anyac	galigbo F	10:04	1-2	0-0	0-0	2	2	4	1	0	2	1	0	0	0	0	2	П	FT%	0.0	0
1 Sabrina Haine	s G	33:37	2-7	2-4	0-0	1	0	1	1	1	6	2	1	2	0	1	-10	2	nd FG%	6-16	37.5
10 Rhyne Howar	d G	26:06	7-21	1-10	5-7	0	3	3	4	6	20	2	3	2	0	0	-15	Г	3PT%	0.7	0.0
32 Jaida Roper	G	35:05	4-9	1-4	0-0	0	3	3	4	2	9	6	0	0	0	0	-14	П	FT%	2.2	100
14 Tatyana Wyat	t	11:50	3-3	0-0	0-2	0	1	1	2	2	6	0	2	0	0	0	-7	2	rd FG%	6-17	35.3
15 Chasity Patter	rson	26:41	11-18	5-7	5-5	1	3	4	4	3	32	1	1	1	0	2	-14	ľ	3PT%	3.8	37.5
5 Blair Green		06:51	1-3	0-2	0-0	0	1	1	1	0	2	1	0	1	0	0	0	П	FT%	4-8	50
12 Amanda Pasc	chal	18:25	1-2	1-1	2-2	0	0	0	3	3	5	0	0	0	0	0	-18		th FG%	10.18	55.6
Team			•	•	•	2	0	2			0		0					Г	3PT%	5.10	50.0
Totals			31-68	11-30	12-16	7	16	23	23	18	85	13	7	7	4	3	-18	П	FT%	6-6	100
						_						Te	chn	ical	Eoul	s::N	ONE	G	M FG%	31.68	45.6
														· cui	. 00		0112	Т	3PT%	11-30	36.7
																			FT%	12-16	75.0
Arkansas - 103		Re		9-5 (7-4)	CT	De	hav	ndo	Eas	ula					ВI	aka		_		Ball Reb	
Arkansas - 103 NO. Name		Re	FG M-A	9-5 (7-4) 3P M-A	FT M-A		bou		For	uls FD	TP	AS	то	ST	Blo	cks BA	+/-	[,		all Reb	eriod
	as F	Min	FG	3P							TP	AS 0	TO	ST			+/-	1	Shootin	ng By P	eriod 57.1
NO. Name		Min 24:52	FG M-A	3P M-A	M-A	OR	DR	тот	PF	FD	•••	0 2			BS	ВА		1	Shootin	ng By P	57.1 75.0
NO. Name 24 Taylah Thoma	e G	Min 24:52 33:02	FG M-A 5-6	3P M-A 0-0	M-A 3-3	on 2	DR 5	тот	PF 2	FD 4	13	0	1	0	88	0	12	ľ	Shootin st FG% 3PT%	8-14 3-4	57.1 75.0
NO. Name 24 Taylah Thoma 2 Alexis Tolefre	e G	Min 24:52 33:02 35:37	FG M-A 5-6 9-15	3P M-A 0-0 5-10	M-A 3-3 7-7	0R 2 0	5 7	7 7	2 0	4 7 1 4	13	0 2 5 3	1 3 1 3	0 1 1 0	0 1 0 0	0 1	12 15	ľ	Shootin *I FG% 3PT% FT%	8-14 3-4 0-0	57.1 75.0 0 41.2
NO. Name 24 Taylah Thoma 2 Alexis Tolefre 23 Amber Ramin	e G ez G gee G	Min 24:52 33:02 35:37 29:01	FG M-A 5-6 9-15 3-6	3P M-A 0-0 5-10 2-4	M-A 3-3 7-7 0-0	0 0 0	5 7 4	7 7 4	2 0 2	4 7 1	13 30 8	0 2 5 3	1 3 1 3 2	0 1 1 0 0	0 1 0 0 0	0 1 0	12 15 10	ľ	Shootin st FG% 3PT% FT% and FG%	8-14 3-4 0-0 7-17	57.1 75.0 41.2 42.9
NO. Name 24 Taylah Thoms 2 Alexis Tolefre 23 Amber Ramin 33 Chelsea Dung	e G ez G gee G	Min 24:52 33:02 35:37 29:01	FG M-A 5-6 9-15 3-6 8-12	3P M-A 0-0 5-10 2-4 4-4	M-A 3-3 7-7 0-0 4-4	0 0 0	5 7 4 4	7 7 4 5	2 0 2 3	4 7 1 4	13 30 8 24	0 2 5 3	1 3 1 3	0 1 1 0	0 1 0 0	0 1 0	12 15 10 15	2	Shootin of FG% 3PT% FT% and FG% 3PT%	8-14 3-4 0-0 7-17 3-7	57.1 75.0 0 41.2 42.9 66.7
NO. Name 24 Taylah Thoms 2 Alexis Tolefre 23 Amber Ramin 33 Chelsea Dung 43 Makayla Dani	e G ez G gee G els G	Min 24:52 33:02 35:37 29:01 25:18	FG M-A 5-6 9-15 3-6 8-12 3-7	3P M-A 0-0 5-10 2-4 4-4 1-1	M-A 3-3 7-7 0-0 4-4 2-4	0R 2 0 0 1	5 7 4 4 2	7 7 4 5 2	2 0 2 3	4 7 1 4 3	13 30 8 24 9 9	0 2 5 3	1 3 1 3 2 2	0 1 1 0 0 1	0 1 0 0 0 0	0 1 0 1 1	12 15 10 15 13	2	Shooting FG% 3PT% FT% apT% FG% 3PT% FT%	8-14 3-4 0-0 7-17 3-7 2-3	57.1 75.0 0 41.2 42.9 66.7
NO. Name 24 Taylah Thoms 2 Alexis Tolefre 23 Amber Ramin 33 Chelsea Dung 43 Makayla Dani 0 ATyanna Gau 4 Erynn Barnum 52 Rokia Doumbi	e G ez G gee G els G ulden n	Min 24:52 33:02 35:37 29:01 25:18 14:42 06:33 19:58	FG M-A 5-6 9-15 3-6 8-12 3-7 3-6 0-1 2-4	3P M-A 0-0 5-10 2-4 4-4 1-1 1-1 0-0 1-1	M-A 3-3 7-7 0-0 4-4 2-4 2-3	0 0 1 0 1 0	5 7 4 4 2 2 2 3	7 7 7 4 5 2 2 3	2 0 2 3 3 0 4	7 1 4 3 0 0	13 30 8 24 9 0 5	0 2 5 3 3 5 0	1 3 1 3 2 2 1	0 1 1 0 0 1 0	0 1 0 0 0 0 1	0 1 0 1 1 1 1 0	12 15 10 15 13 5 -3	2	Shooting FG% SPT% FT% SPT% FF% FT% FF% FF% FF% FF% FF% FF% FF% F	8-14 3-4 0-0 7-17 3-7 2-3 12-16	97.1 75.0 0 41.2 42.9 66.7 75.0
NO. Name 24 Taylah Thoms 2 Alexis Tolefre 23 Amber Ramin 33 Chelsea Dung 43 Makayla Dani 0 A'Tyanna Gai 4 Erynn Barnum 52 Rokis Doumb 10 Kiara Wiliams	e G ez G gee G els G ulden n ist	Min 24:52 33:02 35:37 29:01 25:18 14:42 06:33 19:58 08:35	FG M-A 5-6 9-15 3-6 8-12 3-7 3-6 0-1 2-4 2-2	3P M-A 0-0 5-10 2-4 4-4 1-1 1-1 0-0 1-1	M-A 3-3 7-7 0-0 4-4 2-4 2-3 0-0 0-0 1-1	0 0 0 1 0 0 1 0 0	5 7 4 4 2 2 2 2 3 0	7 7 4 5 2 2 3 3	2 0 2 3 3 3 4 1	4 7 1 4 3 3 0 1	13 30 8 24 9 0 5	0 2 5 3 3 5 0 1	1 3 1 3 2 2 1 0	0 1 1 0 0 1 0 1	0 1 0 0 0 0 1 0	0 1 0 1 1 1 0 0 0	12 15 10 15 13 5 -3 13 9	3	Shooting FG% SPT% FT% SPT% FT% FG% SPT% FT% SPT% SPT% SPT% SPT% SPT% SPT% SPT% SP	8-14 3-4 0-0 7-17 3-7 2-3 12-16 5-5	97.1 75.0 0 41.2 42.9 66.7 75.0 100.0
NO. Name 24 Taylah Thoma 2 Alexis Tolefre 23 Amber Ramin 33 Chelsea Dung 43 Makayla Dani 0 ATyanna Gau 4 Erynn Barnum 52 Rokia Doumb 10 Kiara Williams 13 Grayce Spang	e Gez Gez Gels Gulden	Min 24:52 33:02 35:37 29:01 25:18 14:42 06:33 19:58 08:35 01:11	FG M-A 5-6 9-15 3-6 8-12 3-7 3-6 0-1 2-4 2-2 0-0	3P M-A 0-0 5-10 2-4 4-4 1-1 1-1 0-0 1-1 0-0 0-0	M-A 3-3 7-7 0-0 4-4 2-4 2-3 0-0 0-0 1-1 0-0	0 0 0 1 0 0 1 0 0	5 7 4 4 2 2 2 3 0	7 7 7 4 5 2 2 2 3 3 0	2 0 2 3 3 3 4 1	4 7 1 4 3 3 0 0 1 0	13 30 8 24 9 0 5 5	0 2 5 3 5 0 1 0	1 3 1 3 2 2 1 0 0	0 1 1 0 0 1 0 1 0	0 1 0 0 0 0 1 0 1	0 1 0 1 1 1 1 0 0 0	12 15 10 15 13 5 -3 13 9	3	Shootin st FG% 3PT% FT% and FG% 3PT% FT% rd FG% 3PT% FT% FT%	8-14 3-4 0-0 7-17 3-7 2-3 12-16 5-5 4-4	97.1 75.0 0 41.2 42.9 66.7 75.0 100.0 66.7
NO. Name 24 Taylah Thoma 2 Alexis Tolefre 23 Amber Ramin 30 Chelsea Dung 43 Makayla Dani 0 ATyanna Ga. 4 Erynn Barnum 52 Rokia Doumb 10 Kiara Williams 13 Grayce Spang 25 Destinee Obe	e Gez Gez Gels Gulden	Min 24:52 33:02 35:37 29:01 25:18 14:42 06:33 19:58 08:35	FG M-A 5-6 9-15 3-6 8-12 3-7 3-6 0-1 2-4 2-2	3P M-A 0-0 5-10 2-4 4-4 1-1 1-1 0-0 1-1	M-A 3-3 7-7 0-0 4-4 2-4 2-3 0-0 0-0 1-1	0R 2 0 0 1 0 0 1 0 0 0 0	5 7 4 4 2 2 2 3 0 0	7 7 4 5 2 2 3 3 0 0 0 0	2 0 2 3 3 3 4 1	4 7 1 4 3 3 0 1	13 30 8 24 9 9 0 5 5 0	0 2 5 3 3 5 0 1	1 3 1 3 2 2 1 0 0	0 1 1 0 0 1 0 1	0 1 0 0 0 0 1 0	0 1 0 1 1 1 0 0 0	12 15 10 15 13 5 -3 13 9	3	Shootin FG% 3PT% FT% ad FG% 3PT% FT% d FG% 3PT% FT% sh FG%	8-14 3-4 0-0 7-17 3-7 2-3 12-16 5-5 4-4 8-12	97.1 75.0 0 41.2 42.9 66.7 75.0 100.0 66.7 60.0
NO. Name 24 Taylah Thoms 2 Alexis Toletre 23 Amber Ramin 3 Chelsea Dung 43 Makayla Dani 0 A'Tyanna Gat 4 Erynn Barnun 10 Kiara Wiliams 10 Kiara Wiliams 13 Grayce Span; 25 Destinee Obe	e Gez Gez Gels Gulden	Min 24:52 33:02 35:37 29:01 25:18 14:42 06:33 19:58 08:35 01:11	FG M-A 5-6 9-15 3-6 8-12 3-7 3-6 0-1 2-4 2-2 0-0 0-0	3P M-A 0-0 5-10 2-4 4-4 1-1 1-1 0-0 1-1 0-0 0-0	M-A 3-3 7-7 0-0 4-4 2-4 2-3 0-0 0-0 1-1 0-0 0-0	0R 2 0 0 1 0 0 1 0 0 0 2	5 7 4 4 2 2 2 2 3 0 0 0 2	7 7 4 5 2 2 3 3 0 0 0 0 4	2 0 2 3 3 3 0 4 1 0 0	7 1 4 3 3 0 0 1 0 0 0	13 30 8 24 9 9 0 5 5 0 0	0 2 5 3 3 5 0 1 0 0	1 3 1 3 2 2 1 0 0 0	0 1 1 0 0 1 0 0 0	85 0 1 0 0 0 0 1 0 1 0 0	BA 0 1 0 1 1 1 1 0 0 0 0 0 0 0	12 15 10 15 13 5 -3 13 9 1	3'	Shootin st FG% 3PT% FT% and FG% 3PT% FT% d FG% 3PT% FT% st FG% 3PT% st FG% 3PT%	8-14 3-4 0-0 7-17 3-7 2-3 12-16 5-5 4-4 8-12 3-5	97.1 75.0 0 41.2 42.9 66.7 75.0 100.0 66.7 60.0 86.7
NO. Name 24 Taylah Thoma 2 Alexis Tolefre 23 Amber Ramin 30 Chelsea Dung 43 Makayla Dani 0 ATyanna Ga. 4 Erynn Barnum 52 Rokia Doumb 10 Kiara Williams 13 Grayce Spang 25 Destinee Obe	e Gez Gez Gels Gulden	Min 24:52 33:02 35:37 29:01 25:18 14:42 06:33 19:58 08:35 01:11	FG M-A 5-6 9-15 3-6 8-12 3-7 3-6 0-1 2-4 2-2 0-0	3P M-A 0-0 5-10 2-4 4-4 1-1 1-1 0-0 1-1 0-0 0-0	M-A 3-3 7-7 0-0 4-4 2-4 2-3 0-0 0-0 1-1 0-0	0R 2 0 0 1 0 0 1 0 0 0 0	5 7 4 4 2 2 2 3 0 0	7 7 4 5 2 2 3 3 0 0 0 0	2 0 2 3 3 3 0 4 1 0 0	4 7 1 4 3 3 0 0 1 0	13 30 8 24 9 9 0 5 5 0	0 2 5 3 5 0 1 0	1 3 1 3 2 2 1 0 0	0 1 1 0 0 1 0 1 0	0 1 0 0 0 0 1 0 1	0 1 0 1 1 1 1 0 0 0	12 15 10 15 13 5 -3 13 9	3'	Shootin st FG% 3PT% FT% and FG% 3PT% FT% d FG% 3PT% FT% st FG% 3PT% FT%	8-14 3-4 0-0 7-17 3-7 2-3 12-16 5-5 4-4 8-12 3-5 13-15	eriod 57.1 75.0 0 41.2 42.9 66.7 75.0 100.0 100.0 66.7 60.0 88.7
NO. Name 24 Taylah Thoms 2 Alexis Toletre 23 Amber Ramin 3 Chelsea Dung 43 Makayla Dani 0 A'Tyanna Gat 4 Erynn Barnun 52 Rokis Doumb 10 Kiara Wiliams 13 Grayce Span; 25 Destinee Obe Team	e Gez Gez Gels Gulden	Min 24:52 33:02 35:37 29:01 25:18 14:42 06:33 19:58 08:35 01:11	FG M-A 5-6 9-15 3-6 8-12 3-7 3-6 0-1 2-4 2-2 0-0 0-0	3P M-A 0-0 5-10 2-4 4-4 1-1 1-1 0-0 1-1 0-0 0-0	M-A 3-3 7-7 0-0 4-4 2-4 2-3 0-0 0-0 1-1 0-0 0-0	0R 2 0 0 1 0 0 1 0 0 0 2	5 7 4 4 2 2 2 2 3 0 0 0 2	7 7 4 5 2 2 3 3 0 0 0 0 4	2 0 2 3 3 3 0 4 1 0 0	7 1 4 3 3 0 0 1 0 0 0	13 30 8 24 9 9 0 5 5 0 0	0 2 5 3 3 5 0 1 0 0	1 3 1 3 2 2 2 1 0 0 0 0 1 1	0 1 1 0 0 1 0 1 0 0 0 4	85 0 1 0 0 0 0 1 0 1 0 0	BA 0 1 0 1 1 1 1 0 0 0 0 0 0 0	12 15 10 15 13 5 -3 13 9 1 0	3'	Shootin st FG% 3PT% FT% and FG% 3PT% FT% d FG% 3PT% FT% sth FG% 3PT% SPT% SPT% SPT% SPT% SPT% SPT% SPT% S	9 By P 8-14 3-4 0-0 7-17 3-7 2-3 12-16 5-5 4-4 8-12 3-5 13-15 35-59	97.10 57.11 75.0 0 41.2 42.9 96.7 75.0 100.0 100.0 66.7 60.0 86.7 59.3
NO. Name 24 Taylah Thoms 2 Alexis Toletre 23 Amber Ramin 3 Chelsea Dung 43 Makayla Dani 0 A'Tyanna Gat 4 Erynn Barnun 52 Rokis Doumb 10 Kiara Wiliams 13 Grayce Span; 25 Destinee Obe Team	e Gez Gez Gez Gez Gez Gez Gez Gez Gez Ge	Min 24:52 33:02 35:37 29:01 25:18 14:42 06:33 19:58 08:35 08:31 01:11	FG M-A 5-6 9-15 3-6 8-12 3-7 3-6 0-1 2-4 2-2 0-0 0-0	3P M-A 0-0 5-10 2-4 4-4 1-1 1-1 0-0 1-1 0-0 0-0	M-A 3-3 7-7 0-0 4-4 2-4 2-3 0-0 0-0 1-1 0-0 0-0	0R 2 0 0 1 0 0 1 0 0 0 2	5 7 4 4 2 2 2 2 3 0 0 0 2	7 7 4 5 2 2 3 3 0 0 0 0 4	2 0 2 3 3 3 0 4 1 0 0	7 1 4 3 3 0 0 1 0 0 0	13 30 8 24 9 9 0 5 5 0 0	0 2 5 3 3 5 0 1 0 0	1 3 1 3 2 2 2 1 0 0 0 0 1 1	0 1 1 0 0 1 0 1 0 0 0 4	85 0 1 0 0 0 0 1 0 1 0 0	BA 0 1 0 1 1 1 1 0 0 0 0 0 0 0 0	12 15 10 15 13 5 -3 13 9 1 0	3'	Shootin at FG% 3PT% FT% and FG% 3PT% FT% dd FG% 3PT% FT% SPT% FT% shift FG% 3PT% FT% SPT% FT% SPT% FT%	9 By P 8-14 3-4 0-0 7-17 3-7 2-3 12-16 5-5 4-4 8-12 3-5 13-15 35-59 14-21	97.00 57.1 75.0 0 41.2 42.9 96.7 75.0 100.0 100.0 66.7 60.0 86.7 59.3 66.7
NO. Name 24 Taylah Thomz 2 Alexis Telefter 23 Amber Ramin 33 Chelsea Dun, 43 Makayla Dani 0 A'Tyanna Gai. 4 Erynn Barnun 10 Kara Wilsan 10 Kara Wilsan 10 Kara Wilsan 25 Destinee Obe Team Totals	e Gez Gez Gebe Gez Gebe Gez Gebe Gebe Ge	Min 24:52 33:02 35:37 29:01 25:18 14:42 06:33 19:58 01:11 01:11	FG M-A 5-6 9-15 3-6 8-12 3-7 3-6 0-1 2-4 2-2 0-0 0-0	3P M-A 0-0 5-10 2-4 4-4 1-1 1-1 0-0 1-1 0-0 0-0	M-A 3-3 7-7 0-0 4-4 2-4 2-3 0-0 0-0 1-1 0-0 0-0	0R 2 0 0 1 0 0 1 0 0 0 2 6	5 7 4 4 2 2 2 2 3 0 0 0 2	7 7 4 5 2 2 3 3 0 0 0 0 4	2 0 2 3 3 3 0 4 1 0 0	7 1 4 3 3 0 0 1 0 0 23	13 30 8 24 9 9 0 5 5 0 0	0 2 5 3 3 5 0 1 0 0 0	1 3 1 3 2 2 2 1 0 0 0 0 1 1	0 1 1 0 0 1 0 0 1 0 0 0 4	85 0 1 0 0 0 1 0 1 0 0 0 7	BA 0 1 0 1 1 1 1 0 0 0 0 0 0 0 0	12 15 10 15 13 5 -3 13 9 1 0	3'	Shootin at FG% 3PT% FT% and FG% 3PT% FT% dd FG% 3PT% FT% SPT% FT% shift FG% 3PT% FT% SPT% FT% SPT% FT%	9 By P 8-14 3-4 0-0 7-17 3-7 2-3 12-16 5-5 4-4 8-12 3-5 13-15 35-59 14-21 19-22	97.00 57.1 75.0 0 41.2 42.9 96.7 75.0 100.0 100.0 66.7 60.0 86.7 59.3 66.7
NO. Name 24 Taylah Thoma 2 Alexis Telefre 23 Amber Ramin 33 Chelsea Dung 43 Makayla Dari 0 A'Tyanna Gau 4 Erynn Baru 52 Rokia Doumb 10 Kiara Wilfams 13 Grayce Span 13 Grayce Span Totals Biggest lead	e Gez Gez Gez Gez Gez Gez Gez Gez Gez Ge	Min 24:52 33:02 35:37 29:01 25:18 14:42 06:33 19:58 01:11 01:11	FG M-A 5-6 9-15 3-6 8-12 3-7 3-6 0-1 2-4 2-2 0-0 0-0 35-59	3P M-A 0-0 5-10 2-4 4-4 1-1 1-1 0-0 1-1 0-0 0-0 14-21	M-A 3-3 7-7 0-0 4-4 2-4 2-3 0-0 0-0 1-1 0-0 0-0	0R 2 0 0 1 0 0 1 0 0 0 0 2 6	5 7 4 4 2 2 2 3 0 0 0 2 31	7 7 7 4 5 2 2 3 3 0 0 0 4 37 AR	2 0 2 3 3 3 0 4 1 0 0	7 1 4 3 3 0 0 1 0 0 23	13 30 8 24 9 9 0 5 5 0 0 103	0 2 5 3 3 5 0 1 0 0 0 Te	1 3 1 3 2 2 1 0 0 0 0 1 1 14 echn	0 1 1 0 0 1 0 1 0 0 0 4	85 0 1 0 0 0 1 0 1 0 0 0 7	BA 0 1 0 1 1 1 1 0 0 0 0 0 0 0 0	12 15 10 15 13 5 -3 13 9 1 0	3'	Shootin at FG% 3PT% FT% and FG% 3PT% FT% dd FG% 3PT% FT% SPT% FT% shift FG% 3PT% FT% SPT% FT% SPT% FT%	9 By P 8-14 3-4 0-0 7-17 3-7 2-3 12-16 5-5 4-4 8-12 3-5 13-15 35-59 14-21 19-22	97.10 57.1 75.0 0 41.2 42.9 96.7 75.0 100.0 100.0 66.7 60.0 86.7 59.3 96.7 86.4
NO. Name 24 Taylah Thomz 2 Alexis Tolefer 23 Amber Radissi Tolefer 33 Chelsea Dung 33 Chelsea Dung 43 Makayla Dari 0 A'Tyanna Gai 4 Erynn Baru 52 Rokia Doumb 10 Karar Williams 13 Grayce Span; 25 Destinee Obe Team Totals Biggest lead Best Scoring Run	e e Gezz Gezz Gegez Geges Gelek Gulden n in	Min 24:52 33:02 35:37 29:01 25:18 14:42 06:33 19:58 01:11 01:11	FG M-A 5-6 9-15 3-6 8-12 3-7 3-6 12-4 2-2 0-0 0-0 35-59 F51) T16 F	3P M-A 0-0 5-10 2-4 4-4 1-1 1-1 0-0 1-1 0-0 0-0 14-21	MA 3-3 7-7 0-0 4-4 2-3 0-0 0-0 1-1 0-0 0-0 19-22	0R 2 0 0 1 0 0 1 0 0 0 2 6	5 7 4 4 2 2 2 3 0 0 0 2 31	7 7 7 4 5 2 2 3 3 0 0 0 0 4 37 AR 13 36	PF 2 0 2 3 3 3 0 4 1 0 0 0	7 1 4 3 3 0 0 1 0 0 23	13 30 8 24 9 9 0 5 5 0 0 0 103	0 2 5 3 3 5 0 1 1 0 0 0 Te	1 3 1 3 2 2 1 0 0 0 0 1 1 14 echnoriod 3rd	0 1 1 0 0 1 0 1 0 0 0 4 4 4th	85 0 1 0 0 0 0 1 0 0 0 0 1 0 0 0 0 7 7 8 7 8 7 8 7 8 7 8 7 8 7 8 7	BA 0 1 0 1 1 1 1 0 0 0 0 0 0 0 0	12 15 10 15 13 5 -3 13 9 1 0	3'	Shootin at FG% 3PT% FT% and FG% 3PT% FT% dd FG% 3PT% FT% SPT% FT% shift FG% 3PT% FT% SPT% FT% SPT% FT%	9 By P 8-14 3-4 0-0 7-17 3-7 2-3 12-16 5-5 4-4 8-12 3-5 13-15 35-59 14-21 19-22	97.00 57.1 75.0 0 41.2 42.9 96.7 75.0 100.0 100.0 66.7 60.0 86.7 59.3 66.7
NO. Name 24 Taylah Thoma 2 Alexis Tolefre 23 Amber Ramin 33 Chelsea Dung 43 Makayla Dari 0 A'Tyanna Gau 4 Erynn Baru 15 Rokia Doumb 10 Kiara William 13 Grayce Span 25 Destinee Obe Team Totals Biggest lead Best Scoring Run Lead Changes	e e G G ez G ez G G ez G G ez G G ez G G elek G G delek G G delek G G delek G G delek G G elek G G ez	Min 24:52 33:02 35:37 29:01 25:18 14:42 06:33 19:58 01:11 01:11	FG M-A 5-6 9-15 3-6 8-12 3-7 3-6 0-1 2-4 2-2 0-0 0-0 35-59 F51) T 16) F	3P M-A 0-0 5-10 2-4 4-4 1-1 1-1 0-0 1-1 0-0 0-0 0-0 14-21	MA 3-3 7-7 0-0 4-4 2-4 2-3 0-0 0-0 19-22 rom rrs	0 0 0 0 0 0 0 0 0 0 0 0 0 0 0 0 0 0 0	5 7 4 4 2 2 2 3 0 0 0 0 2 31	7 7 4 5 2 2 3 3 0 0 0 4 37 AR 13 36 14	PF 2 0 2 3 3 3 0 4 1 0 0 0	7 1 4 3 3 0 0 1 0 0 23	13 30 8 24 9 9 0 5 5 0 0 0 103	0 2 5 3 3 5 0 1 1 0 0 0 Te	1 3 1 3 2 2 1 0 0 0 0 1 1 14 echnoriod 3rd	0 1 1 0 0 1 0 1 0 0 0 4	85 0 1 0 0 0 1 0 1 0 0 0 7 7 8 7	BA 0 1 0 1 1 1 1 0 0 0 0 0 0 0 0	12 15 10 15 13 5 -3 13 9 1 0	3'	Shootin at FG% 3PT% FT% and FG% 3PT% FT% dd FG% 3PT% FT% SPT% FT% shift FG% 3PT% FT% SPT% FT% SPT% FT%	9 By P 8-14 3-4 0-0 7-17 3-7 2-3 12-16 5-5 4-4 8-12 3-5 13-15 35-59 14-21 19-22	97.10 57.1 75.0 0 41.2 42.9 96.7 75.0 100.0 100.0 66.7 60.0 86.7 59.3 96.7 86.4
NO. Name 24 Taylah Thomz 2 Alexis Tolefer 23 Amber Radissi Tolefer 33 Chelsea Dung 33 Chelsea Dung 43 Makayla Dari 0 A'Tyanna Gai 4 Erynn Baru 52 Rokia Doumb 10 Karar Williams 13 Grayce Span; 25 Destinee Obe Team Totals Biggest lead Best Scoring Run	e e Gezz Gezz Gegez Geges Gelek Gulden n in	Min 24:52 33:02 35:37 29:01 25:18 14:42 06:33 19:58 01:11 01:11	FG M-A 5-6 9-15 3-6 8-12 3-7 3-6 0-1 2-4 2-2 0-0 0-0 35-59 F51) T 16) F F	3P M-A 0-0 5-10 2-4 4-4 1-1 1-1 0-0 1-1 0-0 0-0 14-21	MA 3-3 7-7 0-0 4-4 2-4 2-3 0-0 0-0 19-22 rom rrs	0 0 0 1 0 0 0 0 2 6	5 7 4 4 2 2 2 3 0 0 0 2 31	7 7 7 4 5 2 2 3 3 0 0 0 0 4 37 AR 13 36	2 0 2 3 3 3 0 4 1 0 0	7 1 4 3 3 0 0 1 0 0 23	13 30 8 24 9 9 0 5 5 0 0 0 103	0 2 5 3 3 5 0 1 0 0 0 Te	1 3 1 3 2 2 1 0 0 0 0 1 1 14 schn	0 1 1 0 0 1 0 1 0 0 0 4 4 4th	85 0 1 0 0 0 0 1 0 0 0 0 1 0 0 0 0 7 7 8 7 8 7 8 7 8 7 8 7 8 7 8 7	BA 0 1 0 1 1 1 1 0 0 0 0 0 0 0 0	12 15 10 15 13 5 -3 13 9 1 0	3'	Shootin at FG% 3PT% FT% and FG% 3PT% FT% dd FG% 3PT% FT% SPT% FT% shift FG% 3PT% FT% SPT% FT% SPT% FT%	9 By P 8-14 3-4 0-0 7-17 3-7 2-3 12-16 5-5 4-4 8-12 3-5 13-15 35-59 14-21 19-22	97.10 57.1 75.0 0 41.2 42.9 96.7 75.0 100.0 100.0 66.7 60.0 86.7 59.3 96.7 86.4

DIVESTATS

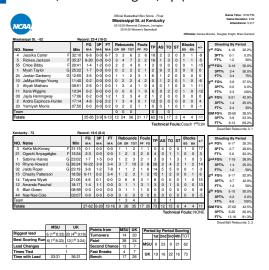
Notables: Arkansas went 14-of-21 from 3 in the game, which was the most 3s UK has allowed in a game this season ... UK went 11-of-30 from 3 in the game marking the 11th time this season that the Wildcats have hit 10 or more 3s ... Arkansas scored 103 points in the game, which is the most points UK has allowed in a game this season ... Junior guard Chasity Patterson scored a career-best 32 points in the game.



24

KENTUCKY 73, MISSISSIPPI STATE 62 - FINAL

Feb. 16, 2020 • Lexington, Ky. (Memorial Coliseum)



25

KENTUCKY 94, OLE MISS 52 - FINAL

Feb. 20, 2020 • Oxford, Miss. (Pavilion at Ole Miss)

					U			erDeri				1160							Game Dr	
								ky ε											Attend	
NC44					02/20/							d, Mis	8.							
						20	19-20	Wome	n's E	laske	tball							sel McConnett.		
Sentucky - 94		_		20-5 (9-4)											0	HICURE	s: Mich	sei Nocomes,	Laura Morr	s, bay
Kentucky - 94		He	FG.	3P	FT	ь.	bou	- 4-	E-	uls	_		_	_	DI.	cks	_	Charl	ing By Pi	-14
NO. Name		Min	M.A	M.A	M-A		DB			FD	TP	AS	TO	ST	BIC	RA	45-	at FG%	7.19	36.
3 KeKe McKinne	w F		1-3	1-1	0-0	3	3	6	2	0	3	2	0	0	0	0	28	3PT%	2.6	33
21 Ogechi Anyaga			2-3	0-0	0-0	2	4	6	2	0	4	1	0	1	0	0	25	FT%	2.6	10
			5-11	3-6	2-2				2			2								
1 Sabrina Haines			8-11	1-2	4-4	1	6	7	2	5	15 21	0	1	1	0	0	23 25	2nd FG%	7-16	43
10 Rhyne Howard 32 Jaida Roper	i 6		3-8	0-2	4-4		2	2	1	6	10	6	1	2	0	1	27	3PT%	2-5	40
	G		4-7	1-1		0	0	1	2	0	9	0	1	0	1			FT%	2-2	10
14 Tatyana Wyatt 5 Blair Green		15:08	4-7	2-2	0-0		2	2	2	0	10	0	1	1	0	0	12	3 rd FG%	10-16	62.
						0												3PT%	4-7	57.
12 Amanda Pasci		23:01	3-5 5-12	1-2	0-0 3-4	0	3	3	1 2	0	7 15	6	0	1	0	0	28 17	FT%	7-8	87.
15 Chasity Patter	son																	4th FG%	11-18	61
34 Emma King		09:40	0-4	0-1	0-0	0	0	0	3	0	0	1	0	1	0	2	6	3PT%	3-5	60
Team						4	2	6			0		0					FT%	2-2	10
Totals			35-69	11-23	13-14	13	27	40	19	16	94	23	8	12	3	3	42	GM FG%	35-69	50
										Т	echi	nical	Fou	le:H	laine	e and	d3:33	3PT%	11-23	47
										•		cu			iui rc		0.00	FT%	13-14	92
NO. Name		Min	M-A	M-A	M-A	OR	DR 1	TOT	PF	FD				٠.	BS	BA	+/-	1st FG%	4.9	44
32 Iyanla Kitchen	s F	21:52	2-3	0-0	0-0	0	2	2	2	0	4	0	1	0	2	0	-23	3PT%	2-6	33.
2 Mimi Reid	G	38:46	4-10	0-1	4-4	0	2	2	4	4	12	4	7	0	0	1	-43	FT%	0.2	
20 Jayla Alexandi	er G	33:07	2-9	1-2	7-8	0	1	1	0	7	12	3	0	1	0	1	-35	2nd FG%	3-12	25
21 Taylor Smith	G	39:32	1-6	0-2	4-6	0	8	8	4	4	6	1	4	0	0	0	-40	3PT%	0.1	0
31 Deja Cage	G	23:01	4-11	3-6	0-0	0	2	2	3	0	11	1	5	0	0	0	-24	FT%	2-2	10
13 Dominique Bar	nks	18:08	1-5	0-0	3-4	4	2	6	4	2	5	0	3	2	1	0	-19	3rd FG%	4-13	30
44 Torri Lewis		12:25	0-1	0-1	0-0	0	0	0	0	0	0	0	0	1	0	0	-16	3PT%	1,2	50
11 Tootie Rankin		13:09	1-2	0-0	0-0	1	1	2	0	1	2	0	0	0	0	1	-10	FT%	10-10	10
Team						1	2	3			0		1					ath FG%	4:13	30
Totals			15-47	4-12	18-22	6	20	26	17	18	52	9	21	4	3	3	-42	3PT%	1/3	33
			_							_	Ŧ				02	- 000	d3:33	FT%	6-8	7
											reci	nnica	ai Fo	uis:	Smit	n 2"	3:33	GM FG%	15.47	31
																		3PT%	4.12	33
																		FT%	18-22	81.
																			Ball Reb	
Ī	UK	OM	٦.			_	_		_									Dean		
Biggest lead	45 (4 th 1:52)			Points fi		U		OM	P				riod							
				urnove	rs	3		7	١F	1	ist 2	nd	3rd	th	TOT					
	15(2 nd 9:00)	7(1 st 8:1		Paint		2		20	١,	ıĸ	18	18	31	27	94					
Lead Changes	1			Second				1	Ľ	,r.	10	10	31	E.F	54					
Times Tied	1			ast Bre	aks			0	1	м	10	8	19	15	52					
Time with Lead	33:18	05:10	_ E	Bench		4	1	7	۱۲	red	10	0	10	10	02					

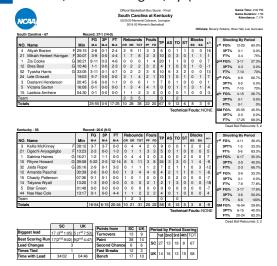
🚍 LIVESTATS

Notables: Kentucky held Mississippi State to just nine first-quarter points which was a season-low in first-quarter points for the Bulldogs and tied the lowest they have scored in any quarter this season ... Howard surpassed 1,000 career points in the game becoming the second-fastest player in program history to reach 1,000 career points. Valerie Still accomplished 1,000 points in 44 games ... This was the 54th win for Kentucky over a ranked foe under Matthew Mitchell.

26

KENTUCKY 58, SOUTH CAROLINA 67 - FINAL

Feb. 23, 2020 • Lexington, Ky. (Memorial Coliseum)



EVENTATS

Notables: Kentucky shot 50.7 percent from the field, the third time this season that the Wildcats have made at least half their shots and the first time against an SEC opponent ... Kentucky went 11 of 23 (.478) from the 3-point line in the game and has hit 10 or more 3s in 12 games this season ... Kentucky dominated the rebounding 40-26, leading to a 13-1 edge in second-chance points ... UK is 3-0 when five or more players score in double figures this season.

27

KENTUCKY 88, GEORGIA 77 - FINAL

Feb. 27, 2020 • Lexington, Ky. (Memorial Coliseum)

NK	'AA						Geo	rgia : Memoria 9-20 Wo	at K	enti	Lexin	,			Official	e: Eric	Drest	on. Julie Knomm	Game D Atten	me: 7:00 l aration: 1: fance: 4,1
3eor	gia - 77		В	cord: 1							_				_					
				FG	3P	FT		unds		ouls	TP	AS	то	ST	Blo		+/-		ing By P	
	. Name		Min	M-A	M-A		OR DI		PF			-	-			BA		1st FG%	8-15	53.39
3	Stephanie Pau		F 15:07	0-3	0-0	0-2	1 3		1	2	0	2	3	0	1	2	3	3PT%	2-2	100.09
14			31:05	7-15		7-8	3 5	8	2	5	22	0	2	0	1	0	4	FT%	2-4	509
1	Chloe Chapm		3 13:18		0-0	0-0	0 1	- 1	1	0	2	2	0	0	0	0	-8	2 nd FG%	9-16	56.39
2	Gabby Conna			5-13	4-4	0-0	0 5	- 5	3	3	14	3	1	1	1	1	-13	3PT%	3-3	100.09
11	Maya Caldwei		31:18	8-13	0-1	2-2	1 2	3	1	1	18	2	2	1	0	0	-10	FT%	5-6	83.39
21	Shaniya Jones		19:00		2-2	0-0	0 2		2	0	10	0	3	0	0	0	3	ard FG%	5-15	33.39
20	Jordan Isaacs		20:00	2-2	0-0	0-2	3 2	- 5	2	2	4	0	0	1	1	0	-12	3PT%	1-2	50.01
22	Malury Bates		06:23	0-0	0-0	0-0	0 1	1	3	0	0	0	2	0	0	0	-11	FT%	3-6	501
10	Caitlin Hose		10:00	0-0	0-0	0-0	0 0	0	1	0	0	1	1	0	0	0	-3	4th FG%	7.13	53.89
12	Kaila Hubbard		11:53	2-3	0-0	1-2	2 1	3	1	1	5	1	0	0	0	0	-4	3PT%	1-1	100.09
35	Javvn Nichols	on	02:32	0-0	0-0	2-4	0 0	0	0	2	2	0	1	0	0	0	-4	FT%	2.4	509
Tear	m						2 0	- 2	т		0		0					GM FG%	29,59	49.29
Tota				29-59	7-8	12-20	12 2	34	17	16	77	11	15	3	4	3	-11	SPT%	7.8	87.51
1012	115			25'0	110	12-20	12 24	. 34	17	10	II				Foul			591% FT%	12.20	60.09
NO.	. Name		Min	M-A	M-A	M-A	on	DR TO		7 10	TF	AS	то	SI	85	CKS BA	+/-	1st FG%	ing By P 8-18	44.4
3	KeKe McKinn	my	25:01	3-6	2-3	0-0	2	1 3	ŧ	1 1	8	1	1	0	1	0	20	3PT%	5-9	55.69
21	Ogechi Anyag	aliobo	19:29	5-8	0-0	0-0	2	2 4		2 0	10	0	0	1	0	0	9	FT%	1-1	1009
1	Sabrina Haine	s (34:58	5-11	3-9	2-2	0	3 3	3	2 1	15	4	1	1	0	1	12	and FOW	9-15	60.09
10	Rhyne Howan		23:58	8-14	4-6	5-5	1	2 3	3	3 3	25	2	2	2	1	0	26	3PT%	5-9	55.69
32	Jaida Roper		26:20	1.2	1-1	11-11	1 2	3 5		0 7	14	5	0	1	0	1	14	FT%	8-9	88.95
5	Blair Green		14:42	2-4	1-2	0-0	1	2 3		0 0	5		0	0	1	0	-9	ard FG%	4.17	23.5
12	Amanda Pasc	hal	17:52	1-5	1-4	1-2	0	4 4		1 1			2	0	0	1	-8	3PT%	0-6	0.09
14	Tatyana Wyat		15:20	2-6	0-0	1-1	0	2 2	,	3 3	5	1	0	1	0	1	6	5P1%	6.6	1009
15	Chasity Patter		16:10	1-6	0.2	0-0	1	0 1		1 0			2	10	0	0	-9	oth FR%	7,13	53.89
44	Nae Nae Cole		05:28	0-1	0-0	0-0	0	0 0	,	3 1			1	0	0	0	-4			
34	Emma King		00:42	0-0	0-0	0-0	0	0 0		0 0			0	0	0	0	-2	3PT%	2-3	66.75
Tear			00.42	00	100	0.0	1	2 3		0 0	0		1	ř	10		-	FT% GM FG%	5-5 28-63	1009
Tota				28-63	12-2	7 20-2	10	21 3		16 1			10	6	3	4	11	SPT%	12-27	44.41
1011			_	20.00	IL.E	LUL	110	L1 U	- 1		100				Foul			5F1%	20-21	95.29
													chn							95.21
	i	IIGA	IIK															Dead	Ball Reb	ounds: 2
Di	and land	UGA	UK		Points		UC			Pe	riod	by Pı	erioc	d Sc	oring	3		Dead	Ball Reb	ounds: 2
		3 (1 st 9:50)	6 (2 nd 5	:23)	Turno			2	2	Pe	riod 1s		erioc					Dead	Ball Reb	ounds: 2,
Bes	t Scoring Run	3 (1 st 9:50) 7(1 st 0:03)	6 (2 nd 5 9(2 nd 7:	:23) 00)	Turno Paint	vers	3	0 2	2	E	15	t 2nd	3rc	d 4t	то			Dead	Ball Reb	ounds: 2,
Bes	t Scoring Run d Changes	3 (1 st 9:50) 1 7(1 st 0:03)	6 (2 nd 5 9(2 nd 7	(23) (00)	Turno Paint Secon	vers d Chan	3 ce 1	0 2	2	Pe	15	t 2nd		d 4t	то			Dead	Ball Reb	ounds: 2,
Bes Lead	t Scoring Run	3 (1 st 9:50) 7(1 st 0:03)	6 (2 nd 5 9(2 nd 7	(23) (00)	Turno Paint	vers d Chan	3	7 2 0 2 6 1	2 2 5	E	1s A 20	2nc 0 26	3rc	11	n TO			Dead	Ball Reb	ounds: 2

LIVESTATS

Notables: South Carolina's 67 points scored was its second-fewest points scored in a league game this season ... South Carolina did not hit a 3 in the game, which is the first time this season they have been held without a 3-pointer ... South Carolina led 40-30 at halftime. SC's 40 points were the second most UK has allowed in the first half time season with the previous high being 49 by South Carolina in Columbia.

LIVESTATS

Notables: This is the 10th time in Mitchell's tenure that the Wildcats have won 10 or more league games ... Jaida Roper was 11-of-11 from the line and has hit 22 straight from the line tying the eighth longest streak in program history ... Kentucky had 20 assists in the game and has 20 or more assists two of the last three games ... Kentucky scored 53 points in the first half, which was its most in the first half of a league game this season.



28

KENTUCKY 64, VANDERBILT 70 - FINAL

March 1, 2020 • Nashville, Tenn. (Memorial Gymnasium)

NC44							Ke	ntu 10 Me	cky a morial C	at Va	and	erb	ilt								Game Do	me: 1:00 F tration: 2: dance: 3,0
Centucky - 64			P.	cord: 21	.7 (40	.61											On	idals	Gina	Cross, Bit	y Smith, Di	ouglas Knig
democky - 04				FG	3P	FT	B	eboi	unds	Fo	uls	ТР				Blo	ocks		ΙГ	Shooti	ng By P	eriod
NO. Name			Min	M-A	M-A	M-A	OR	DR	тот	PF	FD	IΡ	AS	то	ST	BS	BA	+/-	١,	# FG%	5-17	29.4%
3 KeKe Mck	inney	F	35:47	4-8	1-2	1-2	4	3	7	2	1	10	0	1	2	1	1	-9	Ш	3PT%	3.9	33.39
21 Ogechi An	vagaligbo	F	18:38	1-3	0-0	0-0	1	4	5	3	0	2	3	2	0	0	0	4	Ш	FT%	2.2	1009
1 Sabrina Ha	ines	G	26:42	1-8	0-6	0-0	0	3	3	3	0	2	1	0	0	0	0	-7	2	nd FG%	4.14	28.69
10 Rhyne Ho	vard	G	35:35	7-19	5-11	7-10	1	5	6	2	7	26	2	0	2	1	0	-7	Ιľ	3PT%	1-4	25.09
32 Jaida Rope	•	G	24:01	2-5	0-0	4-4	0	2	2	1	4	8	1	2	0	1	0	-2	ш	FT%	5.8	62.59
12 Amanda P		_	19:24	0-5	0-1	1-2	1	3	4	1	4	1	1	2	0	0	0	0	31	d FG%	9.16	56.39
14 Tatyana W	vatt		10:59	0-2	0-0	2-4	1	3	4	4	2	2	0	1	0	0	0	-6	Ιľ	3PT%	3.6	50.03
15 Chasity Pa			10:20	3-6	1-3	2-2	1	0	1	4	2	9	1	0	0	0	0	3	П	5F1%	5.6	83.39
5 Blair Green			16:01	2-3	0-1	0-0	0	0	ò	0	0	4	0	1	0	0	0	-4	П.	h FG%	2.13	15.49
44 Nae Nae C	nle		02:33	0-1	0-0	0-0	0	0	0	1	0	0	0	1	0	0	0	-2	41	3PT%	0.5	0.09
Team		-			-		2	1	3	÷	_	0	Ť	1	-		-	_	ш			
Totals		-		20-60	7.04	17-24		_	35	21	20	64	9	11	4	3	1	-6	Н.	FT%	5-8	62.59
lotais				20-60	7-24	17-24	ш	24	35	21		64		11	4	3	_	-6		MFG%	20-60	33.3%
anderbilt - 70			Re	cord: 14									T	echn	ical		ls::N	ONE	L			70.89 ounds: 7,
/anderbilt - 70			Re	FG M-A	I-15 (4 3P M-A	FT M-A		bou	nds TOT	For	uls FD	TP	AS	TO	ST		ls::N	⊕/-		FT% Dead Shooti	17-24	
		F		FG	3P	FT						TP				Blo	ocks		L	FT% Dead Shooti	17-24 Ball Reb ng By P	70.8% bunds: 7, eriod
NO. Name	ewby	F	Min	FG M-A	3P M-A	FT M-A	OR	DR	тот	PF	FD		AS	то	ST	Blo	ocks BA	e/-	L	Dead Shooti	17-24 Ball Reb ng By P 7-15	70.8% ounds: 7, eriod 46.7%
NO. Name 23 Koi Love			Min 30:14	FG M-A 5-9	3P M-A 0-0	FT M-A 4-7	on 2	DR 5	тот	p#	FD 7	14	AS 0	TO	ST	Bio es	ocks BA	*/* 2	12	FT% Dead Shooti	17-24 Ball Reb ng By P 7-15 0-0	70.8% bunds: 7, eriod 46.7% 0.0%
NO. Name 23 Koi Love 24 Autumn N	soula		Min 30:14 18:39	FG M-A 5-9 1-3	3P M-A 0-0 0-0	FT M-A 4-7 0-0	0R 2 0	5 0	7 0	₽F 4 3	7 0	14	AS 0 0	TO 6 1	ST 1 0	Bio BS 0 0	Ocks BA 0 2	+/- 2 17	12	FT% Dead Shooti	17-24 Ball Reb ng By P 7-15 0-0 2-3	70.8% ounds: 7, eriod 46.7% 0.0% 66.7% 54.5%
NO. Name 23 Koi Love 24 Autumn N 34 Mariella Fa	soula II	F	Min 30:14 18:39 35:06	FG M-A 5-9 1-3 10-13	3P M-A 0-0 0-0 0-0	FT M-A 4-7 0-0 4-6	0R 2 0 4	5 0 5	7 0 9	9F 4 3 3	7 0 5	14 2 24	0 0 1	TO 6 1 0	ST 1 0 3	Bic 88 0 0	OCKS BA 0 2	*/- 2 17 6	12	Dead Shooti # FG% 3PT% FT% ad FG%	17-24 Ball Reb ng By P 7-15 0-0 2-3 6-11	70.8% ounds: 7, eriod 46.7% 0.0% 66.7% 54.5%
NO. Name 23 Koi Love 24 Autumn N 34 Mariella Fa 2 Chelsie Ha	soula II mbridge	FFG	Min 30:14 18:39 35:06 35:04	FG M-A 5-9 1-3 10-13 3-13	3P M-A 0-0 0-0 0-0 0-1	FT M-A 4-7 0-0 4-6 1-2	OR 2 0 4 1	5 0 5 4	7 0 9 5	4 3 3	7 0 5 4	14 2 24 7	0 0 1 7	TO 6 1 0 2	ST 1 0 3 2	Bic 88 0 0 0	0 2 1 0	+/- 2 17 6 4	112	FT% Dead Shooti FG% 3PT% FT% sd FG% 3PT% FT%	17-24 Ball Reb ng By P 7-15 0-0 2-3 6-11 0-2	70.8% bunds: 7, eriod 46.79 0.09 66.79 54.59 0.09 509
NO. Name 23 Koi Love 24 Autumn N 34 Mariella Fa 2 Chelsie Ha 3 Jordyn Ca	soula II mbridge rter	FFG	Min 30:14 18:39 35:06 35:04 34:55	FG M-A 5-9 1-3 10-13 3-13 5-7	3P M-A 0-0 0-0 0-0 0-1 1-2	FT M-A 4-7 0-0 4-6 1-2 1-2	0R 2 0 4 1 0	5 0 5 4 6	7 0 9 5 6	4 3 3 2 2	7 0 5 4	14 2 24 7	0 0 1 7	TO 6 1 0 2	ST 1 0 3 2	0 0 0 0 1	0 2 1 0	+/- 2 17 6 4 3	112	Dead Shooti FG% 3PT% FT% 3PT% FT% 4 FG% 3PT% FT%	17-24 Ball Reb ng By P 7-15 00 2-3 6-11 0-2 2-4 6-14	70.8% bunds: 7, eriod 46.79 0.09 66.79 54.59 0.09 509 42.99
NO. Name 23 Koi Love 24 Autumn N 34 Mariella Fi 2 Chelsie Hi 3 Jordyn Ca 30 LeaLea Ca	soula II mbridge rter nington	FFG	Min 30:14 18:39 35:06 35:04 34:55 28:31	FG M-A 5-9 1-3 10-13 3-13 5-7 4-11	3P M-A 0-0 0-0 0-1 1-2 0-0	FT M-A 4-7 0-0 4-6 1-2 1-2 2-2	on 2 0 4 1 0	5 0 5 4 6 5	7 0 9 5 6 6 6	9F 4 3 3 2 2	7 0 5 4 1 3	14 2 24 7 12	0 0 1 7 2	TO 6 1 0 2 1	ST 1 0 3 2 1	Bic 88 0 0 0 0 1	0 2 1 0 0	+/- 2 17 6 4 3	112	Dead Shooti FG% 3PT% FT% 3PT% FT% 4 FG% 3PT% 4 FG% 3PT%	17-24 Ball Reb ng By P 7-15 00 2-3 6-11 0-2 2-4 6-14 0-0	70.8% bunds: 7, eriod 46.79 0.09 66.79 54.59 0.09 509 42.99 0.09
NO. Name 23 Koi Love 24 Autumn N 34 Mariella Fi 2 Chelsie Hi 3 Jordyn Ca 30 LeaLea Ca 12 Demi Was	soula II mbridge rter nington	FFG	Min 30:14 18:39 35:06 35:04 34:55 28:31 05:58	FG M-A 5-9 1-3 10-13 3-13 5-7 4-11 0-0	3P M-A 0-0 0-0 0-1 1-2 0-0 0-0	FT M-A 4-7 0-0 4-6 1-2 1-2 2-2 0-0	0R 2 0 4 1 0 1 0	5 0 5 4 6 5 0	7 0 9 5 6 6	4 3 3 2 2 1 3	7 0 5 4 1 3 0	14 2 24 7 12 10 0	0 0 1 7 2 1 0	TO 6 1 0 2 1 2	ST 1 0 3 2 1 0	Bic 88 0 0 0 0 1 0	0 2 1 0 0 0	+/- 2 17 6 4 3 3	1 ¹	FT% Dead Shooti # FG% 3PT% FT% 3PT% FT% 4 FG% 3PT% FT% FFT%	17-24 Ball Reb ng By P. 7-15 0-0 2-3 6-11 0-2 2-4 6-14 0-0 4-6	70.8% bunds: 7, eriod 46.7% 0.0% 66.7% 0.0% 54.5% 0.0% 50.9% 0.0% 66.7% 0.0% 66.7%
NO. Name 23 Koi Love 24 Autumn N 34 Mariella F: 2 Chelsie Ha 3 Jordyn Ca 30 LeaLea Ca 12 Demi Was 50 Kaylon Sm	soula II mbridge rter nington	FFG	Min 30:14 18:39 35:06 35:04 34:55 28:31 05:58	FG M-A 5-9 1-3 10-13 3-13 5-7 4-11 0-0 0-0	3P M-A 0-0 0-0 0-1 1-2 0-0 0-0 0-0	FT MA 4-7 0-0 4-6 1-2 1-2 2-2 0-0 1-2	0R 2 0 4 1 0 1 0 0 0 0	5 0 5 4 6 5 0	7 0 9 5 6 6 0 1 3	4 3 3 2 2 1 3 2	7 0 5 4 1 3 0	14 2 24 7 12 10 0 1	0 0 1 7 2 1 0	TO 6 1 0 2 1 2 0 0 0 1	ST 1 0 3 2 1 0 0 1 1	Bic 88 0 0 0 0 1 0	0 2 1 0 0 0 0	+/- 2 17 6 4 3 3 3 -8	1 ¹	FT% Dead Shootil FG% 3PT% FT% 3PT% FT% 3PT% FT% 4 FG% 3PT% FT% 4 FG% 4 FG% 4 FG% 4 FG%	17-24 Ball Reb ng By P 7-15 00 23 6-11 0-2 2-4 6-14 0-0 4-6 9-16	70.8% bunds: 7, eriod 46.7% 0.0% 66.7% 54.5% 0.0% 42.9% 0.0% 66.7% 56.3%
NO. Name 23 Koi Love 24 Autumn N 34 Mariella F; 2 Chelsie Hi 3 Jordyn Ca 30 LeaLea Ci 12 Demi Was 50 Kaylon Sm	soula II mbridge rter nington	FFG	Min 30:14 18:39 35:06 35:04 34:55 28:31 05:58	FG M-A 5-9 1-3 10-13 3-13 5-7 4-11 0-0	3P M-A 0-0 0-0 0-1 1-2 0-0 0-0 0-0	FT M-A 4-7 0-0 4-6 1-2 1-2 2-2 0-0	0R 2 0 4 1 0 1 0 0 0	5 0 5 4 6 5 0 1	7 0 9 5 6 6 0 1	4 3 3 2 2 1 3 2	7 0 5 4 1 3 0	14 2 24 7 12 10 0	0 0 1 7 2 1 0 1	TO 6 1 0 2 1 2 0 0 1 13	ST 1 0 3 2 1 0 0 1 1	Bic 88 0 0 0 0 0 1 1 0 0 0 0 1 1	0 2 1 0 0 0 0	+/- 2 17 6 4 3 3 3 -8	1 ¹ 2 ² 3 ³	FT% Dead Shootil FG% 3PT% FT% 3PT% FT% 3PT% FT% 4 FG% 3PT% FT% 4 FG% 3PT% 5 FT% 5 FT% 5 FT%	17:24 Ball Reb ng By P 7:15 0:0 2:3 6:11 0:2 2:4 6:14 0:0 4:6 9:16 1:1	70.8% bunds: 7, bunds: 7, ceriod 46.79 0.09 66.79 54.59 0.09 66.79 66.79 56.39 100.09
NO. Name 23 Koi Love 24 Autumn N 34 Mariella F: 2 Chelsie Ha 3 Jordyn Ca 30 LeaLea Ca 12 Demi Was 50 Kaylon Sm	soula II mbridge rter nington	FFG	Min 30:14 18:39 35:06 35:04 34:55 28:31 05:58	FG M-A 5-9 1-3 10-13 3-13 5-7 4-11 0-0 0-0	3P M-A 0-0 0-0 0-1 1-2 0-0 0-0 0-0	FT MA 4-7 0-0 4-6 1-2 1-2 2-2 0-0 1-2	0R 2 0 4 1 0 1 0 0 0 0	5 0 5 4 6 5 0 1	7 0 9 5 6 6 0 1 3	4 3 3 2 2 1 3 2	7 0 5 4 1 3 0	14 2 24 7 12 10 0 1	0 0 1 7 2 1 0 1	TO 6 1 0 2 1 2 0 0 1 13	ST 1 0 3 2 1 0 0 1 1	Bic 88 0 0 0 0 0 1 1 0 0 0 0 1 1	0 2 1 0 0 0 0	+/- 2 17 6 4 3 3 3 -8	1 ¹ 2 ² 3 ¹ 4 ¹	FT% Dead Shooti # FG% 3PT% FT% d FG% 3PT% FT% FT% 4 FG% 3PT% FT% FT% 5 FT% FT% FF%	17:24 Ball Reb ng By P 7:15 0:0 2:3 6:11 0:2 2:4 6:14 0:0 4:6 9:16 1:1 5:8	70.8% bunds: 7, bunds: 7, ceriod 46.79 0.09 66.79 54.59 0.09 66.79 56.39 100.09 62.59
NO. Name 23 Koi Love 24 Autumn N 34 Mariella F: 2 Chelsie Ha 3 Jordyn Ca 30 LeaLea Ca 12 Demi Was 50 Kaylon Sm	soula II mbridge rter nington	FFG	Min 30:14 18:39 35:06 35:04 34:55 28:31 05:58	FG M-A 5-9 1-3 10-13 3-13 5-7 4-11 0-0 0-0	3P M-A 0-0 0-0 0-1 1-2 0-0 0-0 0-0	FT MA 4-7 0-0 4-6 1-2 1-2 2-2 0-0 1-2	0R 2 0 4 1 0 1 0 0 0 0	5 0 5 4 6 5 0 1	7 0 9 5 6 6 0 1 3	4 3 3 2 2 1 3 2	7 0 5 4 1 3 0	14 2 24 7 12 10 0 1	0 0 1 7 2 1 0 1	TO 6 1 0 2 1 2 0 0 1 13	ST 1 0 3 2 1 0 0 1 1	Bic 88 0 0 0 0 0 1 1 0 0 0 0 1 1	0 2 1 0 0 0 0	+/- 2 17 6 4 3 3 3 -8	1 ¹ 2 ² 3 ¹ 4 ¹	FT% Dead Shooti FG% 3PT% FT% 3PT% FT% 4 FG% 3PT% FT% 3PT% FT% M FG% M FG%	17:24 Ball Reb ng By P 7:15 0:0 2:3 6:11 0:2 2:4 6:14 0:0 4:6 9:16 1:1 5:8 28:56	70.89 bunds: 7, erlod 46.79 0.09 66.79 54.59 0.09 42.99 0.67, 56.39 100.09 62.59 50.00
NO. Name 23 Koi Love 24 Autumn N 34 Mariella F: 2 Chelsie Ha 3 Jordyn Ca 30 LeaLea Ca 12 Demi Was 50 Kaylon Sm	soula II mbridge rter nington	FFG	Min 30:14 18:39 35:06 35:04 34:55 28:31 05:58	FG M-A 5-9 1-3 10-13 3-13 5-7 4-11 0-0 0-0	3P M-A 0-0 0-0 0-1 1-2 0-0 0-0 0-0	FT MA 4-7 0-0 4-6 1-2 1-2 2-2 0-0 1-2	0R 2 0 4 1 0 1 0 0 0 0	5 0 5 4 6 5 0 1	7 0 9 5 6 6 0 1 3	4 3 3 2 2 1 3 2	7 0 5 4 1 3 0	14 2 24 7 12 10 0 1	0 0 1 7 2 1 0 1	TO 6 1 0 2 1 2 0 0 1 13	ST 1 0 3 2 1 0 0 1 1	Bic 88 0 0 0 0 0 1 1 0 0 0 0 1 1	0 2 1 0 0 0 0	+/- 2 17 6 4 3 3 3 -8	1 ¹ 2 ² 3 ¹ 4 ¹	FT% Dead Shooti # FG% 3PT% FT% # FG% 3PT%	17:24 Ball Reb ng By P 7:15 0:0 2:3 6:11 0:2 2:4 6:14 0:0 4:6 9:16 1:1 5:8 28:56 1:3	70.89 bunds: 7, eriod 46.79 0.09 54.59 0.09 50.99 0.09 66.79 56.39 100.09 62.59 50.09 33.39
NO. Name 23 Koi Love 24 Autumn N 34 Mariella F: 2 Chelsie Ha 3 Jordyn Ca 30 LeaLea Ca 12 Demi Was 50 Kaylon Sm	soula II mbridge rter nington	FFG	Min 30:14 18:39 35:06 35:04 34:55 28:31 05:58	FG M-A 5-9 1-3 10-13 3-13 5-7 4-11 0-0 0-0	3P M-A 0-0 0-0 0-1 1-2 0-0 0-0 0-0	FT MA 4-7 0-0 4-6 1-2 1-2 2-2 0-0 1-2	0R 2 0 4 1 0 1 0 0 0 0	5 0 5 4 6 5 0 1	7 0 9 5 6 6 0 1 3	4 3 3 2 2 1 3 2	7 0 5 4 1 3 0	14 2 24 7 12 10 0 1	0 0 1 7 2 1 0 1	TO 6 1 0 2 1 2 0 0 1 13	ST 1 0 3 2 1 0 0 1 1	Bic 88 0 0 0 0 0 1 1 0 0 0 0 1 1	0 2 1 0 0 0 0	+/- 2 17 6 4 3 3 3 -8	1 ¹ 2 ² 3 ¹ 4 ¹	FT% Dead Shooti # FG% 3PT% FT%	17-24 Ball Reb ng By P 7-15 00 2-3 6-11 0-2 2-4 6-14 0-0 4-6 9-16 1-1 5-8 28-56 1-3 13-21	70.89 sunds: 7. seriod 46.79 0.09 66.79 0.09 66.79 56.39 100.09 62.59 33.3% 61.99
NO. Name 23 Koi Love 24 Autumn N 34 Mariella F: 2 Chelsie Ha 3 Jordyn Ca 30 LeaLea Ca 12 Demi Was 50 Kaylon Sm	soula II mbridge rter nington	FFG	Min 30:14 18:39 35:06 35:04 34:55 28:31 05:58	FG M-A 5-9 1-3 10-13 3-13 5-7 4-11 0-0 0-0	3P M-A 0-0 0-0 0-0 0-1 1-2 0-0 0-0 0-0	FT MA 4-7 0-0 4-6 1-2 1-2 2-2 0-0 1-2 13-21	0R 2 0 4 1 0 1 0 0 0 0	5 0 5 4 6 5 0 1 3 29	7 0 9 5 6 6 0 1 3 37	94 3 3 2 2 1 3 2 2	7 0 5 4 1 3 0 1	14 2 24 7 12 10 0 1 0 70	0 0 1 7 2 1 0 1 12 To	TO 6 1 0 2 1 2 0 0 1 1 13 echn	ST 1 0 3 2 1 0 0 1 1 8 sical	Bic 0 0 0 1 0 0 0 1 Four	0 2 1 0 0 0 0 0 0 0	+/- 2 17 6 4 3 3 3 -8	1 ¹ 2 ² 3 ¹ 4 ¹	FT% Dead Shooti # FG% 3PT% FT%	17-24 Ball Reb ng By P 7-15 00 2-3 6-11 0-2 2-4 6-14 0-0 4-6 9-16 1-1 5-8 28-56 1-3 13-21	70.89 sunds: 7. seriod 46.79 0.09 66.79 0.09 66.79 56.39 100.09 62.59 33.3% 61.99
NO. Name 23 Koi Love 24 Autumn N 34 Mariella F: 2 Chelsie Ha 3 Jordyn Ca 30 LeaLea Ca 12 Demi Was 50 Kaylon Sm	souls II Inbridge Intridge Int	FGG	Min 30:14 18:39 35:06 35:04 34:55 28:31 05:58 11:33	FG M-A 5-9 1-3 10-13 3-13 5-7 4-11 0-0 0-0	3P M-A 0-0 0-0 0-0 0-1 1-2 0-0 0-0 0-0 1-3	FT M-A 4-7 0-0 4-6 1-2 1-2 2-2 1-2 13-21 13-21	0R 2 0 4 1 0 1 0 0 0 0	5 0 5 4 6 5 0 1 3 29	7 0 9 5 6 6 0 1 3 37	98° 4 3 3 2 2 1 3 2 2 20	7 0 5 4 1 3 0 1	14 2 24 7 12 10 0 1 0 70	0 0 1 7 2 1 0 1 12 To	TO 6 1 0 2 1 2 0 0 1 1 13 echn	ST 1 0 3 2 1 0 0 1 1 8 ical	Bic 88 0 0 0 0 0 1 1 0 0 0 1 1 Four Score	0 2 1 0 0 0 0 0 0 0 0 0 0 0 0 0 0 0 0 0	+/- 2 17 6 4 3 3 3 -8	1 ¹ 2 ² 3 ¹ 4 ¹	FT% Dead Shooti # FG% 3PT% FT%	17-24 Ball Reb ng By P 7-15 00 2-3 6-11 0-2 2-4 6-14 0-0 4-6 9-16 1-1 5-8 28-56 1-3 13-21	70.89 sunds: 7. seriod 46.79 0.09 66.79 0.09 66.79 56.39 100.09 62.59 33.3% 61.99
NO. Name 23 Koi Love 24 Autumn N 34 Mariella F; 2 Chelsie H; 3 Jordyn Ca 30 LeaLea Ca 12 Demi Was 50 Kaylon Sm Texam Totals	soula II mbridge riter nington ith UK 10 (3 rd 0:43	F G G	Min 30:14 18:39 35:06 35:04 34:55 28:31 05:58 11:33	FG M-A 5-9 1-3 10-13 3-13 5-7 4-11 0-0 0-0 28-56	3P M-A 0-0 0-0 0-0 0-1 1-2 0-0 0-0 0-0	FT M-A 4-7 0-0 4-6 1-2 1-2 2-2 1-2 13-21 13-21	0R 2 0 4 1 0 1 0 0 0 0	5 0 5 4 6 5 0 1 3 29	7 7 0 9 5 6 6 0 1 3 3 37	9F 4 3 3 2 2 1 3 2 2 2 1 3 2 2 2 1 3 2 2 1 3 2 2 1 3 2 2 1 3 2 2 1 3 2 2 1 3 2 2 1 3 3 3 2 2 1 3 3 3 2 2 1 3 3 3 2 2 1 3 3 3 2 2 1 3 3 3 2 2 1 3 3 3 2 2 1 3 3 3 2 2 1 3 3 3 2 2 1 3 3 3 2 2 1 3 3 3 2 2 1 3 3 3 2 2 1 3 3 3 2 2 1 3 3 3 2 2 1 3 3 3 3	7 0 5 4 1 3 0 1	14 2 24 7 12 10 0 1 0 70	AS 0 0 1 7 2 1 0 1 12 To	TO 6 1 0 2 1 2 0 0 1 13 echnology	ST 1 0 3 2 1 0 0 1 1 8 ical	Blc ss 0 0 0 0 0 1 0 0 0 0 1 T Four Score	0 2 1 0 0 0 0 0 0 0 0 0 0 0 TOT	+/- 2 17 6 4 3 3 3 -8	1 ¹ 2 ² 3 ¹ 4 ¹	FT% Dead Shooti # FG% 3PT% FT%	17-24 Ball Reb ng By P 7-15 00 2-3 6-11 0-2 2-4 6-14 0-0 4-6 9-16 1-1 5-8 28-56 1-3 13-21	70.89 sunds: 7. seriod 46.79 0.09 66.79 0.09 66.79 56.39 100.09 62.59 33.3% 61.99
NO. Name 23 Koi Love 24 Autumn N 34 Mariella Fi 2 Chelsie H 3 Jordyn Ca 30 Leate ac C 12 Demi Was 50 Kaylon Sin Totals Biggest lead Best Scoring R	soula II Inbridge Interior of the Interior of	F G G	Min 30:14 18:39 35:06 35:04 34:55 28:31 05:58 11:33	FG M-A 5-9 1-3 10-13 3-13 5-7 4-11 0-0 0-0 28-56	3P M-A 0-0 0-0 0-0 0-1 1-2 0-0 0-0 0-0 1-3	FT MA 4-7 0-0 4-6 1-2 1-2 2-2 0-0 1-2 13-21	OR 2 0 4 1 1 0 0 0 0 8	5 0 5 4 6 5 0 1 3 29	7 7 0 9 5 6 6 0 1 1 3 3 37	9F 4 3 3 2 2 1 3 2 2 2 2 2 2 2 2 2 2 2 2 2 2	7 0 5 4 1 3 0 1	14 2 24 7 12 10 0 1 0 70	0 0 1 7 2 1 0 1 12 To	TO 6 1 0 2 1 2 0 0 1 1 13 echn	ST 1 0 3 2 1 0 0 1 1 8 ical	Bic 88 0 0 0 0 0 1 1 0 0 0 1 1 Four Score	0 2 1 0 0 0 0 0 0 0 0 0 0 0 0 0 0 0 0 0	+/- 2 17 6 4 3 3 3 -8	1 ¹ 2 ² 3 ¹ 4 ¹	FT% Dead Shooti # FG% 3PT% FT%	17-24 Ball Reb ng By P 7-15 00 2-3 6-11 0-2 2-4 6-14 0-0 4-6 9-16 1-1 5-8 28-56 1-3 13-21	70.8% sunds: 7, seriod 46.7% 0.0% 66.7% 54.5% 0.0% 66.7% 56.3% 100.0% 62.5% 50.0% 33.3% 61.9%
NO. Name 23 Koi Love 24 Autumn N 34 Mariella Fi 2 Chelsie Hi 3 Jordyn Ca 30 LeaLea Ci 12 Demi Was 50 Kaylon Sm Team Totals	soula II mbridge riter riington iith UK 10 (3 rd 0:43 un 7(3 rd 8:01)	F G G	Min 30:14 18:39 35:06 35:04 34:55 28:31 05:58 11:33	FG M-A 5-9 1-3 10-13 3-13 3-13 5-7 4-11 0-0 0-0 28-56	3P M-A 0-0 0-0 0-0 0-1 1-2 0-0 0-0 0-0 1-3 1-3	FT M-A 4-7 0-0 4-6 1-2 1-2 2-2 1-2 13-21 13-21	OR 2 0 4 1 1 0 0 0 0 8	5 0 5 4 6 5 0 1 3 29	7 7 0 9 5 6 6 0 1 3 3 37	97 4 3 3 2 2 1 3 2 2 2 2 2 2 2 2 2 2 2 2 2 2	7 0 5 4 1 3 0 1	14 2 24 7 12 10 0 1 0 70	AS 0 0 1 7 2 1 0 1 1 12 To	TO 6 1 0 2 1 2 0 0 1 13 echnology	ST 1 0 3 2 1 0 0 1 1 8 ical	Blc ss 0 0 0 0 0 1 0 0 0 0 1 T Four Score	0 2 1 0 0 0 0 0 0 0 0 0 0 0 TOT	+/- 2 17 6 4 3 3 3 -8	1 ¹ 2 ² 3 ¹ 4 ¹	FT% Dead Shooti # FG% 3PT% FT%	17-24 Ball Reb ng By P 7-15 00 2-3 6-11 0-2 2-4 6-14 0-0 4-6 9-16 1-1 5-8 28-56 1-3 13-21	70.8% cunds: 7, ceriod 46.7% 0.0% 66.7% 54.5% 0.0% 66.7% 56.3% 100.0% 62.5% 33.3%

ET ELIVESTATS

Notables: UK won the third quarter 26-16 to take a 55-46 lead into the fourth quarter. The Wildcats were 9-of-16 from the field and 3-of-6 from long range in the third quarter ... Vanderbilt stormed back in the fourth quarter finishing the game on a 17-3 run. UK led 61-53 with 5:53 to play in the game but never could regain momentum, falling 70-64 ... UK is 3-4 this season overall and 1-4 in the league when trailing at halftime.



2019-20 Kentucky Women's Basketball Combined Team Statistics All games

Page 1/1 **as of Mar 01, 2020**

Game Records

Record	Overall	Home	Away	Neutral
ALL GAMES	21-7	14-3	7-4	0-0
CONFERENCE	10-6	6-2	4-4	0-0
NON-CONFERENCE	11-1	8-1	3-0	0-0

-	Score by Periods						
4	Team	1st	2nd	3rd	4th	ОТ	тот
l	Kentucky	520	522	473	515	0	2030
l	Opponents	419	395	414	437	0	1665

Team Box Score

NI.	Diaman				Total		3-Poi	nt	F-Thre	w		Reb	ounds									
NO.	Player	GP-GS	MIN	AVG	FG-FGA	FG%	3FG-FGA	3FG%	FT-FTA	FT%	OFF	DEF	TOT	AVG	PF	DQ	Α	то	BLK	STL	PTS	AVG
10	HOWARD, Rhyne	25-25	773:37	30.9	194-449	.432	77-200	.385	118-148	.797	60	100	160	6.4	63	0	60	56	27	58	583	23.3
15	PATTERSON, Chasity	17-0	327:04	19.2	70-159	.440	20-69	.290	34-41	.829	11	26	37	2.2	35	0	28	28	1	22	194	11.4
1	HAINES, Sabrina	28-28	775:29	27.7	88-224	.393	54-135	.400	50-70	.714	36	77	113	4.0	63	1	50	31	3	41	280	10.0
32	ROPER, Jaida	28-17	709:54	25.4	69-174	.397	18-54	.333	71-91	.780	23	51	74	2.6	51	2	96	48	1	30	227	8.1
3	MCKINNEY, KeKe	24-21	699:48	29.2	63-127	.496	21-52	.404	11-22	.500	47	67	114	4.8	44	0	33	32	40	23	158	6.6
5	GREEN, Blair	28-7	550:44	19.7	62-165	.376	20-65	.308	19-28	.679	23	41	64	2.3	43	0	28	23	6	17	163	5.8
12	PASCHAL, Amanda	28-14	720:29	25.7	54-148	.365	12-33	.364	33-45	.733	24	62	86	3.1	53	0	76	36	4	32	153	5.5
14	WYATT, Tatyana	27-20	452:03	16.7	56-146	.384	9-21	.429	16-31	.516	36	64	100	3.7	68	3	6	32	9	7	137	5.1
21	ANYAGALIGBO, Ogechi	25-8	370:06	14.8	40-84	.476	0-0	.000	10-26	.385	29	58	87	3.5	43	0	10	22	6	18	90	3.6
44	COLE, Nae Nae	15-0	118:08	7.9	7-19	.368	0-0	.000	10-12	.833	5	7	12	0.8	23	0	0	11	2	3	24	1.6
34	KING, Emma	14-0	102:39	7.3	7-29	.241	4-17	.235	3-5	.600	0	3	3	0.2	11	0	6	4	0	2	21	1.5
Tea	im										46	53	99					13				
Tot	al	28	5600		710-1724	.412	235-646	.364	375-519	.723	340	609	949	33.9	497	6	393	336	99	253	2030	72.5
Ор	ponents	28	5600		602-1470	.410	112-379	.296	349-515	.678	302	709	1011	36.1	514	6	333	567	96	151	1665	59.5

Team Statistics

	UK	OPF
Scoring	2030	1665
Points per game	72.5	59.5
Scoring margin	+13.0	-
Field goals-att	710-1724	602-1470
Field goal pct	.412	.410
3 point fg-att	235-646	112-379
3-point FG pct	.364	.296
3-pt FG made per game	8.4	4.0
Free throws-att	375-519	349-515
Free throw pct	.723	.678
F-Throws made per game	13.4	12.5
Rebounds	949	1011
Rebounds per game	33.9	36.1
Rebounding margin	-2.2	-
Assists	393	333
Assists per game	14.0	11.9
Turnovers	336	567
Turnovers per game	12.0	20.3
Turnover margin	+8.3	-
Assist/turnover ratio	1.2	0.6
Steals	253	151
Steals per game	9.0	5.4
Blocks	99	96
Blocks per game	3.5	3.4
Winning streak	0	-
Home win streak	1	-
Attendance	80853	39597
Home games-Avg/Game	17-4756	11-3600
Neutral site-Avg/Game	-	0-0

Team Results

Date	Opponent		Score	Att
11/05/2019	Mount St. Mary's	W	67-44	3575
11/10/2019	at Middle Tenn.	W	67-52	3809
11/13/2019	Stetson	w	67-48	3573
11/16/2019	at Virginia	W	50-47	2507
11/21/2019	Morehead St.	w	79-54	3932
11/26/2019	Grambling	W	81-35	3710
12/01/2019	Austin Peay	w	81-52	3902
12/04/2019	Charlotte	W	86-39	4646
12/08/2019	Samford	w	79-49	3795
12/11/2019	Winthrop	W	91-36	3779
12/15/2019	Louisville	L	66-67	11256
12/21/2019	at California	W	63-61	1426
01/02/2020	at South Carolina	L	72-99	12261
01/05/2020	Tennessee	W	80-76	5516
01/09/2020	at Alabama	w	81-71	2322
01/12/2020	at Florida	W	65-45	1431
01/16/2020	Texas A&M	w	76-54	3886
01/19/2020	at LSU	L	59-65	2537
01/27/2020	Auburn	w	68-61	3803
01/30/2020	at Missouri	W	62-47	3405
02/02/2020	Florida	L	62-70	5087
02/06/2020	Alabama	W	66-62	3739
02/09/2020	at Arkansas	L	85-103	5638
02/16/2020	Mississippi St.	W	73-62	5317
02/20/2020	at Ole Miss	w	94-52	1180
02/23/2020	South Carolina	L	58-67	7174
02/27/2020	Georgia	w	88-77	4163
03/01/2020	at Vanderbilt	L	64-70	3081





2019-20 Kentucky Women's Basketball Combined Team Statistics In Conference games

Page 1/1 as of Mar 04, 2020

Game Records

Record	Overall	Home	Away	Neutral
ALL GAMES	10-6	6-2	4-4	0-0
CONFERENCE	10-6	6-2	4-4	0-0
NON-CONFERENCE	0-0	0-0	0-0	0-0

1	Score by Periods						
	Team	1st	2nd	3rd	4th	ОТ	тот
l	Kentucky	287	316	249	301	0	1153
ı	Opponents	269	286	252	274	0	1081

Team Box Score

Na	Player				Tota	ıl	3-Poi	nt	F-Thr	ow		Rebo	unds									
NO.	Player	GP-GS	MIN	AVG	FG-FGA	FG%	3FG-FGA	3FG%	FT-FTA	FT%	OFF	DEF	TOT	AVG	PF	DQ	Α	то	BLK	STL	PTS	AVG
10	HOWARD, Rhyne	13-13	424:33	32.7	106-242	.438	42-107	.393	78-101	.772	39	56	95	7.3	35	0	30	29	15	33	332	25.5
15	PATTERSON, Chasity	16-0	302:60	18.9	67-148	.453	19-64	.297	32-39	.821	10	23	33	2.1	33	0	28	25	1	18	185	11.6
1	HAINES, Sabrina	16-16	432:56	27.1	49-131	.374	30-81	.370	21-25	.840	18	38	56	3.5	41	1	27	19	3	22	149	9.3
32	ROPER, Jaida	16-16	407:37	25.5	33-97	.340	8-25	.320	51-60	.850	17	28	45	2.8	31	1	47	27	1	16	125	7.8
3	MCKINNEY, KeKe	12-9	362:10	30.2	31-60	.517	14-29	.483	3-8	.375	28	32	60	5.0	30	0	14	14	17	7	79	6.6
12	PASCHAL, Amanda	16-3	419:06	26.2	35-84	.417	10-22	.455	23-31	.742	10	31	41	2.6	36	0	30	19	0	17	103	6.4
5	GREEN, Blair	16-7	300:09	18.8	27-83	.325	11-36	.306	8-12	.667	9	24	33	2.1	24	0	17	9	3	11	73	4.6
21	ANYAGALIGBO, Ogechi	13-7	218:59	16.8	21-48	.438	0-0	.000	3-7	.429	17	30	47	3.6	29	0	6	12	3	9	45	3.5
14	WYATT, Tatyana	16-9	237:44	14.9	22-68	.324	3-11	.273	7-13	.538	9	28	37	2.3	45	2	3	16	5	2	54	3.4
44	COLE, Nae Nae	9-0	66:54	7.4	2-7	.286	0-0	.000	4-4	1.000	2	5	7	0.8	11	0	0	5	2	2	8	0.9
34	KING, Emma	5-0	26:52	5.4	0-11	.000	0-5	.000	0-0	.000	0	1	1	0.2	3	0	1	0	0	2	0	0.0
Tea	ım										30	25	55					9				
Tot	tal	16	3200		393-979	.401	137-380	.361	230-300	.767	189	321	510	31.9	318	4	203	184	50	139	1153	72.1
Ор	ponents	16	3200		386-857	.450	64-181	.354	245-350	.700	182	408	590	36.9	285	2	207	289	60	77	1081	67.6

Team Statistics

	UK	OPF
Scoring	1153	1081
Points per game	72.1	67.6
Scoring margin	+4.5	-
Field goals-att	393-979	386-857
Field goal pct	.401	.450
3 point fg-att	137-380	64-181
3-point FG pct	.361	.354
3-pt FG made per game	8.6	4.0
Free throws-att	230-300	245-350
Free throw pct	.767	.700
F-Throws made per game	14.4	15.3
Rebounds	510	590
Rebounds per game	31.9	36.9
Rebounding margin	-5.0	-
Assists	203	207
Assists per game	12.7	12.9
Turnovers	184	289
Turnovers per game	11.5	18.1
Turnover margin	+6.6	-
Assist/turnover ratio	1.1	0.7
Steals	139	77
Steals per game	8.7	4.8
Blocks	50	60
Blocks per game	3.1	3.8
Winning streak	0	-
Home win streak	1	
Attendance	38685	31855
Home games-Avg/Game	8-4836	8-3982
Neutral site-Avg/Game	-	0-0

Team Results

Date	Opponent		Score	Att.
01/02/2020	at South Carolina	L	72-99	12261
01/05/2020	Tennessee	W	80-76	5516
01/09/2020	at Alabama	w	81-71	2322
01/12/2020	at Florida	w	65-45	1431
01/16/2020	Texas A&M	w	76-54	3886
01/19/2020	at LSU	L	59-65	2537
01/27/2020	Auburn	w	68-61	3803
01/30/2020	at Missouri	w	62-47	3405
02/02/2020	Florida	L	62-70	5087
02/06/2020	Alabama	w	66-62	3739
02/09/2020	at Arkansas	L	85-103	5638
02/16/2020	Mississippi St.	W	73-62	5317
02/20/2020	at Ole Miss	w	94-52	1180
02/23/2020	South Carolina	L	58-67	7174
02/27/2020	Georgia	w	88-77	4163
03/01/2020	at Vanderbilt	L	64-70	3081

