11 SEC CHAMPIONSHIPS | 26 ALL-AMERICANS | 13 SEC PLAYERS OF THE YEAR | 49 NBA DRAFT PICKS

THE MATCHUP

TENNESSEE VOLUNTEERS

16-13. 8-8 SEC

Head Coach: Rick Barnes

Record at Tennessee: 104-63 (.623) / 5th year **Career Record:** 708-377 (.653) / 33rd year

vs. Kentucky: 7-7

VS -

#6 KENTUCKY WILDCATS

24-5, 14-2 SEC

Head Coach: John Calipari

Record at Kentucky: 329-76 (.812) / 11th year **Career Record:** 732-209 (.778) / 28th year

vs. Tennessee: 17-11

GAME 30 | TENNESSEE at KENTUCKY - March 3, 2020 | 9:05 p.m. ET | Rupp Arena (23,500)



BROADGAST INFORMATION

TV | ESPN

Karl Ravech, PxP Jimmy Dykes, analyst Mart Smith, reporter

VIDEO STREAM

WatchESPN and ESPN app

RADIO | Vol Network

Bob Kesling, PxP Bert Bertelkamp, analyst Tim Berry, engineer

SATELLITE RADIO | SiriusXM

Sirius: 382 | XM: 972



UKATHLETICS.COM

PROBABLE STARTERS

Tenr	nessee	e Ht. Wt. Yr. Hometown PP		PPG	PPG RPG	Other			
G	25	Santiago Vescovi	6-3	188	Fr.	Montevideo, Uruguay	11.0	3.3	.359 3FG%
G	23	Jordan Bowden	6-5	193	Sr.	Knoxville, Tenn.	13.7	4.0	2.6 apg
G	5	Josiah-Jordan James	6-6	208	Fr.	Charleston, S.C.	7.2	5.6	2.9 apg
F	35	Yves Pons	6-6	215	Jr.	Fuveau, France	10.9	5.3	2.4 bpg
F	10	John Fulkerson	6-9	212	RS-Jr.	Kingsport, Tenn.	13.1	5.9	.613 FG%
Kent	tucky		Ht.	Wt.	Yr.	Hometown	PPG	RPG	Other
Kent G	tucky O	Ashton Hagans	Ht. 6-3	Wt. 198	Yr.	Hometown Cartersville, Ga.	PPG 11.5	RPG 4.0	Other 6.4 apg
_		Ashton Hagans Immanuel Quickley							
G	0		6-3	198	So.	Cartersville, Ga.	11.5	4.0	6.4 apg
G G	0 5	Immanuel Quickley	6-3 6-3	198 188	So. So.	Cartersville, Ga. Havre de Grace, Md.	11.5 16.3	4.0 4.3	6.4 apg .420 3FG%

110 YEARS | 178 MILES | 229 MEETINGS

THE SERIES

- Tennessee trails the all-time series with Kentucky, 156-73, dating to 1910
- The Wildcats have a 91-17 edge when the series is played in Lexington.
- Overall, the Vols have won four of their last seven games vs. Kentucky.
- Kentucky posted a 77-64 win when these teams met in Knoxville on Feb. 8.
- For more, see series and history notes on Page 3.

A WIN WOULD...

- Be Tennessee's sixth victory in its last nine games against Kentucky.
- Be UT's sixth all-time win at Rupp Arena.
- Give the Vols three wins this season over AP top 25 opponents.
- Be Tennessee's fifth victory over a top-10 opponent during the Barnes era.

STORYLINES

- Through 16 SEC games, Tennessee and its opponents have both scored exactly 1,061 points.
- UT is 7-1 on Tuesdays this season.
- Senior shooting guard Jordan Bowden is Tennessee's leading scorer in true road games, averaging a team-best 16.2 points per game while shooting .450 from the field.
- With 184 career 3-poiners, Jordan Bowden ranks tied for seventh on Tennessee's all-time list.
- In Tennessee's last five games, junior forward John Fulkerson is averaging a team-best 17.0 points while shooting .547 from the field.
- **John Fulkerson** also has drawn 37 fouls in UT's last five games.
- During SEC play, freshmen account for 40.4 percent of Tennessee's total minutes played.
- Tennessee freshman Drew Pember has missed UT's last two games in concussion protocol and remains day-to-day.

LAYUP LINES

- During SEC play, Tennessee leads the league in blocks (5.9 bpg) and owns the conference's best scoring defense (66.3 ppg).
- SEC Defensive Player of the Year candidate Yves Pons has blocked at least one shot in every game this season.
- Yves Pons leads the SEC and ranks 23rd nationally with 2.4 bpg. His 2.4 bpg during SEC play also leads the league.
- Barring injury or illness, senior guard Jordan Bowden will finish his career in the top five on Tennessee's list for career games played. Tuesday will be the 131st game in which he's appeared tying him for sixth-most all-time.
- Tuesday will be Jordan Bowden's 98th career start. Only 13 Vols have ever logged 100 starts.
- Tennessee ranks fourth nationally in average home attendance, drawing 18,854 fans per game this season.

2019-20 SCHEDULE

RECORD	16-13
SEC	8-8
NON-CONFERENCE	8-5
HOME	11-5
AWAY	3-7
NEUTRAL	2-1

NEU	TRAL	2-1
DATE		E/RESULT
N5	UNC Asheville (SEC Network+)	W, 78-63
N12	Murray State (SEC Network)	W, 82-63
N16	1-vs. #20 Washington (ESPN+/TSN)	W, 75-62
N20	Alabama State (SEC Network+)	W, 76-41
N25	Chattanooga (SEC Network)	W, 58-46
N29	2-vs. Florida State (CBS Sports)	L, 60-57
N30	2-vs. #20 VCU	W, 72-69
D4	Florida A&M (SEC Network)	W, 72-43
D14	#13 Memphis (ESPN)	L, 51-47
D18	at Cincinnati (ESPN2)	L, 78-66
D21	Jacksonville State (SEC Network+)	W, 75-53
D28	Wisconsin (CBS)	L, 68-48
J4	LSU* (ESPNU)	L, 78-64
J7	at Missouri* (SEC Network)	W, 69-59
J11	South Carolina* (SEC Network)	W, 56-55
J15	at Georgia* (ESPNU)	L, 80-63
J18	at Vanderbilt* (SEC Network)	W, 66-45
J21	Ole Miss* (SEC Network)	W, 73-48
J25	3-at #3 Kansas (ESPN)	L, 74-68
J28	Texas A&M* (SEC Network)	L, 63-58
F1	at Mississippi State* (ESPNU)	L, 86-73
F4	at Alabama* (ESPNU)	W, 69-68
F8	#15 Kentucky* (CBS)	L, 77-64
F11	Arkansas* (SEC Network)	W, 82-61
F15	at South Carolina* (SEC Network)	L, 63-61
F18	Vanderbilt* (SEC Network)	W, 65-61
F22	at #13 Auburn* (CBS)	L, 73-66
F26	at Arkansas* (SEC Network)	L, 86-69
F29	Florida* (ESPN2)	W, 63-58
M3	at #6 Kentucky* (ESPN)	9 p.m.
M7	#17 Auburn* (ESPN2)	Noon
M11-15	SEC Tournament (SEC Network)	

Schedule Key

1-James Naismith Classic (Toronto, Ontario) 2-Emerald Coast Classic (Niceville, Fla.) 3-Big 12/SEC Challenge

*SEC Game

All Times Eastern; Opponent Rankings are AP



Are you viewing these game notes on a wifi-enabled mobile device? If so, click on any game's score above to view the video highlights from that contest.

JOINING THE ELITE

Rick Barnes has orchestrated an impressive ascension over the last two-plus seasons. Since the 2017-18 campaign began, Tennessee owns a 73-28 record. The Vols' 57-15 record spanning the 2017-18 and 2018-19 campaigns led the SEC both in terms of wins and winning percentage.

OUICK FACTS

THE BASICS

Location: Knoxville, Tenn. Founded: 1794 Conference: Southeastern Enrollment: 29,460 Colors: Orange & White Nickname: Volunteers Mascot: Smokey Band: Pride of the Southland

Interim University President: Randy Boyd Knoxville Chancellor: Dr. Donde Plowman Faculty Representative: Dr. Donald Bruce Director of Athletics: Phillip Fulmer Athletic Department Phone: 865-974-1220 Ticket Office Phone: 1-800-332-VOLS (8657)

COURT FACTS

THOMPSON-BOLING ARENA

Capacity: 21.678 Record in Arena: 396-134 (.747), 33rd season Record on Current Court: 65-16 (.802), 5th season Largest Crowd: 25,610 vs. Kentucky (1/21/89) Largest Crowd at Current Capacity: 22,326 vs. Gonzaga (1/7/09)

MEDIA INFORMATION

CREDENTIALS

Outlets interested in obtaining credentials to cover Tennessee basketball home games must apply for credentials via Sports Systems:

www.sportssystems.com/clients/seccredentials/

Applications for single-game credentials should be submitted at least one week in advance of the game(s) one plans to cover.

COVERING PRACTICE

Only select Tennessee basketball practices are open to the media. Contact Associate AD Tom Satkowiak (tomsid@tennessee.edu) for dates and times. See Page 281 of the Tennessee Media Guide for specific coverage guidelines.

WEEKLY PRESS CONFERENCES

During SEC play, Rick Barnes hosts weekly media press conferences in the Ray and Lucy Hand Digital Studio. Lunch for attendees is provided in the Media Relations office.

SEC COACHES TELECONFERENCE

This year's SEC coaches teleconferences are scheduled to occur Jan. 2 and 23 as well as March 9. The postseason call takes place March 16. All SEC teleconferences can be listened to online at SECsports.com shortly after conclusion

Order of Appearance (All Times Eastern)

11:00 a.m.	Jerry Stackhouse, Vanderbilt
11:07 a.m.	Michael White, Florida
11:14 a.m.	Frank Martin, South Carolina
11:21 a.m.	Tom Crean, Georgia
11:28 a.m.	Will Wade, LSU
11:35 a.m.	John Calipari, Kentucky
11:42 a.m.	Rick Barnes, Tennessee
11:49 a.m.	Eric Musselman, Arkansas
11:56 a.m.	Nate Oats, Alabama
12:03 p.m.	Bruce Pearl, Auburn
12:10 pm.	Kermit Davis, Ole Miss
12:17 p.m.	Ben Howland, Mississippi State
12:24 p.m.	Cuonzo Martin, Missouri
12:31 p.m.	Buzz Williams, Texas A&M



TENNESSEE ROSTER

No.	Name	Pos.	Ht.	Wt.	CI.	Hometown (Previous School)
12	Victor Bailey Jr.	G	6-4	186	Jr.	Austin, Texas (University of Oregon)
23	Jordan Bowden	G	6-5	193	Sr.	Knoxville, Tenn. (22 Feet Academy [S.C.])
4^	Jacob Fleschman	G	6-3	176	RS-Jr.	Austin, Texas (Westlake High School)
10	John Fulkerson	F	6-9	212	RS-Jr.	Kingsport, Tenn. (The Christ School [N.C.])
0	Davonte Gaines	G	6-7	178	Fr.	Buffalo, N.Y. (Hargrave Military Academy [Va.])
5	Josiah-Jordan James	G	6-6	208	Fr.	Charleston, S.C. (Porter-Gaud School)
30^	Brock Jancek	F	6-8	222	So.	Knoxville, Tenn. (Knoxville Catholic HS)
13	Jalen Johnson	G	6-6	196	RS-Jr.	Durham, N.C. (Wesleyan Christian Academy)
21	Olivier Nkamhoua	F	6-8	224	Fr.	Helsinki, Finland (Bishop Walsh School)
3	Drew Pember	F	6-9	207	Fr.	Knoxville, Tenn. (Bearden HS)
34	Uroš Plavšić	F	7-0	240	RS-Fr.	Ivanjica, Serbia (Arizona State University)
35	Yves Pons	G/F	6-6	215	Jr.	Fuveau, France (INSEP Academy)
1	Lamonté Turner	G	6-2	187	RS-Sr.	Florence, Ala. (IMG Academy [Fla.])
25	Santiago Vescovi	G	6-3	188	Fr.	Montevideo, Uruguay (NBA Global Academy)

[^]walk-on

STAFF

Head Coach: Rick Barnes

Record at Tennessee: 104-63 (5th Year) Overall Record: 708-377 (33rd Year) Associate Head Coach: Michael Schwartz Assistant Coach: Desmond Oliver Assistant Coach: Kim English

Sports Performance Coach: Garrett Medenwald

Athletic Trainer: Chad Newman

Director of Player Development/Video Coord.: Bryan Lentz Director of Basketball Operations: Mary-Carter Eggert Director of Student-Athlete Development: Aubin Goporo

Assistant to the Head Coach: IJ. Poole

Graduate Managers: Lucas Campbell, Luke Schapker,

Brad Woodson

PRONUNCIATION GUIDE

Jordan Bowden	BAU-din (like old FSU coach)
Davonte Gaines	duh-VAHN-tay
Aubin Goporo	aw-bin guh-POR-oh
Brock Jancek	JAN-sik
Kofi Maze	CO-fee
Garrett Medenwald	MAY-dihn-wald
Olivier Nkamhoua	OH-liv-ee-AY KAHM-wuh
Uroš Plavšić	Ü-rōsh PLÄV-chich
Yves Pons	EEV POHNS
Lamonté Turner	luh-MAHN-tay
Santiago Vescovi	sahn-tee-AH-go vess-CO-vee

TENNESSEE BASKETBALL MEDIA RELATIONS



TOM SATKOWIAK Associate AD for Communications Cell: 865-696-2897

Email: TomSID@tennessee.edu Twitter: @TomSatkowiak



DOM PALUMBO

Media Relations Graduate Assistant Cell: 703-967-0776 Email: dpalumb1@vols.utk.edu Twitter: @Dom_Palumbo9

SOCIAL















BY THE NUMBERS



There are only six active NCAA head coaches who have more career Division I wins to their credit than **Rick Barnes** (708).



Three Tennessee players were selected in the 2019 NBA Draft. No school in the country produced more.

63.5

Tennessee ranks <u>third</u> among Division I teams in assist percentage, having assisted on 63.5 percent of its field goals this season.

NOTEWORTHY

SERIES HISTORY & NOTES

- The Kentucky series is UT's oldest and most-played among SEC opponents. The Vols and Wildcats first met on Feb. 5, 1910, and have clashed 229 times over the years.
- On 14 different occasions—first in 1950 and most recently in 2017—an unranked Tennessee team has defeated a Kentucky team ranked in the AP top 10.
- No program in college basketball has logged more wins over Kentucky than Tennessee (73).
- The Vols have beaten the Wildcats just five times at Rupp Arena, posting victories in 1977, 1979, 1999, 2006 and 2018.
- Kentucky is one of only two SEC schools (along with Alabama) to lead its all-time series against the Volunteers.
- Four Tennessee All-Americans were Kentucky natives:
 Allan Houston, Chris Lofton, Danny Schultz and Paul "Lefty" Walther.
- Tennessee has 15 all-time wins over the Wildcats at Thompson-Boling Arena, including four straight between 2016-19.

CALIPARI AMONG TENNESSEE'S MOST-FACED ACTIVE COACHES

 On Saturday, John Calipari will coach his 29th career game against the Vols. Among active college coaches, he has the most career meetings against Tennessee.

COACH	MEETINGS	UT's RECORD vs.	
John Calipari	28	11-17	
Tubby Smith	26	7-19	
Frank Martin	14	10-4	
Mark Gottfried	13	4-9	

VOLS HAVE NINE WINS AGAINST CALIPARI 2.0

 Since UK coach John Calipari returned to the college game in 2000-01, Tennessee has dealt him 11 losses.
 No team has more wins over Calipari-coached teams during that span.

TEAM	WINS
TENNESSEE	11
Florida	8
Louisville	7
Cincinnati	5
Auburn, Kansas, Ole Miss, Southern Miss	4

SECOND TIME'S A CHARM

- Over the last three seasons, Rick Barnes and his staff guided the Volunteers to an 11-2 record in regularseason rematch games (SEC Tournament games not included).
- The lone losses came this season at South Carolina and Arkansas

ROAD WARRIORS

- Dating to the start of the 2017-18 season, Tennessee has won more than half of its true road games, going 18-14 (.563).
- That includes victories at Kentucky, Iowa State, Georgia Tech, Wake Forest, Memphis, Alabama and Florida.

TENACIOUS D

- Even when the Vols have struggled to produce offense, their smothering defense has kept them afloat.
- Tennessee has allowed only eight of 29 opponents to score 70 points, and the Vols rank among the top 35 nationally in both scoring defense (28th, 63.2 ppg) and field-goal percentage defense (31st, .397).
- The Vols also rank eighth nationally—and first in the SEC—with 5.8 blocks per game.

BOWDEN AMONG SEC's BEST

- Senior guard Jordan Bowden ranks among the SEC's active career leaders in several statistical categories.
- He ranks third in points (1,337), fourth in steals (126), eighth in assists (252) and 10th in rebounds (454).
- Only Breein Tyree (Ole Miss) and Skylar Mays (LSU) have scored more career points among active players.

JB ALSO PROMINENT ON UT CHARTS

- Jordan Bowden also has placed his name prominently throughout the Tennessee career records book.
- His 1,337 points place him 25th on UT's career scoring list
- And his 184 3-pointers rank tied for seventh in program history. He is tied with former teammate and NBA rookie Admiral Schofield.

YVES' OFFENSIVE EVOLUTION


- Yves Pons totaled 94 points while appearing in 59 games during his first two seasons as a Vol.
- In his first eight games as a junior, he scored 101 points (12.6 ppg).
- Now Tennessee's fourth-leading scorer with 10.9 ppg, Pons is shooting .492 from the field this year and has scored 10 or more points 16 times.
- In the ESPN 2021 NBA Mock Draft released Jan. 22, Pons was projected as the 52nd overall pick, going to Philadelphia.

PONS RIDING BLOCK STREAK, APPROACHING UT SEASON RECORD

- Yves Pons, the SEC's leading shot-blocker, has blocked at least one shot in every game this season.
- His streak of 29 straight games with at least one block is the longest such streak by a Vol since at least the 1988-89 season (research is ongoing).
- Pons has blocked three or more shots in 15 games this season, including a program-record-tying six-block effort against Jacksonville State on Dec. 21.
- With two regular-season games left to play, he already ranks second on UT's single-season blocks list. The record is 73, by C.J. Black in 1997-98.

DI 0.01/0 0.41/150

RANK	PLAYER, SEASON	BLOCKS	GAMES	BPG
1	C.J. Black, 1997-98	73	29	2.52
2	Yves Pons, 2019-20	70	29	2.41
3	Kyle Alexander, 2018-19	64	37	1.73
4	Grant Williams, 2016-17	61	32	1.91
5	Doug Roth, 1988-89	60	30	2.00
6	Kyle Alexander, 2017-18	57	34	1.68
<u>T-7</u>	Grant Williams, 2018-19	55	37	1.49
<u>T-7</u>	C.J. Black, 1999-00	55	32	1.72
9	Armani Moore, 2015-16	54	33	1.64
10	Dyron Nix, 1986-87	53	29	1.83



SPECIALTY STAT TRACKER

Opponent	In Paint	Off TOs	2nd Chance	Bench
UNC Asheville	48	13	16	24
Murray State	26	18	9	18
vs. #20 Washingto		11	5	3
Alabama State	40	21	16	23
Chattanooga	18	3	11	<u>5</u> 2
vs. Florida State	14	11	5	
vs. #20 VCU	30	4	9	13
Florida A&M	40	21	22	20
#13 Memphis	20	11	10	8
at Cincinnati	30	18	8	8
Jacksonville State	36	19	6	11
Wisconsin	18	7	8	17
LSU	18	9	10	4
at Missouri	16	13	5	11
South Carolina	28	14	11	8
at Georgia	28	6	16	19
at Vanderbilt	42	20	4	10
Ole Miss	30	15	5	24
at #3 Kansas	32	8	11	1
Texas A&M	30	18	3	3
at Miss. State	20	11	17	17
at Alabama	30	21	20	<u>2</u> 3
#15 Kentucky	18	6	19	
Arkansas	40	8	13	16
at South Carolina	28	16	3	11
Vanderbilt	32	13	8	9
at #13 Auburn	22	15	7	11
at Arkansas	28	9	18	17
Florida	32	17	4	0
at #6 Kentucky				
#17 Auburn				
SEC Tournament				
Total +/-	+36	-37	+31	-154

FAST BREAK

21 (2x)

Season Highs

22 24 (2x)

The Volunteers under head coach **Rick Barnes** are 5-1 at home against bitter rival Kentucky, defeating the Wildcats in Thompson-Boling Arena in 2016, 2017, 2018 and 2019.

THE OPPONENT

NOTING THE WILDCATS



STAT LEADERS

SCORING	G-GS	Pts.	PPG
Immanuel Quickley	28-18	455	16.3
Tyrese Maxey	29-26	405	14.0
REBOUNDING	G-GS	Rebs.	RPG
Nick Richards	29-28	225	7.8
EJ Montgomery	26-24	143	5.5
ASSISTS	G-GS	Asts.	APG
Ashton Hagans	29-28	187	6.4
Tyrese Maxey	29-26	90	3.1

BLOCKS	G-GS	Blks.	BPG
Nick Richards	29-28	64	2.2
EJ Montgomery	26-24	31	1.2
STEALS	6-65	Stle	SDG

ABOUT KENTUCKY

Ashton Hagans

Tyrese Maxey

- Since losing on the road at then-16th-ranked Auburn on Feb. 1, Kentucky has ripped off eight consecutive SEC wins to bring home the 49th outright SEC championship in program history. The Wildcats currently sit at 24-5 overall and hold a league-best mark of 14-2 in SEC play.
- Sophomore guard Immanuel Quickley has been huge for the Wildcats, averaging 18.2 points per contest during their eight-game win streak. During this stretch of play, he's eclipsed 20 points four times and scored a career-high 30 points on Tuesday night at Texas A&M. His 16.3 points per game overall leads UK and ranks eighth in the SEC.
- Big man Nick Richards has also been a massive bright spot for the Wildcats, ranking third on the team in scoring (13.9 ppg) and first in both rebounds (7.8 rpg) and blocks (2.2 bpg). His 7.8 boards per contest ranks third in the SEC and his 2.2 blocks per game trail only Tennessee's Yves Pons for the most
- Kentucky also features the SEC's leading assist man in Ashton Hagans. Hagans is currently averaging 6.4 helpers per game. Hagans also leads UK in steals, with 2.0 per game, a mark that ranks second in the SEC, trailing only Missouri's Dru Smith.
- The University of Kentucky, founded in 1865, is one of just two land grant universities in the state of Kentucky. The other being NCAA Division II member Kentucky State. What was once the Agricultural and Mechanical College of Kentucky, UK now stands as the state's largest university with an undergraduate enrollment of 22.136.

LAST TIME VS. KENTUCKY

- Tennessee had no answer for 15th-ranked Kentucky on Feb. 8, 2020, falling to the Wildcats, 77-64, at Thompson-Boling Arena.
- In his first-ever taste of the heated border rivalry, freshman Santiago Vescovi led the Vols offensively, tying his career-high for points with 18.
- Senior Jordan Bowden and junior John Fulkerson both added 16 points for the Big Orange, as Bowden finished with a team-high nine rebounds.
- · Tennessee junior Yves Pons finished the game with four blocks, extending his streak of consecutive games with at least one block to 23.
- Immanuel Quickley led Kentucky with 18 points.
- In the first half, UK went on an 8-0 run to build an 11-point lead. The Vols responded with their own 5-0 scoring streak to make it a six-point game, 26-20.
- The Wildcats hung tough and built on their lead, but Fulkerson closed out the first half with a pair of free throws to cut Kentucky's halftime lead to seven, 37-
- At the break, Fulkerson led the Vols with 12 points, eight of which came at the foul line. The junior also recorded four rebounds in the first 20 minutes.
- Coming out of the break, Fulkerson scored Tennessee's first three points of the second half, and Vescovi followed with one of his four 3-pointers of the afternoon.
- With just more than nine minutes left in the contest, Vescovi hit his third triple of the half to bring the Vols within four points, but Kentucky had an answer for every charge Tennessee attempted to mount down the stretch.

MEMORABLE VOL PERFORMANCES AGAINST KENTUCKY

- Kevin Punter Jr.'s 27 points were the most scored by a Vol against the Kentucky in 10 years as Tennessee defeated the Wildcats, 84-77, Feb. 2, 2016, in Knoxville. The senior point guard made three 3-pointers and was 11-of-12 at the free-throw line.
- · Chris Lofton reeled off 31 points, Major Wingate scored 12 and longtime NBA point guard C.J. Watson added 10 as No. 11 Tennessee beat Kentucky 75-67 at Rupp Arena on Feb. 7, 2006.
- Beating the Wildcats was three times as nice during the 1978-79 season. UT notched program win No. 900 in Lexington on Jan. 20, 66-55, before topping UK 101-84 in Knoxville on Feb. 17. Then the Vols won the 1979 SEC Tournament with a 75-69 win over UK in Birmingham, Alabama, on March 3. Current Vol Network radio analyst Bert Bertelkamp was a junior on that Tennessee team.
- As Bernard King walked off the court at Memorial Gym after a deflating 88-82 loss on Jan. 13, 1975, a Kentucky fan flipped a lit cigarette into the Tennessee legend's hair. Outraged, King vowed he would never lose to Kentucky again. He vigorously carried out that promise, finishing his career 5-1 against the Wildcats.

BARNES + CALIPARI = 1,400+ WINS

- · Saturday's game features the two winningest coaches (total career Division I wins) in the SEC.
- John Calipari is the league's active leader in career wins, with 732. Rick Barnes is a close second with 708 victories to his credit.
- · Among all active Division I head coaches, Calipari and Barnes rank sixth and seventh, respectively, in total head coaching wins.
- · Barnes and Calipari became friends while working a Pitt basketball camp in the late 1970s. The star player at that camp? Current Arizona head coach Sean Miller.

PRESEASON & IN-SEASON HONORS



Jordan Bowden

Naismith Memorial Basketball Hall of Fame

Jerry West Award Watch List

Street & Smith's Superlatives

- SEC All-Sharpshooter Team
- NCAA March Madness (Andy Katz)
- Top 11 Breakout Candidates

Preseason All-SEC

Coaches (2nd)

SEC Player of the Week (Nov. 18, 2019)



Josiah-Jordan James

Athlon Sports Superlatives

- No. 9 Impact Freshman ESPN.com
- No. 10 Impact Freshman



Lamonté Turner

Naismith Memorial Basketball Hall of Fame

· Bob Cousy Award Watch List


Preseason All-SEC

• Blue Ribbon, Coaches (2nd)

Street & Smith's Superlatives

• SEC All-Defense Team

James Naismith Classic Game MVP (Nov. 16, 2019) Emerald Coast Classic All-Tournament Team



SO MANY ROSTER MOVES!

- The biggest storyline of of Tennessee's season has been the unusual abundance of roster moves the team had to work through. A timeline follows...
- Preseason The Vols received word that transfer big man Uroš Plavšic's waiver for immediate eligibility was denied; it was also denied on appeal shortly thereafter.
- Nov. 20 It was announced that redshirt sophomore forward Zach Kent decided to step away from the program indefinitely.
- Dec. 11 Kent entered the NCAA Transfer Portal (he has since transferred to Delaware State).
- Dec. 21 Fifth-year guard **Lamonté Turner** announced that he was ending his UT playing career immediately due to thoracic outlet syndrome.
- Dec. 28 18-year-old, Uruguayan guard Santiago Vescovi arrived in Knoxville and joined the team. He started in his college debut seven days later.
- Jan. 14 The NCAA's Committee for Legislative Relief informed UT that Plavšic's final appeal resulted in a reversal of the NCAA's initial decision. Plavsic became eligible to compete immediately (after being forced to sit out the team's first 15 games).
- Feb. 1-11 Starting guard **Josiah-Jordan James** missed four straight games with a groin injury.

WINDICATORS

- Tennessee under **Rick Barnes** is 50-6 when holding its opponent below a .390 field-goal percentage.
- Tennessee under **Rick Barnes** is 45-3 when it takes a double-digit lead into halftime.
- The Vols are 10-1 this season when they total 16 or more assists as a team.
- The Vols are 6-2 during Josiah-Jordan James career when he records five or more assists

GUARDS HITTING THE GLASS

- Did you know that Vols senior **Jordan Bowden** has the 10th-most career rebounds among all active players in the SEC? He has 454 boards in his career.
- True freshman Josiah-Jordan James ranks second on the team with 5.6 rpg. He stands as one of the league's top-rebounding freshmen.
- James pulled down 13 rebounds in UT's win over Alabama State on Nov. 20 and has totaled 10+ rebounds twice this year.

INITIATE LOCKDOWN SEQUENCE

- History indicates that teams are likely to experience a lengthy scoring drought when they face the Vols.
- 16 times this season, Tennessee has held an opponent scoreless or without a field goal for a span exceeding five minutes of game action.

DURATION	OPPONENT	DETAILS
12:02	Memphis	One field goal (1-13)
10:43	Florida	No field goals (0-9)
9:39	Alabama State	No field goals (0-11)
8:40	VCU	No field goals (0-11)
7:21	Murray State	Scoreless (0-10)
6:58	Auburn (A)	No field goals (0-7)
6:38	Florida State	No field goals (0-6)
6:14	Chattanooga	Scoreless (0-9)
6:11	South Carolina (H)	No field goals (0-10)
5:52	Arkansas (H)	Scoreless (0-3)
5:41	Florida A&M	No field goals (0-6)
5:35	Kansas	No field goals (0-2)
5:34	Vanderbilt (H)	Scoreless (0-7)
5:31	UNC Asheville	No field goals (0-5)
5:05	Vanderbilt (A)	No field goals (0-3)
5:00	Texas A&M	No field goals (0-8)

TURNOVER WOES UNUSUAL

- Approaching the end of the regular season, this is the most turnover-prone team of Rick Barnes' tenure at Tennessee.
- These Vols average 13.7 turnovers per game (13.8 in SEC play). Tennessee's previous high under Barnes was the 2016-17 squad, which averaged 12.5 tpg. It's the highest average for any Barnes team since his 2012-13 Texas squad averaged 14.8 tpg.
- Upperclassmen are responsible for 51.9 percent of those turnovers (22.4 percent by seniors and 29.5 percent by juniors).
- Freshmen have committed 45.3 percent of the team's turnovers.
- To add some context, upperclassmen account for 62.9 of the team's total minutes played. Freshmen own 36.8 percent of the team's minutes.

UTROSTER FEATURES SEVEN LEFTIES

- While most studies estimate that 10 percent of the population ils left-handed, lefties make up nearly half of this Tennessee basketball team. Seven current Vols are "southpaws."
- UT's left-handers include: Victor Bailey Jr., John Fulkerson, Davonte Gaines, Josiah-Jordan James, Jalen Johnson, Yves Pons and Santiago Vescovi.
- Tennessee has more left-handed players than any other team in the SEC this season.
- During the season-opening win vs. UNC Asheville (11/5/19), UT had five lefties on the court for a stretch.

NATIONAL POLLS

ASSOCIATED PRESS POLL

Updat	ted: March 2		
Rank	School	Record	Points
1	Kansas (64)	26-3	1600
2 3 4	Gonzaga	29-2	1514
3	Dayton	27-2	1453
	Baylor	25-3	1395
5	San Diego State	28-1	1375
6	Kentucky	24-5	1253
7	Florida State	24-5	1164
8 9	Seton Hall	21-7	1145
	Maryland	23-6	1041
10	Louisville	24-6	948
11	Creighton	22-7	843
12	Duke	23-6	809
13	Oregon	22-7	802
14	Villanova	22-7	779
15	BYU	24-7	756
16	Michigan State	20-9	726
17	Auburn	24-5	575
18	lowa	20-9	492
19	Ohio State	20-9	489
20	Penn State	21-8	367
21	Houston	22-7	265
22	Virginia	21-7	219
23	Illinois	20-9	208
24	Wisconsin	19-10	179
25	Michigan	18-11	94

Receiving votes: Butler 68, UCLA 54, Stephen F. Austin 47, ETSU 31, West Virginia 22, Providence 17, Colorado 13, Marquette 12, Arizona 9, Texas Tech 9, Stanford 4, Oklahoma 4, Arizona State 4, Northern Iowa 4, Saint Mary's 2, LSU 2, New Mexico State 2, Wichita State 2, Vermont 1, USC 1, Belmont 1

Dropped from rankings: West Virginia 20, Colorado 21, Texas Tech 22

USA TODAY COACHES' POLL

Updated: March 2

Rank	School	Record	Points
1	Kansas (32)	26-3	800
2	Gonzaga	29-2	742
3	Dayton	27-2	741
3 4	Baylor	25-3	694
5	San Diego State	28-1	680
6	Kentucky	24-5	628
7	Seton Hall	21-7	567
8	Florida State	24-5	555
9	Maryland	23-6	516
10	Louisville	24-6	494
11	Duke	23-6	419
12	Villanova	22-7	392
13	Oregon	22-7	387
14	Creighton	22-7	385
15	Auburn	24-5	323
	BYU	24-7	323
17	Michigan State	20-9	310
18	lowa	20-9	301
19	Ohio State	20-9	240
20	Penn State	21-8	232
21	Houston	22-7	141
22	Virginia	21-7	79
	Illinois	20-9	79
24	Wisconsin	19-10	78
25	Butler	20-9	60

Receiving Votes: Michigan 31, UCLA 30, West Virginia 27, Colorado 26, Northern Iowa 19, ETSU 16, Stephen F. Austin 15, Texas Tech 14, Arizona 14, Marquette 13, Saint Mary's 13, LSU 4, Providence 3, Texas 3, Yale 2, USC 2, Stanford 1, Wichita State 1

Dropped from rankings: West Virginia 19, Colorado 20, Texas Tech 21, Michigan 22, Arizona 24

TRACKING TENNESSEE

	AP	Coaches
Pre	RV	25
11/11	RV	no poll
11/18	20	17
11/25	17	16
12/2	21	20
12/9	19	T-17
12/16	21	21
12/23	RV	RV
12/30	NR	NR
1/6	NR	NR
1/13	NR	NR
1/20	NR	NR
1/27	NR	NR
2/3	NR	NR
2/10	NR	NR
2/17	NR	NR
2/24	NR	NR
3/2	NR	NR
3/9	-	-
Final	-	-

Ratings Tracker (through March 1)
ESPN.com BPI 56
KenPom.com 67
NCAA NET Rankings 69
Sagarin 61

Tennessee's "Best" NET Wins: 33 Florida, 42 Alabama, 47 Arkansas, 56 VCU

2019-20 SEC STANDINGS (through Feb. 28)

	SEC	Pct.	Н	Α	ALL	Pct.	Н	Α	N	Postseason
Kentucky [^]	14-2	.875	8-0	6-2	24-5	.828	16-1	7-2	1-2	W8
Auburn	11-5	.688	8-0	3-5	24-5	.828	16-0	4-5	4-0	L1
LSU	11-5	.688	7-1	4-4	20-9	.690	14-2	5-5	1-2	W1
Mississippi State	10-6	.625	7-1	3-5	19-10	.655	13-2	4-6	2-2	W2
Florida	10-6	.625	7-1	3-5	18-11	.621	11-3	3-7	4-1	L1
South Carolina	9-7	.563	6-2	3-5	17-12	.586	11-5	6-5	0-2	L1
Texas A&M	8-8	.500	4-4	4-4	14-14	.500	10-6	4-4	0-4	L2
Tennessee	8-8	.500	5-3	3-5	16-13	.552	11-5	3-7	2-1	W1
Alabama	8-8	.500	5-3	3-5	16-13	.552	10-4	4-7	2-2	W1
Missouri	6-10	.375	5-3	1-7	14-15	.483	11-4	2-9	1-2	L1
Arkansas	6-10	.375	4-4	2-6	18-11	.621	14-4	4-7	0-0	L1
Ole Miss	5-11	.313	4-4	1-7	14-15	.483	11-5	1-9	2-1	W1
Georgia	5-11	.313	4-4	1-7	15-14	.517	12-4	2-8	1-2	W1
Vanderbilt	1-15	.063	1-7	0-8	9-20	.310	9-10	0-9	0-1	L7



TEAM NOTES

BOWDEN'S HS JERSEY RETIRED

- On Thursday, Dec. 19, Knoxville's Carter High School retired **Jordan Bowden's** No. 3 jersey.
- All of Bowden's Tennessee teammates attended the ceremony, joining Bowden and his family on the court.

VOLS SIGN NATION'S #4 CLASS

- Nov. 13, 2019, was an historic day for the Tennessee basketball program, as the Volunteers received signed National Letters of Intent from three elite prospects who comprise one of the most outstanding recruiting classes in program history.
- Five-star prospects Keon Johnson and Jaden Springer and four-star prospect Corey Walker Jr. give Tennessee a signing class that is ranked as high as No. 4 nationally by 247Sports, Rivals and ESPN. All three of those services also list Tennessee's three signees among the top 40 prospects in the Class of 2020.
- All three signees are expected to enroll in the summer of 2020 and will be freshmen next season.
- All three also were named to the Atlanta Tipoff Club's watch list for the 2020 Jersey Mike's Naismith High School Trophy for Boys Player of the Year Award.
- Springer is a 2020 McDonald's All-American.
- Including current freshman Josiah-Jordan James, Tennessee has now signed four national top 50 recruits during the Barnes era.

FUTURE FOES

- Tennessee next season will finish up home-and-home series with Cincinnati (in Knoxville) and Wisconsin (in Madison). Both series began this season.
- And as the third and final game of the current contract, Tennessee will face in-state foe Memphis next season in Nashville at Bridgestone Arena.

TENNESSEE SET TO PLAY IN 2020 CHARLESTON CLASSIC

- Tennessee is set to join the eight-team field at the 2020 Charleston Classic, which takes place Nov. 19-22, 2020, in beautiful and historic Charleston. South Carolina.
- The tournament field also includes Florida State, Houston, Oklahoma State, Penn State, Seton Hall, VCU and host College of Charleston.
- Games will take place at CofC's 5,100-seat TD Arena.

DIPLOMA CULTURE

- Having graduated last May, senior **Lamontè Turner** is taking graduate-level courses this season.
- Junior guard Jalen Johnson graduated Dec. 13, while fellow juniors Jacob Fleschman and John Fulkerson project to complete their degrees in May.

SEVEN EARN VOLSCHOLAR STATUS

- Seven members of Tennessee's roster are wearing the VOLScholar patch on their jersey this semester: Jacob Fleschman, John Fulkerson, Davonte Gaines, Brock Jancek, Kofi Maze, Drew Pember and Uroš Plavšic.
- To be eligible to wear the patch, UT student-athletes must achieve a 3.0 GPA in either of the two previous semesters, or they must own a cumulative 3.0 GPA.

WE LOVE A PACKED HOUSE

- Dating to the start of last season, Tennessee has played 20 games in front of sold-out—and sometimes over-capacity—crowds.
- That includes seven home games as well as games at Memphis, Florida, Vanderbilt, South Carolina, Kentucky, LSU, Ole Miss, Auburn (twice), the 2019 Emerald Coast Classic (two games), Cincinnati and Kansas.

VOLS' SIX FRESHMEN AVERAGE 6-7^{1/2}

- Tennessee's six scholarship freshmen have an average height of 6-7^{1/2}.
- Santiago Vescovi is the shortest of the bunch at 6-3. The others, in ascending order, are Josiah-Jordan James (6-6), Davonte Gaines (6-7), Olivier Nkamhoua (6-8), Drew Pember (6-9) and Uroš Plavšic (7-0).
- The full team boasts an average height of 6-6.

COMPREHENSIVE EXCELLENCE

- Six Tennessee athletics teams are currently ranked in the top 25 of their respective sports—including one ranked No. 3.
- Those teams include women's swimming (No. 3, TYR/CSCAA), men's track & field (No. 8, USTFCCCA), men's tennis (No. 10, ITA), men's swimming (No. 12, TYR/CSCAA), baseball (No. 18, Baseball America) and softball (No. 20, NFCA).
- Women's tennis is ranked just outisde the top 25, landing at No. 26 (ITA).

ONE-LOSS VOL MANAGERS RANKED NO. 3 IN THE COUNTRY

- Tennessee's manager team is 8-1 this season and has ranked No. 3 the @ManagerGames_ national rankings.
- The Vol managers—who spent much of the season ranked No.1 in the country—own a +9.7 scoring margin, with victories over Memphis (73-70), Wisconsin (87-53), LSU (72-61), Missouri (74-64), Ole Miss (76-74), Texas A&M (70-50), Mississippi State (63-58) and South Carolina (77-60).
- The Tennessee managers' lone loss came on the road at Alabama on Feb. 3. It was a miserable shooting performance by the cagers in orange, who fell, 61-46.

"OUOTES"

COMMENTS THAT TELL A STORY

"What he's done is turn himself from being college basketball's apex athletic freak into a very legitimate NBA prospect. He's one of the best defenders you'll find in the collegiate ranks. He's built like D.K. Metcalf, he can move like a ballet dancer and he has the vertical of someone that can win an NBA dunk contest. Players like that don't come around too often."

- Rob Dauster (NBC Sports) on Yves Pons

"He's adjusting way easier than I would if I went to Uruguay. He's tough. He's a competitor, and he has a lot of fight in him. I love that about him."

- Jordan Bowden on Santiago Vescovi

"I grew up coming to all the games when I was younger with my mom and seeing all of the tradition and all of the fans. It's something that I wanted to be a part of, so coming here to play basketball was a dream come true."

- Jordan Bowden, Knoxville native

"I want to play more than I have in past seasons. I want to be solid, be able to bring something to the table every day and be consistent, not just a one-trick pony. I want to do all things—make shots but finish some in transition, rebound, a steal here, a block there, a deflection—just be an all-around player. I want to focus on that role and be able to expand on it if called to do so."

- Jalen Johnson

"I was not always the tall kid. In high school I was 6-foot. I had always been a guard. I played guard all through middle school, freshmen year. So then freshmen to sophomore year I went from 6-foot to 6-6. You can see it on my learner's permit. So I went from 6-foot to 6-6, then 6-6 to 6-8 and then 6-8 to 6-10."

- Drew Pember

"Coach Barnes coaches the walk-ons, everybody the same, the same treatment. You would think, 'Coach, why you spending time coaching him? That doesn't make sense. Why?' But he has a motive for everything. I've seen it with me. He coached me (tough) my sit-out year. The next year, I knew everything. So he has a reason why he does stuff. I talk to VJ (Bailey) a lot about that."

- Lamonté Turner

[^] SEC Champion

255 WEEKS IN THE TOP 25 RANKINGS

 During his 33 seasons as a head coach, Rick Barnes has guided his teams to a total of 255 weeks in the Associated Press Top 25 rankings. That includes 118 total weeks in the top 10.

SCHOOL	WEEKS IN TOP 25	WEEKS IN TOP 10
George Mason	0	0
Providence	2	0
Clemson	34	14
Texas	180	84
Tennessee	39	20
TOTAL	255	118

VOLS SEE NATION'S LONGEST HOME WIN STREAK HALTED AT 31

- Tennessee's Dec. 14 loss to 13th-ranked Memphis ended a 31-game home win streak for the Vols. It was the longest active streak in the nation at the time.
- The streak dated to the 2017-18 season. The Vols won their final eight games at Thompson-Boling Arena that year before going 18-0 at home last season.
- Tennessee's most recent previous loss in Knoxville was a 94-84 loss to Auburn on Jan. 2, 2018.

TENNESSEE LOST 70 PERCENT OF ITS SCORING, TOP THREE SCORERS

- After losing four of the five starters from last year's squad and eight total players, the Vols have gone from one of the most experienced rosters in college basketball to one of the greenest.
- Of its 3,035 total points scored last season, Tennessee returned just 922 points—30 percent of its total scoring.
- UT's top three scorers from a year ago in Grant Williams (18.8 ppg), Admiral Schofield (16.5 ppg) and Jordan Bone (13.5 ppg) either graduated or elected to forgo their senior season to pursue a professional playing career.
- In addition to scoring, Tennessee also lost the majority of its production from last season in blocks (71.9%), assists (66.0%) and rebounding (65.1%).

BAILEY ON THE BENCH THIS YEAR

- After transferring from Oregon this past summer, guard Victor Bailey Jr. is sitting out this season and will have two years of remaining eligibility starting next year.
- Bailey played in 73 games at Oregon, including eight starts, and averaged 7.0 points in 17.9 minutes per game. As a sophomore last season, he scored in double figures 13 times and dropped a season-high 20 points on UCLA.
- Residents of Austin, Texas, the Bailey family is very familiar with Rick Barnes. Bailey's mother, 1996 Olympic bronze medalist Tonja Buford-Bailey, was an assistant track coach at the University of Texas while Barnes was leading the Longhorns' hoops program.
- Bailey Jr.'s father, Victor Bailey Sr., was a second-round NFL Draft pick out of Missouri in 1993 (wide receiver).

SCHWARTZ PROMOTED; RISING STAR ENGLISH JOINS STAFF

- After former lead assistant Rob Lanier accepted the head coaching job at Georgia State last spring, Rick Barnes promoted Mike Schwartz to associate head coach (the same title Lanier held).
- The vacancy created by Lanier's departure was very quickly filled, as Barnes immediately hired rising star Kim English as an assistant coach. A former All-Big 12 performer at Missouri and NBA Draft pick, English had previously worked as an assistant at Tulsa and most recently Colorado.
- Immensely confident in each of his assistants, Barnes often publicly asserts that each of them, **Desmond Oliver** included, is ready to take the reins as a Division I coach now.

VOLS' ROSTER BOASTS INTERNATIONAL FLAVOR

- •Tennessee head coach **Rick Barnes** has vastly expanded the program's recruiting pipelines since arriving on Rocky Top, including internationally. Since his hiring in 2015, Barnes has now signed six international players.
- Junior wing **Yves Pons**, from Fuveau, France, has seen his role increase significantly this season.
- Pons—who was born in Port-au-Prince, Haiti—attended the INSEP (National Institute of Sport and Physical Education) Academy in Paris. Other notable INSEP basketball alums include Boris Diaw, Tony Parker and Ronny Turiaf.
- The Vols' other international team members this season are forwards Olivier Nkamhoua, from Helsinki, Finland, Uroš Plavšic, from Ivanjica, Serbia, and Santiago Vescovi, from Montevideo, Uruguay.
- Nkamhoua competed for Finland (as a 6-4 point guard) in 2016 FIBA U16 European Championships divisional play. He is a true freshman this season.
- Plavšic, a redshirt freshman, has competed against fellow Serbian and NBA All-Star Nikola Jokic of the Denver Nuggets, as well as Croatian NBA center Ivica Zubac
- Vescovi is a mid-year enrollee who joined the team in December of 2019. The true freshman guard came to UT from the NBA Global Academy in Canberra, Australia.
- All four players are the first from their respective countries to play for the Vols. Overall, Tennessee has signed 11 international players in its program history.

INTERNATIONAL LINEUP

- It hasn't happend yet, but this year's Vols could potentially play a lineup that features five different nationalities: American (multiple Vols), Finnish (Nkamhoua), French (Pons), Serbian (Plavšić) and Uruguayan (Vescovi).
- For three straight games in February, four nationalities were represented in UT's starting lineup. That was a first in program history.

PONS LOGGED FIBA MINUTES IN FRANCE

- Junior Yves Pons spent the summer training with the U20 French National Team and then competing in the FIBA U20 European Championships July 13-21 in Israel.
- Pons started all seven games for France, averaging 2.6 points per game.
- The French team fell to Germany in the third-place game.

EGGERT'S EFFICIENCY AN ASSET

- Mary-Carter Eggert is one of only two women who serve as the Director of Basketball Operations with a men's program at the "major-conference" level (Cal employs the other).
- Now in her fifth year in that vitally important role, Eggert keeps the program organized, efficient and running smoothly like a well-oiled machine.
- Vols freshman Josiah-Jordan James: "MC is really
 the mastermind behind it all. She's our coach off
 the court. She plays a big role in all of the players'
 lives by checking on us daily, making sure we have
 everything we need, and she always keep our
 spirits up. She brightens every room she's in, and
 Tennessee basketball wouldn't be as great as it is
 without her."

"BLACKJACK" EARNS SCHOLARSHIP

- Redshirt junior guard **Jacob Fleschman**, known to his coaches and teammates as "Blackjack," has been placed on scholarship after spending his first three and a half years with the program as a walk-on.
- Coach Rick Barnes made the surprise announcement in the locker room following Tennessee's win at Vanderbilt on Jan. 20.

TEAM STAT RANKINGS (SEC & NCAA)

Category Stat	SEC	NCAA	SEC*
Scoring Offense 66.7	13	294	66.3 12
Scoring Defense 63.2	1	28	66.3 1
Scoring Margin +3.6	9	134	0.0 8
FG Pct. .432	10	210	.433 8
FG Pct. Defense .397	3	31	.401 3
3FG Pct. .306	10	302	.309 10
3FG Pct. Defense .321	9	124	.320 9
Free Throw Pct. .746	5	59	.750 7
Rebounds Per Game 34.9	9	200	32.9 12
Rebound Defense 33.4	6	-	33.8 4
Rebound Margin +1.5	9	137	-0.9 10
Off. Rebs Per Game 10.0	10	170	9.8 9
Def. Rebs Per Game 24.9	10	221	23.1 10
Assists Per Game 14.7	1	57	14.0 3
Assist/Turnover 1.1	3	116	1.0 6
Turnovers Per Game 13.7	9	221	13.8 13
Turnover Margin -0.7	11	238	-1.0 11
Blocks Per Game 5.8	1	8	5.9 1
Steals Per Game 6.0	11	203	6.0 T-7
Fouls Per Game 18.2		227	19.9 -
SEC thru March 2 NCAA thru March	h 1	* Confere	nce games <u>only</u>

GAMES STARTED

	Streak	2019-20	Career	SEC
Victor Bailey Jr.	-	-	8	-
Jordan Bowden	29	29	97	52
John Fulkerson	29	29	36	16
Davonte Gaines	-	1	1	-
Josiah-Jordan James	4	24	24	11
Jalen Johnson	-	2	2	2
Olivier Nkamhoua	-	-	-	-
Drew Pember	-	-	-	-
Uroš Plavšić	-	3	3	3
Yves Pons	29	29	42	22
Lamonté Turner	-	11	35	17
Santiago Vescovi	17	17	17	16
Santiago Vescovi	17	17	17	10

NON-CONFERENCE BREAKDOWN

Team	Current Record	Result
UNC Asheville	14-15	W, 78-63
Murray State	22-8	W, 82-63
Washington	13-16_	W, 75-62
Alabama State	8-20	W, 76-41
Chattanooga	19-12	W, 56-48
Florida State	24-5_	L, 60-57
VCU	18-11	W, 72-69
Florida A&M	12-14	W, 72-43
Memphis	20-9_	L, 51-47
Cincinnati	18-10	L, 78-66
Jacksonville Stat	e 13-18	W, 75-53
Wisconsin	18-10_	L, 68-48
Kansas	26-3	L, 74-68
		through March 1



THOMPSON-BOLING ARENA



CAPACITY: 21,678 | OVERALL RECORD IN 33 YEARS AT THOMPSON-BOLING ARENA: 396-134

FACILITIES NOTES

15-YEAR STREAK OF TOP-20 ATTENDANCE

- Tennessee finished fourth nationally in average regularseason home attendance last year, drawing an average of 19,034 fans to 18 games at Thompson-Boling Arena.
- Last season's average home attendance of 19,034 was Tennessee's highest since the 2009-10 campaign, during which it drew an average of 19,168 fans per game at Thompson-Boling Arena.
- The Vols have ranked among the top 20 in men's college basketball attendance for 15 consecutive years, including seven seasons ranked in the top five nationally.

2018-19 AVERAGE HOME ATTENDANCE LEADERS

1. Syracuse	21,992	6. Creighton	17,108
2. Kentucky	21,695	7. Kansas	16,236
3. North Carolina	19,715	8. Indiana	16,187
4. Tennessee	19,034	9. Louisville	15,748
5. Wisconsin	17,170	10. Nebraska	15,649

SEASON-TICKET SALES STAGGERING

- Tennessee has sold 15,291 season tickets this season, marking the program's highest total since 2008-09 (16.645).
- Before selling any single-game tickets, UT's season-ticket total by itself would be high enough to ensure a top-12 finish in average home attendance.
- The total of Tennessee's season-tickets sold is more than the <u>capacity</u> of most (close to 300) Division I basketball venues, including 48 of the 65 "Power Five" arenas.

HOME HOOPS DURING THE BARNES ERA

- The Volunteers own a 65-16 record at Thompson-Boling Arena under the direction of head coach Rick Barnes.
- With Barnes on the bench, Tennessee is 31-12 at home against SEC opposition.
- The Vols' recent 31-game home win streak was longest of the Barnes era and also was the third-longest home win streak in program history (it ended Dec. 14).
- Barnes has led the Vols to a 4-5 home record against AP top-25 opponents.

AVERAGE HOME ATTENDANCE DURING THE BARNES ERA

Season	Average	NCAA Rank
2015-16	14,233	17th
2016-17	13,637	20th
2017-18	16,210	8th
2018-19	19,034	4th
2019-20	18,854	4th

VOL FANS EAGER TO PACK TBA

- Four of Tennessee's home games this season sold out before the end of October: Memphis (Dec. 14), Kentucky (Feb. 8), Florida (Feb. 29) and Auburn (March 7).
- A fifth home game, against Wisconsin (Dec. 28), sold out on Nov. 11.
- · Last season, Tennessee also had five sellouts.
- The Vols and Lady Vols combined for a total attendance of 476,317 last season—the most of any school in the country.

20,000 STRONG

- Since Rick Barnes was named head coach prior to the 2015-16 campaign, Tennessee has played in front of 14 home crowds of 20,000 or larger. That includes eight games last season and three this season.
- Tennessee has played in front of 64 home crowds larger than 20,000 over the last 13 seasons.

LARGEST VENUES & LEGENDS IN THE RAFTERS

LARGEST COLLEGE ARENAS

1. The Carrier Dome (Syracuse)	35,446	
2. Rupp Arena (Kentucky)	23,500	
3. KFC Yum! Center (Louisville)	22,090	
4. Dean Smith Center (North Carolina)	21,750	
5. Thompson Boling Arena (Tennessee)	21,678	
6. Bud Walton Arena (Arkansas)	19,368	
7. Marriott Center (BYU)	19,000	
8. Value City Arena (Ohio State)	18,809	
T9. Thomas and Mack Center (UNLV)	18,000	
T9. Colonial Life Arena (South Carolina)	18,000	

LEGENDS IN THE RAFTERS

RETIRED NUMBERS

Dale Ellis

Name	No.	Retired on	
Ray Mears (coach)	*	March 1, 2006	
John Ward (broadcaster)	*	March 1, 2006	
Bernard King	53	Feb. 13, 2007	
Ernie Grunfeld	22	March 2, 2008	
Allan Houston	20	March 6, 2011	
RETIRED JERSEYS			

March 1, 2014

* Honored with a personalized banner bearing the "Power T" logo

COMMITMENT TO BASKETBALL

- Prior to the 2007-08 season, UT added a basketball-only practice facility, Pratt Pavilion, which houses two full-size gyms as well as an athletic training room, weight room and film-study room.
- Construction of Pratt Pavilion also marked the beginning of the "first phase" of renovations to Thompson-Boling Arena. This \$19 million phase included the addition of 32 luxury suites located in the north balcony, a loge area just below the suites that includes 166 side court seats, new seats for the entire arena, a \$3 million center-hung scoreboard and concourse refurbishments, such as graphics and other amenities.
- In the "second phase" of Thompson-Boling Arena renovations, the athletics department overhauled the men's and women's basketball offices during the 2010-11 campaign, creating a new and impressive "front door" for both programs.
- New to Thompson-Boling Arena for the 2013-14 season was a 360-degree LED ribbon board that runs along the bottom of the upper deck.
- In March of 2014, Thompson-Boling Arena became the third college basketball arena to install an LED lighting system, which features fixtures that are smaller, brighter, and up to 85 percent more efficient than conventional arena metal halide lights.
- The weight room in Pratt Pavilion was renovated and expanded to 4,350 square feet in the summer of 2016. Additions include a full-court-length stretch of synthetic turf, a custom rubber floor, a 40-foot, steel-reinforced throwing wall, six Keiser Functional Trainers, four TRUEStretch Cages, three custom, 10foot Power Lift pulley units (ideal for taller student-athletes), seven sets of 90-pound PowerBlocks and a zoned, high-powered stereo system.
- In September 2018, work concluded on a \$5 million locker-room renovation at Thompson-Boling Arena. In addition to the beautifully revamped spaces for the men's and women's teams, the Larry Pratt Basketball Locker Room Complex also includes an athletic training facility featuring world-class hydrotherapy systems.

MISC NOTES

VOLS WELL REPRESENTED IN THE NBA

- Multiple Tennessee alums have a presence in the NBA in 2019-20—highlighted by a pair of veteran starters with the Philadelphia 76ers in forward Tobias Harris (2010-11) and guard Josh Richardson (2011-15).
- Three VFLs had their names called in June's NBA Draft.
 Grant Williams was drafted in the first round (22nd overall) by the Boston Celtics. Admiral Schofield was selected 42nd overall, and Jordan Bone was taken with the 57th pick. Draft-day trades sent Schofield to Washington and Bone to Detroit.
- Tennessee was one of five schools to have three players selected in the NBA Draft, and UT was the first school to have three upperclassmen selected in the same draft since Vanderbilt in 2012.
- Harris is in his ninth NBA season. He started all 82 regular-season games last year (55 with the Los Angeles Clippers and 27 with the 76ers). He averaged a career-best 20.0 points per game, and his 18.2 ppg with the Sixers ranked second on the team. For his career, Harris averages 15.4 points, 6.0 rebounds and 1.9 assists while shooting .364 from 3-point range.
- Richardson is playing his fifth NBA season—the previous four with Miami. The 26-year-old has started 154 games over the last two seasons and averages 12.1 points, 3.2 rebounds and 2.9 assists during his NBA career. He also shoots at a .368 clip from 3-point range.
- Shooting guard Jordan McRae (2010-14), now in his sixth season as a pro, was traded from the Washington Wizards to the Denver Nuggets on Feb. 6. He was averaging 12.8 ppg with the Wizards.
- New York Knicks Assistant GM Allan Houston (1989-93) continues to play a key insider's role with the franchise he once starred for. He also serves as GM of the NBA G-League's Westchester Knicks.

VFLs KNOCKING ON NBA'S DOOR

- Tennessee has two alums on two-way NBA contracts and another on an NBA G League roster.
- Rookie point guard Jordan Bone (2016-19) is on a twoway contract with the Detroit Pistons and is putting up big numbers with the Grand Rapids Drive this season.
- Rookie big man Kyle Alexander (2015-19) has a twoway contract with the Miami Heat and is starring for the Sioux Falls Skyforce.
- NBA teams may carry no more than two players on two-way contracts. Those players spend the majority of their time in the G League but can spend up to 45 days of the season with the NBA team.
- Veteran guard **Devon Baulkman** (2014-16) is playing for the G-League's Grand Rapids Drive this season.

YVES PONS vs. DEONTAY WILDER: AN INTERESTING COMPARISON

 Before he added 19 pounds for his Feb. 22 title bout against Tyson Fury, heavyweight boxing champion Deontay Wilder shared several physical similarities with Vols junior Yves Pons.

MEASURABLE	WILDER
Height	6-7
Weight	213
Wingspan/Reach (Inches)	83
	Height Weight

PONS ON NBA MOCK DRAFT BOARD

- Junior forward Yves Pons currently appears on ESPN's latest 2021 NBA Mock Draft, released Jan. 22.
- ESPN projects Pons to go to the Philadelphia 76ers as the 52nd overall pick.

HISTORIC NIGHT FOR TURNER

- Lamonté Turner's 14-assist performance in the Nov. 12 win over Murray State made him one of only seven Vols to ever dish out 14 or more in a single game.
- It was the most assists by a Vol since **LaMarcus Golden** had 14 at South Carolina on Jan. 19, 1994.

TURNER SHUTS IT DOWN

- After battling through shoulder problems since the 2017-18 season, redshirt senior guard Lamonté Turner announced on Dec. 21 that he was ending his UT playing career due to thoracic outlet syndrome.
- He underwent surgery Dec. 30.
- Turner graduated in May of 2019 (Communication Studies). He scored 1,086 career points and ranks tied for 10th in program history with 171 made 3-pointers.
- It was a significant blow to this UT roster, as Turner was the team's unquestioned leader. Jordan Bowden is now the team's lone active senior.

TURNER 10th ON UT's 3-POINT LIST

- Senior guard Lamontè Turner finished his UT career tied for 10th in Tennessee history with 171 career 3-pointers and now ranks tied for 11th.
- When he made the decision to shut it down after UT's game on Dec. 21, Turner had the second-most makes among all active players in the SEC (trailing only **Tyson** Carter of Mississippi State).
- Fellow senior Jordan Bowden has now made 184 career 3-pointers and ranks tied for seventh on UT's career list





LAST THREE GAMES

					Tota	l	3-Point F-Th		-Throw Rebounds													
##	Player	gp-gs	min	avg	fg-fga	fg%	3fg-fga	3fg%	ft-fta	ft%	off	def	tot	avg	pf	dq	а	to	blk	stl	pts	avg
23	Bowden, Jordan	3-3	111	37.0	20-39	.513	9-20	.450	8-9	.889	2	9	11	3.7	9	1	10	5	1	0	57	19.0
10	Fulkerson, John	3-3	89	29.7	17-33	.515	1-1	1.000	8-13	.615	3	6	9	3.0	9	0	2	6	2	1	43	14.3
25	Santiago Vescovi	3-3	89	29.7	9-23	.391	2-11	.182	7-8	.875	1	2	3	1.0	11	0	7	11	1	2	27	9.0
35	Pons,Yves	3-3	112	37.3	11-23	.478	1-4	.250	4-9	.444	7	16	23	7.7	12	1	5	6	4	2	27	9.0
05	James, Josiah-Jordan	3-3	95	31.7	6-16	.375	2-6	.333	2-4	.500	4	13	17	5.7	4	0	10	9	4	3	16	5.3
00	Gaines, Davonte	3-0	44	14.7	4-9	.444	0-1	.000	3-6	.500	5	7	12	4.0	6	0	2	2	1	1	11	3.7
34	Plavsic, Uros	3-0	14	4.7	2-2	1.000	0-0	.000	4-4	1.000	1	1	2	0.7	3	0	1	1	0	1	8	2.7
13	Johnson, Jalen	3-0	30	10.0	2-6	.333	1-5	.200	2-2	1.000	3	2	5	1.7	3	0	0	1	1	1	7	2.3
21	Nkamhoua,Olivier	3-0	16	5.3	0-0	.000	0-0	.000	2-2	1.000	1	4	5	1.7	1	0	1	1	0	1	2	0.7
03	Pember,Drew	1-0	0	0.0	0-0	.000	0-0	.000	0-0	.000	0	0	0	0.0	0	0	0	0	0	0	0	0.0
	Team										4	1	5					3				
	Total	3	600		71-151	.470	16-48	.333	40-57	.702	31	61	92	30.7	58	2	38	45	14	12	198	66.0
	Opponents	3	600		71-156	.455	22-59	.373	53-72	.736	33	54	87	29.0	59	-	34	32	7	29	217	72.3



CAREER RECORDS

Overall Record: 708-377

Conference Games (regular season): 320-228 Non-Conference Games (regular season): 322-89

Conference Tournament: 37-31 NCAA Tournament: 24-24 Overtime Games: 32-39 One-Point Games: 19-24 vs. AP Top 25: 104-177

VS. CURRENT SEC HEAD COACHES

COACH	All	Tenn	Tex	Clem	Prov	GMU
Calipari, John	8-7	6-5	2-2	-	-	-
Crean, Tom	1-1	1-1	-	-	-	-
Davis, Kermit	2-0	2-0	-	-	-	-
Howland, Ben	9-3	6-2	3-1	-	-	-
Martin, Cuonzo	4-1	3-1	1-0	-	-	-
Martin, Frank	9-8	6-4	3-4	-	-	-
Musselman, Eric	1-1	1-1	-	-	-	-
Oats, Nate	1-0	1-0	-	-	-	-
Pearl, Bruce	4-7	3-5	1-2	-	-	-
Stackhouse, Jerry	2-0	2-0	-	-	-	-
Wade, Will	1-2	1-2	-	-	-	-
White, Mike	5-1	5-1	-	-	-	-
Williams, Buzz	0-1	0-1	-	-	-	-
TOTAL	47-32	37-23	10-9			

vs. BARNES...

Calipari, John	was 1-2 at Memphis; 5-6 at Kentucky
Crean, Tom	is 1-1 at Georgia
Davis, Kermit	is 0-2 at Ole Miss
Howland, Ben	was 1-3 at UCLA; 2-5 at Miss. State
Martin, Cuonzo	is 1-3 at Missouri; was 0-1 at Cal
Martin, Frank	was 4-3 at K-State; 4-6 at SC
Musselman, Eric	is 1-1 at Arkansas
Oats, Nate	is 0-1 at Alabama
Pearl, Bruce	was 2-1 at Tennessee, 4-4 at Auburn
Stackhouse, Jerry	is 0-2 at Vanderbilt
Wade, Will	is 2-1 at LSU
White, Mike	is 1-5 at Florida
Williams, Buzz	is 1-0 at Texas A&M

► COACH BARNES: CAREER BREAKDOWN Overall

Year

School

1987-88	George Mason	20-10	.667	9-5	.643	T-2nd		-/-	103
Totals	One Season	20-10	.667	9-5	.643				
1988-89	Providence	18-11	.621	7-9	.438	T-6th	NCAA Tournament First Round	-/-	29
1989-90	Providence	17-12	.586	8-8	.500	T-6th	NCAA Tournament First Round	-/-	36
1990-91	Providence	19-13	.594	7-9	.438	T-7th	NIT Quarterfinals	-/-	53
1991-92	Providence	14-17	.452	6-12	.333	9th		-/-	119
1992-93	Providence	20-13	.606	9-9	.500	T-4th	NIT Semifinals	-/-	41
1993-94	Providence	20-10	.667	10-8	.556	T-4th	NCAA Tournament First Round	-/-	23
Totals	Six Seasons	108-76	.587	47-55	.461				50.2
1004.05	CI	15 17	F7.0	F 11	717	T CII	NIT E' L D	,	77
1994-95	Clemson	15-13	.536	5-11	.313	T-6th	NIT First Round	-/-	33
1995-96	Clemson	18-11	.621	7-9	.438	6th	NCAA Tournament First Round	-/-	44
1996-97	Clemson	23-10	.697	9-7	.563	4th	NCAA Tournament Sweet Sixteen	14/8	39
1997-98	Clemson	18-14	.563	7-9	.438	T-4th	Γ-4th NCAA Tournament First Round		25
Totals	Four Seasons	74-48	.607	28-36	.438				35.3
1998-99	Texas	19-13	.594	13-3	.813	1st	NCAA Tournament First Round	-/-	45
1999-00	Texas	24-9	.727	13-3	.813	2nd	NCAA Tournament Second Round	15/21	8
2000-01	Texas	25-9	.735	12-4	.750	T-2nd	NCAA Tournament First Round	18/-	13
2001-02	Texas	22-12	.647	10-6	.625	T-3rd	NCAA Tournament Sweet Sixteen	-/T18	15
2002-03	Texas	26-7	.788	13-3	.813	2nd	NCAA Tournament Final Four	5/3	5
2002-03	Texas	25-8	.758	12-4	.750	T-2nd	NCAA Tournament Sweet Sixteen	12/10	9
2003-04	Texas	20-11	.645	9-7	.563	T-5th	NCAA Tournament First Round	-/-	38
2005-06	Texas	30-7	.811	13-3	.813	T-1st	NCAA Tournament Elite Eight	9/9	10
2003-00	Texas	25-10	.714	12-4	.750	3rd	NCAA Tournament Second Round	11/16	26
2008-07	Texas	31-7	.816	13-3	.813	T-1st	NCAA Tournament Elite Eight	7/5	6
2007-08	Texas	23-12	.657	9-7	.563	T-4th	NCAA Tournament Second Round	-/23	38
								· ·	
2009-10 2010-11	Texas	24-10 28-8	.778	9-7	.563	T-6th	NCAA Tournament First Round	-/- 8/16	35 11
2010-11	Texas	20-14	.588	9-9	.500	2nd	NCAA Tournament Third Round NCAA Tournament Second Round	-/-	57
	Texas					6th			
2012-13	Texas	16-18	.471	7-11	.389	7th	CBI Opening Round	-/-	121
2013-14	Texas	24-11	.686	11-7	.611	T-3rd	NCAA Tournament Third Round	-/-	41
2014-15 Totals	Texas	20-14	.588	8-10	.444	T-6th	NCAA Tournament Second Round	-/-	51
Totals	17 Seasons	402-180	.691	186-94	.664				31.1
2015-16	Tennessee	15-19	.441	6-12	.333	12th		-/-	142
2016-17	Tennessee	16-16	.500	8-10	.444			-/-	80
2017-18	Tennessee	26-9	.743	13-5	.722	T-1st	NCAA Tournament Second Round	13/16	10
2018-19	Tennessee	31-6	.838	15-3	.833	T-2nd	NCAA Tournament Sweet Sixteen	6/5	9
2019-20	Tennessee	16-13	.552	8-8	.500				
Totals	5 Seasons	104-63		50-38	.568				60.3
OVERALL	33 Seasons	708-377	.653	319-228	.583				41.1

Conference Finish

Postseason

Ranking

RPI

20 -	■ 20-WIN SEASONS - ACTIVE HEAD COACHES													
RANK	COACH	20-WIN SEASONS												
1	Mike Krzyzewski	35												
2	Jim Boeheim	33												
3	Roy Williams	29												
4	Bob Huggins	28												
5	John Calipari	27												
6	Bill Self	22												
T-7	Rick Barnes	21												
T-7	Tubby Smith	20												

through 2018-19 season

	DIVISION I WINS - ACTIVE HEAD COACHES												
RANK	COACH	SCHOOL	WINS										
1	Mike Krzyzewski	Duke	1,155										
2	Jim Boeheim	Syracuse	962										
3	Roy Williams	North Carolina	883										
4	Bob Huggins	West Virginia	808										
<u>4</u> 5	Cliff Ellis	Coastal Carolina	780										
6	John Calipari	Kentucky	732										
7	Rick Barnes	Tennessee	708										
8	Bill Self	Kansas	706										
9	Dana Altman	Oregon	668										
10	Lon Kruger	Oklahoma	657										
11	Jim Larranaga	Miami (Fla.)	632										
12	Tom Izzo	Michigan State	626										
13	Tubby Smith	High Point	622										
14	Bob McKillop	Davidson	593										
through	March, 1												

■ NC#	AA TOURNAMENTS	- ACTIVE SEC CO	ACHES
RANK	COACH	SCHOOL	BERTHS
1	Rick Barnes	Tennessee	24
2	John Calipari	Kentucky	18
3	Ben Howland	Mississippi St.	11
4	Bruce Pearl	Auburn	10
5	Tom Crean	Georgia	9
6	Buzz Williams	Texas A&M	8
7	Kermit Davis	Ole Miss	6
8	Frank Martin	South Carolina	5
T-9	Eric Musselman	Arkansas	3
T-9	Cuonzo Martin	Missouri	5 3 3 3 3 3
T-9	Will Wade	LSU	3
T-9	Michael White	Florida	3
T-9	Nate Oats	Alabama	3
14	Jerry Stackhouse	Vanderbilt	0
through 2	2018-19 season		

■ NC/	AA TOURNAMENT N	WINS - ACTIVE SEC	COACHES
RANK	COACH	SCHOOL	WINS
1	John Calipari	Kentucky	46
2	Rick Barnes	Tennessee	24
3	Ben Howland	Mississippi State	19
4	Bruce Pearl	Auburn	15
5	Tom Crean	Georgia	11
T-6	Frank Martin	South Carolina	10
T-6	Buzz Williams	Texas A&M	10
8	Michael White	Florida	5
9	Cuonzo Martin	Missouri	3
T-10	Kermit Davis	Ole Miss	2
T-10	Eric Musselman	Arkansas	2
T-10	Nate Oats	Alabama	2
13	Will Wade	LSU	1
14	Jerry Stackhouse	Vanderbilt	0
through.	2018-19 season		

BARNES 22nd ON DIVISION I WINS LIST

- When the Vols defeated Jacksonville State on Dec. 21,
 Rick Barnes became the seventh active head coach (and the 22nd all-time) to log 700 Division I victories
- Barnes currently ranks 22nd on the all-time Division I list with 708 wins.
- He is now chasing Phog Allen and Don Haskins, each of whom totaled 719 career wins and are tied for 20th.

UNDER BARNES, VOLS ARE 55-17 AS AN AP-RANKED TEAM

 Tennessee has played 72 games as a ranked team (AP poll) under head coach **Rick Barnes**, and the Vols are 55-17 (.764) in those contests.

TOP SPOT: BARNES IS ONE OF SIX

- Rick Barnes led Texas to the No. 1 ranking for two weeks in January 2010. He most recently guided Tennessee to four straight weeks at No. 1 last year.
- He is one of six coaches ever to lead multiple schools to a No.1 ranking: John Calipari, Frank McGuire, Rick Pitino, Eddie Sutton and Roy Williams.

LAST YEAR'S SWEET SIXTEEN PUT RICK BARNES IN RARE COMPANY

- Rick Barnes last season became one of only a dozen head coaches ever to lead at least three different schools to an NCAA Tournament Round of 16 appearance (Clemson, Texas, Tennessee).
- The 12 coaches who have led at least three different schools to the Round of 16 are: Lon Kruger (has done it with four schools), Barnes, Gene Bartow, John Calipari, Frank McGuire, Ralph Miller, Rick Pitino, Bruce Pearl, Bill Self, Eddie Sutton, Tubby Smith and Bruce Weber.

BARNES CLAIMS TWO 2019 NATIONAL COACH OF THE YEAR AWARDS

- Rick Barnes last season earned his first two career National Coach of the Year awards, as he received the Werner Ladder Naismith Trophy for Men's College Coach of the Year Award and the USBWA's Henry Iba National Coach of the Year Award.
- One year removed from leading Tennessee to the SEC Championship and a 26-9 overall record, Barnes guided the Volunteers to a 31-5 mark. That impressive record included a school-record 19-game winning streak and three victories over top-five opponents.
- The Vols spent four weeks atop the Associated Press Top 25 rankings. And for the first time in program history, Tennessee spent the entire season ranked among the top 10.



Keep up with the Vols on Twitter:

@vbailey_ballisl - Victor Bailey Jr., Guard
@jordybow3 - Jordan Bowden, Guard
@jfleschman4 - Jacob Fleschman, Guard
@fulkerson_john - John Fulkerson, Forward
@therealticket0 - Davonte Gaines, Guard
@jjjames30 - Josiah-Jordan James, Guard
@brockjancek - Brock Jancek, Forward
@the_jalen_ - Jalen Johnson, Guard
@olivier_rn - Olivier Nkamhoua, Forward
@drewpember7 - Drew Pember, Forward
@urosp34 - Uroš Plavšic, Forward
@airpons - Yves Pons, Guard/Forward
@lturn1 - Lamonté Turner, Guard



FOLLOW THE BEAT

Here is a list of reporters who regularly cover the Tennessee basketball beat and tweet about the Vols:

@vincesports - Vince Ferrara, The Sports Animal
@genehenley3 - Gene Henley, Chattanooga Times Free Press
@volquest_rob - Rob Lewis, VolQuest.com
@jimmyhyams - Jimmy Hyams, Sports Animal WNML
@stevemegargee - Steve Megargee, Associated Press
@troy_provost - Troy Provost-Heron, Maryville Daily Times
@grantramey - Grant Ramey, GoVols247.com
@wesrucker247 - Wes Rucker, GoVols247.com
@corysanning - Cory Sanning, Maven/Sports Illustrated
@davidubben - David Ubben, The Athletic
@rschump00 - Ryan Schumpert, The Daily Beacon
@bynoahtaylor - Noah Taylor, The Daily Beacon
@treywallace_ - Trey Wallace, FOX Sports Knoxville
@josh_ward - Josh Ward, Sports Animal WNML
@bymikewilson - Mike Wilson, Knoxville News Sentinel

RICK BARNES: WHERE & WHEN Home: 441-91 Away: 159-189 Neutral: 108-97 at TBA: 65-17 March: 102-77 April: 0-1

BARNES vs. THE SEC

vs. Southeastern Conference: 109-67

All	Tenn	Tex	Clem	Prov	GMU
3-3	3-2	-	-	0-1	-
6-6	3-5	3-1	-	-	-
3-5	3-5	-	-	-	-
5-1	5-1	-	-	-	-
3-7	2-5	1-1	0-1	-	-
7-7	6-5	0-1	1-1	-	-
3-7	2-4	1-3	-	-	-
5-2	4-2	-	-	-	-
9-2	6-2	3-0	-	-	-
15-9	4-2	10-7	1-0	-	-
11-4	6-4	-	4-0	1-0	-
2-2	-	2-2	-	-	-
28-9	3-2	23-7	2-0	-	-
9-3	8-3	1-0	-	-	-
	3-3 6-6 3-5 5-1 3-7 7-7 5-2 9-2 15-9 11-4 2-2 28-9	3-3 3-2 6-6 3-5 3-5 3-5 5-1 5-1 3-7 2-5 7-7 6-5 3-7 2-4 5-2 4-2 9-2 6-2 15-9 4-2 11-4 6-4 2-2 -	3-3 3-2 - 6-6 3-5 3-1 3-5 3-5 - 5-1 5-1 - 3-7 2-5 1-1 7-7 6-5 0-1 3-7 2-4 1-3 5-2 4-2 - 9-2 6-2 3-0 15-9 4-2 10-7 11-4 6-4 - 2-2 - 2-2 28-9 3-2 23-7	3-3 3-2 - - 6-6 3-5 3-1 - 3-5 3-5 - - 5-1 5-1 - - 3-7 2-5 1-1 0-1 7-7 6-5 0-1 1-1 3-7 2-4 1-3 - 5-2 4-2 - - 9-2 6-2 3-0 - 15-9 4-2 10-7 1-0 11-4 6-4 - 4-0 2-2 - 2-2 - 28-9 3-2 23-7 2-0	3-3 3-2 - - 0-1 6-6 3-5 3-1 - - 3-5 3-5 - - - 5-1 5-1 - - - 3-7 2-5 1-1 0-1 - 7-7 6-5 0-1 1-1 - 3-7 2-4 1-3 - - 5-2 4-2 - - - 9-2 6-2 3-0 - - 15-9 4-2 10-7 1-0 - 11-4 6-4 - 4-0 1-0 2-2 - 2-2 - - 28-9 3-2 23-7 2-0 -

ON THE BENCH



MICHAEL SCHWARTZ

Associate Head Coach • Texas. 1999

- Fourth season at Tennessee; played two years under Barnes at Texas and was a member of the 1999 Big 12 Championship team (then became a GA on Texas' staff).
- Spent the 2015-16 season as an assistant coach and recruiting coordinator at Tulsa, helping the Golden Hurricane advance to the NCAA Tournament.
- Prior to that, he spent four seasons as the lead assistant under Rodney Terry (another Barnes pupil) at Fresno State, including one year as associate head coach.
- · No stranger to the Southeast and East Coast, Schwartz spent six years on staff at Miami (Fla.) in the ACC.



DESMOND OLIVER

Assistant Coach • Dominican College, 1992

- Fifth season at Tennessee; before joining the Vols, he spent five seasons as an assistant coach at Charlotte.
- This is his 24th season in the Division I coaching ranks; he has experience in the Atlantic 10, Big 12, Ivy League and Metro Atlantic Athletic Conference.
- Also boasts five years of previous SEC coaching experience at Georgia from 2004-09.
- · A native of Buffalo, New York.



KIM ENGLISH

Assistant Coach • Missouri, 2012

- Joined the Tennessee staff in April 2019 after two years as an assistant coach under Tad Boyle at Colorado and was an assistant at Tulsa during the 2016-17 season.
- In May 2018, the NABC included English on its 2017-18 Under Armour 30-under-30 listing, one of only five selections from "Power Five" programs.
- The Pistons selected English with the 44th overall pick in the 2012 NBA Draft, and he appeared in 41 games during the 2012-13 season.
- Was a four-year letterman at Missouri (2008-12), earning All-Big 12 honors; Mizzou won 107 games durng his career (winningest player in program history).



GARRETT MEDENWALD

Director of Sports Performance • Wisconsin-Whitewater, 2013

- Fifth season at Tennessee; he had three previous years of experience working alongside head coach Rick Barnes at Texas from 2012-15.
- As a football running back at UW-Whitewater, he helped lead the Warhawks to back-to-back national championships in 2010 and 2011.
- An elite powerlifter, Medenwald was a national qualifier in Olympic weightlifting and was a coach and co-founder of the UW-Whitewater Olympic Lifting Club.
- Native of Green Bay, Wisconsin (lifelong Green Bay Packers fan).



CHAD NEWMAN

Athletic Trainer • Tennessee, 1994

- 24th season with the Tennessee basketball program.
- Under his care, the Vols have advanced to postseason play 15 times, including 11 NCAA Tournament berths and six Sweet Sixteen appearances.
- 2009 Tennessee Athletic Trainer's Society (TATS) Athletic Trainer of the Year.
- Native of Chattanooga, Tennessee

3

BRYAN LENTZ

Director of Player Development/ Video Coordinator • Lenoir-Rhyne, 2000

- Second season at Tennessee; is a North Carolina native.
- Had four previous years of experience as a member of Rick Barnes' basketball staff at Texas.
- His father, John Lentz, was a legendary head coach at Lenoir-Rhyne and was Barnes' roommate during college.
- Spent the 2014-18 seasons as an assistant coach at Appalachian State University in Boone, N.C.



MARY-CARTER EGGERT

Director of Basketball Operations • Tennessee, 2011

- A two-time Tennessee graduate, Eggert is in her fifth season working in a basketball operations role.
- One of only two women currently holding the role of director of basketball operations with a men's program at a major-conference school.
- Spent three years on UT's media relations staff, working closely with the Tennessee football program from 2012 to 2014.
- Native of Richmond, Virginia



AUBIN GOPORO

Director of Student-Athlete Development • Florida Tech. 1996

- A native of the Central African Republic, Goporo is in his third season as a part of the basketball staff
- Coordinates community outreach and service efforts and also serves as a student-athlete mentor for personal and professional development.
- Served as the Director of Student-Athlete Development last season at the University of Louisiana at Lafayette.
- Spent 15 years at the helm of the boys basketball program at Florida Air Academy in Melbourne, Florida.



I.J. POOLE

Assistant to the Head Coach • Texas, 2015

- In April 2019, Poole returned for his second stint on Rick Barnes' Tennessee staff.
- He previously was a graduate manager at Tennessee from 2015-17; this is his fifth overall year working with Barnes, as he was a two-year student manager at Texas.
- Prior to returning to Tennessee, Poole worked for two seasons on the full-time staff at Appalachian State.
- In 2017-18, he served as App State's director of basketball operations. He then was promoted to assistant coach for the 2018-19 campaign.



12 VICTOR BAILEY JR.

JR Guard | 6-4 | 186 | Political Science Austin, Texas | University of Oregon



SEASON/CAREER BESTS

POINTS

Season ·

Career 23 vs. Rider (3/13/18)

REBOUNDS

Season -

Career 6 vs. Omaha (12/8/18)

ASSISTS

Season -

Career 4 vs. Cal (2/6/19)

BLOCKS

Season

Career 2 vs. Ball State (11/19/17)

STEALS

Season -

Career 3 (2x), last vs. Washington State (3/13/19)

MINUTES

Season ·

Career 33 (2x), last vs. UCLA (1/10/19)

FIELD GOALS MADE

Season ·

Career 8 vs. Rider (3/13/18)

FIELD GOALS ATTEMPTED

Season

Career 18 vs. UCLA (1/10/19)

3-PT. FIELD GOALS MADE

Season -

Career 7 vs. Rider (3/13/18)

3-PT. FIELD GOALS ATTEMPTED

Season -

Career 10 vs. UCLA (1/10/19)

FREE THROWS MADE

Season -

Career 4 (3x), last vs. UCLA (1/10/19)

FREE THROWS ATTEMPTED

Season

Career 7 vs. Alabama State (11/17/17)

VBAILEY_BALLISL

- Sitting out this season after transferring from Oregon in June.
- Received a travel waiver to join his teammates on road trips this season.
- Has a running series of 1-on-1 games against assistant coach Kim English; the series is intensely spirited.
- He appeared in 73 games with the Ducks over the last two seasons, making eight starts and averaging 7.0 ppg.
 Finished as Oregon's fifth-leading scorer (7.4 ppg) and most accurate 3-point (.398) and free-throw shooter
- Finished as Oregon's fifth-leading scorer (7.4 ppg) and most accurate 3-point (3.98) and free-throw shooter (911) last season.
- Is adjusting to Tennessee's defensive system after playing primarily under zone defensive principles at Oregon.
- Has been a valuable member of the scout team, preparing his teammates for opponent schemes and game plans.
- His mother, Tonja attended Illinois and was the bronze medalist in the 400 meter hurdles at the 1996 Summer Olympics in Atlanta.
- His mother knew Rick Barnes from her time as an assistant track & field coach with the Longhorns.
- His father, Victor Sr. played wide receiver at Missouri and was a second-round NFL Draft pick (50th overall selection) in 1993.

ST MIN EG-EGA PCT 3EG-EGA PCT ET-ETA PCT OFF DEF TOT PE A T/O RIK STI PTS

2019-20 GAME-BY-GAME STATS

ODDONENT

OPPONENT	DAIL	31	MILLA	FG-FGA	PCI	3FG-F	GA	PCI	FI-FIA PCI	OFF	DEF 10	I PF	А	1/0	DLK	SIL PIS
UNC Asheville	11/5/19								INACTIVE							
Murray State	11/12/19								INACTIVE							
vs. Washington	11/16/19								INACTIVE							
Alabama State	11/20/19								INACTIVE							
Chattanooga	11/25/19								INACTIVE							
vs. Florida State	11/29/19								INACTIVE							
vs. VCU	11/30/19								INACTIVE							
Florida A&M	12/4/19								INACTIVE							
Memphis	12/14/19								INACTIVE							
at Cincinnati	12/18/19								INACTIVE							
Jacksonville State	12/21/19								INACTIVE							
Wisconsin	12/28/19								INACTIVE							
LSU	1/4/20								INACTIVE							
at Missouri	1/7/20								INACTIVE							
South Carolina	1/11/20								INACTIVE							
at Georgia	1/15/20								INACTIVE							
at Vanderbilt	1/18/20								INACTIVE							
Ole Miss	1/21/20								INACTIVE							
at Kansas	1/25/20								INACTIVE							
Texas A&M	1/28/20								INACTIVE							
at Mississippi St.	2/1/20								INACTIVE							
at Alabama	2/4/20								INACTIVE							
Kentucky	2/8/20								INACTIVE							
Arkansas	2/11/20								INACTIVE							
at South Carolina	2/15/20								INACTIVE							
Vanderbilt	2/18/20								INACTIVE							
at Auburn	2/22/20								INACTIVE							
at Arkansas	2/26/20								INACTIVE							
Florida	2/29/20								INACTIVE							
at Kentucky	3/3/20															
Auburn	3/7/20															
SEC Tournament																

PRODUCTION TRACKER

	Last Season	This Season	Career
Scored 10+ Points	13	-	24
Scored 20+ Points	1	-	2
Had 5+ Assists	-	-	-
Had Multiple Steals	4	-	9
Had 3+ Steals	2	-	3
Made Multiple 3-Pointers	12	-	21
Made 4+ 3-Pointers	3	-	4
Had a Positive Assist/TO Ratio	1.3	-	22



	GP-GS	Min	Avg	FG-A	Pct	3FG-A	Pct	FT-A	Pct	Off-Def-Rebs	Avg	PF-FO	Ast	TO	Blk	Stl	Pts	Avg
2017-18	36-0	597	16.6	81-194	.418	32-88	.364	47-54	.870	21-41-62	1.7	42-1	31	29	4	15	241	6.7
2018-19	37-8	708	19.1	92-223	.413	47-118	.398	41-45	.911	16-58-74	2.0	41-0	34	31	0	24	272	7.4
2019-20	-	-	-	-	-	-	-	-	-	-	-	-	-	-	-	-	-	-
TOTAL	73-8	1305	17.9	173-417	.415	79-206	.383	88-99	.889	37-99-136	1.9	83-1	65	60	4	39	513	7.0

23 JORDAN BOWDEN

SR Guard | 6-5 | 193 | Africana Studies Knoxville, Tennessee | 22 Feet Academy (S.C.)



SEASON/CAREER BESTS

POINTS

Season 28 at Auburn (2/22/20)

Career Same

REBOUNDS

Season 12 vs. Chattanooga (11/25/19)

Career Same

ASSISTS

Season 6 (3x), last at Auburn (2/22/20)

Career 7 vs. Georgia (3/3/18)

BLOCKS

Season 2 (2x), last vs. South Carolina (1/11/20) Career 2 (4x), last vs. South Carolina (1/11/20)

STEALS

Season 6 at Alabama (2/4/20)

Career Same

MINUTES Space 40 at Miss

Season 40 at Missouri (1/7/20)

Career Same

FIELD GOALS MADE

Season 9 at Auburn (2/22/20)

Career Same

FIELD GOALS ATTEMPTED

Season 17 (2x), last at Alabama (2/4/20)

Career Same

3-PT. FIELD GOALS MADE

Season 6 vs. Murray State (11/12/19)

Career Same

3-PT. FIELD GOALS ATTEMPTED

Season 12 vs. South Carolina (1/11/20)

Career Same

FREE THROWS MADE

Season 10 at Alabama (2/4/20)

Career Same

FREE THROWS ATTEMPTED

Season 11 at Alabama (2/4/20)

Career Same

@JORDYBOW3

Last name pronounced: BAU-din (like the former Florida State football coach)

- On track to complete his degree in Africana Studies in May.
- Tied for seventh in program history with former teammate Admiral Schofield with 184 career 3-point makes.
- Is shooting .440 from 3-point range in the Vols' last four contests, knocking down multiple 3-pointers in each game (11-of-25).
- Leads the Vols and ranks 18th in the SEC in scoring with 13.7 points per game, starting all 29 contests for UT.
- Ranks third among active SEC players in career points (1,337) and fourth in steals (126) and 3-point makes (184).
- Scored a career-high 28 points at Auburn (2/22/20), finishing 9-of-12 from the field, knocking down all seven attempts from the foul line and dishing off six assists.
- Put in a complete performance in UT's home win over Vanderbilt (2/18/20), scoring 17 points, dishing off five assists and pulling in four rebounds while finishing a perfect 7-of-7 from the foul line.
- Poured in a career-high 26 points, draining six-of-eight shots from behind the 3-point arc in UT's 82-63 win over Murray State (11/12/19); he scored one point per minute, as foul trouble limited him to 26 minutes.
- Knoxville's Carter High School retired his No. 3 jersey on Dec. 19.

2019-20 GAME-BY-GAME STATS

OPPONENT	DATE	St	MIN	FG-FGA	PCT	3FG-FGA	PCT	FT-FTA	PCT	OFF	DEF	TOT	PF	Α	T/O	BLK	STL	PTS
UNC Asheville	11/5/19	g	32	5-10	.500	0-1	.000	0-0	.000	0	4	4	1	3	4	0	0	10
Murray State	11/12/19	g	26	8- 15	.533	6-8	.750	4-5	.800	0	2	2	3	1	0	0	0	26
vs. Washington	11/16/19	g	39	6-13	.462	3-5	.600	3-5	.600	0	6	6	0	3	0	0	2	18
Alabama State	11/20/19	g	30	5-12	.416	3-7	.428	3-4	.750	0	2	2	2	1	2	1	4	16
Chattanooga	11/25/19	g	39	6-15	.400	1-5	.200	0-0	.000	0	12	12	2	3	0	2	0	13
vs. Florida State	11/29/19	g	37	3-10	.300	2-7	.286	3-3	1.000	1	4	5	3	0	2	0	1	11
vs. VCU	11/30/19	g	27	4-6	.667	0-1	.000	6-6	1.000	1	5	6	3	1	3	0	0	14
Florida A&M	12/4/19	g	26	1-7	.143	1-4	.250	0-0	.000	0	2	2	2	4	1	0	1	3
Memphis	12/14/19	g	34	2-10	.200	1-6	.167	0-0	.000	0	1	1	2	2	1	0	0	5
at Cincinnati	12/18/19	g	37	4-12	.333	1-5	.200	4-4	1.000	0	2	2	2	6	1	1	0	13
Jacksonville State	12/21/19	g	34	7-15	.466	4-10	.400	1-1	1.000	0	3	3	1	2	1	0	3	19
Wisconsin	12/28/19	g	38	2-13	.154	1-8	.125	2-2	1.000	2	4	6	1	3	3	1	0	7
LSU	1/4/20	g	37	1-12	.083	1-6	.167	0-0	.000	0	3	3	3	6	0	0	1	3
at Missouri	1/7/20	g	40	5-12	.416	2-7	.286	1-2	.500	0	4	4	1	3	1	0	0	13
South Carolina	1/11/20	g	33	1-17	.059	1-12	.083	3-4	.750	2	3	5	1	2	3	2	2	6
at Georgia	1/15/20	g	28	5-12	.416	0-5	.000	2-3	.667	1	2	3	4	1	1	0	1	12
at Vanderbilt	1/18/20	g	29	7-11	.636	0-2	.000	7-8	.875	0	2	2	3	2	2	0	3	21
Ole Miss	1/21/20	g	35	3-8	.375	1-5	.200	4-6	.667	0	3	3	1	2	1	0	0	11
at Kansas	1/25/20	g	27	6-13	.462	3-5	.600	4-5	.800	0	1	1	4	3	2	0	1	19
Texas A&M	1/28/20	g	36	4-12	.333	1-7	.143	4-7	.571	0	3	3	3	2	3	0	1	13
at Mississippi St.	2/1/20	g	34	5-8	.625	1-3	.333	1-2	.500	0	2	2	3	2	2	0	0	12
at Alabama	2/4/20	g	39	5-17	.294	0-6	.000	10 -11	.909	2	5	7	0	2	2	0	6	20
Kentucky	2/8/20	g	38	5-12	.417	1-4	.250	5-6	.833	2	7	9	2	2	2	1	0	16
Arkansas	2/11/20	g	38	7-16	.438	2-7	.286	0-0	.000	0	6	6	1	3	2	0	0	16
at South Carolina	2/15/20	g	31	1-7	.143	0-3	.000	3-3	1.000	1	2	3	4	2	2	0	2	5
Vanderbilt	2/18/20	g	37	4-10	.400	2-5	,400	7-7	1.000	0	4	4	3	5	1	1	1	17
at Auburn	2/22/20	g	39	9-12	.750	3-4	.750	7-7	1.000	0	4	4	2	6	2	0	0	28
at Arkansas	2/26/20	g	34	7-16	.438	4-10	.400	1-2	.500	1	1	2	5	2	2	0	0	19
Florida	2/29/20	g	38	4-11	.364	2-6	.333	0-0	.000	1	4	5	2	2	1	1	0	10
at Kentucky	3/3/20																	
Auburn	3/7/20																	
SEC Tournament																		

PRODUCTION TRACKER

	Last Season	This Season	Career
Scored 10+ Points	21	23	67
Scored 20+ Points	2	4	8
Had 5+ Assists	4	4	10
Led the Vols in Assists	2	3	12
Had Multiple Steals	7	7	32
Had 3+ Steals	-	4	12
Led the Vols in Steals	6	9	39
Had Multiple Blocks	-	2	4
Made Multiple 3-Pointers	15	11	51
Made 4+ 3-Pointers	3	3	12
Had a Positive Assist/TO Ratio	19	14	65



	GP-GS	Min	Avg	FG-A	Pct	3FG-A	Pct	FT-A	Pct	Off-Def-Rebs	Avg	PF-FO	Ast	то	Blk	Stl	Pts	Avg
2016-17	30-28	683	22.8	75-202	.371	35-111	.315	53-63	.841	24-63-87	2.9	62-1	40	22	5	27	238	7.9
2017-18	35-35	978	27.9	98-249	.394	51-129	.395	73-99	.737	32-93-125	3.6	86-3	66	39	11	39	320	9.1
2018-19	36-5	1002	27.8	128-279	.459	51-135	.378	76-93	.817	21-104-125	3.5	74-1	70	35	11	31	383	10.6
2019-20	29-29	992	34.2	132-344	.384	47-164	.287	85-103	.825	14-103-117	4.0	64-1	76	47	10	29	396	13.7
TOTAL	130-97	3655	28.1	433-1074	4 .403	184-539	.341	287-358	.802	91-363-454	3.5	286-6	252	143	37	126	1337	10.3

4 JACOB FLESCHMAN

JR Guard | 6-3 | 176 | Business Finance Austin, Texas | Westlake High School



SEASON/CAREER BESTS

POINTS

Season 3 vs. Alabama State (11/20/19) Career 3 (2x), last vs. Alabama State (11/20/19)

REBOUNDS

Season 1 vs. Arkansas (2/11/20) Career 1 (2x), last vs. Arkansas (2/11/20)

ASSISTS

Season 1 (2x), last vs. Arkansas (2/11/20) Career 1 (3x), last vs. Arkansas (2/11/20)

BLOCKS

Season -Career -

STEALS

Season -Career -

MINUTES

Season 2 (3x), last vs. Jacksonville State (12/21/19) Career 4 vs. Tennessee Tech (12/29/18)

FIELD GOALS MADE

Season 1 vs. Alabama State (11/20/19) Career 1 (2x), last vs. Alabama State (11/20/19)

FIELD GOALS ATTEMPTED

Season 1 (2x), last vs. Florida A&M (12/4/19) Career 2 (2x), last vs. Tennessee Tech (12/29/18)

3-PT. FIELD GOALS MADE

Season 1 vs. Alabama State (11/20/19) Career 1 (2x), last vs. Alabama State (11/20/19)

3-PT. FIELD GOALS ATTEMPTED

Season 1 (2x), last vs. Florida A&M (12/4/19) Career 2 (2x), last vs. Tennessee Tech (12/29/18)

FREE THROWS MADE

Season -Career -

FREE THROWS ATTEMPTED

Season -Career -

@JFLESCHMAN4

- Former walk-on was surprised in the locker room following UT's win at Vanderbilt (1/18/20) when coach Rick Barnes announced to the team that Fleschman was being placed on scholarship (VIDEO).
- On track to complete his degree in Business Finance in May.
- Earned the VOLScholar patch on his jersey after posting a GPA of 3.0 or higher during the previous two semesters.
- Has appeared in 12 career games, including five this season.
- Against Arkansas (2/11/20) he grabbed an offensive rebound and dished off an assist in UT's 82-61 victory.
- Scored his first points of 2019-20 on a 3-pointer in two minutes of action in UT's win over Alabama State (11/20/19).
- Is an extremely accurate shooter.
- Known to his teammates by his nickname, "Blackjack" (given to him at 8-years-old by Kevin Durant).
- For each of the past two summers, he has interned with Austin Ventures, a private equity firm in his hometown of Austin. Texas.
- His high school has produced several high-profile athletes, including NFL quarterbacks Drew Brees and Nick Foles and MLB pitcher Huston Street.

SHIMIN EGJEGA DOT JEGJEGA DOT ETJETA DOT DEE DEE TOT DE

2019-20 GAME-BY-GAME STATS

ODDONENT

OPPONENT	DATE	St	MIN	FG-FGA	PCT	3FG-FGA	PCT	FT-FTA	PCT	OFF	DEF	TOT	PF	Α	T/O	BLK	STL	PTS
UNC Asheville	11/5/19							DNP										
Murray State	11/12/19							DNP										
vs. Washington	11/16/19							DNP										
Alabama State	11/20/19	-	2	1-1	1.000	1-1	1.000	0-0	.000	0	0	0	0	0	0	0	0	3
Chattanooga	11/25/19							DNP										
vs. Florida State	11/29/19							DNP										
vs. VCU	11/30/19							DNP										
Florida A&M	12/4/19	-	2	0-1	.000	0-1	.000	0-0	.000	0	0	0	0	0	1	0	0	0
Memphis	12/14/19							DNP										
at Cincinnati	12/18/19							DNP										
Jacksonville State	12/21/19	-	2	0-1	.000	0-1	.000	0-0	.000	0	0	0	0	1	0	0	0	0
Wisconsin	12/28/19							DNP										
LSU	1/4/20							DNP										
at Missouri	1/7/20							DNP										
South Carolina	1/11/20							DNP										
at Georgia	1/15/20							DNP										
at Vanderbilt	1/18/20							DNP										
Ole Miss	1/21/20	-	1	0-0	.000	0-0	.000	0-0	.000	0	0	0	0	0	0	0	0	0
at Kansas	1/25/20							DNP										
Texas A&M	1/28/20							DNP										
at Mississippi St.	2/1/20							DNP										
at Alabama	2/4/20							DNP										
Kentucky	2/8/20							DNP										
Arkansas	2/11/20	-	1	0-0	.000	0-0	.000	0-0	.000	1	0	1	1	1	0	0	0	0
at South Carolina	2/15/20							DNP										
Vanderbilt	2/18/20							DNP										
at Auburn	2/22/20							DNP										
at Arkansas	2/26/20							DNP										
Florida	2/29/20							DNP										
at Kentucky	3/3/20																	
Auburn	3/7/20																	
SEC Tournament																		



	GP-GS	Min	Avg	FG-A	Pct	3FG-A	Pct	FT-A	Pct	Off-Def-Rebs	Avg	PF-FO	Ast	TO	Blk	Stl	Pts	Avg
2016-17								REDSHI	RT		-							-
2017-18	2-0	5	2.5	0-0	.000	0-0	.000	0-0	.000	0-0-0	0.0	0-0	0	0	0	0	0	0.0
2018-19	5-0	12	2.4	1-4	.250	1-3	.333	0-0	.000	0-1-1	0.2	2-0	1	3	0	0	3	0.6
2019-20	5-0	8	1.6	1-3	.333	1-3	.333	0-0	.000	1-0-1	0.2	1-0	2	1	0	0	3	0.6
TOTAL	12-0	25	2.1	2-7	286	2-6	333	0-0	000	1-1-2	0.2	3-0	3	4	0	0	6	0.5

10 JOHN FULKERSON

JR Forward | 6-9 | 212 | Recreation and Sport Management Kingsport, Tennessee | The Christ School (N.C.)

VOLSCHOLAR

SEASON/CAREER BESTS

POINTS

Season 25 at South Carolina (2/15/20)

Career Same

REBOUNDS

Season 12 at Kansas (1/25/20)

Career Same

ASSISTS

Season 3 (4x), last vs. LSU (1/4/20) Career 5 vs. Presbyterian (11/10/17)

BLOCKS

Season 3 (3x), last vs. Vanderbilt (2/18/20) Career 5 vs. Oregon (11/22/16)

STEALS

Season 4 at Cincinnati (12/18/19)

Career Same

MINUTES

Season 37 vs. South Carolina (1/11/20) Career 37 (2x), last vs. South Carolina (1/11/20)

FIELD GOALS MADE

Season 10 vs. Florida (2/29/20)

Career Same

FIELD GOALS ATTEMPTED

Season 15 vs. Florida (2/29/20)

Career Same

3-PT. FIELD GOALS MADE

Season 1 vs. Florida (2/29/20)

Career Same

3-PT. FIELD GOALS ATTEMPTED

Season 1 (2x) vs. Florida (2/29/20)

Career Same

FREE THROWS MADE

Season 10 vs Kentucky (2/8/20)

Career Same

FREE THROWS ATTEMPTED

Season 14 at South Carolina (2/15/20)

Career Same

@FULKERSON_JOHN

- On track to complete his degree in Recreation and Sport Management in May.
- Has drawn 37 fouls over Tennessee's last five games (7.4 fdpg)
- Averaging 17.1 ppg over the team's last eight games, scoring 20+ three times and 15+ six times.
- During SEC play, he leads the team in scoring (14.1 ppg) and rebounding (6.3 rpg).
- Scored 22 points in UT's home win over Florida (2/29/20), knocking down a career-high 10 field goals and draining his first career 3-pointer at a critical point in the Vols' five-point triumph.
- Overall, he ranks first on the team and 18th in the SEC in rebounding (5.9 rpg).
- At South Carolina (2/15/20), he knotched a career-high 25 points on a career-high-tying eight made field
 goals and brought down a game-high nine rebounds.
- Battled through flu-like symptoms vs. Arkansas (2/11/20), tallying 14 points and a game-high eight boards.
- At Alabama (2/4/20), he posted a career-high 22 points on 8-of-9 shooting and also blocked three shots.
- Serves on the SEC Men's Basketball Leadership Council.
- Also serves on UT's Student-Athlete Advisory Committee (SAAC), along with fellow team rep Jalen Johnson.

2019-20 GAME-BY-GAME STATS

OPPONENT	DATE	St	MIN	FG-FGA	PCT	3FG-FGA	PCT	FT-FTA	PCT	OFF	DEF	TOT	PF	Α	T/O	BLK	STL	PTS
UNC Asheville	11/5/19	f	27	5-6	.833	0-0	.000	0-0	.000	4	5	9	3	3	3	1	1	10
Murray State	11/12/19	f	17	3-4	.750	0-0	.000	3-5	.600	2	7	9	4	3	2	0	2	9
vs. Washington	11/16/19	f	30	4-8	.500	0-0	.000	6-6	1.000	2	4	6	3	2	1	2	2	14
Alabama State	11/20/19	f	28	5-6	.833	0-0	.000	0-2	.000	2	2	4	1	1	2	1	2	10
Chattanooga	11/25/19	f	33	4-4	1.000	0-0	.000	6-9	.667	1	3	4	2	0	2	1	0	14
vs. Florida State	11/29/19	f	29	1-2	.500	0-0	.000	0-0	.000	1	1	2	5	2	1	1	1	2
vs. VCU	11/30/19	f	26	7 -10	.700	0-0	.000	3-4	.750	1	6	7	3	1	1	1	0	17
Florida A&M	12/4/19	f	26	7 -12	.583	0-0	.000	1-2	.500	2	3	5	2	0	0	0	1	15
Memphis	12/14/19	f	34	3-8	.375	0-0	.000	3-5	.600	2	5	7	4	3	1	3	2	9
at Cincinnati	12/18/19	f	33	6-8	.750	0-0	.000	2-2	1.000	1	1	2	3	1	3	1	4	14
Jacksonville State	12/21/19	f	25	8-11	.727	0-0	.000	0-0	.000	1	2	3	2	1	3	0	2	16
Wisconsin	12/28/19	f	25	3-3	1.000	0-0	.000	3-5	.600	1	2	3	4	0	1	0	1	9
LSU	1/4/20	f	36	3-7	.429	0-0	.000	0-0	.000	2	2	4	1	3	1	1	1	6
at Missouri	1/7/20	f	29	3-6	.500	0-0	.000	5-6	.833	3	3	6	3	1	5	0	2	11
South Carolina	1/11/20	f	37	5-7	.714	0-0	.000	5-5	1.000	2	8	10	3	0	2	1	0	15
at Georgia	1/15/20	f	22	2-2	1.000	0-0	.000	2-2	1.000	0	4	4	4	2	0	0	0	6
at Vanderbilt	1/18/20	f	31	5-10	.500	0-0	.000	2-2	1.000	1	7	8	3	2	2	1	2	12
Ole Miss	1/21/20	f	27	7-8	.875	0-0	.000	4-5	.800	1	9	10	1	2	2	0	3	18
at Kansas	1/25/20	f	33	7-12	.583	0-0	.000	1-1	1.000	7	5	12	4	2	4	1	0	15
Texas A&M	1/28/20	f	36	7-9	.778	0-0	.000	1-2	.500	3	4	7	4	1	1	1	0	15
at Mississippi St.	2/1/20	f	29	2-9	.222	0-0	,000	2-2	1.000	2	3	5	4	1	0	0	1	6
at Alabama	2/4/20	f	33	8 -9	.889	0-0	.000	6-8	.750	1	2	3	1	0	2	3	1	22
Kentucky	2/8/20	f	32	3-10	.300	0-0	.000	10-12	.833	4	3	7	4	2	0	0	1	16
Arkansas	2/11/20	f	28	4-6	.667	0-1	.000	6-8	.750	2	6	8	4	0	1	1	1	14
at South Carolina	2/15/20	f	35	8-12	.667	0-0	.000	9-14	.643	4	5	9	4	1	6	1	1	25
Vanderbilt	2/18/20	f	31	4-8	.500	0-0	.000	9-11	.818	3	4	7	2	1	2	3	1	17
at Auburn	2/22/20	f	23	2-6	.333	0-0	.000	2-2	1.000	0	2	2	2	1	4	1	0	6
at Arkansas	2/26/20	f	30	5-12	.417	0-0	.000	5-7	.714	1	4	5	3	0	1	1	0	15
Florida	2/29/20	f	36	10-15	.667	1-1	1.000	1-4	.250	2	0	2	4	1	1	0	1	22
at Kentucky	3/3/20																	
Auburn	3/7/20																	

PRODUCTION TRACKER

SEC Tournament

	Last Season	This Season	Career
Scored 10+ Points	2	21	25
Led the Vols in Scoring	-	11	11
Had 5+ Rebounds	5	18	28
Had 10+ Rebounds	-	3	4
Led the Vols in Rebounds	-	11	14
Had a Double-Double	-	2	3
Had Multiple Assists	8	10	24
Had Multiple Steals	5	9	21
Had Multiple Blocks	6	4	13
Led the Vols in Blocks	7	6	18
Had a Positive Assist/TO Ratio	9	8	27



	GP-GS	Min	Avg	FG-A	Pct	3FG-A	Pct	FT-A	Pct	Off-Def-Rebs	Avg	PF-FO	Ast	TO	Blk	Stl	Pts	Avg
2016-17	10-6	160	16.0	17-30	.567	0-0	.000	13-20	.650	14-32-46	4.6	23-0	10	8	9	11	47	4.7
2017-18	30-1	279	9.3	18-42	.429	0-0	.000	16-22	.727	18-31-49	1.6	36-0	16	22	9	16	52	1.7
2018-19	36-0	434	12.1	42-72	.583	0-0	.000	29-45	.644	39-56-95	2.6	67-0	24	21	25	18	113	3.1
2019-20	29-29	861	29.7	141-230	.613	1-2	.500	97-131	.740	58-112-170	5.9	87-1	37	54	26	33	380	13.1
TOTAL	105-36	1734	16 5	218-374	583	1-2	500	155-218	711	129-231-360	3.4	213-1	87	105	69	78	592	5.6

DAVONTE GAINES

FR Guard | 6-7 | 178 | Recreation and Sport Management Buffalo, New York | Hargrave Military Academy (Va.)



SEASON/CAREER BESTS

POINTS

Season 9 vs. UNC Asheville (11/5/19)

Career Same

REBOUNDS

Season 7 vs. Arkansas (2/11/20) Career Same

ASSISTS

Season 3 vs. Jacksonville State (12/21/19)

Career Same

BLOCKS

Season 1 (4x), last vs. Wisconsin (12/28/19)

Career Same

Season 3 (2x) vs. Arkansas (2/21/20)

Career Same

MINUTES

Season 26 (2x) vs. Arkansas (2/11/20)

Career Same

FIELD GOALS MADE

Season 4 vs. UNC Asheville (11/5/19)

Career Same

FIELD GOALS ATTEMPTED

Season 8 vs. Wisconsin (12/28/19)

Career Same

3-PT. FIELD GOALS MADE

Season 1(3x), last vs. Jacksonville State (12/21/19)

Career Same

3-PT. FIELD GOALS ATTEMPTED

Season 3 vs. Jacksonville State (12/21/19)

Career Same

FREE THROWS MADE

Season 4 (5x), last vs. Arkansas (2/11/20)

Career Same

FREE THROWS ATTEMPTED

Season 6 vs. Florida A&M (12/4/19)

Career Same

@THEREALTICKET11

First name pronounced: duh-VAHN-tav

- The coaching staff loves his effort and intensity level, particularly on the defensive end of the floor.
- True freshman is averaging 10.9 minutes off the bench, appearing in all but two games thus far.
- Scored seven points and pulled in five rebounds at Arkansas (2/26/20) in 20 minutes of action.
- Was big for the Vols at home vs. Arkansas (2/11/20), pulling in a season-high seven rebounds, nabbing three steals and knocking down 4-of-5 attempts from the foul line in a season-high-tying 26 minutes of action.
- Provided a burst of energy off the bench at Alabama (2/4/20), nabbing two steals in 15 impactful minutes.
- Was productive off the bench against Ole Miss (1/21/20), tallying two points and three defensive rebounds.
- Earned his first career start in Tennessee's matchup with Wisconsin (12/28/19).

SH MIN EG-EGA DCT ZEG-EGA DCT

- Dished off a season-high three assists and scored seven points in the UT's win over Jacksonville State (12/21/19).
- Recorded a season-high three steals, along with four points and three rebounds against Cincinnati (12/18/19).
- Played a strong 20 minutes off the bench in UT's win over Florida A&M (12/4/19), scoring seven points, pulling in four rebounds, dishing off two assists, nabbing two steals and recording a block.
- Tallied nine points and three boards in his collegiate debut against UNC Asheville (11/5/19).

2019-20 GAME-BY-GAME STATS

ODDONENT

OPPONENT	DATE	St	MIN	FG-FGA	PCT	3FG-FGA	PCT	FT-FTA	PCT	OFF	DEF	TOT	PF	Α	T/O	BLK	STL	PTS
UNC Asheville	11/5/19	-	10	4-7	.571	1-1	1.000	0-0	.000	2	1	3	1	1	0	0	1	9
Murray State	11/12/19	-	2	0-0	.000	0-0	.000	0-0	.000	0	0	0	1	0	1	0	0	0
vs. Washington	11/16/19							DNP										
Alabama State	11/20/19	-	14	2-2	1.000	0-0	.000	0-1	.000	1	5	6	0	2	0	0	1	4
Chattanooga	11/25/19	-	3	0-1	.000	0-0	.000	0-0	.000	0	0	0	0	0	0	0	0	0
vs. Florida State	11/29/19	-	15	0-1	.000	0-1	.000	2-3	.667	0	1	1	0	0	0	0	1	2
vs. VCU	11/30/19	-	13	0-2	.000	0-2	.000	4-4	1.000	0	1	1	1	0	0	1	0	4
Florida A&M	12/4/19	-	20	1-3	.333	1-2	.500	4-6	.667	1	3	4	2	2	1	1	2	7
Memphis	12/14/19	-	5	0-1	.000	0-1	.000	2-2	1.000	0	1	1	1	0	1	0	0	2
at Cincinnati	12/18/19	-	17	0-2	.000	0-1	.000	4-4	1.000	1	2	3	1	1	0	1	3	4
Jacksonville State	12/21/19	-	13	1-3	.333	1-3	.333	4-4	1.000	0	0	0	2	3	0	0	0	7
Wisconsin	12/28/19	g	26	2-8	.250	0-1	.000	2-2	1.000	1	3	4	1	1	2	1	2	6
LSU	1/4/20	-	3	0-1	.000	0-0	.000	0-0	.000	0	0	0	1	0	0	0	0	0
at Missouri	1/7/20	-	4	0-0	.000	0-0	.000	0-0	.000	0	2	2	0	0	0	0	0	0
South Carolina	1/11/20	-	7	0-1	.000	0-1	.000	0-0	.000	0	0	0	0	0	1	0	1	0
at Georgia	1/15/20	-	2	1-2	.500	0-1	.000	0-0	.000	1	0	1	0	0	0	0	0	2
at Vanderbilt	1/18/20	-	2	0-0	.000	0-0	.000	0-0	.000	0	0	0	0	0	0	0	0	0
Ole Miss	1/21/20	-	4	1-1	1.000	0-0	.000	0-0	.000	0	3	3	1	0	0	0	0	2
at Kansas	1/25/20	-	8	0-0	.000	0-0	.000	0-0	.000	0	0	0	1	0	0	0	0	0
Texas A&M	1/28/20							DNP										
at Mississippi St.	2/1/20	-	7	0-0	.000	0-0	.000	0-0	.000	0	2	2	1	0	0	0	0	0
at Alabama	2/4/20	-	15	0-3	.000	0-1	.000	0-0	.000	0	1	1	4	0	0	0	2	0
Kentucky	2/8/20	-	5	0-0	.000	0-0	.000	0-2	.000	0	1	1	1	0	1	0	1	0
Arkansas	2/11/20	-	26	1-5	.200	0-1	.000	4-5	.800	2	5	7	3	1	0	1	3	6
at South Carolina	2/15/20	-	15	0-0	.000	0-0	.000	2-4	.500	0	1	1	4	1	2	0	1	2
Vanderbilt	2/18/20	-	14	2-3	.667	0-1	.000	0-0	.000	1	1	2	2	0	0	0	2	4
at Auburn	2/22/20	-	20	1-4	.250	0-1	.000	2-2	1.000	2	4	6	4	1	1	0	0	4
at Arkansas	2/26/20	-	20	3-4	.750	0-0	.000	1-4	.250	2	3	5	2	1	1	0	1	7
Florida	2/29/20	-	4	0-1	.000	0-0	.000	0-0	.000	1	0	1	0	0	0	1	0	0
at Kentucky	3/3/20																	
Auburn	3/7/20																	
SEC Tournament																		

	This Season
Scored 5+ Points	5
Scored 10+ Points	-
Made Multiple 3-Pointers	-
Had 5+ Rebounds	4
Had 3+ Assists	1
Had Multiple Steals	5
Led the Vols in Steals	4
Had a Positive Assist/TO Ratio	5
Played 10+ Minutes	14
Had Multiple Dunks	-



	GP-GS	Min	Avg	FG-A	Pct	3FG-A	Pct	FT-A	Pct	Off-Def-Rebs	Avg	PF-FO	Ast	то	Blk	Stl	Pts	Avg
2019-20	27-1	294	10.9	19-55	.345	3-18	.167	31-43	.721	15-40-55	2.0	34-0	14	11	6	21	72	2.7
TOTAL	27-1	294	10.9	19-55	345	3-18	167	31-43	721	15-40-55	2.0	34-0	14	11	6	21	72	2.7

5 JOSIAH-JORDAN JAMES

FR Guard | 6-6 | 208 | Communication Studies Charleston, S.C. | Porter-Gaud School



SEASON/CAREER BESTS

POINTS

Season 15 vs. LSU (1/4/20)

Career Same

REBOUNDS

Season 13 vs. Alabama State (11/20/19)

Career Same

ASSISTS

Season 6 (3x), last vs. Florida (2/29/20)

Career Same

BLOCKS

Season 3 at Vanderbilt (1/18/20)

Career Same

STEALS

Season 3 vs. Memphis (12/14/19)

Career Same

MINUTES

Season 40 vs. Florida (2/29/20)

Career Same

FIELD GOALS MADE

Season 5 vs. LSU (1/4/20)

Career Same

FIELD GOALS ATTEMPTED

Season 11 (2x), last vs. LSU (1/4/20)

Career Same

3-PT. FIELD GOALS MADE

Season 3 (4x), last at Georgia (1/15/20)

Career Same

3-PT. FIELD GOALS ATTEMPTED

Season 6 (3x), last at Georgia (1/15/20)

Career Same

FREE THROWS MADE

Season 5 vs. Florida State (11/29/19)

Career Same

FREE THROWS ATTEMPTED

Season 5 (2x), last vs. Ole Miss (1/21/20)

Career Same

CAREER STATS

@JJJAMES30

- Missed four games in February with a groin injury suffered vs. Texas A&M (1/28/20).
- Ranks first on the team in 3-point percentage (.366) and second in rebounding (5.6 rpg) and assists (2.9 apg).
- Ranks second on the team with 3.1 assists per game during league play.
- Put together a complete performance against Florida (2/29/20), scoring 12 points, pulling in eight rebounds, while dishing off a season-high-tying six assists. He also added two blocks and a steal on the defensive end.
- In his first appearance back from injury at South Carolina (2/15/20), he played 30 solid minutes, scoring nine points and dishing off five assists.
- Dished off a season-high-tying six assists and scored 11 points in UT's win over Ole Miss (1/21/20).
- Scored 11 points, pulled down a team-high seven rebounds, dished off four assists and recorded the second multiblock game of his career in Tennessee's victory over Missouri (1/7/20).
- Played a career-high 39 minutes and poured in 15 points while knocking down three 3-pointers vs. LSU (1/4/20).
- Poured in a then-season-high 14 points, finishing 3-of-6 from 3-point land against Memphis (12/14/19).

2019-20 GAME-BY-GAME STATS

OPPONENT	DATE	St	MIN	FG-FG/	A PCT	3FG-FGA	PCT	FT-FTA	PCT	OFF	DEF	TOT	PF	Α	T/O	BLK	STL	PTS
UNC Asheville	11/5/19	g	24	1-5	.200	0-1	.000	0-0	.000	0	6	6	4	2	3	1	0	2
Murray State	11/12/19	g	32	1-4	.250	1-1	1.000	2-2	1.000	0	2	2	0	1	1	1	0	5
vs. Washington	11/16/19	g	36	4-4	1.000	1-1	1.000	0-0	.000	0	4	4	3	5	3	0	2	9
Alabama State	11/20/19	g	31	1-7	.143	0-3	.000	1-1	1.000	2	11	13	3	5	3	0	0	3
Chattanooga	11/25/19	g	23	2-6	.333	0-1	.000	0-2	.000	4	7	11	3	0	1	1	1	4
vs. Florida State	11/29/19	g	29	2-6	.333	0-3	.000	5-5	1.000	2	5	7	4	1	5	2	0	9
vs. VCU	11/30/19	g	30	3-5	.600	1-1	1.000	0-0	.000	2	5	7	1	2	2	0	0	7
Florida A&M	12/4/19	g	27	3-8	.375	0-2	.000	4-4	1.000	2	2	4	2	2	5	0	0	10
Memphis	12/14/19	g	36	4-11	.364	3 -6	.500	3-4	.750	2	3	5	3	1	2	1	3	14
at Cincinnati	12/18/19	g	33	3-8	.375	1-5	.200	1-1	1.000	0	4	4	5	2	1	0	1	8
Jacksonville State	12/21/19	g	30	4-10	.400	1-6	.167	1-1	1.000	1	5	6	1	6	1	0	0	10
Wisconsin	12/28/19	g	32	1-6	.167	1-2	.500	1-2	.500	0	3	3	1	5	3	0	1	4
LSU	1/4/20	g	39	5 -11	.455	3 -5	.600	2-2	1.000	2	3	5	1	1	0	0	1	15
at Missouri	1/7/20	g	35	4-7	.571	3 -6	.500	0-1	.000	1	6	7	4	4	4	2	1	11
South Carolina	1/11/20	g	29	4-7	.571	2-2	1.000	0-0	.000	0	6	6	5	0	3	1	1	10
at Georgia	1/15/20	g	31	3-9	.333	3 -6	.500	2-2	1.000	1	3	4	2	3	1	0	2	11
at Vanderbilt	1/18/20	g	37	2-8	.250	0-2	.000	2-2	1.000	0	9	9	0	5	3	3	0	6
Ole Miss	1/21/20	g	31	3-10	.300	1-4	.250	4-5	.800	0	1	1	2	6	0	0	1	11
at Kansas	1/25/20	g	26	0-6	.000	0-0	.000	0-0	.000	1	6	7	1	4	6	1	0	0
Texas A&M	1/28/20	g	23	3-5	.600	1-3	.333	0-0	.000	0	3	3	5	2	4	1	2	7
at Mississippi St.	2/1/20							INJ										
at Alabama	2/4/20							INJ										
Kentucky	2/8/20							INJ										
Arkansas	2/11/20							INJ										
at South Carolina	2/15/20	-	30	3-8	.375	2-3	.667	1-2	.500	1	2	3	3	5	1	2	1	9
Vanderbilt	2/18/20	g	13	0-2	.000	0-2	.000	0-0	.000	1	4	5	4	1	2	2	0	0
at Auburn	2/22/20	g	30	2-2	1.000	0-0	.000	0-0	.000	2	5	7	1	1	6	2	2	4
at Arkansas	2/26/20	g	25	0-6	.000	0-2	.000	0-0	.000	0	2	2	3	3	1	0	0	0
Florida	2/29/20	g	40	4-8	.500	2-4	.500	2-4	.500	2	6	8	0	6	2	2	1	12
at Kentucky	3/3/20																	
Auburn	3/7/20																	
SEC Tournament																		

PRODUCTION TRACKER

	This Season
Scored 10+ Points	9
Scored 15+ Points	1
Led the Vols in Scoring	1
Had 10+ Assists	-
Led the Vols in Assists	9
Had a Double-Double	-
Had 3+ Steals	1
Led the Vols in Steals	5
Made Multiple 3-Pointers	7
Had a Positive Assist/TO Ratio	12
Had Multiple Dunks	-



	GP-GS	Min	Avg	FG-A	Pct	3FG-A	Pct	FT-A	Pct	Off-Def-Rebs	Avg	PF-FO	Ast	то	Blk	Stl	Pts	Avg
2019-20	25-24	752	30.1	62-169	.367	26-71	.366	31-40	.775	26-113-139	5.6	61-3	73	63	22	20	181	7.2
ΤΟΤΔΙ	25-24	752	30.1	62-169	367	26-71	366	31-40	775	26-113-139	5.6	61-3	73	63	22	20	181	7.2

30 BROCK JANGEK

SO Forward | 6-8 | 222 | Civil Engineering Knoxville, Tennessee | Knoxville Catholic High School



SEASON/CAREER BESTS

POINTS

Season -

Career -

REBOUNDS

Season 1 vs. Arkansas (2/11/20) Career 1 (3x), last vs. Arkansas (2/11/20)

ASSISTS

Season -

Career -

BLOCKS

Season

Career 1 vs. Georgia (1/5/19)

STEALS

Season -

Career -

MINUTES

Season 2 (2x), last vs. Jacksonville State (12/21/19) Career 2 (5x), last vs. Jacksonville State (12/21/19)

FIELD GOALS MADE

Season -Career -

FIELD GOALS ATTEMPTED

Season 1 vs. Ole Miss (1/21/20)

Career 1 (4x), last vs. Ole Miss (1/21/20)

3-PT. FIELD GOALS MADE

Season -

Career

3-PT. FIELD GOALS ATTEMPTED

Season -

Career -

FREE THROWS MADE

Season -Career -

FREE THROWS ATTEMPTED

Season -

Career -

BROCKJANCEK

- Has seen action in five games this season.
- Earned the VOLScholar patch on his jersey after posting a GPA of 3.0 or higher for the Fall semester.
- Scored two points and grabbed a rebound during UT's exhibition win over Eastern New Mexico (10/30/19).
- Appeared in six games last season, wearing jersey No. 34.
- Recorded a rebound and a block in last year's home win over Georgia (1/5/19).
- Graduated from Knoxville Catholic High School, where he earned TSWA All-State honors as a senior after averaging 21.0 points and eight rebounds per game.
- His father was the Tennessee football program's defensive coordinator from 2013-15 and held that same title at Colorado State in 2018 and 2019.
- His older brother, Zac, was a quarterback on the Tennessee football team and completed his eligibility in 2018; Zac is now a defensive graduate assistant at Colorado State.
- Brock also has a *younger* brother, Jack, who plays quarterback for his high school.

2019-20 GAME-BY-GAME STATS

OPPONENT	DATE	St	MIN	FG-FGA	PCT	3FG-FGA	PCT	FT-FTA	PCT	OFF	DEF	TOT	PF	Α	T/O	BLK	STL	PTS
UNC Asheville	11/5/19							DNP										
Murray State	11/12/19							DNP										
vs. Washington	11/16/19							DNP										
Alabama State	11/20/19	-	1	0-0	.000	0-0	.000	0-0	.000	0	0	0	0	0	0	0	0	0
Chattanooga	11/25/19							DNP										
vs. Florida State	11/29/19							DNP										
vs. VCU	11/30/19							DNP										
Florida A&M	12/4/19	-	2	0-0	.000	0-0	.000	0-0	.000	0	0	0	0	0	0	0	0	0
Memphis	12/14/19							DNP										
at Cincinnati	12/18/19							DNP										
Jacksonville State	12/21/19	-	2	0-0	.000	0-0	.000	0-0	.000	0	0	0	0	0	0	0	0	0
Wisconsin	12/28/19							DNP										
LSU	1/4/20							DNP										
at Missouri	1/7/20							DNP										
South Carolina	1/11/20							DNP										
at Georgia	1/15/20							DNP										
at Vanderbilt	1/18/20							DNP										
Ole Miss	1/21/20	-	1	0-1	.000	0-0	.000	0-0	.000	0	0	0	0	0	0	0	0	0
at Kansas	1/25/20							DNP										
Texas A&M	1/28/20							DNP										
at Mississippi St.	2/1/20							DNP										
at Alabama	2/4/20							DNP										
Kentucky	2/8/20							DNP										
Arkansas	2/11/20	-	1	0-1	.000	0-0	.000	0-0	.000	1	0	1	0	0	0	0	0	0
at South Carolina	2/15/20							DNP										
Vanderbilt	2/18/20							DNP										
at Auburn	2/22/20							DNP										
at Arkansas	2/26/20							DNP										
Florida	2/29/20							DNP										
at Kentucky	3/3/20																	
Auburn	3/7/20																	
SEC Tournament																		
-																		_



	GP-GS	Min	Avg	FG-A	Pct	3FG-A	Pct	FT-A	Pct	Off-Def-Rebs	Avg	PF-FO	Ast	TO	Blk	Stl	Pts	Avg
2018-19	6-0	9	1.5	0-3	.000	0-0	.000	0-0	.000	0-2-2	0.3	0-0	0	0	1	0	0	0.0
2019-20	5-0	7	1.4	0-2	.000	0-0	.000	0-0	.000	1-0-1	0.2	0-0	0	0	0	0	0	0.0
TOTAL	11-0	16	1.5	0-5	.000	0-0	000	0-0	.000	1-2-3	0.3	0-0	0	0	1	0	0	0.0

13 JALEN JOHNSON

JR Guard | 6-6 | 196 | Communication Studies Durham, North Carolina | Wesleyan Christian Academy





POINTS

Season 13 at Mississippi State (2/1/20)

Career Same

REBOUNDS

Season 6 (2x), last vs. Wisconsin (12/28/19) Career 6 (2x), last vs. Wisconsin (12/28/19)

ASSISTS

Season 5 at Mississippi State (2/1/20)

Career Same

BLOCKS

Season 3 vs. Texas A&M (1/28/20)

Career Same

STEALS

Season 4 at Mississippi State (2/1/20)

Career Same

MINUTES

Season 29 (2x), last at Mississippi State (2/1/20) Career 29 (2x), last at Mississippi State (2/1/20)

FIELD GOALS MADE

Season 4 at Mississippi State (2/1/20)

Career Same

FIELD GOALS ATTEMPTED

Season 7 at Mississippi State (2/1/20)

Career Same

3-PT. FIELD GOALS MADE

Season 3 (2x), last at Mississippi State (2/1/20) Career 3 (2x), last at Mississippi State (2/1/20)

3-PT. FIELD GOALS ATTEMPTED

Season 6 at Mississippi State (2/1/20)

Career Same

FREE THROWS MADE

Season 2 (6x), last at Auburn (2/22/20) Career 2 (6x), last at Auburn (2/22/20)

FREE THROWS ATTEMPTED

Season 2 (8x), last at Auburn (2/22/20) Career 2 (10x), last at Auburn (2/22/20)

@THE_JALEN_

- Completed his degree in Communication Studies in December and now wears the "SEC Graduate" patch.
- Earned his first career start at home vs. Arkansas (2/11/20), finishing with four points, two blocks and two steals.
- Posted a career day at Mississippi State (2/1/20), tallying career-highs in points (13), assists (5), made field goals (4) and steals (4), while knocking down a career-high-tying three 3-pointers in 29 minutes of action off the bench.
- Against Texas A&M (1/28/20), he rejected a career-high three shots in 22 minutes off the bench.
- Scored eight points and pulled in four rebounds in 21 minutes in UT's victory over Ole Miss (1/21/20).
- Played 29 minutes, scored 11 points and knocked down three 3-point attempts to propel UT's first-half run in its victory at Missouri (1/7/20).
- Serves on UT's Student-Athlete Advisory Committee (SAAC), along with fellow team rep John Fulkerson.
- Enrolled in UT's VOLeaders Academy, an intensive, year-long leadership curriculum.
- Was part of Athletes in Action collegiate contingent that traveled to Israel this past summer, and he was baptized in the Jordan River.

ST MIN EG-EGA PCT 3EG-EGA PCT ET-ETA PCT OFF DEF TOT PE A T/O RIK STI PTS

2019-20 GAME-BY-GAME STATS

ODDONENT

OPPONENT	DAIL	St	MIN	FG-FGA	PCI	3FG-FGA	PCI	FI-FIA	A PCI	OFF	DEF	101	PF	Α	1/0	RLK	SIL	PIS
UNC Asheville	11/5/19	-	23	2-5	.400	2-4	.500	2-2	1.000	1	5	6	1	2	0	1	0	8
Murray State	11/12/19	-	19	3 -6	.500	1-4	.250	0-0	.000	0	2	2	0	1	0	0	0	7
vs. Washington	11/16/19	-	6	0-1	.000	0-0	.000	0-0	.000	0	0	0	0	1	0	0	0	0
Alabama State	11/20/19	-	10	0-3	.000	0-3	.000	0-0	.000	1	0	1	1	0	0	0	0	0
Chattanooga	11/25/19	-	10	0-0	.000	0-0	.000	0-0	.000	0	1	1	1	0	1	0	0	0
vs. Florida State	11/29/19	-	2	0-0	.000	0-0	.000	0-0	.000	0	0	0	0	0	2	1	0	0
vs. VCU	11/30/19	-	14	2-2	1.000	1-1	1.000	0-0	.000	1	3	4	2	0	1	0	0	5
Florida A&M	12/4/19	-	11	1-1	1.000	0-0	.000	0-0	.000	0	0	0	0	0	1	0	0	2
Memphis	12/14/19	-	2	0-1	.000	0-1	.000	0-0	.000	0	1	1	0	0	0	0	0	0
at Cincinnati	12/18/19	-	4	0-1	.000	0-0	.000	0-0	.000	0	0	0	0	0	0	0	0	0
Jacksonville State	12/21/19	-	9	0-3	.000	0-3	.000	0-0	.000	0	1	1	1	0	0	0	0	0
Wisconsin	12/28/19	-	22	3 -6	.500	2-3	.667	1-1	1.000	1	5	6	0	2	1	0	0	9
LSU	1/4/20	-	9	0-1	.000	0-1	.000	0-0	.000	2	2	4	0	2	0	0	0	0
at Missouri	1/7/20	-	29	3 -5	.600	3 -5	.600	2-2	1.000	0	3	3	1	1	1	1	1	11
South Carolina	1/11/20	-	19	0-5	.000	0-4	.000	1-2	.500	1	0	1	3	3	0	2	0	1
at Georgia	1/15/20	-	20	1-4	.250	1-3	.333	2-2	1.000	1	1	2	2	1	0	0	1	5
at Vanderbilt	1/18/20	-	16	1-2	.500	0-1	.000	0-0	.000	1	3	4	5	0	1	0	0	2
Ole Miss	1/21/20	-	21	2-3	.667	2-3	.667	2-2	1.000	1	3	4	1	1	0	0	0	8
at Kansas	1/25/20	-	23	0-1	.000	0-1	.000	1-2	.500	0	1	1	1	0	0	1	0	1
Texas A&M	1/28/20	-	22	1-2	.500	1-2	.500	0-0	.000	0	1	1	4	1	1	3	0	3
at Mississippi St.	2/1/20	-	29	4 -7	.571	3 -6	.500	2-2	1.000	1	2	3	3	5	0	0	4	13
at Alabama	2/4/20	-	16	0-1	.000	0-1	.000	0-0	.000	0	2	2	2	1	2	0	0	0
Kentucky	2/8/20	-	28	1-5	.200	1-5	.200	0-0	.000	0	1	1	4	3	0	1	0	3
Arkansas	2/11/20	g	20	1-3	.333	0-2	.000	2-2	1.000	0	3	3	5	1	3	2	2	4
at South Carolina	2/15/20	g	13	0-1	.000	0-1	.000	0-0	.000	0	1	1	2	1	0	0	0	0
Vanderbilt	2/18/20	-	19	2-5	.400	0-0	.000	0-0	.000	0	4	4	1	3	1	0	1	4
at Auburn	2/22/20	-	17	2-4	.500	1-3	.333	2-2	1.000	2	2	4	1	0	1	1	1	7
at Arkansas	2/26/20	-	9	0-1	.000	0-1	.000	0-0	.000	1	0	1	2	0	0	0	0	0
Florida	2/29/20	-	4	0-1	.000	0-1	.000	0-0	.000	0	0	0	0	0	0	0	0	0
at Kentucky	3/3/20																	
Auburn	3/7/20																	
SEC Tournament																		

PRODUCTION TRACKER


	Last Season	This Season	Career
Scored 5+ Points	3	9	13
Scored 10+ Points	-	2	2
Had Multiple Assists	3	7	10
Led the Vols in Assists	-	3	3
Had Multiple Steals	-	1	1
Had 3+ Steals	-	1	1
Led the Vols in Steals	1	1	3
Had Multiple Blocks	-	3	3
Made Multiple 3-Pointers	2	5	8
Had a Positive Assist/TO Ratio	5	9	16
Had Multiple Dunks	-	-	-



	GP-GS	Min	Avg	FG-A	Pct	3FG-A	Pct	FT-A	Pct	Off-Def-Rebs	Avg	PF-FO	Ast	TO	Blk	Stl	Pts	Avg
2016-17									REDSH	IRT								
2017-18	13-0	66	5.1	6-11	.545	3-6	.500	1-2	.500	3-7-10	8.0	0-0	5	2	2	2	16	1.2
2018-19	26-0	150	5.8	14-29	.483	9-20	.450	2-3	.667	7-12-19	0.7	17-0	8	6	1	2	39	1.5
2019-20	29-2	446	15.4	29-80	.363	18-59	.305	17-19	.895	14-47-61	2.1	43-2	29	16	13	10	93	3.2
TOTAL	68-2	662	9.7	49-120	.408	30-85	.353	20-24	.833	24-66-90	1.3	60-2	42	24	16	14	148	2.2

OLIVIER NKAMHOUA

FR Forward | 6-8 | 224 | Business Management Helsinki, Finland | Bishop Walsh School



POINTS

Season 11 vs. Florida A&M (12/4/19)

Career Same

REBOUNDS

Season 13 vs. Florida A&M (12/4/19)

Career Same

ASSISTS

Season 2 vs. Arkansas (2/11/20)

Career Same

BLOCKS

Season 3 vs. Texas A&M (1/28/20)

Career Same

Season 1 (4x), last at Auburn (2/22/20)

Career Same

MINUTES

Season 23 vs. Florida A&M (12/4/19)

Career Same

FIELD GOALS MADE

Season 5 vs. Florida A&M (12/4/19)

Career Same

FIELD GOALS ATTEMPTED

Season 9 vs. Florida A&M (12/4/19)

Career Same

3-PT. FIELD GOALS MADE

Season 1 vs. Chattanooga (11/25/19)

Career Same

3-PT. FIELD GOALS ATTEMPTED

Season 2 vs. Chattanooga (11/25/19)

Career Same

FREE THROWS MADE

Season 6 vs. Arkansas (2/11/20)

Career Same

FREE THROWS ATTEMPTED

Season 8 vs. Arkansas (2/11/20)

Career Same

@OLIVIER_RN

Name pronounced: OH-liv-ee-AY KAHM-wuh

- True freshman has appeared in all 29 games for the Vols, scoring in 20 contests and averaging 11.8 minutes.
- In limited action in a reserve role, he is shooting .722 (13-of-18) during SEC play
- Scored 10 points off the bench in UT's home victory over Arkansas (2/11/20).
- Went 3-for-3 from the field in UT's win over Ole Miss (1/21/20) and knocked down all four of his free-throw attempts, finishing with 10 points and four rebounds in 19 minutes.
- Scored four points and grabbed four rebounds in 13 minutes off the bench at Vanderbilt (1/18/20).
- Had 10 rebounds against Wisconsin (12/28/19); the second time he's posted double-digit boards.
- Put together his best performance of the season in UT's win over Florida A&M (12/4/19), recording his first career double-double with 11 points and 13 rebounds, while adding two blocks and a steal.
- Shot an efficient 4-of-8 from the field, netting a season-high-tying eight points, while also pulling down five rebounds in Tennessee's win over Alabama State (11/20/19).
- Played 15 solid minutes off the bench, tallying seven points, while pulling in seven rebounds in his collegiate debut against UNC Asheville (11/5/19).

2019-20 GAME-BY-GAME STATS

0 2-4 .50 0 1-2 .50 0 0-0 .00 0 0-0 .00 0 0-0 .00 0 0-0 .00 0 1-2 .50 0 0-0 .00 0 0-0 .00 0 0-0 .00 0 0-0 .00	00 1 00 1 00 1 00 7 00 1 00 1 00 1 250 3	3 4 0 4 2 2 0 6 4 1 2 7	7 7 0 5 3 1 13 5 2 3	3 3 4 0 2 0 3 3 1	0 0 0 1 0 0 0 0 0	1 1 0 1 2 1 3 1 1	1 0 2 1 0 0 0 2 0	0 0 1 0 0 0 0 0	7 8 3 8 5 0 4 11 2
0 1-2 .50 0 0-0 .00 0 0-0 .00	000 0 000 1 000 1 000 1 000 1 000 7 000 1 000 1 000 1 050 3	0 4 2 2 0 6 4 1 2 7	0 5 3 3 1 13 5 2	3 4 0 2 0 3 3 1	0 1 0 0 0 0	1 0 1 2 1 3 1	2 1 0 0 0 2 0	1 0 0 0 0	3 8 5 0 4 11 2
0 0-0 .00 0 0-0 .00 0 0-0 .00 0 0-0 .00 0 0-0 .00 0 0-0 .00 0 0-0 .00 0 0-0 .00 0 0-0 .00 0 0-1-4 .25 0 0-0 .00	00 1 00 1 00 1 00 1 00 7 00 7 00 1 00 1	4 2 2 0 6 4 1 2	5 3 3 1 13 5 2	4 0 2 0 3 3 1	1 0 0 0 0	0 1 2 1 3 1 1	1 0 0 0 2 0	0 0 0 0 1	8 5 0 4 11 2
0 0-0 .00 0 0-0 .00 0 0-0 .00 0 1-2 .50 0 0-0 .00 0 0-0 .00 0 0-0 .00 0 1-4 .25 0 0-0 .00	00 1 00 1 00 1 00 7 00 1 00 1 00 1 250 3	2 2 0 6 4 1 2	3 3 1 13 5 2 3	0 2 0 3 3 1	0 0 0 0	1 2 1 3 1	0 0 0 2 0	0 0 0 1	0 4 11 2
0 0-0 .00 0 0-0 .00 0 1-2 .50 0 0-0 .00 0 0-0 .00 0 0-0 .00 0 1-4 .25 0 0-0 .00	00 1 00 1 00 7 00 1 00 1 00 1 00 1 50 3	2 0 6 4 1 2	3 1 13 5 2 3	2 0 3 3 1	0 0 0 1 0	2 1 3 1	0 0 2 0	0 0 1 0	0 4 11 2
0 0-0 .00 0 1-2 .50 0 0-0 .00 0 0-0 .00 0 0-0 .00 0 1-4 .25 0 0-0 .00	00 1 00 7 00 1 00 1 00 1 50 3	0 6 4 1 2	1 13 5 2 3	0 3 3 1	0 0 1 0	1 3 1	0 2 0 0	0 1 0	4 11 2
0 1-2 .50 0 0-0 .00 0 0-0 .00 0 0-0 .00 0 1-4 .25 0 0-0 .00	00 7 00 1 00 1 00 1 50 3 00 0	6 4 1 2 7	13 5 2 3	3 3 1	0 1 0	3 1 1	0 0	1 0	11 2
0 0-0 .00 0 0-0 .00 0 0-0 .00 0 0-1-4 .25 0 0-0 .00	00 1 00 1 00 1 250 3 00 0	4 1 2 7	5 2 3	3 1	1 0	1	0	0	2
0 0-0 .00 0 0-0 .00 0 1-4 .25 0 0-0 .00	00 1 00 1 250 3 00 0	1 2 7	2	1	0	1	0		2 2
0 0-0 .00 0 1-4 .25 0 0-0 .00	00 1 50 3 00 0	2	3	1				1	2
0 1-4 .25 0 0-0 .00	250 3 00 0	7			0	Λ			
0.00	00 0		10	^		U	0	0	4
		Λ		2	1	2	0	0	5
00. 0-0		U	0	3	1	3	0	0	4
	00 0	0	0	2	1	2	1	0	0
0 0-1 .00	00 1	1	2	1	0	0	0	0	2
00. 0-0 0	00 2	1	3	1	0	3	1	0	4
00. 0-0 0	00 2	2	4	2	0	2	0	0	4
0 4-4 1.00	00 0	4	4	1	1	1	2	0	10
00. 0-0 0	00 0	0	0	2	1	3	1	0	0
00. 0-0 0	00 0	2	2	2	0	0	3	0	0
00. 0-0 0	00 0	0	0	2	0	0	0	0	2
00. 0-0 0	00 0	0	0	0	0	0	0	0	0
00. 0-0 0	00 0	2	2	0	0	0	0	0	0
0 6-8 .75	50 3	3	6	4	2	1	1	0	10
00. 0-0 0	00 0	2	2	1	0	0	0	0	0
0 1-2 .50	00 0	2	2	0	0	0	0	0	1
00. 0-0 0	00 0	1	1	0	1	0	0	1	0
0 2-2 1.00	00 1	1	2	0	0	1	0	0	2
0.00.00	00 0	2	2	1	0	0	0	0	0
	0 0-0 .0 0 1-2 .5 0 0-0 .0 0 2-2 1.0	0 0-0 .000 0 0 1-2 .500 0 0 0-0 .000 0 0 2-2 1.000 1	0 0-0 .000 0 2 0 1-2 .500 0 2 0 0-0 .000 0 1 0 2-2 1.000 1 1	0 0-0 .000 0 2 2 0 1-2 .500 0 2 2 0 0-0 .000 0 1 1 0 2-2 1.000 1 1 2	0 0-0 .000 0 2 2 1 0 1-2 .500 0 2 2 0 0 0-0 .000 0 1 1 0 0 2-2 1.000 1 1 2 0	0 0-0 .000 0 2 2 1 0 0 1-2 .500 0 2 2 0 0 0 0-0 .000 0 1 1 0 1 0 2-2 1.000 1 1 2 0 0	0 0-0 .000 0 2 2 1 0 0 0 1-2 .500 0 2 2 0 0 0 0 0-0 .000 0 1 1 0 1 0 0 2-2 1.000 1 1 2 0 0 1	0 0-0 .000 0 2 2 1 0 0 0 0 1-2 .500 0 2 2 0 0 0 0 0 0-0 .000 0 1 1 0 1 0 0 0 2-2 1.000 1 1 2 0 0 1 0	0 0-0 .000 0 2 2 1 0 0 0 0 0 0 0 1-2 .500 0 2 2 0 0 0 0 0 0 0 0 0 0 0 0 0 0 0

PRODUCTION TRACKER

SEC Tournament

	This Season
Scored 5+ Points	8
Scored 10+ Points	3
Led the Vols in Scoring	-
Had 5+ Rebounds	7
Had 10+ Rebounds	2
Led the Vols in Rebounding	2
Had a Double-Double	1
Had Multiple Steals	-
Had Multiple Blocks	4
Had Multiple Dunks	1



	GP-GS	Min	Avg	FG-A	Pct	3FG-A	Pct	FT-A	Pct	Off-Def-Rebs	Avg	PF-FO	Ast	TO	Blk	Stl	Pts	Avg
2019-20	29-0	341	11.8	39-70	.557	1-5	.200	19-31	.613	33-58-91	3.1	47-0	10	30	15	4	98	3.4
TOTAL	29-0	341	11.8	39-70	.557	1-5	.200	19-31	.613	33-58-91	3.1	47-0	10	30	15	4	98	3.4

DREW PEMBER

FR Forward | 6-9 | 207 | Recreation and Sport Management Knoxville, Tenn. | Bearden High School



SEASON/CAREER BESTS

POINTS

Season 8 vs. Alabama State (11/20/19

Career Same

REBOUNDS

Season 5 vs. Alabama State (11/20/19) Career Same

ASSISTS

Season 1(5x), last at Mississippi State (2/1/20)

Career Same

BLOCKS

Season 2 vs. Alabama State (11/20/19)

Career Same

Season 1 vs. Chattanooga (11/25/19)

Career Same

MINUTES

Season 15 vs. Florida A&M (12/4/19)

Career Same

FIELD GOALS MADE

Season 1(8x), last at Alabama (2/4/20)

Career Same

FIELD GOALS ATTEMPTED

Season 4 (2x) at Alabama (2/4/20)

Career Same

3-PT. FIELD GOALS MADE

Season 1 (3x), last at Georgia (1/15/20)

Career Same

3-PT. FIELD GOALS ATTEMPTED

Season 3 at Alabama (2/4/20)

Career Same

FREE THROWS MADE

Season 6 vs. Alabama State (11/20/19)

Career Same

FREE THROWS ATTEMPTED

Season 10 vs. Alabama State (11/20/19)

Career Same

@DREWPEMBER7

- Missed the last two games due to concussion-like symptoms.
- Earned the VOLScholar patch on his jersey after posting a GPA of 3.0 or higher during the Fall semester.
- Provided a spark for the Vols in nine minutes off the bench during the win at Alabama (2/4/20).
- Came up big for UT in its home win over South Carolina (1/11/20), scoring five points in 10 important minutes off the bench.
- Made his first career 3-pointer when the Vols hosted Wisconsin (12/28/19).
- Made an instant impact off the bench in UT's game against #13 Memphis (12/14/19), finishing with four points, four rebounds and an assist.
- Played a season-high 15 minutes off the bench in UT's win over Florida A&M (12/4/19), recording three rebounds and an assist.
- Saw his first significant action of the season in UT's win over Alabama State (11/20/19), scoring eight points, pulling down five rebounds, sending back two blocks and dishing off his first career assist.
- Made his collegiate debut in Tennessee's 82-63 win over Murray State (11/12/19).

2019-20 GAME-BY-GAME STATS

OPPONENT	DATE	St	MIN	FG-FGA	PCT	3FG-FGA	PCT	FT-FTA	PCT	OFF	DEF	TOT	PF	Α	T/O	BLK	STL	PTS
UNC Asheville	11/5/19							INJ										
Murray State	11/12/19	-	2	0-0	.000	0-0	.000	0-0	.000	1	0	1	1	0	0	0	0	0
vs. Washington	11/16/19							DNP										
Alabama State	11/20/19	-	8	1-2	.500	0-1	.000	6-10	.600	2	3	5	1	1	0	2	0	8
Chattanooga	11/25/19	-	10	0-0	.000	0-0	.000	0-0	.000	1	1	2	0	0	0	0	1	0
vs. Florida State	11/29/19	-	6	0-1	.000	0-1	.000	0-0	.000	0	1	1	2	0	0	0	0	0
vs. VCU	11/30/19							DNP										
Florida A&M	12/4/19	-	15	0-1	.000	0-1	.000	0-0	.000	1	2	3	0	1	0	0	0	0
Memphis	12/14/19	-	13	1-4	.250	0-2	.000	2-2	1.000	2	2	4	0	1	0	0	0	4
at Cincinnati	12/18/19	-	4	1-2	.500	0-0	.000	0-0	.000	1	0	1	0	0	1	0	0	2
Jacksonville State	12/21/19	-	4	0-2	.000	0-1	.000	0-0	.000	0	0	0	1	0	0	0	0	0
Wisconsin	12/28/19	-	9	1-2	.500	1-2	.500	0-0	.000	0	0	0	1	0	2	0	0	3
LSU	1/4/20							DNP										
at Missouri	1/7/20	-	2	0-0	.000	0-0	.000	0-0	.000	0	0	0	2	0	0	0	0	0
South Carolina	1/11/20	-	10	1-2	.500	1-1	1.000	2-2	1.000	0	2	2	2	0	0	0	0	5
at Georgia	1/15/20	-	6	1-2	.500	1-2	.500	0-0	.000	0	0	0	1	0	1	0	0	3
at Vanderbilt	1/18/20	-	1	0-0	.000	0-0	.000	0-0	.000	0	0	0	2	0	0	0	0	0
Ole Miss	1/21/20	-	2	0-0	.000	0-0	.000	0-0	.000	0	0	0	0	1	0	0	0	0
at Kansas	1/25/20	-	1	0-0	.000	0-0	.000	0-0	.000	0	0	0	0	0	0	0	0	0
Texas A&M	1/28/20							DNP										
at Mississippi St.	2/1/20	-	9	1-1	1.000	0-0	.000	0-0	.000	1	0	1	0	1	0	0	0	2
at Alabama	2/4/20	-	9	1-4	.250	0-3	.000	0-0	.000	1	1	2	0	0	1	0	0	2
Kentucky	2/8/20	-	3	0-1	.000	0-1	.000	0-0	.000	0	0	0	0	0	0	0	0	0
Arkansas	2/11/20	-	2	0-0	.000	0-0	.000	0-0	.000	0	0	0	0	0	0	0	0	0
at South Carolina	2/15/20	-	5	0-0	.000	0-0	.000	0-0	.000	0	0	0	1	0	0	0	0	0
Vanderbilt	2/18/20	-	0+	0-0	.000	0-0	.000	0-0	.000	0	0	0	0	0	0	0	0	0
at Auburn	2/22/20	-	0+	0-0	.000	0-0	.000	0-0	.000	0	0	0	0	0	0	0	0	0
at Arkansas	2/26/20							INJ										
Florida	2/29/20							INJ										
at Kentucky	3/3/20																	
Auburn	3/7/20																	
SEC Tournament																		

PRODUCTION TRACKER

	This Season
Scored 5+ Points	2
Scored 10+ Points	-
Had 3+ Assists	-
Had 5+ Rebounds	1
Had Multiple Steals	-
Had 3+ Steals	-
Led the Vols in Steals	-
Made Multiple 3-Pointers	-
Had a Positive Assist/TO Ratio	5
Had Multiple Dunks	-



	GP-GS	Min	Avg	FG-A	Pct	3FG-A	Pct	FT-A	Pct	Off-Def-Rebs	Avg	PF-FO	Ast	то	Blk	Stl	Pts	Avg
2019-20	22-0	121	5.5	8-24	.333	3-15	.200	10-14	.714	10-12-22	1.0	14-0	5	5	2	1	29	1.3
TOTAL	22-0	121	5.5	8-24	333	3-15	200	10-14	714	10-12-22	10	14-0	5	5	2	1	29	13

34 UROŠ PLAVŠIĆ

RS-FR Forward | 7-0 | 240 | Recreation and Sport Management Ivanjica, Serbia | Arizona State University



SEASON/CAREER BESTS

POINTS

Season 16 at Mississippi State (2/1/20)

Career Same

REBOUNDS

Season 3 (3x), last at Alabama (2/4/20) Career Same

.

ASSISTS

Season 2 at Mississippi State (2/1/20)

Career Same

BLOCKS

Season -Career -

STEALS

Season 1(3x), last at Arkansas (2/26/20)

Career Same

MINUTES

Season 26 at Mississippi State (2/1/20)

Career Same

FIELD GOALS MADE

Season 6 at Mississippi State (2/1/20)

Career Same

FIELD GOALS ATTEMPTED

Season 12 at Mississippi State (2/1/20)

Career Same

3-PT. FIELD GOALS MADE

Season -

Career

3-PT. FIELD GOALS ATTEMPTED

Season -

Career -

FREE THROWS MADE

Season 4 (2x), last at Arkansas (2/26/20)

Career Same

FREE THROWS ATTEMPTED

Season 6 at Mississippi State (2/1/20)

Career Same

CAREER STATS

@UROSP34

Name pronounced: Ü-rōsh PLÄV-shich

- Arizona State transfer was inactive for UT's first 15 games, as his NCAA waiver for immediate eligibility was denied.
- Was finally ruled eligible by the NCAA's Committee for Legislative Relief on Jan. 14.
- Was incredibly efficient at Arkansas (2/26/20), scoring eight points, finishing a perfect 2-of-2 from the field and 4-of-4 from the foul line in six minutes of action.
- Earned his first career start against Mississippi State (2/1/20), totaling season-highs in points (16), minutes played (26) and field goals made (6), while finishing 4-of-6 from the foul line and pulling in three rebounds.
- Tallied four points in 11 minutes of action in his home debut against Ole Miss (1/21/20).
- Scored four points and tallied his first career steal in 10 minutes off the bench at Vanderbilt (1/18/20).
- Played 17 minutes off the bench in his collegiate debut at Georgia (1/15/20), totaling five points and three rebounds.
- Graduated from Hamilton Heights Christian Academy in Chattanooga before redshirting last season at ASU.
- Just the sixth 7-footer in program history and the first since Steve Hamer (1992-96).
- Earned the VOLScholar patch on his jersey after posting a GPA of 3.0 or higher during the Fall semester.
- Has competed against fellow Serbian and NBA All-Star Nikola Jokić, as well as Croatian NBA center Ivica Zubac.

2019-20 GAME-BY-GAME STATS

OPPONENT	DATE	St	MIN	FG-FGA	PCT	3FG-FGA	PCT	FT-FTA	PCT	OFF	DEF	TOT	PF	Α	T/O	BLK	STL	PTS
UNC Asheville	11/5/19							INACTIV	Έ									
Murray State	11/12/19							INACTIV	Έ									
vs. Washington	11/16/19							INACTIV	Έ									
Alabama State	11/20/19							INACTIV	Έ									
Chattanooga	11/25/19							INACTIV	Έ									
vs. Florida State	11/29/19							INACTIV	Έ									
vs. VCU	11/30/19							INACTIV	Έ									
Florida A&M	12/4/19							INACTIV	Έ									
Memphis	12/14/19							INACTIV	Έ									
at Cincinnati	12/18/19							INACTIV	Έ									
Jacksonville State	12/21/19							INACTIV	Έ									
Wisconsin	12/28/19							INACTIV	Έ									
LSU	1/4/20							INACTIV	Έ									
at Missouri	1/7/20							INACTIV	Έ									
South Carolina	1/11/20							INACTIV	Έ									
at Georgia	1/15/20	-	17	2-6	.333	0-0	.000	1-3	.333	1	2	3	2	0	1	0	0	5
at Vanderbilt	1/18/20	-	10	2-3	.667	0-0	.000	0-0	.000	1	0	1	3	0	1	0	1	4
Ole Miss	1/21/20	-	11	2-3	.667	0-0	.000	0-0	.000	0	0	0	1	0	1	0	0	4
at Kansas	1/25/20	-	4	0-0	.000	0-0	.000	0-0	.000	0	0	0	1	0	0	0	0	0
Texas A&M	1/28/20	-	2	0-0	.000	0-0	.000	0-0	.000	0	0	0	1	0	0	0	0	0
at Mississippi St.	2/1/20	f	26	6-12	.500	0-0	.000	4-6	.667	2	1	3	3	2	0	0	0	16
at Alabama	2/4/20	f	9	1-5	.200	0-0	.000	1-2	.500	2	1	3	4	0	0	0	1	3
Kentucky	2/8/20	f	11	1-3	.333	0-0	.000	0-0	.000	1	0	1	3	0	1	0	0	2
Arkansas	2/11/20	-	4	0-2	.000	0-0	.000	0-0	.000	0	1	1	0	0	0	0	0	0
at South Carolina	2/15/20	-	2	0-0	.000	0-0	.000	0-0	.000	0	0	0	2	0	3	0	0	0
Vanderbilt	2/18/20	-	4	0-2	.000	0-0	.000	0-0	.000	0	1	1	0	0	0	0	0	0
at Auburn	2/22/20	-	5	0-0	.000	0-0	.000	0-0	.000	0	0	0	0	0	0	0	0	0
at Arkansas	2/26/20	-	6	2-2	1.000	0-0	.000	4-4	1.000	1	0	1	1	0	0	0	1	8
Florida	2/29/20	-	3	0-0	.000	0-0	.000	0-0	.000	0	1	1	2	1	1	0	0	0
at Kentucky	3/3/20																	
Auburn	3/7/20																	
SEC Tournament																		

PRODUCTION TRACKER

	This Season
Scored 5+ Points	3
Scored 10+ Points	1
Led the Vols in Scoring	1
Had 10+ Rebounds	-
Led the Vols in Rebounding	-
Had a Double-Double	-
Had 3+ Blocks	-
Led the Vols in Blocks	-
Made Multiple 3-Pointers	-
Had a Positive Assist/TO Ratio	1
Had Multiple Dunks	-



	GP-GS	Min	Avg	FG-A	Pct	3FG-A	Pct	FT-A	Pct	Off-Def-Rebs	Avg	PF-FO	Ast	то	Blk	Stl	Pts	Avg
2019-20	14-3	114	8.1	16-38	.421	0-0	.000	10-15	.667	8-7-15	1.1	23-0	3	8	0	3	42	3.0
TOTAL	14-3	114	8.1	16-38	.421	0-0	.000	10-15	.667	8-7-15	1.1	23-0	3	8	0	3	42	3.0

JR Guard/Forward | 6-6 | 215 | Recreation and Sport Management Fuveau, France | INSEP Academy



SEASON/CAREER BESTS

POINTS

Season 24 at Kansas (1/25/20)

Career Same

REBOUNDS

Season 14 at Alabama (2/4/20)

Career Same

ASSISTS

Season 3 (3x), last vs Kentucky (2/8/20) Career 4 vs. Samford (12/19/18)

BLOCKS

Season 6 vs. Jacksonville State (12/21/19)

Career Same

STEALS

Season 2 (3x), last vs. Vanderbilt (2/18/20) Career 2 (4x), last vs. Vanderbilt (2/18/20)

Season 40 vs. VCU (11/30/19)

Career Same

FIELD GOALS MADE

Season 8 (2x), last at Kansas (1/25/20) Career 8 (2x), last at Kansas (1/25/20)

FIELD GOALS ATTEMPTED

Season 14 at Kansas (1/25/20)

Career Same

3-PT. FIELD GOALS MADE

Season 3 (2x), last vs. LSU (1/4/20) Career 3 (2x), last vs. LSU (1/4/20)

3-PT. FIELD GOALS ATTEMPTED

Season 6 vs. Florida State (11/29/19) Career Same

FREE THROWS MADE

Season 6 (2x), last at Kansas (1/25/20) Career 6 (2x), last at Kansas (1/25/20)

FREE THROWS ATTEMPTED

Season 8 (2x), last at Arkansas (2/26/20)

Career Same

@AIRPONS

Name Pronounced: EEV PAHNS

- Has scored 10+ points 17 times this season after doing so only once in his first two years combined.
- Has become a true scoring threat as a junior, ranking fourth on the team with 10.9 ppg.
- Leads the SEC and ranks 23rd in Division I with 2.4 blocks per game; leads the SEC with 2.4 bpg in league play.
- Needs just four blocks to break UT's single-season blocks record (has blocked a shot in every game this year).
- · Has blocked three or more shots on 15 different occasions and has blocked four or more shots five times.
- Scored 13 points at South Carolina (2/15/20) and also blocked three shots.
- Recorded his second career double-double at Alabama (2/4/20) with 14 points and a career-high 14 rebounds; eight of his rebounds came on the offensive glass, marking a new Tennessee Barnes-era high.
- Scored a career-high 24 points at #3 Kansas (1/25/20), knocking down a career-high-tying eight field goals, and was an efficient 6-of-7 from the foul line.
- Scored 18 points, knocking down a career-high-tying three 3-pointers, and blocked three shots in UT's SEC opener against LSU (1/4/20).
- Blocked a program-record-tying six shots in UT's win over Jacksonville State (12/21/19).

2019-20 GAME-BY-GAME STATS

OPPONENT	DATE	St	MIN	FG-FGA	PCT	3FG-FGA	PCT	FT-FTA	PCT	OFF	DEF	TOT	PF	Α	T/O	BLK	STL	PTS
UNC Asheville	11/5/19	f	29	6-8	.750	1-2	.500	2-3	.666	5	2	7	1	2	0	3	1	15
Murray State	11/12/19	f	38	8-10	.800	3 -4	.750	0-0	.000	1	3	4	1	1	2	4	0	19
vs. Washington	11/16/19	f	34	7-13	.538	1-2	.500	0-0	.000	1	2	3	3	0	1	1	0	15
Alabama State	11/20/19	f	30	3-5	.600	1-2	.500	4-4	1.000	1	4	5	1	1	2	3	0	11
Chattanooga	11/25/19	f	31	1-5	.200	0-2	.000	3-4	.750	2	2	4	2	2	3	3	1	5
vs. Florida State	11/29/19	f	38	4-8	.500	2-6	.333	3-4	.750	1	9	10	2	0	1	3	0	13
vs. VCU	11/30/19	f	40	3-11	.273	1-5	.200	2-2	1.000	0	4	4	3	1	0	1	0	9
Florida A&M	12/4/19	f	27	4-7	.571	0-2	.000	6-8	.750	2	5	7	2	0	1	1	2	14
Memphis	12/14/19	f	25	3-10	.300	0-3	.000	0-1	.000	2	3	5	3	0	0	1	0	6
at Cincinnati	12/18/19	f	34	5-9	.556	1-3	.333	0-0	.000	1	3	4	4	0	1	1	0	11
Jacksonville State	12/21/19	f	33	5-9	.556	1-2	.500	0-0	.000	0	9	9	2	1	0	6	1	11
Wisconsin	12/28/19	f	27	2-4	.500	1-2	.500	0-3	.000	2	1	3	4	0	3	1	1	5
LSU	1/4/20	f	34	7-12	.583	3 -5	.600	1-3	.333	1	2	3	3	1	1	3	0	18
at Missouri	1/7/20	f	35	5-9	.556	1-3	.333	0-1	.000	0	2	2	4	2	3	3	1	11
South Carolina	1/11/20	f	30	0-7	.000	0-5	.000	4-6	.667	3	4	7	3	2	3	5	0	4
at Georgia	1/15/20	f	36	4-13	.308	0-5	.000	0-0	.000	2	6	8	1	1	1	2	0	8
at Vanderbilt	1/18/20	f	36	5-7	.714	0-0	.000	2-2	1.000	1	0	1	4	3	2	4	0	12
Ole Miss	1/21/20	f	26	2-7	.286	0-0	.000	2-2	1.000	1	2	3	3	1	1	3	0	6
at Kansas	1/25/20	f	37	8 -14	.571	2-4	.500	6 -7	.857	2	5	7	4	1	0	3	0	24
Texas A&M	1/28/20	f	36	4-8	.500	2-4	.500	0-0	.000	0	3	3	0	3	1	2	0	10
at Mississippi St.	2/1/20	g	31	2-6	.333	2-4	.500	0-0	.000	1	2	3	3	1	1	1	0	6
at Alabama	2/4/20	g	39	5-8	.625	1-2	.500	3-7	.429	8	6	14	1	0	5	3	0	14
Kentucky	2/8/20	g	39	4-11	.364	1-5	.200	0-0	.000	1	0	1	4	3	1	4	2	9
Arkansas	2/11/20	f	31	5-8	.625	1-1	1.000	1-1	1.000	1	3	4	3	1	1	1	0	12
at South Carolina	2/15/20	f	29	6-10	.600	0-1	.000	1-2	.500	3	4	7	3	0	2	3	0	13
Vanderbilt	2/18/20	f	38	4-8	.500	0-2	.000	0-0	.000	2	4	6	1	0	3	1	2	8
at Auburn	2/22/20	f	38	3-11	.273	1-4	.250	0-1	.000	5	5	10	5	1	3	1	1	7
at Arkansas	2/26/20	f	35	4-5	.800	0-0	.000	4-8	.500	2	7	9	4	2	1	1	1	12
Florida	2/29/20	f	39	4-7	.571	0-0	.000	0-0	.000	0	4	4	3	2	2	2	0	8
at Kentucky	3/3/20																	
Auburn	3/7/20																	
SEC Tournament																		

PRODUCTION TRACKER

1	17	18
-	5	5
5	13	18
3	18	21
2	22	24
1	6	7
1	3	4
1	3	6
6	8	17
4	7	12
	3 2 1 1	5 13 3 18 2 22 1 6 1 3 1 3



	GP-GS	Min	Avg	FG-A	Pct	3FG-A	Pct	FT-A	Pct	Off-Def-Rebs	Avg	PF-FO	Ast	TO	Blk	Stl	Pts	Avg
2017-18	24-0	124	5.2	7-14	.500	2-3	.667	1-2	.500	4-11-15	0.6	17-0	5	5	2	3	17	0.7
2018-19	35-13	411	11.7	32-62	.516	7-25	.280	6-15	.400	17-45-62	1.8	42-0	17	22	15	9	77	2.2
2019-2	0 29-29	975	33.6	123-250	.492	26-80	.325	44-69	.638	50-105-155	5.3	77-1	32	46	70	13	316	10.9
TOTAL	88-42	1510	17.2	162-326	.497	35-108	.324	51-86	.593	71-161-232	2.6	136-1	54	73	87	25	410	4.7

1 LAMONTÉ TURNER

SR Guard | 6-2 | 187 | Graduate-Level Courses (A.L.E.C. Program) Florence, Alabama | IMG Academy (Fla.)





POINTS

Season 20 vs. Florida State (11/29/19) Career 25 (2x), last at South Carolina (1/20/18)

Season 7 vs. Washington (11/16/19) Career 9 vs. North Carolina (12/17/17))

Season 14 vs. Murray State (11/12/19) Career 14 vs. Murray State (11/12/19)

BLOCKS

Season 1 (2x), last vs. Washington (11/16/19) Career 1 (12x), last vs. Washington (11/16/19)

STEALS

Season 3 (2x), last vs. Florida A&M (12/4/19) Career 4 (2x), last Mississippi State (3/15/19)

Season 39 (2x) vs. Washington (11/16/19) Career 41 (2x), last vs. Purdue (3/28/19)

FIELD GOALS MADE

Season 7 vs. UNC Asheville (11/5/19) Career 8 (4x), last at Ole Miss (2/27/19)

FIELD GOALS ATTEMPTED

Season 17 vs. UNC Asheville (11/5/19) Career Same

3-PT. FIELD GOALS MADE

Season 3 vs. Chattanooga (11/25/19) Career 7 vs. Presbyterian (12/6/16)

3-PT. FIELD GOALS ATTEMPTED

Season 8 (2x) vs. Chattanooga (11/25/19) Career 11 vs. Presbyterian (12/6/16)

FREE THROWS MADE

Season 11 vs. Florida State (11/29/19) Career 13 vs. Auburn (1/2/18)

FREE THROWS ATTEMPTED

Season 14 (2x), last vs. VCU (11/30/19) Career 14 (2x), last vs. VCU (11/30/19)

@LTURN1

First name pronounced: luh-MAHN-tay

- Graduated in May 2019 (Communication Studies) and is taking graduate-level courses this year.
- Announced following UT's win over Jacksonville State (12/21/19) that he will miss the rest of the season due to thoracic outlet syndrome, thus ending his Tennessee career; he had surgery on Dec. 30.
- Is one of only five Vols ever to total 1,000 points, 300 rebounds and 300 assists.
- At the time he shut it down, his 7.1 assists per game ranked second in the SEC and 11th in Division I.
- Recorded at least one steal in each of the 11 games in which he appeared, tallying multiple steals seven times.
- Preseason Bob Cousy Award candidate finished his career with 347 assists (12th-most in program history).
- His 171 career 3-pointers are tied for 11th-most in program history.
- Drained a game-winning, buzzer-beating 3-pointer to lift Tennessee past 20th-ranked VCU (11/30/19).
- Scored 13 points in UT's win over Alabama State (11/20/19), becoming the 52nd member of UT's 1,000-point club.
- Tallied his first and only career double-double in UT's win over Chattanooga (11/25/19), pouring in 17 points, while dishing off 12 assists with just a single turnover.
- Dished out a career-high 14 assists, with no turnovers, in UT's victory over Murray State (11/12/19).

2019-20 GAME-BY-GAME STATS

OPPONENT	DATE	St	MIN	FG-FGA	PCT	3FG-FGA	PCT	FT-FTA	PCT	OFF	DEF	TOT	PF	Α	T/O	BLK	STL	PTS
UNC Asheville	11/5/19	g	36	7-17	.412	2-8	.250	1-5	.200	0	2	2	3	6	5	0	2	17
Murray State	11/12/19	g	39	2-12	.166	0-3	.000	1-2	.500	2	3	5	1	14	0	1	2	5
vs. Washington	11/16/19	g	39	3-12	.250	1-5	.200	9-11	.818	1	6	7	2	8	6	1	2	16
Alabama State	11/20/19	g	27	5-13	.385	1-4	.250	2-3	.667	1	2	3	1	6	3	0	2	13
Chattanooga	11/25/19	g	36	4-16	.250	3-8	.375	6-8	.750	1	2	3	1	12	1	0	1	17
vs. Florida State	11/29/19	g	36	4-14	.286	1-4	.250	11-14	.786	0	3	3	2	2	8	0	1	20
vs. VCU	11/30/19	g	36	5-14	.357	2-5	.400	0-0	.000	0	5	5	3	7	5	0	3	12
Florida A&M	12/4/19	g	21	2-6	.333	1-4	.250	5-6	.833	0	2	2	1	6	2	0	3	10
Memphis	12/14/19	g	39	1-11	.090	0-5	.000	3-4	.750	1	4	5	2	3	3	0	2	5
at Cincinnati	12/18/19	g	28	3-8	.375	0-1	.000	6-6	1.000	0	1	1	2	3	4	0	1	12
Jacksonville State	12/21/19	g	32	4-6	.667	0-0	.000	0-0	.000	1	2	3	3	11	5	0	1	8
Wisconsin	12/28/19							INACTI\	/E									
LSU	1/4/20							INACTI\	/E									
at Missouri	1/7/20							INACTI\	/E									
South Carolina	1/11/20							INACTI\	/E									
at Georgia	1/15/20							INACTI\	/E									
at Vanderbilt	1/18/20							INACTI\	/E									
Ole Miss	1/21/20							INACTI\	/E									
at Kansas	1/25/20							INACTI\	/E									
Texas A&M	1/28/20							INACTI\	/E									
at Mississippi St.	2/1/20							INACTI\	/E									
at Alabama	2/4/20							INACTI\	/E									
Kentucky	2/8/20							INACTI\	/E									
Arkansas	2/11/20							INACTI\	/E									
at South Carolina	2/15/20							INACTI\	/E									
Vanderbilt	2/18/20							INACTI\	/E									
at Auburn	2/22/20							INACTI\	/E									
at Arkansas	2/26/20							INACTI\	/E									
Florida	2/29/20							INACTI\	/E									
at Kentucky	3/3/20																	
Auburn	3/7/20																	
SEC Tournament																		

PRODUCTION TRACKER

	Last Season	This Season	Career
Scored 15+ Points	7	4	25
Scored 20+ Points	3	1	9
Led the Vols in Scoring	3	3	19
Had 5+ Assists	9	7	24
Led the Vols in Assists	7	9	31
Had Multiple Steals	10	7	25
Had 3+ Steals	3	2	8
Led the Vols in Steals	10	5	28
Made Multiple 3-Pointers	16	3	49
Made 4+ 3-Pointers	1	-	9
Had a Positive Assist/TO Ratio	21	6	63



	GP-GS	Min	Avg	FG-A	Pct	3FG-A	Pct	FT-A	Pct	Off-Def-Rebs	Avg	PF-FO	Ast	TO	Blk	Stl	Pts	Avg
2015-16								REDSHIR [*]	Γ									
2016-17	32-6	663	20.7	76-214	.355	41-125	.328	70-91	.769	10-71-81	2.5	67-0	86	55	6	19	263	8.2
2017-18	35-0	885	25.3	118-296	.399	70-177	.395	75-85	.882	19-92-111	3.2	70-2	78	43	2	24	381	10.9
2018-19	28-19	867	31.0	109-258	.422	49-153	.320	40-51	.784	9-68-77	2.8	70-1	105	42	3	35	307	11.0
2019-20	11-11	369	33.5	40-129	.310	11-47	.234	44-59	.746	7-32-39	3.5	21-0	78	42	2	20	135	12.3
TOTAL	106-36	2784	26.3	343-897	.382	171-502	.341	229-286	.801	45-263-308	2.9	228-3	347	182	13	98	1086	10.2

25 SANTIAGO VESCOVI

FR Guard | 6-3 | 188 | Business

Montevideo, Uruguay | NBA Global Academy (Canberra, Australia)



SEASON/CAREER BESTS

POINTS

Season 20 vs. Arkansas (2/11/20)

Career Same

REBOUNDS

Season 8 at Alabama (2/4/20) Career Same

ASSISTS

Season 8 vs. Arkansas (2/11/20)

Career Same

BLOCKS

Season 1(2x), last vs. Florida (2/29/20)

Career Same

STEALS

Season 3 (2x), last at South Carolina (2/15/20)

Career Same

MINUTES

Season 39 vs Kentucky (2/8/20)

Career Same

FIELD GOALS MADE

Season 6 (3x), last vs. Arkansas (2/11/20)

Career Same

FIELD GOALS ATTEMPTED

Season 15 at Alabama (2/4/20)

Career Same

3-PT. FIELD GOALS MADE

Season 6 vs. LSU (1/4/20)

Career Same

3-PT. FIELD GOALS ATTEMPTED

Season 9 (2x), last at Mississippi State (2/1/20)

Career Same

FREE THROWS MADE

Season 7 vs. South Carolina (1/11/20)

Career Same

FREE THROWS ATTEMPTED

Season 8 vs. South Carolina (1/11/20)

Career Same

CAREER STATS

• Mid-year enrollee arrived in Knoxville on Dec. 28 and received official NCAA clearence on Jan. 3, one day

- before the Vols opened SEC play, where he started against LSU (after practicing only four times).
- Was surprised by his parents and sister, who traveled from Uruguay prior to UT's win over Florida (2/29/20).
- Ranks eighth in the SEC in 3-point makes during SES play, with 32 3-point baskets (2.0 per game).
- Leads the Vols in assists during league play and ranks fifth in the SEC with 3.9 per game.
- In the home win vs. Arkansas (2/11/20), he posted season-highs for points (20) and assists (8).
 Scored a season-high-tying 18 points against Kentucky (2/8/20), connecting on four 3-point attempts.
- At Mississippi State (2/1/20), he poured in 16 points on a season-high-tying six made field goals.
- Against Texas A&M (1/28/20) he dished off a season-high six assists and scored 10 points.
- Tallied nine points, five rebounds, three assists and committed no turnovers at #3 Kansas (1/25/20).
- His six 3-pointers against LSU were the most-ever makes by a Vol in his debut game.
- His 10 made 3-pointers in his first three games as a Vol were the most since the SEC's all-time 3-point king, Chris Lofton, totaled 10 makes in his first three games in 2004-05.

SHIMIN EG-EGA DOT REG-EGA DOT ET-ETA DOT GEE DEE TOT DE A T/O RIK STI DES

2019-20 GAME-BY-GAME STATS

ODDONENT

OPPONENT	DATE	St	MIN	FG-FGA	PCT	3FG-FGA	PCT	FT-FTA	PCT	OFF	DEF	TOT	PF	Α	T/O	BLK	STL	PTS
UNC Asheville	11/5/19																	
Murray State	11/12/19																	
vs. Washington	11/16/19																	
Alabama State	11/20/19																	
Chattanooga	11/25/19																	
vs. Florida State	11/29/19																	
vs. VCU	11/30/19																	
Florida A&M	12/4/19																	
Memphis	12/14/19																	
at Cincinnati	12/18/19																	
Jacksonville State	12/21/19																	
Wisconsin	12/28/19																	
LSU	1/4/20	g	32	6-13	.462	6-9	.667	0-0	.000	1	5	6	3	4	9	0	1	18
at Missouri	1/7/20	g	19	3-4	.750	2-3	.667	4-4	1.000	1	3	4	3	2	5	1	1	12
South Carolina	1/11/20	g	22	2-6	.333	2-6	.333	7-8	.875	0	3	3	4	3	7	0	1	13
at Georgia	1/15/20	g	25	3-7	.429	1-4	.250	0-0	.000	1	2	3	1	3	2	0	0	7
at Vanderbilt	1/18/20	g	25	2-6	.333	1-3	.333	0-0	.000	0	4	4	3	2	5	0	0	5
Ole Miss	1/21/20	g	22	1-5	.200	1-5	.200	0-0	.000	1	3	4	3	4	2	0	2	3
at Kansas	1/25/20	g	32	4-9	.444	1-5	.200	0-1	.000	0	5	5	5	3	0	0	1	9
Texas A&M	1/28/20	g	37	2-9	.222	1-6	.167	5-6	.833	0	0	0	3	6	2	0	2	10
at Mississippi St.	2/1/20	g	31	6-14	.429	4-9	.444	0-1	.000	1	3	4	3	5	3	0	1	16
at Alabama	2/4/20	g	38	2-15	.133	1-5	.200	3-4	.750	3	5	8	2	5	1	0	3	8
Kentucky	2/8/20	g	39	5-13	.385	4-11	.364	4-4	1.000	1	2	3	2	2	3	0	1	18
Arkansas	2/11/20	g	30	6-10	.600	3-4	.750	5-6	.833	0	1	1	5	8	3	0	1	20
at South Carolina	2/15/20	g	31	2-8	.250	2-5	.400	1-3	.333	0	4	4	4	5	4	0	3	7
Vanderbilt	2/18/20	g	38	5-11	.455	2-6	.333	2-2	1.000	0	4	4	2	7	6	0	2	14
at Auburn	2/22/20	g	18	3-10	.300	1-5	.200	3-3	1.000	1	0	1	4	3	5	0	2	10
at Arkansas	2/26/20	g	37	3-8	.375	0-4	.000	0-0	.000	0	1	1	4	0	5	0	0	6
Florida	2/29/20	g	34	3-5	.600	1-2	.500	4-5	.800	0	1	1	3	4	1	1	0	11
at Kentucky	3/3/20	-																
Auburn	3/7/20																	
SEC Tournament																		

PRODUCTION TRACKER

	This Season
Scored 10+ Points	10
Scored 20+ Points	1
Led the Vols in Scoring	4
Made Multiple 3-Pointers	8
Had 5+ Rebounds	3
Had 5+ Assists	6
Had 10+ Assists	-
Led the Vols in Assists	7
Had Multiple Steals	6
Led the Vols in Steals	6
Had a Positive Assist/TO Ratio	10



	GP-GS	Min	Avg	FG-A	Pct	3FG-A	Pct	FT-A	Pct	Off-Def-Rebs	Avg	PF-FO	Ast	TO	Blk	Stl	Pts	Avg
2019-20	17-17	510	30.0	58-153	.379	33-92	.359	38-47	.809	10-46-56	3.3	54-2	66	63	2	21	187	11.0
TOTAL	17-17	510	30.0	58-153	.379	33-92	.359	38-47	.809	10-46-56	3.3	54-2	66	63	2	21	187	11.0

THE LAST TIME...

LAST TIME A TENNESSEE PLAYER...

- **Scored 40 Points:** 43 by Grant Williams at Vanderbilt (1/23/19)
- **Scored 35 Points:** 43 by Grant Williams at Vanderbilt (1/23/19)
- Scored 30 Points: 43 by Grant Williams at Vanderbilt (1/23/19)
- **Scored 25 Points:** 28 by Jordan Bowden at Auburn (2/22/20)
- Scored 30 Or More Points In Back-To-Back Games: Chris Lofton with 34 vs. Memphis (12/6/06) and 32 vs. Western Kentucky (12/16/06)
- Scored 25 or More Points in Back-To-Back Games:
 Admiral Schofield with 30 vs. #1 Gonzaga (12/9/18) and 29 at Memphis (12/15/18)
- Scored 20 or More Points in Five Consecutive Games:
 Seven Games: Kevin Punter Jr. with 24 vs. Gardner-Webb (11/22/15), 26 vs. Army West Point (11/24/15), 24 vs. George Washington (12/27/15), 23 vs. Nebraska (11/28/15), 27 at Butler (12/12/15), 24 vs. Florida Atlantic (12/16/15) and 23 vs. Gonzaga (12/19/15)
- **Grabbed 20 Rebounds:** 20 by Jeronne Maymon vs. Memphis (11/22/11)
- **Grabbed 15 Rebounds:** 17 by Kyle Alexander at Missouri (1/8/19)
- **Grabbed 10 Offensive Rebounds:** 10 by Jeronne Maymon vs. NC State (12/18/13)
- **Made 15 Field Goals:** 15 (15-19) by Dyron Nix vs. Tennessee Tech (11/25/88)
- Made 10 Field Goals: 10 (10-15) by John Fulkerson vs. Florida (2/29/20)
- Attempted 25 Field Goals: 27 (14-27) by Allan Houston vs. LSU (2/10/90)
- Attempted 20 Field Goals: 22 (11-22) by Admiral Schofield at LSU (2/23/19)
- **Made 8 3-pointers:** 8 (8-11) by Jordan McRae at Georgia (3/2/13)
- Made 7 3-pointers: 7 (7-11) by Lamonté Turner vs. Presbyterian (12/6/16)
- **Made 6 3-pointers:** 6 (6-9) by Santiago Vescovi vs. LSU (1/4/20)
- **Attempted 15 3-pointers:** 15 (6-15) by Chris Lofton at Vanderbilt (2/26/08)
- Attempted 10 3-pointers: 10 (4-10) by Jordan Bowden at Arkansas (2/26/20)
- Made 15 Free Throws: 23 (23-23) by Grant Williams at Vanderbilt (1/23/19)
- Made 10 Free Throws: 10 (10-12) by John Fulkerson vs. Kentucky (2/8/20)
- Attempted 20 Free Throws: 23 (23-23) by Grant Williams at Vanderbilt (1/23/19)
- Attempted 15 Free Throws: 23 (23-23) by Grant Williams at Vanderbilt (1/23/19)
- Had 15 Assists: 15 by Fred Jenkins vs. Georgia (2/28/87) Had 10 Assists: 11 by Lamonté Turner vs. Jacksonville State (12/21/19)
- **Had 6 Steals:** 6 by Jordan Bowden at Alabama (2/4/20) **Had 5 Steals:** 6 by Jordan Bowden at Alabama (2/4/20)
- Had 5 Blocks: 5 by Yves Pons vs. South Carolina (1/11/20)
- **Played Every Minute Of A Game:** 40 minutes by Jordan Bowden at Missouri (1/7/20)
- **Converted A 4-Point Play:** Yves Pons vs. Arkansas (2/11/20)

Hit A Shot At The Buzzer To Send A Game To Overtime:

Robert Hubbs III hit a driving layup as time expired to tie the game 67-67. Tennessee won 76-73 in overtime at Vanderbilt (2/11/15).

- Hit A Shot In The Closing Seconds To Send A Game To Overtime: Grant Williams made a driving layup with 33 seconds left in regulation, tying the game at 71. Tennessee went on to lose, 82-80, in overtime (2/23/19)
- Hit A Shot At The Buzzer To Win A Game: With 1.7 seconds to play, Josiah-Jordan James inbounded the ball to Lamonté Turner, who hit a game-winning 3-pointer from the corner after coming off a John Fulkerson screen; the Vols beat VCU, 72-69 at the Emerald Coast Classic (11/30/19)
- **Hit A Closing-Seconds Shot To Win A Game:** Grant Williams made a go-ahead driving layup with 3 seconds left to play in UT's 73-71 victory at Ole Miss (2/27/19)
- Scored 20 or more points in a first half: Jordan McRae (20 of his 24) vs. South Carolina (2/8/14)
- Scored 20 or more points in a second half: Grant Williams (25 of his 43) at Vanderbilt (1/23/19)
- Had A Triple-Double: Tyler Smith (12 points, 10 rebounds, 10 assists) vs. UNC Asheville (12/3/08)

 The only triple-double in Tennessee basketball history

LAST TIME TENNESSEE...

Scored 110 Points: 124 vs. UNC Asheville (11/17/09) Scored 105 Points: 106 vs. Arkansas (1/15/19) Scored 100 Points: 106 vs. Arkansas (1/15/19)

Allowed 100 Points: 105 vs. Texas (12/23/06, OT)

- Scored 60 Points in a Half: 62 (2nd half) vs. East Carolina (11/20/09)
- **Did Not Score 20+ Points in a Half:** 18 (1st half) vs. Vanderbilt (2/22/17)
- **Grabbed 55 Rebounds:** 58 vs. UT Martin (11/18/08) **Grabbed 50 Rebounds:** 50 vs. Eastern Kentucky (11/28/18)
- Made 40 Field Goals: 40 (40-62) at Texas A&M (2/2/19)
- Attempted 90 Field Goals: 91 (38-91) vs. LSU (2/10/90) Attempted 80 Field Goals: 80 (29-80) vs. Purdue (11/22/17) Attempted 70 Field Goals: 72 (29-72) vs. Gonzaga (12/9/18)
- **Made 15 3-pointers:** 16 (16-33) vs. Presbyterian (12/6/16) **Made 10 3-pointers:** 10 (10-22) at Mississippi State (2/1/20)
- **Attempted 35 3-pointers:** 39 (13-39) vs. Chattanooga (1/2/12) **Attempted 30 3-pointers:** 31 (6-31) vs. South Carolina (1/11/20)
- **Made 45 Free Throws:** 45 (45-60) vs. George Washington (12/28/00)
- Made 40 Free Throws: 45 (45-60) vs. George Washington (12/28/00)
- **Did Not Miss a Free Throw:** 6-6 vs. Jacksonville State (12/21/19)
- **Attempted 55 Free Throws:** 60 (45-60) vs. George Washington (12/28/00)

Had 30 Assists: 30 vs. Tusculum (1/4/14) Had 25 Assists: 25 vs. Jacksonville State (12/21/19) Had 20 Steals: 21 vs. North Carolina A&T (12/23/09) Had 15 Steals: 15 at Vanderbilt (2/22/11) Had 12 Blocks: 12 vs. Tennessee Tech (12/29/18)

- Never trailed in a game: vs. lowa (3/24/19)
- Faced a 25-Point Deficit: Trailed 80-54 in second half at Georgia (1/15/20); lost 80-63
- Faced a 20-Point Deficit: Trailed 80-59 in second half at Georgia (1/15/20): lost 80-63
- Faced a 15-Point Deficit: Trailed 78-59 in second half at Arkansas (2/26/20); lost 86-69
- Overcame a 20-Point Deficit To Win: Trailed 13-34 in first half, won 84-77 vs. Kentucky (2/2/16)
- Overcame a 15-Point Deficit To Win: Trailed 39-22 in first half at Alabama (2/4/20); won 69-68
- **Overcame a 10-Point Deficit To Win:** Trailed 39-22 in first half at Alabama (2/4/20); won 69-68
- Overcame a 15-Point Halftime Deficit To Win: Trailed 35-50 at halftime, won 111-105 in overtime vs. Texas (12/23/06)
- Overcame a 10-Point Halftime Deficit To Win: Trailed 45-35 at halftime, won 92-84 at Vanderbilt (1/9/18)
- **Did Not Make A 3-Pointer:** 0 (0-8) vs. Duke (11/21/11) Active 3-point streak: 300 games
- Played a Half Without a Committing a Turnover: Second half vs. George Washington (11/27/15)
- Had Six Players Score In Double Figures in Same Game:
 Jordan Bowden (13), Santiago Vescovi (12), John
 Fulkerson (11), Josiah-Jordan James (11), Jalen Johnson
 (11) and Yves Pons (11) at Missouri (1/7/20
- Had Seven Players Score In Double Figures in Same Game: Vincent Yarbrough (18), Charles Hathaway (12), Harris Walker (12), Marcus Haislip (12), Isiah Victor (11), Tony Harris (11), Terrence Woods (11) vs. East Tennessee State (11/19/00)
- Had Two Players Record Double-Doubles in Same Game: Jordan Bowden (13 pts, 12 rebs) and Lamonté Turner (17 pts, 12 assts) vs. Chattanooga (11/25/19)
- Tennessee Did Not Have A Player Score in Double Figures: vs. Wisconsin (12/28/19)
- Opponent Did Not Have A Player Score in Double Figures: vs. Chattanooga (11/25/18)
- Had Three Players Score 20+ Points in Same Game: Jordan McRae (21), Josh Richardson (20) and Jarnell Stokes (20) vs. Virginia (12/30/13)
- Had Two Players Score 25+ Points in Same Game: Armani Moore (29) and Kevin Punter Jr. (26) vs. Army West Point (11/24/15)
- Tennessee Player Made SportCenter's Top 10 Plays: Admiral Schofield vs. Mississippi State (3/15/19).
 - Vicious, driving, one-handed jam over a defender with no regard for the defender or his family (No. 1 play)
- **Tennessee Player was Called for a Technical Foul:** Uros Playsic at Alabama (2/4/20)
- **Tennessee Player was Ejected:** Yemi Makanjuola (type-2 flagrant foul) at Vanderbilt (1/24/12)
- Tennessee Head Coach was Called for a Technical Foul: Rick Barnes at Auburn (2/22/20)
- **Tennessee Head Coach was Ejected:** Bruce Pearl vs. College of Charleston (12/31/10)
- **Opposing Player was Ejected:** Trayvon Reed of Auburn (technical foul and a type-1 flagrant foul, 1/31/15)
- Opposing Head Coach was Ejected: Mark Fox of Georgia (2/4/12)

TENNESSEE BASKETBALL

RECORD & RESULTS

Record:	Overall	Home	Away	Neutral
All Games	16-13	11-5	3-7	2-1
Conference	8-8	5-3	3-5	0-0
Non-Conference	8-5	6-2	0-2	2-1

6 Lamonté Turner 14 Lamonté Turner 8 Lamonté Turner 6 Lamonté Turner 12 Lamonté Turner 2 John Fulkerson 2 Lamonté Turner 7 Lamonté Turner 3 John Fulkerson 3 Lamonté Turner 6 Jordan Bowden 11 Lamonté Turner 5 Josiah-Jordan James 6 Jordan Bowden
8 Lamonté Turner 6 Lamonté Turner 12 Lamonté Turner 2 John Fulkerson 2 Lamonté Turner 7 Lamonté Turner 6 Lamonté Turner 3 John Fulkerson 3 Lamonté Turner 6 Jordan Bowden 11 Lamonté Turner 5 Josiah-Jordan James
6 Lamonté Turner 12 Lamonté Turner 2 John Fulkerson 2 Lamonté Turner 7 Lamonté Turner 6 Lamonté Turner 3 John Fulkerson 3 Lamonté Turner 6 Jordan Bowden 11 Lamonté Turner 5 Josiah-Jordan James
12 Lamonté Turner 2 John Fulkerson 2 Lamonté Turner 7 Lamonté Turner 6 Lamonté Turner 3 John Fulkerson 3 Lamonté Turner 6 Jordan Bowden 11 Lamonté Turner 5 Josiah-Jordan James
2 John Fulkerson 2 Lamonté Turner 7 Lamonté Turner 6 Lamonté Turner 3 John Fulkerson 3 Lamonté Turner 6 Jordan Bowden 11 Lamonté Turner 5 Josiah-Jordan James
2 Lamonté Turner 7 Lamonté Turner 6 Lamonté Turner 3 John Fulkerson 3 Lamonté Turner 6 Jordan Bowden 11 Lamonté Turner 5 Josiah-Jordan James
7 Lamonté Turner 6 Lamonté Turner 3 John Fulkerson 3 Lamonté Turner 6 Jordan Bowden 11 Lamonté Turner 5 Josiah-Jordan James
6 Lamonté Turner 3 John Fulkerson 3 Lamonté Turner 6 Jordan Bowden 11 Lamonté Turner 5 Josiah-Jordan James
3 John Fulkerson 3 Lamonté Turner 6 Jordan Bowden 11 Lamonté Turner 5 Josiah-Jordan James
3 John Fulkerson 3 Lamonté Turner 6 Jordan Bowden 11 Lamonté Turner 5 Josiah-Jordan James
3 Lamonté Turner 6 Jordan Bowden 11 Lamonté Turner 5 Josiah-Jordan James
6 Jordan Bowden 11 Lamonté Turner 5 Josiah-Jordan James
11 Lamonté Turner 5 Josiah-Jordan James
5 Josiah-Jordan James
5 Josiah-Jordan James
6 Jordan Bowden
6 Jordan Bowden
4 Josiah-Jordan James
3 Jalen Johnson
3 Santiago Vescovi
3 Josiah-Jordan James
3 Santiago Vescovi
5 Josiah-Jordan James
6 Josiah-Jordan James
4 Josiah-Jordan James
6 Santiago Vescovi
5 Jalen Johnson
5 Santiago Vescovi
5 Santiago Vescovi
3 Jalen Johnson
3 Yves Pons
8 Santiago Vescovi
5 Josiah-Jordan James
5 Santiago Vescovi
7 Santiago Vescovi
6 Jordan Bowden
3 Josiah-Jordan James
6 Josiah-Jordan James

¹⁻James Naismith Classic (Toronto, Ontario, Canada) 2-Emerald Coast Classic (Niceville, Fla.) 3-Big 12/SEC Challenge *-Southeastern Conference Game

Rankings listed are Associated Press All Times Eastern

TENNESSEE BASKETBALL

GAME-BY-GAME COMPARISON

									Rebounds								Pts. at
	Date	Result	FG-A	Pct	3FG-A	Pct	FT-A	Pct	O-D-Total	PF	Pts	Α	TO	Blk	Stl	Min	Half
UNC Asheville			24-64	.375	5-21	.238	10-14	.714	11-18-29	18	63	4	14	3	13	200	28
at Tennessee	Nov. 5	W, 78-63	33-65	.508	6-17	.353	6-12	.500	17-32-49	17	78	19	17	7	5	200	36
Murray State			23-56	.411	9-23	.391	8-11	.727	9-25-34	19	63	17	13	4	4	200	44
at Tennessee	Nov. 12	W, 82-63	29-58		12-22	.545	12-18	.667	9-26-35	15	82	21	9	6	4	200	35
vs. #20 Washington			26-65	.400	5-18	.278	5-10	.500	15-27-42	21	62	15	17	4	8	200	28
Tennessee	Nov. 16	W, 75-62	25-53	.472	6-13	.462	19-24	.792	6-26-32	14	75	19	14	6	9	200	40
Alabama State			14-50	.280	4-20	.200	9-13	.692	4-26-30	22	41	4	19	0	7	200	23
at #20 Tennessee	Nov. 20	W, 76-41	27-59	.458	6-21	.286	16-25	.640	12-33-45	14	76	18	12	8	9	200	34
Chattanooga			19-56	.339	6-19	.316	2-4	.500	6-24-30	20	46	6	9	0	4	200	18
at #17 Tennessee	Nov. 25	W, 56-48	19-51	.373	5-18	.278	15-23	.652	13-30-43	11	58	17	10	7	4	200	28
vs. Florida State			19-54	.352	3-11	.273	19-29	.655	8-23-31	21	60	7	13	2	13	200	29
#17 Tennessee	Nov. 29	L, 60-57	14-42	.333	5-22	.227	24-29	.828	7-26-33	20	57	5	21	7	4	200	24
vs. #20 VCU	N 70	W 70 CO	22-57	.386	7-15	.467	18-23	.783	9-19-28	18	69	10	5	5	6	200	26
#17 Tennessee	Nov. 30	W, 72-69	26-54	.481	5-15	.333	15-16	.938	7-30-37	16	72	12	13	3	3	200	37
Florida A&M	D 1	VA / 70 / 47	16-45	.356	2-6	.333	9-16	.563	5-20-25	23	43	9	20	2	9	200	18
at #21 Tennessee	Dec. 4	W, 72-43	24-55	.436	3-16 5-13	.385	21-28 8-13	.750 .615	16-27-43 13-36-49	14 17	72 51	15 5	15 17	6	10 6	200	39 25
#13 Memphis at #19 Tennessee	Dag 14	I E1 47	19-56 15-60		5-15 4-26		8-13 13-18		12-27-39	18	51 47	5 11	9	5	7	200	
at Cincinnati	Dec. 14	L, 51-47	31-55	.250 .564	4-26 5-15	.154	11-16	.722 .688	11-21-32	16	78	17	15	2	2	200	24 38
#21 Tennessee	Dec. 18	L, 78-66	23-51	.451	3-15	.200	17-17	1.000	6-15-21	18	66	13	14	4	10	200	34
Jacksonville State	Dec. 10	L, 70-00	20-54	.370	6-20	.300	7-15	.467	9-24-33	11	53	11	16	5	6	200	26
at #21 Tennessee	Dec. 21	W, 75-53	31-64	.484	7-26	.269	6-6	1.000	8-27-35	14	75	25	10	6	7	200	30
Wisconsin	DCC. Z1	VV, 75 55	25-57	.439	11-26	.423	7-9	.778	6-26-32	20	68	13	9	2	7	200	38
at Tennessee	Dec. 28	L, 68-48	16-46	.348	6-18	.333	10-19	.526	10-27-37	14	48	12	17	3	5	200	24
LSU	DCC. 20	L, 00 40	28-60		10-21	.476	12-14	.857	11-22-33	13	78	12	8	4	8	200	38
at Tennessee	Jan. 4	L, 78-64	24-60		13-26	.500	3-5	.600	13-21-34	15	64	18	14	4	4	200	37
at Missouri		2, 70 0 .	19-54	.352	9-25	.360	12-18	.667	11-18-29	19	59	14	13	2	6	200	28
Tennessee	Jan. 7	W. 69-59	23-43	.535	11-24	.458	12-17	.706	5-28-33	20	69	14	21	8	6	200	32
South Carolina		,	20-61	.328	2-13	.154	13-22	.591	18-29-47	29	55	9	19	8	12	200	26
at Tennessee	Jan. 11	W. 56-55	14-54	.259	6-31	.194	22-28	.786	13-29-42	22	56	10	19	11	5	200	25
at Georgia			27-57	.474	10-23	.435	16-21	.762	10-27-37	13	80	12	10	1	9	200	47
Tennessee	Jan. 15	L, 80-63	24-60	.400	6-26	.231	9-12	.750	11-23-34	18	63	11	10	3	4	200	28
at Vanderbilt			12-51	.235	0-25	.000	21-26	.808	12-17-29	16	45	3	17	2	7	200	20
Tennessee	Jan. 18	W, 66-45	26-49	.531	1-8	.125	13-14	.929	7-28-35	25	66	14	18	8	6	200	21
Ole Miss			19-63	.302	5-25	.200	5-11	.455	14-24-38	22	48	6	10	2	6	200	23
at Tennessee	Jan. 21	W, 73-48	24-49	.490	5-17	.294	20-24		4-29-33	14	73	18	8	5	6	200	42
at #3 Kansas			25-54	.463	4-17	.235	20-33	.606	10-22-32	16	74	12	6	5	9	200	37
Tennessee	Jan. 25	L, 74-68	25-55	.455	6-15	.400	12-16	.750	11-25-36	23	68	14	15	7	2	200	30
Texas A&M			17-56	.304	7-26	.269	22-29	.759	23-23-46	17	63	7	14	2	8	200	25
Tennessee	Jan. 28	L, 63-58	21-45	.467	6-22	.273	10-15	.667	4-17-21	22	58	15	13	10	5	200	24
at Mississippi State			28-49	.571	5-12	.417	25-30	.833	9-27-36	14	86	16	8	3	2	200	28
Tennessee	Feb. 1	L, 86-73	27-58	.466	10-22	.455	9-13	.692	8-16-24	22	73	17	6	1	6	200	34
at Alabama	F=1- 4	W CO CO	26-57	.456	11-27	.407	5-8	.625	9-24-33	26	68	14	20	4	9	200	40
Tennessee	Feb. 4	W, 69-68	22-62		2-18	.111	23-32		19-23-42	14	69	8	13	6	13	200	32
#15 Kentucky	Fob 0	W, 77-64	25-46 19-55		5-10 7-26	.500 .269	22-25		7-26-33 12-17-29	21	77 6.4	10	14 8	3 6	6 5	200 200	37
at Tennessee Arkansas	Feb. 8	VV, 77-04	15-49		5-16	.313	19-24 26-36		11-18-29	20 26	64 61	12 6	14	2	9	200	30 23
at Tennessee	Feb. 11	W, 82-61	26-53		6-16	.375	24-30		11-10-29	26	82	17	11	6	7	200	40
at South Carolina	reb. II	VV, 02-01	20-50		4-13	.308		.594	11-23-40	24	63	6	14	5	5	200	30
Tennessee	Feb. 15	L. 63-61	20-30		4-13 4-14	.286	17-28	.607	10-21-31	28	61	15	20	6	8	200	29
Vanderbilt	1 60. 13	L, 03-01		.362	8-27	.296	11-13	.846	10-21-31	21	61	8	12	2	11	200	28
at Tennessee	Feb. 18	W, 65-61	21-50		4-16	.250		.864	9-28-37	15	65	17	15	7	9	200	28
at #13 Auburn	1 CD. 10	VV, 03 01	24-57		7-20	.350	18-27	.667	15-13-28	19	73	13	11	2	18	200	33
Tennessee	Feb. 22	L, 73-66	22-49		6-17	.353	16-17	.941	14-23-37	20	66	14	24	5	7	200	41
at Arkansas		_,	25-52		9-23	.391		.818	8-20-28	22	86	9	7	3	7	200	40
Tennessee	Feb. 26	L, 86-69	24-54		4-17	.235	17-27	.630	11-20-31	24	69	8	12	2	3	200	27
Florida		,	22-47		6-16	.375	8-12	.667	10-21-31	18	58	12	14	2	4	200	17
at Tennessee	Feb. 29	W, 63-58	25-48		6-14	.429	7-13	.538	6-18-24	15	63	16	9	7	2	200	32
at #6 Kentucky		,								-			-	•	_		
Tennessee	March 3																
#17 Auburn																	
-4 T	March 7																

at Tennessee March 7

Rankings listed are Associated Press

GAME-BY-GAME POINTS, REBOUNDS & ASSISTS

	Jordan Bowden	Jacob Fleschman	John Fulkerson	Davonte Gaines	Josiah-J. James	Brock Jancek	Jalen Johnson	Zach Kent	Olivier Nkamhoua	Drew Pember	Uroš Plavšić	Yves Pons	Lamonté Turner	Santiago Vescovi
UNC Asheville	10-4-3	DNP	10-9-3	9-3-1	2-6-2	DNP	8-6-2	0-0-0	7-7-0	INJ	INACTIVE	15-7-2	17-2-6	
Murray State	26-2-1	DNP	9-9-3	0-0-0	5-2-1	DNP	7-2-1	3-2-0	8-7-0	0-1-0	INACTIVE	19-4-1	5-5-14	
vs. #20 Washington	18-6-3	DNP	14-6-2	DNP	9-4-5	DNP	0-0-1	DNP	3-0-0	DNP	INACTIVE	15-3-0	16-7-8	
Alabama State	16-2-1	3-0-0	10-4-1	4-6-2	3-13-15	0-0-0	0-1-0	DNP	8-5-1	8-5-1	INACTIVE	11-5-1	13-3-6	
Chattanooga	13-12-3	DNP	14-4-0	0-0-0	4-11-0	DNP	0-1-0	DNP	5-3-0	0-2-0	INACTIVE	5-4-2	17-3-12	
vs. Florida State	11-5-0	DNP	2-2-2	2-1-0	9-7-1	DNP	0-0-0	DNP	0-3-0	0-1-0	INACTIVE	13-10-0	20-3-2	
vs. #20 VCU	14-6-1	DNP	17-7-1	4-1-0	7-7-2	DNP	5-4-0	DNP	4-1-0	DNP	INACTIVE	9-4-1	12-5-7	
Florida A&M	3-2-4	0-0-0	15-5-0	7-4-2	10-4-2	0-0-0	2-0-0	DNP	11-13-0	0-3-1	INACTIVE	14-7-0	10-2-6	
#13 Memphis	5-2-2	DNP	9-7-3	2-1-0	14-5-1	DNP	0-1-0		2-5-1	4-4-1	INACTIVE	6-3-0	5-5-3	
at Cincinnati	13-2-6	DNP	14-2-1	4-3-1	8-4-2	DNP	0-0-0		2-2-0	2-1-0	INACTIVE	11-4-0	12-1-3	
Jacksonville State	19-3-2	0-0-1	16-3-1	7-0-3	10-6-6	0-0-0	0-1-0		4-3-0	0-0-0	INACTIVE	11-9-1	8-3-11	
Wisconsin	7-6-3	DNP	9-3-0	6-4-1	4-3-5	DNP	9-6-2		5-10-1	3-0-0	INACTIVE	5-3-0	INJ	
LSU	3-3-6	DNP	6-4-3	0-0-0	15-5-1	DNP	0-4-2		4-0-1	DNP	INACTIVE	18-3-1	INJ	18-6-4
at Missouri	13-4-3	DNP	11-6-1	0-2-0	11-7-4	DNP	11-3-1		0-0-1	0-0-0	INACTIVE	11-2-2	INJ	12-4-2
South Carolina	6-5-2	DNP	15-10-0	0-0-0	10-6-0	DNP	1-1-3		2-2-0	5-2-0	INACTIVE	4-7-2	INJ	13-3-3
at Georgia	12-3-1	DNP	6-4-2	2-1-0	11-4-3	DNP	5-2-1		4-3-0	3-0-0	5-3-0	8-8-1	INJ	7-3-3
at Vanderbilt	21-2-2	DNP	12-8-2	0-0-0	6-9-5	DNP	2-4-0		4-4-0	0-0-0	4-1-0	12-1-3	INJ	5-4-2
Ole Miss	11-3-2	0-0-0	18-10-2	2-3-0	11-1-6	0-0-0	8-4-1		10-4-1	0-0-1	4-0-0	6-3-1	INJ	3-4-4
at #3 Kansas	19-1-3	DNP	15-12-2	0-0-0	0-7-4	DNP	1-1-0		0-0-1	0-0-0	0-0-0	24-7-1	INJ	9-5-3
Texas A&M	13-5-2	DNP	15-7-1	DNP	7-3-2	DNP	3-1-1		0-2-0	DNP	0-0-0	10-3-3	INJ	10-0-6
at Mississippi State	12-2-2	DNP	6-5-1	0-2-0	INJ	DNP	13-3-5		2-0-0	2-1-1	16-3-2	6-3-1	INJ	16-4-5
at Alabama	20-7-2	DNP	22-3-0	0-1-0	INJ	DNP	0-2-1		0-0-0	2-2-0	3-3-0	14-14-0	INJ	8-8-5
#15 Kentucky	16-9-2	DNP	12-7-2	0-1-0	INJ	DNP	3-1-3		0-2-0	0-0-0	2-1-0	9-1-3	INJ	18-3-2
Arkansas	16-6-3	0-1-1	14-8-0	6-7-1	INJ	0-1-0	4-3-1		10-6-2	0-0-0	0-1-0	12-4-1	INJ	20-1-8
at South Carolina	5-3-2	DNP	25-9-1	2-1-1	9-3-5	DNP	0-1-1		0-2-0	0-0-0	0-0-0	13-7-0	INJ	7-4-5
Vanderbilt	17-5-5	DNP	17-7-1	4-2-0	0-5-1	DNP	4-4-3		1-2-0	0-0-0	0-1-0	8-6-0	INJ	14-4-7
at #13 Auburn	28-4-6	DNP	6-2-1	4-6-1	4-7-1	DNP	7-4-0		0-1-1	0-0-0	0-0-0	7-10-1	INJ	10-1-3
at Arkansas	19-2-2	DNP	15-5-0	7-5-1	0-2-3	DNP	0-1-0		2-2-0	INJ	8-1-0	12-9-2	INJ	6-1-0
Florida	10-5-2	DNP	22-2-1	0-1-0	12-8-6	DNP	0-0-0		0-2-0	INJ	0-1-1	8-4-2	INJ	11-1-4

at #6 Kentucky

#17 Auburn

SEC Tournament

Rankings listed are Associated Press

GAME-BY-GA	AME ST	ARTERS									
OPPONENT	1	2	3	4	5	OPPONENT	1	2	3	4	5
UNC Asheville	Turner	Bowden	James	Pons	Fulkerson	at Mississippi State	Vescovi	Bowden	Pons	Fulkerson	Plavšić
Murray State	Turner	Bowden	James	Pons	Fulkerson	at Alabama	Vescovi	Bowden	Pons	Fulkerson	Plavšić
vs. #20 Washingto	n Turner	Bowden	James	Pons	Fulkerson	#15 Kentucky	Vescovi	Bowden	Pons	Fulkerson	Plavšić
Alabama State	Turner	Bowden	James	Pons	Fulkerson	Arkansas	Vescovi	Bowden	Johnson	Pons	Fulkerson
Chattanooga	Turner	Bowden	James	Pons	Fulkerson	at South Carolina	Vescovi	Bowden	Johnson	Pons	Fulkerson
vs. Florida State	Turner	Bowden	James	Pons	Fulkerson	Vanderbilt	Vescovi	Bowden	James	Pons	Fulkerson
vs. #20 VCU	Turner	Bowden	James	Pons	Fulkerson	at #13 Auburn	Vescovi	Bowden	James	Pons	Fulkerson
Florida A&M	Turner	Bowden	James	Pons	Fulkerson	at Arkansas	Vescovi	Bowden	James	Pons	Fulkerson
#13 Memphis	Turner	Bowden	James	Pons	Fulkerson	Florida	Vescovi	Bowden	James	Pons	Fulkerson
at Cincinnati	Turner	Bowden	James	Pons	Fulkerson	at #6 Kentucky					
Jacksonville State	Turner	Bowden	James	Pons	Fulkerson	#17 Auburn					
Wisconsin	James	Bowden	Gaines	Pons	Fulkerson	SEC Tournament					
LSU	Vescovi	Bowden	James	Pons	Fulkerson						
at Missouri	Vescovi	Bowden	James	Pons	Fulkerson						
South Carolina	Vescovi	Bowden	James	Pons	Fulkerson						
at Georgia	Vescovi	Bowden	James	Pons	Fulkerson						
at Vanderbilt	Vescovi	Bowden	James	Pons	Fulkerson						
Ole Miss	Vescovi	Bowden	James	Pons	Fulkerson						
at #3 Kansas	Vescovi	Bowden	James	Pons	Fulkerson						
Texas A&M	Vescovi	Bowden	James	Pons	Fulkerson						

TENNESSEE BASKETBALL

HIGHS & LOWS

Individual Category	Tennessee	Opponent
Points	28 by Jordan Bowden at Auburn (2/22/20)	37 by Mason Jones, Arkansas (2/26/20)
Points (Half)	19 (2nd Half) by J. Bowden vs. Murray St. (11/12/19) and at Kansas (1/25/20)	22 by Mason Jones, Arkansas (2nd Half, 2/26/20)
Field Goals Made	10 by John Fulkerson vs. Florida (2/29/20)	11 by Mason Jones, Arkansas (2/26/20)
Field Goals Attempted	19 by Jordan Bowden at Arkansas (2/26/20)	22 by Breein Tyree, Ole Miss (1/21/20)
Field Goal Percentage (min. 5 made)	.889 (8-9) by John Fulkerson vs. Ole Miss (1/21/20)	1.000 (5-5) by Nick Richards, Kentucky (2/8/20)
3-Pointers Made	6 by J. Bowden vs. Murray St. (11/12/19) and S. Vescovi vs. LSU (1/4/20)	5 (3x), last by Anthony Edwards, Georgia (1/15/20)
3-Pointers Attempted	12 by Jordan Bowden vs. South Carolina (1/11/20)	14 by Wendell Mitchell, Texas A&M (1/28/20)
3-Point Percentage (min. 2 made)	.750 (6-8) by Jordan Bowden vs. Murray State (11/12/19)	1.000 (3-3) by Rayshaun Hammonds, Georgia (1/15/20)
Free Throws Made	11 by Lamonté Turner vs. Florida State (11/29/19)	12 several times, last by I. Joe and M. Jones, Arkansas (2/26/20
Free Throws Attempted	14 by L. Turner vs. Florida St. (11/29/19) and J. Fulkerson at S. Carolina (2/15/20	
Free Throw Percentage (min. 3 made)	1.000 several times; last by Uros Plavsic (4-4) at Arkansas (2/26/20)	1.000 (10-10) by Scotty Pippen Jr., Vanderbilt (1/18/20)
Offensive Rebounds	8 by Yves Pons at Alabama (2/4/20)	7 by Jonathan Aku, Texas A&M (1/28/20)
Defensive Rebounds	12 by Jordan Bowden vs. Chattanooga (11/25/19)	10 several times, last by John Petty Jr., Alabama (2/4/20)
Total Rebounds	14 by Yves Pons at Alabama (2/4/20)	13 by Precious Achiuwa, Memphis (12/14/19)
Assists	14 by Lamonté Turner vs. Murray State (11/12/19)	9 by Nick Weatherspoon, Mississippi State (2/1/20)
Blocks	6 by Yves Pons vs. Jacksonville State (12/21/19)	4 by Udoka Azubuike, Kansas (1/25/20)
Steals	6 by Jordan Bowden at Alabama (2/4/20)	5 several times; last by J'Von McCormick, Auburn (2/22/20)
Minutes Played	40:00 by Y. Pons vs. VCU (11/30/19) and J. Bowden at Missouri (1/7/20)	
Team Category	Tennessee	Opponent
Points	82 vs. Murray State (11/12/19) and vs. Arkansas (2/11/20)	86 by Mississippi State (2/1/20) and Arkansas (2/26/20)
Low	47 vs. Memphis (12/14/19)	41 by Alabama State (11/20/19)
Points (Half)	47 (2nd Half) vs. Murray State (11/12/19)	58 (2nd Half) by Mississippi State (2/1/20)
Low	20 (1st Half) at Vanderbilt (1/18/20)	17 (1st Half) by Florida (2/29/20)
Field Goals Made	33 vs. UNC Asheville (11/5/19)	31 by Cincinnati (12/18/19)
Low	14 vs. Florida State (11/29/19)	12 by Vanderbilt (1/18/20)
Field Goals Attempted	65 vs. UNC Asheville (11/5/19)	65 by Washington (11/16/19)
Low	42 vs. Florida State (11/29/19)	45 by Florida A&M (12/4/19)
Field Goal Percentage	.535 (23-43) at Missouri (1/7/20)	.571 (28-49) by Mississippi State (2/1/20)
Low	.250 (15-60) vs. Memphis (12/14/19)	.235 (12-51) by Vanderbilt (1/18/20)
3-Pointers Made	13 vs. LSU (1/4/20)	11 by Wisconsin (12/28/19) and Alabama (2/4/20)
Low	1 at Vanderbilt (1/18/20)	0 by Vanderbilt (1/18/20)
3-Pointers Attempted	31 vs. South Carolina (1/15/20)	27 by Alabama (2/4/20) and Vanderbilt (2/18/20)
Low	8 at Vanderbilt (1/18/20)	6 by Florida A&M (12/4/19)
3-Point Percentage	.545 (12-22) vs. Murray State (11/12/19)	.500 (5-10) by Kentucky (2/8/20)
Low	.111 (2-18) at Alabama (2/4/20)	.000 (0-25) by Vanderbilt (1/18/20)
Free Throws Made	24 vs. Florida State (11/29/19) and vs. Arkansas (2/11/20)	27 by Arkansas (2/26/20)
Low	3 vs. LSU (1/4/20)	2 by Chattanooga (11/25/19)
Free Throws Attempted	32 at Alabama (2/4/20)	36 by Arkansas (2/11/20)
Low Percentage	5 vs. LSU (1/4/20)	4 by Chattanooga (11/25/19) .880 (22-25) by Kentucky (2/8/20)
Free Throw Percentage	1.000 (17-17) at Cincinnati (12/18/19) and (6-6) vs. JSU (12/21/19)	
Low Personal Fouls	.500 (6-12) vs. UNC Asheville (11/5/19) 28 at South Carolina (2/15/20)	.455 (5-11) by Ole Miss (1/21/20) 29 by South Carolina (1/11/20)
Low	11 vs. Chattanooga (11/25/19)	11 by Jacksonville State (12/21/19)
Total Rebounds	49 vs. UNC Asheville (11/5/19)	49 by Memphis (12/14/19)
Low	21 at Cincinnati (12/18/19)	25 by Florida A&M (12/4/19)
Offensive Rebounds	19 at Alabama (2/4/20)	23 by Texas A&M (1/28/20)
Low	4 vs. Ole Miss (1/21/20)	4 by Alabama State (11/20/19)
Assists	25 vs. Jacksonville State (12/21/19)	17 by Murray State (11/12/19) and by Cincinnati (12/18/19)
Low	5 vs. Florida State (11/29/19)	3 by Vanderbilt (1/18/20)
Turnovers	24 at Auburn (2/22/20)	20 by Florida A&M (12/4/19) and Alabama (2/4/20)
Low	6 at Mississippi State (2/1/20)	5 by VCU (11/30/19)
Blocks	11 vs. South Carolina (1/11/20)	8 by South Carolina (1/11/20)
Low	1 at Mississippi State (2/1/20)	0 by Alabama State (11/20/19) and Chattanooga (11/25/19)
Steals	13 at Alabama (2/4/20)	18 by Auburn (2/22/20)
Low	2 at Kansas (1/25/20) and vs. Florida (2/29/20)	2 by Cincinnati (12/18/19) and Mississippi State (2/1/20)
Dunks	6 vs. UNC Asheville (11/5/19)	
Low	0 vs. Chattanooga (11/25/19) and vs. Memphis (12/14/19)	

SUPERLATIVES

SUMMAKY		
Games	Totals	Average
16	301,666	18,854
10	116,052	11,605
3	11,802	3,934
29	429,520	14,811
	Games 16 10 3	Games Totals 16 301,666 10 116,052 3 11,802

TENNESSEE'S RECORD WHEN
Leading at halftime .12-1 Trailing at halftime 3-12 Tied at halftime .1-0
Leading with 10:00 remaining 13-3 Trailing with 10:00 remaining 1-10 Tied with 10:00 remaining 2-0
Leading with 5:00 remaining
In Overtime0-0
Tennessee out-rebounds opponent
Tennessee commits more turnovers6-7 Opponent commits more turnovers9-5 Same amount of turnovers1-1
Tennessee shoots 50 percent or better5-0 Opponent shoots 50 percent or better0-3
Tennessee shoots less than 50 percent11-13 Opponent shoots less than 50 percent16-10
Tennessee shoots better than opponent
Tennessee has more free-throw attempts
Tennessee bench outscores opponent bench
Tennessee scores less than 50
Opponent scores less than 50
In November 6-1 In December 2-3 In January 4-4 In February 4-5 In March 0-0
On Monday 1-0 On Tuesday 7-1 On Wednesday 2-3 On Thursday 0-0 On Friday 0-1 On Saturday 6-8 On Sunday 0-0

W-L 8-3 Turn 0-1 Jame 6-6 Vesc 1-2 Vesc 1-1 Vesc
Margin of Victo
Wins 2 Losses -
Most First Half P Tennessee 41 Opponents 47
Fewest First Hal Tennessee 21 Opponents 17
Largest Halftime Tennessee 21 Opponents 19
Jump Balls Cont Tennessee Opponents
How Scored First Jump Shot 3-Pointer Lay-up Free Throw Tip-in Dunk Hook/Over Shou
Scored UT's Firs Yves Pons Jordan Bowden John Fulkerson Josiah James Santiago Vescov Davonte Gaines Lamonté Turner
First Off UT Ben Olivier Nkamhou Jalen Johnson Davonte Gaines Josiah James Drew Pember Uros Plavsic ^includes multip
Dunks John Fulkerson Yves Pons Olivier Nkamhou Jordan Bowden Josiah James Jalen Johnson Davonte Gaines Uros Plavsic Lamonté Turner

Starting Lineups (listed	in order of positions, 1-5)		
W-L 8-3 Turner, Bowde	en, James, Pons, Fulkerson		
	en, Gaines, Pons, Fulkerson		
6-6 Vescovi, Bowo	den, James, Pons, Fulkerson		
	den, Pons, Fulkerson, Plavšić		
1-1 Vescovi, Bowo	den, Johnson, Pons, Fulkerson		
Margin of Victory/Defeat	t		
1 2 3	4 5 6 7 8	9 10 11-15 16-	
Wins 2 - 1 Losses - 1 1	1 1	- 1 3 1 4 2	
Losses - 1 1	1 1 1 1 -	4 2	1 -
Most First Half Points		Most Second Half Points	
Tennessee 41 at	Auburn (2/22/20)	Tennessee 47 vs. N	Murray State (11/12/19)
Opponents 47 Ge	orgia (1/15/20)	Opponents 58 Miss	sissippi State (2/1/20)
Fewest First Half Points		Fewest Second Half Points	
	Vanderbilt (1/18/20)		Memphis (12/14/19)
	orida (2/29/20)		pama State (11/2019)
			, , , ,
Largest Halftime Lead	Florido A 0NA (10 /4 /10)	Largest Margin of Victory	N
	Florida A&M (12/4/19) orgia (1/15/20)		Alabama State (11/20/19) consin (12/28/19)
Opponents 19 de	orgia (1/15/20)	Opponents 20 wis	CONSIII (12/20/19)
Jump Balls Controlled	Points Leader* Sea Car	Blocks Leader* Sea Car	Double-Doubles Sea Car
Tennessee 12	John Fulkerson 11 11	Yves Pons 22 25	John Fulkerson 3 4
Opponents 17	Jordan Bowden 10 16	John Fulkerson 7 19	Yves Pons 2 2
Harm Command Florat Building	Santiago Vescovi 4 4	Davonte Gaines 3 3	Jordan Bowden 1 1
How Scored First Points Jump Shot 14	Lamonté Turner 3 19 Yves Pons 2 2	Olivier Nkamhoua 3 3 Jordan Bowden 2 9	Olivier Nkamhoua 1 1 Lamonté Turner 1 1
3-Pointer 8	Josiah James 1 1	Josiah James 2 2	Lamonte fumer i i
Lay-up 4	Jalen Johnson 1 1	Jalen Johnson 2 2	Charges Drawn Sea Ca
Free Throw 2	Uros Plavsic 1 1	Lamonté Turner - 1	John Fulkerson 7 9
Tip-in 1			Yves Pons 7 10
Dunk -	Reb. Leader* Sea Car	10+ Points Sea Car	Davonte Gaines 2 2
Hook/Over Shoulder -	John Fulkerson 12 16	Jordan Bowden 23 67	Jordan Bowden 1 1 Josiah James 1 1
Scored UT's First Points	Yves Pons 7 8 Josiah James 6 6	John Fulkerson 21 25 Yves Pons 17 18	Josiah James 1 1 Jalen Johnson 1 1
Yves Pons 8	Jordan Bowden 2 9	Santiago Vescovi 10 10	Lamonté Turner 1 7
Jordan Bowden 7	Olivier Nkamhoua 2 2	Josiah James 9 9	Santiago Vescovi 1 1
John Fulkerson 6	Lamonté Turner 1 6	Lamonté Turner 8 52	
Josiah James 4	Santiago Vescovi 1 1	Jalen Johnson 2 2	Floor Burns
Santiago Vescovi 2		Olivier Nkamhoua 3 3	(Diving Efforts) Sea Car
Davonte Gaines 1 Lamonté Turner 1	Assists Leader* Sea Car Lamonté Turner 10 33	Uros Plavsic 1 1	John Fulkerson 21 45 Davonte Gaines 16 16
Lamonte rumer i	Josiah James 9 9	20+ Points Sea Car	Jordan Bowden 9 39
First Off UT Bench [^]	Santiago Vescovi 8 8	Jordan Bowden 4 8	Yves Pons 9 16
Olivier Nkamhoua 17	Jordan Bowden 3 13	John Fulkerson 3 3	Josiah James 8 8
Jalen Johnson 9	Jalen Johnson 3 3	Yves Pons 1 1	Lamonté Turner 8 26
Davonte Gaines 5	John Fulkerson 2 5	Lamonté Turner 1 9	Santiago Vescovi 7 7
Josiah James 1	Yves Pons 1 1	Santiago Vescovi 1 1	Jalen Johnson 6 6
Drew Pember 1 Uros Plavsic 1	Steals Leader* Sea Car	30+ Points Sea Car	Drew Pember 3 3 Olivier Nkamhoua 2 2
^ includes multiple subs	Jordan Bowden 8 39	JOT PUINTS Sea Cal	Oliviel NKdHIIIOUd Z Z
·	John Fulkerson 7 22	10+ Rebounds Sea Car	Free Throws in
Dunks Sea Car John Fulkerson 29 48	Josiah James 7 7 Lamonté Turner 6 31	John Fulkerson 3 4 Yves Pons 3 3	Final Four Minutes ^a Uros Plavsic 4-4
John Fulkerson 29 48 Yves Pons 25 43	Davonte Gaines 5 5	Yves Pons 3 3 Josiah James 2 2	Uros Plavsic 4-4 Davonte Gaines 2-2
Olivier Nkamhoua 8 8	Yves Pons 5 8	Olivier Nkamhoua 2 2	Santiago Vescovi 16-17
Jordan Bowden 6 33	Santiago Vescovi 5 5	Jordan Bowden 1 2	Lamonté Turner 15-17
locial lamos 1 1	Jalon Johnson 1 7		Jalon Johnson 8-0

4 4

4 7

2 2

2

3

Jalen Johnson

Drew Pember

Uros Plavsic

1 3

1

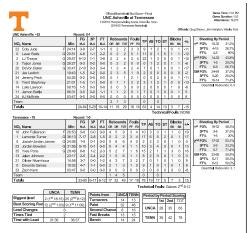
1

1

10+ Assists

Lamonté Turner 3 3

Sea Car



- Behind four double-figure scorers, Tennessee grabbed a 78-63 opening-night victory over UNC Asheville on Nov. 5, 2019, in Thompson-Boling Arena.
 After the Bulldogs (0-1) scored on their first possession of the second half, the Vols
- (1-0) proceeded to go on a 15-1 run to extend their lead to 20 points. UNC Asheville was
- held without a field goal for 5:31, as they were 0-0f-5 from the field during the stretch.

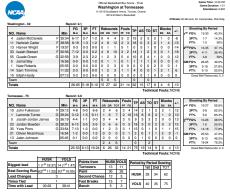
 Lamonté Turner helped Tennessee close out its first win of the season with 10 of his game-high 17 points coming in the second half while also leading the Vols with six assists on the night.
- Fellow upperclassman Yves Pons posted a career-high 15 points on 6-of-8 shooting while also tying his career-high with three blocks. He helped Tennessee control the glass, as he snagged seven rebounds.
- Pons was one of five Vols who collected six or more rebounds in the game, as the team finished with 49 boards, including 17 offensive rebounds. John Fulkerson tallied a game-high nine rebounds, as he nearly finished with a double-double (10 points).
- One of those players who finished with six or more rebounds was **Jalen Johnson**, who like Pons had a career night against the Bulldogs. Johnson finished the game with a career-high eight points, career-high six rebounds and he tied his career-high with a pair of assists.
- Freshmen Josiah-Jordan James, Olivier Nkamhoua and Dayonte Gaines all made their

						M 11/12/1	urra 9 Tho	y St	etset rate Bote nasse	at Te	nn a, Kr	ess or/	ee o, Tor	rs.			omi	Sels:	Terry Oblesby, B	Game Atten	Time: 9:07 Duration: 1 dance: 16;5 Gerald Willia
Aum	ay State - 63		R	ecord: 1	1-1																
NO.	. Name		Min	FG M-A	3P M-A			oun		Foul		ΓP	AS	то	ST	Blic BS	eks BA	+/-	Shoot 1st FG%	ing By P 15-30	eriod 50,0%
23	KJ Williams	F	28:22	4-6	2-3	0-0	1	4	5	0 .	1	10	3	0	0	2	0	-12	3PT%	8-14	57,1%
24	Anthony Smith) F	24:43	3-7	0-0	0-0	4	3	7	2	ш	6	0	3	0	0	2	-8	FT%	6-7	85,7%
1	DeQuan Smitt		31:20	3-7	0-4	0-0	0	1	1	2 :		6	3	2	1	0	0	-20	2nd FG%	8-26	30.8%
10	Tevin Brown	G	34:55	6-15	5-10		0	5	5	3 :		17	6	3	1	0	3	-15	3PT%	149	11.1%
14	Jaiveon Eaves	G	28:08	4-10	2-5	3-4	1	2	3	1 :		13	1	2	0	0	1	-6	FT%	2-4	50%
32	Damel Cowar	1	18:38	2-7	0-0	5-5	1	4	5	3 .	d	9	1	2	0	1	0	-17	GM FG%	23-56	41,1%
2	Chico Carter.		08:08	0.2	0.0	0.0		2	2	1 1		o l	2	õ	0	n	n	1	3PT%	9-23	39.1%
45	Jason Holliday		15:40	0-1	0-1			1	1	4		0	1	0	1	1	0	-16	FT%	8-11	72.7%
13	Devin Gilmore		10:08	1.1	0.0	0-0		1	2	3 .		2	ó	0	1	0	0	-2	Dead	Ball Reb	ounds: 1, 0
Tear			1.200		,			2	3	-		0	-	1	<u> </u>	_	_	_	1		
Tota				23-56	9-23					19 1			17	13	4	4	6	-19	1		
NO.	Name		Min	FG M-A	3P M-A	FT M-A		ppor	TOT	Fo	RD RD	TP	AS	то	ST	PS.	ocks AA	+/-	ant EG%	ing By P	46.4%
	John Fulkerson																				
10		n F	17:41	3-4	0-0	3-5	2	7	9	4	4	9	3	2	2	0	0	23	3PT%	7-14	50.0%
10	Lamonte Turn			3-4	0-0	3-5 1-2	2 2	7				9	3	2	2			23 18	3PT% FT%		
		er G							9	4	4					0	0		FT% 2 nd FG%	7-14 2-3 16-30	50.0% 66.7% 53.3%
1 5	Lamonte Turn	er G James G	39:22	2-12	0-3	1-2	2	3	9 5	4	4 5	5	14	0	2	0	0	18 17 21	FT% 2nd FG% 3PT%	7-14 2-3 16-30 5-8	50.0% 66.7% 53.3% 62.5%
1 5	Lamonte Turn Josiah-Jordan	er G James G	39:22 32:17	2-12	0-3	1-2	0	3 2	9 5 2	4 1 0	4 5 3	5	14	0	2	1 1	0	18 17 21 22	FT% 2 nd FG% 3PT% FT%	7-14 2-3 16-30 5-8 10-15	50,0% 66,7% 53,3% 62,5% 66,7%
1 5 23	Lamonte Turni Josiah-Jordan Jordan Bowde	er G James G n G	39:22 32:17 25:33	2-12 1-4 8-15	0-3 1-1 6-8	1-2 2-2 4-5	0 0	3 2 2	9 5 2 2	4 1 0 3	4 5 3 4	5 5 26 19 8	14	0 1 0	0 0	0 1 1	0 0 1	18 17 21	FT% 2 nd FG% 3PT% FT% GM FG%	7-14 2-3 16-30 5-8 10-15 29-58	50.0% 66.7% 53.3% 62.5% 66.7% 50.0%
1 5 23 35	Lamonte Turn Josiah-Jordan Jordan Bowde Yves Pons	er G James G in G oua	39:22 32:17 25:33 38:20 18:18 18:24	2-12 1-4 8-15 8-10 3-5 3-6	0-3 1-1 6-8 3-4 0-0 1-4	1-2 2-2 4-5 0-0 2-4 0-0	0 0 1 3 0	3 2 2 3 4 2	9 5 2 2 4 7	4 1 0 3 1 3 0	4 5 3 4 0 2 1	5 5 26 19 8 7	14 1 1 1 0 1	0 1 0 2 1 0	0 0 0	0 1 1 0 4 0 0	0 0 1 1 1 1 0	18 17 21 22	FT% 2nd FG% 3PT% FT% GM FG% 3PT%	7-14 2-3 16-30 5-8 10-15 29-58 12-22	50,0% 68,7% 53,3% 62,5% 68,7% 50,0% 54,5%
1 5 23 35 21 13 0	Lamonte Turn Josiah-Jordan Jordan Bowde Yves Pons Olivier Nkamh Jalan Johnson Davonte Gaine	er G James G in G oua	39:22 32:17 25:33 38:20 18:18 18:24 02:00	2-12 1-4 8-15 8-10 3-5 3-6 0-0	0-3 1-1 6-8 3-4 0-0 1-4 0-0	1-2 2-2 4-5 0-0 2-4 0-0 0-0	2 0 0 1 3 0	3 2 2 3 4 2 0	9 5 2 2 4 7 2 0	4 1 0 3 1 3 0	4 5 3 4 0 2 1	5 5 26 19 8 7 0	14 1 1 1 0 1 0	0 1 0 2 1 0 1	0 0 0 0 0	0 1 1 0 4 0 0	0 0 1 1 1 0 0	18 17 21 22 -2 5 -4	FT% 2nd FG% 3PT% FT% GM FG% 3PT% FT%	7-14 2-3 16-30 5-8 10-15 29-58 12-22 12-18	50,0% 68,7% 53,3% 62,5% 60,7% 50,0% 54,5% 66,7%
1 5 23 35 21 13 0 33	Lamonte Turn Josiah-Jordan Jordan Bowde Yves Pons Olivier Nkamh Jalen Johnson Davonte Gaine Zach Kent	er G James G in G oua	39:22 32:17 25:33 38:20 18:18 18:24 02:00 05:41	2-12 1-4 8-15 8-10 3-5 3-6 0-0 1-2	0-3 1-1 6-8 3-4 0-0 1-4 0-0 1-2	1-2 2-2 4-5 0-0 2-4 0-0 0-0 0-0	0 0 1 3 0 0	3 2 2 3 4 2 0 2	9 5 2 2 4 7	4 1 0 3 1 3 0 1	4 5 3 4 0 2 1 0 0	5 5 26 19 8 7 0 3	14 1 1 1 0 1 0	0 1 0 2 1 0 1 1	0 0 0 0 0	0 1 1 0 4 0 0 0	0 0 1 1 1 0 0 1	18 17 21 22 -2 5 -4 -5	FT% 2nd FG% 3PT% FT% GM FG% 3PT% FT%	7-14 2-3 16-30 5-8 10-15 29-58 12-22 12-18	50,0% 68,7% 53,3% 62,5% 68,7% 50,0% 54,5%
1 5 23 35 21 13 0	Lamonte Turn Josiah-Jordan Jordan Bowde Yves Pons Olivier Nkamh Jalan Johnson Davonte Gaine	er G James G in G oua	39:22 32:17 25:33 38:20 18:18 18:24 02:00	2-12 1-4 8-15 8-10 3-5 3-6 0-0	0-3 1-1 6-8 3-4 0-0 1-4 0-0	1-2 2-2 4-5 0-0 2-4 0-0 0-0	2 0 1 3 0 0 1	3 2 2 3 4 2 0	9 5 2 2 4 7 2 0	4 1 0 3 1 3 0	4 5 3 4 0 2 1	5 5 26 19 8 7 0 3	14 1 1 1 0 1 0	0 1 0 2 1 0 1	0 0 0 0 0	0 1 1 0 4 0 0	0 0 1 1 1 0 0	18 17 21 22 -2 5 -4	FT% 2nd FG% 3PT% FT% GM FG% 3PT% FT%	7-14 2-3 16-30 5-8 10-15 29-58 12-22 12-18	50,0% 68,7% 53,3% 62,5% 60,7% 50,0% 54,5% 66,7%
1 5 23 35 21 13 0 33 3	Lamonte Turn Josiah-Jordan Jordan Bowde Yves Pons Olivier Nkamh Jalan Johnson Davonte Gaine Zach Kent Drew Pember	er G James G in G oua	39:22 32:17 25:33 38:20 18:18 18:24 02:00 05:41	2-12 1-4 8-15 8-10 3-5 3-6 0-0 1-2	0-3 1-1 6-8 3-4 0-0 1-4 0-0 1-2	1-2 2-2 4-5 0-0 2-4 0-0 0-0 0-0	2 0 1 3 0 0 1	3 2 2 3 4 2 0 2	9 5 2 4 7 2 0 2 1	4 1 0 3 1 3 0 1	4 5 3 4 0 2 1 0 0	5 5 26 19 8 7 0 3	14 1 1 1 0 1 0	0 1 0 2 1 0 1 1	0 0 0 0 0	0 1 1 0 4 0 0 0	0 0 1 1 1 0 0 1	18 17 21 22 -2 5 -4 -5	FT% 2nd FG% 3PT% FT% GM FG% 3PT% FT%	7-14 2-3 16-30 5-8 10-15 29-58 12-22 12-18	50,0% 68,7% 53,3% 62,5% 60,7% 50,0% 54,5% 66,7%
1 5 23 35 21 13 0 33 3 Tean	Lamonte Turn Josiah-Jordan Jordan Bowde Yes Pons Olivier Nkamih Jalan Johnson Davonte Gaine Zach Kent Drew Pember	er G James G in G oua	39:22 32:17 25:33 38:20 18:18 18:24 02:00 05:41	2-12 1-4 8-15 8-10 3-5 3-6 0-0 1-2	0-3 1-1 6-8 3-4 0-0 1-4 0-0 1-2	1-2 2-2 4-5 0-0 2-4 0-0 0-0 0-0	2 0 1 3 0 0 1	3 2 2 3 4 2 0 2 0	9 5 2 4 7 2 0 2	4 1 0 3 1 3 0 1 1 1	4 5 3 4 0 2 1 0 0	5 5 26 19 8 7 0 3	14 1 1 1 0 1 0 0 0	0 1 0 2 1 0 1 1 0 1	0 0 0 0 0	0 1 1 0 4 0 0 0 0	0 0 1 1 1 0 0 1 0	18 17 21 22 -2 5 -4 -5 0	FT% 2nd FG% 3PT% FT% GM FG% 3PT% FT% Dood	7-14 2-3 16-30 5-8 10-15 29-58 12-22 12-18	50,0% 68,7% 53,3% 62,5% 60,7% 50,0% 54,5% 66,7%
1 5 23 35 21 13 0 33	Lamonte Turn Josiah-Jordan Jordan Bowde Yes Pons Olivier Nkamih Jalan Johnson Davonte Gaine Zach Kent Drew Pember	er G James G In G oua	39:22 32:17 25:33 38:20 18:18 18:24 02:00 05:41 02:24	2-12 1-4 8-15 8-10 3-5 3-6 0-0 1-2 0-0 29-58	0-3 1-1 6-8 3-4 0-0 1-4 0-0 1-2 0-0	1-2 2-2 4-5 0-0 2-4 0-0 0-0 0-0	2 0 1 3 0 0 1	3 2 2 3 4 2 0 2 0	9 5 2 4 7 2 0 2 1	4 1 0 3 1 3 0 1 1 1	4 5 3 4 0 2 1 0 0	5 5 26 19 8 7 0 3 0	14 1 1 1 0 1 0 0 0	0 1 0 2 1 0 1 1 0 1	0 0 0 0 0	0 1 1 0 4 0 0 0 0	0 0 1 1 1 0 0 1	18 17 21 22 -2 5 -4 -5 0	FT% 2nd FG% 3PT% FT% GM FG% 3PT% FT% Dood	7-14 2-3 16-30 5-8 10-15 29-58 12-22 12-18	50,0% 68,7% 53,3% 62,5% 60,7% 50,0% 54,5% 66,7%
1 5 23 35 21 13 0 33 3 Tear	Lamonte Turn Josiah Jordan Jordan Bowde Yves Pons Olivier Nsamh Jalen Johnson Davonte Gaine Zach Kent Drew Pember n	er G James G In G OUB 15	39:22 32:17 25:33 38:20 18:18 18:24 02:00 05:41 02:24	2-12 1-4 8-15 8-10 3-6 3-6 0-0 1-2 0-0 29-58	0-3 1-1 6-8 3-4 0-0 1-4 0-0 1-2 0-0	1-2 2-2 4-5 0-0 2-4 0-0 0-0 0-0	2 0 0 1 3 0 0 0 1 0 0 9	3 2 2 3 4 2 0 2 0 1 25	9 5 2 4 7 2 0 2 1	4 1 0 3 1 3 0 1 1 1 1	4 5 3 4 0 2 1 0 0	5 5 26 19 8 7 0 3 0 0 82	14 1 1 1 0 1 0 0 0	0 1 0 2 1 0 1 1 0 1 1 9	0 0 0 0 0 0 0 4	0 1 1 0 4 0 0 0 0 0	0 0 1 1 1 0 0 1 0	18 17 21 22 -2 5 -4 -5 0	FT% 2nd FG% 3PT% FT% GM FG% 3PT% FT% Dood	7-14 2-3 16-30 5-8 10-15 29-58 12-22 12-18	50,0% 68,7% 53,3% 62,5% 60,7% 50,0% 54,5% 66,7%
1 5 23 35 21 13 0 33 3 Team	Lamonte Turn Josiah-Jordan Jordan Bowde Yws Pons Olivier Nkamb Jalen Johnson Davonte Gane Zach Kent Drew Pember n Jest lead	er G James G n G oua s MURR 12 (1 st 1:41)	39:22 32:17 25:33 38:20 18:18 18:24 02:00 05:41 02:24 TEN	2-12 1-4 8-15 8-10 3-5 3-6 0-0 1-2 0-0 29-58	0-3 1-1 6-8 3-4 0-0 1-4 0-0 1-2 0-0 12-22 Point	1-2 2-2 4-5 0-0 2-4 0-0 0-0 0-0 12-18	2 0 0 1 3 0 0 0 1 0 0 9	3 2 2 3 4 2 0 2 0 1 26	9 5 2 2 4 7 2 0 2 1 1 35	4 1 0 3 1 3 0 1 1 1 1 1 1 1 1 1 1 1 1 1 1	4 5 3 4 0 2 1 0 0	5 5 26 19 8 7 0 3 0 0 82	14 1 1 1 0 1 0 0 0	0 1 0 2 1 0 1 1 1 0 1 9	2 0 0 0 0 0 0 0 0 0	0 1 1 0 4 0 0 0 0 0	0 0 0 1 1 1 1 0 0 1 0	18 17 21 22 -2 5 -4 -5 0	FT% 2nd FG% 3PT% FT% GM FG% 3PT% FT% Dood	7-14 2-3 16-30 5-8 10-15 29-58 12-22 12-18	50,0% 68,7% 53,3% 62,5% 60,7% 50,0% 54,5% 66,7%
1 5 23 35 21 13 0 33 3 Team	Lamonte Turn Josish-Jordan Jordan Baylan Jordan Baylan Jordan Baylan Johnson Davonte Gaine Zach Kent Drew Pember n jest lead t Scoring Run	er G James G n G oua s MURR 12 (1 st 1:41)	39:22 32:17 25:33 38:20 18:18 18:24 02:00 05:41 02:24	2-12 1-4 8-15 8-10 3-5 3-6 0-0 1-2 0-0 29-58	0-3 1-1 6-8 3-4 0-0 1-4 0-0 1-2 0-0 12-22 Point Turns Paint	1-2 2-2 4-5 0-0 2-4 0-0 0-0 0-0 12-18	2 0 0 1 3 0 0 0 1 1 0 9	3 2 2 3 4 2 0 2 0 1 26	9 5 2 2 4 7 2 0 2 1 1 35	4 1 0 3 1 3 0 1 1 1 1 1 1 1 1 1 1 1 1 1 1	4 5 3 4 0 2 1 0 0	5 5 26 19 8 7 0 3 0 0 82	14 1 1 1 0 1 0 0 0 0	0 1 0 2 1 0 1 1 1 9 echi	2 0 0 0 0 0 0 0 0 0	0 1 1 0 4 0 0 0 0 0 0 0 0	0 0 0 1 1 1 1 0 0 1 0 4 des: N	18 17 21 22 5 4 -5 0	FT% 2nd FG% 3PT% FT% GM FG% 3PT% FT% Dood	7-14 2-3 16-30 5-8 10-15 29-58 12-22 12-18	50,0% 68,7% 53,3% 62,5% 60,7% 50,0% 54,5% 66,7%
1 5 23 35 21 13 0 33 3 Tear Tota	Lamonte Turn Josish-Jordan Jordan Bowde Yws Pons Olivier Namh Jalen Johnson Davonte Gaine Zach Kent Drew Pember n Jest lead t Scoring Run d Changes	or G James G n G oua as MURR 12 (1 st 1:41) 8 (1 st 7:38)	39:22 32:17 25:33 38:20 18:18 18:24 02:00 05:41 02:24 TEN 19 (2 nd	2-12 1-4 8-15 8-10 3-5 3-6 0-0 1-2 0-0 29-58	0-3 1-1 6-8 3-4 0-0 1-2 0-0 12-22 Point Turns Paint Seco	1-2 2-2 4-5 0-0 2-4 0-0 0-0 0-0 12-18 s from	2 0 0 1 3 0 0 0 1 1 0 0 0 0 0 0 0 0 0 0 0	3 2 2 3 4 2 0 2 0 1 26	9 5 2 2 4 7 2 0 2 1 1 35	4 1 0 3 1 3 0 1 1 1 1 1 1 1 1 1 1 1 1 1 1	4 5 3 4 0 2 1 0 0	5 5 26 19 8 7 0 3 0 0 82	14 1 1 1 0 1 0 0 0	0 1 0 2 1 0 1 1 1 9 echi	2 0 0 0 0 0 0 0 0 0	0 1 1 0 4 0 0 0 0 0 0	0 0 0 1 1 1 0 0 1 0 4	18 17 21 22 5 4 -5 0	FT% 2nd FG% 3PT% FT% GM FG% 3PT% FT% Dood	7-14 2-3 16-30 5-8 10-15 29-58 12-22 12-18	50,0% 68,7% 53,3% 62,5% 60,7% 50,0% 54,5% 66,7%
1 5 23 35 21 13 0 33 3 Tear Tota	Lamonte Turn Josish-Jordan Jordan Baylan Jordan Baylan Jordan Baylan Johnson Davonte Gaine Zach Kent Drew Pember n jest lead t Scoring Run	or G James G n G oua ss MURR 12 (1 st 1:41) 8 (1 st 7:38)	39:22 32:17 25:33 38:20 18:18 18:24 02:00 05:41 02:24 TEN 19 (2 nd	2-12 1-4 8-15 8-10 3-5 3-6 0-0 1-2 0-0 29-58	0-3 1-1 6-8 3-4 0-0 1-2 0-0 12-22 Point Turn Paint Seco	1-2 2-2 4-5 0-0 2-4 0-0 0-0 0-0 12-18	2 0 0 1 3 0 0 0 1 1 0 0 0 0 0 0 0 0 0 0 0	3 2 2 3 4 2 0 2 0 1 26	9 5 2 2 4 7 2 0 2 1 1 35	4 1 0 3 1 3 0 1 1 1 1 1 1 1 1 1 1 1 1 1 1	4 5 3 4 0 2 1 0 0	5 5 26 19 8 7 0 3 0 0 82	14 1 1 1 1 0 0 0 0 0	0 1 0 2 1 0 1 1 1 0 1 1 1 9 echi	2 0 0 0 0 0 0 0 0 0 0 0 0 0 0 0 0 0 0 0	0 1 1 0 4 0 0 0 0 0 0 0 0 0 0 0 0	0 0 0 1 1 1 1 0 0 1 0 4 4 corin	18 17 21 22 5 4 -5 0	FT% 2nd FG% 3PT% FT% GM FG% 3PT% FT% Dood	7-14 2-3 16-30 5-8 10-15 29-58 12-22 12-18	50,0% 68,7% 53,3% 62,5% 60,7% 50,0% 54,5% 66,7%
1 5 23 35 21 13 0 33 3 Tear Tot:	Lamonte Turn Josish-Jordan Jordan Bowde Yws Pons Olivier Namh Jalen Johnson Davonte Gaine Zach Kent Drew Pember n Jest lead t Scoring Run d Changes	or G James G n G oua as MURR 12 (1 st 1:41) 8 (1 st 7:38)	39:22 32:17 25:33 38:20 18:18 18:24 02:00 05:41 02:24 TEN 19 (2 nd	2-12 1-4 8-15 8-10 3-6 3-6 0-0 1-2 0-0 29-58 IN 0:34) 0:34)	0-3 1-1 6-8 3-4 0-0 1-2 0-0 12-22 Point Turn Paint Seco	1-2 2-2 4-5 0-0 0-0 0-0 0-0 12-18 s from overs	2 0 0 1 3 0 0 0 1 1 0 0 0 0 0 0 0 0 0 0 0	3 2 2 3 4 2 0 2 0 1 26	9 5 2 2 4 7 2 0 2 1 1 35	4 1 0 3 1 3 0 1 1 1 1 1 1 1 1 1 1 1 1 1 1	4 5 3 4 0 2 1 0 0	5 5 26 19 8 7 0 3 0 0 82	14 1 1 1 0 1 0 0 0 0	0 1 0 2 1 0 1 1 1 0 0 1 1 1 9 0 chi	2 0 0 0 0 0 0 0 0 0 0 0 0 0 0 0 0 0 0 0	0 1 1 0 4 0 0 0 0 0 0 0 0	0 0 0 1 1 1 1 0 0 1 0 4 des: N	18 17 21 22 5 4 -5 0	FT% 2nd FG% 3PT% FT% GM FG% 3PT% FT% Dood	7-14 2-3 16-30 5-8 10-15 29-58 12-22 12-18	50,0% 68,7% 53,3% 62,5% 68,7% 50,0% 54,5% 66,7%

- Behind a career-high 26 points from Jordan Bowden. Tennessee extended its nation leading home win streak to 28 games with an 82-63 win over Murray State on Nov. 12.
- Jobbs with order with state of the Country of the C second half (Murray State's entire team totaled 19 second-half points).
- For the second consecutive game, Vols junior Yves Pons set a career-high in points
- Senior guard Lamonté Turner dished out a career-high 14 assists and committed zero turnovers. Turner's 14 assists were the most by a Vol in a single game since Jan. 19, 1994 (LaMarcus Golden)
- Junior forward **John Fulkerson**, for the second straight game, narrowly missed out on a double-double with nine points and nine rebounds
- Tennessee (2-0) trailed by as many as 12 points in the first half and faced a nine-point deficit heading into halftime. After the Vols and Racers battled evenly to start the second half, the Tennessee offense came alive with a 14-4 run, capped by a three-point play from Fulkerson that put the Vols in front, 64-58.
- Fulkerson's three-point play was preceded by a 3-pointer from Bowden, which gave Tennessee its first lead since the 18:53 mark of the first half.

 Following the run that put the Vols in front for good, Tennessee went on to close the
- game on a 16-0 run holding Murray State (1-1) scoreless over the final 7:21.

 In the opening frame, Murray State led for more than 18 minutes and took a 44-35 lead into the break. It marked only the fourth time since the start of the 2017-18 season that Tennessee had trailed at the break at home.
- Pons led all scorers in the first half with 13 points

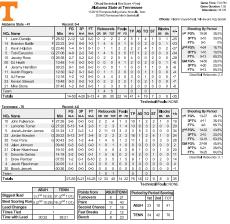


- A balanced effort on both sides of the floor, along with double-digit scoring outputs from four different players, pushed Tennessee to a 75-62 victory over 20th-ranked Washington on Nov. 16, 2019, in the James Naismith Classic at Scotiabank Arena in Toronto.

 • The game marked the first time any University of Tennessee athletic team had competed
- The Vols improved to 3-0 for the third consecutive season, while Washington fell to 2-1.
- UT was led by senior **Jordan Bowden**, who poured in a game-high-tying 18 points, with 15 coming in the game's first half. His point total left him just five shy of becoming the 51st member of Tennessee's 1.000-Point Club.
- Junior John Fulkerson was a force in the paint, scoring 14 points and grabbing six rebounds. Fulkerson was also integral in putting Washington forward Isaiah Stewart into foul trouble early in the first half.
- Fellow Vols iunior Yves Pons put together another solid performance, tallying 15 points or reach that total for the third consecutive game.

 Freshman Josiah-Jordan James had a perfect shooting night, making all four of his
- shots from the field. His performance was good enough for season-highs in both points (9) and assists (5).
- An 11-2 scoring run early in the first half, gave UT a 16-7 lead, and it maintained its lead
- for the duration of the game.

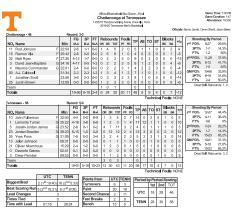
 The Vols were lights-out from the field in the first half, shooting 55 percent overall and 62.5 percent from behind the 3-point arc, knocking down five of their eight attempts from long range.
- The Vols assisted on all 15 of their made field goals in the first half
- In the second half, the Orange & White fended off shooting struggles, holding the Huskies to a 37-percent shooting mark in the half, never allowing the lead to slip to fewer than seven points.
- Tennessee closed the contest netting its final 12 points from the free-throw line, with senior Lamonte Turner going 9-for-10 from the line down the stretch. Turner finished the night with 16 points, a game-high eight assists and a season-high seven rebounds. He was named the game's Most Valuable Player.
- The Huskies were led by Nahziah Carter who tallied a double-double with 18 points



- Lamonté Turner and Jordan Bowden both passed career milestones in the Vols' 76-41 victory over Alabama State Nov. 20, 2019, in Thompson-Boling Arena.
- For the second consecutive season, Tennessee had two players join the 1000-Point Club in the same game. Last season, Grant Williams and Admiral Schofield reached the milestone against Louisville (Nov. 21, 2018). This season, it was Turner and Bowden, becoming the 51st and 52nd Vols to score 1,000 career points.
- Bowden finished with a game-high 16 points, while Turner added 13 points to go along with a game-high six assists. Turner has had six or more assists in every game this season and came into the contest ranked second in the country with 9.3 assists per game.
- Josiah-Jordan James snagged a game-high 13 rebounds, the first time a Tennessee player has had 10 or more boards this season. The Vols finished with a +15 rebounding margin in the game.
- James became the first Tennessee freshman guard to grab 10 or more rebounds since
- Armani Moore had 11 on Jan. 19, 2013, in a win over Mississippi State.

 When Oliver Nkamhoua subbed in for junior John Fulkerson with 3:50 remaining in the game, it marked the first time this season UT's entire four-man freshman class was on the floor simultaneously. In the 3:14 that they were on the floor together, Tennessee went on a 12-1 run, including nine points from freshmen.

 • Tennessee's defensive effort helped it build the lead out to as much as 37 points as the
- Big Orange closed the game with a 24-6 run.
- With the victory. Tennessee extended its home winning streak to 29 games, the longest active streak in Division I.



- Led by double-double performances from Lamonté Turner and Jordan Bowden, No. 17 Tennessee claimed to a 58-46 victory over Chattanooga on Nov. 25, 2019, in Thompson-
- Boling Arena.

 With the win over the Mocs, the Vols extended their nation-leading home win streak to 30 games.
- The double-double was the first for Turner in his collegiate career. He finished the night with a game-high 12 assists to go along with a game-high 17 points. It was the first double-double for any Tennessee player this season, and he accomplished the feat at the 17:13 mark of the second half.
- Less than 10 minutes later. Bowden recorded his first collegiate double-double with his 10th rebound at the 8:07 mark in the second half. He finished the game with 13 points and 12 rebounds.
- It was the second time in the Rick Barnes era that two Vols recorded a double-double
- The second united in the NACE ballings and the Vols recorded a double-double in the same game.
 For the second consecutive game, freshman guard Josiah-Jordan James pulled down double-digit rebounds. He totaled 11 rebounds in the triumph, including a game-high four on the offensive glass.
- Despite the stellar performances from the Vols' backcourt trio, Chattanooga kept the game within three buckets until midway through the second half.
 Tennessee held the Mocs without a point for a stretch of 4:28 to extend its lead to 16
- points with 5:33 remaining in the game. It was UT's largest lead of the night. From then
- points with 13.5 elementing in the game. It was 01's largest lead of the hight. From their on, UT led by double digits.

 David Jean-Baptiste and Matt Ryan led the Mocs with nine points each as Chattanooga failed to have a player score in double figures



1-3 1-5 3-11 4-6 2-2 1-1 1-3 3-10 2-9 0-0 0-3 0-0 0-0 1-1 0-0 1-3 1-4 0-0 0-0 3-5 0-1 4-4 1-4 0-0 3-5 8-10 0-0 9 8 8 4 2 10 13 0 2nd: 7-29 24.1% 2nd: 2-6 33.3% 2nd: 15-22 68.2% 4-14 0-1 2-6 1-2 0-0 0-0 3-10 4-8 20 0 9 2 0 0 11 1-4 0-1 0-3 0-0 0-0 0-0 2-7 2-6 11-14 0-0 5-5 0-0 0-0 0-0 3-3 3-4 36 6 29 29 2 8 37 38 2nd: 7-20 35.0% 2nd: 3-12 25.0% 2nd: 16-19.84.2%

Last FG - FSU 2nd-08:38, TENN 2nd-00:02.

- A poor shooting night and an early 12-point deficit brought the Tennessee basketball team its first loss of the season in a 60-57 result against Florida State at the Emerald
- team its uses on Nov. 29, 2019.

 Tennessee junior **Yves Pons** put in a solid performance in his sixth straight start, tallying 13 points and a career-high 10 rebounds for his first career double-double. Pons also recorded three blocks, marking his fifth multi-block game of the season and keeping his six-game block streak alive.

 Senior Lamonté Turner was big from the charity stripe, knocking down 11 of his 14
- free throw attempts. Turner finished the night with a game- and season-high 20 points. Freshman Josiah-Jordan James added a season-high-tying nine points while also
- pulling down seven rebounds.

 The Seminoles jumped out to an early lead, using a 10-0 run in the first half to put the Vols in a 12-point hole. The run was ceased by a dunk from Pons, who cut down the middle of the lane on a dish from James.

 Over the next seven minutes of play, the Vols fought their way back, outscoring FSU 15-8
- to cut the deficit to 22-17 with 7:06 remaining in the opening half.
- Following an evenly matched end to the half, UT fended off the Seminoles' offense in the final minute to hold the score at 29-24 in favor of Florida State as both teams headed to the locker rooms.
- Florida State came out of the halftime break in the same fashion they opened the first stanza. The Seminoles came out quick, outscoring UT 11-5 in the first five minutes of the second frame, extending their lead to 40-29.

 • The final 15 minutes of action provided a lot of back-and-forth basketball, with the Vols
- cutting the Seminole lead to as few as three points. However, several key buckets and stops from FSU in the game's latter stages cemented the final outcome



| In Off 2nd Fast | Points | Paint T/O Chance Break Bench TENN 30 4 9 0 13 | VCU 28 12 8 0 14 | Last FG - TENN 2nd-00:01,VCU 2nd-00:05. Largest lead - TENN by 13 2nd-19:52, VCU by 2 1st-15:12 FENN led for 31:45. VCU led for 03:13. Game was tied for 05:00

- With 1.7 seconds remaining and the score tied at 69-69, Tennessee senior Lamonté Turner buried a 3-pointer from the corner to lift the Volunteers to a 72-69 victory over VCU on Nov. 30, 2019, at the Emerald Coast Classic.
- Turner's buzzer-beater capped his 12-point, seven-assist performance, which also featured with three steals. He was named to the six-man Emerald Coast Classic All-Tournament Team.
- Vols junior John Fulkerson scored a career-high 17 points and racked up seven rebounds
- Senior **Jordan Bowden** was incredibly efficient from the field, knocking down four of his six shots from the field while draining all six of his attempts from the foul line to finish with 14 points
- Off the bench, junior **Jalen Johnson** was critical to the Vols' early first-half run, knocking
- down two big buckets to help give Tennessee its 11-point halftime advantage.

 With less than a minute remaining and UT holding a 67-66 edge, Fulkerson blocked
- With resident a fundamental minimum entraining and or footing a 50-96 edge, runerson blocked Deviante Jenkins' layup attempt and grabbed the ensuing rebound.
 After getting fouled, Fulkerson knocked down both free throws before Jenkins came right back down the floor to hit a three to tie things up at 69 apiece.
- With the game tied, Turner knocked down his second three of the night and sealed
- the win.

 Forward Marcus Santos-Silva led the Rams with 22 points, 11 rebounds and a pair of steals



- defensive battle to No. 13 Memphis at a sold-out Thompson-Boling Arena, 51-47, on Dec
- Tennessee's 25 percent (15-for-60) shooting mark from the field was the lowest of the Rick Barnes era.
- Despite the Vols' scoring struggles as a team, freshman Josiah-Jordan James posted a career-high 14 points that led all scorers in the loss.
- The Vols (7-2) and Tigers battled evenly to begin the second half after Memphis (9-1) took a one-point lead into halftime. Memphis gained a bit of separation at the 12:03 mark after **Tyler Harris** and **D.J. Jeffries** made back-to-back threes to put the Tigers in front,

 After a 3-pointer from Jordan Bowden and a conversion on a contested layup from John Fulkerson, Tennessee took its first lead in more than eight minutes of game time at 43-42 on a **Yves Pons'** turnaround jumper in the lane with 5:56 remaining.

Over the course of the game's next four minutes, the lead changed hands four times

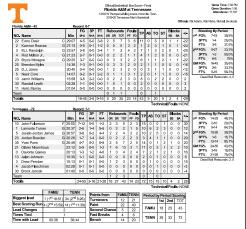
- before Memphis' **Damion Baugsh** hit a corner 3-pointer at the 1:43 mark.

 With Tennessee trailing 49-47 with 20 seconds remaining, Pons missed the front end of a one-and-one, and the Tigers grabbed the rebound. **Alex Lomax** then made two free throws to seal the game.
- Despite a sluggish start from the field, Tennessee built a 17-5 lead over the game's first 12 minutes. During that stretch, the Vols held Memphis to a 1-for-13 shooting mark, as the Tigers went more than 11 minutes between field goals.
- James paced the Vols early on, scoring Tennessee's first eight points and 11 of its first
- 15. In the first six minutes of action, he also grabbed three rebounds and had two steals.
 After the Vols' initial spurt, Memphis fought back for the remainder of the first half, eventually taking a 25-24 lead into the break on a Harris layup as the clock expired.
- Three Tennessee true freshmen James, Drew Pember and Davonte Gaines combined to score 17 of the Vols' 24 first-half points



- A second-half offensive outburst propelled No. 21 Tennessee to a 75-53 win over Jacksonville State on Dec. 21, 2019, at Thompson-Boling Arena.
- The win stands as the 700th in Tennessee head coach Rick Barnes' stellar 33-year
- Jordan Bowden led the Vols in scoring with 19 points, as John Fulkerson (16), Yves Pons (11) and Josiah-Jordan James (10) also scored in double figures
- (1) and Josani-Josen and Josense (1) and Josense (1) and Josense (2) and Lamonte Turner dished out 11 assists, marking his third game this season with double-digit assists. He became just the third player in program history to dish 11 assists or more in three games in the same season, joining Rodney Woods (1974-75) and Johnny Darden (1976-77 & 1977-78).
- After the game, Turner—who had been battling lingering shoulder problems— announced his decision to step away from the court for medical reasons. A redshirt senior from Florence, Alabama, Turner graduated in May. In 106 career games, Turner scored
- 1,086 points and averaged 10.2 points and 3.3 assists per game.

 As a team, Tennessee totaled 25 assists—its most in a single game this season. James also contributed a season-high six assists.
- On the defensive end. Pons tied a program-record with six blocked shots, becoming just
- A brief second-half run by the Gamecocks cut their deficit to eight, but Tennessee responded with a 10-0 spurt to push the lead to 19 points and take full control. Tennessee scored 45 points in the second half—the second-most points it had scored in any half this season to that point.
- Following an evenly contested first half, the Vols led the Gamecocks 30-26 at halftime



- Behind a staunch defensive effort. No. 21 Tennessee moved past Florida A&M. 72-43. on. Dec. 4, 2019, in Thompson-Boling Arena

 • It was the third time this season the Vols (7-1) held an opponent to fewer than 50 points.
- The Vols limited the Rattlers to just 35.6 percent shooting from the field, as only two
- Florida A&M players shot better than 50 percent on the night. Tennessee's 29-point margin of victory was its second-highest margin thus far in the season.

 Freshman **Olivier Nkamhoua** had a breakout performance, recording his first career double-double and the fourth for any Tennessee player this season.
- The Helsinki, Finland, native nearly doubled his season-high with 13 rebounds--with seven coming on the offensive glass. He also posted a season-high 11 points on 5-of-9 shooting while adding a team-high two blocks.
- Fellow Vols freshman Josiah-Jordan James finished with a season-high in points with 10, while freshman **Davonte Gaines** added seven. The first-year trio accounted for nearly 40 percent of the Vols' scoring.
- Their efforts helped push the nation's longest active home winning streak to 31 games,
- the third-longest in program history.

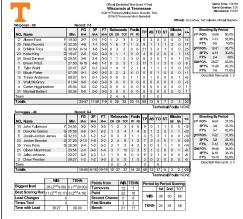
 In total, Tennessee had five players finish with double-digit points. John Fulkerson tallied a game-high 15 points on 7-of-12 shooting. It was just two points off his career high and was the sixth time in eight games this season he has scored in double-figures.
- Yves Pons posted 14 points to go along with seven rebounds, two steals and a block.
 The 6-6 junior extended his streak of consecutive games with a block to eight. Lamonté
 Turner was the final Vol with double-digit points, all 10 of which came in the first half.
- The win was the 699th of Rick Barnes' head coaching career.

(<u> </u>					- 7	Ten	nes	See a Third Ar	et Ci	nci	imsti, I	ti Onio			ан	icials:	:Doug	Simo	ns, Ted Va		dance: 12,0 win Anders
enn	essee - 66		R	ecord: 7															_			
				FG	3P	FT		bou		Fot		TP	ΔS	тο	ST	Blo		+/-	ш		ng By P	
	. Name		Min	M-A	M-A	M-A		DR			P			•		88	BA		12	t FG%	13-25	52.0%
10	John Fulkerson	F	32:29	6-8	0-0	2-2	1	1	2	3	4	14	1	3	4	1	0	-10	Ш	3PT%	1-3	33.3%
1	Lamonte Turner	G	28:34	3-8	0-1	6-6	0	1	1	2	4	12	3	4	1	0	0	-22	ш	FT%	7-7	100%
5	Josiah-Jordan James	G	33:38	3-8	1-5	1-1	0	4	4	5	2	8	2	1	1	0	0	-11	21	nd FG%	10-26	38.5%
		G	36:45	4-12	1-5	4-4	0	2	2	2	2	13	6	1	0	1	1	-6	Ш	3PT%	2-12	16.7%
35	Yves Pons	G	34:16	5-9	1-3	0.0	1	3	4	4	2	11	0	1	0	1	1	-14	ш	FT%	10-10	100%
0	Davonte Gaines		16:47	0-2	0-1	4-4	1	2	3	1	2	4	1	0	3	1	0	1	G	M FG%	23-51	45.1%
21	Olivier Nkamhoua		10:01	1-1	0-0	0.0	1	1	2	1	0	2	0	1	1	0	0	3	Ш	3P1% FT%	3-15	100.0%
13	Jalen Johnson		03:43	0-1	0-0	0-0	0	0	0	0	0	0	0	0	0	0	0	2	ᆫ			wands: 0. 0
3	Drew Pember		03:47	1-2	0-0	0-0	1	0	1	0	0	2	0	1	0	0	0	-3		Dead	Ball Hab	ounds: 0, c
ear	m						1	1	2		П	0		2								
				23,51	3-15	17,17	6	15	21	18	16	66	13	14	10	4	2	-12				
otz	dis																					
	innati - 78		R	ecord: 7	14						Te	echn	ical	Fou	is: T	urne	r 2 nd	2:12				
inci	innati - 78			FG	3P	FT		ebou		Fou	ıls	_	_		_		cks	2:12	ı		ng By P	
inci			Ri Min			FT M-A		bou	TOT	Fou	ıls	TP	_	TO	is: T				ı	t FG%	16-25	64.0%
inci	innati - 78 Name Tre Scott	F	Min 38:24	FG M-A 7-11	3P M-A 1-2		OR 3	DR 4	TOT 7	PF 1	ds PD	TP 15	AS 1	TO	ST	Blo	cks BA	2:12 +j-	ı	FG% 3PT%	16-25 4-8	64.0% 50.0%
inci	innati - 78 Name Tre Scott Chris Vogt	C	Min 38:24 20:47	FG M-A 7-11 5-8	3P M-A 1-2 0-0	M-A 0-0 1-1	3	DR 4 3	7 4	PF 1 4	is FD 1	TP 15 11	AS 1 2	TO	ST 0 0	Blo	EA 0	+/- 14 9	12	FT%	16-25 4-8 2-2	64.0% 50.0% 100%
inci	. Name Tre Scott Chris Vogt Keith Williams	C	Min 38:24 20:47 32:06	FG M-A 7-11 5-8 4-9	3P M-A 1-2 0-0 0-1	M-A 0-0 1-1 3-6	3 1 2	4 3 3	7 4 5	p# 1 4 2	is FD 1 2	TP 15 11	AS 1 2 3	TO 1 1 4	ST 0 0 0	Blo BS 0 1	BA 0 1	+/- 14 9 18	12	FT% HFG%	16-25 4-8 2-2 15-30	64.0% 50.0% 100% 50.0%
inci NO. 13 33	innati - 78 Name Tre Scott Chris Vogt	C	Min 38:24 20:47	FG M-A 7-11 5-8	3P M-A 1-2 0-0	M-A 0-0 1-1	3	DR 4 3	7 4	PF 1 4	is FD 1	TP 15 11	AS 1 2	TO	ST 0 0	Blo BS 0	EA 0	+/- 14 9	12	1 FG% 3PT% FT% 14 FG% 3PT%	16-25 4-8 2-2 15-30 1-7	64.0% 50.0% 100% 50.0% 14.3%
13 33 2 3	innati - 78 Name Tre Scott Chris Vogt Keith Williams Mixa Adams-Woods	C	Min 38:24 20:47 32:06	FG M-A 7-11 5-8 4-9	3P M-A 1-2 0-0 0-1	M-A 0-0 1-1 3-6	3 1 2	4 3 3	7 4 5	1 4 2 1 5	is FD 1 2	TP 15 11 11 11	AS 1 2 3 4 4	TO 1 1 4	ST 0 0 0	Blo BS 0 1	BA 0 1	+/- 14 9 18	1 ¹	3PT% FT% HFG% 3PT% FF%	16-25 4-8 2-2 15-30 1-7 9-14	64.0% 50.0% 100% 50.0% 14.3% 64.3%
13 33 2 3	innati - 78 Name Tre Scott Chris Vogt Keith Williams Mixa Adams-Woods	CGG	Min 38:24 20:47 32:06 31:23	FG M-A 7-11 5-8 4-9 3-6	3P M-A 1-2 0-0 0-1 1-3	M-A 0-0 1-1 3-6 4-4	3 1 2 0	4 3 3 3	7 4 5 3	PF 1 4 2 1	1 2 3 5	TP 15 11 11	AS 1 2 3 4	TO 1 1 4 0	ST 0 0 0 0 0	Blo 88 0 1 1	0 1 1 0	2:12 +/- 14 9 18 13	1 ¹	2 FG% 3PT% FT% 2 FG% 3PT% FT% M FG%	16-25 4-8 2-2 15-30 1-7 9-14 31-55	64.0% 50.0% 100% 50.0% 14.3% 64.3%
13 33 2 3 34 0	innati - 78 Name Tre Scott Chris Vogt Keith Williams Mixa Adams-Woods Jarron Cumberland Chris McNeal	CGG	Min 38:24 20:47 32:06 31:23 21:23	FG M-A 7-11 5-8 4-9 3-6 4-9	3P M-A 1-2 0-0 0-1 1-3 1-5	M-A 0-0 1-1 3-6 4-4 1-1	3 1 2 0	4 3 3 3 2	7 4 5 3 2	1 4 2 1 5	1 2 3 5 3 0 2	TP 15 11 11 11 10 0	AS 1 2 3 4 4 0 2	1 1 4 0 6	ST 0 0 0 0 0 2	Blc BS 0 1 1 0 0	0 1 1 0 1	2:12 +/- 14 9 18 13 7	1 ¹	3PT% FT% FT% 3PT% 3PT% FT% M FG% 3PT%	16-25 4-8 2-2 15-30 1-7 9-14 31-55 5-15	64.0% 50.0% 100% 50.0% 14.3% 64.3% 56.4% 33.3%
13 33 2 3 34 0 21	innati - 78 Name Tre Scott Chris Vogt Keith Williams Mixa Adams-Woods Jarron Cumberland Chris McNeal	CGG	Min 38:24 20:47 32:06 31:23 21:23 12:11	FG M-A 7-11 5-8 4-9 3-6 4-9 0-1	3P M-A 1-2 0-0 0-1 1-3 1-5 0-1	M-A 0-0 1-1 3-6 4-4 1-1 0-0	3 1 2 0 0	# 4 3 3 3 3 2 1	7 4 5 3 2	1 4 2 1 5 2	1 2 3 5 3 0	TP 15 11 11 11 10 0	AS 1 2 3 4 4 0	1 1 4 0 6	ST 0 0 0 0 0 2 0	Blc 88 0 1 1 0 0	0 1 1 0 1 0	2:12 +/- 14 9 18 13 7 -4	1 ¹	FG% 3PT% FT% 4FG% 3PT% FG% 3PT% FT%	16-25 4-8 2-2 15-30 1-7 9-14 31-55 5-15 11-16	64.0% 50.0% 100% 50.0% 14.3% 64.3% 56.4% 33.3% 68.8%
13 33 2 3 34 0 21 35	Innati - 78 Name Tre Scott Chris Vogt Keith Willams Misa Adams-Woods Jarron Cumberland Chris McNeal Jasvin Cumberland Jasume Sorolla	CGG	Min 38:24 20:47 32:06 31:23 21:23 12:11 24:33	FG M-A 7-11 5-8 4-9 3-6 4-9 0-1 4-7	3P M-A 1-2 0-0 0-1 1-3 1-5 0-1 2-3	M-A 0-0 1-1 3-6 4-4 1-1 0-0 1-2	3 1 2 0 0 0	DR 4 3 3 3 2 1 2	TOT 7 4 5 3 2 1 2	1 4 2 1 5 2 0	1 2 3 5 3 0 2	TP 15 11 11 11 10 0	AS 1 2 3 4 4 0 2	1 1 4 0 6 1	ST 0 0 0 0 2 0 0	Blo 88 0 1 1 0 0 0	0 1 1 0 1 0 1	2:12 +/- 14 9 18 13 7 -4 0	1 ¹	FG% 3PT% FT% 4FG% 3PT% FG% 3PT% FT%	16-25 4-8 2-2 15-30 1-7 9-14 31-55 5-15 11-16	64.0% 50.0% 100% 50.0% 14.3% 64.3% 56.4% 33.3%
13 33 2 3 34 0 21 35	Innati - 78 Name Tre Scott Chris Vogt Kelth Williams Misa Adams-Woods Jarron Cumberland Chris McNeal Javin Cumberland Javin Sorolla m	CGG	Min 38:24 20:47 32:06 31:23 21:23 12:11 24:33	FG M-A 7-11 5-8 4-9 3-6 4-9 0-1 4-7	3P M-A 1-2 0-0 0-1 1-3 1-5 0-1 2-3 0-0	M-A 0-0 1-1 3-6 4-4 1-1 0-0 1-2	3 1 2 0 0 0 0 2	DR 4 3 3 3 2 1 2 2 1 1	7 4 5 3 2 1 2 4	1 4 2 1 5 2 0	1 2 3 5 3 0 2 2	TP 15 11 11 11 10 0 11	AS 1 2 3 4 4 0 2	1 1 4 0 6 1 1	ST 0 0 0 0 2 0 0	Blo 88 0 1 1 0 0 0	0 1 1 0 1 0 1	2:12 +/- 14 9 18 13 7 -4 0	1 ¹	FG% 3PT% FT% 4FG% 3PT% FG% 3PT% FT%	16-25 4-8 2-2 15-30 1-7 9-14 31-55 5-15 11-16	64.0% 50.0% 100% 50.0% 14.3% 64.3% 56.4% 33.3% 68.8%
13 33 2 3 34 0 21 35	innati - 78 Name Tre Scott Chris Vogt Keth Williams Misa Adams-Woods Jarron Cumberland Chris McNeal Jaevin Cumberland Jaevin Cumberland Jaume Sorolla m	CGG	Min 38:24 20:47 32:06 31:23 21:23 12:11 24:33 19:13	FG M-A 7-11 5-8 4-9 3-6 4-9 0-1 4-7 4-4 31-55	3P M-A 1-2 0-0 0-1 1-3 1-5 0-1 2-3 0-0	M-A 0-0 1-1 3-6 4-4 1-1 0-0 1-2 1-2	3 1 2 0 0 0 2 3	DR 4 3 3 3 2 1 2 2 1 1	TOT 7 4 5 3 2 1 2 4 4 4	1 4 2 1 5 2 0	1 2 3 5 3 0 2 2	TP 15 11 11 10 0 11 9	AS 1 2 3 4 4 0 2 1	TO 1 1 4 0 6 1 1 1 1 1 1 1 0	ST 0 0 0 0 0 0 0 0 0 0 0 0 0 0 0 0 0 0 0	Blc 88 0 1 1 0 0 0 0	0 1 1 0 1 0 4	2-12 +/- 14 9 18 13 7 -4 0 3	1 ¹	FG% 3PT% FT% 4FG% 3PT% FG% 3PT% FT%	16-25 4-8 2-2 15-30 1-7 9-14 31-55 5-15 11-16	64.0% 50.0% 100% 50.0% 14.3% 64.3% 56.4% 33.3% 68.8%
13 33 2 3 34 0 21 35 Cear	innati - 78 Name Tre Scott Chris Vogt Keth Williams Misa Adams-Woods Jarron Cumberland Chris McNeal Jasvin Cumberland Jasume Sorolla TEN	G	Min 38:24 20:47 32:06 31:23 21:23 12:11 24:33 19:13	FG M-A 7-11 5-8 4-9 3-6 4-9 0-1 4-7 4-4 31-55	3P M-A 1-2 0-0 0-1 1-3 1-5 0-1 2-3 0-0 5-15	M-A 0-0 1-1 3-6 4-4 1-1 0-0 1-2 1-2	0R 3 1 2 0 0 0 0 2 3 11	DR 4 3 3 3 2 1 2 2 1 1	7 4 5 3 2 1 2 4 4 32	1 4 2 1 5 2 0	1 2 3 5 3 0 2 2 18	TP 15 11 11 10 0 11 9	AS 1 2 3 4 4 0 2 1 1 17 To	1 1 4 0 6 1 1 1 0 15 pechr	0 0 0 0 2 0 0	Blc 88 0 1 1 0 0 0 0 0	0 1 1 0 1 0 1 0 1 1 1 0 1	2-12 +/- 14 9 18 13 7 -4 0 3	1 ¹	FG% 3PT% FT% 4FG% 3PT% FG% 3PT% FT%	16-25 4-8 2-2 15-30 1-7 9-14 31-55 5-15 11-16	64.0% 50.0% 100% 50.0% 14.3% 64.3% 56.4% 33.3% 68.8%
13 33 2 3 34 0 21 35 Coar	inna6 - 78 Name Tre Scott Chris Vogt. Keith Williams Mika Adams-Woods Jarron Cumberland Jasevin Cumberland Jasevin Cumberland Jasevin Cumberland Inne Scrolia TEN TEN gest lead 6 (§ 48 84 84 84 85 85 85 85 85 85 85 85 85 85 85 85 85	G	Min 38:24 20:47 32:06 31:23 21:23 12:11 24:33 19:13	FG M-A 7-11 5-8 4-9 3-6 4-9 0-1 4-7 4-4 31-55	3P M-A 1-2 0-0 0-1 1-3 1-5 0-1 2-3 0-0 5-15	M-A 0-0 1-1 3-6 4-4 1-1 0-0 1-2 1-2	0R 3 1 2 0 0 0 0 2 3 11	9 4 3 3 3 2 1 2 2 1 21 21	7 4 5 3 2 1 2 4 4 32 N C	1 4 2 1 5 2 0 1 16	1 2 3 5 3 0 2 2 18	TP 15 11 11 11 10 0 11 9 0 78	AS 1 2 3 4 4 0 2 1 17 To	1 1 4 0 6 1 1 1 1 0 15 echr	ST 0 0 0 0 0 0 0 0 0 0 0 0 0 0 0 0 0 0 0	Blo 88 0 1 1 0 0 0 0 0	0 1 1 0 1 0 4 ls: N	2-12 +/- 14 9 18 13 7 -4 0 3	1 ¹	FG% 3PT% FT% 4FG% 3PT% FG% 3PT% FT%	16-25 4-8 2-2 15-30 1-7 9-14 31-55 5-15 11-16	64.0% 50.0% 100% 50.0% 14.3% 64.3% 56.4% 33.3% 68.8%
13 33 34 0 21 35 Tear Fotz	invali - 78 Name Tre Scott Chris Vogi Keth Williams Mika Adams-Woods Jaron Cumberland Chris McNeal Javen Comberland Jaume Scrotla TEN gest lead \$\frac{1}{2}	G G G G G G G G G G G G G G G G G G G	Min 38:24 20:47 32:06 31:23 21:23 12:11 24:33 19:13	FG M-A 7-11 5-8 4-9 3-6 4-9 0-1 4-7 4-4 31-55	3P M-A 1-2 0-0 0-1 1-3 1-5 0-1 2-3 0-0 5-15 Point Paint	M-A 0-0 1-1 3-6 4-4 1-1 0-0 1-2 1-2 11-16	0R 3 1 2 0 0 0 0 2 3 11	0R 4 3 3 3 2 1 2 2 1 21	7 4 5 3 2 1 2 4 4 32 EN C B 1 0 4	1 4 2 1 5 2 0 1 16 IN 15 46	1 2 3 5 3 0 2 2 18	15 11 11 11 10 0 11 9 0 78	AS 1 2 3 4 4 0 2 1 17 To d by	1 1 4 0 6 1 1 1 0 15 echr	0 0 0 0 2 0 0 0 2 2 0 0	Blo 88 0 1 1 0 0 0 0 0 0 Four	0 1 1 0 1 0 1 1 0 1 1 0 1 1 0 1 1 0 1 1 0 1 1 0 1 1 0 1 1 0 1 1 1 0 1	2-12 +/- 14 9 18 13 7 -4 0 3	1 ¹	FG% 3PT% FT% 4FG% 3PT% FG% 3PT% FT%	16-25 4-8 2-2 15-30 1-7 9-14 31-55 5-15 11-16	64.0% 50.0% 100% 50.0% 14.3% 64.3% 56.4% 33.3% 68.8%
13 33 2 3 34 0 21 35 Tear Fotz	Invasion 78 Name The Scott Chris Woldsmin Milka Adams Vloods Jaron Cumberland Jaron Cumberland Jaron Cumberland Jaron Cumberland Jaron Gumberland Jaron Gumberland Jaron Gumberland Jaron Gumberland Jaron Gumberland Special Comberland Special Comberland Special Comberland Griff 24, 48 48 Scoring Run (q ⁴⁴ 15:4	G G G G G G G G G G G G G G G G G G G	Min 38:24 20:47 32:06 31:23 21:23 12:11 24:33 19:13	FG M-A 7-11 5-8 4-9 3-6 4-9 0-1 4-7 4-4 31-55	3P MA 1-2 0-0 0-1 1-3 1-5 0-1 2-3 0-0 5-15 Point Turn Paint Seco	M-A 0-0 1-1 3-6 4-4 1-1 0-0 1-2 1-2 11-16 ts from	0 0 0 0 0 2 3 111	DR 4 3 3 3 2 1 2 2 1 21 TE 11 3 3 0 8	7 4 5 3 2 1 2 4 4 32 EN C	1 4 2 1 5 2 0 1 16 16 15 16 5 5	1 2 3 5 3 0 2 2 18	TP 15 11 11 11 10 0 11 9 0 78	AS 1 2 3 4 4 0 2 1 17 To d by	1 1 4 0 6 1 1 1 1 0 15 echr	ST 0 0 0 0 0 0 0 0 0 0 0 0 0 0 0 0 0 0 0	Blo 88 0 1 1 0 0 0 0 0	0 1 1 0 1 0 1 1 0 1 1 0 1 1 0 1 1 0 1 1 0 1 1 0 1 1 0 1 1 0 1 1 1 0 1	2-12 +/- 14 9 18 13 7 -4 0 3	1 ¹	FG% 3PT% FT% 4FG% 3PT% FG% 3PT% FT%	16-25 4-8 2-2 15-30 1-7 9-14 31-55 5-15 11-16	64.0% 50.0% 100% 50.0% 14.3% 64.3% 56.4% 33.3% 68.8%
NO. 13 33 2 3 34 0 21 35 Tear Totz	invali - 78 Name Tre Scott Chris Vogi Keth Williams Mika Adams-Woods Jaron Cumberland Chris McNeal Javen Comberland Jaume Scrotla TEN gest lead \$\frac{1}{2}	G G G G G G G G G G G G G G G G G G G	Min 38:24 20:47 32:06 31:23 21:23 12:11 24:33 19:13	FG M-A 7-11 5-8 4-9 3-6 4-9 0-1 4-7 4-4 31-55	3P MA 1-2 0-0 0-1 1-3 1-5 0-1 2-3 0-0 5-15 Point Turn Paint Seco	M-A 0-0 1-1 3-6 4-4 1-1 0-0 1-2 1-2 11-16	0 0 0 0 0 2 3 111	0R 4 3 3 3 2 1 2 2 1 21	7 4 5 3 2 1 2 4 4 32 EN C	1 4 2 1 5 2 0 1 16 IN 15 46	1 2 3 5 3 0 2 2 2 18	15 11 11 11 10 0 11 9 0 78	AS 1 2 3 4 4 0 2 1 1 17 To d by	1 1 4 0 6 1 1 1 0 15 echr	0 0 0 0 2 0 0 0 2 2 0 0	Blo 88 0 1 1 0 0 0 0 0 0 Four	0 1 1 0 1 0 1 1 0 0 1 0 0 0 1 0 0 0 1 0 0 0 1 0 0 0 1 0 0 0 1 0 0 0 0 1 0	2-12 +/- 14 9 18 13 7 -4 0 3	1 ¹	FG% 3PT% FT% 4FG% 3PT% FG% 3PT% FT%	16-25 4-8 2-2 15-30 1-7 9-14 31-55 5-15 11-16	64.0% 50.0% 100% 50.0% 14.3% 64.3% 56.4% 33.3% 68.8%

- Despite four Vols scoring in double digits and a perfect shooting night from the free be begine four visits scoring in obsolic digits and a perfect shooting right from the ree-throw line, a late Circinnati run pushed the Bearcats past Tennessee, 78-66, on Dec. 18, 2019, at Fifth Third Arena.
- · Vols senior Lamonté Turner fought through early foul trouble to pour in 12 points, six of which came from the foul line
- Senior **Jordan Bowden** had a solid night, scoring 13 points and dishing off a seasonhigh six assists.
- Junior Yves Pons dropped 11 points, breaking into double digits for the seventh time this season. Coming into the year, he had scored double-digit points just once. Pons also recorded a block for the 10th consecutive contest, marking the longest streak since **Grant** Williams logged at least one block in 10 straight games last season
- Thinlain bogget at reason was efficient from the field once again, tallying a team-high 14 points nd knocking down six of his eight attempts from the field.

 The Bearcats jumped out to an early 8-0 advantage, but a 12-2 run by the Vols, during
- which five different players scored, gave UT it's first lead with just over 14 minutes remaining in the first half.

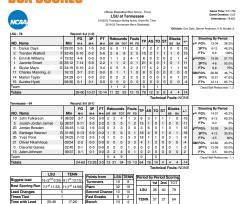
 The sides closed the final 14 minutes of the opening half trading baskets, with the
- largest lead for either team being six points. Heading into the locker room Cincinnati held a slim 38-34 lead.
- Down 46-42 near the mid-point of the second half, a 3-pointer at the top of the arc from Pons, followed by a turnaround jumper from Bowden, gave Tennessee its first lead since the 3:49 mark of the first half.
- From there, the squads continued to trade baskets and the lead. Then, with 6:20 remaining, and Cincinnati holding a 58-57 lead, the Bearcats went on a 9-0 run to increase their advantage to 67-57 with just over three minutes to play.



- Offensive struggles troubled Tennessee, as Wisconsin's hot shooting led the Badgers to a 68-48 win on Dec. 28, 2019, at Thompson-Boling Arena.
- Juniors John Fulkerson and Jalen Johnson led the Vols with nine points apiece. Johnson's nine points set a career-high, while his six rebounds tied his career-best. Making his first start, freshman wing **Davonte Gaines** scored six points and grabbed four rebounds.
- Wisconsin, fueled by a combined 38 points from **D'Mitrik Trice** (21) and **Brevin Pritzl**
- (17), made 11 3-pointers Saturday, including seven in the first half.

 After taking a 14-point lead into halftime, Wisconsin began the second half on a 9-0 run to extend its lead to 23. The Badgers held Tennessee scoreless for the first 6:24 of the second period.
- The Badgers led by as many as 28 points, while the Vols did not get closer than 17 for the remainder of the game.
- Wisconsin took a 14-point halftime lead at 38-24, its largest lead of the game at that point. The Badgers got off to a hot start offensively, building a 15-4 lead after making six of their first eight field goals. After Wisconsin's initial surge, Tennessee cut the lead to six points on two occasions but never drew any closer.
- During the first half. Wisconsin made seven of 12 three-pointers. Pritzl led UW with 12
- points, powered by three made threes.

 Fulkerson had six first-half points, while **Yves Pons** and **Jordan Bowden** each had five in the opening frame for Tennessee.
- Tennessee had no players score in double figures for the first time since a Nov. 30



- Despite 18 points from Yves Pons and an impressive debut from freshman point guard Santiago Vescovi, Tennessee fell to LSU, 78-64, in its conference opener on Jan. 4, 2020
- at Thompson-Boling Arena.

 After arriving in the United States and joining the team just seven days ago, Vescovi started and scored 18 points on six 3-pointers, grabbed six rebounds and dished out four assists. Pons also had 18 points, one shy of his career-high.

 Josiah-Jordan James had a career-high 15 points.

 As a team, Tennessee made a season-high 13 3-pointers.

- LSU took a one-point lead into halftime and controlled the game out the gates in the second half. The Tigers scored 21 points in the first eight minutes of the half to Tennessee's 12, extending their lead to 59-49.
- . Tennessee cut that lead to seven points, but never drew any closer the rest of the way. A trio of scorers – Javonte Smart (21), Skylar Mays (17) and Trendon Watford (15) – paced LSU in its win.

 • After trailing for the majority of the opening 20 minutes, LSU regained the lead just
- before halftime and took a 38-37 advantage into the break.

 To start the game, the Tigers claimed a quick 7-2 lead, but Tennessee responded with a 18-4 run that put the Vols in front by nine. After making the start at point guard, Vescovi drained his first two shots both from beyond the arc. John Fulkerson, making his first career SEC start, had two fast-break alley-oop dunks, while James had eight points during
- In the first half as a whole, Tennessee shot 9-for-13 from 3-point range its most makes in any half this season.
- · James and Pons both reached double-figure scoring in the first half for the Vols with 11 and 10 points, respectively. Vescovi chipped in nine points behind three made 3-pointers.

 Jordan Bowden dished out six assists, all in the first 12 minutes of action.
- Pons blocked three shots, extending his streak to 13 games of recording at least one

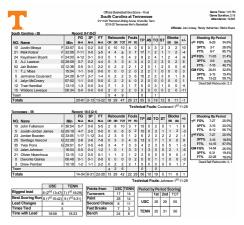
Official Basketball Box Score -- O Tennessee vs Mizzou 01/07/20 6 PM at Mizzou Arena Tennessee 69 • 9-5 (1-1) 35 29 40 19 35 4 2 29 7 0-0 2-7 2-3 1-3 0-0 0-0 3-5 0-0 5-6 1-2 4-4 3-6 5-12 3-4 5-9 0-0 0-0 3-5 0-0 11 13 12 11 0 0 0-1 0-0 0-0 2-2 0-0 23-43 11-24 12-16 FG % 1st Half: 11-23 47.8% 2nd half: 12-20 60.0% Game: 23-43 53.5% 3FG % 1st Half: 4-11 36.4% 2nd half: 7-13 53.8% Game: 11-24 45.8% FT% 1st Half: 6-6 10.00 2nd half: 6-10 60.0% Game: 12-16 75.0% Game: 12-16 75 ou 59 • 8-6 (0-2) Player SMITH, Mitchell SMITH, Dru SMITH, Mark NIKKO, Reed BROWN, Kobe WATSON, Torre PINSON, Xavier JACKSON, Tray PICKETT, Javon MCKINNEY, JR., BRAUN, Parker Team Min 30 21 30 20 17 18 23 9 26 2 19-54 9-25 12-18 11 18 29 19 FG % 1st Half: 10-28 35.7% 2nd half: 9-26 34.6% Game: 19-54 35.2% 3FG % 1st Half: 5-15 33.3% 2nd half: 4-10 40.0% Game: 9-25 36.0% FT% 1st Half: 3-4 75.0% 2nd half: 9-14 64.3% Game: 12-18 66.7% Officials: Chuck Jones, Michael Roberts, Bart Lenox Technical fouls: Tennessee-None. Mizzou-SMITH, Mit Attendance: 8663 Score by periods

- Six double-digit scorers, a career-high 11 points from junior Jalen Johnson and a gritty defensive effort led Tennessee past Missouri, 69-59, on Jan. 7, 2020, at Mizzou Arena.

 Johnson enjoyed his best performance of the season, scoring 11 points and knocking down a career-high three attempts from 3-point range.
- · Senior Jordan Bowden added a game-high 13 points and had four rebounds to cap several critical defensive stops.

 Junior John Fulkerson and freshman Josiah-Jordan James each turned in quality nights
- with both players scoring 11 points. James added a game-high-tying seven rebounds, while Fulkerson hauled in six hoards of his own
- Freshman Santiago Vescovi, in his second appearance for the Vols, scored double-digit points for the second straight game, totaling 12 points, all in the second half, to help the Vols close out their first road victory of the season.
- Out of the break, 3-pointers from freshman James and junior Yves Pons increased the Tennessee lead to 38-28 less than two minutes into the second half.
 The Tigers responded with a 12-2 scoring run to knot the score at 40 apiece. During that
- five-minute stretch, Missouri forced two shot-clock violations to help hold UT scoreless
- for more than three minutes.

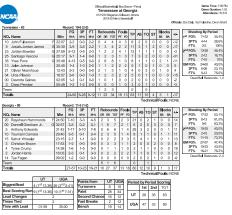
 Following the Tigers' run, James knocked down two buckets in three possessions to match Missouri to keep the score even at 45-45 with 11:32 remaining in the game.
- The back-and-orth action continued, with the teams trading baskets over the next five minutes. With the score tied at 53-53, Vescovi knocked down two clutch 3-pointers and made a layup on three straight possessions to give the Vols a 61-53 lead with just over four minutes remaining.
- In the game's final moments, Tennessee used solid shooting from the foul line and some timely baskets to secure the victory.



- A strong defensive effort and a drawn charge by John Fulkerson in the closing seconds propelled Tennessee to a 56-55 win over South Carolina on Jan. 11, 2020, at Thompson-Boling Arena.
- With Tennessee leading by one with six seconds remaining. South Carolina guard A.J. Lawson grabbed the rebound off a UT missed 3-pointer and raced the length of the court to attempt a go-ahead shot. As Lawson drove down the lane, Fulkerson stepped in front and drew a charge with 1.4 seconds remaining, giving the Vols possession and securing
- Fulkerson led the Vols in scoring with 15 points and also grabbed 10 rebounds. nieving the second double-double of his career and first of the season. Freshmer Santiago Vescovi and Josiah-Jordan James also scored in double figures with 13 and 10. respectively.
- Defensively, Tennessee held its opponent to less than 60 points for the seventh time this season and recorded a season-high 11 blocked shots.

 Maik Kotsar had 17 points and Jermaine Couisnard had 15 to pace South Carolina.
- After coming out of halftime with a one-point lead, South Carolina opened the second half on a 13-6 run, as Tennessee converted on just two of its first nine attempts from
- With the Gamecocks holding their largest lead of the game at 39-31, the Vols came alive on the offencious and with a 20-5 run, capped by back-to-back threes from the freshman duo of **Drew Pember** and James. The run put Tennessee in front, 51-44, a lead it would not relinquish for the remainder of the game despite South Carolina threatening on multiple occasions.
- Over the course of the run. Tennessee held South Carolina without a field goal for more than six minutes, as the Gamecocks missed 10 consecutive shots.

 South Carolina took a 26-25 lead into halftime in a first half marred by scoring droughts
- and shooting struggles. The Vols shot just 7-for-27 (.259) from the field during the game's



- Two first-half runs and a hot-shooting touch from 3-point range in the opening half from Georgia were the difference on Jan. 15, 2020, as the Tennessee men's baske team fell, 80-63, in Athens
- Senior **Jordan Bowden** paced the Vols in scoring, tallying 12 points on 5-of-12 shooting from the field.
- Freshman Josiah-Jordan James finished with 11 points, marking his fourth consecutive double-digit scoring output.

 Junior **Yves Pons** was effective on the glass, pulling in a game-high eight rebounds while
- also adding eight points to the scoresheet.
- The bright spot of the night for Tennessee was the debut of redshirt freshman transfer Uros Plavsic, who had sat out the previous 15 games after the NCAA repeatedly denied his waiver for immediate eligibility. The Serbian 7-footer finished with five points and three rebounds off the bench
- Georgia came out of the gates quickly, taking an early 8-3 lead. The Vols responded with a 9-0 run, during which four different players scored to give UT a 12-8 advantage with just under 14 minutes remaining in the half.
- Georgia took the punch and came back with a 12-3 run of its own, spearheaded by freshman Anthony Edwards and graduate transfer Donnell Gresham Jr., who tallied six points apiece.
- Holding a 20-15 lead, the Bulldogs extended their advantage with two 3-point buckets from Rayshaun Hammonds and layups from freshman Sahvir Wheeler and Edwards to take a 32-19 lead with under eight minutes to play in the half.

 Georgia closed the half on a 13-5 run to take a 47-28 lead into the locker room.
- Out of the break, Georgia held steady. Despite multiple comeback efforts from the Vols, the Bulldogs never let their lead dip below 17 points for the remainder of the night.

NC	744						Ter	nne:	sketa ssee mortal -20 Me	at \	ani asiun	n, Nas	ilt			0	Mosh	s: Doug	Sirmons, Olan	Attendo	aration: 1: ance: 12,6
Tenn	essee - 66		Re	cord: 11	-6 (3-2	2)															
				FG	3P	FT			nds	Fo		TP	ΔS	TO	ST		icks	+/=		ng By P	
	. Name		Min	M-A	M-A	M-A			TOT	ΡF	FD				ï	85	DA		1st FG%	10-25	40.0%
10		F	30:59	5-10	0.0	2-2	1	7	8	3	2	12	2	2	2	1	0	17	3PT%	0-6	0.0%
5	Josiah-Jordan James	G	36:33	2-8	0.2	2-2	0	9	9	0	2	6	5	3	0	3	1	20	FT%	1-2	50%
23	Jordan Bowden	G	29:00	7-11	0-2	7-8	0	2	2	3	6	21	2	2	3	0	1	17	2nd FG%	16-24	66.7%
25	Santiago Vescovi	G	24:45	2-6	1-3	0.0	0	4	4	3	1	5	2	5	0	0	0	14	3PT%	1-2	50.0%
35	Yves Pons	G	36:52	5-7	0.0	2.2	1	0	1	4	3	12	3	2	0	4	0	23	FT%	12-12	100%
21	Olivier Nkamhoua		12:26	2.2	0.0	0.0	2	2	4	2	0	4	0	2	0	0	0	8	GM FG%	26-49	53.1%
34	Uros Plavsic		09:46	2-3	0.0	0.0	1	0	1	3	1	4	0	1	1	0	0	1	3PT%	1-8	12.5%
13	Jalen Johnson		16:00	1.2	0-1	0.0	1	3	4	5	1	2	0	1	0	0	0	5	FT%	13-14	92.9%
3	Drew Pember		01:30	0.0	0.0	0-0	0	0	0	2	0	0	0	0	0	0	0	-2	Dead	Ball Reb	ounds:0.
00	Davonte Gaines		02:09	0.0	0.0	0-0	0	0	0	0	0	0	0	0	0	0	0	2			
Tear	m						1	1	2			0		С				_			
		_	_	_	_	_	÷	28	35	_	_	66	14	18	6	8	-				
	lerbilt - 45		Re	26-49		13-14	7	28	35	25	16	00	-	echn			2 ls::N	21 ONE			
	ierbilt - 45			cord: 8-	9 (0-4) 3P	FT	Ri	ebou	ınds	Fo	uls	TP	-	echn	ical	Fou	ls::N	ONE		ng By P	
/and	ierbitt - 45		Min	FG M-A	9 (0-4) 3P M-A	FT M-A	Ri	ebou	inds	Fo	uls	TP	AS	TO	ST	Fou Blo	cks	ONE +/+	1st FG%	6-27	22.2%
/and NO.	ierbitt - 45 Name Dylan Disu	F	Min 34:03	FG M-A 2-13	9 (0-4) 3P M-A 0-8	FT MA	Ri on	ebou DR	inds TOT	Fo pr	uls ro	TP	AS 0	TO 2	ST 1	Blo ps 2	cks na	+/+ -21	1 st FG% 3PT%	6-27 0-10	22.2%
NO.	erbilt - 45 Name Dylan Disu Ejike Obinna	C	Min 34:03 26:22	FG M-A 2-13 1-1	9 (0-4) 3P M-A 0-8 0-0	FT MA 0-0 0-2	Ri on 0	ebou 5 2	inds TOT 5	Fo pr 2 3	uls ro	TP 4 2	AS 0 0	TO 2	ST 1 3	Blo Bs 2 0	cks na 1	+/- -21 -8	1# FG% 3PT% FT%	6-27 0-10 8-11	22.2% 0.0% 72.7%
NO. 1 50 2	Name Dylan Disu Ejike Obinna Scotty Pippen Jr.	G	Min 34:03 26:22 29:25	FG M-A 2-13 1-1 3-6	0 (0-4) 3P M-A 0-8 0-0 0-2	FT M-A 0-0 0-2 10-10	0 2 1	ebou 5 2	nds TOT 5 4 2	Fo pr	ro 1 2 9	TP 4 2 16	AS 0 0 1	TO 2 1 6	ST 1 3 2	Blo BS 2 0 0	cks BA 1 0	+/- -21 -8 -15	1st FG% 3PT% FT% 2 nd FG%	6-27 0-10 8-11 6-24	22.2% 0.0% 72.7% 25.0%
NO. 1 50 2 3	Name Dylan Disu Ejike Obinna Scotty Pippen Jr. Maxwell Evans	G	Min 34:03 26:22 29:25 34:01	PG MA 2-13 1-1 3-6 1-9	9 (0-4) 3P M-A 0-8 0-0 0-2 0-5	FT M-A 0-0 0-2 10-10 1-2	Bi 08 0 2 1	5 2 1 5	nds TOT 5 4 2 7	Fo pr 2 3 4	uls ro 1 2 9	TP 4 2 16 3	AS 0 0 1 1 1	TO 2 1 6	ST 1 3 2 0	Blo BS 2 0 0	cks na 1 0 0	+/- -21 -8 -15 -14	1 st FG% 3PT% FT% 2 nd FG% 3PT%	6-27 0-10 8-11 6-24 0-15	22.2% 0.0% 72.7% 25.0% 0.0%
NO. 1 50 2 3 11	lerbilt - 45 Name Dylan Disu Ejike Obinna Scotty Pippen Jr. Maxwell Evans Braelee Albert	G	Min 34:03 26:22 29:25 34:01 13:48	FG M-A 2-13 1-1 3-6 1-9 0-1	9 (0-4) 3P M-A 0-8 0-0 0-2 0-5 0-1	FT MA 0-0 0-2 10-10 1-2 0-0	0 2 1 2 1	5 2 1 5 0	101 5 4 2 7	Fo pr 2 3 4 1 2	uls ro 1 2 9 1 0	TP 4 2 16 3 0	AS 0 0 1 1 0	TO 2 1 6 1 1	ST 1 3 2 0	Blo ns 2 0 0 0	cks BA 1 0 0 3	-15 -14 -12	1 st FG% 3PT% FT% 2 nd FG% 3PT% FT%	6-27 0-10 8-11 6-24 0-15 13-15	22.2% 0.0% 72.7% 25.0% 0.0% 86.7%
NO. 1 50 2 3 11 0	erbilt - 45 Name Dylan Disu Ejike Obinna Scotty Pippen Jr. Maxwell Evans Braelee Albert Saben Lee	G	Min 34:03 26:22 29:25 34:01 13:48 32:40	FG M-A 2-13 1-1 3-6 1-9 0-1 4-12	9 (0-4) 3P M-A 0-8 0-0 0-2 0-5 0-1 0-5	FT M-A 0-0 0-2 10-10 1-2 0-0 6-7	Ri 08 0 2 1 2 1 0	5 2 1 5 0	5 4 2 7 1	Fo pr 2 3 4 1 2	uls 10 12 9 10 7	TP 4 2 16 3 0 14	AS 0 0 1 1 0 0	TO 2 1 6 1 1 2	ST 1 3 2 0 0 1	Blo BS 2 0 0 0 0	cks nA 1 0 0 3 0 2	+/- -21 -8 -15 -14 -12 -16	1 st FG% 3PT% FT% 2 nd FG% 3PT% FT% GM FG%	6-27 0-10 8-11 6-24 0-15 13-15 12-51	22.2% 0.0% 72.7% 25.0% 0.0% 86.7% 23.5%
NO. 1 50 2 3 11 0 4	Arbilt - 45 Name Dylan Disu Ejike Oblinna Scotty Pippen Jr. Maxwell Evans Braelee Albert Saben Lee Jordan Wright	G	Min 34:03 26:22 29:25 34:01 13:48 32:40 19:39	FG M-A 2-13 1-1 3-6 1-9 0-1 4-12 1-6	0 (0-4) 3P M-A 0-8 0-0 0-2 0-5 0-1 0-5 0-3	FT MA 0-0 0-2 10-10 1-2 0-0 6-7 2-2	Ri 0R 0 2 1 2 1 0 2	5 2 1 5 0 0	101 5 4 2 7 1 0 5	Fo pr 2 3 4 1 2 1 2	uls 1 2 9 1 0 7	TP 4 2 16 3 0 14 4	AS 0 0 1 1 0 0 1	TO 2 1 6 1 1 2 1	ST 1 3 2 0 0 1 0	Blo as 2 0 0 0 0	0 0 3 0 2 1	-15 -14 -16 -10	1 ⁸⁴ FG% 3PT% FT% 2 ⁸⁴ FG% 3PT% FT% GM FG% 3PT%	6-27 0-10 8-11 6-24 0-15 13-15 12-51 0-25	22.2% 0.0% 72.7% 25.0% 0.0% 86.7% 23.5% 0.0%
NO. 1 50 2 3 11 0 4 13	Name Dylan Disu Ejike Oblinna Scotty Pippen Jr. Maxwell Evans Braclee Abort Saben Lee Jordan Wright Mathew Moyer	G	Min 34:03 26:22 29:25 34:01 13:48 32:40 19:39 04:35	FG M-A 2-13 1-1 3-6 1-9 0-1 4-12 1-6 0-3	9 (0-4) 3P MA 0-8 0-0 0-2 0-5 0-1 0-5 0-3 0-1	FT M-A 0-0 0-2 10-10 1-2 0-0 6-7 2-2 0-0	Ri 08 0 2 1 2 1 0 2 0	5 2 1 5 0 0 3	7 1 0 5 0	F0 pr 2 3 4 1 2 1 2	uls 1 2 9 1 0 7 2	TP 4 2 16 3 0 14 4 0	AS 0 0 1 1 0 0 1 0 0	TO 2 1 6 1 1 2 1 0	ST 1 3 2 0 0 1 0 0 0	Blo BS 2 0 0 0 0 0	0 0 3 0 2 1 1	+/- -21 -8 -15 -14 -12 -16 -10 -4	1 st FG% 3PT% FT% 2 nd FG% 3PT% FT% GM FG%	6-27 0-10 8-11 6-24 0-15 13-15 12-51	22.2% 0.0% 72.7% 25.0% 0.0% 86.7% 23.5%
NO. 1 50 2 3 11 0 4 13 55	Name Dylan Disu Ejike Obinna Scotty Pippen Jr. Maxwell Evans Braelee Albert Saben Lee Jordan Wright Mathew Moyer Otton Jankovic	G	Min 34:03 26:22 29:25 34:01 13:48 32:40 19:39	FG M-A 2-13 1-1 3-6 1-9 0-1 4-12 1-6	0 (0-4) 3P M-A 0-8 0-0 0-2 0-5 0-1 0-5 0-3	FT MA 0-0 0-2 10-10 1-2 0-0 6-7 2-2	Ri 08 0 2 1 2 1 0 2 0 1	5 2 1 5 0 0 3 0	7 1 0 5 0 1	Fo pr 2 3 4 1 2 1 2	uls 1 2 9 1 0 7	TP 4 2 16 3 0 14 4 0 2	AS 0 0 1 1 0 0 1	TO 2 1 6 1 1 2 1 0 0	ST 1 3 2 0 0 1 0	Blo as 2 0 0 0 0	0 0 3 0 2 1	-15 -14 -16 -10	1st FG% 3PT% FT% 2nd FG% 3PT% FT% GM FG% 3PT% FT%	6-27 0-10 8-11 6-24 0-15 13-15 12-51 0-25 21-26	22.2% 0.0% 72.7% 25.0% 0.0% 86.7% 23.5% 0.0% 80.8%
NO. 1 50 2 3 111 0 4 13 55 Tear	Name Dylan Disu Ejike Obinna Scotty Pippen Jr. Maxwell Evans Braclee Albert Saben Lee Jordan Wright Matthew Moyer Oten Jankovic	G	Min 34:03 26:22 29:25 34:01 13:48 32:40 19:39 04:35	FG MA 2-13 1-1 3-6 1-9 0-1 4-12 1-6 0-3 0-0	9 (0-4) 3P M-A 0-8 0-0 0-2 0-5 0-1 0-5 0-3 0-1 0-0	FT MA 0-0 0-2 10-10 1-2 0-0 6-7 2-2 0-0 2-3	Ri 0 2 1 2 1 0 2 0 1 3	5 2 1 5 0 0 3 0 0 1	7 1 0 5 0 1 4 4	F0 PF 2 3 4 1 2 1 2 1 0	uls FD 1 2 9 1 0 7 2 0 3	TP 4 2 16 3 0 14 4 0 2 0	AS 0 0 1 1 0 0 0 0 0 0	TO 2 1 6 1 1 2 1 0 0 3	ST 1 3 2 0 0 1 0 0 0	Blo ss 2 0 0 0 0 0 0	cks BA 1 0 0 3 0 2 1 1 1 0	-14 -12 -14 -12 -16 -10 -4 -5	1st FG% 3PT% FT% 2nd FG% 3PT% FT% GM FG% 3PT% FT%	6-27 0-10 8-11 6-24 0-15 13-15 12-51 0-25 21-26	22.2% 0.0% 72.7% 25.0% 0.0% 86.7% 23.5% 0.0% 80.8%
NO. 1 50 2 3 11 0 4 13 55	Name Dylan Disu Ejike Obinna Scotty Pippen Jr. Maxwell Evans Braclee Albert Saben Lee Jordan Wright Matthew Moyer Oten Jankovic	G	Min 34:03 26:22 29:25 34:01 13:48 32:40 19:39 04:35	FG MA 2-13 1-1 3-6 1-9 0-1 4-12 1-6 0-3 0-0	9 (0-4) 3P MA 0-8 0-0 0-2 0-5 0-1 0-5 0-3 0-1	FT MA 0-0 0-2 10-10 1-2 0-0 6-7 2-2 0-0 2-3	Ri 08 0 2 1 2 1 0 2 0 1	5 2 1 5 0 0 3 0 0 1	7 1 0 5 0 1	F0 PF 2 3 4 1 2 1 2 1 0	uls 1 2 9 1 0 7 2	TP 4 2 16 3 0 14 4 0 2	AS 0 0 1 1 0 0 1 0 0	TO 2 1 6 1 1 2 1 0 0	ST 1 3 2 0 0 1 0 0 0	Blo BS 2 0 0 0 0 0	0 0 3 0 2 1 1	+/- -21 -8 -15 -14 -12 -16 -10 -4	1st FG% 3PT% FT% 2nd FG% 3PT% FT% GM FG% 3PT% FT%	6-27 0-10 8-11 6-24 0-15 13-15 12-51 0-25 21-26	22.2% 0.0% 72.7% 25.0% 0.0% 88.7% 23.5% 0.0% 80.8%
NO. 1 50 2 3 111 0 4 13 55 Tear	Name Dylan Disu Ejike Obinna Scotty Pippen Jr. Maxwell Evans Braclee Albert Saben Lee Jordan Wright Matthew Moyer Oten Jankovic	G	Min 34:03 26:22 29:25 34:01 13:48 32:40 19:39 04:35	FG MA 2-13 1-1 3-6 1-9 0-1 4-12 1-6 0-3 0-0	9 (0-4) 3P M-A 0-8 0-0 0-2 0-5 0-1 0-5 0-3 0-1 0-0	FT MA 0-0 0-2 10-10 1-2 0-0 6-7 2-2 0-0 2-3	Ri 0 2 1 2 1 0 2 0 1 3	5 2 1 5 0 0 3 0 0 1	7 1 0 5 0 1 4 4	F0 PF 2 3 4 1 2 1 2 1 0	uls FD 1 2 9 1 0 7 2 0 3	TP 4 2 16 3 0 14 4 0 2 0	AS 0 0 1 1 0 0 1 0 0 3	TO 2 1 6 1 1 2 1 0 0 3	ST 1 3 2 0 0 1 0 0 0 7	Bio 85 2 0 0 0 0 0 0 0 0 0 0 0 0 0 0 0 0 0 0	cks nA 1 0 0 3 0 2 1 1 0 8	+/21 -8 -15 -14 -12 -16 -10 -4 -5	1st FG% 3PT% FT% 2nd FG% 3PT% FT% GM FG% 3PT% FT%	6-27 0-10 8-11 6-24 0-15 13-15 12-51 0-25 21-26	22.2% 0.0% 72.7% 25.0% 0.0% 86.7% 23.5% 0.0% 80.8%
NO. 1 50 2 3 111 0 4 13 55 Tear	Name Dylan Disu Ejike Obinna Scotty Pippen Jr. Maxwell Evans Braclee Albert Saben Lee Jordan Wright Matthew Moyer Oten Jankovic	G	Min 34:03 26:22 29:25 34:01 13:48 32:40 19:39 04:35	PG M-A 2-13 1-1 3-6 1-9 0-1 4-12 1-6 0-3 0-0 12-51	9 (0-4) 3P M-A 0-8 0-0 0-2 0-5 0-1 0-0 0-3 0-1 0-0 0-25	FT M-A 0-0 10-10 1-2 0-0 6-7 2-2 0-0 2-3	Ri 0 2 1 2 1 0 2 0 1 3	5 2 1 5 0 0 3 0 0 1 1 17	7 1 0 5 0 1 4 29	Fo pr 2 3 4 1 2 1 2 1 0	uls ro 1 2 9 1 0 7 2 0 3	TP 4 2 16 3 0 14 4 0 2 0 45	AS 0 0 0 1 1 0 0 0 0 3 Te	TO 2 1 6 1 1 2 1 0 0 3 17 sechn	ST 1 3 2 0 0 1 0 0 0 7 ical	Bio 2 0 0 0 0 0 0 0 0	s::N cks BA 1 0 0 3 0 2 1 1 0 8	+/21 -8 -15 -14 -12 -16 -10 -4 -5	1st FG% 3PT% FT% 2nd FG% 3PT% FT% GM FG% 3PT% FT%	6-27 0-10 8-11 6-24 0-15 13-15 12-51 0-25 21-26	22.2% 0.0% 72.7% 25.0% 0.0% 86.7% 23.5% 0.0% 80.8%
NO. 1 50 2 3 11 0 4 13 55 Tear	Name Dylan Disu Ejke Oblinna Scotty Pippen Jr. Maxwell Evans Braclee Albort Saben Lee Jordan Wright Mathew Moyer Cton Jankovic m	G G G	Min 34:03 26:22 29:25 34:01 13:48 32:40 19:39 04:35 06:27	2-13 1-1 3-6 1-9 0-1 4-12 1-6 0-3 0-0	0 (0-4) 3P M-A 0-8 0-0 0-2 0-5 0-1 0-0 0-2 0-5 0-1 0-0 0-2 0-5 0-1 0-0 0-2 0-5 0-1 0-0 0-1 0-0 0-1 0-0 0-0 0-0	FT MA 0-0 0-2 10-10 1-2 0-0 6-7 2-2 0-0 2-3 21-26	Ri 0 2 1 2 1 0 2 0 1 3	6box 5 2 1 5 0 0 3 0 0 1	7 1 0 5 0 1 4 29	Fo pr 2 3 4 1 2 1 2 1 0	uls ro 1 2 9 1 0 7 2 0 3	TP 4 2 16 3 0 14 4 0 2 0 45	AS 0 0 1 1 0 0 0 1 0 0 0 0 0 0 0 0 0 0 0	TO 2 1 6 1 1 2 1 0 0 3 17 echn	ST 1 3 2 0 0 1 0 0 7 ical	Blo as 2 0 0 0 0 0 0 0 0 0 0 0 Four corin	cks nA 1 0 0 3 0 2 1 1 0 0 8 8 8 8 8	+/21 -8 -15 -14 -12 -16 -10 -4 -5	1st FG% 3PT% FT% 2nd FG% 3PT% FT% GM FG% 3PT% FT%	6-27 0-10 8-11 6-24 0-15 13-15 12-51 0-25 21-26	22.2% 0.0% 72.7% 25.0% 0.0% 86.7% 23.5% 0.0% 80.8%
NO. 1 50 2 3 11 0 4 13 55 Tear	whiti- 45 Name Dyan Disu Ejiko Chirna Scotty Pippen Jr. Maxwell Evans Bradee Albert Saben Lee Jordan Wiept Matthew Meyer Oten Jarkovic matthewise Is	C G G G G	Min 34:03 26:22 29:25 34:01 13:48 32:40 19:39 04:35 06:27	2-13 1-1 3-6 1-9 0-1 4-12 1-6 0-3 0-0 12-51	9 (0-4) 3P M-A 0-8 0-0 0-2 0-5 0-1 0-0 0-3 0-1 0-0 0-25	FT MA 0-0 0-2 10-10 1-2 0-0 6-7 2-2 0-0 2-3 21-26 s from	Ri 0 2 1 2 1 0 2 0 1 3	5 2 1 5 0 0 3 0 0 1 1 17	101 5 4 2 7 1 0 5 0 1 4 29 N V	Fo pr 2 3 4 1 2 1 2 1 0	uls FD 1 2 9 1 0 7 2 0 3	TP 4 2 16 3 0 14 4 0 2 0 45	AS 0 0 0 1 1 0 0 0 3 To by F 1st	TO 2 1 6 1 1 2 1 0 0 3 17 sechn	1 3 2 0 0 1 0 0 0 7 kcal	Bio	cks nA 1 0 0 3 0 2 1 1 0 0 8 8 8 8 8	+/21 -8 -15 -14 -12 -16 -10 -4 -5	1st FG% 3PT% FT% 2nd FG% 3PT% FT% GM FG% 3PT% FT%	6-27 0-10 8-11 6-24 0-15 13-15 12-51 0-25 21-26	22.2% 0.0% 72.7% 25.0% 0.0% 86.7% 23.5% 0.0% 80.8%
/and NO. 1 50 2 3 11 0 4 13 55 Tear Tota Bigg	withit - 45 Name Dyan Disu Ejiko Obina Ejiko Obina Ejiko Obina Eziko Abert Saben Leo Jordan Wight Matthew Moyer Chon Jarkovic TEN gest lead 22 (20 ⁴⁰ 3.2	C G G G G	Min 34:03 26:22 29:25 34:01 13:48 32:40 19:39 04:35 05:27	PG MA 2-13 1-1 3-6 1-9 0-1 4-12 1-6 0-3 0-0 12-51	0 (0-4) 3P MA 0-8 0-0 0-2 0-5 0-1 0-0 0-2 0-5 0-1 0-0 0-2 0-2 0-7 0-7 0-7 0-7 0-7 0-7 0-7 0-7	FT MA 0-0 0-2 10-10 1-2 0-0 6-7 2-2 0-0 2-3 21-26 s from	Record 0 2 1 2 1 0 2 0 1 3 12	8 DR 5 2 1 5 0 0 0 3 0 0 1 1 17 TE	101 5 4 2 7 1 0 5 0 1 4 29 NN V.	Fo pr 2 3 4 1 2 1 1 0 16	uls FD 1 2 9 1 0 7 2 0 3	TP 4 2 16 3 0 14 4 0 2 0 45	AS 0 0 1 1 0 0 0 1 0 0 0 0 0 0 0 0 0 0 0	TO 2 1 6 1 1 2 1 0 0 3 17 echn	1 3 2 0 0 1 0 0 0 7 kcal	Blo as 2 0 0 0 0 0 0 0 0 0 0 0 Four corin	cks nA 1 0 0 3 0 2 1 1 0 0 8 8 8 8 8	+/21 -8 -15 -14 -12 -16 -10 -4 -5	1st FG% 3PT% FT% 2nd FG% 3PT% FT% GM FG% 3PT% FT%	6-27 0-10 8-11 6-24 0-15 13-15 12-51 0-25 21-26	22.2% 0.0% 72.7% 25.0% 0.0% 86.7% 23.5% 0.0% 80.8%
/and NO. 1 50 2 3 11 0 4 13 55 Tear Tota	whitii - 45 Name Dyan Disu Ejke China Enabed Abert Saben Lee Jordan Wright Mathew Moyer Chon Jankovic TEN 22 [27]*3 55 Soring Ralm JUS \$5 Soring Ralm JUS	G G G G	Min 34:03 26:22 29:25 34:01 13:48 32:40 19:39 04:35 05:27	PG MA 2-13 1-1 3-6 1-9 0-1 12-51 N 9:07)	9 (6-4) 3P M-A 0-8 0-0 0-2 0-5 0-1 0-0 0-25 Point Turno Paint Second	FT 8-A 0-0 0-2 10-10 1-2 0-0 6-7 2-2 0-0 2-3 21-26	Record 0 2 1 2 1 0 2 0 1 3 12	5 2 1 5 0 0 3 0 0 1 1 17	10 5 4 2 2 7 1 0 5 0 1 1 4 29 NN VA	Fo pr 2 3 4 1 2 1 2 1 0 16	uls ro 1 2 9 1 0 7 2 0 3	TP 4 2 16 3 0 14 4 0 2 0 45	AS 0 0 0 1 1 0 0 0 3 To by F 1st	TO 2 1 6 1 1 2 1 0 0 3 17 sechn	ST 1 3 2 0 0 1 0 0 0 7 1 local di Se id 5	Bio	cks nA 1 0 0 3 0 2 1 1 0 0 8 8 8 8 8	+/- -21 -8 -15 -14 -12 -16 -10 -4 -5	1st FG% 3PT% FT% 2nd FG% 3PT% FT% GM FG% 3PT% FT%	6-27 0-10 8-11 6-24 0-15 13-15 12-51 0-25 21-26	22.2% 0.0% 72.7% 25.0% 0.0% 88.7% 23.5% 0.0%

- A dominant defensive effort and a 21-5 run to begin the second half allowed the Tennessee basketball team to push past Vanderbilt, 66-45, on Jan. 18, 2020, inside
- Remoral Gym.

 The Vols held Vanderbilt to an 0-25 night from 3-point range. It was the first time since the 3-point shot was introduced in the 1986-87 season (spanning 1,080 games) that the
- Commodores failed to knock down at least one 3-point attempt.

 Senior **Jordan Bowden** led the Tennessee offense, finishing with 21 points while shooting 7-of-11 from the field and 7-of-8 from the foul line.
- Juniors John Fulkerson and Yves Pons each added 12 points for the Vols
- Fulkerson also pulled down eight rebounds, while Pons rejected four shot attempts, marking his fifth consecutive multi-block game.
- Freshman Josiah-Jordan James also was tough on the boards for the Big Orange, grabbing a game-high nine rebounds. James also dished off a game-high five assists.

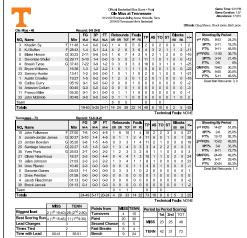
 • Both offenses started slow, with the squads shooting a combined 37 percent (7-of-19) from the field in the contest's opening eight minutes, good for a 9-9 score line.
- Shortly after the under-12 media timeout, Vanderbilt took a 13-11 lead. But over the next four minutes, the Vols locked down the Commodores defensively and used a 10-0 run to take a 21-13 lead with just more than six minutes remaining in the first half.

 • Vanderbilt responded to the Vols' run with a 7-0 spurt of its own to close the opening
- half. However, UT held onto a slim 21-20 lead heading into the locker room
- nam. Notweet, O'l neith of which a similar you had neading into the locker footh.

 Out of the break, Tennessee broke things open with a 10-0 run, during which eight points came inside the paint, to increase its lead to 31-20.

 As the half wore on, the Vols continued to stretch their lead and their run to begin the
- second half, taking a 42-25 lead with 1224 remaining in the contest.

 During the game's final 10 minutes, Tennessee continued to stifle the Vanderbilt offense while maintaining its efficient shooting mark on the other side of the floor, increasing its lead to as many as 22 points.
- Tennessee's win gave Bowden—UT's lone active senior—a perfect 4-0 career record in Vanderbilt's Memorial Gym.
- With



- A dominant offensive performance, highlighted by John Fulkerson's double-double resulted in a Tennessee 73-48 victory over Ole Miss on Jan. 21, 2020, at Thompson-Boling Arena. The win marked **Rick Barnes**' 100th victory as Tennessee's head coach.

 • Fulkerson had a hot hand from the start Tuesday, scoring 16 points alone in the first
- half--giving him the highest-scoring half of his career. The Kingsport native finished with a career-high 18 points, and 10 rebounds gave him his third career double-double.

 Freshman Josiah-Jordan James surpassed his season scoring average and concluded
- the evening with 11 points and a game-high six assists.
- Tennessee was dominant during the first half. Ole Miss head coach **Kermit Davis** called two timeouts to try and squelch UT's momentum, but the Vols-aided by 11 points off turnovers-maintained a double-digit lead for the final 10 minutes of the half.
- The first half closed with Ole Miss scoreless for the final three minutes. After shooting
- just 23 percent, the Rebels trailed, 42-23, at the break.

 Recently granted eligibility by the NCAA, redshirt freshman big man **Uros Plavsic** received a warm welcome from a crowd of 17,031 in Thompson-Boling Arena. Plavsic netted four points in nearly 11 minutes off the bench in his home debut.



Despite a career-high 24 points from junior Yves Pons and a third double-double in five games from junior John Fulkerson, solid late free-throw shooting led third-ranked Kansas

1st 2nd TOT TEN 30 38 68

- pants Tennessee, 74-68, on Jan. 25, 2020, at historic Allen Fieldhouse.

 The matchup was part of the 2020 Big 12/SEC Challenge.

 Pons's 24 points were the most points scored by a Vol in UT's all-time series with Kansas. He finished the afternoon 8-of-14 from the field and 6-of-7 from the free-throw line
- Fullkerson's 12 rebounds were both a career-high and the most-ever by a Tennessee player against Kansas. He added 15 points to his ledger to finish with a double-double.
 Vols senior Jordan Bowden also had an effective evening for the Vols, scoring 19
- noints—all after halftime—to lead UT's second-half charge.
- Freshman **Santiago Vescovi** added nine points, five rebounds, three assists and no turnovers.
- A slow start for both squads through the opening 10 minutes saw the Javhawks build an early 11-9 advantage despite the teams combining for a 36-percent shooting mark from the field (9-of-25).
- Over the next two minutes, the Vols broke open a 12-2 run, knocking down four consecutive field goals—spearheaded by two 3-point baskets from Pons—to take a 20-13
- lead with 8:02 remaining in the opening half.

 The Jayhawks responded, outscoring UT 13-6 over the next four minutes to knot the score at 26-26.
- In the closing minutes of the opening frame. Kansas established its largest lead of the afternoon, holding a 37-30 advantage as the teams headed into the locker room.

 Out of the break, an evenly matched start to the second half saw Kansas hold on to its
- seven-point advantage as both squads went bucket-for-bucket to increase the score line
- 49-42, in favor of the Jayhawks at the under-16 media timeout.
 As the second half wore on, the Vols held steady against the Kansas attack, knocking their deficit to just six points as the Jayhawks led 62-56 with less than eight minutes.
- In the game's final minutes, the Vols fought incredibly hard, knocking KU's lead to as few as three points. However, solid free-throw shooting from Kansas cemented the outcome.

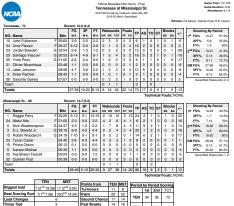
Texas ASM - 63			Re	cord: 1	10-9 (4-	39												unu	BB: N9	at resmost,	Byron Jar	NE, PEO P
NO. Name			Min	FG	3P M-A	FT M-4		bou	nds	Fo		TP	AS	то	ST	Blo	cks 84	+/-		Shooti FG%	ng By P 9-29	eriod 31.05
5 Emanue		F	35:28	2-6	0-1	3-7	4	8	12	0	5	7	G	3	2	0	3	1	1994	39T%	3-13	23.19
32 Josh No			20:46	1-1	0-0	2-2	2	3	5	4	1	4	1	2	0	1	0	6	Ш	FT%	4-7	57.19
1 Savion F			35:28	2-11	0-4	3-5	2	4	6	4	4	7	3	2	0	ó	1	6	200	FG%	8-27	29.65
11 Wendell			32:49	5.20	4.14	9.9	1	0	1	3	5	23	1	2	2	0	2	11	^	3PT%	4-13	30.89
20 Andre G			28:49	4-7	1-2	0-0	0	2	2	0	0	9	4	3	0	0	1	-5	Ш	FT%	18-22	81,89
3 Queston			22:02	3.9	2.4	3.4	0	1	1	5	5	11	1	1	4	0	2	4	GN	FG%	17-56	30.49
35 Yavuz G			03:51	0-0	0-0	0-0	0	0	0	0	0	0	0	ò	0	ň	0	0	Ш	3PT%	7-26	26,99
15 Jonathan			17:19	0-1	0-0	2-2	7	0	7	1	2	2	0	1	0	1	0	-1	Ш	FT%	22-29	75.99
31 Luke Mc			01:27	0-0	0-0	0-0	0	0	ó	0	0	0	0	ò	0	ó	0	0		Dead	Bed Reta	ounds:5,
21 Zach Wa			02:03	0-1	0-1	0-0	0	0	0	0	0	0	0	0	0	0	1	3				
Team	iron	-	02.00	0.0	0.1	00	7	5	12	-	-	0	-	0	-			10				
Totals				47.00	7.00	22-29	23			17	22	63	7	14	8	2	10	5				
					1.20	22.20	200	_		-	_	.00										
onnomon 69			_	sont:						-	_							ONE				
ennessee - 58		_	R	cord:				bou	inds	Fo			т	echr	ical		is: N	ONE	_	Shooti	ng By P	eriod
			Ri		2-8 (4	3)	Re	bou		Fo		TP	т		ical	Fou	is: N			Shooti FG%	ng By P 10-20	
	kerson	F		FG	2-8 (4- 3P	3) FT	Re		inds	Fo	uts		т	echr	ical	Fou	ts: N	ONE		FG% 3PT%	10-20 3-11	50,09 27,39
NO. Name 10 John Fu			Min	FG M-A	28 (4 3P M-A	FT M-A	Re	DR	inds TOT	Fo	u t is RD	TP	AS	TO	ST	Fou Blo BS	cks BA	ONE	şat	FG% 3PT% FT%	10-20	50,09 27,39 259
NO. Name 10 John Fu	ordan James	G	Min 35:36	FG M-A	2-8 (4- 3P M-A	3) FT M-A	Re OR	DR 4	nds TOT 7	Fo PF	ues PO	TP 15	AS 1	TO 1	ST 0 2 1	Blo BS	cks BA	#/• 0 4 -8	şat	FG% 3PT% FT% FG%	10-20 3-11 1-4 11-25	50,09 27,39 259 44,09
NO. Name 10 John Ful 5 Josiah-J	ordan James owden	G	Min 35:36 23:13	FG M A 7.9 3.5	28 (4 3P M-A 0-0 1-3	3) FT M-A 1-2 0-0	Re OR 3	DR 4 3	nds TOT 7 3	Fo PF 4 5	RD 6	TP 15 7	AS 1 2	TO 1 4	ST 0 2	Blo BS 1	cks BA 0	#/• 0 4	şat	FG% 3PT% FT% FG% 3PT%	10-20 3-11 1-4 11-25 3-11	50.09 27.39 259 44.09 27.39
NO. Name 10 John Ful 5 Josiah J 23 Jordan E	ordan James owden Vescovi	G	Min 35:36 23:13 35:47	FG MA 7.9 3.5 4.12	28 (4 3P M-A 0-0 1-3 1-7	FT M-A 1-2 0-0 4-7	Re OR 3 0	4 3 3	ror 7 3 3	Fo PF 4 5	FD 6 0 5	TP 15 7 13	AS 1 2 2	TO 1 4 3	ST 0 2 1	Blo BS 1 1 0	eks BA 0 0	#/• 0 4 -8	şat 2nc	FG% 3PT% FT% FG% 3PT% FT%	10-20 3-11 1-4 11-25 3-11 9-11	50.09 27.39 259 44.09 27.39 81.89
NO. Name 10 John Ful 5 Josiah-J 23 Jordan E 25 Santiago	ordan James owden Vescovi	GGGG	Min 35:36 23:13 35:47 36:36	FG M A 7 9 3 5 4 12 2 9	28 (4 3P MA 0-0 1-3 1-7 1-6	FT M-A 1-2 0-0 4-7 5-6	Re OR 3 0 0	4 3 3 0	ror 7 3 3	Fo PF 4 5 3	0 6 0 5 4	TP 15 7 13 10	1 2 2 6	TO 1 4 3 2	ST 0 2 1 2	Blo BS 1 1 0 0	eks BA 0 0 0 2	0 4 8 3	şat 2nc	FG% 3PT% FT% FG% 3PT% FT%	10-20 3-11 1-4 11-25 3-11 9-11 21-45	50,09 27,39 259 44,09 27,39 81,89 46,79
NO. Name 10 John Ful 5 Josiah-J 23 Jordan E 25 Santiago 35 Yves Po	ordan James owden Vescovi na nnson	G G G	Min 35:36 23:13 35:47 36:36 35:54	FG MA 7.9 3.5 4.12 2.9 4.8	2-8 (4 3P M-A 0-0 1-3 1-7 1-6 2-4	FT M-A 1-2 0-0 4-7 5-6 0-0	Re 0R 3 0 0 0	9 4 3 3 0 3	7 3 3 0 3	Fo PF 4 5 3 3	80 6 0 5 4 2	TP 15 7 13 10	AS 1 2 2 6 3	TO 1 4 3 2 1	ST 0 2 1 2 0	Blo BS 1 1 0 0 2	cks BA 0 0 0 2 0	0 4 8 3 13	şat 2nc	FG% 3PT% FG% 3PT% FG% 3PT%	10-20 3-11 1-4 11-25 3-11 9-11 21-45 6-22	50,09 27,39 259 44,09 27,39 81,89 46,79 27,39
NO. Name 10 John Ful 5 Josiah-J 23 Jordan E 25 Santiage 35 Yves Po 13 Jalen Jo	ordan James owden Vescovi ns nnson kamhoua	GGG	Min 35:36 23:13 35:47 36:36 35:54 22:10	FG MA 7.9 3.5 4.12 2.9 4.8 1.2	2.8 (4 3P M-A 0.0 1.3 1.7 1.6 2.4 1.2	3) FT M-A 1-2 0-0 4-7 5-6 0-0 0-0	Re 08 3 0 0 0 0	9 4 3 3 0 3 1	7 3 3 0 3	Fo PF 4 5 3 3 0 4	6 0 5 4 2	TP 15 7 13 10 10	1 2 2 6 3 1	TO 1 4 3 2 1 1 1	ST 0 2 1 2 0 0	Blo BS 1 1 0 0 2 3	0 0 0 2 0 0	0 4 8 3 13 6	şat 2nc	FG% 3PT% FG% 3PT% FF% 1FG% 3PT% FT%	10-20 3-11 1-4 11-25 3-11 9-11 21-45 6-22 10-15	50,09 27,39 289 44,09 27,39 81,89 46,79 27,39 66,79
NO. Name 10 John Ful 5 Josiah J 23 Jordan E 25 Santiago 35 Yves Po 13 Jelen Jo 21 Qivier N 34 Uros Ple	ordan James owden Vescovi ns nnson kamhoua	GGG	Min 35:36 23:13 35:47 36:36 35:54 22:10 08:52	7-9 3-5 4-12 2-9 4-8 1-2 0-0	28 (4 3P MA 0-0 1-3 1-7 1-6 2-4 1-2 0-0 0-0	3) FT M-A 1-2 0-0 4-7 5-6 0-0 0-0 0-0	Re 0R 3 0 0 0 0 0 0 0 1	9 3 3 0 3 1 2	7 3 3 0 3 1 2 0	Fo PF 4 5 3 3 0 4 2	6 0 5 4 2 0 0	TP 15 7 13 10 10 3 0	AS 1 2 6 3 1 0	TO 1 4 3 2 1 1 0	ST 0 2 1 2 0 0 0	Blo BS 1 1 0 0 2 3 3	0 0 0 0 0 0 0 0 0 0 0 0 0 0 0 0 0 0 0	0 4 8 3 13 6	şat 2nc	FG% 3PT% FG% 3PT% FF% 1FG% 3PT% FT%	10-20 3-11 1-4 11-25 3-11 9-11 21-45 6-22 10-15	50,09 27,39 289 44,09 27,39 81,89 46,79 27,39 66,79
NO. Name 10 John Ful 5 Josiah J 23 Jordan E 25 Santiago 35 Yves Po 13 Jelen Jo 21 Qivier N 34 Uros Ple	ordan James owden Vescovi ns nnson kamhoua	GGG	Min 35:36 23:13 35:47 36:36 35:54 22:10 08:52	7-9 3-5 4-12 2-9 4-8 1-2 0-0	28 (4 3P MA 0-0 1-3 1-7 1-6 2-4 1-2 0-0 0-0	3) FT M-A 1-2 0-0 4-7 5-6 0-0 0-0	Re 0R 3 0 0 0 0 0 0 0 1	9 3 3 0 3 1 2 0	7 3 3 0 3 1 2 0	Fo 9F 4 5 3 3 0 4 2	6 0 5 4 2 0 0	TP 15 7 13 10 10 3 0	AS 1 2 2 8 3 1 0 0 0	TO 1 4 3 2 1 1 0 0 1 13	ST 0 2 1 2 0 0 0 0 0	Blo BS 1 1 0 0 2 3 3 0 10	6: N cks BA 0 0 0 2 0 0 0 0	0 4 8 3 13 6 1 0	şat 2nc	FG% 3PT% FG% 3PT% FF% 1FG% 3PT% FT%	10-20 3-11 1-4 11-25 3-11 9-11 21-45 6-22 10-15	eriod 50,09 27,39 259 44,09 27,39 81,89 46,79 27,39 66,79 ounds: 1,
NO. Name 10 John Ful 5 Josiah J 23 Jordan E 25 Santiago 35 Yves Po 13 Jelen Jo 21 Qivier N 34 Uros Ple	ordan James owden Vescovi ns nnson kamhoua	GGG	Min 35:36 23:13 35:47 36:36 35:54 22:10 08:52	FG MA 7-9 3-5 4-12 2-9 4-8 1-2 0-0 0-0	28 (4 3P MA 0-0 1-3 1-7 1-6 2-4 1-2 0-0 0-0	3) FT M-A 1-2 0-0 4-7 5-6 0-0 0-0 0-0	Re 0R 3 0 0 0 0 0 0 0 1	9 3 3 0 3 1 2 0 1	7 3 3 0 3 1 2 0	Fo PF 4 5 3 3 0 4 2	6 0 5 4 2 0 0	TP 15 7 13 10 10 3 0 0	AS 1 2 2 8 3 1 0 0 0	TO 1 4 3 2 1 1 0 0	ST 0 2 1 2 0 0 0 0 0	Blo BS 1 1 0 0 2 3 3 0 10	6: N cks BA 0 0 0 2 0 0 0 0	0 4 8 3 13 6 1 0	şat 2nc	FG% 3PT% FG% 3PT% FF% 1FG% 3PT% FT%	10-20 3-11 1-4 11-25 3-11 9-11 21-45 6-22 10-15	50,09 27,39 289 44,09 27,39 81,89 46,79 27,39 66,79
NO. Name 10 John Ful 5 Josiah J 23 Jordan E 25 Santiago 35 Yves Po 13 Jelen Jo 21 Qivier N 34 Uros Ple	ordan James owden Vescovi ns nnson kamhoua	GGG	Min 35:36 23:13 35:47 36:36 35:54 22:10 08:52	FG M-A 7-9 3-8 4-12 2-9 4-8 1-2 0-0 0-0 21-45	2.8 (4 3P M-A 0.0 1.3 1.7 1.6 2.4 1.2 0.0 0.0	3) FT M-A 1-2 0-0 4-7 5-6 0-0 0-0 0-0 10-15	Re 0R 3 0 0 0 0 0 0 0 1	0R 4 3 3 0 3 1 2 0 1 17	7 3 3 0 3 1 2 0 2 21	Fo PF 4 5 3 3 0 4 2 1 1 22	6 0 5 4 2 0 0	TP 15 7 13 10 10 3 0 0 0	AS 1 2 2 6 3 1 0 0 15 T	TO 1 4 3 2 1 1 0 0 1 13 echr	ST 0 2 1 2 0 0 0 0 5 iics	Blo BS 1 1 0 0 2 3 3 0 0 Four	6: N 6: S 6: S 0 0 0 0 0 0 0 0 0 0 0 0 0	0 4 8 3 13 6 1 0	şat 2nc	FG% 3PT% FG% 3PT% FF% 1FG% 3PT% FT%	10-20 3-11 1-4 11-25 3-11 9-11 21-45 6-22 10-15	50,09 27,39 289 44,09 27,39 81,89 46,79 27,39 66,79
NO. Name 10 John Ful 5 Josish-J 23 Jordan E 25 Santiage 35 Yves Po 13 Jalen Jo 21 Olivier N 34 Uros Pts Team Totalis	ordan James owden Vescovi 18 nnson kamhoua vsic	G G G G	Min 35:36 23:13 35:47 36:36 35:54 22:10 06:52 01:52	FG M-A 7-9 3-5 4-12 2-9 4-8 1-2 0-0 0-0	2-8 (4- 3P M-A 0-0 1-3 1-7 1-6 2-4 1-2 0-0 0-0 6-22	3) FT M-A 1-2 0-0 4-7 5-6 0-0 0-0 0-0 10-15	Re 0R 3 0 0 0 0 0 0 0 1	0R 4 3 3 0 3 1 2 0 1 17	7 3 3 0 3 1 2 0 2 21	Fo PF 4 5 3 3 0 4 2 1 1 22	6 0 5 4 2 0 0	TP 15 7 13 10 10 3 0 0 0 58	AS 1 2 2 6 3 1 0 0 15 T	TO 1 4 3 2 1 1 0 0 1 13	ST 0 2 1 2 0 0 0 0 5 iical	Bio BS 1 1 0 0 2 3 3 0 Four Four ISo	ES: N Clos BA 0 0 0 2 0 0 0 0 0 0 0 0 0	0 4 8 3 13 6 1 0	şat 2nc	FG% 3PT% FG% 3PT% FF% 1FG% 3PT% FT%	10-20 3-11 1-4 11-25 3-11 9-11 21-45 6-22 10-15	50,09 27,39 289 44,09 27,39 81,89 46,79 27,39 66,79
5 Josiah-J 23 Jordan E 25 Santiago 35 Yves Po 13 Jalen Jo 21 Olivier N	owden James owden Vescovi 16 18 18 18 18 18 18 18 18 18 18 18 18 18	G G G G	Min 35:36 23:13 35:47 36:36 35:54 22:10 08:52 01:52 TENI	FG M-A 7-9 3-5 4-12 2-9 4-8 1-2 0-0 0-0 21-45	2.8 (4 3P M-A 0.0 1.3 1.7 1.6 2.4 1.2 0.0 0.0	3) FT M-A 1-2 0-0 4-7 5-6 0-0 0-0 0-0 10-15	Re 0R 3 0 0 0 0 0 0 0 1	0R 4 3 3 0 3 1 2 0 1 17	7 3 3 0 3 1 2 0 2 21	Fo PF 4 5 3 3 0 4 2 1 1 22	6 0 5 4 2 0 0	TP 15 7 13 10 10 3 0 0 0 58	AS 1 2 2 6 3 1 0 0 15 T	TO 1 4 3 2 1 1 0 0 1 13	ST 0 2 1 2 0 0 0 0 5 iics	Bio BS 1 1 0 0 2 3 3 0 Four Four ISo	6: N 6: S 6: S 0 0 0 0 0 0 0 0 0 0 0 0 0	0 4 8 3 13 6 1 0	şat 2nc	FG% 3PT% FG% 3PT% FF% 1FG% 3PT% FT%	10-20 3-11 1-4 11-25 3-11 9-11 21-45 6-22 10-15	50,09 27,39 289 44,09 27,39 81,89 46,79 27,39 66,79

- Despite four Vols scoring in double figures, Tennessee fell to Texas A&M, 63-58, on Jan. 28, 2020, in Thompson-Boling Arena. The contest featured seven lead changes and 10 blocks by UT.
- Junior John Fulkerson led the Vols with 15 points and a team-high six rebounds. It
 marked the sixth time in seven games that Fulkerson has scored in double digits. Senior Jordan Bowden was right behind him with 13, followed by Yves Pons and Santiago
- Vescovi, who each scored 10.

 The Aggies were paced by freshman Wendell Mitchell, who recorded 23 points on the night. The Big Orange held Texas A&M to a 30.4 percent shooting percentage and forced 14 turnovers, but the Aggies' 46-21 advantage in rebounding and 16 second-chance points were enough for them to overcome any offensive shortcomings.

 • Both teams started slow offensively, but Tennessee went on a 5-0 run to gain its largest
- lead of the opening half at 14-6. The Aggies then went on an 8-0 run to tie the game at 14-14, but the Vols responded with back-to-back dunks from Pons and James to put the
- Big Orange up by four, 18-14.

 But A&M closed the first half strong and managed to take a 25-24 lead into the break The Big Orange scored the first eight points of the second half with three free throws from Vescovi, a 3-pointer from Pons and a lay-in from Fulkerson to put Tennessee on top again, 32-25.
- Fulkerson scored the next seven points for UT, but the Aggies kept things close
- Texas A&M went on their second 8-0 run of the night later in the second half, taking the lead, 40-39, with slightly more than 10 minutes left to play. Bowden ended a UT scoring drought with a momentum-shifting dunk, giving Tennessee the lead back yet again.
- With less than a minute left in regulation, Bowden delivered a clutch 3-pointer, tying the game at 53-53.
- But the Aggies responded with a triple of their own when Mitchell hit from beyond the arc--a shot that proved to be the game-winner.

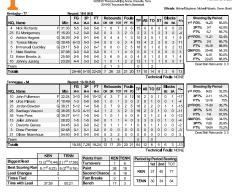


- Despite a season-high 16 points from freshman Uros Plavsic and a career-high 13 points from junior Jalen Johnson, Tennessee fell, 86-73, at Mississippi State on Feb. 1, 2020, in Starkville.
- For the first time in program history, Tennessee started a lineup featuring four different nationalities (American, French, Serbian and Uruguayan).
 The Bulldogs were paced by Reggie Perry and D.J. Stewart Jr. who finished with 24
- and 20 points respectively.
- The Vols were led by career-best scoring outputs from Plavsic and Johnson, along with freshman Santiago Vescovi, who scored 16 of his own.
 Tennessee senior Jordan Bowden scored all 12 of his points in the second half.
- A balanced opening 12 minutes that saw five different Vols (and five different nationalities) pen their names on the score sheet, and a 12-4 run spanning a period of five minutes gave UT a 21-17 lead at the under-eight media timeout.
- Mississippi State responded with six straight points before the Orange & White used a
- 13-5 run to close the half and head into the locker room with a 34-28 advantage.

 Out of the break, the Bulldogs came out firing, taking a 45-40 lead less than six minutes into the half. Their charge was spearheaded by a 10-0 run over two minutes.
- Over the next six minutes, MSU continued to control the game, stretching its lead to
- 63-52 with 7:50 remaining.

 MSU stifled each of UT's late comeback bids, increasing its lead to as many as 17 points to cement the final score and close the afternoon

							i Baski													BBC / 331 PNA
					Te	nne	essec	at	Mis	sis	sipp	i St								ration: 2:02
NCAA					02/0		Humph					le, MS							Attend	ance: 0,113
11000							2019-2	2 Mer	n's Do	sket	led									
Tennessee - 73		р.	cord: 1	0.04.0												Ott	icials: I	Pat Adams, Olan	dis Poole,	R.E. Clybum
Territoria - 73			FG	3P	FT	De	houn	de	For	-				_	Blo	-be		Chaoti	na By Pı	wind
NO. Name		Min	M-A	M-A	M-A			OT	PF		TP	AS	TO	ST	BIO BS	DA	+/-	at FO%	14-27	51.9%
10 John Fulkers	on E	29:00	2.9	0.0	2.2	2	3	5	4	2	6	-	0	1	0	1	.5	3PT%	5.0	55.8%
34 Hrns Playsin		29:00	6.12	0-0	4.6		1					1						SPT%	1.2	50%
23 Jordan Rown		33:54	5.8	1.3	1.2	2	2	3	3	4	16	2	0	0	0	0	3			
													2					2 nd FG%	13-31	41.9%
25 Santiago Ves 35 Yves Pons	icovi G	30:53	6-14	4-9	0-1	1		4	3	2	16	5	3	1	0	1	-10	3PT%	5-13	38.5%
21 Olivier Nicam		31:00	1.1	2-4	0.0	0		3	3	2	6			0		0	-17	FT%	8-11	72.7%
				0-0					2			0	0		0		-8	GM FG%	27-58	46.6%
13 Jalen Johnson 3 Drew Pember		28:58 08:43	4-7	3-6	0.0	1	2	3	3	1	13	5	0	4	0	0	-9	3PT%	10-22	45.5%
									0				0		0	0		FT%	9-13	69.2%
00 Davonte Gai	nes	07:07	0.0	0-0	0.0	0	2	2	1	0	0	0	0	0	0	0	5	Dead	Ball Rebo	unds: 0, 0
Team						0	1	1			0		0		_					
Totals			27-58	10-22	9-13	8	16	24	22	14	73	17	6	6	1	3	-13			
												Te	echn	ical	Foul	s::N	ONE			
Mississippi St 86		Re	cord: 14	1-7 (5-3)																
			FG	3Р	FT	R	hour	ıds	Fo	uls	TP	ΔS	TO	ST	Ric	cks		Shooti	na By Pı	riod
NO Name		Min	M-A	M-A	15.4	oe	ne :	TOT	pr	m	TP	AS	то	ST	ps.	BA	+/-	at FON	10.23	49.5%
1 Reggie Perry	, F	32-29	6:12	0.1	12:15	2	10	12	3	10	24	2	1	0	1	0	22	3PT%	1.7	14 3%
24 Abdul Ado	F	21:05	2.3	0.0	2.2	4	2	6	4	1	6	2	1	0	0	0	16	FT%	7.10	70%
Nick Weather	esnoon G	34:37	4.5	1.2	2-2	1	7	8	4	3	11	9	2	1	1	0	13	and FON	18,26	69.2%
3 D.J. Stewart		38:16	6.9	4.5	4.4	2	2	4	2	4	20	1	2	0	0	0	16	3PT%	4.5	80.0%
12 Robert Wood			7-10	0.1	0.1	0	2	2	0	1	14	0	2	1	1	0	17	FT%	18-20	90%
23 Tyson Carte		24:45	2.8	0.3	4.4	0	3	3	1	2	8	2	0	0	0	1	1	OM FON	28.49	57.1%
15 Prince Ordure		05:12	0.1	0.0	0.0	0	0	0	'n	0	0	n	0	0	0	0	.9	3PT%	5.12	41 7%
5 Iverson Molin	201	05:35	1.1	0.0	0.0	0	0	0	0	0	2	0	0	0	0	0	-4	FT%	25,30	83.3%
22 KeyShawn F		03:04	0.0	0.0	1.2	0	0	0	0	1	1	0	0	0	0	0	-5			unds: 1. 0
32 Quinten Post		00:38	0.0	0.0	0.0	0	0	0	0	0	0	0	0	0	0	0	-2	Deau	Mail Preside	unus. 1, 0
Team						0	1	1	Ť	Ť	0	Ť	0	r	_	_	_			
Totals			28-49	5-12	25-30	9	27	36	14	22	86	16	8	2	3	1	13			
						_			_			Te	echn	ical	Foul	s::N	ONE			
	TEN	MS	T.	_																
Biggest lead	7 (2 nd 19:39)	17 (2 ^{nc}	la-an		s fron	1	TEI		IST	Р	erio				Scor					
Best Scoring Ru		10(2 nd		Turn			11		8	ᄔ		1:	st 2	2nd	TC	T				
Lead Changes		10(2"	14.24)		nd Ch	300			14	Ш	TEN	3	4	39	73	8				
Times Tied		3			Break:		14		16	l٢		+	+		Н	\dashv				
Time with Lead	12:29	25:	32	Benc	h	_	17		11	ш	MST	2	В	58	88	5				
		_	_	_		_			_		_			_	_	_				



- Tennessee had no answer for 15th-ranked Kentucky on Feb. 8, 2020, falling to the Wildcats, 77-64, at Thompson-Boling Arena,
- In his first-ever taste of the heated border rivalry, freshman **Santiago Vescovi** led the Vols offensively, tying his career-high for points with 18.

 Senior **Jordan Bowden** and junior **John Fulkerson** both added 16 points for the Big
- Orange, as Bowden finished with a team-high nine rebounds.
- Tennessee junior Yves Pons finished the game with four blocks, extending his streak of consecutive games with at least one block to 23.
- Immanuel Quickley led Kentucky with 18 points.
- In the first half LIK went on an 8-0 run to build an 11-point lead. The Vols responded with
- If the first fail, VK well off all 8-0 full to build all repoint lead. The vois responded with their own 5-0 scoring streak to make it a six-point game, 26-20.
 The Wildcats hung tough and built on their lead, but Fulkerson closed out the first half with a pair of free throws to cut Kentucky's halftime lead to seven, 37-30.
- **At the break, Fulkerson led the Vols with 12 points, eight of which came at the foul line.

 The junior also recorded four rebounds in the first 20 minutes.

 Coming out of the break, Fulkerson scored Tennessee's first three points of the second
- half, and Vescovi followed with one of his four 3-pointers of the afternoon.
- With just more than nine minutes left in the contest, Vescovi hit his third triple of the half to bring the Vols within four points, but Kentucky had an answer for every charge Tennessee attempted to mount down the stretch.



- 20-point outputs from senior Jordan Bowden and junior John Fulkerson, along with junior Yves Pons' second career double-double, propelled the Tennessee basketball team past Alabama, 69-68, on Feb. 4, 2020, in Tuscaloosa.

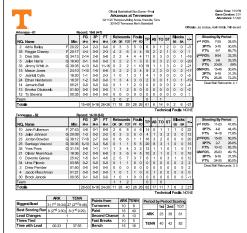
 • The win ended Tennessee's three-game losing skid and was the first time the Vols
- overcame a 15-point deficit to win a game since knocking off Alabama in March of 2017 Coming into the game, Alabama was the SEC's highest-scoring offense. The Vols held the Crimson Tide under 70 points for just the second time during league play this year.
- The Vols were led by Fulkerson's career-high 22 points, with 14 coming in the first half.
- Fulkerson also added a season-high-typing three blocks.

 Bowden's 20 points were the third time he's reached 20 this season, with 16 coming in the second half. Bowden was also huge on the defensive end, nabbing a career-high
- six steals. Pons added 12 points and pulled in a career-high 14 rebounds. Eight of his 14 rebounds came on the offensive glass, helping to keep alive multiple key possessions in the second
- The contest was the first time the Vols had multiple 20-point scorers since last season's
- weet Sixteen showdown against Purdue.

 To get things going, the Crimson Tide knocked down six of their first 12 attempts from the field to take a 16-10 advantage at the 11:25 mark of the first half.
- As the half progressed, Alabama stretched its lead to as many as 15 points. However, a late run--spearheaded by six consecutive points from Fulkerson--meant the Crimson Tide took a 40-32 lead into the locker room.
- Out of the break, both squads went bucket-for-bucket, allowing Alabama to hold a 50-43 lead as the second frame neared its midpoint.

 Over the next three minutes, the Vols used an 11-3 run to take their first lead since the 18:44 mark of the first half, holding a slim 54-53 advantage with 8:22 remaining.
- The next four minutes saw the teams trade the lead four times, with the largest lead.
- during that stretch being three points in favor of the Crimson Tide.

 In the final minutes, two timely buckets, steady free-throw shooting and a clutch rejection from Pons as time was expiring put a lid on the road triumph.



- Tennessee freshman Santiago Vescovi logged season-highs with 20 points and eight assists as the Vols limited Arkansas to its fewest points in SEC play this season and posted a convincing 82-61 victory on Feb. 11, 2020, in Thompson-Boling Arena.

 • The bounce-back win for Tennessee saw five Vols score in double digits, with Jordan
- Bowden tallying 16 points, six rebounds and three assists.
- Jimmy Whitt Jr. led the Razorbacks with 19 points on the night
- Entering the clash, Arkansas averaged a conference-low 10 turnovers per game in SEC play. The Vols logged 14 takeaways in the victory. Prior to the game, Arkansas' seven losses on the season were by a combined 32 points
- The 21-point drubbing marked the Razorbacks' first double-digit loss of the year. They were one of nine teams in the nation to have not suffered a 10+ point loss coming into Tuesday night.
- The Big Orange lit up the nation's top 3-point defense, connecting on 37.5 percent of their 3-point attempts. It served as the best shooting percentage from the perimeter against the Hogs this season. The Razorbacks entered the game limiting opponents to just 24.6 percent from 3-point range.
- During an early 8-0 run by the Vols, highlighted by a nifty finger roll by Vescovi, the Razorbacks went nearly six first-half minutes without a point, turning the ball over six times in that span.
- Tennessee's suffocating defense surrendered a mere 23 first-half points to the
- Razorbacks, Arkansas' fewest points in a first half this season.

 Tennessee redshirt junior **Jalen Johnson** recorded his first career start in the win, his 63rd appearance in a Vol uniform. His steal and dunk early in the second half set the tone for the remainder of the contest.



lasketball Box Score -- Game Totals -- Fina **Tennessee vs South Carolina**

			Total	3-Ptr		Rel	ooun	ıds							
	Player		FG-FGA	FG-FGA	FT-FTA	Off	Def	Tot	PF	TP	A	TO	Blk	Stl	Min
10	John Fulkerson	f	8-12	0-0	9-14	4	5	9	4	25	1	6	1	1	35
35	Yves Pons	f	6-10	0-1	1-2	3	4	7	3	13	0	2	3	0	29
13	Jalen Johnson	q	0-1	0-1	0-0	0	1	1	2	0	1	0	0	0	13
23	Jordan Bowden	g	1-7	0-3	3-3	1	2	3	4	5	2	2	0	2	31
25	Santiago Vescovi	9	2-8	2-5	1-3	0	4	4	4	7	5	4	0	3	31
00	Davonte Gaines		0-0	0-0	2-4	0	1	1	4	2	1	2	0	1	15
03	Drew Pember		0-0	0-0	0-0	0	0	0	1	0	0	0	0	0	5
05	Josiah-Jordan James		3-8	2-3	1-2	1	2	3	3	9	5	1	2	1	30
21	Olivier Nkamhoua		0-1	0-1	0-0	0	2	2	1	0	0	0	0	0	9
34	Uros Plavsic		0-0	0-0	0-0	0	0	0	2	0	0	3	0	0	2
	Team					1	0	1							
	Totals		20-47	4-14	17-28	10	21	31	28	61	15	20	6	8	200
FG	% 1st Half: 9-22 40.9%	2no	i half: 11	-25 44.0)% Gan	ne: 2	0-47	7 42	.6%						Deadball

				-5 40.0 -13 61.5		ne: 1	4-14 17-28		.6%					R	ebounds 5,2
So	uth Carolina 63 • 16-9,	, 8	-4 SEC												
			Total	3-Ptr		Rel	ooun	ds .							
**	Player		FG-FGA	FG-FGA	FT-FTA	Off	Def	Tot	PF	TP	Α	TO	Blk	Stl	Min
20	FRINK, Alanzo	f	0-1	0-0	0-2	1	1	2	4	0	0	1	0	0	5
21	KOTSAR, Maik	f	3-9	0-0	7-8	2	6	8	4	13	2	1	1	1	38
24	BRYANT, Keyshawn	f	1-4	0-0	0-0	0	4	4	3	2	0	2	3	2	19
00	LAWSON, AJ	g	3-8	1-4	2-4	1	1	2	0	9	0	2	0	0	33
05	COUISNARD, Jermaine	g	2-6	1-3	7-11	1	3	4	4	12	1	3	0	0	31
01	MOSS, TJ		0-1	0-1	0-0	0	0	0	1	0	0	1	0	0	5
04	MCCREARY, Jalyn		4-5	0-0	0-2	3	1	4	1	8	0	2	1	0	15
12	HANNIBAL, Trae		3-6	0-0	2-2	0	1	1	2	8	2	2	0	1	16
14	NELSON, Nathan		0-0	0-0	0-0	0	0	0	0	0	0	0	0	0	9
15	LEVEQUE, Wildens		1-2	0-0	1-3	2	0	2	4	3	0	0	0	1	8
52	BOLDEN, Jair		3-8	2-5	0-0	0	3	3	1	8	1	0	0	0	21
	Team					1	2	3							
	Totals		20-50	4-13	19-32	11	22	33	24	63	6	14	5	5	200

als: Pat Adams, Bart Lenox, Jerry Heater ical fouls: Tennessee-None. South Carolina-None

FG % 1st Half: 11-29 37.9% 2nd half: 9-21 42.9% Game: 20-50 40.0% 3FG % 1st Half: 0-6 0.0% 2nd half: 4-7 57.1% Game: 4-13 30.8% FT % 1st Half: 8-16 50.0% 2nd half: 11-16 68.8% Game: 19-32 59.4%

Deadball Rebounds 9.1

- A career-high 25 points from junior John Fulkerson wasn't enough to lead the Tennessee basketball team past South Carolina, as the Vols fell, 63-61, inside Colonial Life Arena on Feb. 15, 2020.
- Tennessee's 20 turnovers proved costly. The loss was the first for UT against South Carolina since the 2016-17 season.
- Fulkerson's 25 points came on a career-high eight made field goals. He also added a game-high nine rebounds.
- SEC Defensive Player of the Year Candidate **Yves Pons** added 13 points, seven boards and three blocks
- South Carolina held a slim 30-29 advantage at halftime.
 Out of the break, two quick 3-pointers from the Gamecocks increased their lead to 36-29. less than two minutes in to the second half. The Vols followed up those two possessions with an 11-0 run over a 3:15 stretch, with five of those points coming from Fulkerson, to take back the lead to the tune of a 40-36 score line.
- South Carolina responded with a few timely baskets to knot the score at 44-44, before the Vols reeled off a 10-3 run to take their largest lead of the contest to that point, holding
- a 54-47 advantage.

 In the game's final eight minutes, the Gamecocks battled back and used multiple timely baskets and defensive stops to close out the victory

J	Ļ					02182	O Th	me	bilt a or Sur	10 Ac	ne.	(roxy)	No. To	W.		Official	s: To	:Valor	tine, S	teven An		ndance: 15 andy Homer
/and	lerbilt - 61		R	cord: 9	9-17 (1-	12)																
				FG	3P	FT			unds	Fo		ΤP	AC	то	ет	Вю		+/-			ing By I	
NO.	. Name		Min	MHA	MHA	M-A			TOT	PF					-	BS	BA		18	FG%	10-28	35,7%
1	Dylan Disu		23:28	4-12	3-11	0-0	0	2	2	3	0	11	0	2	3	1	0	-7	Ш	3PT%	4-11	36.4%
50	Ejike Obinna	С	16:42	0-1	0-0	0-0	1	6	- 7	4	1	0	0	0	1	0	-1	-10	ш	FT%	4-4	100%
0	Saben Lee			6-13	2-5	4-6	0	2	2	4	6	18	2	5	1	1	1	0	2 ⁿ	d FG%	11-30	36,7%
2	Scotty Pippen Jr.	G	21:40	0-4	0-3	2-2	0	1	1	4	2	2	5	0	1	0	0	-1	Ш	3PT%		25,0%
3	Maxwell Evans	G	35:09	2-10	0-2	0-0	1	4	5	3	0	4	1	0	3	0	2	-6	ш	FT%	7-9	77,8%
11	Braelee Albert		22:21	1-2	1-2	0-0	0	2	2	1	0	3	0	0	0	0	0	3	GP	AFG%	21-58	36,2%
4	Jordan Wright		26:42	8-14	2-3	5-5	2	4	6	0	4	23	0	4	1	0	3	6	Ш	SPT%	8 27	29,6% 84,6%
14	Isaiah Rice		06:38	0-1	0-0	0-0	0	0	0	1	1	0	0	0	0	0	0	-4	╙			
55	Oton Jankovic		14:18	0-1	0-1	0-0	2	0	2	1	1	0	0	0	1	0	0	-1		Deac	Ball Red	oounds: 1,
Tear	m	_			-		4	0	4			0	Ė	1		_	_					
Tota		-		21-58	8-27	11-13	10	21	31	21	15	61	8	12	11	2	7	-4				
		-		21.00	0.5	11 10	10	-		15.	10	0.		echr			÷					
	66					7.61																
'enn	essee - 65		Re	CORD: 1			D,	har	mde	Ec		_	_		_	D\$	rcke			Shoot	ina By I	Period
				FG	3P	FT		bot	unds	Fo	uts	ΤP	AS	то	ST	Blo	cks	+6	45	Shoot	ing By I	Period
NO.	Name		Min	FG M-A	3P M-A	FT M-A	OR	DR	тот	PF	FD					88	BA	ш	15	FG%	9-27	33,3%
NO.	Name John Fulkerson		Min 31:17	FG M-A 4-8	3P M-A 0-0	FT M-A 9-11	OR 3	DR 4	TOT	2	RD 8	17	AS	2	1	3	0	18	15		9-27	33,3%
NO. 10 5	Name John Fulkerson Josiah-Jordan James	G	Min 31:17 12:45	FG M-A 4-8 0-2	3P M-A 0-0 0-2	FT MA 9-11 0-0	3	DR 4 4	7 5	2 4	8 1	17	1	2 2	1 0	3 2	0 0	18	II.	FG% 3PT%	9-27 2-10	33.3% 20.0% 80%
NO. 10 5 23	Name John Fulkerson Josiah Jordan James Jordan Bowden	G	Min 31:17 12:45 37:15	FG MA 4-8 0-2 4-10	3P MA 0.0 0.2 2.5	9-11 0-0 7-7	3 1 0	DR 4 4 4	7 5 4	2 4 3	8 1 5	17 0 17	1 1 5	2 2	1 0 1	3 2 1	0 0 1	18 -5 6	II.	FF% 3PT% FT%	9.27 2.10 8.10 12.23	33,3% 20,0% 90% 52,2%
NO. 10 5 23 25	Name John Fulkerson Josiah-Jordan James Jordan Bowden Santiago Vescovi	GGG	Min 31:17 12:45 37:15 38:05	FG MA 4-8 0-2 4-10 5-11	3P MA 0 0 0 2 2 5 2 6	9-11 0-0 7-7 2-2	3 1 0 0	4 4 4 4	7 5 4 4	2 4 3 2	8 1 5 3	17 0 17 14	1 5 7	2 2 1 6	1 0 1 2	3 2 1 0	0 0 1 0	18 -5 6 5	II.	FG% 3PT% FT% FG%	9.27 2.10 8.10 12.23	33.3% 20.0% 80%
NO. 10 5 23 25 35	Name John Fülkerson Josiah-Jordan James Jordan Bowden Santiago Vescovi Yves Pons	000	Min 31:17 12:45 37:15 38:05 37:40	FG MA 4-8 0-2 4-10 5-11 4-8	3P M A 0 0 0 2 2 5 2 6 0 2	9-11 0-0 7-7 2-2 0-0	3 1 0 0 2	4 4 4 4 4	7 5 4 4 6	2 4 3 2	8 1 5 3 0	17 0 17 14 8	1 5 7 0	2 1 6 3	1 0 1 2 2	3 2 1 0 1	0 0 1 0 0	18 -5 6 5	2 ⁿ	FG% SPT% FT% FG% SPT% FT%	9.27 2.10 8.10 12.23 2.6 11.12	33.3% 20.0% 80% 52.2% 33.3% 91.7%
NO. 10 5 23 25 35 0	Name John Fulkerson Josiah-Jordan James Jordan Bowden Santiago Vescovi Yves Pons Davonto Gaines	GGG	Min 31:17 12:45 37:15 38:05 37:40 13:33	FG MA 4-8 0-2 4-10 5-11 4-8 2-3	3P MA 0 0 0 2 2 5 2 6 0 2 0 1	9-11 0-0 7-7 2-2 0-0 0-0	3 1 0 0 2 1	4 4 4 4 4 4	7 5 4 4 6 2	2 4 3 2 1	8 1 5 3 0 3	17 0 17 14 8 4	1 5 7 0 0	2 2 1 6 3 0	1 0 1 2 2 2 2	3 2 1 0 1 0	0 0 1 0 0	18 5 6 5 2 5	2 ⁿ	FG% SPT% FT% FG% SPT%	9.27 2.10 8.10 12.23 2.6 11.12 21.50	33,3% 20,0% 90% 52,2% 33,3%
10 5 23 25 35 0 21	Name John Fulkerson Josiah Jordan James Jordan Bowden Sentiago Viscovi Yves Pons Davonto Geines Olivier Namhous	GGG	Min 31:17 12:45 37:15 38:05 37:40 13:33 06:22	FG M-A 4-8 0-2 4-10 5-11 4-8 2-3 0-1	3P MA 0 0 0 2 2 5 2 6 0 2 0 1 0 0	9-11 0-0 7-7 2-2 0-0 0-0 1-2	3 1 0 2 1 0	4 4 4 4 4 1 2	7 5 4 4 6 2 2	2 4 3 2 1 2 0	8 1 5 3 0 3	17 0 17 14 8 4	1 5 7 0 0	2 2 1 6 3 0	1 0 1 2 2 2 0	3 2 1 0 1 0	0 0 1 0 0 0	18 5 6 5 2 5 7	2 ⁿ	FG% SPT% FT% FG% SPT% FT%	9.27 2.10 8.10 12.23 2.6 11.12 21.50	33.3% 20.0% 80% 52.2% 33.3% 91.7% 42.0%
NO. 10 5 23 25 35 0 21 13	Name John Fulkerson Josiah Jordan James Jordan Bowden Santiago Viscovi Yves Pons Davonto Gaines Olivier Namhous Jajen Johnson	GGG	Min 31:17 12:45 37:15 38:05 37:40 13:33 06:22 18:22	FG M-A 4-8 0-2 4-10 5-11 4-8 2-3 0-1 2-5	3P MA 0 0 0 2 2 5 2 6 0 2 0 1 0 0 0 0	FT M-A 9-11 0-0 7-7 2-2 0-0 0-0 1-2 0-0	0R 3 1 0 2 1 0 0	4 4 4 4 4 1 2 4	7 5 4 4 6 2 2 4	2 4 3 2 1 2 0 1	8 1 5 3 0 3 1 0	17 0 17 14 8 4 1	1 1 5 7 0 0 3	2 2 1 6 3 0 1	1 0 1 2 2 2 0 1	3 2 1 0 1 0 0	0 0 1 0 0 0 0	18 5 6 5 2 5 7	2 ⁿ	PG% SPT% FT% PG% SPT% FT% A FG% SPT% FT%	9.27 2.10 8.10 12.23 2.6 11.12 21.50 4.16 19.22	33.3% 20.0% 80% 52.2% 33.3% 91.7% 42.0% 25.0% 86.4%
NO. 10 5 23 25 35 0 21 13 34	Name John Fulkerson Josieh-Jordan James Jordan Bowlen Santiago Wiscowi Yes Pons Davonto Gaines Olivier Namhoua Jalen Johnson Utos Plavsic	GGG	Min 31:17 12:45 37:15 38:05 37:40 13:33 06:22 18:22 04:21	FG M-A 4-8 0-2 4-10 5-11 4-8 2-3 0-1 2-5 0-2	3P MA 0 0 0 2 2 5 2 6 0 2 0 1 0 0 0 0 0 0	9-11 0-0 7-7 2-2 0-0 0-0 1-2 0-0 0-0	0R 3 1 0 2 1 0 0	4 4 4 4 1 2 4	7 5 4 4 6 2 2 4 1	2 4 3 2 1 2 0 1	8 1 5 3 0 3 1 0 0	17 0 17 14 8 4 1 4 0	1 5 7 0 0 3 0	2 2 1 6 3 0 0 1	1 0 1 2 2 2 0 1 0	3 2 1 0 1 0 0 0	0 0 1 0 0 0 0 1	18 5 6 5 2 5 7 11 6	2 ⁿ	PG% SPT% FT% PG% SPT% FT% A FG% SPT% FT%	9.27 2.10 8.10 12.23 2.6 11.12 21.50 4.16 19.22	33.3% 20.0% 80% 52.2% 33.3% 91.7% 42.0% 25.0% 86.4%
NO. 10 5 23 25 35 0 21 13 34 3	Name John Fulkerson Josiah-Jordan James Jordan Bowden Santiago Viscovi Yves Pons Davorito Gaines Olivier Namhous Jalen Johnson Utos Plavsic Drew Pember	GGG	Min 31:17 12:45 37:15 38:05 37:40 13:33 06:22 18:22	FG M-A 4-8 0-2 4-10 5-11 4-8 2-3 0-1 2-5	3P MA 0 0 0 2 2 5 2 6 0 2 0 1 0 0 0 0	FT M-A 9-11 0-0 7-7 2-2 0-0 0-0 1-2 0-0	0R 3 1 0 0 2 1 0 0 0	DR 4 4 4 4 1 2 4 1 0	7 5 4 4 6 2 2 4 1 0	2 4 3 2 1 2 0 1	8 1 5 3 0 3 1 0	17 0 17 14 8 4 1 4 0 0	1 1 5 7 0 0 3	2 2 1 6 3 0 0 1 0	1 0 1 2 2 2 0 1	3 2 1 0 1 0 0	0 0 1 0 0 0 0	18 5 6 5 2 5 7	2 ⁿ	PG% SPT% FT% PG% SPT% FT% A FG% SPT% FT%	9.27 2.10 8.10 12.23 2.6 11.12 21.50 4.16 19.22	33.3% 20.0% 80% 52.2% 33.3% 91.7% 42.0% 25.0% 86.4%
NO. 10 5 23 25 35 0 21 13 34 3 Tear	Name John Fukerson John Fukerson Josiah Jordan James Jordan Bowden Santiago Viscovi Yves Pons Davante Galnes Olivier Naminbus Jalen Johnson Ucor Plaveic Drew Pember	GGG	Min 31:17 12:45 37:15 38:05 37:40 13:33 06:22 18:22 04:21	FG M-A 4-8 0-2 4-10 5-11 4-8 2-3 0-1 2-5 0-2 0-0	3P MA 0 0 0 2 2 5 0 2 0 1 0 0 0 0 0 0 0 0	9-11 0-0 7-7 2-2 0-0 0-0 1-2 0-0 0-0 0-0	0R 3 1 0 0 2 1 0 0 0 0 0 2 1 0 0	4 4 4 4 1 2 4 1 0	7 5 4 4 6 2 2 4 1 0 2	2 4 3 2 1 2 0 1 0 0	8 1 5 3 0 3 1 0 0 0	17 0 17 14 8 4 1 4 0 0	1 1 5 7 0 0 0 3 0	2 2 1 6 3 0 0 1 0 0	1 0 1 2 2 2 0 1 0 0	3 2 1 0 1 0 0 0 0	0 0 1 0 0 0 0 1 0	18 5 6 5 2 5 7 11 6 0	2 ⁿ	PG% SPT% FT% PG% SPT% FT% A FG% SPT% FT%	9.27 2.10 8.10 12.23 2.6 11.12 21.50 4.16 19.22	33.3% 20.0% 80% 52.2% 33.3% 91.7% 42.0% 25.0% 86.4%
NO. 10 5 23 25 35 0 21 13 34	Name John Fukerson John Fukerson Josiah Jordan James Jordan Bowden Santiago Viscovi Yves Pons Davante Galnes Olivier Naminbus Jalen Johnson Ucor Plaveic Drew Pember	GGG	Min 31:17 12:45 37:15 38:05 37:40 13:33 06:22 18:22 04:21	FG M-A 4-8 0-2 4-10 5-11 4-8 2-3 0-1 2-5 0-2 0-0	3P MA 0 0 0 2 2 5 0 2 0 1 0 0 0 0 0 0 0 0	9-11 0-0 7-7 2-2 0-0 0-0 1-2 0-0 0-0	0R 3 1 0 0 2 1 0 0 0	DR 4 4 4 4 1 2 4 1 0	7 5 4 4 6 2 2 4 1 0	2 4 3 2 1 2 0 1	8 1 5 3 0 3 1 0 0 0	17 0 17 14 8 4 1 4 0 0	1 1 5 7 0 0 0 3 0 0	2 2 1 6 3 0 0 1 0 0	1 0 1 2 2 2 0 1 0 0	3 2 1 0 1 0 0 0 0 0	0 0 1 0 0 0 0 0 1 0 0 0 0 2	18 5 8 5 2 5 7 11 5 0	2 ⁿ	PG% SPT% FT% PG% SPT% FT% A FG% SPT% FT%	9.27 2.10 8.10 12.23 2.6 11.12 21.50 4.16 19.22	33.3% 20.0% 80% 52.2% 33.3% 91.7% 42.0% 25.0%
NO. 10 5 23 25 35 0 21 13 34 3 Tear	Name John Fukerson John Fukerson Josiah Jordan James Jordan Bowden Santiago Viscovi Yves Pons Davante Galnes Olivier Naminbus Jalen Johnson Ucor Plaveic Drew Pember	GGG	Min 31:17 12:45 37:15 38:05 37:40 13:33 06:22 18:22 04:21	FG M-A 4-8 0-2 4-10 5-11 4-8 2-3 0-1 2-5 0-2 0-0	3P MA 0 0 0 2 2 5 0 2 0 1 0 0 0 0 0 0 0 0	9-11 0-0 7-7 2-2 0-0 0-0 1-2 0-0 0-0 0-0	0R 3 1 0 0 2 1 0 0 0 0 0 2 1 0 0	4 4 4 4 1 2 4 1 0	7 5 4 4 6 2 2 4 1 0 2	2 4 3 2 1 2 0 1 0 0	8 1 5 3 0 3 1 0 0 0	17 0 17 14 8 4 1 4 0 0	1 1 5 7 0 0 0 3 0 0	2 2 1 6 3 0 0 1 0 0	1 0 1 2 2 2 0 1 0 0	3 2 1 0 1 0 0 0 0 0	0 0 1 0 0 0 0 0 1 0 0 0 0 2	18 5 8 5 2 5 7 11 5 0	2 ⁿ	PG% SPT% FT% PG% SPT% FT% A FG% SPT% FT%	9.27 2.10 8.10 12.23 2.6 11.12 21.50 4.16 19.22	33.3% 20.0% 80% 52.2% 33.3% 91.7% 42.0% 25.0% 86.4%
NO. 10 5 23 25 35 0 21 13 34 3 Tear	Name John Fukerson John Fukerson Josiah Jordan James Jordan Bowden Santiago Viscovi Yves Pons Davante Galnes Olivier Naminbus Jalen Johnson Ucor Plaveic Drew Pember	GGG	Min 31:17 12:45 37:15 38:05 37:40 13:33 06:22 18:22 04:21	FG M-A 4-8 0-2 4-10 5-11 4-8 2-3 0-1 2-5 0-2 0-0	3P M-A 0-0 0-2 2-5 2-6 0-2 0-1 0-0 0-0 0-0 0-0	FT M-A 9-11 0-0 7-7 2-2 0-0 0-0 1-2 0-0 0-0 19-22	0R 3 1 0 0 2 1 0 0 0 0 0 2 9	4 4 4 4 1 2 4 1 0 0	7 5 4 4 6 2 2 4 1 0 2 37	2 4 3 2 1 2 0 1 0 0	8 1 5 3 0 3 1 0 0 0 21	17 0 17 14 8 4 1 4 0 0 0 65	1 1 5 7 0 0 0 3 0 0 17	2 2 1 6 3 0 0 1 0 0 0	1 0 1 2 2 2 0 1 0 0 0	88 3 2 1 0 1 0 0 0 0 7	8A 0 0 0 1 0 0 0 0 1 0 0 0 0 0 0 0	18 5 6 5 2 5 7 11 6 0 ONE	2 ⁿ	PG% SPT% FT% PG% SPT% FT% A FG% SPT% FT%	9.27 2.10 8.10 12.23 2.6 11.12 21.50 4.16 19.22	33.3% 20.0% 80% 52.2% 33.3% 91.7% 42.0% 25.0% 86.4%
10 5 23 25 35 0 21 13 34 3 Tear	Name John Fukerson John Fukerson Josiah-Jordan James Jordan Bowden Jordan Bowden Santiago Viscosi Yves Pons Davonte Gaines Olivier Neamhous Jalen Johnson Uros Plavisto Drew Pember m	G G G	Min 31:17 12:45 37:15 38:05 37:40 13:33 08:22 18:22 04:21 00:20	FG M-A 4-8 0-2 4-10 5-11 4-8 2-3 0-1 2-5 0-2 0-0	3P M-A 0 0 0 2 2 5 2 6 0 2 0 1 0 0 0 0 0 0 0 0 0 0 0 0 0 0 0 0 0 0	FT M-A 9-11 0-0 7-7 2-2 0-0 0-0 1-2 0-0 0-0 19-22	0R 3 1 0 0 2 1 0 0 0 0 0 2 9	4 4 4 4 1 2 4 1 0 0 28	7 5 4 4 6 6 2 2 4 1 0 2 37	#F 2 4 3 2 1 2 0 1 0 0 15	8 1 5 3 0 3 1 0 0 0 21	17 0 17 14 8 4 1 4 0 0 0 65	1 1 5 7 0 0 0 3 0 0 17	2 2 1 6 3 0 0 1 0 0 15 echr	1 0 1 2 2 2 0 1 0 0 0 micel	3 2 1 0 1 0 0 0 0 7	8A 0 0 0 1 0 0 0 0 1 0 0 0 2 0 0	18 5 6 5 2 5 7 11 6 0 ONE	2 ⁿ	PG% SPT% FT% PG% SPT% FT% A FG% SPT% FT%	9.27 2.10 8.10 12.23 2.6 11.12 21.50 4.16 19.22	33.3% 20.0% 80% 52.2% 33.3% 91.7% 42.0% 25.0% 86.4%
NO. 10 5 23 25 35 0 21 13 34 3 Tear	Name John Fükerson John Fükerson Josiah-Jordan James Jordan Bowden Jordan Bowden Jordan Bowden Jordan Bowden Ves Pons Davente Gainss Olivier Neamhous Jajen Johnson Uson Plavisic Dense Pember m Jordan Johnson Jordan Jord	G G G	Min 31:17 12:45 37:15 38:05 37:40 13:33 06:22 18:22 04:21 00:20 TEN 3 (2 nd :	FG M-A 4-8 0-2 4-10 5-11 4-8 2-3 0-1 2-5 0-2 0-0 21-50	3P M-A 0-0 0-2 2-5 2-6 0-2 0-1 0-0 0-0 0-0 0-0 0-0	9-11 0-0 7-7 2-2 0-0 1-2 0-0 0-0 19-22 ts from	0R 3 1 0 0 2 1 0 0 0 0 0 2 9	4 4 4 4 4 1 2 4 1 0 0 28	7 5 4 4 6 2 2 4 1 0 2 37	2 4 3 2 1 2 0 1 0 0 0 15 ENI	8 1 5 3 0 3 1 0 0 0 21	17 0 17 14 8 4 1 4 0 0 0 65	1 1 5 7 0 0 0 3 0 0 17 T od I	2 2 1 6 3 0 0 1 0 0 0	1 0 1 2 2 2 0 1 0 0 0 micel	3 2 1 0 1 0 0 0 0 7	8A 0 0 0 1 0 0 0 0 1 0 0 0 0 0 0 0	18 5 6 5 2 5 7 11 6 0 ONE	2 ⁿ	PG% SPT% FT% PG% SPT% FT% A FG% SPT% FT%	9.27 2.10 8.10 12.23 2.6 11.12 21.50 4.16 19.22	33.3% 20.0% 80% 52.2% 33.3% 91.7% 42.0% 25.0% 86.4%
NO. 10 5 23 25 35 0 21 13 34 3 Tear Tota	Name John Fukerson Josiah-Jordan James Jordan Bowden Jordan Bowden Santiago Vescovi Yves Pons Davonte Glaines Oliver Neamhous Jalen Johnson Urce Plavalic Deser Pember ### ### ### ### #### #### ##########	G G G	Min 31:17 12:45 37:15 38:05 37:40 13:33 06:22 18:22 04:21 00:20 TEN 3 (2 nd :	FG M-A 4-8 0-2 4-10 5-11 4-8 2-3 0-1 2-5 0-2 0-0 21-50	3P M-A 0-0 0-2 2-5 2-6 0-2 0-1 0-0 0-0 0-0 0-0 0-0 0-0 0-0 0-0 0-0	9-11 0-0 7-7 2-2 0-0 1-2 0-0 0-0 19-22 ts from	OR 3 1 0 0 2 1 0 0 0 0 2 9	4 4 4 4 1 1 2 4 1 0 0 28	7 5 4 4 6 6 2 2 4 1 0 2 37	#F 2 4 3 2 1 2 0 1 0 0 15	8 1 5 3 0 3 1 0 0 0 21	17 0 17 14 8 4 1 4 0 0 0 65	1 1 5 7 0 0 0 3 0 0 17	2 2 1 6 3 0 0 1 0 0 15 echr	1 0 1 2 2 2 0 1 0 0 0 micel	3 2 1 0 0 0 0 0 0 0 Found 1 Second 1	8A 0 0 0 1 0 0 0 0 1 0 0 0 2 0 0	18 5 6 5 2 5 7 11 6 0 ONE	2 ⁿ	PG% SPT% FT% PG% SPT% FT% A FG% SPT% FT%	9.27 2.10 8.10 12.23 2.6 11.12 21.50 4.16 19.22	33.3% 20.0% 80% 52.2% 33.3% 91.7% 42.0% 25.0% 86.4%
NO. 10 5 23 25 35 0 21 13 34 3 Tear Tota	Name John Fükerson John Fükerson Josiah-Jordan James Jordan Bowden Jordan Bowden Jordan Bowden Jordan Bowden Ves Pons Davente Gainss Olivier Neamhous Jajen Johnson Uson Plavisic Dense Pember m Jordan Johnson Jordan Jord	G G G G	Min 31:17 12:45 37:15 38:05 37:40 13:33 06:22 18:22 04:21 00:20 TEN 3 (2 nd :	FG M-A 4-8 0-2 4-10 5-11 4-8 2-3 0-1 2-5 0-2 0-0 21-50	3P M-A 0-0 0-2 2-5 2-6 0-2 0-1 0-0 0-0 0-0 0-0 0-0 0-0 0-0 0-0 0-0	9-11 0-0 7-7 2-2 0-0 1-2 0-0 0-0 19-22 ts from	0R 3 1 0 0 2 1 0 0 0 0 2 9	4 4 4 4 1 1 2 4 1 0 0 28	7 5 4 4 6 2 2 4 1 0 2 37	9F 2 4 3 2 1 2 0 1 0 0 0 15 ENI 13 32	8 1 5 3 0 3 1 0 0 0 21	17 0 17 14 8 4 1 4 0 0 0 65	1 1 5 7 0 0 0 0 3 0 0 0 17 T T odd II	2 2 1 6 3 0 0 1 0 0 1 5 echr	1 0 1 2 2 2 0 1 0 0 0 0 0 0 0 0 0 0 0 0	3 2 1 0 0 1 0 0 0 0 0 0 0 1 Found 1 3	0 0 1 0 0 0 0 0 0 0 0 0 0 0 0 0 0 0 0 0	18 5 6 5 2 5 7 11 6 0 ONE	2 ⁿ	PG% SPT% FT% PG% SPT% FT% A FG% SPT% FT%	9.27 2.10 8.10 12.23 2.6 11.12 21.50 4.16 19.22	33.3% 20.0% 80% 52.2% 33.3% 91.7% 42.0% 25.0% 86.4%

- Tennessee defeated in-state rival Vanderbilt for the sixth consecutive time on Feb. 18 2020 65-61
- The Vols fended off a furious late push by the Commodores to secure the home victory.
 Senior Jordan Bowden and junior John Fulkerson led the Big Orange with 17 points each.
- Fulkerson, who recorded 16 of those points in the second half, also accounted for seven rebounds and three blocks, marking the third time this season that he has recorded three rejections, his season-high.
- Jordan Wright came off the bench to lead Vanderbilt in scoring, posting 23 points.
- Tennessee shot 42 percent from the field on the night.
 While both teams struggled early from the field, the Vols held a 9-2 advantage after six
- minutes of action. Along with strong defensive play, Josiah-Jordan James corralled four
- The game was tied, 28-28, after 20 minutes, with Bowden leading the Vols with 12 points at the break, SEC Defensive Player of the Year candidate Yves Pons was 3-5 from the field at the half.
- In a back-and-forth start to the second stanza, a Commodore basket six minutes into the half tied the game for the fifth time.
- Just prior to the under-12 media timeout, a Santiago Vescovi jumper snapped a 9-0 run by Vanderbilt.
- Midway through the second half, Bowden and Fulkerson converted three-point plays on consecutive possessions. Then, quick, scoring cuts to the basket by Jalen Johnson and Fulkerson allowed the Vols to maintain momentum.
- Fulkerson allowed the Vols to maintain momentum.

 Thompson-Boling Arena came alive after Tennessee blocks on two straight possessions and a nifty layup by Fulkerson off a feed from Vescovi. That series was followed by a 3-point make by Vescovi, giving Tennessee an eight-point lead.
- Vescovi darted to the rim and finished with a finger roll with just over four minutes
- remaining. He finished the game with 14 points on 5-11 shooting in the victory.

 Tennessee clinched the victory on a pair of made free throws from Bowden in the closing seconds.

5-12 10-11 9-24 1-5 6-6 22-49 6-17 SPT% FT% M FG% SPT% FT% 22-49 6-17 16-17 14 23 37 20 19 66 14 24 7 5 2 -7

				FG	3P	FT	Re	bou	ınds	Fo	uls		AS			Blo	cks		Shooti	ng By Pe	riod
NO.	Name		Min	M-A	M-A	M-A	OR	DR	TOT	PΕ	FD	IP	AS	10	81	85	DA.	+,5-	1st FG%	10-29	34.5%
3	Daniel Purifoy	F	25:23	0-5	0-4	3-3	0	1	1	3	1	3	2	2	3	0	0	11	3PT%	3-14	21.4%
50	Austin Wiley	C	22:06	3-6	0.0	3-4	4	3	7	1	5	9	1	3	2	1	1	-13	FT%	10-14	71.4%
5	J'Von McCormick	G	33:19	3-10	0.2	2-4	1	1	2	2	2	8	4	1	5	0	0	3	2nd FG%	14-28	50.0%
10	Samir Doughty	G	37:27	7-16	3-5	5-8	3	1	4	3	6	22	3	1	3	0	1	9	3PT%	4-6	66.7%
22	Allen Flanigan	G	17:49	2.2	1-1	0.0	0	1	1	3	0	5	0	0	1	0	0	-2	FT%	8-13	61.5%
24	Anfernee McLemore		17:54	2.5	0-1	3-4	2	3	5	3	2	7	1	1	1	0	2	20	GM FG%	24-57	42.19
35	Devan Cambridge		24:34	3-5	3-5	0-1	3	3	6	1	1	9	0	1	0	1	1	12	3PT%	7-20	35.0%
2	Jaylin Williams		14:37	4-7	0-1	0-0	2	0	2	2	0	8	2	2	3	0	0	-4	FT%	18-27	66.79
1	Jamal Johnson		06:51	0-1	0-1	2-3	0	0	0	1	2	2	0	0	0	0	0	-1	Dead	Ball Rebo	unds: 4.
Tear	n						0	0	0			0		0							
Tota	ls			24-57	7-20	18-27	15	13	28	19	19	73	13	11	18	2	5	7			

							Tec	nnical	Fouls::1
	UTK	AUB	Points from	UTK	AUB	Period	hu D	wind 9	coring
Biggest lead	17 (2 nd 14:31)	7 (2 nd 0:08)	Turnovers	15	27	renou	1st	2nd	TOT
Best Scoring Run	9(111 15:26)	18(2nd 8:04)	Paint	22	32				
Lead Changes	8		Second Chance	7	15	UTK	41	25	66
Times Tied	5		Fast Breaks	7	11	AUB	33	40	73
Time with Lead	28:57	08:56	Bench	11	26	AUB	33	40	73

- A career-high 28 points from senior Jordan Bowden wasn't enough to push the Tennessee men's basketball team past 13th-ranked Auburn, as the Vols fell, 73-66, inside Auburn Arena on Feb. 22, 2020.

 Bowden scored his 28 points on 9-of-12 shooting from the field, and he was 7-of-7
- from the foul line. He also added a game-high six assists to his already stuffed stat line.
- Junior Yves Pons was efficient on the boards, pulling in a game-high 10 rebounds, with five of them coming on the offensive glass. After a slow start from the Vols and three early baskets from Auburn, Tennessee ripped
- of a 15-6 run, during which UT held the Tigers without a field goal for more than five minutes of game action. The run gave the Vols an 18-14 lead at the under-12 media timeout.

 As the half wore on, the Vols were balanced on offense and used timely stops to take a
- 41-33 lead into the halftime break, UT was propelled by 17 first-half points from Bowden
- Out of the break, hot shooting from the Vols allowed them to increase their lead to as many as 17 points in the second half's opening six minutes. Auburn responded, cutting into the Vols' lead to bring the score to 54-47 in favor of the
- Orange & White at the period's midpoint.
- At the under-eight media timeout, the Tigers rode a 20-2 run to take a slim 57-56 lead, holding the Vols without a bucket for nearly seven minutes.

 With less than two minutes remaining and the score knotted at 64-64, a 9-2 run, pushed
- the Tigers past LIT

VC	ZAA					02/2	Ter	nes Bud V	ketba i see /aton ikanea	at A	Ark Fa	ansa	S n, Ark				Offic	slais: I	Pat Adams, Ge	Game Do Attend	me: 7:30 PM aration: 1:59 ance: 14,101
enn	essee - 69		Re	cord: 15			_			_		_									
				FG	3P	FT		bou		Fo		TP	ΔS	TO	ST	Blo		+/-		ting By P	
	Name		Min	M-A	M-A	M-A	OR	DR		PF					ï	DS	DA		1# FG%	10-27	37.0%
	John Fulkerso		29:49	5-12	0.0	5-7	1	4	5	3	8	15	0	1	0	1	2	4	3PT%		27.3%
5	Josiah-Jordan		25:21	0-6	0.2	0.0	0	2	2	3	0	0	3	1	0	0	0	-14	FT%	4-7	57.1%
	Jordan Bowde		34:18	7-16	4-10	1-2	1	1	2	5	2	19	2	2	0	0	0	-17	2 nd FG%	14-27	51.9%
	Santiago Vesi Yves Pons	ovi G	36:54	3-8 4-5	0-4	0-0	0	1 7	1 9	4	1	6	0	5	0	0	0	-21	3PT%		16.7%
			19:50						5			7	1	1					FT%	13-20	65%
	Davonte Gain Olivier Nkami		04:23	3-4	0.0	1-4	2	3	2	2	2	2	0	1	1	0	0	-7	GM FG%	24-54	44.4%
	Jalen Johnson		09:04	0-0	0-0	0.0	1	0	1	2	0	0	0	0	0	0	0	-6	SP1% FT%	17-27	63.0%
	Uros Playsic		05:49	2-2	0.0	4.4	1	0	1	1	2	8	0	0	4	0	0	4			
001			00.49	2.2	0-0	4:4	2	1	3	÷	-	0	0	0	-	0	U	*	Des	d Ball Reb	ounds: 7, 2
ota				24-54	4 47	47.07	11	20	31	24	22	69	8	12	3	2	3	-17			
Ott	10			24134	4:17	17-27		20	31	24	22	00					s Is∵N				
													10	enn	icai	rou	IS::N	UNE			
rkar	1989 - 86		He	cord: 18	5-10 (6 3P	Ø) FT	-		_	-	nis	_	_	_	_		nnks	_	_		
									inds			TP	AS	TO	ST			+/-		ting By P	
	Name Add Dallan		Min	M-A	M-A	M-A	OR	DR	тот	PF	FD					DS	BA	+/-	1 st FG%	12-26	46.2%
2	Adrio Balley	F F	11:56	M-A 1-2	M-A 0-1	M-A 0-0	0	DR 2	TOT 2	pr 5	0	2	0	0	1	es O	DA O	+/- 11 16	1 st FG% 3PT%	12-26 5-15	46.2% 33.3%
2 24	Adrio Balley Ethan Hender	son F	11:56 29:53	M-A 1-2 1-2	M-A 0-1 0-0	M-A 0-0 0-0	0 4	DR 2 5	70T 2 9	pr 5	0	2 2	0	0 0	1 0	0 3	0	16	1 st FG% 3PT% FT%	12-26 5-15 11-16	46.2% 33.3% 68.8%
2 24 1	Adrio Balley Ethan Hender Isalah Joe		11:56 29:53 34:39	M-A 1-2 1-2 4-12	M-A 0-1 0-0 2-8	M-A 0-0 0-0 12-12	0	2 5 3	707 2 9 3	pr 5	0 1 8	2 2 22	0 0 1	0 0 2	1 0 2	0 3 0	0 0	16 15	1 st FG% 3PT% FT% 2 nd FG%	12-26 5-15 11-16 13-26	46.2% 33.3% 68.8% 50.0%
2 24 1 15	Adrio Balley Ethan Hender Isaiah Joe Mason Jones	son F G	11:56 29:53 34:39 36:46	N-A 1-2 1-2 4-12 11-19	M-A 0-1 0-0	M-A 0-0 0-0 12-12 12-15	0 4 0 0	DR 2 5	2 9 3 2	5 3 3	0 1 8 10	2 2 22 37	0	0 0 2 2	1 0 2 1	0 3	0	16 15 23	1 st FG% 3PT9 FT% 2nd FG% 3PT9	12-26 5-15 11-16 13-26 4-8	46.2% 33.3% 68.8% 50.0%
2 24 1 15 33	Adrio Balley Ethan Hender Isalah Joe Mason Jones Jimmy Whitt	son F G	11:56 29:53 34:39 36:46 35:44	M-A 1-2 1-2 4-12 11-19 2-5	8-A 0-1 0-0 2-8 3-7 0-0	M-A 0-0 0-0 12-12	0 4 0 0 2	2 5 3 2 4	2 9 3 2 6	5 3 4 1	0 1 8 10 2	2 2 22 37 6	0 0 1 3 4	0 0 2 2 1	1 0 2 1 2	0 3 0 0	0 0 0 1	16 15 23 15	1 st FG% 3PT% FT% 2nd FG% 3PT% FT%	12-26 5-15 11-16 13-26 4-8 16-17	46.2% 33.3% 68.8% 50.0% 50.0% 94.1%
2 24 1 15 33 3	Adrio Balley Ethan Hender Isaiah Joe Mason Jones Jimmy Whitt Desi Sills	son F G G Ir. G	11:56 29:53 34:39 36:46	N-A 1-2 1-2 4-12 11-19	0-1 0-0 2-8 3-7	M-A 0-0 0-0 12-12 12-15 2-3	0 4 0 0	2 5 3 2	2 9 3 2	5 3 3 4	0 1 8 10	2 2 22 37	0 0 1 3	0 0 2 2	1 0 2 1	0 3 0	0 0 0 1	16 15 23	1 st FG% 3PT% FT% 2nd FG% 3PT% FT% GM FG%	12-26 5-15 11-16 13-26 4-8 16-17 25-52	46.2% 33.3% 68.8% 50.0% 50.0% 94.1% 48.1%
2 24 1 15 33 3 35	Adrio Balley Ethan Hender Isalah Joe Mason Jones Jimmy Whitt	son F G G Ir. G	11:56 29:53 34:39 36:46 35:44 31:09	M-A 1-2 1-2 4-12 11-19 2-5 5-9	M-A 0-1 0-0 2-8 3-7 0-0 3-5	M-A 0-0 0-0 12-12 12-15 2-3 0-0	0 4 0 0 2	2 5 3 2 4 3	2 9 3 2 6 4	5 3 4 1 3	0 1 8 10 2 0	2 2 22 37 6 13	0 0 1 3 4	0 0 2 2 1 0	1 0 2 1 2 0	0 3 0 0 0	0 0 0 1 1	16 15 23 15 7	1 st FG% 3PT% FT% 2nd FG% 3PT% FT%	12-26 5-15 11-16 13-26 4-8 16-17 25-52	46.2% 33.3% 68.8% 50.0% 50.0% 94.1%
2 24 1 15 33 3 35	Adrio Balley Ethan Hender Isalah Joe Mason Jones Jimmy Whitt Desi Sills Reggie Chane Jalen Harris	son F G G Ir. G	11:56 29:53 34:39 36:46 35:44 31:09 08:29	M-A 1-2 1-2 4-12 11-19 2-5 5-9 0-1	8-A 0-1 0-0 2-8 3-7 0-0 3-5 0-0	M-A 0-0 0-0 12-12 12-15 2-3 0-0 0-0	0 4 0 0 2 1	DR 2 5 3 2 4 3 0	707 2 9 3 2 6 4 0	5 3 3 4 1 3 2	0 1 8 10 2 0 1	2 2 22 37 6 13 0	0 0 1 3 4 0	0 0 2 2 1 0 1	1 0 2 1 2 0 1	0 3 0 0 0 0	0 0 0 1 1 0 0	16 15 23 15 7	1 st FG% 3PT% FT% 2 nd FG% 3PT% FT% GM FG% 3PT% FT%	12-26 5-15 11-16 13-26 4-8 16-17 25-52 9-23 27-33	48.2% 33.3% 68.8% 50.0% 50.0% 94.1% 48.1% 39.1%
2 24 1 15 33 3 35 5 0	Adrio Balley Ethan Hender Isalah Joe Mason Jones Jimmy Whitt Desi Sills Reggie Chane Jalen Harris	son F G G Ir. G	11:56 29:53 34:39 36:46 35:44 31:09 08:29 10:13	M-A 1-2 1-2 4-12 11-19 2-5 5-9 0-1 1-1	8-A 0-1 0-0 2-8 3-7 0-0 3-5 0-0 1-1	M-A 0-0 0-0 12-12 12-15 2-3 0-0 0-0 1-3	08 0 4 0 0 2 1 0	5 3 2 4 3 0	707 2 9 3 2 6 4 0	5 3 4 1 3 2	0 1 8 10 2 0 1 2	2 2 22 37 6 13 0 4	0 0 1 3 4 0 0	0 0 2 2 1 0 1 1	1 0 2 1 2 0 1 0	3 0 0 0 0 0	0 0 0 1 1 0 0	16 15 23 15 7 -2 2	1 st FG% 3PT% FT% 2 nd FG% 3PT% FT% GM FG% 3PT% FT%	12-26 5-15 11-16 13-26 4-8 16-17 25-52 9-23 27-33	48.2% 33.3% 68.8% 50.0% 50.0% 94.1% 48.1% 30.1% 81.8%
2 24 1 15 33 3 3 5 0 13	Adrio Balley Ethan Hender Isalah Joe Mason Jones Jimmy Whitt Desi Sills Reggie Chane Jalen Harris Jeantal Cylla Emeka Obuko	son F G G Ir. G	11:56 29:53 34:39 36:46 35:44 31:09 08:29 10:13 00:39	M-A 1-2 1-2 4-12 11-19 2-5 5-9 0-1 1-1 0-0	8-A 0-1 0-0 2-8 3-7 0-0 3-5 0-0 1-1 0-0	M-A 0-0 0-0 12-12 12-15 2-3 0-0 0-0 1-3 0-0	08 0 4 0 0 2 1 0 0	2 5 3 2 4 3 0 0	70T 2 9 3 2 6 4 0 0	5 3 3 4 1 3 2 1 0	0 1 8 10 2 0 1 2 0	2 2 22 37 6 13 0 4	0 0 1 3 4 0 0 1	0 0 2 2 1 0 1 1 0	1 0 2 1 2 0 1 0 0	0 3 0 0 0 0 0	0 0 0 1 1 0 0 0	16 15 23 15 7 -2 2	1 st FG% 3PT% FT% 2 nd FG% 3PT% FT% GM FG% 3PT% FT%	12-26 5-15 11-16 13-26 4-8 16-17 25-52 9-23 27-33	48.2% 33.3% 68.8% 50.0% 50.0% 94.1% 48.1% 30.1% 81.8%
2 24 1 15 33 3 3 5 0 13	Adrio Balley Ethan Hender Isaiah Joe Mason Jones Jimmy Whitt. Desi Sills Peggie Chane Jalen Harris Jeantal Cylla Emeka Obukom	son F G G Ir. G	11:56 29:53 34:39 36:46 35:44 31:09 08:29 10:13 00:39	M-A 1-2 1-2 4-12 11-19 2-5 5-9 0-1 1-1 0-0 0-1	M-A 0-1 0-0 2-8 3-7 0-0 3-5 0-0 1-1 0-0 0-1	M-A 0-0 0-0 12-12 12-15 2-3 0-0 0-0 1-3 0-0	08 0 4 0 0 2 1 0 0 0	2 5 3 2 4 3 0 0	70T 2 9 3 2 6 4 0 0	5 3 3 4 1 3 2 1 0	0 1 8 10 2 0 1 2 0	2 2 22 37 6 13 0 4 0	0 0 1 3 4 0 0 1	0 0 2 2 1 0 1 1 0 0	1 0 2 1 2 0 1 0 0	0 3 0 0 0 0 0	0 0 0 1 1 0 0 0	16 15 23 15 7 -2 2	1 st FG% 3PT% FT% 2 nd FG% 3PT% FT% GM FG% 3PT% FT%	12-26 5-15 11-16 13-26 4-8 16-17 25-52 9-23 27-33	48.2% 33.3% 68.8% 50.0% 50.0% 94.1% 48.1% 30.1% 81.8%
2 24 1 15 33 3 3 5 0 13	Adrio Balley Ethan Hender Isaiah Joe Mason Jones Jimmy Whitt. Desi Sills Peggie Chane Jalen Harris Jeantal Cylla Emeka Obukom	son F G G G Ir. G	11:56 29:53 34:39 36:46 35:44 31:09 08:29 10:13 00:39 00:32	M-A 1-2 1-2 4-12 11-19 2-5 5-9 0-1 1-1 0-0 0-1	M-A 0-1 0-0 2-8 3-7 0-0 3-5 0-0 1-1 0-0 0-1	M-A 0-0 0-0 12-12 12-15 2-3 0-0 0-0 1-3 0-0 0-0	08 0 4 0 0 2 1 0 0 0	2 5 3 2 4 3 0 0 0	70T 2 9 3 2 6 4 0 0 0	5 3 3 4 1 3 2 1 0	0 1 8 10 2 0 1 2 0	2 2 22 37 6 13 0 4 0	0 0 1 3 4 0 0 1 0	0 0 2 2 1 0 1 1 0 0	1 0 2 1 2 0 1 0 0 0	0 3 0 0 0 0 0 0 0	0 0 0 1 1 0 0 0	16 15 23 15 7 -2 2 -1 -1	1 st FG% 3PT% FT% 2 nd FG% 3PT% FT% GM FG% 3PT% FT%	12-26 5-15 11-16 13-26 4-8 16-17 25-52 9-23 27-33	48.2% 33.3% 68.8% 50.0% 50.0% 94.1% 48.1% 30.1% 81.8%
2 24 1 15 33 3 3 5 0 13 oat	Adrio Balley Ethan Hender Isalah Joe Mason Jones Jimmy Whitt J Desi Sills Peoggle Chane Jalen Harris Jeantal Cyla Erneka Obuken als	son F G G G G r G y welu	11:56 29:53 34:39 36:46 35:44 31:09 08:29 10:13 00:39 00:32	M-A 1-2 1-2 4-12 11-19 2-5 5-9 0-1 1-1 0-0 0-1	M-A 0-1 0-0 2-8 3-7 0-0 3-5 0-0 1-1 0-0 0-1	M-A 0-0 0-0 12-12 12-15 2-3 0-0 0-0 1-3 0-0 0-0	08 0 4 0 0 2 1 0 0 0 0 1 8	2 5 3 2 4 3 0 0 0 0 1 20	TOT 2 9 3 2 6 4 0 0 0 0 2 28	5 3 3 4 1 3 2 1 0	0 1 8 10 2 0 1 2 0 0 0	2 2 22 37 6 13 0 4 0 0	0 0 1 3 4 0 0 1 0 0	0 0 2 2 1 0 1 1 0 0 7	1 0 2 1 2 0 1 0 0 0 7 ical	0 3 0 0 0 0 0 0 0 0	0 0 0 1 1 0 0 0 0	16 15 23 15 7 -2 2 -1 -1	1 st FG% 3PT% FT% 2 nd FG% 3PT% FT% GM FG% 3PT% FT%	12-26 5-15 11-16 13-26 4-8 16-17 25-52 9-23 27-33	48.2% 33.3% 68.8% 50.0% 50.0% 94.1% 48.1% 30.1% 81.8%
2 24 1 15 33 3 3 5 0 13 oat	Adrio Balley Ethan Hender Isaiah Joe Mason Jones Jimmy Whitt. Desi Sills Peggie Chane Jalen Harris Jeantal Cylla Emeka Obukom	son F G G G Ir. G	11:56 29:53 34:39 36:46 35:44 31:09 08:29 10:13 00:39 00:32	M-A 1-2 1-2 4-12 11-19 2-5 5-9 0-1 1-1 0-0 0-1	M-A 0-1 0-0 2-8 3-7 0-0 3-5 0-0 1-1 0-0 0-1	M-A 0-0 0-0 12-12 12-15 2-3 0-0 1-3 0-0 0-0 27-33	08 0 4 0 0 2 1 0 0 0 0 1 8	2 5 3 2 4 3 0 0 0 0 1	TOT 2 9 3 2 6 4 0 0 0 0 2 28	5 3 3 4 1 3 2 1 0 0	0 1 8 10 2 0 1 2 0 0 0	2 2 22 37 6 13 0 4 0	0 0 1 3 4 0 0 1 0 0	0 0 2 2 1 0 1 1 0 0 7	1 0 2 1 2 0 1 0 0 0 7 ical	0 3 0 0 0 0 0 0 0 0 0 0 0 0 0 0 0 0 0 0	0 0 0 1 1 0 0 0 0	16 15 23 15 7 -2 2 -1 -1	1 st FG% 3PT% FT% 2 nd FG% 3PT% FT% GM FG% 3PT% FT%	12-26 5-15 11-16 13-26 4-8 16-17 25-52 9-23 27-33	48.2% 33.3% 68.8% 50.0% 50.0% 94.1% 48.1% 30.1% 81.8%
2 24 1 15 33 3 35 5 0 13 out	Adrio Balley Ethan Hender Isalah Joe Mason Jones Jimmy Whitt J Desi Sills Peoggle Chane Jalen Harris Jeantal Cyla Erneka Obuken als	son F G G G G r G y welu	11:56 29:53 34:39 36:46 35:44 31:09 08:29 10:13 00:39 00:32	M-A 1-2 1-2 1-2 4-12 11-19 2-5 5-9 0-1 1-1 0-0 0-1 25-52	M-A 0-1 0-0 2-8 3-7 0-0 3-5 0-0 1-1 0-0 0-1	M-A 0-0 0-0 12-12 12-15 2-3 0-0 1-3 0-0 1-3 0-0 27-33 ts from	08 0 4 0 0 2 1 0 0 0 0 1 8	DR 2 5 3 2 4 3 0 0 0 0 1 20	TOT 2 9 3 2 6 4 0 0 0 2 28	5 3 3 4 1 3 2 1 0 0	0 1 8 10 2 0 1 2 0 0 0	2 2 2 37 6 13 0 4 0 0 0 86	0 0 1 3 4 0 0 1 0 0	0 0 2 2 1 0 1 1 0 0 7 7 echn	1 0 2 1 2 0 1 0 0 0 0 1 1 1 1 1 1 1 1 1	0 3 0 0 0 0 0 0 0 0 0 0 0 0 0 0 0 0 0 0	0 0 0 1 1 0 0 0 0 0 0 0 0 0 0 0 0 0 0 0	16 15 23 15 7 -2 2 -1 -1	1 st FG% 3PT% FT% 2 nd FG% 3PT% FT% GM FG% 3PT% FT%	12-26 5-15 11-16 13-26 4-8 16-17 25-52 9-23 27-33	48.2% 33.3% 68.8% 50.0% 50.0% 94.1% 48.1% 30.1% 81.8%
2 24 1 15 33 3 35 5 0 13 oar	Adrio Balley Ethan Hender Isalah Joe Mason Jones Jimmy Whitt J Desi Silis Peggie Chane Jalen Harris Jeantal Cylla Emeka Obuke m	G G G G G G G G G G G G G G G G G G G	11:56 29:53 34:39 36:46 35:44 31:09 08:29 10:13 00:39 00:32 AR	M-A 1-2 1-2 1-2 4-12 11-19 2-5 5-9 0-1 1-1 0-0 0-1 25-52	M-A 0-1 0-0 2-8 3-7 0-0 3-5 0-0 1-1 0-0 0-1 9-23	M-A 0-0 0-0 12-12 12-15 2-3 0-0 1-3 0-0 1-3 0-0 27-33 ts from	08 0 4 0 0 2 1 0 0 0 0 1 8	2 5 3 2 4 3 0 0 0 0 1 1 20 TE	101 2 9 3 2 6 4 0 0 0 0 2 28	5 3 3 4 1 3 2 1 0 0 0 22	0 1 8 10 2 0 1 2 0 0 0	2 2 22 37 6 13 0 4 0 0	0 0 1 3 4 0 0 1 0 0	0 0 2 2 1 0 1 1 0 0 7	1 0 2 1 2 0 1 0 0 0 7 ical	0 3 0 0 0 0 0 0 0 0 0 0 0 0 0 0 0 0 0 0	0 0 0 1 1 1 0 0 0 0 0 0	16 15 23 15 7 -2 2 -1 -1	1 st FG% 3PT% FT% 2 nd FG% 3PT% FT% GM FG% 3PT% FT%	12-26 5-15 11-16 13-26 4-8 16-17 25-52 9-23 27-33	48.2% 33.3% 68.8% 50.0% 50.0% 94.1% 48.1% 30.1% 81.8%
2 24 1 15 33 3 5 0 13 out	Adrio Balley Ethan Hender Isalah Joe Mason Jones Jimmy Whitt Desi Sills Desi Sills Desi Sills Jeantal Cylia Jemeka Obuken m als Jest Iead t Scoring Run	G G G G G G G G G G G G G G G G G G G	11:56 29:53 34:39 36:46 35:44 31:09 08:29 10:13 00:39 00:32	M-A 1-2 1-2 1-2 4-12 11-19 2-5 5-9 0-1 1-1 0-0 0-1 25-52	M-A 0-1 0-0 2-8 3-7 0-0 3-5 0-0 1-1 0-0 0-1 9-23 Poir Turr Pain Seco	MA 0-0 0-0 12-12 12-15 2-3 0-0 1-3 0-0 0-0 27-33 ts from overs	08 0 4 0 0 0 2 1 0 0 0 0 1 1 8	2 5 3 2 4 3 0 0 0 0 1 20	TOT 2 9 3 2 6 4 0 0 0 2 28 ENN 9 9 28	5 3 3 4 1 3 2 1 0 0 0 22 ARP 24 20	0 1 8 10 2 0 1 2 0 0 0	2 2 2 37 6 13 0 4 0 0 0 86	0 0 1 3 4 0 0 1 0 0	0 0 2 2 1 0 1 1 0 0 7 7 echn	1 0 2 1 2 0 1 0 0 0 0 1 1 1 1 1 1 1 1 1	0 3 0 0 0 0 0 0 0 0 0 0 0 0 0 0 0 0 0 0	0 0 0 1 1 0 0 0 0 0 0 0 0 0 0 0 0 0 0 0	16 15 23 15 7 -2 2 -1 -1	1 st FG% 3PT% FT% 2 nd FG% 3PT% FT% GM FG% 3PT% FT%	12-26 5-15 11-16 13-26 4-8 16-17 25-52 9-23 27-33	48.2% 33.3% 68.8% 50.0% 50.0% 94.1% 48.1% 30.1% 81.8%

- · 37 points from Arkansas guard Mason Jones led Arkansas past the Tennessee basketball
- points on 7-of-16 shooting, while knocking down four 3-point baskets.

 Vols junior **Yves Pons** finished just short of a double-double, posting 12 points and a team-high nine rebounds. He also added a block to extend his streak of consecutive games with at least one block to 28.
- The Razorbacks controlled the game's opening six minutes, running out of the gates to the tune of a 16-3 run, led by 11 points from Jones.

 Just past the midpoint of the opening half, the Vols cut into the Arkansas advantage,

- Game Time: 205 PM Game Duration: 202 Attendance: 19743 96.71 96.71 96.71 96.71 96.71 96.71 96.71 17 4-6 16-29 5-9 4-6 22-47 6-16 SPTN FT% SPTN FT% M FG% SPTN FT% NO. Name 10 John Fulke 14-29 4-11 0-0 11-19 2-3 7-13 25-48 6-14 3PT% FT% M FG% 3PT% FT% | Flat | TENN | Points from |
- A game-high 22 points on 10-of-15 shooting from John Fulkerson led the way as Tennessee defeated Florida for the fourth consecutive time. The win also marks the Vols' 50th regular-season SEC victory under fifth-year head coach **Rick Barnes**.
- Vols freshman Josiah-Jordan James stuffed the stat sheet, recording 12 points, eight
- The Vols began the contest red hot from the floor, connecting on eight of 14 field goals and forcing the Gators into six turnovers by the 8:00 media timeout.
- James connected on his first two 3-point attempts and led the Vols with eight points
- through the game's opening 10 minutes.

 At the six-minute mark of the first half, UT senior **Jordan Bowden** nailed a 3-point shot, his first of 10 points on the afternoon. Then, a block by James on the defensive end. followed by a made triple by Santiago Vescovi extended the Tennessee lead to 26-14 and forced a Florida timeout.

 • The Vols' defense was suffocating in the opening stanza, holding the Gators to zero
- made field goals in the final 9:48 of the first half. The Florida field-goal drought extended
- Tennessee held a 32-17 advantage at halftime, shooting at a 48 percent clip (14-29) in the opening 20 minutes, with James leading all scorers with 10 points at the break.
- A 14-2 run by the Gators narrowed their deficit to just seven points with under eight minutes to go.

 • Leading 55-54 with under 2:30 left in the contest, the Vols in-bounded the ball with two
- seconds remaining on the shot clock, before Fulkerson buried his first career 3-point field goal. The momentum from that sequence carried Tennessee to victory.
- To seal the win, Fulkerson grabbed an offensive rebound and authoritatively made another dunk, further energizing a Thompson-Boling Arena packed with 19,743 fans.
- Grad transfer forward Kerry Blackshear and sophomore guard Noah Locke led the way offensively for the Gators, scoring 20 and 15 points, respectively

- In the half's final seven minutes, the Razorbacks regained control, increasing their lead to as many as 16 points, taking a 40-27 lead into the halftime break.
 Out of the locker room, Arkansas opened the half with a layup from Adrio Bailey, before
- UT broke off an 11-0 run and managed to cut its deficit to two points, 45-43.
- The Razorbacks responded to the Vols run, stretching their lead back to double digits, never leading by fewer than nine points over the contest's final 12 minutes.

2019-20 Tennessee Basketball Tennessee Combined Team Statistics (as of Feb 29, 2020) All games



RECORD:	OVERALL	HOME	AWAY	NEUTRAL
ALL GAMES	16-13	11-5	3-7	2-1
CONFERENCE	8-8	5-3	3-5	0-0
NON-CONFERENCE	8-5	6-2	0-2	2-1

					Total		3-Poir	nt	F-Thro	W		Rebou	ınds									
##	Player	gp-gs	min	avg	fg-fga	fg%	3fg-fga	3fg%	ft-fta	ft%	off	def	tot	avg	pf	dq	a	to	blk	stl	pts	avg
23	Bowden, Jordan	29-29	992	34.2	132-344	.384	47-164	.287	85-103	.825	14	103	117	4.0	64	1	76	47	10	29	396	13.7
10	Fulkerson, John	29-29	861	29.7	141-230	.613	1-2	.500	97-131	.740	58	112	170	5.9	87	1	37	54	26	33	380	13.1
01	Turner,Lamonte	11-11	369	33.5	40-129	.310	11-47	.234	44-59	.746	7	32	39	3.5	21	0	78	42	2	20	135	12.3
25	Santiago Vescovi	17-17	510	30.0	58-153	.379	33-92	.359	38-47	.809	10	46	56	3.3	54	2	66	63	2	21	187	11.0
35	Pons, Yves	29-29	975	33.6	123-250	.492	26-80	.325	44-69	.638	50	105	155	5.3	77	1	32	46	70	13	316	10.9
05	James, Josiah-Jordan	25-24	752	30.1	62-169	.367	26-71	.366	31-40	.775	26	113	139	5.6	61	3	73	63	22	20	181	7.2
21	Nkamhoua, Olivier	29-0	341	11.8	39-70	.557	1-5	.200	19-31	.613	33	58	91	3.1	47	0	10	30	15	4	98	3.4
13	Johnson, Jalen	29-2	446	15.4	29-80	.363	18-59	.305	17-19	.895	14	47	61	2.1	43	2	29	16	13	10	93	3.2
34	Plavsic, Uros	14-3	114	8.1	16-38	.421	0-0	.000	10-15	.667	8	7	15	1.1	23	0	3	8	0	3	42	3.0
00	Gaines, Davonte	27-1	294	10.9	19-55	.345	3-18	.167	31-43	.721	15	40	55	2.0	34	0	14	11	6	21	72	2.7
33	Kent,Zach	2-0	10	5.0	1-2	.500	1-2	.500	0-0	.000	0	2	2	1.0	1	0	0	1	0	0	3	1.5
03	Pember, Drew	22-0	121	5.5	8-24	.333	3-15	.200	10-14	.714	10	12	22	1.0	14	0	5	5	2	1	29	1.3
04	Fleschman, Jacob	5-0	8	1.6	1-3	.333	1-3	.333	0-0	.000	1	0	1	0.2	1	0	2	1	0	0	3	0.6
30	Jancek, Brock	5-0	7	1.4	0-2	.000	0-0	.000	0-0	.000	1	0	1	0.2	0	0	0	0	0	0	0	0.0
	Team										44	44	88					10				
	Total	29	5800		669-1549	.432	171-558	.306	426-571	.746	291	721	1012	34.9	527	10	425	397	168	175	1935	66.7
	Opponents	29	5800		631-1590	.397	175-545	.321	395-563	.702	305	663	968	33.4	562	-	287	378	87	221	1832	63.2

TEAM STATISTICS	UT	OPP		Date	Opponent		Score	Att.
SCORING	1935	1832	_	11/05/19	UNC ASHEVILLE	W	78-63	19273
Points per game	66.7	63.2		11/12/19	MURRAY STATE	W	82-63	16913
Scoring margin	+3.6	-	1	11/16/19	vs Washington	W	75-62	6802
FIELD GOALS-ATT	669-1549	631-1590		11/20/19	ALABAMA STATE	W	76-41	18176
Field goal pct	.432	.397		11/25/19	CHATTANOOGA	W	58-46	18556
3 POINT FG-ATT	171-558	175-545	2	11/29/19	vs Florida State	L	57-60	2500
3-point FG pct	.306	.321	2	11/30/19	vs VCU	W	72-69	2500
3-pt FG made per game	5.9	6.0		12/04/19	FLORIDA A&M	W	72-43	17187
FREE THROWS-ATT	426-571	395-563		12/14/19	MEMPHIS	L	47-51	21868
Free throw pct	.746	.702		12/18/19	at Cincinnati	L	66-78	12012
F-Throws made per game	14.7	13.6		12/21/19	JACKSONVILLE STATE	W	75-53	18247
REBOUNDS	1012	968		12/28/19	WISCONSIN	L	48-68	21678
Rebounds per game	34.9	33.4	*	01/04/20	LSU	L	64-78	18653
Rebounding margin	+1.5	-	*	01/07/20	at Missouri	W	69-59	8663
ASSISTS	425	287	*	01/11/20	SOUTH CAROLINA	W	56-55	19603
Assists per game	14.7	9.9	*	01/15/20	at Georgia	L	63-80	10313
TURNOVERS	397	378	*	01/18/20	at Vanderbilt	W	66-45	12693
Turnovers per game	13.7	13.0	*	01/21/20	OLE MISS	W	73-48	17031
Turnover margin	-0.7	-	3	01/25/20	at Kansas	L	68-74	16300
Assist/turnover ratio	1.1	0.8	*	01/28/20	TEXAS A&M	L	58-63	17722
STEALS	175	221	*	02/01/20	at Mississippi St.	L	73-86	8113
Steals per game	6.0	7.6	*	02/04/20	at Alabama	W	69-68	9651
BLOCKS	168	87	*	02/08/20	KENTUCKY	L	64-77	21232
Blocks per game	5.8	3.0	*	02/11/20	ARKANSAS	W	82-61	17222
ATTENDANCE	301666	127854	*	2/15/20	at South Carolina	L	61-63	15085
Home games-Avg/Game	16-18854	10-11605	*	02/18/20	VANDERBILT	W	65-61	18562
Neutral site-Avg/Game	-	3-3934	*	02/22/20	at Auburn	L	66-73	9121
			*	02/26/20	at Arkansas	L	69-86	14101
Score by Periods 1st	2nd Totals		*	02/29/20	FLORIDA	W	63-58	19743

Tennessee 917 1018 1935 Opponents 861 971 1832

^{1 =} James Naismith Classic (Toronto, Ont.) 2 = Emerald Coast Classic (Niceville, Fla.) 3 = Big 12/SEC Challenge * = Southeastern Conference game

2019-20 Tennessee Basketball Tennessee Combined Team Statistics (as of Feb 29, 2020) Conference games only



RECORD:	OVERALL	HOME	AWAY	NEUTRAL
ALL GAMES	8-8	5-3	3-5	0-0
CONFERENCE	8-8	5-3	3-5	0-0
NON-CONFERENCE	0-0	0-0	0-0	0-0

					Total		3-Poir	nt	F-Thro	W		Rebou	nds									
##	Player	gp-gs	min	avg	fg-fga	fg%	3fg-fga	3fg%	ft-fta	ft%	off	def	tot	avg	pf	dq	a	to	blk	stl	pts	avg
10	Fulkerson, John	16-16	495	30.9	78-136	.574	1-2	.500	69-90	.767	31	66	97	6.1	47	0	18	30	14	15	226	14.1
23	Bowden, Jordan	16-16	566	35.4	73-193	.378	21-92	.228	55-68	.809	10	55	65	4.1	38	1	44	27	5	17	222	13.9
25	Santiago Vescovi	16-16	478	29.9	54-144	.375	32-87	.368	38-46	.826	10	41	51	3.2	49	1	63	63	2	20	178	11.1
35	Pons, Yves	16-16	552	34.5	64-137	.467	12-41	.293	18-33	.545	31	54	85	5.3	45	1	23	31	39	7	158	9.9
05	James, Josiah-Jordan	12-11	363	30.3	33-83	.398	17-39	.436	13-18	.722	10	50	60	5.0	30	2	37	27	15	12	96	8.0
13	Johnson, Jalen	16-2	291	18.2	18-50	.360	12-39	.308	13-14	.929	10	28	38	2.4	36	2	23	10	10	10	61	3.8
34	Plavsic, Uros	13-3	110	8.5	16-38	.421	0-0	.000	10-15	.667	8	7	15	1.2	22	0	3	8	0	3	42	3.2
21	Nkamhoua, Olivier	16-0	144	9.0	13-18	.722	0-1	.000	13-17	.765	9	23	32	2.0	20	0	6	13	8	1	39	2.4
00	Gaines, Davonte	15-0	148	9.9	9-25	.360	0-6	.000	9-17	.529	9	23	32	2.1	23	0	4	6	2	11	27	1.8
03	Pember, Drew	12-0	49	4.1	4-10	.400	2-7	.286	2-2	1.000	2	3	5	0.4	8	0	2	2	0	0	12	1.0
30	Jancek, Brock	2-0	2	1.0	0-2	.000	0-0	.000	0-0	.000	1	0	1	0.5	0	0	0	0	0	0	0	0.0
04	Fleschman, Jacob	2-0	2	1.0	0-0	.000	0-0	.000	0-0	.000	1	0	1	0.5	1	0	1	0	0	0	0	0.0
	Team										25	20	45					4				
	Total	16	3200		362-836	.433	97-314	.309	240-320	.750	157	370	527	32.9	319	7	224	221	95	96	1061	66.3
	Opponents	16	3200		348-867	.401	103-322	.320	262-357	.734	189	352	541	33.8	320	-	157	205	47	127	1061	66.3

TEAM STATISTICS	UT	OPP
SCORING	1061	1061
Points per game	66.3	66.3
Scoring margin	+0.0	-
FIELD GOALS-ATT	362-836	348-867
Field goal pct	.433	.401
3 POINT FG-ATT	97-314	103-322
3-point FG pct	.309	.320
3-pt FG made per game	6.1	6.4
FREE THROWS-ATT	240-320	262-357
Free throw pct	.750	.734
F-Throws made per game	15.0	16.4
REBOUNDS	527	541
Rebounds per game	32.9	33.8
Rebounding margin	-0.9	-
ASSISTS	224	157
Assists per game	14.0	9.8
TURNOVERS	221	205
Turnovers per game	13.8	12.8
Turnover margin	-1.0	-
Assist/turnover ratio	1.0	0.8
STEALS	96	127
Steals per game	6.0	7.9
BLOCKS	95	47
Blocks per game	5.9	2.9
ATTENDANCE	149768	87740
Home games-Avg/Game	8-18721	8-10968
Neutral site-Avg/Game	-	0-0

Score by Periods	1st	2nd	Totals
Tennessee	502	559	1061
Opponents	483	578	1061

	Date	Opponent		Score	Att.
*	01/04/20	LSU	L	64-78	18653
*	01/07/20	at Missouri	W	69-59	8663
*	01/11/20	SOUTH CAROLINA	W	56-55	19603
*	01/15/20	at Georgia	L	63-80	10313
*	01/18/20	at Vanderbilt	W	66-45	12693
*	01/21/20	OLE MISS	W	73-48	17031
*	01/28/20	TEXAS A&M	L	58-63	17722
*	02/01/20	at Mississippi St.	L	73-86	8113
*	02/04/20	at Alabama	W	69-68	9651
*	02/08/20	KENTUCKY	L	64-77	21232
*	02/11/20	ARKANSAS	W	82-61	17222
*	2/15/20	at South Carolina	L	61-63	15085
*	02/18/20	VANDERBILT	W	65-61	18562
*	02/22/20	at Auburn	L	66-73	9121
*	02/26/20	at Arkansas	L	69-86	14101
*	02/29/20	FLORIDA	W	63-58	19743

^{1 =} James Naismith Classic (Toronto, Ont.) 2 = Emerald Coast Classic (Niceville, Fla.) 3 = Big 12/SEC Challenge * = Southeastern Conference game





DAVONTE GAINES duh-VON-tav Fr. • G • 6-7 • 178 • Buffalo, N.Y./Hargrave Military Academy (Va.) GP/GS PPG APG RPG FG% 3FG% FT% 27/1 2.7 0.5 2.0 3.45 167 701

Career Highs Pts: 9 Reb: 7 Ast: 3 Stl: 3 Min: 26

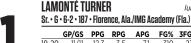
luh-MON-tay

- True freshman has appeared in all but two games thus far, averaging 10.9 minutes per game
- The coaching staff loves his effort and intensity level, particularly on the defensive end of the floor
- Scored seven points and grabbed five rebounds at Arkansas (2/26/20)
- Pulled in a season-high seven boards and nabbed a season-high-tying three steals during UT's home win over Arkansas (2/11/20) in 26 minutes off the bench
- Earned his first career start and played 26 minutes against Wisconsin (12/28/19)









FG% 3FG% 19-20 Career 106/36 10.2 2.9 3.3 .382 .341 .801 Career Highs Pts: 25 Reb: 9 Ast: 14 Stl: 4 Min: 41

GP/GS PPG RPG APG FG% 3FG% FT%

- Announced following UT's win on Dec. 21 that he was ending his UT career due to thoracic outlet syndrome
- At that time, his 7.1 apg ranked second in the SEC and 11th nationally
- Preseason All-SEC pick and Cousy Award candidate finished 12th in program history with 347 career assists • His 171 career 3-pointers are tied for 11th-most in program history
- He is one of only five Vols ever to total 1,000 points, 300 rebounds and 300 assists in their career
- The 2018 SEC Co-Sixth Man of the Year graduated in May of 2019 with a degree in Communication Studies

DREW PEMBER Fr. • F • 6-9 • 207 • Knoxville, Tenn./Bearden High School

- True freshman from Knoxville has seen action in 21 games, averaging 5.8 minutes off the bench
- Missed the last two games and remains day-to-day in concussion protocol
- Played 10 minutes against South Carolina (1/11/20), tallying five points and two rebounds
- Provided an instant impact against Memphis (12/14/19), logging four points, four rebounds and an assist
- Tallied first collegiate points (8), blocks (2) and assist (1), while also pulling in five rebounds in UT's victory over Alabama State (11/20/19)





JACOB FLESCHMAN

Jr. • G • 6-3 • 176 • Austin, Texas/Westlake High School

	GP/GS	PPG	RPG	APG	FG%	3FG%	FT%
19-20	5/0	0.6	0.2	0.4	.333	.333	-
Career	12/0	0.5	0.2	0.3	.286	.333	-
_							

Career Highs Pts: 8 Reb: 5 Ast: 1 Stl: 1 Min: 15

- Career Highs Pts: 3 Reb: 1 Asst: 1 Stl: -
- Rick Barnes surprised him following the Vols' victory at Vanderbilt (1/18/20) by announcing to the team that he was being placed on scholarship
- Extremely accurate shooter is on track to complete his degree in Business Finance in May
- Scored three points in two minutes of action in UT's victory over Alabama State (11/20/19)
- After redshirting his first year in the program (2016-17), he has appeared in 11 career games
- Known to his teammates by his nickname, "Blackjack" (given to him as an 8-year-old by Kevin Durant)









Fr. • G • 6-6 • 208 • Charleston, S.C./Porter-Gaud School

	GP/GS	PPG	RPG	APG	FG%	3FG%	FT%
9-20	25/24	7.2	5.6	2.9	.367	.366	.775

Career Highs Pts: 15 Reb: 13 Ast: 6 Stl: 3 Min: 40

- Recently returned from a four-game injury absence (groin)
- Ranks first on UT in 3-point percentage (.366) and second in rebounding (5.6 rpg) and assists (2.9 apg)
- Ranks second on the team with 3.1 assists per game during SEC play
- Against Florida (2/29/20), he tallied 12 points, eight rebounds and a season-high-tying six assists
- Logged career-highs for points (15) and minutes (39) in his SEC debut vs. LSU (1/4/20)
- Has totaled 10+ rebounds twice this season, with a high of 13 vs. Alabama State (11/20/19)







Jr. • F • 6-9 • 212 • Kingsport, Tenn./The Christ School (N.C.)

	GP/GS	PPG	RPG	APG	SPG	FG%	FT%
19-20	29/29	13.1	5.9	1.3	1.1	.613	.740
Career	105/37	5.6	3.4	0.8	0.7	.583	.711

- Career Highs Pts: 25 Reb: 12 Asst: 5 Stl: 4 Min: 37
- On track to complete his degree in Recreation and Sport Management in May
- Ranks second on the team in scoring (13.1 ppg) and leads the squad in rebounding (5.9 rpg)
- Averaging 17.1 ppg over the team's last eight games, scoring 20+ three times and 15+ six times
- Leads the Vols in scoring during league play and ranks 16th in the SEC with 14.1 ppg
- Scored 22 points against Florida (2/29/20), hitting a career-high 10 field goals and his first career 3-pointer
- Poured in a career-high 25 points at South Carolina (2/15/20) and added a game-high nine rebounds





JALEN JOHNSON

- Jr. G 6-6 196 Durham, N.C./Wesleyan Christian Academy GP/GS PPG RPG APG FG% 3FG% FT% 68/2 2.2 1.3 0.6 .408 .353
- Career Highs Pts: 13 Reb: 6 Asst: 5 Blk: 3 Min: 29
- · Completed his degree in Communication Studies in December; now wears the "SEC Graduate" patch • Earned his first career start in UT's home win over Arkansas (2/11/20)
- At Mississippi State (2/1/20), he recorded career-highs in points (13), assists (5) and steals (4)
- Is enrolled in UT's VOLeaders Academy, an intensive, year-long leadership curriculum
- Serves on UT's Student-Athlete Advisory Committee (SAAC), along with fellow team rep John Fulkerson





OLIVIER NKAMHOUA OH-liv-ee-AY KAHM-wuh Fr. • F • 6-8 • 224 • Helsinki, Finland/ishop Walsh School (Md.)

	GP/GS	PPG	RPG	APG	FG%	3FG%	FT%
9-20	29/0	3.4	3.1	0.3	.557	.200	.613

Career Highs Pts: 11 Reb: 13 Blk: 3 StI: 1 Min: 23

- True freshman has been the first Vol off the bench in 14 games this season, averaging 12.1 mpg
- In limited action in a reserve role, he is shooting .722 (13-of-18) during SEC play
- Against Arkansas (2/11/20) he scored 10 points off the bench
- Scored 10 points, pulled in four rebounds and rejected two shot attempts against Ole Miss (1/21/20)
- Had 10 rebounds against Wisconsin (12/28/19), marking his second 10+ rebound effort of the season
- Recorded his first career double-double (11 pts, 13 rebs) in UT's win over Florida A&M (12/4/19)





- JORDAN BOWDEN RAU-din Sr. • G • 6-5 • 193 • Knoxville, Tenn./22 Feet Academy (S.C.)
- GP/GS PPG RPG APG FG% 3FG% FT% Career 130/97 10.3 3.5 .403
- Career Highs Pts: 28 Reb: 12 Asst: 7 Stl: 6
- On track to complete his degree in Africana Studies in May
- Ranks third among active SEC players in points (1,337) and fourth in steals (126) and 3-point makes (184)
- Tied for seventh in program history in 3-point makes (184) with former teammate Admiral Schofield
- Shooting an impressive .440 from 3-point range in the Vols' last four contests (11-of-25)
- Scored a career-high 28 points at Auburn (2/22/20), on a career-high nine made field goals • Knoxville's Carter High School retired his No. 3 jersey on Dec. 19





- SANTIAGO VESCOVI sahn-tee-AH-go vess-CO-vee Fr. • G • 6-3 • 188 • Montevideo, Uruguay/NBA Global Academy GP/GS PPG RPG APG FG% 3FG% FT%
- Career Highs Pts: 20 Reb: 8 Ast: 8 Stl: 3 Min: 39
- A mid-year addition to the roster, the 18-year-old guard arrived in Knoxville on Dec. 28 • Was surprised by his family, who traveled from Uruguay prior to UT's win over Florida (2/29/20)
- · Leads the Vols and ranks fifth in the SEC in assists with 3.9 per game during league play
- · Ranks eighth in the SEC in 3-point makes during league play, with 32 (2.0 3FG per game) • In the Arkansas win (2/11/20), he recorded season-highs in points (20) and assists (8)
- His six 3-pointers vs. LSU were the most makes ever by a Vol in his debut game





- UROŠ PLAVŠIĆ Ü-rōsh PLÄV-chich RS-Fr. • F • 7-0 • 240 • Ivanjica, Serbia/Arizona State University GP/GS PPG RPG BPG FG% 3FG% FT%
- Career Highs Pts: 16 Reb: 3 Blk: -
- Arizona State transfer was inactive for UT's first 15 games, as his NCAA waiver for immediate eligibility was denied; was finally ruled eligible by the NCAA's Committee for Legislative Relief on Jan. 14
- Scored eight points at Arkansas (2/26/20), averaging four points per shot and 1.33 points per minute
- Earned his first career start at Mississippi State (2/1/20), scoring 16 points on 6-of-12 shooting from the field in a season-high 26 minutes
- Stl: 1 Min: 26 Just the sixth 7-footer in program history and the first since Steve Hamer (1992-96)





- YVES PONS EEV PAHNS Jr. • G/F • 6-6 • 209 • Fuveau, France/INSEP Academy
- FG% 3FG% GP/GS PPG RPG BPG FT% 19-20 .593 Career 88/42 1.0 .497
- Career Highs Pts: 24 Reb: 14 Blk: 6 Stl: 2 Min: 40
- SEC Defensive Player of the Year candidate leads the SEC and ranks 23rd in NCAA with 2.4 blocks per game
- Needs just four blocks to break UT's single-season blocks record (three to tie)
- · Averaging 2.4 blocks per game in SEC play (39 total), which leads the league
- Has had 3+ blocks in 15 games this season and has recorded at least one block in every game • Recorded a double-double at Alabama (2/4/20), tallying 14 points and a career-high 14 rebounds • Scored a career-high 24 points, pulled in seven boards and blocked three shots at #3 Kansas (1/25/20)