

MISSISSIPPI STATE BULLDOGS MEN'S BASKETBALL

MARCH 7, 2020 // GREENVILLE, S.C. // BON SECOURS WELLNESS ARENA // 6:30 P.M. CT

GAME 32 • SEC TOURNAMENT SEMIFINALS

2019-20 SCHEDULE/RESULTS OVERALL RECORD26-5 HOME12-2

NE	NEUTRAL								
	RNK. (AP/USAT)						
DATE	MSU	OPP		OPPONENT	TV	TIME/RESULTS			
11/4	10/8	-/-		Lubbock Christian (Exh.)	SECN+	W, 78-57			
11/9	10/8	-/-		Southern Miss	SECN+	W, 91-58			
11/11	10/8	-/-		UT Martin	SECN+	W, 82-46			
11/15	10/8	-/-		Murray State	SECN+	W, 124-43			
<u>11/18</u>	10/8	-/-		Troy	SECN+	W, 122-82			
11/21	10/8	-/-		at Jackson State		W, 92-53			
11/25	10/8	-/-		at Marquette	WSN	W, 74-68			
11/28	10/8	-/-	ļ	vs. San Francisco	FloHoops	W, 73-38			
11/29	10/8	-/-	ļ	vs. Green Bay	FloHoops	W, 83-58			
11/30	10/8	3/3	ļ	vs. Stanford	FloHoops	L, 67-62			
12/8	10/8	RV/RV	#	West Virginia	SECN	L, 71-65			
12/16	15/14	-/-		at Louisiana	ESPN+	W, 64-48			
12/19	15/15	-/-	\$	vs. USF	FloHoops	W, 86-61			
12/21	15/15	-/-	\$	vs. Virginia	FloHoops	W, 72-59			
12/29	15/14	-/-		Little Rock	SECN+	W, 89-50			
1/2	15/14	-/-	*	Florida	SECN+	W, 93-47			
1/5	15/14	-/-	*	at Georgia	SECN	W, 73-66			
1/9	13/12	-/-	*	at Missouri	SECN	W, 79-64			
1/16	10/9	-/-	*	LSU	SECN+	W, 64-60			
1/20	9/9	1/2	*	at South Carolina	ESPN2	L, 81-79			
1/23	9/9	-/-	*	at Vanderbilt	SECN	W, 68-52			
1/26	9/9	-/-	*	Ole Miss	SECN	W, 80-39			
1/30	9/8	-/-	*	Auburn	SECN+	W, 78-73			
2/3	8/8	-/-	*	Georgia	SECN	W, 67-53			
2/6	8/8	23/25	*	at Tennessee	SECN	W, 72-55			
2/9	8/8	16/16	*	Texas A&M	ESPN	W, 69-57			
2/16	6/5	18/19	*	at Kentucky	ESPN2	L, 73-62			
2/20	9/9	-/-	*	at Auburn	SECN	W, 92-85 ^[OT]			
2/23	9/9	-/-	*	Alabama	SECN	L, 66-64			
2/27	10/9	-/RV	*	Arkansas	SECN	W, 92-83			
3/1	10/9	-/-	*	at Ole Miss	SECN+	W, 84-59			
3/6	9/9	-/-	٨	vs. LSU	SECN	W, 79-49			
3/7	9/9	15/18	٨	vs. Kentucky	ESPNU	6:30 PM			

Mar 20-23 NCAA First/Second Rounds

Mar 27-30 NCAA Regionals

NCAA Women's Final Four (New Orleans, La.) Anr 3-5

All Times Central Home Games In Bold

I — Greater Victoria Invitational

- # Rin 12/SEC Challenge
- \$ Duel in the Desert (Las Vegas, Nev.)
- * SFC Game

#HailStateHoops Communications Contacts

Josh Lively (Primary Contact)

Office: (662) 325-7556 Cell: (865) 235-9728

Email: jlively@athletics.msstate.edu

McRae Clay (Secondary Contact)

Office: (662) 325-7556 Cell: (601) 850-9610

Email: mclay@athletics.msstate.edu

@HailStateWBK



HailStateWBK

HailState.com



#2 MISSISSIPPI STATE

	26-5 (13-3 SEC)
Head Coach	Vic Schaefer
Record At MSU	220-61 (8th Season)
Career Record	300-171 (15th Season)

	COMPARISO	N
79.8	PPG	73.0
60.1	OPPG	59.7
.480	FG%	415
.331	3FG%	367
.683	FT%	725
37.8	RPG	34.0
14.7	APG	14.1
9.6	SPG	9.0
4.8	BPG	3.6



#3 KEI	NTUCKY
Record	22-7 (10-6 SE
anah.	Motthau Mitaha

'19-20 Record	22-7 (10-6 SEC)
Head Coach	Matthew Mitchell
Record At UK	303-132 (13th Season)
Career Record	333-161 (15th Season)

BULLDOG BITES

- Mississippi State finished second in the SEC by three games after being picked to place third. This marked the sixth-consecutive season that the Bulldogs have finished inside the top three of the conference.
- State had three All-SEC selections this year, as Jordan Danberry, Rickea Jackson and Jessika Carter were all named to the Second Team. Danberry also earned a spot on the All-Defensive Team, while Jackson was tabbed to the All-Freshman Team.
- Jackson made a strong case for being the SEC and National Freshman of the Year. During SEC play, she ranked fifth among all players with 16.5 ppg and eighth in field goal percentage (.480); she was also the team's second-leading rebounder (5.4 rpg).
- Accounted for 22 percent of MSU's scoring during conference games, her six games with 20-plus points matched the most by any freshman in the league. She's the only SEC freshman to score 30 points in a game this season after having 34 at Auburn.
- For the year, Jackson leads the team in scoring (14.8 ppg) and is third in rebounding (5.0 rpg). She has scored in double figures in 22 games, including 17 games with at least 15 points, and has shot 50 percent or better from the field 14 times.
- Danberry leads the team steals (2.4 spg) while ranking second in assists (3.1 apg) and third in scoring (12.7 ppg). Entering the tournament, the Naismith DPOY semifinalist ranks 23rd among Division I players in total steals (73) to pace a Mississippi State defense that leads the SEC in turnovers forced per game (21.0). She ranked fifth among Division I guards in field goal percentage (.520).
- With the departure of SEC Player of the Year **Teaira McCowan**, Mississippi State had a major void to fill in the post this season. Carter helped answer that need, averaging 13.6 points, 8.9 rebounds and 1.8 blocks per game. As a sophomore, McCowan averaged 8.7 points, 7.1 rebounds and 1.5 blocks per game. Carter is considered one of the most improved players in the country after significantly increasing her scoring (10.4 ppg) and rebounding (5.8 rpg) from last season.
- The sophomore forward ranked 10th in Division I in field goal percentage and 19th in offensive rebounds per game entering the event.
- Redshirt sophomore guard Myah Taylor is one of the best help-side defenders in the country. With 44 charges drawn and 62 steals. she's forced 106 turnovers this year, which accounts for 16 percent of MSU's turnovers forced. On the other end of the floor, her 2.72 assist/turnover ratio ranked 13th in the country and third in the SEC entering the tournament.
- Aliyah Matharu is the reigning SEC Freshman of the Week after averaging 21.0 ppg, 5.5 rpg and 2.5 apg vs. Arkansas and Ole Miss.

PROJECTED STARTING LINEUP (Based On Previous Game)

Mississippi State								
No.	Name	Pos.	HT.	CL.	Нометоwn	PPG	RPG	OTHER .
1	Myah Taylor	G	5-7	R-So.	Olive Branch, Miss.	5.9	1.4	4.7 apg
4	Jessika Carter	F/C	6-5	So.	Waverly Hall, Ga.	13.6	8.9	.589 FG%
5	Rickea Jackson	F	6-2	Fr.	Detroit, Mich.	14.8	5.0	.480 FG%
24	Jordan Danberry	G	5-8	Gr.	Conway, Ark.	12.7	3.8	2.4 spg
55	Chloe Bibby	G/F	6-1	Jr.	Warracknabeal, Australia	8.0	5.4	38 3FGs

OFF THE BENCH

No.	Name	Pos.	HT.	CL.	Hometown	PPG	RPG	OTHER .
00	Jayla Hemingway	G	5-11	Fr.	Collierville, Tenn.	1.7	1.0	6.6 mpg
2	Andra Espinoza-Hunter	G	5-11	Jr.	Ossining, N.Y.	4.8	1.1	22 3FGs
3	Aliyah Matharu	G	5-7	Fr.	Washington, D.C.	6.5	1.6	29 3FGs
10	JaMya Mingo-Young	G	5-8	Fr.	Bogalusa, La.	4.4	2.0	1.5 apg
11	Xaria Wiggins	G	6-1	So.	Virginia Beach, Va.	4.2	1.5	.378 3FG%
20	Yemiyah Morris	C	6-6	Jr.	San Bernardino, Calif.	3.0	2.1	0.9 bpg

SERIES HISTORY

Overall - MSII trails 21-28 Home: Tied 10-10 Away: MSU trails 9-13 Neutral: MSU trails 2-5

Last Meeting: MSIJ lost 73-62 at Kentucky (2/16/2020) Streak: MSU has lost one straight

TV INFORMATION

Network - ESPNII Play-by-Play: Courtney Lyle Analyst: Carolyn Peck

RADIO/STREAMING

Network - MSII Radio Network Play-by-Play: Jason Crowder Analyst: Charlie Winfield

Facebook.com/HailStateWBK

MISSISSIPPI STATE 2019-20 RADIO/TV ROSTER



00 JAYLA HEMINGWAY G • 5-11 • Fr. • Collierville, Tenn.



MYAH TAYLOR G • 5-7 • RSo. • Olive Branch, Miss.



ANDRA ESPINOZA-HUNTER G • 5-11 • Jr. • Ossining, N.Y.



ALIYAH 3 MATHARU G • 5-7 • Fr. • Washington, D.C.



JESSIKA CARTER F/C • 6-5 • So. • Waverly Hall, Ga.



RICKEA **JACKSON** F • 6-2 • Fr. • Detroit, Mich.



JAMYA MINGO-YOUNG G • 5-8 • Fr. • Bogalusa, La.



11 XARIA WIGGINS G • 6-1 • So. • Virginia Beach, Va.



13 PROMIS PROMISE C • 6-5 • RSo. • Issaquah, Wash.



14 COOKS SIDNEY F/C • 6-4 • Jr. • Kenosha, Wis.



20 YEMIYAH MORRIS C • 6-6 • Jr. • San Bernardino, Calif.



JORDAN DANBERRY G • 5-8 • Gr. • Conway, Ark.



55 CHLOE BIBBY



G/F • 6-1 • Jr. • Warracknabeal, Australia



VIC SCHAEFER **Head Coach** 8th Season



JOHNNIE HARRIS Associate Head Coach 8th Season



DIONNAH JACKSON-DURRETT Associate Head Coach



ELENA LOVATO Assistant Coach 2nd Season (4th Overall)

PRONUNCIATIONS

Andra Espinoza-Hunter AHN-druh Dionnah Jackson-Durrett Dee-AHN-ah Jackson-DUR-et Elena Lovato E-LANE-Ah LO-Vah-Toe Aliyah Matharu uh-LEE-yuh muh-THAR-oo <u>Yemiyah</u> Morris yeh-MY-yuh Xaria Wiggins

ZAR-ee-ah

MISSISSIPPI STATE 2019-20 NUMERICAL ROSTER

		1.110		icon i i ciail loi? Lo norilmoal mocilm			
No.	Player	Pos.	Ht.	Cl.	Hometown (High School/Previous School)		
00	Jayla Hemingway	G	5-11	Fr.	Collierville, Tenn. (Houston HS)		
1	Myah Taylor	G	5-7	R-So.	Olive Branch, Miss. (Olive Branch HS)		
2	Andra Espinoza-Hunter	G	5-11	Jr.	Ossining, N.Y. (UConn)		
3	Aliyah Matharu	G	5-7	Fr.	Washington, D.C. (Bishop McNamara HS)		
4	Jeśsika Carter	F/C	6-5	So.	Waverly Hall, Ga. (Harris County HS)		
5	Rickea Jackson	F	6-2	Fr.	Detroit, Mich. (Detroit Edison Public School Academy)		
10	JaMya Mingo-Young	G	5-8	Fr.	Bogalusa, La. (Loranger HS)		
11	Xaria Wiggins	G	6-1	So.	Virginia Beach, Va. (Princess Anne HS)		
13	Promise Taylor	С	6-5	R-So.	Issaguah, Wa. (Ole Miss)		
14	Sidney Cooks *	F/C	6-4	Jr.	Kenosha, Wis. (Michigan State)		
20	Yemiyah Morris	С	6-6	Jr.	San Bernardino, Calif. (Cochise College)		
24	Jordan Danberry	G	5-8	Gr.	Conway, Ark. (Arkansas)		
55	Chloe Bibby	G/F	6-1	Jr.	Warracknabeal, Australia (Rowville Secondary College)		
* Sitting out to	he 2019-20 season due to NCAA transfer rules				, ,		

COACHING STAFF	
Head Coach	Vic Schaefer — 8th Season
Associate Head Coach	Johnnie Harris — 8th Season
Associate Head Coach	Dionnah Jackson-Durrett — 5th Season
Assistant Coach	Elena Lovato — 2nd Season (4th Overall)

Dir. of Operations	Maryann Baker — 8th Season
Head Strength & Conditioning Coach	,
Certified Athletic Trainer	



JACKSON HAVING IMPRESSIVE FRESHMAN CAMPAIGN

- Mississippi State knew it was going to rely on newcomers early and often this season, and McDonald's All-American Rickea **Jackson** has been stellar in her first season with the Bulldogs.
- The Second Team All-SEC selection leads the squad in scoring (14.5 ppg) and is third rebounding (4.8 rpg). The freshman forward is shooting 48 percent from the field and 40 percent from beyond the arc on the year.
- The Detroit, Mich., native has finished with double-digit scoring in 12 of State's 16 conference games and 21 times overall.
- The SEC All-Freshman Team performer ranked second among SEC freshmen in scoring (16.5 ppg) and field goal percentage (.480). She was the only freshman in the conference who ranked inside the top 10 overall in both scoring (5th) and field goal percentage (9th) during league play.
- Her six games with 20-plus points during SEC play were tied for the most by any freshman in the league. Jackson surpassed Victoria Vivians (3) for the most 20-point efforts in conference play by a freshman Bulldog under Schaefer.
- Jackson has been named the SEC Freshman of the Week three times this season, most recently receiving the honor after going off in State's second matchup against Auburn, dropping a career-high 34 points on 14-of-22 shooting. It was tied for the second-most ever by an MSU freshman and marked the most since Victoria Vivians had 39 vs. Kentucky on Feb. 12, 2015.
- She earned MVP honors in the Duel in the Desert tournament after notching the first double-double of her career with 17 points and 10 rebounds vs. USF and posting a team-high 17 points against Virginia.
- Jackson marked the first true freshman to start the season since 2014-15 with Vivians, who was second team All-SEC during her first season after averaging 14.9 points and 5.0 rebounds per game.

CARTER RECORDING A BREAKOUT SEASON

- Jessika Carter has been a major bright spot on Mississippi State's roster and is having a breakout season.
- The Second Team All-SEC honoree ranks inside the top 10 in the league in field goal percentage (.601/3rd), rebounding (8.9 rpg/4th) and blocks (1.8/6th) and is 12th in scoring at 13.9 ppg.
- The Waverly Hall, Ga., native ranks 10th in Division I in field goal percentage and 19th in offensive rebounds per game (4.0).
- During league play, the sophomore forward led the SEC in field goal percentage, shooting a .648 clip. She shot 70 percent or better from the floor in seven games during conference play.
- Carter has led State in rebounding 17 times and has scored double-figures in 22 contests, including five 20-point performances. She has also posted 11 double-doubles and has four games with four blocks.




- Carter was named SEC Player of the Week after dominating in State's wins over Murray State and Troy, averaging 22.0 points, 16.0 rebounds and 2.5 blocks per game.
- She grabbed a career-high 21 boards at Marquette to go along with 14 points.
- Carter earned a spot on the Duel in the Desert alltournament team after posting 13 points and 15 boards against Virginia in the championship game.
- She had a strong couple of games back to back against Vanderbilt and Ole Miss, posting a pair of 20-point games.

DANBERRY STRONG ON BOTH ENDS OF THE COURT

- Jordan Danberry is one of the best players on both ends of the floor in the SEC.
- Danberry has made the most of her final season so far, earning her a spot on the All-SEC Second Team. The do-it-all guard leads the squad in steals (2.4 spg) and ranks second in assists (3.1 apg) and third in scoring (12.5 ppg).
- Offensively, the Conway, Ark., native is shooting an impressive .520 percent clip from the field on the year, which ranks fifth among Division I guards.
- Danberry has posted four 20-point performances and has scored in double figures 20 times overall.
- On the defensive end of the floor, the SEC All-Defensive Team selection has recorded multiple steals in 19 games this season and has nine contests with four or more steals. including four during league play.
- Her 73 steals ranks 23rd in the nation and second in the

TAYLOR BRINGING ENERGY TO BOTH ENDS OF THE FLOOR

- Myah Taylor spent the last two seasons learning from the two best point guards in program history in **Jazzmun** Holmes and Morgan William and has now stepped into the starting role as this year's floor general.
- Now in the starting spot, Taylor has made her presence felt on both ends of the floor. The redshirt sophomore leads the team in assists (139) and is second in steals (60). Her 2.67 assist/turnover ratio ranks third in the SEC and 13th in the country.
- She finished conference play ranked second in assist/ turnover ratio at 2.8.
- The Olive Branch, Miss., native has posted seven straight games with five or more assists and has eclipsed that mark 14 times overall on the year.
- One the best help defender in the country, Taylor is constantly creating issues for opposing teams as they try to get into their offense. She has led the squad in steals 13 times this year.
- Where Taylor has really excelled this season and energized the crowd has been her ability to take a charge. On the year, she has drawn 43 charges while no other person on the team has more than 15.
- Taylor scored all 16 of her points in the second half in State's win against No. 16 Texas A&M. She's averaging 5.7 ppg while shooting 46 percent from the field.
- She notched a career-high 10 assists in the Bulldogs' final game of the regular season at Ole Miss.



SI SI	C S	FAND	INGS	(TH	ROUGH	3/1)				
	Confe W-L	erence Pct.	н	Α	Over W-L	all Pct.	н	Α	N	Strk
South Carolina ^	16-0	1.000	8-0	8-0	29-1	.967	15-0	12-0	2-1	W23
Mississippi State	13-3	.813	7-1	6-2	25-5	.833	12-2	9-2	4-1	W2
Kentucky	10-6	.625	6-2	4-4	21-7	.750	14-3	7-4	0-0	L1
Texas A&M	10-6	.625	6-2	4-4	22-7	.758	14-2	6-4	2-1	L2
Arkansas	10-6	.625	5-3	5-3	22-7	.758	14-3	5-4	3-0	W1
Tennessee	10-6	.625	6-2	4-4	20-9	.690	13-3	7-6	0-0	W3
LSU	9-7	.563	7-1	2-6	19-9	.679	12-2	5-7	2-0	L1
Alabama	8-8	.500	4-4	4-4	18-11	.621	10-6	7-4	1-1	W4
Georgia	7-9	.438	3-5	4-4	16-13	.552	10-8	4-5	2-0	W1
Florida	6-10	.375	3-5	3-5	15-14	.517	9-7	5-6	1-1	L2
Missouri	5-11	.313	2-6	3-5	8-21	.276	5-10	3-9	0-2	L2
Vanderbilt	4-12	.250	3-5	1-7	14-15	.483	10-6	3-7	1-2	W1
Auburn	4-12	.250	3-5	1-7	10-17	.370	7-6	2-9	1-2	L1
Ole Miss	0-16	.000	0-8	0-8	7-22	.241	6-11	0-10	1-1	L16



TRIO OF BULLDOGS EARN SEC HONORS

- With the announcement of the 2020 SEC Women's
 Basketball awards, Jordan Danberry, Rickea Jackson
 and Jessika Carter were recognized by league coaches
 for their impressive play this season.
- All three Bulldogs were tabbed Second Team All-SEC after helping Mississippi State go 25-5 in the regular season, 13-3 during conference play and earn a second-place finish. Danberry also earned a spot on the All-Defensive Team, while Jackson was named to the All-Freshman Team.
- Three players named to the All-SEC teams matched the most in a season under head coach Vic Schaefer, bringing his total of All-SEC selections to 15.
- Danberry was the 10th All-Defensive honoree under Schaefer, who has had someone tabbed to the squad during each season since arriving at Mississippi State. Jackson was the fifth individual to earn a spot among the SEC's top freshmen.
- Jackson also marked State's first freshman to receive All-SEC recognition since 2015, when Victoria Vivians earned second team honors.

DANBERRY TABBED A SEMIFINALIST FOR NAISMITH DEFENSIVE PLAYER OF THE YEAR

- After establishing herself as one of the nation's top defenders, Jordan Danberry was named a semifinalist for the 2020 Naismith Women's Defensive Player of the Year by the Atlanta Tipoff Club on Tuesday morning.
- Danberry ranks inside the top 35 in the nation in both

- total steals and steals per game on the year despite defending the opposing team's best guard every game.
- Danberry was one of 10 players from across the country to be selected as a semifinalist.
- She also earned a spot on the Naismith Trophy Women's Player of the Year Midseason Team.

JACKSON, MATHARU BOAST SEC FRESHMAN OF THE WEEK HONORS

- Entering the season, Mississippi State knew it would have
 to rely on freshmen in order to succeed and the group has
 lived up to the hype as the highest-rated signing class in
 program history. During conference play, Rickea Jackson
 (3x) and Aliyah Matharu (2x) have been tabbed the SEC
 Freshman of the Week a total of five times.
- Matharu earned the final recognition of the season as a result of back-to-back career games against Arkansas and Ole Miss. She averaged 21 points, 5.5 rebounds, 2.5 assists and one steal per game for the week. She set career highs in points (24), field goals made (8), 3-pointers made (5), rebounds (7) and assists (4) to help MSU finish the regular season on a high note.
- Jackson brought home the second to last weekly honor
 after posting a career-high 34 points on 14-of-22 shooting in
 State's win at Auburn. It was tied for the second most points
 ever by a freshman Bulldog and marked the best scoring
 performance by an SEC this season.
- A freshman has been recognized for the weekly honor by the SEC 16 times under head coach **Vic Schaefer**.

SEASON HONORS

JESSIKA CARTER

- Second Team All-SEC (Coaches)
- Duel in the Desert All-Tournament Team
- SEC Player of the Week (11/19)

JORDAN DANBERRY

- Second Team All-SEC (Coaches)
- SEC All-Defensive Team (Coaches)
- Naismith Trophy Player of the Year Midseason Team
- Naismith Defensive Player of the Year Semifinalist
- SEC Community Service Team
- Greater Victoria Invitational All-Tournament Team
- College Sports Madness SEC Player of the Week [1/6]

RICKEA JACKSON

- Second Team All-SEC (Coaches)
- SEC All-Freshman Team (Coaches)
- 3x SEC Freshman of the Week (1/7, 2/4, 2/25)
- College Sports Madness SEC Player of the Week (2/4)
- Duel in the Desert Most Valuable Player

ALIYAH MATHARU

• 2x SEC Freshman of the Week (1/28, 3/2)

MISSISSIPPI STATE IN THE SEC TOURNAMENT

- Mississippi State is 24-39 all time during the SEC Tournament. However, the Bulldogs have been much more successful as of recently, going 9-3 in the last four tournaments and posting a 10-6 record overall in Vic Schaefer's first seven seasons.
- State won its first SEC Tournament Title last year, topping Arkansas in the championship game, 101-70. It was the fourth year in a row that MSU advanced to the championship.
- Under his watch, MSU has been a top-3 seed in the SEC
 Tournament for six straight seasons now. That includes four
 years in a row of being one of the top two seeds, a feat the
 Bulldogs had never accomplished prior to Schaefer's arrival.
- Prior to Schaefer's arrival, MSU had only won more than one game in a single tournament just once (2000). That 2000 campaign also marked the program's first ever run to the championship. The Bulldogs have achieved both of these feats four straight years entering this season's event.

MSU SEC TOURNAMENT SUPERLATIVES

Most Points Scored

Individual: 44 - LaToya Thomas vs. Arkansas (2001) Team: 101 - vs. Arkansas (2019)

Most Rebounds

Individual: 16 - Teaira McCowan vs. Missouri (2019)
Team: 56 - vs. South Carolina (2003)

Most Field Goals Made

Individual: 15 - LaToya Thomas vs. Arkansas (2001) Team: 40 - vs. Arkansas (2019)

Most 3-Point Field Goals

Individual: 8 - Andra Espinoza-Hunter vs. Arkansas (2019) Team: 12 - vs. Arkansas (2019)

Most Free Throws Made

Individual: 14 - LaToya Thomas vs. Arkansas (2001)

Team: 25 - vs. Arkansas (2000)



Most Assists

Individual: 12 - Jazzmun Holmes vs. Arkansas (2019) Team: 28 - vs. Arkansas (2019)

Most Steals

Individual: 6 - Armelie Lumanu vs. Kentucky (2010) Team: 12 - vs. Tennessee (2004)

Most Blocked Shots

Individual: 6 - Chanel Mokango vs. Kentucky (2010)
Team: 9 - vs. South Carolina (2009)

BULLDOGS' TOURNAMENT HISTORY SINCE SCHAEFER TOOK OVER

- With a 14-33 record in the SEC Tournament before he took over, Mississippi State has experienced unprecedented success since Schaefer was hired.
- Here is a year-by-year breakdown of Mississippi State's SEC Tournaments with Schaefer at the helm.

Year	Site	MSU Seed	Opponent (Seed)	Result
2019	Greenville	1	Tennessee (8)	W, 83-68
		1	Missouri (5)	W, 71-56
		1	Arkansas (10)*	W, 101-70
2018	Nashville	1	Kentucky (9)	W, 81-58
		1	Texas A&M (5)	W, 70-55
		1	South Carolina (2)*	L, 51-62
2017	Greenville	2	LSU (7)	W, 78-61
		2	Texas A&M (6)	W, 66-50
		2	South Carolina (1)*	L, 49-59
2016	Jacksonville	3	Vanderbilt (11)	W, 63-46
		3	Tennessee (7)	W, 58-48
		3	South Carolina (1)*	L, 52-66
2015	N. Little Roc	k 3	Kentucky (6)	L, 67-76
2014	Duluth	13	Missouri (12)	W, 73-70
		13	Florida (5)	L, 67-71
2013	Duluth	12	Alabama (5)	L, 36-63
*Champ	nionship Game			









OFFENSE: EFFICIENT & HIGH-SCORING

STATE'S OFFENSE AMONG BEST IN THE COUNTRY

- Although Vic Schaefer's teams are widely known for their defense, Mississippi State has established itself as one of the best offensive teams in Division I.
- This season. State ranks ninth in the nation in scoring margin (+19.3) and 12th in scoring offense at 79.8 ppg.
- With four players shooting over 50 percent from the field, the Bulldogs rank ninth in the country and top the SEC in field goal percentage with a .478 clip.
- Another key to MSU's offensive success has been its ability to take care of the ball and make the extra passes for better shots. State ranks fourth in the SEC in assists per game (14.5 and) and fifth in assist/turnover ratio (1.08).
- When the Bulldogs aren't knocking down shots, State is crashing the glass to get a second opportunity at a basket. With 396 offensive rebounds on the season, Mississippi State has gotten the rebound on 39 percent of its missed baskets and turned that into 429 second-chance points.

BULLDOGS SET MSU SINGLE-GAME SCORING RECORD

- In its win against Murray State, Mississippi State's offense exploded for 124 points against the Racer, breaking the MSU single-game scoring record.
- Standing for 33 years, the previous record was set on February 24, 1986, when Mississippi State defeated Judson College, 117-35.
- The 124 points also marks the fourth-highest scoring performance of any Division I team so far this season.
- State was just one point shy of tying the program record for margin of victory, which stands at 82 points set in the

contest against Judson College.

• MSU has now scored at least 100 points 23 times in Schaefer's eight seasons and has eclipsed the 110-point margin seven times with him at the helm.

MSU Single-Game Scoring Records

Rank	Team	Date	Points
1	Murray State	11/15/19	124
2	Troy	11/18/19	122
3	Judson College	2/24/86	117
4	Belhaven	11/30/93	115
5	Mississippi Valley	12/28/17	112

HIGH-SCORING OFFENSE UNDER SCHAEFER

- Under Schaefer, Mississippi State has developed into one of the top scoring offenses in the nation.
- His teams have ranked inside the top 25 in scoring during each of the last three seasons, and his Bulldoos currently boast the NCAA's 12th-ranked scoring offense.

<u>2019-20</u> 79.8 12 3
2018-19 86.2 2 1
2017-18 81.1 11 1
2016-17 75.9 22 2
2015-16 69.2 82 5
2014-15 73.1 30 3
2013-14 70.9 93 7
<u>2012-13</u> 55.2 287 1







DEFENSE: TENACIOUS & RELENTLESS

THE NUMBERS

The Bulldogs have held opposing offenses to less than 10 points in 15 quarters this season.

30%

Of its total scoring this season, 30% of State's points have come off turnovers (712 of 2395).

0.52

Mississippi State's opponents have a 0.52 assist/ turnover ratio against the Bulldogs.

SECRETARY OF DEFENSE

- Vic Schaefer's teams have always had a major emphasis on one area: defense. If you want to play for him, you have to play lockdown, tenacious and suffocating defense for 40 minutes every game. It's this expectation and mentality that has earned Schaefer the nickname "Secretary of Defense."
- So far this season. State's relentless defense has forced opponents into turning the ball over 629 times for an average of 21.0 turnovers per game. That number ranks 16th in the nation and tops the SEC. The Bulldogs have forced at least 20 turnovers in 21 games this season.
- State's on-ball pressure has been suffocating all year, especially in the press. MSU ranks second in the SEC with 9.6 steals per game. **Jordan Danberry** is pacing the team in the category with 2.4 spg to rank second in league and 39th in the nation.
- The Bulldogs have been solid at rejecting shots with an average of 4.8 blocks per game, which is 26th in Division I. **Jessika Carter** has led the charge by posting 1.8 bpg this season to rank 51st in the country and sixth in the SEC.
- While there is no ranking for the stat, Mississippi State certainly ranks amongst the country's best teams at drawing charges. So far, the Bulldogs have taken 92 charges, led by 43 from Myah Taylor.

STATE STIFLES DUNGEE FROM ARKANSAS

• Tabbed one of the top 25 players in the country by espnW. Arkansas' Chelsea Dungee is in the running for multiple player of the year honors, including Naismith Trophy, John R. Wooden Award and Ann Meyers Drysdale Award.

- Entering the game against State, the All-SEC performer had posted 23 double-digit scoring efforts and 10 games with 20-plus points this season. Against the Bulldogs. Dungee was held to a season-low four points on 1-of-13 shooting.
- Already in the top 10 in program scoring history, Dungee's four points marker her fewest points during an SEC game since joining the Razorbacks.

NOTABLE PERFORMANCES

Opponents' Points Total Ole Miss Jan. 26 in Starkville Jan. 2 in Starkville Florid<u>a</u> Jan. 23 in Nashville, Tenn. Vanderbilt

Opponents' FG Pct. Florida

Jan. 2 in Starkville Murray State Nov. 15 in Starkville Nov. 28 in Victoria. BC San Francisco Opponents' 3FG Pct.

Feb. 9 in Starkville

Jan. 26 in Starkville

Jan. 2 in Starkville

Ole Miss Florida

Texas A&M

Opponents' Turnovers Murray State Nov. 15 in Starkville Nov. 25 in Milwaukee, Wisc. Nov. 30 in Victoria, BC

Marquette Stanford

Blocks Murray State Stanford Nov. 15 in Starkville Nov. 30 in Victoria, BC South Carolina Jan. 20 in Columbia. S

Ctoolo

Steats		
Georgia	15	Feb. 3 in Starkville
Marquette	14	Nov. 25 in Milwaukee, Wisc.
South Carolina	9	lan 20 in Columbia S.C.







ASSOCIATED PRESS TOP 25 POLL March 2 **USA TODAY TOP 25 POLL** March 3 Pts. Pvs. Rk School Rcd Pts. Pvs. Rk School Rcd South Carolina (27) South Carolina (23) 29-1 747 29-1 789 Baylor (2) 27-1 713 Baylor (6) 27-1 765 Oregon (1) 28-2 700 Oregon (3) 28-2 7/,9 641 690 Louisville 27-3 Connecticut 26-3 618 674 5 Connecticut 26-3 6 5 Louisville 27 - 3Marvland 25-4 615 Marvland 25-4 629 Stanford 25-5 550 4 UCLA 25-4 584 8 541 582 ΙΙΓΙ Δ 25-4 Stanford 25-5 6 Mississippi State 25-5 489 10 Mississippi State 25-5 526 9 **/**88 10 NC State 25-4 450 8 10 NC State 25-4 11 11 Northwestern 26-3 450 1/ 11 Gonzaga 28-2 480 10 12 Gonzaga 28-2 447 11 12 South Dakota 27-2 400 12 331 17 Northwestern 396 19 13 Oregon St. 22-8 13 26-3 14 Texas A&M 22-7 293 12 23-6 363 13 14 Arizona 351 18 15 Kentucky 21-7 259 15 15 Oregon St. 22-8 254 283 15 16 South Dakota 27-2 20 16 DePaul 25-5 17 247 21 DePaul 25-5 16 17 Princeton 74-1 254 23-6 232 18 18 Kentucky 21-7 250 16 18 Inwa 19 Indiana 23-7 211 22 19 Texas A&M 22-7 246 14 Princeton 153 23 2016 20 20 74-1 20 lowa 23-6 Florida State 22-7 142 19 21 Missouri St. 74-4 197 17 10/ 21 23-7 180 24 22 Missouri St 74-4 22 Indiana 23 Arizona State 20-10 75 24 23 Florida State 22-7 100 22 24 Arkansas 22-7 44 24 Florida Gulf Coast 28-3 57 23 0

WEEK-BY-WEEK RANKINGS

Week	AP	Coaches	NCAA RPI
Preseason	10	8	
Nov. 12	10	No Poll	
Nov. 19	10	8	
Nov. 26	10	8	
Dec. 3	10	8	
Dec. 10	15	14	11
Dec. 17	15	15	12
Dec. 24	15	14	13
Dec. 31	15	14	18
Jan. 7	13	12	13

Week	AP	Coaches	NCAA RPI
Jan. 14	10	9	13
Jan. 21	9	9	14
Jan. 28	9	8	11
Feb. 4	8	8	14
Feb. 11	6	5	9
Feb. 18	9	9	11
Feb. 25	10	9	15
Mar. 3	9	9	14
Mar. 10	-	-	-
Final	-	-	-



MISSISSIPPI STATE IN THE AP RANKINGS

Diike

25

• On Nov. 24, 2014, the Associated Press voted Mississippi State back into the top 25 for the first time in four years. With MSU earning a spot in the preseason poll heading into the 2019-20 season, the Bulldogs have now spent 112 consecutive weeks inside the AP Top 25, marking the longest streak in program history.

16

0

25

Arizona State

18-11

- During the stretch, State was ranked inside the top 10 for 70 total weeks, including 13 weeks this season.
- · Since beginning the streak, MSU has been ranked as a top-five team for 33 weeks, including a stretch of 14 straight weeks during the 2017-18 season.

DEEP DIVE INTO STATE'S SPECIALTY STATS

- When it comes to specialty stats, Mississippi State leads its opponents in all five categories this year.
- The Bulldogs have been able to score at will down low this season. MSU has posted 1368 of its points in the paint, which accounts for 57 percent of the team's total scoring. State has scored at least 50 points in the paint nine times.
- With defense being a top priority, Mississippi State has been able to turn its 629 turnovers forced into 712 points. That accounts for nearly a third of the team's scoring this year.
- MSU is one of the best teams in the country when it comes to field goal percentage, but when it does miss, State has been able to get an offensive rebound on 39 percent of its missed shots, which the Bulldogs have capitalized on and turned into 429 second-chance points.
- While MSU has three starters that are averaging doubledigit scoring, Mississippi State's bench has also provided a much-needed spark in several games this season. With 777 bench points this year, State is getting an average of 25.9 points per game from the reserves. During SEC play, MSU's bench outscored opponents in 11 games.
- When the Bulldogs get a turnover, one of the things that MSU wants to do is turn that into quick points in transition. So far, State has 424 fast break points this season.

MSU BRINGS HOME DUEL IN THE DESERT TITLE

47

NR

20-10

- After posting wins against USF and Virginia, Mississippi State brought home the Duel in the Desert title.
- The Bulldogs posted double-digit wins against both of their opponents en route to the team's first regular-season tournament championship since 2017, when State won the 2017 edition of the Duel in the Desert.
- MSU opened with a wire-to-wire victory against USF. Chloe **Bibby** knocked down five 3-pointers in the first quarter to fuel the offense. Rickea Jackson, who earned tournament MVP honors, posted the first double-double of her career with 17 points and 10 rebounds.
- Against Virginia, **Jessika Carter** finished with 13 points and 15 boards to earn a spot on the all-tournament team.

BULLDOGS PLACE 2ND IN GREATER VICTORIA INVITATIONAL

- Competing against a stacked field, Mississippi State finished second in the Greater Victoria Invitational after
- The Bulldogs won its first two games against San Francisco and Green Bay before falling in the championship to No. 3
- MSU erased a double-digit deficit in the fourth quarter to have a chance to tie the ballgame with less than 30 seconds remaining but the rally against the Cardinal came up short.
- After facing State, Green Bay went on to defeat No. 18 Syracuse to earn a third-place finish in the tournament, while San Francisco claimed a pair of victories over Bowling Green and Houston to take fifth place.
- Jordan Danberry earned a spot on the all-tournament team after averaging 15.0 points, 3.0 rebounds, 1.7 assists, and 1.7 steals per game.

BULLDOGS SIGN TWO TOP-100 PLAYERS IN 2020 CLASS

- Once again, Vic Schaefer and the Mississippi State women's basketball team found success on the recruiting trail, landing a pair of top-100 players in five star guard Madison Hayes and four star forward DeYona Gaston.
- Hayes, who is State's second-ever McDonald's All-American

- signee, is rated as the No. 29 player in the country by espnW. The 2019 USA Today Tennessee Player of the Year is the third top-30 prospect to sign with MSU in the last two
- Hayes earned a spot on the Naismith Trophy Player of the Year Midseason Team and the USA Today All-USA Preseason Team for the 2019-20 season. As a junior, she averaged 25.2 ppg, 12.2 rpg and 4.0 spg in helping her team to a district championship and received All-Tennessee first team honors by USA Today.
- Rated 95th in the country, Gaston was one of the most highly-touted players in the 2020 class early on. As a freshman at Pearland High School in Texas, she averaged a double-double with 17.5 ppg and 11.3 rpg to go along with 3.0 bpg and 2.0 spg. However, she missed all of her sophomore season due to injuries, dropping her in the rankings.
- Gaston proved she was still one of the best players in the country, posting 18.1 ppg on 52 percent shooting as a junior in 2018-19. She also averaged 9.5 rpg and 1.9 bpg. In two seasons, she's totaled 926 points, 542 rebounds, 128 blocks, 92 steals and 58 assists.
- With the goal of putting together an impressive senior year. Gaston is coming off a campaign where she claimed TGCA 6A District Player of the Year as well as the Defensive Player of the Year honors en route to earning a spot on the All-State team.

STATE GOING WIRE TO WIRE

- Mississippi State has been quick to get a lead over opponents this year to swing the momentum in its favor. The Bulldogs own eight wire-to-wire victories in which they never trailed.
- Three of the games have come against SEC opponents, including an 80-39 win against Ole Miss that saw MSU open the game on a 12-0 run.
- In six of the wire-to-wire wins, State scored within a minute of the tip to get the offense rolling early.









ROSTER BREAKDOWN

- Mississippi State's 2019-20 roster features 13 players representing 11 states, Washington, D.C. as well as Australia.
- Players came to Starkville from Arkansas, California, Georgia. Louisiana, Michigan, Mississippi, New York, Tennessee, Virginia, Washington and Wisconsin.
- State has one graduate, four juniors, four sophomores and four freshmen.
- Mississippi State returned three starters from a year ago in Chloe Bibby, Jordan Danberry and Andra Espinoza-**Hunter**. Danberry was the only one to start all 36 games for the Bulldogs, who must replace three other players that started every game (Jazzmun Holmes, Anriel Howard and Teaira McCowan).

SCHAFFER BECOMES SECOND-FASTEST COACH TO WIN 200 GAMES AT SEC PROGRAM

- Vic Schaefer has been one of the most successful coaches in women's basketball since joining Mississippi State. With State's victory at Marquette on Nov. 25, 2019, the two-time National Coach of the Year became the second-fastest coach to reach 200 victories at an SEC school.
- Achieving the milestone in just 256 games, Schaefer ranks behind only Georgia's Andy Landers, who reached his 200th victory in 251 games.
- The next closest coach to have accomplished the feat is Auburn's **Joe Ciampi** (258), while legendary head coach Pat Summitt reached victory No. 200 in her 259th game at Tennessee
- Also worth noting, Schaefer was the fourth-fastest coach to reach the mark amongst active coaches at their current program, trailing only Duke's Joanne P. McCallie (240), Baylor's Kim Mulkey (245) and Stanford's Tara VanDerveer (255).

NCAA GRANTS DANBERRY FIFTH YEAR OF ELIGIBILITY

- On August 20, the NCAA informed **Jordan Danberry** that she had been granted a fifth year of eligibility after transferring to Mississippi State and not redshirting.
- Danberry sat out an entire year from December 2016 until making her Bulldog debut Dec. 10, 2017, against Little Rock. During this period, Danberry wasn't eligible for a redshirt due to playing in six games at Arkansas before transferring.
- Danberry is currently pursuing an MBA after earning her bachelor's degree in Business Economics last December.
- This past season, Danberry ranked third on the team in scoring with 13.1 ppg and second in assists (125) and steals (65) after starting in all 36 games. The Conway, Arkansas, native was eighth in the SEC in assist/turnover ratio (1.47). She scored in double figures in 13 of 16 SEC games to average 14.3 ppg in league play.

MCCOWAN IMPRESSES IN FIRST SEASON WITH FEVER

- After being selected third overall by the Indiana Fever in the 2019 WNBA Draft. Teaira McCowan made an immediate impact with her new team.
- The former All-American and SEC Player of the Year earned a spot on the WNBA All-Rookie Team.
- McCowan ranked second in the WNBA in rebounding (9.0 rpg), fifth in field goal percentage (51.7) and 10th in blocks (1.29 bpg) - all rookie highs.
- McCowan set the Fever team records for single-season rebounds (305) and consecutive double-doubles (5).
- She was the third-leading rookie scorer with 10.0 ppg.

NON-CONF. RECAP

Opponent	Result	Record	RPI
Southern Miss	W, 82-46	13-11	203
UT Martin	W, 91-58	20-9	48
Murray State	W, 124-43	14-15	233
Troy	W, 122-82	23-4	43
at Jackson State	W, 92-53	17-9	157
at Marquette	W, 74-68	22-7	28
vs. San Francisco*	W, 73-38	12-18	204
vs. Green Bay*	W, 83-58	18-12	120
vs. #3/3 Stanford*	L, 62-67	25-5	8
West Virginia	L, 65-71	16-11	66
at Louisiana	W, 64-48	16-11	186
vs. USF^	W, 86-61	18-12	68
vs. Virginia^	W, 72-59	13-16	56
Little Rock	W, 89-50	11-16	202

- * Greater Victoria Invitational (Victoria, Canada)
- ^ Duel in the Desert (Las Vegas, Nev.)

Record: 12-2

Home: 5-1 | Away: 3-0 | Neutral: 4-1

Tournament Titles: Duel in the Desert

Top Wins (RPI): at Marquette (28), Troy (43), UT Martin (48), vs. Virginia (56), vs. USF (68)

Strength of Non-Conf. Schedule: 31

MSU'S LAST FIVE GAMES



2019-20 Mississippi St. Women's Basketball **Combined Team Statistics** Specific games

Game Records

Record	Overall	Home	Away	Neutral
ALL GAMES	4-1	1-1	2-0	1-0
CONFERENCE	3-1	1-1	2-0	0-0
NON-CONFERENCE	1-0	0-0	0-0	1-0

Team Box Score

NI.	Diaman				Tota	ı	3-Poi	nt	F-Th	row		Rebo	ounds	5								
NO.	Player	GP-GS	MIN	AVG	FG-FGA	FG%	3FG-FGA	3FG%	FT-FTA	FT%	OFF	DEF	TOT	AVG	PF	DQ	Α	то	BLK	STL	PTS	AVG
5	JACKSON, Rickea	5-3	169:31	33.9	37-68	.544	2-3	.667	12-16	.750	12	18	30	6.0	7	0	10	12	5	6	88	17.6
24	DANBERRY, Jordan	5-5	153:48	30.8	31-54	.574	0-0	.000	11-16	.688	3	17	20	4.0	12	1	17	13	3	7	73	14.6
4	CARTER, Jessika	5-5	176:49	35.4	31-55	.564	0-0	.000	9-11	.818	11	35	46	9.2	15	0	4	11	10	8	71	14.2
3	MATHARU, Aliyah	5-2	68:39	13.7	16-31	.516	10-18	.556	3-3	1.000	1	11	12	2.4	7	0	5	5	0	2	45	9.0
55	BIBBY, Chloe	5-5	127:60	25.6	16-29	.552	2-13	.154	2-2	1.000	5	20	25	5.0	5	0	3	4	3	4	36	7.2
1	TAYLOR, Myah	5-5	138:49	27.8	12-24	.500	0-0	.000	5-9	.556	2	5	7	1.4	13	1	37	13	1	9	29	5.8
10	MINGO-YOUNG, JaMya	4-0	40:58	10.2	7-10	.700	0-0	.000	6-6	1.000	2	5	7	1.8	3	0	7	3	0	4	20	5.0
2	ESPINOZA-HUNTER, Andra	5-0	50:19	10.1	7-16	.438	2-10	.200	3-4	.750	3	2	5	1.0	7	0	5	2	0	0	19	3.8
11	WIGGINS, Xaria	5-0	57:58	11.6	4-9	.444	2-6	.333	5-5	1.000	1	4	5	1.0	4	0	2	4	3	3	15	3.0
20	MORRIS, Yemiyah	5-0	26:59	5.4	4-5	.800	0-0	.000	2-4	.500	2	3	5	1.0	3	0	0	2	3	0	10	2.0
00	HEMINGWAY, Jayla	3-0	13:11	4.4	2-5	.400	0-1	.000	1-2	.500	0	1	1	0.3	1	0	1	2	0	2	5	1.7
Tea	am										7	11	18					2				
Tot	tal	5	1025		167-306	.546	18-51	.353	59-78	.756	49	132	181	36.2	77	2	91	73	28	45	411	82.2
Op	ponents	5	1025		120-285	.421	40-95	.421	62-81	.765	44	95	139	27.8	73	1	72	85	13	47	342	68.4







VIC SCHAEFER

EAD COACH • EIGHTH SEASON AT MSU

- 2019 ESPNW NATIONAL COACH OF THE YEAR
- 2019 SEC COACH OF THE YEAR (AP & COACHES)
- 2018 NAISMITH, USBWA, WBCA & COLLEGE SPORTS MADNESS NATIONAL COACH OF THE YEAR
- 2018 SEC COACH OF THE YEAR (AP & COACHES)
- 2017 WBCA REGION COACH OF THE YEAR
- 2017 NAISMITH NATIONAL COACH OF THE YEAR FINALIST
- 2017 FSPY FOR BEST UPSET
- 2015 SEC COACH OF THE YEAR (AP & COACHES)
- 2015 NAISMITH NATIONAL COACH OF THE YEAR SEMIFINALIST
- Vic Schaefer embarks on his eighth season as the Bulldogs' coach. He owns the second-most victories in program history, and his winning percentage through his first seven campaigns is the best in program annals.
- Schaefer's Bulldogs have posted seven-straight seasons of 20-plus wins after the program had four 20-win campaigns in the 38 years prior to his arrival. His last three squads became the first MSU teams to eclipse 30 wins.
- Schaefer was named the 2019 ESPNW National Coach of the Year after leading Mississippi State to a third consecutive Elite Eight appearance, back-to-back SEC Championships and the program's first SEC Tournament Championship
- In 2018, he was tabbed National Coach of the Year by Naismith, WBCA and USBWA after guiding the Bulldogs to a National Finalist finish for the second year in a row.
- He guided the 2017-18 Bulldogs to a school-record and nation's-best 37 wins, the team also became the first SEC squad to post a perfect regular season since 1998.
- Under his watch, the Bulldogs won the program's first SEC Championship and SEC Tournament Championship, earning him SEC Coach of the Year honors during three of the last five seasons.
- In the last five seasons, his MSU squads have won 159 games, the fourth-most in Division I and the most in the SEC during that time.
- He has produced two All-Americans (Teaira McCowan & Victoria Vivians), one SEC Player of the Year (McCowan) and nine All-SEC performers along with numerous other accolades as well.
- He coached McCowan to a pair of National Defensive Player of the Year accolades by WBCA (2019) and Naismith (2018).
- He helped Vivians bring home the 2018 Naismith Starting Five Ann Meyers Drysdale Award given to the nation's best shooting quard in the country.
- Under his guidance, Mississippi State has spent 111 consecutive weeks in the AP Top 25 rankings, the fifth-longest streak in the country.
- In 2018-19, Mississippi State set program records for total attendance (143,578) and average attendance (8,446), which ranked fourth and fifth in the country, respectively.
- In just his 256th game at State, Schaefer became the second-fastest coach ever to achieve 200 victories with an SEC program ahead of hall-of-fame coaches Joe Ciampi (258 games), Pat Summitt (259), Van Chancellor (263), Jim Foster (280) and Sue Gunter (280). Only Georgia's Andy Landers (251) reached the mark at a faster pace.
- Schaefer also went to the Final Four in his previous two stops at Texas A&M and Arkansas. In nine seasons in College Station, he helped the Aggies to 212 wins and seven NCAA Tournament appearances, including the 2011 national championship.
- He was part of 121 wins in six seasons at Arkansas, taking the Razorbacks to the Final Four in his first season. The Razorbacks went to the NCAA Tournament four times and won a WNIT title during his time on the staff in Fayetteville.



SCHAEFER AT MSU, TEXAS A&M & ARKANSAS

Overall: 552-228 (.707) in 22 seasons

MISSISSIPPI ST	TATE — HEAD COACH		
Year	Record	Postseason	
2012-13	13-17	_	
2013-14	22-14	WNIT Quarterfinals	
2014-15	27-7	NCAA Second Round	
2015-16	28-8	NCAA Sweet 16	
2016-17	34-5	NCAA National Finalist	
2017-18	37-2	NCAA National Finalist	
2018-19	33-3	NCAA Elite Eight	
2019-20	26-5	9	

Record: 219-61 (.781) in 8 seasons

5 NCAA Tournament Appearances 2 NCAA National Finalists (2017, 2018) 2 Final Fours (2017, 2018)

3 NCAA Elite Eights (2017, 2018, 2019)

4 NCAA Sweet 16 (2016, 2017, 2018, 2019)

1 NCAA Second Round (2015, 2016, 2017, 2018, 2019)

1 WNIT Appearance

1 WNIT Quarterfinals (2014)

1 SEC Tournament Championship (2019)

4 SEC Tournament Title Games (2016, 2017, 2018, 2019)

2 SEC Regular-Season Championships (2018, 2019)

TEXAS A&M — ASSOCIATE HEAD COACH

Year	Record	Postseason
2003-04	9-19	_
2004-05	16-15	WNIT Quarterfinals
2005-06	23-9	NCAA First Round
2006-07	25-7	Big 12 Champion/
		NČAA Second Round
2007-08	29-8	Big 12 Tournament Champion/
		NČAA Elite Eight
2008-09	27-8	NCAA Sweet 16
2009-10	26-8	Big 12 Tournament Champion/
		NČAA Second Round
2010-11	33-5	NCAA National Champion
2011-12	24-11	NCAA Sweet 16

Record: 212-90 (.702) in 9 seasons

7 NCAA Tournament Appearances

1 NCAA National Championship (2011)

1 NCAA Elite Eight (2008)

2 NCAA Sweet 16 (2009, 2012) 2 NCAA Second Round (2007, 2010)

1 NCAA First Round (2006)

1 WNIT Annearance

1 WNIT Quarterfinals (2005)

Arkansas —	A SSOCIATE	HEAD	COACH

Year	Record	Postseason
1997-98	22-11	NCAA Final Four
1998-99	20-14	WNIT National Champion
1999-00	17-15	WNIT Semifinals '
2000-01	20-13	NCAA Second Round
2001-02	20-12	NCAA Second Round
2002-03	22-11	NCAA Second Round

Record: 121-76 (.614) in 6 seasons

4 NCAA Tournament Appearances

1 NCAA Final Four (1998)

3 NCAA Second Round (2001, 2002, 2003)

2 WNIT Appearances

1 WNIT National Championship (1999)

1 WNIT Semifinal (2000)









CHLOE BIBBY

Guard/Forward | 6-1 | Junior

Warracknabeal, Australia | Rowville Secondary College




	24, vs Georgia (1-10-
Rebounds	15, at Jackson State (11-21-
	8, 2x , last vs Georgia (1-10-
	14, vs Kentucky (1-6-
3PT FG Made	5, 2x, last vs South Florida (12-19-
3PT FG Attempts	8, 2x, last at Missouri (1-9-
FT Made	7, vs Kentucky (1-6-
FT Attempts	8, vs Kentucky (1-6-
Assists	4, at Washington (12-20-
Blocks	3, vs. SE Missouri (11-6-
Steals	3, 2x, last vs. Jackson State (11-24-

2010 20 CAME DV	CAME											_
2019-20 GAME-BY- Opponent			FG-A	3PT-A	FT-A	O-D-T	PF	AST	то	BLK	STI	PTS
Southern Miss	F.	25	5-7	2-3	4-4	2-4-6	1	1	.0	0	0	16
UT Martin	F	28	5-6	2-2	0-0	2-5-7	1	0	0	0	0	12
Murray State	F	19	2-9	1-4	0-2	2-3-5	0	0	0	0	1	5
Troy	F	25	0-4	0-2	0-0	2-7-9	2	3	0	0	0	0
at Jackson State	F	23	2-9	1-5	0-0	9-6-15	2	1	0	0	2	5
at Marguette	F	25	4-10	1-3	2-2	0-1-1	2	0	1	0	1	11
vs. San Francisco	F	23	4-7	2-5	0-0	1-2-3	1	2	2	0	0	10
vs. Green Bay	F	26	7-12	4-7	0-0	4-2-6	0	2	2	1	0	18
vs. Stanford	F	27	3-10	1-3	1-2	0-3-3	2	0	2	0	0	8
West Virginia		21	2-5	2-4	1-2	1-3-4	1	0	0	0	2	7
at Louisiana	F	28	4-11	1-5	0-0	2-10-12	2	1	1	0	0	9
vs. South Florida	F	30	6-12	5-7	4-5	0-9-9	0	1	1	0	2	21
vs. Virginia	F	32	3-11	1-8	1-1	1-5-6	1	3	1	0	1	8
Little Rock		11	2-5	1-4	0-0	1-2-3	0	0	0	0	0	5
Florida	F	26	5-10	3-7	0-0	3-7-10	1	2	0	0	2	13
at Georgia	F	21	0-3	0-1	1-2	3-5-8	3	0	0	0	0	1
at Missouri	F	28	4-11	3-8	2-2	1-7-8	3	1	1	0	1	13
LSU	F	12	1-3	0-1	0-0	0-1-1	2	0	1	0	0	2
at South Carolina	F	33	3-8	1-2	0-0	1-8-9	1	0	1	0	1	7
at Vanderbilt	F	17	0-0	0-0	0-0	0-0-0	4	0	0	0	1	0
Ole Miss	F	23	3-7	2-4	0-0	1-5-6	0	3	0	0	0	8
Auburn	F	26	4-10	0-3	0-0	0-2-2	2	1	3	0	1	8
Georgia	F	17	3-9	1-3	2-2	0-1-1	1	0	0	0	1	9
at Tennessee	F	26	6-12	1-5	0-0	2-2-4	0	0	0	0	1	13
Texas A&M	F	12	0-3	0-2	0-0	0-1-1	0	1	1	0	0	0
at Kentucky	F	21	1-4	1-2	0-0	2-2-4	0	0	0	0	0	3
at Auburn	F	22	2-5	0-2	2-2	0-1-1	0	0	0	0	1	6
Alabama	F	30	3-7	1-4	0-0	2-5-7	0	0	1	0	1	7
Arkansas	F	26	5-8	1-4	0-0	1-5-6	2	2	1	2	1	11
at Ole Miss	F	27	5-6	0-1	0-0	1-3-4	2	1	1	0	1	10
vs. LSU	F	24	1-3	0-2	0-0	1-6-7	1	0	1	1	0	2
vs. Kentucky												

BULLDOG BITES...

- Named preseason All-SEC second team by league coaches heading into this year.
- One of the hardest workers on the team, often is in the gym trying to perfect her shot.
- One of only three returning upperclassmen on the roster (Jordan Danberry and Andra Espinoza-Hunter).
- · Leads the team in threes made with 38.
- Second on the team in rebounding with 5.4 boards per game; Grabbed eight or more rebounds in eight contests this season.
- Has 11 double-digit scoring efforts this season.
- Scored the 500th point for her career en route to also posting her first career double-double with 13 points and 10 rebounds against Florida (1/2).
- Matched a career high in 3-pointers with five against USF (12/19); finished with a season-high 21 points, nine rebounds and two steals.
- Missed 18 games last season after sustaining a left knee injury against South Carolina (1/17).
- Her and Andra Espinoza-Hunter are nicknamed the "Splash Sisters" for their 3-point shooting. Last year, the duo combined for 56 percent (104 of 185) of State's total threes.
- Ranked No. 22 in the country and third in the SEC in 3-point field goal percentage, shooting a 45-percent clip from beyond the arc, at the time of her injury.
- Was second on the team in 3-pointers with 36 a year ago despite missing half of the season.





						Total			3-Poin	t	F-Throw			Rebounds											
Year	GP	GS	Min	Avg	FG	FGA	Pct	FG	FGA	Pct	FT	FTA	Pct	Off	Def	Tot	Avg	PF	FO	Ast	TO	Blk	Stl	Pts	Avg
2017-18	37	0	505	13.6	52	138	.377	15	47	.319	27	33	.818	25	54	79	2.1	33	1	14	33	4	13	146	3.9
2018-19	18	18	497	27.6	78	162	.481	36	80	.450	23	27	.852	26	48	74	4.1	19	0	28	29	9	15	215	11.9
2019-20	31	29	733	23.6	95	227	.419	38	113	.336	20	26	.769	45	123	168	5.4	37	0	26	21	4	21	248	8.0
TOTAL	86	47	1735	20.2	225	527	.427	89	240	.371	70	86	.814	96	225	321	3.7	89	1	68	83	17	49	609	7.1







JESSIKA CARTER

Forward/Center | 6-5 | Sophomore Waverly Hall, Ga. | Harris County HS

SEASON HIGHS	
Points	25, vs Murray State (11-15-19)
Rebounds	21, at Marquette (11-25-19)
FG Made	10, vs Ole Miss (01-26-20
	16, vs Murray State (11-15-19)
3PT FG Made	
3PT FG Attempts	
	9, vs Murray State (11-15-19)
FT Attempts	10, vs Murray State (11-15-19)
Assists	2, 3x, last at Kentucky (2-16-20)
Blocks	
Steals	3, 2x, last at Auburn (2-20-20)

CAREER HIGHS	
Points	25, vs Murray State (11-15-19)
Rebounds	21, at Marquette (11-25-19)
FG Made	10, vs Ole Miss [01-26-20]
FG Attempts	16,vs Murray State (11-15-19)
3PT FG Made	
3PT FG Attempts	
	9, vs Murray State (11-15-19)
FT Attempts	10, vs Murray State (11-15-19)
Assists	2, 5x, last at Kentucky (2-16-20)
Blocks	6, vs Jackson State (11-24-18)
Steals	3, 2x, last at Auburn (2-20-20)

Opponent	ST	MIN	FG-A	3PT-A	FT-A	O-D-T	PF	AST	TO	BLK	STL	PTS
Southern Miss	F	24	5-8	0-0	2-3	3-6-9	2	0	1	3	1	12
UT Martin	F	28	7-9	0-0	5-9	4-4-8	0	0	2	2	1	11
Murray State	F	21	8-16	0-0	9-10	9-9-18	1	2	1	1	0	2
Troy	F	24	8-9	0-0	3-3	5-9-14	1	0	1	4	1	11
at Jackson State	F	28	9-11	0-0	3-6	6-2-8	3	0	2	2	1	2
at Marquette	F	37	4-13	0-0	6-6	9-12-21	3	0	2	1	0	1.
vs. San Francisco	F	26	4-6	0-0	0-2	3-3-6	3	0	0	2	0	
vs. Green Bay	F	32	1-9	0-0	6-8	6-6-12	3	1	1	4	0	
vs. Stanford	F	39	4-12	0-0	2-2	2-4-6	2	0	1	4	1	1
West Virginia	F	31	5-8	0-0	1-5	5-3-8	4	0	1	1	1	1
at Louisiana	F	35	3-7	0-0	1-2	6-2-8	3	0	1	2	1	
vs. South Florida	F	29	4-4	0-0	7-8	4-2-6	4	0	2	1	0	1
vs. Virginia	F	31	5-11	0-0	3-4	8-7-15	4	2	3	2	0	1
Little Rock	F	20	4-6	0-0	3-4	7-7-14	1	0	3	0	0	1
Florida	F	23	3-3	0-0	1-1	1-5-6	1	0	0	1	0	
at Georgia	F	32	6-13	0-0	1-2	4-2-6	4	0	0	2	1	1
at Missouri	F	21	4-7	0-0	0-2	1-3-4	4	0	1	0	0	
LSU	F	40	6-9	0-0	1-1	2-9-11	3	1	0	3	3	1
at South Carolina	F	24	0-1	0-0	2-2	1-0-1	4	0	2	5	0	
at Vanderbilt	F	32	8-9	0-0	6-7	4-3-7	3	0	2	3	2	2
Ole Miss	F	26	10-14	0-0	4-6	6-5-11	3	0	1	1	0	2
Auburn	F	28	5-7	0-0	3-5	2-1-3	5	0	1	0	1	1
Georgia	F	30	6-13	0-0	3-6	5-6-11	2	0	2	0	1	1
at Tennessee	F	15	4-5	0-0	0-0	2-3-5	4	1	0	2	0	
Texas A&M	F	31	6-9	0-0	3-4	2-5-7	5	0	1	1	0	1
at Kentucky	F	32	6-8	0-0	6-7	3-3-6	2	2	3	0	0	1
at Auburn	F	41	7-14	0-0	3-4	3-7-10	4	0	3	2	3	1
Alabama	F	38	8-12	0-0	2-2	2-10-12	2	1	3	3	2	1
Arkansas	F	39	9-12	0-0	3-3	3-8-11	2	1	2	2	1	2
at Ole Miss	F	31	4-6	0-0	1-1	2-2-4	3	1	2	1	0	
vs. LSU	F	29	3-11	0-0	0-1	1-8-9	4	1	1	2	2	

QUICK HITS 10.7 .601 **1ST** Ranked 1st in the SEC Increased her scoring Ranks 10th in the in FG% during league average by 10.7 ppg country with a .601 play with a .648 clip. FG% this year. as a sophomore.

BULLDOG BITES...

- Coaches think she could be one of the best post players in the country.
- Great touch on her shots around the basket but is also comfortable with shooting the ball from
- Named Second Team All-SEC after leading State in rebounding (8.9 rpg), blocks (1.8 bpg), field goal percentage (.601) and double-doubles (11) and is second on the team in scoring (13.9 ppg).
- Backed up SEC Player of the Year and first-team All-American Teaira McCowan a year ago and has helped replace McCowan's production this season. As a sophomore, McCowan averaged 8.7 points, 7.1 rebounds and 1.5 blocks per game.
- Ranks 10th in Division I in field goal percentage (.601) and 19th in offensive rebounds per game (4.0).
- Averaged 13.9 points and 7.2 rebounds per game; Shot a league-best 65 percent from the field.
- Significantly increased her scoring (10.7 ppg) and rebounding (5.8 rpg) during her sophomore campaign compared to her freshman year.
- Scored in double figures 22 times this year, including 13 games with 15 or more points.
- 37 percent of her scoring this season has come on second-chance opportunities (154 of 416).
- Has 17 games with multiple blocks this season.
- Earned Duel in the Desert all-tournament honors after recording 13 points, 15 boards, two assists and two blocks against Virginia in the championship game.
- Named SEC Player of the Week after back-to-back double-doubles against Murray State and Troy, averaging 22.0 points and 16.0 rebounds per game.
- Recorded her first career double-double with 25 points and 18 rebounds in win over Murray State (11/15).



						Total			3-Point				F-Throw F			Rebounds									
Year	GP	GS	Min	Avg	FG	FGA	Pct	FG	FGA	Pct	FT	FTA	Pct	Off	Def	Tot	Avg	PF	FO	Ast	то	Blk	Stl	Pts	Avg
2018-19	36	0	390	10.8	46	93	.495	0	0	.000	22	42	.524	47	65	112	3.1	50	1	7	22	32	7	114	3.2
2019-20	31	31	917	29.6	166	282	.589	0	0	.000	90	126	.714	121	156	277	8.9	89	2	13	45	57	23	422	13.6
TOTAL	67	31	1307	19.5	212	375	.565	0	0	.000	112	168	.667	168	221	389	5.8	139	3	20	67	89	30	536	8.0









SIDNEY COOKS

Forward/Center | 6-4 | Junior Kenosha, Wisc. | St. Joseph Catholic HS | Michigan State (2017-19)

SEASON HIGHS	
Points	
Rebounds	
FG Made	
FG Attempts	
3PT FG Made	
3PT FG Attempts	
FT Made	
FT Attempts	
Assists	
Blocks	
Steals	

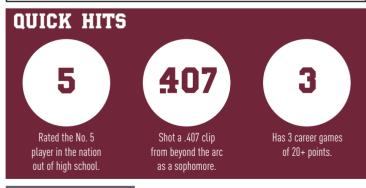
CAREER HIGHS	
Points21, 2x*, last vs Central Michigan (3-2	
Rebounds12*, at Notre Dame (3-2)	
FG Made10*, vs Central Michigan (3-2)	
FG Attempts16*, at Illinois (1-1)	6-18)
3PT FG Made3, 6x*, at Rutgers (1-2)	0-19)
3PT FG Attempts9*, at Michigan (1-2)	
FT Made5*, vs Rhode Island (12-	9-17)
FT Attempts	
Assists	1-18)
Blocks	6-19)
Steals	7-19)

* includ	les games i	at Mi	ichin:
IIICUU	ico yanico i	ut rn	инус

2019-20 GAME-BY-GAME	2DT A FT A	0 D T	DE	АСТ	то	DLV	СТІ	пте
Opponent ST MIN FG-A Southern Miss	DNP	ו-ע-ט	PF.	ASI	10	DLN	SIL	PIS
UT Martin	DNP							
Murray State	DNP							
Troy	DNP							
at Jackson State	DNP							
at Marquette	DNP							
vs. San Francisco	DNP							
vs. Bowling Green/Green Bay	DNP							
vs. Stanford	DNP							
West Virginia	DNP							
at Louisiana	DNP							
vs. South Florida	DNP							
vs. Virginia	DNP							
Little Rock	DNP							
Florida	DNP							
at Georgia	DNP							
at Missouri	DNP							
LSU	DNP							
at South Carolina	DNP							
at Vanderbilt	DNP							
Ole Miss	DNP							
Auburn	DNP							
Georgia	DNP							
at Tennessee	DNP							
Texas A&M	DNP							
at Kentucky	DNP							
at Auburn	DNP							
Alabama	DNP							
Arkansas	DNP							
at Ole Miss	DNP							
vs. LSU	DNP							

BULLDOG BITES...

- Must sit out the 2019-20 season after transferring to Mississippi State from Michigan State during the summer.
- Although she can't play, Cooks is making this year's team better as she competes against it on the practice squad.
- Plays center but is very efficient from beyond the arc, knocking down 49 3-pointers at a 37-percent clip while at Michigan State.
- Averaged 9.5 ppg and 4.7 rpg during her two seasons at Michigan State.
- Tabbed a 2017 McDonald's All-American and was the 2017 Wisconsin Girls Basketball Player of





						Total			3-Poin	t	F	-Throv	v		Reb	ounds									
Year	GP	GS	Min	Avg	FG	FGA	Pct	FG	FGA	Pct	FT	FTA	Pct	Off	Def	Tot	Avg	PF	FO	Ast	то	Blk	Stl	Pts	Avg
2017-18	32	22	638	19.9	121	247	.490	27	77	.351	36	45	.800	47	103	150	4.7	61	-	39	52	27	20	305	9.5
2018-19	30	8	581	19.4	116	241	.481	24	59	.407	29	38	.763	43	91	134	4.5	58	-	31	40	32	13	285	9.5
2019-20										– Redsh	irting t	his yea	r –												
TOTAL	62	30	1215	19.6	237	488	.486	51	136	.375	65	83	.783	90	194	284	4.6	119	-	70	92	59	33	590	9.5







JORDAN DANBERRY

Guard | 5-8 | Graduate Conway, Ark. | Conway HS | Arkansas (2015-17)


SEASON HIGHS
Points24, vs Troy (11-19-19)
Rebounds
FG Made10, vs Florida [01-02-20]
FG Attempts17, 2x, last at South Carolinia (1-20-20)
3PT FG Made1, vs Auburn (1-30-20)
3PT FG Attempts
FT Made8, at Marquette (11-25-19)
FT Attempts
Assists
Blocks2, 7x, last at Ole Miss (03-01-20)
Ctools 7 at Marquetta (11 2E 10)

CAREER HIGHS	
Points	
Rebounds	10, at Louisiana (12-18-19
	11, at Arkansas (1-3-19
FG Attempts	18, at Texas A&M (2-17-19
3PT FG Made	2*, vs Louisiana Monroe (11-13-16
3PT FG Attempts	4*, at San Diego State (11-18-15
FT Made	8, at Marquette (11-25-19
	11, 2x*, last vs Oregon (3-31-19
Assists	10*, vs Alabama (1-18-16
Blocks	2, 7x, last at Ole Miss (03-01-20
Steals	7, at Marquette (11-25-19
	* includes games at Arkans

2019-20 GAME-BY	-GAME											
Opponent	ST		FG-A	3PT-A	FT-A	O-D-T	PF	AST	то	BLK	STL	PTS
Southern Miss	G	15	5-5	0-0	4-4	0-2-2	2	3	2	0	3	14
UT Martin	G	12	0-3	0-1	1-2	0-2-2	2	3	0	0	2	1
Murray State	G	21	2-5	0-0	1-4	1-2-3	0	5	2	1	6	5
Troy	G	19	9-17	0-0	6-6	5-1-6	3	4	0	0	1	24
at Jackson State	G	23	3-11	0-0	0-0	0-6-6	2	2	2	2	4	6
at Marquette	G	33	6-13	0-1	8-10	3-1-4	2	4	2	0	7	20
vs. San Francisco	G	27	8-12	0-0	1-2	0-4-4	2	1	2	0	2	17
vs. Green Bay	G	34	8-13	0-1	5-5	2-1-3	1	4	4	1	0	21
vs. Stanford	G	24	3-10	0-0	1-3	0-2-2	4	0	0	2	3	7
West Virginia	G	37	8-13	0-0	3-5	1-5-6	4	1	5	0	1	19
at Louisiana	G	25	5-10	0-0	2-5	3-7-10	3	3	4	0	2	12
vs. South Florida	G	25	4-8	0-0	4-5	0-2-2	2	5	1	2	4	12
vs. Virginia	G	23	5-8	0-0	0-0	0-4-4	4	2	4	0	1	10
Little Rock	G	27	5-7	0-0	5-6	0-2-2	2	3	0	0	4	15
Florida	G	25	10-11	0-0	1-2	1-0-1	2	8	3	0	4	21
at Georgia	G	36	6-14	0-0	5-8	3-2-5	3	3	0	0	1	17
at Missouri	G	32	8-15	0-0	2-6	0-4-4	1	3	2	0	4	18
LSU	G	32	7-11	0-0	2-5	3-2-5	2	1	4	0	0	16
at South Carolina	G	31	8-17	0-0	0-0	1-3-4	5	1	2	0	2	16
at Vanderbilt	G	26	5-12	0-0	0-0	0-1-1	1	1	2	0	2	10
Ole Miss	G	27	2-5	0-0	1-2	0-4-4	2	8	4	0	2	5
Auburn		29	5-7	1-1	2-4	1-5-6	3	5	1	0	2	13
<u>Georgia</u>	G	28	1-6	0-0	0-0	1-2-3	3	5	0	1	5	2
at Tennessee	G	31	5-13	0-0	1-2	1-3-4	2	2	1	0	5	11
Texas A&M	G	25	0-2	0-0	3-4	1-2-3	0	2	3	0	1	3
at Kentucky	G	13	3-6	0-0	0-0	1-1-2	3	1	2	0	0	6
at Auburn	G	30	4-7	0-0	1-2	0-5-5	5	2	3	1	1	9
Alabama	G	27	4-9	0-0	1-3	0-1-1	3	2	1	0	2	9
Arkansas	G	34	7-11	0-0	5-6	0-2-2	1	5	6	0	1	19
at Ole Miss	G	29	8-15	0-0	2-2	2-5-7	0	5	1	2	1	18
vs. LSU	G	36	8-12	0-0	2-3	1-4-5	3	3	2	0	2	18
vs. Kentucky												
vs. LSU	G				2-3		3	3	2		2	_

BULLDOG BITES...

- Tabbed to the Citizen Naismith Trophy Player of the Year midseason team and is a semifinalist for the Naismith Defensive Player of the Year.
- Has the ability to get to any spot on the floor and score; one of the best defenders in the country.
- Second Team All-SEC selection leads team in steals (73); ranks second in assists (94) and third in scoring (12.5 ppg).
- SEC All-Defensive Team honoree ranks 23rd among Division I players in total steals and 39th in steals per game (2.5) to pace a Mississippi State defense that leads the SEC in turnovers forced per game (21.0).
- Posted four games with 20 or more points this season: Scored in double figures in 20 games.
- Shot 50 percent or better from the field in 16 games; Ranks sixth among Division I guards and 6th in the SEC in field goal percentage (.520)
- Recorded multiple steals in 19 games this year, including nine contests with four or more.
- Earned a spot on the Greater Victoria Invitational all-tournament team after averaging 15.0 points, 3.0 rebounds, 1.7 assists and 1.7 steals per game against the loaded field.
- Dons the "SEC Graduate" patch on her jersey this year after earning her bachelor's degree in Business Economics in December 2018. Currently pursuing an MBA with the aspirations of one day running her own business.
- Named to the SEC Community Service Team for her efforts in spearheading a mentoring program for female youth in Starkville.





						Total			3-Poin	t	F	-Throv	v		Rebo	ounds									
Year	GP	GS	Min	Avg	FG	FGA	Pct	FG	FGA	Pct	FT	FTA	Pct	Off	Def	Tot	Avg	PF	FO	Ast	TO	Blk	Stl	Pts	Avg
2015-16	30	13	575	19.2	77	233	.330	3	28	.107	44	71	.620	30	48	78	2.6	72	2	70	83	5	27	201	6.7
2016-17	6	0	72	12.0	8	19	.421	2	3	.667	10	13	.769	10	13	23	3.8	10	0	4	12	0	2	28	4.7
2017-18	31	0	298	9.6	35	96	.365	1	2	.500	15	28	.536	15	25	40	1.3	35	0	34	22	4	22	86	2.8
2018-19	36	36	1012	28.1	201	416	.483	0	5	.000	69	110	.627	54	68	122	3.4	84	0	125	85	17	65	471	13.1
2019-20	31	30	836	27.0	162	308	.526	1	4	.250	69	106	.651	31	87	118	3.8	72	2	97	65	12	75	394	12.7
TOTAL	134	79	2792	20.8	483	1072	.451	7	42	.167	207	328	.631	140	241	381	2.8	273	4	330	267	38	191	1180	8.8







ANDRA ESPINOZA-HUNTER

Guard | 5-11 | Junior Ossining, N.Y. | Ossining HS | UConn (2017-18)




CAREER HIGHS	
Points	24, 2x, last vs. Arkansas (3-10-19)
	4, 3x, last at Kentucky (2-16-20)
FG Attempts	16, at Marquette (11-25-19)
3PT FG Made	
3PT FG Attempts	11, 2x, last vs. Arkansas (3-10-19)
FT Made	4, at Louisiana (12-18-19)
FT Attempts	4, 3x, last vs South Florida (12-19-19)
Assists	
Blocks	1, 4x, last at Louisiana (12-18-19)
Steals	2, 3x, last at Tennessee (2-6-20)

2019-20 GAME-BY-	GAME											
Opponent	ST	MIN	FG-A	3PT-A	FT-A	O-D-T	PF	AST	TO	BLK	STL	PTS
Southern Miss		12	0-1	0-0	0-0	0-0-0	0	0	0	0	1	0
UT Martin		19	4-6	1-3	0-2	1-1-2	3	3	2	0	0	9
Murray State		10	4-7	1-4	2-2	0-2-2	0	1	0	1	0	11
Troy		19	5-7	2-4	1-1	0-2-2	0	1	0	0	1	13
at Jackson State	G	28	4-12	2-7	2-2	2-2-4	0	0	2	0	1	12
at Marquette		24	5-16	2-8	1-1	1-1-2	1	0	1	0	0	13
vs. San Francisco		19	4-6	3-5	1-2	0-3-3	2	0	1	0	0	12
vs. Green Bay		14	0-8	0-3	0-0	1-0-1	1	0	0	0	0	0
vs. Stanford		14	3-7	2-5	0-0	1-1-2	2	0	0	0	0	8
West Virginia	G	19	1-6	0-3	0-0	0-1-1	0	0	1	0	1	2
at Louisiana		20	3-9	2-7	4-4	0-0-0	1	0	3	1	0	12
vs. South Florida		5	0-2	0-0	2-4	0-0-0	1	1	0	0	0	2
vs. Virginia		8	0-0	0-0	1-2	0-0-0	0	0	0	0	0	1
Little Rock		14	1-3	1-2	0-0	0-0-0	2	1	0	0	1	3
Florida		10	1-2	1-2	0-0	0-1-1	0	0	0	0	1	3
at Georgia		5	0-2	0-2	0-0	0-1-1	0	0	2	0	0	0
at Missouri		5	0-1	0-1	0-0	0-1-1	0	0	0	0	0	0
LSU	G	37	5-9	0-2	0-3	0-0-0	0	1	2	0	0	10
at South Carolina		1	0-0	0-0	0-0	0-0-0	0	0	0	0	0	0
at Vanderbilt		4	0-2	0-2	0-0	0-0-0	0	0	0	0	0	0
Ole Miss		11	1-4	0-1	0-0	0-2-2	3	0	1	0	0	2
Auburn		10	1-3	1-2	0-0	1-0-1	0	2	2	0	0	3
Georgia		2	0-1	0-1	0-0	0-0-0	0	0	0	0	0	0
at Tennessee		7	0-4	0-2	2-2	0-0-0	0	2	0	0	2	2
Texas A&M		5	0-1	0-0	0-0	0-0-0	1	1	1	0	0	0
at Kentucky		17	4-8	2-6	2-2	1-3-4	0	0	0	0	0	12
at Auburn		12	0-3	0-3	0-0	0-1-1	2	1	0	0	0	0
Alabama		2	0-0	0-0	1-2	1-0-1	1	0	1	0	0	1
Arkansas		23	5-9	1-5	2-2	1-1-2	2	3	0	0	0	13
at Ole Miss		2	0-0	0-0	0-0	0-0-0	0	0	1	0	0	0
vs. LSU		10	2-4	1-2	0-0	1-0-1	2	1	0	0	0	5
vs. Kentucky												
•												

BULLDOG BITES...

- When she's locked in, Espinoza-Hunter is one of the best 3-point shooters in the country.
- One of only three returning upperclassmen on the roster (Chloe Bibby and Jordan Danberry).
- Ranks third on the team in threes made with 21.
- Her and Chloe Bibby are nicknamed the "Splash Sisters" for their 3-point shooting. This year, the duo has combined for 48 percent (59 of 123) of State's total threes.
- Scored in double figures in nine games this year.
- Matched her season high in scoring with 13 points in MSU's win vs. Arkansas (2/27); Added three assists and two reounds.
- Had 12 points and four rebuonds off the bench against Kentucky (2/16).
- Earned the start against LSU (1/16) and finished with 10 points in 37 minutes of action.
- Made an MSU and SEC Tournament-record 8 three-pointers for 24 points in the SEC Championship game against Arkanas (3/10/19).
- Led the team in 3-pointers made last year with 68.
- She scored 66.4 percent of her points (204) off three-point shots and had 11 games with 3 or more made threes as a sophomore.
- Her 42.2 three-point shooting percentage as a sophomore ranked seventh in MSU single-season





						Total			3-Poin	t	F	-Thro	N		Reb	ounds									
Year	GP	GS	Min	Avg	FG	FGA	Pct	FG	FGA	Pct	FT	FTA	Pct	Of	Def	Tot	Avg	PF	FO	Ast	TO	Blk	Stl	Pts	Avg
2017-18	7	0	49	7.0	5	13	.385	4	11	.364	0	0	.000	1	0	1	0.1	7	0	1	4	0	2	14	2.0
2018-19	34	17	755	22.2	110	258	.426	68	161	.422	19	23	.826	11	29	40	1.2	38	0	25	38	3	16	307	9.0
2019-20	31	3	387	12.5	53	143	.371	22	82	.268	21	31	.677	11	23	34	1.1	24	0	18	20	2	8	149	4.8
TOTAL	72	20	1196	16.6	168	414	.406	94	254	.370	40	54	.741	23	52	75	1.0	69	0	44	62	5	26	470	6.5







JAYLA HEMINGWAY

Guard | 5-11 | Freshman Collierville, Tenn. | Houston HS

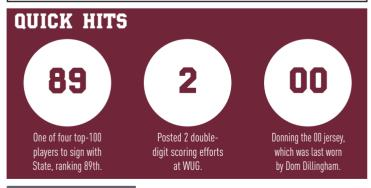


CAREER HIGHS	
Points	
Rebounds	3, at Kentucky (2-16-20)
FG Made	
	6, 2x, last vs Troy (11-19-19)
3PT FG Made	
	2, vs Southern Miss (11-9-19)
FT Made	2, vs Little Rock (12-29-19)
FT Attempts	2, 7x, last at Ole Miss (03-01-20)
Assists	4, vs Murray State (11-15-19)
Blocks	
Steals	3, vs Murray State

Opponent	ST	MIN	FG-A	3PT-A	FT-A	O-D-T	PF	AST	TO	BLK	STL	PTS
Southern Miss		11	1-4	0-2	1-2	0-2-2	1	1	0	0	0	3
UT Martin		8	0-1	0-0	0-0	0-1-1	2	2	0	0	0	(
Murray State		14	3-6	0-1	1-2	0-1-1	2	4	0	0	3	7
Troy		9	3-6	0-0	0-0	1-1-2	1	2	0	0	0	ť
at Jackson State		7	1-4	0-1	0-0	0-1-1	1	0	0	0	0	2
at Marquette					DNP							
vs. San Francisco		6	1-2	0-1	1-1	0-1-1	0	0	0	0	0	3
vs. Green Bay		6	0-1	0-0	0-0	0-2-2	0	1	0	0	0	(
vs. Stanford					DNP							
West Virginia		1	0-0	0-0	0-0	0-0-0	0	0	0	0	0	(
at Louisiana		3	0-0	0-0	0-0	0-0-0	1	0	0	0	1	(
vs. South Florida		8	0-2	0-0	1-2	2-0-2	0	1	0	0	1	1
vs. Virginia		2	0-0	0-0	0-0	0-1-1	1	0	0	0	0	(
Little Rock		14	2-3	0-0	2-2	0-3-3	1	0	0	0	0	6
Florida		10	0-2	0-0	0-0	0-2-2	2	2	0	0	0	(
at Georgia					DNP							
at Missouri		5	0-1	0-0	0-0	0-0-0	0	0	0	0	0	(
LSU					DNP							
at South Carolina					DNP							
at Vanderbilt		1	0-1	0-1	0-0	0-0-0	1	0	0	0	0	(
Ole Miss		9	1-2	0-1	0-0	0-1-1	2	1	0	0	0	2
Auburn					DNP							
Georgia		2	0-0	0-0	1-2	0-0-0	0	0	0	0	0	1
at Tennessee					DNP							
Texas A&M		12	1-2	0-1	0-0	0-0-0	1	0	0	0	0	2
at Kentucky		17	0-2	0-0	1-2	1-2-3	4	2	0	0	0	1
at Auburn		2	0-2	0-1	0-0	0-0-0	1	0	1	0	0	(
Alabama					DNP							
Arkansas					DNP							
at Ole Miss		9	2-3	0-0	1-2	0-0-0	0	1	1	0	2	Ę
vs. LSU		1	0-0	0-0	0-0	0-1-1	0	0	0	0	0	(
vs. Kentucky												

BULLDOG BITES...

- Part of Mississippi State's highest-rated recruiting class in program history that ranked No. 6
- Natural instincts for driving the ball to the basket and crashing the glass.
- Saw significant action during State's win over #16 Texas A&M, playing the majority of the fourth quarter as MSU outscored the Aggies 26-8 and overcame an 11-point halftime deficit.
- Averaged 6.4 points and 3.0 rebounds per game during the World University Games and joined Rickea Jackson as the only newcomers to average more than 20 minutes per game.
- 2019 Gatorade Tennessee Player of the Year averaged 22.7 points, 7.5 rebounds, 3.2 steals and 1.9 assists per game as a senior at Houston HS.
- All-time leading scorer at Houston High School in Tennessee with 2,599 points.





						Total			3-Poin	t	F	-Thro	W		Reb	ounds									
Year	GP	GS	Min	Avg	FG	FGA	Pct	FG	FGA	Pct	FT	FTA	Pct	Off	Def	Tot	Avg	PF	FO	Ast	то	Blk	Stl	Pts	Avg
2019-20	22	0	159	7.2	15	44	.341	0	9	.000	9	15	.600	4	19	23	1.0	21	0	17	2	0	7	39	1.8
TOTAL	22	0	159	7.2	15	44	.341	0	9	.000	9	15	.600	4	19	23	1.0	21	0	17	2	0	7	39	1.8







5

RICKEA JACKSON

Forward | 6-2 | Freshman Detriot, Mich. | Detroit Edison Public School Academy

SEASON HIGHS
oints34, at Auburn (2-20-20)
debounds
G Made14, at Auburn (2-20-20)
G Attempts22, 2x, last at Auburn (2-20-20)
PT FG Made2, vs Flordia (1-2-20)
PT FG Attempts
T Made
T Attempts
ssists
Blocks
iteals

CAREER HIGHS	
Points	34, at Auburn (2-20-20
	10, x3, last vs LSU (3-06-20
FG Made	14, at Auburn (2-20-20
FG Attempts	22, 2x, last at Auburn (2-20-20
3PT FG Made	2, vs Flordia (1-2-20
3PT FG Attempts	3, 2x, last vs San Fransisco (11-28-19
FT Made	8, vs Georgia (2-3-20
FT Attempts	10, vs Georgia (2-3-20
Assists	4, vs U,T Martin (11-11-19
Blocks	3, at Ole Miss (03-01-20
Steals	

Opponent	ST	MIN	FG-A	3PT-A	FT-A	O-D-T	PF	AST	TO	BLK	STL	PTS
Southern Miss	F	27	1-5	0-1	0-0	2-2-4	2	1	2	1	1	í
UT Martin	F	29	3-13	0-1	2-2	0-1-1	2	4	5	1	0	{
Murray State	F	17	5-8	1-1	5-5	1-1-2	2	2	2	0	0	16
Troy	F	23	4-9	1-1	0-1	1-2-3	2	0	3	1	1	(
at Jackson State		20	6-13	1-3	0-4	1-3-4	2	1	1	1	0	1;
at Marquette	F	24	5-10	1-2	0-0	0-1-1	3	0	3	0	0	1
vs.San Francisco	F	29	4-10	1-3	0-0	0-3-3	0	1	1	0	0	- 1
vs.Green Bay	F	26	7-9	1-1	3-5	1-1-2	3	0	0	1	0	18
vs. Stanford	F	36	6-11	1-1	2-3	2-2-4	3	1	0	0	1	1
West Virginia	F	37	5-13	0-1	5-8	3-6-9	4	1	6	1	1	1
at Louisiana	F	28	3-9	0-2	2-2	4-0-4	3	0	5	0	1	- 1
vs. South Florida	F	31	8-15	0-1	1-2	4-6-10	3	1	3	1	2	1
vs. Virginia	F	28	7-15	1-3	2-2	3-2-5	1	0	2	0	0	1
Little Rock	F	23	7-11	0-0	0-0	3-2-5	3	2	1	0	1	1.
Florida	F	23	9-11	2-2	0-0	2-5-7	2	3	4	0	0	2
at Georgia	F	35	6-19	0-1	5-7	1-4-5	4	3	3	2	1	1
at Missouri	F	31	9-15	0-0	3-3	5-4-9	4	2	5	0	0	2
LSU		28	3-9	0-0	2-4	3-0-3	3	1	4	0	2	
at South Carolina	F	39	6-14	0-1	4-6	0-5-5	0	0	4	0	1	1
at Vanderbilt	F	28	4-10	0-0	0-0	0-3-3	3	1	1	1	1	
Ole Miss		22	4-7	1-2	3-5	1-2-3	0	2	0	0	0	1
Auburn		32	10-14	0-0	2-2	1-3-4	1	0	3	0	1	2
Georgia	F	38	8-16	0-0	8-10	1-1-2	0	11	1	2	2	2
at Tennessee	F	33	5-18	0-0	4-4	5-4-9	2	2	2	1	2	1.
Texas A&M	F	38	9-22	0-1	3-6	5-5-10	3	0	2	0	1	2
at Kentucky	F	36	8-20	0-0	0-0	3-4-7	2	11	3	1	0	1
at Auburn	F	45	14-22	1-2	5-6	4-3-7	2	3	6	0	0	3
Alabama	F	36	7-13	0-0	1-2	1-3-4	2	2	1	11	1	1
<u>Arkansas</u>		16	3-8	0-0	1-1	1-3-4	1	0	1	0	0	
at Ole Miss	F	36	3-7	0-0	3-4	2-3-5	1	2	4	3	3	
vs. LSU vs. Kentucky		36	10-18	1-1	2-3	4-6-10	1	3	0	1	2	2

QUICK HITS 21 16.5 Posted 21 double-Shot at least 50 Averaging 16.5 percent or better from digit scoring efforts points per game during SEC play. the field 13 times. this season.

BULLDOG BITES...

- Excels on the offensive end of the floor with her elite shooting ability, especially from mid range; can take over a game quickly when she has the hot hand.
- Named Second Team All-SEC and earned a spot on the SEC All-Freshman Team after ranking fifth among all players with 16.5 ppg and eighth in field goal percentage (.480); Only freshman that ranked inside the top 10 in both categories.
- Accounted for 22 percent of Mississippi State's scoring during conference play despite being the focal point for opposing team's defenses.
- Her six games with 20-plus points during SEC play were tied for the most by any freshman; Only freshman in the SEC to eclipse the 30-point mark this season.
- From an offensive standpoint in conference play, Jackson scored more and at a higher clip than reigning National Freshman of the Year Rhyne Howard (14.5 ppg, 42 FG%) did last year.
- 16 of her 21 double-figure scoring efforts have been 15 or more points.
- 3x SEC Freshman of the Week honoree.
- Tabbed SEC Freshman of the Week after recording a career-high 34 points on 14-of-22 shooting, seven rebounds and three assists in win at Auburn; Matched the second-most points ever in a game by an MSU
- Notched her second double-double with 21 points and 10 rebounds in victory over #16 Texas A&M.
- Brought home MVP honors for the Duel in the Desert after posting 17.0 points and 7.5 rebounds per game in wins versus USF and Virginia to win the tournament title.



						Total			3-Poin	t	F	-Thro	N		Reb	ounds									
Year	GP	GS	Min	Avg	FG	FGA	Pct	FG	FGA	Pct	FT	FTA	Pct	Off	Def	Tot	Avg	PF	FO	Ast	то	Blk	Stl	Pts	Avg
2019-20	31	25	930	30.0	189	394	.480	13	31	.419	68	97	.701	64	90	154	5.0	64	0	40	78	18	25	459	14.8
TOTAL	31	25	930	30.0	189	394	.480	13	31	.419	68	97	.701	64	90	154	5.0	64	0	40	78	18	25	459	14.8







ALIYAH MATHARU

Guard | 5-7 | Freshman Washington, D.C. | Bishop McNamara HS

SEASON HIGHS	
Points	24, at Ole Miss (03-01-20)
Rebounds	7 vs Arkansas (2-27-20)
FG Made	8, at Ole Miss (03-01-20)
FG Attempts	14, vs Arkansas (2-27-20)
3PT FG Made	5, at Ole Miss (03-01-20)
3PT FG Attempts	
FT Made	5, vs Southern Miss (11-9-19)
FT Attempts	8, vs Southern Miss (11-9-19)
Assists	4, vs Arkansas (2-27-20)
Blocks	1, vs Murray State (11-15-19)
Steals	4, at Vanderbilt (1-23-20)

CAREER HIGHS	
Points	24, at Ole Miss (03-01-2
Rebounds	7 vs Arkansas (2-27-2
FG Made	8, at Ole Miss (03-01-2
FG Attempts	14, vs Arkansas (2-27-2
3PT FG Made	5, at Ole Miss (03-01-2
3PT FG Attempts	9, vs Arkansas (2-27-2
FT Made	5, vs Southern Miss (11-9-1
FT Attempts	8, vs Southern Miss (11-9-1
Assists	4, vs Arkansas (2-27-2
Blocks	1, vs Murray State (11-15-1
Ctoolo	4. at Vanderbilt (1-23-2

2019-20 GAME-BY- Opponent	-GAME ST	MIN	FG-A	3PT-A	FT-A	O-D-T	PF	AST	то	BLK	STI	PTS
Southern Miss		15	7-7	1-3	5-8	1-2-3	2	1	7	0	7	10
UT Martin		17	6-8	3-5	0-0	1-1-2	4	2	Ō	0	1	15
Murray State		14	3-8	3-7	0-0	0-3-3	2	7	1	1	1	9
Trov		14	4-11	1-4	1-7	1-2-3	4	7	1	Ö	1	10
at Jackson State		10	3-4	0-0	0-0	0-2-2	5	0	0	0	1	6
at Marguette		3	0-2	0-2	2-2	0-0-0	0	0	0	0	1	2
vs. San Francisco		9	1-5	0-2	2-2	0-1-1	2	1	2	0	1	4
vs. Green Bay		7	1-2	1-2	0-0	0-1-1	0	0	0	0	0	3
vs. Stanford		7	2-6	1-2	0-0	0-1-1	2	1	0	0	0	5
West Virginia		2	0-1	0-0	1-2	0-0-0	0	0	0	0	0	1
at Louisiana		5	1-2	0-1	0-0	0-0-0	0	0	1	0	0	2
vs. South Florida		8	3-5	0-2	2-3	0-1-1	2	0	0	0	1	8
vs. Virginia		5	1-3	0-0	0-0	0-0-0	2	0	2	0	0	2
Little Rock		13	7-13	1-5	3-7	1-4-5	2	1	0	0	2	18
Florida		13	2-9	0-4	4-5	0-1-1	0	1	0	0	1	8
at Georgia		2	1-1	0-0	0-0	0-1-1	0	0	0	0	0	2
at Missouri		3	0-1	0-1	1-2	0-0-0	0	0	0	0	1	1
LSU		8	3-4	0-0	0-2	1-2-3	2	0	1	0	0	6
at South Carolina		8	4-8	2-2	0-0	0-0-0	1	0	1	0	2	10
at Vanderbilt		15	4-9	1-3	5-6	1-3-4	1	0	1	0	4	14
Ole Miss		14	4-8	3-7	0-1	1-0-1	4	0	2	0	1	11
Auburn		7	1-1	1-1	0-0	0-1-1	1	0	1	0	1	3
Georgia		6	0-3	0-0	0-0	0-1-1	3	0	0	0	0	0
at Tennessee		4	1-2	1-1	1-4	0-0-0	2	0	0	0	1	4
Texas A&M		3	0-1	0-1	0-0	0-0-0	1	0	0	0	0	0
at Kentucky		8	2-6	0-1	0-0	1-3-4	1	0	1	0	0	4
at Auburn		1	0-0	0-0	0-0	0-0-0	2	0	0	0	0	0
Alabama		4	0-2	0-1	0-0	0-0-0	0	0	0	0	0	0
Arkansas	G	38	7-14	4-9	0-0	0-7-7	3	4	2	0	0	18
at Ole Miss		18	8-12	5-7	3-3	1-3-4	0	1	2	0	2	24
vs. LSU		7	1-3	1-1	0-0	0-1-1	2	0	1	0	0	3
vs. Kentucky												

QUICK HITS 28 **ESPN** Second on the team Scored in double Named the 2019 espnW HoopGurlz figures in nine in threes made Stock-Riser of the Year. games this year. with 28.

BULLDOG BITES...

- Speedy guard that has a quick first step when driving the ball, also not afraid to shoot from deep.
- 2x SEC Freshman of the Week selection.
- Ranks second on the team in threes made with 28.
- Posted nine double-digit scoring efforts on the season, including four games with 15 or more points.
- Named SEC Freshman of the Week after posting back-to-back career games against Arkansas and Ole Miss, avergaing 21.0 points, 5.5 rebounds, 2.5 assists and 1.0 steal per game.
- At Ole Miss (3/1), she recorded a career-high 24 points on 8-of-12 shooting and knocked down a career-best five 3-pointers to go along with four rebounds, two steals and an assist.
- Earned her first career start against Arkansas (2/27), finishing with 18 points behind four 3-pointers to go along with career highs in rebounds (7) and assists (4).
- Recorded 11 of State's 22 points in the fourth quarter at Vanderbilt (1/23); finished with 14 points, four steals and four rebounds.
- Scored all 10 of her points at No. 1 South Carolina (1/20) during a 2:05 stretch in the third quarter to spark the offense; also added two steals in the game.
- Went off in the fourth quarter against Little Rock (12/29), tallying 18 points, five rebounds, two steals and an assist during the period.
- Named the 2019 espnW HoopGurlz Stock-Riser of the Year after averaging 17.7 points and 3.5 steals per game as a senior.
- Helped Bishop McNamara climb to the top spot of the espnW 25 Power Rankings for five weeks during her senior season; finished ranked inside the top 10.



						Total			3-Poin	t	F	-Thro	W		Reb	ounds									
Year	GP	GS	Min	Avg	FG	FGA	Pct	FG	FGA	Pct	FT	FTA	Pct	Off	Def	Tot	Avg	PF	FO	Ast	то	Blk	Stl	Pts	Avg
2019-20	31	2	288	9.3	72	161	.447	29	74	.392	30	49	.612	9	41	50	1.6	50	1	16	26	1	24	203	6.5
TOTAL	31	2	288	9.3	72	161	.447	29	74	.392	30	49	.612	9	41	50	1.6	50	1	16	26	1	24	203	6.5







JAMYA MINGO-YOUNG

Guard | 5-8 | Freshman Bogalusa, La. | Loranger HS

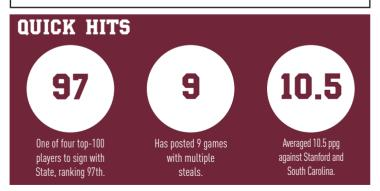
SEASON HIGHS	
Points	14, 2x, last at South Carolina (1-20-20)
Rebounds	6, 2x, last at Louisiana (12-18-19)
FG Made	6, at South Carolina (1-20-20)
FG Attempts	10, at South Carolina (1-20-20)
	2, vs Virginia (12-21-19)
	3, vs Stanford (11-30-19))
FT Made	5, vs Southern Miss (11-9-19)
FT Attempts	7, vs Southern Miss (11-9-19)
Assists	
	1, 6x last at Kentucky (2-16-20)
Steals	4, 2x, last vs Stanford (11-30-19)

CAREER HIGHS	
Points	14, 2x, last at South Carolina (1-20-20)
Rebounds	6, 2x, last at Louisiana (12-18-19)
FG Made	6, at South Carolina (1-20-20)
	10, at South Carolina (1-20-20)
	2, vs Virginia (12-21-19)
3PT FG Attempts	3, vs Stanford (11-30-19))
	5, vs Southern Miss (11-9-19)
FT Attempts	7, vs Southern Miss (11-9-19)
Assists	4, 2x, last vs South Florida (12-19-19)
	1, 6x last at Kentucky (2-16-20)
Steals	4, 2x, last vs Stanford (11-30-19)

2019-20 GAME-BY- Opponent	ST	MIN	FG-A	3PT-A	FT-A	O-D-T	PF	AST	то	BLK	STL	PTS
Southern Miss		17	4-5	1-1	5-7	3-3-6	1	1	1	0	2	14
UT Martin		10	2-2	0-0	2-4	0-3-3	1	1	1	0	0	6
Murray State		18	3-8	1-1	2-2	2-1-3	2	3	1	0	0	9
Troy		8	2-3	0-0	2-2	0-0-0	1	1	1	0	2	6
at Jackson State		13	2-5	1-2	0-0	0-1-1	3	1	0	1	0	5
at Marquette		8	0-1	0-0	0-0	0-0-0	3	1	1	0	2	0
vs. San Francisco		11	1-3	0-1	1-1	1-0-1	1	1	0	0	1	3
vs. Green Bay		14	2-5	0-0	0-0	0-1-1	2	1	0	0	4	4
vs. Stanford		30	2-7	0-3	3-3	0-4-4	2	4	2	1	4	7
West Virginia		8	0-1	0-0	0-0	0-0-0	2	2	1	0	0	0
at Louisiana		18	2-6	0-1	0-0	2-4-6	3	1	4	1	0	4
vs. South Florida		11	0-3	0-1	0-0	0-0-0	3	4	0	0	0	0
vs. Virginia		12	2-2	2-2	4-5	0-1-1	1	1	3	1	0	10
Little Rock		17	1-3	0-2	0-1	1-0-1	1	1	4	0	0	2
Florida		16	1-3	0-0	3-4	0-4-4	4	1	3	0	1	5
at Georgia		2	1-1	0-0	0-0	0-0-0	0	0	0	0	0	2
at Missouri		17	4-6	0-0	0-0	2-0-2	2	0	0	0	0	8
LSU		4	1-2	0-0	0-0	0-1-1	1	2	0	0	0	2
at South Carolina		19	6-10	0-1	2-2	2-1-3	3	0	0	0	2	14
at Vanderbilt		10	0-3	0-0	0-0	1-1-2	1	1	2	0	0	0
Ole Miss		17	0-4	0-0	0-0	0-4-4	1	1	0	1	1	0
Auburn	G	17	1-5	0-0	2-2	2-2-4	1	3	2	0	1	4
Georgia		12	1-3	0-0	0-0	0-2-2	2	1	1	0	1	2
at Tennessee		13	0-3	0-0	0-0	0-2-2	0	3	1	0	0	0
Texas A&M		7	2-3	0-1	0-0	0-1-1	0	1	0	0	2	4
at Kentucky		11	0-2	0-0	0-0	0-2-2	4	1	2	1	0	0
at Auburn		16	3-3	0-0	4-4	1-4-5	1	1	1	0	2	10
Alabama		8	0-1	0-0	0-0	1-0-1	1	1	2	0	0	0
Arkansas					DNP							
at Ole Miss		4	2-2	0-0	0-0	0-0-0	0	2	0	0	2	4
vs. LSU		13	2-4	0-0	2-2	0-1-1	1	3	0	0	0	6
vs. Kentucky						-						

BULLDOG BITES...

- Solid competitor at the guard spot, perfect fit for Schaefer's hard-nosed and high-energy style
- Ranks third on the team in assists (41) and steals (27).
- Posted four double-digit scoring efforts this season.
- Scored four of her 10 points in overtime at Auburn (2/20) while adding five rebounds and two
- Came off the bench to record 14 points on 6-of-10 shooting, three rebounds and two steals in 19 minutes of action at No. 1 South Carolina (1/20).
- Dropped seven points, four rebounds, four assists and four steals in 30 minutes of action off the bench against No. 3 Stanford.
- Finished with 10 points in State's win over Virginia (12/21) at the Duel in the Desert tournament.
- Part of Mississippi State's highest-rated recruiting class in program history that ranked No. 6 in the country.
- Led Loranger High School to back-to-back Louisiana state titles in 2018 and 2019.
- The do-it-all player averaged 23.1 points, 8.6 rebounds, 5.4 assists, 3.4 steals and 2.8 blocks
- Finished the World University Games strong with 12 points and two assists against Australia in the final.
- Father, JueMichael Young, played college basketball at LSU and Louisiana Tech.





						Total			3-Poin	t	F	-Thro	N		Reb	ounds									
Year	GP	GS	Min	Avg	FG	FGA	Pct	FG	FGA	Pct	FT	FTA	Pct	Of	f Def	Tot	Avg	PF	FO	Ast	то	Blk	Stl	Pts	Avg
2019-20	30	1	381	12.7	47	109	.431	5	16	.313	32	39	.821	18	43	61	2.0	48	0	44	33	5	27	131	4.4
TOTAL	30	1	381	12.7	47	109	.431	5	16	.313	32	39	.821	18	43	61	2.0	48	0	44	33	5	27	131	4.4







YEMIYAH MORRIS

Center | 6-6 | Junior

San Bernardino, Calif. | Canyon Springs HS (Nev.) | Cochise College (Ariz.)

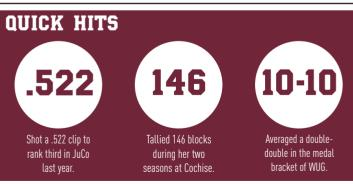


CAREER HIGHS	
PPoints	14, vs Murray State (11-15-19)
Rebounds	6, at Tennessee (2-6-20)
FG Made	6, vs Murray State (11-15-19)
FG Attempts	8, vs Auburn (1-30-20)
3PT FG Made	
3PT FG Attempts	
FT Made	7, at Tennessee (2-6-20)
FT Attempts	8, at Tennessee (2-6-20
Assists	
Blocks	4, 2x, last UT Martin (11-11-19)
Steals	3, at Tennessee (2-6-20)

Opponent	ST I	MIN	FG-A	3PT-A	FT-A	O-D-T	PF	AST	TO	BLK	STL	PTS
Southern Miss		5	0-2	0-0	0-2	1-0-1	0	0	0	4	0	0
UT Martin		9	0-0	0-0	0-0	0-3-3	2	0	1	4	0	0
Murray State		12	6-7	0-0	2-2	3-1-4	1	0	0	3	0	14
Troy		8	2-2	0-0	0-0	1-2-3	0	0	0	0	0	4
at Jackson State		6	3-3	0-0	0-0	0-1-1	2	0	1	0	0	6
at Marquette				DNP								
vs. San Francisco		3	0-0	0-0	0-0	0-0-0	1	0	0	0	0	0
vs. Green Bay		1	0-0	0-0	0-0	0-1-1	1	0	0	0	0	0
vs. Stanford				DNP								
West Virginia		8	1-2	0-0	0-2	0-0-0	1	0	0	1	0	2
at Louisiana		5	1-2	0-0	0-0	1-0-1	1	0	1	1	0	2
vs. South Florida		9	1-2	0-0	0-0	0-2-2	1	0	0	0	0	2
vs. Virginia		8	0-1	0-0	0-0	1-1-2	2	1	0	1	0	0
Little Rock		14	2-2	0-0	0-0	0-3-3	3	0	1	1	0	4
Florida		9	3-4	0-0	2-2	1-2-3	1	0	0	2	0	8
at Georgia		8	1-2	0-0	0-1	0-2-2	1	0	0	0	0	2
at Missouri		9	1-5	0-0	0-0	1-0-1	1	0	1	0	0	2
LSU				DNP								
at South Carolina		8	1-1	0-0	0-0	2-1-3	3	0	0	0	0	2
at Vanderbilt		7	0-0	0-0	0-2	3-1-4	0	0	0	1	1	0
Ole Miss				DNP								
Auburn		12	4-8	0-0	0-0	2-0-2	3	0	0	0	1	8
Georgia		8	1-2	0-0	0-0	0-2-2	0	0	1	0	1	2
at Tennessee		22	2-2	0-0	7-8	2-4-6	4	0	3	0	3	11
Texas A&M		9	1-2	0-0	0-0	0-5-5	0	0	1	1	0	2
at Kentucky		8	0-0	0-0	0-2	0-2-2	1	0	1	1	0	0
at Auburn		4	1-1	0-0	1-2	1-0-1	0	0	0	0	0	3
Alabama		2	0-0	0-0	1-2	0-1-1	0	0	1	1	0	1
Arkansas		0+	0-0	0-0	0-0	0-1-1	0	0	1	0	0	0
at Ole Miss		9	0-0	0-0	0-0	0-0-0	3	0	0	0	0	0
vs. LSU		11	3-4	0-0	0-0	1-1-2	0	0	0	2	0	6
vs. Kentucky												

BULLDOG BITES...

- At 6-6, Morris is the tallest player on the team and could help the Bulldogs adjust to life without
- Still trying to adjust to the level of play but has shown signs of her potential.
- Can dunk the ball.
- Starting to see more playing time as the speed of the game seems to be slowing down for her; had several key games recently where she gave MSU solid minutes with Carter in foul trouble.
- Second on the team in blocks (21); has three games with three or more blocks this season.
- Had a big game off the bench at #23 Tennessee (2/6), tallying 11 points, six rebounds and three steals.
- Posted a solid showing vs. Auburn (1/30), dropping eight points in 12 minutes of action.
- Recorded eight points, three rebounds and two blocks in just eight minutes of action against
- Finished with a season-high 14 points on 6-of-7 shooting in win over Murray State; also had four rebounds and three blocks.
- Earned First Team All-ACCAC honors after averaging 13.9 points and 8.7 rebounds per game as
- Averaged 6.3 points, 6.4 rebounds and 0.7 blocks per game during the World University Games.
- Her play improved as she went throughout the games, averaging 10.7 points, 10.7 rebounds and 1.3 blocks per game during the medal bracket.





						Total			3-Poin	t	F	-Thro	W		Reb	ounds									
Year	GP	GS	Min	Avg	FG	FGA	Pct	FG	FGA	Pct	FT	FTA	Pct	Of	Def	Tot	Avg	PF	FO	Ast	TO	Blk	Stl	Pts	Avg
2019-20	27	0	214	7.9	34	54	.630	0	0	.000	13	25	.520	20	36	56	2.1	32	0	1	13	23	6	81	3.0
TOTAL	27	0	214	7.9	34	54	.630	0	0	.000	13	25	.520	20	36	56	2.1	32	0	1	13	23	6	81	3.0









MYAH TAYLOR

Guard | 5-7 | Redshirt Sophomore Olive Branch, Miss. | Olive Branch HS

SEASON HIGHS
Points
Rebounds
FG Made 8, vs Troy (11-19-19)
FG Attempts11, vs Troy (11-19-19)
3PT FG Made
3PT FG Attempts
FT Made
FT Attempts
Assists
Blocks
Steals

CAREER HIGHS
Points
Rebounds
FG Made 8, vs Troy (11-19-19)
FG Attempts11, vs Troy (11-19-19)
3PT FG Made
3PT FG Attempts
FT Made4, 4x, at Vanderbilt (1-23-20)
FT Attempts
Assists
Blocks
Steals

2019-20 GAME-BY	-GAME ST		FG-A	3PT-A	FT-A	O-D-T	PF	AST	то	BLK	STI	PTS
Southern Miss	G	20	7-7	0-0	4-4	0-2-2	5	3	4	0	3	8
UT Martin	G	20	N-1	0-0	3-3	0-0-0	3	5	1	0	2	3
Murray State	G	77	5-6	1-7	0-0	0-1-1	1	3	0	0	3	11
Troy	G	26	8-11	0-1	4-6	0-3-3	3	7	1	0	5	20
at Jackson State	G	20	4-6	0-0	3-5	0-1-1	5	5	5	0	2	11
at Marguette	G	26	0-1	0-0	0-0	0-0-0	3	4	1	0	0	0
vs. San Francisco	G	23	1-3	0-1	0-0	0-0-0	2	3	1	0	1	2
vs. Green Bay	G	21	2-5	0-0	0-0	0-1-1	4	4	2	0	2	4
vs. Stanford	G	9	1-4	0-0	0-0	0-1-1	2	0	0	0	0	2
West Virginia	G	34	2-6	0-0	4-6	1-1-2	5	6	1	0	0	8
at Louisiana	G	28	3-4	0-0	2-2	0-1-1	3	6	4	0	3	8
vs. South Florida	G	29	1-7	0-0	0-2	0-0-0	2	2	3	0	5	2
vs. Virginia	G	33	2-5	0-1	1-3	0-0-0	0	8	0	0	2	5
Little Rock	G	23	2-3	0-0	2-5	0-0-0	0	1	1	0	1	6
Florida	G	26	1-4	0-0	0-0	0-2-2	3	6	1	0	0	2
at Georgia	G	40	2-6	0-0	2-2	0-2-2	3	4	2	0	4	6
at Missouri	G	22	2-3	0-0	0-0	0-3-3	2	2	2	0	3	4
LSU	G	36	2-9	0-1	3-4	0-3-3	4	4	1	0	1	7
at South Carolina	G	21	1-3	0-0	0-0	0-1-1	2	4	0	0	1	2
at Vanderbilt	G	31	1-4	0-0	4-4	0-1-1	3	4	2	0	3	6
Ole Miss	G	15	3-5	0-0	0-0	1-1-2	3	4	0	1	1	6
Auburn	G	27	0-1	0-1	2-4	0-1-1	3	2	4	0	4	2
Georgia	G	32	3-6	0-0	1-2	0-3-3	1	3	2	0	2	7
at Tennessee	G	27	1-2	0-0	1-2	0-3-3	2	5	0	0	0	3
Texas A&M	G	33	7-9	0-0	2-2	0-2-2	2	6	0	0	3	16
at Kentucky	G	26	1-7	0-0	0-0	0-2-2	2	9	3	0	2	2
at Auburn	G	29	3-5	0-0	1-2	0-1-1	5	6	5	0	3	7
Alabama	G	28	2-6	0-0	0-0	1-0-1	4	6	2	1	1	4
Arkansas	G	24	1-2	0-0	1-1	1-2-3	2	7	3	0	3	3
at Ole Miss	G	30	2-5	0-0	1-2	0-1-1	2	10	1	0	0	5
vs. LSU	G	27	4-6	0-0	2-4	0-1-1	0	8	2	0	2	10
vs. Kentucky												

QUICK HITS 2.23 Boasts a career Led the team in Ranks fifth in the SEC assist/turnover ratio steals 13 times this with 4.6 assists per of 2.23. year.

BULLDOG BITES...

- Spent the last two years learning the offense behind Jazzmun Holmes and hopes to be the next great point quard to play at Mississippi State.
- Great on-ball defender that can prevent opponents from getting any clean looks at the basket.
- Schaefer has challenged her to be one of the leaders on the team.
- Ranks third in the SEC and 13th in the country in assist/turnover ratio at 2.67.
- Leads the team in assists (129) and charges taken (43); ranks second in steals (60).
- Finished with a positive assist/turnover ratio in 23 games this season.
- Recorded at least five assists in seven straight games; Has 14 games with at least five assists on the year.
- With 43 charges drawn and 60 steals, she's forced 103 turnovers this year, which directly accounts for 16 percent of MSU's 21.1 turnovers forced per game; that doesn't include the turnovers she's forced from bad passes or five-second calls.
- Notched a career-high 10 assists at Ole Miss (3/1).
- Went off in the second half against #16 Texas A&M (2/9), scoring all 16 of her points on 7-of-9 shooting to rally MSU from an 11-point halftime deficit; finished with six assists and three steals as well.
- Played nearly all 40 minutes at Georgia (1/5), recording six points, four assists and four steals.
- Posted then-career highs in points (20), assists (7) and steals (5) in win against Troy (11/18).
- Notched a career-high eight assists to go with five points and two steals in State's victory over Virginia (12/21) in the Duel in the Desert tournament.



						Total			3-Poin	t	F	-Thro	N		Reb	ounds									
Year	GP	GS	Min	Avg	FG	FGA	Pct	FG	FGA	Pct	FT	FTA	Pct	Of	Def	Tot	Avg	PF	FO	Ast	то	Blk	Stl	Pts	Avg
2017-18											— R	EDSHII	RTED —												
2018-19	34	0	381	11.2	33	89	.371	10	38	.263	26	40	.650	6	23	29	0.9	39	0	57	36	1	24	102	3.0
2019-20	31	31	809	26.1	69	147	.469	1	7	.143	43	65	.662	4	40	44	1.4	81	4	147	54	2	62	182	5.9
TOTAL	65	31	1190	18.3	102	236	.432	11	45	.244	69	105	.657	10	63	73	1.1	120	4	204	90	3	86	284	4.4







XARIA WIGGINS

Guard | 6-1 | Sophomore Virginia Beach, Va. | Princess Anne HS

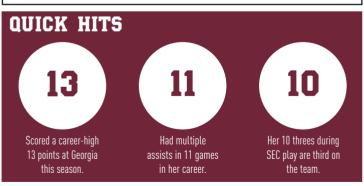
SEASON HIGHS	
	13, at Georgia (1-5-20)
	6, 2x, last at Vanderbilt (1-23-20)
	4, 2x, last at Georgia (1-5-20)
	9, 2x, last vs Texas A&M (2-9-20)
	2, 5x, last vs Texas A&M (2-9-20)
3PT FG Attempts	5, vs Virginia (12-21-19)
FT Made	5 vs Alabama(2-23-20)
FT Attempts	5 vs Alabama (2-23-20)
Assists	5, vs Ole Miss (1-26-20)
Blocks	2, 3x, last at Auburn (2-20-20)
Steals	3, at Marquette (11-25-19)

	13, at Georgia (1-5-:
Rebounds	6, 3x, last at Vanderbilt (1-23-
FG Made	4, 3x, last at Georgia (1-5-
FG Attempts	10, at Florida (1-24-
3PT FG Made	2, 7x, last vs Texas A&M (2-9-
3PT FG Attempts	5, vs. Virginia (11-9-
FT Made	7, vs. Louisiana (12-30-
FT Attempts	10 , vs. Louisiana (12-30-
Assists	5, vs Ole Miss (1-26-
Blocks	2, 4x, last at Auburn (2-20-
Steals	3, 2x, last at Marquette (11-25-

2019-20 GAME-BY	-GAME											
Opponent	ST	MIN	FG-A	3PT-A	FT-A	O-D-T	PF	AST	TO	BLK	STL	PTS
Southern Miss		15	4-9	0-3	0-2	0-3-3	2	0	2	0	0	8
UT Martin		17	3-5	2-2	1-2	1-1-2	0	2	1	1	0	9
Murray State		5	1-5	0-0	0-0	0-3-3	0	1	0	0	1	2
Troy		17	3-8	1-4	2-2	0-0-0	2	3	2	0	2	9
at Jackson State		12	1-4	1-4	0-0	0-0-0	1	0	4	0	0	7
at Marquette		17	1-4	0-0	1-2	1-0-1	1	1	2	0	3	3
vs. San Francisco		10	2-3	1-1	0-1	1-0-1	2	1	2	0	0	5
vs. Green Bay		12	0-0	0-0	1-2	1-2-3	0	0	0	1	0	1
vs. Stanford		13	0-2	0-0	0-0	1-5-6	0	1	1	1	0	0
West Virginia		1	0-0	0-0	0-0	0-0-0	1	0	2	0	0	0
at Louisiana		5	0-1	0-0	0-0	0-0-0	1	0	1	0	0	0
vs. South Florida		14	3-5	0-0	0-0	1-2-3	0	1	1	0	0	6
vs. Virginia		18	2-6	2-5	0-0	0-2-2	2	1	2	1	0	6
Little Rock	G	16	1-6	0-1	1-2	0-0-0	1	0	5	2	0	3
Florida		11	1-3	0-0	2-2	0-1-1	1	1	0	1	0	4
at Georgia		19	4-6	2-2	3-4	0-0-0	3	1	2	0	1	13
at Missouri		17	0-3	0-1	0-0	0-0-0	2	1	0	0	1	0
LSU		3	0-0	0-0	0-0	0-0-0	1	0	1	0	0	0
at South Carolina		8	3-4	0-0	2-2	2-1-3	0	0	0	0	0	8
at Vanderbilt		29	3-8	0-2	2-2	2-4-6	3	1	2	1	0	8
Ole Miss	G	22	2-4	1-2	3-4	0-2-2	0	5	3	0	0	8
Auburn	G	12	1-2	0-1	0-0	0-1-1	0	3	1	0	0	2
Georgia		23	2-4	1-2	0-0	0-1-1	4	2	2	0	2	5
at Tennessee		18	2-4	2-3	0-0	0-1-1	3	1	2	0	0	6
Texas A&M		25	2-9	2-6	0-0	1-3-4	3	1	2	2	1	6
at Kentucky		11	0-2	0-0	0-0	0-0-0	1	0	2	1	0	0
at Auburn		23	2-3	2-3	0-0	0-2-2	1	0	2	2	0	6
Alabama		25	2-6	0-3	5-5	1-1-2	3	1	0	0	3	9
Arkansas		0+	0-0	0-0	0-0	0-0-0	0	0	0	0	0	0
at Ole Miss		5	0-0	0-0	0-0	0-0-0	0	0	1	0	0	0
vs. LSU		6	0-0	0-0	0-0	0-1-1	0	1	1	1	0	0
vs. Kentucky												

BULLDOG BITES...

- Athletic guard that can drive the ball or shoot from the perimeter and is an all-around player.
- Her long frame allows her to guard the 1-4 spots on the floor.
- Despite competing at one of the deepest positions on the team, she has seen a major uptick in her play time the last few weeks.
- Starting to provide a three-point threat for MSU; knocked down multiple 3-pointers in three of the last seven games.
- Posted an all-around performance against #16 Texas A&M (2/9) with six points, four rebounds, two blocks, an assist and a steal.
- Provided a spark off the bench in the second quarter at No. 1 South Carolina (1/20), posting eight points and three rebounds.
- Recorded her best game of the season at Georgia (1/5), finishing with a career-high 13 points off the bench after knocking down a pair of big threes for State.
- Ranked third on the team in scoring (9.7 ppg) at the World University Games to go along with 3.3 rpg and 1.1 spg.
- Matched her career high in rebounds with six against No. 3 Stanford; played most of fourth quarter and helped State rally to have a chance to win the game.





						Total			3-Poin	t	F	F-Thro	N		Reb	ounds									
Year	GP	GS	Min	Avg	FG	FGA	Pct	FG	FGA	Pct	FT	FTA	Pct	Off	Def	Tot	Avg	PF	FO	Ast	то	Blk	Stl	Pts	Avg
2018-19	29	1	264	9.1	29	98	.296	11	43	.256	14	26	.538	12	28	40	1.4	26	0	26	19	8	14	83	2.9
2019-20	31	3	441	14.2	45	116	.388	17	45	.378	23	32	.719	12	36	48	1.5	38	0	32	43	14	15	130	4.2
TOTAL	60	4	705	11.8	74	214	.346	28	88	.318	37	58	.638	24	64	88	1.5	64	0	58	62	22	29	213	3.6





THE LAST TIME...

THE LAST TIME MSU...

Won 30 games in a row: 32 games (11/10/17-3/3/18) Won 20 games in a row: 32 games (11/10/17-3/3/18) **Won 10 home games in a row:** 32 games (3/17/17-2/10/19) **Won 10 road games in a row:** 14 games (12/20/18-1/9/20) **Lost 3 games in a row:** 3 games (1/16/14-1/23/14)

Defeated a Top-10 Team: at No. 10 Texas, 67-49 (12/2/18) **Defeated a Top-25 Team:** vs. No. 16 Texas A&M (2/9/20) **Defeated a ranked team on the road:** at No. 23 Tennessee (2/6/20)

Overcame a 10+ point halftime deficit to win: 11, at Auburn (2/21/20)

Won an overtime game: 92-85 at Auburn (2/21/20) **Lost an overtime game:** 75-78 at Kentucky (2/23/17) Won a double overtime game: 74-66 vs. Southern Miss (3/24/14)

Lost a double overtime game: 90-92 at Kentucky (2/12/15)

Won regular-season tournament: Duel in the Desert (2019)

Scored 100 points: 122 vs. Trov [11/18/19] Scored 100+ points in 3 straight games: 4 games

(11/15/18-11/24/18)

Scored 100 points on the road/at neutral sites: 101 vs. Arkansas (3/10/19)

Scored 90 points: 92 vs. Arkansas (2/27/20)

Had 2 players score 30+ points in a game: Teaira McCowan [35], Victoria Vivians [30] vs. Oregon (12/13/17)

Had 3 players score 20+ points in a game: Andra Espinoza-Hunter [24], Teaira McCowan [24], Bre'Amber Scott [20] vs. Arkansas (3/10/19)

Had 2 players score 20+ points in a game: Jordan Danberry [21], Rickea Jackson [20] vs. Florida (1/2/20)

Made 50 field goals: 53 vs. Judson College (2/24/86) Made 40 field goals: 49 vs. Troy (11/18/19) Attempted 100 field goals: 104 vs. Montevallo (11/19/79)

Shot 60% from the field: 60.7% at 0le Miss (3/1/20) **Shot 55% from the field:** 60.7% at Ole Miss (3/1/20)

Made 10 3-point field goals: 12 vs. Arkansas (3/10/19) Made 8 3-point field goals: 8 vs. Murray State (11/15/19) Attempted 30 3-point field goals: 31 at Duke (3/22/15)

Made 30 free throws: 33 vs. Louisiana Tech (12/11/14) Made 25 free throws: 25 vs. Southern Miss (11/9/19) Attempted 45 free throws: 46 vs. Louisiana Tech (12/11/14) Attempted 30 free throws: 30 vs. West Virginia (12/8/19)

Had 75 rebounds: 78 vs. Judson College (2/24/86) **Had 70 rebounds:** 71 vs. Arkansas-Pine Bluff (11/13/09) **Had 65 rebounds:** 69 vs. SE Louisiana (12/7/14)

Had 35 assists: 37 vs. Memphis (1/3/80) Had 25 assists: 28 vs. Arkansas [SECT] (3/10/19)

Had 10 blocked shots in a game: 11 vs. Clemson (3/24/19)

Had 30 steals: 30 vs. New Orleans [11/17/13] **Had 20 steals:** 20 vs. Miss. Valley St. [11/24/15] **Had 15 steals:** 15 vs. Georgia (2/3/20)

Had four freshmen start a single game: 4. at Vanderbilt [1/12/06]

LAST TIME SOMEONE FOR MSU...

Scored 45 points: 47, Tan White vs. Vanderbilt (2/3/05, 20T) Scored 40 points: 41, Teaira McCowan vs. Miss. Valley St. (12/28/17)

Scored 30 points: 34, Rickea Jackson at Auburn (2/21/20)

Scored double figures in 100 straight games: 125 straight, LaToya Thomas (11/19/99-3/24/03)

Scored in double figures in 10 straight games: Jordan Danberry (11, 12/8/19-1/23/20)

Scored 30 points in 2 straight games: Tan White [38] vs. Arkansas (3/3/05) & Auburn (2/27/05)

Scored 20 points in 10 straight games: 12 straight, LaToya Thomas (2/1/01-3/20/01)

Scored 20 points in 5 straight games: 9 straight, Tan White [2/19/04-11/26/04]

5 players scored double figures: 5 vs. Arkansas (2/27/20) 5 scored double figures in 2 straight games: 2 straight games (11/15/19-11/18/19)

Made 20 field goals in a game: 20, LaToya Thomas vs. Tulsa (11/17/02)

Made 15 field goals in a game: 19, Teaira McCowan vs. Miss. Valley St. (12/28/17)

Made 10 field goals in a game: 10, Rickea Jackson vs. LSU (3/6/20)

Made 8 3-pointers in a game: 8, Andra Espinoza-Hunter vs. Arkansas (3/10/19)

Made 7 3-pointers in a game: 8, Andra Espinoza-Hunter vs. Arkansas (3/10/19)

Made 6 3-pointers in a game: 8, Andra Espinoza-Hunter vs. Arkansas (3/10/19)

Made 15 free throws in a game: 18, Jennifer Fambrough vs. Northwestern St. (12/19/98)

Made 10 free throws in a game: 10, Teaira McCowan vs. Tennessee (2/10/19)

Had 25 rebounds: 25, Teaira McCowan vs. Louisville (3/30/18) Had 20 rebounds: 21, Jessika Carter at Marquette (11/25/19) **Had 15 rebounds:** 15, Jessika Carter vs. Virginia (12/21/19)

Had 10+ rebounds in 5 straight games: 7 straight, Teaira McCowan (2/28/19-3/24/19)

Had three players record 10 rebounds: vs. SE Louisiana (12/7/14)

Had 10 offensive rebounds: 10, Teaira McCowan vs. Missouri (2/14/19)

Had 10 defensive rebounds: 10, Jessika Carter vs. Alabama (2/23/20)

Dished 15 assists: 17. Polly Branch vs. Bryan (2/1/86) **Dished 10 assists:** 10, Myah Taylor at Ole Miss (3/1/20)

Blocked 10 shots in a game: 10, Martha Alwal vs. Jacksonville St. (11/11/11)

Blocked 5 shots in a game: 5, Jessika Carter vs. South Carolina (1/20/20)

Had 5 steals in a game: 5, Jordan Danberry at Tennessee (2/6/20)

20 points and 20 rebounds in a game: Teaira McCowan [26 points, 24 rebounds] vs. No. 15 South Carolina (1/17/19)

Had a double-double in 5 straight games: Teaira McCowan (8 straight, 2/28/19-3/29/19)

Had a double-double in 3 straight games: Jessika Carter (3 straight, 2/20/20-2/27/20)

Had a double-double in 2 straight games: Jessika Carter (3 straight, 2/20/20-2/27/20)

Had three players record a double-double: vs. Arkansas-Pine Bluff (11/13/09)

Had two players record a double-double: Anriel Howard & Teaira McCowan vs. Clemson (3/24/19)

Had 10+ double-doubles in a season: 11. Jessika Carter (2019-20)

Had a triple-double: Cynthia Hall, 12 pts., 10 rbds. and 12 assts. vs. La.-Lafayette (12/16/00)

LAST TIME AN OPPONENT...

Scored 50 points or less: 49 by LSU (3/6/20) **Scored 40 points or less:** 39 by Ole Miss (1/26/20) **Scored 30 points or less:** 26 by Northwestern St. (12/28/16)

Shot 60% from the field: 62.7% by UConn (3/26/16) **Shot 50% from the field:** 51.1% by Georgia (1/5/20)

Made 10 3-point field goals in a game: 11 by Arkansas

Made 10 or fewer field goals: 8 by Savannah St. (11/29/15)







MSU'S RECORD WHEN			BREAKING I	<u>ז ש טע</u>	THE	BULLDOGS
	<u>2019-20</u>	Under Schaefer	<u>Double-Doubles:</u>	2019-20		Who Scored First
Scoring First	13-2	146-27	Jessika Carter Promise Taylor	11	11 5	Jessika Carter
Opponent Scores First	13-3	74-34	Rickea Jackson	3	3	Jordan Danberry Rickea Jackson
Leads at Halftime	23-1	192-17	Jordan Danberry	1	2	Chloe Bibby
Trails at Halftime	3-4	25-43	Chloe Bibby	1	1	Myah Taylor
Is Tied at Halftime	J-4		Double-Figure Scoring:	2019-20	Career	Aliyah MatharuAndra Espinoza-Hunter
	- 10.0	3-1	Jordan Danberry	21	54	Xaria Wiggins
Shoots 45% or better from field	18-2	111-9	Chloe Bibby	11	30	
Shoots less than 45% from field	8-3	109-52	Jessika Carter Andra Espinoza-Hunter	22 8	25 24	How The First Points Were Scored Layup1
Opp. shoots less than 45% from field	19-4	186-30	Rickea Jackson	22	22	Free Throw
Opp. shoots 45% or better from field	7-1	34-31	Promise Taylor	1	13	Jumper
Outrebounds the opponent	17-2	152-15	Aliyah Matharu Myah Taylor	9	9 6	3-Pointer
Ties the opponent in rebounds	-	7-2	JaMya Mingo-Young	4	4	Consecutive Free Throws Made (active)
Outrebounded by the opponent	9-3	52-44	Xaria Wiggins	1	3	JaMya Mingo-Young1
Fewer (or ties) TOs than opponent	22-3	186-33	Yemiyah Morris	2	2	Chloe BibbyXaria Wiggins
More TOs than opponent	4-2	34-28	20-Plus Point Games:	2019-20	Career	Aliyah Matharu
Holds opponents to 65 points or less	20-0	180-25	Jordan Danberry	4	9	Andra Espinoza-Hunter
In games decided by 10 points or less	6-4	62-36	Rickea Jackson Jessika Carter	7	7 5	Jordan Danberry
, ,			Chloe Bibby	າ 1	3	Jayla Hemingway
MSU'S RECORD IN			Andra Espinoza-Hunter	-	3	Yemiyah Morris
	2019-20	Under Schaefer	Aliyah Matharu	1	1	Myah Taylor
All Games	26-5	220-61	Myah Taylor	I	ı	Career Games Played
Home Games	12-2	118-17	30-Plus Point Games:	<u>2019-20</u>	Career	134 (36 at Arkansas)Jordan Danberr
Road Games	9-2	61-29	Rickea Jackson	1	1	86Chloe Bibby 73 (7 at UConn)Andra Espinoza-Hunte
			10+ Rebounds:	2019-20	Career	67Jessika Carte
Neutral-sites	5-1	41-15	Jessika Carter	12	13	65Myah Taylo
Non-SEC Games	13-2	130-22	Promise Taylor Chloe Bibby	- 3	3	60Xaria Wiggin: 51 (31 at Ole Miss)Promise Taylo
Non-SEC Home Games	5-1	69-3	Rickea Jackson	3	3	31
Non-SEC Road Games	3-0	21-4	Jordan Danberry	1	1	31Aliyah Mathari
Non-SEC Neutral-site Games	5-1	41-15	5+ Blocks:	2019-20	Career	30JaMya Mingo-Young 27Yemiyah Morri
SEC Games	13-3	89-39	Jessika Carter	1	3	22Jayla Hemingwa
SEC Home Games	7-1	50-14	Promise Taylor	-	3	
SEC Road Games	6-2	39-25	10+ Blocks:	2019-20	Career	Career Games Started 79 (13 at Arkansas)Jordan Danberr
SEC Tournament	1-0	11-6	Promise Taylor	-	1	46Chloe Bibb
November Games	8-1	50-5				31Jessika Carte
December Games	4-1	51-5	5+ Assists: Myah Taylor	2019-20	<u>Career</u> 19	31Myah Taylo 25Rickea Jacksoi
January Games	7-1	45-20	Jordan Danberry	6	14	20Andra Espinoza-Hunte
February Games	5-2	39-17	40.4.1.	0040.00		13 (13 at Ole Miss) Promise Taylo
March Games	2-0	34-12	10+ Assists: Myah Taylor	2019-20	Career	4Xaria Wiggin: 2Aliyah Mathari
April Games	-	0-2	Tryun ruywr	'		1JaMya Mingo-Youn
Monday Games	5-1	17-3	5+ Steals:	2019-20	Career	0
Tuesday Games	-	8-2	Jordan Danberry Myah Taylor	2	2	Consecutive Games Started 31Jessika Carte
Wednesday Games	-	14-3				31Myah Taylo
Thursday Games	11-0	53-24	Charges Taken: Myah Taylor	<u>2019-20</u>	<u>Career</u> 58	17Chloe Bibby 9Jordan Danberr
Friday Games	3-0	34-1	Jordan Danberry	12	18	1Aliyah Mathari
Saturday Games	2-1	21-3	Jessika Carter	15	15	,
Sunday Games	5-3	73-25	Andra Espinoza-Hunter Rickea Jackson	4 6	6 6	
Overtime Games	1-0	9-6	Aliyah Matharu	5	5	
Television Games	25-5	167-40	JaMya Mingo-Young	4	4	
Games vs. Ranked Opponents	2-3	34-33	Chloe Bibby Xaria Wiggins	2	2	
voi mannou oppononto	2 3	01 00	Jayla Hemingway	1	1	







MSU IN THE SEC AND NCAA (Through 3/3/20)

TEAM STANDINGS — ALL GAMES

CATEGORY	NCAA	SEC	TOTAL
Scoring Offense	12	3	79.8
Scoring Defense	83	6	60.5
Scoring Margin	9	2	19.3
FG Percentage	9	1	.478
FG Percentage Def.	158	7	.396
3PT FG Percentage	98	7	.328
3PT FG Percentage Def.	251	11	.324
3PT FG Per Game	308	11	4.1
Free Throw Percentage	197	9	.684
Rebounding	175	10	37.6
Rebounding Margin	104	8	3.0
Assists	77	4	14.5
Assist/Turnover Ratio	51	5	1.08
Blocks	26	3	4.8
Steals	51	2	9.6
Turnovers Forced	16	1	21.0
Turnover Margin	6	2	7.6

INDIVIDUAL STANDINGS — ALL GAMES

CATEGORY	NCAA	SEC	TOTAL
Assist/Turnover Ratio			
Myah Taylor	13	3	2.67
Jordan Danberry	153	8	1.49
Assists Per Game			
Myah Taylor	68	5	4.6
BLOCKS PER GAME			
_ Jessika Carter	51	6	1.83
FIELD GOAL PERCENTAGE		_	
Jessika Carter	10	3	.601
Jordan Danberry	50	6	.520
Rickea Jackson	105	10	.476
FIELD GOALS MADE		,	450
Rickea Jackson	63	4	179
Jessika Carter	128	6	163
FREE THROWS MADE	1/1		0.0
Jessika Carter	141	7	90
POINTS PER GAME	211	11	1 / E
Rickea Jackson REBOUNDS PER GAME	211	11	14.5
Jessika Carter	66	4	8.9
OFFENSIVE REBOUNDS PER GAME	00	4	0.7
Jessika Carter	: 19	2	4.0
STEALS PER GAME	17	L	4.0
Jordan Danberry	39	2	2.43
Myah Taylor	116	6	2.43
1 iyali laytol	110	U	2.00

	BULLDOG	GAME-BY-GA	AME LEAD/	DEFICIT		
	Largest	LARGEST	Тіме	Тіме	TIME	
OPPONENT	LEAD	DEFICIT	LED	TRAILED	TIED	RESULT
Southern Miss	35	2	38:08	1:39	0:13	W, 91-58
UT Martin	41	0	39:28	0:00	0:32	W, 82-46
Murray State	83	0	39:45	0:00	0:15	W, 124-43
Troy	40	0	38:58	0:00	1:02	W, 122-82
at Jackson State	41	3	37:38	1:46	0:36	W, 92-53
at Marquette	7	5	17:08	17:59	4:53	W, 74-68
vs. San Francisco	41	3	34:32	0:43	4:45	W, 73-38
vs. Green Bay	26	2	34:33	1:39	3:48	W, 83-58
vs. Stanford	4	14	7:22	26:41	5:57	L, 67-62
West Virginia	7	10	15:42	20:15	4:03	L, 71-65
at Louisiana	18	3	27:38	3:26	8:56	W, 64-48
vs. South Florida	25	0	38:10	0:00	1:50	W, 86-61
vs. Virginia	23	3	35:17	2:14	2:29	W, 72-59
Little Rock	41	0	39:26	0:00	0:34	W, 89-50
Florida	46	0	39:44	0:00	0:16	W, 93-47
at Georgia	10	3	34:47	3:36	1:37	W, 73-66
at Missouri	29	0	39:33	0:00	0:27	W, 79-64
LSU	20	2	34:32	1:14	4:14	W, 64-60
at South Carolina	9	12	11:00	26:28	2:32	L, 81-79
at Vanderbilt	16	4	32:37	5:35	1:48	W, 68-52
Ole Miss	46	0	39:36	0:00	0:24	W, 80-39
Auburn	9	9	21:27	13:16	5:17	W, 78-73
Georgia	22	6	28:26	11:05	0:29	W, 67-53
at Tennessee	20	4	30:31	7:10	2:19	W, 72-55
Texas A&M	12	12	14:14	25:26	0:20	W, 69-57
at Kentucky	6	20	3:31	36:21	0:08	L, 73-62
at Auburn	7	14	14:17	28:00	2:43	W, 92-85 ^(OT)
Alabama	13	5	34:40	3:49	2:31	L, 66-64
Arkansas	21	6	29:06	7:15	3:39	W, 92-83
at Ole Miss	28	2	36:26	1:19	2:15	W, 84-59
vs. LSU	30	7	23:29	15:35	0:56	W, 79-49
Highs/Total	83	20	878:12	247:06	70:52	26-5

	ROTTD		GAME SPECIALT IPPONENT)	YSIAIS	
OPPONENT	PAINT	OFF TO	2nd Chance	FAST BREAK	Велсн
Southern Miss	48/36	36/14	18/9	31/10	39/28
UT Martin	32/22	29/10	22/13	14/5	39/4
Murray State	76/18	47/5	35/9	29/9	62/22
Troy	76/38	37/14	28/20	24/32	50/26
at Jackson State	64/32	25/8	22/16	22/9	37/12
at Marquette	34/16	32/12	13/11	11/13	18/12
vs. San Francisco	44/18	27/6	5/4	10/0	27/4
vs. Green Bay	40/24	26/8	19/6	10/6	14/17
vs. Stanford	28/36	14/4	9/15	4/4	20/24
West Virginia	38/30	12/26	16/13	5/15	10/22
at Louisiana	34/16	19/14	19/14	18/7	20/20
vs. South Florida	38/18	27/7	18/8	22/15	19/22
vs. Virginia	30/26	11/9	10/9	6/14	19/10
Little Rock	60/28	27/6	17/2	21/11	40/16
Florida	50/24	26/7	6/10	26/3	30/4
at Georgia	40/32	19/16	11/0	14/12	19/13
at Missouri	46/26	26/18	14/6	12/4	15/36
LSU	52/48	21/10	6/14	13/6	16/10
at South Carolina	54/48	7/11	18/13	6/22	36/6
at Vanderbilt	48/18	31/14	7/11	9/6	22/15
Ole Miss	40/18	27/2	10/2	9/2	29/4
Auburn	48/34	24/21	11/14	16/14	49/13
Georgia	40/22	24/9	10/4	17/8	10/11
at Tennessee	28/28	20/3	16/12	6/6	23/6
Texas A&M	44/32	22/12	10/12	14/14	14/4
at Kentucky	38/24	14/20	13/7	4/7	17/26
at Auburn	56/22	23/20	18/6	13/19	19/5
Alabama	38/28	19/14	6/15	20/6	11/19
Arkansas	56/34	17/21	12/8	12/22	20/15
at Ole Miss	48/26	23/20	10/11	6/0	33/33
vs. LSU	52/18	20/11	13/8	10/6	40/9
Total	1420/840	732/372	442/302	434/307	817/468
Totals/Game	45.8/27.1	23.6/12.0	14.3/9.7	14.0/9.9	26.4/15.1





SCORIN	G BREAI	KDOWN	
MISSISSIPPI STATE			
Highest Scoring Quarter	PTS 38 (2nd)	OPP Trov	DATE 11/18
Lowest Scoring Quarter	7 (2nd)	at Vanderbilt	1/23
Highest Scoring Half Lowest Scoring Half	67 (2nd) 26 (1st)	Murray State Texas A&M	11/15 2/9
	26 (1st)	vs. LSU	3/6
Highest Scoring 1st Quarter Lowest Scoring 1st Quarter	34 9	Murray State at Kentucky	
	·		
Highest Scoring 2nd Quarter Lowest Scoring 2nd Quarter		Troy at Vanderbilt	11/18 1/23
Highest Scoring 1st Half	66	Troy	11/18
Lowest Scoring 1st Half	26 26	Texas A&M vs. LSU	2/9
			3/6
Highest Scoring 3rd Quarter Lowest Scoring 3rd Quarter	32 9	Murray State at Kentucky	
Highest Scoring 4th Quarter	35	Murray State	11/15
Lowest Scoring 4th Quarter	9	LSU	1/16
Highest Scoring 2nd Half	67	Murray State	11/15
Lowest Scoring 2nd Half	27	Alabama	2/24
<u>OPPONENT</u>	PTS	OPP	DATE
Highest Scoring Quarter	26 (3rd)	Troy	11/18
Lowest Scoring Quarter	26 (1st) 2 (4th)	Arkansas at Vanderbilt	2/27 1/23
Highest Scoring Half		at Auburn	
Lowest Scoring Half	13 (2nd)	vs. San Francis	sco 11/28
Highest Scoring 1st Quarter Lowest Scoring 1st Quarter		Arkansas Ole Miss	2/27 1/26
Highest Scoring 2nd Quarter Lowest Scoring 2nd Quarter	26 6	Texas A&M LSU	2/9 1/16
Highest Scoring 1st Half	46	at Auburn	2/20
Lowest Scoring 1st Half	14	Ole Miss	1/26
Highest Scoring 3rd Quarter Lowest Scoring 3rd Quarter	<u>26</u> 3	Troy vs. San Francis	11/18 sco 11/28
•			
Highest Scoring 4th Quarter Lowest Scoring 4th Quarter	25 2	Arkansas at Vanderbilt	2/27 1/23
Highest Scoring 2nd Half Lowest Scoring 2nd Half	44 13	Troy vs. San Francis	11/18 sco 11/28
CUMULATIVE SCORING			11/20
1 2	3	4 OT	TOTAL
MSU 603 621 OPP 458 483	637 451	600 13 466 6	2474 1864
			1004
SCORING AVERAGE BY	QUARTER	<u>R</u>	
1 2 MSU 19.5 20.0	3 20.5	4 OT 19.4 13.0	TOTAL 79.8

		12110 211	
MSU SIN	GLE GAN	ME HIGHS/LO	WS
<u>HIGHS</u>			
STAT	VALUE	OPPONENT	DATE
Points	124	Murray State	11/15
FG Made	49	Troy	11/18
FG Attempts	91	Murray State	11/15
FG Pct.	.607	at Ole Miss	3/1
3-pt FG Made	8 (2x)	Murray State	11/15
3-pt FG Attempts	22	at Jackson State	11/21
3-pt FG Pct.	.625	at Ole Miss	3/1
FT Made	25	Southern Miss	11/9
FT Attempts	36	Southern Miss	11/9
			- 1

57 24 (4x)

16

25

27

9 (2x)

.923

LOWS

FT Pct.

Rebounds

Assists Steals

Blocks

<u>Turnovers</u>

STAT	VALUE	OPPONENT	DATE
Points	62 (2x)	at Kentucky	2/16
FG Made	24 (2x)	West Virginia	12/8
FG Attempts	54	UT Martin	11/11
FG Pct.	.348	vs. Stanford	11/30
3-pt FG Made	0	LSU	1/16
3-pt FG Attempts	4	LSU	1/16
3-pt FG Pct.	.000	LSU	1/16
FT Made	6	vs. San Francisco	11/28
FT Attempts	11	vs. San Francisco	11/28
FT Pct.	.421	LSU	1/16
Rebounds	27	Auburn	1/30
Assists	5	at South Carolina	1/20
Steals	2	at Kentucky	2/16
Blocks	0 (2x)	Auburn	1/30
Turnovers	6	vs. Stanford	11/30
Fouls	11	at Ole Miss	3/1

OPP. SINGLE GAME HIGHS/LOWS **HIGHS**

STAT	VALUE	OPPONENT	DATE
Points	85	at Auburn	2/20
FG Made	32	at South Carolina	1/20
FG Attempts	82	Troy	11/18
FG Pct.	.511	at Georgia	1/5
3-pt FG Made	11	Arkansas	2/27
3-pt FG Attempts	28	Arkansas	2/27
3-pt FG Pct.	1.000	at Georgia	1/5
FT Made	28	at Auburn	2/20
FT Attempts	39	at Jackson State	11/21
FT Pct.	1.000	vs. San Francisco	11/28
Rebounds	51 (2x)	vs. Stanford	11/30
Assists	19	at Marquette	11/25
Steals	15	at Auburn	2/20
Blocks	8 (2x)	Georgia	2/3
Turnovers	34	Murray State	11/15
Fouls	28	at Georgia	1/5

LOWS

2/27

11/21

1/26

11/9

11/15

12/16

11/21

at Jackson State

Southern Miss

Murray State

at Louisiana

at Jackson State

Arkansas

Ole Miss

STAT	VALUE	OPPONENT	DATE
<u>Points</u>	38	vs. San Francisco	11/28
FG Made	13	vs. San Francisco	11/28
FG Attempts	41	vs. San Francisco	11/28
FG Pct.	.288	Florida	1/2
3-pt FG Made	0 (3x)	Texas A&M	2/9
3-pt FG Attempts	2	Jackson State	11/21
3-pt FG Pct.	.000 (3x)	Texas A&M	2/9
FT Made	3	at Ole Miss	3/1
FT Attempts	7	at Ole Miss	3/1
FT Pct.	.313	LSU	1/16
Rebounds	22	vs. San Francisco	11/28
Assists	2	vs. San Francisco	11/28
Steals	2	Georgia	2/3
Blocks	1 (4x)	Little Rock	12/29
Turnovers	11	at South Carolina	1/20
Fouls	12	at Ole Miss	3/1





MISSISSIPPI STATE WOMEN'S BASKETBALL

RESULTS & GAME LEADERS

RECORD:	OVERALL	HOME	AWAY	NEUTRAL
ALL GAMES	26-5	12-2	9-2	5-1
CONFERENCE	13-3	7-1	6-2	0-0
NON-CONFERENCE	13-2	5-1	3-0	5-1

DATE	OPPONENT	W/L	SCORE	ATT	HIGH POINTS	HIGH REBOUNDS	HIGH ASSISTS	HIGH BLOCKS	HIGH STEALS
Nov. 9	Southern Miss	W	91-58	7591	(16) Chloe Bibby	(9) Jessika Carter	(3) Two Players	(4) Yemiyah Morris	(3) Three Players
Nov. 11	UT Martin	W	82-46	7667	(19) Jessika Carter	(8) Jessika Carter	(5) Myah Taylor	(4) Yemiyah Morris	(2) Two Players
Nov. 15	Murray State	W	124-43	7820	(25) Jessika Carter	(18) Jessika Carter	(5) Jordan Danberry	(3) Yemiyah Morris	(6) Jordan Danberry
Nov. 18	Troy	W	122-82	6839	(24) Jordan Danberry	(14) Jessika Carter	(7) Myah Taylor	(4) Jessika Carter	(5) Myah Taylor
Nov. 21	at Jackson State	W	92-53	2305	(21) Jessika Carter	(15) Chloe Bibby	(5) Myah Taylor	(2) Two Players	(4) Jordan Danberry
Nov. 25	at Marquette	W	74-68	2325	(20) Jordan Danberry	(21) Jessika Carter	(4) Two Players	(1) Jessika Carter	(7) Jordan Danberry
Nov. 28	! vs. San Francisco	W	73-38	723	(17) Jordan Danberry	(6) Jessika Carter	(3) Myah Taylor	(3) Promise Taylor	(2) Jordan Danberry
Nov. 29	! vs. Green Bay	W	83-58	934	(21) Jordan Danberry	(12) Jessika Carter	(4) Two Players	(4) Jessika Carter	(4) JaMya Mingo-Young
Nov. 30	! vs. #3/3 Stanford	L	67-62	2010	(15) Rickea Jackson	(6) Two Players	(4) JaMya Mingo-Young	(4) Jessika Carter	(4) JaMya Mingo-Young
Dec. 8	# West Virginia	L	71-65	7113	(19) Jordan Danberry	(9) Rickea Jackson	(6) Myah Taylor	(1) Three Players	(2) Chloe Bibby
Dec. 16	at Louisiana	W	64-48	3187	(12) Two Players	(12) Chloe Bibby	(6) Myah Taylor	(2) Jessika Carter	(3) Myah Taylor
Dec. 19	\$ vs. USF	W	86-61	641	(21) Chloe Bibby	(10) Rickea Jackson	(5) Jordan Danberry	(2) Jordan Danberry	(5) Myah Taylor
Dec. 21	\$ vs. Virginia	W	72-59	850	(17) Rickea Jackson	(15) Jessika Carter	(8) Myah Taylor	(2) Jessika Carter	(2) Myah Taylor
Dec. 29	Little Rock	W	89-50	7895	(18) Aliyah Matharu	(14) Jessika Carter	(3) Jordan Danberry	(2) Xaria Wiggins	(4) Jordan Danberry
Jan. 2	* Florida	W	93-47	7427	(21) Jordan Danberry	(10) Chloe Bibby	(8) Jordan Danberry	(2) Two Players	(4) Jordan Danberry
Jan. 5	* at Georgia	W	73-66	3006	(17) Two Players	(8) Chloe Bibby	(4) Myah Taylor	(2) Two Players	(4) Myah Taylor
Jan. 9	* at Missouri	W	79-64	3920	(21) Rickea Jackson	(9) Rickea Jackson	(3) Jordan Danberry	None	(4) Jordan Danberry
Jan. 16	* LSU	W	64-60	7842	(16) Jordan Danberry	(11) Jessika Carter	(4) Myah Taylor	(3) Jessika Carter	(3) Jessika Carter
Jan. 20	* at #1/2 South Carolina	L	81-79	13163	(16) Two Players	(9) Chloe Bibby	(4) Myah Taylor	(5) Jessika Carter	(2) Three Players
Jan. 23	* at Vanderbilt	W	68-52	2157	(22) Jessika Carter	(7) Jessika Carter	(4) Myah Taylor	(3) Jessika Carter	(4) Aliyah Matharu
Jan. 26	* Ole Miss	W	80-39	9503	(24) Jessika Carter	(11) Jessika Carter	(8) Jordan Danberry	(1) Three Players	(2) Jordan Danberry
Jan. 30	* Auburn	W	78-73	7249	(22) Rickea Jackson	(6) Jordan Danberry	(5) Jordan Danberry	None	(4) Myah Taylor
Feb. 3	* Georgia	W	67-53	6848	(24) Rickea Jackson	(11) Jessika Carter	(5) Jordan Danberry	(2) Rickea Jackson	(5) Jordan Danberry
Feb. 6	* at Tennessee	W	72-55	8124	(14) Rickea Jackson	(9) Rickea Jackson	(5) Myah Taylor	(2) Jessika Carter	(5) Jordan Danberry
Feb. 9	* Texas A&M	W	69-57	8400	(21) Rickea Jackson	(10) Rickea Jackson	(6) Myah Taylor	(2) Xaria Wiggins	(3) Myah Taylor
Feb. 16	* at Kentucky	L	73-62	5317	(18) Jessika Carter	(7) Rickea Jackson	(9) Myah Taylor	(1) Four Players	(2) Myah Taylor
Feb. 20	* at Auburn	W	92-85 ^[OT]	1656	(34) Rickea Jackson	(10) Jessika Carter	(6) Myah Taylor	(2) Two Players	(3) Two Players
Feb. 23	* Alabama	L	66-64	8083	(18) Jessika Carter	(12) Jessika Carter	(6) Myah Taylor	(3) Jessika Carter	(3) Xaria Wiggins
Feb. 27	* Arkansas	W	92-83	7256	(21) Jessika Carter	(11) Jessika Carter	(7) Myah Taylor	(2) Two Players	(3) Myah Taylor
Mar. 1	* at Ole Miss	W	84-59	2974	(24) Aliyah Matharu	(7) Jordan Danberry	(10) Myah Taylor	(3) Rickea Jackson	(3) Rickea Jackson
Mar. 6	^ vs. LSU	W	79-49	5749	(23) Rickea Jackson	(10) Rickea Jackson	(8) Myah Taylor	(2) Two Players	(2) Four Players

Mar. 20-23 NCAA First/Second Rounds

Mar. 27-30 NCAA Regionals

NCAA Women's Final Four (New Orleans, La.) Apr. 3-5

!- Greater Victoria Invitational (Victoria, British Columbia, Canada)

#- Big 12/SEC Challenge

\$ — Duel in the Desert (Las Vegas, Nev.)

* — SEC Game

 $^{\wedge}-$ SEC Tournament (Greenville, S.C.)

ATTENDANCE SUMMARY	GAMES	TOTALS	AVG/GAME
HOME	14	107,533	7,681
AWAY	11	48,134	4,376
NEUTRAL	6	10,907	1,818
TOTAL	31	166.574	5.373







MISSISSIPPI STATE WOMEN'S BASKETBALL

GAME-BY-GAME COMPARISON

Game	Pts	FG	FG%	3FG	3FG%	FT	FT%	Off	Def	Reb	Α	TO	Blk	Stl
ISU	91	31-57	.544	4-13	.308	25-36	.694	14	29	43	12	21	9	16
outhern Miss	58 82	23-57	.404	2-10	.200	10-19	.526	11	17 23	28	11 22	28	<u>2</u> 8	5
ISU T Martin	62 46	30-54 14-47	. 556 .298	8-14 3-18	.571 .167	14-24 15-21	.583 .714	13 11	2 3 16	36 27	5	13 20	0 1	6 4
ISU	124	47-91	.516	8-20	.400	22-29	.759	27	29	56	24	8	9	15
Turray State	43	16-54	.296	1-11	.091	10-18	.556	13	20	33	6	34	2	5
1SU	122	49-89	.551	5-16	.313	19-23	.826	17	31	48	24	10	6	14
<u>Froy</u>	82	29-82	.354	7-25	.280	17-25	.680	27	24	51	12	22	1	4
MSU	92	39-83	.470	6-22	.273	8-17	.471	24	33	57	14	14	5	12
at Jackson State MSU	53 74	18-59 25-70	.305 . 357	0-2 4-16	.000 .250	17-39 20-23	.436 .870	19 16	26 17	45 33	8 10	22 13	4 1	5 14
at Marquette	68	26-53	.491	10-21	.476	6-10	.600	10	28	38	19	28	6	7
MSU	73	30-58	.517	7-19	.368	6-11	.545	11	21	32	10	11	5	5
vs. San Francisco	38	13-41	.317	3-10	.300	9-9	1.000	5	17	22	2	21	1	3
MSU	83	31-67	.463	6-14	.429	15-21	.714	18	18	36	13	9	8	7
vs. Green Bay	58	20-48	.417	6-15	.400	12-17	.706	11	19	30	14	20	4	3
MSU vs. #3/3 Stanford	62 67	24-69 24-61	. 348 .393	5-14 5-19	.357 .263	9-13 14-17	.692 .824	6 15	25 36	31 51	7 12	6	8	9 3
MSU	65	24-01 24-55	.436	2-8	.250	15-30	.500	12	22	34	10	20 17	3	<u>6</u>
West Virginia	71	26-64	.406	4-16	.250	15-24	.625	17	29	46	9	14	5	7
MSU	64	25-61	.410	3-16	.188	11-15	.733	19	24	43	11	25	5	8
at Louisiana	48	16-51	.314	3-9	.333	13-19	.684	11	19	30	10	20	2	11
MSU	86	30-65	.462	5-11	.455	21-31	.677	12	27	39	16	11	4	15
vs. USF MSU	61 72	22-62 27-62	.355 . 435	9-23 6-19	.391 . 316	8-14 12-17	.571 .706	16 14	27 25	43 39	12 18	24 17	<u>5</u> 5	<u>8</u>
พรบ vs. Virginia	7 2 59	27-62 21-54	. 435 .389	6-19 4-13	.308	1 2-17 13-16	. 706 .813	1 4 9	25 24	39 33	1 8 12	16	5 2	4 5
MSU	89	35-63	.556	3-14	.214	16-27	.593	15	25	40	10	15	4	9
Little Rock	50	18-50	.360	0-4	.000	14-22	.636	11	18	29	10	23	1	4
MSU	93	37-64	.578	6-15	.400	13-16	.813	8	33	41	24	12	6	9
Florida	47	17-59	.288	3-16	.188	10-20	.500	15	20	35	5	21	3	5
MSU	73	27-67 24-47	.403	2-6	.333	17-26	. 654	14	21	35	11 15	10	4	8
at Georgia MSU	66 79	34-70	.511 . 486	3-3 3-11	1.000 . 273	15-20 8-15	.750 .533	3 13	31 25	34 38	9	23 12	6 0	5 10
at Missouri	64	23-50	.460	7-19	.368	11-20	.550	5	27	32	12	23	5	6
MSU	64	28-56	.500	0-4	.000	8-19	.421	11	22	33	10	15	3	6
LSU	60	27-56	.482	1-4	.250	5-16	.313	13	23	36	12	17	5	6
MSU	79	33-67	.493	3-6	.500	10-12	.833	12	23	35	5	10	6	9
at #1/2 South Carolina MSU	81 68	32-68 25-59	.471 . 424	4-11 1-8	.364	13-19 17-21	.684 . 810	15 13	23 19	38 32	17 9	11 14	<u>8</u>	5 14
พรบ at Vanderbilt	52	2 3-37 16-50	.320	1 -0 4-8	.125 .500	1 7-21 16-21	. 610 .762	1 3 18	1 9 24	32 42	9	26	6	4
MSU	80	31-65	.477	7-17	.412	11-18	.611	13	28	41	24	11	3	5
Ole Miss	39	14-45	.311	2-15	.133	9-15	.600	5	23	28	9	23	2	5
MSU	78	32-58	.552	3-9	.333	11-17	.647	9	18	27	16	18	0	12
Auburn	73	27-55	.491	6-12	.500	13-18	.722	12	22	34	9	24	22	13
MSU Coorgio	67 53	25-63 20-47	.397 .426	2-6 4-13	. 333 .308	15-22 9-12	. 682 .750	11	21 28	32 35	12	9 25	3	15
Georgia MSU	72	26-65	.420 .400	4-13 4-11	.364	16-22	.730 . 727	16	23	39	8 16	9		14
at #23/25 Tennessee	55	21-58	.362	3-9	.333	10-15	.667	16	24	40	7	23	6	4
MSU	69	28-63	.444	2-12	.167	11-16	.688	9	25	34	12	11	4	8
#16/16 Texas A&M	57	23-57	.404	0-7	.000	11-15	.733	11	28	39	9	18	2	5
MSU	62	25-65	.385	3-9	.333	9-13	.692	12	24	36	16	17	4	2
at #18/19 Kentucky MSU	57 92	27-62	.435	6-20	.300	13-16	.813	9 11	26 27	35 38	12 13	15 21	<u>4</u> 5	6 10
พรบ at Auburn	92 85	36-65 24-56	. 554 .429	3-11 9-19	.273 .474	17-22 28-31	.773 .903	7	27 19	36 26	1 3 16	22	5 4	1 0 15
MSU	64	26-56	.464	1-8	.125	11-16	.688	9	24	33	13	13	6	10
Alabama	66	23-53	.434	9-14	.643	11-15	.733	8	23	31	14	15	3	8
MSU	92	37-64	.578	6-18	.333	12-13	.923	7	31	38	22	16	4	6
Arkansas	83	30-64	.469	11-28	.393	12-15	.800	5	20	25	12	13	2	10
MSU	84	34-56	.607	5-8	.625	11-14	.786	10	20	30	23	15	6	11
at Ole Miss	59 79	25-55 34-65	.455 . 523	6-23 3-6	.261 . 500	3-7 8-13	.429 . 615	11 12	13 30	24 42	17 20	19 8	<u>2</u> 7	10 8
MSU vs. LSU	7 9 49	34-05 18-57	. 323 .316	3-6 5-11	. 500 .455	8-13 8-13	. 615 .615	1 2 13	30 20	42 33	2 0 13	8 16	2	8 4
Mississippi State	2474	965-2012	.480	126-381	.331	418-612	.683	408	763	1171	456	411	150	297
MISSISSIDDI STATE								400						





GAME 1	GAME 2
SOUTHERN MISS 58 10/8 MISSISSIPPI ST. 91	UT MARTIN 46 10/8 MISSISSIPPI ST. 82
November 9, 2019 • Starkville, Miss.	November 11, 2019 • Starkville, Miss.
Official Baskethall Box Sorre - Final Game Time: 2:00 PM Southern Miss, vs Mississippi St. Game Toration: 2:11	Official Baskerball Box Score - Final Game Time: 7:00 PM UT Martin vs Mississippi St. Game Duration: 2:06
11/09/19 Humptrey Colseum, Starkville Southern Miss 58 • 1-1	11/11/19 Humphrey Colseum, Starkville UT Martin - 46 • 0-2
## Player Total 3-Ptr FT-FTA Rebounds FF TP A TO Blk Stl Min Total T	## Player Total 3-Ptr FT-FTA Rebounds FT-FTA Rebounds
15 Amber Landing C 0-0 0-0 0-0 1 2 3 3 0 0 3 1 0 05:31 5 Shonte Hailes G 8-15 2-7 0-4 0 1 1 1 18 0 1 0 0 33:54	21 Maddie Waldrop F 2-6 1-3 1-2 0 3 3 4 6 0 0 1 1 29:44 22 Damiah Griffin F 2-5 0-1 6-6 4 4 8 2 10 0 2 0 1 36:19
21 Daishai Almond G 2.5 0.0 0.1 0 1 1 3 4 3 5 0 1 18:10 25 Alarie Mayze G 1.1 0-0 0.2 1 0 1 2 2 2 5 0 2 28:27 2 Allie Kennedy 0.5 0.3 0.0 0 1 1 3 0 1 3 0 1 14:27	13 Tamiah Stanford G 2-6 0-1 4-4 0 2 2 5 8 2 9 0 1 29:58 14 Zaire Hicks G 5-10 1-5 1-3 1 1 2 3 12 0 2 0 0 30:35 2 Sade' Hudson 0-1 0-0 0-2 0 0 0 2 0 0 1 0 0 0 33:48
42 Kelsey Jones 4-9 0-0 4-4 2 3 5 4 12 1 5 0 0 24:54 12 Imani Carter 4-6 0-0 1-2 0 2 2 1 9 0 2 1 0 24:10 3 Liz Gibbs 2-5 0-0 2-2 0 0 0 4 6 2 3 0 0 13:28	15 Brittni Moore 1-1 1-1 0-0 1 0 1 2 3 0 0 0 0 11:34 3 Macy Rippy 0-4 0-3 0-0 0 0 0 2 0 1 1 0 0 13:59 31 Kyannah Grant 0-1 0-0 1-2 0 1 1 0 0 0 0 03:35
4 Destiny Smith	00 Emma Davis
00 Camille Anderson	5 Anna Pierce 0-1 0-1 0-0 0 0 0 0 0 0 0 0 0 0 0 0 0 0
FG% 1st: 6-9 66.7% 2nd: 5-14 35.7% 3nd: 5-18 27.8% 4lln: 7-16 43.8% Game: 23-57 40.4% DeadBall 3PT% 1st: 0-2 0.0% 2nd: 1-2 50.0% 3nd: 0-3 0.0% 4lln: 1-3 33.3% Game: 2-10 2.00% Babounds FT% 1st: 7-10 70.0% 2nd: 2-2 10.00% 3nd: 0-2 0.00% 4lln: 1-5 0.00% Game: 10-19 52.6% 3.0	FG% 1st: 3-9 33.3% 2nd: 3-10 30.0% 3nd: 5-12 41.7% 4th: 3-16 18.8% Garne: 14-47 29.8% DeadBall SPT% 1st: 1-3 23.3% 2nd: 1-5 20.0% 3nd: 0-3 0.0% 4th: 1-7 14.5% Garne: 3-16 16.7% Rebounds FT% 1st: 0-0 0.0% 2nd: 6-10 0.00% 2nd: 3-5 0.00% 4th: 6-1 0.00% Garne: 15-2 17.14% 5.0
Mississippi St91 • 1-0	Mississippi St 82 • 2-0
## Player FG-FGA FG-FGA F1-F1A Ori Del Tax FF F A 10 Bik Su Mill 4 Jessika Carter F 5-8 0-0 2-3 3 6 9 2 12 0 1 3 1 24:19	## Player Total FT-FTA Reposition FT FT A TO Bik St Min
5 Rickea Jackson F 1.5 0.1 0.0 2 2 4 2 2 1 2 1 1 27.48 55 Chloe Bibby F 5.7 2.3 4.4 2 4 6 1 16 1 0 0 0 25:02 1 Myah Taylor G 2.2 0.0 4.4 0 2 5 8 5 4 0 3 18.46	55 Chloe Bibby F 5-6 2-2 0-0 2 5 7 1 12 0 0 0 0 28:10 1 Myah Taylor G 0-1 0-0 3-3 0 0 0 3 3 5 1 0 2 19:29
24 Jórdan Ďanberry G 5-5 0-0 4-4 0 2 2 2 2 14 1 2 0 3 14:29 2 Andra Espinoza-Hunter 0-1 0-0 0-0 0 0 0 0 0 0 0 1 13:23 3 Aliyah Matharu 2-7 1-3 5-8 1 2 3 2 10 1 7 0 2 15:25	24 Jordan Danberry G 0-3 0-1 1-2 0 2 2 2 1 3 0 0 2 12:10 3 Aliyah Matharu 6-8 3-5 0-0 1 1 2 4 15 2 0 0 1 17:20 11 Xaria Wiggins 3-5 2-2 1-2 1 1 2 0 9 2 1 1 0 16:08 2 Andra Espinoza-Hunter 4-6 1-3 0-2 1 1 2 3 9 3 2 0 0 18:56
13 Promise Taylor 2-2 0-0 0-0 2 1 3 2 4 1 2 1 3 13:55 11 Xaria Wiggins 4-9 0-3 0-2 0 3 3 2 8 0 2 0 0 14:33	2 Andra Espinoza-Hunter 4-6 1.3 0-2 1 1 2 3 9 3 2 0 0 18:56 10 JaMya Mingo-Young 2-2 0-0 2-4 0 3 3 1 6 1 1 0 0 10:31 00 Jayla Hemingway 0-1 0-0 0-0 0 1 2 0 2 0 0 0 08:24
10 Jah/ya Mingo-Young 4-5 1-1 5-7 3 3 6 1 14 1 1 0 2 16:31 20 Yemiyah Morris 0-2 0-0 0-2 1 0 1 0 0 0 0 4 0 04:28 00 Jayla Hemingway 1-4 0-2 1-2 0 2 2 1 3 1 0 0 0 11:21	13 Promise Taylor 0-0 0-0 0-0 0 0 0 0 0 0 0 0 0 0 0 02:47 20 Yemiyah Morris 0-0 0-0 0-0 0 0 3 3 2 0 0 1 4 0 08:50
Team	Team
PU% 18tt. 6-15 50-3.5% Zntt. 6-10 50.0% 3rt. 5-14 50.5% 4ltr. 6-12 50.0% Garne. 31-57 50-4% Deadfield 3PT% 18t 2-45 50.0% Zntr. 6-10 50.0% 3rt. 6-12 75.0% 4ltr. 12-6 30.5% Garne. 31-57 50-4% Deadfield 18th. 6-15 50.0% Zntr. 6-13 76.5% 3rt. 6-12 75.0% 4ltr. 2-6 30.3% Garne. 25-36 69.4% 6, 0 Officials Gross Daren McClue Start defleron.	39T% 1st: 24 50.0% 2nd: 22 100.0% 3nd: 22 100.0% 4th: 26 33.3% Game: 8-14 57.1% Rebounds FT% 1st: 1-1 100.0% 2nd: 4-12 33.3% 3nd: 6-7 85.7% 4th: 3-4 75.0% Game: 14-24 58.3% 5,0 Officials: Time Napier, Chris Saucoda, Salf Esho
Technical fouls: Southern Mss NONE Mssissippi St NONE Attendance: 7591	Technical folds: UT Martin - NONE Mississippi St NONE
Southern Miss. 19 13 10 16 58 Points Paint T/O Chance Break Bench	UT Martin 7 13 13 14 41 Total
Mississippi St. 22 27 27 15 91 USM 36 14 9 10 28 MSU 48 36 18 31 39 Score leaf - 1 time.	MSU 32 29 22 14 39 Last FG- UTM4th-0:00, MSU 4th - 1:01. Score field - 0 times.
Lastr 10- Codivide Cod In No. Val. 1-0.3. Largest Ideal Cod Stoky 2 1st - 9 274, RSU by 35 4th - 3.01 Losd Changest Ideal Code Code Code Code Code Code Code Code	Largestlead - UTMby 0 1st - 10:00, NSU by 41 4h - 5:05 UTMled for 0:00, MSU led for 39:28. Game was fied for 00:32
GAME 3	GAME 4
MURRAY ST. 43	TROY 82
10/8 MISSISSIPPI ST. 124	10/8 MISSISSIPPI ST. 122
NOVEMBER 15, 2019 • STARKVILLE, MISS. Official Basketball Box Score - Final Game Time: 1:00 AM	NOVEMBER 18, 2019 • STARKVILLE, MISS. Official Basketball Box Score - Final Game Time: 1:00 AM
Murray St. at Mississippi St. 11/16/19 Humphory Colesum, Starkville 2019-20 Women's Baskerbal	Troy at Mississippi St. Game Duration: 1:59 11/1919 Humphrey Colseum, Starkvile Attendance: 6,839
Officials: Beverly Roberts, Missy Brooks, Margaret Tieman	11/19/19 Humphrey Colseum, Starkville 2019-20 Women's Basketball
Murray St 43 Record: 1-2 EG 3D ET Rehounde Foule Ricche Shooting By Period	2019-20 Women's Basketball Officials: Denise Books, Michael McConnel, Cameron house Troy - 82 Record: 3-1 Shooting Structured South Structured
NO. Name FG 3P FT Rebounds Fouls TP As TO ST Blocks +/- 1st Fouls TP As TO ST Blocks +/- 1st Fouls TP As TO ST Blocks +/- 1st Fouls TP As TO ST Shooting By Period TP As TO ST TP AS TO	2019-20 Women's Basketball Officials: Denise Brooks, Michael McConnel, Cameron Inouye Troy - 82 Record: 3-1
FG 3P FT Rebounds Fouls TP AS TO ST Blocks 50 Shooting By Period 1st FG% 2-9 22.2%	Troy - 82 Record: 3-1 NO. Name
NO. Name Min Ma	Troy = 2 Record: 3-1 Troy = 2 Record: 3-1 Rebounds Fouls
NO. Name MII MI MA MA MA MA MA M	Tray - 82
NO. Name Min M	Troy - 82 Record: 3-1 NO. Name
NO. Name Min Ma Ma Ma Ma Ma Ma Ma M	Tray - 82 Fec ord: 3-1 Tray - 82 Fec ord: 3-1 Fed 3P FT Rebounds Fouls Tray - 82 Fed ord: 3-1 Fed 3P FT Rebounds Fouls Tray - 82 Fed ord: 3-1 Fed or
NO. Name Min Ma Ma Ma Ma Ma Ma Ma M	Troy - 9.2 Record: 3-1 NO. Name
NO. Name	Troy - 82 Record: 3-1 NO. Name Min FG 3P FT Rebounds Fouls FF 1P AS TO ST Bis Ba 4-1 18 18 18 19 19 19 19 1
NO. Name	Troy - 92 Record: 3-1 Troy - 92 Record: 4-1 Troy - 92 Reco
NO. Name	Troy - 9.2 Record: 3-1 NO. Name
NO. Name	Troy - 92
NO. Name	Troy - 92 Record: 3-1 Troy - 92 Reco
NO. Name	Troy - 92









NC44

GAME 5

10/8 MISSISSIPPI ST. 92 JACKSON ST. 53

November 21, 2019 • Jackson, Miss.

Official Basketball Box Score - Final Mississippi St. at Jackson St.

WISSI	ssippi St 92		Het	ord: 6-0	_													_			
				FG	3P	FT	Re	bou	nds	Fo	uls	тр	AS	то	ст	Blo	cks	+/-	Shooti	ng By Pe	eriod
NO.	Name		Min	M-A	M-A	M-A	OR	DR	TOT	PF	FD	11-	АЗ	10	31	BS	BA	+/-	1 st FG%	7-19	36.8%
4	Jessika Carter	F	28:39	9-11	0-0	3-6	6	2	8	3	4	21	0	2	1	2	0	33	3PT%	1-5	20.0%
55	Chloe Bibby	F	22:50	2-9	1-5	0-0	9	6	15	2	0	5	1	0	2	0	0	26	FT%	4-4	100%
1	Myah Taylor	G	20:18	4-6	0-0	3-5	0	1	1	5	4	11	5	5	2	0	0	19	2 nd FG%	12-23	52.2%
2	Andra Espinoza-Hunter	G	27:36	4-12	2-7	2-2	2	2	4	0	2	12	0	2	1	0	0	20	3PT%	1-5	20.0%
24	Jordan Danberry	G	23:25	3-11	0-0	0-0	0	6	6	2	1	6	2	2	4	2	2	32	FT%	1-5	20%
3	Aliyah Matharu		10:19	3-4	0-0	0-0	0	2	2	5	1	6	0	0	1	0	0	6	3rd FG%	9-19	47.4%
13	Promise Taylor		08:56	1-1	0-0	0-0	0	4	4	1	0	2	1	0	0	1	0	8	3PT%	3-5	60.0%
10	JaMya Mingo-Young		12:38	2-5	1-2	0-0	0	1	1	3	1	5	1	0	0	0	1	13	FT%	2-2	100%
20	Yemiyah Morris		06:15	3-3	0-0	0-0	0	1	1	2	0	6	0	1	0	0	0	2	4th FG%	11-22	50.0%
5	Rickea Jackson		19:47	6-13	1-3	0-4	1	3	4	2	5	13	1	1	0	0	1	16	3PT%	1-7	14.3%
11	Xaria Wiggins		11:51	1-4	1-4	0-0	0	0	0	1	1	3	3	1	1	0	0	11	FT%	1-6	16.7%
00	Jayla Hemingway		07:26	1-4	0-1	0-0	0	1	1	1	0	2	0	0	0	0	0	9	GM FG%	39-83	47.0%
Tear	n						6	4	10			0		0					3PT%	6-22	27.3%
Tota	ls			39-83	6-22	8-17	24	33	57	27	19	92	14	14	12	5	4	39	FT%	8-17	47.1%

lacks	on St 53		Re	cord: 1-	5														
				FG	3P	FT	Re	bou	nds	Fo	uls	TP	40	то	ст	Blo	cks	+/-	ΙĪ
NO.	Name		Min	M-A	M-A	M-A	OR	DR	TOT	PF	FD	11-	AS	10	31	BS	BA	+/-	Н
23	Marneisha Hamer	F	24:21	3-11	0-0	1-2	1	3	4	1	1	7	0	4	0	0	0	-33	Н
4	Ameshya Williams	С	29:59	6-13	0-0	8-16	7	7	14	4	8	20	1	1	2	3	0	-28	Н
1	Kaisah Lucky	G	24:15	1-5	0-0	2-4	1	3	4	0	3	4	3	7	2	0	0	-16	Н
10	Keshuna Luckett	G	29:20	3-11	0-0	2-3	1	2	3	4	3	8	1	3	1	0	2	-27	Н
24	Dayzsha Rogan	G	20:42	1-5	0-1	0-0	0	1	1	4	0	2	1	1	0	0	1	-23	Н
00	leisha Lacey		07:07	0-1	0-0	0-0	0	1	1	1	0	0	0	1	0	0	0	-13	П
35	Cherelle Jones		18:01	2-4	0-0	2-6	3	0	3	3	5	6	1	2	0	1	0	-8	Н
11	Sumer Williams		14:20	1-4	0-0	1-4	0	2	2	0	3	3	0	0	0	0	2	-11	Н
2	Antionette Womack		07:09	0-1	0-0	0-0	0	0	0	1	1	0	0	1	0	0	0	-4	П
20	Jniya Tallie		14:29	1-2	0-1	1-4	0	1	1	0	3	3	0	1	0	0	0	-16	Н
42	Shelby Augustine		00:30	0-0	0-0	0-0	0	0	0	0	0	0	0	0	0	0	0	-5	Н
3	D'Asia Mitchell		05:57	0-0	0-0	0-0	0	3	3	1	0	0	0	0	0	0	0	-7	Ш
13	Elexis Peyton		03:50	0-2	0-0	0-0	0	0	0	0	0	0	1	0	0	0	0	-4	П
Tea	n						6	3	9			0		1					П
Tota	ls	18-59	0-2	17-39	19	26	45	20	27	53	8	22	5	4	5	-39	۱.		

3-:	59	0-2	17-39	19	26	45	20	27	u)	i3	8	22	5	4	5
									Te	chi	nica	Fo	uls:E	Bench	1 st
1	Po	ints	from	1	MSU	JSL	J	Per	io	d b	y Pe	riod	Sco	oring	1
	Tu	rnov	ers/		25	8	1							TOT	
	Pa	int			64	32								92	
	Se	con	d Chan	ce	22	16		MSI	١	19	26	23	24	92	
	Fa	st B	reaks	Т	22	9	1	JSL		11	11	12	19	53	1
]	Вє	nch			37	12		JJC	'	**	"	12	19	33	

Technical Fouls::NONE

Shooti	ng By Pe	riod
1st FG%		33.3%
3PT%		0.0%
FT%	3-6	50%
2 nd FG%	4-14	28.6%
3PT%	0-0	0.0%
FT%	3-11	27.3%
3rd FG%	5-20	25.0%
3PT%	0-1	0.0%
FT%	2-4	50%
4 th FG%	5-13	38.5%
3PT%	0-1	0.0%
FT%	9-18	50%
GM FG%		
3PT%		0.0%
FT%	17-39	43.6%

h	nica	l Fo	uls:l	Benc	h 1 st	10:00	

GAME 6	
10/8 MISSISSIPPI ST.	74
MARQUETTE	68

NOVEMBER 25, 2019 • MILWAUKEE, WISC.

Official Basketball Box Score - Final Mississippi St. at Marquette 11/25/19 Al McGuire Center, Mwaukee, Wis 2019-20 Women's Basketball

Missis	sippi St 74		Re	ecord: 6	i-0																
				FG	3P	FT	Re	bou	ınds	Fo	uls	TD	40	то	ст	Blo	cks	+/-	Shooti	ng By P	eriod
NO.	Name		Min	M-A	M-A	M-A	OR	DR	TOT	PF	FD	IP	AS	10	31	BS	BA	+/-	1st FG%	7-18	38.9%
4	Jessika Carter	F	36:34	4-13	0-0	6-6	9	12	21	3	6	14	0	2	0	1	2	2	3PT%	2-5	40.0%
5	Rickea Jackson	F	23:31	5-10	1-2	0-0	0	1	1	3	0	11	0	3	0	0	1	6	FT%	6-6	100%
55	Chloe Bibby	F	25:07	4-10	1-3	2-2	0	1	1	2	2	11	0	1	1	0	0	2	2 nd FG%	6-19	31.6%
1	Myah Taylor	G	26:02	0-1	0-0	0-0	0	0	0	3	1	0	4	1	0	0	0	3	3PT%	0-3	0.0%
24	Jordan Danberry	G	33:26	6-13	0-1	8-10	3	1	4	2	8	20	4	2	7	0	2	12	FT%	1-1	100%
3	Aliyah Matharu		03:29	0-2	0-2	2-2	0	0	0	0	1	2	0	0	1	0	0	-1	3rd FG%	7-20	35.0%
2	Andra Espinoza-Hunter		23:24	5-16	2-8	1-1	1	1	2	1	2	13	0	1	0	0	1	-7	3PT%	1-4	25.0%
10	JaMya Mingo-Young		08:53	0-1	0-0	0-0	0	0	0	3	1	0	1	1	2	0	0	3	FT%	4-6	66.7%
11	Xaria Wiggins		16:08	1-4	0-0	1-2	1	0	1	1	1	3	1	2	3	0	0	6	4th FG%	5-13	38.5%
13	Promise Taylor		03:26	0-0	0-0	0-0	1	0	1	0	0	0	0	0	0	0	0	4	3PT%	1-4	25.0%
Tean	n						1	1	2			0		0		•			FT%	9-10	90%
Tota				25.70	4-16	20-23	16	17	33	18	22	74	10		14	1	6	6	GM FG%	25-70	35.7%
100	lia .		25-10	4-10	20-20	10	- 17	55	10	22	74					_		3PT%	4-16	25.0%	
													- 1	echr	nical	Fou	Is: N	ONE	FT%	20-23	87.0%

Marq	uette - 68		Re	-2															Dodd	Julii 1 100	ourus. 2, i	
				FG	3P	FT	Re	bou	nds	Fo	uls	Ŧ	40	то	ст	Blo	cks	+/-		Shootin	ng By P	eriod
NO.	Name		Min	M-A	M-A	M-A	OR	DR	TOT	PF	FD	IP	AS	10	31	BS	BA	- /-	1 ^S	t FG%	9-17	52.9%
52	Chloe Marotta	T	18:43	1-4	0-0	0-0	2	4	6	5	1	2	5	1	0	0	0	13		3PT%	4-4	100.0%
23	Jordan King	G	35:06	7-17	1-5	1-1	1	6	7	3	5	16	3	7	1	1	0	-11		FT%	0-1	0%
24	Selena Lott	G	32:28	6-8	3-5	1-2	2	2	4	4	4	16	4	6	3	0	1	0	2 ⁿ	d FG%	5-13	38.5%
30	Isabelle Spingola	G	34:33	6-11	6-10	0-0	1	4	5	3	0	18	1	4	0	0	0	-8		3PT%	1-6	16.7%
42	Lauren Van Kleunen	G	29:22	2-6	0-0	0-0	1	6	7	2	0	4	3	3	0	0	0	-10		FT%	1-2	50%
20	Altia Anderson		25:24	3-5	0-0	1-3	2	5	7	3	5	7	3	5	1	3	0	-14	3r	fG%	6-9	66.7%
1	Nirel Lougbo		16:12	0-0	0-0	0-0	1	0	1	0	0	0	0	2	1	0	0	1		3PT%	2-4	50.0%
15	Camryn Taylor		06:31	1-1	0-0	3-4	0	0	0	2	2	5	0	0	0	2	0	-1		FT%	4-5	80%
10	Claire Kaifes		01:41	0-1	0-1	0-0	0	0	0	0	1	0	0	0	1	0	0	0	4ti	,-	6-14	42.9%
Tear	n						0	1	1			0		0						3PT%	3-7	42.9%
Tota				26.53	10-21	6-10		28	38	22	18	68	19	28	7	6	1	-6		FT%	1-2	50%
1010	iio			20-55	10-21	0-10	10	20	50	22	10	00				•		IONE	GI	ИFG%	26-53	49.1%
														ecni	nicai	FOL	IIS: IV	ONE		3PT%	10-21	47.6%
																				FT%	6-10	60.0%

Biggest lead 7 (3 rd 2.17) 5 (3 rd 7.22) Turnovers 32 12		MISS	MARQ	Points from	MICC	MARQ	D					
Best Scoring Run 12 (3/42/17) (4/8-550) Paint 34 16 Lead Changes 14 Second Chance 13 11 Early Franks 11 13 Second Chance 13 11 Second Chance 13 Second Chance 14 Second Chance 15 Second Chance 15	Riggest lead	7 (alth 0.47)	E (2M 7-22)			_						
Lead Changes 14 Second Chance 13 11 MISS 22 13 19 20 Times Tied 9 Fast Breaks 11 13 13 13 13 14 13 14 13 14 13 14 14 14 14 14 14 14 14 13 14 <th></th> <th></th> <th></th> <th></th> <th>32</th> <th>12</th> <th></th> <th>1st</th> <th>2nd</th> <th>3rd</th> <th>4th</th> <th>TOT</th>					32	12		1st	2nd	3rd	4th	TOT
Times Tied 9 Fast Breaks 11 13	Best Scoring Run	12 (3 rd 2:17)	9 (4 th 8:50)	Paint	34	16						
Times Tied 9 Fast Breaks 11 13	Lead Changes	1-	4	Second Chance	13	11	MISS	22	13	19	20	74
	Times Tied	9		Fast Breaks	11	13	***		40		•	-00
Time with Lead 17:08 17:59 Bench 18 12 MARQ 22 12 18 16	Time with Lead	17:08	17:59	Bench	18	12	MARQ	22	12	18	16	68

GA	М	F	7
UL	ш	_	ш

SAN FRANCISCO 38 10/8 MISSISSIPPI ST. **73**

41 (4th 0:22) 3 (1st 7:36) est Scoring Run 10(3rd 7:50) 5(1st 7:36)

November 28, 2019 • Victoria, British Columbia

Official Basketball Box Score -- Game Totals -- Final Statistics San Francisco vs Mississippi St. 11/28/19 1:30pm at Victoria, BC, Canada (CARSA Gym)

San Francisco 38 • 2-4

	Juli i i unicisco so s														
			Total	3-Ptr		Reb	ound	ds .							
1	# Player		FG-FGA	FG-FGA	FT-FTA	Off I	Def :	Tot	PF	TP	Α	TO	Blk	Stl	Min
(o WILLIAMS, Mikay	∕la f	3-10	0-0	2-2	0	6	6	4	8	1	2	0	1	26
2	25 BALOGUN, Dolap	0 f	0-1	0-1	0-0	0	1	1	1	0	0	1	0	0	19
1	13 HOSKOVA, Lucie	g	5-9	2-4	2-2	1	3	4	1	14	0	2	0	0	35
2	KRIMILI, Ioanna	g	3-5	1-1	2-2	0	0	0	3	9	0	6	0	0	21
5	55 RATHBUN, Abby	g	1-4	0-1	1-1	1	2	3	1	3	0	2	0	1	26
(1 SHARIFI, Rojeen		0-2	0-1	0-0	0	2	2	3	0	0	1	1	0	24
(2 VAALAVIRTA, Kia	ı	0-2	0-1	2-2	0	0	0	0	2	1	2	0	1	18
3	34 VIGIL, Leilah		1-7	0-0	0-0	3	3	6	2	2	0	2	0	0	19
5	50 HOLMES, Tiffany		0-1	0-1	0-0	0	0	0	2	0	0	0	0	0	12
	Team					0	0	0				3			
	Totals		13-41	3-10	9-9	5	17	22	17	38	2	21	1	3	200
	1st - FG %: 6-9 66.7% 3FG %: 2-2 100.0% FT %: 2-2 100.0%	2nd: 2-10 1-4 4-4	20.0% 25.0% 100.0%	3rd: 1-8 0-2 1-1	12.5% 0.0% 100.0%	4th:	4-14 0-2 2-2		3.6% 0.0% 0.0%	Game	: 13- 3- 9-	10	31.7% 30.0% 00.0%		Deadball ebounds 0.3

Mi	ssissippi St. 73 • 7-0														
			Total	3-Ptr		Reb	oun	ds							
00	Player		FG-FGA	FG-FGA	FT-FTA	Off I	Def	Tot	PF	TP	Α	TO	Blk	Stl	Min
04	Jessika Carter	f	4-6	0-0	0-2	3	3	6	3	8	0	0	2	0	26
05	Rickea Jackson	f	4-10	1-3	0-0	0	3	3	0	9	1	1	0	0	29
55	Chloe Bibby	f	4-7	2-5	0-0	1	2	3	1	10	2	2	0	0	23
01	Myah Taylor	g	1-3	0-1	0-0	0	0	0	2	2	3	1	0	1	23
24	Jordan Danberry	g	8-12	0-0	1-2	0	4	4	2	17	1	2	0	2	27
00	Jayla Hemingway		1-2	0-1	1-1	0	1	1	0	3	0	0	0	0	6
02	Andra Espinoza-Hunte		4-6	3-5	1-2	0	3	3	2	12	0	1	0	0	19
03	Aliyah Matharu		1-5	0-2	2-2	0	1	1	2	4	1	2	0	1	9
10	JaMya Mingo-Young		1-3	0-1	1-1	1	0	1	1	3	1	0	0	1	11
11	Xaria Wiggins		2-3	1-1	0-1	1	0	1	2	5	1	2	0	0	10
13	Promise Taylor		0-1	0-0	0-0	0	3	3	2	0	0	0	3	0	14
20	Yemiyah Morris		0-0	0-0	0-0	0	0	0	1	0	0	0	0	0	3
	Team					5	1	6							
	Totals		30-58	7-19	6-11	11	21	32	18	73	10	11	5	5	200
1st		8-12 1-4 2-3	66.7% 25.0% 66.7%	3rd: 8-17 1-2 1-2	47.1% 50.0% 50.0%	4th:	7-14 3-6 3-4	51	0.0% 0.0% 5.0%	Game	e: 30- 7- 6-	19	51.7% 36.8% 54.5%		Deadball debounds 2,2

Officials: Jennifer Rezac, Katrina Lyles, Angel Kent Technical fouls: San Francisco-None. Mississippi St.-None Attendance: 723 Greater Victoria Invitational

Score by periods	1st	2nd	3rd	4th	Total
San Francisco	16	9	3	10	38
Mississippi St.	16	19	18	20	73

Last FG - USF 4th-00:21, MSU 4th-02:21. Largest lead - USF by 3 1st-05:45, MSU by 41 4th-02:21. USF led for 00:43. MSU led for 34:32. Game was tied for 04:45.

Points USF MSU	In Paint 18 44	Off T/O 6 27	2nd Chance 4 5	Fast Break 0 10	Bench 4 27
----------------------	-------------------------	-----------------------	-------------------------	--------------------------	------------------

Score tied - 4 times. Lead changed - 3 times.

GAME 8

10/8 MISSISSIPPI ST. 83 **GREEN BAY** 58

November 29, 2019 • Victoria, British Columbia

Rebounds

Official Basketball Box Score -- Game Totals -- Final Statistics Mississippi St. vs Green Bay 11/29/19 5:00pm at Victoria, BC, Canada (CARSA Gym)

Total 3-Ptr

Mississippi St. 83 • 8-0

							JO 41								
##	Player		FG-FGA	FG-FGA	FT-FTA	Off	Def	Tot	PF	TP	Α	TO	Blk	Stl	Min
05	Rickea Jackson	f	7-9	1-1	3-5	1	1	2	3	18	0	0	1	0	26
55	Chloe Bibby	f	7-12	4-7	0-0	4	2	6	0	18	2	2	1	0	26
04	Jessika Carter	с	1-9	0-0	6-8	6	6	12	3	8	1	1	4	0	32
01	Myah Taylor	g	2-5	0-0	0-0	0	1	1	4	4	4	2	0	2	21
24	Jordan Danberry	g	8-13	0-1	5-5	2	1	3	1	21	4	4	1	0	34
00	Jayla Hemingway		0-1	0-0	0-0	0	2	2	0	0	1	0	0	0	6
02	Andra Espinoza-Hunte		0-8	0-3	0-0	1	0	1	1	0	0	0	0	0	14
03	Aliyah Matharu		1-2	1-2	0-0	0	1	1	0	3	0	0	0	0	7
10	JaMya Mingo-Young		2-5	0-0	0-0	0	1	1	2	4	1	0	0	4	14
11	Xaria Wiggins		0-0	0-0	1-2	1	2	3	0	1	0	0	1	0	12
13	Promise Taylor		3-3	0-0	0-1	1	0	1	2	6	0	0	0	1	7
20	Yemiyah Morris		0-0	0-0	0-0	0	1	1	1	0	0	0	0	0	1
	Team					2	0	2							
	Totals		31-67	6-14	15-21	18	18	36	17	83	13	9	8	7	200
15		5-20 1-4 4-6	30.0% 25.0% 66.7%	3rd: 9-13 1-2 3-5	69.2% 50.0% 60.0%	4th:	9-1 2-3 3-5	6	0.0% 6.7% 0.0%	Gam	e: 31- 6- 15-	14	46.3% 42.9% 71.4%		Deadball ebounds 3,2

FT 9	/o:	5-5	100.0%	4-6	66.7%	3-5	60.0%	3-5	60.0%	15-21	71.49

Green Bay 58 • 4-3

		Total	3-Ptr		Rel	ooun	ıds							
##	Player	FG-FGA	FG-FGA	FT-FTA	Off	Def	Tot	PF	TP	Α	TO	Blk	Stl	Min
25	Robson,Lyndsey f	1-6	0-3	2-2	1	0	1	2	4	2	6	1	0	31
32	Murphy, Karly f	4-10	0-0	0-0	2	5	7	2	8	0	2	0	0	25
44	Dier,Anna f	4-9	0-1	3-4	0	2	2	4	11	2	0	1	1	27
03	Wurtz,Frankie g	4-7	4-5	0-0	1	3	4	1	12	3	3	1	0	32
04	Hibner,Caitlyn g	2-5	0-1	2-2	1	3	4	2	6	2	3	0	0	22
10	Brecht, Anna	3-6	1-4	2-3	0	1	1	1	9	3	0	0	0	24
11	GallasovÃi,Patricia	1-2	1-1	0-0	0	2	2	1	3	1	0	0	1	16
52	Wolf, Madison	1-3	0-0	3-6	1	2	3	3	5	1	3	1	1	23
	Team				5	1	6				3			
	Totals	20-48	6-15	12-17	11	19	30	16	58	14	20	4	3	200

Team			5 1 6	3	
Totals	20-48	6-15 12-17	11 19 30 16	58 14 20 4	3 200
	3.8% 2nd: 7-12 58.3% 0.0% 4-6 66.7%	3rd: 3-12 25.0% 0-3 0.0%	4th: 3-11 27.3% 0-2 0.0%	Game: 20-48 41.7% 6-15 40.0%	Deadball Rebounds
FT %: 1-2 50	0.0% 1-1 100.0%	6-6 100.0%	4-8 50.0%	12-17 70.6%	2.2

Officials: Bruce Morris, Tyler Trimble, Ify Seales Technical fouls: Mississippi St.-None. Green Bay-None. Attendance: 943 Greater Victoria Invitational

Score by periods

Score by perious	151	ZIIU	3ru	4UI	IULai
Mississippi St.		17			83
Green Bay	17	19	12	10	58
	-				

Last FG - MSU 4th-00:41, GB 4th-01:07. Largest lead - MSU by 26 4th-01:31, GB by 2 1st-09:17. MSU led for 34:33. GB led for 01:39. Game was tied for 03:48.

Off 2nd Fast T/O Chance Break 26 19 10 8 6 6











3/3 STANFORD 67 10/8 MISSISSIPPI ST. 62

November 30, 2019 • Victoria, British Columbia

Official Basketball Box Score -- Game Totals -- Final Statistics Stanford vs Mississippi St. 11/30/19 7:30pm at Victoria, BC, Canada (CARSA Gym)

Stanford 67 • 8-0

			Total	3-Ptr		Reb	oun	ds							
##	Player		FG-FGA	FG-FGA	FT-FTA	Off	Def	Tot	PF	TP	Α	TO	Blk	Stl	Min
04	Fingall, Nadia	f	0-1	0-1	0-0	3	5	8	3	0	2	1	1	1	28
10	Jerome, Alyssa	f	3-6	1-2	0-1	0	5	5	2	7	1	2	1	0	25
12	Hull, Lexie	g	3-14	1-3	4-4	0	6	6	2	11	0	1	1	0	23
23	Williams, Kiana	g	4-10	1-6	3-3	1	3	4	1	12	1	8	0	1	27
30	Jones, Haley	g	5-12	0-1	3-4	3	5	8	0	13	4	3	1	0	36
03	Wilson, Anna		0-0	0-0	0-0	1	1	2	3	0	2	3	0	0	10
05	Belibi, Francesca		3-4	0-0	4-4	2	1	3	2	10	0	0	0	0	10
11	Prechtel, Ashten		0-0	0-0	0-0	0	2	2	0	0	0	0	0	0	2
24	Hull, Lacie		4-7	1-3	0-1	1	6	7	0	9	1	2	3	1	21
33	Jump, Hannah		1-2	1-2	0-0	0	0	0	1	3	0	0	0	0	10
54	Brown, Jenna		1-5	0-1	0-0	1	0	1	0	2	1	0	0	0	8
	Team					3	2	5							
	Totals		24-61	5-19	14-17	15	36	51	14	67	12	20	7	3	200
1st	- FG %: 5-18 27.8% 3FG %: 1-5 20.0% FT %: 6-6 100.0%	-18 0-4 4-5	38.9% 0.0% 80.0%	3rd: 8-14 4-8 0-1	57.1% 50.0% 0.0%	4th:	4-1: 0-2 4-5		5.4% 0.0% 0.0%	Gam	e: 24- 5-: 14-	19	39.3% 26.3% 82.4%	R	Deadball ebounds 0,4

Mississippi St. 62 • 8-1

			Total	3-Ptr		Ret	oun	as .							
##	Player		FG-FGA	FG-FGA	FT-FTA	Off	Def	Tot	PF	TP	Α	TO	Blk	Stl	Min
04	Jessika Carter	f	4-12	0-0	2-2	2	4	6	2	10	0	1	4	1	39
05	Rickea Jackson	f	6-11	1-1	2-3	2	2	4	3	15	1	0	0	1	36
55	Chloe Bibby	f	3-10	1-3	1-2	0	3	3	2	8	0	2	0	0	27
01	Myah Taylor	g	1-4	0-0	0-0	0	1	1	2	2	0	0	0	0	9
24	Jordan Danberry	g	3-10	0-0	1-3	0	2	2	4	7	0	0	2	3	24
02	Andra Espinoza-Hunte		3-7	2-5	0-0	1	1	2	2	8	0	0	0	0	14
03	Aliyah Matharu		2-6	1-2	0-0	0	1	1	2	5	1	0	0	0	7
10	JaMya Mingo-Young		2-7	0-3	3-3	0	4	4	2	7	4	2	1	4	30
11	Xaria Wiggins		0-2	0-0	0-0	1	5	6	0	0	1	1	1	0	13
13	Promise Taylor		0-0	0-0	0-0	0	0	0	0	0	0	0	0	0	1
	Team					0	2	2							
	Totals		24-69	5-14	9-13	6	25	31	19	62	7	6	8	9	200
1st	:-FG %: 8-19 42.1% 2nd: 6- 3FG %: 0-1 0.0% 4-		37.5% 57.1%	3rd: 6-18 1-3	33.3% 33.3%	4th:	4-10 0-3		5.0%	Game	: 24-		34.8% 35.7%		Deadball
	FT %: 1-3 33.3% 0-		0.0%	1-3	33.3%		7-7		0.0%		9-		69.2%		3

Officials: Bruce Morris, Tyler Trimble, Ify Seales Technical fouls: Stanford-None. Mississippi St.-None. Attendance: 2010 Greater Victoria Invitational Championship Game

Score by periods	1st	2nd	3rd	4th	Total
Stanford	17	18	20	12	67
Mississippi St.	17	16	14	15	62

_	_		=	-	_
C	٨	м	Б	1	N

WEST VIRGINIA 71 10/8 MISSISSIPPI ST. 65

DECEMBER 8, 2019 • STARKVILLE, MISS.

NC44

Official Basketball Box Score - Final West Virginia at Mississippi St.

West	Virginia - 71		Re	cord: 6-	1																
				FG	3P	FT	Re	bou	nds	Fo	uls		•	то		Blo	cks	,	Shoo	ting By F	eriod
NO.	Name		Min	M-A	M-A	M-A	OR	DR	TOT	PF	FD	IP	AS	10	31	BS	BA	+/-	1 st FG%	5-17	29.4%
14	Kari Niblack	F	28:49	6-12	0-0	0-4	5	6	11	5	3	12	0	1	0	3	2	-2	3PT%	6 0-3	0.0%
31	Rochelle Norris	С	05:22	0-0	0-0	0-0	0	1	1	0	0	0	0	1	0	1	0	-1	FT%	3-4	75%
2	Kysre Gondrezick	G	37:26	7-18	1-6	1-2	3	2	5	3	4	16	0	3	0	0	0	5	2 nd FG%	9-16	56.3%
5	Tynice Martin	G	37:38	5-15	0-4	3-4	1	3	4	3	3	13	4	2	4	0	0	8	3PT%	6 2-2	100.0%
30	Madisen Smith	G	30:23	3-8	0-2	2-4	0	1	1	2	4	8	4	4	1	0	0	6	FT%	3-4	75%
22	Blessing Ejiofor		19:15	0-0	0-0	3-4	3	8	11	5	2	3	0	0	0	1	0	14	3rd FG%	4-15	26.7%
3	Kirsten Deans		19:13	4-8	3-4	6-6	1	3	4	4	6	17	0	1	1	0	1	11	3PT9		0.0%
12	Esmery Martinez		18:55	1-3	0-0	0-0	3	4	7	2	0	2	1	1	1	0	0	-6	FT%	5-10	50%
24	Arleighshya McElroy		02:59	0-0	0-0	0-0	0	0	0	1	0	0	0	1	0	0	0	-5	4th FG%	8-16	50.0%
Tear	n					-	1	1	2			0		0		•			3PT9		28.6%
Tota	ls			26-64	4-16	15-24	17	29	46	25	22	71	9	14	7	5	3	6	FT%	4-6	66.7%
												_	Te	echn	ical	Fou	s::N	ONE	GM FG%	26-64	40.6%
																			3PT9	6 4-16	25.0%
																			FT%	15-24	62.5%

				FG	3P	FT	Re	bou	nds	Fo	uls	TP		то	~=	Blo	cks		Shooti	ng By P	eriod
NO.	Name		Min	M-A	M-A	M-A	OR	DR	TOT	PF	FD	IP	AS	10	51	BS	BA	+/-	1st FG%	6-15	40.0%
4	Jessika Carter	F	30:31	5-8	0-0	1-5	5	3	8	4	3	11	0	1	1	1	1	-5	3PT%	0-3	0.0%
5	Rickea Jackson	F	36:40	5-13	0-1	5-8	3	6	9	4	6	15	1	6	1	1	2	-7	FT%	0-3	0%
1	Myah Taylor	G	33:12	2-6	0-0	4-6	1	1	2	5	5	8	6	1	0	0	1	-1	2 nd FG%	7-15	46.7%
2	Andra Espinoza-Hunter	G	19:14	1-6	0-3	0-0	0	1	1	0	1	2	0	1	1	0	0	-5	3PT%	0-2	0.0%
24	Jordan Danberry	G	37:31	8-13	0-0	3-5	1	5	6	4	6	19	1	5	1	0	1	-2	FT%	2-2	100%
10	JaMya Mingo-Young		08:20	0-1	0-0	0-0	0	0	0	2	0	0	2	1	0	0	0	-8	3rd FG%	9-11	81.8%
55	Chloe Bibby		21:15	2-5	2-4	1-2	1	3	4	1	2	7	0	0	2	0	0	5	3PT%	2-2	100.0%
11	Xaria Wiggins		01:13	0-0	0-0	0-0	0	0	0	1	0	0	0	2	0	0	0	-4	FT%	7-14	50%
13	Promise Taylor		01:13	0-0	0-0	0-0	0	0	0	0	0	0	0	0	0	0	0	-4	4th FG%	2-14	14.3%
20	Yemiyah Morris		08:16	1-2	0-0	0-2	0	0	0	1	1	2	0	0	0	1	0	3	3PT%	0-1	0.0%
00	Jayla Hemingway		00:38	0-0	0-0	0-0	0	0	0	0	0	0	0	0	0	0	0	1	FT%	6-11	54.5%
3	Aliyah Matharu		01:57	0-1	0-0	1-2	0	0	0	0	1	1	0	0	0	0	0	-3	GM FG%	24-55	43.6%
Tear	n						1	3	4			0		0					3PT%	2-8	25.0%
Tota	ls			24-55	2-8	15-30	12	22	34	22	25	65	10	17	6	3	5	-6	FT%	15-30	50.0%

	wvu	MSU	Points from	wvii	MSU			_		^	
gest lead	10 (2 nd 1:10)	7 (3 rd 2:04)	Turnovers	26	12	Perio					
t Scorina Run	8(2 nd 2:48)	7(3 rd 8:34)	Paint	30	38		ısı	2na	3ra	4tn	TOT
	0(2 2.40)	,				wvu	13	23	13	22	71
d Changes	13	3	Second Chance	_	16		-	_			
es Tied	8		Fast Breaks	15	5	MSU	12	16	27	10	65
e with Lead	20:15	15:42	Bench	22	10	msu	12	10	21	10	65

^	A	M		4	и
G	Δ	W			- 1
U.	a.	ш	_	ш	ш

15/14 MISSISSIPPI ST. 64 LOUISIANA 48

DECEMBER 16, 2019 • LAFEYETTE, LA.



Mississippi State at Louisiana

Off 2nd Fast T/O Chance Break Bench 4 15 4 24 14 9 4 20

				FG	3P	FT	Re	bou	nds	Fo	uls			то		Blo	cks	+/-		Shootin	ng By Pe	eriod
NO.	Name		Min	M-A	M-A	M-A	OR	DR	тот	PF	FD	IP	AS	10	31	BS	BA	+/-	1 st F	G%	4-14	28.69
4	Jessika Carter	F	34:22	3-7	0-0	1-2	6	2	8	3	4	7	0	1	1	2	0	13	3	BPT%	0-4	0.09
5	Rickea Jackson	F	28:21	3-9	0-2	2-2	4	0	4	3	2	8	0	5	1	0	0	7	F	T%	4-4	1009
55	Chloe Bibby	F	27:29	4-11	1-5	0-0	2	10	12	2	0	9	1	1	0	0	0	12	2 nd I	G%	6-19	31.69
1	Myah Taylor	G	27:18	3-4	0-0	2-2	0	1	1	3	1	8	6	4	3	0	0	11	3	BPT%	1-8	12.59
24	Jordan Danberry	G	24:45	5-10	0-0	2-5	3	7	10	3	4	12	3	4	2	0	2	10		-T%	5-6	83.39
10	JaMya Mingo-Young		17:33	2-6	0-1	0-0	2	4	6	3	0	4	1	4	0	1	0	10	3rd I	G%	7-12	58.3
3	Aliyah Matharu		05:35	1-2	0-1	0-0	0	0	0	0	1	2	0	1	0	0	0	3		BPT%	1-1	100.0
11	Xaria Wiggins		05:30	0-1	0-0	0-0	0	0	0	1	0	0	0	1	0	0	0	0		-T%	1-2	509
20	Yemiyah Morris		05:08	1-2	0-0	0-0	1	0	1	1	0	2	0	1	0	1	0	3	₄th	G%	8-16	50.09
2	Andra Espinoza-Hunter		20:06	3-9	2-7	4-4	0	0	0	1	2	12	0	3	0	1	0	9	٠,	BPT%	1-3	33.3
00	Jayla Hemingway		03:23	0-0	0-0	0-0	0	0	0	1	0	0	0	0	1	0	0	2		T%	1-3	33.3
13	Promise Taylor		00:30	0-0	0-0	0-0	0	0	0	0	0	0	0	0	0	0	0	0	GM I	-G%	25-61	41.09
Tean	n						1	0	1			0		0						BPT%	3-16	18.89
Tota	ls			25-61	3-16	11-15	19	24	43	21	14	64	11	25	8	5	2	16		T%	11-15	73.39

														CCIII	iicai		11314	OIVE		Doud	Duii i i co	Julius. L., 0
Louis	iana - 48		Red	cord: 6-	3																	
				FG	3P	FT	Re	bou	nds	Fo	uls	TP	40	то	ст	Blo	cks	+/-		Shootii	ng By P	eriod
NO.	Name		Min	M-A	M-A	M-A	OR	DR	TOT	PF	FD	11-	AS	10	31	BS	BA	+/-	1 st	FG%	3-14	21.4%
1	Kimberly Burton	F	26:41	5-5	0-0	0-0	1	1	2	0	2	10	1	0	2	0	0	-5		3PT%	0-2	0.0%
35	Ty'Reona Doucet	С	25:40	1-6	0-0	1-2	1	4	5	1	2	3	0	2	1	2	2	-5		FT%	4-5	80%
2	Brandi Williams	G	25:40	1-8	0-3	2-2	0	1	1	2	1	4	2	4	2	0	1	-7	2 ^{nc}	FG%	4-13	30.8%
11	Skyler Goodwin	G	25:24	3-12	1-1	0-0	1	2	3	1	1	7	0	0	2	0	0	-5		3PT%	2-2	100.0%
13	Jasmine Thomas	G	19:14	0-4	0-1	4-4	1	0	1	0	3	4	2	3	2	0	0	-3		FT%	5-8	62.5%
10	Andrea Cournoyer		16:51	1-4	1-2	0-0	0	1	1	2	2	3	1	3	1	0	1	-13	3rd	FG%	5-14	35.7%
20	Caira Wren		12:21	1-1	0-0	1-2	1	3	4	1	1	3	0	3	0	0	0	-11	ľ	3PT%	0-2	0.0%
23	Kristen Daniels		13:19	0-0	0-0	4-6	1	0	1	1	3	4	1	0	0	0	0	-11		FT%	1-2	50%
4	Jomyra Mathis		13:41	1-3	0-0	1-3	0	1	1	4	4	3	3	3	1	0	0	-11	⊿ th	FG%	4-10	40.0%
15	Diamond Morrison		14:17	3-6	1-2	0-0	1	1	2	1	2	7	0	0	0	0	1	-9	7	3PT%	1-3	33.3%
00	Alexandria Goodly		02:54	0-2	0-0	0-0	0	0	0	0	0	0	0	1	0	0	0	0		FT%	3-4	75%
5	Makayia Hallmon		01:59		0-0	0-0	0	0	0	1	0	0	0	1	0	0	0	0	GN	IFG%	16-51	31.4%
25	Jazmyn Womack		01:59	0-0	0-0	0-0	0	1	1	0	0	0	0	0	0	0	0	0	1	3PT%	3-9	33.3%
Tear	n						4	4	8			0		0						FT%	13-19	68.4%
Tota	ls			16-51	3-9	13-19	11	19	30	15	21	48	10	20	11	2	5	-16	_	Dead	Ball Reb	ounds: 6. 0
							_			_						_		_				

Tecl	hnic	al Fo	uls:	Ben	ch 2 ⁿ	d3:2	

	MSU	LA									
			Points from	MSU	LA	Perio	nd h	v Pe	rind	Sco	rina
Biggest lead	18 (4th 1:42)	3 (2 nd 6:53)	Turnovers	19	14						TOT
Best Scoring Run	44/4th 4:49)	erand e-eav	Paint	34	16		151	ZIIU	3i u	4(11	101
	11(4" 1:42)	6(2 6:53)				MSU	12	18	16	10	64
Lead Changes	8	3	Second Chance	19	14	MSU	12	10	10	10	04
Times Tied	9		Fast Breaks	18	7	LA	40	15		40	48
Time with Lead	27:38	03:26	Bench	20	20	LA	10	15	11	12	46

GAME 12

USF 61 15/15 MISSISSIPPI ST. 86

> Min F 28:41 4-4 F 30:32 8-15

DECEMBER 19, 2019 • LAS VEGAS, NEV.

NC44

Official Basketball Box Score - Final South Fla. at Mississippi St.

South	i Fla 61		Re	cord: 7-	5																	
				FG	3P	FT	Re	bou	ınds	Fo	uls	ΤP	AC	то	ст	Blo	cks	+/-	Sh	nootin	ng By Pe	eriod
NO.	Name		Min	M-A	M-A	M-A	OR	DR	TOT	PF	FD	11	AS	10	31	BS	BA	+/-	1 st FG	1 %	5-14	35.7%
23	Tamara Henshaw	Т	31:19	3-3	0-0	0-0	4	6	10	1	0	6	0	4	2	1	0	-8	3P	T%	2-4	50.0%
31	Beatriz Jordao	C	15:21	3-6	0-0	0-0	0	0	0	1	3	6	0	0	1	1	0	3	FT	%	3-4	75%
0	Enna Pehadzic	G	17:39	1-7	1-4	2-2	1	3	4	0	3	5	0	2	0	0	0	-22	2 nd FC	3%	7-17	41.2%
-1	Maria Alvarez	G	32:50	4-10	4-8	0-0	0	6	6	3	1	12	6	3	1	0	0	-21	3P	т%	3-8	37.5%
5	Elena Tsineke	G	21:48	4-11	1-4	1-2	1	2	3	3	3	10	2	5	2	0	1	-18	FT	%	5-10	50%
21	Shae Leverett		24:39	1-1	0-0	1-4	1	2	3	5	2	3	0	2	1	0	0	-28	3rd FC	3%	6-15	40.0%
3	Sydni Harvey		17:17	2-8	1-2	3-4	1	1	2	3	4	8	1	5	1	0	2	-10	3P	т%	4-6	66.7%
12	Cristina Bermejo		08:41	0-0	0-0	0-0	1	0	1	1	2	0	1	2	0	0	0	-17	FT	7%	0-0	0%
22	Kristyna Brabencova		30:26	4-16	2-5	1-2	3	5	8	4	1	11	2	0	0	3	1	-4	4 th FC	3%	4-16	25.0%
Tear	n						4	2	6			0		1						т%	0-5	0.0%
Tota	ls			22-62	9-23	8-14	16	27	43	23	19	61	12	24	8	5	4	-25	FT		0-0	0%
								-	Techr	nica	l Fo	uls:	Coac	h 3 ^{rc}	1:25	Coa	ch 3	d _{1:25}	GM FC	3%	22-62	35.5%
																			3P	т%	9-23	39.1%
																			FT	%	8-14	57.1%

	FG	3P	FT	Re	bou	ınds	Fo	uls	TP	AS	то	СТ	Blo	cks	+/-	Shooti	ng By Pe	riod
ı	M-A	M-A	M-A	OR	DR	TOT	PF	FD	IP	AS	10	31	BS	BA	+/-	1st FG%	10-21	47.6%
1	4-4	0-0	7-8	4	2	6	4	6	15	0	2	0	1	0	17	3PT%	5-7	71.4%
2	8-15	0-1	1-2	4	6	10	3	1	17	1	3	2	1	0	19	FT%	4-5	80%
5	6-12	5-7	4-5	0	9	9	0	3	21	1	1	2	0	0	8	2 nd FG%	8-19	42.1%
9	1-7	0-0	0-2	0	0	0	2	2	2	2	3	5	0	1	24	3PT%	0-3	0.0%
1	4-8	0-0	4-5	0	2	2	2	4	12	5	1	4	2	1	16	FT%	2-2	100%
5	0-2	0-0	2-4	0	0	0	1	1	2	1	0	0	0	1	4	3rd FG%	5-13	38.5%
4	0-3	0-1	0-0	0	0	0	3	1	0	4	0	0	0	0	3	3PT%	0-1	0.0%
2	3-5	0-0	0-0	1	2	3	0	0	6	1	1	0	0	1	19	FT%	9-12	75%
5	1-2	0-0	0-0	0	2	2	1	0	2	0	0	0	0	0	9	4th FG%	7-12	58.3%
1	0-2	0-0	1-2	2	0	2	0	1	1	1	0	1	0	1	4	3PT%	0-0	0.0%
1	3-5	0-2	2-3	0	1	1	2	2	8	0	0	1	0	0	3	FT%	6-12	50%
4	0-0	0-0	0-0	0	0	0	1	0	0	0	0	0	0	0	-1	GM FG%	30-65	46.2%
				1	3	4			0		0					3PT%	5-11	45.5%
	30-65	5-11	21-31	12	27	39	19	21	86	16	11	15	4	5	25	FT%	21-31	67.7%

	USF	MSU	•									
			Points from	IISE	MSU	1 1	Di-		n-		٥	
	0 (48] 40-00)	or (4th o.47)	· omito mom	00.		11	Peric	o D	y Pe	rioa	500	ring
	0 (15-10:00)	25 (4" 0:17)	Turnovers	7	27	Ιſ		1et	2nd	3rd	4th	TOT
	nd	rd				1 1			2::0	5. 4		.0.
uII	10(2" 7:26)	13(3 rd 1:10)	Paint	18	38	Ш	IISE					







NO. Name

4 Jessika Carter

5 Rickea Jackson

55 Chloe Bibby

1 Myah Taylor

24 Jordan Danberry

24 Jordan Danberry

24 Jordan Danberry

10 JaMya Mingo-Young

11 Xaria Wigglins

20 Yemiyah Morris

00 Jayla Hemingway

3 Aliyah Matharu

13 Promise Taylor

Team



NC44

VIRGINIA 59 15/15 MISSISSIPPI ST. **72**

DECEMBER 21, 2019 • LAS VEGAS, NEV.

Official Basketball Box Score - Final Mississippi St. at Virginia 12/21/19 Cox Pavilion, Las Vegas 2019-20 Women's Basketbal

				FG	3P	FT	Re	bou	nds	Fo	uls	í			~-	Blo	cks	,	Shooti	ng By Pe	riod
NO.	Name		Min	M-A	M-A	M-A	OR	DR	тот	PF	FD	TP	AS	то	ST	BS	ВА	+/-	1st FG%	6-17	35.39
4	Jessika Carter	F	31:09	5-11	0-0	3-4	8	7	15	4	5	13	2	3	0	2	1	28	3PT%	5-9	55.6%
5	Rickea Jackson	F	27:36	7-15	1-3	2-2	3	2	5	1	3	17	0	2	0	0	0	10	FT%	3-3	100%
55	Chloe Bibby	F	31:47	3-11	1-8	1-1	1	5	6	1	1	8	3	1	1	0	0	12	2 nd FG%	8-16	50.09
1	Myah Taylor	G	33:30	2-5	0-1	1-3	0	0	0	0	4	5	8	0	2	0	1	11	3PT%	0-1	0.09
24	Jordan Danberry	G	23:43	5-8	0-0	0-0	0	4	4	4	0	10	2	4	1	0	0	11	FT%	4-7	57.1%
11	Xaria Wiggins		18:43	2-6	2-5	0-0	0	2	2	2	1	6	1	2	0	1	0	12	3rd FG%	8-16	50.0%
10	JaMya Mingo-Young		11:43	2-2	2-2	4-5	0	1	1	1	2	10	1	3	0	1	0	-2	3PT%	1-6	16.7%
2	Andra Espinoza-Hunter		07:26	0-0	0-0	1-2	0	0	0	0	2	1	0	0	0	0	0	4	FT%	2-3	66.7%
3	Aliyah Matharu		04:27	1-3	0-0	0-0	0	0	0	2	0	2	0	2	0	0	0	-1	4th FG%	5-13	38.5%
20	Yemiyah Morris		08:22	0-1	0-0	0-0	1	1	2	2	0	0	1	0	0	1	0	-15	3PT%	0-3	0.0%
00	Jayla Hemingway		01:34	0-0	0-0	0-0	0	1	1	1	0	0	0	0	0	0	0	-5	FT%	3-4	75%
Tear	n						1	2	3			0		0					GM FG%	27-62	43.5%
Tota	ls			27-62	6-19	12-17	14	25	39	18	18	72	18	17	4	5	2	13	3PT%	6-19	31.6%
							_			•			Tr	chn	ical	Foul	eN	ONE	FT%	12-17	70.6%

√irgii	nia - 59		Re	cord: 5-	6														
				FG	3P	FT	Re	ebou	nds	Fo	uls	TD	AS	τ0	СТ	Blo	cks	. ,	Г
NO.	Name		Min	M-A	M-A	M-A	OR	DR	TOT	PF	FD	IP	AS	10	31	BS	BA	+/-	12
1	Carole Miller	G	19:51	0-1	0-0	0-2	0	0	0	0	2	0	0	0	0	0	0	-17	
4	Dominique Toussaint	G	31:26	3-8	1-1	4-4	0	2	2	3	4	11	3	3	1	0	1	-2	
13	Jocelyn Willoughby	G	36:56	8-20	2-7	3-3	2	4	6	4	5	21	2	4	3	0	3	-11	2
14	Lisa Jablonowski	G	34:59	3-4	0-0	4-4	1	2	3	1	3	10	0	3	0	1	0	-7	
23	Amandine Toi	G	21:37	3-6	1-3	0-0	0	0	0	2	0	7	4	2	0	0	0	-6	
10	Shemera Williams		11:32	1-2	0-1	0-0	0	1	1	2	0	2	0	1	0	0	0	-19	31
21	Dani Lawson		17:50	1-4	0-0	0-0	0	4	4	3	1	2	1	2	0	0	1	1	ľ
15	Kylie Kornegay-Lucas		25:49	2-9	0-1	2-3	3	4	7	3	3	6	2	1	1	1	0	-4	
Tear	n						3	7	10			0		0		•			41
Tota	ls			21-54	4-13	13-16	9	24	33	18	18	59	12	16	5	2	5	-13	ľ
					•								To	echn	ical	Fou	ls::N	IONE	

| Shooting By Per | IF FG% | 4-12 | 3PT% | 2-5 | FT% | 2-4 | 3PT% | 0-0 | 4P FG% | 5-12 | 3PT% | 0-0 | 4P FG% | 5-12 | 3PT% | 0-0 | 4P FG% | 5-12 | 3PT% | 0-0 | 4P FG% | 5-12 | 3PT% | 0-0 | 4P FG% | 5-12 | 3PT% | 0-0 | 4P FG% | 5-12 | 3PT% | 0-13 | FT% | 13-16 | 1-12 | 1-12 | 1-12 | 1-12 | 1-12 | 1-12 | 1-12 | 1-12 | 1-12 | 1-12 | 1-12 | 1-12 | 1-12 | 1-12 | 1-12 | 1-12 | 1-12 | 1-12 | 1-12 | 1-12 | 1-12 | 1-12 | 1-12 | 1-12 | 1-12 | 1-12 | 1-12 | 1-12 | 1-12 | 1-12 | 1-12 | 1-12 | 1-12 | 1-12 | 1-12 | 1-12 | 1-12 | 1-12 | 1-12 | 1-12 | 1-12 | 1-12 | 1-12 | 1-12 | 1-12 | 1-12 | 1-12 | 1-12 | 1-12 | 1-12 | 1-12 | 1-12 | 1-12 | 1-12 | 1-12 | 1-12 | 1-12 | 1-12 | 1-12 | 1-12 | 1-12 | 1-12 | 1-12 | 1-12 | 1-12 | 1-12 | 1-12 | 1-12 | 1-12 | 1-12 | 1-12 | 1-12 | 1-12 | 1-12 | 1-12 | 1-12 | 1-12 | 1-12 | 1-12 | 1-12 | 1-12 | 1-12 | 1-12 | 1-12 | 1-12 | 1-12 | 1-12 | 1-12 | 1-12 | 1-12 | 1-12 | 1-12 | 1-12 | 1-12 | 1-12 | 1-12 | 1-12 | 1-12 | 1-12 | 1-12 | 1-12 | 1-12 | 1-12 | 1-12 | 1-12 | 1-12 | 1-12 | 1-12 | 1-12 | 1-12 | 1-12 | 1-12 | 1-12 | 1-12 | 1-12 | 1-12 | 1-12 | 1-12 | 1-12 | 1-12 | 1-12 | 1-12 | 1-12 | 1-12 | 1-12 | 1-12 | 1-12 | 1-12 | 1-12 | 1-12 | 1-12 | 1-12 | 1-12 | 1-12 | 1-12 | 1-12 | 1-12 | 1-12 | 1-12 | 1-12 | 1-12 | 1-12 | 1-12 | 1-12 | 1-12 | 1-12 | 1-12 | 1-12 | 1-12 | 1-12 | 1-12 | 1-12 | 1-12 | 1-12 | 1-12 | 1-12 | 1-12 | 1-12 | 1-12 | 1-12 | 1-12 | 1-12 | 1-12 | 1-12 | 1-12 | 1-12 | 1-12 | 1-12 | 1-12 | 1-12 | 1-12 | 1-12 | 1-12 | 1-12 | 1-12 | 1-12 | 1-12 | 1-12 | 1-12 | 1-12 | 1-12 | 1-12 | 1-12 | 1-12 | 1-12 | 1-12 | 1-12 | 1-12 | 1-12 | 1-12 | 1-12 | 1-12 | 1-12 | 1-12 | 1-12 | 1-12 | 1-12 | 1-12 | 1-12 | 1-12 | 1-12 | 1-12 | 1-12 | 1-12 | 1-12 | 1-12 | 1-12 | 1-12 | 1-12 | 1-12 | 1-12 | 1-12 | 1-12 | 1-12 | 1-12 | 1-12 | 1-12 | 1-12 | 1-12 | 1-12 | 1-12 | 1-12 | 1-12 | 1-12 | 1-12 | 1-12 | 1-12 | 1-12 | 1-12 | 1-12 | 1-12 | 1-12 | 1-12 | 1-12 | 1-12 | 1-12 | 1-12 | 1-12 | 1-12 | 1-12 | 1-12 | 1-12 | 1-12 | 1-12 | 1-12 | 1-12 | 1-12 | 1-12 | 1-12 | 1-12 | 1-12 | 1-12 | 1-12 | 1-12 | 1-12 53.89 40.09 509 41.79 0.09 09 29.49 0.09 909

	MSU	UVA									
			Points from	MSU	UVA	Perio	nd h	v Pe	rind	Sco	ring
Biggest lead	23 (3 rd 2:35)	3 (1 st 9:15)	Turnovers	11	9						TOT
Best Scoring Run	11(1st 2:46)	7(2 nd 8:32)	Paint	30	26	-	-	_	_	Ė	
Lead Changes	3		Second Chance	10	9	MSU	20	20	19	13	72
Times Tied	3		Fast Breaks	6	14	UVA	40	18	10	40	59
Time with Lead	35:17	02:14	Bench	19	10	UVA	12	18	-0	5	59

GAME 14

LITTLE ROCK 15/14 MISSISSIPPI ST.

DECEMBER 29, 2019 • STARKVILLE, MISS.

NC44

Official Basketball Box Score - Final Little Rock at Mississippi St. 12/29/19 Humphrey Colseum, Starkville 2019-20 Mississippi State Women's Basketbal

50

89

	Rock - 50			ord: 2-	3P	FT	D	hou	nds	Ea	uls					DIA	cks		Chooti	ng By Pe	oriod
										-	-	TP	AS	то	ST	-		+/-			
NO.	Name		Min	M-A	M-A	M-A	OR	DR	TOT	_	FD					BS	BA		1st FG%	5-14	35.7%
4	Kiana Anderson	F	22:03	0-3	0-0	2-4	1	6	7	2	3	2	0	2	0	1	1	-19	3PT%	0-0	0.0%
35	Teal Battle	F	35:45	6-9	0-0	4-8	1	2	3	4	5	16	0	1	2	0	0	-41	FT%	2-2	100%
5	Tori Lasker	G	01:36	0-2	0-0	0-0	0	0	0	0	0	0	0	1	0	0	1	-7	2 nd FG%	5-12	41.7%
12	Sydney Chastain	G	32:30	0-2	0-0	0-0	0	3	3	4	1	0	6	6	0	0	0	-29	3PT%	0-0	0.0%
23	Kyra Collier	G	39:52	4-11	0-1	8-10	1	5	6	2	5	16	3	2	1	0	0	-38	FT%	1-2	50%
25	Alayzha Knapp		27:33	5-13	0-1	0-0	0	0	0	2	1	10	0	2	0	0	1	-34	3rd FG%	6-14	42.9%
34	Angelique Francis		25:25	3-5	0-0	0-0	3	1	4	5	0	6	0	5	0	0	1	-8	3PT%	0-0	0.0%
1	Skyla Knight		80:80	0-4	0-2	0-0	1	0	1	2	1	0	1	2	0	0	0	-13	FT%	6-10	60%
2	Ky'lie Scott		07:08	0-1	0-0	0-0	1	0	1	2	0	0	0	1	1	0	0	-6	4th FG%	2-10	20.0%
Tear	n						3	1	4			0		1					3PT%	0-4	0.0%
Tota	ils			18-50	0-4	14-22	11	18	29	23	16	50	10	23	4	1	4	-39	FT%	5-8	62.5%
					•								Т	echn	ical	Fou	ls::N	ONE	GM FG%	18-50	36.0%
																			3PT%	0-4	0.0%

MISSI	SSIPPI St 89		nei	cora: 12																		
				FG	3P	FT	Re	bou	nds	Fo	uls	τ.	AS	τ0	СТ	Blo	cks	+/-	Sho	oting	By Pe	riod
NO.	Name		Min	M-A	M-A	M-A	OR	DR	TOT	PF	FD	IP	AS	10	31	BS	BA	+/-	1 st FG	6 6	-14	42.9%
4	Jessika Carter	F	19:43	4-6	0-0	3-4	7	7	14	1	2	11	0	3	0	0	0	20	3P1	% (0-1	0.0%
5	Rickea Jackson	F	22:26	7-11	0-0	0-0	3	2	5	3	0	14	2	1	1	0	0	15	FT9		6-8	75%
1	Myah Taylor	G	22:50	2-3	0-0	2-5	0	0	0	0	5	6	1	1	1	0	0	17	2 nd FG	6 8	-14	57.1%
11	Xaria Wiggins	G	15:43	1-6	0-1	1-2	0	0	0	1	2	3	0	5	0	2	1	15	3P1	%	1-3	33.3%
24	Jordan Danberry	G	26:57	5-7	0-0	5-6	0	2	2	2	3	15	3	0	4	0	0	23	FT9	6	2-4	50%
00	Jayla Hemingway		15:15	2-3	0-0	2-2	0	3	3	1	2	6	0	0	0	0	0	12	3rd FG	6 1	0-14	71.4%
20	Yemiyah Morris		14:00	2-2	0-0	0-0	0	3	3	3	0	4	0	1	0	1	0	13	3P1	%	1-2	50.0%
3	Aliyah Matharu		13:22	7-13	1-5	3-7	1	4	5	2	8	18	1	0	2	0	0	14	FT9	6	4-6	66.7%
2	Andra Espinoza-Hunter		14:04	1-3	1-2	0-0	0	0	0	2	0	3	1	0	1	0	0	17	4th FG	6 1	1-21	52.4%
	JaMya Mingo-Young		17:10	1-3	0-2	0-1	1	0	1	1	1	2	1	4	0	0	0	22	3P1	%	1-8	12.5%
13	Promise Taylor		07:46	1-1	0-0	0-0	1	1	2	0	0	2	1	0	0	1	0	11	FT9		4-9	44.4%
55	Chloe Bibby		10:44	2-5	1-4	0-0	1	2	3	0	0	5	0	0	0	0	0	16	GM FG	6 3	5-63	55.6%
Tean	n						1	1	2			0		0					3P1		-14	21.4%
Tota	ls			35-63	3-14	16-27	15	25	40	16	23	89	10	15	9	4	1	39	FT9	6 1	6-27	59.3%
													Τe	chn	ical	Foul	s::N	ONE	Di	ad Bal	l Rebo	unds: 5, 0

	LR	MSU									
			Points from	LR	MSU	Perio	nd h	v Do	riod	Sec	rina
Biggest lead	0 (1 st 10:00)	41 (4 th 1:43)	Turnovers	6	27						TOT
Best Scoring Run	4(3 rd 8:37)	13(4 th 5:35)	Paint	28	60		-	_		Ė	
Lead Changes)	Second Chance	2	17	LR	12	11	18	9	50
Times Tied)	Fast Breaks	11	21	MSU	40	19	25	07	89
Time with Lead	00:00	39:26	Bench	16	40	MSU	10	19	25	21	89

GAME 15

FLORIDA 47 15/14 MISSISSIPPI ST. 93

JANUARY 2, 2020 • STARKVILLE, MISS.



Official Basketball Box Score - Final Florida at Mississippi St.

FIOII	Ja - 47		ne	coru: 9-	5 (U-1)																
				FG	3P	FT	Re	bou	nds	Fo	uls	ΤP	۸.	то	ст	Blo	cks	+/-	Shooti	ng By Pe	eriod
NO.	Name		Min	M-A	M-A	M-A	OR	DR	TOT	PF	FD	11-	AS	10	31	BS	BA	+/-	1st FG%	5-14	35.7%
12	Zada Williams	F	17:34	1-6	0-0	2-4	4	2	6	3	2	4	0	1	1	0	1	-33	3PT%	0-1	0.0%
1	Kiara Smith	G	28:11	5-10	0-0	5-6	1	2	3	1	6	15	1	3	0	0	1	-37	FT%	2-3	66.7%
3	Lavender Briggs	G	35:11	6-16	1-2	2-4	1	2	3	1	2	15	2	1	0	0	1	-37	2 nd FG%	4-16	25.0%
14	Kristina Moore	G	24:28	2-10	2-7	1-2	2	2	4	2	3	7	0	8	1	1	- 1	-29	3PT%	2-5	40.0%
15	Nina Rickards	G	21:32	1-5	0-0	0-0	2	2	4	2	1	2	0	3	0	0	1	-40	FT%	2-5	40%
32	Ariel Johnson		17:37	0-4	0-1	0-2	0	0	0	2	2	0	2	3	1	0	1	-11	3rd FG%	4-12	33.3%
11	Emanuely de Oliveira		19:01	2-4	0-2	0-0	0	2	2	1	0	4	0	0	0	0	0	-3	3PT%	1-4	25.0%
44	Paige Robinson		14:46	0-0	0-0	0-0	1	2	3	1	2	0	0	1	2	1	0	-5	FT%	5-8	62.5%
22	Brylee Bartram		14:00	0-4	0-4	0-0	0	0	0	0	0	0	0	0	0	0	0	-27	4th FG%	4-17	23.5%
25	Faith Dut		07:40	0-0	0-0	0-2	1	2	3	2	1	0	0	1	0	1	0	-8	3PT%	0-6	0.0%
Tea	m						3	4	7			0		0					FT%	1-4	25%
Tota	nis			17-59	3-16	10-20	15	20	35	15	19	47	5	21	5	3	6	-46	GM FG%	17-59	28.8%
													Te	echn	ical	Fou	ls::N	ONE	3PT%	3-16	18.8%

FT% 10-20 50.0%

			\Box	FG	3P	FT	Re	bou	ınds	Fo	uls	ΤP	AS	τ0	ОТ.	Blo	cks		Shootin	ng By Pe	eriod
NO.	Name		Min	M-A	M-A	M-A	OR	DR	TOT	PF	FD	I۲	AS	10	51	BS	BA	+/-	1st FG%	13-18	72.2%
4	Jessika Carter	F	23:46	3-3	0-0	1-1	1	5	6	1	3	7	0	0	0	1	0	21	3PT%	0-2	0.0%
5	Rickea Jackson	F	22:28	9-11	2-2	0-0	2	5	7	2	0	20	3	4	0	0	0	32	FT%	1-1	100%
55	Chloe Bibby	F	26:39	5-10	3-7	0-0	3	7	10	1	0	13	2	0	2	0	0	20	2 nd FG%	10-18	55.6%
1	Myah Taylor	G	25:56	1-4	0-0	0-0	0	2	2	3	2	2	6	1	0	0	0	41	3PT%	3-3	100.0%
24	Jordan Danberry	G	25:22	10-11	0-0	1-2	1	0	1	2	2	21	8	3	4	0	1	41	FT%	5-6	83.3%
10	JaMya Mingo-Young		15:32	1-3	0-0	3-4	0	4	4	4	2	5	1	3	1	0	1	6	3rd FG%	9-13	69.29
11	Xaria Wiggins		11:13	1-3	0-0	2-2	0	1	1	1	1	4	1	0	0	1	0	30	3PT%	2-4	50.09
20	Yemiyah Morris		08:41	3-4	0-0	2-2	1	2	3	1	2	8	0	0	0	2	0	20	FT%	2-2	1009
00	Jayla Hemingway		09:30	0-2	0-0	0-0	0	2	2	2	0	0	2	0	0	0	0	4	4th FG%	5-15	33.39
2	Andra Espinoza-Hunter		10:39	1-2	1-2	0-0	0	1	1	0	0	3	0	0	1	0	0	2	3PT%	1-6	16.79
3	Aliyah Matharu		12:41	2-9	0-4	4-5	0	1	1	0	3	8	1	0	1	0	1	8	FT%	5-7	71.49
13	Promise Taylor		07:33	1-2	0-0	0-0	0	2	2	2	0	2	0	0	0	2	0	5	GM FG%	37-64	57.89
Tean	n	_					0	1	1			0		1					3PT%	6-15	40.0
Tota	de	-	$\overline{}$	37-64	6-15	13-16	8	33	41	19	15	93	24	12	9	6	3	46	ET%	12.16	91.0

•	UF	MSU	
Biggest lead	0 (1 st 10:00)	46 (4 th 1:57)	
Best Scoring Run	6(2 nd 1:57)	23(2 nd 5:36)	
Lead Changes)	
Times Tied)	
Time with Lead	00:00	39:44	

Points from	UF	MSU	Perio	d b	y Pei	riod	Sco	ring
Turnovers	7	26		1st	2nd	3rd	4th	TOT
Paint	24	50	UF				9	47
Second Chance	10	6	UF	12	12	14	9	4/
Fast Breaks	3	26	MSU	07	00	00	40	00
Bench	4	30	MSU	21	28	22	16	93

GAME 16

15/14 MISSISSIPPI ST. 73 **GEORGIA** 66

JANUARY 5, 2020 • ATHENS, GA.

NC44

Omcial Basketball Box Score - Final Mississippi St. at Georgia 01/05/20 Stegeman Coliseum, Athens 2019-20 Women's Basketball

sissippi St. NO. Name

4 Jessika Carter
5 Rickea Jackson
55 Chloe Bibby
1 Myah Taylor
24 Jordan Damberry
11 Xaria Wiggins
2 Andra Espinoza-Hunter
20 Yemiyah Morris
10 JaMya Mingo-Young
3 Aliyah Matharu
Team 1-2 0-1 5-7 0-1 1-2 0-0 2-2 0-0 5-8 2-2 3-4 0-2 0-0 0-0 0-1 0-0 0-0

3PT% FT% 0.0% FT% FT% FG% 3PT% FG% 3PT% FT% 6-17 35.3% 0.0% 71.4% 28.6% 100.0% 50% 61.5% 100.0% 72.7% 40.3% 33.3% 65.4% FT% 3PT% FT% M FG% 3PT% FT% 8-13 1-1 8-11 27-67 2-6 17-26

																		Dead	Ball Reb	ounds: 4,
Georg	jia - 66	Re	cord: 10	-5 (1-	1)															
			FG	3P	FT	Re	bou	nds	Fo	uls	TD	AS	то	ет	Blo	cks	+/-	Shoot	ing By P	eriod
NO.	Name	Min	M-A	M-A	M-A	OR	DR	TOT	PF	FD	11-	AS	10	31	BS	BA	+/-	1st FG%	5-12	41.7%
3	Stephanie Paul F	32:56	5-9	0-0	5-6	0	9	9	2	6	15	2	1	1	2	0	3	3PT%	2-2	100.0%
14	Jenna Staiti C	24:43	4-8	1-1	0-0	0	5	5	3	1	9	0	2	0	3	3	-5	FT%	1-2	50%
2	Gabby Connally G	31:22	4-12	0-0	3-3	0	1	1	4	3	11	4	5	1	0	0	-2	2 nd FG%	7-14	50.0%
11	Maya Caldwell G	20:40	2-2	0-0	0-0	1	1	2	5	1	4	1	1	1	1	0	-5	3PT%	0-0	0.0%
23	Que Morrison G	32:38	4-5	2-2	4-7	0	4	4	4	6	14	3	5	1	0	0	-7	FT%	3-6	50%
20	Jordan Isaacs	04:34	0-1	0-0	0-0	0	1	1	1	1	0	0	0	0	0	0	-6	3rd FG%	6-11	54.5%
35	Javyn Nicholson	11:13	1-1	0-0	0-0	0	3	3	0	0	2	1	2	0	0	0	-4	3PT%	0-0	0.0%
10	Caitlin Hose	17:32	1-2	0-0	0-0	0	1	1	3	1	2	2	0	0	0	0	2	FT%	5-5	100%
1	Chloe Chapman	16:33	1-5	0-0	1-2	0	3	3	2	1	3	2	3	1	0	1	-8	4th FG%	6-10	60.0%
22	Malury Bates	04:04	2-2	0-0	0-0	0	1	1	2	0	4	0	1	0	0	0	2	3PT%	1-1	100.0%
21	Shaniya Jones	01:15	0-0	0-0	0-0	0	0	0	1	0	0	0	0	0	0	0	-1	FT%	6-7	85.7%
12	Kaila Hubbard	02:30	0-0	0-0	2-2	0	0	0	1	1	2	0	0	0	0	0	-4	GM FG%	24-47	51.1%
Tear	n					2	2	4			0		3					3PT%	3-3	100.0%
Tota	Is		24-47	3-3	15-20	3	31	34	28	21	66	15	23	5	6	4	-7	FT%	15-20	75.09

	MSU	UGA									
			Points from	MSU	UGA	Perio	od b	v Pe	riod	Scc	orina
	10 (4 th 3:10)	3 (2 nd 2:16)	Turnovers	19	16						TOT
Best Scoring Run	8(4 th 7:57)	9(2 nd 2:16)	Paint	40	32					÷	
Lead Changes		7	Second Chance	11	0	MSU	17	17	14	25	73
Times Tied	1		Fast Breaks	14	12	UGA	40	17	47	40	66
Time with Lead	34:47	03:36	Bench	19	13	UGA	13	17	17	19	99









13/12 MISSISSIPPI ST. 79 MISSOURI 64

JANUARY 9, 2020 • COLUMBIA, MO.

Official Basketball Box Score -- Game Totals -- Final Statistics Mississippi State vs Mizzou 1/9/20 6 PM CT at Columbia, Mo. (Mizzou Arena)

Mississippi State 79 ● 15-2, 3-0 SEC

			Total	3-Ptr		Reb	oun	ds .							
##	Player		FG-FGA	FG-FGA	FT-FTA	Off	Def	Tot	PF	TP	Α	TO	Blk	Stl	Min
01	Taylor,Myah	*	2-3	0-0	0-0	0	3	3	2	4	2	2	0	3	22
04	Carter, Jessika	*	4-7	0-0	0-2	1	3	4	4	8	0	1	0	0	21
05	Jackson,Rickea	*	9-15	0-0	3-3	5	4	9	4	21	2	5	0	0	31
24	Danberry, Jordan	*	8-15	0-0	2-6	0	4	4	1	18	3	2	0	4	32
55	Bibby,Chloe	*	4-11	3-8	2-2	1	7	8	3	13	1	1	0	1	28
00	Hemingway,Jayla		0-1	0-0	0-0	0	0	0	0	0	0	0	0	0	5
02	Espinoza-Hunter,Andr		0-1	0-1	0-0	0	1	1	0	0	0	0	0	0	5
03	Matharu, Aliyah		0-1	0-1	1-2	0	0	0	0	1	0	0	0	1	3
10	Mingo-Young,JaMya		4-6	0-0	0-0	2	0	2	2	8	0	0	0	0	17
11	Wiggins,Xaria		0-3	0-1	0-0	0	0	0	2	0	1	0	0	1	17
13	Taylor,Promise		2-2	0-0	0-0	0	2	2	2	4	0	0	0	0	10
20	Morris,Yemiyah		1-5	0-0	0-0	1	0	1	1	2	0	1	0	0	9
	Team					3	1	4							
	Totals		34-70	3-11	8-15	13	25	38	21	79	9	12	0	10	200
1st	3FG %: 1-2 50.0%	1-15 2-5 1-5	60.0% 40.0% 20.0%	3rd: 7-20 0-3 4-6	35.0% 0.0% 66.7%	4th:	8-15 0-1 1-2		3.3% 0.0% 0.0%	Game:	34- 3-1 8-1	11 :	48.6% 27.3% 53.3%		Deadball ebounds 3

Mizzou 64 • 4-12, 1-2 SEC

			Total	3-Ptr		Reb	oun	ds							
##	Player		FG-FGA	FG-FGA	FT-FTA	Off	Def	Tot	PF	TP	Α	TO	Blk	Stl	Min
13	Schuchts, Hannah	*	2-4	1-2	0-0	0	6	6	3	5	0	2	2	0	28
22	Roundtree, Jordan	*	3-8	0-2	4-6	0	2	2	2	10	3	3	0	1	27
23	Smith, Amber	*	1-2	0-0	0-0	1	1	2	2	2	2	3	1	2	19
24	Chavis, Jordan	*	1-1	0-0	0-0	0	1	1	1	2	0	2	0	0	9
33	Blackwell, Aijha	*	4-12	0-3	1-4	2	4	6	4	9	5	7	1	0	28
10	Green, Nadia		2-4	0-0	5-8	2	1	3	3	9	1	2	0	3	23
11	Troup, Haley		5-7	4-5	0-0	0	2	2	1	14	0	2	0	0	29
12	Brown, Elle		0-0	0-0	0-0	0	1	1	0	0	0	0	0	0	9
43	Frank, Hayley		5-12	2-7	1-2	0	3	3	0	13	1	1	1	0	28
	Team					0	6	6				1			
	Totals		23-50	7-19	11-20	5	27	32	16	64	12	23	5	6	200
1st	- FG %: 3-9 33.3% 3FG %: 1-3 33.3% FT %: 4-8 50.0%	2nd: 5-11 0-2 1-2	45.5% 0.0% 50.0%	3rd: 8-18 3-9 1-2	44.4% 33.3% 50.0%	4th:	7-12 3-5 5-8	61	8.3% 0.0% 2.5%	Gam	e: 23- 7- 11-	19	46.0% 36.8% 55.0%		Deadball ebounds 6

Officials: Karen Preato, Kevin Pethel, Bill Larance Technical fouls: Mississippi State-None. Mizzou-None. Attendance: 3920

Score by periods	1st	2nd	3rd	4th	Total		In	Off	2nd	Fast	
Mississippi State	23	21	18	17	79	Points	Paint	T/O	Chance		Bench
Mizzou	11	11	20	22	64	MS MU-W	46 26	26 18	14 6	12 4	15 36

GAME 18

LSU 10/9 MISSISSIPPI ST.

JANUARY 16, 2020 • STARKVILLE, MISS.

NC44

Official Basketball Box Score - Fina LSU at Mississippi St.

60

64

LSU -	60		Red	ord: 13	4 (3-	2)															
				FG	3P	FT	Re	bou	nds	Fo	uls	ΤP	40	то	СТ	Blo	cks	+/-	Shooti	ng By P	eriod
NO.	Name		Min	M-A	M-A	M-A	OR	DR	TOT	PF	FD	IP	AS	10	31	BS	BA	+/-	1st FG%	8-15	53.3%
5	Ayana Mitchell	F	36:42	10-12	0-0	2-7	7	5	12	3	8	22	2	2	3	0	0	-5	3PT%	0-1	0.0%
24	Faustine Aifuwa	С	35:18	5-9	0-0	0-1	3	9	12	2	2	10	2	1	0	3	2	-7	FT%	0-4	0%
2	Tiara Young	G	23:06	2-6	0-0	0-4	1	1	2	5	2	4	1	4	2	0	0	-11	2 nd FG%	3-11	27.3%
3	Khayla Pointer	G	27:03	5-12	1-2	3-4	0	0	0	2	3	14	1	3	0	0	1	4	3PT%	0-2	0.0%
13	Jaelyn Richard-Harris	G	24:10	0-3	0-0	0-0	0	0	0	5	0	0	5	0	0	0	0	-13	FT%	0-2	0%
1	Jailin Cherry		20:01	3-6	0-1	0-0	1	2	3	0	1	6	0	1	1	2	0	-2	3rd FG%	10-15	66.7%
00	Awa Trasi		13:03	1-4	0-0	0-0	0	3	3	5	0	2	0	1	0	0	0	5	3PT%	0-0	0.0%
23	Karli Seay		15:27	1-2	0-0	0-0	0	1	1	1	2	2	1	3	0	0	0	14	FT%	0-2	0%
21	Domonique Davis		01:46	0-0	0-0	0-0	0	0	0	1	0	0	0	2	0	0	0	-2	₄th FG%	6-15	40.0%
12	Mercedes Brooks		03:24	0-2	0-1	0-0	0	1	1	0	0	0	0	0	0	0	0	-3	3PT%	1-1	100.0%
Tear	n						1	1	2			0		0					FT%	5-8	62.5%
Tota	ls			27-56	1-4	5-16	13	23	36	24	18	60	12	17	6	5	3	-4	GM FG%	27-56	48.2%
					•	•							1	echi	nical	Fou	ıls::N	IONE	3PT%	1-4	25.0%
																			FT%	5-16	31.3%

Dead Ball Rebou

Missi	ssippi St 64		Red	ord: 16-	2 (4-0	0)															
				FG	3P	FT	Re	ebou	ınds	Fo	uls	TP	A.C.	то	ст	Blo	cks	+/-	Shoot	ing By Pe	riod
NO.	Name		Min	M-A	M-A	M-A	OR	DR	TOT	PF	FD	11-	AS	10	31	BS	BA	+/-	1st FG%	10-16	62.5%
4	Jessika Carter	F	40:00	6-9	0-0	1-1	2	9	11	3	4	13	1	0	3	3	1	4	3PT%	0-1	0.0%
55	Chloe Bibby	F	11:31	1-3	0-1	0-0	0	1	1	2	0	2	0	1	0	0	0	2	FT%	0-0	0%
1	Myah Taylor	G	35:59	2-9	0-1	3-4	0	3	3	4	9	7	4	1	1	0	2	0	2 nd FG%	6-13	46.2%
2	Andra Espinoza-Hunter	G	37:17	5-9	0-2	0-3	0	0	0	0	3	10	1	2	0	0	1	2	3PT%	0-1	0.0%
24	Jordan Danberry	G	32:04	7-11	0-0	2-5	3	2	5	2	3	16	1	4	0	0	1	-3	FT%	2-6	33.3%
5	Rickea Jackson		28:32	3-9	0-0	2-4	3	0	3	3	4	8	1	4	2	0	0	3	3rd FG%	10-16	62.5%
10	JaMya Mingo-Young		04:01	1-2	0-0	0-0	0	1	1	1	0	2	2	0	0	0	0	4	3PT%	0-1	0.0%
11	Xaria Wiggins		02:40	0-0	0-0	0-0	0	0	0	1	0	0	0	1	0	0	0	1	FT%	1-4	25%
3	Aliyah Matharu		07:56	3-4	0-0	0-2	1	2	3	2	1	6	0	1	0	0	0	7	₄th FG%	2-11	18.2%
Tear	n						2	4	6			0		1					3PT%	0-1	0.0%
Tota	ls			28-56	0-4	8-19	11	22	33	18	24	64	10	15	6	3	5	4	FT%	5-9	55.6%
													Т	echr	nical	Fou	ls::N	ONE	GM FG%	28-56	50.0%
																			3PT%	0-4	0.0%
																				0.40	40.40

	LSU	MSU	Points from	1 011	MSU						
Biggest lead	0.4810.00	20 (3 rd 7:53)				Perio	od b	y Pe	riod	Sco	ring
			Turnovers	10	21		1st	2nd	3rd	4th	TOT
Best Scoring Run	9(4 th 7:57)	8(3 rd 7:53)	Paint	48	52		40				
ead Changes		3	Second Chance	14	6	LSU	16	6	20	18	60
Times Tied		6	Fast Breaks	6	13	MSU	00	14	21	^	64
ime with Lead	01:14	34:32	Bench	10	16	WISU	20	14	21	9	64
							_			_	

GAME 19

9/9 MISSISSIPPI ST. 79 1/2 SOUTH CAROLINA 81

JANUARY 20. 2020 • COLUMBIA. S.C.

Official Basketball Box Score -- Game Totals -- Final Statistics #9/9 Mississippi St vs #1/2 South Carolina 01/20/20 7 p.m. at Columbia, S.C./Colonial Life Arena

#9/9 Mississippi St 79 • 16-3 (4-1 SEC)

							,,,,,,,,,,,,,,,,,,,,,,,,,,,,,,,,,,,,,,,								
##	Player		FG-FGA	FG-FGA	FT-FTA	Off	Def	Tot	PF	TP	Α	TO	Blk	Stl	Min
05	Jackson,Rickea	f	6-14	0-1	4-6	0	5	5	0	16	0	4	0	1	39
55	Bibby,Chloe	f	3-8	1-2	0-0	1	8	9	1	7	0	1	0	1	33
04	Carter, Jessika	С	0-1	0-0	2-2	1	0	1	4	2	0	2	5	0	24
01	Taylor, Myah	g	1-3	0-0	0-0	0	1	1	2	2	4	0	0	1	21
24	Danberry, Jordan	g	8-17	0-0	0-0	1	3	4	5	16	1	2	0	2	31
02	Espinoza-Hunter, Andr		0-0	0-0	0-0	0	0	0	0	0	0	0	0	0	1
03	Matharu,Aliyah		4-8	2-2	0-0	0	0	0	1	10	0	1	0	2	8
10	Mingo-Young,JaMya		6-10	0-1	2-2	2	1	3	3	14	0	0	0	2	19
11	Wiggins,Xaria		3-4	0-0	2-2	2	1	3	0	8	0	0	0	0	8
13	Taylor,Promise		1-1	0-0	0-0	2	0	2	2	2	0	0	1	0	8
20	Morris,Yemiyah		1-1	0-0	0-0	2	1	3	3	2	0	0	0	0	8
	Team					1	3	4							
	Totals		33-67	3-6	10-12	12	23	35	21	79	5	10	6	9	200
1st		-20 -0 -6	60.0% 0.0% 83.3%	3rd: 10-18 2-3 1-2	55.6% 66.7% 50.0%	4th:	6-16 0-1 2-2		7.5% 0.0% 0.0%	Game	33- 3- 10-	6	49.3% 50.0% 83.3%		Deadball ebounds 0

#1/2 South Carolina 81 • 18-1 (6-0 SEC)

			Total	3-Ptr		Reb	ooun	ds							
##	Player		FG-FGA	FG-FGA	FT-FTA	Off	Def	Tot	PF	TP	Α	TO	Blk	Stl	Min
04	BOSTON, Aliyah	f	10-14	0-0	1-1	4	8	12	3	21	3	1	1	0	31
21	HERBERT HARRIGAN,	f	4-11	1-1	5-5	0	6	6	3	14	3	1	2	0	33
01	COOKE, Zia	g	5-14	2-6	1-1	2	4	6	3	13	2	1	1	1	32
12	BEAL, Brea	g	2-5	0-0	0-0	2	2	4	2	4	0	1	1	3	25
52	HARRIS, Tyasha	g	8-15	1-2	6-7	0	1	1	0	23	7	2	0	1	36
03	HENDERSON, Destanni		1-3	0-2	0-1	0	1	1	0	2	2	2	0	0	16
05	SAXTON, Victaria		0-1	0-0	0-0	0	0	0	0	0	0	1	2	0	12
15	AMIHERE, Laeticia		0-1	0-0	0-2	2	0	2	1	0	0	2	0	0	4
24	GRISSETT, LeLe		2-4	0-0	0-2	2	0	2	1	4	0	0	1	0	11
	Team					3	1	4							
	Totals		32-68	4-11	13-19	15	23	38	13	81	17	11	8	5	200
15		-15 -2 -9	46.7% 0.0% 77.8%	3rd: 8-18 1-4 2-3	44.4% 25.0% 66.7%	4th:	8-18 0-1 3-4		1.4% 0.0% 5.0%	Game	e: 32- 4-1 13-	11 3	17.1% 36.4% 58.4%		Deadball ebounds 4,1

Officials: Tina Napier, Cameron Inouye, Billy Smith Technical fouls: #9/9 Mississippi St-None. #1/2 South Carolina-None. Attendance: 13163

Score by periods	1st	2nd	3rd	4th	Total
#9/9 Mississippi St	13	29	23	14	79
#1/2 South Carolina	22	21	19	19	81

Last FG - MSU 4th-03:26, SC 4th-02:01. Largest lead - MSU by 9 4th-07:59, SC by 12 2nd-06:31. MSU led for 11:00. SC led for 26:28. Game was tied for 02:32

NO. Name
23 Koi Love
34 Mariella Fasoula
2 Chelsie Hall
3 Jordyn Cambridge
12 Demi Washington
30 LeaLea Carter
50 Kaylon Smith
33 Kirar Pearl

33 Kiara Pearl

Lead Changes Times Tied

Time with Lead

NCAL

MSU VANDY 16 (4th 0:43) 4 (3rd 1:02) Best Scoring Run 16(4th 0:43) 10(2nd 2:31)

05:35 32:37

FG 3P M-A M-A 7-14 2-2

2-6 1-8 1-5 0-0 1-7 1-2

2-4 4-4 4-4 0-0 3-4 0-0

Min F 34:24 F 33:19 G 31:05 G 29:42 G 09:58 29:42

Points from Turnovers Paint
Second Chance 7
Foot Breaks 9

GAME 20

9/9 MISSISSIPPI ST. 68 **VANDERBILT** 52

JANUARY 23. 2020 • NASHVILLE, TENN.

Official Basketball Box Score - Final Mississippi St. at Vanderbilt

sissippi St 68		Re	cord: 17	-3 (5-	1)																
			FG	3P	FT	Re	bou	nds	Fo	uls	TP	AS	τ0	СТ	Blo	cks			Shootii	ng By Pe	riod
). Name		Min	M-A	M-A	M-A	OR	DR	TOT	PF	FD	IP	AS	10	31	BS	BA	+/-	1 st	FG%	11-15	73.3%
Jessika Carter	F	32:19	8-9	0-0	6-7	4	3	7	3	6	22	0	2	2	3	0	23		3PT%	0-1	0.0%
Rickea Jackson	F	27:58	4-10	0-0	0-0	0	3	3	3	2	8	1	1	1	1	0	-1		FT%	2-2	100%
Chloe Bibby	F	18:00	0-0	0-0	0-0	0	0	0	4	0	0	1	0	1	0	0	20	2 ^{nc}	FG%	3-16	18.8%
Myah Taylor	G	30:03	1-4	0-0	4-4	0	1	1	3	3	6	4	2	3	0	0	25		3PT%	1-4	25.0%
Jordan Danberry	G	25:36	5-12	0-0	0-0	0	1	1	1	1	10	1	2	2	0	3	-2		FT%	0-2	0%
Xaria Wiggins		28:50	3-8	0-2	2-2	2	4	6	3	4	8	1	2	0	1	0	22	3rd	FG%	5-17	29.4%
) JaMya Mingo-Young		09:57	0-3	0-0	0-0	1	1	2	1	0	0	1	2	0	0	1	-9	Г	зрт%	0-2	0.0%
Andra Espinoza-Hunter		04:18	0-2	0-2	0-0	0	0	0	0	0	0	0	0	0	0	0	-7		FT%	5-6	83.3%
Yemiyah Morris		07:15	0-0	0-0	0-2	3	1	4	0	2	0	0	0	1	1	0	-7	4th	FG%	6-11	54.5%
Aliyah Matharu		14:22	4-9	1-3	5-6	1	3	4	1	4	14	0	1	4	0	2	18	1	3PT%	0-1	0.0%
) Jayla Hemingway		00:56	0-1	0-1	0-0	0	0	0	1	0	0	0	0	0	0	0	-2		FT%	10-11	90.9%
Promise Taylor		00:26	0-1	0-0	0-0	0	0	0	0	0	0	0	0	0	0	0	0	GM	IFG%	25-59	42.4%
am						2	2	4			0		2					1	3PT%	1-8	12.5%
tals			25-59	1-8	17-21	13	19	32	20	22	68	9	14	14	6	6	16	1	FT%	17-21	81.0%
					•							- 7.			F	N I	ONE	_	Deed	D-II D-b-	de. d. d

+/-		Shooti	ng By P	eriod
	1 st	FG%	4-10	40.0%
-14		3PT%	1-1	100.0%
-11		FT%	5-6	83.3%
-17	2 ^{nc}	FG%	4-15	26.7%
-1		зрт%	0-2	0.0%
-5		FT%	8-11	72.7%
-9	3 rd	FG%	7-14	50.0%
-6		зрт%	3-3	100.0%
-17		FT%	3-4	75%
	4 th	FG%	1-11	9.1%
-16		зрт%	0-2	0.0%
ONE		FT%	0-0	0%
	GN	IFG%	16-50	32.0%
		3PT%	4-8	50.0%
		FT%	16-21	76.2%

Dead Ball Rebounds: 2. 0

NDY	Period					
14		1st	2nd	3rd	4th	TOT
18	MSU	24	7	15	22	68
6 15	VANDY	14	16	20	2	52









Score tied - 5 times. Lead changed - 10 times.

NC44

OLE MISS 9/9 MISSISSIPPI ST.

JANUARY 26, 2020 • STARKVILLE, MISS.

39

80

Official Basketball Box Score - Final

Ole Miss at Mississippi St.

01/26/20 Humphrey Colseum, Starkville
2019-20 Mississippi State Women's Basketb

50.09 36.49

55.69

50.09 20.09

41.7% 60.0% 66.7% 47.7% 41.2% 61.1%

				FG	3P	FT	Re	bou	ınds	Fo	uls	ΤP		то	~=	Blo	cks		Г
NO.	Name		Min	M-A	M-A	M-A	OR	DR	TOT	PF	FD	IP	AS	10	SI	BS	ВА	+/-	15
13	Dominique Banks	F	24:09	2-2	0-0	1-2	1	6	7	4	4	5	0	2	0	1	0	-22	
2	Mimi Reid	G	38:04	2-8	0-1	2-2	0	5	5	3	4	6	2	7	1	0	2	-37	
20	Jayla Alexander	G	36:59	4-8	0-3	2-5	2	3	5	1	8	10	5	5	2	0	0	-33	2 ^r
21	Taylor Smith	G	24:55	1-7	0-1	1-2	1	3	4	2	3	3	0	2	1	0	1	-19	
31	Deja Cage	G	33:45	4-16	1-8	2-2	0	2	2	3	1	11	2	3	1	1	0	-38	
25	Bryn Parker		12:17	0-0	0-0	0-0	0	1	1	1	0	0	0	0	0	0	0	-23	31
32	Iyanla Kitchens		13:07	0-0	0-0	0-0	0	2	2	3	0	0	0	1	0	0	0	-20	ľ
44	Torri Lewis		08:44	1-2	1-2	0-0	0	0	0	1	0	3	0	1	0	0	0	-14	
11	Tootie Rankin		08:00	0-2	0-0	1-2	0	0	0	2	1	1	0	0	0	0	0	1	4t
Tear	n						1	1	2			0		2					ľ
Tota	ils			14-45	2-15	9-15	5	23	28	20	21	39	9	23	5	2	3	-41	11

FG%
3PT%
FG%
3PT%
FG%
3PT%
FG%
3PT%
FG%
3PT%
FG%
3PT%
FG%
3PT% 3-14 0-6 0-2 3-10 2-4 0-0 4-11 0-4 0-0 4-10 0-1 9-13 14-45 2-15 09 40.09 0.09 69.29 31.1%

				FG	3P	FT	Re	bou	nds	Fo	uls	ΤP	40	то	ет	Blo	cks	+/-	Shooti	ng By P
NO.	Name		Min	M-A	M-A	M-A	OR	DR	тот	PF	FD	IP	AS	10	31	BS	BA	+/-	1 st FG%	10-18
4	Jessika Carter	П	25:54	10-14	0-0	4-6	6	5	11	3	5	24	0	1	0	1	1	42	3PT%	3-4
55	Chloe Bibby	F	23:15	3-7	2-4	0-0	1	5	6	0	0	8	3	0	0	0	0	35	FT%	7-11
1	Myah Taylor	G	14:42	3-5	0-0	0-0	1	1	2	3	1	6	4	0	1	1	0	29	2 nd FG%	8-19
11	Xaria Wiggins	G	22:20	2-4	1-2	3-4	0	2	2	0	2	8	5	3	0	0	0	24	3PT%	0-3
24	Jordan Danberry	G	27:23	2-5	0-0	1-2	0	4	4	2	2	5	8	4	2	0	0	45	FT%	1-2
10	JaMya Mingo-Young		17:18	0-4	0-0	0-0	0	4	4	1	1	0	1	0	1	1	1	14	3rd FG%	8-16
3	Aliyah Matharu		14:06	4-8	3-7	0-1	1	0	1	4	2	11	0	2	1	0	0	0	3PT%	1-5
13	Promise Taylor		14:06	1-5	0-0	0-0	1	1	2	3	1	2	0	0	0	0	0	-1	FT%	1-2
2	Andra Espinoza-Hunter		10:44	1-4	0-1	0-0	0	2	2	3	0	2	0	1	0	0	0	-3	4th FG%	5-12
00	Jayla Hemingway		08:33	1-2	0-1	0-0	0	1	1	2	2	2	1	0	0	0	0	6	3PT%	3-5
5	Rickea Jackson		21:39	4-7	1-2	3-5	1	2	3	0	4	12	2	0	0	0	0	14	FT%	2-3
Tear	n						2	1	3			0		0					GM FG%	31-65
Tota	ls			31-65	7-17	11-18	13	28	41	21	20	80	24	11	5	3	2	41	3PT%	7-17
													-				s::N	0115	FT%	11-18

Points from	OM	MSU	Perio	od b	v Pe	riod	Sco	rina
Turnovers	2	27		1st	2nd	3rd	4th	TOT
Paint	18	40	ОМ	6	_			
Second Chance	2	10	ОМ	ь	8	8	17	39
Fast Breaks	2	9	MSU	20	47	40	45	00
Damak	4	00	MSU	30	17	18	15	80

GAME 22

AUBURN 73 9/8 MISSISSIPPI ST. 78

JANUARY 30, 2020 • STARKVILLE, MISS.

NC44

Official Basketball Box Score - Final **Auburn at Mississippi St.** 01/31/20 Humphrey Colseum, Starkville 2019-20 Mississippi State Women's Basketl

od 43.8

53.3% 50.0%

58.39 0.0%

Aubu	rn - 73	Re	cord: 7-	12 (1-7)															
			FG	3P	FT	Re	bou	nds	Fo	uls		AS		~-	Blo	cks		Shooti	ng By P	eriod
NO.	Name	Min	M-A	M-A	M-A	OR	DR	TOT	PF	FD	IP	AS	10	SI	BS	BA	+/-	1st FG%	5-10	50.0%
20	Unique Thompson F	36:41	7-12	0-0	7-8	4	7	11	3	8	21	2	4	2	1	0	3	3PT%	2-2	100.0%
24	Erin Howard F	19:49	1-4	0-2	0-0	2	2	4	1	0	2	2	3	1	0	0	0	FT%	3-5	60%
00	Daisa Alexander G	36:10	8-18	4-6	0-0	0	4	4	4	4	20	1	3	2	0	0	-5	2 nd FG%	10-17	58.8%
1	Robyn Benton G	31:10	5-10	1-2	3-4	1	1	2	3	2	14	1	5	6	0	0	0	3PT%	3-5	60.0%
13	Lauren Hansen G	19:07	1-2	1-1	0-0	0	1	1	2	0	3	2	2	1	0	0	-5	FT%	2-2	100%
10	Kiyae' White	21:31	1-1	0-0	1-2	1	4	5	4	1	3	0	2	1	1	0	-9	3rd FG%	5-10	50.0%
30	Morgan Robinson-Nwagwu	03:45	0-1	0-0	0-0	0	0	0	1	0	0	0	1	0	0	0	0	3PT%	1-2	50.0%
2	Sania Wells	20:53	3-6	0-1	2-4	1	2	3	3	4	8	1	1	0	0	0	0	FT%	2-2	100%
35	Natalie Kelly	02:04	0-0	0-0	0-0	0	0	0	0	0	0	0	0	0	0	0	-4	4th FG%	7-18	38.9%
3	Annie Hughes	08:50	1-1	0-0	0-0	0	0	0	0	0	2	0	1	0	0	0	-5	3PT%	0-3	0.0%
Tea	n					3	1	4			0		2					FT%	6-9	66.7%
Tota	ls		27-55	6-12	13-18	12	22	34	21	19	73	9	24	13	2	0	-5	GM FG%	27-55	49.1%
												Te	chn	ical	Fou	s::N	ONE	3PT%	6-12	50.0%
																		FT%	13-18	72.2%

WIIOOII	saippi St 10		rici	Julu. 18	-3 (1-	''															
				FG	3P	FT	Re	bou	nds	Fo	uls	TD	AS	τ0	ОТ.	Blo	cks		Shooti	ng By P	e
NO.	Name		Min	M-A	M-A	M-A	OR	DR	TOT	PF	FD	IP	AS	10	31	BS	BA	+/-	1st FG%	7-16	
4	Jessika Carter	F	28:15	5-7	0-0	3-5	2	1	3	5	5	13	0	1	1	0	0	7	3PT%	1-5	
55	Chloe Bibby	F	26:14	4-10	0-3	0-0	0	2	2	2	0	8	1	3	1	0	1	13	FT%	0-0	
1	Myah Taylor	G	26:42	0-1	0-1	2-4	0	1	1	3	7	2	2	4	4	0	0	10	2 nd FG%	8-15	
10	JaMya Mingo-Young	G	16:59	1-5	0-0	2-2	2	2	4	1	1	4	3	2	1	0	1	-4	3PT%	2-4	
11	Xaria Wiggins	G	11:29	1-2	0-1	0-0	0	1	1	0	1	2	3	1	0	0	0	1	FT%	0-0	
5	Rickea Jackson		31:51	10-14	0-0	2-2	1	3	4	1	2	22	0	3	1	0	0	2	3rd FG%	10-15	
24	Jordan Danberry		29:27	5-7	1-1	2-4	1	5	6	3	3	13	5	1	2	0	0	10	3PT%	0-0	
20	Yemiyah Morris		11:45	4-8	0-0	0-0	2	0	2	3	0	8	0	0	1	0	0	-2	FT%	7-9	
2	Andra Espinoza-Hunter		10:02	1-3	1-2	0-0	1	0	1	0	0	3	2	2	0	0	0	-4	4th FG%	7-12	
3	Aliyah Matharu		07:16	1-1	1-1	0-0	0	1	1	1	2	3	0	1	1	0	0	-8	3PT%	0-0	
Tean	n						0	2	2			0		0					FT%	4-8	
Tota	ls			32-58	3-9	11-17	9	18	27	19	21	78	16	18	12	0	2	5	GM FG%	32-58	
					•					_		•	T	echn	ical	Foul	s::N	ONE	3PT%	3-9	
													•						1		

AU MSU Points from AU	MSU	-		_		_	
		Perio	od b	y Pe	riod	Scc	ring
9 (3 rd 9:29) 9 (3 rd 0:12) Turnovers 21	24		1st	2nd	3rd	4th	TOT
Best Scoring Run 11(3rd 9:29) 10(3rd 0:12) Paint 34	48		-	_		-	_
Lead Changes 23 Second Chance 14	11	AU	15	25	13	20	73
Times Tied 12 Fast Breaks 14	16	MSU	15	10	27	10	78
Time with Lead 13:16 21:27 Bench 13	49	wiSU	13	10	21	10	18

GAME 23

Biggest lead

Lead Changes Times Tied

0 (1st 10:00) 46 (4th 1:29) Best Scoring Run 5(4th 7:05) 12(1st 7:11)

GEORGIA 53 8/8 MISSISSIPPI ST. 67

FEBRUARY 3, 2020 • STARKVILLE, MISS.

Georgia at Mississippi St.

Geor	jia - 53		Re	cord: 12	-10 (3-	5)															
				FG	3P	FT	Re	bou	nds	Fo	uls	ΤP	40	то	ет	Blo	cks	+/-	Shooti	ng By Pe	riod
NO.	Name		Min	M-A	M-A	M-A	OR	DR	TOT	PF	FD	IP	AS	10	31	BS	BA	+/-	1 st FG%	7-14	50.09
3	Stephanie Paul	F	21:08	2-2	0-0	0-0	1	1	2	4	2	4	0	2	0	1	0	-1	3PT%	1-3	33.3
14	Jenna Staiti	C	22:49	1-2	0-0	0-0	1	8	9	2	0	2	0	2	0	4	0	-16	FT%	0-1	0'
2	Gabby Connally	G	13:05	3-8	0-2	0-0	0	1	1	0	1	6	1	4	0	0	2	-5	2 nd FG%	3-15	20.0
11	Maya Caldwell	G	30:14	3-9	2-7	4-6	0	2	2	4	5	12	1	4	1	0	0	2	3PT%	2-5	40.0
23	Que Morrison	G	39:02	7-17	1-2	3-4	2	5	7	2	6	18	5	3	0	1	1	-16	FT%	2-2	100
20	Jordan Isaacs		07:40	0-0	0-0	0-0	1	3	4	1	0	0	0	0	0	0	0	-13	3rd FG%	5-8	62.5
10	Caitlin Hose		10:44	0-0	0-0	0-0	0	1	1	1	0	0	0	3	0	0	0	-14	3PT%	1-2	50.0
35	Javyn Nicholson		01:35	0-0	0-0	0-0	0	0	0	1	0	0	0	0	0	0	0	0	FT%	2-2	100
1	Chloe Chapman		15:01	0-2	0-1	0-0	0	0	0	3	0	0	0	2	0	0	0	0	4th FG%	5-10	50.0
12	Kaila Hubbard		11:12	1-1	0-0	0-0	0	1	1	0	0	2	0	0	0	0	0	0	3PT%	0-3	0.0
21	Shaniya Jones		11:54	1-3	1-1	2-2	0	0	0	0	1	5	0	2	1	0	0	-9	FT%	5-7	71.4
22	Malury Bates		15:36	2-3	0-0	0-0	0	4	4	2	1	4	1	1	0	2	0	2	GM FG%	20-47	42.6
Tear	n	•					2	2	4			0		2					3PT%	4-13	30.8
Tota	ls			20-47	4-13	9-12	7	28	35	20	16	53	8	25	2	8	3	-14	FT%	9-12	75.0
													Т	echr	nical	Fou	ls::N	IONE	Dead	Ball Rebo	ounds: 1

Missi	ssippi St 67		Red	ord: 20	-3 (8-	1)															
				FG	3P	FT	Re	bou	nds	Fo	uls	ТР	۸.	то	ет	Blo	cks	+/-	Shooti	ng By P	eriod
NO.	Name		Min	M-A	M-A	M-A	OR	DR	TOT	PF	FD	11-	AS	10	31	BS	BA	+/-	1st FG%	4-19	21.1%
4	Jessika Carter	F	30:06	6-13	0-0	3-6	5	6	11	2	5	15	0	2	1	0	3	15	3PT%	0-0	0.0%
5	Rickea Jackson	F	38:07	8-16	0-0	8-10	1	1	2	0	8	24	1	1	2	2	-1	22	FT%	3-4	75%
55	Chloe Bibby	F	17:11	3-9	1-3	2-2	0	1	1	1	1	9	0	0	1	0	1	7	2 nd FG%	7-18	38.9%
1	Myah Taylor	G	31:45	3-6	0-0	1-2	0	3	3	1	3	7	3	2	2	0	1	11	3PT%	1-3	33.3%
24	Jordan Danberry	G	27:44	1-6	0-0	0-0	1	2	3	3	2	2	5	0	5	1	1	16	FT%	8-12	66.7%
3	Aliyah Matharu		06:03	0-3	0-0	0-0	0	1	1	3	0	0	0	0	0	0	1	-6	3rd FG%	10-18	55.6%
10	JaMya Mingo-Young		12:29	1-3	0-0	0-0	0	2	2	2	0	2	1	1	1	0	0	3	3PT%	1-3	33.3%
11	Xaria Wiggins		22:49	2-4	1-2	0-0	0	1	1	4	0	5	2	2	2	0	0	11	FT%	1-2	50%
20	Yemiyah Morris		08:01	1-2	0-0	0-0	0	2	2	0	0	2	0	1	1	0	0	7	4th FG%	4-8	50.0%
2	Andra Espinoza-Hunter		01:59	0-1	0-1	0-0	0	0	0	0	0	0	0	0	0	0	0	0	3PT%	0-0	0.0%
00	Jayla Hemingway		01:53	0-0	0-0	1-2	0	0	0	0	1	1	0	0	0	0	0	-8	FT%	3-4	75%
13	Promise Taylor		01:53	0-0	0-0	0-0	0	0	0	0	0	0	0	0	0	0	0	-8	GM FG%	25-63	39.7%
Tean	n						4	2	6	1 -		0		0	1 -				3PT%	2-6	33.39
Tota	ls			25-63	2-6	15-22	11	21	32	16	20	67	12	9	15	3	8	14	FT%	15-22	68.2%

	UGA	MSU	Points from	UGA	MSII	Р
Biggest lead	6 (1st 5:56)	22 (4 th 1:54)	Turnovers	9	24	P
Best Scoring Run	7(4 th 0:12)	15(2 nd 5:49)		22	40	ıH
Lead Changes		1	Second Chance	4	10	U
Times Tied		0	Fast Breaks	8	17	м
Time with Lead	11:05	28:26	Bench	11	10	·

			Te	chn	ical	Fouls	:::I
SU	Perio	d b	y Pe	riod	Sco	ring	
24		1st	2nd	3rd	4th	TOT	
10	UGA	15	10	13	15	53	
17	MSU	11	23	22	11	67	

GAME 24

NC44

8/8 MISSISSIPPI ST. 23/25 TENNESSEE

72 55 FEBRUARY 6, 2020 • KNOXVILLE, TENN.

Mississippi State at Tennessee
02/06/20 Thompson-Boling Arena, Knoxville, Tenn.
2019-20 Women's Basketball

41.2% 40.0% 75% 36.8%

50.0% 50%

46.79 0.09 66.79 35.79 0.09 1009

0.09

42.99

75.0% 0%

Record: 21Min FG
M-A
F 15:39 4-5
F 24:05 5-18
F 24:57 6-12
G 27:18 1-2
G 31:52 5-13
20:54 2-2
07:46 0-4
12:42 0-3
17:35 2-4
03:27 0-0
03:45 1-2 3P M-A 0-0 0-0 1-5 0-0 NO. Name

4 Jessika Carter
5 Rickea Jackson
55 Chloe Bibby
1 Myah Taylor FG% 3PT% FT% d FG% 0-0 4-4 0-0 1-2 5 9 4 3 3PT% FT% 3PT% FT% 3PT% FT% WIFG% 3PT% FT% 24 Jordan Danberry20 Yemiyah Morris 0-0 0-0 0-2 0-0 2-3 0-0 1-1 1-2 7-8 2-2 0-0 0-0 0-0 1-4 4 6 0 2 Andra Espinoza-Hunter
 JaMya Mingo-Young 11 Xaria Wiggins 13 Promise Taylor Aliyah Mathar

FG%

FT%
d FG%
3PT%
FT%
d FG%
3PT%
FT%
h FG%

3PT% FT%

M FG% 3PT% FT%

6-14 3-4 0-1 21-58 3-9 10-15

TP AS TO ST Blocks FG 3P M-A M-A NO. Name

12 Rae Burrell
21 Lou Brown
20 Tamari Key 8-20 1-4 2-3 3-5 0-0 0-1 2-2 5-7 0-0 0-0 0-0 19:32 20 Tamari Key
13 Jazmine Massengill
25 Jordan Horston
11 Kasiyahna Kushkitua
15 Jaiden McCoy
10 Jessie Rennie
5 Kamera Harris G 38:26 G 37:21 21:51 11:18 10:24 4-10 3-10 3-8 0-1 0-0 0-2 7 23 4 6

	MSU	TENN									
			Points from	MSU	TENN	Perio	d b	v Per	iod	Sco	rina
Biggest lead	20 (4 th 1:30)	4 (1 st 2:40)	Turnovers	20	3						тот
Best Scoring Run	10(2 nd 1:37)	7(1st 2:40)	Paint	28	28						
Lead Changes	9		Second Chance	16	12	MSU	19	19	18	16	72
Times Tied	4		Fast Breaks	6	6	TENN					55
Time with Lead	30:31	07:10	Bench	23	6	IENN	21	9	10	15	55









16/16 TEXAS A&M 8/8 MISSISSIPPI ST. 57 69

FEBRUARY 9, 2020 • STARKVILLE, MISS.

Official Basketball Box Score - Final Texas A&M at Mississippi St.

lame l'dea Jones ciera Johnson aliyah Wilson	C	Min 39:23 22:03 40:00	FG M-A 6-8 2-5	3P M-A 0-0	FT M-A 4-6		DR	тот	Fo PF	FD	TP	AS	то	ST		CKS BA	+/-	Shootii	ng By Pe 5-13	riod 38.5%
l'dea Jones tiera Johnson aliyah Wilson	C	39:23 22:03	6-8	0-0		-			-			АЗ	10	31	BS	BA	+/-	1st FG%	5-13	20 50/
iera Johnson aliyah Wilson	C	22:03			4-6	3	40													30.376
aliyah Wilson	G		2-5	0.0			12	15	5	6	16	0	3	1	1	0	-10	3PT%	0-0	0.0%
		40.00		0-0	3-4	5	3	8	5	3	7	0	1	1	1	1	-17	FT%	1-2	50%
			6-16	0-2	0-0	0	6	6	0	0	12	2	0	2	0	0	-12	2 nd FG%	10-14	71.4%
hambria Washington	G	40:00	1-6	0-1	0-0	0	3	3	0	1	2	5	7	0	0	2	-12	3PT%	0-1	0.0%
ayla Wells	G	40:00	7-20	0-3	2-3	1	1	2	1	5	16	2	2	0	0	1	-12	FT%	6-7	85.7%
heah Rael-Whitsitt		01:55	0-0	0-0	0-0	0	0	0	0	0	0	0	1	0	0	0	-4	3rd FG%	5-16	31.3%
asmine Williams		16:39	1-2	0-1	2-2	0	1	1	3	1	4	0	2	1	0	0	7	3PT%	0-3	0.0%
						2	2	4			0		2					FT%	2-2	100%
			23-57	0-7	11-15	11	28	39	14	16	57	9	18	5	2	4	-12	4th FG%	3-14	21.4%
						•						T	echn	ical	Fou	ls::N	ONE	3PT%	0-3	0.0%
																		FT%	2-4	50%
																		GM FG%	23-57	40.4%
													.,,	100111	Toomiou	100mmour ou	Toolingal Foundation	Tooling Tools Tools		FT% 2-4

FT% 11-15 73.3%

0-2

7-17 0-4 0-1 7-16 2-4 1-2 43.8% 50.0% 50%

33.39

50% 60.0% 72.7% 44.4% 16.7% 68.8%

Aissi:	ssippi St 69		Re	cord: 22	2-3 (10-	1)													
				FG	3P	FT	Re	ebou	ınds	Fo	uls	TP	AS	то	ет	Blo	cks	+/-	S
NO.	Name		Min	M-A	M-A	M-A	OR	DR	TOT	PF	FD	11-	AS	10	31	BS	BA	+/-	1 st F
4	Jessika Carter	F	30:28	6-9	0-0	3-4	2	5	7	5	3	15	0	1	0	1	0	13	3
5	Rickea Jackson	F	37:47	9-22	0-1	3-6	5	5	10	3	4	21	0	2	1	0	1	16	F
55	Chloe Bibby	F	11:46	0-3	0-2	0-0	0	1	1	0	0	0	1	1	0	0	0	-1	2 nd F
1	Myah Taylor	G	33:02	7-9	0-0	2-2	0	2	2	2	2	16	6	0	3	0	0	22	3
24	Jordan Danberry	G	24:24	0-2	0-0	3-4	1	2	3	0	3	3	2	3	1	0	0	-3	F
20	Yemiyah Morris		09:32	1-2	0-0	0-0	0	5	5	0	1	2	0	1	0	1	0	-1	3rd F
11	Xaria Wiggins		25:25	2-9	2-6	0-0	1	3	4	3	0	6	1	2	1	2	0	17	3
10	JaMya Mingo-Young		06:58	2-3	0-1	0-0	0	1	-1	0	0	4	1	0	2	0	0	-10	F
2	Andra Espinoza-Hunter		05:02	0-1	0-0	0-0	0	0	0	1	0	0	1	1	0	0	1	-8	4th F
3	Aliyah Matharu		03:27	0-1	0-1	0-0	0	0	0	1	0	0	0	0	0	0	0	-2	3
00	Jayla Hemingway		12:09	1-2	0-1	0-0	0	0	0	1	1	2	0	0	0	0	0	17	F
Tean	1						0	-1	1			0		0					GM F
Tota	ls			28-63	2-12	11-16	9	25	34	16	14	69	12	11	8	4	2	12	3
							_			_			T	echn	ical	Fou	le:·N	ONE	F

9-15 0-2 8-11 28-63 2-12 11-16

	TAM	MSU	Points from	ТΔМ	MSU	Perio		n-		٥	
Biggest lead	12 (3rd 7:14)	12 (4th 0:36)	Turnovers		22	Perio					
	, ,	, ,	Turriovers	13			1st	2nd	3rd	4th	TOT
Best Scoring Run	10(2 nd 2:57)	11(4 ^{u1} 7:26)	Paint	32	44						
Lead Changes		5	Second Chance	12	10	TAM	11	26	12	8	57
Times Tied	1	1	Fast Breaks	14	14	MSU	12	14	17	00	69
Time with Lead	25:26	14:14	Bench	4	14	WISU	12	14	17	20	69

GAME 26

6/5 MISSISSIPPI ST. 62 18/19 KENTUCKY 73

FEBRUARY 16, 2020 • LEXINGTON, KY.

NCAA

Official Basketball Box Score - Final Mississippi St. at Kentucky

Mississippi St 62		Rec	ord: 22	4 (10	-2)															
			FG	3P	FT	Re	bou	nds	Fo	uls	TP	40	то	ОТ.	Blo	cks		Shooti	ng By Pe	riod
NO. Name		Min	M-A	M-A	M-A	OR	DR	TOT	PF	FD	IP	AS	10	31	BS	BA	+/-	1st FG%	4-18	22.2%
4 Jessika Carter	F	32:10	6-8	0-0	6-7	3	3	6	2	6	18	2	3	0	0	1	-9	3PT%	0-1	0.0%
5 Rickea Jackson	F	35:37	8-20	0-0	0-0	3	4	7	2	2	16	1	3	0	1	1	-5	FT%	1-2	50%
55 Chloe Bibby	F	20:41	1-4	1-2	0-0	2	2	4	0	1	3	0	0	0	0	1	-15	2 nd FG%	9-18	50.0%
1 Myah Taylor	G	25:22	1-7	0-0	0-0	0	2	2	2	1	2	9	3	2	0	0	0	3PT%	2-4	50.0%
24 Jordan Danberry	G	12:55	3-6	0-0	0-0	1	1	2	3	1	6	1	2	0	0	0	0	FT%	3-4	75%
10 JaMya Mingo-Young		11:40	0-2	0-0	0-0	0	2	2	4	2	0	1	2	0	1	0	-6	3rd FG%	3-8	37.5%
3 Aliyah Matharu		08:51	2-6	0-1	0-0	1	3	4	1	0	4	0	1	0	0	1	-11	3PT%	0-0	0.0%
11 Xaria Wiggins		10:34	0-2	0-0	0-0	0	0	0	1	0	0	0	2	0	1	0	-12	FT%	3-3	100%
00 Jayla Hemingway		17:06	0-2	0-0	1-2	1	2	3	4	2	1	2	0	0	0	0	0	4th FG%	9-21	42.9%
2 Andra Espinoza-Hunter		17:14	4-8	2-6	2-2	1	3	4	0	1	12	0	0	0	0	0	4	3PT%	1-4	25.0%
20 Yemiyah Morris		07:50	0-0	0-0	0-2	0	2	2	1	1	0	0	1	0	1	0	-1	FT%	2-4	50%
Team							0	0			0		0					GM FG%	25-65	38.5%
Totals 25-65 3-9 9-1						12	24	36	21	17	62	16	17	2	4	4	-11	3PT%	3-9	33.3%
	_					То	obnie	aal E	aula	·Coo	oh 1	st2-24	FT%	9-13	69.2%					

35.3% 28.6% 83.3% 38.9% 25.0% 50% 52.9% 42.9%

Kentucky - 73 Record: 19-5 (8-4) FG 3P FT Rebounds Fouls Blocks Si																				
				FG	3P	FT	Re	bou	ınds	Fo	uls	TP	AS	τ0	СТ	Blo	cks	+/-	Shootii	ng By Pe
NO.	Name		Min	M-A	M-A	M-A	OR	DR	TOT	PF	FD	11-	АЗ	10	31	BS	BA	+/-	1 st FG%	6-17
3	KeKe McKinney	F	31:15	0-1	0-0	0-0	1	1	2	1	1	0	4	0	0	1	0	17	3PT%	2-7
21	Ogechi Anyagaligbo	F	15:34	2-3	0-0	0-0	1	2	3	2	0	4	0	1	1	0	0	3	FT%	5-6
1	Sabrina Haines	G	23:02	1-7	1-5	0-0	1	2	3	2	1	3	0	1	3	1	0	3	2 nd FG%	7-18
10	Rhyne Howard	G	36:24	10-22	3-9	3-4	3	7	10	3	8	26	2	4	2	1	2	14	3PT%	1-4
32	Jaida Roper	G	23:18	3-8	1-2	7-8	1	1	2	1	6	14	5	5	0	0	1	-3	FT%	1-2
15	Chasity Patterson		18:59	6-11	0-2	3-4	1	2	3	1	2	15	1	2	0	0	1	6	3rd FG%	9-17
14	Tatyana Wyatt		21:05	4-6	0-1	0-0	0	6	6	3	1	8	0	0	0	1	0	15	3PT%	3-7
12	Amanda Paschal		18:17	1-4	1-1	0-0	0	1	1	3	1	3	0	1	0	0	0	13	FT%	1-2
5	Blair Green		08:59	0-0	0-0	0-0	0	1	1	1	0	0	0	0	0	0	0	-8	₄th FG%	5-10
44	Nae Nae Cole		03:07	0-0	0-0	0-0	0	0	0	0	0	0	0	0	0	0	0	-5	3PT%	0-2
Team								3	4			0		1					FT%	6-6
Tota	Totals 27-62 6-20 13-1							26	35	17	20	73	12	15	6	4	4	11	GM FG%	27-62
								Te	echn	ical	Foul	s::N	ONE	3PT%	6-20					

	MSU	UK	Points fro
Biggest lead	6 (1 st 8:33)	20 (4 th 9:18)	Turnover
Best Scoring Run	6(1st 8:33)	12(1st 3:24)	Paint
Lead Changes		1	Second C
Times Tied		1	Fast Brea
Time with Lead	03:31	36:21	Bench

its from	MSU	UK	Perio	d b	y Pe	riod	Scc	ring
novers	14	20		1st	2nd	3rd	4th	TOT
ıt	38	24	MSU	۰		٠		
ond Chance	13	7	MSU	9	23	9	21	62
Breaks	4	7	UK	10	16	22	16	70
ch	17	26	UK	19	10	~~	10	13

	/A	W	т.	ம	L,
	Α	IVI		_/	- 1
L.V.	/=\	М		4	7/

9/9 MISSISSIPPI ST. **AUBURN**

92 [OT] 85

FEBRUARY 19, 2020 . AUBURN, ALA.

Official Basketball Box Score - Final Mississippi St. at Auburn 02/20/20 Auburn Arena, Auburn, Ala. Auburn vs. Mississippi State

			FG	3P	FT	Rebounds Fe		Fo	uls					Blo	cks			
NO.	Name	Min	M-A	M-A	M-A	OR	DR	тот	PF	FD	TP	AS	то	ST	BS	BA	+/-	1 St
4	Jessika Carter	F 41:03	7-14	0-0	3-4	3	7	10	4	2	17	0	3	3	2	1	10	
5	Rickea Jackson	F 45:00	14-22	1-2	5-6	4	3	7	2	4	34	3	6	0	0	0	7	
55	Chloe Bibby	F 21:12	2-5	0-2	2-2	0	1	1	0	1	6	0	0	1	0	0	-6	2 ^{ne}
1	Myah Taylor (3 29:15	3-5	0-0	1-2	0	1	-1	5	3	7	6	5	3	0	0	9	
24	Jordan Danberry (3 29:04	4-7	0-0	1-2	0	5	5	5	2	9	2	3	1	1	2	13	
20	Yemiyah Morris	03:57	1-1	0-0	1-2	1	0	-1	0	1	3	0	0	0	0	0	-3	3 rd
2	Andra Espinoza-Hunter	12:12	0-3	0-3	0-0	0	1	1	2	0	0	1	0	0	0	1	1	l I
3	Aliyah Matharu	01:41	0-0	0-0	0-0	0	0	0	2	0	0	0	0	0	0	0	-2	
10	JaMya Mingo-Young	15:45	3-3	0-0	4-4	1	4	5	1	4	10	1	1	2	0	0	-2	4th
00	Jayla Hemingway	02:26	0-2	0-1	0-0	0	0	0	1	0	0	0	1	0	0	0	-4	1
11	Xaria Wiggins	2-3	2-3	0-0	0	2	2	1	0	6	0	2	0	2	0	12		
Tear	n		2	3	5			0		0					:0			
Tota	ls		36-65	3-11	17-22	11	27	38	23	17	92	13	21	10	5	4	7	
	Technical Fouls::NONE																	

8-9 2-2 12-12 6-6 0-0 0-2 0-0 0-0

Record: 23-4 (11-2)

Shooti	ing By Pe	riod
1 st FG%	9-16	56.3%
3PT%	0-1	0.0%
FT%	1-2	50%
2 nd FG%	5-16	31.3%
3PT%	1-6	16.7%
FT%	5-5	100%
3rd FG%	10-13	76.9%
3PT%	0-1	0.0%
FT%	2-3	66.7%
4th FG%	8-14	57.1%
3PT%	2-3	66.7%
FT%	4-6	66.7%
:OTFG%	4-6	66.7%
3PT%	0-0	0.0%
FT%	5-6	83.3%
GM FG%	36-65	
2DT%	2 11	27 20/

3PT% 3-11 27.3% FT% 17-22 77.3%

			1 1 /0	17-22	11.5
			Dead	Ball Rebo	ounds: 4
ks	+/-		Shooti	ng By Pe	eriod
ВА	+/-	1 st	FG%	8-12	66.7
1	1		3PT%	1-2	50.0
0	-15		FT%	6-6	100
0	-3	2 nd	FG%	6-15	40.0
3	-3		3PT%	4-6	66.7
0	-15		FT%	7-7	100
0	0	3 rd	FG%	6-13	46.2
1	8	Ш	3PT%	4-5	80.0
0	-4		FT%	0-2	0'
0	-4	4 th	FG%	2-7	28.69
		H	3PT%	0-3	0.0
5	-7		FT%	13-14	92.9
::N	ONE	:ОТ	FG%	2-9	22.2
		- 1	3PT%	0.3	0.0

	3F	1%	1-2	50.0%
5	FI	1%	6-6	100%
	2 nd F	3%	6-15	40.0%
	3F	PT%	4-6	66.7%
5	F	Γ%	7-7	100%
	3 rd F0	3%	6-13	46.2%
	3F	PT%	4-5	80.0%
	FI	Г%	0-2	0%
4	4 th F	3%	2-7	28.6%
	3F	PT%	0-3	0.0%
	F	Γ%	13-14	92.9%
Ε	:OTF	3%	2-9	22.2%
	3F	PT%	0-3	0.0%
	FI	Г%	2-2	100%
	GM F	3%	24-56	
	3F	PT%	9-19	
	FI	Г%	28-31	90.3%

n	Peri	od	by P	erio	d Sc	oring	,
╛		1st	TOT				
	MSU	19	16	22	22	13	92
4	Auburn	23	23	16	17	6	85

GAME 28

NC44

ALABAMA 9/9 MISSISSIPPI ST. 66 64

FEBRUARY 23, 2020 • STARKVILLE, MISS.

Alabama at Mississippi St.
02/23/20 Humphrey Coliseum, Starkville
2019-20 Mississippi State Women's Baskett

0.0% 85.7% 43.8% 0-3 0-1

0.0% 0% 33.3% 0.0% 62.5% 46.4% 12.5% 68.8% 0-1 4-12 0-0 5-8 26-56 1-8 11-16

AIBDE	IIIIa - 00	ne	cora: 16	-11 (0-	0)															
			FG	3P	FT	T Rebounds			Fo	uls	тп	۸.	то	ет	Blo	cks	+/-	Shooti	ng By P	eriod
NO.	Name	Min	M-A	M-A	M-A	OR	DR	TOT	PF	FD	11-	AS	10	31	BS	BA	+/-	1st FG%	2-10	20.0%
22	Ariyah Copeland F	19:02	1-6	0-0	0-0	0	1	1	1	0	2	0	0	0	0	2	5	3PT%	1-3	33.3%
24	De'Sha Benjamin F	06:38	0-0	0-0	0-0	1	0	1	0	0	0	1	1	0	0	0	-3	FT%	6-6	100%
40	Jasmine Walker F	36:46	8-16	4-7	0-0	1	3	4	2	1	20	1	4	4	1	0	4	2 nd FG%	6-13	46.2%
1	Megan Abrams G	23:01	4-6	0-0	0-2	1	2	3	1	1	8	0	3	0	0	1	5	3PT%	3-5	60.0%
3	Jordan Lewis G	35:13	5-13	3-3	4-5	0	4	4	2	5	17	3	2	2	0	1	3	FT%	1-2	50%
2	Amber Richardson	02:21	0-1	0-0	0-0	0	0	0	0	1	0	0	0	0	0	0	-2	3rd FG%	7-15	46.7%
4	Cierra Johnson	31:13	2-3	1-1	5-6	3	5	8	3	6	10	8	2	2	1	0	1	3PT%	3-4	75.0%
25	Ashley Knight	20:58	1-3	0-0	0-0	1	5	6	5	1	2	0	1	0	1	1	-3	FT%	1-3	33.3%
23	Brittany Davis	08:52	1-3	0-2	0-0	0	0	0	1	0	2	0	2	0	0	0	-6	4th FG%	8-15	53.3%
5	Hannah Barber	11:34	1-1	1-1	2-2	0	0	0	0	1	5	1	0	0	0	0	8	3PT%	2-2	100.0%
11	Destiny Rice	03:04	0-1	0-0	0-0	0	0	0	0	0	0	0	0	0	0	1	0	FT%	3-4	75%
12	Allie Craig Cruce	01:18	0-0	0-0	0-0	0	0	0	0	0	0	0	0	0	0	0	-2	GM FG%	23-53	43.4%
Team							3	4			0		0					3PT%	9-14	64.3%
Tota	ils	11-15	8	23	31	15	16	66	14	15	8	3	6	2	FT%	11-15	73.3%			
															Dead	Ball Reb	ounds: 2, 0			

Missi	ssippi St 64	-3)																		
				FG	3P	FT	Re	bou	nds	Fo	uls	TD	AS	τ0	СТ	Blo	cks	. ,	Shootii	n
NO.	Name		Min	M-A	M-A	M-A	OR	DR	TOT	PF	FD	IP	AS	10	31	BS	BA	+/-	1st FG%	
4	Jessika Carter	F	37:44	8-12	0-0	2-2	2	10	12	2	2	18	1	3	2	3	1	-3	3PT%	
5	Rickea Jackson	F	36:14	7-13	0-0	1-2	1	3	4	2	1	15	2	1	1	1	1	1	FT%	
55	Chloe Bibby	F	30:16	3-7	1-4	0-0	2	5	7	0	1	7	0	1	1	0	0	2	2 nd FG%	
1	Myah Taylor	G	28:06	2-6	0-0	0-0	1	0	1	4	2	4	6	2	1	1	0	-5	3PT%	
24	Jordan Danberry	G	26:54	4-9	0-0	1-3	0	1	1	3	4	9	2	1	2	0	0	-2	FT%	
11	Xaria Wiggins		24:05	2-6	0-3	5-5	1	1	2	3	3	9	1	0	3	0	1	2	3rd FG%	
10	JaMya Mingo-Young		08:03	0-1	0-0	0-0	1	0	1	1	0	0	1	2	0	0	0	-2	3PT%	
20	Yemiyah Morris		02:16	0-0	0-0	1-2	0	1	1	0	1	1	0	1	0	1	0	1	FT%	
2	Andra Espinoza-Hunter		02:19	0-0	0-0	1-2	1	0	1	1	1	1	0	1	0	0	0	0	4th FG%	
3	Aliyah Matharu		04:03	0-2	0-1	0-0	0	0	0	0	0	0	0	0	0	0	0	-4	3PT%	
Tea	n						0	3	3			0		1					FT%	
Tota	ls			26-56	1-8	11-16	9	24	33	16	15	64	13	13	10	6	3	-2	GM FG%	
													T	echr	ical	Foul	ls::N	ONE	3PT%	
													-						FT%	

Points from	UA	MSU	Perio	od b	y Pe	riod	Sco	ring
Turnovers	14	19		1st	2nd	3rd	4th	TOT
Paint	28	38					-	
Second Chance	15	6	UA	11	16	18	21	66
Fast Breaks	6	20	MSU					
Bench	19	11	MSU	19	18	14	13	64

	MSU	Auburn
Biggest lead	7 (1 ^{st OT} 0:13)	14 (3 rd 3:40)
Best Scoring Run	8(4 th 8:55)	8(2 nd 0:52)
Lead Changes	9	
Times Tied	5	
Time with Lead	14:17	28:00

NO. Name
20 Unique Thompson
24 Erin Howard
00 Daisa Alexander
1 Robyn Benton
13 Lauren Hansen
10 Kiyae' White
2 Sania Wells
30 Morgan Robinson-1
3 Annie Huches

3 Annie Hughes

٠	Points from	MSU	Auburn	
	Turnovers	23	20	
	Paint	56	22	-
	Second Chance	18	6	N
	Fast Breaks	13	19	Αu
	Bench	19	5	Au

24-56 9-19 28-31 7 19 26 17 23 85 16 22 15 4

Technical Fou





Lead Changes



UA MSU 5 (1st 8:06) 13 (2nd 5:39)

Best Scoring Run 11(4th 5:26) 11(4th 8:41)

Time with Lead 03:49 34:30

MISSISSIPPI STATE WOMEN'S BASKETBALL

GAME 29

ARKANSAS 83 10/9 MISSISSIPPI ST. 92

FEBRUARY 27, 2020 • STARKVILLE, MISS.

Official Basketball Box Score - Final **Arkansas at Mississippi St.** 02/27/20 Humphrey Colseum, Starkville 2019-20 Women's Basketbal

Arka	nsas - 83	Re	ecord: 2	1-7 (9-6)																	
			FG	3P	FT	Re	ebou	nds	Fo	uls	TP	AS	τ0	СТ	Blo	cks	+/-		Shooti	ng By Pe	riod
NO.	Name	Min	M-A	M-A	M-A	OR	DR	тот	PF	FD	IP	AS	10	31	BS	ВА	+/-	1 st	FG%	11-20	55.
24	Taylah Thomas F	24:11	2-4	1-2	2-2	1	3	4	2	2	7	2	2	0	0	1	1	ĺ	3PT%	3-6	50.
2	Alexis Tolefree G	35:10	10-18	4-10	6-6	2	6	8	3	3	30	0	3	4	1	1	-8		FT%	1-2	5
23	Amber Ramirez G	34:19	6-10	6-10	0-0	0	2	2	0	0	18	1	1	0	0	0	-4	2 ^{nc}	FG%	7-18	38.
33	Chelsea Dungee G	31:59	1-13	0-4	2-4	0	3	3	1	2	4	0	1	1	0	2	-10		3PT%	3-7	42.
43	Makayla Daniels G	21:12	4-9	0-2	1-1	0	2	2	3	3	9	5	2	4	0	0	-11		FT%	0-0	
00	A'Tyanna Gaulden	18:48	5-8	0-0	1-2	0	1	1	2	2	11	2	3	1	0	0	2	3 rd	FG%	5-14	35.
10	Kiara Williams	15:49	2-2	0-0	0-0	2	1	3	1	1	4	0	0	0	1	0	-10	1	3PT%	3-8	37.
52	Rokia Doumbia	18:32	0-0	0-0	0-0	0	0	0	2	0	0	2	1	0	0	0	-5		FT%	2-4	. 5
Tea	m					0	2	2			0		0					4th	FG%	7-12	58.
Tota	als		30-64	11-28	12-15	5	20	25	14	13	83	12	13	10	2	4	-9		3PT%	2-7	28.
												Te	chn	ical	Fou	ls::N	ONE		FT%	9-9	10
																		GN	IFG%	30-64	46.
																			3PT%	11-28	39.

57.9% 25.0% 0%

				FG	3P	FT	Re	bou	nds	Fo	uls	ΤP	AS	то	ст	Blo	cks	+/-	
NO.	Name		Min	M-A	M-A	M-A	OR	DR	TOT	PF	FD	11	АЗ	10	31	BS	BA	+/-	1
4	Jessika Carter	F	38:09	9-12	0-0	3-3	3	8	11	2	4	21	1	2	1	2	0	9	
55	Chloe Bibby	F	25:39	5-8	1-4	0-0	1	5	6	2	0	11	2	1	1	2	0	9	
1	Myah Taylor	G	24:19	1-2	0-0	1-1	1	2	3	2	2	3	7	3	3	0	1	3	2
3	Aliyah Matharu	G	38:09	7-14	4-9	0-0	0	7	7	3	2	18	4	2	0	0	0	14	
24	Jordan Danberry	G	32:46	7-11	0-0	5-6	0	2	2	1	4	19	5	6	1	0	1	5	
2	Andra Espinoza-Hunter		23:13	5-9	1-5	2-2	1	1	2	2	1	13	3	0	0	0	0	10	3
5	Rickea Jackson		16:53	3-8	0-0	1-1	1	3	4	1	1	7	0	1	0	0	0	-3	ľ
20	Yemiyah Morris		00:39	0-0	0-0	0-0	0	1	-1	0	0	0	0	1	0	0	0	-2	1
11	Xaria Wiggins		00:13	0-0	0-0	0-0	0	0	0	0	0	0	0	0	0	0	0	0	a
Tear	n					•	0	2	2			0		0					1
Tota	ls			37-64	6-18	12-13	7	31	38	13	14	92	22	16	6	4	2	9	1

Dead Date: Name

Shooting By Per FG% 11-19

3PT% 2-8

FT% 0-0

FG9% 11-17

3PT% 2-5

FT% 3-3

FT% 5-6

FG9% 5-10

3PT% 1-2

FT% 5-6

FG9% 5-10

3PT% 1-2

FT% 4-4

MFG9% 37-6

39T% 6-18

3PT% 1-2

FT% 6-18

SPT% 1-2

FT% 1-2

Dead Ball R 64.7% 40.0% 100% 55.6% 33.3% 83.3% 50.0% 100% 57.8% 33.3% 92.3%

	ARK	MSST									
			Points from	ARK	MSST	Perio	d b	/ Per	boi	Sco	rina
Biggest lead	6 (1 st 6:44)	21 (3 rd 6:01)	Turnovers	21	17						TOT
Best Scoring Run	9(4 th 0:35)	9(2 nd 6:10)	Paint	34	56		-		-	-	
Lead Changes		5	Second Chance	8	12	ARK	26	17	15	25	83
Times Tied		9	Fast Breaks	22	12	MSST	- 04	07	26	45	92
Time with Lead	07:15	29:06	Bench	15	20	mSS	24	2/	∠6	15	92

GAME 30

10/9 MISSISSIPPI ST. 84 **OLE MISS** 59

March 1, 2020 • Oxford, Miss.

NC44

Official Basketball Box Score - Final Mississippi St. at Ole Miss 03/01/20 The Pavison at Ole Miss, Oxford 2019-20 Women's Basketball

Mississippi St 84		Re	ord: 25	-5 (13	1-3)															
			FG	3P	FT	Re	bou	nds	Fo	uls	TD	AS	τ0	СТ	Blo	cks	+/-	Shooti	ng By P	eriod
NO. Name		Min	M-A	M-A	M-A	OR	DR	TOT	PF	FD	IP	AS	10	31	BS	BA	+/-	1st FG%	10-17	58.8%
4 Jessika Carter	F	30:55	4-6	0-0	1-1	2	2	4	3	2	9	1	2	0	1	1	14	3PT%	1-2	50.0%
5 Rickea Jackson	F	35:40	3-7	0-0	3-4	2	3	5	1	2	9	2	4	3	3	0	32	FT%	1-1	100%
55 Chloe Bibby	F	26:27	5-6	0-1	0-0	1	3	4	2	1	10	1	1	1	0	0	8	2 nd FG%	9-15	60.0%
1 Myah Taylor	G	30:02	2-5	0-0	1-2	0	1	1	2	1	5	10	1	0	0	0	20	3PT%	2-2	100.0%
24 Jordan Danberry	G	28:37	8-15	0-0	2-2	2	5	7	0	2	18	5	1	1	2	1	8	FT%	2-4	50%
3 Aliyah Matharu		18:23	8-12	5-7	3-3	1	3	4	0	3	24	1	2	2	0	0	17	3rd FG%	8-12	66.7%
20 Yemiyah Morris		09:05	0-0	0-0	0-0	0	0	0	3	0	0	0	0	0	0	0	11	3PT%	0-1	0.0%
2 Andra Espinoza-Hunter		02:06	0-0	0-0	0-0	0	0	0	0	0	0	0	1	0	0	0	-5	FT%	3-3	100%
11 Xaria Wiggins		04:32	0-0	0-0	0-0	0	0	0	0	0	0	0	1	0	0	0	-4	4th FG%	7-12	58.3%
10 JaMya Mingo-Young		04:37	2-2	0-0	0-0	0	0	0	0	0	4	2	0	2	0	0	8	3PT%	2-3	66.7%
00 Jayla Hemingway		09:36	2-3	0-0	1-2	0	0	0	0	1	5	1	1	2	0	0	16	FT%	5-6	83.3%
Team						2	3	5			0		1					GM FG%	34-56	60.7%
Totals			34-56	5-8	11-14	10	20	30	11	12	84	23	15	11	6	2	25	3PT%	5-8	62.5%
												T	ochn	leai	Foul	e··N	ONE	FT%	11-14	78.6%

			FG	3P	FT	Re	bou	nds	Fo	uls	TP	40	то	СТ	Blo	cks		Shootii	ng
NO	Name	Min	M-A	M-A	M-A	OR	DR	TOT	PF	FD	IP	AS	10	31	BS	BA	+/-	1st FG%	
32	Iyanla Kitchens F	18:22	3-5	0-0	3-5	2	2	4	2	4	9	0	3	1	0	0	-10	3PT%	
2	Mimi Reid G	30:17	2-6	1-2	0-0	1	1	2	3	1	5	8	4	3	0	2	-16	FT%	
20	Jayla Alexander G	35:26	3-10	1-4	0-0	1	1	2	2	0	7	3	6	1	0	1	-27	2 nd FG%	
21	Taylor Smith G	30:22	0-4	0-2	0-0	0	1	1	0	3	0	1	1	2	0	0	-20	3PT%	
44	Torri Lewis G	24:05	2-4	1-3	0-2	0	1	1	3	2	5	1	1	2	0	0	-20	FT%	
31	Deja Cage	31:00	8-19	3-12	0-0	0	0	0	1	0	19	4	2	1	0	3	-14	3rd FG%	
11	Tootie Rankin	08:50	1-1	0-0	0-0	0	0	0	0	0	2	0	0	0	0	0	-3	3PT%	
13	Dominique Banks	21:38	6-6	0-0	0-0	3	4	7	1	1	12	0	1	0	2	0	-15	FT%	
Tea	n					4	3	7			0		1		•			4th FG%	
Tota	ils		25-55	6-23	3-7	11	13	24	12	11	59	17	19	10	2	6	-25	3PT%	
						•			•			1	echi	nical	Fou	ls::N	ONE	FT%	
																		GM EGW	-

ò		FT%	2-2	100%
7	2 nd	FG%	7-13	53.8%
0		3PT%	1-3	33.3%
0		FT%	0-2	0%
4	3rd	FG%	7-19	36.8%
		3PT%	2-8	25.0%
5		FT%	0-0	0%
	4 th	FG%	5-13	38.5%
5		3PT%	0-6	0.0%
ΙE		FT%	1-3	33.3%
	GM	FG%	25-55	45.5%
		3PT%	6-23	26.1%
		FT%	3-7	42.9%
		Dead	Ball Rehr	nunds:2 (

50.0%

	MSU	OM	l		
		_	Points from	MSU	OM
Biggest lead	28 (4 th 1:46)	2 (2 nd 3:56)	Turnovers	23	20
Best Scoring Run	24(3 rd 6:43)	8(3 rd 1:09)	Paint	48	26
Lead Changes	2	2	Second Chanc	e 10	11
Times Tied	5	5	Fast Breaks	6	0
Time with Lead	36:26	01:19	Bench	33	33

Perio					
	1st	2nd	3rd	4th	TOT
MSU	22	22	19	21	84
ОМ	17	15	16	11	59

GAME 31 LSU 49 9/9 MISSISSIPPI ST. 79

March 6, 2020 • Greenville, S.C.

Official Basketball Box Score - Final LSU at Mississippi St.

LSU.	- 49		He	cora: 20	-10														
				FG	3P	FT	Re	bou	ınds	Fo	uls	TP	AS	то	ст	Blo	cks	+/-	SI
NO.	Name		Min	M-A	M-A	M-A	OR	DR	TOT	PF	FD	11-	AS	10	31	BS	BA	+/-	1 st FC
00	Awa Trasi	F	30:11	3-10	2-4	0-0	2	8	10	4	0	8	2	3	2	0	1	-15	3F
24	Faustine Aifuwa	С	34:53	5-15	0-0	0-2	2	4	6	2	3	10	1	0	0	2	3	-27	FT
1	Jailin Cherry	G	27:33	2-10	0-2	1-2	2	4	6	2	1	5	0	3	1	0	2	-26	2 nd F
3	Khayla Pointer	G	24:24	4-9	1-1	5-7	1	2	3	3	4	14	4	3	0	0	0	-19	3F
13	Jaelyn Richard-Harris	G	31:09	1-4	1-3	0-0	0	0	0	0	1	3	2	0	1	0	0	-16	F
12	Mercedes Brooks		26:28	0-2	0-0	0-0	0	1	1	2	3	0	1	2	0	0	0	-29	3rd F0
2	Tiara Young		19:23	3-6	1-1	2-2	2	0	2	1	2	9	2	3	0	0	1	-7	36
32	Jalaysha Thomas		02:33	0-0	0-0	0-0	0	0	0	0	0	0	0	0	0	0	0	-6	F
23	Karli Seay		01:44	0-0	0-0	0-0	0	0	0	0	0	0	1	0	0	0	0	-1	₄th F
21	Domonique Davis		01:09	0-1	0-0	0-0	0	0	0	1	0	0	0	0	0	0	0	-4	35
14	LaToya Ashman		00:33	0-0	0-0	0-0	0	0	0	0	0	0	0	0	0	0	0	0	F
Tea	m		4	1	5			0		2					GM FC				
Tota	ıls			18-57	5-11	8-13	13	20	33	15	14	49	13	16	4	2	7	-30	36
	Technical Fouls::NONE FT																		
														CCIII	IICai	. 00	10	OIAL	

ng By Period 5-15 33.3% 2-3 66.7% 1-2 50% 5-13 38.5% 2-3 66.7% 0-2 0.0% 5-15 33.3% 0-2 0.07% 3-14 21.4% 1-3 33.3% 18-57 31.6% 5-11 45.5% 8-13 61.5% Shooti FG% 3PT% FG% 3PT% FG% 3PT% FG% 3PT% FF% FG% 3PT%

ouls::NONE	FT%	8-13	61.5
	Dead	Ball Reb	ounds: 1

ssippi St 79		Red	ord: 26-	-5														
			FG	3P	FT	Re	bou	nds	Fo	uls	тп	40	то	ст	Blo	cks	.,	Ħ
Name		Min	M-A	M-A	M-A	OR	DR	TOT	PF	FD	11-	АЗ	10	31	BS	BA	+/-	Н
Jessika Carter	F	28:59	3-11	0-0	0-1	1	8	9	4	1	6	1	1	2	2	1	16	11
Chloe Bibby	F	24:26	1-3	0-2	0-0	1	6	7	1	0	2	0	1	0	1	0	23	П
Myah Taylor	G	27:07	4-6	0-0	2-4	0	1	1	0	3	10	8	2	2	0	1	23	Ш
Aliyah Matharu	G	06:23	1-3	1-1	0-0	0	1	1	2	0	3	0	1	0	0	0	-6	П
Jordan Danberry	G	36:27	8-12	0-0	2-3	1	4	5	3	7	18	3	2	2	0	0	24	Ш
Rickea Jackson		35:44	10-18	1-1	2-3	4	6	10	1	3	23	3	0	2	1	0	25	Ш
Andra Espinoza-Hunter		10:29	2-4	1-2	0-0	1	0	1	2	0	5	1	0	0	0	0	4	П
Yemiyah Morris		11:01	3-4	0-0	0-0	1	1	2	0	0	6	0	0	0	2	0	14	П
Xaria Wiggins		05:42	0-0	0-0	0-0	0	1	1	0	0	0	1	1	0	1	0	6	Ш
JaMya Mingo-Young		12:33	2-4	0-0	2-2	0	1	1	1	1	6	3	0	0	0	0	17	H
Jayla Hemingway		01:09	0-0	0-0	0-0	0	1	1	0	0	0	0	0	0	0	0	4	Ш
n						3	0	3			0		0					11
ls			34-65	3-6	8-13	12	30	42	14	15	79	20	8	8	7	2	30	11
	Name Jessika Carter Chioe Bibby Myah Taylor Aliyah Matharu Jordan Danberry Rickea Jackson Andra Espinoza-Hunter Yemiyah Morris Xaria Wiggins JaMya Mingo-Young Jayla Hemingway	Name Jessika Carter F Chico Bibby F Myah Taylor G Aliyah Matharu J Jordan Danberry G Rickea Jackson Andra Espinoza-Hunter Yemiyah Morris Xaria Wiggins Jahlya Mingo-Young Jayla Hemingway	Name Min Jessika Carter F 28:59 Chioe Bibby F 24:26 Myah Taylor G 27:00 Allyah Matharu G 06:23 Jordan Danberry G 82:27 Rickea Jackson 35:44 Andra Espinoza-Hunter 19:01 Yemiyah Morris 11:01 Xaria Wiggins 05:42 Jadyla Hemingway 01:09 10:00 10:00	Name	Name Min Ms Ms Ms Jessika Carter F 28:59 3:11 0-0 Chloe Bibby F 24:26 1:3 0-2 Myah Taylor G 27:07 4-6 0-0 Aliyah Matharu G 66:23 1:3 1-1 Jordan Danberry G 82:7 8-12 0-0 Rickea Jackson 55:44 10-18 1-1 Andra Espinoza-Hunter 10:2 2.4 1-2 Yarria Wiggins 05:42 3.0 0-0 JaMya Minge-Young 12:33 2.4 0-0 Jayla Hemingway 01:09 10-0 0-0	Name Min Ms MsA MsA <td>Name Min FG 3P FT Re Jessika Carter F 28:59 3-11 0-0 0-1 1 Chios Bibby F 24:26 1-3 0-2 0-1 1 Nyah Taylor Q 27:07 4-6 0-0 2-4 0 Aliyah Matharu Q 66:23 1-3 1-1 0-0 0-2 3 Jordan Darberry Q 8:27 8-12 0-0 2-3 1 Rickea Jacksen Andra Espinoza-Hunter 12:9 2-4 1-2 0-0 1-1 Yamiyah Morris 11:01 3-4 0-0 0-0 1-1 Yamiyah Mingo-Young 12:33 2-4 10-0 0-0 0-0 Jayla Hemingway 01:09 0-0 0-0 0-0 0-0 0-0</td> <td>Name Min FG but Man But Man Man Man M</td> <td>Name Min FG But Ham Min Max No R TOT Jessika Carter F 28:59 3:11 0:2 0:0 1:1 8 9 7 1:1 8 9 7 1:1 2 0:0 1 6 7 4 0:0 0 1 1 4 0 1 1 0 0 1 1 3 4 0 1 1 0 0 1 1 1 2 3 1 1 0 0 1 1 1 2 3 1 1 0 0 1 1 1 2 3 1 1 0 0 1 1 1 2 3 1 1 0 0 1 1 1 1 2 2 1 1</td> <td>Name Min 6 Max 3P Land FT Rebounds Foot one or votable Foot one or vot</td> <td> Name</td> <td>Name Min Fact Bank Bank<</td> <td>Name Min For Man But Man Max Man Man Man Man Man Man Man Man Man Man <t< td=""><td>Name Min FG BA BP IT MA Rebounds Fouls TP AS TO AS AS TO AS TO AS TO AS <t< td=""><td>Name Min FG back 3P back FT back Rebounds Fp back TP back TO back ST back TP back TD back TD</td><td>Name Min 6 st. a 3P st. a FT st. a Rebounds Four st. a TP st. a RS st. a BIS st. a</td><td> Name Min Min</td><td> Name</td></t<></td></t<></td>	Name Min FG 3P FT Re Jessika Carter F 28:59 3-11 0-0 0-1 1 Chios Bibby F 24:26 1-3 0-2 0-1 1 Nyah Taylor Q 27:07 4-6 0-0 2-4 0 Aliyah Matharu Q 66:23 1-3 1-1 0-0 0-2 3 Jordan Darberry Q 8:27 8-12 0-0 2-3 1 Rickea Jacksen Andra Espinoza-Hunter 12:9 2-4 1-2 0-0 1-1 Yamiyah Morris 11:01 3-4 0-0 0-0 1-1 Yamiyah Mingo-Young 12:33 2-4 10-0 0-0 0-0 Jayla Hemingway 01:09 0-0 0-0 0-0 0-0 0-0	Name Min FG but Man But Man Man Man M	Name Min FG But Ham Min Max No R TOT Jessika Carter F 28:59 3:11 0:2 0:0 1:1 8 9 7 1:1 8 9 7 1:1 2 0:0 1 6 7 4 0:0 0 1 1 4 0 1 1 0 0 1 1 3 4 0 1 1 0 0 1 1 1 2 3 1 1 0 0 1 1 1 2 3 1 1 0 0 1 1 1 2 3 1 1 0 0 1 1 1 2 3 1 1 0 0 1 1 1 1 2 2 1 1	Name Min 6 Max 3P Land FT Rebounds Foot one or votable Foot one or vot	Name	Name Min Fact Bank Bank<	Name Min For Man But Man Max Man Man Man Man Man Man Man Man Man Man Man <t< td=""><td>Name Min FG BA BP IT MA Rebounds Fouls TP AS TO AS AS TO AS TO AS TO AS <t< td=""><td>Name Min FG back 3P back FT back Rebounds Fp back TP back TO back ST back TP back TD back TD</td><td>Name Min 6 st. a 3P st. a FT st. a Rebounds Four st. a TP st. a RS st. a BIS st. a</td><td> Name Min Min</td><td> Name</td></t<></td></t<>	Name Min FG BA BP IT MA Rebounds Fouls TP AS TO AS AS TO AS TO AS TO AS <t< td=""><td>Name Min FG back 3P back FT back Rebounds Fp back TP back TO back ST back TP back TD back TD</td><td>Name Min 6 st. a 3P st. a FT st. a Rebounds Four st. a TP st. a RS st. a BIS st. a</td><td> Name Min Min</td><td> Name</td></t<>	Name Min FG back 3P back FT back Rebounds Fp back TP back TO back ST back TP back TD	Name Min 6 st. a 3P st. a FT st. a Rebounds Four st. a TP st. a RS st. a BIS st. a	Name Min Min	Name

Shooti	ng By Pe	eriod
1st FG%	4-14	28.6%
3PT%	1-2	50.0%
FT%	1-2	50%
2 nd FG%	7-16	43.8%
3PT%	1-2	50.0%
FT%	1-2	50%
3 rd FG%	13-20	65.0%
3PT%	0-0	0.0%
FT%	0-1	0%
4th FG%	10-15	66.7%
3PT%	1-2	50.0%
FT%	6-8	75%
GM FG%	34-65	52.3%
3PT%	3-6	50.0%

Technical Fouls::NONE FT% 8-13 61.5%

Dead Ball Rebounds: 3, 0

	LSU	MSU	lπ
Biggest lead	7 (2 nd 5:15)	30 (4th 0:33)	ŀ
Best Scoring Run	9(1st 3:52)	9(3 rd 9:05)	lt
Lead Changes		3	1 [
Times Tied		0	1 [
Time with Lead	15:35	23:29	1 [

LSU	MSU	Period by Period Scoring												
11	20	1st 2nd 3rd 4th TOT												
18	52	-	_	_	_	_								
8	13	LSU	13	12	12	12	49							
6	10	Mell	10	16	26	27	70							
9	40	MSU	10	16	40	21	79							
	11 18 8 6	18 52 8 13 6 10	11 20 18 52 8 13 6 10	11 20 1st LSU 13 6 10 MSU 10	11 20 1st 2nd 18 52 8 13 6 10 MSU 10 16	11 20 1st 2nd 3rd 18 52 LSU 13 12 12 8 13 6 10 MSH 10 16 26	11 20							









2019-20 Mississippi St. Women's Basketball **Combined Team Statistics All games**

Page 1/1 as of Mar 07, 2020

Game Records

Record	Overall	Home	Away	Neutral
ALL GAMES	26-5	12-2	9-2	5-1
CONFERENCE	13-3	7-1	6-2	0-0
NON-CONFERENCE	13-2	5-1	3-0	5-1

Score by Periods						
Team	1st	2nd	3rd	4th	ОТ	тот
Mississippi St.	705	703	542	511	13	2474
Opponents	536	552	377	393	6	1864

Team Box Score

		1											-									
No	Player				Total		3-Poi	nt	F-Thre	ow		Reb	ounds									
140.	riayei	GP-GS	MIN	AVG	FG-FGA	FG%	3FG-FGA	3FG%	FT-FTA	FT%	OFF	DEF	TOT	AVG	PF	DQ	Α	TO	BLK	STL	PTS	AVG
5	JACKSON, Rickea	31-25	929:21	30.0	189-394	.480	13-31	.419	68-97	.701	64	90	154	5.0	64	0	40	78	18	25	459	14.8
4	CARTER, Jessika	31-31	916:10	29.6	166-282	.589	0-0	.000	90-126	.714	121	156	277	8.9	89	1	13	45	57	23	422	13.6
24	DANBERRY, Jordan	31-30	836:50	27.0	162-308	.526	1-4	.250	69-106	.651	31	87	118	3.8	72	2	97	65	12	75	394	12.7
55	BIBBY, Chloe	31-29	732:32	23.6	95-227	.419	38-113	.336	20-26	.769	45	123	168	5.4	37	0	26	21	4	21	248	8.0
3	MATHARU, Aliyah	31-2	290:17	9.4	72-161	.447	29-74	.392	30-49	.612	9	41	50	1.6	50	1	16	26	1	24	203	6.5
1	TAYLOR, Myah	31-31	803:01	25.9	69-147	.469	1-7	.143	43-65	.662	4	40	44	1.4	81	4	147	54	2	62	182	5.9
2	ESPINOZA-HUNTER, Andra	31-3	392:12	12.7	53-143	.371	22-82	.268	21-31	.677	11	23	34	1.1	24	0	18	20	2	8	149	4.8
10	MINGO-YOUNG, JaMya	30-1	381:60	12.7	47-109	.431	5-16	.313	32-39	.821	18	43	61	2.0	48	0	44	33	5	27	131	4.4
11	WIGGINS, Xaria	31-3	435:53	14.1	45-116	.388	17-45	.378	23-32	.719	12	36	48	1.5	38	0	32	43	14	15	130	4.2
20	MORRIS, Yemiyah	27-0	215:45	8.0	34-54	.630	0-0	.000	13-25	.520	20	36	56	2.1	32	0	1	13	23	6	81	3.0
13	TAYLOR, Promise	20-0	132:04	6.6	18-27	.667	0-0	.000	0-1	.000	15	15	30	1.5	22	0	5	3	12	4	36	1.8
00	HEMINGWAY, Jayla	22-0	158:54	7.2	15-44	.341	0-9	.000	9-15	.600	4	19	23	1.0	21	0	17	2	0	7	39	1.8
Tea	m										54	54	108					8				
Tot	al	31	6225		965-2012	.480	126-381	.331	418-612	.683	408	763	1171	37.8	578	8	456	411	150	297	2474	79.8
Op	ponents	31	6225		677-1722	.393	140-428	.327	370-558	.663	359	714	1073	34.6	593	15	338	646	113	187	1864	60.1

Team Statistics

	MSU	OP
Scoring	2474	1864
Points per game	79.8	60.1
Scoring margin	+19.7	
Field goals-att	965-2012	677-1722
Field goal pct	.480	.393
3 point fg-att	126-381	140-42
3-point FG pct	.331	.32
3-pt FG made per game	4.1	4.
Free throws-att	418-612	370-55
Free throw pct	.683	.66
F-Throws made per game	13.5	11.9
Rebounds	1171	107
Rebounds per game	37.8	34.
Rebounding margin	+3.2	
Assists	456	338
Assists per game	14.7	10.
Turnovers	411	64
Turnovers per game	13.3	20.
Turnover margin	+7.6	
Assist/turnover ratio	1.1	0.
Steals	297	18
Steals per game	9.6	6.
Blocks	150	113
Blocks per game	4.8	3.
Winning streak	3	
Home win streak	1	
Attendance	107533	4813
Home games-Avg/Game	14-7681	11-437
Neutral site-Avg/Game	-	6-86

Team Results

Date	Opponent		Score	Att.
11/09/2019	Southern Miss.	W	91-58	7591
11/11/2019	UT Martin	W	82-46	7667
11/15/2019	Murray St.	w	124-43	7820
11/18/2019	Troy	W	122-82	6839
11/21/2019	at Jackson St.	w	92-53	2305
11/25/2019	at Marquette	w	74-68	2325
11/28/2019	vs San Francisco	w	73-38	723
11/29/2019	vs Green Bay	W	83-58	943
11/30/2019	vs Stanford	L	62-67	2010
12/08/2019	West Virginia	L	65-71	7113
12/16/2019	at Louisiana	W	64-48	3187
12/19/2019	vs South Fla.	W	86-61	641
12/21/2019	vs Virginia	w	72-59	850
12/29/2019	Little Rock	W	89-50	7895
01/02/2020	Florida	W	93-47	7427
01/05/2020	at Georgia	W	73-66	3006
01/09/2020	at Missouri	W	79-64	3920
01/16/2020	LSU	W	64-60	7842
01/20/2020	at South Carolina	L	79-81	13163
01/23/2020	at Vanderbilt	W	68-52	2157
01/26/2020	Ole Miss	W	80-39	9503
01/30/2020	Auburn	W	78-73	7249
02/03/2020	Georgia	w	67-53	6848
02/06/2020	at Tennessee	w	72-55	8124
02/09/2020	Texas A&M	w	69-57	8400
02/16/2020	at Kentucky	L	62-73	5317
02/20/2020	at Auburn	Wot	92-85	1656
02/23/2020	Alabama	L	64-66	8083
02/27/2020	Arkansas	w	92-83	7256
03/01/2020	at Ole Miss	W	84-59	2974
03/06/2020	vs LSU	w	79-49	0







2019-20 Mississippi St. Women's Basketball **Combined Team Statistics** In Conference games

Page 1/1 as of Mar 07, 2020

Game Records

Record	Overall	Home	Away	Neutral
ALL GAMES	13-3	7-1	6-2	0-0
CONFERENCE	13-3	7-1	6-2	0-0
NON-CONFERENCE	0-0	0-0	0-0	0-0

Score by Periods						
Team	1st	2nd	3rd	4th	ОТ	тот
Mississippi St.	354	335	264	250	13	1216
Opponents	284	296	214	213	6	1013

Team Box Score

No.	Dlaver			Total		3-Point		F-Throw		Rebounds												
	riayei	GP-GS	MIN	AVG	FG-FGA	FG%	3FG-FGA	3FG%	FT-FTA	FT%	OFF	DEF	TOT	AVG	PF	DQ	Α	то	BLK	STL	PTS	AVG
5	JACKSON, Rickea	16-12	516:35	32.3	108-225	.480	4-9	.444	44-60	.733	35	52	87	5.4	30	0	23	44	11	15	264	16.5
4	CARTER, Jessika	16-16	483:30	30.2	92-142	.648	0-0	.000	39-53	.736	43	72	115	7.2	51	1	7	23	26	14	223	13.9
24	DANBERRY, Jordan	16-15	452:36	28.3	83-161	.516	1-1	1.000	26-46	.565	15	42	57	3.6	36	2	54	35	4	33	193	12.1
55	BIBBY, Chloe	16-16	365:56	22.9	45-106	.425	14-49	.286	7-8	.875	17	55	72	4.5	21	0	12	10	2	12	111	6.9
3	MATHARU, Aliyah	16-1	153:15	9.6	37-81	.457	17-38	.447	14-23	.609	5	22	27	1.7	21	0	6	11	0	13	105	6.6
1	TAYLOR, Myah	16-16	445:13	27.8	32-77	.416	0-2	.000	18-25	.720	3	28	31	1.9	43	1	82	28	2	31	82	5.1
11	WIGGINS, Xaria	16-2	249:46	15.6	24-58	.414	10-25	.400	17-19	.895	6	17	23	1.4	25	0	17	20	7	8	75	4.7
10	MINGO-YOUNG, JaMya	15-1	174:23	11.6	22-51	.431	0-2	.000	11-12	.917	9	24	33	2.2	21	0	18	14	2	12	55	3.7
20	MORRIS, Yemiyah	14-0	114:53	8.2	15-27	.556	0-0	.000	11-19	.579	12	21	33	2.4	17	0	0	9	6	6	41	2.9
2	ESPINOZA-HUNTER, Andra	16-1	156:20	9.8	17-49	.347	5-29	.172	7-11	.636	4	10	14	0.9	9	0	10	10	0	3	46	2.9
13	TAYLOR, Promise	7-0	45:24	6.5	5-11	.455	0-0	.000	0-0	.000	4	5	9	1.3	10	0	0	0	3	0	10	1.4
00	HEMINGWAY, Jayla	9-0	67:09	7.5	4-15	.267	0-4	.000	3-6	.500	1	5	6	0.7	11	0	6	2	0	2	11	1.2
Tea	am										24	31	55					7				
To	tal	16	3225		484-1003	.483	51-159	.321	197-282	.699	178	384	562	35.1	295	4	235	213	63	149	1216	76.0
Op	ponents	16	3225		373-882	.423	78-221	.353	189-275	.687	160	374	534	33.4	289	8	183	318	68	109	1013	63.3

Team Statistics

	MSU	OPF
Scoring	1216	1013
Points per game	76.0	63.3
Scoring margin	+12.7	-
Field goals-att	484-1003	373-882
Field goal pct	.483	.423
3 point fg-att	51-159	78-221
3-point FG pct	.321	.353
3-pt FG made per game	3.2	4.9
Free throws-att	197-282	189-275
Free throw pct	.699	.687
F-Throws made per game	12.3	11.8
Rebounds	562	534
Rebounds per game	35.1	33.4
Rebounding margin	+1.8	-
Assists	235	183
Assists per game	14.7	11.4
Turnovers	213	318
Turnovers per game	13.3	19.9
Turnover margin	+6.6	-
Assist/turnover ratio	1.1	0.6
Steals	149	109
Steals per game	9.3	6.8
Blocks	63	68
Blocks per game	3.9	4.3
Winning streak	2	-
Home win streak	1	-
Attendance	62608	40317
Home games-Avg/Game	8-7826	8-5040
Neutral site-Avg/Game	-	0-0

Team Results

Date	Opponent	Opponent				
01/02/2020	Florida	W	93-47	7427		
01/05/2020	at Georgia	W	73-66	3006		
01/09/2020	at Missouri	w	79-64	3920		
01/16/2020	LSU	w	64-60	7842		
01/20/2020	at South Carolina	L	79-81	13163		
01/23/2020	at Vanderbilt	W	68-52	2157		
01/26/2020	Ole Miss	w	80-39	9503		
01/30/2020	Auburn	w	78-73	7249		
02/03/2020	Georgia	W	67-53	6848		
02/06/2020	at Tennessee	W	72-55	8124		
02/09/2020	Texas A&M	w	69-57	8400		
02/16/2020	at Kentucky	L	62-73	5317		
02/20/2020	at Auburn	Wot	92-85	1656		
02/23/2020	Alabama	L	64-66	8083		
02/27/2020	Arkansas	w	92-83	7256		
03/01/2020	at Ole Miss	W	84-59	2974		







MISSISSIPPI STATE BULLDOGS (26-5, 13-3 SEC)

Head Coach: Vic Schaefer (8th Season)
Associate Head Coach: Johnnie Harris (8th Season)
Associate Head Coach: Dionnah Jackson-Durrett (5th Season)
Assistant Coach: Elena Lovato (2nd Season, 4th Overall)

					A5	sistaiit	Guacii	Etelia Luvatu (Ziiu Seasuli, 4tii Uveratt)
00 • JAYLA HEMINGWAY G•5-11•Fr. Collierville, Tenn. (Houston HS)	2019-20 Career	PPG 1.7 1.7	RPG 1.0 1.0	0.7	.341	3FG% .000 .000	FT% .600 .600	Part of highest rated signing class in MSU history Played most of the fourth quarter in MSU's come-from-behind win against #16 Texas A&M (2/9) Averaged 6.4 points and 3.0 rebounds per game during WUG 2019 Gatorade Tennessee Player of the Year
1 • MYAH TAYLOR G • 5-7 • R-So. Olive Branch, Miss. (Olive Branch HS)	2019-20 Career	PPG 5.9 4.4	RPG 1.4 1.1	4.7	.469	3FG% .143 .244	.662	 Leads team in assists (139) and charges (43); second in steals (60) Boasts a team-leading 2.67 assist/turnover ratio, which ranks third in the SEC and 13th in the country Finished with five or more assists in seven straight games Recorded 16 points, 6 assists and 3 steals in win over #16 Texas A&M
2 • ANDRA ESPINOZA-HUNTER (AHN-drah) G • 5-11 • Jr. Ossining, N.Y. (Ossining HS/UConn)	2019-20 Career	PPG 4.8 6.5	RPG 1.1 1.0	0.6	.371	3FG% .268 .370	.677	One of only three returning upperclassmen on the roster Made an MSU and SEC Tournament-record 8 3-pointers vs. Arkansas Second on the team in 3-pointers made this year with 20 44 percent of her points (63 of 144) have been off 3-pointers
3 • ALIYAH MATHARU (uh-LEE-yuh muh-THAR-oo) G • 5-7 • Fr. Washington, D.C. (Bishop McNamara HS)	2019-20 Career	PPG 6.5 6.5	RPG 1.6 1.6	0.8	.447	3FG% .362 .392	.612	 Posted nine double-digit scoring efforts this season Second on team in threes made (28) Dropped a career-high 24 points at Ole Miss Earned first career start vs. Arkansas; Had 18 points and 4 assists. 2x SEC Freshman of the Week Was the 2019 espnW HoopGurlz Stock-Riser of the Year
4 • JESSIKA CARTER F/C • 6-5 • So. Waverly Hall, Ga. (Harrison Central HS)	2019-20 Career	PPG 13.6 8.0	8.9	1.8		3FG% .000 .000	FT% .714 .667	 Second Team All-SEC selection Leads State in rebounding (8.9 rpg), blocks (1.8 bpg) and field goal percentage (.601) and is second in scoring (13.9) Ranks 10th in Division I in field goal percentage (.601) Recorded 11 double-doubles this year Led the SEC during league play in FG% with a .647 clip
5 • RICKEA JACKSON (Ric-KEY-uh) F • 6-2 • Fr. Detroit, Mich. (Detroit Edison PSA)	2019-20 Career	14.8	5.0	1.3	.480	3FG% .419 .419	.701	 Second Team All-SEC selection ranked fifth among all players in scoring (16.5 ppg) and eighth in FG% (.480) during SEC play Six performances with 20-plus points Team leader in scoring (14.5 ppg); scored in double digits 21 times Only freshman in SEC with 30 points in a game; had 34 at Auburn. SEC All-Freshman Team honoree; 3x SEC Freshman of the Week
10 • JAMYA MINGO-YOUNG G•5-8•Fr. Bogalusa, La. (Loranger HS)	2019-20 Career	PPG 4.4 4.4	RPG 2.0 2.0	1.5	.431	3FG% .313 .313	FT% .821 .821	Part of highest rated signing class in MSU history Dropped 14 points on 6-of-10 shooting at No. 1 South Carolina Played 30 minutes against No. 3 Stanford, dropping 7 points, 4 rebounds, 4 assists and 4 steals Ranks third on the team in assists (41) and steals (27)
11 • XARIA WIGGINS (ZAR-ee-ah) G/F • 6-1 • So. Virginia Beach, Va. (Princess Anne HS)	2019-20 Career	PPG 4.2 3.6	1.5	1.0	.388	3FG% .378 .318	.719	 Posted a career-high 13 points off the bench at Georgia (1/5); Hit a couple of big threes to spark the offense Athletic guard that can drive the ball or shoot from the perimeter and is an all-around player Solid role player off the bench that has shown ability to be a great defender; can guard 1-4 positions
13 • PROMISE TAYLOR C • 6-5 • R-So. Issaquah, Wash. (Sammamish HS/Ole Miss)	2019-20 Career	PPG 1.8 5.7	1.5	0.6	FG% .667 .614	3FG% .000 .000	FT% .000 .473	Elected to medically retire from basketball in February. Sat out the 2018-19 season after transferring from Ole Miss Set the Ole Miss records for single-season blocks (82) and single-game blocks (10) Named to the SEC All-Freshman Team
20 • YEMIYAH MORRIS (yeh-MY-yuh) C • 6-6 • Jr. San Bernardino, Calif. (Cochise College [Ariz.])	2019-20 Career			0.9	.630	3FG% .000 .000	.520	 Tallied 146 blocks during her two seasons at Cochise College Shot a .522 clip to rank third among JuCo players last year Averaged 10.7 points, 10.7 rebounds and 1.3 blocks per game during the medal bracket Can dunk the ball Posted three games of three or more blocks this season
24 • JORDAN DANBERRY G • 5-8 • Gr. Conway, Ark. (Conway HS/Arkansas)	2019-20 Career	PPG 12.7 8.8	RPG 3.8 2.8	2.4	.526	3FG% .250 .167		Second Team All-SEC performer leads team in steals (73); ranks second in assists (94) and third in scoring (12.5 ppg) Posted four games with 20 or more points on the year Shot 50 percent or better from the field in 15 games this season SEC All-Defensive Team honoree recorded multiple steals in 19 games, including nine games with four or more.
55 • CHLOE BIBBY G/F • 6-1 • Jr. Warracknabeal, Australia (Rowville Secondary)	2019-20 Career	PPG 8.0 7.1	RPG 5.4 3.7	0.9	.419	3FG% .336 .371	.769	Leads team with 38 threes made this season Scored in double digits in 11 games this season Ranks second on the team in rebounding (5.4 rpg) Scored in double figures in the last two games



