

# KENTUCKY

2020-21 MEN'S BASKETBALL



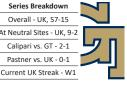
8 NATIONAL CHAMPIONSHIPS | MOST WINS IN COLLEGE BASKETBALL | 49 SEC TITLES | 31 SEC TOURNAMENT CHAMPIONSHIPS | 55 ALL-AMERICANS | 132 NBA DRAFT PICKS

## #20/9 KENTUCKY (1-2) V5. GEORGIA TECH (0-2)

Sunday, Dec. 6 • 5 p.m. • State Farm Arena • Atlanta • Holiday Hoopsgiving #UKvsGT #TGT #BuiltDifferent • @KentuckyMBB 🖸 🚹 📵

#### THE MATCHUP





John Calipari	Josh Pastner
Overall Record: 776-219*	Overall Record: 232-142*
Record at UK: 331-79	Record at GT: 65-69*
Overall Seasons: 29th	Overall Seasons: 12th
At UK: 12th	At Georgia Tech: 5th

\*on-court record

#### BY THE NUMBERS

2.319

All-time wins, NCAA leader

79.2

UK's average height used, third most in the country

49

SEC regular-season titles in program history

Isaiah Jackson's blocks vs. 8 Kansas

#### TALE OF THE TAPE

UK	STATISTIC	GT
69.0	Points Per Game	96.5
62.0	Opp. Points PG	103.0
44.7	Rebounds PG	37.5
+10.3	Rebound Margin	+7.0
10.3	Assists PG	14.0
7.0	Blocks PG	2.5
6.3	Steals PG	8.5
.425	FG Pct.	.403
.359	Opp. FG Pct.	.468
.191	3-Pt. FG Pct.	.263
.224	Opp. 3-Pt. FG Pct.	.400
.657	FT Pct.	.714

#### A UK WIN WOULD ...

- Move John Calipari to 18-0 vs. former
- Snap a two-game skid and avoid just the second three-game losing streak of the Calipari era
- Improve Kentucky's record to 71-32 in games in the Atlanta metro area
- Mark the Wildcats' eighth win in the last nine games vs. Georgia Tech
- Improve UK's record to 269-45 vs. AP unranked competition
- Move Kentucky to 56-14 in games under Calipari following a loss

#### **LAST GAME'S STARTERS**



#### **DEVIN ASKEW** 6-3 • 198 • GUARD • FRESHMAN

SACRAMENTO, CALIF. | MATER DEI HIGH SCHOOL

Averaging 7.0 points and 2.3 assists per game | Averaged 16.7 points, 6.3 assists, 4.9 rebounds as a senior | Tabbed 26th overall player in 2020 class by ESPN and consensus No. 1 PG in the 2021 prior to reclassifying



#### BRANDON BOSTON JR.

6-7 • 185 • GUARD • FRESHMAN NORCROSS, GA. | SIERRA CANYON HIGH SCHOOL

Averaging team-high 15.7 points | Double-double vs. Richmond (20 points, 10 boards) | Preseason All-SEC First Team | Naismith Trophy, Wooden Award and NABC watch lists (national POY) | Julius Erving Award watch list (best SF)





#### TERRENCE CLARKE

6-7 • 194 • GUARD • FRESHMAN **BOSTON | BREWSTER ACADEMY** 

Averaging 11.0 points | Tied for team lead in assists, steals | Jerry West Award watch list (best SG) | Naismith Trophy watch list (national POY) | Consensus five-star prospect | Averaged 16.2 points, 5.1 rebounds, 3.1 assists as a senior



#### ISAIAH JACKSON

6-10 • 206 • FORWARD • FRESHMAN PONTIAC, MICH. | WATERFORD MOTT HIGH SCHOOL

Posted seven points, eight blocks, 12 boards vs. Kansas | Averaging team-high 10.0 rebounds | Karl Malone Award watch list (best PF) | Five-star prospect by Rivals | Averaged 19.7 points, 13.0 rebounds, 7.7 blocks, 2.1 steals as a senior



#### **OLIVIER SARR**

7-0 • 237 • FORWARD • SENIOR BORDEAUX, FRANCE | WAKE FOREST UNIVERSITY

Averaging 11.0 points, 6.7 rebounds | Double-double vs. Richmond (17 points, 11 boards) | Preseason All-SEC Second Team | Kareem Abdul-Jabbar Award watch list (best center) | Averaged 13.7 points, 9.0 boards at Wake Forest

21	AI LEADERS			
	POINTS PER GAME			
UK	Brandon Boston Jr.	15.7		
GT	Moses Wright	19.0		
	REBOUNDS PER GAN	ΛE		
UK	Isaiah Jackson	10.0		
GT	Moses Wright	12.5		
	ASSISTS PER GAME			
UK	Askew/Clarke	2.3		
GT	Jose Alvarado	5.5		
	STEALS PER GAME			
UK	Clarke/Mintz/Fletcher	1.3		
GT	Jose Alvarado	3.5		
	BLOCKS PER GAME			
UK	Isaiah Jackson	4.0		
GT	Khalid Moore	1.0		
	3-POINTERS			
UK	Davion Mintz	4		
GT	Michael Devoe	5		
	FIELD-GOAL PERCENTA	AGE		
UK	Cam'Ron Fletcher	.600		
GT	Moses Wright	.500		
FREE-THROW PERCENTAGE				

#### NEED TO KNOW

Kentucky is below .500 after more than one game for the first time in the John Calipari era

UK has only lost three or more games once under Calipari, losing four straight during the 2017-18 season

The Wildcats have made just nine 3-pointers on 19.1% shooting from behind the arc

Isaiah Jackson flirted with a triple-double vs. Kansas with seven points, eight rebounds and 12 rebounds. His eight blocks were the most ever by a Wildcat vs. an AP top-10 opponent

Kentucky was tasked with replacing 94.0% of its scoring from a season ago, the most of the Calipari era

Keion Brooks Jr. remains doubtful with a left leg injury

KenPom.com lists UK's average lineup experience at 0.66, the most inexperienced team in the nation that has played in a game in 2020-21

# SCHEDULE

N	NOVEMBER						
25	10/9	-/-	MOREHEAD STATE <sup>1</sup>	SECN	W, 81-45		
29	10/9	RV/RV	RICHMOND <sup>1</sup>	ESPN	L, 76-64		
DECEMBER							
1	20/9	7/5	vs. Kansas²	ESPN	L, 65-62		
6	20/9	-/-	vs. Georgia Tech³	ESPN	5 p.m.		
12	-/-	-/-	NOTRE DAME	CBS	Noon		
15	-/-	-/-	DETROIT MERCY	SECN	5 p.m.		
19	-/-	-/-	vs. UCLA <sup>4</sup>	CBS	4:15 p.m.		
26	-/-	-/-	at Louisville	ESPN2	Noon		
29	-/-	-/-	SOUTH CAROLINA*	TBD	TBD		
JA	NUA	RY					
2	-/-	-/-	at Mississippi State*	TBD	TBD		
5	-/-	-/-	VANDERBILT*	TBD	TBD		
9	-/-	-/-	at Florida*	TBD	TBD		
12	-/-	-/-	ALABAMA*	TBD	TBD		
16	-/-	-/-	at Auburn*	TBD	TBD		
20	-/-	-/-	at Georgia*	TBD	TBD		
23	-/-	-/-	LSU*	TBD	TBD		
26	-/-	-/-	at Alabama*	TBD	TBD		
30	-/-	-/-	TEXAS <sup>5</sup>	ESPN/2/U	TBD		
FE	BRU	ARY					
2	-/-	-/-	at Missouri*	TBD	TBD		
6	-/-	-/-	TENNESSEE*	TBD	TBD		
9	-/-	-/-	ARKANSAS*	TBD	TBD		
13	-/-	-/-	AUBURN*	TBD	TBD		
17	-/-	-/-	at Vanderbilt*	TBD	TBD		
20	-/-	-/-	at Tennessee*	TBD	TBD		
23	-/-	-/-	TEXAS A&M*	TBD	TBD		
27	-/-	-/-	FLORIDA*	TBD	TBD		

All times Eastern | \*SEC conference game | HOME GAMES IN CAPS <sup>1</sup>Bluegrass Showcase (Rupp Arena | Lexington, Ky.) <sup>2</sup>Champions Classic (Bankers Life Fieldhouse | Indianapolis) <sup>3</sup>Holiday Hoopsgiving (State Farm Arena | Atlanta) <sup>4</sup>CBS Sports Classic (Rocket Mortgage FieldHouse | Cleveland) <sup>5</sup>SEC/Big 12 Challenge (Rupp Arena | Lexington, Ky.) SEC Tournament (Bridgestone Arena | Nashville, Tenn.)

#### **BROADCAST INFO**

-/- -/- at Ole Miss\*

-/- SEC Tournament<sup>6</sup>

#### **TELEVISION**

MARCH

10

Play-by play: Karl Ravech Analyst: Jimmy Dykes

#### HOME RADIO

Play-by play: Tom Leach Analyst: Mike Pratt

#### SATELLITE RADIO

Sirus: 84 XM: 84 Internet: 84



TBD

TRD

TBD

**TBD** 





.878

UK Devin Askew

GT Rodney Howard

## TV CHART



JACOB TOPPIN

Sophomore **Forward** 6-9 | 194 Brooklyn, N.Y. Rhode Island @Jtoppin0 @jtoppin\_0 (TOPP-in)



DEVIN Askew

Freshman | Guard 6-3 | 198 Sacramento, Calif. Mater Dei @babydev5 @babydev

(ASK-you)



BRANDON Boston Jr.

Freshman | Guard 6-7 | 185 Norcross, Ga. Sierra Canyon @bboston\_ @ @brandonboston



TERRENCE CLARKE

Freshman | Guard 6-7 | 194 Boston Brewster Academy @terrenceclarke\_ @tclarke



DAVION 10 MINTZ

Graduate | Guard 6-3 | 196 Charlotte, N.C. Creighton @deemintz1 @ davion (DAY-vee-on)



DONTALE ALLEN

R-Freshman Guard 6-6 | 198 Falmouth, Kv. Pendleton County @DontaieAllen11 @dontaieallen11 (DON-tay)



KEION BROOKS JR. Sophomore

Forward 6-7 | 205 Fort Wayne, Ind. La Lumiere School @klbj.xii (KEY-on)



RILEY WELCH

Senior | Guard 6-0 | 185 Littleton, Colo. College of the Desert @Riley\_\_Welch @riley\_\_welch Riley.Welch13



**BRENNAN** CANADA

Sophomore **Forward** 6-6 | 198 Mount Sterling, Ky. George Rogers Clark @brennanc14 @ @brennanc14



ZAN **20** PAYNE

R-Sophomore **Guard/Forward** 6-4 | 215 Lexington, Ky. Lexington Catholic @young\_payne2321 @alexander.payne23



CAM'RON **FLETCHER** 

Freshman **Forward** 6-6 | 215 St. Louis Vashon @CamRonFletcher1 @camron

(CAM-run)



ISAIAH JACKSON

Freshman | **Forward** 6-10 | 206 Pontiac, Mich. Waterford Mott @IJackson22 @@isaiahjackson22



KAREEM WATKINS

Freshman | Guard 5-8 | 145 Camden, N.J. Kingsway Regional @ @stink\_cvp



**OLIVIER** SARR

Senior | Forward 7-0 | 237 Bordeaux, France Wake Forest @sarr\_olivier @ @olivier\_sarr



LANCE WARE

Freshman | **Forward** 6-9 | 223 Camden, N.J. Camden @lanceware12 @lance.ware





**JOHN CALIPARI** 

Head Coach 12th Season @UKCoachCalipari @ukcoachcalipari @UKCoachCalipari (cal-uh-PEAR-ee)



**TONY BARBEE** 

Assoc. to the HC Seventh season at UK First season as assoc. to HC @CoachTonyBarbee @abarbee2250



**BRUISER FLINT** 

Assistant Coach First season at UK First season as assistant @bruflint14



**JOEL JUSTUS** 

**Assistant Coach** Seventh season at UK Fifth season as assistant @UKCoachJustus @ukcoachjustus



**JAI LUCAS** 

Assistant Coach/ **Recruiting Coord.** First season at UK First season as assistant @CoachJLuc @jai.luc (jay)

Head Coach: John Calipari (Clarion, 1982)



**JOHN ROBIC** Special Asst. to the HC/Basketball Ops.

12th season at UK Fifth season as special asst.

	Alphabetical Roster						
No.	NAME	Pos.	Нт.	WT.	CL.	HOMETOWN (PREVIOUS SCHOOL)	
11	Dontaie Allen	G	6-6	198	R-Fr.	Falmouth, Ky. (Pendleton County)	
2	Devin Askew	G	6-3	198	Fr.	Sacramento, Calif. (Mater Dei)	
3	Brandon Boston Jr.	G	6-7	185	Fr.	Norcross, Ga. (Sierra Canyon)	
12	Keion Brooks Jr.	F	6-7	205	So.	Fort Wayne, Ind. (La Lumiere)	
14	Brennan Canada	F	6-6	198	So.	Mount Sterling, Ky. (George Rogers Clark)	
5	Terrence Clarke	G	6-7	194	Fr.	Boston (Brewester Academy)	
21	Cam'Ron Fletcher	F	6-6	215	Fr.	St. Louis (Vashon)	
23	Isaiah Jackson	F	6-10	206	Fr.	Pontiac, Mich. (Waterford Mott)	
10	Davion Mintz	G	6-3	196	Gr.	Charlotte, N.C. (Creighton)	
21	Zan Payne	G/F	6-4	215	R-So.	Lexington, Ky. (Lexington Catholic)	
30	Olivier Sarr	F	7-0	237	Sr.	Bordeaux, France (Wake Forest)	
0	Jacob Toppin	F	6-9	194	So.	Brooklyn, N.Y. (Rhode Island)	
55	Lance Ware	F	6-9	223	Fr.	Camden, N.J. (Camden)	
25	Kareem Watkins	G	5-8	145	Fr.	Camden, N.J. (Kingsway Regional)	
13	Riley Welch	G	6-0	185	Sr.	Littleton, Colo. (College of the Desert)	

#### On the Bench

Associate to the Head Coach: Tony Barbee (UMass, 1993) Assistant Coaches: James "Bruiser" Flint (St. Joseph's, 1987)

Joel Justus (UNC Wilmington, 2004)
Jai Lucas (Texas, 2011)
Special Assistant to the HC/Basketball Ops.: John Robic (Denison, 1986)
Assoc. AD/Basketball Operations: Chris Woolard (UCLA, 1997)
Director of Basketball Admin.: Will Barton (Kentucky, 2013)

Strength and Conditioning Coach: Robert Harris (Kentucky State, 2009)

Athletic Trainer: Geoffrey Staton (North Carolina, 2007) Equipment Manager: Mark Evans (Kentucky, 2013) Recruiting Analyst: Brady Kennedy (Kentucky, 2016)

# **POLLS, STATS, MEDIA INFO**

## **Weekly Media Schedule**

Practice: 10 a.m.

Travel day

vs. Georgia Tech | 5 p.m.

Day off

Practice: 2:30 p.m.

No media availability

Practice: 2:30 p.m.

No media availability

Practice: 2:30 p.m. No media availability 1<sub>Fri.</sub>

all times ET unless indicated otherwise

Media availability: 1:45 p.m. Calipari | Players

Practice: 2:30 p.m

#### Communications & PR Staff



#### **Eric Lindsey**

Director

Cell - 859.619.0944

Email - eric.lindsev@ukv.edu



#### Deb Moore

Associate Director

Cell - 859.559.5781 Email - deb.moore@uky.edu

#### **Media Information**

#### CREDENTIAL REQUESTS

Requests for single-game credentials will open 14 days prior to the contest and close 7 days prior to game day online at sportssystems.com/Kentucky.

#### CREDENTIAL CRITERIA

The University of Kentucky's decision to issue credentials to a media outlet for the purposes of covering a UK basketball home or away event is determined by a variety of factors. They include

- Amount of coverage given to Kentucky throughout
- Amount of coverage given to Kentucky (moughout the season Intention/ability to cover all 22 sports at Kentucky Distribution/size of publication: free, subscription, sale on newsstands, website traffic, etc. Radio or TV station program format and size of
- audience
  Length of existence of the publication, amount of original copy generated, number of full-time employees of the publication and the journalistic experience of the reporter(s)

  Attendance at Kentucky media sessions, including

- Attendance at Kentucky media sessions, including Olympic sport opportunities Space availability Professionalism, which includes but is not limited to conduct at games, press conferences, practices, on social media, etc.

The University of Kentucky has the right to revoke credentials under its own discretion.

#### INTERVIEW POLICIES-GENERAL

All interviews with University of Kentucky basketball players or staff members must be arranged through the Communications and Public Relations office. Media should never contact a player or coach directly.

The Wildcat Coal Lodge, dormitories, team locker rooms and other team quarters are private team areas. Media members are not permitted in these areas unless accompanied by appropriate university personnel.

#### PRACTICE/PRESS CONFERENCES

Other than announced exceptions, UK basketball practices are closed to the media.

Player interviews are conducted prior to practices the day before a game and will be available to all UK media via Zoom. UK will accept requests for player interviews, but they must be submitted 24 hours prior to the scheduled availability.

Coach John Calipari or an assistant coach will meet with members of the media immediately following player interviews

Gameday shoot-arounds are closed to the media.

#### TELEPHONE PLAYER INTERVIEWS

Telephone interviews are available to the media on a call-back basis. Individual player and coach telephone numbers will not be given to members of the media.

Players are instructed not to conduct interviews when contacted office will arrange for telephone interviews and Public Relations office will arrange for telephone interviews at a time most convenient for the student-athlete.

Other special requests are handled on a case-by-case basis.

#### POSTGAME INTERVIEWS

Following each game, there is a cooling-off period, during which time the players shower and dress. Approximately 10 minutes after the game ends, Coach Calipari conducts his postgame press conference while a player speaks to the UK Sports Network.

Following Coach Calipari's Zoom press conference and the cooling-off period, selected UK players are available via Zoom.

#### The Polls

#### **Associated Press Top 25** Nov. 29

- 1. Gonzaga (57)
- 2. Baylor (6)
- Iowa
- Wisconsin 4.
- 5. Illinois
- 6. Duke
- 7. Kansas
- 8. Michigan State
- 9. Creighton
- 10. Houston
- 11. West Virginia
- 12. Villanova
- 13. Tennessee
- 14. North Carolina
- 15. Virginia
- 16. Virginia Tech
- 17. Texas Tech
- 17. Texas
- 19. Richmond
- 20. Kentucky
- 21. Oregon
- 22. Florida State
- 23. Ohio State
- 24. Rutgers
- 25. Arizona State

Receiving Votes: Michigan 90, San Diego State 86, Saint Louis 69, Louisville 55, Alabama 52, Florida 45, Indiana 38, UCLA 14, Maryland 9, Providence 7, Stanford 7, UConn 6. Clemson 4. LSU 3. Arkansas 2. TCU 1. Lóyola Chicago 1, BÝU 1, Colorado 1

#### **USA Today Coaches Poll** Preseason

- 1. Baylor (12)
- 2. Gonzaga (10)
- 3. Villanova (8)
- 4. Virginia
- 5. Kansas
- 6. Iowa 7.
- Wisconsin 8. Duke
- 9. Kentucky
- 10. Illinois
- 11. Creighton
- 12. Michigan State
- 13. Texas Tech
- 14. Tennessee
- 15. West Virginia
- 16. North Carolina 17. Arizona State
- 18. Houston
- 19. Florida State
- 20. Oregon
- 21. UCLA
- 22. Texas
- 23. Rutgers 24. Ohio State
- 25. Alahama

Receiving Votes: Louisville, Florida, Michigan, LSU, San Diego State, Dayton, Richmond, Maryland, Indiana, Seton Hall, Memphis, UConn, Stanford, Oklahoma State, Northern Iowa, BYU, Syracuse, Providence, Purdue, Arkansas, Western Kentucky, Stephen F. Austin, Saint Mary's, Loyola-Chicago, Georgia Tech

## UK in the Rankings (through Nov. 29)

#### Team Rankings

Category	Stat	SEC [NCAA]
Scoring	69.0	9th [179th]
Scoring Defense	62.0	3rd [59th]
Scoring Margin	+7.0	6th [116st]
Free-Throw %	.657	8th [182nd]
Field-Goal %	.425	8th [159th]
Field-Goal % Def.	.359	3rd [38th]
3-Point FG %	.191	11th [257th]
3-Point FG % Def.	.224	3rd [28th]
Rebounds Per Game	44.67	3rd [36th]
Opponent Rebs. Per Game	34.33	8th
Rebounding Margin	+10.33	4th [40th]
Blocks Per Game	7.0	1st [6th]
Assists Per Game	10.3	10th [218th]
Steals Per Game	6.3	10th [155th]
Turnover Margin	-3.67	9th [204th]
Assist-to-TO Ratio	0.60	10th [236th]
Off. Rebs. Per Game	15.0	3rd [30th]
Def. Rebs. Per Game	29.67	5th [71st]
Def. Rebound %	.712	9th
Off. Rebound %	.402	2nd
3-Point FG Per Game	3.0	11th [259th]

#### **Individual Rankings**

Category/Player	Stat	SEC [NCAA]
Blocks Per Game/Jackson	4.0	2nd [4th]
Blocks Per Game/Sarr	1.67	T4th [95th]
Blocks Per Game/Ware	1.0	T10th [166th]
Def. Rebs. Per Game/Jackson	6.0	T4th [123rd]
Def. Rebs. Per Game/Boston Jr.	5.0	T10th [241st]
Field-Goal Percentage/Clarke	.526	13th
Free-Throw Percentage/Boston Jr.	.818	13th [215th]
Minutes Per Game/Clarke	33.77	3rd [159th]
Minutes Per Game/Boston Jr.	33.61	4th [171st]
Off. Rebs. Per Game/Jackson	4.0	T2rd [26th]
Off. Rebs. Per Game/Boston Jr.	2.67	T11th [169th]
Off. Rebs. Per Game/Sarr	2.67	T11th [169th]
Points Per Game/Boston Jr.	15.67	14th [242nd]
Rebounds Per Game/Jackson	10.0	T5th [38th]
Rebounds Per Game/Boston Jr.	7.67	9th [162nd]
Rebounds Per Game/Sarr	6.67	T14th

#### SEC Standings (through Dec. 2)

Team	SEC Record	Overall Record	Games Back
Arkansas	0-0 (.000)	3-0 (1.000)	-
Florida	0-0 (.000)	2-0 (1.000)	-
Georgia	0-0 (.000)	2-0 (1.000)	-
Missouri	0-0 (.000)	2-0 (.000)	-
Texas A&M	0-0 (.000)	2-0 (1.000)	-
Vanderbilt	0-0 (.000)	1-0 (1.000)	-
Alabama	0-0 (.000)	3-1 (.750)	-
LSU	0-0 (.000)	2-1 (.667)	-
South Carolina	0-0 (.000)	1-1 (.500)	-
Auburn	0-0 (.000)	1-2 (.333)	-
Kentucky	0-0 (.000)	1-2 (.333)	-
Mississippi State	0-0 (.000)	1-2 (.333)	-
Ole Miss	0-0 (.000)	0-0 (.000)	-
Tennessee	0-0 (.000)	0-0 (.000)	-

#### Upcoming in the SEC

#### Dec. 5-9

Saturday, Dec. 5		
ipscomb at Arkansas	6 p.m.	SEC Network+
South Carolina at Houston	6 p.m.	ESPN+
Sunday, Dec. 6		
Stetson at Florida	2 p.m.	SEC Network
Missouri at Wichita State	2 p.m.	ESPN2
JT Rio Grande at Texas A&M	4 p.m.	SEC Network
(entucky vs. Georgia Tech	5 p.m.	ESPN
ouisiana Tech at LSU	6 p.m.	SEC Network
Monday, Dec. 7		
North Georgia at Georgia	7 p.m.	SEC Network+
Tuesday, Dec. 8		
Arkansas at Tulsa	TBD	ESPN+
Montana at Georgia	7 p.m.	SEC Network
/anderbilt at SMU	8 p.m.	ESPN+
ackson State at Mississippi State	9 p.m.	SEC Network
Wednesday, Dec. 9		
iberty at Missouri	8:15 p.m.	SEC Network

All times Eastern

TV Network



Contest

#### Honoring the Cats

#### Brandon Boston Ir.

- Wooden Award Preseason Top 50
- · Bluegrass Showcase All-Tournament Team
- Preseason All-SEC First Team (Media/ Coaches
- Julius Erving Award Preseason Watch List
- CBS Sports Preseason All-America Third Team
- Stadium Preseason All-America Third Team
- Naismith Trophy Preseason Watch List
- NABC Player of the Year Preseason Watch List

#### **Terrence Clarke**

- · Jerry West Award Preseason Watch List
- Naismith Trophy Preseason Watch List

#### Isaiah Jackson

Karl Malone Award Preseason Watch List

#### **Olivier Sarr**

- Wooden Award Preseason Top 50
- Bluegrass Showcase All-Tournament Team
- Preseason All-SEC Second Team (Media/ Coaches)
- Kareem Abdul-Jabbar Award Preseason Watch List
- ESPN's Dick Vitale Preseason All-America First Team

#### Wildcats Fall Short in Upset Bid Over No. 7/5 Kansas

Jalen Wilson scored 21 of his career-high 23 points in the second half and posted his first double-double to help No. 7/5 Kansas get past No. 20/9 Kentucky 65-62 on Tuesday night in the Champions Classic.

Wilson grabbed 10 rebounds as the Jayhawks (2-1) won their second straight since losing their opener to top-ranked Gonzaga. Ochai Agbaji had 17 points.

Kentucky (1-2) was led by Brandon Boston Jr. and Davion Mintz, who each scored 12. Mintz had a chance to tie it with five seconds to go but his 3-pointer was off the mark and Kansas grabbed the rebound.

This matchup between college basketball's two winningest programs was no classic.

It was sloppy, ugly and disjointed in an empty Bankers Life Fieldhouse in Indianapolis that had no fans, no cardboard cutouts and no piped-in noise except during timeouts. And the lack of intensity was palpable throughout the game.

Kansas shot 30% from the field, missing three of four free throws during one stretch in the final minute when it could have sealed the win. Kentucky shot 36% but couldn't even grab the rebound after Agbaji missed his second free throw during the stretch.

The Wildcats took an early double-digit lead but after closing to 35-29 at halftime, Kansas opened the second period on a 10-3 run to take the lead.

But the offensive woes prevented either team from taking control until Agbaji broke a 55-all tie with a rare 3-pointer at the 2:43 mark. His dunk on the next possession finally gave Kansas some breathing room.

"They've got to go through this," Kentucky head coach John Calipari said. "It's all part of the growth of this. They punked us. We couldn't even bring in the ball."

- The Wildcats fell to 5-5 in the Champions Classic, tied with Kansas. Duke leads the event with a 6-4 record and Michigan State is 4-6 after the beating the Blue Devils in Durham, North Carolina, earlier in the night
- UK is 63-34 all-time under Calipari against Associated Press Top 25 ranked teams
- Kentucky falls to 55-14 under Calipari following a loss
- The Wildcats led by as many as 13 in the first half. UK is now 282-9 (.969) all-time under Calipari when leading by at least 10 at any point in the game
- UK held Kansas to just 29.9% (20 of 67) from the floor. It's the second time this season UK has held an opponent to less than 30% (Morehead State), but the Wildcats dropped to 203-20 (91.0%) under Calipari when holding a team to 40% or less from the floor
- Kentucky made just three 3-pointers on 21 attempts (.14.3%). UK is shooting just 19.1% (9 of 47) through the first three games

#### Mr. Jackson is For Real

Throughout the preseason, every scholarship player and coaching staff member participated in a media conference call. The general consensus? Isaiah Jackson was easily the surprise of the early season practices. And through three games, he's lived up to the hype.

Jackson is averaging 7.3 points, 10.0 rebounds and 4.0 blocks per game, while shooting 45.0% from the field. He's logged back-to-back games with 12 or more rebounds and introduced himself to the nation in a nationally-televised game in the Champions Classic against No. 7/5 Kansas with seven points, eight blocks and 12 boards.

The eight blocks are the most for a UK player since Willie Cauley-Stein had nine against Boise State on Dec. 10, 2013. It's the most ever by a UK player against an Associated Press top-10 opponent in program history. Andre Riddick held the record with seven swats against No. 1 Arkansas on March 12, 1994. National Player of the Year Anthony Davis produced three games with six rejections against top-10 ranked teams during his one-year career at Kentucky, including six in the national title game against Kansas on April 2, 2012.

Jackson joins Davis (vs. St. John's, Dec. 1, 2011) and Sam Bowie (vs. Vanderbilt, Feb. 21, 1981) as the only players in school history with at least 12 rebounds and eight blocks in a single game.

Three players in program history amassed 100 or more blocks in a season in three straight years: Davis (2011-12), Nerlens Noel (2012-13) and Cauley-Stein (2013-14). Here's how Jackson compares to their starts through the first three games:

- Anthony Davis: 15 blocks, 22 rebounds, 40 points
- Nerlens Noel: 7 blocks, 24 rebounds, 35 points
- Willie Cauley-Stein: 6 blocks, 24 rebounds, 15 points
- Isaiah Jackson: 12 blocks, 30 rebounds, 22 points

#### **Bounce Back**

Kentucky doesn't lose often during the John Calipari era, but when the Wildcats do, they almost always bounce back. UK is 55-14 under Calipari following a loss (record does not count end-of-season losses).

For the second time in two seasons, UK has lost twice. After losing in back-to-back games in Las Vegas a season ago, Kentucky has dropped consecutive games to Richmond and Kansas in the early stages of 2020-21 as it navigates its way through a tough schedule with an extremely young team.

Kentucky has only lost more than two games once under Calipari losing four straight during the 2017-18 season. Previously, the last time UK lost four games in a row was in February 2009, when the Wildcats dropped four straight games to end the regular season. It was the first time Calipari had lost four straight since the end of the 2004-05 season at Memphis.

UK has never lost back-to-back home games under Calipari.

#### **Calipari-Pastner Connection**

John Calipari has made it known that he doesn't enjoy coaching against friends. In that regard, Sunday won't be particularly enjoyable for Calipari as he's pitted against one of his former Memphis assistants.

Pastner was on Calipari's staff during his final season at Memphis in 2008-09. After earning a reputation as a tireless recruiter at Arizona and then at Memphis, Pastner took over the reins at Memphis when Calipari took the Kentucky job, becoming the youngest coach in NCAA Division I basketball at the time at 31 years old.

In seven seasons in Memphis, Pastner continued the successful run Calipari had built with four NCAA Tournament appearances in seven seasons. He took over at Georgia Tech for the 2016-17 season and is now in his fifth season.

It will be the second time Calipari and Pastner have gone head-to-head. Calipari is 17-0 all-time vs. his former assistant coaches in regular-season games, including defeating Georgia Tech 67-53 in Rupp Arena last season.

#### **Brooks Remains Doubtful, Needs 'More Time'**

Sophomore forward Keion Brooks Jr. -- the only returning scholarship player who played a season ago -- did not play in any of Kentucky's first three games and appears to be doubtful for the matchup vs. Georgia Tech after an update from John Calipari on Monday in a meeting with reporters.

"Let's hope in the next two or three weeks he's back and then we can figure out what we do from there," Calipari said. "The doctors just want him to take more time."

Brooks averaged 4.5 points and 3.2 rebounds in 31 games, including six starts, in 2019-20. Without him in the lineup, Kentucky has played



2020-21 Lead-Deficit Con	nparison
--------------------------	----------

Opponent	Biggest Lead	Biggest Deficit	Biggest Run	Changes	Ties	Led	Trailed	Result
MOREHEAD ST	. 39 (2nd)	N/A	7-0	0	1	38:29	0:00	W, 81-45
RICHMOND	6 (2nd)	16 (2nd)	6-0	14	12	10:36	21:55	L, 76-64
vs. Kansas	13 (1st)	5 (2nd)	15-0	6	8	26:14	8:30	L, 65-62
vs. Georgia Teo	:h							
NOTRE DAME								
vs. UCLA								
at Louisville								
SOUTH CAROL	INA							
at Mississippi S	State							
VANDERBILT								
at Florida								
ALABAMA								
at Auburn								
at Georgia								
LSU								
at Alabama								
TEXAS								
at Missouri								
TENNESSEE								
ARKANSAS								
AUBURN								
at Vanderbilt								
at Tennessee								
TEXAS A&M								
FLORIDA								
at Ole Miss								
BIGGEST/MOS	т 39	16	15-0	14	12	38:29	21:55	
TOTALS						75:29	30:25	

its first three games without a single scholarship player who played for UK last season.

#### **Forever Young**

With Keion Brooks Jr., who averaged 4.5 points and 3.2 rebounds in 31 games, including six starts, as the lone major contributor to the roster from last season UK was tasked with replacing 94% of its scoring from last season. That's the most of the John Calipari era. It also had to replace 98.6% of its minutes, 84.4% of its rebounds, 92.0% of its assists and 91.5% of its blocks -- and Brooks has yet to play this season.

According to a recent NCAA survey, Kentucky's three scholarship returners was among the nation's least amount of returning experience.

Through games on Dec. 1, KenPom.com lists UK's average lineup experience at 0.66, the most inexperienced team in the nation that has played in a game in 2020-21.

That's, of course, nothing new for John Calipari's teams. Only the 2010-11 team's average years of experience was greater than 1.0 with an average of 1.16 years in 12 years under Calipari. The youngest team was the 2017-18 squad with an average age of 0.18.

#### Cats Don't Count on the Long Ball

New rules that moved the 3-point line to the international basketball distance of 22 feet, 1.75 inches had an impact on college basketball last season. The Wildcats were not immune.

A season after Kentucky shot 34.3% from behind the arc ranked 122nd in the country, trouble from behind the arc has creeped into the 2020-21 season as well.

The Wildcats rank near the bottom nationally in both 3-point field goals per game (ranked 259th with 3.0 per game) and 3-point scoring distribution (only 13.0% of UK's points come from 3s, which was 247th thus far) and have taken 20 fewer 3-pointers than the opposition. Additionally, the Wildcats have already made four or fewer 3-pointers in two games.

If you've followed John Calipari's teams over the years, Kentucky has never relied on the 3-point shot. While teams nationally are taking more 3-point shots than ever before, UK has bucked the trend and played to the style that's best suited for that particular group.

The highest percentage of 3-point shots taken under Calipari was the 2010-11 Final Four team that lofted 32.4% of its shots from beyond the arc. No surprise, that team consisted of Brandon Knight and Doron Lamb on the perimeter is also Calipari's top 3-point shooting team at Kentucky.

Calipari typically likes his teams to take between 20 to 24 3-point attempts per game. UK has attempted 47 3-pointers in its three games but made just nine thus far. Kentucky's 19.1% mark from 3 is its worst percentage through three games of the Calipari era.

Not relying on the 3 certainly doesn't hurt the Wildcats. UK is 10-2 all-time under Calipari when making one or fewer from long range.

Oddly enough, Kentucky shot the ball from deep considerably better in hostile territory last season. The Wildcats made 47.2% from long range in true road games but only 28.9% at home and 25.9% in their three neutral-site games.

Year	% of Attempts from 3	3-Point FG%
2009-10:	.313	.331
2010-11:	.324 (highest)	.397 (highest)
2011-12:	.265	.378
2012-13:	.293	.346
2013-14:	.276	.332
2014-15:	.271	.349
2015-16:	.310	.366
2016-17:	.316	.353
2017-18:	.258 (lowest)	.357
2018-19:	.296	.354
2019-20	.266	.343
2020-21	.260	.191 (lowest)

#### **Value the Rock**

Kentucky head coach John Calipari was surprised by his team's offensive efficiency and ability to both take care of the ball and share the ball in the team's season opener vs. Morehead State. With 18 assists that game, UK shot 55.9% from the floor and averaged 1.19 points per possession.

Unfortunately it set some early false expectations.

Like most young and inexperienced teams, this group has struggled on offense over the last two games, losses to Richmond and Kansas, who are both nationally ranked.

UK turned the ball over 21 times and totaled just five assists -- including zero in the second half -- vs. Richmond. The five assists were tied for the lowest of the John Calipari era. The Wildcats were only marginally better vs. Kansas with 16 turnovers and just eight assists.



As a result, Kentucky has struggled to find easy shots and has shot just 36.1% from the floor and 9.7% from 3. Kentucky averaged 0.83 points per possession vs. Richmond and 0.85 vs. Kansas.

#### **Big and Tall**

This Kentucky team certainly passes the eye test.

The 2020-21 group has length at every position. Ten of the 15 players on the roster are 6-foot-6 or taller, including nine of the 12 scholarship players.

The team has an average height of 77.7 inches, just a touch less than 6-6 per player. That's among John Calipari's tallest teams at Kentucky. Only the 2009-10 (79 inches), 2010-11 (78.6), 2017-18 (78.1) and 2019-20 (77.9) squads averaged more height. Remove UK's three walk-ons of Brennan Canada (78 inches), Riley Welch (72) and Kareem Watkins (68) and the average height goes up to 78.9 inches, about 6-7 per scholarship player.

Senior forward Olivier Sarr is the 10th 7-footer in UK history and the first since Isaac Humphries in 2016-17.

According to KenPom.com, Kentucky's average used height of 79.2 inches is the third-tallest team in the nation, through games on Dec. 2.

But length isn't just measured by height. Wingspan is perhaps the most important factor of all, which this team has plenty of. Five players feature a wingspan of seven feet or more, led by Sarr at 87.5 inches, almost 7-4.

Measurable-wise, sophomore forward Jacob Toppin has the best maximum vertical leap on the team at 42.5 inches. Cam'Ron Fletcher checked in at 40.0.

Also of note, 6-9 freshman forward Isaiah Jackson ran the fastest 3/4-court spring at 3.21 seconds, and sharpshooting redshirt freshman guard Dontaie Allen has a hand width of 11.5 inches, tops on the team.

#### **Cats Deliver the Knockout Punch**

Kentucky is 282-9 (.969) in the John Calipari era when leading by at least 10 points at any time in the contest.

Ironically, two of the last five instances UK has let a double-digit lead slip away came on the road at South Carolina. The Wildcats led by as many as 14 in Columbia, South Carolina, on Jan. 15, 2020, but the Gamecocks rallied behind a buzzer-beating 3-pointer for the 81-78 win. It was the first time UK let a double-digit lead slip away since Auburn rallied for an overtime win in the 2019 Elite Eight. UK surrendered a 13-point loss to No. 7/5 Kansas on Dec. 1

Seven of the nine losses are to conference opponents.

Perhaps most impressive of all is that 71.1% of games Calipari has coached in at Kentucky have produced 10-point leads at some point during the game for UK. The Wildcats have led by 10 points or more in a whopping 85.2% of Calipari's 331 career wins at Kentucky.

#### Hold Them to 55 Points, 40%

Defense has always been a recipe for success for the Wildcats under John Calipari. The special ingredient: 55 points. UK is a perfect 78-0 under Calipari when holding the opponent to 55 points or fewer, including 1-0 this season after holding Morehead State to 45 points.

The Wildcats are 186-7 (96.4%) under Calipari and 1-0 this season when limiting the opponent to 63 points or less. Kentucky's 61-59 loss to Tennessee in 2017-18 snapped a 60-game winning streak when holding the opponent to 63 or less.

Kentucky also fares well when it keeps the competition to 40% or less from the floor. UK is 203-20 (91.0%) vs. opponents under Calipari when its field-goal percent is 40% or less. The Wildcats are 1-1 this season when that occurs.

#### Kentucky's Schedule Packs a Punch

Kentucky's schedule is always among the toughest in the country and this season will certainly be no different.

UK's nonconference slate alone will see the Wildcats play Kansas in the Champions Classic,

features non-conference games against Atlantic Coast Conference foes Georgia Tech (Dec. 6 in Atlanta), Notre Dame (Dec. 12 in Rupp Arena) and Louisville (Dec. 26 at the KFC Yum! Center), UCLA (Dec. 19) as a part of the CBS Sports Classic, and sees the Wildcats host Texas on Jan. 30 in the SEC/Big 12 Challenge.

Four Kentucky opponents are ranked in the Nov. 30 Associated Press Top 25, including three nonconference opponents in Kansas (No. 7), Texas (No. 17) and Richmond (No. 19). Louisville and UCLA sit just outside of the top 25 and are receiving votes.

Tennessee, at No. 13, is the other Southeastern Conference program ranked among the AP Top 25. Four more teams in LSU, Florida, Alabama and Arkansas sit just outside the top 25 and received votes. Kentucky plays Tennessee, Florida and Alabama twice. Based on the current AP Top 25, UK will have five total matchups in 2020-21 against top-25 opponents.

UK's 2020-21 opponents combined to go 399-286 last season, a .582 winning percentage. Eight of the Wildcats' 22 total competitors ranked in the top 50 of the NCAA Evaluation Tool.

Adhering to the NCAA Division I Council's framework for scheduling, UK will play in 24 regular-season games with one three-game multi-team event, resulting in 27 total games before postseason play. The Wildcats will play nine nonconference opponents to go along with 18 SEC matchups. SEC play begins Dec. 29.

The league has built-in make-up dates scheduled for March 5-7 in case games are postponed due to COVID-19 safety protocols.

#### Schedule Update: Detroit Returns to the Schedule

Kentucky has rescheduled its previously postponed game vs. Detroit Mercy for Dec. 15 at 5 p.m. in Rupp Arena.

The game was originally scheduled for Nov. 27 on the second day of the Bluegrass Showcase but was postponed. The Titans did not participate in any games that week due to COVID-19 safety protocols. SEC Network will televise the Dec. 15 matchup.

Tickets and parking permits for the original Nov. 27 date with Detroit Mercy will be valid for the rescheduled game against the Titans and ticket holders do not need to take further action. Mobile ticket management features will be available to season ticket holders through their Mv UK Account.

Kentucky went 1-1 in its first two Bluegrass Showcase games, winning the season opener vs. Morehead State 81-45, but lost to Richmond, now ranked in the Associated Press Top 25,

#### Even by UK Standards, 2020-21 a Major Roster Overhaul

With an unmatched ability to prepare and produce players for the NBA Draft, Kentucky is used to major roster overhauls on an annual basis. But the one the Wildcats faced in 2020-21 was perhaps their most challenging yet.

UK said farewell to nine players, five starters and eight of the top nine scorers from the 2019-20 roster. Nick Richards, Immanuel Quickley, Ashton Hagans, EJ Montgomery and Tyrese Maxey all forfeited their remaining eligibility and declared for the NBA Draft, with three of them earning selection in the Nov. 18 draft. Nate Sestina's college eligibility expired, Johnny Juzang transferred, Ben Jordan returned to baseball full time and Kahlil Whitney departed for a professional career midseason.

That left the Wildcats with just one scholarship player who played in 2019-20: Keion Brooks Jr., who averaged 4.5 points and 3.2 rebounds in 31 games, including six starts. And he has yet to play this season with a lingering left leg injury.

UK was tasked with replacing 94% of its scoring from last season, 98.6% of its minutes, 84.4% of its rebounds, 92.0% of its assists and 91.5% of its blocks. It's the highest loss of points and assists production of the John Calipari era, and according to a recent NCAA survey of communications directors across the country. UK is replacing a higher scoring percentage than any other school in the country. Only the 2012-13 Kentucky team, which went to the NIT after the 2011-12 won the national title, had to replace more minutes.



## Wing Span 1. Olivier Sarr - 7'3.50"

#### **Max Vertical**

#### **Hand Width**

#### 3/4-Court Sprint 185-Pound Bench

T2. Dontaie Allen - 7'2.50" 2. Cam'Ron Fletcher - 40.0" 2. Keion Brooks Jr. - 10.5" T2. Isaiah Jackson - 7'2.50" 3. Davion Mintz - 39.0" T3. Brennan Canada - 10.0" T4. Keion Brooks Jr. - 7'1" 4. Terrence Clarke - 38.5" T3. Isaiah Jackson - 10.0" 4. Cam'Ron Fletcher - 3.35 4. Riley Welch - 6 reps 5. Isaiah Jackson - 37.5" T4. Lance Ware - 7'1" T5. Devin Askew - 9.75"

1. Jacob Toppin - 42.5" 1. Dontaie Allen - 11.5"

3. Jacob Toppin - 3.33

1. Isaiah Jackson - 3.21 1. Davion Mintz - 14 reps 2. Brennan Canada - 3.31 2. Olivier Sarr - 12 reps 3. Lance Ware - 7 reps

T5. Devin Askew - 3.36 5. Keion Brooks Jr. - 5 reps T5. Jacob Toppin - 9.75" T5. Brandon Boston Jr. - 3.36

T5. Lance Ware - 9.75'

#### Miscellaneous Stats

#### **Charges Drawn**

Olivier Sarr - 1

#### First Sub

Davion Mintz - 3 Isaiah Jackson - 1 Lance Ware - 1

#### 5-Second Violations

Forced by Kentucky - 0 Forced by Opponent - 0

#### 10-Second Violations

Forced by Kentucky - 0 Forced by Opponent - 0

#### **Shot-Clock Violations**

Forced by Kentucky - 2 Forced by Opponent - 1

#### Tipoffs (including OT)

Won by Kentucky - 1 Won by Opponent - 2

#### 3-Point Plays

Brandon Boston Jr. - 1 Terrence Clarke - 1 Olivier Sarr - 1

4-Point Plays



#### UK Freshman Class Ranked No. 1

If it's not an annual certainty at this point, it's at least become a yearly expectation for John Calipari to reel in a top-ranked recruiting class every season. He's *only* done it in *every* year at Kentucky

This year's group is no exception and they have made it known in the team's first three games. Led by Brandon Boston Jr. and Terrence Clarke, the team's two leading scorers, the six scholarship players have accounted for 66.2% of the points, 69.4% of the rebounds, 74.2% of the assists, 73.7% of the steals and 76.2% of the blocks.

The seven-man class includes guards Devin Askew, Boston and Clarke and forwards Isaiah Jackson, Lance Ware and Cam'Ron Fletcher, plus walk-on guard Kareem Watkins. The Wildcats also added three high-impact transfers (more on them to follow), but they are not included in the official signing class rankings.

As for those rankings, UK finished atop them all. ESPN, 247Sports and Rivals each tabbed the Wildcats' haul the No. 1 class in their final team rankings. The Recruiting Services Consensus Index, which tallies major recruiting rankings and plugs them into a formula to calculate a consensus ranking, also ranked it the top class in the country.

With two players rated consensus top-10, five-star prospects and all six of the scholarship signees tabbed four- or five-star players, UK formed its 12th straight top-three signing class under Calipari. Of those 12 classes, eight have been tabbed No. 1 in the final rankings by at least one of the three major recruiting services, the best mark of any team and coach.

Boston, a consensus five-star prospect, is ranked the highest in UK's class. The 6-foot-7 guard out of Norcross, Georgia, is tabbed as high as No. 5 in the Rivals rankings. Boston is UK's highest rated signee since Skal Labissière in 2015 (No. 1 in Rivals, No. 2 in ESPN and 247Sports).

Clarke, a 6-7 guard, is just behind Boston in the rankings. The Boston native is also a consensus five star and is ranked as high as No. 8 by Rivals.

Also picking up five-star ratings by at least one of the three major services were Askew, who earned the elite status from ESPN, and Jackson, who earned the distinction from Rivals Fletcher and forward Ware were consensus four-star prospects.

All have had an impact so far. Boston leads the Wildcats in scoring, Clarke is the second-leading scorer and leader in steals, Jackson leads in rebounds, and Askew paces the team in assists.

#### Three (Transfers) is More

Kentucky's reinforcements haven't just been freshmen; the Wildcats added three high-impact transfers.

UK added Wake Forest forward Olivier Sarr, Creighton guard Davion Mintz and Rhode Island forward Jacob Toppin.

In the team's first three games, the transfers have accounted for 30.4% of the scoring and 22.4% of the rebounding. Sarr had a double-double vs. Richmond, Mintz posted a teamhigh 12 points against No. 7/5 Kansas and Toppin provided a spark off the bench against the

Jayhawks as well.

Sarr, at 7-feet, 255 pounds, enjoyed a breakthrough season in 2019-20 at Wake Forest, averaging 13.7 points, 9.0 rebounds and 1.2 blocks per game. He shot 52.7% from the floor, made the All-Atlantic Coast Conference Third Team and was the runner-up for the 2020 ACC Most Improved Player award.

Sarr is widely regarded as one of the nation's top transfers. He totaled 664 points, 496 rebounds and 81 blocks with 31 starts in three seasons at Wake Forest. He considered entering the NBA Draft before the coaching change in Winston-Salem, North Carolina. Sarr should provide UK with an elite rim protector with considerable size and good athleticism.

A native of Bordeaux, France, Sarr blossomed in his third season with the Demon Deacons. He led the team with 11 double-doubles and 33 blocks, scored in double figures in 23 games and was a two-time ACC Player of the Week. Sarr was particularly good late in conference play, finishing on a six-game double-figure scoring run with three double-doubles.

Sarr posted a double-double in the game vs. Richmond with 17 points and 11 rebounds. A 6-3 guard out of Creighton, Mintz played in 97 games with 79 starts for the Bluejays.

A 6-3 guard out of Creighton, Mintz played in 97 games with 79 starts for the Bluejays. He is expected to add valuable leadership, experience and depth, having totaled more than 100 assists in each of his last two active seasons -- 259 total in his three-year career -- with a 35.0% mark from behind the 3-point line.

Mintz redshirted in 2019-20 after battling an ankle injury in the preseason and then re-aggravating it in practice upon his return, but he started all but one game in the previous two seasons. He started all 35 games for Creighton in 2018-19, averaging 9.7 points, 3.0 assists and 3.0 rebounds in 28.8 minutes per game. Mintz was regarded as the Bluejays' best defender and ranked second on the team with 40 steals.

In his junior season, Mintz scored in double figures in 16 games with a career high of 21 points vs. No. 21 Marquette. He also played all 45 minutes vs. No. 14 Villanova and totaled 19 points, eight rebounds and four assists. He was expected to be a key part of the 2019-20 Creighton squad that went 24-7 and won a share of the Big East title. As a sophomore, Mintz led the Big East and ranked 15th nationally with a 2.83 assist-to-turnover ratio. In 10 games vs. ranked opponents in 2017-18. he totaled 38 assists with just 10 turnovers.

Toppin, a 6-8 forward, is the brother of Dayton's Obi Toppin, the consensus national player of the year in 2019-20. Like his brother Obi, who averaged 20.0 points, 7.5 rebounds and 2.2 assists per game as a redshirt sophomore, Jacob possesses a high upside with good size and great athleticism.

Originally from Brooklyn, New York, Toppin became an immediate contributor for a Rhode Island team that went 21-9 on the season and finished 13-5 in the Atlantic 10. He scored in double figures five times in his freshman season, highlighted by 12 points and eight rebounds vs. Richmond, a potential at-large NCAA Tournament team this past season, and 12 points in 11 minutes vs. Saint Joseph's. He also performed well vs. his future SEC foes Alabama and LSU, scoring 11 points and 10, respectively, in nonconference play.

Toppin showed an ability to stretch the floor with 13 3-pointers, including three vs. Alabama. He shot 42.6% from the floor.

#### UK's Record vs. AP Ranked Opponents and as an AP Ranked Opponent Under Cal Opponent Rank 2 15 20 TOTAL Kentucky (RK) 1 3 8 9 10 11 14 16 17 21 22 24 25 RV NR 1-0 2-0 2-0 0-1 0-1 2-0 1-0 \_ 0-1 2-0 1-0 1-0 \_ 1-0 3-0 1-0 6-2 46-3 69-8 1-0 0-1 1-0 0-1 1-0 1-0 1-0 1-0 0-1 4-0 24-0 34-3 3 1-0 0-1 1-0 0-1 1-0 17-0 20-2 0-1 0-1 0-1 1-0 1-0 2-0 9-2 13-5 1-0 0-1 1-0 0-1 1-0 1-0 9-0 13-2 0-1 1-0 1-0 \_ 0-1 1-0 1-0 9-2 13-4 0-1 1-0 0-11-0 5-1 7-3 1-0 1-0 1-0 2-3 13-0 19-4 8-2 8-2 0-1 3-4 14-7 10 11-3 1-0 1-0 0-1 1-0 0-1 2-0 6-1 11-3 1-0 1-0 12 1-0 4-1 7-1 0-1 7-2 7-3 13 0-1 1-1 9-1 10-3 15 1-0 1-0 1-0 6-0 9-0 16 1-0 2-0 4-1 7-1 17 1-1 4-2 5-3 3-2 18 0-1 6-1 9-4 19 1-0 1-0 1-0 2-0 5-0 20 0 - 10 - 11-0 3-1 4-3 1-0 2-1 3-1 21 1-0 5-1 22 1-0 7-1 23 0-1 3-0 3-1 24 0-1 0-1 0-2 25 0-1 0-1 1-1 1-3 RV 0 - 11-0 1-0 2-0 0 - 11-0 1-0 0 - 1NR 1-0 Total 298-69 TOTAL 5-0 2-2 3-2 1-2 1-2 3-4 4-1 2-2 4-3 3-1 3-2 1-2 2-1 4-0 2-1 4-0 3-1 2-2 2-2 1-1 4-0 4-0 1-2 1-1 1-0 Total 63-34

#### **Points Per Possession**

Follies Fel	russe:	931011
Game	Off. PPP	Def. PPP
MOREHEAD STATE	1.19	0.66
RICHMOND	0.83	0.99
vs. Kansas	0.85	0.89
vs. Georgia Tech		
NOTRE DAME		
vs. UCLA		
at Louisville		
SOUTH CAROLINA*		
at Mississippi State*		
VANDERBILT*		
at Florida*		
ALABAMA*		
at Auburn*		
at Georgia*		
LSU*		
at Alabama*		
TEXAS		
at Missouri*		
TENNESSEE*		
ARKANSAS*		
AUBURN*		
at Vanderbilt*		
at Tennessee*		
TEXAS A&M*		
FLORIDA*		
at Ole Miss*		

#### **Overall**

UK offensive high - 1.19 vs. MOREHEAD STATE
UK offensive low - 0.83 vs. RICHMOND
Kentucky SEC offensive high Kentucky SEC offensive low -

Opponent offensive high - 0.99, RICHMOND
Opponent offensive low - 0.66, MOREHEAD STATE
Opponent SEC offensive high Opponent SEC offensive low -

Combining the seven-man freshman class with the three transfers, UK will welcome 10 new players to the roster this year, among the most in college basketball.

#### Wildcats are Underdogs?!

For just the second time in 12 seasons under John Calipari and the first since 2010-11, a season that culminated in a Final Four berth, the Wildcats were not picked to win the regular-season league crown. That preseason honor this season goes to the Tennessee Volunteers, who the media predicted will unseat the Wildcats, the defending SEC champions, in 2020-21.

In most seasons, UK has lived up to the high expectations, having won six regular-season SEC crowns in the Calipari era and a league-high 49 overall after posting a 15-3 record last season. The Wildcats also own six SEC Tournament titles under Calipari.

Each school selected media members that cover their team and additional media from across the nation were selected by the conference office to comprise the voting panel. Points were compiled on a 14-13-12-11-10-9-8-7-6-5-4-3-2-1 basis. Ties were not broken.

#### Boston, Sarr Tabbed Preseason All-SEC

Kentucky newcomers Brandon Boston Jr. and Olivier Sarr were selected to the two preseason All-Southeastern Conference squads by league and national media and the SEC coaches.

Boston and Sarr earned identical honors from the league and the coaches. Boston, a freshman, was an All-SEC First Team pick and Sarr, a senior transfer from Wake Forest, was an All-SEC Second Team selection. Boston picked up votes for SEC Player of the Year in the media poll.

While noteworthy, preseason honors don't always tell the story of the season. Neither Immanuel Quickley nor Nick Richards were picked for the preseason media All-SEC teams or the coaches' All-SEC picks a season ago. Quickley played his way to the coaches' 2020 choice for SEC Player of the Year while making the media's All-SEC First Team, and Richards was an All-SEC First Team selection by both.

Kentucky has featured at least one player on one of the two endof-the-season All-SEC teams (media or coaches) since 2006-07.

#### Four Players on National Watch Lists

Four Wildcats -- Brandon Boston Jr., Terrence Clarke, Isaiah Jackson and Olivier Sarr -- are on major national watch lists to begin the season

Boston and Clarke are two of 50 players on the Naismith Trophy preseason watch list, awarded annually to the national player of the year by the Atlanta Tipoff Club. Boson and Olivier Sarr are on the watch list for the John R. Wooden Award. Boston is also one of 20 players on the National Association of Basketball Coaches' national player of the year honor.

Four Wildcats are on preseason watch lists for the positional player of the year awards presented by the Naismith Memorial Basketball Hall of Fame.

Boston is on the list for the Julius Erving Award (best small forward), Clarke is nominated for the Jerry West Award (best shooting guard), Jackson is tabbed to the Karl Malone Award watch list (best power forward) and Sarr is among the candidates for the Kareem Abdul-Jabbar award (best center).

## Calipari Builds 'Staff of the Future'

Kentucky's bench will look significantly different this season with the additions of Bruiser Flint and Jai Lucas and the departure of Kenny Payne.

Payne, UK's longtime associate head coach and assistant since 2010-11, accepted an assistant coaching position with the New York Knicks in August on Tom Thibodeau's staff. He joins former UK players Julius Randle and Kevin Knox in New York.

The departure of Payne offered Calipari the opportunity to alter some responsibilities and create a new position.

Tony Barbee has moved to a new position, the associate to the head coach, where he will play a central part in helping Calipari run the program. Barbee, who played a key role in Kentucky's game management and Xs and Os as an assistant, will take on increased responsibility in game planning, scouting opponents, and helping Calipari formulate the team's approach in practices and in games.

In terms of additions, Calipari first brought in Flint, a former Calipari assistant with more than 30 years of coaching experience,

to fill Payne's assistant void and hired Lucas, a Texas assistant coach, to be an assistant coach/recruiting coordinator.

Joel Justus will remain in the other assistant role and longtime Calipari right-hand man John Robic will remain a special assistant to the head coach with basketball operations duties.

Calipari looked to NBA coaching staffs as a model for his changes. He has called this new setup :a staff of the future."

With a blue-collar background and an infectious personality, Flint is well known in the college basketball fraternity for his success in both recruiting and developing players. His honest, engaging approach has been the consistent variable behind 20 successful seasons as a Division I head coach at Drexel (2001-02 to 2015-16) and UMass (1996-97 to 2000-01), plus several prominent assistant coaching stops, including seven seasons at UMass under Calipari. He served the last three seasons as an assistant at Indi-

Flint won 331 games as a head coach during his 20 seasons at the helm at UMass and Drexel. Four times he was named Colonial Athletic Association Coach of the Year (2002, 2004, 2009 and 2012) and National Association of Basketball Coaches District Coach of the Year (1998, 2007, 2009 and 2012).

Flint was a member of Calipari's staff at UMass from 1989 through the 1995-96 season, helping build a national program in Amherst, Massachusetts, after 11 straight losing seasons. With Calipari and Flint on staff, the Minutemen made five NCAA Tournament appearances, including the 1996 Final Four run, to go along with five Atlantic 10 regular-season and five A-10 Tournament titles.

Lucas is a former McDonald's High School All American and now a highly respected coach. As an assistant, Lucas has been tasked with taking a lead role in Kentucky's recruiting efforts while filling the traditional on-court roles of an assistant, including helping with game and practice preparation and playing a key role in player development through practice and individual workouts. Additionally, as recruiting coordinator, he manages official and unofficial visits and is responsible for the recruiting strategy for the program.

Lucas spent the previous eight seasons at his alma mater on the University of Texas' coaching staff. A native of Houston, Lucas began his career as a special assistant of the basketball program under Rick Barnes for two seasons. Upon Shaka Smart's hiring, Lucas moved into the director of basketball operations role before being elevated to an assistant coach for the 2016-17 season. He is known in basketball circles for his high-level player development and a penchant for formulating strong relationships.

Also of note, DeWayne Peevy, UK's former deputy director of athletics who also served as the basketball administrator, was named director of athletics at DePaul in August. A longtime confidant of Calipari's, Peevy was in charge of Kentucky's schedule. Kevin Sergent, associate athletic director of compliance, is the new basketball administrator. Sergent and Robic will now oversee scheduling.

#### Big-Game Cal, Cats

John Calipari's teams aren't just good against the best teams in the country, they're great. Not only does Kentucky own a 63-34 record (.649) vs. Associated Press Top 25 teams under John Calipari, UK is 7-4 when both teams are ranked in the AP top five.

All-time, Calipari is 13-8 when both teams are ranked in the AP top five. When both teams are ranked in the AP Top 25, Calipari's all-time record is 86-57, including a 55-30 mark at Kentucky. When both are ranked in the top 10 he has a 27-19 record, including 16-12

By defeating top-ranked Michigan State to start the 2019-20 season, UK knocked off the No. 1 team in consecutive seasons for the first time in school history. Kentucky downed Tennessee on Feb. 19, 2019. With the win over MSU to begin 2019-20, the Wildcats have nine victories over the No. 1 team in 25 tries in program history.

Calipari improved to 6-4 vs. the No. 1 team in his career with the win vs. Michigan State, including 3-2 at Kentucky. According to ESPN, Calipari is the only coach with a winning (.600) percentage against No. 1 ranked teams with a minimum of 10 games faced against the No. 1.

#### Taking Care of Business

Kentucky's 63-34 record vs. opponents ranked in the Associated Press Top 25 in John Calipari's tenure is impressive, but the Wild-

#### **Clutch Free Throws**

Free throws during a two-possession game (six points or less) at any point with 3:00 or less to play or overtime:

Player	FTs	Pct.
Devin Askew	2-2	1.000
Kentucky	2-2	1.000



cats' ability to beat all-comers can't be overlooked. Under Calipari, UK is 268-45 vs. unranked competition, an .856 winning percentage.

#### **Always Efficient**

According to Ken Pomeroy's calculations on kenpom.com, UK's teams under John Calipari have consistently ranked among the most efficient teams in the country per possession.

	Off (B1)	D - ( (D1)	
Season	Offense (Rank)	Defense (Rank)	Overall
2020-21	107.5 (38)	87.5 (11)	21st
2019-20	112.7 (24)	95.1 (52)	29th
2018-19	117.6 (14)	90.1 (8)	8th
2017-18	115.8 (24)	95.4 (22)	17th
2016-17	119.1 (12)	91.4 (7)	4th
2015-16	120.4 (5)	98.0 (53)	6th
2014-15	119.3 (5)	86.5 (2)	1st
2013-14	117.6 (10)	96.9 (41)	11th
2012-13	108.8 (42)	99.1 (129)	42nd
2011-12	122.9 (2)	88.2 (9)	1st
2010-11	118.1 (7)	90.4 (15)	6th
2009-10	116.1 (15)	86.2 (6)	3rd

through games on Dec. 1

#### **Brooks Leads On and Off the Court**

Keion Brooks Jr. was one of 11 Division I men's basketball student-athletes selected to serve on the newly-formed National Association of Basketball Coaches Player Development Coalition. The group is a diverse collection of players who are tasked with providing valuable perspective and feedback on college basketball-related issues.

In addition to creating a vehicle for student-athletes to address current issues, the Player Development Coalition will also provide members with numerous professional and personal development experiences. The coalition will meet quarterly and have regular opportunities to address the NABC Board of Directors and NCAA committees.

"The importance of the coalition is to make sure the players' voices are heard because the players are what make the NCAA go," Brooks said. "I also believe it's important to educate players beyond basketball, with social justice issues and how to carry yourself as a professional."

Members of the initial Player Development Coalition are North Carolina's Armando Bacot, Colorado's Evan Battey, Brooks, Harvard's Kale Catchings, Villanova's Collin Gillespie, Gonzaga's Corey Kispert, Michigan State's Joshua Langford, Duke's Wendell Moore Jr., TCU's RJ Nembhard, Syracuse's Bourama Sidibe and High Point's John-Michael Wright.

#### Best in the Bluegrass

Kentucky added to its impressive record vs. local competition under John Calipari with a win over Morehead State in the season opener.

UK is 20-2 against in-state foes with Calipari at the helm, including an 11-2 mark vs. Louisville. Two of the victories over the Cardinals were in postseason play. UK's four-game winning streak was snapped in 2016-17 but the Wildcats have won all six meetings played in Rupp Arena, including a 29-point blowout in 2017-18, the third-biggest margin of victory in the history of the series. Louisville's two wins are by a combined six points.

Here's a list of the meetings between the state's two premier programs since Calipari took over at UK:

- Jan. 2, 2010 UK won 71-62 at Rupp Arena
- Dec. 31, 2010 UK won 78-63 at the KFC Yum! Center
- Dec. 31, 2011 UK won 69-62 at Rupp Arena
- March 31, 2012 UK won 69-61 at the Superdome (NCAA Final Four in New Orleans)
- Dec. 29, 2012 Louisville won 80-77 at the KFC Yum! Center
- Dec. 28, 2013 UK won 73-66 at Rupp Arena
- March 28, 2014 UK won 74-69 at Lucas Oil Stadium (NCAA Sweet 16 in Indianapolis)
- Dec. 27, 2014 UK won 58-50 at the KFC Yum! Center
- Dec. 26, 2015 UK won 75-73 at Rupp Arena

- Dec. 21, 2016 Louisville won 73-70 at the KFC Yum! Center
- Dec. 29, 2017 UK won 90-61 at Rupp Arena
- Dec. 29, 2018 UK won 71-58 at the KFC Yum! Center
- Dec. 28, 2019 UK won 78-70 (OT) at Rupp Arena

#### **Three More Wildcats Drafted**

Although Kentucky men's basketball's "Graduation Night" – as dubbed by head coach John Calipari – came months later than normal, three more Wildcats heard their names called in the NBA Draft on Nov. 18

Tyrese Maxey (No. 21, Philadelphia 76ers), Immanuel Quickley (No. 25, Oklahoma City Thunder) and Nick Richards (No. 42, New Orleans Pelicans) were selected during the 2020 NBA Draft, which was done virtually this season due to the COVID-19 pandemic.

In 11 seasons with Calipari at the helm, Kentucky has churned out three No. 1 selections, 31 first-rounders, 21 lottery picks and 41 total players in the NBA Draft. The 41 draft picks are 14 more than the next closest school (Duke). With two first-round picks, Kentucky has more first-round selections (41) than any other school in the NBA lottery era (since 1985).

Maxey was the first Wildcat off the board and the first UK player selected by Philadelphia since Mike Flynn in 1975.

Quickley was traded to the New York Knicks where former UK associate head coach Kenny Payne is now an assistant and former Kentucky players Kevin Knox and Julius Randle are on the roster. Richards was traded to Charlotte. He joins Wildcats Malik Monk and PJ Washington with the Hornets.

The Wildcats have had more top-10 picks, more lottery selections and more first-round picks in the Calipari era than any other team in the country. UK has had multiple first-round selections in every draft during Calipari's tenure.

Kentucky has had 132 players drafted 134 times in its illustrious history with 55 players selected in the opening round.

It is the 11th consecutive NBA Draft that UK was represented by multiple players in the first round of the draft. Kentucky is the only program since the draft went to two rounds in 1989 to have multiple players selected in the first round in 11 straight years. Calipari is the only coach to have multiple players selected in 13 consecutive NBA Drafts, dating back to his time at Memphis. This marked the first time the Wildcats did not have a lottery pick in the Calipari era. Kentucky previously had at least one lottery pick in 10 straight drafts and multiple lottery selections seven times. Calipari's streak of first-round picks dated back 12 seasons to his time at Memphis.

The Wildcats' three total picks tied Arizona and Duke for the most selections in the 2020 NBA Draft.

Of the 28 players at UK in the Calipari era who have declared for the NBA Draft after their freshman seasons, 26 have been first-round draft picks after Maxey's selections. All previous players (not including Maxey) have played in an NBA game.

Additionally, Ashton Hagans inked a two-way deal with the Minnesota Timberwolves, and EJ Montgomery signed a training camp deal with the Milwaukee Bucks and Nate Sestina got a training camp deal with the Brooklyn Nets.

#### Wildcats Ink Three in Fall Signing Period

In a year where a lot has changed, one thing has remained a constant: Kentucky head coach John Calipari and his staff have once again begun to build one of the strongest recruiting classes in the country, singing three of the nation's top players in the early fall signing period. Highly rated prospects Daimion Collins, Bryce Hopkins and Nolan Hickman have all inked national letters of intent with UK.

All three players are consensus four- or five-star prospects and all are ranked in the top 50 by at least one major national recruiting service. They will join the program for the 2021-22 season.

"Our fans have heard me talk a lot about what it means to be 'Built Different.' When you talk about this fall class, you've got three kids who are built to play here at Kentucky," Calipari said. "They wanted to be a part of this culture. They wanted to play against other really good players. They didn't need any promises or guarantees — only the promise that this is going to be the hardest thing they've ever done and that we will challenge them to become the best version of themselves.

"This place isn't for everybody and it takes a certain type of player – a 'Built Different' mentality – to come here and be in this competitive environment. These three are ready to

Lineup Comparison									
Most Frequent Lineups	Total Minutes	Points For	Points Against	+/-	+/- per 40 min.				
Askew, Boston, Clarke, Jackson, Sarr	26:39	51	30	+21	+31.52				
Askew, Boston, Clarke, Sarr, Fletcher	17:56	26	36	-10	-22.30				
Boston, Clarke, Jackson, Sarr, Mintz	6:47	17	17	0	0.00				
Askew, Clarke, Jackson, Sarr, Mintz	4:54	11	7	+4	+32.65				
Boston, Clarke, Jackson, Mintz, Ware	4:26	5	6	-1	-9.02				
Askew, Boston, Sarr, Toppin, Fletcher	4:24	10	5	+5	+45.45				
Askew, Boston, Mintz, Ware, Fletcher	4:10	6	2	+4	+38.40				
Boston, Clarke, Mintz, Ware, Fletcher	3:43	8	7	+1	+10.76				
Askew, Boston, Clarke, Jackson, Toppin	3:35	2	7	-5	-55.81				
Askew, Boston, Clarke, Jackson, Fletcher	3:28	0	4	-4	-46.15				



take that step."

With the spring signing period still to go, UK is going to be in the mix for one of the top classes in the nation yet again. Rivals and 247 Sports ranked UK No. 3 with the three fall signess.

In every season in the Calipari era, the Wildcats have signed a top-three recruiting class according to the Recruiting Services Consensus Index, which tallies major recruiting rankings and plugs them into a formula to calculate a consensus ranking. With the fall additions, Kentucky has signed 61 top-50 recruits, 47 top-25 players and 26 top-10 players (according to Rivals) in what will now be Calipari's 13 recruiting classes at Kentucky.

UK can only comment on prospective student-athletes who have signed official paperwork to play at Kentucky.

- Collins Forward | 6-foot-9 | Atlanta, Texas | Averaged 24.6 points, 13.7 rebounds and 7.7 blocks per game as a junior at Atlanta High School | Third Team All-State selection by the Texas Association of Basketball Coaches as a junior | Ranked No. 10 overall player in the 2021 class by Rivals | Five-star prospect | Wingspan of 7-4 | Explosive athlete | Exceptional shot-blocker and has the athletic ability to defend on the perimeter
- Hickman Guard | 6-2 | Seattle | Four-star prospect | Averaged 17.3 points, 3.4 assists, 3.7 rebounds and 2.0 steals per game for Eastside Catholic as a junior | Connected on 38% of his 3-point field goals | First Team All-State selection by Scorebook and a Class 3A Associated Press First Team honoree as a junior | No. 30 overall player and the No. 3 point guard by 247 Sports | 6-8 wingspan | Versatile offensive game
- Hopkins Forward | 6-7 | Oak Park, Illinois | Four-star prospect | Averaged 24.1 points, 10.0 rebounds and 3.5 assists per game as a junior | News-Gazette First Team All-State selection and the Illinois High School Association First Team 3A All-State pick | Finished fifth in Mr. Illinois Basketball voting as a junior | Ranked as high as No. 30 overall by Rivals | Versatile combo-forward who can score on all three levels

#### La Familia Dominates NBA Bubble

Kentucky's collegiate success and the NBA's infusion of young and talented superstars have been synonymous for the last decade.

In the John Calipari era, 41 players have been selected in the NBA Draft, more than any other school. Included in the recent run are 31 first-round picks, three No. 1 overall selections (Anthony Davis, Karl-Anthony Towns and John Wall) and 21 lottery selections. A staggering 29 players from Kentucky were on 2019-20 NBA opening-day rosters (including two-way and inactive lists).

As it turns out, the NBA domination could get even stronger. Much stronger.

Former Kentucky players were one of the central storylines of an unforgettable and unique postseason setup at the ESPN Wide World of Sports at Walt Disney World in Orlando, Florida. Whether it was four players currently vying for an NBA championship in the NBA Finals, record-setting scoring performances, early 20-something-year-olds quickly becoming stars or Wildcats making game-winning plays, UK players had their fingerprints all over the NBA Playoffs

The postseason began with 13 Wildcats on rosters for the NBA Playoffs, the most of any school in the country. But that was only the beginning of the story.

Jamal Murray ascended to superstar status with mind-blowing scoring performance after mind-blowing scoring performance. He led the Denver Nuggets to back-to-back series wins and into the Western Conference finals after starting in a 3-1 hole, making all types of history in the process. Among the most noteworthy, he scored 142 points in a three-game stretch. According to the Elias Sports Bureau, only two other players have scored more points over a three-game span in the NBA Playoffs: Jerry West (1965) and Michael Jordan (1988).

Then there was Bam Adebayo's unforgettable block in game one of the Eastern Conference finals. Already being hailed as one of the game's best big men after a breakthrough season and a do-it-all run through the NBA Playoffs, Adebayo came up with one of the best blocks in postseason history when he stuffed Jayson Tatum at the rim in the final seconds of the first game of the series, which Adebayo's Miami Heat would go on to win.

Just a couple of nights later, Anthony Davis would add to the Kentucky highlight reel by checking off one of the few remaining things he had yet to do his career: a game-winning shot in the postseason. With the Nuggets giving the Los Angeles Lakers everything they could handle, Davis -- a 6-foot-10 forward -- popped out to the 3-point line and drilled the shot at the buzzer to give the Lakers a 2-0 series lead. They would ultimately advance.

And then there was Tyler Herro, who captivated NBA fans with an unwavering confidence seen in few rookies. He hit clutch shot after clutch shot during the postseason run, highlighted by a 37-point night vs. the Boston Celtics in the Eastern Conference finals. According to Stat-Muse, he became the youngest player in NBA history to drop 30 points in a playoff game off the bench.

When Adebayo would later go on to score 30 points in that series, UK became the first school with four former players to score 30 or more points in the conference finals. And before the NBA Finals had even started, Kentucky alumni had already scored more points in this NBA Playoffs run than any other school in NBA postseason history.

The NBA Playoffs culminated with Davis and Rondo's Lakers defeating the Heat's Adebayo and Herro 4-2 in the NBA Finals. In winning his first NBA championship, Davis became just the eighth player all-time to win an NCAA title, an NBA ring and an Olympic gold medal. It was Rondo's second NBA championship.

On top of the four players in the NBA Finals, which was tied for the most of any school in NBA history, the Lakers are also coached by Frank Vogel, a former manager and video coordinator at UK, and Pat Riley, a UK Athletics Hall of Famer and All-American, leads the Heat as team president. Riley is one of only two people to win an NBA title as a player, as a coach and as an executive.

#### **UK Continued SEC Awards Dominance in 2020**

Kentucky has dominated the weekly Southeastern Conference awards under John Calipari. UK has won more SEC honors (108) than any school during the Calipari era, including 83 SEC Freshman of the Week honors and 25 SEC Player of the Week awards.

Kentucky won eight total SEC honors in 2019-20 with five SEC Player of the Week awards and three SEC Freshman of the Week honors. When Immanuel Quickley won on March 2, he became the first Wildcat in school history to win consecutive SEC Player of the Week honors (dating back to the 1984-85 season).

Quickley won three total SEC Player of the Week honors (Jan. 13, Feb. 24, March 2) this season and Nick Richards was a two-time SEC Player of the Week winner (Dec. 30, Jan. 27). Tyrese Maxey won SEC Freshman of the Week three times (Nov. 11, Dec. 30, Jan. 13).

The Wildcats won four national honors this season. Richards was named the U.S. Basketball Writers Association Oscar Robertson Trophy National Player of the Week after the win over Louisville and the NCAA March Madness National Player of the Week after back-to-back wins vs. Georgia and at Texas Tech. Maxey took home both NCAA March Madness National Player of the Week and USBWA Wayman Tisdale National Freshman of the Week honors following the U of L game.

#### Mercer and Turner Selected to UK Athletics Hall of Fame

Kentucky basketball greats Ron Mercer (1996-97) and Wayne Turner (1996-99) are two of six former UK stars in the 2020 Hall of Fame class.

The UK Athletics Hall of Fame was started in 2005 to recognize and honor persons whose participation and achievements enriched and strengthened the University's athletics program. The charter class included 88 individuals who had previously had their jersey retired by UK.

There is a five-year waiting period after leaving UK to be eligible for inclusion into the Hall of Fame. A committee consisting of Hall of Famers, media members, campus representatives and current coaches and administrators elects new inductees each year.

This year's honorees will be inducted during a Hall of Fame Weekend at a date to be determined.

Mercer was a member of the 1996 national championship team as well as the 1997 national runner-up team. He was an NCAA Consensus All-America First Team member in 1997 and a two-time NCAA Tournament All-Final Four Team selection.

After making the SEC All-Freshman Team in 1996, he was one of the top players in college basketball in 1997. In that season, he was named the NCAA Tournament West Regional Most Outstanding Player, SEC Player of the Year by both the league's coaches and the Associated Press, and the 1997 SEC Tournament MVP. He scored 725 points in his sophomore season, at the time the fifth most in a season in program history

Mercer is a member of Kentucky's 1,000-point club (1,013). He declared for the 1997 NBA Draft after his sophomore season and was drafted sixth overall by the Boston Celtics. He played eight seasons in the NBA.

Turner was a member of the 1996 and 1998 national championship teams as well as the 1997 national runner-up team. He finished his career as UK's and the NCAA's all-time games played leader with 151 games (no-w ranks second), UK's all-time steals leader with 238, and a member of UK's 1,000-point club (1,170).

During his career, Turner helped the Wildcats to two SEC regular-season championships and three SEC Tournament titles.

Turner was named to the 1997 NCAA Tournament All-West Regional Team, the 1998 NCAA Tournament All-South Region Most Outstanding Player and the 1998 SEC Tournament MVP. He was also selected for the All-SEC Third Team and the SEC All-Tournament Team in 1999. He played one season in the NBA.

#### Success Rate

The Wildcats received an NCAA award in the spring of 2020 for placing in the top 10% of all men's basketball teams in the country in the NCAA's annual Academic Progress Rate. UK scored a 994 out of a 1,000.

It's the sixth straight year the men's basketball team has received the award and the seventh time since 2009.

The APR provides a real-time look at a team's academic success by the progress of each student-athlete on scholarship. The APR measures academic eligibility, retention and grad-

	Wins vs. Losses in 2020-21											
Result	FG%	Opp. FG%	3-Pt. FG%	Opp 3-Pt. FG%	FT%	RPG	APG	TOPG	BPG	SPG	PPG	Opp PPG
Wins	.559	.340	.375	.143	.643	37.0	18.0	15.0	6.0	8.0	81.0	64.0
Losses	.361	.366	.097	.261	.660	48.5	6.5	18.5	7.5	5.5	63.0	70.5

uation. The scores are a four-year composite, covering the 2015-16 through 2018-19 school years.

Every Division I sports team across the nation calculates its APR each academic year, similar to a report card. Scholarship student-athletes each semester earn one point for remaining eligible and one point for staying in school or graduating.

UK has received a perfect 1,000 mark in six of the last seven single-year APR rates. Teams scoring below 930 can face consequences intended to direct additional focus on academics. Those penalties can include practice restrictions and playing-season reductions.

#### **Anderson Returns for College Degree**

Utilizing UK Athletics' Post-Eligibility Program, former Kentucky men's basketball star Derek Anderson has graduated from the University of Kentucky. He was a part of the December 2020 commencement.

Anderson lettered at Kentucky in 1996 and 1997. He was a part of the 1996 national championship team and a key part of the 1997 national runner-up squad, a team many thought would have repeated as national champions had Anderson not injuried his knee and missed the second half of the season.

Through the Post-Eligibility Program, UK Athletics pays for tuition and books for scholarship student-athletes who return to school after completing their eligibility. Since its inception in 1989, more than 150 Wildcats have returned to graduate through the program. Several other former UK basketball players, including Nazr Mohammed, Kelenna Azubuike, Jodie Meeks, Gerald Fitch and Erik Daniels, have returned to school to complete their degree in recent seasons.

Anderson, who transferred from Ohio State scored 674 points in a season in a half at Kentucky. He averaged 9.4 points and 2.4 assists for the Wildcats during unforgettable 1995-96 season and was averaging 17.7 points, 4.1 rebounds and 3.5 assists before the season-ending knee injury.

The Louisville native made the NCAA All-Regional Team in 1996 and was an All-Southeastern Conference Second Team pick by the league's coaches and an All-SEC Third Team selection by the Associated Press that season.

Anderson was drafted 13th overall in the 1997 NBA Draft and played 11 seasons in the NBA. He won an NBA Championship with the Miami Head in 2006.

#### Game-Day Changes in Effect During COVID-19 Pandemic

After receiving guidelines from state health officials, UK Athletics has designed a distanced seating plan to host fans at Rupp Arena in the healthiest manner possible for the 2020-21 season during the COVID-19 pandemic. The plan is focused on the recommended health and safety protocols for the well-being of all student-athletes, fans and staff.

At this point, the anticipated attendance for this season at Rupp Arena is up to 15% of normal arena capacity, which includes participants, essential personnel, media and a limited number of spectators. All plans are subject to change based on evolving information as well as local, state and national public health developments.

UK Athletics has taken advice from the Commonwealth of Kentucky, UK health officials, the city of Lexington and the Centers for Disease Control and Prevention. In response, UK's plan includes a number of new measures to promote a healthy game-day experience at Rupp Arena. These measures include, but are not limited to:

- Enhanced cleaning and sanitization procedures throughout the arena prior to and during all events
- Mobile ticketing to reduce contact between staff and fans
- Requiring face coverings for all fans at all times, with the exception of when fans are
  actively eating or drinking while sitting in their seats
- Requiring fans to keep the proper physical distance
- Providing signage in common areas to assist with physical distancing
- · Locating hand sanitization and washing stations located throughout the arena
- · Increasing physical spacing while using elevators by reducing capacity of each elevator
- · Providing concessions featuring cashless transactions
- Discouraging the bringing of bags of any sort. Only small, clear bags will be admitted

A complete list of the new game-day regulations is available at the UK Athletics Gameday website.

Fans with pre-existing health conditions, or those who are at a greater risk, should consider not attending sporting events at this time. Even with these measures in place, UK Athletics can, in no way, guarantee that fans will not be exposed to COVID-19.

The UK Ticket Office and K Fund are communicating directly with season ticket holders on the 2020-21 ticketing process. Tickets will be sold in season packages and K Fund priority rankings will determine the order for ticket assignment. Ticket holders are encouraged to regularly monitor their email for additional updates.

Available tickets will be physically distanced throughout Rupp Arena and will be primarily sold in small blocks of two, three and four seats to maximize attendance opportunities for a greater number of season ticket accounts. All seating will be reserved, and ticket holders will be required to sit in their assigned seats. UK Athletics hopes to accommodate as many ticket accounts as possible, though there is no guarantee that every season ticket holder will be able to purchase tickets due to the limited capacity.

With arena capacity limited to 15%, there will be approximately 300 tickets that students will have access to purchase on a single-game basis, for select games. Ticket allotments may

vary for games that are played during holiday or semester breaks. A single-game lottery process will be implemented to provide opportunities for as many students as possible to attend games. Games will be grouped into multiple lotteries throughout the season, and there will be a random draw for each game to determine the students that will receive tickets through their My UK Athletics Student Account.

#### **Rupp Arena Renovations Continue**

Originally announced when UK agreed to a new lease in December 2016 and formalized the agreement last year, upper-level chair-back seating and new club areas were installed to Rupp Arena last season with construction ongoing for club areas.

Two clubs for season ticket holders are on schedule to open for this season with a third scheduled to open in 2021-22. Fans in these new clubs will be able to enjoy first-class amenities before, during and after games. These new clubs are crucial to providing the funds necessary for both the new lease agreement and the ongoing renovation of Rupp Arena.

Club membership does not include a ticketed seat and club members may have seats throughout Rupp Arena. Season ticket holders may purchase club memberships to accompany their season ticket package. Club membership pricing and amenities will be announced as soon as details are finalized, and sales will begin shortly thereafter. Memberships will initially be offered to season ticket holders based on K Fund priority ranking.

This latest phase of Rupp renovations comes on the heels of the addition of a new center-hung scoreboard, ribbon boards, new sound system and lighting that have created a more dynamic game experience in Rupp.

The chair-back seating that was installed last season was undertaken in response to years of feedback from fans asking for more comfortable seating in the upper level. The seating was installed in sections 211-217 and 228-234.

After the seat renovations, Rupp Arena now seats 20,500.

#### **Givens Joins UK Sports Network**

Heralded as one of the greatest players in program history, Jack "Goose" Givens has joined the UK Sports Network.

Givens, who scored 41 points in the 1978 national championship game before embarking on a career in professional basketball as both a player and broadcaster, will co-host the Don Franklin Auto Countdown to Tipoff pregame radio show alongside Dave Baker, who returns for his 34th season with the UK Sports Network. Baker previously co-hosted the show with another UK Hall of Famer, Rex Chapman, who will now work with JMI Sports on new media content.

Givens will also provide analysis on television for the UK Sports Network as a featured guest on BBN Gameday and BBN Tonight.

The Don Franklin Auto Countdown to Tipoff pregame show airs 90 minutes prior to all Kentucky men's basketball games on UK Sports Network affiliates and is also available through the UK Athletics app. A stream of the show is also available on UKathletics.com and on the Kentucky Basketball Facebook page, where fans can ask questions and interact with Baker and Givens.

Once the ball tips, Big Blue Nation will again be guided through game action by The Voice of the Wildcats, Tom Leach, and UK Hall of Famer Mike Pratt. The 2020-21 season marks the 19th season together for the duo, who also host the Ruoff Mortgage Wildcat Wrap Up postgame show, where they are joined each game by a UK basketball player and head coach John Calipari.



# **KENTUCKY BY THE NUMBERS**

Date	Opponent	Result	Points	Rebounds	Assists	Steals	Blocks
N. 25	MOREHEAD STATE <sup>1</sup>	W, 81-45	Boston Jr 15^	Boston Jr 7 <sup>^</sup>	Two tied - 4^	Clarke - 3^	Three tied - 2^
N. 29	RICHMOND <sup>1</sup>	L, 76-64	Boston - 20 <sup>^</sup>	Jackson - 14 <sup>^</sup>	Two tied - 2	Four tied - 1	Jackson - 2 <sup>^</sup>
D. 1	vs. Kansas²	L, 65-62	Two tied - 12	Jackson - 12	Two tied - 2	Two tied - 2	Jackson - 8 <sup>^</sup>
D. 6	vs. Georgia Tech³						
D. 12	NOTRE DAME						
D. 19	vs. UCLA <sup>4</sup>						
D. 26	at Louisville						
D. 29	SOUTH CAROLINA*						
J. 2	at Mississippi State*						
J. 5	VANDERBILT*						
J. 9	at Florida*						
J. 12	ALABAMA*						
J. 16	at Auburn*						
J. 20	at Georgia*						
J. 23	LSU*						
J. 26	at Alabama*						
J. 30	TEXAS <sup>5</sup>						
F. 2	at Missouri*						
F. 6	TENNESSEE*						
F. 9	ARKANSAS*						
F. 13	AUBURN*						
F. 17	at Vanderbilt*						
F. 20	at Tennessee*						
F. 23	TEXAS A&M*						
F. 27	FLORIDA*						
M. 2	at Ole Miss*						

ΛΠ	homo	games	in	<b>BOI</b>	n	CADS
ΑII	nome	games	Ш	DUL	·U	CAPS

\*SEC game, ^game high

1 - Bluegrass Showcase (Rupp Arena | Lexington, Ky.)

2 - Champions Classic (TBD)

3 - Holiday Hoopsgiving (State Farm Arena | Atlanta)

4 - CBS Sports Classic (Rocket Mortgage FieldHouse | Cleveland, Ohio)

5 - SEC/Big 12 Challenge (Rupp Arena | Lexington, Ky.)

Times Led	Times Led	Times Led	Times Led	Times Led
Boston Jr 3 Mintz - 1	Jackson - 2 Boston Jr 1	Askew - 2 Clarke - 2 Boston Jr 1 Mintz - 1	Clarke - 2 Fletcher - 2 Mintz - 2 Boston Jr 1	Jackson - 3 Sarr - 1 Ware - 1

Comparing the Calipari Era  A look at the statistics of each team throughout the John Calipari era through three games												
Year	FG%	Opp. FG%	3-Pt. FG%	FT%	RPG	Assists	TOs.	Blocks	Steals	Points	PPG	Recor
2020-21	.425	.359	.191	.657	44.7	31	52	19	19	207	69.0	1-2
2019-20	.440	.339	.245	.742	39.7	32	41	11	18	224	74.7	2-1
2018-19	.474	.464	.318	.747	43.3	43	47	16	18	251	83.7	2-1
2017-18	.424	.401	.297	.719	37.7	46	42	22	21	207	69.0	2-1
2016-17	.464	.394	.291	.708	35.7	48	37	23	24	249	83.0	3-0
2015-16	.484	.383	.292	.682	42.3	45	43	24	21	239	79.7	3-0
2014-15	.444	.280	.288	.662	47.7	45	33	28	23	228	76.0	3-0
2013-14	.488	.397	.264	.623	48.0	32	36	17	12	256	85.3	2-1
2012-13	.527	.391	.500	.646	33.0	48	35	18	24	241	80.3	2-1
2011-12	.559	.307	.467	.644	43.3	57	38	34	20	268	89.3	3-0
2010-11	.508	.376	.438	.538	42.7	42	32	21	17	243	81.0	3-0
2009-10	.533	.405	.404	.642	42.7	44	62	27	18	249	83.0	3-0



# **MISCELLANEOUS STATS**

		Game I	.eaders				Games With							
No.	Name	Points	Rebounds	Blocks	Assists	Steals	10+ Pts	20+ Pts	10+ Rebs	3+ Assts	3+ Blks	3+ Stls	3+ 3s	Double-Double
0	Jacob Toppin*	- (0)	- (0)	- (3)	- (2)	- (0)	- (5)	- (0)	- (0)	- (1)	- (0)	- (0)	- (1)	- (0)
2	Devin Askew	-	-	-	2 (2)	-	1 (1)	-	-	1 (1)	-	-	-	-
3	Brandon Boston Jr.	3 (3)	1 (1)	-	1(1)	1(1)	3 (3)	1(1)	1 (1)	-	-	-	-	1 (1)
5	Terrence Clarke	-	-	-	2 (2)	2 (2)	2 (2)	-	-	1 (1)	-	1 (1)	-	-
10	Davion Mintz*	1 (2)	- (2)	- (6)	1 (22)	2 (19)	2 (26)	- (1)	- (0)	1 (41)	- (0)	- (3)	- (5)	- (0)
11	Dontaie Allen	-	-	-	-	-	-	-	-	-	-	-	-	-
12	Keion Brooks Jr.	- (0)	- (2)	- (2)	- (0)	- (2)	- (5)	- (0)	- (0)	- (0)	- (0)	- (0)	- (0)	- (0)
13	Riley Welch*	- (0)	- (0)	- (0)	- (1)	- (0)	- (0)	- (0)	- (0)	- (2)	- (0)	- (0)	- (0)	- (0)
14	Brennan Canada	- (0)	- (0)	- (0)	- (0)	- (0)	- (0)	- (0)	- (0)	- (0)	- (0)	- (0)	- (0)	- (0)
20	Zan Payne	-	-	-	-	-	-	-	-	-	-	-	-	-
21	Cam'Ron Fletcher	-	-	-	-	2 (2)	-	-	-	1 (1)	-	-	-	-
23	Isaiah Jackson	-	2 (2)	3 (3)	-	-	-	-	2 (2)	-	1 (1)	-	-	-
25	Kareem Watkins	-	-	-	-	-	-	-	-	-	-	-	-	-
20	Olivier Sarr*	- (9)	- (29)	1 (40)	- (2)	- (8)	1 (28)	- (5)	1 (15)	- (5)	- (5)	- (1)	- (0)	1 (12)
55	Lance Ware	-	-	1 (1)	-	-	-	-	-	-	-	-	-	-

Care	er total	in	parentheses	); *includ	es pre-UK career

Starting Emeaps						
Guard	Guard	G/F	Forward	Forward	Games	W-L
Askew	Boston Jr.	Clarke	Jackson	Sarr	2	1-1
Askew	Boston Jr.	Clarke	Fletcher	Sarr	1	0-1

Starter	Games Started	Wins	Losses	
Askew	3	1	2	
Boston Jr.	3	1	2	
Clarke	3	1	2	
Sarr	3	1	2	
Jackson	2	1	1	
Fletcher	1	0	1	

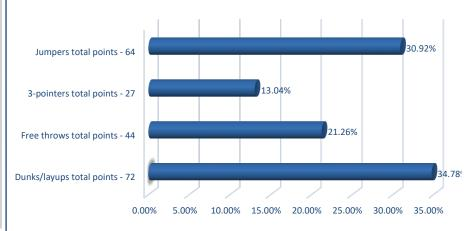
Streaks		Wip	·Loss M	larair
Overall	Lost 2	Margin	Games Won	Games L
Unranked AP teams anywhere	Lost 1			
Ranked AP teams anywhere	Lost 1	1		
Home	Lost 1	_		
Home AP ranked teams	Won 3	2		
Home AP unranked teams	Lost 1			
Home SEC	Lost 1	3		1
Home nonconference	Lost 1			
Home AP ranked SEC	Won 2	4		
Home AP unranked SEC	Lost 1			
Home AP ranked nonconference	Won 2	5		
Home AP unranked nonconference	Lost 1	_  3		
Road	Won 5	6		
Road AP ranked teams	Lost 1	_ 0		
Road AP unranked teams	Won 6	_		
Road SEC	Won 5	<b>— 7</b>		
Road nonconference	Won 3	_		
Road AP ranked SEC	Lost 2	<b></b> 8		
Road AP unranked SEC	Won 6	_		
Road AP ranked nonconference	Won 2	<b>—</b> 9		
Road AP unranked nonconference	Won 1	_		
Neutral	Lost 3	10		
Neutral AP ranked teams	Lost 2	_		
		11		
Neutral AP unranked teams	Lost 1			
Neutral SEC	Lost 2	12		1
Neutral nonconference	Lost 3			
Neutral AP ranked SEC	Lost 2	13		
Neutral AP unranked SEC	Won 12	15		
Neutral AP ranked nonconference	Lost 2			
Neutral AP unranked nonconference	Lost 1	14		
Active Consecutive Made Starts		15		
Olivier Sarr	8			
Devin Askew	3	16		
Brandon Boston Jr.	3			
Terrence Clarke	3	17		
Keion Brooks Jr.	1			
Isaiah Jackson	1	18		
Active Consecutive Made Free Throws		19		
Brandon Boston Jr.	6			
Olivier Sarr	3	20		
Devin Askew	2	20		
Keion Brooks Jr.	2	-		
Davion Mintz	2	<b>— 21</b>		
Jacob Toppin	2			
Dontaie Allen	1	<b>—</b> 22		
Isaiah Jackson	1	23		
Active Consecutive Games with a 3-Pointer				
Dontaie Allen	2	24		
Keion Brooks Jr.	1			
Davion Mintz	1	25+	1	
Davion Willitz	1		_	

Dunk Tracker				
Player	Dunks in 2020-21	<b>Dunks in Career</b>		
Olivier Sarr	3	53		
Jacob Toppin	-	14		
Keion Brooks Jr.	-	9		
Davion Mintz	1	8		
Brandon Boston Jr.	2	2		
Terrence Clarke	1	1		
Isaiah Jackson	1	1		

	Kentu	icky's R
KENTUCKY RECORD	ALL	SEC
Leading at halftime:	1-2	0-0
Tied at the half:	0-0	0-0
Trailing at halftime:	0-0	0-0
Shoot 50% or better:	1-0	0-0
Shoot less than 50%:	0-2	0-0
Shoot higher % than opp.:	1-1	0-0
Shoot lower % than opp.:	0-1	0-0
Opp. shoot worse than 50%:	1-2	0-0
Opp. shoot 50% or higher:	0-0	0-0
Score less than 60 points:	0-0	0-0
Score 60-69 points:	0-2	0-0
Score 70-79 points:	0-0	0-0
Score 80-89 points:	1-0	0-0
Score 90-99 points:	0-0	0-0
Score 100+ points:	0-0	0-0
Opp. score less than 60 pts.:	1-0	0-0
Opp. score 60-69 pts.:	0-1	0-0
Opp. score 70-79 pts.:	0-1	0-0
Opp. score 80-89 points:	0-0	0-0
Opp. score 90-99 points:	0-0	0-0
Opp. score 100+ points:	0-0	0-0
Outrebounded opponent:	1-1	0-0
Outrebounded by opponent:	0-1	0-0
Equal number of rebounds:	0-0	0-0
Fewer turnovers than opp.:	1-0	0-0
Same turnovers as opp.:	0-0	0-0
More turnovers than opp.:	0-2	0-0
Make 8 or more 3-pointers:	0-0	0-0
Make 7 or fewer 3-pointers:	1-2	0-0
Games decided by 5 or fewer:	0-1	0-0
Overtime games:	0-0	0-0

ecord When		
KENTUCKY RECORD	ALL	SEC
On CBS:	0-0	0-0
On TBS:	0-0	0-0
On ESPN/ESPN2/ESPNU:	0-2	0-0
On FOX:	0-0	0-0
On SEC Network/(+):	1-0	0-0
vs. SEC at home:	0-0	0-0
vs. SEC on road:	0-0	0-0
Games vs. AP ranked opp.:	0-1	0-0
Games following a loss:	0-1	0-0
Games following a win:	0-1	0-0
More points in the paint:	1-1	0-0
Fewer/Same points in the paint:	0-1	0-0
More bench points than opp.:	1-1	0-0
Fewer or same bench pts.:	0-1	0-0
More 2nd-chance points:	1-2	0-0
Fewer or same 2nd-chance pts.:	0-0	0-0
More or same points off TOs:	1-0	0-0
Fewer points off TOs:	0-2	0-0
On Monday:	0-0	0-0
On Tuesday:	0-1	0-0
On Wednesday	1-0	0-0
On Thursday:	0-0	0-0
On Friday:	0-0	0-0
On Saturday:	0-0	0-0
On Sunday:	0-1	0-0
In November	1-1	0-0
In December	0-1	0-0
In January	0-0	0-0
In February	0-0	0-0
In March	0-0	0-0
In April	0-0	0-0

#### How the Cats are Scoring



Fast Facts				
Shooting Percentage	.425			
Avg. Assists Per Game	10.3			
Points Off Turnovers	13.7			
Second-Chance Points	17.3			
Points in the Paint	33.3			
Fast Break Points	11.7			
Bench Points	17.7			
Points Per Possession	95.4			
Avg. Time of Possession	16.0			

First Points of the Game				
Player Clarke Jackson Sarr	Dunk/Layup 1	Jumper 1 1	ЗРТ	FT



# THE LAST TIME UK ...

#### **INDIVIDUALS**

#### **SCORING**

- Scored 25 points: Immanuel Quickley (30) at Texas A&M, 2/25/20
- Scored 30 points: Immanuel Quickley (30) at Texas A&M, 2/25/20
- Scored 35 Points: De'Aaron Fox (39) vs. UCLA, 3/24/17 Scored 40 points: Malik Monk (47) vs. North Carolina,
- Scored 45 points: Malik Monk (47) vs. North Carolina, 12/17/16
- Scored 50 points: Jodie Meeks (54) at Tennessee, 1/13/09 Scored 55 points: Never
- Two players had 20 points: Nick Richards (27) and Immanuel Quickley (21) vs. Mississippi State, 2/4/20
- Three players had 20 points: DeMarcus Cousins (27), John Wall (21), Patrick Patterson (20) vs. Sam Houston State, 11/19/09
- Two players had 30 points: Patrick Patterson (33) and Jodie Meeks (32) vs. Tennessee State, 12/22/08
- Scored 20 points in two straight games: Immanuel Quickley (3) 2/18/20 2/25/20
- Scored 20 points in three straight games: Immanuel Quickley (3) 2/18/20 2/25/20
- Scored 20 points in four straight games: PJ Washington (4) 2/5/19 2/16/19
- Scored 20 points in five straight games: Jamal Murray (12) 2/2/16 3/12/16
- Scored 20 points in six straight games: Jamal Murray (12) 2/2/16 3/12/16
- Scored 20 points in seven straight games: Jamal Murray (12) 2/2/16 3/12/16
- Scored 20 points in eight straight games: Jamal Murray (12) 2/2/16 3/12/16
- Scored 20 points in nine straight games: Jamal Murray (12) 2/2/16 3/12/16
- **Scored 20 points in 10 straight games:** Jamal Murray (12) 2/2/16 3/12/16
- Scored 20 points in 11 straight games: Jamal Murray (12) 2/2/16 3/12/16
- **Scored 20 points in 12 straight games:** Jamal Murray (12) 2/2/16 3/12/16
- Scored 20 points in 15 straight games: Dan Issel (18) 12/1/69 2/7/70
- Scored 25 points in two straight games: Immanuel Quickley (2) 2/22/20-2/25/20
- Scored 25 points in three straight games: Tayshaun Prince (3) 3/11/01-3/17/01
- Scored 30 points in two straight games: Jodie Meeks vs. Appalachian State (46) 12/20/08; vs. Tennessee State (32) 12/22/08
- Scored 30 points in three straight games: Dan Issel (6) 2/14/70 3/2/70
- Scored in double figures in 10 straight games: Immanuel Quickley (20) 12/28/19-3/7/20
- Scored in double figures in 15 straight games: Immanuel Quickley (20) 12/28/19-3/7/20
- Scored in double figures in 20 straight games: Immanuel Quickley (20) 12/28/19-3/7/20
- Scored in double figures in 25 straight games: Malik Monk (30) 11/11/16-2/28/17 Scored in double figures in 30 straight games: Malik Monk
- (30) 11/11/16-2/28/17

  Scored in double figures in 33 straight games: Jamal Murray
  (34) 11/17/15 3/19/16
- Scored in double figures in 34 straight games: Jamal Murray
  (34) 11/17/15 3/19/16
- Scored in double figures in 35 straight games: Kenny Walker (36) 11/14/85 3/22/86
- Five players scored in double figures: Immanuel Quickley (21), Tyrese Maxey (14), Nick Richards (13), Nate Sestina (11), Ashton Hagans (11) at LSU, 2/18/20
- Six players scored in double figures: Nick Richards (21), Immanuel Quickley (16), Nate Sestina (12), Keion Brooks Jr. (11), Ashton Hagans (11), Kahlil Whitney (11) vs. Eastern Kentucky, 11/8/19
- Seven players scored in double figures: Randolph Morris (17), Kelenna Azubuike (15), Patrick Sparks (14), Chuck Hayes (12), Rajon Rondo (11), Ravi Moss (10) and Ramel Bradley (10) vs. Mississippi State 2/19/05,
- Four players with 15 or more points: Kevin Knox (22), Quade Green (18), Shai Gilgeous-Alexander (17), Wenyen Gabriel (15) vs. Ole Miss, 2/28/18

#### **DOUBLE-DOUBLES**

**Double-double:** Brandon Boston Jr. (20 points, 10 rebounds), Olivier Sarr (17 points, 11 rebounds) vs. Richmond,

- 11/29/2
- **Triple-double:** Isaiah Briscoe (19 points, 11 rebounds, 10 assists) at Ole Miss, 12/29/16
- 20-10 (rebs) game: Nick Richards Brandon Boston Jr. (20 points, 10 rebounds) vs. Richmond, 11/29/20
- 20-10 (assts) game: De'Aaron Fox (24 points, 10 assists) vs. North Carolina, 12/17/16
- 20-15 game: Nick Richards (25 points, 15 rebounds) vs. Fort Wayne, 11/22/17
- **30-10 game:** Tayshaun Prince (33 points, 11 rebounds) vs. Tennessee State, 12/22/98
- **Back-to-back 20-10 games:** PJ Washington (20 p, 13 r) vs. Kansas, 1/26/19; (26 p, 12 r) at Vanderbilt, 1/29/19
- Three straight 20-10 games: Julius Randle (3) 11/8/13 11/12/13
- **Double-double in points and rebs.:** Brandon Boston Jr. (20 points, 10 rebounds), Olivier Sarr (17 points, 11 rebounds) vs. Richmond, 11/29/20
- Double-double in points and assists: Ashton Hagans (11 points, 11 assists) vs. Fairleigh Dickinson, 12/7/19
- **Double-double in points and blocks:** Never **Double-double in points and steals:** Never
- Double-double in two consecutive games: Nick Richards (25 p, 14 r) at Texas Tech, 1/25/20; (15 p, 11 r) vs. Vanderbilt, 1/29/20
- **Double-double in three consecutive games:** PJ Washington (20 p, 13 r) vs. Kansas, 1/26/19; (26 p, 12 r) at Vanderbilt, 1/29/19; (15 p, 12 r) at Florida, 2/2/19
- Double-double in four consecutive games: Julius Randle (19 p, 15 r) vs. Kansas State, 3/21/14; (13 p, 10 r), vs. Wichita State, 3/23/14; (15 p, 12 r), vs. Louisville, 3/28/14; (16 p, 11 r), vs. Michigan, 3/30/14
- Double-double in five consecutive games: Julius Randle (14 p, 10 r) at Arkansas, (2/27/14); (10 p, 15 r) at South Carolina (3/1/14); (12 p, 11 r) vs. Alabama, (3/4/14); (16 p, 10 r) at Florida, (3/8/14); (17 p, 16 r) vs. LSU, (3/14/14); (12 p, 11 r) vs. Georgia, (3/15/14)
- Double-double in six consecutive games: Julius Randle (14 p, 10 r) at Arkansas, (2/27/14); (10 p, 15 r) at South Carolina (3/1/14); (12 p, 11 r) vs. Alabama, (3/4/14); (16 p, 10 r) at Florida, (3/8/14); (17 p, 16 r) vs. LSU, (3/14/14); (12 p, 11 r) vs. Georgia, (3/15/14)
- **Double-double in seven consecutive games:** Julius Randle (7) 11/18/13-11/27/13
- **Double-double in 10 consecutive games:** Jim Andrews, 1972-73 season
- Two players record double-doubles: Brandon Boston Jr. (20 points, 10 rebounds), Olivier Sarr (17 points, 11 rebounds) vs. Richmond, 11/29/20
- Three players record double-doubles: PJ Washington (20 points, 13 rebounds), Reid Travis (18 points, 12 rebounds), Keldon Johnson (15 points, 10 rebounds) vs. Kansas, 1/26/19
- Four players record double-doubles: Jack Givens (30 pts, 13 rebs), Kyle Macy (16 pts, 10 assts), Mike Phillips (22 pts, 18 rebs), Rick Robey (23 pts, 13 rebs) vs. Southern Methodist, 11/26/77
- Five players record double-doubles: Never

#### **FIELD GOALS**

- Made 12 FG in a game: EJ Montgomery (12) vs. Fairleigh Dickinson, 12/7/18
- Made 15 FG in a game: Malik Monk (18) vs. North Carolina, 12/17/16
- Made 16 FG in a game: Malik Monk (18) vs. North Carolina, 12/17/16
- Made 17 FG in a game: Malik Monk (18) vs. North Carolina, 12/17/16
- Made 18 FG in a game: Malik Monk (18) vs. North Carolina, 12/17/16
- Made 19 FG in a game: Dan Issel (19) vs. Alabama, 2/23/70 Made 20 FG in a game: Dan Issel (23) vs. Ole Miss, 2/7/70
- Made 21 FG in a game: Dan Issel (23) vs. Ole Miss, 2/7/70 Made 22 FG in a game: Dan Issel (23) vs. Ole Miss, 2/7/70
- Made 22 FG in a game: Dan Issel (23) vs. Ole Miss, 2/7/70 Made 23 FG in a game: Dan Issel (23) vs. Ole Miss, 2/7/70
- Made 24 FG in a game: Never Attempted 17 FG in a game: Brandon Boston Jr. (20) vs. Richmond. 11/29/20
- Attempted 18 FG in a game: Brandon Boston Jr. (20) vs. Richmond, 11/29/20
- Attempted 19 FG in a game: Brandon Boston Jr. (20) vs. Richmond, 11/29/20
- Attempted 20 FG in a game: Brandon Boston Jr. (20) vs. Richmond, 11/29/20
- Attempted 25 FG in a game: Malik Monk (28) vs. North Carolina, 12/17/16

#### **3-POINTERS**

- Made 5 3-pointers in a game: Immanuel Quickley (8) at Texas A&M, 2/25/20
- Made 6 3-pointers in a game: Immanuel Quickley (8) at Texas A&M, 2/25/20
- Made 7 3-pointers in a game: Immanuel Quickley (8) at Texas A&M, 2/25/20
- Made 8 3-pointers in a game: Immanuel Quickley (8) at Texas A&M, 2/25/20

  Made 9 3-pointers in a game: Jodie Meeks (10) at Tennessee,
- 1/13/09

  Made 10 3-pointers in a game: Jodie Meeks (10) at Tennes-
- see, 1/13/09

  Made 11 3-pointers in a game: Never
- Attempted 10 3-pointers in a game: Immanuel Quickley (12) at Texas A&M, 2/25/20
- Attempted 15 3-pointers in a game: Jodie Meeks (15) at Tennessee, 1/13/09
- Attempted 16 3-pointers in a game: Derrick Miller (16) vs. LSU 2/15/90
- Attempted 17 3-pointers in a game: Derrick Miller (19) vs. Kansas 12/6/89
- Attempted 18 3-pointers in a game: Derrick Miller (19) vs. Kansas 12/6/89
- Attempted 19 3-pointers in a game: Derrick Miller (19) vs. Kansas 12/6/89
- Attempted 20 3-pointers in a game: Never
- Made a 3-pointer in 10 straight games: Immanuel Quickley (11), 2/1/20-3/7/20
- Made a 3-pointer in 15 straight games: Jamal Murray (36), 11/13/15 - 3/19/16, Derek Willis (17), 1/12/16 - 3/17/16 Made a 3-pointer in 20 straight games: Jamal Murray (36),
- 11/13/15 3/19/16 Made a 3-pointer in 30 straight games: Jamal Murray (36),
- 11/13/15 3/19/16

  Made two 3-pointers in 10 straight games: Kevin Knox (11), 2/10/16 3/11/18
- Made three 3-pointers in 10 straight games: Gerald Fitch (20) 1/14/03 3/23/03
- Made three 3-pointers in 15 straight games: Gerald Fitch (20) 1/14/03 3/23/03
- Made three 3-pointers in 20 straight games: Gerald Fitch (20) 1/14/03 3/23/03
- Made three 3-pointers in 25 straight games: Keith Bogans (29) 3/14/02 2/26/03

#### FREE THROWS

- Made 8 FT in a game: Nick Richards (8) vs. Tennessee, 3/3/20 Made 9 FT in a game: Immanuel Quickley (11) vs. Auburn, 2/29/20
- Made 10 FT in a game: Immanuel Quickley (11) vs. Auburn, 2/29/20
- Made 11 FT in a game: Immanuel Quickley (11) vs. Auburn, 2/29/20
- Made 12 FT in a game: Immanuel Quickley (14), Nick Richards (13) vs. Mississippi State, 2/4/20
  Made 13 FT in a game: Immanuel Quickley (14), Nick Richards
- (13) vs. Mississippi State, 2/4/20

  Made 14 FT in a game: Immanuel Quickley (14) vs. Mississippi
- Made 14 FT in a game: Immanuel Quickley (14) vs. Mississipp State, 2/4/20
- Made 15 FT in a game: Rodrick Rhodes (16) vs. Ole Miss, 1/18/95
- Made 16 FT in a game: Rodrick Rhodes (16) vs. Ole Miss, 1/18/95
- Made 17 FT in a game: Dwight Anderson (18) vs. Mississippi State, 2/12/79
- Made 18 FT in a game: Dwight Anderson (18) vs. Mississippi State, 2/12/79
- Made 18 FT in a game: Never
- Attempted 10 FT in a game: Olivier Sarr (11) vs. Richmond, 11/29/20
- Attempted 15 FT in a game: Nick Richards (15) vs. Mississippi State, 2/4/20
- Attempted 20 FT in a game: PJ Washington (20) vs. Kansas State. 3/22/18
- Attempted 25 FT in a game: Never
- Made 20 Straight FT: Immanuel Quickley (20), 2/22/20-3/3/20 Made 30 Straight FT: Tyler Herro (38), 2/16/19 3/29/19

## **REBOUNDS**

- 15 Rebs: Nick Richards (15) vs. Arkansas, 2/26/19
- **16 Rebs:** Keldon Johnson (17) vs. Auburn, 2/23/19
- **17 Rebs:** Keldon Johnson (17) vs. Auburn, 2/23/19 **17 Rebs:** Keldon Johnson (17) vs. Auburn, 2/23/19
- **18 Rebs:** PJ Washington (18) vs. VMI, 11/18/18
- 19 Rebs: Nick Richards (19) vs. Southern Illinois, 11/9/18 20 Rebs: Jared Prickett (20) vs. Arkansas, 2/9/94
- 25 Rebs: Mike Phillips (28) vs. Tennessee,k 1/10/76 30 Rebs: Cotton Nash (30) vs. Ole Miss, 2/8/64
- BU Rebs: Cotton Nash (30) vs. Ole Miss,

# THE LAST TIME UK ...

- 34 Rebs: Bob Burrow (34) vs. Temple. 12/10/55
- 35 Rebs: Never
- 10+ Rebs in three consecutive games: PJ Washington (3), 1/26/19 - 2/2/19
- 10+ Rebs in four consecutive games: Julius Randle (4), 3/21/14 - 3/30/14
- 10+ Rebs in five consecutive games: Julius Randle (10), 2/12/14 - 3/15/14
- 10+ Rebs in six consecutive games: Julius Randle (10), 2/12/14 - 3/15/14
- 10+ Rebs in seven consecutive games: Julius Randle (10), 2/12/14 - 3/15/14
- 10+ rebs in eight consecutive games: Julius Randle (10), 2/12/14 - 3/15/14
- 10+ rebs in nine consecutive games: Julius Randle (10), 2/12/14 - 3/15/14
- 10+ rebs in 10 consecutive games: Julius Randle (10), 2/12/14 3/15/14
- Two players had 10 rebounds: Isaiah Jackson (14), Olivier Sarr (11), Brandon Boston Jr. vs. Richmond, 11/29/20
- Three players had 10 rebounds: Isaiah Jackson (14), Olivier Sarr (11), Brandon Boston Jr. vs. Richmond, 11/29/20

#### **ASSISTS**

6 assists: Tyrese Maxey (7) at Florida, 3/7/20 7 assists: Tyrese Maxey (7) at Florida, 3/7/20 8 assists: Ashton Hagans (8) at Vanderbilt, 2/11/20

9 assists: Ashton Hagans (9) vs. Georgia, 1/21/20

10 assists: Ashton Hagans (11) vs. Fairleigh Dickinson, 12/7/19

11 assists: Ashton Hagans (11) vs. Fairleigh Dickinson, 12/7/19

**12** assists: Ashton Hagans (12) vs. UAB, 11/29/19

13 assists: Tyler Ulis (14) vs. LSU, 3/5/16

**14 assists:** Tyler Ulis (14) vs. LSU, 3/5/16

**15 assists:** John Wall (16) vs. Hartford, 12/29/09

16 assists: John Wall (16) vs. Hartford, 12/29/09

17 assists: Never

5+ assists in four consecutive games: Ashton Hagans (17), 11/18/19 - 1/29/20

8+ assists in two consecutive games: Ashton Hagans (3), 12/18/19 - 12/28/19

#### **BLOCKS**

4 blocks: Isaiah Jackson (8) vs. Kansas, 12/1/20

5 blocks: Isaiah Jackson (8) vs. Kansas, 12/1/20

6 blocks: Isaiah Jackson (8) vs. Kansas, 12/1/20 7 blocks: Isaiah Jackson (8) vs. Kansas, 12/1/20

8 blocks: Isaiah Jackson (8) vs. Kansas, 12/1/20

9 blocks: Willie Cauley-Stein (9) vs. Boise State, 12/10/13

**10 blocks:** Nerlens Noel (12) at Ole Miss, 1/29/13

11 blocks: Nerlens Noel (12) at Ole Miss, 1/29/13 **12 blocks:** Nerlens Noel (12) at Ole Miss, 1/29/13

13 blocks: Never

#### **STEALS**

4 steals: Ashton Hagans (4) vs. Georgia, 1/21/20

5 steals: Ashton Hagans (5) vs. Texas A&M, 1/8/19

6 steals: Ashton Hagans (8) vs. North Carolina, 12/22/18

7 steals: Ashton Hagans (8) vs. North Carolina, 12/22/18

8 steals: Ashton Hagans (8) vs. North Carolina, 12/22/18

9 steals: Never

3+ steals in five consecutive games: Ashton Hagans (7) 12/22/18 - 1/19/19

3+ steals in 10 consecutive games: Never

#### **MINUTES**

Played every minute: Immanuel Quickley (40) at Arkansas, 1/18/20

Played 40+ minutes: Immanuel Quickley (42), Ashton Hagans (42) at Texas Tech, 1/25/20

Played more than 50 minutes: Patrick Patterson (50) vs. Vanderbilt, 1/12/08

#### **FOULS**

Fouled out: Terrence Clarke vs. Kansas, 12/1/20

Two players fouled out: Ashton Hagans, EJ Montgomery vs. Ole Miss, 2/5/20

Three players fouled out: Hamidou Diallo, Wenyen Gabriel, Nick Richards at South Carolina, 1/16/18

Four players fouled out: Skal Labissiere, Marcus Lee, Alex Pov-

thress, Derek Willis at Kansas, 1/30/16

Technical foul: John Calipari at Florida, 3/7/20

#### **TEAM**

#### WINS/LOSSES

Won 10 straight games: 10, 1/8/19 - 2/9/19 Won 20 straight games: 38, 11/14/14 - 3/28/15 Won 30 straight games: 38, 11/14/14 - 3/28/15

Won 40 straight games: Never

Lost consecutive games: 2, 11/29/20 - 12/1/20 Lost three straight games: 4, 2/3/18 - 2/14/18 Lost four straight games: 4, 2/3/18 - 2/14/18 Lost five straight games: 5, 12/23/89 - 1/6/90 Lost 10 straight games: Never

#### **STARTS**

Started four freshmen: Devin Askew, Brandon Boston Jr., Terrence Clarke, Isaiah Jackson vs. Kansas, 12/1/20

Started five freshmen: Hamidou Diallo, Shai Gilgeous-Alexander, Kevin Knox, Nick Richards, PJ Washington vs. Kansas State, 3/22/18

#### **SCORING**

Scored 90 or more points: 91 vs. Eastern Kentucky, 11/8/19 (W. 91-49)

Scored 90 or more points (SEC game): 96 vs. Ole Miss, 2/28/18 (W, 96-78)

Scored 100 or more points: 107 vs. UIC, 11/26/17 (W, 107-73) Scored 100 or more points (SEC game): 100 vs. Texas A&M, 1/3/17 (W, 100-58)

Scored 110 or more points: 115 vs. Arizona State, 11/28/16 (W, 115-69)

Scored 110 or more points (SEC game): 110 vs. Auburn, 2/21/15 (W, 110-75)

Scored 120 or more points: 120 vs. Vanderbilt, 2/7/96 (W, 120-81)

Scored 120 or more points (SEC game): 120 vs. Vanderbilt, 2/7/96 (W, 120-81)

Scored 130 or more points: 143 vs. Georgia, 2/27/56 (W, 143-66)

Scored 140 or more points: 143 vs. Georgia, 2/27/56 (W, 143-66)

Scored 150 or more points: Never

Scored less than 50 points: 48 vs. Vanderbilt, 3/15/13 (L,

Scored 100 points in two consecutive games: vs. Cleveland State (11/23/16), vs. UT Martin (11/25/16), vs. Arizona State (11/28/16)

Scored 100 Points in three consecutive games: vs. Cleveland State (11/23/16), vs. UT Martin (11/25/16), vs. Arizona State (11/28/16)

Scored 100 points in consecutive SEC games: 2/27/56-3/3/56

#### SHOOTING PERCENTAGES

Shot 70% from the field: .722 vs. Mississippi State, 2/15/86 Shot 65% from the field: .667 vs. UIC, 11/26/17

Shot 30% or less from the field: .281 at Texas A&M (1/10/15) Allowed 50% shooting: .521 at Florida, 3/7/20 Allowed 60% shooting: .640 by Florida, 3/4/07

Allowed 30% or less shooting: .299 by Kansas, 12/1/20 (20-

Allowed 20% or less shooting: .197 by Montana State, 11/23/14 (12-61)

#### **FREE THROWS**

Shot 90% or better from FT line: 10-11 (.909) at Texas A&M,

Shot 100% from FT Line: 10-10 vs. Florida, 2/22/20 Shot 50% or less from FT line: .500 (10-20) at Georgia, 1/7/20 Attempted 40 FT: vs. Tennessee State (41), 11/23/18 Attempted five or less FT: vs. South Carolina (4) 1/21/06 Made 30 FT: 31 vs. Mississippi State, 2/4/30 (31-36)

#### **3-POINTERS**

Hit 0 3-pointers: 0 vs. Richmond, 11/29/20 (0-10) Hit 10 3-pointers: 11 at Texas A&M, 2/25/20 (11-22)

Hit 11 3-pointers: 11 at Texas A&M, 2/25/20 (11-22)

Hit 12 3-pointers: 12 vs. Utah, 12/15/18 (12-21)

Hit 13 3-pointers: 13 vs. Texas A&M, 1/3/17 (13-25)

Hit 14 3-pointers: 15 vs. Georgia, 3/1/12 (15-27)

Hit 15 3-pointers: 15 vs. Georgia, 3/1/12 (15-27) Hit 16 3-pointers: 16 vs. UNC-Asheville, 12/23/96 (16-33)

Hit 17 3-pointers: 20 vs. LSU, 3/4/95 (20-35)

Hit 18 3-pointers: 20 vs. LSU, 3/4/95 (20-35) Hit 19 3-pointers: 20 vs. LSU, 3/4/95 (20-35) Hit 20 3-pointers: 20 vs. LSU, 3/4/95 (20-35)

Hit 21 3-pointers: 21 vs. North Carolina, 12/27/89 (21-48)

Hit 22 3-pointers: Never

#### **SCORING MARGINS**

Won game by 50 points or more: 58 vs. Montana State (W, 86-28) 11/23/14

Won game by 60 points or more: 62 vs. Vanderbilt (W, 106-

Won game by 70 points or more: 74 vs. Tennessee-Martin

(W 124-50) 11/26/94

Lost game by 30 points or more: 34 vs. Duke (L, 118-84) 11/6/18

Lost game by 40 points or more: 41 at Vanderbilt (L, 93-52) 2/12/08

Lost game by 50 points or more: 55 at Kansas (L, 150-95) 12/9/89

Lost game by 60 points or more: 70 vs. Central (L, 87-17) 1/28/1910

Lost game by 70 points or more: 70 vs. Central (L, 87-17) 1/28/1910

Game decided by one point: at Florida, 3/7/20 (W, 71-70) Game decided by two points: at Texas Tech, 1/25/20 (W, 78-76 OT)

Game decided by three points: vs. Kansas, 12/1/20 (L, 65-62) Two consecutive games decided by one point: vs. North Carolina (W, 73-72) 12/3/11 and at Indiana (L, 73-72) 12/10/11

Three consecutive games decided by one point: Never Two consecutive games decided by two points: at Ole Miss (L, 71-69) 2/1/11 and Florida (L, 70-68) 2/5/11

Came back from 10-point deficit for win: W, 71-70 at Florida (3/7/20); Trailed by 18 at 59-41 (11:48 in 2nd)

Came back from 11-point deficit for win: W, 71-70 at Florida (3/7/20); Trailed by 18 at 59-41 (11:48 in 2nd)

Came back from 12-point deficit for win: W, 71-70 at Florida (3/7/20); Trailed by 18 at 59-41 (11:48 in 2nd)

Came back from 13-point deficit for win: W, 71-70 at Florida (3/7/20); Trailed by 18 at 59-41 (11:48 in 2nd)

Came back from 14-point deficit for win: W, 71-70 at Florida (3/7/20); Trailed by 18 at 59-41 (11:48 in 2nd)

Came back from 15-point deficit for win: W, 71-70 at Florida (3/7/20); Trailed by 18 at 59-41 (11:48 in 2nd) Came back from 16-point deficit for win: W, 71-70 at Florida

(3/7/20); Trailed by 18 at 59-41 (11:48 in 2nd) Came back from 17-point deficit for win: W, 71-70 at Florida

(3/7/20); Trailed by 18 at 59-41 (11:48 in 2nd) Came back from 18-point deficit for win: W, 71-70 at Florida

(3/7/20); Trailed by 18 at 59-41 (11:48 in 2nd) Came back from 19-point deficit for win: W, 73-67 vs. Vanderbilt (2/28/17); Trailed by 19 at 25-6 (8:03 in 1st)

Came back from 20-point deficit for win: W, 82-79 at Vanderbilt (2/22/97); Trailed by 22 at 40-18 (3:51 in 1st) Came back from 30-point deficit for win: W, 99-95 at LSU

(2/15/94); Trailed by 31 at 68-37 (15:34 in 2nd) Came back from 31-point deficit for win: W, 99-95 at LSU (2/15/94); Trailed by 31 at 68-37 (15:34 in 2nd)

#### **REBOUNDS**

Pulled down 50 rebounds: 54 (21-33) vs. Richmond, 11/29/20 Pulled down 55 rebounds: 59 (20-39) vs. Arizona State,

Pulled down 60 rebounds: 62 (19-43) vs. Morehead State,

#### **OVERTIME GAMES**

Played an overtime game: at Texas Tech, 1/25/20 (W, 76-74 OT)

Won an overtime game: at Texas Tech, 1/25/20 (W, 76-74 OT) Lost an overtime game: vs. Auburn, 3/31/19 (L, 77-71 OT) Played an SEC overtime game: vs. Vanderbilt, 1/30/18 (W,

83-81 OT) Won an SEC overtime game: vs. Vanderbilt, 1/30/18 (W, 83-81 OT)

Lost an SEC overtime game: at Texas A&M, 2/20/16 (L, 79-77

Played an overtime game in SEC Tournament: vs. Texas A&M, 3/13/16 (W, 82-77 OT)

Won an overtime game in SEC Tournament: vs. Texas A&M, 3/13/16 (W, 82-77 OT)

Played an overtime game in NCAA Tournament: vs. Auburn, 3/31/19 (L, 77-71 OT)

Won an overtime game in NCAA Tournament: vs. St. Bonaventure, 3/16/00 (W, 85-80 2OT)

Lost an overtime game in NCAA Tournament: vs. Auburn, 3/31/19 (L, 77-71 OT) Played two overtimes: at Texas A&M, 1/10/15 (W, 70-64 2ot)

Played three overtimes: vs. Temple 12/7/57 (W, 85-83) Played four overtimes: Never played four overtime game Played consecutive games that went to overtime: 1/6/15 vs. Ole Miss (W, 89-86) and 1/10/15 at Texas A&M (70-64)



# THE LAST TIME A UK OPPONENT ...

#### **INDIVIDUALS**

#### **SCORING**

Scored 25 points: John Fulkerson (27), Tennessee, 3/3/20 Scored 30 points: Bubba Parham (35), VMI, 11/21/18 Scored 35 Points: Bubba Parham (35), VMI, 11/21/18 Scored 40 points: Elston Turner (40), Texas A&M, 1/12/13 Scored 45 points: David Robinson (45), Navy, 1/25/87 Scored 50 points: Austin Carr (50), Notre Dame, 12/29/79 Scored 60 points: Pete Maravich (64), LSU, 2/21/70 Scored 65 points: Never

**Two players had 20 points:** Jared Harper (26), Bryce Brown (24), Auburn, 3/31/19

Three players had 20 points: R.J. Barrett, Zion Williamson, Cam Reddish, Duke, 11/6/18

Two players had 30 points: Ronnie Henderson (36) and Claren Ceasar (32), LSU, 2/15/94

Five players scored in double figures: LSU, 2/18/20

#### **FIELD GOALS**

Made 15 FG in a game: David Robinson (17), Navy, 1/25/87
Made 16 FG in a game: David Robinson (17), Navy, 1/25/87
Made 17 FG in a game: David Robinson (17), Navy, 1/25/87
Made 18 FG in a game: Steve Downing (19), Indiana, 12/11/71
Made 19 FG in a game: Steve Downing (19), Indiana, 12/11/71
Made 20 FG in a game: Johnny Neumann (20), Ole Miss,
1/2/71

Made 21 FG in a game: Austin Carr (21), Notre Dame, 12/29/70

Made 22 FG in a game: Austin Carr (22). Notre Dame, 3/12/70 Made 23 FG in a game: Pete Maravich (23), LSU, 2/21/70 Made 24 FG in a game: Never

Attempted 17 FG in a game: Ochai Agbaji (17), Kansas, 12/1/20

Attempted 18 FG in a game: Blake Francis (19), Richmond, 11/29/20

Attempted 19 FG in a game: Blake Francis (19), Richmond, 11/29/20

Attempted 20 FG in a game: Jermaine Couisnard (22), South Carolina, 1/15/20

Attempted 25 FG in a game: R.J. Barrett (26), Duke, 11/6/18 Attempted 30 FG in a game: Freeman Williams (40), Portland State, 12/16/17

Attempted 35 FG in a game: Freeman Williams (40), Portland State, 12/16/17

Attempted 40 FG in a game: Freeman Williams (40), Portland State, 12/16/17

Attempted 45 FG in a game: Johnny Neumann (50), Ole Miss, 1/2/71

Attempted 50 FG in a game: Johnny Neumann (50), Ole Miss, 1/2/71

Attempted 53 FG in a game: Pete Maravich (53), LSU, 2/22/69 Attempted 54 FG in a game: Never

#### **3-POINTERS**

Made 5 3-pointers in a game: Savion Flagg (5), Texas A&M, 2/25/20

Made 6 3-pointers in a game: Armoni Brooks (6), Houston, 3/29/19

Made 7 3-pointers in a game: Bubba Parham (10), VMI, 11/18/18

Made 8 3-pointers in a game: Bubba Parham (10), VMI, 11/18/18

Made 9 3-pointers in a game: Bubba Parham (10), VMI, 11/18/18

Made 10 3-pointers in a game: Bubba Parham (10), VMI, 11/18/18

Made 11 3-pointers in a game: Corey Allmond (11), Sam Houston State, 11/19/2009

Made 12 3-pointers in a game: Never

Attempted 10 3-pointers in a game: Blake Francis (10), Richmond, 11/29/20

Attempted 15 3-pointers in a game: Bubba Parham (16), VMI, 11/18/18

Attempted 16 3-pointers in a game: Bubba Parham (16), VMI, 11/18/18

Attempted 17 3-pointers in a game: Chris Jackson (17), LSU, 2/15/90

Attempted 18 3-pointers in a game: Jeff Boschee (18), Kansas, 3/14/99

Attempted 19 3-pointers in a game: Never

#### **FREE THROWS**

Made 10 FT in a game: John Fulkerson (10), Tennessee, 2/8/20

Made 11 FT in a game: Samir Doughty (14), Auburn, 2/1/20 Made 12 FT in a game: Samir Doughty (14), Auburn, 2/1/20 Made 13 FT in a game: Samir Doughty (14), Auburn, 2/1/20

Made 14 FT in a game: Samir Doughty (14), Auburn, 2/1/20 Made 15 FT in a game: Brenton Williams (15), South Carolina, 3/1/14

Made 16 FT in a game: Dan Cross (16), Florida, 2/18/95 Made 17 FT in a game: John Mengelt (17), Auburn, 3/2/70 Made 18 FT in a game: Pete Maravich (18), LSU, 2/21/70

Made 19 FT in a game: Never Attempted 15 FT in a game: Samir Doughty (15), Auburn, 2/1/20

Attempted 20 FT in a game: Harding McCaleb (25), Louisville, 2/22/16

Attempted 25 FT in a game: Harding McCaleb (25), Louisville, 2/22/16

Attempted 26 FT in a game: Never

#### **REBOUNDS**

15 Rebs: Dedric Lawson (15), Kansas, 1/26/19
16 Rebs: Kennedy Meeks (17), North Carolina, 3/26/17
17 Rebs: Kennedy Meeks (17), North Carolina, 3/26/17
18 Rebs: Sean May (19), North Carolina, 12/4/04
19 Rebs: Sean May (19), North Carolina, 12/4/04
20 Rebs: Andrew DeClercq (20), Florida, 1/18/94
25 Rebs: Leon Douglas (25), Alabama, 1/20/75
30 Rebs: Kenneth Stanley (30), USC, 12/4/61
31 Rebs: Never

Two players had 10 rebounds: Christian Braun (13) and Jalen Wilson (10), Kansas, 12/1/20

Three players had 10 rebounds: Craig Victor II (12), Tim Quarterman (10), Ben Simmons (10), LSU, 1/5/16

#### **ASSISTS**

10 assists: Tonny Trocha-Morelos (10), Texas A&M, 3/4/2017
11 assists: Dwyane Wade (11), Marquette, 3/29/03
12 assists: Edgar Padilla (12), UMass, 3/30/96
13 assists: Billy McCaffrey (14), Vanderbilt, 1/13/93
14 assists: Billy McCaffrey (14), Vanderbilt, 1/13/93
15 assists: Eric Richardson (15), Alabama, 2/4/84
16 assists: Never

#### **BLOCKS**

5 blocks: Dylan Disu (5), Vanderbilt, 1/29/20
6 blocks: Sagaba Konate (7), West Virginia, 1/27/18
7 blocks: Sagaba Konate (7), West Virginia, 1/27/18
8 blocks: Jarvis Varnado (10), Mississippi State, 1/15/08
9 blocks: Jarvis Varnado (10), Mississippi State, 1/15/08
10 blocks: Jarvis Varnado (10), Mississippi State, 1/15/08
11 blocks: Samaki Walker (11), Louisville, 1/1/95
12 blocks: Never

#### **STEALS**

5 steals: Jacob Gilyard (5), Richmond, 11/29/20 6 steals: Ben Simmons (7), LSU, 3/5/16 7 steals: Ben Simmons (7), LSU, 3/5/16 8 steals: Never

## **TEAM**

#### SCORING

Scored 90 or more points: 118, Duke, 11/6/18 (L, 118-84) Scored 90 or more points (SEC game): 90, Georgia, 3/4/09 (L, 90-85)

Scored 100 or more points: 118, Duke, 11/6/18 (L, 118-84) Scored 100 or more points (SEC game): 101, Arakansas, 2/10/93 (L, 101-94)

Scored 110 or more points: 118, Duke, 11/6/18 (L, 118-84) Scored 110 or more points (SEC game): 110, Vanderbilt, 3/4/67 (L, 110-94)

Scored 120 or more points: 121, North Carolina, 12/27/89 (L, 121-110)

Scored 120 or more points (SEC game): Never

Scored 130 or more points: 150, Kansas, 12/9/89 (L, 150-95) Scored 140 or more points: 150, Kansas, 12/9/89 (L, 150-95) Scored 150 or more points: 150, Kansas, 12/9/89 (L, 150-95)

Scored 160 or more points: Never

Scored less than 50 points: 45, Morehead State, 11/25/20 (W, 81-45)

Scored less than 50 points (SEC game): 48, South Carolina, 2/5/19 (W, 76-48)

Scored less than 40 points: 39, West Virginia, 3/26/15 (W, 78-39)

Scored less than 40 points (SEC game): 37, Missouri, 1/13/15 (W, 86-37)
Scored less than 30 points: 28, Montana State, 11/23/14 (W,

86-28)

Scored less than 30 points (SEC game): 26, Georgia Tech, 1/28/46 (W, 86-37)

Scored less than 20 points: 18, Western Ontario, 12/10/49

(W, 90-21)

Scored less than 20 points (SEC game): 18, Alabama, 2/10/40 (W. 46-18)

Scored less than 10 points: 9, Tulane, 12/21/34 (W, 39-9) Scored less than 10 points (SEC game): Never

Scored less than 5 points: Never

#### **SHOOTING PERCENTAGES**

Shot 70% from the field: Never

Shot 60% from the field: .640, Florida, 3/4/07 Shot 50% from the field: .521, Florida, 3/7/20

Shot 50% from the field: .521, Florida, 3/7/20 Shot 30% or less from the field: .299, Kansas, 12/1/20 (20-67)

Shot 20% or less from the field: .299, Kansas, 12/1/20 (. Shot 20% or less from the field: .197, Montana State, 11/23/14 (12-61)

Shot 10% or less from the field: Never (shooting percentages not recorded prior to 1947)

#### 3-Pointers

Made 10 or more 3-pointer: 10, Texas A&M, 2/25/20 Made 15 or more 3-pointers: 19, VMI, 11/18/18 Made 20 or more 3-pointers: Never

Made zero 3-pointers: 0, Auburn, 1/19/13 (0-15)

Attempted 30 or more 3-pointers: 31, Utah Valley, 11/18/19

#### **FREE THROWS**

**Shot 90% or better from FT line:** 92.3 (12-13), Evansville, 11/12/19

Shot 100% from FT Line: 5-5, VMI, 11/18/18
Shot 50% or less from FT line: .500 (8-16), Morehead State, 11/25/20

Attempted 40 FT: 44, Auburn, 2/1/20 (33-44) Attempted five or less FT: 5, UAB, 11/29/19 (2-5) Made 30 FT: 33, Auburn, 2/1/20 (33-44)

#### **REBOUNDS**

Pulled down 50 rebounds: 54 (17-37), Florida, 2/4/17 Pulled down 20 offensive rebounds: 23, LSU, 2/18/20



## **RUPP ARENA AT CENTRAL BANK CENTER**

#### Year-by-Year Records

Year-by-Year Records				
Season	W-L	Percetange		
2020-21	1-1	.500		
2019-20	16-2	.889		
2018-19	17-1	.944		
2017-18	16-2	.889		
2016-17	15-2	.882		
2015-16	17-0	1.000		
2014-15	19-0	1.000		
2013-14	16-2	.889		
2012-13	16-2	.889		
2011-12	18-0	1.000		
2010-11	15-0	1.000		
2009-10	18-0	1.000		
2008-09	12-6	.667		
2007-08	14-4	.778		
2006-07	14-2	.875		
2005-06	10-5	.667		
2004-05	14-1	.933		
2003-04	11-2	.846		
2002-03	12-1	.923		
2001-02	12-3	.800		
2000-01	11-1	.917		
1999-2000	14-0	1.000		
1998-99	12-1	.923		
1997-98	9-3	.750		
1996-97	12-1	.923		
1995-96	13-0	1.000		
1994-95	12-1	.923		
1993-94	13-1	.929		
1992-93	16-0	1.000		
1991-92	15-2	.882		
1990-91	13-0	1.000		
1989-90	13-2	.867		
1988-89	8-6	.571		
1987-88	14-2	.875		
1986-87	13-2	.867		
1985-86	18-0	1.000		
1984-85	11-3	.786		
1983-84	16-0	1.000		
1982-83	14-1	.933		
1981-82	15-1	.938		
1980-81	15-0	1.000		
1979-80	12-3	.800		
1978-79	11-4	.733		
1977-78		1.000		
1976-77	12-2	.857		
Total	611-72	.895		

Year Opened: Nov. 27, 1976 First Game: All-Time Record: 611-72 (89.5) Record Under Calipari: 184-12 (93.9) Capacity: 20.500 24,479 (1/20/10) Record Crowd: Longest Win Streak: 54 (11/9/10-12/1/12) **Current Win Streak:** 

Cats Rock at Rupp
The Wildcats are 611-72 (.895) in Rupp Arena. Among the most notable marks of dominance as the nation's toughest venue to play include:

- School record 54-game winning streak to begin the John Calipari era
- Kentucky is 329-42 (.887) in regular-season SEC games in Rupp
- The Wildcats set a program home record of 19 wins in 2014-15
- UK has gone undefeated at home in five of Calipari's 11 seasons
- Kentucky has a perfect mark in 13 of Rupp Arena's 45 seasons

#### 600 Wins at Rupp in Record Time

With a victory over Fairleigh Dickinson on Dec. 7, 2019, Kentucky reached the 600-win mark at Rupp Arena faster than any other program in NCAA Division I level history. UK needed just 670 games to reach win No. 600 in Rupp Arena.

It took UCLA, which previously owned the fastest pace to 600 wins, 689 games in Pauley Pavilion. Only one other team, Kansas, achieved win No. 600 in fewer than 700 games at its home venue. The Jayhawks reached the significant win in their 699th game.

#### Cal Owns Longest Win Streaks in Rupp

With UK's 2011-12 season-opening victory over Marist, UK head coach John Calipari recorded his 34th consecutive win in Rupp Arena as UK's head coach. It broke former UK head coach Rick Pitino's longest streak of 33 games in the venue.

The winning streak reached as long as 54 games. Calipari didn't suffer his first loss in Rupp Arena until losing to Baylor in his fourth season. The 54-game run, however, was his longest career home winning streak. He also had the second-longest streak in the arena as the Cats won 42 straight from March 4, 2014 to Nov. 25, 2016.

#### **New Chairbacks, Fewer Seats**

After receiving a \$16 million upgrade over the 2014-15 and 2015-16 seasons that enhanced the fan experience with the likes of a new Daktronics center-hung scoreboard, ribbons boards, new corner video boards and a new audio system, Rupp Arena is undergoing an additional transformation as a part of UK's new leasing agreement with the Lexington Center.

Chair-back seating in the upper-level sideline was installed in sections 211-217 and 228-234 for the 2019-20 season. Club areas will be available to season ticket holders starting with the 2020-21 season.

The new seating reduced Rupp Arena's capacity to 20,500.

#### Pack the House

Until reducing capacity for the 2019-20 season, Kentucky had led the nation in average home attendance in 20 of 24 seasons. That number included a Rupp Arena record of 24,110 in John Calipari's first season (2009-10) as head coach.

Kentucky averaged 20,160 fans during the 2019-20 season, the first season with a reduced capacity at 20,500. UK averaged 23,000-plus fans in seven of Calipari's first 10 seasons.

After receiving guidelines from state health officials, attendance for this season at Rupp Arena due to the COVID-19 pandemic will be up to 15% of normal arena capacity (3,075), which includes participants, essential personnel, media and a limited number of spectators.

#### The Top-Ranked Team at Home

Kentucky has lost just four times at home as the Associated Press topranked team in the history of the program and just three times in Rupp Arena. Prior to the losses to Evansville (Nov. 12) and UCLA (Dec. 3, 2016), both by three, the other two losses came by just one point.

The Wildcats are 54-3 all-time as the AP No. 1 team in Rupp Arena since its opening in 1976. The first loss was to Auburn, 53-52, on Jan. 9, 1988.

#### Coach Cal in Rupp Arena

It's been downright difficult to beat Kentucky in Rupp Arena during the John Calipari era. UK is 184-12 (.939) in Rupp Arena under Calipari.

- Kentucky is 22-5 (.815) vs. Associated Press Top 25 opponents in Rupp in the Calipari era
- UK is 162-7 (.959) vs. unranked teams in Rupp under Calipari
- The Wildcats are 95-5 (.950) at home vs. nonconference foes under
- Calipari notched his 100th career win in Rupp Arena as Kentucky's coach with the Wildcats' 110-75 rout of Auburn on Feb. 21, 2014. It took Calipari 104 games to reach the century mark, the fastest of

#### Cal Passes Hall for Rupp Record

With a 101-70 victory over Cleveland State on Nov. 23, 2016, John Calipari passed former UK head coach Joe B. Hall for wins in Rupp Arena. Calipari currently has 184 wins inside the historic venue. Hall won 122.

#### 2020-21 Opponent Breakdown

#### Morehead State (Nov. 25)

All-time games in Rupp Arena: 9 UK record in Rupp vs. MSU: 9-0

Last time in Rupp Arena: UK, 81-45 (11/25/20)

#### Richmond (Nov. 29)

All-time games in Rupp Arena: 1 UK record in Rupp vs. UR: 0-1 Last time in Rupp Arena: UR, 76-64

#### Notre Dame (Dec. 12)

All-time games in Rupp Arena: 5 UK record in Rupp vs. ND: 5-0 Last time in Rupp Arena: UK, 88-73 (1/18/03)

#### South Carolina (Dec. 29)

All-time games in Rupp Arena: 27 UK record in Rupp vs. USC: 25-2 Last time in Rupp Arena: UK, 76-48 (2/5/19)

#### Vanderbilt (Jan. 5)

All-time games in Rupp Arena: 42 UK record in Rupp vs. VU: 40-2 Last time in Rupp Arena: UK, 71-62 (1/29/20)

#### Alabama (Jan. 12)

All-time games in Rupp Arena: 32 UK record in Rupp vs. UA: 27-5 Last time in Rupp Arena: UK, 76-67 (1/11/20)

#### LSU (Jan. 23)

All-time games in Rupp Arena: 32 UK record in Rupp vs. LSU: 26-6 Last time in Rupp Arena: LSU, 73-71 (2/12/19)

#### Texas (Jan. 30)

All-time games in Rupp Arena: 1 UK record in Rupp vs. Texas: 1-0 Last time in Rupp Arena: UK, 63-51 (12/5/14)

#### Tennessee (Feb. 6)

All-time games in Rupp Arena: 44 UK record in Rupp vs. UT: 38-6 Last time in Rupp Arena: UT, 81-73 (3/3/20)

#### Arkansas (Feb. 9)

All-time games in Rupp Arena: 16 UK record in Rupp vs. UA: 13-3 Last time in Rupp Arena: UK, 70-66 (2/26/19)

#### Auburn (Feb. 13)

All-time games in Rupp Arena: 31 UK record in Rupp vs. AU: 29-2 Last time in Rupp Arena: UK, 73-66 (2/29/20)

#### Texas A&M (Feb. 23)

All-time games in Rupp Arena: Six UK record in Rupp vs. TAMU: 4-2 Last time in Rupp Arena: UK, 85-74 (1/8/19)

#### Florida (Feb. 27)

All-time games in Rupp Arena: 44 UK record in Rupp vs. UF: 36-8 Last time in Rupp Arena: UK, 65-59 (2/22/20)



#### Pecord: 63-34 ( 649)

Record: 63·	·34 (.649)	
vs. No. 7 Kansas (Indianapolis)	Dec. 1, 2020	L, 65-62
vs. No. 15 Auburn	Feb. 29, 2020	W, 73-66
at No. 17 Auburn at No. 18 Texas Tech	Feb. 1, 2020 Jan. 25, 2020	L, 75-66 W, 78-76 <sup>o</sup>
vs. No. 3 Louisville	Dec. 28, 2019	W, 78-70°
vs. No. 5 Ohio State (Las Vegas) vs. No. 1 Michigan State (New York)	Dec. 21, 2019 Nov. 5, 2019	L, 71-65 W, 69-62
vs. No. 14 Auburn (NCAAT)	March 31, 2019	L,77-71 <sup>ot</sup>
vs. No. 11 Houston (NCAAT)	March 29, 2019	W, 62-58
vs. No. 19 Wofford (NCAAT) vs. No. 8 Tennessee (SECT)	March 23, 2019 March 16, 2019	W, 62-56 L, 82-78
at No. 7 Tennessee	March 2, 2019	L, 71-52
vs. No. 1 Tennessee vs. No. 19 LSU	Feb. 16, 2019 Feb. 13, 2019	W, 86-69 L, 73-71
vs. No. 9 Kansas	Jan. 26, 2019	W, 71-63
vs. No. 22 Mississippi State at No. 14 Auburn	Jan. 22, 2019 Jan. 19, 2019	W, 76-55 W, 82-80
vs. No. 9 North Carolina (Chicago)	Dec. 22, 2018	W, 80-72
vs. No. 4 Duke (Indianapolis)	Dec. 22, 2018 Nov. 6, 2018	L, 118-84
at No. 10 Auburn	March 11, 2018 Feb. 14, 2018	W, 77-72 L, 76-66
vs. No. 15 Tennessee	Feb. 6, 2018	L, 76-66 L, 61-59
at No. 7 West Virginia at No. 23 Tennessee	Jan. 27, 2018 Jan. 6, 2018	W, 83-76 L, 76-65
vs. No. 4 Kansas (Chicago)	Nov. 14, 2017	L, 65-61
vs. No. 6 North Carolina (NCAAT)	March 26, 2017	L, 75-73
vs. No. 8 UCLA (NCAA) vs. No. 19 Wichita State (NCAAT)	March 24, 2017 March 19, 2017	W, 86-75 W, 65-62
vs. No. 13 Florida	Feb. 25, 2017	W, 76-66
at No. 24 Florida vs. No. 2 Kansas	Feb. 4, 2017 Jan. 28, 2017	L, 88-66 L, 79-73
vs. No. 24 South Carolina	Jan. 21, 2017	W, 85-69
at No. 10 Louisville vs. No. 7 North Carolina (Las Vegas)	Dec. 21, 2016 Dec. 17, 2016	L, 73-70 W, 103-10
vs. No. 11 UCLA	Dec. 3, 2016	L, 97-92
vs. No. 13 Michigan State (New York)	Nov. 15, 2016	W, 69-48
vs. No. 14 Indiana (NCAAT) vs. No. 17 Texas A&M (SECT)	March 19, 2016 March 13, 2016	L, 73-67 W, 82-77
at No. 4 Kansas	Jan. 30, 2016	L, 90-84
vs. No. 16 Louisville vs. No. 5 Duke (Chicago)	Dec. 27, 2015 Nov. 17, 2015 April 4, 2015	W, 75-73 W, 74-63
vs. No. 3 Wisconsin (NCAAT)	April 4, 2015	L, /1-64
vs. No. 8 Notre Dame (NCAAT) vs. No. 20 West Virginia (NCAAT)	March 28, 2015 March 26, 2015	W, 68-66 W, 78-39
vs. No. 21 Arkansas (SECT)	March 15, 2015	W, 78-63 W, 84-67
vs. No. 18 Arkansas at No. 4 Louisville	Feb. 28, 2015 Dec. 27, 2014	W, 84-67 W, 58-50
vs. No. 21 North Carolina	Dec. 13, 2014	W, 84-70
vs. No. 6 Texas	Dec. 5, 2014	W, 63-51
vs. No. 5 Kansas (Indianapolis) vs. No. 18 UConn (NCAAT)	Nov. 18, 2014 April 7, 2014	W, 72-40 L, 60-54
vs. No. 12 Wisconsin (NCAAT)	April 5, 2014	W, 74-73
vs. No. 7 Michigan (NCAAT) vs. No. 5 Louisville (NCAAT)	March 30, 3014 March 28, 2014	W, 75-72 W, 74-69
vs. No. 2 Wichita State (NCAAT)	March 23, 2014	W, 78-76
vs. No. 1 Florida (SECT) at No. 1 Florida	March 16, 2014 March 8, 2014	L, 61-60 L, 84-65
vs. No. 3 Florida	Feb. 15, 2014 Dec. 28, 2013	L, 69-59
vs. No. 4 Louisville at No. 18 North Carolina	Dec. 28, 2013	W, 73-66 L, 82-77
vs. No. 20 Baylor (Dallas)	Dec. 14, 2013 Dec. 6, 2013	L, 67-62
vs. No. 2 Michigan St. (Chicago)	Nov. 12, 2013	L, 78-74
vs. No. 11 Florida at No. 7 Florida	March 9, 2013 Feb. 12, 2013 Jan. 29, 2013 Dec. 29, 2012	W, 61-57 L, 69-52
at No. 16 Ole Miss	Jan. 29, 2013	W, 87-74
at No. 4 Louisville vs. No. 9 Duke (Atlanta)	Nov. 13, 2012	L, 80-77 L, 75-68
vs. No. 6 Kansas (NCAAT)	April 2, 2012	W, 67-59
vs. No. 17 Louisville (NCAAT) vs. No. 9 Baylor (NCAAT)	March 31, 2012 March 25, 2012	W, 69-61 W, 82-70
vs. No. 16 Indiana (NCAAT)	March 23, 2012	W, 87-71
vs. No. 22 Florida (SECT) at No. 16 Florida	March 10, 2012 March 4, 2012	W, 74-71
vs. No. 8 Florida	Feb. 7, 2012	W, 74-59 W, 78-58
vs. No. 4 Louisville	Dec. 31, 2011	W, 69-62
vs. No. 5 North Carolina vs. No. 12 Kansas (New York)	Dec. 3, 2011 Nov. 15, 2011	W, 73-72 W, 75-65
vs. No. 9 UConn (NCAAT)	April 2, 2011 March 27, 2011	L, 56-55
vs. No. 7 North Carolina (NCAAT) vs. No. 1 Ohio State (NCAAT)	March 27, 2011 March 25, 2011	W, 76-69 W, 62-60
vs. No. 22 West Virginia (NCAAT)	March 25, 2011 March 19, 2011 March 13, 2011	W, 71-63 W, 70-54
vs. No. 12 Florida (SECT) vs. No. 21 Vanderbilt	March 13, 2011	W, 70-54
vs. No. 13 Florida	March 1, 2011 Feb. 26, 2011	W, 68-66 W, 76-68
at No. 21 Vanderbilt	Feb. 12, 2011	L, 81-77
at No. 22 Louisville vs. No. 23 Notre Dame (Louisville)	Dec. 31, 2010 Dec. 8, 2010	W, 78-63 W, 72-58
vs. No. 13 Washington (Maui)	Nov. 23, 2010	W, 74-67
vs. No. 6 West Virginia (NCAAT) vs. No. 15 Tennessee (SECT)	March 27, 2010 March 13, 2010	L, 73-66 W, 74-45
at No. 19 Tennessee	Feb. 27, 2010	L, 74-65
at No. 17 Vanderbilt vs. No. 12 Tennessee	Feb. 20, 2010 Feb. 13, 2010	W, 58-56 W 73-62
vs. No. 25 Ole Miss	Feb. 2, 2010	W, 73-62 W, 85-75
vs. No. 21 Vanderbilt	Jan. 30, 2010	W, 85-72
vs. No. 14 UConn (New York) vs. No. 10 North Carolina	Dec. 9, 2009 Dec. 5, 2009	W, 64-61 W, 68-66

#### Calipari's Record at UK vs. AP Top 25 ...

vs. No. 1	3-2	vs. Top 25	63-34
vs. Top 3	5-6	Home	22-5
vs. Top 5	12-11	Away	8-13
vs. Top 10	25-21	Neutral	33-16
vs. Top 15	40-25	SEC Tourney	5-2
vs Ton 20	52-31	NCAA Tourney	17-7

#### UK vs. AP Ranked Foes Under Cal Calipari Named 2020 SEC, USBWA District IV, NABC District 20 Coach of the Year

Unflinching to early growing pains when his team stumbled out of the gate and resolute in his belief in his players and the annual process of preparing young teams for March, John Calipari was recognized for another stellar coaching job in 2019-20 by winning Southeastern Conference Coach of the Year, U.S. Basketball Writers Association District IV Coach of the Year and National Association of Basketball Coaches District 20 Coach of the Year honors.

It was Calipari's fourth SEC Coach of the Year award at Kentucky and his 10th conference coach of the year honors in 28 seasons as a college head coach.

Calipari was also a semifinalist for the Naismith Coach of the Year for a second consecutive season. He is one of just two coaches to win the Naismith Coach of the Year three times (Duke's Mike Krzyzewski is the other).

Calipari guided the Wildcats to a 25-6 regular season in 2019-20 that included a 15-3 league record, an SEC regular-season championship, an 8-2 record on the road and a top-10 national ranking.

#### Calipari Ahead of the Pack at Kentucky

Through 11 years at Kentucky, John Calipari's time in Lexington has been every bit as successful -- and more -- as fans hoped it would when he agreed to become the head coach at Kentucky in the spring of 2009.

By just about every measure, he's the most successful coach in college basketball during the last decade. Among schools who have been to at least two Elite Eights and a Final Four since 2009-10, Calipari ranks:

- First in NCAA Tournament wins (31)
- First in Final Four appearances (four)
- First in Elite Eight appearances (seven)
- First in Sweet 16 appearances (eight)
- · Second in league tournament titles (six)
- Third in wins (331)
- · Third in regular-season conference titles (six)
- Fourth in NCAA titles (one)

#### **Calipari Named Coach of the Decade**

Underscored by more victories than any other coach or program in his first 10 seasons at the helm at Kentucky, more Final Four appearances, a record number of NBA Draft picks, and the 2012 national championship, John Calipari was named the College Basketball Coach of the Decade by Sporting News in January 2020.

In a piece penned by national writer Mike DeCourcy, Sporting News credited Calipari for changing the college basketball landscape. Detailing Calipari's success – what DeCourcy described as a "college basketball revolution" – DeCourcy wrote that "no one defined the 2010s in the same way as Calipari ... nor achieved the same degree of consistent success."

In an era where kids can enter the NBA Draft at 19 years old, Calipari masterfully balances the priority of players' long-term professional dreams with individual and team development, leading to on-court success that no other team has matched.

"I knew we were going to make the program — and I said it at the press conference — it was going to be a players-first program," Calipari told Sporting News. "We were going to make decisions based on them and their needs. And it's not just about the name on the front. It'll be about the name on the back. That's how we're going to do this."

#### First-Ballot Hall of Famer

Kentucky men's basketball coach John Calipari joined basketball's fraternity of legends in September 2015 after being elected to the Naismith Memorial Baskethall Hall of Fame on the first hallot.

Calipari joined an elite group of basketball players and coaches in the Naismith Hall of Fame, considered to be one of the ultimate honors in the sport. The Class of 2015 included Calipari, Dick Bevetta, Wildcat Louie Dampier, Lindsay Gaze, Tom Heinsohn, John Isaacs, Spencer Haywood, Lisa Leslie, Dikembe Mutombo, George Raveling and JoJo White.

#### Moving Up the Kentucky Career Wins, Games Coached List

With an 80-53 victory vs. Auburn on Feb. 23, 2019, John Calipari moved past Joe B. Hall for the second-most wins in program history. Calipari trails only the legendary Adolph Rupp (876 wins) for the most wins at UK and earned win No. 300 at Ole Miss on March 5, 2019. When Calipari tied Hall with his 297th win at Missouri on Feb. 19, 2019, he did so 32 games faster than Hall and just two games slower than Rupp.

Although he's still climbing the charts, he's doing it nearly as fast as anyone else in NCAA history. With the aforementioned win over Ole Miss, Calipari became the fourth-fastest coach to 300 wins (369 games) at one program in NCAA history. Only Bill Self (358 games at Kansas), Claire Bee (359 games at Long Island) and Rupp (366 at UK) got there faster.

Calipari also passed Hall for the second-most coached games at UK. Hall's 13-year career with the Wildcats ended with his 397th game. Calipari and Kentucky's win over Mississippi State on Feb. 4, 2020, marked his 398th career game at the UK helm. Rupp is first in games coached with a 41-season tenure spanning 1,066 career games.

#### 700 Victories and Counting

With Kentucky's win over UIC on Nov. 26, 2017, John Calipari reached 700 on-court wins. At the time he was one of just 41 coaches, regardless of NCAA level of classification, to reach that barrier. Only 29 coaches have done it with at least 10 seasons at the Division I level.

Calipari became the fourth-fastest coach to 700 on-court wins ever. Only Adolph Rupp (836 games), Jerry Tarkanian (876 games) and Roy Williams (879 games) did it faster.

Calipari is currently the only coach in NCAA history with at least 189 victories at three different schools.

#### ON PACE WITH THE BARON OF THE BLUEGRASS

Legendary coach Adolph Rupp won 876 career games while he was the coach of UK. He also led Kentucky to four NCAA titles during his 41-year tenure. John Calipari is just behind pace with Rupp to begin his career at UK in total victories. Calipari (.807) is slightly behind Rupp (.822) in total UK career winning percentage.

Coach	Games	Record	Next Game (411th Game)
Adolph Rupp	410	340-70	def. Alabama 63-33 (Feb. 16, 1948)
John Calipari	410	331-79	vs. Georgia Tech (Dec. 6)



#### UK vs. AP Ranked Foes Under Cal

#### Record as AP Top-Ranked Coach Since 2009-10

Coach	Schools	Records
1. John Calipari	Kentucky	69-8
2. Mike Krzyzewski	Duke	53-11
3. Bill Self	Kansas	46-9
4. Jay Wright	Villanova	28-6
5. Mark Few	Gonzaga	25-4
6. Jim Boeheim	Syracuse	15-4
7. Tom Crean	Indiana	14-3
8. Thad Matta	Ohio State	13-2
9. Sean Miller	Arizona	12-1
10. Tom Izzo	Michigan State	12-4

#### Record as AP Top-Ranked Coach Active

Coach	Schools	Records
1. Mike Krzyzewski	Duke	219-35
2. John Calipari	UK, Memphis, UMass	110-13
3. Roy Williams	UNC, Kansas	95-18
4. Bill Self	Kansas	48-10
5. Bruce Weber	Illinois	30-2
6. Jay Wright	Villanova	28-6
7. Mark Few	Gonzaga	25-4
8. Jim Boeheim	Syracuse	24-5
9. Bob Huggins	Cincinnati	20-4
10. Tom Izzo	Indiana	15-5

through games on Dec. 1

#### All-Time Calipari Draft Picks

All-Time Cump	ullblu	ICFICKS
Player (School)	Round	Year (Overall)
Bam Adebayo (UK)	First	2017 (14)
Eric Bledsoe (UK)	First	2010 (18)
Devin Booker (UK)	First	2015 (13)
Antonio Burks (MEM)	Second	2004 (36)
Marcus Camby (UMASS)	First	1996 (2)
Rodney Carney (MEM)	First	2006 (16)
DeMarcus Cousins (UK)	First	2010 (5)
Willie Cauley-Stein (UK)	First	2015 (6)
Anthony Davis (UK)	First	2012 (1)
Hamidou Diallo (UK)	Second	2018 (45)
Joey Dorsey (MEM)	Second	2008 (33)
C. Douglas-Roberts (MEM)	Second	2008 (40)
Robert Dozier (MEM)	Second	2009 (60)
Tyreke Evans (MEM)	First	2009 (4)
De'Aaron Fox (UK)	First	2017 (5)
S. Gilgeous-Alexander (UK)	First	2018 (11)
Archie Goodwin (UK)	First	2013 (29)
Josh Harrellson (UK)	Second	2011 (45)
Andrew Harrison (UK)	Second	2015 (44)
Tyler Herro (UK)	First	2019 (13)
Dakari Johnson (UK)	Second	2015 (48)
Keldon Johnson (UK)	First	2019 (29)
Terrence Jones (UK)	First	2012 (18)
Enes Kanter (UK)	First	2011 (3)
Michael Kidd-Gilchrist (UK)	First	2012 (2)
Brandon Knight (UK)	First	2011 (8)
Kevin Knox (UK)	First	2018 (9)
Skal Labissière (UK)	First	2016 (28)
Doron Lamb (UK)	Second	2012 (42)
DeAndre Liggins (UK)	Second	2011 (53)
Trey Lyles (UK)	First	2015 (12)
Tyrese Maxey (UK)	First	2020 (21)
Darius Miller (UK)	Second	2012 (46)
Malik Monk (UK)	First	2017 (11)
Jamal Murray (UK)	First	2016 (7)
Nerlens Noel (UK)	First	2013 (6)
Daniel Orton (UK)	First	2010 (29)
Patrick Patterson (UK)	First	2010 (14)
Immanuel Quickley (UK)	First	2020 (25)
Julius Randle (UK)	First	2014 (7)
Nick Richards (UK)	Second	2020 (42)
Lou Roe (UMass)	Second	1995 (30)
Derrick Rose (MÉM)	First	2008 (1)
Marquis Teague (UK)	First	2012 (29)
Karl-Anthony Towns (UK)	First	2015 (1)
Tyler Ulis (UK)	Second	2016 (34)
Jarred Vanderbilt (UK)	Second	2018 (41)
Dajuan Wagner (MEM)	First	2002 (6)
John Wall (UK)	First	2010 (1)
PJ Washington (UK)	First	2019 (12)
Shawne Williams (MEM)	First	2006 (17)
James Young (UK)	First	2014 (17)
		- \/

#### **Calipari Unrivaled in Conference**

John Calipari has won 16 league regular-season championships (including six Southeastern Conference titles) eight more than the next-closest coach in the SEC (Bruce Pearl has eight). Calipari has won six SEC Tournament championships at Kentucky and owns 15 conference tournament titles in his career, 11 more than his closest competitors (Ben Howland, Kermit Davis).

Calipari has tallied a 359-107 (.770) all-time record within conference play as a head coach and owns a 151-41 (.786) record since joining the SEC. In his 11 seasons at UK, his 151 total conference wins are tied for the most among Division I coaches since 1996-97 over their first 11 seasons with a program, while his winning percentage ranks third. Only Adolph Rupp (.847) had a better winning percentage through his first 11 seasons in league play in Kentucky's history.

Although he's been publicly outspoken against conference tournaments -- only because he doesn't favor playing three or more games on consecutive days to win the tournament -- his teams have gotten up for them. Calipari's teams at UMass, Memphis and Kentucky have been to 19 conference championship games in his 28-year career, winning a remarkable 15 of them. Calipari is 57-12 (.826) all-time in conference tournaments, including 23-4 (.852) at UK. Calipari ranks fourth in SEC Tournament wins.

#### Calipari in Elite Company with Conference Championships

Kentucky men's basketball coach John Calipari added another first to his Hall of Fame career in 2017.

When Kentucky clinched at least a share of the 2017 Southeastern Conference championship by beating Vanderbilt on Feb. 28, 2017, he became the first NCAA Division I coach to lead three different programs (UMass, Memphis, Kentucky) to five oncourt regular-season league titles five different times. He won the Atlantic 10 at the helm of UMass in 1992, '93, '94, '95 and '96, Memphis claimed the Conference USA crown in 2004, '06, '07, '08 and '09, and Kentucky has captured the SEC six times in 2010. '12. '15. '16. '17 and '20.

Perhaps more impressive is that Calipari has 31 combined regular-season and tournament championships after clinching the SEC regular-season crown in 2020. That trails only Mark Few of Gonzaga (35 titles) among all active coaches. All-time, Calipari trails only the great Adolph Rupp (41) and Few.

#### 30 is the new 20

After defeating Ole Miss 67-62 on Feb. 15, 2020, John Calipari secured his 26th consecutive on-court 20-win season. He leads all active coaches with that streak, ahead of Mike Krzyzewski (24), Bill Self (22) and Mark Few (21) who all hit the plateau last season as well.

#### **UK Collegiate Awards Under Calipari**

All-America Honors (NCA		All-SEC	4-t-(Ct(AD)	De'Aaron Fox	2017
DeMarcus Cousins (2010		DeMarcus Cousins (2010)		Bam Adebayo	2017
AP (1), NABC (2), USBWA (	2), SN (2)		1st (Coaches)/2nd (AP)	Kevin Knox	2018
I-b M/-II (2040)		John Wall (2010)	1st (Coaches/AP)	Shai Gilgeous-Alexander	2018
John Wall (2010)	21 (4/2)	Terrence Jones (2011)	1st (Coaches/AP)	Tyler Herro	2019
AP (1), NABC (2), USBWA (	2), SIV (2)	Brandon Knight (2011)	1st (Coaches)/2nd (AP)	Keldon Johnson	2019
Anthony Dovis (2012)		Anthony Davis (2012)	1st (Coaches/AP)	Tyrese Maxey	2020
Anthony Davis (2012)	21 CM /21		1st (Coaches/AP)	NCAA Final Faur Taam	
AP (1), NABC (2), USBWA (	2), 31V (2)	Terrence Jones (2012)	2nd (Coaches/AP)	NCAA Final Four Team	2012
Michael Kidd-Gilchrist (201	12) AD (2) LICDIA(A (2)	Doron Lamb (2012)	2nd (Coaches) 1st (Coaches/AP)	Anthony Davis (MVP) Michael Kidd-Gilchrist	2012
NABC (3), SN (2)	12) AF (3), USBVVA (2),	Nerlens Noel (2013) Julius Randle (2014)	1st (Coaches/AP)	Doron Lamb	2012
IVABC (3), 3IV (2)		James Young (2014)	2nd (Coaches)	Julius Randle	2012
Julius Randle (2014)		Devin Booker (2015)	2nd (Coaches)	James Young	2014
NABC (3)			1st (Coaches/AP)	James Tourig	2014
NADC (3)		Aaron Harrison (2015)	2nd (Coaches/AP)	NCAA All-Regional	
Willie Cauley-Stein (2015)		Karl Towns (2015)	1st (Coaches/AP)	DeMarcus Cousins	2010
NABC (1), USBWA (1), SN (	1)	Tyler Ulis (2016)	1st (Coaches/AP)	John Wall	2010
(1), 03DVVA (1), 5IV (	<del>-</del> /	Jamal Murray (2016)	1st (Coaches/AP)	Josh Harrellson	2011
Karl-Anthony Towns (2015	SN (3)	Malik Monk (2017)	1st (Coaches/AP)	Brandon Knight (MVP)	2011
,	, 3.1 (3)	De'Aaron Fox (2017)	1st (Coaches/AP)	DeAndre Liggins	2011
Tyler Ulis (2016)		Bam Adebayo (2017)	2nd (Coaches/AP)	M. Kidd-Gilchrist (MVP)	2012
AP (1), SN (1), USBWA (2),	NABC (2)	Kevin Knox (2018)	1st (Coaches)	Anthony Davis	2012
(=), (=), (=),		Shai GAlexander (2018)	2nd (Coaches)	Doron Lamb	2012
Malik Monk (2017)		PJ Washington (2019)	1st (Coaches/AP)	Aaron Harrison	2014
SN (2), USBWA (2), NABC (	2), AP (2)	Tyler Herro (2019)	2nd (Coaches)	Marcus Lee	2014
. ( // ( // (	<i>"</i>	Keldon Johnson (2019)	2nd (Coaches)	Julius Randle (MVP)	2014
PJ Washington (2019)		Immanuel Quickley (2020)		Willie Cauley-Stein	2015
SN (3), USBWA (3), NABC (	3), AP (3)	Nick Richards (2020)	1st (Coaches/AP)	Andrew Harrison	2015
.,,	<i>"</i>	Tyrese Maxey (2020)	2nd (Coaches)	Karl Towns (MVP)	2015
SEC Player of the Year			· · ·	De'Aaron Fox	2017
John Wall	2010 (Coaches/AP)	SEC All-Defensive Team		Isaac Humphries	2017
Anthony Davis	2012 (Coaches/AP)	Patrick Patterson	2010	Tyler Herro	2019
Tyler Ulis	2016 (Coaches/AP)	DeAndre Liggins	2011	PJ Washington	2019
Malik Monk	2017 (AP)	Anthony Davis	2012		
Immanuel Quickley	2020 (Coaches)	Michael Kidd-Gilchrist	2012	<b>SEC All-Tournament Tea</b>	m
		Nerlens Noel	2013	John Wall	2010
SEC Defensive Player of	the Year	Willie Cauley-Stein	2013	Eric Bledsoe	2010
	2012 (Coaches)	Willie Cauley-Stein	2015	DeMarcus Cousins	2010
	2013 (Coaches)	Tyler Ulis	2016	Darius Miller	2011
	2015 (Coaches)	Ashton Hagans	2019	Brandon Knight	2011
	2016 (Coaches)	Ashton Hagans	2020	Josh Harrellson	2011
Ashton Hagans (shared)	2019 (Coaches)	Nick Richards	2020	Anthony Davis	2012
	·		_	Terrence Jones	2012
SEC Freshman(Coaches),	Newcomer (AP) of	Coaches' SEC All-Freshmar		Aaron Harrison	2014
the Year	2010 (0   1 )	Eric Bledsoe	2010	Julius Randle	2014
	2010 (Coaches)	DeMarcus Cousins	2010	Willie Cauley-Stein	2015
	2010 (AP)	John Wall	2010	Aaron Harrison	2015
	2011 (Coaches/AP)	Brandon Knight	2011	Andrew Harrison	2015
	2012 (Coaches/AP)	Terrence Jones	2011	Jamal Murray	2016
	2013 (Coaches/AP)	Doron Lamb	2011	Tyler Ulis	2016
	2014 (Coaches/AP)	Anthony Davis	2012 2012	Bam Adebayo	2017 2017
	2015 (Coaches/AP) 2017 (Coaches/AP)	Michael Kidd-Gilchrist	2012	De'Aaron Fox	2017
		Willie Cauley-Stein Archie Goodwin	2013	Dominique Hawkins Wenyen Gabriel	2017
	2018 (Coaches) 2019 (Coaches)	Nerlens Noel	2013	Shai Gilgeous-Alexander	
	2019 (AP)	Alex Poythress	2013	Kevin Knox	2018
Tyler Hello	2013 (AF)	Julius Randle	2013	KEVIII KIIUX	2010
SEC Sixth Man of the Yea	ar	James Young	2014	SEC Tournament MVP	
	2012 (Coaches)	Devin Booker	2014	John Wall	2010
	2013 (Coaches)	Trey Lyles	2015	Darius Miller	2011
	2015 (Coaches)	Karl-Anthony Towns	2015	Willie Cauley-Stein	2015
	(300003)	Tulor Illic	2015	Tules Illie	2015



CoSIDA Academic All-America Alex Poythress (2nd) 2016

Tyler Ulis Jamal Murray

2015

Tyler Ulis De'Aaron Fox

Shai Gilgeous-Alexander 2018

2016

With a Sweet 16 win over Houston in the 2019 NCAA Tournament, Calipari and the Cats clinched a 30-win season for the fifth time as UK's head coach. Calipari has 11 seasons with 30 or more on-court wins. Only Krzyzewski (15) and Roy Williams (12) have more 30-win seasons as an active head coach. Calipari is the first coach in NCAA Division I history to record five straight on-court 30-win seasons, notching 30 wins in consecutive seasons from 2005-06 to 2009-10.

#### There's No Place Like Home

Since his 1991-92 season at UMass, John Calipari-coached teams have posted a 394-33 (.923) record at home. At UK, Coach Cal is 184-12 (.939) in Rupp Arena.

In five of Calipari's 12 seasons at Kentucky, the Wildcats have posted an undefeated record at home, including a school-record 19-0 mark during the 2014-15 season.

Calipari owns both of UK's longest winning streaks in the arena. He began his career at UK with a 54-game winning streak at Rupp Arena. It was the longest winning streak since the arena opened in 1976. With a win over Georgia on Feb. 9, 2016, he secured the second-longest streak in the storied building at 34 games (which ended at 42).

	Coach	Streak (Yrs)
1.	John Calipari	54 (2010-13)
2.	John Calipari	42 (2014-17)
3.	Rick Pitino	33 (1992-94)
4.	Joe B. Hall	30 (1981-82)
5.	Rick Pitino	27 (1995-97)

#### Life Away From Home Isn't So Bad Either

As good as John Calipari's team's have been at home, they're pretty good in hostile environments on the road. Dating back to the 2005-06 season, Calipari has recorded a 108-47 (.697) record on the road. At neutral-site venues, Kentucky is 78-24 (.765) under Calipari.

#### Calipari at No. 1

John Calipari is one of just two coaches (Frank McGuire) to lead three programs to a No. 1 ranking.

Calipari has led seven of his 11 UK teams to the No. 1 ranking and eight of his last 13 teams to the top (he's done it 10 times overall). When Coach Cal's teams are at the top, they're difficult to knock off:

- · Calipari is 110-13 (.894) as the top-ranked Associated Press Top 25 coach in the country
- He's 69-8 (.896) when his team is atop the AP Top 25 as UK's head coach
- Calipari tallied a 32-4 mark at UMass at No. 1 and he was 9-1 at Memphis
- He (110) trails only Duke's Mike Krzyzewski (219) in active coaches with victories at No. 1
- Calipari has coached 123 career games as a No. 1 team, fourth most in NCAA history, trailing Krzyzewski (254), John Wooden (228) and Adolph Rupp (127)
- Among coaches who have owned a No. 1 ranking in at least 119 games, Calipari's winning percentage of .894 trails only Wooden (.952) and is ahead of active coach Krzyzewski (.862)
- Calipari is 6-4 vs. the AP top-ranked team in the land, including 3-2 at Kentucky after defeating Michigan State in 2019-20
- · According to ESPN, his .600 winning percentage against the No. 1 ranked team is the best for any head coach

#### The Success Rate

John Calipari has graduated 100% of the players (20 of 20) who have been eligible to receive their diploma by the end of their senior years and exhausted their athletic eligibility. Of that group, Brad Calipari, Patrick Patterson, Jarrod Polson and Alex Poythress completed their degrees in three years.

In the NCAA's Academic Progress Rate, which measures eligibility, retention and graduation, Kentucky has posted a single-year Academic Progress Rate of 977 or higher in every season under Calipari, including a perfect 1,000 in six of the last seven single-year reports. UK's four-year composite score in the most recent report, which was released in May 2020, was a 994 out of 1,000, earning the team an NCAA academic award for the sixth year in a row for finishing in the top 10% of Division I men's basketball programs.

#### Dream Maker

As someone who prides himself on helping young men reach their dreams, John Calipari has helped 52 players earn selection in the NBA Draft during his college coaching career, including 41 in his first 11 seasons at Kentucky, more than any other coach.

- Four No. 1 overall selections (Derrick Rose, John Wall, Anthony Davis and Karl-Anthony Towns) during the nine drafts from 2008 to 2016. No other coach has more than three No. 1 picks
- In 2010, five of his UK players were selected in the first round for the first time in NBA history
- His six players in the 2012 and 2015 NBA drafts are the most in the two-round era
- Churned out 41 NBA Draft picks, 31 first-rounders, three No. 1 selections, seven top-five picks and 21 lottery picks at Kentucky
- Of the 66 players who have finished their college careers at Kentucky under Calipari (through the 2019-20 season), 41 have been selected in the NBA Draft, a 62.1% success rate. Another six of those made the NBA, and the majority of
- Of the 28 players at UK who have declared for the NBA Draft after their freshman seasons, 26 have been first-round
  picks. All previous players (not including Maxey) have played game in the NBA. He is 30 for 32 in that regard when
  including his players from Memphis
- · Only coach to produce the top two picks in the same draft (2012 Anthony Davis and Michael Kidd-Gilchrist)
- Produced a top-10 pick in 12 straight drafts from 2008-19, the only school to do so during that time period
- Seven of his former players have been named NBA All-Stars (23 total), five have been tabbed All-NBA, three have been named NBA Rookie of the Year, and 14 players from Calipari's first 10 teams at Kentucky have made the NBA All-Rookie teams. Derrick Rose was named NBA MVP in 2011 and Anthony Davis won NBA All-Star MVP honors in 2017

#### **Recruiting Trail**

The Wildcats have signed more top-25 players under John Calipari's leadership than any other school. Nearly a quarter of all Rivals' top-10 prospects nationally over the past 12 classes have signed with Coach Cal and the Cats. The following list does not include transfers (freshman signees only).

PLAYER (YEAR)	ESPN	RIVALS	247	MCD	) JB
Daimion Collins ('21)	24	10	19	IVICE	- 35
Nolan Hickman ('21)	61	52	30		
Bryce Hopkins ('21)	32	30	39		.,
Devin Askew ('20) Brandon Boston Jr. ('20)	26 7	33 5	37 6	Υ	Y Y
Terrence Clarke ('20)	10	8	10	Ý	Ϋ́
Cam'Ron Fletcher ('20)	61	49	80	•	
Isaiah Jackson ('20)	34	28	34		Υ
Lance Ware ('20)	46	36	43		
Kareem Watkins ('20)	NR@ NR	NR@ 68	NR@ 98		
Dontaie Allen ('19) Keion Brooks Jr. ('19)	36	29	14		Υ
Brennan Canada ('19)	NR@	NR@	NR@		•
Johnny Juzang ('19)	30	34	31		
Tyrese Maxey ('19)	13	10	10	Y	Υ
Kahlil Whitney ('19)	12 20	14 13	11 12	Υ	Υ
Ashton Hagans ('18) Tyler Herro ('18)	30	36	38		Υ
Keldon Johnson ('18)	7	15	18	Υ	Y
EJ Montgomery ('18)	14	11	6	Υ	
Zan Payne ('18)	NR	NR	NR		
Immanuel Quickley ('18)	25 66	22 82	19 90	Υ	
Jemarl Baker Jr. ('17) Hamidou Diallo ('17)	11~	10~	11		
Shai Gilgeous-Alexander ('17)	35	34	20		
Quade Green ('17)	24	22	33	Υ	Υ
Kevin Knox (17)	10	10	18	Υ	Υ
Nick Richards ('17)	17	17	15	Y	Y
Jarred Vanderbilt ('17) PJ Washington ('17)	19 12	14 15	12 9	Y Y	Y Y
Bam Adebayo ('16)	5	7	12	Ý	Ý
Brad Calipari ('16)	NR	NR	NR		
De'Aaron Fox ('16)	6	6	6	Υ	Υ
Wenyen Gabriel ('16)	14	13	14	.,	Υ
Sacha Killeya-Jones ('16) Malik Monk ('16)	24 9	24 9	25 10	Y Y	Υ
Tai Wynyard ('16)	NR	NR	NR		'
Isaiah Briscoe ('15)	13	10	16	Υ	Υ
Jonny David ('15)	NR@	NR@	NR@		
Isaac Humphries ('15)	49	NR^	62		
Skal Labissière ('15)	2	1	2 74		Y
Charles Matthews ('15) Jamal Murray ('15)	42 NA^	48 9	10		Υ
Devin Booker ('14)	18	29	22	Υ	Υ
Trey Lyles ('14)	6	13	17	Υ	Υ
Karl-Anthony Towns ('14)	9	5	2	Υ	Υ
Tyler Ulis ('14) EJ Floreal ('13)	25 NR@	21 NR@	20 NR@	Υ	Υ
Aaron Harrison ('13)	9	7	5	Υ	Υ
Andrew Harrison ('13)	5	5	3	Ý	Y
Dominique Hawkins ('13)	NR	NR	151		
Dakari Johnson ('13)	7	9	8	Υ	Υ
Marcus Lee ('13)	25 3	19	14 2	Y Y	Y
Julius Randle ('13) Derek Willis ('13)	NR	2 115	2 58	Ť	ĭ
James Young ('13)	8	11	10	Υ	Υ
Archie Goodwin ('12)	15	14	18	Υ	Υ
Willie Cauley-Stein ('12)	40	40	47		
Nerlens Noel ('12)	1	2	1	Υ	Y Y
Alex Poythress ('12) Anthony Davis ('11)	13 1	8 2	7 1	Ϋ́	Ϋ́Υ
Michael Kidd-Gilchrist ('11)	4	3	2	Ϋ́	Ý
Sam Malone ('11)	NR@	NR@	NR@		
Brian Long ('11)	NR@	NR@	NR@		
Marquis Teague ('11)	8	5	6	Y	Y
Kyle Wiltjer ('11) Terrence Jones ('10)	19 9	22 13	21 8*	Y Y	Y
Enes Kanter ('10)	25	3	o 3*	'	1
Brandon Knight ('10)	4	6	6*	Υ	Υ
Doron Lamb ('10)	29	21	28*	Υ	Υ
Jarrod Polson (*10)	NR@	NR@	NR*@		
Stacey Poole, Jr. ('10) Eric Bledsoe ('09)	51 NR	33 23	67* 37*		
DeMarcus Cousins ('09)	4	23	3*	Υ	Υ
Jon Hood ('09)	92	40	46*		
Daniel Orton ('09)	13	22	17*		Υ
John Wall ('09)	5	1	2*		Υ
Top-10 Players	23	26 2	25		
Top-25 Players	45		25 47		
Top-50 Players	57		50		
McDonald's All-Americans				37	
Jordan Brand Classic All-Americans					44

<sup>\*</sup> Scout.com ranking |  $^{\sim}$  final ranking in the 2017 class before early enrollment |  $^{\sim}$  reclassified after final rankings were released @ originally joined team as walk-on



#### **Developing Talent**

John Calipari hasn't just signed the best talent in the country while he's been at Kentucky; he's been the best at developing that talent and getting it ready for the next level.

Of the 39 top-25 Rivals.com players Kentucky has signed who have completed their college eligibility at UK, 33 were drafted and 26 were selected in the first round. But that's only half the story. Calipari's players don't just make it to the pros; they're better prepared than anyone else. The proof is in the numbers.

Entering the 2019-20 NBA season, Calipari's NBA pros had amassed more than \$2.26 billion in career NBA contracts, which doesn't include endorsement deals and overseas contracts. Of his UK players in the NBA, they had \$1.9 billion in guaranteed career contracts through the 2019-20 season. With free agency currently underway in the NBA, that number is expected to balloon again, especially after the recent max contracts Bam Adebayo, Anthony Davis and De'Aaron Fox landed.

There's more: Of UK's 21 lottery picks in the Calipari era, 16 have earned second contracts in the NBA with nine of them cashing in on max contracts. Of the four who haven't earned second contracts, all have been drafted in the last five years and are still on their rookie deal. Over the last 11 years, there have been 27 lottery picks who earned max contracts in the NBA. Nine of them attended Kentucky.

#### **Double-Digit Win Streaks**

John Calipari's teams have posted 19 streaks of 10 or more wins at Kentucky, Memphis and UMass, including seven at UK. They have won 15 or more straight games nine times, 20 or more six times, 25 or more five times, and 30 or more one time. Of course, the most famous streak was the 38-0 start during the 2014-15 season.

1. 38 Kentucky, 2014-15 2. 27 Memphis, 2008-09 T3. 26 Memphis, 2007-08	6. 24 Kentucky, 2011-12 7. 19 Kentucky, 2009-10 8. 16 UMass, 1994-95	T10. 14 UMass, 1991-92 T12. 12 Memphis, 2007-08 T12. 12 Memphis, 2002-03	T16. 10 Kentucky, 2018-19 T16. 10 Kentucky, 2010-11 T16. 10 Memphis, 2001-02
T3. 26 UMass, 1995-96	9. 15 Memphis, 2005-06	T12. 12 UMass, 1992-93	T16. 10 UMass, 1993-94
5. 25 Memphis, 2006-07	T10. 14 Kentucky, 2016-17	15. 11 Memphis, 2003-04	

#### Calipari Knows Defense

Defense has always been a staple of John Calipari-coached teams. Dating back to complete NCAA records beginning in 2001-02, Calipari's teams have been among national leaders in several critical defensive categories.

Year	FG% Def.	3PT FG% Def.	Rebound Margin	Scoring Margin	Blocks
2001-02 (UM)	13th (39.5)	N/A (29.3)	11th (+6.6)	15th (+11.2)	54th (4.4)
2002-03 (UM)	28th (40.6)	N/A (29.3)	44th (+4.1)	32nd (+8.0)	26th (5.1)
2003-04 (UM)	34th (40.5)	N/A (35.8)	58th (+3.4)	48th (+7.1)	20th (5.0)
2004-05 (UM)	4th (38.4)	N/A (32.7)	75th (+2.9)	62nd (+5.9)	13th (5.4)
2005-06 (UM)	2nd (38.0)	N/A (30.3)	9th (+6.7)	5th (+14.6)	8th (6.4)
2006-07 (UM)	12th (39.0)	N/A (31.3)	28th (+5.3)	5th (+5.8)	12th (5.9)
2007-08 (UM)	12th (39.1)	N/A (30.2)	16th (+6.2)	2nd (+18.0)	8th (6.1)
2008-09 (UM)	1st (37.1)	10th (30.0)	19th (+6.1)	2nd (+16.3)	7th (6.0)
2009-10 (UK)	3rd (37.8)	47th (31.3)	4th (+8.1)	6th (+14.3)	4th (7.2)
2010-11 (UK)	15th (39.4)	59th (32.4)	60th (+3.6)	13th (+11.4)	3rd (6.3)
2011-12 (UK)	1st (37.4)	67th (31.8)	12th (+6.8)	1st (+16.8)	1st (8.6)
2012-13 (UK)	30th (39.2)	104th (32.4)	48th (+4.3)	48th (+8.2)	3rd (6.6)
2013-14 (UK)	59th (41.1)	67th (32.2)	2nd (+9.4)	43rd (+8.2)	13th (5.9)
2014-15 (UK)	1st (35.4)	3rd (27.1)	15th (+6.8)	1st (+20.1)	2nd (6.9)
2015-16 (UK)	24th (39.7)	75th (32.6)	39th (+5.2)	17th (+11.4)	6th (5.8)
2016-17 (UK)	98th (42.4)	12th (30.6)	39th (+4.7)	9th (+13.4)	15th (5.3)
2017-18 (UK)	14th (40.4)	4th (30.1)	40th (+5.1)	68th (+6.5)	31st (4.8)
2018-19 (UK)	19th (40.0)	189th (34.3)	4th (+9.4)	21st (+11.1)	21st (4.8)
2019-20 (UK)	20th (39.4)	58th (30.7)	58th (+4.2)	40th (+8.3)	17th (4.9)
2020-21 (UK)	38th (35.9)	28th (22.4)	40th (+10.3)	116th (+7.0)	6th (7.0)

#### Calipari Perfect vs. Former Assistants

John Calipari has made it known that he doesn't enjoy coaching against friends. That hasn't stopped him from winning anyway. Calipari is 17-0 all-time when coaching against former assistants.

Orlando Antigua - 1-0 Tony Barbee - 8-0 Bruiser Flint - 2-0 Derek Kellogg - 1-0 Chuck Martin - 2-0 Josh Pastner - 1-0 Steve Roccaforte - 2-0

		#	LaFamili	a NBA Awards			
NBA Player of the Year		All-NBA Rookie Team		Anthony Davis (2nd)	2015	Anthony Davis	2014
Derrick Rose	2011						2014 2012
NRA Rookie of the Vear							2012
	2016						2010
						Derrick Hose	2010
				, (=,		All-Star Game MVP	
Jerrion Nose	2003			NBA All-Star Team			2017
NBA Defensive Player of the Year					2020	,	
Marcus Camby	2007	Anthony Davis (1st)	2013	Devin Booker	2020	Rising Stars Challenge MVP	
•		Michael Kidd-Gilchrist (2nd)	2013	Anthony Davis	2020	Jamal Murray	2017
NBA Cares Community Assist Awar	rd	Brandon Knight (1st)		Anthony Davis		John Wall	2011
DeMarcus Cousins	2017	DeMarcus Cousins (1st)		Karl-Anthony Towns		Tyreke Evans	2010
ohn Wall	2016			DeMarcus Cousins			
							2019
						John Wall	2014
		Marcus Camby (1st)	1997				
		*!! *!D * D					2040
			2020			Devin Booker	2018
						Chille Chellenge Miles	
							2020
							2020
						Raff-Affloriy Towns	2010
こ ハンコン ハン ハ にん くんいこんこう	IBA Rookie of the Year arl-Anthony Towns yreke Evans ierrick Rose IBA Defensive Player of the Year darcus Camby IBA Cares Community Assist Awar ieMarcus Cousins	BAR Cares Community Assist Award	All-NBA Rookie Team	All-NBA Rookie Team   Pl Washington (2nd)   2020	Tyler Herro (2nd)   2020   10hn Wall (2nd)   2020	All-NBA Rookie Team	All-NBA Rookie Team



A "players-first" coach with a penchant for helping people reach their dreams, John Calipari, a Naismith Memorial Basketball Hall of Famer, has guided six teams to the Final Four, led one to a national championship and helped 52 players earn selection in the NBA Draft during his 28-year college coaching career.

Calipari guided Kentucky to its eighth national championship and his first national title in 2012. In becoming only the second coach in NCAA history to lead three different schools to the Final Four, he has racked up nearly 800 on-court victories, 20 NCAA Tournament on-court appearances, six Final Fours and numerous national coach of the year honors.

From UMass to Memphis and now Kentucky, Calipari's career has been successful throughout, but his most recent run in Lexington has been the best stretch of his career. During Calipari's first 11 seasons at UK, he's led all coaches in NCAA Tournament wins (31), Final Fours (four), Elite Eights (seven) and Sweet 16s (eight). He's in the top three in total wins (330) in that time span.

In 2015, Coach Cal led college basketball's first ever 38-0 team, and became one of just three coaches to make four Final Fours in a five-year span. At the end of the season, Calipari became the 96th coach to join the Naismith Memorial Basketball Hall of Fame.

While building a program out of obscurity at Massachusetts, laying the foundation at Memphis and restoring luster at the sport's greatest program at Kentucky, he totaled the second-most wins in NCAA history in the first 20 years of a college coaching career.

Quite honestly, though, Calipari's on-court success overshadows a much more significant picture.

In his goal to lead a players-first program, he has helped more than 50 young men realize their dreams and reach the NBA level with 52 players earning NBA Draft selections, including a record five first-round draft picks in 2010. Two years later, six Wildcats heard their names called at the 2012 draft, the most in the two-round draft era. UK, with Calipari's help, would tie those six picks again in 2015, including a record-tying four lottery selections. His four No. 1 overall picks are more than any other coach, and he's had 41 players drafted during his first 11 years at Kentucky, including 31 first-round nicks

Calipari's players have entered the league NBA-ready. His players have garnered 23 All-Star selections, with Anthony Davis winning the game's MVP honor in 2017. Derrick Rose was named NBA MVP in 2011. Five of his players have been tabbed All-NBA, three have been named NBA Rookie of the Year, and 14 players from Calipari's first 10 teams at Kentucky have made the NBA All-Rookie teams.

Much like he did at UMass, where his players graduated at nearly 80%, Calipari has stressed academics. Fifteen of his last 18 seniors at Memphis earned their bachelor's degrees, and all 18 players at UK who were eligible to graduate by the end of their senior years walked away with a diploma in hand, including four players who earned their degree in just three years. Calipari's teams routinely have posted a combined team grade-point average of 3.0 or better.

Calipari has raised millions of dollars to help the lives of those in need in the Commonwealth and beyond. He has had a particular passion to assist those impacted by natural disasters. For instance, in 2010, he used a telethon to raise more than \$1 million for victims of the devastating earthquake in Haiti. He followed that up with telethons in 2012, raising \$1 million for victims of Superstorm Sandy, and in 2017, for victims of Hurricane Harvey.

Calipari launched his foundation in 2012, and since then the foundation has worked with several key partners and donated more than \$1.5 million, a figure that does not include matching funds that have been contributed from individuals and corporations. In 2013, Calipari initiated hosting an annual alumni weekend around his basketball fantasy experience with the intent to raise money for charity. After generating \$350,000 for selected organizations and charities during the inaugural game, the weekend has generated millions of dollars for charity since its inception.

In 2019, when federal workers were without pay due to a government shutdown, he, his wife and his foundation assisted workers with financial help and grocery gift cards. He and his wife, Ellen, teamed up with Fayette County Public Schools to help families in need during the COVID-19 pandemic.

His latest efforts include spearheading the creation of the John McLendon Minority Leadership Initiative, a nation-wide coach-driven initiative to provide minorities a jump-start to their careers through practical experiences, opportunities to build their network and instilling the values of John McLendon: integrity, education, leadership and mentorship. Participants in the initiative will be known as MLI Future Leaders.

In 2017, Coach Cal was named the head coach of the 2017 USA Basketball Men's U19 World Cup Team, which finished third at the 2017 FIBA U19 World Cup in Cairo.

Author of five books, including the New York Times Best Seller "Players First: Coaching from the Inside Out," Calipari is a master of communication and maximizing talent. He lives by the motto that "it's never a matter of how far you have fallen, but instead it's about how high you bounce back."



#### **BIOGRAPHICAL INFORMATION**

Date of Birth: Feb. 10, 1959 | Wife: Ellen

Children: Erin, Megan, Brad

Education

Clarion State (1982)

#### **Head Coaching Experience**

University of Massachusetts (1989-96) New Jersey Nets (NBA) (1997-99) University of Memphis (2001-09) University of Kentucky (2010-present)

#### COACHING AWARDS

- NABC District 20 Coach of the Year
- USBWA District IV Coach of the Year
- 2020 SEC Coach of the Year (Coaches)
- 2019 The Sporting News Coach of the Decade
- 2018 Naismith Hall of Fame 'Service Above Self'
- 2018 NABC Metropolitan Award
- 2015 Naismith Memorial Basketball Hall of Fame Inductee
- 2015 AP National Coach of the Year
- 2015 Naismith National Coach of the Year
- 2015 NABC National Coach of the Year
- 2015 The Sporting News National Coach of the Year
- 2015 Adolph Rupp National Coach of the Year
- 2015 SEC Coach of the Year (AP/Coaches)
- 2015 USBWA District IV Coach of the Year
- 2012 Nell & John Wooden Coach of the Year Leadership Award
- 2012 Naismith National Coach of the Year Finalist
- 2012 SEC Coach of the Year (AP/Coaches)
- 2010 Adolph Rupp National Coach of the Year
- 2010 Naismith National Coach of the Year Finalist
- 2010 SEC Coach of the Year (AP)
- 2010 Sporting News SEC Coach of the Year
- 2010 Yahoo! Sports SEC Coach of the Year
- 2010 USBWA District IV Coach of the Year
- 2009 NABC National Co-Coach of the Year
- 2009 Sports Illustrated National Coach of the Year
- 2009 Phelan National Coach of the Year
- 2009 Iba National Coach of the Year Finalist
- 2009 C-USA Coach of the Year
- 2008 Naismith National Coach of the Year
- 2008 C-USA Coach of the Year
- 2008 Iba National Coach of the Year Finalist
- 2008 Phelan National Coach of the Year Finalist
- 2007 Phelan National Coach of the Year Finalist
- 2007 USBWA District IV Coach of the Year
- 2007 Basketball Times South Region Coach of the Year
- 2006 C-USA Coach of the Year
- 2004 NABC District 7 Coach of the Year
- 1996 Naismith National Coach of the Year
- 1996 NABC National Coach of the Year
- 1996 The Sporting News National Coach of the Year
- 1996 Atlantic 10 Coach of the Year
- 1995 Naismith National Coach of the Year Finalist
- 1994 Naismith National Coach of the Year Finalist
- 1994 Atlantic 10 Coach of the Year
- 1993 USBWA District I Coach of the Year
- 1993 Atlantic 10 Coach of the Year
- 1992 Eastern Basketball Coach of the Year



## NCAA DIVISION I ACTIVE WINNINGEST COACHES

(On-court by percentage - min. 10 yrs. at Division I level)

NO.	COACH/TEAM	YRS.	PCT.
1.	Mark Few/Gonzaga	21	.828
2.	John Calipari/Kentucky	28	.781
3.	Roy Williams/UNC	32	.778
4.	Mike Krzyzewski/Duke	45	.768
	Bill Self/Kansas	27	.768

\*numbers at the conclusion of the 2019-20 season

#### **SINCE 2005-06 ...**

Since the 2005-06 season, John Calipari's on-court record ranks him as the winningest coach. Totals through games on Dec. 1.

	СОАСН	RECORD
1.	John Calipari	468-93
2.	Bill Self	456-94
3.	Mark Few	442-87
4.	Mike Krzyzewski	437-105
5.	Roy Williams	418-136

# MISCELLANEOUS ON-COURT RECORDS

Overall On-Court Record:	776-219 (.780)
March/April Record:	164-48 (.774)
NCAAT Record:	56-19 (.747)
Record in Conference Games:	359-107 (.770)
<b>Record in Conference Tournament:</b>	57-12 (.826)

- Calipari owns the NCAA's most single-season wins with 38, tying his own record (Memphis in '08 and UK in '12) in 2015 with 38 wins. He owns the most single-season wins at UMass. Memphis and UK
- Calipari is the winningest coach in NCAA Division I history for a five-year span with 173 victories (2008-12)
- Calipari is the first coach in NCAA Division I history to record five straight on-court 30-win seasons. Memphis hit the 30-win plateau from 2006-09
- Calipari is one of only two coaches (Rick Pitino) to lead three different schools to a Final Four
- Calipari is one of only three coaches (John Wooden, Mike Kzryzewski) to go to four Final Fours in five seasons
- Calipari has advanced to the Sweet 16 in 12 of the last 14
   NCAA Tournaments and the Elite Eight in 10 of the last 14
- Calipari started with a 54-0 record in Rupp Arena as head coach of the Wildcats
- Calipari has helped 41 players earn selection in the NBA Draft (31 first-round picks) over the last 11 seasons
- Calipari has more wins (327) in a 10-year period (2006-15) than any other coach in college basketball history
- Calipari is the fourth-fastest NCAA Division I men's basketball coach to reach 300 victories at a single school
- Calipari's 31 combined regular season and tournament league titles trail only Mark Few (35) of Gonzaga for the most among active coaches
- Calipari became the fourth-fastest coach to 700 on-court wins, behind Adolph Rupp, Jerry Tarkanian and Roy Williams
- Calipari has the second-most wins in school history, behind only Adolph Rupp
- Calipari's 31 NCAA Tournament wins are the most in school history. Rupp had 30

## **CAL IN CONFERENCE**

	CONFERENCE	Tournament	Conference
SEC COACHES	CHAMPIONSHIPS	Championships	Coach of the Year
Nate Oats, Alabama	2	3	2
Eric Musselman, Arkansas	3	1	1
Bruce Pearl, Auburn	8	3	7
Michael White, Florida	3	0	3
Tom Crean, Georgia	3	0	3
John Calipari, Kentucky	16	15	10
Will Wade, LSU	1	0	1
Cuonzo Martin, Missouri	1	0	1
Kermit Davis, Ole Miss	7	4	4
Ben Howland, Mississippi State	7	4	3
Frank Martin, South Carolina	0	0	1
Rick Barnes, Tennessee	4	1	6
Buzz Williams, Texas A&M	1	0	0
Jerry Stackhouse, Vanderbilt	0	0	0
TOTALS	56	31	42

#### **CALIPARI VS. ALL OPPONENTS**

Abilene Christian1-0
Alabama17-4
Albany1-0
Arizona1-1
Arizona State2-1
Arkansas13-6
Arkansas-Little Rock3-0
Arkansas-Pine Bluff1-0
Arkansas State4-0
Auburn12-4
Austin Peay6-1
Baylor1-2
Belmont2-0
Boise State1-0
Boston7-1
Boston College2-0
Bradley1-0
Bucknell1-0
Buffalo3-0
BYU1-0
Cal State Northridge 1-0
Canisius1-0
Central Conn. St2-0
Charlotte2-3
Chattanooga2-0
Christian Brothers2-0
Cincinnati6-7
Cleveland State4-0
Coastal Carolina1-0
Colorado1-1
Colorado State0-1
Columbia1-0
Connecticut2-5
Coppin State 1-0
Cornell1-0
Dartmouth1-0
Davidson1-0
Dayton 1-0
DePaul4-2
Detroit1-0
Drexel2-0
Duke1-3
Duquesne12-4
East Carolina7-0
East Tennessee State4-0
Eastern Kentucky4-0
Eastern Michigan2-0
Evansville0-1
Fairfield1-0
Fairleigh Dickinson1-0
Florida19-8
Florida State1-1
Florida Tech0-1
Fordham 5-0
Fort Wayne 1-0

Furman 1-0	
George Mason1-0	
George Washington8-9	
Georgetown2-1	
Georgia19-2	
Georgia Tech2-1	
Gonzaga4-0	
Grand Canyon1-0	
Hampton1-0	
Hartford2-0	
Harvard2-0	
Hofstra1-0	
Holy Cross4-1	
Houston17-3	
Howard1-0	
Illinois1-1	
Illinois State1-0	
Indiana3-2	
lowa0-1	
lowa State2-0	
Jackson State2-0	
Kansas4-7 Kansas State2-1	
Keene State1-0	
Kentucky2-4	
La Salle3-0 Lafayette (Pa.)1-0	
Lamar5-0	
LIU-Brooklyn1-0	
Lipscomb1-0	
Long Beach State1-0	
Louisiana Tech1-1	
Louisville17-7	
Loyola1-0	
Lowell2-1	
LSU12-3	
Manhattan2-0	
Marist2-0	
Marquette3-1	
Marshall6-0	
Maryland5-3	
Massachusetts1-0	
Memphis1-0	
Miami (Fla.)0-1	
Miami (Ohio)2-0 Michigan1-0	
Michigan State3-1	
Middle Tennessee3-0	
Milwaukee1-0	
Mississippi State15-0	
Mississippi Valley St1-0	
Missouri10-3	
Monmouth2-0	
Montana State1-0	
Morehead State3-0	

Mount St. Mary's	1.0
Murray State	
Nevada	
New Hampshire	I-U
New Mexico	
New Orleans	1-0
NJIT	1-0
North Carolina	
North Carolina State	
North Dakota	1-0
North Texas	1-0
Northeastern	
Northern Kentucky	2-0
Northwestern State	1-0
Notre Dame	2-1
Oakland	
Ohio State	
Oklahoma	5-1
Oklahoma State	0-2
Old Dominion	2-0
Ole Miss	16-4
Oral Roberts	
Oregon State	1.0
Pennsylvania	I-C
Pennsylvania	3-L
Penn State	4-4
Pepperdine	1-0
Pittsburgh	2-1
Portland	3-0
Princeton	
Providence	
Purdue	
Radford	1-0
Rhode Island	. 16-2
Rice	4-0
Richmond	1-1
Rider	1-0
Robert Morris	1-1
Rutgers	
Saint Louis	
Sam Houston State	1-0
Samford	
Santa Clara	
Savannah State	
Seton Hall	1 1
Siena	
SMU	
Sanda Carallia -	/ - (
South Carolina	
Southern Cal	
South Connecticut	
Southeastern Louisiana.	
Southern Illinois	
Southern Miss	. 15-4
Southwest Texas St	1-0
St. Bonaventure	. 17-1
St. John's	1-0

St. Joseph's	
St. Mary's	
St. Peter's	1-0
Stanford	
Stephen F. Austin	1-0
Stony Brook	1-0
Syracuse	
TCU	7-1
Temple	
Tennessee	
Tennessee State	
Tennessee Tech	
Texas	
Texas A&M	
Texas Tech	
Towson State	
Troy	
Tulane	. 16-0
Tulsa	
UAB	. 15-3
UCF	
UCLA	4-4
UIC	1-0
UNC Asheville	
UNC Greensboro	
UNC Wilmington	
USF	
Utah	
Utah Valley	2-0
UTEP	
UT Arlington	3-0
UT Martin	5-0
Valparaiso	1.0
Vanderbilt	10.4
Vermont	3-0
Villanova	
Virginia	0-1
Virginia Tech	
VMI	
Wake Forest	
Washington	
West Virginia	
Western Kentucky	
Wichita State	2-0
Winthrop	3-0
Wisconsin	
Wofford	
Wright State	
Xavier	
Yale	
iaic	1-0

St Joseph's

15-5



# DIVIDUAL GAME RECORDS CAL ERA

MOST POINTS			
Pts.	Player vs. Opponent	Date	
47	Malik Monk vs. North Carolina	12/17/16	
39	De'Aaron Fox vs. UCLA	3/24/17	
37	Malik Monk vs. GEORGIA	1/31/17	
35	Jamal Murray vs. FLORIDA	2/6/16	
35	Terrence Jones vs. AUBURN	1/11/11	
34	Kevin Knox at West Virginia	1/27/17	
34	Malik Monk at Ole Miss	12/29/16	
33	Malik Monk vs. FLORIDA	2/25/17	
33	Jamal Murray at Vanderbilt	2/27/16	
33	Jamal Murray vs. Ohio State	12/19/15	
32	Doron Lamb vs. WINTHROP	12/22/10	
30	Immanuel Quickley at Texas A&M	2/25/20	
30	Shai Gilgeous-Alexander vs. VANDERBILT	1/30/18	
30	Tyler Ulis vs. Texas A&M	3/13/16	
30	Brandon Knight vs. West Virginia	3/19/11	

SEC: 37, Malik Monk vs. GEORGIA, 1/31/17 Postseason: 39, De'Aaron Fox vs. UCLA, 3/24/17 SEC Tourney: 30, Tyler Ulis vs. Texas A&M, 3/13/16 NCAA Tourney: 39, De'Aaron Fox vs. UCLA, 3/24/17 Rupp Arena: 37, Malik Monk vs. GEORGIA, 1/31/17 On the Road: 34, Kevin Knox at West Virginia, 1/27/17 Neutral: 47, Malik Monk vs. North Carolina, 12/17/16 SEC Road: 34, Malik Monk at Ole Miss, 12/29/16 Ranked Opp.: 47, Malik Monk vs. North Carolina, 12/17/16 Freshman: 47, Malik Monk vs. North Carolina, 12/17/16 Sophomore: 30, Immanuel Quickley at Texas A&M, 2/25/20 Junior: 27, Nick Richards vs. MISSISSIPPI STATE, 2/4/20 Senior: 25, Alex Poythress at Alabama, 1/19/16
Opener: 26, Tyrese Maxey vs. Michigan State, 11/5/19
SEC Opener: 34, Malik Monk at Ole Mis, 12/29/16 \*\*In some cases, the most recent occurrence is listed

#### MOST POINTS IN AN SEC GAME

Pts.	Player vs. Opponent	Date
37	Malik Monk vs. GEORGIA	1/31/17
35	Jamal Murray vs. FLORIDA	2/6/16
35	Terrence Jones vs. AUBURN	1/11/11
34	Malik Monk at Ole Miss	12/29/16
33	Malik Monk vs. FLORIDA	2/25/17
33	Jamal Murray at Vanderbilt	2/27/16
30	Immanuel Quickley at Texas A&M	2/25/20
30	Shai Gilgeous-Alexander vs. VANDERBILT	1/30/18
29	Tyler Herro vs. ARKANSAS	2/26/19
28	Jamal Murray vs. TENNESSEE	2/18/16
28	Anthony Davis vs. VANDERBILT	2/25/12

#### MOST POINTS IN A HAIF

MOST POINTS IN A HALF			
Pts.	Player vs. Opponent	Date	
30	Malik Monk <sup>2</sup> vs. FLORIDA	2/25/17	
27	Malik Monk <sup>1</sup> vs. North Carolina	12/17/16	
27	Jamal Murray <sup>2</sup> vs. Ohio State	12/19/15	
25	Nick Richards <sup>2</sup> vs. MISSISSIPPI STATE	2/4/20	
24	De'Aaron Fox <sup>2</sup> vs. UCLA	3/24/17	
24	Malik Monk <sup>1</sup> at Ole Miss	12/29/16	
23	Malik Monk <sup>2</sup> vs. GEORGIA	1/31/17	
23	Julius Randle <sup>2</sup> vs. Michigan State	11/12/13	
22	Immanuel Quickley <sup>2</sup> vs. FLORIDA	2/22/20	
22	Terrence Jones <sup>2</sup> vs. AUBURN	1/11/11	
22	Eric Bledsoe <sup>2</sup> vs. MOREHEAD STATE	11/13/09	
	1 / First Half: 2 / Second Half		

#### MOST POINTS OFF THE BENCH

PLS.	Player vs. Opponent	Date
35	Terrence Jones vs. AUBURN	1/11/11
32	Doron Lamb vs. WINTHROP	12/22/10
28	PJ Washington vs. Auburn	3/31/19
27	Malik Monk vs. VANDERBILT	2/28/17
26	Tyrese Maxey vs. Michigan State	11/5/19
26	Kyle Wiltjer at Ole Miss	1/29/13
24	Shai Gilgeous-Alexander vs. LOUISVILLE	12/29/17
24	Kyle Wiltjer vs. LOYOLA	12/22/11
24	Doron Lamb at North Carolina	12/4/10
23	Immanuel Quickley vs. MISSOURI	1/4/20
23	Wenyen Gabriel vs. Alabama	3/10/18
23	Kyle Wiltjer vs. LIPSCOMB	12/15/12

#### MOST 3-POINTERS MADE

3′s	Player vs. Opponent	Date
8	Immanuel Quickley at Texas A&M	2/25/20
8	Malik Monk vs. North Carolina	12/17/16
8	Jamal Murray vs. FLORIDA	2/6/16
8	Eric Bledsoe vs. ETSU	3/18/10

#### MOST FREE THROWS

FTs	Player vs. Opponent	Date
14	Immanuel Quickley vs. MISSISSIPPI STATE	2/4/20
14	Tyler Ulis at Arkansas	1/21/16
13	Nick Richards vs. MISSISSIPPI STATE	2/4/20
13	Keldon Johnson vs. TENNESSEE STATE	11/23/18
13	De'Aaron Fox vs. UCLA	3/24/17
13	Julius Randle at Ole Miss	2/18/14
13	Julius Randle vs. BFI MONT	12/21/13

Rebs	Player vs. Opponent	Date
19	Nick Richards vs. SOUTHERN ILLINOIS	11/9/18
19	Michael Kidd-Gilchrist vs. LOUISVILLE	12/31/11
18	PJ Washington vs. VMI	11/18/18
18	Bam Adebayo vs. Northern Kentucky	3/17/17
18	Anthony Davis vs. CHATTANOOGA	12/17/11
18	DeMarcus Cousins vs. LOUISVILLE	1/2/10
18	Patrick Patterson vs. RIDER	11/21/09
18	DeMarcus Cousins vs. SAM HOUSTON STATE	11/19/09
17	Keldon Johnson vs. AUBURN	2/23/19
17	Terrence Jones vs. Notre Dame	12/8/10
17	Terrence Jones at Washington	11/23/10
16	Wenyen Gabriel vs. AUBURN	1/14/17
16	Julius Randle vs. LSU	3/14/14
16	Julius Randle vs. UNC ASHEVILLE	11/8/13
16	Nerlens Noel vs. BAYLOR	12/1/12
16	Anthony Davis vs. Kansas	4/2/12
16	Anthony Davis vs. LITTLE ROCK	1/3/12

SEC: 17, Keldon Johnson vs. AUBURN, 2/23/19 Postseason: 18, Bam Adebayo vs. NKU, 3/17/17 SEC Tourney: 16, Julius Randle vs. LSU, 3/14/14 NCAA Tourney: 18, Bam Adebayo, vs. NKU, 3/17/17 Rupp Arena: 19, Nick Richards vs. SOUTHERN ILLINOIS, 11/9/18 On the Road: 17, Terrence Jones at Washington, 11/23/10 SEC Road: 15, Bam Adebayo at Missouri, 2/21/17 Ranked Opp.: 19, Michael Kidd-Gilchrist vs. LOUISVILLE, 12/31/11 Freshman: 19, Michael Kidd-Gilchrist vs. LOUISVILLE, 12/31/11 Sophomore: 19, Nick Richards vs. SOUTHERN ILLINOIS, 11/9/18 Junior: 18, Patrick Patterson vs. RIDER, 11/21/09 Senior: 14, Josh Harrellson at Arkansas, 2/23/11 Opener: 16, Julius Randle vs. UNC ASHEVILLE, 11/8/13 **SEC Opener:** 12, Nick Richards vs. MISSOURI, 1/4/20 \*\*In some cases, the most recent occurrence is listed

#### MOST OFFENSIVE REBOUNDS

Player vs. Opponent	Date
Nick Richards vs. SOUTHERN ILLINOIS	11/9/18
Willie Cauley-Stein vs. ARKANSAS	2/27/14
DeMarcus Cousins vs. OLE MISS	2/2/10
Patrick Patterson vs. RIDER	11/21/09
Bam Adebayo vs. UT MARTIN	11/25/16
Dakari Johnson vs. GRAND CANYON	11/14/14
DeMarcus Cousins vs. VANDERBILT	1/30/10
Patrick Patterson at Indiana	12/12/09
DeMarcus Cousins vs. SAM HOUSTON STATE	11/19/09
	Nick Richards vs. SOUTHERN ILLINOIS Willie Cauley-Stein vs. ARKANSAS DeMarcus Cousins vs. OLE MISS Patrick Patterson vs. RIDER Bam Adebayo vs. UT MARTIN Dakari Johnson vs. GRAND CANYON DeMarcus Cousins vs. VANDERBILT Patrick Patterson at Indiana

#### MOST DEFENSIVE REBOUNDS

Rebs	Player vs. Opponent	Date
15	Terrence Jones vs. Notre Dame	12/8/10
14	Keldon Johnson vs. AUBURN	2/23/19
14	DeMarcus Cousins vs. LOUISVILLE	1/2/10
13	Anthony Davis vs. LSU	3/9/12
13	Michael Kidd-Gilchrist vs. LOUISVILLE	12/31/11
13	Anthony Davis vs. CHATTANOOGA	12/17/11
13	Terrence Jones vs. Washington	11/23/10
12	Immanuel Quickley vs. AUBURN	2/29/20
12	Jarred Vanderbilt vs. MISSOURI	2/24/18
12	Bam Adebayo vs. Northern Kentucky	3/17/17
12	Karl-Anthony Towns vs. GEORGIA	2/3/15
12	Julius Randle vs. Kansas State	3/21/14
12	Anthony Davis vs. Kansas	4/2/12
12	Anthony Davis vs. Louisville	3/31/12
12	Anthony Davis vs. LITTLE ROCK	1/3/12

#### MOST ASSISTS

Assts.	Player vs. Opponent	Date
16	John Wall vs. HARTFORD	12/29/09
14	Tyler Ulis vs. LSU	3/5/16
14	John Wall vs. UNC Asheville	11/30/09
12	Ashton Hagans vs. UAB	11/29/19
12	Ashton Hagans vs. Tennessee	3/16/19
12	De'Aaron Fox vs. STEPHEN F. AUSTIN	11/11/16
12	Tyler Ulis at South Carolina	2/13/16
11	Ashton Hagans vs. FAIRLEIGH DICKINSON	12/7/19
11	Isaiah Briscoe at Ole Miss	12/29/16
11	De'Aaron Fox vs. CLEVELAND STATE	11/23/16
11	Tyler Ulis at Florida	3/1/16
11	Tyler Ulis at Texas A&M	2/20/16
11	Tyler Ulis vs. FLORIDA	2/6/16
11	John Wall vs. East Tennessee State	3/18/10
11	John Wall vs. RIDER	11/21/09

SEC: 14, Tyler Ulis vs. LSU, 3/5/16

Postseason: 12, Ashton Hagans vs. Tennessee, 3/16/19 SEC Tourney: 12, Ashton Hagans vs. Tennessee, 3/16/19 NCAA Tourney: 12, John Wall vs. ETSU, 3/18/10 Rupp Arena: 16, John Wall vs. HARTFORD, 12/29/09 On the Road: 12, Tyler Ulis, at South Carolina, 2/13/16 SEC Road: 12, Tyler Ulis, at South Carolina, 2/13/16 Ranked Opp.: 12, Ashton Hagans vs. Tennessee, 3/16/19 Freshman: 16, John Wall vs. HARTFORD, 12/29/09 Sophomore: 14, Tyler Ulis vs. LSU, 3/5/16 Junior: 9, DeAndre Liggins vs. WINTHROP, 12/22/10 Senior: 10, Julius Mays vs. LAFAYETTE, 11/16/12

Opener: 12, De'Aaron Fox vs. SFA, 11/11/16 SEC Opener: 11, Isaiah Briscoe at Ole Miss, 12/29/16

иosт	POINTS/	'REBOUN	DS/ASSI	STS

Player vs. Opponent	Date
Malik Monk vs. UNC	12/17/16
Terrence Jones vs. Notre Dame	12/8/10
PJ Washington vs. Seton Hall	12/8/18
De'Aaron Fox vs. UCLA	3/24/17
Terrence Jones vs. Oklahoma	11/22/10
DeMarcus Cousins vs. SAM HOUSTON STATE	11/19/09
Michael Kidd-Gilchrist vs. LOUISVILLE	12/31/11
Jamal Murray at Vanderbilt	2/27/16
Terrence Jones vs. AUBURN	1/11/11
Malik Monk vs. FLORIDA	2/25/17
Isaiah Briscoe vs. GEORGIA	1/31/17
Jamal Murray vs. FLORIDA	2/6/16
	Malik Monk vs. UNC Terrence Jones vs. Notre Dame PJ Washington vs. Seton Hall De'Aaron Fox vs. UCLA Terrence Jones vs. Oklahoma DeMarcus Cousins vs. SAM HOUSTON STATE Michael Kidd-Gilchrist vs. LOUISVILLE Jamal Murray at Vanderbilt Terrence Jones vs. AUBURN Malik Monk vs. FLORIDA Isaiah Briscoe vs. GEORGIA

#### MOST MINUTES WITHOUT A TURNOVER

Mins.	Player vs. Opponent	Date
44	Reid Travis vs. Auburn	3/3/19
44	Darius Miller at Arkansas	2/23/11
41	Aaron Harrison vs. LSU	2/22/14
40	Tyler Ulis vs. Duke	11/17/15
40	Aaron Harrison vs. OLE MISS	1/6/15
40	Alex Poythress vs. MISSOURI	2/23/13
39	Nick Richards at Texas Tech	1/25/20
39	Nerlens Noel vs. TEXAS A&M	1/12/13
39	Ryan Harrow at Louisville	12/29/12
39	Anthony Davis vs. ALABAMA	1/21/12
39	Michael Kidd-Gilchrist vs. LOUISVILLE	12/31/11

#### MOST BLOCKED SHOTS

BIKS.	Player vs. Opponent	Date
12	Nerlens Noel at Ole Miss	1/29/13
9	Willie Cauley-Stein vs. BOISE STATE	12/10/13
9	Willie Cauley-Stein vs. Providence	12/1/13
8	Isaiah Jackson vs. Kansas	12/1/20
8	Nerlens Noel at Alabama	1/22/13
8	Anthony Davis at South Carolina	2/4/12
8	Anthony Davis vs. ST. JOHN'S	12/1/11
7	Nick Richards vs. LAMAR	11/24/19
7	Karl-Anthony Towns vs. VANDERBILT	1/20/15
7	Willie Cauley-Stein vs. EAST MICHIGAN	11/27/13
7	Willie Cauley-Stein vs. MISSOURI	2/23/13
7	Nerlens Noel at Auburn	1/19/13
7	Nerlens Noel vs. TEXAS A&M	1/12/13
7	Nerlens Noel vs. LIPSCOMB	12/15/12
7	Nerlens Noel vs. PORTLAND	12/8/12
7	Anthony Davis vs. Western Kentucky	3/15/12
7	Anthony Davis at Vanderbilt	2/11/12
7	Anthony Davis vs. TENNESSEE	1/31/12
7	Anthony Davis vs. ARKANSAS	1/17/12
7	Anthony Davis vs. SOUTH CAROLINA	1/7/12
7	Anthony Davis vs. Kansas	11/15/11

SEC: 12, Nerlens Noel at Ole Miss, 1/29/13 Postseason: 7, A. Davis vs. Western Kentucky, 3/15/12 SEC Tourney: 6, Anthony Davis vs. LSU, 3/11/12 NCAA Tourney: 7, A. Davis vs. Western Kentucky, 3/15/12 Rupp Arena: 9, Willie Cauley-Stein vs. BOISE STATE, 12/10/13 On the Road: 12, Nerlens Noel at Ole Miss, 1/29/13 SEC Road: 12, Nerlens Noel at Ole Miss, 1/29/13 Ranked Opp.: 12, Nerlens Noel at Ole Miss, 1/29/13 Freshman: 12, Nerlens Noel at Ole Miss, 1/29/13 Sophomore: 9, Willie Cauley-Stein vs. BOISE STATE, 12/10/13 Junior: 7, Nick Richards vs. LAMAR, 11/24/19 Senior: 6. Josh Harrellson vs. PENN, 1/3/11 Opener: 5, Anthony Davis vs. MARIST, 11/11/11 SEC Opener: 7, Anthony Davis vs. SOUTH CAROLINA, 1/7/12
\*\*In some cases, the most recent occurrence is listed

#### MOST STEALS

Stls.	Player vs. Opponent	Date
8	Ashton Hagans vs. North Carolina	12/22/18
6	Tyler Ulis vs. OLE MISS	1/2/16
6	Willie Cauley-Stein vs. GEORGIA	1/25/14
6	Nerlens Noel vs. BAYLOR	12/1/12
6	John Wall vs. UConn	12/9/09
6	John Wall vs. UNC Asheville	11/30/09
5	Ashton Hagans vs. TEXAS A&M	1/8/19
5	Tyler Herro vs. MONMOUTH	11/28/18
5	Tyler Herro vs. NORTH DAKOTA	11/14/18
5	Shai Gilgeous-Alexander vs. Davidson	3/15/18
5	Malik Monk vs. UCLA	12/3/16
5	Aaron Harrison vs. ARKANSAS	2/28/15
5	Willie Cauley-Stein vs. Texas	12/5/14
5	DeAndre Liggins vs. TENNESSEE	2/8/11
5	Darius Miller at Portland	11/19/10

SEC: 6, Tyler Ulis vs. OLE MISS, 1/2/16

**Postseason:** 5, Shai Gilgeous-Alexander vs. Davidson, 3/15/18 SEC Tourney: 5, John Wall vs. Mississippi State, 3/14/10
NCAA Tourney: 5, Shai Gilgeous-Alexander vs. Davidson, 3/15/18
Rupp Arena: 6, Tyler Ulis vs. OLE MISS, 1/2/16
On the Road: 5, Darius Miller at Portland, 11/19/10

SEC Road: 4, Ashton Hagans at Georgia, 1/7/20

Ranked Opp.: 8, Ashton Hagans vs. North Carolina, 12/22/18 Freshman: 8, Ashton Hagans vs. North Carolina, 12/22/18

Sophomore: 6, Tyler Ulis vs. OLE MISS, 1/2/16 Junior: 5, Willie Cauley-Stein vs. TEXAS, 12/5/14 Senior: 4, Dominique Hawkins vs. Arkansas, 3/12/17

Opener: 4, Knox/Gilgeous-Alexander vs.UTAH VALLEY, 11/10/17 SEC Opener: 6, Tyler Ulis vs. OLE MISS, 1/2/16



# **TEAM GAME RECORDS CAL ERA**

MOST FIELD GOALS			
FGs.	Opponent	Date	
46	MARIST	11/11/11	
44	vs. Arizona State	11/28/16	
44	AUBURN	2/21/15	
42	UIC	11/26/17	
42	LIU BROOKLYN	11/23/12	
41	UT MARTIN	11/25/16	
41	HARTFORD	12/29/09	
40	vs. North Carolina	12/17/16	
40	LAFAYETTE	11/16/12	
38	CLEVELAND STATE	11/23/16	
38	LSU	3/5/16	

#### FEWEST FIELD GOALS

vs. Wake Forest

3/20/10

FGs.	Opponent	Date
14	at Tennessee	3/2/19
14	at South Carolina	3/1/14
16	vs. Kansas State	3/22/18
16	ALABAMA	3/4/14
17	GEORGIA	12/31/17
17	LOUISVILLE	12/31/11
17	at Auburn	2/12/14
18	vs. LSU	3/9/12
18	vs. Vanderbilt	3/15/13
18	vs. Florida	3/16/14
18	vs. UConn	4/7/14
18	at Texas A&M	1/10/15
18	at South Carolina	1/24/15

#### **MOST FIELD-GOAL ATTEMPTS**

FGs.	Opponent	Date
84	vs. Arizona State	11/28/16
80	UCLA	12/3/16
77	ARKANSAS	1/23/10
76	ARKANSAS	2/27/14
75	MARIST	11/11/11
74	at Ole Miss	12/29/16
74	vs. North Carolina	12/17/16
74	UT MARTIN	11/25/16

#### **FEWEST FIELD-GOAL ATTEMPTS**

FGs.	Opponent	Date
39	at South Carolina	1/24/15
40	at Robert Morris	3/19/13
41	ALABAMA	1/31/15
41	TENNESSEE	1/31/12
42	ARKANSAS	2/26/19
42	at Missouri	2/19/19
42	vs. Kansas State	3/22/18
42	vs. Alabama	3/10/18
42	FLORIDA	2/15/14
42	vs. Providence	12/1/13
42	vs. LSU	3/9/12
42	vs. Cleveland State	11/24/09

#### MOST FREE THROWS

FTs.	Opponent	Date
35	vs. Indiana	3/23/12
33	at South Carolina	3/1/14
32	LOUISVILLE	12/31/11
31	MISSISSIPPI STATE	2/4/20
31	UTAH VALLEY	11/18/19
31	MOREHEAD STATE	11/21/12
31	INDIANA	12/11/10
30	vs. Auburn	3/14/15
30	UNC ASHEVILLE	11/8/13
30	vs. Baylor	3/25/12

#### **FEWEST FREE THROWS**

FTs.	Opponent	Date
3	ETSU	11/17/17
4	vs. UConn	4/2/11
4	VANDERBILT	1/23/16
5	vs. Georgia	3/9/18
6	vs. Michigan	3/30/14
6	at Florida	2/12/13

5	at Alabama	1/22/13
5	vs. Princeton	3/17/11

## MOST FREE-THROW ATTEMPTS FTs. Opponent Date

FTs.	Opponent	Date
48	UNC ASHEVILLE	11/8/13
46	ILLINOIS STATE	11/30/15
44	vs. Baylor	3/25/12
44	INDIANA	12/11/10
43	at North Carolina	12/14/13
43	LOUISVILLE	12/31/11
42	at South Carolina	3/1/14
41	vs. TENNESSEE STATE	11/23/18
41	vs. LSU	3/14/14
41	MOREHEAD STATE	11/21/12

#### **FEWEST FREE-THROW ATTEMPTS**

LVVLJI	I ILL I IIIIOW AI	I LIVII I 3
FTs.	Opponent	Date
6	VANDERBILT	1/23/16
10	FLORIDA	2/22/20
10	vs. Georgia	3/9/18
10	vs. Wisconsin	4/4/15
11	at Florida	3/7/20
11	at Texas A&M	2/25/20
11	at Georgia	1/15/19
11	at Louisville	12/29/18
11	at LSU	2/10/15
11	vs. Michigan	3/30/14
11	MISSISSIPPI STATE	2/27/13
11	at Florida	2/12/13
11	at Alabama	1/22/13
11	at Florida	3/4/12
11	GEORGIA	3/1/12
11	FLORIDA	2/7/12
11	vs. Princeton	3/17/11

#### **MOST 3-POINTERS**

3s.	Opponent	Date
15	GEORGIA	3/1/12
15	vs. ETSU	3/18/10
14	HARTFORD	12/29/09
13	TEXAS A&M	1/3/17
13	vs. Alabama	3/11/16
13	ETSU	11/12/10
12	UTAH	12/15/18
12	FLORIDA	2/6/16
12	vs. UCLA	12/20/14
12	CHATTANOOGA	12/17/11
12	vs. North Carolina	3/27/11
12	WINTHROP	12/22/10
12	VANDERBILT	1/30/10

#### **FEWEST 3-POINTERS**

3s.	Opponent	Date
0	RICHMOND	11/29/20
0	vs. Davidson	3/15/18
1	MISSISSIPPI STATE	2/4/20
1	GEORGIA	1/21/20
1	UTAH VALLEY	11/18/19
1	at South Carolina	1/16/18
1	at Vanderbilt	1/10/17
1	Texas	12/5/14
1	LSU	2/22/14
1	vs. LSU	3/9/12
1	Tennessee	1/31/12
1	vs. Alabama	3/12/10

#### **MOST 3-POINT ATTEMPTS**

3s.	Opponent	Date
33	CHATTANOOGA	12/17/11
33	vs. ETSU	3/18/10
33	ARKANSAS	1/23/10
32	vs. West Virginia	3/27/10
28	vs. Arizona State	11/28/16
28	at Texas A&M	1/10/15
28	ALABAMA	3/4/14
28	vs. Vanderbilt	3/11/12
28	HARTEORD	12/29/09

#### **FEWEST 3-POINT ATTEMPTS**

vs. UConn

3s.	Opponent	Date
5	vs. Wisconsin	4/4/15
5	vs. Wisconsin	4/5/14
5	at Tennessee	1/14/12
6	vs. Davidson	3/15/18
6	FLORIDA	3/7/15
6	Vanderbilt	1/20/15
7	FLORIDA	3/10/19
7	at Missouri	1/29/15
7	PROVIDENCE	11/30/14
7	vs. Louisville	3/31/12
7	at Indiana	12/10/11

4/2/11

37

37

#### **MOST REBOUNDS**

Rebs.	Opponent	Date
59	vs. Arizona State	11/28/16
59	ARKANSAS	1/23/10
57	LOUISVILLE	12/31/11
56	ROBERT MORRIS	11/17/13
54	RICHMOND	11/29/20
54	EASTERN KENTUCKY	11/8/19
54	NJIT	11/14/15

#### **FEWEST REBOUNDS**

FEWES1	KEROUNDS	
Rebs.	Opponent	Date
21	ALABAMA	1/31/15
21	at Tennessee	2/16/13
22	vs. Wisconsin	4/4/15
23	UTAH	12/15/18
24	GEORGIA	2/3/15
24	NORTH CAROLINA	12/13/14
24	TENNESSEE	1/18/14
25	vs. Ohio State	12/21/19
25	vs. Baylor	12/6/13
25	at Robert Morris	3/19/13

#### MOST OFFENSIVE REBOUNDS

Rebs.	Opponent	Date
26	ARKANSAS	2/27/14
24	GRAND CANYON	11/14/14
24	vs. West Virginia	3/27/10
22	NJIT	11/14/15
22	at Auburn	2/2/14
22	ARKANSAS	1/23/10
21	RICHMOND	11/29/20
21	SOUTH CAROLINA	2/5/19
21	at West Virginia	1/27/18
21	VALPARAISO	12/7/16
21	COLUMBIA	12/10/14
21	at South Carolina	3/1/14
21	BAYLOR	12/1/12
21	at Indiana	12/12/09

#### **FEWEST OFFENSIVE REBOUNDS**

Rebs.	Opponent	Date	
1	vs. Alabama	3/10/18	
3	at South Carolina	1/24/14	
4	at Ole Miss	3/5/19	
5	vs. Michigan State	11/5/19	
5	GEORGIA	2/3/15	
5	ALABAMA	1/31/15	
5	MISSISSIPPI STATE	2/15/11	
5	GEORGIA	1/29/11	

#### MOST DEFENSIVE REBOUNDS

Rebs.	Opponent	Date
42	EASTERN KENTUCKY	11/8/19
39	vs. Arizona State	11/28/16
39	ROBERT MORRIS	11/17/13
39	EASTERN MICHIGAN	1/2/13
38	TROY	11/20/17
38	vs. Hampton	3/19/15
38	EASTERN KENTUCKY	12/7/14
38	vs. Cleveland State	11/24/09

#### **FEWEST DEFENSIVE REBOUNDS**

1/10/15

12/31/11

1/23/10

at Texas A&M

LOUISVILLE

ARKANSAS

FEWES I	DELENSIAE KEROOND2	
Rebs.	Opponent	Date
9	at Tennessee	2/16/13
13	NORTH CAROLINA	12/13/14
15	vs. Baylor	12/6/13
15	at Alabama	1/18/11
16	at Florida	3/7/20
16	TENNESSEE	3/3/20
16	vs. Ohio State	12/21/19
16	UTAH	12/15/18
16	vs. Wisconsin	4/4/15
16	ALABAMA	1/31/15
16	TEXAS A&M	1/12/13
16	at Auburn	1/11/12
16	vs. UConn	11/24/10

#### **MOST ASSISTS**

ssts.	Opponent	Date
3	vs. Arizona State	11/28/16
0	HARTFORD	12/29/09
8	LIU BROOKLYN	11/23/12
8	vs. UNC Asheville	11/30/09
5	CLEVELAND STATE	11/23/16
5	AUBURN	2/21/15
5	vs. UCLA	12/20/14
4	vs. North Carolina	12/22/18
4	at Ole Miss	12/29/16
4	UT MARTIN	11/25/16
4	BOSTON	11/21/14
4	MARIST	11/11/11
4	vs. ETSU	3/18/10

#### **FEWEST ASSISTS**

Assts.	Opponent	Date
5	RICHMOND	11/29/20
5	LSU	2/22/14
6	EVANSVILLE	11/12/19
6	vs. Kansas State	3/22/18
6	at Florida	3/3/18
6	VANDERBILT	3/1/11

#### MOST TURNOVERS

TOs.	Opponent	Date
24	MOREHEAD STATE	11/13/09
23	SAM HOUSTON STATE	11/19/09
22	ETSU	11/17/17
21	RICHMOND	11/29/20
21	LOUISVILLE	12/31/11
21	vs. Old Dominion	11/20/11
21	NORTH CAROLINA	12/5/09
20	at Texas Tech	1/25/20
20	EASTERN MICHIGAN	11/27/13
20	ALBANY	11/13/15
20	vs. Cleveland State	11/24/09

#### **FEWEST TURNOVERS**

Os.	Opponent	Date
	at Georgia	3/3/15
	at South Carolina	2/4/12
	ALABAMA	2/23/16
	COLUMBIA	12/10/14
	vs. Wisconsin	4/5/14
	PORTLAND	11/26/11
	vs. Georgia	3/9/18
	vs. Georgia	3/12/16
	at Vanderbilt	2/27/16
	ALABAMA	1/31/15

#### MOST BLOCKS

Blks.	Opponent	Date
18	ST. JOHN'S	12/1/11
15	vs. Stony Brook	3/17/16
14	at Georgia	3/3/10
13	vs. LAMAR	11/24/19



# **TEAM GAME RECORDS CAL ERA**

13	vs. UCLA	12/20/14
13	at Ole Miss	1/29/13
13	ARKANSAS	1/17/12
13	vs. Kansas	11/15/11
13	MARIST	11/11/11

#### **FEWEST BLOCKS**

Blks.	Opponent	Date
0	at Florida	3/7/20
1	vs. Wofford	3/23/19
1	vs. Abilene Christian	3/21/19
1	LSU	2/12/19
1	SOUTH CAROLINA	2/5/19
1	at Alabama	1/5/19
1	vs. Georgia	3/9/18
1	at Vanderbilt	1/10/17
1	vs. Alabama	3/11/16
1	at LSU	1/5/16
1	WRIGHT STATE	11/20/15
1	ALABAMA	1/31/15
1	at Missouri	1/29/15
1	vs. Wisconsin	4/5/14
1	at Florida	3/8/14

#### MOST STEALS

Stls.	Opponent	Date
15	LAFAYETTE	11/16/12
13	OLE MISS	1/2/16
13	vs. UConn	12/9/09
12	vs. North Carolina	12/22/18
12	NORTH DAKOTA	11/14/18
12	STEPHEN F. AUSTIN	11/11/16
12	BOSTON	11/24/15
12	NORTH CAROLINA	12/13/14
12	PROVIDENCE	11/30/14
12	LIPSCOMB	12/15/12
12	PORTLAND	11/26/11
12	vs. Cornell	3/25/10
12	GEORGIA	1/9/10
12	vs. UNC Asheville	11/30/09

#### **FEWEST STEALS**

Stls.	Opponent	Date
0	at Auburn	2/1/20
0	vs. Baylor	12/6/13
1	vs. Duke	11/7/18
1	at West Virginia	1/27/18
1	vs. Michigan State	11/12/13
1	at Robert Morris	3/19/13
1	vs. West Virginia	3/19/11
1	FLORIDA	2/26/11

#### **MOST PERSONAL FOULS**

FIS.	Opponent	Date
33	at Kansas	1/30/16
32	at South Carolina	1/16/18
31	at Arkansas	1/14/14
31	at North Carolina	12/14/13
29	at Auburn	2/1/20
29	at Missouri	2/3/18
29	at South Carolina	3/1/14
28	VANDERBILT	1/30/10

#### **FEWEST PERSONAL FOULS**

Fls.	Opponent	Date
7	HARTFORD	12/29/09
8	MONTANA STATE	11/23/14
8	LAFAYETTE	11/16/12
8	vs. Florida	3/10/12
8	vs. Princeton	3/17/11
8	WINTHROP	12/22/10
8	DREXEL	12/21/09
8	vs. UNC Asheville	11/30/09

#### **HIGHEST FIELD-GOAL %**

Pct.	Opponent	Date
.677	LIU BROOKLYN	11/23/12
.667	UIC	11/26/17
.647	AUBURN	2/21/15
.645	LAFAYETTE	11/16/12
.643	vs. Alabama	3/10/18
.643	vs. Providence	12/1/13
.614	SOUTH CAROLINA	2/5/13
.613	MARIST	11/11/11
.603	vs. Wake Forest	3/20/10
.603	HARTFORD	12/29/09

#### LOWEST FIELD-GOAL %

LOW LO	TILLD GOAL /	
Pct.	Opponent	Date
.269	at South Carolina	3/1/14
.281	at Texas A&M	1/10/15
.296	BAYLOR	12/1/12
.298	LOUISVILLE	12/31/11
.309	at Auburn	2/12/14
.313	at Missouri	2/3/18
.318	at Tennessee	3/2/19
.315	GEORGIA	12/31/17
.327	ALABAMA	3/4/14
.339	vs. UConn	4/2/11

#### **HIGHEST FREE-THROW %**

Pct.	Opponent	Date
1.000	FLORIDA	2/22/20
1.000	FLORIDA	2/7/12
1.000	AUSTIN PEAY	12/19/09
.958	TENNESSEE	1/18/14
.955	at Florida	2/7/15
.946	vs. Indiana	3/23/12
.923	at Mississippi State	2/25/15
.913	TEXAS A&M	1/8/19
.912	UTAH VALLEY	11/18/19
.909	at Texas A&M	2/25/20
min 10 attempts		

#### **LOWEST FREE-THROW %**

Pct.	Opponent	Date
.200	ETSU	11/17/17
.333	vs. UConn	4/2/11
.391	ETSU	11/12/10
.412	vs. Wake Forest	3/20/10
.435	at Vanderbilt	2/27/16
.471	at Texas A&M	2/10/18
.471	PROVIDENCE	11/30/14
.478	at Louisville	12/29/12
min 10 att	empts	

#### **HIGHEST 3-POINT %**

Pct.	Opponent	Date
.700	at Florida	3/1/16
.692	DREXEL	12/21/09
.667	vs. Alabama	3/10/18
.667	AUSTIN PEAY	12/19/09
.636	vs. Michigan	3/30/14
.625	MISSOURI	2/24/18
.625	BOSTON	11/30/10
.615	at Florida	3/7/20
.600	ALABAMA	1/11/20
.600	FLORIDA	2/6/16
.600	FLORIDA	2/7/12
min 10 a	ttempts	

#### **LOWEST 3-POINT %**

Pct.	Opponent	Date
.000	RICHMOND	11/29/20
.000	vs. Davidson	3/15/18
.077	vs. Alabama	3/12/10
.083	UTAH VALLEY	11/18/19
.083	TEXAS	12/5/14
.091	OLE MISS	2/15/20
.091	at South Carolina	1/16/18

.091	at Tennessee	2/27/10	
.100	MISSISSIPPI STATE	2/4/20	
.100	at Missouri	2/3/18	
.100	TENNESSEE	1/31/12	
min 10 attempts			

#### **HIGHEST REBOUND MARGIN**

IIIGIIES	INLEGOOND WIANG	,,,,
Margin	Opponent	Date
+31	NJIT	11/14/15
+30	NORTH DAKOTA	11/14/18
+30	GRAND CANYON	11/14/14
+29	EASTERN KENTUCKY	11/8/19
+29	SOUTHERN ILLINOIS	11/9/18
+28	NORTHERN KENTUCKY	11/10/13
+27	vs. Abilene Christian	3/21/19
+27	vs. Little Rock	1/3/12
+26	vs. Arizona State	11/28/16
+26	LOUISVILLE	12/31/11

#### **LOWEST REBOUND MARGIN**

Margin	Opponent	Date
-25	at Florida	2/4/1 7
-18	at Tennessee	2/16/13
-16	vs. Baylor	12/6/13
-16	vs. Maryland	11/9/12
-15	TENNESSEE	1/18/14
-14	at Auburn	2/1/20
-14	at LSU	1/5/16
-12	at LSU	2/18/20
-12	vs. Wisconsin	4/4/15
-12	GEORGIA	2/3/15
-12	at South Carolina	1/24/14
-12	vs. Alabama	3/12/10

#### **VICTORY MARGINS**

Margin (Score)	Opponent	Date
+58 (86-28)	MONTANA STATE	11/13/14
+52 (101-49)	LAFAYETTE	11/16/12
+50 (108-58)	MARIST	11/11/11
+49 (86-37)	MISSOUI	1/13/15
+48 (92-44)	UT ARLINGTON	11/25/14
+48 (88-40)	RADFORD	11/23/11
+46 (90-44)	MONMOUTH	11/28/18
+46 (115-69)	vs. Arizona State	11/28/16
+44 (88-44)	DREXEL	12/21/09
+43 (104-61)	HARTFORD	12/29/09

#### **VICTORY MARGIN IN RUPP ARENA**

Margin (Score)	Opponent	Date
+58 (86-28)	MONTANA STATE	11/13/14
+52 (101-49)	LAFAYETTE	11/16/12
+50 (108-58)	MARIST	11/11/11
+49 (86-37)	MISSOURI	1/13/15
+48 (92-44)	UT ARLINGTON	11/25/14
+48 (88-40)	RADFORD	11/23/11
+46 (90-44)	MONMOUTH	11/28/18
+44 (88-44)	DREXEL	12/21/09
+43 (104-61)	HARTFORD	12/29/09
+42 (91-49)	EASTERN KENTUCKY	11/8/19
+42 (100-58)	TEXAS A&M	1/3/17

#### **VICTORY MARGIN IN SEC PLAY**

Margin (Score)	Opponent	Date
+49 (86-37)	MISSOURI	1/13/15
+42 (100-58)	TEXAS A&M	1/3/17
+38 (82-44)	LSU	1/15/11
+35 (87-52)	at Vanderbilt	1/29/19
+35 (110-75)	AUBURN	2/21/15
+34 (82-48)	GEORGIA	2/9/16
+34 (88-54)	MISSOURI	1/27/16
+34 (77-43)	SOUTH CAROLINA	2/14/15
+34 (86-52)	at South Carolina	2/4/12
+31 (90-59)	SOUTH CAROLINA	2/19/11
+31 (101-70)	ARKANSAS	1/23/10

#### **VICTORY MARGIN ON THE ROAD**

Margin (Score)	Opponent	Date
+35 (87-52)	at Vanderbilt	1/29/19
+34 (86-52)	at South Carolina	2/4/12
+31 (79-48)	at Portland	11/19/10
+27 (89-62)	at South Carolina	2/13/16
+26 (81-55)	at LSU	2/6/10
+24 (74-50)	at LSU	1/28/12
+23 (99-76)	at Ole Miss	12/29/16
+22 (70-48)	at Alabama	1/17/15
+22 (75-53)	at Auburn	1/19/13
+20 (69-49)	at Georgia	1/15/19

## VICTORY MARGIN AT A NEUTRAL

Margin (Score)	Opponent	Date
+46 (115-69)	vs. Arizona State	11/28/16
+39 (78-39)	vs. West Virginia	3/26/15
+39 (83-44)	vs. UCLA	12/20/14
+38 (85-47)	vs. Penn State	11/19/11
+35 (79-44)	vs. Abilene Christia	n 3/21/19
+32 (72-40)	vs. Kansas	11/18/14
+30 (90-60)	vs. Wake Forest	3/20/10
+29 (100-71)	vs. ETSU	3/18/10
+29 (74-45)	vs. Tennessee	3/13/10
+28 (85-57)	vs. Stony Brook	3/17/16
+26 (85-59)	vs. Alabama	3/11/16

## VICTORY MARGIN ON THE ROAD IN THE SEC

Margin (Score)	Opponent	Date
+35 (87-52)	at Vanderbilt	1/29/19
+34 (86-52)	at South Carolina	2/4/12
+27 (89-62)	at South Carolina	2/13/16
+26 (81-55)	at LSU	2/6/10
+24 (74-50)	at LSU	1/28/12
+23 )99-76)	at Ole Miss	12/29/16
+22 (70-48)	at Alabama	1/17/15
+22 (75-53)	at Auburn	1/19/13
+20 (69-49)	at Georgia	1/15/19
+18 (74-56)	at Mississippi State	2/25/15
+18 (66-48)	at Tennessee	2/17/15

## VICTORY MARGIN IN THE SEC TOURNAMENT

TOOKINAIVII	LIVI	
Margin (Score)	Opponent	Date
+29 (74-45)	vs. Tennessee	3/13/10
+26 (85-59)	vs. Alabama	3/11/16
+24 (91-67)	vs. Auburn	3/14/15
+23 (86-63)	vs. Alabama	3/10/18
+18 (73-55)	vs. Alabama	3/15/19
+18 (85-67)	vs. LSU	3/14/14
+17 (82-65)	vs. Arkansas	3/12/17
+16 (70-54)	vs. Florida	3/13/11
+15 (78-63)	vs. Arkansas	3/15/15
+15 (64-49)	vs. Florida	3/13/15

## VICTORY MARGIN IN THE NCAA TOURNAMENT

Margin (Score)	Opponent	Date
+39 (78-39)	vs. West Virginia	3/26/15
+35 (79-44)	vs. Abilene Christian	3/21/19
+30 (90-60)	vs. Wake Forest	3/20/10
+29 (100-71)	vs. ETSU	3/18/10
+28 (85-57)	vs. Stony Brook	3/17/16
+23 (79-56)	vs. Hampton	3/19/15
+20 (95-75)	vs. Buffalo	3/17/18
+17 (62-45)	vs. Cornell	3/25/10
+16 (87-71)	vs. Iowa State	3/17/12
+15 (81-66)	VS. Western Kentucky	3/15/12
+13 (64-51)	vs. Cincinnati	3/21/15



## JACOB **TOPPIN**

## Sophomore | Forward | 6-9 | 194 lbs | Brooklyn, N.Y. | Rhode Island



## @Jtoppin0

## @jtoppin 0

202	O-21 Season/Career Highs*
Points	
Season	6, vs. Kansas (12/1/20)
Career	12, 2x, last vs. ST. JOE'S (2/15/20)
Rebounds	5
Season	3, vs. Kansas (12/1/20)
Career	8, vs. RICHMOND (1/5/20)
Field Goal	ls
Season	2, vs. Kansas (12/1/20)
Career	5, 2x, last vs. RICHMOND (1/5/20)
Field Goal	ls Attempted
Season	4, 2x, last vs. Kansas (12/1/20)
Career	11, vs. LSU (11/24/19)
3-Point Fi	eld Goals
Season	-
Career	3, vs. ALABAMA (11/15/19)
3-Point Fi	eld Goals Attempted
Season	1, vs. Kansas (12/1/20)
Career	4, 3x, last at Fordham (2/26/20)
Free Thro	ws
Season	2, vs. Kansas (12/1/20)
Career	5, vs. LIU BROOKLYN (11/5/19)
Free Thro	ws Attempted
Season	3, vs. Kansas (12/1/20)
Career	6, vs. LIU BROOKLYN (11/5/19)
Assists	
Season	1, MOREHEAD STATE (11/25/20)
Career	3, at Fordham (2/26/20)
Steals	
Season	1, MOREHEAD STATE (11/25/20)
Career	1, 12x, last vs. MOREHEAD ST. (11/25/20)
Blocked S	hots
Season	-
Career	1, 12x, last at Fordham (2/26/20)

Minutes Played

Season

Career

MISCELLANEOUS	2020-21	CAREER*
Dunks	-	14
Double-Figure		
Scoring Games	-	5
Double-Figure		
Rebounding Games	-	0
Games With		
Double-Double	-	0
Games Led UK		
in Scoring	-	0
Games Led UK		
in Rebounding	-	0
Games Led UK		
in Assists	-	2
Games Led UK		
in Steals	-	0
Games Led UK		
in Blocks	-	3
Games With		
3+ Assists	-	1
Games With		
3+ Blocks	-	0
Games With		
3+ Steals	-	0
Games With		
3+ Three-Pointers	-	1
*includes Rhode Island s	tatistics	

11, vs. Kansas (12/1/20)

32, at Fordham (2/26/20)

- · Was a spark for the Wildcats against Kansas with six points in the second half
- Made his UK debut against Morehead State, registering two points with a pair of rebounds and a steal in eight minutes
- Granted immediate eligibility to play for Kentucky this season after transferring from Rhode Island
- Top vertical on the team with at 42.5 inches
- Immediate contributor as a freshman with Rhode Island, helping the team to a 21-9 record and 13-5 mark in the Atlantic 10
  - · Appeared in all 30 games as a freshman
  - Averaged 5.1 points and 3.9 rebounds per game
  - Scored in double figures five times and made 13 3-pointers
  - Started and scored nine points, grabbed six rebounds, had three assists and hit the game-winning free throws with 6.6 seconds left in a 76-75 win at Fordham
  - · Made his first career start and posted nine points and four rebounds against
  - · Scored a career-high 12 points with eight rebounds against Richmond
- Averaged 15.6 points and 8.8 rebounds per game for Woodstock Academy his senior
- Unranked prospect who received his first offer six months before signing a national letter of intent

# **BIO BLAST**

Birthday: May 8

Parents: Roni and Obadiah Toppin

Major: Undeclared/exploratory studies in agriculture

Secret talent ... Can play the piano

Did vou know ...

His favorite food is Italian

Need to know ...

Younger brother of 2020 National Player of the Year, Obi Toppin

#### **Game-By-Game Statistics** Min Pct. Pct. Off-Def-Tot PF Opponent Date Pct. 3FG-A MOREHEAD STATE 11/25/20 9 1-4 .250 0-0 .000 0-0 .000 0-2-2 0 RICHMOND 11/29/20 2 0-0 .000 0-0 .000 0-0 .000 0-1-1 0 1 0 0 12/1/20 2-4 0 0 vs. Kansas 11 .500 0-1 .000 2-3 .667 2-1-3 0

	Career Statistics															
Year	GP-GS	Min-Avg	FG-FGA	Pct	3FG-FGA	Pct	FT-FTA	Pct	Off-Def-Tot-Avg	PF-FO	Ast	то	Blk	Stl	Pts	Avg
2019-20	30-3	556-18.5	55-129	.426	13-53	.245	29-45	.644	42-75-117-3.9	63-0	15	17	12	11	152	5.1
2020-21	3-0	22-7.3	3-8	.375	0-1	.000	2-3	.667	2-4-6-2.0	2-0	1	4	0	1	8	2.7
TOTAL	33-3	578-17.5	58-137	.423	13-54	.241	31-48	.646	44-79-123-3.7	65-0	16	21	12	12	160	4.8

## **DEVIN ASKEW**

## Freshman | Guard | 6-3 | 198 lbs | Sacramento, Calif. | Mater Dei





## @babydev5 @ @babydev

202	20-21 Season/Career Highs
Points	
Season	12, MOREHEAD STATE (11/25/20)
Career	12, MOREHEAD STATE (11/25/20)
Rebounds	
Season	3, 2x, last vs. RICHMOND (11/29/20)
Career	3, 2x, last vs. RICHMOND (11/29/20)
Field Goa	ls
Season	5, MOREHEAD STATE (11/25/20)
Career	5, MOREHEAD STATE (11/25/20)
	Is Attempted
Season	9, MOREHEAD STATE (11/25/20)
Career	9, MOREHEAD STATE (11/25/20)
3-Point Fi	eld Goals
Season	2, MOREHEAD STATE (11/25/20)
Career	2, MOREHEAD STATE (11/25/20)
3-Point Fi	eld Goals Attempted
Season	3, MOREHEAD STATE (11/25/20)
Career	3, MOREHEAD STATE (11/25/20)
Free Thro	ws
Season	5, vs. Kansas (12/1/20)
Career	5, vs. Kansas (12/1/20)
Free Thro	ws Attempted
Season	6, vs. Kansas (12/1/20)
Career	6, vs. Kansas (12/1/20)
Assists	
Season	4, MOREHEAD STATE (11/25/20)
Career	4, MOREHEAD STATE (11/25/20)
Steals	
Season	1, vs. Kansas (12/1/20)
Career	1, vs. Kansas (12/1/20)
Blocked S	hots
Season	-
Career	-
Minutes I	Played
	36, RICHMOND (11/29/20)
Career	36, RICHMOND (11/29/20)

MISCELLANEOUS	2020-21	CAREER
Dunks	-	-
Double-Figure		
Scoring Games	1	1
Double-Figure		
Rebounding Games	-	-
Games With		
Double-Double	-	-
Games Led UK		
in Scoring	-	-
Games Led UK		
in Rebounding	-	-
Games Led UK		
in Assists	2	2
Games Led UK		
in Steals	-	-
Games Led UK		
in Blocks	-	-
Games With		
3+ Assists	1	1
Games With		
3+ Blocks	-	-
Games With		
3+ Steals	-	-
Games With		
3+ Three-Pointers	-	-

- Logged seven points and picked up his first career steal against Kansas
- Scored 12 points and dished out a team-high-tying four assists in his college debut vs. Morehead State
- · Five-star prospect rating by ESPN
- Tabbed the No. 26 overall player in the 2020 class by ESPN and the consensus No. 1 point guard in the 2021 class prior to reclassifying
- Averaged 16.7 points, 6.3 assists and 4.9 rebounds in his senior season at Mater Dei High School
- Named to the Jordan Brand Classic roster
- Tabbed California Interscholastic Federation First Team as a senior and the Trinity League Player of the Year
- Led his team as a sophomore to the CIF Open Division Southern California Regional championship
- Directed his team to the Peach Jam finals in the summer of 2019 and averaged 11.6 points, 5.1 assists and 4.8 rebounds per game while shooting 41.4% from 3 in the Nike Elite Youth Basketball League



#### **BIO BLAST**

Birthday: July 26

Parents: Katie and Brian Askew

Major: Finance

Superstition ...

Plays with a \$5 bill in his left sock

Did vou know ...

His father played soccer at Fresno State and professionally

Good works ...

Participated in Anaheim Stadium Buddy Walks, helped serve food to the homeless in Santa Ana and assisted in coaching youth basketball

#### **Game-By-Game Statistics** 3FG-A Pct. Off-Def-Tot PF MOREHEAD STATE 11/25/20 \* 27 5-9 .556 2-3 .667 0-0 .000 0-3-3 4 4 0 0 RICHMOND 0-3-3 11/29/20 36 0-3 .000 0-2 .000 2-2 1.000 1 3 0 0 vs. Kansas 12/1/20 24 1-5 .200 0-2 .000 .833 1-1-2 3 0

							Career :	Statis	tics							
Year	GP-GS	Min-Avg	FG-FGA	Pct	3FG-FGA	Pct	FT-FTA	Pct	Off-Def-Tot-Avg	PF-FO	Ast	то	Blk	Stl	Pts	Avg
2020-21	3-3	87-29.0	6-17	.353	2-7	.286	7-8	.875	1-7-8-2.7	5-0	7	11	0	1	21	7.0
TOTAL	3-3	87-29.0	6-17	.353	2-7	.286	7-8	.875	1-7-8-2.7	5-0	7	11	0	1	21	7.0

## BRANDON BOSTON JR.

## Freshman | Guard | 6-3 | 185 | Norcross, Ga. | Sierra Canyon



#### @bboston\_

#### @brandonboston

202	20-21 SEASON/CAREER HIGHS
Points	
Season	20, RICHMOND (11/29/20)
Career	20, RICHMOND (11/29/20)
Rebounds	5
Season	10, RICHMOND (11/29/20)
Career	10, RICHMOND (11/29/20)
Field Goa	ls
Season	8, RICHMOND (11/29/20)
Career	8, RICHMOND (11/29/20)
Field Goa	ls Attempted
Season	20, RICHMOND (11/29/20)
Career	20, RICHMOND (11/29/20)
3-Point Fi	eld Goals
Season	-
Career	-
3-Point Fi	eld Goals Attempted
Season	4, 2x, last vs. Kansas (12/1/20)
Career	4, 2x, last vs. Kansas (12/1/20)
Free Thro	ws
Season	4, 2x, last vs. Kansas (12/1/20)
Career	4, 2x, last vs. Kansas (12/1/20)
Free Thro	ws Attempted
Season	6, RICHMOND (11/29/20)
Career	6, RICHMOND (11/29/20)
Assists	
Season	2, RICHMOND (11/29/20)
Career	2, RICHMOND (11/29/20)
Steals	
Season	1, 3x, last vs. Kansas (12/1/20)
Career	1, 3x, last vs. Kansas (12/1/20)
Blocked S	hots
Season	-
Career	-
Minutes F	Played

MISCELLANEOUS	2020-21	
Dunks	2	2
Double-Figure		
Scoring Games	3	3
Double-Figure		
Rebounding Games	1	1
Games With		
Double-Double	1	1
Games Led UK		
in Scoring	3	3
Games Led UK		
in Rebounding	1	1
Games Led UK		
in Assists	1	1
Games Led UK		
in Steals	1	1
Games Led UK		
in Blocks	-	-
Games With		
3+ Assists	-	-
Games With		
3+ Blocks	-	-
Games With		
3+ Steals	-	-
Games With		
3+ Three-Pointers		-

38, RICHMOND (11/29/20)

38, RICHMOND (11/29/20)

Season

Career

- Leads UK in scoring through the first three games with a 15.7 average and ranks second with 7.7 boards per game
- Scored in double figures in all three outings, the only Wildcat to do so
- Posted his first career double-double with a game-high 20 points and 10 rebounds against Richmond
- On the Naismith Trophy, Wooden Award and National Assocation of Basketball Coaches preseason watch lists for respective national player of the year awards
- Preseason All-SEC First Team selection by the coaches and the media
- Preseason All-America Third Team pick by CBS Sports and Stadium
- Preseason watch list for Julius Erving Award, presented annually to the nation's best small forward by the Naismith Memorial Basketball Hall of Fame
- Consensus five-star prospect and Kentucky's top-ranked player in the 2020 class
- Ranked as high as No. 5 overall by Rivals
- Averaged 19.7 points and 7.0 rebounds per game in helping lead Sierra Canyon to a 30-4 mark and a No. 2 national ranking as a senior
- Named the California Male Athlete of the Year and the California Basketball Player of the Year by USA Today. Was also tabbed a First Team Naismith All-American, Second Team Sports Illustrated All-American, SLAM Magazine All-American, California Mr. Basketball and the Gold Coast League MVP
- Selected to the McDonald's All American Game, the Allen Iverson Roundball Classic and the Jordan Brand Classic
- Averaged 22.8 points, 8.1 rebounds, 3.2 assists and 1.9 steals per game in the Nike Elite Youth Basketball League circuit prior to his senior season
- Earned 2018-19 MaxPreps Boys Basketball Junior All-American Team Honorable Mention distinction after averaging 18.4 points, 5.4 rebounds 1.9 steals while leading his previous high school in Norcross, Georgia, to the state semifinals as a junior

# KEN

#### **BIO BLAST**

Birthday: November 28

Parents: Alissa and Brandon Boston

Major: Business management

Secret talent ...

Enjoys drawing

Did you know ...

He is interested in film and wants to one day own a production company

Superstitious ...

Eats candy before games and always has a dollar bill in his shoe

#### Game-By-Game Statistics 3FG-A Off-Def-Tot PF Blk Pts Opponent Date GS Min FG-A Pct. Pct. FT-A Pct. TO Stl Ast MOREHEAD STATE 11/25/20 33 7-14 .500 0-4 .000 1-1 1.000 2-5-7 0 15 1 2 1 RICHMOND 11/29/20 38 400 0-3 .000 20 8-20 4-6 .667 5-5-10 0 vs. Kansas 12/1/20 31 4-13 .308 0-4 .000 4-4 1.000 1-5-6 1 3 0 1 12

							Career :	Statis	tics							
Year	GP-GS	Min-Avg	FG-FGA	Pct	3FG-FGA	Pct	FT-FTA	Pct	Off-Def-Tot-Avg	PF-FO	Ast	то	Blk	Stl	Pts	Avg
2020-21	3-3	102-34.0	19-47	.404	0-11	.000	9-11	.818	8-15-23-7.7	6-0	4	7	0	3	47	15.7
TOTAL	3-3	102-34.0	19-47	.404	0-11	.000	9-11	.818	8-15-23-7.7	6-0	4	7	0	3	47	15.7

## TERRENCE CLARKE

## Freshman | Guard | 6-7 | 194 lbs | Boston | Brewster Academy



#### @terrenceclarke\_

#### atclarke

202	20-21 Season/Career Highs
Points	
Season	15, RICHMOND (11/29/20)
Career	15, RICHMOND (11/29/20)
Rebounds	s
Season	6, RICHMOND (11/29/20)
Career	6, RICHMOND (11/29/20)
Field Goa	ls
Season	5, 2x, last vs. RICHMOND (11/29/20)
Career	5, 2x, last vs. RICHMOND (11/29/20)
Field Goa	Is Attempted
Season	11, vs. Kansas (12/1/20)
Career	11, vs. Kansas (12/1/20)
3-Point Fi	eld Goals
Season	-
Career	_
3-Point Fi	eld Goals Attempted
Season	4, vs. Kansas (12/1/20)
Career	4, vs. Kansas (12/1/20)
Free Thro	ws
Season	5, RICHMOND (11/29/20)
Career	5, RICHMOND (11/29/20)
Free Thro	ws Attempted
Season	9, RICHMOND (11/29/20)
Career	9, RICHMOND (11/29/20)
Assists	
Season	4, MOREHEAD STATE (11/25/20)
Career	4, MOREHEAD STATE (11/25/20)
Steals	
Season	3, MOREHEAD STATE (11/25/20)
Career	3, MOREHEAD STATE (11/25/20)
Blocked S	hots

1, vs. Kansas (12/1/20)

1, vs. Kansas (12/1/20)

35, 2x, last vs. Kansas (12/1/20)

35, 2x, last vs. Kansas (12/1/20)

Season

Career

Career

Minutes Played

MISCELLANEOUS	2020-21	C
Dunks	1	11
Double-Figure		
Scoring Games	2	2
Double-Figure		
Rebounding Games	-	-
Games With		
Double-Double	-	-
Games Led UK		
in Scoring	-	-
Games Led UK		
in Rebounding	-	-
Games Led UK		
in Assists	2	2
Games Led UK		
in Steals	2	2
Games Led UK		
in Blocks	-	-
Games With		
3+ Assists	1	1
Games With		
3+ Blocks	-	-
Games With		
3+ Steals	1	1
Games With		
3+ Three-Pointers	-	-

- Tied for second on the team with an 11.0 scoring average
- Tied for teh team lead in assists and steals
- Solid all-around game with 12 points and a game-high four assists and a game-high three steals in his collegiate debut vs. Morehead State
- Naismith Trophy preseason watch list for national player of the year
- Preseason watch list for Jerry West Award, presented annually to the nation's best shooting guard by the Naismith Memorial Basketball Hall of Fame
- Consensus five-star prospect who is ranked as high as No. 8 in the final Rivals rankings
- Tabbed to the Sports Illustrated All-American Third Team, Naismith All-American Honorable Mention, New England Preparatory School Athletic Council AAA Player of the Year and a NEPSAC AAA First Team selection
- Chosen for the McDonald's All American Game, the Allen Iverson Roundball Classic and the Jordan Brand Classic
- Member of the Brewster Academy team that won the 2019 National Prep Championships and led his team back to the 2020 finals with a 34-3 record before the COVID-19 pandemic canceled the rest of the event
- Averaged 16.2 points per game to go along with 5.1 rebounds and 3.7 assists per game in the 2019 Nike Elite Youth Basketball League



#### **BIO BLAST**

Birthday: September 6

Parents: Osmine Clarke and Adrian

Major: Communication

Did you know ...

He played Caribbean pan as a kid

#### Few of his favorites ...

The Fast and Furious series are his favorite movies and macaroni and cheese is his favorite food

#### Favorite memory as a hooper ...

Winning the 2019 national championship with Brewster Academy

#### **Game-By-Game Statistics** Opponent Pct. 3FG-A Pct. Pct. Off-Def-Tot PF Date MOREHEAD STATE 11/25/20 31 5-9 .556 0-2 .000 2-5 .400 1-3-4 Δ 0 12 RICHMOND .500 1-5-6 11/29/20 35 5-10 0-2 .000 5-9 .556 1 0 1 15 12/1/20 .273 0-4 .000 0-0 .000 0 vs. Kansas 35 3-11 2-1-3 5 2 3 1

							Career	Statis	stics							
Year	GP-GS	Min-Avg	FG-FGA	Pct	3FG-FGA	Pct	FT-FTA	Pct	Off-Def-Tot-Avg	PF-FO	Ast	то	Blk	Stl	Pts	Avg
2020-21	3-3	101-33.7	13-30	.433	0-8	.000	7-14	.500	3-10-13-4.3	8-1	7	9	1	4	33	11.0
TOTAL	3-3	101-33.7	13-30	.433	0-8	.000	7-14	.500	3-10-13-4.3	8-1	7	9	1	Δ	33	11.0

## **DAVION MINTZ**

## Graduate Student | Guard | 6-3 | 196 lbs | Charlotte, N.C. | Creighton



#### @deemintzl

#### @ adavion

202	0-21 Season/Career Highs*
Points	
Season	12, vs. Kansas (12/1/20)
Career	21, vs. MARQUETTE (1/9/19)
Rebounds	5
Season	2, vs. Kansas (12/1/20)
Career	9, vs. VILLANOVA (2/24/18)
Field Goal	ls
Season	4, vs. Kansas (12/1/20)
Career	8, vs. MARQUETTE (1/9/19)
Field Goal	ls Attempted
Season	11, vs. Kansas (12/1/20)
Career	14, 2x, last at Villanova (2/6/19)
3-Point Fi	eld Goals
Season	2, 2x, last vs. Kansas (12/1/20)
Career	5, vs. MARQUETTE (1/9/19)
3-Point Fi	eld Goals Attempted
Season	5, vs. Kansas (12/1/20)
Career	8, vs. MARQUETTE (1/9/19)
Free Thro	ws
Season	4, MOREHEAD STATE (11/25/20)
Career	7, vs. MARQUETTE (1/21/17)
Free Thro	ws Attempted
Season	4, 2x, last vs. Kansas (12/1/20)
Career	10, vs. UCLA (11/20/17)
Assists	
Season	3, MOREHEAD STATE (11/25/20)
Career	8, vs. MARQUETTE (1/21/17)
Steals	
Season	2, vs. Kansas (12/1/20)
Career	6, at Marquette (3/3/19)
Blocked S	hots
Season	-

M		
MISCELLANEOUS	2020-21	
Dunks	1	8
Double-Figure		
Scoring Games	2	26
Double-Figure		
Rebounding Games	-	0
Games With		
Double-Double	-	0
Games Led UK		
in Scoring	1	2
Games Led UK		
in Rebounding	-	2
Games Led UK		
in Assists	1	22
Games Led UK		
in Steals	2	19
Games Led UK		
in Blocks	-	6
Games With		
3+ Assists	1	41
Games With		
3+ Blocks	-	0
Games With		
3+ Steals	-	3
Games With		
3+ Three-Pointers	-	5
*includes Creighton stat	istics	

2, vs. Loyola Chicago (3/19/19)

22, vs. Kansas (12/1/20)

45, at Villanova (2/6/19)

Career

Career

Minutes Played

- In his 100th collegiate game, led UK with 12 points, two assists and a pair of steals against Kansas
- Scored 10 points with a pair of 3-pointers against Morehead State in his first game as a Wildcat and first colllegiate game since 2018-19
- Graduate transfer who redshirted for Creighton's Big East champion team that finished 24-7 after battling ankle injuries throughout the season
- Missed all of last season with an injury at Creighton
- 2020 Big Blue Madness 3-point contest champion

12/1/20

vs. Kansas

22

4-11

.364

2-5

- Versatile guard who can play the point, off the ball, defend and shoot
- Most 185-pound bench lifts on the team with 14 reps
- Appeared in 97 career games with 79 starts at Creighton
  - In 2018-19, started all 35 games in the backcourt, averaging 9.7 points, 3.0 assists and 3.0 rebounds in 28.8 minutes per game
  - Ranked second on the team with 40 steals, third with 60 free throws made and fourth with 43 3-pointers made
  - Poured in a career-high 21 points and made 5 of 8 trifectas vs. No. 21 Marquette
  - As a sophomore, started all but one game at point guard and averaged 6.1 points,
     3.2 rebounds and a team-high 3.1 assists per game
  - Led the Big East and ranked 15th nationally in assist-to-turnover ratio and also led the Big East in assist-to-turnover ratio in league play only



#### **BIO BLAST**

Birthday: June 30

Parents: Sean and Sandy Mintz

**Major:** Graduate degree in kinesiology and health promotion

#### Why No. 10 ...

Because it means complete and is one of his favorite numbers

#### Furry friend ...

0

2-0-2

.500

Adopted a dog in 2020 and named her Kogi after Kobe and Gianna Bryant

#### What's playing pregame ...

Listens to Eric Thomas, a hip-hop motivational preacher, R&B, gospel

0

12

#### **Game-By-Game Statistics** Min Pct. Pct. Off-Def-Tot PF Opponent Date Pct. MOREHEAD STATE 11/25/20 17 2-4 .500 2-3 .667 4-4 1.000 0-1-1 0 10 RICHMOND 11/29/20 9 0-4 .000 0-2 .000 0-0 .000 1-0-1 0 0 0 1 0

.400

2-4

	Career Statistics															
Year	GP-GS	Min-Avg	FG-FGA	Pct	3FG-FGA	Pct	FT-FTA	Pct	Off-Def-Tot-Avg	PF-FO	Ast	ТО	Blk	Stl	Pts	Avg
2016-17	29-12	354-12.2	30-78	.385	9-25	.360	26-33	.788	1-31-32-1.1	35-0	52	34	4	15	95	3.3
2017-18	33-32	696-21.1	61-151	.404	19-54	.352	60-82	.732	8-96-104.32	44-1	102	36	3	14	201	6.1
2018-19	35-35	1009-28.8	119-286	.416	43-124	.347	60-83	.723	18-87-105-3.0	70-0	105	76	4	40	341	9.7
2020-21	3-0	48-16.0	6-19	.316	4-10	.400	6-8	.750	3-1-4-1.3	2-0	5	5	0	4	22	7.3
TOTAL	100-79	2107-21.1	216-534	.404	75-213	.352	152-206	.738	30-215-245-2.5	151-1	264	151	11	73	659	6.6

## DONTAIE ALLEN

R-Freshman | Guard | 6-6 | 198 lbs | Falmouth, Ky. | Pendleton County



#### @DontaieAllen11

## o adontaieallen11 atay.allen.3139

## 2020-21 SEASON/CAREER HIGHS

#### Points

Season 4, MOREHEAD STATE (11/25/20) 4, MOREHEAD STATE (11/25/20) Career

#### Rebounds

1, MOREHEAD STATE (11/25/20) Season Career 1, MOREHEAD STATE (11/25/20)

#### **Field Goals**

Season 1. 2x. last vs. Kansas (12/1/20) 1, 2x, last vs. Kansas (12/1/20) Career

#### Field Goals Attempted

Season 3, MOREHEAD STATE (11/25/20) 3, MOREHEAD STATE (11/25/20) Career

#### 3-Point Field Goals

1, 2x, last vs. Kansas (12/1/20) Season Career 1, 2x, last vs. Kansas (12/1/20)

#### 3-Point Field Goals Attempted

3, MOREHEAD STATE (11/25/20) Season 3, MOREHEAD STATE (11/25/20) Career

#### Free Throws

1, MOREHEAD STATE (11/25/20) Season Career 1, MOREHEAD STATE (11/25/20)

#### Free Throws Attempted

2. MOREHEAD STATE (11/25/20) Season 2, MOREHEAD STATE (11/25/20) Career

#### Assists

Season Career

#### Steals

Season Career

#### **Blocked Shots**

Season Career

#### Minutes Played

9. vs. Kansas (12/1/20) Season 9, vs. Kansas (12/1/20) Career

MISCELLANEOUS	2020-21	CAREER
Dunks	-	-
Double-Figure		
Scoring Games	-	-
Double-Figure		
Rebounding Games	-	-
Games With		
Double-Double	-	-
Games Led UK		
in Scoring	-	-
Games Led UK		
in Rebounding	-	-
Games Led UK		
in Assists	-	-
Games Led UK		
in Steals	-	-
Games Led UK		
in Blocks	-	-
Games With		
3+ Assists	-	-
Games With		
3+ Blocks	-	-
Games With		
3+ Steals	-	-
Games With		
3+ Three-Pointers	-	-

- Knocked down a 3-pointer and scored four points in his collegiate debut in a win over Morehead State
  - First action in any official game -- high school or college -- since December 2018
- Redshirted his freshman year after suffering a torn ACL in his left knee during his senior high school season, limiting his final year to just 13 games
- Made his debut in practice in at the beginning of January but did not play
- Top-100 prospect by Recruiting Services Consensus Index
- Became the first in-state signee for Kentucky since 2013
- 18th player in program history to earn Kentucky Mr. Basketball honors
- All-State First Team selection
- · Concluded high school career with 3,255 points, 11th all-time in state
  - · Also snared 1,228 career rebounds, the 22nd-best mark in state history
- Averaged 42.9 points and 14.2 boards per game during his senior season
  - Dropped 50 or more points in six of his first 12 games
- Averaged 31.8 points and 11.4 rebounds per game during his junior season
- Shot 59.1% from the floor and 39.6% from 3-point range
- · Great size and frame, including an 86.5-inch wingspan and a team-high hand width of 11.5 inches



#### **BIO BLAST**

Birthday: November 5

Parents: April and Tony Thomas

Major: Communication

#### Most prized possession ...

His shoe collection

#### Why No. 11 ...

Because it's his favorite number, No. 1, twice

His favorite tattoo is the one of him on his left shoulder sitting on a

				Ga	me-E	3y-Ga	me 5	tatis	tics							
Opponent	Date	GS	Min	FG-A	Pct.	3FG-A	Pct.	FT-A	Pct.	Off-Def-Tot	PF	Ast	то	Blk	Stl	Pt
MOREHEAD STATE	11/25/20		6	1-3	.333	1-3	.333	1-2	.500	1-0-1	1	0	1	0	0	4
RICHMOND	11/29/20					DNP - C	Coach's	decision								
vs. Kansas	12/1/20		9	1-2	.500	1-2	.500	0-0	.000	0-0-0	1	0	0	0	0	3

	Career Statistics															
Year	GP-GS	Min-Avg	FG-FGA	Pct	3FG-FGA	Pct	FT-FTA	Pct	Off-Def-Tot-Avg	PF-FO	Ast	то	Blk	Stl	Pts	Avg
2020-21	2-0	15-7.5	2-5	.400	2-5	.400	1-2	.500	1-0-1-0.5	2-0	0	1	0	0	7	3.5
TOTAL	2-0	15-7.5	2-5	.400	2-5	.400	1-2	.500	1-0-1-0.5	2-0	0	1	0	0	7	3.5

## KEION BROOKS JR.

Sophomore | Forward | 6-7 | 205 lbs | Fort Wayne, Ind. | La Lumiere





Assists

Season

Career

**Steals** Season

Career

Career

Season

Career

Blocked Shots Season -

Minutes Played

#### @KeionB\_12



202	O-21 Season/Career Highs
Points	
Season	-
Career	15, vs. FAIRLEIGH DICKINSON (12/7/19)
Rebounds	5
Season	-
Career	9, at Tennessee (2/8/20)
Field Goa	ls
Season	-
Career	6, vs. FAIRLEIGH DICKINSON (12/7/19)
Field Goa	ls Attempted
Season	-
Career	11, vs. FAIRLEIGH DICKINSON (12/7/19)
3-Point Fi	eld Goals
Season	-
Career	2, at Florida (3/7/20)
3-Point Fi	eld Goals Attempted
Season	-
Career	2, 6x, last at Florida (3/7/20)
Free Thro	ws
Season	-
Career	4, at Arkansas (1/28/20)
Free Thro	ws Attempted
Season	-
Career	6, 2x, last at Arkansas (1/28/20)

1, 6x, last vs. Ohio State (12/21/19)

2, 2x, last at Florida (3/7/20)

2, vs. Ohio State (12/21/19)

27, at Florida (3/7/20)

Dunks         -         9           Double-Figure         9         9           Scoring Games         -         5           Double-Figure         -         5
Scoring Games - 5
Double-Figure
Double Highlic
Rebounding Games - 0
Games With
Double-Double - 0
Games Led UK
in Scoring - 0
Games Led UK
in Rebounding - 2
Games Led UK
in Assists - 0
Games Led UK
in Steals - 2
Games Led UK
in Blocks - 2
Games With
3+ Assists - 0
Games With
3+ Blocks - 0
Games With
3+ Steals - 0
Games With
3+ Three-Pointers - 0

- Limited in the preseason with a leg injury and did not play in the first three games
  - Calipari on his status: "We gotta get Keion (Brooks Jr.) back here. Let's hope in the next two or three weeks he's back and then we can figure out what we do from there"
- Played in all 31 games with six starts and five double-figure scoring games in his freshman season
  - Played a career-high 27 minutes in the 18-point comeback at Florida, posting his fifth double-figure scoring game of the season with 10 points, including a career-high two 3-pointers
  - After coming up with a key defensive rebound, hit the game-clinching free throws in the final seconds vs. Ole Miss
  - · Grabbed a career-high nine rebounds in 26 minutes at Tennessee
  - Emerged as a spark in the games at Arkansas and vs. Georgia, posting 10 points and seven rebounds vs. the Razorbacks and eight points and five rebounds vs. the Bulldogs, igniting game-changing runs in both games
  - Scored a career-high 15 points to go along with five rebounds vs. Fairleigh Dickinson on 6-of-11 shooting in an efficient 16 minutes of action
  - Posted his first double-figure scoring game as a Wildcat against Eastern Kentucky with 11 points
- 85-inch wingspan

vs. Kansas

12/1/20

- Ranked the No. 24 overall player by the Recruiting Services Consensus Index
- Averaged 20.1 points and 7.5 rebounds per game for La Lumiere School, which appeared in the GEICO High School Nationals
  - In the semifinals of that tournament scored a team-high 20 points
- Underrated athlete who is considered to be one of the best dunkers on the team with a 37-inch vertical
- Tabbed the Wayne Area Player of the Year and Fort Wayne News Player of the Year



#### **BIO BLAST**

Birthday: August 7

Parents: Sarita and Keion Brooks Sr.

Major: Communication

#### Did you know ...

His father played basketball at Wright State and Keion wears No. 12 because that was his father's number as well

#### Get involved ...

Member of the 2020-21 NABC Player Development Coalition, the 2020-21 SEC Council on Racial Equality and Social Justice

# Opponent Date GS Min FG-A Pct. 3FG-A Pct. FT-A Pct. Off-Def-Tot PF Ast TO Blk Stl Pts MOREHEAD STATE 11/25/20 DNP - Left leg Injury RICHMOND 11/29/20 DNP - Left leg injury

DNP - Left leg injury

Game-By-Game Statistics

	Career Statistics															
Year	GP-GS	Min-Avg	FG-FGA	Pct	3FG-FGA	Pct	FT-FTA	Pct	Off-Def-Tot-Avg	PF-FO	Ast	то	Blk	Stl	Pts	Avg
2019-20	31-6	470-15.2	58-123	.472	5-19	.263	17-27	.630	31-68-99-3.2	46-0	6	25	13	11	138	4.5
2020-21																
TOTAL	31-6	470-15.2	58-123	.472	5-19	.263	17-27	.630	31-68-99-3.2	46-0	6	25	13	11	138	4.5

## RILEY WELCH

Senior | Guard | 6-0 | 185 lbs | Littleton, Colo. | College of the Desert





#### 2020-21 Season/Career Highs\* Points Season

Career 5, at Denver (11/12/17)

Rebounds

4, vs. UC RIVERSIDE (1/24/18) Career

Field Goals Season

Career 1, 4x, last at Hawaii (2/24/18)

Field Goals Attempted

Season

Career 3, at Hawaii (2/24/18)

3-Point Field Goals Season

Career 1, 2x, last vs. CHAPMAN (11/14/17)

3-Point Field Goals Attempted

Season

Career 1, 8x, last at Hawaii (2/24/18)

Free Throws

Season

2, 2x, last vs. UC RIVERSIDE (1/24/18) Career

Free Throws Attempted

Season

Career 2, 2x, last vs. UC RIVERSIDE (1/24/18)

Assists Season

Career

4, vs. CHAPMAN (11/14/17) Steals

Season

Career 1, 4x, last vs. LAMAR (11/24/19)

Blocked Shots Season

Career Minutes Played

1, MOREHEAD STATE (11/25/20) Season

14, vs. UC RIVERSIDE (1/24/18) Career

MISCELLANEOUS	2020-21	CAREER*
Dunks	-	-
Double-Figure		
Scoring Games	-	0
Double-Figure		
Rebounding Games	-	0
Games With		
Double-Double	-	0
Games Led UK		
in Scoring	-	0
Games Led UK		
in Rebounding	-	0
Games Led UK		
in Assists	-	2
Games Led UK		
in Steals	-	0
Games Led UK		
in Blocks	-	0
Games With		
3+ Assists	-	2
Games With		
3+ Blocks	-	0
Games With		
3+ Steals	-	0
Games With		
3+ Three-Pointers	-	0
*Division I statistics only		

- Walk-on
- Saw action vs. Morehead State in the last minute
- Participated in the 2020 SEC Career Tour
- Made four appearances with two steals in 2019-20
  - Made first appearance as a Wildcat in regular-season action vs. Eastern Kentucky and recorded a steal
- Saw action in 27 games a season ago at the College of the Desert
  - Averaged 8.2 points, 5.0 assists and 3.5 rebounds per game
  - Dished out a team-high 134 assists and sunk 31 shots from beyond the arc
  - Scored a career-high 29 points vs. San Jacinto on 9-of-11 shooting and 10 of 11 from the free-throw line
- Played at UC Irvine his freshman season, appearing in 27 games
  - Saw double-digit minutes four times
  - · Scored five points in his collegiate debut at Denver
- · Played for Chatfield High School to conclude his prep career
  - Won a league or county championship during all four years of his high school
  - 2016 Chauncey Billups regional champion
  - School reached the Colorado High School Activities Association Final Four in 2016
  - Two-time All-Conference performer
  - Academic All-State



#### **BIO BLAST**

Birthday: September 26

Parents: Jean and John Welch

Major: Liberal studies

Why No. 13 ...

Because it was Steve Nash's number

Most famous people he's hooped

Carmelo Anthony, Allen Iverson and Chris Paul

Basketball's in the blood ...

Father played basketball at UNLV and has served as a coach in the NBA for 15 years

#### **Game-By-Game Statistics** Min FG-A Off-Def-Tot PF Ast TO Blk Stl Pts Opponent Date Pct. 3FG-A Pct. Pct. MOREHEAD STATE 0 11/25/20 0-0 .000 0-0 .000 0-0 .000 0-0-0 0 0 0 RICHMOND 11/29/20 DNP - Coach's decision vs. Kansas 12/1/20 DNP - Coach's decision

	Career Statistics															
Year	GP-GS	Min-Avg	FG-FGA	Pct	3FG-FGA	Pct	FT-FTA	Pct	Off-Def-Tot-Avg	PF-FO	Ast	то	Blk	Stl	Pts	Avg
2017-18	27-0	143-5.8	4-13	.308	2-8	.250	4-5	.800	2-12-14-0.5	22-0	15	7	0	2	14	0.5
2019-20	4-0	3-0.8	0-1	.000	0-0	.000	0-0	.000	0-0-0-0.0	0-0	0	0	0	2	0	0.0
2020-21	1-0	1-1.0	0-0	.000	0-0	.000	0-0	.000	0-0-0-0.0	0-0	0	0	0	0	0	0.0
TOTAL	32-0	147-4.6	4-14	.286	2-8	.250	4-5	.800	2-12-14-0.5	22-0	15	7	0	4	14	0.5

## BRENNAN CANADA

Sophomore | Forward | 6-6 | 198 lbs | Mount Sterling, Ky. | George Rogers Clark

## @brennanc14

## @ @brennanc14

202	0-21 Season/Career Highs
Points	
Season	-
Career	-
Rebounds	
Season	-
Career	-
Field Goals	s
Season	-
Career	-
Field Goals	s Attempted
Season	-
Career	-
3-Point Fie	eld Goals
Season	-
Career	-
3-Point Fie	eld Goals Attempted
Season	-
Career	-
Free Throv	vs
Season	-
Career	-
Free Throv	vs Attempted
Season	-
Career	-
Assists	
Season	-
Career	-
Steals	
Season	-
Career	
Blocked Sh	iots
Season	-
Career	_

Rebounding Games Games With Double-Double

Games Led UK in Scoring Games Led UK in Rebounding Games Led UK in Assists Games Led UK in Steals Games Led UK in Blocks Games With 3+ Assists Games With 3+ Blocks Games With 3+ Steals Games With 3+ Three-Pointers 0

- Walk-on
- Saw action vs. Morehead State in the last minute
- Made four appearances in his first season
  - Made first appearance as a Wildcat in regular-season action vs. Eastern Kentucky
- Capped his high school career with 1,371 career points and 776 rebounds
  - Two-year captain
  - Named an All-10th Region First Team selection
  - Averaged 15.0 points and 9.5 rebounds per game as a senior
  - Had 13 double-doubles
  - Double-digit scorer over his final three seasons
  - Three-time All-District Team selection and a three-time All-District Tournament Team pick

**Game-By-Game Statistics** 

- Team claimed two District 40 titles
- 10th Region runners-up in 2019



Birthday: July 15

Parents: Melissa and Lynn Canada

Major: Communication

I'll be your hero ...

His definition of a hero is someone who you can rely on and follow

Fan of the Wildcats ...

Born in Lexington, Ky., and cheered for the Wildcats growing up. De'Aaron Fox is his favorite former Wildcat

Giving back ...

Participated in Big Brothers, Big

Blk Stl Pts 0 0

Block	ked Shots																	
Seas	on -																	
Care	er -				Opponent	Date	GS	Min	FG-A	Pct.	3FG-A	Pct.	FT-A	Pct.	Off-Def-Tot	PF	Ast	то
Minu	utes Played				MOREHEAD STATE	11/25/20		1	0-0	.000	0-0	.000	0-0	.000	0-0-0	0	0	0
Seas	on 1, N	лоreне <i>l</i>	AD STATE (1:	1/25/20)	RICHMOND	11/29/20					DNP - C	oach's c	lecision					
Care	er 1, 4	x, last vs	. MOREHEAI	D (11/25/20)	vs. Kansas	12/1/20					DNP - C	oach's d	lecision					
Mis	CELLANEOU	ıs	2020-21	CAREER														
Dunk	<b>KS</b>		-	0														
Doub	ole-Figure																	
Scori	ing Games		-	0														
Doub	ole-Figure																	

	Career Statistics															
Year	GP-GS	Min-Avg	FG-FGA	Pct	3FG-FGA	Pct	FT-FTA	Pct	Off-Def-Tot-Avg	PF-FO	Ast	то	Blk	Stl	Pts	Avg
2019-20	4-0	3-0.8	0-0	.000	0-0	.000	0-0	.000	0-0-0-0.0	0-0	0	1	0	0	0	0.0
2020-21	1-0	1-1.0	0-0	.000	0-0	.000	0-0	.000	0-0-0-0.0	0-0	0	0	0	0	0	0.0
TOTAL	5-0	4-0.8	0-0	.000	0-0	.000	0-0	.000	0-0-0-0.0	0-0	0	1	0	0	0	0.0

## ZAN **PAYNE**

R-Sophomore | G/F | 6-4 | 215 lbs | Lexington, Ky. | Lexington Catholic



## @young\_payne2321

#### 2020-21 Season/Career Highs Points Season Career Rebounds Season Career Field Goals Season Career Field Goals Attempted Season Career 3-Point Field Goals Season Career 3-Point Field Goals Attempted Season Career Free Throws Season Career Free Throws Attempted Season Career Assists Season Career Steals Season Career Blocked Shots Season Career Minutes Played 1, MOREHEAD STATE (11/25/20) Season 1, MOREHEAD STATE (11/25/20) Career

MISCELLANEOUS	2020-21	CAREER
Dunks	-	-
Double-Figure		
Scoring Games	-	-
Double-Figure		
Rebounding Games	-	-
Games With		
Double-Double	-	-
Games Led UK		
in Scoring	-	-
Games Led UK		
in Rebounding	-	-
Games Led UK		
in Assists	-	-
Games Led UK		
in Steals	-	-
Games Led UK		
in Blocks	-	-
Games With		
3+ Assists	-	-
Games With		
3+ Blocks	-	-
Games With		
3+ Steals	-	-
Games With		
3+ Three-Pointers	-	-

#### @ @alexander.payne23

- Made his collegiate debut with a minute of action against Morehead State
  - First action in any official game -- high school or college -- since February 2018
- Spent his first two seasons as Wildcat rehabbing his knee after suffering an injury during his senior season in high school. Took a medical redshirt in his first season
- Began practicing in early January for the first time in his college career
- A highly-productive player out of Lexington Catholic. Scored 1,282 career points, which ranks 14th all-time in program history
  - · Also collected 934 career rebounds, which ranks fourth all-time in school history
  - Three-year starter in high school
  - Averaged 19.3 points and 8.7 rebounds a game as a senior at Lexington Catholic



#### **BIO BLAST**

Birthday: June 29

Parents: Michelle and Kenny Payne

Major: Communication

#### Hitting the books ...

Two-time selection to the All-SEC Academic Team and a three-time Dean's List member

#### Gamer ...

Video game player, favorites are NBA2K and Fortnite

#### Greatest influence ...

His dad is his greatest influence on his life and in the game of basketball

#### **Game-By-Game Statistics** Off-Def-Tot PF Opponent Date Min FG-A Pct. Pct. Pct. Blk Stl MOREHEAD STATE 11/25/20 0-0 .000 0-0 .000 0-0 .000 0-0-0 0 RICHMOND 11/29/20 DNP - Coach's decision vs. Kansas 12/1/20 DNP - Coach's decision

	Career Statistics															
Year	GP-GS	Min-Avg	FG-FGA	Pct	3FG-FGA	Pct	FT-FTA	Pct	Off-Def-Tot-Avg	PF-FO	Ast	то	Blk	Stl	Pts	Avg
2020-21	1-0	1-1.0	0-0	.000	0-0	.000	0-0	.000	0-0-0-0.0	0-0	0	0	0	0	0	0.0
TOTAL	1-0	1-1.0	0-0	.000	0-0	.000	0-0	.000	0-0-0-0.0	0-0	0	0	0	0	0	0.0

#### CAM'RON FLETCHER

#### Freshman | Forward | 6-6 | 215 lbs | St. Louis | Vashon

#### @CamRonFletcer1

#### **acamron**



2020-21 SEASON/CAREER HIGHS

4, MOREHEAD STATE (11/25/20) Season 4, MOREHEAD STATE (11/25/20) Career

Field Goals Attempted

Season 5, MOREHEAD STATE (11/25/20) 5, MOREHEAD STATE (11/25/20) Career 3-Point Field Goals

Season

1, MOREHEAD STATE (11/25/20) 1, MOREHEAD STATE (11/25/20) Career 3-Point Field Goals Attempted

Season 2, vs. Kansas (12/1/20) Career 2, vs. Kansas (12/1/20)

Free Throws Season Career

Free Throws Attempted

Season Career Assists

Season 3, MOREHEAD STATE (11/25/20) 3, MOREHEAD STATE (11/25/20) Career

Steals

Season 2, vs. Kansas (12/1/20) Career 2, vs. Kansas (12/1/20)

**Blocked Shots** Season Career Minutes Played

17. MOREHEAD STATE (11/25/20) Season Career 17, MOREHEAD STATE (11/25/20)

MISCELLANEOUS	2020-21	CAREER
Dunks	-	-
Double-Figure		
Scoring Games	-	-
Double-Figure		
Rebounding Games	-	-
Games With		
Double-Double	-	-
Games Led UK		
in Scoring	-	-
Games Led UK		
in Rebounding	-	-
Games Led UK		
in Assists	-	-
Games Led UK		
in Steals	2	2
Games Led UK		
in Blocks	-	-
Games With		
3+ Assists	1	1
Games With		
3+ Blocks	-	-
Games With		
3+ Steals	-	-
Games With		
3+ Three-Pointers	-	-

- Logged his first career start vs. Richmond
- Did a little bit of everything for the Wildcats in his collegiate debut vs. Morehead State with nine points, five boards, three assists and a steal in an efficient 17 minutes
- · Gaining an early reputation as an energy and defensive X-factor
- Consensus four-star prospect who was ranked as high as No. 49 in the country by Rivals
- Averaged 20.6 points, 9.8 rebounds and 2.7 blocks per game to lead Vashon High School to the Missouri State High School Activities Association Class 4 state semifinals before postseason play was canceled
- Named the Missouri Basketball Coaches Association Class 4 Player of the Year and was a MBCAC CLASS 5 All-State Team selection
- Two-time state champion
- During the 2019 Nike Elite Youth Basketball League, averaged 11.8 points, 6.5 rebounds and 1.4 assists per game
- · Climbed the rankings after his surge in the Nike EYBL circuit and a standout performance at the NBPA Top 100 Camp in 2019



#### **BIO BLAST**

Birthday: July 10

Parents: Tamika Fletcher and Michael Henderson

Major: Undeclared/exploratory studies in agriculture

First flush ...

Dunked for the first time at age 13

Few of his favorites ...

Movie is Boyz n the Hood and favorite food is chicken

Best basketball memory ...

Winning the state championship

#### Game-By-Game Statistics Opponent Date GS Min FG-A Pct. 3FG-A Pct. FT-A Pct. Off-Def-Tot PF Ast Stl MOREHEAD STATE 11/25/20 17 4-5 .800 1-1 1.000 0-0 .000 1-4-5 3 0 0 1 RICHMOND 11/29/20 15 .667 .000 .000 2-4-6 vs. Kansas 12/1/20 13 0-2 .000 0-2 .000 0-0 .000 0-2-2 0 0 0 0 2

							Career :	Statis	tics							
Year	GP-GS	Min-Avg	FG-FGA	Pct	3FG-FGA	Pct	FT-FTA	Pct	Off-Def-Tot-Avg	PF-FO	Ast	то	Blk	Stl	Pts	Avg
2020-21	3-1	45-15.0	6-10	.600	1-3	.333	0-0	.000	3-10-13-4.3	7-0	3	2	0	4	13	4.3
TOTAL	3-1	45-15.0	6-10	.600	1-3	.333	0-0	.000	3-10-13-4.3	7-0	3	2	0	4	13	4.3

#### ISAIAH **JACKSON**

#### Freshman | Forward | 6-10 | 206 lbs | Pontiac, Mich. | Waterford Mott



#### **■** @IJackson22

#### @isaiahjackson22

5050	)-21 Season/Career Highs
Points	
Season	9, MOREHEAD STATE (11/25/20)
Career	9, MOREHEAD STATE (11/25/20)
Rebounds	
	14, RICHMOND (11/29/20)
Career	14, RICHMOND (11/29/20)
Field Goals	
Season	4, MOREHEAD STATE (11/25/20)
Career	4, MOREHEAD STATE (11/25/20)
Field Goals	Attempted
Season	8, RICHMOND (11/29/20)
Career	8, RICHMOND (11/29/20)
3-Point Fiel	d Goals
Season	-
Career	-
3-Point Fiel	d Goals Attempted
Season	1, 2x, last vs. Kansas (12/1/20)
Career	1, 2x, last vs. Kansas (12/1/20)
Free Throw	S
Season	2, RICHMOND (11/29/20)
Career	2, RICHMOND (11/29/20)
Free Throw	s Attempted
Season	5, RICHMOND (11/29/20)
	5, RICHMOND (11/29/20)
Assists	
Season	1, MOREHEAD STATE (11/25/20)
	1, MOREHEAD STATE (11/25/20)
Steals	
Season	-
Career	_
Blocked Sho	ots
Season	8, vs. Kansas (12/1/20)
	8, vs. Kansas (12/1/20)

MISCELLANEOUS	2020-21	CAREER
Dunks	1	1
Double-Figure		
Scoring Games	-	
Double-Figure		
Rebounding Games	2	2
Games With		
Double-Double	-	
Games Led UK		
in Scoring	-	
Games Led UK		
in Rebounding	2	2
Games Led UK		
in Assists	-	
Games Led UK		
in Steals	-	
Games Led UK		
in Blocks	3	3
Games With		
3+ Assists	-	
Games With		
3+ Blocks	1	1
Games With		
3+ Steals	-	-
Games With		
3+ Three-Pointers	-	-

30. vs. Kansas (12/1/20)

30, vs. Kansas (12/1/20)

Season <u>Career</u>

- Introduced himself to the country with seven points, 12 rebounds and eight blocks vs.

  Kansas
  - First UK player with eight or more blocks since Willie Cauley-Stein had nine against Boise State on Dec. 10, 2013, and the most ever by a Wildcat vs. an Associated Press top-10 opponent
- Despite tweaking his ankle vs. Morehead State, grabbed 14 rebounds and blocked two shots vs. Richmond
- Had an all-around game against Morehead State, posting nine points and four rebounds and led the team with a pair of blocks
- Leads the Wildcats with in rebounds per game (10.0) and blocks per game 42.0)
- Preseason watch list for Karl Malone Award, presented annually to the nation's best power forward by the Naismith Memorial Basketball Hall of Fame
- Considered a five-star prospect by Rivals, where he was ranked the No. 28 overall player in the class
- 2020 Big Blue Madness slam dunk contest champion
- Impressive athletic ability with an 86.5-inch wingspan and clocked the fastest 3/4-court sprint on the team at 3.21 seconds
- Averaged 19.7 points, 13.0 rebounds, 7.7 blocks, 3.3 assists and 2.1 steals per game for Waterford Mott his senior season
- Michigan All-State Division I (Associated Press) recipient and finalist for the Mr. Michigan Basketball award
- Three-time All-State selection and four-time defensive player of the year in his conference
- · Led his high school to two district and two league championships
- During the Nike Elite Youth Basketball League in 2019, averaged 11.0 points, 6.2 rebounds and 2.7 blocks per game
- Named to the Jordan Brand Classic



#### **BIO BLAST**

Birthday: January 10

**Parents:** DeUngela and Wesley Jackson

Juckson

**Major:** Undeclared/exploratory studies in agriculture

First flush and favorite memory ... Considers his favorite basketball memory to be his first dunk, which he did in the eighth grade at a basketball camp in Rochester, Michigan

UK bigs ..

Favorite Wildcats are Anthony Davis and Karl-Anthony Towns

#### **Game-By-Game Statistics**

Opponent I	Date	GS	Min	FG-A	Pct.	3FG-A	Pct.	FT-A	Pct.	Off-Def-Tot	PF	Ast	то	Blk	Stl	Pts
MOREHEAD STATE	11/25/20	*	17	4-5	.800	0-0	.000	1-2	.500	2-2-4	3	1	1	2	0	9
RICHMOND 1	11/29/20		25	2-8	.250	0-1	.000	2-5	.400	7-7-14	1	0	3	2	0	6
vs. Kansas	12/1/20	*	30	3-7	.429	0-1	.000	1-1	1.000	3-9-12	4	0	1	8	0	7

							Career :	Statis	tics							
Year	GP-GS	Min-Avg	FG-FGA	Pct	3FG-FGA	Pct	FT-FTA	Pct	Off-Def-Tot-Avg	PF-FO	Ast	то	Blk	Stl	Pts	Avg
2020-21	3-2	72-24.0	9-20	.450	0-2	.000	4-8	.500	12-18-30-10.0	8-0	1	5	12	0	22	7.3
TOTAL	3-2	72-24.0	9-20	.450	0-2	.000	4-8	.500	12-18-30-10.0	8-0	1	5	12	0	22	7.3

#### KAREEM WATKINS

Freshman | Guard | 5-8 | 145 lbs | Camden, N.J. | Kingsway Regional



#### @stink\_cvp



MISCELLANEOUS 2020-21 CAREER <u>Dunks</u> Double-Figure Scoring Games Double-Figure Rebounding Games Games With Double-Double Games Led UK in Scoring Games Led UK in Rebounding Games Led UK in Assists Games Led UK in Steals Games Led UK in Blocks Games With 3+ Assists Games With 3+ Blocks Games With 3+ Steals Games With 3+ Three-Pointers

- Walk-on
- Appeared in all 26 games for Kingsway Regional during his senior season
- Averaged 8.7 points per game and notched 11 double-figure scoring efforts
- Knocked down multiple 3-pointers in 12 games
- Scored a season-high 19 points on six made 3s with four assists against Woodstown
- Also posted 16 points, five rebounds and four assists at Clearview and recorded 15 points, six boards and five dimes vs. Cumberland
- Dished out four or more assists in 14 games
- Produced three or more steals in 10 games
- Helped advance Kingsway to the 2020 NJSIAA Group 4 Championship field of 64
- Stepson of Dajuan Wagner, John Calipari's first one-and-done player at Memphis



#### **BIO BLAST**

Birthday: February 3

Parents: Syreeta Brittingham and

Dajuan Wagner

Major: Finance

Hidden talent ...
Can juggle

Pregame playlist ...

Listens to NBA YoungBoy, Polo G and Lil Durk

Favorites ...

Favorite food is chicken and his favorite movie is Friday

# Opponent Date GS Min FG-A Pct. 3FG-A Pct. FT-A Pct. Off-Def-Tot PF Ast TO Blk Stl Pts MOREHEAD STATE 11/25/20 DNP - Coach's decision RICHMOND 11/29/20 DNP - Coach's decision vs. Kansas 12/1/20 DNP - Coach's decision

							Career	5tati	stics							
Year	GP-GS	Min-Avg	FG-FGA	Pct	3FG-FGA	Pct	FT-FTA	Pct	Off-Def-Tot-Avg	PF-FO	Ast	то	Blk	Stl	Pts	Avg
2020-21																

#### OLIVIER **SARR**

#### Senior | Forward | 7-0 | 237 lbs | Bordeaux, France | Wake Forest





**Blocked Shots** Season

Minutes Played

Career

Season Career

#### @sarr\_olivier

#### @ @olivier\_sarr

5050	D-21 SEASON/CAREER HIGHS*
Points	
Season	17, RICHMOND (11/29/20)
Career	30, vs. NOTRE DAME (2/20/20)
Rebounds	
Season	11, RICHMOND (11/29/20)
Career	17, vs. NOTRE DAME (2/20/20)
Field Goals	•
Season	5, RICHMOND (11/29/20)
Career	12, vs. NOTRE DAME (2/20/20)
Field Goals	Attempted
Season	13, RICHMOND (11/29/20)
Career	18, vs. Pittsburgh (3/10/20)
3-Point Fie	ld Goals
Season	-
Career	1, 11x, last at Duke (1/11/20)
3-Point Fie	ld Goals Attempted
Season	-
Career	3, 4x, last at Virginia (1/22/19)
Free Throw	vs
Season	7, RICHMOND (11/29/20)
Career	11, vs. DUKE (2/25/20)
Free Throw	vs Attempted
Season	11, RICHMOND (11/29/20)
Career	14, vs. DUKE (2/25/20)
Assists	
Season	1, 2x, last vs. Kansas (12/1/20)
Career	4, at Pittsburgh (1/4/20)
Steals	
Season	-
Career	4, vs. N. CAROLINA A&T (12/21/19)

2, 2x, last vs. Kansas (12/1/20)

5, at Charlotte (11/17/19)

38. RICHMOND (11/29/20)

38, RICHMOND (11/29/20)

MISCELLANEOUS	2020-21	CAREER*
Dunks	3	53
Double-Figure		
Scoring Games	1	28
Double-Figure		
Rebounding Games	1	15
Games With		
Double-Double	1	12
Games Led UK		
in Scoring	-	9
Games Led UK		
in Rebounding	-	29
Games Led UK		
in Assists	-	2
Games Led UK		
in Steals	-	8
Games Led UK		
in Blocks	1	40
Games With		
3+ Assists	-	5
Games With		
3+ Blocks	-	5
Games With		
3+ Steals	-	1
Games With		
3+ Three-Pointers	-	0
*includes Wake Forest st	atistics	

- Posted the first double-double of his UK career with 17 points and 11 rebounds in a career-high 38 minutes vs. Richmond
- Had eight points, three rebounds and a pair of blocks -- all in the second half -- in his UK debut vs. Morehead State
- Granted immediate eligibility to play for Kentucky this season after transferring from
- Considered one of the top graduate transfers in the offseason
- Preseason All-SEC Second Team selection by the coaches and the media
- Preseason watch list for Kareem Abdul-Jabbar Award, presented annually to the nation's best center by the Naismith Memorial Basketball Hall of Fame
- Top wingspan on the team at 87.5 inches
- All-Atlantic Coast Conference Third Team selection and runner-up for ACC Most Improved Player in 2019-20
- Appeared in 85 career games with 31 starts for Wake Forest
- Played in 30 games for Wake Forest last season with 15 starts
  - Averaged 13.7 points and 9.0 rebounds per game
  - · Led the team with 11 double-doubles and 33 blocks
  - Scored in double figures in 23 games
  - Two-time ACC Player of the Week, becoming the 12th different Demon Deacon to win it twice in a season
  - Ended the season with six straight games in double figures, including 20 points and 13 rebounds vs. Pittsburgh in the finale
  - Also tallied eight offensive rebounds in the game vs. Pitt, which tied a school ACC Tournament record
  - Set career highs of 30 points and 17 rebounds vs. Notre Dame to become the third Deacon in the past 50 years to have a 30-and-15 game against an ACC opponent



#### **BIO BLAST**

Birthday: February 20

Parents: Marie and Massar Sarr

Major: Communication

#### Renaissance Man ...

Hobbies include fishing, yoga, playing cards, reading, cooking

#### Hidden talent ...

Can play the clarinet

#### The Dream ...

Favorite basketball player is Hakeem

#### **Game-By-Game Statistics**

Opponent	Date	GS	Min	FG-A	Pct.	3FG-A	Pct.	FT-A	Pct.	Off-Def-Tot	PF	Ast	то	Blk	Stl	Pts
MOREHEAD STATE	11/25/20	*	21	4-6	.667	0-0	.000	0-0	.000	2-1-3	3	1	1	2	0	8
RICHMOND	11/29/20	*	38	5-13	.385	0-0	.000	7-11	.636	4-7-11	3	0	5	1	0	17
vs. Kansas	12/1/20	*	15	4-6	.667	0-0	.000	0-0	.000	2-4-6	4	1	0	2	0	8

	Career Statistics															
Year	GP-GS	Min-Avg	FG-FGA	Pct	3FG-FGA	Pct	FT-FTA	Pct	Off-Def-Tot-Avg	PF-FO	Ast	TO	Blk	Stl	Pts	Avg
2017-18	30-0	453-15.1	32-92	.348	6-24	.250	27-45	.600	30-59-89-3.0	76-2	11	32	21	10	97	3.2
2018-19	25-16	540-21.6	54-114	.474	4-16	.250	43-61	.705	58-79-137-5.5	72-2	12	37	25	10	155	6.2
2019-20	30-15	802-26.7	137-260	.527	1-7	.143	137-180	.761	80-190-270-9.0	94-4	28	47	35	12	412	13.7
2020-21	3-3	74-24.7	13-25	.520	0-0	.000	7-11	.636	8-12-20-6.7	10-0	2	6	5	0	33	11.0
TOTAL	88-34	1869-21.2	236-491	.481	11-47	.234	214-297	.721	176-340-516-5.9	252-6	53	122	86	32	697	11.0

#### LANCE WARE

#### Freshman | Forward | 6-9 | 223 lbs | Camden, N.J. | Camden



#### @lanceware12 @lance.ware

2020	-21 Season/Career Highs
Points	
Season	1, vs. Kansas (12/1/20)
Career	1, vs. Kansas (12/1/20)
Rebounds	
Season	5, MOREHEAD STATE (11/25/20)
Career	5, MOREHEAD STATE (11/25/20)
Field Goals	
Season	-
Career	-
Field Goals	Attempted
Season	-
Career	-
3-Point Field	d Goals
Season	-
Career	-
3-Point Field	d Goals Attempted
Season	-
Career	-
Free Throws	s
Season	1, vs. Kansas (12/1/20)

- 1, vs. Kansas (12/1/20)
- Free Throws Attempted
- 2, vs. Kansas (12/1/20) Season 2, vs. Kansas (12/1/20) Career
- Assists
- Season 1, vs. Kansas (12/1/20) 1, vs. Kansas (12/1/20) Career
- Steals Season
- 1, 2x, last vs. Kansas (12/1/20) Career **Blocked Shots**

1, 2x, last vs. Kansas (12/1/20)

- Season
- 2, MOREHEAD STATE (11/25/20) Career 2, MOREHEAD STATE (11/25/20) Minutes Played
- 19. MOREHEAD STATE (11/25/20) Season Career 19, MOREHEAD STATE (11/25/20)

MISCELLANEOUS	2020-21	CAREER
Dunks	-	-
Double-Figure		
Scoring Games	-	-
Double-Figure		
Rebounding Games	-	-
Games With		
Double-Double	-	-
Games Led UK		
in Scoring	-	-
Games Led UK		
in Rebounding	-	-
Games Led UK		
in Assists	-	-
Games Led UK		
in Steals	-	-
Games Led UK		
in Blocks	1	1
Games With		
3+ Assists	-	-
Games With		
3+ Blocks	-	-
Games With		
3+ Steals	-	-
Games With		
3+ Three-Pointers	_	_

- Grabbed five rebounds and blocked a team-high-tying two shots in his debut vs. More-
- Four-star prospect ranked as high as No. 36 in the class by Rivals
- · Physical forward with a prowess for rebounding
- 85-inch wingspan
- Led high school team to a 29-1 record his senior season
- Averaged 11.8 points, 7.9 rebounds, 1.3 assists, 1.4 steals and 1.3 blocks for a team that won its final 25 games
- Squad claimed the South Jersey, Group 2 championship and the No. 1 spot in the final NJ.com Top 50 rankings
- Named the NJ.com Player of the Year and was a NJ.com All-State First Team selection
- Averaged 11.4 points, 6.0 rebounds and 1.3 blocks per game during the Nike Elite Youth Basketball League in 2019
- Also performed well at the Peach Jam finals in 2019, averaging 14.4 points, 6.4 rebounds and 2.4 blocks per game
- Selected to the Allen Iverson Roundball Classic
- Began pursuing basketball as a future career after meeting and training with Louisville great Pervis Ellison in middle school



#### **BIO BLAST**

Birthday: February 8

Parents: Monique Ripka and

Stephen Ware

Major: Undeclared/exploratory studies in agriculture

Why No. 55 ...

Because it is unique

What's playing pregame ...

Favorite memory on the court ... Going 29-1 his final season of high

#### **Game-By-Game Statistics**

Opponent	Date	GS	Min	FG-A	Pct.	3FG-A	Pct.	FT-A	Pct.	Off-Def-Tot	PF	Ast	TO	Blk	Stl	Pts
MOREHEAD STATE	11/25/20		19	0-0	.000	0-0	.000	0-0	.000	0-5-5	3	0	0	2	1	0
RICHMOND	11/29/20		2	0-0	.000	0-0	.000	0-0	.000	0-0-0	3	0	1	0	0	0
vs. Kansas	12/1/20		10	0-0	.000	0-0	.000	1-2	.500	0-1-1	3	1	0	1	1	1

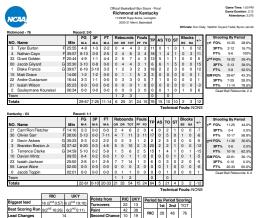
	Career Statistics															
Year	GP-GS	Min-Avg	FG-FGA	Pct	3FG-FGA	Pct	FT-FTA	Pct	Off-Def-Tot-Avg	PF-FO	Ast	то	Blk	Stl	Pts	Avg
2020-21	3-0	31-10.3	0-0	.000	0-0	.000	1-2	.500	0-6-6-2.0	9-0	1	1	3	2	1	0.3
TOTAL	3-0	31-10.3	0-0	.000	0-0	.000	1-2	.500	0-6-6-2.0	9-0	1	1	3	2	1	0.3

#### **BOX SCORES**

#### GAME ONE #10/9 KENTUCKY 81, MOREHEAD STATE 45

# | Morehard St. et Kentucky | Committee | C

#### GAME TWO RV/RV RICHMOND 76, #10/9 KENTUCKY 64



#### GAME THREE #7/5 KANSAS 65, #20/9 KENTUCKY 62

		Kansas at Kentucky Game Duration: 2:14																			
Me	244					12/0	1/20 E		s Life f	Fields	ouse,	Inda	napoli								
	-						521	ade Fa	rm Cha	umpion	ns Ch	assic							:k Adams, Douc		
Cansi	as - 65		Re	cord: 2-	4											Of	ncials	c Patri	ox Adams, Doug	parmore,	Jamie Li
				FG	3P	FT	Re	bou	nds	Fot	ıls	TP	AS	то	ST	Blo	cks	+/-	Shoot	ing By P	eriod
	Name		Min	M-A	M-A	M-A		DR		PF	FD		AS	-	-		ВА		1st FG%	11-35	31.4
10	Jalen Wilson	F	31:08	8-16	2-5	5-8	3	7	10	4	7	23	0	3	0	0	0	10	3PT%	2-10	20.0
33	David McCorn		19:21	1-9	0-0	5-6	2	3	5	1	6	7	0	2	0	0	3	-7	FT%	5-9	55.6
0	Marcus Garre	ntt G	34:51	4-11	0-1	0-0	1	4	5	2	0	8	1	3	1	0	3	7	2 <sup>nd</sup> FG%	9-32	28.1
2	Christian Brau	ın G	37:49	2-10	0-4	4-8	6	7	13	3	7	8	0	0	2	2	3	7	3PT%	3-11	27.3
	Ochai Agbaji		37:00	5-17	3-9	4-6	1	4	5	1	4	17	3	2	1	1	1	9	FT%	15-21	71.4
44	Mitch Lightfool	t .	02:26	0-0	0-0	0-0	0	0	0	0	0	0	0	0	0	0	0	-5	GM FG%	20-67	29.9
24	Bryce Thomps		09:04	0-2	0-1	0-0	0	0	0	3	0	0	0	0	0	0	1	-12	3PT%	5-21	23.8
13	Tristan Enarur	na	01:41	0-0	0-0	0-0	0	0	0	0	0	0	0	0	0	0	0	-2	FT%	20-30	66.7
3	Dajuan Harris		25:04	0-1	0-0	2-2	0	1	1	2	2	2	5	0	4	1	0	12	Dead	Ball Reb	ounds: 8
1	Tyon Grant-Fo	oster	01:36	0-1	0-1	0-0	1	0	1	0	0	0	0	0	0	0	1	-4			
Tear	n		•	•			5	2	7			0		1							
Tota	ıls			20-67	5-21	20-30	19	28	47	17	26	65	9	11	8	4	12	3			
			_					Te	chnic	cal F	oul	s:B	aun	1**2:	04C	oach	2 <sup>nd</sup> 1	9:45			
	ucky - 62		Re	cord: 1-		CT	D.							_		,,.			Shoot	na Pu D	orlod
Centu	ucky - 62 Name		Re	FG	3P	FT		bou	nds	For		s:Bi	AS	_	ST	,,.	cks	9:45 +/-	Shooti	ing By P	
Centu		in F	Min			FT M-A			nds	For	ıls			_	ST	Blo	cks BA			ing By P	45.2
NO.	Name Isaiah Jackso	ın F	Min 30:08	FG M-A	3P M-A	M-A 1-1	on 3	bou	nds TOT	For	uls ro	TP	AS	TO 1	ST 0	Blo ss	cks BA	4/- -4	1st FG%	14-31	45.2 14.3
NO.	Name		Min 30:08 13:56	FG M-A 3-7	3P M-A 0-1	M-A	on	pe pe	nds тот	For	als FD		AS 0	то	ST	Blo	cks BA	<b>4/-</b>	1*1 FG% 3PT% FT%	14-31	45.2 14.3 66.7
NO. 23 30	Name Isaiah Jackso Olivier Sarr	F G	Min 30:08 13:56 24:16	FG M-A 3-7 4-6	3P M-A 0-1 0-0	M-A 1-1 0-0	on 3	pr 9	nds TOT 12 6	For PF 4 4	als ro	<b>TP</b> 7 8	<b>AS</b> 0	TO 1 0	ST 0 0	Blo BS 8 2	BA 0	4/- -4 6	1#1 FG% 3PT%	14-31 1-7 6-9	45.2 14.3 66.7 26.7
NO. 23 30 2	Name Isaiah Jackso Olivier Sarr Devin Askew	on Jr. G	Min 30:08 13:56 24:16	FG M-A 3-7 4-6 1-5	3P M-A 0-1 0-0 0-2	M-A 1-1 0-0 5-6	3 2 1	pr 9 4	nds TOT 12 6 2	For 4 4 4	3 2 2	TP 7 8 7	0 1	TO 1 0 4	ST 0 0 1	Blo ss 8 2 0	ocks BA 0 0	4/- -4 6 6	1 <sup>81</sup> FG% 3PT% FT% 2 <sup>nd</sup> FG%	14-31 1-7 6-9 8-30 2-14	45.2 14.3 66.7 26.7 14.3
NO. 23 30 2 3	Name Isaiah Jackso Olivier Sarr Devin Askew Brandon Bosto	on Jr. G	Min 30:08 13:56 24:16 30:54	FG M-A 3-7 4-6 1-5 4-13	3P M-A 0-1 0-0 0-2 0-4	M-A 1-1 0-0 5-6 4-4	3 2 1	9 4 1 5	nds TOT 12 6 2 6	For 4 4 3 1	3 2 2 2	TP 7 8 7 12	0 1 1	TO 1 0 4 3	0 0 1	8 2 0	0 0 1	+/- -4 6 6 -9	1 <sup>81</sup> FG% 3PT% FT% 2 <sup>nd</sup> FG% 3PT%	14-31 1-7 6-9 8-30	45.2 14.3 66.7 26.7 14.3 81.8
NO. 23 30 2 3 5	Name Isaiah Jackso Olivier Sarr Devin Askew Brandon Bosto Terrence Clari	F G on Jr. G ke G	Min 30:08 13:56 24:16 30:54 34:56	FG M-A 3-7 4-6 1-5 4-13 3-11	3P M-A 0-1 0-0 0-2 0-4 0-4	M-A 1-1 0-0 5-6 4-4 0-0	3 2 1 1	9 4 1 5	nds TOT 12 6 2 6 3	For 4 4 4 3 1 5	als FD 3 2 2 2 0	TP 7 8 7 12 6	0 1 1 1 2	TO 1 0 4 3 3	0 0 1 1	8 2 0 0 1	0 0 1 1	4/- 6 6 -9	1 <sup>81</sup> FG% 3PT% FT% 2 <sup>rld</sup> FG% 3PT% FT%	14-31 1-7 6-9 8-30 2-14 9-11	eriod 45.2 14.3 66.7 26.7 14.3 81.8 36.1
NO. 23 30 2 3 5 10 21	Name Isaiah Jackso Olivier Sarr Devin Askew Brandon Bosto Terrence Clarl Davion Mintz	F G on Jr. G ke G	Min 30:08 13:56 24:16 30:54 34:56 22:48	FG M-A 3-7 4-6 1-5 4-13 3-11 4-11	3P M-A 0-1 0-0 0-2 0-4 0-4 2-5	M-A 1-1 0-0 5-6 4-4 0-0 2-4	OR 3 2 1 1 1 2	9 4 1 5 2	nds TOT 12 6 2 6 3 2	For 4 4 3 1 5 0	als FD 3 2 2 2 0 3	TP 7 8 7 12 6 12	0 1 1 1 2 2	TO 1 0 4 3 3	0 0 1 1 0 2	Blo 88 2 0 0 1	0 0 1 1 1	+/- -4 6 6 -9 -2	1 <sup>81</sup> FG% 3PT% FT% 2 <sup>rd</sup> FG% 3PT% FT% GM FG%	14-31 1-7 6-9 8-30 2-14 9-11 22-61	45.2 14.3 66.7 26.7 14.3 81.8 36.1 14.3
NO. 23 30 2 3 5 10 21	Name Isaiah Jackso Olivier Sarr Devin Askew Brandon Bosto Terrence Clari Davion Mintz Cam'Ron Fleti	F G on Jr. G ke G	Min 30:08 13:56 24:16 30:54 34:56 22:48 13:06	FG M-A 3-7 4-6 1-5 4-13 3-11 4-11 0-2	3P M-A 0-1 0-0 0-2 0-4 0-4 2-5 0-2	M-A 1-1 0-0 5-6 4-4 0-0 2-4 0-0	OR 3 2 1 1 1 2 0	9 4 1 5 2 0 2	nds TOT 12 6 2 6 3 2 2	For 4 4 3 1 5 0 3	3 2 2 2 0 3 0	7 8 7 12 6 12 0	0 1 1 2 2	TO 1 0 4 3 3 3	0 0 1 1 0 2	8 2 0 0 1 0 0 0	0 0 1 1 1 1 0	4/- 6 6 9 -2 0	1 <sup>81</sup> FG% 3PT% FT% 2 <sup>nd</sup> FG% 3PT% FT% GM FG% 3PT% FT%	14-31 1-7 6-9 8-30 2-14 9-11 22-61 3-21	45.2 14.3 66.7 26.7 14.3 81.8 36.1 14.3 75.0
NO. 23 30 2 3 5 10 21 55 11	Name Isaiah Jackso Olivier Sarr Devin Askew Brandon Bostc Terrence Clarl Davion Mintz Cam'Ron Flets Lance Ware	F G on Jr. G ke G	Min 30:08 13:56 24:16 30:54 34:56 22:48 13:06 09:53	FG M-A 3-7 4-6 1-5 4-13 3-11 4-11 0-2 0-0	3P M-A 0-1 0-0 0-2 0-4 0-4 2-5 0-2 0-0	M-A 1-1 0-0 5-6 4-4 0-0 2-4 0-0 1-2	OR 3 2 1 1 1 2 0 0	9 4 1 5 2 0 2	nds TOT 12 6 2 6 3 2 2 1	For 4 4 3 1 5 0 3 3	3 2 2 2 0 3 0 1	TP 7 8 7 12 6 12 0	0 1 1 2 2 0	TO 1 0 4 3 3 3 0	ST 0 0 1 1 0 2 2	8 2 0 0 1 0 0 1 1	0 0 1 1 1 1 0 0	4/- 6 6 9 2 0 2 0	1 <sup>81</sup> FG% 3PT% FT% 2 <sup>nd</sup> FG% 3PT% FT% GM FG% 3PT% FT%	14-31 1-7 6-9 8-30 2-14 9-11 22-61 3-21 15-20	45.2 14.3 66.7 26.7 14.3 81.8 36.1 14.3 75.0
NO. 23 30 2 3 5 10 21 55 11	Name Isaiah Jackso Olivier Sarr Devin Askew Brandon Bostr Terrence Clari Davion Mintz Cam'Ron Flett Lance Ware Dontaie Allen Jacob Toppin	F G on Jr. G ke G	Min 30:08 13:56 24:16 30:54 34:56 22:48 13:06 09:53 08:29	FG M-A 3-7 4-6 1-5 4-13 3-11 4-11 0-2 0-0 1-2	3P M-A 0-1 0-0 0-2 0-4 0-4 2-5 0-2 0-0 1-2	M-A 1-1 0-0 5-6 4-4 0-0 2-4 0-0 1-2 0-0	OR 3 2 1 1 1 2 0 0 0	9 4 1 5 2 0 2	nds TOT 12 6 2 6 3 2 2 1 0	For PF 4 4 3 1 5 0 3 1 1	3 2 2 2 0 3 0 1 0	7 8 7 12 6 12 0 1 3	0 1 1 1 2 2 0 1	TO 1 0 4 3 3 3 0	ST 0 0 1 1 0 2 2 1 0	Blo 88 2 0 0 1 1 0 0 1 1	0 0 1 1 1 1 0 0	4/- 6 6 9 -2 0 -2 0 -3	1 <sup>81</sup> FG% 3PT% FT% 2 <sup>nd</sup> FG% 3PT% FT% GM FG% 3PT% FT%	14-31 1-7 6-9 8-30 2-14 9-11 22-61 3-21 15-20	45.2 14.3 66.7 26.7 14.3 81.8 36.1 14.3 75.0
NO. 23 30 2 3 5 10 21 55 11 0	Name Isaiah Jackso Olivier Sarr Devin Askew Brandon Bost Terrence Clari Davion Mintz Cam'Ron Flet Lance Ware Dontaie Allen Jacob Toppin	F G on Jr. G ke G	Min 30:08 13:56 24:16 30:54 34:56 22:48 13:06 09:53 08:29	FG M-A 3-7 4-6 1-5 4-13 3-11 4-11 0-2 0-0 1-2 2-4	3P M-A 0-1 0-0 0-2 0-4 0-4 2-5 0-2 0-0 1-2 0-1	M-A 1-1 0-0 5-6 4-4 0-0 2-4 0-0 1-2 0-0	on 3 2 1 1 1 2 0 0 0 2 1	9 4 1 5 2 0 2 1 0	nds TOT 12 6 2 6 3 2 2 1 0 3	For pr 4 4 3 1 5 0 3 3 1 2	3 2 2 2 0 3 0 1 0 2	7 8 7 12 6 12 0 1 3 6	0 1 1 1 2 2 0 1	TO 1 0 4 3 3 3 0	ST 0 0 1 1 0 2 2 1 0	Blo 88 2 0 0 1 1 0 0 1 1	0 0 1 1 1 1 0 0	4/- 6 6 9 -2 0 -2 0 -3	1 <sup>81</sup> FG% 3PT% FT% 2 <sup>nd</sup> FG% 3PT% FT% GM FG% 3PT% FT%	14-31 1-7 6-9 8-30 2-14 9-11 22-61 3-21 15-20	45.2 14.3 66.7 26.7 14.3 81.8 36.1 14.3 75.0
NO. 23 30 2 3 5 10 21 55 11 0	Name Isaiah Jackso Olivier Sarr Devin Askew Brandon Bost Terrence Clari Davion Mintz Cam'Ron Flet Lance Ware Dontaie Allen Jacob Toppin	F G on Jr. G ke G	Min 30:08 13:56 24:16 30:54 34:56 22:48 13:06 09:53 08:29	FG M-A 3-7 4-6 1-5 4-13 3-11 4-11 0-2 0-0 1-2 2-4	3P M-A 0-1 0-0 0-2 0-4 0-4 2-5 0-2 0-0 1-2 0-1	M-A 1-1 0-0 5-6 4-4 0-0 2-4 0-0 1-2 0-0 2-3	on 3 2 1 1 1 2 0 0 0 2 1	9 4 1 5 2 0 2 1 0	nds TOT 12 6 2 6 3 2 2 1 0 3 6	For pr 4 4 3 1 5 0 3 3 1 2	3 2 2 2 0 3 0 1 0 2	TP 7 8 7 12 6 12 0 1 3 6 0	AS 0 1 1 1 2 2 0 1 0 0 0	TO 1 0 4 3 3 0 0 1 1 16	ST 0 0 1 1 0 2 2 1 0 0 0	Bio 88 2 0 0 1 1 0 0 1 0 0 0	0 0 1 1 1 1 0 0 0	+/4 6 6 -9 -2 0 -2 0 -3 -7	1 <sup>81</sup> FG% 3PT% FT% 2 <sup>nd</sup> FG% 3PT% FT% GM FG% 3PT% FT%	14-31 1-7 6-9 8-30 2-14 9-11 22-61 3-21 15-20	45.2 14.3 66.7 26.7 14.3 81.8 36.1 14.3 75.0
NO. 23 30 2 3 5 10 21 55 11 0	Name Isaiah Jackso Olivier Sarr Devin Askew Brandon Bost Terrence Clari Davion Mintz Cam'Ron Flet Lance Ware Dontaie Allen Jacob Toppin	F G on Jr. G ke G	Min 30:08 13:56 24:16 30:54 34:56 22:48 13:06 09:53 08:29	FG M-A 3-7 4-6 1-5 4-13 3-11 4-11 0-2 0-0 1-2 2-4 22-61	3P M-A 0-1 0-0 0-2 0-4 0-4 2-5 0-2 0-0 1-2 0-1	M-A 1-1 0-0 5-6 4-4 0-0 2-4 0-0 1-2 0-0 2-3	on 3 2 1 1 1 2 0 0 0 2 1 1 13	9 4 1 5 2 0 2 1 0	nds TOT 12 6 2 6 3 2 2 1 0 3 6 43	For pr 4 4 3 1 5 0 3 3 1 2	als FD 3 2 2 2 0 3 0 1 0 2	7 8 7 12 6 12 0 1 3 6 0 62	AS 0 1 1 1 2 2 0 1 0 0 0 8 Te	TO 1 0 4 3 3 0 0 1 1 16 cchn	0 0 1 1 0 2 2 1 0 0	8 2 0 0 1 0 0 1 1 0 0 1 12 Foul	0 0 0 1 1 1 1 0 0 0 0 4	+/4 6 6 -9 -2 0 -2 0 -3 -7	1 <sup>81</sup> FG% 3PT% FT% 2 <sup>nd</sup> FG% 3PT% FT% GM FG% 3PT% FT%	14-31 1-7 6-9 8-30 2-14 9-11 22-61 3-21 15-20	45.2 14.3 66.7 26.7 14.3 81.8 36.1 14.3 75.0
NO. 23 30 2 3 5 10 21 55 11 0 Tear	Name Isaiah Jackso Olivier Sarr Devin Askew Brandon Bost Terrence Clari Davion Mintz Cam'Ron Flet Lance Ware Dontaie Allen Jacob Toppin	F G on Jr. G ke G	Min 30:08 13:56 24:16 30:54 34:56 22:48 13:06 09:53 08:29 11:34	FG M-A 3-7 4-6 1-5 4-13 3-11 4-11 0-2 0-0 1-2 2-4	3P M-A 0-1 0-0 0-2 0-4 0-4 2-5 0-2 0-0 1-2 0-1	M-A 1-1 0-0 5-6 4-4 0-0 2-4 0-0 1-2 0-0 2-3	on 3 2 1 1 1 2 0 0 0 2 1 1 13	9 4 1 5 2 0 2 1 0 1 5 30	nds TOT 12 6 2 6 3 2 2 1 0 3 6 43	For pr 4 4 3 1 5 0 3 3 1 2 26	als FD 3 2 2 2 0 3 0 1 0 2	7 8 7 12 6 12 0 1 3 6 0 62	AS 0 1 1 1 2 2 0 1 0 0 0 8 Te	1 0 4 3 3 3 0 0 0 1 1 16 echn	0 0 1 1 0 2 2 1 0 0	8 2 0 0 1 0 0 1 0 0 Foul	0 0 0 1 1 1 1 0 0 0 0 4	+/4 6 6 -9 -2 0 -2 0 -3 -7	1 <sup>81</sup> FG% 3PT% FT% 2 <sup>nd</sup> FG% 3PT% FT% GM FG% 3PT% FT%	14-31 1-7 6-9 8-30 2-14 9-11 22-61 3-21 15-20	45.2 14.3 66.7 26.7 14.3 81.8 36.1 14.3 75.0
NO. 23 30 2 3 5 10 21 55 11 0 Tear Tota	Name Is siah Jackso Olivier Sarr Devin Askew Brandon Bost Terrence Clarl Davion Mintz Cam'Ron Flet Lance Ware Dontaie Allen Jacob Toppin n Is	F G on Jr. G ke G cher	Min 30:08 13:56 24:16 30:54 34:56 22:48 13:06 09:53 08:29 11:34	FG M-A 3-7 4-6 1-5 4-13 3-11 4-11 0-2 0-0 1-2 2-4 22-61	3P M-A 0-1 0-0 0-2 0-4 0-4 2-5 0-2 0-0 1-2 0-1	M-A 1-1 0-0 5-6 4-4 0-0 2-4 0-0 1-2 0-0 2-3 15-20 ts from	on 3 2 1 1 1 2 0 0 0 2 1 1 13	9 4 1 5 2 0 2 1 5 30	nds TOT 12 6 2 6 3 2 2 1 0 3 6 43	For pr 4 4 3 1 5 0 3 3 1 2 26 EN	2 2 2 0 3 0 1 0 2 Pe	7 8 7 12 6 12 0 1 3 6 0 62	AS 0 1 1 1 2 2 0 1 0 0 0 8 Te	TO 1 0 4 3 3 0 0 1 1 16 echn Peri	0 0 1 1 0 2 2 1 0 0 0	8 2 0 0 1 0 0 0 1 12 Foul	0 0 1 1 1 1 0 0 0 0 0 4 4 s::N	+/4 6 6 -9 -2 0 -2 0 -3 -7	1 <sup>81</sup> FG% 3PT% FT% 2 <sup>nd</sup> FG% 3PT% FT% GM FG% 3PT% FT%	14-31 1-7 6-9 8-30 2-14 9-11 22-61 3-21 15-20	45.2 14.3 66.7 26.7 14.3 81.8 36.1 14.3 75.0
NO. 23 30 2 3 5 10 21 555 11 0 Tear Tota	Name Is siah Jackso Olivier Sarr Devin Askew Brandon Bost Terrence Clarl Davion Mintz Cam'Ron Flet Lance Ware Dontaie Allen Jacob Toppin n Is	F G G G G G G G G G G G G G G G G G G G	Min 30:08 13:56 24:16 30:54 34:56 22:48 13:06 09:53 08:29 11:34 KE 13 (1 <sup>st</sup>	FG M-A 3-7 4-6 1-5 4-13 3-11 4-11 0-2 0-0 1-2 2-4 22-61	3P M-A 0-1 0-0 0-2 0-4 0-4 2-5 0-2 0-0 1-2 0-1 3-21 Point Turn Paint	M-A 1-1 0-0 5-6 4-4 0-0 2-4 0-0 1-2 0-0 2-3 15-20 ts from	0R 3 2 1 1 1 2 0 0 0 0 2 1 1 13	9 4 1 5 2 0 2 1 0 1 5 30	nds 12 6 2 6 3 2 2 1 0 3 6 43	For pr 4 4 4 3 1 5 0 3 3 1 2 26 EN 8	2 2 2 0 3 0 1 0 2 Pe	7 8 7 12 6 12 0 1 3 6 0 62	AS 0 1 1 1 2 2 0 1 0 0 0 8 Te	TO 1 0 4 3 3 0 0 1 1 16 echn Peri	0 0 1 1 0 2 2 1 0 0	8 2 0 0 1 0 0 1 0 0 Foul	0 0 1 1 1 1 0 0 0 0 0 4 4 s::N	+/4 6 6 -9 -2 0 -2 0 -3 -7	1 <sup>81</sup> FG% 3PT% FT% 2 <sup>nd</sup> FG% 3PT% FT% GM FG% 3PT% FT%	14-31 1-7 6-9 8-30 2-14 9-11 22-61 3-21 15-20	45.2 14.3 66.7 26.7 14.3 81.8 36.1 14.3 75.0
NO. 23 30 2 3 5 10 21 55 11 0 Tear Tota	Name Isaiah Jackso Olivier Sarr Devin Askew Brandon Bosto Terrence Clart Davion Mirat Cam'Ron Flet Lance Ware Jacob Toppin Isaiah Isaia	F G G G G G G G G G G G G G G G G G G G	Min 30:08 13:56 24:16 30:54 34:56 22:48 13:08 109:53 08:29 11:34 KE 13 (1 <sup>st</sup> )	FG MA 3-7 4-6 1-5 4-13 3-11 4-11 0-2 2-61 22-61 N 6:12 10:59	3P M-A 0-1 0-0 0-2 0-4 0-4 2-5 0-2 0-0 1-2 0-1 3-21 Point Turn Paint Seco	M-A 1-1 0-0 5-6 4-4 0-0 2-4 0-0 1-2 0-0 2-3 15-20 ts from overs	0R 3 2 1 1 1 2 0 0 0 0 2 1 1 13	9 4 1 5 2 0 2 1 0 1 5 30	nds 107 12 6 3 2 2 1 0 3 6 43	For pr 4 4 4 3 1 5 0 3 3 1 2 26 EN 8 30	3 2 2 2 0 3 0 1 0 2 15	7 8 7 12 6 12 0 1 3 6 0 62	AS 0 1 1 1 2 2 0 1 0 0 0 8 Te	TO  1 0 4 3 3 0 0 0 1 1 16 schn	0 0 1 1 0 2 2 1 0 0 0	8 2 0 0 1 0 0 0 1 12 Foul	0 0 1 1 1 0 0 0 0 4 s::N	+/4 6 6 -9 -2 0 -2 0 -3 -7	1 <sup>81</sup> FG% 3PT% FT% 2 <sup>nd</sup> FG% 3PT% FT% GM FG% 3PT% FT%	14-31 1-7 6-9 8-30 2-14 9-11 22-61 3-21 15-20	45.2 14.3 66.7 26.7 14.3 81.8 36.1 14.3 75.0

GAME FOUR KENTUCKY vs. GEORGIA TECH

| Period by Period Scoring | 1st | 2nd | TOT | MOR | 26 | 19 | 45 | UKY | 45 | 36 | 81 |

| Points from | MOR UKY | Turnovers | 7 | 20 | Paint | 26 | 32 | Second Chance | 4 | 18 | Earth | 16 | Bench | 22 | 25 | Paint | 25 | 25 | |

**GAME FIVE** 

**GAME SIX** 

GAME SEVEN GAME EIGHT GAME NINE



#### THE STAT CREW SYSTEM #20/9 Kentucky Combined Team Statistics (as of Dec 02, 2020) All games

RECORD:	OVERALL	HOME	AWAY	NEUTRAL
ALL GAMES	1-2	1-1	0-0	0-1
CONFERENCE	0-0	0-0	0-0	0-0
NON-CONFERENCE	1-2	1-1	0-0	0-1

					Tota		3-Poi	nt	F-Thr	OW		Rebou	ınds									
##	Player	gp-gs	min	avg	fg-fga	fg%	3fg-fga	3fg%	ft-fta	ft%	off	def	tot	avg	pf	dq	а	to	blk	stl	pts	avg
03	Brandon Boston Jr.	3-3	102	34.0	19-47	.404	0-11	.000	9-11	.818	8	15	23	7.7	6	0	4	7	0	3	47	15.7
30	Olivier Sarr	3-3	74	24.7	13-25	.520	0-0	.000	7-11	.636	8	12	20	6.7	10	0	2	6	5	0	33	11.0
05	Terrence Clarke	3-3	101	33.7	13-30	.433	0-8	.000	7-14	.500	3	10	13	4.3	8	1	7	9	1	4	33	11.0
23	Isaiah Jackson	3-2	72	24.0	9-20	.450	0-2	.000	4-8	.500	12	18	30	10.0	8	0	1	5	12	0	22	7.3
10	Davion Mintz	3-0	48	16.0	6-19	.316	4-10	.400	6-8	.750	3	1	4	1.3	2	0	5	5	0	4	22	7.3
02	Devin Askew	3-3	87	29.0	6-17	.353	2-7	.286	7-8	.875	1	7	8	2.7	5	0	7	11	0	1	21	7.0
21	Cam'Ron Fletcher	3-1	45	15.0	6-10	.600	1-3	.333	0-0	.000	3	10	13	4.3	7	0	3	2	0	4	13	4.3
11	Dontaie Allen	2-0	15	7.5	2-5	.400	2-5	.400	1-2	.500	1	0	1	0.5	2	0	0	1	0	0	7	3.5
00	Jacob Toppin	3-0	22	7.3	3-8	.375	0-1	.000	2-3	.667	2	4	6	2.0	2	0	1	4	0	1	8	2.7
55	Lance Ware	3-0	31	10.3	0-0	.000	0-0	.000	1-2	.500	0	6	6	2.0	9	0	1	1	3	2	1	0.3
20	Zan Payne	1-0	1	1.0	0-0	.000	0-0	.000	0-0	.000	0	0	0	0.0	0	0	0	0	0	0	0	0.0
13	Riley Welch	1-0	1	1.0	0-0	.000	0-0	.000	0-0	.000	0	0	0	0.0	0	0	0	0	0	0	0	0.0
14	Brennan Canada	1-0	1	1.0	0-0	.000	0-0	.000	0-0	.000	0	0	0	0.0	0	0	0	0	0	0	0	0.0
	Team										4	6	10					1				
	Total	3	600		77-181	.425	9-47	.191	44-67	.657	45	89	134	44.7	59	1	31	52	21	19	207	69.0
	Opponents	3	600		66-184	.359	15-67	.224	39-60	.650	36	67	103	34.3	58	1	31	41	7	23	186	62.0

TEAM STATISTICS	UK	OPP
SCORING	207	186
Points per game	69.0	62.0
Scoring margin	+7.0	-
FIELD GOALS-ATT	77-181	66-184
Field goal pct	.425	.359
3 POINT FG-ATT	9-47	15-67
3-point FG pct	.191	.224
3-pt FG made per game	3.0	5.0
FREE THROWS-ATT	44-67	39-60
Free throw pct	.657	.650
F-Throws made per game	14.7	13.0
REBOUNDS	134	103
Rebounds per game	44.7	34.3
Rebounding margin	+10.3	-
ASSISTS	31	31
Assists per game	10.3	10.3
TURNOVERS	52	41
Turnovers per game	17.3	13.7
Turnover margin	-3.7	-
Assist/turnover ratio	0.6	8.0
STEALS	19	23
Steals per game	6.3	7.7
BLOCKS	21	7
Blocks per game	7.0	2.3
ATTENDANCE	6150	0
Home games-Avg/Game	2-3075	0-0
Neutral site-Avg/Game	-	1-0

Score by Periods	1st	2nd	Totals
#20/9 Kentucky	112	95	207
Opponents	83	103	186

	Date	Opponent		Score	Att.
1	11/25/20	MOREHEAD STATE	W	81-45	3075
1	11/29/20	RV/RV RICHMOND	L	64-76	3075
2	12/1/20	vs #7/5 Kansas	L	62-65	0

<sup>\* =</sup> Conference game

<sup>1 =</sup> Bluegrass Showcase (Rupp Arena | Lexington, Ky.) 2 = Champions Classic (Bankers Life Fieldhouse | Indianapolis)

THE STAT CREW SYSTEM
#20/9 Kentucky Team Game-by-Game Comparison (as of Dec 02, 2020)
All games

Opponent	1st	2nd	Score	Mar	Total FG	FG Pct	3-Pointers	3FG Pct	Free Throws	FT Pct	Rebounds	Assist	T/Over	Block	Steal	Fouls
MOREHEAD STATE	45/26	36/19	81-45	+36	33-59/17-50	.559/.340	6-16/3-21	.375/.143	9-14/8-16	.643/.500	37/25 +12	18/7	15/20	6/1	8/5	18/18
RV/RV RICHMOND	32/28	32/48	64-76	(12)	22-61/29-67	.361/.433	0-10/7-25	.000/.280	20-33/11-14	.606/.786	54/31 +23	5/15	21/10	3/2	4/10	15/24
#7/5 Kansas	35/29	27/36	62-65	(3)	22-61/20-67	.361/.299	3-21/5-21	.143/.238	15-20/20-30	.750/.667	43/47 (4)	8/9	16/11	12/4	7/8	26/16

Note: Game totals are displayed in the format TEAM/OPPONENT for each category

## THE STAT CREW SYSTEM #20/9 Kentucky Player High/Low Analysis (as of Dec 02, 2020) All games

#### #20/9 Kentucky - INDIVIDUAL GAME HIGHS

Points	20		Brandon Boston Jr. vs RV/RV Richmond (11/29/20)
	17		Olivier Sarr vs RV/RV Richmond (11/29/20)
	15		Terrence Clarke vs RV/RV Richmond (11/29/20)
	15		Brandon Boston Jr. vs Morehead State (11/25/20)
	12		Brandon Boston Jr. vs #7/5 Kansas (12/1/20)
	12		Davion Mintz vs #7/5 Kansas (12/1/20)
	12		Terrence Clarke vs Morehead State (11/25/20)
	12		Devin Askew vs Morehead State (11/25/20)
Field Goals Made	8		Brandon Boston Jr. vs RV/RV Richmond (11/29/20)
Tiola Coale Maas	7		Brandon Boston Jr. vs Morehead State (11/25/20)
Field Goal Att.	20		Brandon Boston Jr. vs RV/RV Richmond (11/29/20)
. 1014 004.7 111.	14		Brandon Boston Jr. vs Morehead State (11/25/20)
FG Pct (min 5 made)	.556	(5-9)	Terrence Clarke vs Morehead State (11/25/20)
TO TOC (IIIII O IIIIddo)	.556	(5-9)	Devin Askew vs Morehead State (11/25/20)
3-Point FG Made	2	(0 /)	Davion Mintz vs #7/5 Kansas (12/1/20)
3 T OIRET O Wade	2		Davion Mintz vs Morehead State (11/25/20)
	2		Devin Askew vs Morehead State (11/25/20)
3-Point FG Att.	5		Davion Mintz vs #7/5 Kansas (12/1/20)
J-1 OIIILT O All.	4		Brandon Boston Jr. vs #7/5 Kansas (12/1/20)
	4		Terrence Clarke vs #7/5 Kansas (12/1/20)
	4		Brandon Boston Jr. vs Morehead State (11/25/20)
3-Pt FG Pct (min 2 made)	.667	(2-3)	Davion Mintz vs Morehead State (11/25/20)
3-F ( I G F C (IIIII 2 IIIaue)	.667	(2-3)	Devin Askew vs Morehead State (11/25/20)
Free Throws Made	.007	(2-3)	·
riee iiiiows waue	-		Olivier Sarr vs RV/RV Richmond (11/29/20)
	5 5		Devin Askew vs #7/5 Kansas (12/1/20)
From Throw Att			Terrence Clarke vs RV/RV Richmond (11/29/20)
Free Throw Att.	11 9		Olivier Sarr vs RV/RV Richmond (11/29/20)
ET Dot (min 2 made)		(4.4)	Terrence Clarke vs RV/RV Richmond (11/29/20)
FT Pct (min 3 made)	1.000	(4-4)	Brandon Boston Jr. vs #7/5 Kansas (12/1/20)
Dohoundo	1.000	(4-4)	Davion Mintz vs Morehead State (11/25/20)
Rebounds	14 12		Isaiah Jackson vs RV/RV Richmond (11/29/20)
Accieto			Isaiah Jackson vs #7/5 Kansas (12/1/20)
Assists	4		Terrence Clarke vs Morehead State (11/25/20)
Ctools	4		Devin Askew vs Morehead State (11/25/20)
Steals	3		Terrence Clarke vs Morehead State (11/25/20)
	2		Cam'Ron Fletcher vs #7/5 Kansas (12/1/20)
Displand Chata	2		Davion Mintz vs #7/5 Kansas (12/1/20)
Blocked Shots	8		Isaiah Jackson vs #7/5 Kansas (12/1/20)
	2		Olivier Sarr vs #7/5 Kansas (12/1/20)
	2		Isaiah Jackson vs RV/RV Richmond (11/29/20)
	2		Olivier Sarr vs Morehead State (11/25/20)
	2		Isaiah Jackson vs Morehead State (11/25/20)
Turnavora	2		Lance Ware vs Morehead State (11/25/20)
Turnovers	5		Olivier Sarr vs RV/RV Richmond (11/29/20)
	4		Devin Askew vs #7/5 Kansas (12/1/20)
	4		Terrence Clarke vs RV/RV Richmond (11/29/20)
Fouls	4		Devin Askew vs Morehead State (11/25/20)
Fouls	5		Terrence Clarke vs #7/5 Kansas (12/1/20)
	4		Olivier Sarr vs #7/5 Kansas (12/1/20)
Minutos	4		Isaiah Jackson vs #7/5 Kansas (12/1/20)
Minutes	38		Olivier Sarr vs RV/RV Richmond (11/29/20)
	38		Brandon Boston Jr. vs RV/RV Richmond (11/29/20)
	36		Devin Askew vs RV/RV Richmond (11/29/20)

35 Terrence Clarke vs #7/5 Kansas (12/1/20)

35 Terrence Clarke vs RV/RV Richmond (11/29/20)

### THE STAT CREW SYSTEM #20/9 Kentucky Opponent High/Low Analysis (as of Dec 02, 2020) All games

#### OPPONENT INDIVIDUAL GAME HIGHS

Points	23		Jalen Wilson vs #7/5 Kansas (12/1/20)
	18		Nathan Cayo vs RV/RV Richmond (11/29/20)
	18		Blake Francis vs RV/RV Richmond (11/29/20)
	17		Ochai Agbaji vs #7/5 Kansas (12/1/20)
	13		Grant Golden vs RV/RV Richmond (11/29/20)
Field Goals Made	8		Jalen Wilson vs #7/5 Kansas (12/1/20)
	8		Nathan Cayo vs RV/RV Richmond (11/29/20)
Field Goal Att.	19		Blake Francis vs RV/RV Richmond (11/29/20)
	17		Ochai Agbaji vs #7/5 Kansas (12/1/20)
FG Pct (min 5 made)	.833	(5-6)	Johni Broome vs Morehead State (11/25/20)
	.615	(8-13)	Nathan Cayo vs RV/RV Richmond (11/29/20)
3-Point FG Made	3		Ochai Agbaji vs #7/5 Kansas (12/1/20)
	3		Blake Francis vs RV/RV Richmond (11/29/20)
3-Point FG Att.	10		Blake Francis vs RV/RV Richmond (11/29/20)
	9		Ochai Agbaji vs #7/5 Kansas (12/1/20)
3-Pt FG Pct (min 2 made)	.400	(2-5)	Jalen Wilson vs #7/5 Kansas (12/1/20)
	.333	(3-9)	Ochai Agbaji vs #7/5 Kansas (12/1/20)
Free Throws Made	5		Jalen Wilson vs #7/5 Kansas (12/1/20)
	5		David McCormack vs #7/5 Kansas (12/1/20)
Free Throw Att.	8		Jalen Wilson vs #7/5 Kansas (12/1/20)
	8		Christian Braun vs #7/5 Kansas (12/1/20)
FT Pct (min 3 made)	1.000	(4-4)	Grant Golden vs RV/RV Richmond (11/29/20)
	1.000	(4-4)	James Baker vs Morehead State (11/25/20)
	1.000	(3-3)	Blake Francis vs RV/RV Richmond (11/29/20)
Rebounds	13		Christian Braun vs #7/5 Kansas (12/1/20)
	10		Jalen Wilson vs #7/5 Kansas (12/1/20)
Assists	6		Jacob Gilyard vs RV/RV Richmond (11/29/20)
	5		Dajuan Harris vs #7/5 Kansas (12/1/20)
	5		Grant Golden vs RV/RV Richmond (11/29/20)
Steals	5		Jacob Gilyard vs RV/RV Richmond (11/29/20)
	4		Dajuan Harris vs #7/5 Kansas (12/1/20)
Blocked Shots	2		Christian Braun vs #7/5 Kansas (12/1/20)
	1		Ochai Agbaji vs #7/5 Kansas (12/1/20)
	1		Dajuan Harris vs #7/5 Kansas (12/1/20)
	1		Tyler Burton vs RV/RV Richmond (11/29/20)
	1		Souleymane Koureissi vs RV/RV Richmond (11/29/20)
	1		James Baker vs Morehead State (11/25/20)
Turnovers	5		Ta'lon Cooper vs Morehead State (11/25/20)
	4		Nathan Cayo vs RV/RV Richmond (11/29/20)
Fouls	5		Matt Grace vs RV/RV Richmond (11/29/20)
	4		Jalen Wilson vs #7/5 Kansas (12/1/20)
	4		Grant Golden vs RV/RV Richmond (11/29/20)

#### THE STAT CREW SYSTEM

#20/9 Kentucky Season Box - Average per 40 Minutes (as of Dec 02, 2020) All games

##	Player	min	fgm	fga	pct	3fgm	3fga	pct	ftm	fta	pct	oreb	dreb	treb	pf	а	to	blk	stl	pts
03	Brandon Boston Jr.	40	7.5	18.4	.404	0.0	4.3	.000	3.5	4.3	.818	3.1	5.9	9.0	2.4	1.6	2.7	0.0	1.2	18.4
11	Dontaie Allen	40	5.3	13.3	.400	5.3	13.3	.400	2.7	5.3	.500	2.7	0.0	2.7	5.3	0.0	2.7	0.0	0.0	18.7
02	Devin Askew	40	2.8	7.8	.353	0.9	3.2	.286	3.2	3.7	.875	0.5	3.2	3.7	2.3	3.2	5.1	0.0	0.5	9.7
14	Brennan Canada	40	0.0	0.0	.000	0.0	0.0	.000	0.0	0.0	.000	0.0	0.0	0.0	0.0	0.0	0.0	0.0	0.0	0.0
05	Terrence Clarke	40	5.1	11.9	.433	0.0	3.2	.000	2.8	5.5	.500	1.2	4.0	5.1	3.2	2.8	3.6	0.4	1.6	13.1
21	Cam'Ron Fletcher	40	5.3	8.9	.600	0.9	2.7	.333	0.0	0.0	.000	2.7	8.9	11.6	6.2	2.7	1.8	0.0	3.6	11.6
23	Isaiah Jackson	40	5.0	11.1	.450	0.0	1.1	.000	2.2	4.4	.500	6.7	10.0	16.7	4.4	0.6	2.8	6.7	0.0	12.2
10	Davion Mintz	40	5.0	15.8	.316	3.3	8.3	.400	5.0	6.7	.750	2.5	0.8	3.3	1.7	4.2	4.2	0.0	3.3	18.3
20	Zan Payne	40	0.0	0.0	.000	0.0	0.0	.000	0.0	0.0	.000	0.0	0.0	0.0	0.0	0.0	0.0	0.0	0.0	0.0
30	Olivier Sarr	40	7.0	13.5	.520	0.0	0.0	.000	3.8	5.9	.636	4.3	6.5	10.8	5.4	1.1	3.2	2.7	0.0	17.8
00	Jacob Toppin	40	5.5	14.5	.375	0.0	1.8	.000	3.6	5.5	.667	3.6	7.3	10.9	3.6	1.8	7.3	0.0	1.8	14.5
55	Lance Ware	40	0.0	0.0	.000	0.0	0.0	.000	1.3	2.6	.500	0.0	7.7	7.7	11.6	1.3	1.3	3.9	2.6	1.3
13	Riley Welch	40	0.0	0.0	.000	0.0	0.0	.000	0.0	0.0	.000	0.0	0.0	0.0	0.0	0.0	0.0	0.0	0.0	0.0
	Total	40	25.7	60.3	.425	3.0	15.7	.191	14.7	22.3	.657	15.0	29.7	44.7	19.7	10.3	17.3	7.0	6.3	69.0
	Opponents	40	22.0	61.3	.359	5.0	22.3	.224	13.0	20.0	.650	12.0	22.3	34.3	19.3	10.3	13.7	2.3	7.7	62.0

Note: All statistics are pro-rated based on an average per 40-minute game.

#### THE STAT CREW SYSTEM #20/9 Kentucky Other Metrics (as of Dec 02, 2020) All games

##	Player	Min	AST%	EFG%	TS%	Usg%	DRB%	ORB%	TRB%
03	Brandon Boston Jr.	102	8.6	.404	.453	26.4	14.1	8.4	11.4
11	Dontaie Allen	15	0.0	.600	.595	21.0	0.0	7.1	3.4
02	Devin Askew	87	14.0	.412	.512	16.6	7.7	1.2	4.7
14	Brennan Canada	1	0.0	.000	.000	0.0	0.0	0.0	0.0
05	Terrence Clarke	101	13.5	.433	.456	20.4	9.5	3.2	6.5
21	Cam'Ron Fletcher	45	13.1	.650	.650	12.2	21.3	7.1	14.6
23	Isaiah Jackson	72	2.7	.450	.468	18.1	24.0	17.9	21.1
10	Davion Mintz	48	20.2	.421	.488	26.2	2.0	6.7	4.2
20	Zan Payne	1	0.0	.000	.000	0.0	0.0	0.0	0.0
30	Olivier Sarr	74	5.8	.520	.553	22.1	15.6	11.6	13.7
00	Jacob Toppin	22	9.0	.375	.429	27.7	17.5	9.7	13.8
55	Lance Ware	31	5.0	.000	.568	2.8	18.6	0.0	9.8
13	Riley Welch	1	0.0	.000	.000	0.0	0.0	0.0	0.0

Estimated possessions: 218.6 Team offensive rating (ORtg): 94.7 Team defensive rating (DRtg): 85.1

AST% - An estimate of the pct of teammate field goals assisted while on the floor

EFG% - Effective FG% (adjusts to include additional points from 3FGs)

TS% - True Shooting% (takes into account field goals, 3-point field goals, and free throws

Usg% - An estimate of the pct of team plays used while on the floor

DRB% - An estimate of the pct of available defensive rebounds grabbed while on the floor

ORB% - An estimate of the pct of available offensive rebounds grabbed while on the floor

TRB% - An estimate of the pct of all available rebounds grabbed while on the floor

ORtg - Offensive rating - points scored per 100 possessions

DRtg - Defensive rating - points allowed per 100 possessions

#### THE STAT CREW SYSTEM Plus/Minus Statistics

#### **Cumulative Totals**

Player	Minutes	PF	PA	+/-	+-/40	G	+-/Gm
Olivier Sarr	73:38	133	108	+25	+13.58	3	+8.33
Davion Mintz	49:47	93	78	+15	+12.05	3	+5.00
Devin Askew	86:02	140	121	+19	+8.83	3	+6.33
Isaiah Jackson	64:31	112	98	+14	+8.68	3	+4.67
Lance Ware	29:20	49	44	+5	+6.82	3	+1.67
Terrence Clarke	100:17	184	168	+16	+6.38	3	+5.33
Brandon Boston Jr.	100:43	168	155	+13	+5.16	3	+4.33
Jacob Toppin	22:06	36	34	+2	+3.62	3	+0.67
Brennan Canada	0:34	0	0	+0	+0.00	1	+0.00
Riley Welch	1:21	0	0	+0	+0.00	1	+0.00
Cam'Ron Fletcher	51:40	92	92	+0	+0.00	3	+0.00
Zan Payne	0:34	0	0	+0	+0.00	1	+0.00
Dontaie Allen	13:03	28	32	-4	-12.26	2	-2.00

Total +/-: +105