



SCHEDULE/RESULTS

FE	BRUARY	
19	at North Carolina	Canceled
20 21	at North Carolina	Canceled
21	at North Carolina	Canceled
23	MIAMI (OHIO)	W, 5-1
26 27	MILWAUKEE	4 p.m.
27	MILWAUKEE	1 p.m.
28	MILWAUKEE	1 p.m.

MA	RCH	
2	EASTERN KENTUCKY	4 p.m.
3	EVANSVILLE	4 p.m.
5	BALL STATE	4 p.m.
6	BALL STATE	1 p.m.
2 3 5 6 7 9	BALL STATE	1 p.m.
	WESTERN KENTUCKY	4 p.m.
12	GEORGIA STATE	4 p.m.
13	GEORGIA STATE	1 p.m.
14	GEORGIA STATE	1 p.m.
16	MURRAY STATE	4 p.m.
19	MISSOURI*	6:30 p.m.
20	MISSOURI*	2 p.m.
21	MISSOURI*	Noon
23	BUTLER	6:30 p.m.
26	at Auburn*	7 p.m.

7 p.m.

2 p.m.

6:30 p.m.

ADDII

at Auburn*

at Auburn*

BELLARMINE

ΜΔΥ

at Tennessee*	1 p.m.
FLORIDA*	7 p.m.
FLORIDA*	6:30 p.m.
FLORIDA*	2 p.m.
MOREHEAD STATE	6:30 p.m.
SOUTH CAROLINA*	6:30 p.m.
SOUTH CAROLINA*	2 p.m.
SOUTH CAROLINA*	1 p.m.
TENNESSEE TECH	6:30 p.m.
at Vanderbilt*	7:30 p.m.
at Vanderbilt*	7:30 p.m.
at Vanderbilt*	3 p.m.
SEC Tournament	•
	FLORIDA* FLORIDA* FLORIDA* FLORIDA* MOREHEAD STATE SOUTH CAROLINA* SOUTH CAROLINA* SOUTH CAROLINA* TENNESSEE TECH at Vanderbilt* at Vanderbilt*

All times EST; *SEC game +Baseball America; ~D1Baseball; %Coaches Poll; !Perfect Game



AT THE BALLPARK

KENTUCKY vs MILWAUKEE FEB. 26-28 • 4 PM ET / 1 PM / 1 PM KENTUCKY PROUD PARK • LEXINGTON



KENTUCKY WILDCATS

2021 Record:	1-0
Coach:	NICK MINGIONE
OVERALL RECORD:	115-80 (.590) - 5TH YEAR
ат UK :	SAME

MILWAUKEE PANTHERS

2021 RECORD:	0-0
Coach:	Scott Doffek
OVERALL RECORD:	371-367-1 (.503) - 15TH YEAR
AT M ILWAUKEE:	SAME

DATE/TIME: FRI., FEB. 26 (4 PM ET) / SAT., FEB. 27 (1 PM) / SUN., FEB. 28 (1 PM)

LOCATION (FACILITY): LEXINGTON, KY. (KENTUCKY PROUD PARK)

ALL-TIME SERIES: KENTUCKY LEADS 3-0

LAST MEETING: KENTUCKY SWEPT THREE-GAME SERIES IN MARCH 2007

RADIO: UK SPORTS NETWORK (98.5 FM LEXINGTON); UKATHLETICS.COM

TV/Online: SECN+

I V/ONLINE.	CINT								
PROBABLE PITCHING ROTATIONS									
FRIDAY UK - COLE STUPP (So., RHP) MKE - JACK MAHONEY (JR., LHP)	W-L 1-1 0-3	ERA 7.63 8.20	G/G 6/2 4/4	5 IP 15.1 18.2	H 20 24	R 15 18	ER 13 17	BB 5 12	50 17 22
SATURDAY UK - ZACK LEE (SO., RHP) MKE - MIKE EDWARDS (JR., RHP)	W-L 1-1 0-4	ERA 9.35 10.06	G/G 6/1 4/4	8.2 17.0	H 14 29	R 9 20	ER 9 19	BB 3 8	50 9 14
SUNDAY UK - TBA MKE - TBA (*2020 STATS)	W-L	ERA	G/G	S IP	Н	R	ER	BB	50

WORKIN' FOR THE WEEKEND: UK WELCOMES MILWAUKEE

- Kentucky opened the 2021 season with a bang, smacking three home runs in the first inning on the way to a 5-1 victory at Kentucky Proud Park. It was the seventh straight win for the Cats dating to 2020.
- Sophomore OF **John Rhodes** was named 2020 National co-Freshman of the Year by Collegiate Baseball after ranking second nationally in doubles with 10 and fifth in the SEC in batting (.426). He has been named a 2021 preseason All-American by multiple publications.
- Junior INF/OF **Austin Schultz** has proven to be a stick of dynamite for the Cats. He has reached base safely streaks of 27 and 22 games in his short career. He has reached safely in 57 of 61 career games. In 2020, he ranked second in the SEC and ninth nationally in total bases (46).
- Senior 1B **T.J. Collett** ranks ninth among all active D-I players in career home runs (27), having cranked a two-run shot in his first at bat of the 2021 season.
- UK is one of just two SEC teams to average at least 7.0 runs/game three of last four seasons.
- The UK pitching staff has struck out at least eight hitters in 15 consecutive games (13 with 10 or more).
- The 2021 schedule, not surprisingly, is challenging. UK has 29 games scheduled against opponents who are ranked in one of the major preseason Top 25 polls, including 27 of 30 SEC games.
- The Ryan Report: Newcomers **Ryan Hagenow** and **Ryan Ritter** each are considered one of the top players to arrive on a D-I campus this season. Hagenow, a freshman pitcher, is the second-highest rated prep recruit to arrive at UK behind Alex Meyer (2008 class). Ritter, a sophomore infielder from John A. Logan College, was ranked by D1 Baseball as the top junior college transfer for 2021.
- UK is still without its full roster, as numerous players remain out due to health and safety protocols.





2021 ROSTER

	NUMERICAL ROSTER						
No.	Name	Pos.	B/T	Ht.	Wt.	CI.	Hometown/Previous School
1	John Rhodes	OF	R/R	6-0	200	SO	Soddy Daisy, Tenn./Chattanooga Christian HS
2	Austin Schultz	IF/OF	R/R	5-9	200	JR	Adams, Neb./Norris HS
4	Zeke Lewis	IF	S/R	5-9	160	G-SR	Atlanta, Ga./Mays HS
5	T.J. Collett	1B	L/R	6-1	220	G-SR	Terre Haute, Ind./Terre Haute North Vigo HS
6	Reuben Church	IF	R/R	6-2	230	FR	Maryville, Tenn./Maryville HS
7	Drew Grace	IF	R/R	6-0	185	SO	Pottsville, Pa./Blue Mountain HS
8	Kirk Liebert	OF/C	L/R	6-0	190	JR	Owensboro, Ky./Wabash Valley CC
9	Alonzo Rubalcaba	С	R/R	6-0	200	JR	Fairfield, Calif./UCSB/Santa Barbara City College
10	Jack Hicks	IF	L/R	6-2	190	FR	Raleigh, N.C./Leesville Road HS
11	Trip Lockhart	RHP	R/R	6-3	195	SR	Lexington, Ky./Lexington Catholic HS
12	Chase Estep	IF	L/R	6-0	200	SO	Corbin, Ky./Corbin HS
13	Brendan Hord	С	R/R	5-10	210	SO	Lexington, Ky./Paul Dunbar HS
16	Cole Stupp	RHP	R/R	6-4	205	SO	Milton, Ga./Milton HS
19	Nolan McCarthy	UTIL	R/R	6-0	195	FR	Kalamazoo, Mich./Portage Northern HS
20	Braxton Cottongame	LHP	L/L	6-3	205	JR	Hazard, Ky./Perry County Central HS
21	Wyatt Hudepohl	RHP	R/R	6-4	220	FR	Mason, Ohio/St. Xavier HS
22	Dillon Marsh	LHP	L/L	6-1	220	JR	Elizabethtown, Pa./Lancaster Catholic HS
23	Houston King	OF	L/L	5-11	175	FR	Cabot, Ark./Cabot HS
24	Ryan Hagenow	RHP	R/R	6-5	220	FR	Knoxville, Tenn./Farragut HS
25	Coltyn Kessler	С	L/R	6-2	220	SR	High Ridge, Mo./Rockwood Summit HS
26	Jacob Plastiak	IF	S/R	6-3	215	JR	Chicago, III./Wichita State/Wabash Valley CC
28	Oraj Anu	OF	S/R	6-1	235	SR	Orlando, Fla./Wallace-Dothan CC
30	Jaren Shelby	OF	R/R	5-11	205	G-SR	Lexington, Ky./State College of Florida
31	Alex Degen	RHP	R/R	6-8	210	JR	Readington Township, N.J./Hunterdon Central HS
33	Trae Harmon	1B/DH	R/R	6-4	245	JR	Somerset, Ky./Somerset HS
34	Sean Harney	RHP	R/R	6-0	190	SR	Natick, Mass./Massachusetts
35	Cole Daniels	LHP	L/L	6-1	230	JR	Ann Arbor, Mich./Saline HS
36	Ron Cole	RHP	R/R	6-2	215	SO	Neptune City, N.J./Neptune HS
37	Cam Hill	OF	L/R	5-10	185	JR	Georgetown, Ky./Scott County HS
38	Jimmy Ramsey	RHP	L/R	6-9	255	SR	Tonka Bay, Minn./Minnetonka HS
39	Hunter Rigsby	RHP	R/R	6-4	235	JR	Mount Vernon, Ky./Rockcastle County HS
40	Zach Kammin	RHP	R/R	6-3	195	G-SR	Woodstock, III./Coe College
41	Evan Byers*	LHP	L/L	5-11	180	FR	Nicholasville, Ky./Lexington Christian Academy
44	Devin Burkes	С	R/R	6-3	205	FR	Ocala, Fla./Villages Charter HS
45	Holt Jones	RHP	R/R	6-8	235	SR	Santa Monica, Calif./Clemson
46	Seth Logue	RHP	R/R	6-1	185	FR	Mason, Ohio/Archbishop Moeller HS
47	Ryan Ritter	IF	R/R	6-2	190	SO	Tinley Park, III./John A. Logan College
48	Zack Lee	RHP	R/R	6-4	200	SO	Effingham, III./Effingham HS
49	Austin Strickland	RHP	R/R	6-2	210	FR	Winchester, Ohio/Archbishop Moeller HS
50	Mason Hazelwood	LHP	L/L	6-5	225	SR	Salvisa, Ky./Mercer County HS
51	Chase Bryan	OF	R/R	6-0	215	JR	White Hall, Ark./Seminole State College
54	Daniel Harper	RHP	R/R	6-4	230	SR	Fairway, Kan./Bishop Miege HS
55	Tyler Burchett	RHP	R/R	6-5	235	JR	Airville, Pa./Red Lion Area HS

	ALPHABETI	CAL
28	Oraj Anu	OF
51	Chase Bryan	OF
55	Tyler Burchett	RHP
44	Devin Burkes	С
41	Evan Byers	LHP
36	Ron Cole	RHP
5 20	T.J. Collett	1B
6	Braxton Cottongame Reuben Church	LHP IF
35	Cole Daniels	LHP
31	Alex Degen	RHP
12	Chase Estep	IF
7	Drew Grace	ïF
24	Ryan Hagenow	 RHP
33	Trae Harmon	1B/DH
34	Sean Harney	RHP
54	Daniel Harper	RHP
50	Mason Hazelwood	LHP
10	Jack Hicks	IF
37	Cam Hill	OF C
13	Brendan Hord	C
21	Wyatt Hudepohl	RHP
45	Holt Jones	RHP
40	Zach Kammin	RHP C
25 23	Coltyn Kessler Houston King	OF
48	Zack Lee	RHP
4	Zeke Lewis	IF
8	Kirk Liebert	OF/C
11	Trip Lockhart	RHP
46	Seth Logue	RHP
22	Dillon Marsh	LHP
19	Nolan McCarthy	UTIL
26	Jacob Plastiak	IF
38	Jimmy Ramsey	RHP
1	John Rhodes	OF
39	Hunter Rigsby	RHP
47	Ryan Ritter	IF
9	Alonzo Rubalcaba	C
2 30	Austin Schultz	IF/OF
30	Jaren Shelby	OF

COACHING STAFF

Assistant Coach/Pitching: Dan Roszel, #15 (North Florida, 2000)
Assistant Coach/Recruiting Coordinator: Will Coacin, #17 (Mississin

Assistant Coach/Recruiting Coordinator: Will Coggin, #17 (Mississippi State, 2010)

Volunteer Assistant Coach: Todd Guilliams, #29 (Eastern Kentucky, 1988) **Director of Operations:** Brock Doud

PRONUNCIATION GUIDE

Austin Strickland

Cole Stupp

RHP RHP

Oraj AnuO-raj Uh-new
Collett Caw-LET Degen Deeg-in
Estep E-step
Guilliams
Hagenow Hey-guń-now Hudepohl Hugh-duh-pole
Jaren Jare-in
Kammin Kuh-mean
Liebert Lee-bert
Logue Low-guh Mingione Min-G-own
Plaštiak Plass-T-ack
Rubalcaba
ZekeZeek

49

16







2021 RADIQ/TV SPOT CHART



JOHN RHODES



AUSTIN SCHULTZ



ZEKE LEWIS



T.J. COLLETT



REUBEN CHURCH



DREW GRACE



KIRK LIEBERT



ALONZO RUBALCABA



JACK HICKS



TRIP LOCKHART



CHASE ESTEP



BRENDAN HORD



COLE STUPP



NOLAN McCarthy



BRAXTON COTTONGAME



WYATT HUDEPOHL



DILLON MARSH



HOUSTON KING



RYAN HAGENOW



COLTYN KESSLER



JACOB PLASTIAK



ORAJ ANU



JAREN SHELBY



ALEX DEGEN



TRAE HARMON



SEAN HARNEY



COLE DANIELS



RON COLE







HUNTER RIGSBY



ZACH KAMMIN



EVAN BYERS



DEVIN BURKES



HOLT JONES



SETH LOGUE



RYAN RITTER



ZACK LEE



AUSTIN STRICKLAND



MASON HAZELWOOD



CHASE BRYAN



DANIEL HARPER



TYLER BURCHETT



NICK MINGIONE



DAN ROSZEL





TODD GUILLIAMS ASSISTANT COACH







2021 QUICK FACTS

University of Kentucky	2021 Outlook
Location: Lexington, Ky.	Lettermen Returning/Lost
Founded:	Redshirts Eligible
Enrollment:	Starters Returning/Lost8 (6 positional, 2 pitchers) / 6 (5 positional, 1 pitcher)
Nickname:Wildcats	Newcomers
Colors: Blue (PMS 286) and White	
Conference: Southeastern (Eastern Division)	Top Returning Position Players (2020 stats, 17-game season)
President:	OF Oraj Anu (Sr.)
Faculty Representative:Joseph L. Fink	1B T.J. Collett (Sr.)
(Philadelphia College of Pharmacy and Science, 1970)	OF John Rhodes (So.)
	IF/OF Austin Schultz (Jr.) 393, 20 R, 5 2B, 5 HR, 20 RBI, 5 SB, 1.233 OPS
Coaching Staff	
Head Coach: Nick Mingione (Embry-Riddle, 2000)	Top Returning Pitchers (2020 stats)
Career Record:	LHP Mason Hazelwood (Sr.) 2-1, 1.64, 4 GS, 22.0 IP, 12 H, 27 K
Record at UK:	RHP Jimmy Ramsey (Sr.) 2-2, 3.26, 4 GS, 19.1 IP, 19 H, 20 K
Best Time to Call:	RHP Alex Degen (Jr.) 0-0, 2.51, 5 G (1 GS), 14.1 IP, 10 H, 19 K, 1 SV
Assistant Coach:	LHP Cole Daniels (Jr.) 2-0, 1.80, 7 G, 10.0 IP, 4 H, 11 K
Assistant Coach: Will Coggin, 2nd season (Mississippi State, 2010)	
Volunteer Assistant Coach: . Todd Guilliams, 5th season (E. Kentucky, 1988)	Key Players Lost (2020 stats)
Director of Operations:	RHP Carson Coleman* (R-Jr.) 0-0, 3.18, 5 G, 5.2 IP, 4 H, 13 K
Director of Communications/PR:	*signed with New York Yankees
matt.may@uky.edu; (859) 806-7463 (cell); (859) 257-8504 (office)	-
	Redshirts Eligible
2020 Review	OF Chase Bryan (Junior)
Overall Record:	RHP Tyler Burchett (Sophomore)
Home:	-
Away:	Transfers (career stats)
Neutral:	RHP Sean Harney (Sr., UMass) 6-10, 3.49, 27 G (21 GS), 136.2 IP, 100 K
Conference Record:0-0	RHP Holt Jones (Sr., Clemson)
Home:	RHP Zach Kammin (Sr., Coe College). 12-1, 2.62, 25 G (15 GS), 99.2 IP, 107 K
Away:	
Conference Finish: N/A	Newcomers
	C Devin Burkes, Freshman (Ocala, Florida)
History	LHP Evan Byers, Freshman (Nicholasville, Kentucky)
All-Time Record:	IF Reuben Church, Freshman (Maryville, Tennessee)
All-Time Conference Record:	RHP Ryan Hagenow, Freshman (Knoxville, Tennessee)
All-Time Conference Tournament Record:	IF Jack Hicks, Freshman (Raleigh, N. Carolina)
Conference Tournament Titles: none	RHP Wyatt Hudepohl, Freshman (Mason, Ohio)
Conference Titles:	OF Houston King, Freshman (Cabot, Arkansas)
NCAA Tournament Appearances: nine	OF/C Kirk Liebert, Junior (Owensboro, Kentucky)
NCAA Tournament Record:	RHP Seth Logue, Freshman (Mason, Ohio)
Super Regional Appearances:	UT Nolan McCarthy, Freshman (Kalamazoo, Michigan)
College World Series Appearances: none	IF Jacob Plastiak, Junior (Chicago, Illinois)



Stadium: Kentucky Proud Park

 First Year:
 2019

 Capacity:
 5,000

 Dimensions:
 335-375-400-365-320

 Record
 27-18 (.600)





IF Ryan Ritter, Sophomore (Frankfort, Illinois)

C Alonzo Rubalcaba, Junior (Fairfield, California)

RHP Austin Strickland, Freshman (Winchester, Ohio)





Facility





POSITION BREAKDOWN

INFIELDERS

- REUBEN CHURCH, FR., R/R
- T.J. COLLETT, SR., L/R
- CHASE ESTEP, So., L/R
- DREW GRACE, So., R/R
- TRAE HARMON, JR., R/R
- JACK HICKS, FR., L/R
- ZEKE LEWIS, SR., S/R
- JACOB PLASTIAK, JR., S/R
- RYAN RITTER, So., R/R

OUTFIELDERS

- ORAJ ANU, SR., S/R
- CHASE BRYAN, JR., R/R
- CAM HILL, JR., L/R
- HOUSTON KING, FR., L/L
- JOHN RHODES, So., R/R
- JAREN SHELBY, SR., R/R

CATCHERS

- DEVIN BURKES, FR., R/R
- BRENDAN HORD, So., R/R
- COLTYN KESSLER, SR., L/R
- ALONZO RUBALCABA, JR., R/R

- KIRK LIEBERT, JR., L/R
- NOLAN McCARTHY, FR., R/R
- Austin Schultz, Jr., R/R

RIGHT-HANDED PITCHERS

- Tyler Burchett, R-So.
- RON COLE. So.
- ALEX DEGEN, JR.
- RYAN HAGENOW, FR.
- SEAN HARNEY, SR.-TR
- DANIEL HARPER, SR.
- WYATT HUDEPOHL. FR.
- HOLT JONES, SR.-TR
- ZACH KAMMIN, SR.-TR
- ZACK LEE, So.
- TRIP LOCKHART, SR.
- SETH LOGUE, FR.
- JIMMY RAMSEY, SR.
- HUNTER RIGSBY, JR.
- AUSTIN STRICKLAND, FR.
- COLE STUPP, So.

LEFT-HANDED PITCHERS

- EVAN BYERS, FR.
- BRAXTON COTTONGAME, JR.
- COLE DANIELS. JR.
- MASON HAZELWOOD, SR.
- DILLON MARSH, JR.

BOLD - INDICATES RETURNING STARTERS

MEDIA INFORMATION

CREDENTIALS

Due to the ongoing Covid-19 pandemic, the media credentialing process has changed for the 2021 season. ALL CREDENTIALS NOW WILL BE ON A SINGLE-GAME BASIS AND SUBJECT TO THE LIMITED CAPACITY IN THE KENTUCKY PROUD PARK PRESS BOX. Requests should be made through the athletics communications and public relations office by contacting Matt May. Credentials will be available for pickup on game day in the VIP lobby entrance one hour prior to first pitch and all media are subject to temperature check. Parking is available in the Purple Lot adjacent to the softball/soccer complex at the end of Wildcat Court.

For midweek games, credential requests are due by Monday at noon ET. For weekend series, requests are due by Thursday at noon ET.

PHOTOGRAPHS

Photographs and headshots are made available to the media for publication use. To obtain photos of any Wildcat player, please contact Matt May in the UK ACPR office. Please credit "UK Athletics" in any usage.

During games, photographers and videographers may shoot from anywhere on the Kentucky Proud Park concourse, terraces and grass berms, provided NO SPECTATOR'S LINE OF SIGHT IS BLOCKED AND SOCIAL DISTANCING IS BEING OBSERVED. THE PHOTO WELLS AT THE END OF EACH DUGOUT WILL BE RESTRICTED TO INSTITUTION STAFF AND TELEVISION. Photographers/Videographers are only allowed in the press box if utilizing the photo work room.

PRESS BOX/RADIO/TV

The Kentucky Proud Park press box sits above the grandstand on level two. You must display credential for entry. Due to Covid-19 health and safety protocols, capacity is extremely limited and will be assigned on a game-by-game basis. Masks are required to be worn at all times except when actively eating or drinking. Social distancing will be required.

MEDIA SERVICES

Final box scores will be available shortly following each game. UK ACPR will send postgame summaries, notes, photos (when available) and box scores via email and via UKathletics.com. Season stats will be updated online as quickly as possible.

POSTGAME INTERVIEWS

Due to Covid-19 health and safety protocols postgame interviews will be limited to Coach Nick Mingione during non-conference play and take place near the field from the required social distance. Please see UK ACPR's Matt May for more details. For assistance with opposing players and coaches, please see the visiting team SID.

PRACTICE/INTERVIEWS

Practices are typically in the afternoon with the exception of Mondays (off day). Head coach Nick Mingione is available for interviews weekday mornings except Mondays, as well as before/after practice and postgame. Players are available for interviews before practice on Tuesday, Wednesday and Thursday. <u>DUE TO NCAA TIME MANAGEMENT REGULATIONS</u>, <u>PLAYER INTERVIEW REQUESTS MUST BE TURNED IN BY SUNDAY AT 5 P.M. FOR THE FOLLOWING WEEK</u>. Please arrange all interviews through the UK ACPR office and baseball contact Matt May. <u>PLEASE DO NOT REACH OUT DIRECTLY TO PLAYERS ON SOCIAL MEDIA ACTOR OF THE PLAYERS OF THE PLAYERS ON SOCIAL MEDIA ACTOR OF THE PLAYERS </u> MEDIA. Due to Covid-19 protocols, interviews will be conducted virtually until further notice.

INTERNET ACCESS

- Hard-wired internet is available in the press box.
- For media wishing to use wireless internet, each person that desires to connect to the ATHMEDIA network at Kentucky Proud Park will need a unique username and password. This username and password will be valid for the entire season, so you should only have to connect once. In order to receive a username and password to access wifi, please provide the following information for yourself and anyone in your travel party to matt.mav@ukv.edu.
- Info Needed: First Name, Last Name, email address, cell phone number.
- · How to log in with your username and password: When you arrive at KPP, connect to the ATHMEDIA network. If your Internet browser does not open automatically, open your preferred Internet browser, go to www. uky.edu and type in your unique username and password to connect. This username and password can connect up to three devices. For more information, see a member of UK's Athletics Communication and PR office.

Live, in-game statistics and play-by-play is available via StatBroadcast. To access live game stats go to: kentucky.statbroadcast.com.

Updated results, statistics, game notes, 2021 Record Book and 2021 Season Guide are available 24 hours a day on the official website of Kentucky athletics, www.UKathletics.com. Player bios and additional information on the program also is available online.







WEEK 2 SCHEDULE FOR KENTUCKY BASEBALL

MONDAY - 22	TUESDAY - 23	WEDNESDAY - 24	THURSDAY - 25	FRIDAY - 26	SATURDAY - 27	SUNDAY - 28
Practice	vs Miami (OH) W, 5-1	Off	Practice	vs. Milwaukee 4 p.m. SECN+	vs. Milwaukee 1 p.m. SECN+	vs. Milwaukee 1 p.m. SECN+

POTENT OFFENSE, PITCHING DEPTH EXPECTED FOR 2021

Kentucky returns starters at all but one position this season, bolstering an offense that already was one of the most potent in Division I last season as the Wildcats look to support a much deeper pitching staff than a year ago.

In the pandemic-shortened 2020 season, UK ranked in the nation's top 30 in nine major offensive statistical categories, including top 20 in hit by pitch (7th), home runs (10th), runs scored (17th), slugging percentage (18th) and scoring (20th). It continued a trend under head coach Nick Mingione and noted offensive guru Todd Guilliams, as the Cats have averaged at least seven runs per game in three of their four seasons as a staff. Anchored by seniors Oraj Anu and T.J. Collett, as well as preseason All-Americans John Rhodes and Austin Schultz, the top of the Cats' lineup is as dangerous as any in the country.

On the mound, three accomplished veteran transfers and a freshman class full of big arms should combine with more experienced arms to give the pitching staff much more depth and an assortment of power arms. Senior left-hander Mason Hazelwood will look to build on his breakout 2020 season as the Friday night starter, while freshman right-hander Ryan Hagenow, the highest rated recruit to arrive at UK since Alex Meyer in fall 2008, leads the parade of quality young arms.

ALL RHODES LEAD TO LEXINGTON

John Rhodes already has made presence felt on the college baseball scene, earning 2021 preseason All-America status from Baseball America, D1 Baseball, the NCBWA and *Collegiate Baseball*, which named him the 2020 National co-Freshman of the Year after a blistering start to his collegiate career. He is considered one of the top prospects for the 2021 Major League Baseball Draft, ranking as high as the No. 32 overall prospect by MLB.com/MLB Pipeline.

Rhodes, from Soddy Daisy, Tennessee, ranked second nationally in doubles in 2020 with 10, twice as many as any other rookie in the talent-rich SEC. He batted .426 overall in 61 at bats with 11 runs, 26 hits, 10 doubles, a triple, a home run, 19 RBI and five hit by pitch. He slugged .672 as part of a 1.157 OPS. The .426 average was the highest for any UK player with at least 50 at-bats since Jeff Abbott batted .445 in 1994.

The 6-foot, 200-pounder was one of the top hitters in the SEC regardless of class. He ranked sixth in the SEC in total hits and 10th in RBI, led all SEC freshmen in batting average, hits, on-base percentage, doubles and total bases and ranked second in slugging percentage.

Rhodes' biggest moment came when he clubbed the first home run of his career for a walk-off winner vs. Murray State on March 4. In just 17 games he already had nine multi-hit games and six multi-RBI games while logging a career-high three hits three times.

UK coach Nick Mingione isn't big on hyperbole so when both he and hitting guru Todd Guilliams talk about his talent you're bound to pay a little closer attention

"John Rhodes is special," Mingione said. "He's a guy I think we're going to be sitting here looking back one day going, 'Wow, that's one of the better players we've had come through here."

THE BIG INNING								
(*4 or more runs scored)								
OPPONENT	INNING	RUNS						
Miami (Ohio)	1	4						
,								

QUALITY STARTS

(*6 IP, 3 OR FEWER EARNED RUNS)
DATE PITCHER (#) IP (H, R-ER, BB, K)

SAVES

DATE PITCHER (#) OPPONENT







WILDCATS RECORD WHEN...

	RECORD	***************************************
	2021	MINGIONE
Record	1-0	115-80
Home	1-0	77-33
Away	0-0	<u>3</u> 1-43
Neutral	0-0	7-4
SEC		
Home		
Road Non-Conference		
Home		
Road		
Neutral		
Non-Power Five	1-0	64-8
Postseason	0-0	5-6
Day games	1-0	75-47
Night games	0-0	40-33
One-run games	0-0	18-14
Two-run games	0-0	10-16
Five+-run games	0-0	60-30
Extra-inning games	0-0	3-5
In shutouts	0-0	9-3
Scoring first		
Opponent scores first	0-0	39-48
Scoring 10 or more runs	0-0	51-2
Allowing 10 or more runs	0-0	1-24
Scoring six runs or more	0-0	87-16
Scoring four runs or less	0-0	16-61
Allowing four runs or less	1-0	85-13
Hitting home run(s)	1-0	84-49
Allowing home run(s)	0-0	49-59
Out-hitting an opponent	1-0	99-20
Out-hit by opponent Matching opponents hits	0-0	12-59
Matching opponents hits	0-0	4-1
		44.00
vs. LHP		
vs. RHP		
Leading after seventh inning		
Trailing after seventh inning		
Tied after the seventh inning		
Decided in the last at bat		
Not committing an error Committing two or more error	U-U	40-17
Committing two or more end	715 1 - 0	Z1-30
vs. Top 25	0-0	32-46
vs. Top 10	0-0	13-27
On Sunday	0-0	26-17
On Monday	0-0	1-0
On Tuesday	1-0	27-6
On Wednesday	0-0	10-4
On Thursday	0-0	2-6
On Friday	0-0	27-22
I On Saturday	0-0	22-25
In February	1-0	22-14
I in March	0-0	44-20
In April	0-0	28-24
In May	0-0	21-21
In June	0-0	4-3
In 1st Base Dugout	0-0	73-40
In 3rd Base Dugout	1-0	42-39
_		
UNI WATCH		
HOME		
White top/White pants/Blue of		
Blue top/White pants/Blue ca		
Blue top/Pinstripe pants/Blue		
Blue top/White pants/Black of	ap 0-0	1-0
Black top/White pants/Black	cap 0-0	8-5
Black top/White pants/Blue of		
Black top/Pinstripe pants/Black	k cap 0-0	3-1
Creams/Blue cap	ō-ō	9-1
Pinstripes/Blue cap	0-0	10-8
l DOAD		
ROAD		40.44
Gray top/Gray pants/Blue cap		
Gray top/Gray pants/Black ca		
Blue top/Gray pants/Blue cap		
Black top/Gray pants/Black of	αμ υ-υ ν ο ο ο	0-15 4 A
Black top/Gray pants/Blue ca	ıp	1-U
L		

BIGGIE BOX

One of the pillars of UK's offense is working its game goals in search of the big inning - "Biggie Box" - which is defined as any inning where the Cats put four or more runs on the scoreboard. The approach has been so effective the lineup has opened its "Biggie Box" 100 times since Mingione took over (37 in 2017, 31 in 2018, 20 in 2019) and recorded 11 such innings in just 17 games last season. The Cats also are 87-16 under Mingione when scoring six or more runs. (See box on page six for Biggie Box innings)

The 11-run third inning vs. Oakland on March 8, 2020 was the highest-scoring inning for UK since plating 12 in the first inning at Vanderbilt on May 11, 2002. The Cats also had a 10-run inning last season.

PRODUCTION AT THE PLATE

Kentucky's offense has been one of the nation's elite the past four seasons under Mingione and his staff, in particular renowned hitting guru Todd Guilliams. The Cats have been a devastating offensive club under Guilliams' direction, leading the SEC in a total of 15 offensive statistical categories, while also producing seven All-Americans. In three of the four seasons, the Cats have averaged more than seven runs per game, including 7.9 in 2020.

CATEGORY	FOUR-YEAR TOTAL
Batting Average	.291
Runs per game	6.8
On-Base Percentage	.394
Slugging Percentage	.467
OPS	.861
Extra-Base Hits	656

In 2018, UK led the SEC in home runs per game, slugging percentage, on-base percentage, scoring, doubles per game and sacrifice bunts, while ranking in the nation's top 20 in five of those six categories - and top 10 in three. In 2017, the Cats registered the most hits in a single-season (706) in UK history and ranked near the top of the single-season charts in numerous other categories. The offense also ranked in the top 12 nationally in doubles (2nd), hits (4th), hit by pitches (4th), on-base percentage (7th), walks (10th), sacrifice bunts (10th), slugging percentage (11th) and batting average (12th).

CATS LEAD THE SEC IN WEEKLY HONORS

Although the strength of our TEAM is our TEAM, the Cats have had standout individual performances that have caught the attention of observers across the country and in the SEC offices. Since the beginning of the 2017 season, UK players have been named either SEC Player or Pitcher of the Week *fifteen* times, the most for any school in the conference.

<u>TEAM</u>	HONORS
KENTUCKY	15
Ole Miss	13
Arkansas	10
LSU	10
Auburn	9
Georgia	9

ON-BASE MACHINE

Sophomore infielder Austin Schultz has been a catalyst at the top of the lineup, using his combination of hitting ability and patience at the plate to find his way onto the bases. In fact, there have been only eight instances since the beginning of 2012 where a UK player has reached







Player	Doubles 2020 (career)	Triples 2020 (career)	Home Runs 2020 (career)	Totals 2020 (career)
Oraj Anu	0 (2)	0 (1)	1 (4)	7 (7)
T.J. Collett	0 (17)	0 (1)	1 (27)	12 (45)
CHASE ESTEP	0 (1)	0 (0)	0 (1)	0 (2)
Trae Harmon	0 (2)	0 (0)	0 (4)	0 (6)
Cam Hill	1 (11)	0 (0)	1 (2)	2 (13)
COLTYN KESSLER	0 (15)	0 (1)	0 (5)	0 (21)
Zeke Lewis	0 (6)	0 (0)	0 (2)	0 (8)
JOHN RHODES	0 (10)	0 (1)	0 (1)	0 (12)
Alonzo Rubalcaba	1 (1)	0 (0)	0 (0)	1 (1)
JAREN SHELBY	0 (12)	0 (0)	0 (7)	0 (19)
Austin Schultz	1 (13)	0 (1)	0 (7)	1 (21)
TOTALS	3 (108)	0 (6)	3 (71)	6 (185)

base safely in at least 25 consecutive games. Schultz is the only freshman to have accomplished the feat during that time. Overall, he has reached base safely in 57 of 61 games in his career, and also had a 22-game streak.

THE RYAN REPORT

Kentucky's 2020 recruiting class was ranked No. 25 in the nation by D1 Baseball based on the depth of talent that signed with the Cats, even without factoring in the arrival of three distinguished veteran pitchers as transfers.

Leading the charge are RHP Ryan Hagenow and IF Ryan Ritter, both of whom rank as elite prospects. Ritter, a prototypical shortstop from a physical standpoint, was rated the top junior college player to make it to campus for the 2021 season, just one year removed from being drafted by his hometown Chicago Cubs. Ritter, who spent last season at John A. Logan College, has been labeled as an "elite" defender while also hitting .342 with seven extra-base hits, 19 RBI and 10 steals in 79 at-bats.

Hagenow, a 6-foot-5 "picture of projection", was widely expected to be drafted last summer but opted instead to attend school, bringing with him first round talent. At No. 26 overall by Perfect Game, he is the highest rated recruit to arrive at UK after pitcher Alex Meyer. In his collegiate debut on Feb. 23 he struck out the first four batters he faced on the way to 4.0 scoreless innings. He allowed one hit, didn't walk anyone and struck out six.

COLLETT'S COMMUNITY SERVICE

One of the tenets of Mingione's philosophy for the UK progam is that young men in it are students first, people second an players third. Senior 1B T.J. Collett was named the SEC's 2020 Brad Davis Community Service Award. He also is a two-time member of the SEC Community Service Team and is was inducted into UK's prestigious Frank G. Ham Society of Character.

Collett is heavily involved with the NEGU/Jessie Rees Foundation, whose mission is connecting with families of young cancer patients, bringing awareness to their stories, offering them a network of helpful resources and sending the entire family encouragement throughout their journey. NEGU, which stands for Never Ever Give Up, has worked with Collett on bringing children and their families to UK home baseball games to experience pregame activities on the field and in the dugout, as well as be announced during the game. As part of his work with NEGU, Collett has spearheaded an effort where members of the UK baseball team delivery



FLY HIGH, 3

The Kentucky baseball program suffered a devastating loss when junior pitcher Ben Jordan passed away on Jan. 11 at the age of 22.

Jordan, from Olive Hill, Kentucky, arrived on campus in fall 2018 and redshirted his freshman season while recovering from an arm injury. He returned to the mound in 2019, appearing in 10 games and then dominating the Cal Ripken Collegiate Baseball League that summer.

In fall 2019, Jordan joined the storied men's basketball program as a walk-on with John Calipari's team low on post players and appeared in two games.

He is - and will forever be - greatly missed.







KENTUCKY PROUD PARK

Kentucky baseball moved into a new home for the 2019 season, opening the \$49 million Kentucky Proud Park, a state-of-the-art facility immediately considered one of the top facilities in all of college baseball. The Wildcats won their first game in their new home, defeating Eastern Kentucky, 7-3, on Feb. 26, 2019.

The stadium features permanent seating for nearly 2,500 fans with additional space on grass berms to accommodate 5,000 fans for regular season games. Beyond the outfield wall, temporary bleachers can be installed for NCAA Tournament games to bring the seating capacity to more than 7,000. Fan amenities also include suites and a new club area.

The team areas were a priority and give our players and coaches everything they need to compete at a high level in a single location. The facility features a team lounge, locker room, training area, indoor hitting and pitching areas, and coaching offices, as well as a recruiting room. All spaces are either new to UK baseball or significantly larger than previous ones.

The playing surface is the AstroTurf® Rootzone Diamond Blend, which will allow the team to maximize usage in all weather conditions. The pitcher's mound will remain dirt.

The video board that looms large beyond the right-centerfield wall measures 48 feet wide by 30 feet tall, making it the eighth-largest in college baseball.

The name is a tribute to farmers and businesses of the Commonwealth of Kentucky and the Big Blue Nation. Kentucky Farm Bureau secured the rights to name the stadium from JMI Sports, UK Athletics' multimedia rights partner. In turn, Kentucky Farm Bureau elected to name the stadium for Kentucky Proud, the state's official agricultural marketing program housed at the Kentucky Department of Agriculture. No state tax-payer dollars were used in funding the agreement. The Kentucky Proud program is funded through the generosity of the Kentucky Agricultural Development Fund. The fund is directed by the Kentucky Agricultural Development Board and administered by the Governor's Office of Agricultural Policy.













2021 SPLITS

	G	AVG.	R	Н	2B	3B	HR	RBI	ВВ	K	SB
OVERALL	1	.258	5	8	3	0	3	5	0	8	0
SEC											
NON-SEC	1	.258	5	8	3	0	3	5	0	8	0
HOME	1	.258	5	8	3	0	3	5	0	8	0
AWAY											
NEUTRAL											
DAY	1	.258	5	8	3	0	3	5	0	8	0
NIGHT											
WINS	1	.258	5	8	3	0	3	5	0	8	0
LOSSES											
FEBRUARY	1	.258	5	8	3	0	3	5	0	8	0
MARCH											
APRIL											
MAY											

MULTI-HIT GAMES									
PLAYER CAM HILL AUSTIN SCHULTZ T.J. COLLETT JAREN SHELBY COLTYN KESSLER JOHN RHODES ZEKE LEWIS TRAE HARMON CHASE ESTEP DREW GRACE	2021 1 1 0 0 0 0 0 0 0 0	CAREER 11 16 27 15 12 9 9 3 2 1							

Joy Jars to young cancer patients. The jars are stuffed with toys, games, and more to brighten patients' days while fighting the disease. More information can be found at negu.org.

SHELBY CONTINUES FAMILY TRADITION

When UK began recruiting Jaren Shelby it had history and location on its side. The senior outfielder hailed from Lexington, played his prep baseball just down the street at Tates Creek High School and had spent much of his childhood watching older brothers John III and JaVon putting up big numbers for the Wildcats. The first family of Lexington baseball, which includes patriarch John Shelby, had a deep connection to the blue and white that proved to be too much for Jaren, the youngest brother, to pass up coming out of State College of Florida.

Jaren, a former Kentucky Gatorade Player of the Year in 2016, opted to follow in the footsteps of his brothers, both of whom were all-conference players with the Cats. John III played at UK from 2004-06, was on the program's first SEC championship team and served as a student assistant coach in 2018, while JaVon wore blue from 2014-16. That makes nine of the past 18 seasons a member of the family has been on the roster with no overlap.

MULTI-RBI GAMES									
PLAYER	2021	CAREER							
T.J. COLLETT	1	28							
CAM HILL	1	4							
JAREN SHELBY	0	11							
COLTYN KESSLER	0	8							
Austin Schultz	0	7							
JOHN RHODES	0	6							
Trae Harmon	0	4							
Zeke Lewis	0	3							
Oraj Anu	0	2							
CHASE ESTEP	0	1							
Drew Grace	0	1							

STRENGTH OF SCHEDULE

The Wildcats again will face one of the most difficult schedules in the country with 29 games against teams ranked in the preseason Top 25 by at least one of the major national polls, including nine of 10 SEC opponents (27 of 30 league games). As it stands entering the season, UK will play 14 games against teams ranked in the preseason Top 10.

TRANSFER OF POWER

The Cats needed an infusion of experience on the mound to help mentor the talented young arms and found three experienced power arms in transfers Sean Harney (UMass), Holt Jones (Clemson) and Zach Kammin (Coe College). Each of the three is expected to provide quality innings to the staff and could serve in a variety of roles. Harney is one of just eight pitchers in the SEC who have pitched at least 100 career innings and have an ERA under 4.00. The career numbers:

	W-L	ERA	G/GS	<u>IP</u>	<u>K</u>
Harney	6-10	3.49	27/21	136.2	100
Jones	4-1	3.98	33/4	54.1	63
Kammin	12-1	2.62	25/15	99.2	107

CURRENT HIT/REACH BASE STREAKS (listed alphabetically: *career) PLAYER | LONGEST* **CURRENT** REACH SAFE Anu 4 4 COLLETT 13 1 1 ESTEP 6 6 6 GRACE 3 HARMON HILL 8 HORD 1 **K**ESSLER 11 Z. Lewis **PLASTIAK** RHODES RITTER RUBALCABA SCHULTZ 8 SHELBY







WHEN WAS THE LAST TIME...

Won a series vs. a No. 1 ranked foe:	vs. No. 1 Florida (2016)
Won a Series vs. a Top 5 Foe:	vs. No. 3 Texas Tech, 2-1 (March 9-11, 2018)
Won a Series vs. Team ranked no. 6-10:	at No. 10 Ole Miss, 2-1 (April 12-14, 2019)
Won a Road Series vs. Ranked Opponent:	at No. 10 Ole Miss, 2-1 (April 12-14, 2019)
SWEPT A HOME SERIES (THREE OR MORE GAMES):	vs. Appalachian State (February 21-23, 2020)
SWEPT A ROAD SERIES (THREE OF MORE GAMES):	at Austin Peay (February 15-17, 2019)
Recorded a Triple Play:	vs. Louisville (April 18, 2017; 7-2-6)
PLAYED AN EXTRA-INNING GAME:	15 innings, vs. Appalachian State; W, 8-7 (Feb. 23, 2020)
Scored 20 or more runs in a game:	21, vs. Appalachian State (Feb. 22, 2020)
HIT SIX HOME RUNS IN A GAME:	at Western Kentucky (April 23, 2019; Bowling Green Ballpark)
HIT SEVEN HOME RUNS IN A GAME:	AT XAVIER (MARCH 20, 2018)
HIT FOUR HOME RUNS IN AN INNING:	8th, vs. Dayton (Feb. 21, 2016)
Drew 10 or more walks in a game:	10, vs. Canisius (March 2, 2019)
GOT HIT BY 10 OR MORE PITCHES IN A GAME:	10, vs. Monmouth (March 6, 2010) * TIED NCAA RECORD
HIT BY THREE OR MORE PITCHES IN A GAME (PLAYER):	MATT GOLDA (3, vs. Appalachian State, Feb. 22, 2020)
STOLE EIGHT BASES IN A GAME:	AT AUBURN (APRIL 25, 2010)
TIED A GAME:	vs. LSU (March 25, 2007)
LED OFF A GAME WITH A HOME RUN:	Austin Schultz (at Missouri, April 7, 2019)
LED OFF A GAME WITH A TRIPLE:	Austin Cousino (vs. Georgia, March 31, 2013)
HIT A GRAND SLAM:	Austin Schultz (vs. Oakland, March 8, 2020)
HIT A WALK-OFF HOME RUN:	JOHN RHODES (VS. MURRAY STATE, SOLO HR, 9TH INNING, 2 OUTS, MARCH 4, 2020)
HIT AN EXTRA-INNING, GAME-WINNING HOME RUN:	Dorian Hairston (vs. South Carolina, May 8, 2016)
HIT TWO HOME RUNS IN A GAME:	ORAJ ANU AND T.J. COLLETT (VS. CINCINNATI, MARCH 3, 2020)
HIT TWO HOME RUNS IN AN INNING:	AJ REED (vs. St. Joseph's, Feb. 21, 2014)
HIT FIVE HOMERS IN A THREE-GAME SPAN:	AJ REED (VS. 01. 300EF113, 1 EB. 21, 2014)
HIT THREE HOME RUNS IN A GAME:	Ryan Johnson (at Western Kentucky, April 23, 2019)
HIT A NINTH-INNING, PINCH-HIT HOMER:	RILEY MAHAN (AT LSU, MARCH 29, 2015)
HIT A HOME RUN ON HIS BIRTHDAY:	LUKE BECKER (VS. SOUTH CAROLINA, APRIL 8, 2018)
HAD A WALK-OFF WIN:	vs. Murray State, 9-8, nine innings (March 4, 2020)
HAD A WALK-OFF HIT (NON-HR):	Dalton Reed, single (vs. Northern Kentucky, Feb. 27, 2019)
MAD A WALK-OFF GRAND SLAM:	RILEY MAHAN (VS. ALABAMA, APRIL 9, 2016)
	Oraj Anu (vs. Appalachian State, Feb. 23, 2020)
HAD A WALK-OFF WALK:	
HIT AN INSIDE THE PARK HOMER:	RILEY MAHAN (AT LSU, VS. APRIL 4, 2015)
HOMERED IN CONSECUTIVE GAMES:	Austin Schultz (vs. Norfolk St., Mar. 7, 2020 and vs. Oakland, Mar. 8, 2020)
HOMERED IN THREE CONSECUTIVE GAMES:	Trae Harmon (vs. Appalachian State, Feb. 21-23, 2020)
HOMERED IN THREE CONSECUTIVE SEC GAMES:	T.J. COLLETT (AT OLE MISS, APR. 14 (DOUBLEHEADER), VS. TENNESSEE, APR. 18, 2019)
HOMERED IN FOUR CONSECUTIVE GAMES:	T.J. Collett (vs. Xavier, Feb. 20; vs. Oakland, Feb. 23-25, 2018)
HOMERED IN FOUR CONSECUTIVE SEC GAMES:	RILEY MAHAN (vs. Georgia, May 6-7, vs. Tennessee, May 12-13, 2017)
HOMERED IN FIVE CONSECUTIVE SEC GAMES:	AJ REED (vs. FLORIDA, APRIL 4-6, vs. Missouri, April 11-12, 2014)
HOMERED IN CONSECUTIVE AT BATS:	T.J. Collett (vs. Cincinnati, March 3, 2020)
HOMERED IN THREE CONSECUTIVE AT BATS:	Ryan Johnson (at Western Kentucky, April 23, 2019)
HOMERED IN FIRST AT-BAT OF THE SEASON:	Oraj Anu, T.J. Collett and Cam Hill (vs. Miami [Ohio], Feb. 23, 2021)
HOMERED FOR FIRST CAREER HIT:	DALTON REED AND JAREN SHELBY (AT AUSTIN PEAY, FEB. 15, 2019)
HOMERED IN FIRST AT-BAT OF THEIR CAREER:	Dalton Reed (at Austin Peay, Feb. 15, 2019)
HOMERED IN FIRST HOME AT BAT OF THEIR CAREER (GS):	AJ REED (VS. BUFFALO, FEB. 24, 2012)
HOMERED IN FINAL HOME AT BAT OF THEIR CAREER (GS):	Marcus Nidiffer (vs. LSU, May 16, 2010)
Hit back-to-back home runs (team):	T.J. Collett and Oraj Anu (vs.Miami [Ohio], Feb. 23, 2021)
HIT THREE CONSECUTIVE HOME RUNS (TEAM):	Lance Ray, Braden Kapteyn and Marcus Nidiffer (at Indiana, May 11, 2010)
SCORED SIX OR MORE RUNS IN A GAME:	Andy Burns (vs. Mississippi State, April 19, 2009)
HAD A HIT IN SEVEN CONSECUTIVE OFFICIAL AT BATS:	Ryan Shinn (at Austin Peay and at Texas Tech, Feb. 17-23, 2019)
HAD FIVE HITS IN A GAME:	RILEY MAHAN (vs. LSU, April 21, 2017)
HAD SIX OR MORE HITS IN A GAME:	JT Riddle, 6 (vs. Niagara, Feb. 17, 2013)
HAD FIVE RBI IN A GAME:	Kole Cottam (vs. Missouri, April 29, 2018)
HAD SIX RBI IN A GAME:	Breydon Daniel (vs. Western Kentucky, March 10, 2020)
HAD SEVEN RBI IN A GAME:	JaVon Shelby (at Georgia, March 20, 2016)
HAD EIGHT RBI IN A GAME:	Luke Becker (vs. Miami, OH, March 12, 2017)
HIT HOME RUNS FROM BOTH SIDES OF THE PLATE:	Oraj Anu (vs. Cincinnati, March 3, 2020)
HIT HR LEFTY/RIGHTY IN A SAME WEEK (NOT IN SAME GAME):	ZEKE LEWIS (VS. TENNESSEE, APR. 20, LEFT; AT WESTERN KENTUCKY, APR. 23, 2019, RIGHT)
STOLE THREE OR MORE BASES IN A GAME:	Jaren Shelby (3, vs. UNC Wilmington, Mar. 1, 2020)
STOLE FIVE OR MORE BASES IN A GAME:	JAREN SHELBY (5, VS. EASTERN KENTUCKY, FEB. 26, 2019)
WALKED FOUR OR MORE TIMES IN A GAME:	Ryan Johnson (vs. Indiana, May 7, 2019)
STRUCK OUT 10 OR MORE IN A GAME:	Zack Thompson (11, vs. Arkansas, May 5, 2019)
PITCHED A NINE-INNING COMPLETE GAME:	Zack Thompson (11, vs. Arkanasa, nvrt 3, 2013) Zack Thompson (at Florida, April 27, 2019)
PITCHED A NINE-INNING SHUTOUT:	Zack Thompson (vs. Georgia, March 29, 2019)



11





STINGY ON THE MOUND

Senior left-hander Mason Hazelwood was coming into his own as a Friday night starter in 2020 when the season was abruptly shuttered because of the Covid-19 pandemic. The 6-foot-5 south-paw was 2-1 with a 1.64 ERA in four starts, striking out 27 and allowing just 13 hits in 22.0 innings. Opponents batted just .167 against him last season. Hazelwood ranks third on UK's career list for fewest hits allowed per nine innings.

Hits Allowed/9 innings (Min. 75	Innings)
1. Jeff Keener (1980-81)	5.11
2. Zack Thompson (2017-19)	6.09
3. Mason Hazelwood (2018-)	6.59
4. Tim Brandenburg (1979-80)	7.42
5. Chris Carroll (1982-85)	7.43
6. Dustin Beggs (2015-16)	7.48
7. David Voit (1986-88)	7.57
8. Justin Lewis (2016-18)	7.65
9. Logan Salow (2014-17)	7.75
10. Jack Savage (1983-85)	7.94

HOLT UP! PITCHER'S LEXINGTON ROOTS DATE 240+ YEARS

Senior pitcher Holt Jones joins the Shelby family as having deep ties to Lexington, despite having grown up in Southern California and played his first three seasons at Clemson. The right-hander's sixth-great-grandfather was William McConnell, who founded the city of Lexington. McConnell and his group settled camp in the area in 1775 and to this day has a neigborhood, McConnell Springs, named in his honor. Additionally, both his father, Penn Sr., and grandfather, Gordon, played baseball at USC, with Gordon being the leadoff hitter on the 1948 national championship team that defeated Yale, whose first baseman was George Bush Sr.

COLLETT CLIMBING THE CAREER CHARTS

Senior T.J. Collett has logged 104 hits during his career, joining UK's all-time 100-hit club with a ringing double against Norfolk State on March 7, 2020. He is the 53rd member of that exclusive group. He also ranks ninth among all active Division I players with 27 career home runs.

UK CAREER 100-HIT CLUB

- 1. Andy Green (1997-2000) 277
- 2. Aaron McGlone (1997-2000) 274
- 3. Mike Botkin (1979-82) 241
- 43. Taylor Black (2010-11) 121 Marcus Nidiffer (2007-10) - 121
- 45. Michael Williams (2009-12) 119
- 46. Troy Squires (2015-18) 118
- 47. Gunner Glad (2009-10) 115
- 48. Marcus Carson (2014-17) 112
- 49. Shawn Lehmann (2005-06) 111
- 50. Storm Wilson (2014-17) 109
- 51. Micheal Thomas (2011-14) 107
- 52. Connor Heady (2014-17) 106
- 53. T.J. COLLETT (2017-) 105

UK CAREER HOME RUNS

- 1. John Wilson (1998-2000) 50
- 2. AJ Reed (2012-14) 40
- 3. Aaron McGlone (1997-2000) 39
- 4. Collin Cowgill (2005-06, 08) 37 Jeff Abbott (1991-94) - 37
 - Randy Clark (1984-85) 37
- 7. Jeff Shartzer (1979-81) 36
- 8. Mark Blythe (1986-89) 35 Randy Gipson (1976-79) - 35
- 10. Jay Tedesco (1994-97) 34 Chris Estep (1986-88) - 34
- 12. John Shelby (2004-06) 33

T.J. COLLETT (2017-) - 27

RANKINGS

OPPONENTS IN THE POLLS								
TEAM	ВА	D1	USA	PG	BWA			
ALABAMA	22	-	RV	-	26			
AUBURN	-	21	RV	17	22			
FLORIDA	7	7	1	4	1			
Georgia	-	-	24	24	23			
Louisville	5	4	6	2	7			
LSU	13	11	9	10	10			
MISSISSIPPI ST.	8	5	7	8	6			
N. CAROLINA	-	-	RV	-	-			
S. CAROLINA	16	17	20	-	16			
TENNESSEE	17	18	16	-	15			
VANDERBILT	4	3	3	6	2			

KENTUCKY WEEK-BY-WEEK
IN THE NATIONAL POLLS

		TO ALLE	JIVAL I O		
TEAM	ВА	D1	USA	PG	BWA
Preseason	-	-	-	-	-
WEEK 1	-	-	-	-	-
Week 2					
Week 3					
WEEK 4					
Week 5					
Week 6					
Week 7					
WEEK 8					
Week 9					
WEEK 10					
WEEK 11					
Week 12					
Week 13					
Week 14					
WEEK 15					
	PRESEASON WEEK 1 WEEK 2 WEEK 3 WEEK 4 WEEK 5 WEEK 6 WEEK 7 WEEK 8 WEEK 9 WEEK 10 WEEK 11 WEEK 12 WEEK 13 WEEK 14	PRESEASON - WEEK 1 - WEEK 2 WEEK 3 WEEK 4 WEEK 5 WEEK 6 WEEK 7 WEEK 8 WEEK 9 WEEK 10 WEEK 11 WEEK 12 WEEK 13 WEEK 14	PRESEASON WEEK 1 WEEK 2 WEEK 3 WEEK 4 WEEK 5 WEEK 6 WEEK 7 WEEK 8 WEEK 10 WEEK 11 WEEK 12 WEEK 13 WEEK 14	PRESEASON	PRESEASON

(BA - Baseball America; D1 - D1Baseball; USA - Coaches Poll; PG - Perfect Game; BWA - Baseball Writers)

2021 VS. RANKED OPPONENTS

TEAM HIGH RANK RECORD

TOTAL		0-0	
	vs. Top 10	0-0	

(^NCBWA; *Baseball America; +USA Coaches; %D1 Baseball; !Perfect Game)







Home Run Breakdown

BY LOCATION	
AT HOME	3
ON ROAD	0
NELITOAL	Λ

BY PITCHER

VS. RIGHT	3
VS. LEFT	0

BY CONFERENCE

vs. SEC	0
vs. non-SEC	3

BY OUTS

WITH NO OUT	0
WITH ONE OUT	2
WITH TWO OUT	1

BY RUNNERS ON

SOLO	2
TWO-RUN	1
THREE-RUN	0
GRAND SLAM	0

BY COUNT

AHEAD IN COUNT	1
EVEN IN COUNT	2
BEHIND IN COUNT	0
FULL COUNT	0
FIRST PITCH	1
TWO STRIKE	1

BY TIME OF DAY

(FIRST PITCH BEFORE/AFTER 6 P.M. EST)	
DAY GAMES	3
NIGHT GAMES	0

HR BY POSITION

C - 0	LF - 0
1B - 1	CF - 1
2B - 0	RF - 0
SS - 0	DH - 1
3B - 0	PH - 0

HR BY INNING

1sт - 3	6тн - 0
2ND - 0	7тн - 0
3RD - 0	8тн - 0
4тн - 0	9тн - 0
5тн - 0	10+ - 0

2021 HOME RUN TRACKER

NO	PLAYER (#)	OPPONENT	ON	INN.	OUT	COUNT	RHP/LHP
1	Collett (1)	Miami (Ohio)	1	1	1	2-2	RHP
2	Anu (1)	Miami (Ohio)	0	1	1	3-1	RHP
3	Hill (1)	Miami (Ohio)	0	1	2	0-0	RHP







DID YOU KNOW? WILDCATS TRIVIA...

Oraj Anu - Mother, Oralee Fowler, was member of the 1980 and 1984 Bahamas Olympic track team as a sprinter; Father, Linzey, played football at Florida for Steve Spurrier; Builds computers as a hobby

Chase Bryan - Father, Chris, played baseball at Arkansas

T.J. Collett - Hit a home run into upper deck at Houston Astros' Minute Maid Park

Alex Degen - Has competed in multiple sprint triathlons; Has volunteered more than 100 hours while at UK

Chase Estep - Father, Chad, and uncle, Chris, played baseball at UK

Ryan Hagenow - Second-highest ranked player to arrive at UK behind former RHP Alex Meyer

Trae Harmon - Given name is French Baker Harmon III

Sean Harney - Transfer from UMass, where he was 2018 Atlantic 10 All-Rookie Team

Cam Hill - Grew up attending UK games and standing by the Cats' dugout

Wyatt Hudepohl - Uncle, Joe Hudepohl, won three Olympic swimming medals during 1992 and '96 Olympics

Holt Jones - Father, Penn Jr., played at USC; Grandfather, Gordon, won 1948 national championship at USC

Coltyn Kessler - Both parents were collegiate athletes (father - baseball, mother - soccer)

Zeke Lewis - Accomplished musician by stage name of ZeKe

Trip Lockhart - Overcame childhood battle with scoliosis; Given name is Jimmie Wayne Lockhart III

Seth Logue - Brother, Zach, starred on UK's 2017 Super Regional team, now in Blue Jays' system

Dillon Marsh - Diagnosed with Type 1 Diabetes in June 2017

John Rhodes - Was a catcher until broken back in high school forced him to outfield

Ryan Ritter - Drafted in 33rd round of 2019 MLB Draft by Chicago Cubs

Alonzo Rubalcaba - Brother, Alvaro Jr., played in Los Angeles Angels organization

Austin Schultz - Only the second player from Nebraska to play at Kentucky in the past 40 years

Jaren Shelby - Third Shelby to play at UK, joining brothers John III and JaVon

Cole Stupp - Self-described "Rock, Paper, Scissors" champion



TRACKING KENTUCKY CAREER HIGHS

PLAYER	HITS (most recent)	RBI (most recent)	RUNS (most recent)
Oraj Anu	3 (vs. Western Ky.; 3/10/20)	3 (vs. Oakland; 3/8/20)	2 (vs. Murray State; 3/4/20)
T.J. COLLETT	4 (vs. vs. Xavier; 3/20/18)	5 (vs. Oakland; 2/24/18)	3 (vs. Cincinnati; 3/3/20)
CHASE ESTEP	2 (vs. Oakland; 3/8/20)	2 (vs. Murray State; 3/4/20)	3 (vs. Western Ky.; 3/10/20)
Drew Grace	2 (vs. Oakland; 3/8/20)	3 (vs. Oakland; 3/8/20)	1 (vs. Oakland; 3/8/20)
Trae Harmon	2 (vs. App. State; 2/23/20)	3 (vs. App. State; 2/22/20)	4 (vs. App. State; 2/22/20)
CAM HILL	2 (vs. Miami [Ohio]; 2/23/21)	2 (vs. Miami [Ohio]; 2/23/21)	2 (vs. MTSU; 3/10/19)
COLTYN KESSLER	3 (AT FLORIDA; 4/28/19)	3 (at Florida; 4/28/19)	2 (at Florida; 4/28/19)
Zeke Lewis	3 (vs. Oakland; 3/8/20)	4 (vs. Canisius; 3/2/19)	2 (vs. Western Ky.; 3/10/20)
JOHN RHODES	3 (vs. Western Ky.; 3/10/20)	3 (vs. Western Ky.; 3/10/20)	3 (vs. Murray State; 3/4/20)
RYAN RITTER	1 (vs. Miami [Ohio]; 2/23/21)	- `	- `
ALONZO RUBALCABA	(vs. Miami [Ohio]; 2/23/21)	-	1 (vs. Miami [Ohio]; 2/23/21)
Austin Schultz	3 (vs. Norfolk St.; 3/7/20)	4 (vs. SEMO; 2/18/20)	3 (vs. Tenn. Tech; 2/25/20)
JAREN SHELBY	3 (vs. Oakland, 3/8/20)	3 (AT LIPSCOMB; 4/10/19)	3 (vs. Oakland; 3/8/20)
PITCHERS	INNINGS (most recent)	STRIKEOUTS (most recent)	PITCHES (most recent)
Tyler Burchett	1.0 (vs. Western Ky.; 3/13/19)	1 (vs. Arkansas; 5/5/19)	30 (vs. Arkansas; 5/5/19)
I ITIER DURUTEII			
RON COLE	2.0 (vs. Norfolk St.; 3/7/20)	3 (vs. App. State; 2/22/20)	24 (vs. Norfolk St.; 3/7/20)
RON COLE BRAXTON COTTONGAME	2.0 (vs. Norfolk St.; 3/7/20) 3.2 (vs. SEMO; 2/18/20)	3 (vs. App. State; 2/22/20) 3 (vs. UNC Wilmington; 2/29/20)	24 (vs. Norfolk St.; 3/7/20) 65 (vs. SEMO; 2/18/20)
RON COLE	2.0 (vs. Norfolk St.; 3/7/20) 3.2 (vs. SEMO; 2/18/20) 3.0 (vs. App. State; 2/23/20)	3 (vs. App. State; 2/22/20) 3 (vs. UNC Wilmington; 2/29/20) 3 (at TCU; 2/16/20)	24 (vs. Norfolk St.; 3/7/20) 65 (vs. SEMO; 2/18/20) 41 (vs. Oakland; 3/8/20)
RON COLE BRAXTON COTTONGAME COLE DANIELS	2.0 (vs. Norfolk St.; 3/7/20) 3.2 (vs. SEMO; 2/18/20) 3.0 (vs. App. State; 2/23/20) 4.0 (vs. UNC Wilmington; 3/1/20)	3 (vs. App. State; 2/22/20) 3 (vs. UNC Wilmington; 2/29/20) 3 (at TCU; 2/16/20) 4 (vs. Oakland; 3/8/20)	24 (vs. Norfolk St.; 3/7/20) 65 (vs. SEMO; 2/18/20) 41 (vs. Oakland; 3/8/20) 74 (vs. Oakland; 3/8/20)
RON COLE BRAXTON COTTONGAME COLE DANIELS ALEX DEGEN	2.0 (vs. Norfolk St.; 3/7/20) 3.2 (vs. SEMO; 2/18/20) 3.0 (vs. App. State; 2/23/20) 4.0 (vs. UNC Wilmington; 3/1/20) 4.0 (vs. Miami [Ohio]; 2/23/21)	3 (vs. App. State; 2/22/20) 3 (vs. UNC Wilmington; 2/29/20) 3 (at TCU; 2/16/20) 4 (vs. Oakland; 3/8/20) 6 (vs. Miami [Ohio]; 2/23/21)	24 (vs. Norfolk St.; 3/7/20) 65 (vs. SEMO; 2/18/20) 41 (vs. Oakland; 3/8/20) 74 (vs. Oakland; 3/8/20) 58 (vs. Miami [Ohio]; 2/23/21)
RON COLE BRAXTON COTTONGAME COLE DANIELS ALEX DEGEN RYAN HAGENOW	2.0 (vs. Norfolk St.; 3/7/20) 3.2 (vs. SEMO; 2/18/20) 3.0 (vs. App. State; 2/23/20) 4.0 (vs. UNC Wilmington; 3/1/20) 4.0 (vs. Miami [Ohio]; 2/23/21) 6.0 (vs. Miami Univ.; 3/27/18)	3 (vs. App. State; 2/22/20) 3 (vs. UNC Wilmington; 2/29/20) 3 (at TCU; 2/16/20) 4 (vs. Oakland; 3/8/20)	24 (vs. Norfolk St.; 3/7/20) 65 (vs. SEMO; 2/18/20) 41 (vs. Oakland; 3/8/20) 74 (vs. Oakland; 3/8/20) 58 (vs. Miami [Ohio]; 2/23/21) 78 (vs. Evansville; 2/18/18)
RON COLE BRAXTON COTTONGAME COLE DANIELS ALEX DEGEN RYAN HAGENOW DANIEL HARPER MASON HAZELWOOD	2.0 (vs. Norfolk St.; 3/7/20) 3.2 (vs. SEMO; 2/18/20) 3.0 (vs. App. State; 2/23/20) 4.0 (vs. UNC Wilmington; 3/1/20) 4.0 (vs. Miami [Ohio]; 2/23/21) 6.0 (vs. Miami Univ.; 3/27/18) 7.0 (vs. Norfolk St.; 3/7/20)	3 (vs. App. State; 2/22/20) 3 (vs. UNC Wilmington; 2/29/20) 3 (at TCU; 2/16/20) 4 (vs. Oakland; 3/8/20) 6 (vs. Miami [Ohio]; 2/23/21) 8 (vs. Evansville; 2/18/18)	24 (vs. Norfolk St.; 3/7/20) 65 (vs. SEMO; 2/18/20) 41 (vs. Oakland; 3/8/20) 74 (vs. Oakland; 3/8/20) 58 (vs. Miami [Ohio]; 2/23/21) 78 (vs. Evansville; 2/18/18) 104 (vs. Tennessee; 4/19/19)
RON COLE BRAXTON COTTONGAME COLE DANIELS ALEX DEGEN RYAN HAGENOW DANIEL HARPER	2.0 (vs. Norfolk St.; 3/7/20) 3.2 (vs. SEMO; 2/18/20) 3.0 (vs. App. State; 2/23/20) 4.0 (vs. UNC Wilmington; 3/1/20) 4.0 (vs. Miami [Ohio]; 2/23/21) 6.0 (vs. Miami Univ.; 3/27/18) 7.0 (vs. Norfolk St.; 3/7/20) 0.1 (vs. Miami [Ohio]; 2/23/21)	3 (vs. App. State; 2/22/20) 3 (vs. UNC Wilmington; 2/29/20) 3 (at TCU; 2/16/20) 4 (vs. Oakland; 3/8/20) 6 (vs. Miami [Ohio]; 2/23/21) 8 (vs. Evansville; 2/18/18) 11 (vs. N. Kentucky; 2/27/19)	24 (vs. Norfolk St.; 3/7/20) 65 (vs. SEMO; 2/18/20) 41 (vs. Oakland; 3/8/20) 74 (vs. Oakland; 3/8/20) 58 (vs. Miami [Ohio]; 2/23/21) 78 (vs. Evansville; 2/18/18) 104 (vs. Tennessee; 4/19/19) 11 (vs. Miami [Ohio]; 2/23/21)
RON COLE BRAXTON COTTONGAME COLE DANIELS ALEX DEGEN RYAN HAGENOW DANIEL HARPER MASON HAZELWOOD WYATT HUDEPOHL	2.0 (vs. Norfolk St.; 3/7/20) 3.2 (vs. SEMO; 2/18/20) 3.0 (vs. App. State; 2/23/20) 4.0 (vs. UNC Wilmington; 3/1/20) 4.0 (vs. Miami [Ohio]; 2/23/21) 6.0 (vs. Miami Univ.; 3/27/18) 7.0 (vs. Norfolk St.; 3/7/20) 0.1 (vs. Miami [Ohio]; 2/23/21) 2.0 (vs. Miami [Ohio]; 2/23/21)	3 (vs. App. State; 2/22/20) 3 (vs. UNC Wilmington; 2/29/20) 3 (at TCU; 2/16/20) 4 (vs. Oakland; 3/8/20) 6 (vs. Miami [Ohio]; 2/23/21) 8 (vs. Evansville; 2/18/18) 11 (vs. N. Kentucky; 2/27/19) - 2 (vs. Miami [Ohio]; 2/23/21)	24 (vs. Norfolk St.; 3/7/20) 65 (vs. SEMO; 2/18/20) 41 (vs. Oakland; 3/8/20) 74 (vs. Oakland; 3/8/20) 58 (vs. Miami [Ohio]; 2/23/21) 78 (vs. Evansville; 2/18/18) 104 (vs. Tennessee; 4/19/19) 11 (vs. Miami [Ohio]; 2/23/21) 35 (vs. Miami [Ohio]; 2/23/21)
RON COLE BRAXTON COTTONGAME COLE DANIELS ALEX DEGEN RYAN HAGENOW DANIEL HARPER MASON HAZELWOOD WYATT HUDEPOHL HOLT JONES	2.0 (vs. Norfolk St.; 3/7/20) 3.2 (vs. SEMO; 2/18/20) 3.0 (vs. App. State; 2/23/20) 4.0 (vs. UNC Wilmington; 3/1/20) 4.0 (vs. Miami [Ohio]; 2/23/21) 6.0 (vs. Miami Univ.; 3/27/18) 7.0 (vs. Norfolk St.; 3/7/20) 0.1 (vs. Miami [Ohio]; 2/23/21)	3 (vs. App. State; 2/22/20) 3 (vs. UNC Wilmington; 2/29/20) 3 (at TCU; 2/16/20) 4 (vs. Oakland; 3/8/20) 6 (vs. Miami [Ohio]; 2/23/21) 8 (vs. Evansville; 2/18/18) 11 (vs. N. Kentucky; 2/27/19) - 2 (vs. Miami [Ohio]; 2/23/21) 4 (vs. App. State; 2/22/20)	24 (vs. Norfolk St.; 3/7/20) 65 (vs. SEMO; 2/18/20) 41 (vs. Oakland; 3/8/20) 74 (vs. Oakland; 3/8/20) 58 (vs. Miami [Ohio]; 2/23/21) 78 (vs. Evansville; 2/18/18) 104 (vs. Tennessee; 4/19/19) 11 (vs. Miami [Ohio]; 2/23/21) 35 (vs. Miami [Ohio]; 2/23/21) 41 (vs. Oakland; 3/8/20)
RON COLE BRAXTON COTTONGAME COLE DANIELS ALEX DEGEN RYAN HAGENOW DANIEL HARPER MASON HAZELWOOD WYATT HUDEPOHL HOLT JONES ZACK LEE	2.0 (vs. Norfolk St.; 3/7/20) 3.2 (vs. SEMO; 2/18/20) 3.0 (vs. App. State; 2/23/20) 4.0 (vs. UNC Wilmington; 3/1/20) 4.0 (vs. Miami [Ohio]; 2/23/21) 6.0 (vs. Miami Univ.; 3/27/18) 7.0 (vs. Norfolk St.; 3/7/20) 0.1 (vs. Miami [Ohio]; 2/23/21) 2.0 (vs. Miami [Ohio]; 2/23/21) 3.0 (vs. App. State; 2/22/20)	3 (vs. App. State; 2/22/20) 3 (vs. UNC Wilmington; 2/29/20) 3 (at TCU; 2/16/20) 4 (vs. Oakland; 3/8/20) 6 (vs. Miami [Ohio]; 2/23/21) 8 (vs. Evansville; 2/18/18) 11 (vs. N. Kentucky; 2/27/19) - 2 (vs. Miami [Ohio]; 2/23/21)	24 (vs. Norfolk St.; 3/7/20) 65 (vs. SEMO; 2/18/20) 41 (vs. Oakland; 3/8/20) 74 (vs. Oakland; 3/8/20) 58 (vs. Miami [Ohio]; 2/23/21) 78 (vs. Evansville; 2/18/18) 104 (vs. Tennessee; 4/19/19) 11 (vs. Miami [Ohio]; 2/23/21) 35 (vs. Miami [Ohio]; 2/23/21) 41 (vs. Oakland; 3/8/20) 63 (vs. Arkansas; 5/3/19)
RON COLE BRAXTON COTTONGAME COLE DANIELS ALEX DEGEN RYAN HAGENOW DANIEL HARPER MASON HAZELWOOD WYATT HUDEPOHL HOLT JONES ZACK LEE TRIP LOCKHART	2.0 (vs. Norfolk St.; 3/7/20) 3.2 (vs. SEMO; 2/18/20) 3.0 (vs. App. State; 2/23/20) 4.0 (vs. UNC Wilmington; 3/1/20) 4.0 (vs. Miami [Ohio]; 2/23/21) 6.0 (vs. Miami Univ.; 3/27/18) 7.0 (vs. Norfolk St.; 3/7/20) 0.1 (vs. Miami [Ohio]; 2/23/21) 2.0 (vs. Miami [Ohio]; 2/23/21) 3.0 (vs. App. State; 2/22/20) 3.2 (vs. Arkansas; 5/3/19) 6.1 (vs. Western Ky.; 3/10/20)	3 (vs. App. State; 2/22/20) 3 (vs. UNC Wilmington; 2/29/20) 3 (at TCU; 2/16/20) 4 (vs. Oakland; 3/8/20) 6 (vs. Miami [Ohio]; 2/23/21) 8 (vs. Evansville; 2/18/18) 11 (vs. N. Kentucky; 2/27/19) - 2 (vs. Miami [Ohio]; 2/23/21) 4 (vs. App. State; 2/22/20) 5 (vs. Arkansas; 5/3/19) 8 (vs. Cincinnati; 3/3/20)	24 (vs. Norfolk St.; 3/7/20) 65 (vs. SEMO; 2/18/20) 41 (vs. Oakland; 3/8/20) 74 (vs. Oakland; 3/8/20) 58 (vs. Miami [Ohio]; 2/23/21) 78 (vs. Evansville; 2/18/18) 104 (vs. Tennessee; 4/19/19) 11 (vs. Miami [Ohio]; 2/23/21) 35 (vs. Miami [Ohio]; 2/23/21) 41 (vs. Oakland; 3/8/20) 63 (vs. Arkansas; 5/3/19) 103 (vs. Cincinnati; 3/3/20)
RON COLE BRAXTON COTTONGAME COLE DANIELS ALEX DEGEN RYAN HAGENOW DANIEL HARPER MASON HAZELWOOD WYATT HUDEPOHL HOLT JONES ZACK LEE TRIP LOCKHART DILLON MARSH	2.0 (vs. Norfolk St.; 3/7/20) 3.2 (vs. SEMO; 2/18/20) 3.0 (vs. App. State; 2/23/20) 4.0 (vs. UNC Wilmington; 3/1/20) 4.0 (vs. Miami [Ohio]; 2/23/21) 6.0 (vs. Miami Univ.; 3/27/18) 7.0 (vs. Norfolk St.; 3/7/20) 0.1 (vs. Miami [Ohio]; 2/23/21) 2.0 (vs. Miami [Ohio]; 2/23/21) 3.0 (vs. App. State; 2/22/20) 3.2 (vs. Arkansas; 5/3/19)	3 (vs. App. State; 2/22/20) 3 (vs. UNC Wilmington; 2/29/20) 3 (at TCU; 2/16/20) 4 (vs. Oakland; 3/8/20) 6 (vs. Miami [Ohio]; 2/23/21) 8 (vs. Evansville; 2/18/18) 11 (vs. N. Kentucky; 2/27/19) - 2 (vs. Miami [Ohio]; 2/23/21) 4 (vs. App. State; 2/22/20) 5 (vs. Arkansas; 5/3/19)	24 (vs. Norfolk St.; 3/7/20) 65 (vs. SEMO; 2/18/20) 41 (vs. Oakland; 3/8/20) 74 (vs. Oakland; 3/8/20) 58 (vs. Miami [Ohio]; 2/23/21) 78 (vs. Evansville; 2/18/18) 104 (vs. Tennessee; 4/19/19) 11 (vs. Miami [Ohio]; 2/23/21) 35 (vs. Miami [Ohio]; 2/23/21) 41 (vs. Oakland; 3/8/20) 63 (vs. Arkansas; 5/3/19) 103 (vs. Cincinnati; 3/3/20) 112 (vs. Tennessee; 4/18/19)
RON COLE BRAXTON COTTONGAME COLE DANIELS ALEX DEGEN RYAN HAGENOW DANIEL HARPER MASON HAZELWOOD WYATT HUDEPOHL HOLT JONES ZACK LEE TRIP LOCKHART DILLON MARSH JIMMY RAMSEY	2.0 (vs. Norfolk St.; 3/7/20) 3.2 (vs. SEMO; 2/18/20) 3.0 (vs. App. State; 2/23/20) 4.0 (vs. UNC Wilmington; 3/1/20) 4.0 (vs. Miami [Ohio]; 2/23/21) 6.0 (vs. Miami Univ.; 3/27/18) 7.0 (vs. Norfolk St.; 3/7/20) 0.1 (vs. Miami [Ohio]; 2/23/21) 2.0 (vs. Miami [Ohio]; 2/23/21) 3.0 (vs. App. State; 2/22/20) 3.2 (vs. Arkansas; 5/3/19) 6.1 (vs. Western Ky.; 3/10/20) 6.0 (vs. Tennessee; 4/18/19)	3 (vs. App. State; 2/22/20) 3 (vs. UNC Wilmington; 2/29/20) 3 (at TCU; 2/16/20) 4 (vs. Oakland; 3/8/20) 6 (vs. Miami [Ohio]; 2/23/21) 8 (vs. Evansville; 2/18/18) 11 (vs. N. Kentucky; 2/27/19) - 2 (vs. Miami [Ohio]; 2/23/21) 4 (vs. App. State; 2/22/20) 5 (vs. Arkansas; 5/3/19) 8 (vs. Cincinnati; 3/3/20) 9 (at Vanderbilt; 5/18/18)	24 (vs. Norfolk St.; 3/7/20) 65 (vs. SEMO; 2/18/20) 41 (vs. Oakland; 3/8/20) 74 (vs. Oakland; 3/8/20) 58 (vs. Miami [Ohio]; 2/23/21) 78 (vs. Evansville; 2/18/18) 104 (vs. Tennessee; 4/19/19) 11 (vs. Miami [Ohio]; 2/23/21) 35 (vs. Miami [Ohio]; 2/23/21) 41 (vs. Oakland; 3/8/20) 63 (vs. Arkansas; 5/3/19) 103 (vs. Cincinnati; 3/3/20)



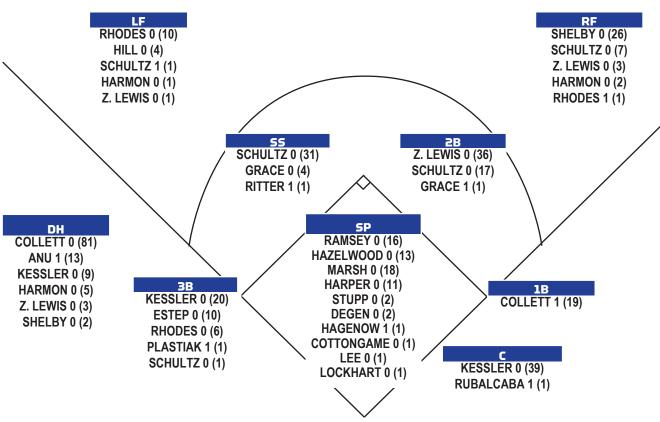
DI AVED





STARTS BY POSITION AT UK 2021 (CAREER)

CF HILL 1 (33) SHELBY 0 (31)



19-92 1-1 15-43 0-0 9-68 0-0 5-59 0-0 1-57 1-1 0-37 1-1 1-8 0-0 9-11 1-1 8-17 1-1	15-12 14-14 16-16 7-4	43-28 48-47 4 51-45 6 44-40 45-32 6-0 18-10-	34-32 30-6 16-9 - - 7-0 -	20-2 28-0 - - - - - -
9-68 0-0 5-59 0-0 1-57 1-1 0-37 1-1 1-8 0-0 9-11 1-1	15-12 14-14 16-16 7-4 15-8	2 48-47 51-45 6 44-40 45-32 6-0 18-10-	16-9 - - 7-0 -	28-0 - - - - -
5-59 0-0 1-57 1-1 0-37 1-1 1-8 0-0 9-11 1-1	14-14 16-16 7-4 15-8	51-45 44-40 45-32 6-0 18-10	- - 7-0 -	- - - - -
1-57 1-1 0-37 1-1 1-8 0-0 9-11 1-1	16-16 7-4 15-8	6 44-40 45-32 6-0 18-10	-	- - - -
0-37 1-1 1-8 0-0 9-11 1-1	7-4 15-8 -	45-32 6-0 18-10	-	- - -
1-8 0-0 9-11 1-1	15-8 -	6-0 18-10	-	- - -
9-11 1-1	-	18-10-	- ~ -	-
	- 17 16		~ -	_
8-17 1-1	17 16			
	17-10) -	-	-
8-13 1-1	17-12	2 -	-	-
2-10 0-0	12-10) -	-	-
-5 1-1	8-4	-	-	-
-1 1-1	-	-	-	-
-1 1-1	-	-	-	-
-0 0-0	1-0	-	-	-
2	2-10 0-0 5 1-1 1 1-1 1 1-1	2-10 0-0 12-10 5 1-1 8-4 1 1-1 - 1 1-1 -	2-10 0-0 12-10 - 5 1-1 8-4 - 1 1-1 1 1-1 -	2-10 0-0 12-10 5 1-1 8-4 1 1-1 1 1-1





2021 PRESEASON HONORS

T.J. COLLETT (G-Sr., 1B)

- FIRST-TEAM PRESEASON ALL-AMERICA, DH (PERFECT GAME, 2021)
- First-Team Coaches Preseason All-SEC, 1B (2021)
- FIRST-TEAM PRESEASON ALL-SEC, DH (PERFECT GAME, 2021)
- Preseason No. 17 First Baseman (D1Baseball, 2021)
- Bobby Bragan Collegiate Slugger Award Watch List (2021)

ALEX DEGEN (Jr., RHP)

2021 UK ATHLETICS FRANK G. HAM SOCIETY OF CHARACTER INDUCTEE

RYAN HAGENOW (FR., RHP)

• No. 8 Incoming Freshman (Perfect Game)

MASON HAZELWOOD (Sr., LHP)

• Preseason No. 36 Starting Pitcher (D1Baseball, 2021)

CAM HILL (Jr., OF)

• 2021 UK ATHLETICS FRANK G. HAM SOCIETY OF CHARACTER INDUCTEE

JIMMY RAMSEY (Sr., RHP)

• Preseason No. 42 Relief Pitcher (D1Baseball, 2021)

JOHN RHODES (So., OF)

- FIRST-TEAM PRESEASON ALL-AMERICA, 2021 (NCBWA)
- THIRD-TEAM PRESEASON ALL-AMERICA, 2021 (BASEBALL AMERICA, D1 BASEBALL, COLLEGIATE BASEBALL NEWS)
- Preseason No. 10 Outfielder (D1Baseball, 2021)
- No. 20 Second-Year College Prospect, 2021 (Pérfect Game)
- \bullet National co-Freshman of the Year (Collegiate Baseball News, 2020)

RYAN RITTER (So., IF)

- Preseason No. 15 Shortstop (D1Baseball, 2021)
- No. 65 Second-Year College Prospect, 2021 (Perfect Game)

AUSTIN SCHULTZ (Jr., IF/OF)

- FIRST-TEAM PRESEASON ALL-AMERICA, 2021 (NCBWA)
- SECOND-TEAM PRESEASON ALL-AMERICA, 2021 (COLLEGIATE BASEBALL NEWS)
- Preseason No. 50 Outfielder (D1Baseball, 2021)
- No. 62 THIRD-YEAR COLLEGE PROSPECT, 2021 (PERFECT GAME)



MLB TRAINING GROUND

Kentucky has made its presence felt in the Major League Baseball Draft in recent years with 24 players selected during the Nick Mingione era, including 21 in 2017 and 2018, which was the most of any college program in the country over that span. In Evan White (2017) and Zack Thompson (2019) the Cats have had two first-round selections under Mingione. In the last four drafts:

- 13 Wildcats were selected in the first 10 rounds.
- Six were selected in the first five rounds, including first-rounders Evan White (2017) and Zack Thompson (2019).
- The 13 picks in 2018 are the second-most for any school in a single draft since 2006 and tied for an SEC record with Texas A&M (2016) and national champion Vanderbilt (2019).
- The 14 underclassmen drafted during that span earned \$10.435 million in signing bonus money, an average of \$745,358 per player.
 - All but one draftee was selected higher than previously selected.
 - 15 of the draftees had not previously been drafted.
- White was named a 2020 AL Gold Glove winner, the first rookie first baseman in either league to win the award since is inception in 1957.
- Along with White having already made his MLB debut, Zach Pop and Zach Reks each have been added to their organization's 40-man rosters.









"THE HOOK"

One of the personal touches to the Wildcats' new home, Kentucky Proud Park, is "The Hook," which is the name of the visting bullpen just beyond the right field wall. The name is a tribute to former UK pitcher Jonathan Hooker, who pitched for the Cats from 1998-2001, and died in the plane crash of Comair Flight 5191 on Aug. 27, 2006 in Lexington.

Hooker and his wife, Scarlett Parsley, were married the night before and were on the early-morning flight headed to their honeymoon when the pilots attempted to take off from the wrong runway and crashed into a neighboring field. Forty-nine of the 50 people on board were killed, including both Hooker and Parsley.

The London, Ky. native was a beloved teammate and member of UK Baseball and his family was honored on Mar. 29, 2019 during an in-game ceremony to officially unveil "The Hook," which features a sign and memorial to the former Wildcat.



The Hooker Family was honored on March 29, 2019 in memory of the late Jonathan Hooker and his wife, Scarlett Parsley, who died in crash of Comair Flight 5191 in August 2006.

WALK IT OFF

The Cats' 10 most recent walk-off victories

DATE	OPPONENT	Score	FINAL PLAY
3/4/20	Murray State	9-8	Solo Home Run
2/23/20	Appalachian State	8-7 (15)	RBI Walk
3/10/19	Middle Tennessee	5-4	Two-Run Home Run
2/27/19	Northern Kentucky	5-4	RBI Single
3/23/18	No. 9 Auburn	5-4	Wild Pitch
2/27/18	Western Kentucky	4-3	Wild Pitch
5/8/16	No. 2 South Carolina	5-4 (12)	Solo Home Run
4/23/16	Arkansas	5-4 (7)	RBI Single
4/9/16	Alabama	6-2	Grand Slam
3/27/16	No. 1 Florida	5-4 (10)	Wild Pitch

CATS IN THE PROS

*highest level reached in 2020; team is 2021 organization

MAJOR LEAGUE BASEBALL*

Kyle Cody - Texas Rangers

TREVOR GOTT - SAN FRANCISCO GIANTS

ANDY GREEN - CHICAGO CUBS (COACH)

Luke Maile - Milwaukee Brewers

JAMES PAXTON - SEATTLE MARINERS

JT RIDDLE - MINNESOTA TWINS

TAYLOR ROGERS - MINNESOTA TWINS

CHRIS RUSIN - ATLANTA BRAVES

CHANDLER SHEPHERD - MINNESOTA TWINS

EVAN WHITE - SEATTLE MARINERS

MINOR LEAGUE BASEBALL

(^40-man MLB roster)

ANDREW ALBERS (TWINS)

ZACK BROWN (BREWERS)

CARSON COLEMAN (YANKEES)

KOLE COTTAM (RED SOX)

COLLIN COWGILL - ARKANSAS TRAVELERS, AA (MANAGER)

ZACH HAAKE (ROYALS)

VINCE HARRISON - HILLSBORO HOPS, A-ADV. (MANAGER)

LUKE HEYER (DODGERS)

SEAN HJELLE (GIANTS)

JUSTIN LEWIS (DIAMONDBACKS)

ZACH LOGUE (BLUE JAYS)

RILEY MAHAN (MARLINS)

TRISTAN POMPEY (MARLINS)

^Zach Pop (Marlins)

^ZACH REKS (DODGERS)

LOGAN SALOW (DODGERS)

RYAN SHINN (METS)

ZACK THOMPSON (CARDINALS)

^Ka'ai Tom (ATHLETICS)











KENTUCKY BATTING ORDER

GAME123456789MIAMI (OHIO)SchultzRhodesCollettAnuRubalcabaHillPlastiakRitterGrace









KENTUCKY STARTING LINEUP

GAME	C	1B	2B	SS	3B	LF	CF	RF	DH
MIAMI (OHIO)	RUBALCABA	COLLETT	GRACE	RITTER	PLASTIAK	Schultz	HILL	RHODES	Anu







HEAD COACH NICK MINGIONE

Kentucky fans have quickly created a bond with **Nick Mingione**, whose infectious and unrelenting enthusiasm and down-to-earth personality has earned legions of new fans. Although it is certainly an ingredient in Mingione's on-field success, getting the best out of his players has been the biggest factor in the success he's achieved everywhere he's been...In 17 full seasons of coaching the teams he's been involved with have averaged 38 victories a year and advanced to the postseason 10 times with two national runner-up finishes.

Mingione had a brilliant playing career at Embry-Riddle - he ranks 10th on its career hits list - where he helped lead the program to 154 victories and three NAIA World Series appearances in three seasons as an assistant. When he arrived at Kentucky in 2006 he was immediately part of what is still the Cats' only SEC championship club, then smelled success at Mississippi State before returning to the one place he had always wanted to be a head coach - UK. First season, first Super Regional appearance for the Cats.

He made it a point to have his team involved in the community, part of his "Student. Person. Player." guiding principle of the program, participating in numerous philanthropic events in Lexington while also taking time for more than 100 local speaking engagements. In his first season his ethos for the program was on full display as UK players earned SEC Pitcher of the Year, SEC Scholar Athlete of the Year and SEC Community Service Team honors.

Mingione became the winngest UK coach during the first three seasons of his tenure with 103 total wins and 39 in SEC play. The success has carried over to the Major League Baseball Draft, where Mingione and his staff's ability to groom players for a professional career has led to 24 players being selected in the past five MLB Drafts. The 21 players selected in the 2017 and 2018 drafts were the most of any program in the country and Mignione has helped mentor two top 20 overall picks in first baseman Evan White (17th, 2017) and left-handed pitcher Zack Thompson (19th, 2019).

Mingione has a sterling reputation as a recruiter. Over the 13 seasons at Kentucky and Mississippi State for which recruiting rankings are final, he has helped land classes with an average ranking of 15th, including top-three classes in 2013-15. He also has an unmatched track record of player development, coaching 77 players selected in the MLB Draft, as well as 45 All-Americans and six conference players of the year. His first recruiting class at Kentucky was ranked in the Top 10 of all the major industry outlets.



MINGIONE VS. ALL OPPONENTS

Alabama 1-2 Appalachian State 3-0 Arkansas 1-5 Auburn 2-2 Austin Peay 3-0 Boston College 0-1 Canisius 3-0 Cincinnati 2-1 Delaware 0-1 Eastern Kentucky 3-0 Evansville 1-0 Florida 3-6 Georgia 4-5 Houston 1-0 Indiana 4-0 Liberty 0-1 Lipscomb 1-0 Louisiana 1-0 Louisiana 1-0 Louisiana 1-0 Louisiana 1-0 Michigan 1-0 Michigan 1-0 Michigan 1-0 Midle Tennessee 3-0 Mississippi State 3-3 Missouri 5-4 Morehead State 2-0 Murray State 3-0 Norfolk State 1-0 <tr< th=""><th>OPPONENTRECORDAlabama1-2</th></tr<>	OPPONENTRECORDAlabama1-2
Appalachian State 3-0 Arkansas 1-5 Auburn 2-2 Boston College 0-1 Canisius 3-0 Cincinnati 2-1 Delaware 0-1 Eastern Kentucky 3-0 Evansville 1-0 Florida 3-6 Georgia 4-5 Houston 1-0 Indiciana 1-0 Lipscomb 1-0 Louissiana 1-0 Louisville 2-6 LSU 2-5 Miami (Ohio) 5-0 Michigan 1-0 Middle Tennessee 3-0 Mississispip State 3-3 Missouri 5-4 Morehead State 2-0 Norfolk State 1-0 Norfolk State 1-0 North Carolina 0-3 North Carolina State 2-1 North Carolina State 2-1 Ohio 1-0 Ole Miss <	Alabama 1-2
Aubtin Peay. 3-0 Boston College. 0-1 Canisius. 3-0 Cincinnati. 2-1 Delaware. 0-1 Eastern Kentucky. 3-0 Evansville. 1-0 Florida. 3-6 Georgia. 4-5 Houston. 1-0 Indiana. 4-0 Liberty. 0-1 Lipscomb. 1-0 Louisiana. 1-0 Louisville. 2-5 Miami (Ohio). 5-0 Michigan. 1-0 Michigan. 1-0 Middle Tennessee. 3-0 Mississippi State. 3-3 Missouri. 5-4 Morehead State. 2-0 Murray State. 3-0 Norfolk State. 1-0 North Carolina. 0-3 North Carolina State. 2-1 North Carolina State. 2-1 Ohio. 1-0 Ohio. 1-0 Oll	Appalachian State 3-0
Austin Peay	Arkansas
Boston College	Auburn2-2
Boston College	Austin Peav
Canisius 3-0 Cincinnati 2-1 Delaware 0-1 Evansville 1-0 Florida 3-6 Georgia 4-5 Houston 1-0 Indiana 4-0 Liberty 0-1 Lipscomb 1-0 Louisville 2-6 LSU 2-5 Miami (Ohio) 5-0 Michigan 1-0 Middle Tennessee 3-0 Mississippi State 3-3 Missouri 5-4 Morehead State 2-0 Murray State 3-0 Norfolk State 1-0 North Carolina 0-3 North Carolina State 2-1 Northern Kentucky 2-1 Oakland 5-0 Ohio 1-0 Old Dominion 1-0 Old Dominion 1-0 Old Dominion 1-0 Old Dominion 1-0 Old Miss 4-2	
Cincinnati 2-1 Delaware 0-1 Esatern Kentucky 3-0 Evansville 1-0 Florida 3-6 Georgia 4-5 Houston 1-0 Indiana 4-0 Liberty 0-1 Lipscomb 1-0 Louisiana 1-0 Louisville 2-6 LSU 2-5 Miami (Ohio) 5-0 Michigan 1-0 Middle Tennessee 3-0 Mississispi State 3-3 Missouri 5-4 Morehead State 2-0 Murray State 3-0 Norfolk State 1-0 North Carolina State 2-1 Northern Kentucky 2-1 Ochio 1-0 Old Dominion 1-0 Old Dominion 1-0 Old Miss 4-2 Sam Houston State 1-0 Southeast Missouri 1-0 Southern Illinois-Edwar	
Delaware 0-1 Eastern Kentucky 3-0 Evansville 1-0 Florida 3-6 Georgia 4-5 Houston 1-0 Indiana 4-0 Liberty 0-1 Lipscomb 1-0 Louisville 2-6 LSU 2-5 Miami (Ohio) 5-0 Michigan 1-0 Midel Tennessee 3-0 Mississispip State 3-3 Missouri 5-4 Morehead State 2-0 Norfolk State 1-0 North Carolina State 2-1 North Carolina State 2-1 Northern Kentucky 2-1 Oakland 5-0 Ohio 1-0 Old Dominion 1-0 Ole Miss 4-2 Sam Houston State 1-0 Southeast Missouri 1-0 Southeast Missouri 1-0 Southeast Missouri 1-0 Tenn	
Eastern Kentucky 3-0 Evansville 1-0 Florida 3-6 Georgia 4-5 Houston 1-0 Indiana 4-0 Liberty 0-1 Louiscomb 1-0 Louisaina 1-0 Louisville 2-6 LSU 2-5 Miami (Ohio) 5-0 Michigan 1-0 Middle Tennessee 3-0 Mississippi State 3-3 Missouri 5-4 Morehead State 2-0 Murray State 3-0 Norflok State 1-0 North Carolina State 2-1 North Carolina State 2-1 North Carolina State 2-1 Ohio 1-0 Old Dominion 1-0 Ole Miss 4-2 Sam Houston State 1-0 South Carolina 6-5 Southeast Missouri 1-0 Southeast Missouri 1-0 <t< td=""><td></td></t<>	
Evansville	
Florida	
Georgia 4-5 Houston 1-0 Indiana 4-0 Liberty 0-1 Lipscomb 1-0 Louisville 2-6 LSU 2-5 Miami (Ohio) 5-0 Michigan 1-0 Middle Tennessee 3-0 Mississispip State 3-3 Missouri 5-4 Morehead State 2-0 Norfolk State 1-0 Norfolk State 1-0 North Carolina 0-3 North Carolina State 2-1 Northern Kentucky 2-1 Oakland 5-0 Ohio 1-0 Old Dominion 1-0 Ole Miss 4-2 Sam Houston State 1-0 Southeast Missouri<	
Houston	
Indiana	•
Liberty 0-1 Lipscomb 1-0 Louisville 2-6 LSU 2-5 Miami (Ohio) 5-0 Michigan 1-0 Middle Tennessee 3-0 Mississippi State 3-3 Missouri 5-4 Morehead State 2-0 Murray State 3-0 Norfolk State 1-0 North Carolina 0-3 North Carolina State 2-1 Northern Kentucky 2-1 Oakland 5-0 Ohio 1-0 Old Dominion 1-0 Ole Miss 4-2 Sam Houston State 1-0 South Carolina 6-5 Southeast Missouri 1-0 Southern Illinois-Edwardsville 1-0 St. Joseph's 1-0 TCU 0-3 Tennessee 4-5 Tennessee Tech 1-0 Texas A&M 3-3 Texas Tech 2-4	
Lipscomb	
Louisiana 1-0 Louisville 2-6 LSU 2-5 Miami (Ohio) 5-0 Michigan 1-0 Middle Tennessee 3-0 Mississippi State 3-3 Missouri 5-4 Morehead State 2-0 Murray State 3-0 Norfolk State 1-0 North Carolina 0-3 North Carolina State 2-1 Northern Kentucky 2-1 Oakland 5-0 Ohio 1-0 Old Dominion 1-0 Old Dominion 1-0 Ole Miss 4-2 Sam Houston State 1-0 South Carolina 6-5 Southeast Missouri 1-0 Southeast Missouri 1-0 Southeast Missouri 1-0 St. Joseph's 1-0 TCU 0-3 Tennessee 4-5 Tennessee 4-5 Tennessee Tech 1-0	
Louisville 2-6 LSU 2-5 Miami (Ohio) 5-0 Michigan 1-0 Middle Tennessee 3-0 Mississippi State 3-3 Missouri 5-4 Morehead State 2-0 Murray State 3-0 Norfolk State 1-0 North Carolina 0-3 Northern Kentucky 2-1 Oakland 5-0 Ohio 1-0 Old Dominion 1-0 Ole Miss 4-2 Sam Houston State 1-0 South Carolina 6-5 Southeast Missouri 1-0 Southern Illinois-Edwardsville 1-0 St. Joseph's 1-0 TCU 0-3 Tennessee 4-5 Tennessee-Martin 1-0 Texas A&M 3-3 Texas Tech 2-4 UC-Santa Barbara 3-0 UNC Wilmington 0-3 USC Upstate 2-0	
LSU 2-5 Miami (Ohio) 5-0 Michigan 1-0 Middle Tennessee 3-0 Mississippi State 3-3 Missouri 5-4 Morehead State 2-0 Norfolk State 1-0 North Carolina 0-3 North Carolina State 2-1 Northern Kentucky 2-1 Oakland 5-0 Ohio 1-0 Old Dominion 1-0 Ole Miss 4-2 Sam Houston State 1-0 South Carolina 6-5 Southeast Missouri 1-0 Southern Illinois-Edwardsville 1-0 St. Joseph's 1-0 TCU 0-3 Tennessee 4-5 Tennessee Pach 1-0 Texas A&M 3-3 Texas Tech 2-4 UC-Santa Barbara 3-0 UNC Wilmington 0-3 USC Upstate 2-0 Vanderbilt 2-7	
Miami (Ohio) 5-0 Michigan 1-0 Middle Tennessee 3-0 Mississippi State 3-3 Missouri 5-4 Morehead State 2-0 Morray State 3-0 Norfolk State 1-0 North Carolina 0-3 North Carolina State 2-1 Northern Kentucky 2-1 Oakland 5-0 Ohio 1-0 Old Dominion 1-0 Ole Miss 4-2 Sam Houston State 1-0 South Carolina 6-5 Southeast Missouri 1-0 Southern Illinois-Edwardsville 1-0 St. Joseph's 1-0 TCU 0-3 Tennessee 4-5 Tennessee Alartin 1-0 Texas A&M. 3-3 Texas Tech 2-4 UC-Santa Barbara 3-0 UNC Wilmington 0-3 USC Upstate 2-0 Vanderbilt 2-7	
Michigan 1-0 Middle Tennessee 3-0 Mississippi State 3-3 Missouri 5-4 Morehead State 2-0 Norfolk State 1-0 North Carolina 0-3 North Carolina State 2-1 Northern Kentucky 2-1 Oakland 5-0 Ohio 1-0 Old Dominion 1-0 Ole Miss 4-2 Sam Houston State 1-0 South Carolina 6-5 Southeast Missouri 1-0 Southern Illinois-Edwardsville 1-0 St. Joseph's 1-0 TCU 0-3 Tennessee 4-5 Tennessee Alartin 1-0 Texas A&M 3-3 Texas Tech 2-4 UC-Santa Barbara 3-0 UNC Wilmington 0-3 USC Upstate 2-0 Vanderbilt 2-7 Western Carolina 1-0 Western Kentucky 6-0 Wofford 1-0 Wright S	
Middle Tennessee 3-0 Mississippi State 3-3 Missouri 5-4 Morehead State 2-0 Murray State 3-0 Norfolk State 1-0 North Carolina 0-3 North Carolina State 2-1 Northern Kentucky 2-1 Oakland 5-0 Ohio 1-0 Old Dominion 1-0 Ole Miss 4-2 Sam Houston State 1-0 South Carolina 6-5 Southeast Missouri 1-0 Southern Illinois-Edwardsville 1-0 St. Joseph's 1-0 TCU 0-3 Tennessee 4-5 Tennessee Admitin 1-0 Texas A&M 3-3 Texas Tech 2-4 UC-Santa Barbara 3-0 UNC Wilmington 0-3 USC Upstate 2-0 Vanderbilt 2-7 Western Carolina 1-0 Western Kentucky 6-0 Wofford 1-0 Wrig	
Mississippi State 3-3 Missouri 5-4 Morehead State 2-0 Murray State 3-0 Norfolk State 1-0 North Carolina 0-3 North Carolina State 2-1 Northern Kentucky 2-1 Oakland 5-0 Ohio 1-0 Old Dominion 1-0 Ole Miss 4-2 Sam Houston State 1-0 South Carolina 6-5 Southeast Missouri 1-0 Southern Illinois-Edwardsville 1-0 St. Joseph's 1-0 TCU 0-3 Tennessee 4-5 Tennessee Pach 1-0 Texas A&M 3-3 Texas A&M 3-3 Texas Tech 2-4 UC-Santa Barbara 3-0 UNC Wilmington 0-3 USC Upstate 2-0 Vanderbilt 2-7 Western Carolina 1-0 Western Kentucky 6-0 <td></td>	
Missouri 5-4 Morehead State 2-0 Murray State 3-0 Norflok State 1-0 North Carolina 0-3 North Carolina State 2-1 Northern Kentucky 2-1 Oakland 5-0 Ohio 1-0 Old Dominion 1-0 Ole Miss 4-2 Sam Houston State 1-0 South Carolina 6-5 Southeast Missouri 1-0 Southern Illinois-Edwardsville 1-0 St. Joseph's 1-0 TCU 0-3 Tennessee 4-5 Tennessee 4-5 Tennessee Tech 1-0 Texas A&M 3-3 Texas Tech 2-4 UC-Santa Barbara 3-0 UNC Wilmington 0-3 USC Upstate 2-0 Vanderbilt 2-7 Western Carolina 1-0 Western Kentucky 6-0 Wofford 1-0 <td></td>	
Morehead State 2-0 Murray State 3-0 Norfolk State 1-0 North Carolina 0-3 North Carolina State 2-1 Northern Kentucky 2-1 Oakland 5-0 Ohio 1-0 Old Dominion 1-0 Ole Miss 4-2 Sam Houston State 1-0 South Carolina 6-5 Southeast Missouri 1-0 St Joseph's 1-0 TCU 0-3 Tennessee 4-5 Tennessee 4-5 Tennessee Martin 1-0 Tensessee-Martin 1-0 Texas A&M 3-3 Texas Tech 2-4 UC-Santa Barbara 3-0 UNC Wilmington 0-3 USC Upstate 2-0 Vanderbilt 2-7 Western Kentucky 6-0 Wofford 1-0 Wright State 1-0	
Murray State 3-0 Norfolk State 1-0 North Carolina 0-3 North Carolina State 2-1 Northern Kentucky 2-1 Oakland 5-0 Ohio 1-0 Old Dominion 1-0 Ole Miss 4-2 Sam Houston State 1-0 South Carolina 6-5 Southeast Missouri 1-0 Southern Illinois-Edwardsville 1-0 St. Joseph's 1-0 TCU 0-3 Tennessee 4-5 Tennessee-Martin 1-0 Tensessee-Martin 1-0 Texas A&M 3-3 Texas Tech 2-4 UC-Santa Barbara 3-0 UNC Wilmington 0-3 USC Upstate 2-0 Vanderbilt 2-7 Western Kentucky 6-0 Wofford 1-0 Wright State 1-0	
Norfolk State 1-0 North Carolina 0-3 North Carolina State 2-1 Northern Kentucky 2-1 Oakland 5-0 Ohio 1-0 Old Dominion 1-0 Ole Miss 4-2 Sam Houston State 1-0 South Carolina 6-5 Southeast Missouri 1-0 Southern Illinois-Edwardsville 1-0 St. Joseph's 1-0 TCU 0-3 Tennessee 4-5 Tennessee-Martin 1-0 Texas A&M 3-3 Texas Tech 2-4 UC-Santa Barbara 3-0 UNC Wilmington 0-3 USC Upstate 2-0 Vanderbilt 2-7 Western Kentucky 6-0 Wofford 1-0 Wright State 1-0	
North Carolina 0-3 North Carolina State 2-1 Northern Kentucky 2-1 Oakland 5-0 Ohio 1-0 Old Dominion 1-0 Ole Miss 4-2 Sam Houston State 1-0 South Carolina 6-5 Southeast Missouri 1-0 Southern Illinois-Edwardsville 1-0 St. Joseph's 1-0 TCU 0-3 Tennessee 4-5 Tennessee-Martin 1-0 Texas A&M 3-3 Texas Tech 2-4 UC-Santa Barbara 3-0 UNC Wilmington 0-3 USC Upstate 2-0 Vanderbilt 2-7 Western Carolina 1-0 Western Kentucky 6-0 Wofford 1-0 Wright State 1-0	
North Carolina State. 2-1 Northern Kentucky 2-1 Oakland 5-0 Ohio 1-0 Old Dominion 1-0 Ole Miss 4-2 Sam Houston State 1-0 South Carolina 6-5 Southeast Missouri 1-0 Southern Illinois-Edwardsville 1-0 St. Joseph's 1-0 TCU 0-3 Tennessee 4-5 Tennessee-Martin 1-0 Texas A&M 3-3 Texas Tech 2-4 UC-Santa Barbara 3-0 UNC Wilmington 0-3 USC Upstate 2-0 Vanderbilt 2-7 Western Carolina 1-0 Western Kentucky 6-0 Wofford 1-0 Wright State 1-0	
Northern Kentucky 2-1 Oakland 5-0 Ohio 1-0 Old Dominion 1-0 Ole Miss 4-2 Sam Houston State 1-0 South Carolina 6-5 Southeast Missouri 1-0 Southern Illinois-Edwardsville 1-0 St. Joseph's 1-0 TCU 0-3 Tennessee 4-5 Tennessee Pach 1-0 Texas A&M 3-3 Texas Tech 2-4 UC-Santa Barbara 3-0 UNC Wilmington 0-3 USC Upstate 2-0 Vanderbilt 2-7 Western Carolina 1-0 Western Kentucky 6-0 Wofford 1-0 Wright State 1-0	
Oakland 5-0 Ohio 1-0 Old Dominion 1-0 Ole Miss 4-2 Sam Houston State 1-0 South Carolina 6-5 Southeast Missouri 1-0 Southern Illinois-Edwardsville 1-0 St. Joseph's 1-0 TCU 0-3 Tennessee 4-5 Tennessee Parch 1-0 Tennessee Tech 1-0 Texas A&M 3-3 Texas Tech 2-4 UC-Santa Barbara 3-0 UNC Wilmington 0-3 USC Upstate 2-0 Vanderbilt 2-7 Western Carolina 1-0 Western Kentucky 6-0 Wofford 1-0 Wright State 1-0	
Ohio 1-0 Old Dominion 1-0 Ole Miss 4-2 Sam Houston State 1-0 South Carolina 6-5 Southeast Missouri 1-0 Southern Illinois-Edwardsville 1-0 St. Joseph's 1-0 TCU 0-3 Tennessee 4-5 Tennessee-Martin 1-0 Texas A&M 3-3 Texas Tech 2-4 UC-Santa Barbara 3-0 UNC Wilmington 0-3 USC Upstate 2-0 Vanderbilt 2-7 Western Carolina 1-0 Western Kentucky 6-0 Wofford 1-0 Wright State 1-0	
Old Dominion 1-0 Ole Miss 4-2 Sam Houston State 1-0 South Carolina 6-5 Southeast Missouri 1-0 Southern Illinois-Edwardsville 1-0 St. Joseph's 1-0 TCU 0-3 Tennessee 4-5 Tennessee-Martin 1-0 Texas A&M 3-3 Texas Tech 2-4 UC-Santa Barbara 3-0 UNC Wilmington 0-3 USC Upstate 2-0 Vanderbilt 2-7 Western Carolina 1-0 Western Kentucky 6-0 Wofford 1-0 Wright State 1-0	
Ole Miss 4-2 Sam Houston State 1-0 South Carolina 6-5 Southeast Missouri 1-0 Southern Illinois-Edwardsville 1-0 St. Joseph's 1-0 TCU 0-3 Tennessee 4-5 Tennessee-Martin 1-0 Tennessee Tech 1-0 Texas A&M 3-3 Texas Tech 2-4 UC-Santa Barbara 3-0 UNC Wilmington 0-3 USC Upstate 2-0 Vanderbilt 2-7 Western Carolina 1-0 Western Kentucky 6-0 Wofford 1-0 Wright State 1-0	
Sam Houston State 1-0 South Carolina 6-5 Southeast Missouri 1-0 Southern Illinois-Edwardsville 1-0 St. Joseph's 1-0 TCU 0-3 Tennessee 4-5 Tennessee-Martin 1-0 Texas See-Martin 1-0 Texas A&M 3-3 Texas Tech 2-4 UC-Santa Barbara 3-0 UNC Wilmington 0-3 USC Upstate 2-0 Vanderbilt 2-7 Western Carolina 1-0 Western Kentucky 6-0 Wofford 1-0 Wright State 1-0	
South Carolina 6-5 Southeast Missouri 1-0 Southern Illinois-Edwardsville 1-0 St. Joseph's 1-0 TCU 0-3 Tennessee 4-5 Tennessee-Martin 1-0 Tensessee-Martin 1-0 Texas A&M 3-3 Texas Tech 2-4 UC-Santa Barbara 3-0 UNC Wilmington 0-3 USC Upstate 2-0 Vanderbilt 2-7 Western Carolina 1-0 Western Kentucky 6-0 Wofford 1-0 Wright State 1-0	
Southeast Missouri 1-0 Southern Illinois-Edwardsville 1-0 St. Joseph's 1-0 TCU 0-3 Tennessee 4-5 Tennessee-Martin 1-0 Texas A&M 3-3 Texas Tech 2-4 UC-Santa Barbara 3-0 UNC Wilmington 0-3 USC Upstate 2-0 Vanderbilt 2-7 Western Carolina 1-0 Western Kentucky 6-0 Wofford 1-0 Wright State 1-0	
Southern Illinois-Edwardsville 1-0 St. Joseph's 1-0 TCU 0-3 Tennessee 4-5 Tennessee-Martin 1-0 Tennessee Tech 1-0 Texas A&M 3-3 Texas Tech 2-4 UC-Santa Barbara 3-0 UNC Wilmington 0-3 USC Upstate 2-0 Vanderbilt 2-7 Western Carolina 1-0 Western Kentucky 6-0 Wofford 1-0 Wright State 1-0	
St. Joseph's 1-0 TCU 0-3 Tennessee 4-5 Tennessee-Martin 1-0 Tennessee Tech 1-0 Texas A&M 3-3 Texas Tech 2-4 UC-Santa Barbara 3-0 UNC Wilmington 0-3 USC Upstate 2-0 Vanderbilt 2-7 Western Carolina 1-0 Western Kentucky 6-0 Wofford 1-0 Wright State 1-0	
TCU 0-3 Tennessee 4-5 Tennessee-Martin 1-0 Tennessee Tech 1-0 Texas A&M 3-3 Texas Tech 2-4 UC-Santa Barbara 3-0 UNC Wilmington 0-3 USC Upstate 2-0 Vanderbilt 2-7 Western Carolina 1-0 Western Kentucky 6-0 Wofford 1-0 Wright State 1-0	Southern Illinois-Edwardsville1-0
Tennessee 4-5 Tennessee-Martin 1-0 Tennessee Tech 1-0 Texas A&M 3-3 Texas Tech 2-4 UC-Santa Barbara 3-0 UNC Wilmington 0-3 USC Upstate 2-0 Vanderbilt 2-7 Western Carolina 1-0 Western Kentucky 6-0 Wofford 1-0 Wright State 1-0	
Tennessee-Martin 1-0 Tennessee Tech 1-0 Texas A&M 3-3 Texas Tech 2-4 UC-Santa Barbara 3-0 UNC Wilmington 0-3 USC Upstate 2-0 Vanderbilt 2-7 Western Carolina 1-0 Western Kentucky 6-0 Wofford 1-0 Wright State 1-0	
Tennessee Tech 1-0 Texas A&M. 3-3 Texas Tech 2-4 UC-Santa Barbara 3-0 UNC Wilmington. 0-3 USC Upstate 2-0 Vanderbilt. 2-7 Western Carolina 1-0 Western Kentucky 6-0 Wofford 1-0 Wright State 1-0	
Texas A&M. 3-3 Texas Tech 2-4 UC-Santa Barbara. 3-0 UNC Wilmington. 0-3 USC Upstate 2-0 Vanderbilt. 2-7 Western Carolina 1-0 Wofford 1-0 Wright State 1-0	
Texas Tech 2-4 UC-Santa Barbara 3-0 UNC Wilmington 0-3 USC Upstate 2-0 Vanderbilt 2-7 Western Carolina 1-0 Wofford 1-0 Wright State 1-0	
UC-Santa Barbara. 3-0 UNC Wilmington. 0-3 USC Upstate. 2-0 Vanderbilt. 2-7 Western Carolina 1-0 Western Kentucky. 6-0 Wofford 1-0 Wright State 1-0	
UNC Wilmington. 0-3 USC Upstate 2-0 Vanderbilt. 2-7 Western Carolina 1-0 Western Kentucky 6-0 Wofford 1-0 Wright State 1-0	
USC Upstate 2-0 Vanderbilt 2-7 Western Carolina 1-0 Western Kentucky 6-0 Wofford 1-0 Wright State 1-0	
Vanderbilt 2-7 Western Carolina 1-0 Western Kentucky 6-0 Wofford 1-0 Wright State 1-0	
Western Carolina 1-0 Western Kentucky 6-0 Wofford 1-0 Wright State 1-0	
Western Kentucky 6-0 Wofford 1-0 Wright State 1-0	
Wofford 1-0 Wright State 1-0	
Wright State1-0	
xavier3-1	
	xavier3-1
TOTALS:	TOTALS: 115-80

(*2021 opponents in bold)







NICK MINGIONE - 2017 NATIONAL AND SEC COACH OF THE YEAR

MINGIONE BY THE NUMBERS

309 - SEC Academic Honor Roll selections

77 - Players coached who have been selected in the Major League Baseball Draft

48 - All-Conference honors coached

45 - All-American honors coached

18 - Seasons as a college baseball coach

14 - Nationally-ranked recruiting classes (2006-07, 2009-20)

10 - NCAA Regionals (2003-06, 2011-14, 2016, 2017)

5 - Conference championships (2003-06, 2012, 2016)

5 - Conference Players of the Year coached (2004-06, 2012, 2016, 2017)


5 - College World Series (1999, 2003-05, 2013)

4 - SEC Scholar Athlete of the Year (2013, 2014, 2015, 2017)

2 - National Championship finalists (2005, 2013)

1 - Senior CLASS Award winner (2018)

- National and SEC Coach of the Year (2017)



Student. Person. Player.

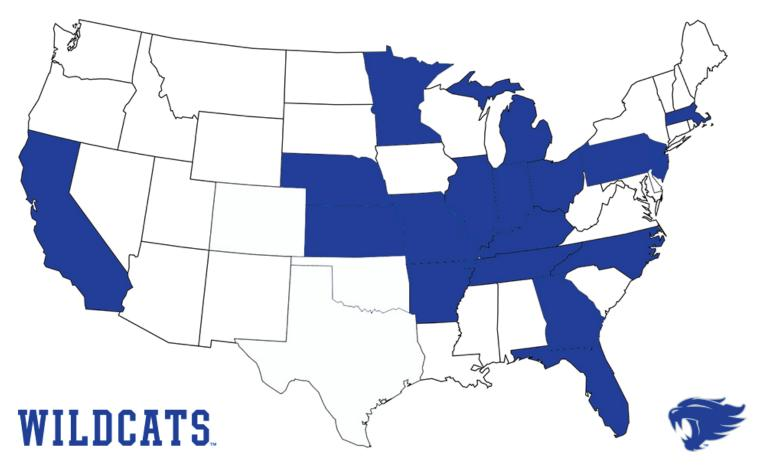
COACH MINGIONE IS PASSIONATE ABOUT DEVELOPING STUDENT-ATHLETES IN THREE AREAS: STUDENT. PERSON. PLAYER.







2021 WILDCATS ON THE MAP



ARKANSAS (2)

CHASE BRYAN (WHITE HALL) HOUSTON KING (CABOT)

CALIFORNIA (2)

HOLT JONES (SANTA MONICA) ALONZO RUBALCABA (FAIRFIELD)

FLORIDA(2)

ORAJ ANU (ORLANDO)
DEVIN BURKES (OCALA)

GEORGIA (2)

ZEKE LEWIS (ATLANTA)
COLE STUPP (MILTON)

ILLINOIS (4)

ZACH KAMMIN (WOODSTOCK)
ZACK LEE (EFFINGHAM)
JACOB PLASTIAK (CHICAGO)
RYAN RITTER (TINLEY PARK)

INDIANA (1)

T.J. COLLETT (TERRE HAUTE)

KANSAS (1)

DANIEL HARPER (FAIRWAY)

KENTUCKY (12)

EVAN BYERS (NICHOLASVILLE)
BRAXTON COTTONGAME (HAZARD)
CHASE ESTEP (CORBIN)
MASON HAZELWOOD (SALVISA)
TRAE HARMON (SOMERSET)
CAM HILL (GEORGETOWN)
BRENDAN HORD (LEXINGTON)
BEN JORDAN (OLIVE HILL)
KIRK LIEBERT (OWENSBORO)
TRIP LOCKHART (LEXINGTON)
HUNTER RIGSBY (MOUNT VERNON)
JAREN SHELBY (LEXINGTON)

MASSACHUSETTS (1)

SEAN HARNEY (NATICK)

MICHIGAN (2)

COLE DANIELS (ANN ARBOR)
NOLAN McCARTHY (KALAMAZOO)

MINNESOTA (1)

JIMMY RAMSEY (TONKA BAY)

MISSOURI (1)

COLTYN KESSLER (HIGH RIDGE)

NEBRASKA (1)

AUSTIN SCHULTZ (ADAMS)

NEW JERSEY (2)

RON COLE (NEPTUNE CITY)
ALEX DEGEN (READINGTON TOWNSHIP)

NORTH CAROLINA (1)

JACK HICKS (RALEIGH)

OHIO (3)

WYATT HUDEPOHL (MASON)
SETH LOGUE (MASON)
AUSTIN STRICKLAND (WINCHESTER)

PENNSYLVANIA (3)

Tyler Burchett (Airville)
Drew Grace (Pottsville)
Dillon Marsh (Elizabethtown)

TENNESSEE (3)

REUBEN CHURCH (MARYVILLE) RYAN HAGENOW (KNOXVILLE) JOHN RHODES (SODDY DAISY)







2021 Kentucky Baseball Overall Statistics for Kentucky (as of Feb 23, 2021) (All games Sorted by Batting avg)

Record: 1-0 Home: 1-0 Away: 0-0 SEC: 0-0

Player	avg	gp-gs	ab	r	h	2b :	3b	hr	rbi	tb	slg%	bb	hp	so g	Jdp	ob%	sf	sh	sb-att	ро	а	e fld%
37 Cam Hill	.667	1-1	3	1	2	1	0	1	2	6	2.000	0	0	1	0	.667	0	0	0-0	3	0	0 1.000
2 Austin Schultz	.500	1-1	4	1	2	1	0	0	0	3	.750	0	0	1	0	.500	0	0	0-0	0	0	0 .000
47 Ryan Ritter	.333	1-1	3	0	1	0	0	0	0	1	.333	0	0	0	0	.333	0	0	0-0	2	2	0 1.000
9 Alonzo Rubalcaba	.250	1-1	4	1	1	1	0	0	0	2	.500	0	0	3	0	.250	0	0	0-0	13	0	0 1.000
5 T.J. Collett	.250	1-1	4	1	1	0	0	1	2	4	1.000	0	0	1	0	.250	0	0	0-0	5	0	1 .833
28 Oraj Anu	.250	1-1	4	1	1	0	0	1	1	4	1.000	0	0	0	0	.250	0	0	0-0	0	0	0 .000
1 John Rhodes	.000	1-1	4	0	0	0	0	0	0	0	.000	0	0	0	0	.000	0	0	0-0	2	0	0 1.000
26 Jacob Plastiak	.000	1-1	3	0	0	0	0	0	0	0	.000	0	0	1	0	.000	0	0	0-0	0	1	1 .500
7 Drew Grace	.000	1-1	2	0	0	0	0	0	0	0	.000	0	0	1	0	.000	0	1	0-0	1	2	0 1.000
35 Cole Daniels	.000	1-0	0	0	0	0	0	0	0	0	.000	0	0	0	0	.000	0	0	0-0	0	0	0 .000
21 Wyatt Hudepohl	.000	1-0	0	0	0	0	0	0	0	0	.000	0	0	0	0	.000	0	0	0-0	0	0	0 .000
45 Holt Jones	.000	1-0	0	0	0	0	0	0	0	0	.000	0	0	0	0	.000	0	0	0-0	0	0	0 .000
24 Ryan Hagenow	.000	1-1	0	0	0	0	0	0	0	0	.000	0	0	0	0	.000	0	0	0-0	1	0	0 1.000
50 Mason Hazelwood	.000	1-0	0	0	0	0	0	0	0	0	.000	0	0	0	0	.000	0	0	0-0	0	1	0 1.000
Totals	.258	1	31	5	8	3	0	3	5	20	.645	0	0	8	0	.258	0	1	0-0	27	6	2 .943
Opponents	.206	1	34	1	7	4	0	0	1	11	.324	2	2	13	0	.289	0	0	0-0	24	9	0 1.000

LOB - Team (3), Opp (10). DPs turned - Team (1).

(All games Sorted by Earned run avg)

Player	era	w-l	app gs	сg	sho	sv	ip	h	r	er	bb	so	2b	3b	hr	b/avg	wp	hp	bk s	sfa :	sha_
24 Ryan Hagenow	0.00	1-0	1 1	0	0/0	0	4.0	1	0	0	0	6	1	0	0	.071	1	1	0	0	0
50 Mason Hazelwood	0.00	0-0	1 0	0	0/0	0	2.0	3	0	0	1	5	1	0	0	.375	0	0	0	0	0
45 Holt Jones	0.00	0-0	1 0	0	0/0	0	2.0	1	0	0	0	2	1	0	0	.143	0	1	0	0	0
35 Cole Daniels	0.00	0-0	1 0	0	0/0	0	0.2	1	0	0	0	0	0	0	0	.500	0	0	0	0	0
21 Wyatt Hudepohl	27.00	0-0	1 0	0	0/0	0	0.1	1	1	1	1	0	1	0	0	.333	0	0	0	0	0
Totals	1.00	1-0	1 1	0	0/0	0	9.0	7	1	1	2	13	4	0	0	.206	1	2	0	0	0
Opponents	5.62	0-1	1 1	0	0/0	0	8.0	8	5	5	0	8	3	0	3	.258	1	0	0	0	1

Pickoffs - Team (1), M. Hazelwood 1.

