

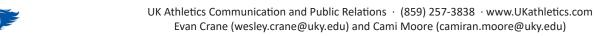




WOMEN'S BASKETBALL®

#20 Kentucky Wildcats vs. #16 Tennessee Lady Vols

Thursday, Feb. 11 - 7 p.m. ET Rupp Arena (23,500) - Lexington, Kentucky





Radio - UK Sports Network PBP: Darren Headrick 630AM WLAP (Lexington)

SiriusXM CH. 374

Live Stats kentucky.statbroadcast.com (home games only)

Tickets (home games) Ticketmaster.com Ticket quantities will be limited this season due to COVID-19 regulations.

Follow the Cats Twitter: @KentuckyWBB Instagram: @KentuckyWBB Facebook: /KentuckyWBB

| | 2020-21 KENTUCKY WBB SCHEDULE | | | | | | | |
|--------|-------------------------------|--------------------|----------|--|--|--|--|--|
| Novem | November 2020 | | | | | | | |
| 25 | MURRAY STATE | SEC Network+ | W, 86-60 | | | | | |
| 29 | BELMONT | SEC Network | W, 70-50 | | | | | |
| | | | | | | | | |
| Decem | ber 2020 | | | | | | | |
| 3 | at Kansas State^ | Big 12 Now/ESPN+ | W, 60-49 | | | | | |
| 6 | #13/15 INDIANA | ESPNU | W, 72-68 | | | | | |
| 9 | MARSHALL | SEC Network+ | W, 79-45 | | | | | |
| 13 | SAMFORD | SEC Network+ | W, 88-54 | | | | | |
| 16 | at #24/23 DePaul | DePaul Live Stream | L, 86-82 | | | | | |
| 19 | WOFFORD | SEC Network+ | W, 98-37 | | | | | |
| 31 | #10/10 ARKANSAS* | SEC Network | W, 75-64 | | | | | |
| | | | | | | | | |
| Januar | y 2021 | | | | | | | |
| 3 | at Tennessee* | ESPN2 | PPD | | | | | |
| | | | | | | | | |

| 3 | at Tennessee* | ESPN2 | PPD |
|----|------------------------------|-------------|-----------------|
| 3 | at #12/13 Mississippi State* | ESPN2 | W, 92-86ot |
| 7 | at #8/7 Texas A&M* | SEC Network | L, 77-60 |
| 10 | #5/4 SOUTH CAROLINA* | ESPN | L, 75-70 |
| 14 | at Auburn* | SEC Network | PPD |
| 17 | VANDERBILT* | SEC Network | W, 80-73 |
| 21 | at Auburn* | SEC Network | W, 76-71 |
| 24 | at No. 25 Tennessee* | ESPN2 | L, 70-53 |
| 28 | ALABAMA*! | SEC Network | W, 81-68 |
| 31 | MISSOURI* | SEC Network | W, 61-55 |
| | | | |

February 2021

| 4 | at Ole Miss* | SEC Network+ | L, 60-72 |
|----|--------------------|--------------|----------|
| 11 | #16/19 TENNESSEE*! | SEC Network+ | 7 p.m. |
| 15 | at Florida* | SEC Network | 7 p.m. |
| 18 | LSU* | SEC Network+ | 7 p.m. |
| 21 | at South Carolina* | ESPN | 3 p.m. |
| 25 | at Georgia* | SEC Network+ | 7 p.m. |
| 28 | OLE MISS* | SEC Network | Noon |

March 2021

| 3-7 | SEC Tournament (N1) | SEC Network | TBD |
|-------|---------------------------|-------------|-----|
| 21-24 | NCAA First & Second Roun | ds (N2) | TBD |
| 27-30 | NCAA Sweet 16 and Elite E | ight (N2) | TBD |

April 2021

2 & 4 NCAA Final Four (N2) TBD

* denotes SEC game; ^ denotes SEC/Big 12 Challenge; All game times are EASTERN STANDARD TIME and subject to change due to TV selection; All home games are ALL CAPS and will be played at Memorial Coliseum unless noted otherwise; ! - Game played at Rupp Arena

N1 – SEC Tournament – Greenville, S.C. (Bon Secours Wellness Arena); N2 – NCAA Tournament – San Antonio, Texas (various arenas)



Record: 13-5, 6-4 SEC

Home: 10-1 | Away: 3-4 | Neutral: 0-0 Ranking: 20 (AP)/18 (Coaches) Last Game: L, 72-60 at Ole Miss (2/4)

Head Coach: Kyra Elzy

Alma Mater: Tennessee, 1999/2001 **Overall:** 13-5 (.722) (1st season) at UK: 13-5 (.722) (1st season)



Record: 12-3, 6-1 SEC

Home: 9-2 | Away: 3-1 | Neutral: 0-0 Ranking: 16 (AP)/19 (Coaches) Last Game: W, 79-65 vs. Florida (1/31)

Head Coach: Kellie Harper Alma Mater: Tennessee, 1999 Overall: 318-221 (.589) (17th season) at UT: 33-13 (.717) (2nd season)

OUICK NOTES

- Kentucky is in its 47th season with a 858-553 (.608) all-time record.
- The Wildcats have had great success in Memorial Coliseum, sitting at 470-160 (.746) overall in the historic building.
- UK is ranked No. 20 in the AP Poll and No. 18 in the USA/Today Poll.
- Kentucky started league play with back-to-back wins against top-15 teams, defeating No. 10 Arkansas and No. 12 Mississippi State. It's the third time ever and the first since December 2013 that UK has defeated back-to-back top-15 teams. It's the first time UK has accomplished the feat with both teams being league opponents.
- UK started SEC play with four straight games against top-15 ranked teams. It is the first time in program history that UK has played four straight games against top-15 ranked opponents. UK went 2-2.
- Three Wildcats are averaging double figures this season in Rhyne Howard, Chasity Patterson and Dre'una Edwards. Howard is averaging 19.7 points per game with 7.1 rebounds per game, hitting a team-best 34 3-pointers. Patterson is averaging 12.6 points per game and leads the nation in steals with 63, while Dre'una Edwards is averaging 11.1 points per game and adds 7.1 rebounds per game.
- Rhyne Howard has been named to the Wooden Award Late Season Watch List for national player of the year. She was named a Wooden Award All-American last season. She is also on the Cheryl Miller Award Top 10 Watch List and Dawn Staley Award Late Season Watch List.
- Chasity Patterson is on the Naismith Trophy Defensive Player of the Year Midseason Watch List.
- In 46 years of women's basketball, Kentucky has 98 wins over ranked opponents. UK is 3-4 this season with a win over No. 13 Indiana, No. 12 Mississippi State and No. 10 Arkansas.
- Mitch Barnhart removed the interim tag and named Kyra Elzy the program's eighth head coach on Monday, Dec. 14. She was named interim head coach following the abrupt retirement of Matthew Mitchell. The 2020-21 season is the ninth for Elzy in the Kentucky program with most of that time coming as the associate head coach. Elzy has recruited some of the best players to ever wear the Blue and White and helped guide the Wildcats to the SEC Championship in 2012 and two NCAA Elite Eights.





2020-21 KENTUCKY WBB ROSTER

| | NUMERICAL | | | | | | | |
|---|--------------------|---|-------|------|---|--|--|--|
| No. Name Pos. Cl. Ht. Hometown/High School/Previous Colle | | | | | | | | |
| 00 | Olivia Owens | С | R-So. | 6-4 | Albany, N.Y./Niskayuna HS/Maryland | | | |
| 1 | Robyn Benton | G | Jr. | 5-9 | Conyers, Ga./Greater Atlanta Christian/Auburn | | | |
| 3 | KeKe McKinney | F | Sr. | 6-1 | Knoxville, Tenn./Fulton HS | | | |
| 5 | Blair Green | G | Jr. | 6-0 | Harlan, Ky/Harlan County HS | | | |
| 10 | Rhyne Howard | G | Jr. | 6-2 | Cleveland, Tenn./Bradley Central HS | | | |
| 12 | Treasure Hunt | G | Fr. | 6-1 | Chattanooga, Tenn./Hamilton Heights Christian Academy | | | |
| 13 | Jazmine Massengill | G | Jr. | 6-0 | Chattanooga, Tenn./Hamilton Heights/Tennessee | | | |
| 14 | Tatyana Wyatt | F | Sr. | 6-2 | Columbus, Ga./Columbus HS | | | |
| 15 | Chasity Patterson | G | Sr. | 5-5 | Houston, Texas/North Shore/Texas | | | |
| 20 | Erin Toller | G | Fr. | 5-7 | Louisville, Ky./Sacred Heart Academy | | | |
| 21 | Nyah Leveretter | F | Fr. | 6-3 | Blythewood, S.C./Westwood HS | | | |
| 23 | Kameron Roach | G | R-Jr. | 5-6 | Hopkins, S.C./Lower Richland HS | | | |
| 34 | Emma King | G | Soph. | 5-10 | Stanford, Ky./Lincoln County HS | | | |
| 44 | Dre'una Edwards | F | R-So. | 6-2 | Las Vegas, Nev./Liberty HS/Utah | | | |

| | ALPHABETICAL | | | | | | | |
|-----|--------------------|------|-------|------|---|--|--|--|
| No. | Name | Pos. | Cl. | Ht. | Hometown/High School/Previous College | | | |
| 1 | Robyn Benton | G | Jr. | 5-9 | Conyers, Ga./Greater Atlanta Christian/Auburn | | | |
| 44 | Dre'una Edwards | F | R-So. | 6-2 | Las Vegas, Nev./Liberty HS/Utah | | | |
| 5 | Blair Green | G | Jr. | 6-0 | Harlan, Ky/Harlan County HS | | | |
| 10 | Rhyne Howard | G | Jr. | 6-2 | Cleveland, Tenn./Bradley Central HS | | | |
| 12 | Treasure Hunt | G | Fr. | 6-2 | Chattanooga, Tenn./Hamilton Heights | | | |
| 34 | Emma King | G | Soph. | 5-10 | Stanford, Ky./Lincoln County HS | | | |
| 21 | Nyah Leveretter | F | Fr. | 6-3 | Blythewood, S.C./Westwood HS | | | |
| 13 | Jazmine Massengill | G | Jr. | 6-0 | Chattanooga, Tenn./Hamilton Heights/Tennessee | | | |
| 3 | KeKe McKinney | F | Sr. | 6-1 | Knoxville, Tenn./Fulton HS | | | |
| 00 | Olivia Owens | C | R-So. | 6-4 | Albany, N.Y./Niskayuna HS/Maryland | | | |
| 15 | Chasity Patterson | G | Sr. | 5-5 | Houston, Texas/North Shore/Texas | | | |
| 23 | Kameron Roach | G | R-Jr. | 5-6 | Hopkins, S.C./Lower Richland HS | | | |
| 20 | Erin Toller | G | Fr. | 5-7 | Louisville, Ky./Sacred Heart Academy | | | |
| 14 | Tatyana Wyatt | F | Sr. | 6-2 | Columbus, Ga./Columbus HS | | | |

COACHING STAFF

Head Coach: Kyra Elzy (Tennessee, 1999, 2001) – 1st season, 9th at Kentucky

Assistant Coach: Niya Butts (Tennessee, 2000; Tennessee Tech, 2002) – 5th season, 10th at Kentucky Assistant Coach: Amber Smith (Kentucky, 2011) – 3rd season, 10th at Kentucky (player/support staff) Interim Assistant Coach: Daniel Boice (Arizona, 2014, 2016) – 1st season, 5th at Kentucky (support staff)

SUPPORT STAFF

Assistant Athletics Director/Women's Basketball: Amy Tilley (Kentucky, 2007)

Special Assistant to the Head Coach: Lin Dunn (UT Martin, 1969)

Academic Counselor/WBB Admin.: Tiffany Hayden (Kentucky, 2001; Louisville, 2009) Director of Recruiting: Aisha Foy (Radford, 2016; Southeast Missouri State, 2018)

Recruiting Assistant: Jackie Clark (Kentucky, 2015; Kentucky, 2017) Coaching Video Coordinator: DeNesha Stallworth (Kentucky, 2013)

Staff Support Associate: Carrie Marshall (Kentucky, 2003)

Creative Director: Kim Troxall (SCAD, 1994)

Senior Athletic Trainer: Courtney Jones (Purdue, 2001) Nutrition Coach: Monica Fowler (Kentucky, 2010) Team Physician: Dr. Robert Hosey (Virginia Tech, 1989)

Strength & Conditioning Coach: John Spurlock (Hanover College, 2005)

WBB Communications Director: Evan Crane (Kentucky, 2010)
WBB Communications Assistant: Cami Moore (Kentucky, 2018)

Equipment Manager: Kortez Wilson (Kentucky, 2014)

BY CLASS

Seniors (3)

KeKe McKinney Chasity Patterson Tatyana Wyatt

Juniors (5)

Robyn Benton Blair Green Rhyne Howard Jazmine Massengill Kameron Roach

Sophomores (3)

Dre'una Edwards Olivia Owens Emma King

Freshmen (3)

Treasure Hunt Nyah Leveretter Erin Toller

BY HEIGHT

| 5-5 | Chasity Patterson |
|------|--------------------|
| 5-6 | Kameron Roach |
| 5-7 | Erin Toller |
| 5-9 | Robyn Benton |
| 5-10 |)Emma King |
| 6-0 | Blair Green |
| | Jazmine Massengill |
| 6-1 | KeKe McKinney |
| 6-2 | Tatyana Wyatt |
| | Rhyne Howard |
| | Dre'una Edwards |
| | Treasure Hunt |
| 6-3 | Nyah Leveretter |
| 6-4 | Olivia Owens |

PRONUNCIATION

Dre'una Edwards (dre-ON-a)

Nyah Leveretter (ni(like high)-uh) (lever-RETT(lke wet)-tur

Tatyana Wyatt (TOT-e-on-uh)

Rhyne Howard (pronounced like RYAN)





2020-21 RADIO/TELEVISION CHART



6-4 – R-Soph. – TR – C Albany, N.Y. (Niskayuna HS/Maryland)



5-9 – Jr. – TR – G Conyers, Ga. (Greater Atlanta Christian/Auburn)



6-1 – Sr. – F Knoxville, Tenn. (Fulton HS)



6-0 – Jr. – G Harlan County, Ky. (Harlan County HS)



6-2 – Jr. – G Cleveland, Tenn. (Bradley Central HS)



6-2 — Fr. — G Chattanooga, Tenn. (Hamilton Heights Christian)



6-0 – Jr. – G Chattanooga, Tenn. (Hamilton Heights Christian/Tenn.)



6-2 – Sr. – F Columbus, Ga. (Columbus HS)



5-5 – Sr. – G Houston, Texas (North Shore HS/Texas)



5-7 – Fr. – G Louisville, Ky. (Sacred Heart HS)



6-3 – Fr. – F Blythewood, S.C. (Westwood HS)



5-6 – R-Jr. – G Hopkins, S.C. (Lower Richland HS)



5-10 – Soph. – G Stanford, Ky. (Lincoln County HS)



6-2 – R-Soph. – F Las Vegas, Nev. (Liberty HS/Utah)



Head Coach (9th overall at UK) LaGrange, Ky.



Assistant Coach (10th overall at UK) Americus, Ga.



Assistant Coach (10th overall at UK) Winter Haven, Fla.



Interim Assistant Coach (5th Season at UK) Tucson, Ariz.



Asst. AD/Director of Ops. (11th overall at UK) Somerset, Ky.







OLIVIA OWENS · 6-4 · RS-SOPHOMORE · CENTER · ALBANY, N.Y.

- In SEC opener, played 17 minutes and scored nine points with two rebounds. Huge defensively vs. MSU, playing 21 mins with 6 points, 4 rebs.
- Earned her first career start against Marshall, scoring 10 points with five rebounds. Went 4-of-6 from the field and 2-of-2 from free throw line.
- Transfered to UK after two seasons at Maryland where she sat out her sophomore season due to medical issues. Played 16 games as a freshman.



ROBYN BENTON · 5-9 · JUNIOR · GUARD · CONYERS. GA.

- Big Shot Rob hit three 3s against Arkansas and Alabama and two against Miss. State. In nine SEC games, has 74 points, 13-of-33 from 3.
- Best game of the season against Alabama, scoring 15 points with four rebounds going 3-of-5 from 3. Has hit at least one 3 in 14 games.
- Scored nine points in the fourth quarter to help UK earn the come-from-behind win vs. No. 13 IU. Ended with 12 points in the game with a 3.



KEKE MCKINNEY · 6-1 · SENIOR · FORWARD · KNOXVILLE. TENN.

- Scored 10+ in three straight games for first time in her career vs. AU, MSU, TAMU. Hit a 3 in eight of nine SEC games. 7th all-time in blocks with 99.
- Big game against Arkansas with 10 points and seven rebounds, adding a block, steal and an assist in 37 minutes.
- Recorded her second career double-double vs. Belmont with 10 points and 10 rebounds. Averaging 30.7 minutes and 5.1 rebounds this season.



BLAIR GREEN · 6-0 · JUNIOR · GUARD · HARLAN COUNTY, KY.

- Strong 4th quarter vs. Arkansas, scoring 8 of her 10 points in the final stanza, including a 3-pointer and career-high three blocks. Hit 2 3s vs. MSU.
- Career game against Vanderbilt, scoring a career-high 22 points on 7-of-10 FG and 4-of-5 3FG. Added five rebounds and two steals.
- Led Kentucky in scoring in back-to-back games (Vanderbilt, at Auburn). Hit a 3 in 10 games, including four vs. Vandy. Has 3+ rebs in seven games.



RHYNE HOWARD · 6-2 · JUNIOR · GUARD · CLEVELAND. TENN.

- espnW POW after 24 points, 10 rebounds vs. Arkansas and then followed with 33 points, 10 rebs at MSU. Had 25 pts in 4Q and OT vs. MSU.
- Scored game-high 22 points at TAMU and followed with 32 points against South Carolina. In SEC play, avg. 22.6 points and 7.7 rebounds per game.
- Has scored 1,454 career points sitting 14th in UK history in points scored. Needs 48 more to move into the top 10.



TREASURE HUNT · 6-1 · FRESHMAN · GUARD · CHATTANOOGA TENN.

- · First career start vs. Vanderbilt, scoring 11 points, grabbing five rebounds, forcing two blocks and dishing out two assists.
- Ranked as a top-10 player in the 2020 class by All Star Girls Report, while ESPN ranked her as a five-star player and the 28th best in the class.
- Averaged 24.7 points per game with 5.3 rebounds per game, 2.3 assists per game and 1.6 steals per game as a senior at Hamilton Heights.



JAZMINE MASSENGILL · 6-0 · JUNIOR · GUARD · CHATTANOOGA TENN.

- First UK player to come off bench and have at least seven assists in SEC game since Crystal Riley vs. Florida on Feb. 18, 2010. Has hit a 3 in 6 games.
- Played 21 minutes against Arkansas with five points, adding three assists, three blocks, two rebounds and a steal. Went 1-of-1 from the arc.
- Was going to sit out 2020-21 due to NCAA Transfer rules but with blanket NCAA waiver passed Dec. 16, she is eligible and will play this season.



TATYANA WYATT · 6-2 · SENIOR · FORWARD · COLUMBUS, GA.

- Made first start this season vs. Alabama, scoring nine points on 3-of-4 shooting, added two rbs, one blk, one ast. Played in 13 games this year.
- In first action of the season, Wyatt played 13 minutes with two rebounds and a steal, hitting a huge 3-pointer in the second half vs. Indiana.
- Last year, averaged 6.3 pts and 3.7 rbs per game hitting 39.4 percent from the floor with nine 3s. Will benefit from the post depth this season.



CHASITY PATTERSON · 5-6 · JUNIOR · GUARD · HOUSTON, TEXAS

- Has recorded 10+ pts in 13 games. Career-high 10 stls vs. Wofford. Second player in program history to record 10 or more steals in a game.
- Dished out seven asts vs. Vandy. Has recorded 8+ stls 3 times. Leads nation with 63 stls. Scored 30 pts in season opener with six rbs and eight stls.
- Was named the SEC 6th Woman of the Year last season after playing 19 games and averaging 11.5 points per game with 29 assists and 25 3s.



ERIN TOLLER · 5-7 · FRESHMAN · GUARD · LOUISVILLE KY.

- Played in the first two games this season scoring six points against Murray State with three steals hitting a 3.
- A talented point guard who is a floor general at the position and can score in a variety of ways ... In-state prospect from Louisville's Sacred Heart.
- First-team all-state by the Herald-Leader after a strong senior season hitting 84 3s with 16.4 points per game and 5.7 rebounds per game.



NYAH LEVERETTER · 6-3 · FRESHMAN · FORWARD · BLYTHEWOOD. S.C.

- Scored three points vs. Murray State in season opener, adding five rebounds and two blocks. Had 8 rebounds vs. Marshall in 22 minutes.
- Best season at Westwood High School was her senior year when she averaged 13.3 points per game and 11.0 rebounds per game.
- South Carolina Basketball Coaches Association AAAA All-State Team in 2019 after averaging 11.9 points and 9.8 rebounds as a junior.



KAMERON ROACH · 5-6 · JUNIOR · GUARD · HOPKINS, S.C.

- Scored her first points in nearly two years, playing 10 minutes vs. Marshall and hitting a 3. She also had two assists and a rebound.
- Played in 13 games in 2018-19 seeing 4.2 minutes per game before she tore her Achilles towards the end of 2018-19 and missed all of last season.
- Saw six minutes in the 2018-19 season opener vs. Alabama State with three steals, four rebounds and recorded her first 3 in a game



EMMA KING · 5-10 · FRESHMAN · GUARD · STANFORD, KY.

- Earned her first two career starts vs. Murray State and Belmont ... Did not score but had 1 reb.. 3 asts, and 1 steal vs. MSU and 3 rebs vs. Belmont.
- Played in 15 games last season averaging 7.1 minutes per game ... Best game came in her debut against Mount St. Mary's, hitting two 3s with 7 pts.
- Led Lincoln County in scoring as a senior averaging 18.5 points and 7.3 rebounds while hitting 44.3 percent from the field and 38.2 percent from 3.



DRE'UNA EDWARDS · 6-2 · SOPHOMORE · FORWARD · LAS VEGAS. NEV.

- First UK player since 2016-17 to record three straight double-doubles: 14pts/10rebs vs. IU, 16pts/12rebs vs. K-State and 27pts/15rebs vs. Belmont.
- Has scored 10 or more points in 12 games and has 10 or more rebounds in five games. Had a career-best four blocks vs. DePaul and Vandy.
- Transfered to UK after her freshman season at Utah averaging 11.6 points and 6.7 rebounds en route to Pac-12 Freshman of the Year honors.





| | | 115 |
|--|--|-----|
| | | |
| | | |

| | TUE 4000014TED DDE00 TOD 07 | | | |
|---|-----------------------------|------|--|--|
| | THE ASSOCIATED PRESS TOP 25 | | | |
| 1 | South Carolina(29) | 15-1 | | |
| 2 | UConn | 13-1 | | |
| 3 | Louisville | 18-1 | | |
| 4 | NC State(1) | 12-2 | | |
| 5 | Stanford | 17-2 | | |
| 6 | Texas A&M | 18-1 | | |
| 7 | Baylor | 14-2 | | |
| 8 | UCLA | 11-3 | | |
| 9 | Maryland | 13-2 | | |
| 10 | Arizona | 11-2 | | |
| 11 | Oregon | 12-3 | | |
| 12 | Ohio State | 12-2 | | |
| | Michigan | 10-1 | | |
| 14 | South Florida | 10-1 | | |
| 15 | Indiana | 11-4 | | |
| 16 | Tennessee | 12-3 | | |
| 17 | Gonzaga | 16-2 | | |
| 18 | Arkansas | 14-7 | | |
| 19 | West Virginia | 15-2 | | |
| 20 | Kentucky | 13-5 | | |
| 21 | Northwestern | 11-3 | | |
| 22 | DePaul | 10-4 | | |
| 23 | South Dakota State | 15-2 | | |
| 24 | Georgia | 14-4 | | |
| 25 | Missouri State | 11-2 | | |
| Other UK opps receiving votes: Mississippi State 45 | | | | |

BY THE BIG BLUE NUMBERS

career points for Rhyne Howard, ranking 14th all-time at UK

wins in Kentucky Women's Basketball history

number of wins for Kentucky inside Memorial Coliseum

assists for UK this season, ranking top-25 nationally

USA TODAY/COACHES PRESEASON TOP 25

| 1 | UConn (17) | 14-1 | | | | |
|-------|--------------------------------|------|--|--|--|--|
| 2 | Louisville (11) | 18-1 | | | | |
| 3 | South Carolina(2) | 15-2 | | | | |
| 4 | Stanford | 17-2 | | | | |
| 5 | Texas A&M(2) | 18-1 | | | | |
| 6 | NC State | 12-2 | | | | |
| 7 | UCLA | 11-3 | | | | |
| 8 | Arizona | 12-2 | | | | |
| 9 | Baylor | 14-2 | | | | |
| 10 | Maryland | 13-2 | | | | |
| 11 | Ohio State | 12-2 | | | | |
| 12 | Michigan | 10-1 | | | | |
| 13 | Oregon | 12-4 | | | | |
| 14 | Indiana | 11-4 | | | | |
| 15 | South Florida | 10-1 | | | | |
| 16 | Gonzaga | 16-2 | | | | |
| 17 | Arkansas | 14-7 | | | | |
| 18 | Kentucky | 13-5 | | | | |
| 19 | Tennessee | 12-3 | | | | |
| 20 | Northwestern | 11-3 | | | | |
| 21 | West Virginia | 15-2 | | | | |
| 22 | DePaul | 10-4 | | | | |
| 23 | Missouri State | 11-2 | | | | |
| 24 | Mississippi State | 8-5 | | | | |
| 25 | Georgia | 14-4 | | | | |
| Other | Other UK opps receiving votes: | | | | | |

percent graduation rate for four-year players under Coach Elzy at Kentucky

steals by Chasity Patterson this year, which ranks first in the nation.

years of experience coaching in the SEC as a full-time assistant coach for Elzy, Butts and Smith combined

straight semesters with a overall team GPA above a 3.0

WEEK-BY-WEEK

| DATE | AΡ | COACHES |
|-----------|----|---------|
| Preseason | 11 | 12 |
| Dec. 1 | 11 | n/a |
| Dec. 8 | 9 | 9 |
| Dec. 15 | 9 | 9 |
| Dec. 22 | 11 | 11 |
| Dec. 29 | 13 | 11 |
| Jan. 5 | 10 | 8 |
| Jan. 12 | 12 | 11 |
| Jan. 19 | 12 | 12 |
| Jan. 26 | 15 | 14 |
| Feb. 2 | 15 | 14 |
| Feb. 9 | 20 | 18 |
| Feb. 16 | | |
| Feb 23 | | |

March 2 March 9 March 16 wins by Kyra Elzy as head coach of the Kentucky Wildcats

straight seasons ranking top 25 in national attendance

NCAA Tournament appearances since 2009-10 season

Kyra Elzy is the eighth head coach in Kentucky WBB history.





KENTUCKY'S RECORD WHEN..

| KENTUCKY'S RECORD | WHEN. | |
|---|-------------|------------|
| | ALL | SEC |
| Leading or tied at halftime | 11-3 | 6-2 |
| Trailing at halftime Shoot 50 percent or higher | 2-2 5-0 | 0-2 2-0 |
| Shoot 60 percent or higher | 0-0 | 0-0 |
| Shoot less than 50 percent | 8-5 | 4-4 |
| Shoot higher percentage than opp. | 9-0 | 4-0 |
| Shoot lower percentage than opp | 4-5 | 2-4 |
| Opp. shoot worse than 50 percent Opp. shoot 50 percent or higher | 13-4 0-1 | 6-4 0-0 |
| Opp. shoot 50 percent of higher | 0-0 | 0-0 |
| Score less than 60 points | 0-1 | 0-1 |
| Score 60 or more points | 13-4 | 6-3 |
| Score 70 or more points | 11-2 | 5-1 |
| Score 80 or more points Score 90 or more points | 6-1 2-0 | 3-0 1-0 |
| Score 100 or more points | 0-0 | 0-0 |
| Opp. score 30 or less points | 0-0 | 0-0 |
| Opp. score 40 or less points | 1-0 | 0-0 |
| Opp. score 50 or less points | 4-0 7-0 | 0-0 |
| Opp. score 60 or less points Opp. score 70 or less points | 10-1 | 1-0 3-1 |
| Opp. score 80 or less points | 11-4 | 5-4 |
| Opp. score 60 or more points | 7-5 | 5-4 |
| Opp. score 70 or more points | 3-5 | 3-4 |
| Opp. score 80 or more points | 1-1 0-0 | 1-0 |
| Opp. score 90 or more points Outrebound or same as opponent | 0-0 9-1 | 0-0 3-0 |
| Outrebounded by opponent | 4-4 | 3-4 |
| Commit fewer turnovers than opp. | 7-3 | 1-3 |
| Commit same turnovers as opp. | 0-0 | 0-0 |
| Commit more turnovers than opp. | 6-2 | 5-1 |
| Commit single digit turnovers | 1-2 | 0-2 0-0 |
| Force 20 or more turnovers Force 25 or more turnovers | 3-0 1-0 | 0-0 |
| Make 6 or more 3-pointers | 10-3 | 5-2 |
| Make 5 or fewer 3-pointers | 3-2 | 1-2 |
| Opp. make 6 or more 3-pointers | 3-1 | 2-0 |
| Opp. make 5 or fewer 3-pointers | 10-4 | 4-4 |
| Game decided by 10 pts or less: Game decided by 1-5 pts: | 5-2 3-2 | 4-1 2-1 |
| Game decided by 1-5 pts. | 2-0 | 2-0 |
| Game decided by 11-15 pts: | 3-1 | 2-1 |
| Game decided by 11-15 pts: Game decided by 16+ pts: | 5-2 | 0-2 |
| Overtime games: | 1-0 | 1-0 |
| Televised games: SEC Network+ | 12-4 4-1 | 5-4 0-1 |
| ESPNU ESPNU | 1-0 | 0-1 |
| ESPN2 | 0-1 | 0-1 |
| ESPN | 0-1 | 0-1 |
| SEC Network | 7-1 | 6-1 |
| ESPN+ ACC Network Extra | 1-0 0-0 | 0-0 0-0 |
| Games vs. AP ranked opponents: | 3-4 | 2-3 |
| Games vs. AP Top 10 | 1-2 | 1-2 |
| Games following a loss: | 3-1 | 2-1 |
| Games following a win: | 9-4 | 4-3 |
| More points in the paint than opp.: | 6-0 7-5 | 1-0 5-4 |
| Fewer points in the paint than opp.: Same points in the paint than opp.: | 0-0 | 0-0 |
| More points off turnovers: | 10-3 | 3-3 |
| Fewer points off turnovers: | 2-2 | 2-1 |
| Same points off turnovers: | 1-0 | 1-0 |
| More bench points than opp.: | 8-3 | 4-2 |
| Fewer bench points than opp.: Same bench points as opp.: | 3-2 2-0 | 1-2 1-0 |
| More 2nd-chance points than opp.: | 7-3 | 3-2 |
| Fewer 2nd-chance points than opp.: | 5-2 | 3-2 |
| Same 2nd-chance points as opp.: | 1-0 | 0-0 |
| One UK player scores 10+: | 0-0 | 0-0 |
| Two UK players score 10+: | 1-2 4-2 | 1-2 1-2 |
| Three UK players score 10+ Four UK players score 10+: | 7-1 | 3-0 |
| Five UK players score 10+: | 1-0 | 1-0 |
| Six UK players score 10+: | 0-0 | 0-0 |
| Seven UK players score 10+: | 0-0 | 0-0 |
| Eight UK players score 10+: | 0-0 0-0 | 0-0 0-0 |
| On Monday: On Tuesday: | 0-0 | 0-0 |
| On Wednesday: | 2-1 | 0-0 |
| On Thursday: | 4-2 | 3-2 |
| On Friday: | 0-0 | 0-0 |
| On Saturday: | 1-0 | 0-0 |
| On Sunday: In November: | 6-2 2-0 | 3-2 0-0 |
| In December: | 5-1 | 0-0 |
| In January: | 6-3 | 6-3 |
| In February: | 0-1 | 0-1 |
| In March: | 0-0 | 0-0 |
| In April: | 0-0 | 0-0 |

GAME NOTES

SERIES HISTORY VS. TENNESSEE

- Thursday is the 71st all-time meeting between Kentucky and Tennessee in women's basketball with the Lady Vols holding a 56-14 series lead. UT leads the series 22-9 in Lexington.
- Kentucky had won three straight games in the series for the first time ever before falling earlier this season in Knoxville, 70-53.
- UK won the last meeting in Lexington, 80-76 on Jan. 5, 2020 in Memorial Coliseum. UK has
 only won back-to-back home games in the series once all-time when it defeated Tennessee
 in January 2012 and March 2013 inside Memorial Coliseum.
- This will be the third all-time meeting in Rupp Arena between the two teams with the series tied 1-1. UK won the first meeting 66-63 on Jan. 26, 2005 but lost the last meeting on Dec. 31, 2017 63-49.

BOUNCE-BACK GAME VS. ALABAMA, MISSOURI

- After losing on the road at No. 25 Tennessee, 70-53, on Jan. 24, Kentucky needed a confidence booster and got it with two good wins in different ways last week.
- The week started with a 81-68 win vs. Alabama in which UK shot 52.6 percent from the field, its second-highest percentage of the season. Kentucky shot 55.6 percent from long range (10-of-18 3FG), its best percentage of the season. UK tied its season high for assists with 23.
- After struggling on the backboards at Tennessee, Kentucky rebounded with a 37-26 edge
 on the glass. Rebounding and defense helped UK blunt Alabama's fastbreak offense as the
 Wildcats won fastbreak points 11-0. Four players scored in double figures vs. the Tide, led by
 Rhyne Howard's 16 points, eight rebounds and seven assists.
- Against Missouri, it was UK's defense that came up huge holding the Tigers to just 55 points.
 The Wildcats held the Tigers to just 18 first-half points marking the first time it had held an SEC opponent to 20 or less first-half points since holding Ole Miss to just 18 last February in Oxford. The Tigers hit just 1 3-pointer during the game and UK outscored Mizzou 19-6 in points off turnovers.

HOWARD SHINES AS CATS OPEN LEAGUE PLAY WITH TWO HUGE WINS

- It was an impressive first week of league action under head coach Kyra Elzy, recording backto-back wins over top-15 ranked opponents. After starting with a 75-64 win over No. 10 Arkansas, the Wildcats claimed an overtime thriller at No. 12 Mississippi State, 92-86.
- The Wildcats won both games in different ways, defeating Arkansas with its best defensive
 performance of the year, while it claimed the win against Mississippi State with an impressive offensive performance. Against Arkansas, UK held the Razorbacks to a season-low tying
 five 3s and a season-low in points. Arkansas was limited to less than 20 points in every quarter for the second time on the year.
- Against Mississippi State, UK scored 92 points, going over 90 for the second time this season. The Wildcats recorded 15+ assists for the sixth straight game and won the rebounding margin for the sixth straight game. UK hit 10 3s against Arkansas and followed with a season-best 14 against Mississippi State the first time this season it has hit 10 or more 3s in consecutive games. The Wildcats had a season-high eight blocks against Arkansas. In all, five different UK players scored in double figures during the week.
- Howard continued to show why she is the best player in women's college basketball, leading Kentucky in scoring in both games. In the league opener vs. Arkansas, Howard scored 24 points with 10 rebounds, adding four 3s made and four assists. The 24 points was a season high before she paced Kentucky at State with 33 points, adding 10 rebounds, six assists, a block and a steal. Against State, Howard put the team on her back late in the game scoring 25 of her 33 points in the fourth quarter and overtime. In fact, Howard scored 25 of Kentucky's final 31 points in the game, including 10 of the team's 14 overtime points.
- Howard is the first player in school history to score at least 33 points with 10 rebounds and six assists against an SEC opponent and the second player to accomplish the feat against any opponent, joining Belitta Croley. The native of Cleveland, Tennessee, had two double-doubles on the week, which were her second and third double-doubles of the season. Howard also led UK in assists in both games, while her eight 3s made during the week moved her up to fourth all-time in program history in 3s made in a career.

A WEEK FULL OF HONORS FOR KENTUCKY

- The consecutive top-15 wins has given the Wildcats and junior guard Rhyne Howard national
 praise. Below is a collection of the awards UK and Howard have received this week.
- Kyra Elzy was named espnW National Coach of the Week
- · Kentucky was named USBWA National Team of the Week





 Rhyne Howard was named espnW National Player of the Week, Naismith Trophy National Player of the Week, College Sports Madness National Player of the Week and SEC Player of the Week.

DIFFICULT STRETCH TO START CONFERENCE ACTION

- Kentucky vs. South Carolina on Sunday, Jan. 10 was the fourth and final in a four-game stretch where Kentucky played four top-15 teams in 11 days. It marked the first time in program history UK played four straight games against top-15 ranked teams.
- UK started the stretch with a 75-64 win over No. 10 Arkansas before a 92-86 overtime win at No. 12 Mississippi State. The Wildcats ran out of gas down the stretch at No. 8 Texas A&M, falling 77-60 after the game was tied 31-31 at halftime and UK held a lead with just over 4 minutes to go in the third quarter. UK went 7:17 without scoring over the end of the third quarter and start of the fourth quarter against the Aggies. It led to a 14-0 TAMU run that all but sealed the victory. Kentucky had a nine-point lead on South Carolina at halftime, but went cold again from the field in the second half, allowing the Gamecocks to score 43 second-half points.
- Kentucky's back-to-back wins against top-15 ranked opponents marked the third time in program history the Wildcats have accomplished that and the first since Dec. 2013. It was the first time that UK has defeated consecutive top-15 SEC foes in program history.

TWO STATS TELL THE TALE FOR UK ...

- Kentucky seems to be at its best when it is sharing the ball and knocking down long-range shots. In fact, it seems the Cats are nearly unbeatable when they do both:
- When Kentucky has 16 or more assists in a game, they are 8-0 this season. UK is 2-2 when it has 10 or less assists.
- When Kentucky hits 10 or more 3s in a game, the Wildcats are 6-0 this season. UK is 3-2 when it hits five or less 3s.
- Oddly enough, UK's fewest turnover games of the season have been arguably its worst two
 performances of the year. UK had seven turnovers at Tennessee and eight at Ole Miss.

"HOME SWEET HOME" VS. "ON THE ROAD AGAIN"

- Kentucky is 10-1 at home this season and is playing its best basketball inside Memorial Coliseum/Rupp Arena. In the 11 home games, UK is averaging 78.2 ppg, hitting 46.0 percent from the field and 35.8 percent from 3. The Wildcats are hitting 7.4 3s per game at home with 15.6 assists per game, 8.5 steals per game and a +3.8 rebounding margin.
- In its seven road games, UK is averaging 69.0 points per game, hitting 40.6 percent from the field and 30.6 percent from arc. The Wildcats are hitting 7.4 3-pointers per game on the road with 13.4 assists per game, 10.9 steals per game and a -5.0 rebounding margin.
- UK has a +4.6 turnover margin at home and a +2.3 turnover margin on the road.

CATS END NON-CONFERENCE WITH WIN OVER WOFFORD

- Coming off its first loss of the season (at DePaul), Kentucky responded in a big way vs.
 Wofford, scoring a season-high 98 points while limiting Wofford to 37 points on 28.3 percent shooting. UK had four players in double-figures and earned 18 steals with 17 assists.
- It was Kentucky's third largest margin of victory in a game immediately following a loss in school history (61 points) (Kentucky defeated Grambling State by 63 points on Dec. 29, 2013 after losing to Duke by 8 points on Dec. 22, 2013; Kentucky defeated Chicago State by 62 points on Dec. 20, 1992 after losing to Oklahoma State by 4 points on Dec. 19, 1992).
- Kentucky went on four 10-0 runs or more in the game, including a season-long 18-0 run in the second half which followed a 15-0 run in the first half.
- UK held Wofford to single digits in the first and second quarters, marking the first time UK had accomplished that since holding LSU to six first-quarter points and nine second-quarter points on Feb. 24, 2019.
- For the first time this season, Kentucky scored 20+ points in all four quarters.
- UK won the rebounding battle 45-29 and has recorded 45 or more rebounds in back-to-back games for the first time since recording 45 in back-to-back games during the 2015-16 season.
 Kentucky's +16 rebounding margin was its largest since 2018 vs. Sacred Heart (+22).
- The Wildcats forced a season-high 33 turnovers and scored a season-high 49 points off turnovers in the game.

COMEBACK CATS STRIKE VS. NO. 13 INDIANA

 Trailing by 14 in the first half and 13 at halftime, Niya Butts challenged the team at halftime to get tougher and show the resilience that is preached in the program. The Wildcats

KENTUCKY UNDER COACH ELZY

| Home Games 10-1 |
|--|
| Memorial Coliseum 9-1 |
| Rupp Arena 1-0 |
| Road Games 3-4 |
| Neutral Sites0-0 |
| SEC Games: 6-4 |
| Home 4-1 |
| Road 2-3 |
| Regular season, non-conference |
| Home |
| Road |
| Neutral 0-0 |
| vs. ranked teams in non-conference 1-1 |
| vs. ranked teams in non-conference |
| SEC Tournament 0-0 |
| NCAA Tournament 0-0 |
| WNIT |
| Leading or tied at halftime11-3 |
| Trailing at halftime 2-2 |
| Shoot 50 percent or higher5-0 |
| Shoot less than 50 percent 8-5 |
| Shoot higher percentage than opp 9-0 |
| Shoot lower percentage than opp |
| |
| Shooting same percentage as opp |
| Opp. shoots worse than 50 percent |
| Opp. shoots 50 percent or higher 0-1 |
| Score fewer than 60 points 0-1 |
| Score 60 or more points 13-4 |
| Score 70 or more points 12-2 |
| Score 80 or more points6-1 |
| Score 90 or more points2-0 |
| Score 100 or more points 0-0 |
| Opp. scores 30 or fewer points |
| Opp. scores 40 or fewer points 1-0 |
| Opp. scores 50 or fewer points |
| Opp. scores 50 or fewer points 4-0 |
| Opp. scores 60 or fewer points |
| Opp. scores 70 or fewer points 10-1 |
| Opp. scores 80 or fewer points 12-4 |
| Opp. scores 60 or more points |
| Opp. scores 70 or more points 3-5 |
| Opp. scores 80 or more points 1-1 |
| Opp. scores 90 or more points 0-0 |
| Outrebounds or same as opponent8-1 |
| Outrebounded by opponent 5-4 |
| Commits fewer turnovers than opp |
| Commits same turnovers as opp 0-0 |
| Commits more turnovers than opp |
| |
| Force 30 or more turnovers |
| Makes 6 or more 3-pointers 10-3 |
| Makes 6 or more 3-pointers 10-3 |
| Makes 5 or fewer 3-pointers 3-2 |
| Makes 5 or fewer 3-pointers |
| Makes 5 or fewer 3-pointers. 3-2 Game decided by 10 pts or fewer: 5-2 Game decided by 1-5 pts: 3-2 Game decided by 6-10 pts: 2-0 Game decided by 11-15 pts: 3-1 Game decided by 16+ pts: 5-2 |
| Makes 5 or fewer 3-pointers. 3-2 Game decided by 10 pts or fewer: 5-2 Game decided by 1-5 pts: 3-2 Game decided by 6-10 pts: 2-0 Game decided by 11-15 pts: 3-1 Game decided by 16+ pts: 5-2 Overtime games 1-0 |
| Makes 5 or fewer 3-pointers. 3-2 Game decided by 10 pts or fewer: 5-2 Game decided by 1-5 pts: 3-2 Game decided by 6-10 pts: 2-0 Game decided by 11-15 pts: 3-1 Game decided by 16+ pts: 5-2 Overtime games 1-0 Televised games 13-4 |
| Makes 5 or fewer 3-pointers. 3-2 Game decided by 10 pts or fewer: 5-2 Game decided by 1-5 pts: 3-2 Game decided by 6-10 pts: 2-0 Game decided by 11-15 pts: 3-1 Game decided by 16+ pts: 5-2 Overtime games 1-0 Televised games 13-4 Games vs. ranked opponents 3-4 |
| Makes 5 or fewer 3-pointers. 3-2 Game decided by 10 pts or fewer: 5-2 Game decided by 1-5 pts: 3-2 Game decided by 6-10 pts: 2-0 Game decided by 11-15 pts: 3-1 Game decided by 16+ pts: 5-2 Overtime games 1-0 Televised games 13-4 Games vs. ranked opponents 3-4 Games vs. top 10 ranked opponents 1-2 |
| Makes 5 or fewer 3-pointers. 3-2 Game decided by 10 pts or fewer: 5-2 Game decided by 1-5 pts: 3-2 Game decided by 6-10 pts: 2-0 Game decided by 11-15 pts: 3-1 Game decided by 16+ pts: 5-2 Overtime games 1-0 Televised games 13-4 Games vs. ranked opponents 3-4 Games vs. top 10 ranked opponents 1-2 Games following a loss 3-1 |
| Makes 5 or fewer 3-pointers. 3-2 Game decided by 10 pts or fewer: 5-2 Game decided by 1-5 pts: 3-2 Game decided by 6-10 pts: 2-0 Game decided by 11-15 pts: 3-1 Game decided by 16+ pts: 5-2 Overtime games 1-0 Televised games 13-4 Games vs. ranked opponents 3-4 Games vs. top 10 ranked opponents 1-2 Games following a loss 3-1 Games following a win 9-4 |
| Makes 5 or fewer 3-pointers. 3-2 Game decided by 10 pts or fewer: 5-2 Game decided by 1-5 pts: 3-2 Game decided by 6-10 pts: 2-0 Game decided by 11-15 pts: 3-1 Game decided by 16+ pts: 5-2 Overtime games 1-0 Televised games 13-4 Games vs. ranked opponents 3-4 Games following a loss 3-1 Games following a win 9-4 More points in the paint than opp 6-0 |
| Makes 5 or fewer 3-pointers. 3-2 Game decided by 10 pts or fewer: 5-2 Game decided by 1-5 pts: 3-2 Game decided by 6-10 pts: 2-0 Game decided by 11-15 pts: 3-1 Game decided by 16+ pts: 5-2 Overtime games 1-0 Televised games 1-3 Games vs. ranked opponents 3-4 Games vs. top 10 ranked opponents 1-2 Games following a loss 3-1 Games following a win 9-4 More points in the paint than opp 6-0 Fewer points in the paint than opp 7-5 |
| Makes 5 or fewer 3-pointers. 3-2 Game decided by 10 pts or fewer: 5-2 Game decided by 1-5 pts: 3-2 Game decided by 6-10 pts: 2-0 Game decided by 11-15 pts: 3-1 Game decided by 16+ pts: 5-2 Overtime games 1-0 Televised games 13-4 Games vs. ranked opponents 3-4 Games vs. top 10 ranked opponents 1-2 Games following a loss 3-1 Games following a win 9-4 More points in the paint than opp 6-0 Fewer points in the paint than opp 7-5 Same points in the paint than opp 0-0 |
| Makes 5 or fewer 3-pointers. 3-2 Game decided by 10 pts or fewer: 5-2 Game decided by 1-5 pts: 3-2 Game decided by 6-10 pts: 2-0 Game decided by 11-15 pts: 3-1 Game decided by 16+ pts: 5-2 Overtime games 1-0 Televised games 13-4 Games vs. ranked opponents 3-4 Games vs. top 10 ranked opponents 1-2 Games following a loss 3-1 Games following a win 9-4 More points in the paint than opp 6-0 Fewer points in the paint than opp 7-5 Same points in the paint than opp 0-0 |
| Makes 5 or fewer 3-pointers. 3-2 Game decided by 10 pts or fewer: 5-2 Game decided by 1-5 pts: 3-2 Game decided by 6-10 pts: 2-0 Game decided by 11-15 pts: 3-1 Game decided by 16+ pts: 5-2 Overtime games 1-0 Televised games 13-4 Games vs. ranked opponents 3-4 Games vs. top 10 ranked opponents 1-2 Games following a loss 3-1 Games following a win 9-4 More points in the paint than opp 6-0 Fewer points in the paint than opp 0-0 More bench points than opp 0-0 More bench points than opp 8-3 |
| Makes 5 or fewer 3-pointers. 3-2 Game decided by 10 pts or fewer: 5-2 Game decided by 1-5 pts: 3-2 Game decided by 6-10 pts: 2-0 Game decided by 11-15 pts: 3-1 Game decided by 16+ pts: 5-2 Overtime games 1-0 Televised games 13-4 Games vs. ranked opponents 3-4 Games ys. top 10 ranked opponents 1-2 Games following a loss 3-1 Games following a win 9-4 More points in the paint than opp 6-0 Fewer points in the paint than opp 7-5 Same points in the paint than opp 0-0 More bench points than opp 8-3 Fewer bench points than opp 3-2 |
| Makes 5 or fewer 3-pointers. 3-2 Game decided by 10 pts or fewer: 5-2 Game decided by 1-5 pts: 3-2 Game decided by 6-10 pts: 2-0 Game decided by 11-15 pts: 3-1 Game decided by 16+ pts: 5-2 Overtime games 1-0 Televised games 1-0 Televised games 1-2 Games vs. ranked opponents 3-4 Games vs. top 10 ranked opponents 1-2 Games following a loss 3-1 Games following a win 9-4 More points in the paint than opp 6-0 Fewer points in the paint than opp 7-5 Same points in the paint than opp 8-3 Fewer bench points than opp 8-3 Fewer bench points than opp 3-2 Same bench points as opp 2-0 |
| Makes 5 or fewer 3-pointers. 3-2 Game decided by 10 pts or fewer: 5-2 Game decided by 1-5 pts: 2-0 Game decided by 6-10 pts: 2-0 Game decided by 11-15 pts: 3-1 Game decided by 16+ pts: 5-2 Overtime games 1-0 Televised games 13-4 Games vs. ranked opponents 3-4 Games vs. top 10 ranked opponents 1-2 Games following a loss 3-1 Games following a win 9-4 More points in the paint than opp 6-0 Fewer points in the paint than opp 7-5 Same points in the paint than opp 8-3 Fewer bench points than opp 8-3 Fewer bench points than opp 3-2 Same bench points as opp 2-0 More 2nd-chance points than opp 7-3 |
| Makes 5 or fewer 3-pointers. 3-2 Game decided by 10 pts or fewer: 5-2 Game decided by 1-5 pts: 2-0 Game decided by 6-10 pts: 2-0 Game decided by 11-15 pts: 3-1 Game decided by 16+ pts: 5-2 Overtime games 1-0 Televised games 13-4 Games vs. ranked opponents 3-4 Games vs. top 10 ranked opponents 1-2 Games following a loss 3-1 Games following a win 9-4 More points in the paint than opp 6-0 Fewer points in the paint than opp 7-5 Same points in the paint than opp 8-3 Fewer bench points than opp 3-2 Same bench points than opp 3-2 Same bench points as opp 2-0 More 2nd-chance points than opp 7-3 Fewer 2nd-chance points than opp 5-2 |
| Makes 5 or fewer 3-pointers. 3-2 Game decided by 10 pts or fewer: 5-2 Game decided by 1-5 pts: 3-2 Game decided by 6-10 pts: 2-0 Game decided by 11-15 pts: 3-1 Game decided by 16+ pts: 5-2 Overtime games 1-0 Televised games 13-4 Games vs. ranked opponents 3-4 Games following a loss 3-1 Games following a win 9-4 More points in the paint than opp 6-0 Fewer points in the paint than opp 7-5 More bench points than opp 8-3 Fewer bench points than opp 3-2 Same bench points tan opp 7-2 Same bench points than opp 7-3 Fewer 2nd-chance points than opp 7-3 Fewer 2nd-chance points than opp 7-3 Same 2nd-chance points than opp 5-2 Fame 2nd-chance points an opp 1-0 Fewer 2nd-chance points an opp 1-0 |
| Makes 5 or fewer 3-pointers. 3-2 Game decided by 10 pts or fewer: 5-2 Game decided by 1-5 pts: 2-0 Game decided by 6-10 pts: 2-0 Game decided by 11-15 pts: 3-1 Game decided by 16+ pts: 5-2 Overtime games 1-0 Televised games 13-4 Games vs. ranked opponents 3-4 Games sollowing a loss 3-1 Games following a win 9-4 More points in the paint than opp 6-0 Fewer points in the paint than opp 7-5 Same points in the paint than opp 3-2 Same bench points than opp 3-2 Same bench points than opp 3-2 Same bench points than opp 7-3 Fewer 2nd-chance points than opp 7-3 Fewer 2nd-chance points than opp 5-2 Same 2nd-chance points as opp 1-0 On Monday 0-0 |
| Makes 5 or fewer 3-pointers. 3-2 Game decided by 10 pts or fewer: 5-2 Game decided by 1-5 pts: 3-2 Game decided by 6-10 pts: 2-0 Game decided by 11-15 pts: 3-1 Game decided by 16+ pts: 5-2 Overtime games 1-0 Televised games 1-0 Televised games 1-2 Games vs. ranked opponents 3-4 Games vs. top 10 ranked opponents 1-2 Games following a loss 3-1 Games following a win 9-4 More points in the paint than opp 6-0 Fewer points in the paint than opp 7-5 Same points in the paint than opp 8-3 Fewer bench points than opp 8-3 Fewer bench points as opp 2-0 More 2nd-chance points than opp 7-3 Fewer 2nd-chance points than opp 5-2 Same 2nd-chance points as opp 1-0 On Monday 0-0 On Tuesday 0-0 |
| Makes 5 or fewer 3-pointers. 3-2 Game decided by 10 pts or fewer: 5-2 Game decided by 1-5 pts: 2-0 Game decided by 6-10 pts: 2-0 Game decided by 11-15 pts: 3-1 Game decided by 16+ pts: 5-2 Overtime games 1-0 Televised games 13-4 Games vs. ranked opponents 3-4 Games vs. top 10 ranked opponents 1-2 Games following a loss 3-1 Games following a win 9-4 More points in the paint than opp 6-0 Fewer points in the paint than opp 7-5 Same points in the paint than opp 8-3 Fewer bench points than opp 3-2 Same bench points as opp 2-0 More 2nd-chance points than opp 5-2 Same 2nd-chance points than opp 5-2 Same 2nd-chance points than opp 5-2 On Monday 0-0 On Morday 0-0 On Wednesday 2-1 |
| Makes 5 or fewer 3-pointers. 3-2 Game decided by 10 pts or fewer: 5-2 Game decided by 1-5 pts: 2-0 Game decided by 6-10 pts: 2-0 Game decided by 11-15 pts: 3-1 Game decided by 16+ pts: 5-2 Overtime games 1-0 Televised games 13-4 Games vs. ranked opponents 3-4 Games vs. top 10 ranked opponents 1-2 Games following a loss 3-1 Games following a win 9-4 More points in the paint than opp 7-5 Same points in the paint than opp 7-5 Same points in the paint than opp 8-3 Fewer bench points than opp 3-2 Same bench points as opp 2-0 More 2nd-chance points than opp 5-2 Same 2nd-chance points than opp 5-2 Same 2nd-chance points than opp 5-2 On Monday 0-0 On Tuesday 0-0 On Wednesday 2-1 On Thursday 4-2 |
| Makes 5 or fewer 3-pointers. 3-2 Game decided by 10 pts or fewer: 5-2 Game decided by 1-5 pts: 2-0 Game decided by 6-10 pts: 2-0 Game decided by 11-15 pts: 3-1 Game decided by 16+ pts: 5-2 Overtime games 1-0 Televised games 13-4 Games vs. ranked opponents 3-4 Games following a loss 3-1 Games following a win 9-4 More points in the paint than opp 6-0 Fewer points in the paint than opp 7-5 Same points in the paint than opp 3-2 Same bench points than opp 3-2 Same bench points than opp 3-2 Same bench points than opp 7-3 Fewer 2nd-chance points than opp 7-3 Fewer 2nd-chance points than opp 7-3 On Monday 0-0 On Tuesday 0-0 On Thursday 2-1 On Friday 0-0 |
| Makes 5 or fewer 3-pointers. 3-2 Game decided by 10 pts or fewer: 5-2 Game decided by 1-5 pts: 3-2 Game decided by 6-10 pts: 2-0 Game decided by 11-15 pts: 3-1 Game decided by 16+ pts: 5-2 Overtime games 1-0 Televised games 1-0 Televised games 1-4 Games vs. ranked opponents 3-4 Games vs. top 10 ranked opponents 1-2 Games following a loss 3-1 Games following a win 9-4 More points in the paint than opp 6-0 Fewer points in the paint than opp 7-5 Same points in the paint than opp 8-3 Fewer bench points than opp 8-3 Same bench points as opp 2-0 More 2nd-chance points than opp 5-2 Same 2nd-chance points than opp 5-2 Same 2nd-chance points as opp 0-0 On Monday 0-0 On Tuesday 0-0 On Friday 0-0 On Friday 0-0 On Saturday 1-0 |
| Makes 5 or fewer 3-pointers. 3-2 Game decided by 10 pts or fewer: 5-2 Game decided by 1-5 pts: 3-2 Game decided by 6-10 pts: 2-0 Game decided by 11-15 pts: 3-1 Game decided by 16+ pts: 5-2 Overtime games 1-0 Televised games 1-0 Televised games 1-4 Games vs. ranked opponents 3-4 Games vs. top 10 ranked opponents 1-2 Games following a loss 3-1 Games following a win 9-4 More points in the paint than opp 6-0 Fewer points in the paint than opp 7-5 Same points in the paint than opp 8-3 Fewer bench points than opp 8-3 Same bench points as opp 2-0 More 2nd-chance points than opp 5-2 Same 2nd-chance points than opp 5-2 Same 2nd-chance points as opp 0-0 On Monday 0-0 On Tuesday 0-0 On Friday 0-0 On Friday 0-0 On Saturday 1-0 |
| Makes 5 or fewer 3-pointers. 3-2 Game decided by 10 pts or fewer: 5-2 Game decided by 1-5 pts: 3-2 Game decided by 6-10 pts: 2-0 Game decided by 11-15 pts: 3-1 Game decided by 16+ pts: 5-2 Overtime games 1-0 Televised games 1-0 Televised games 1-2 Games vs. ranked opponents 3-4 Games vs. top 10 ranked opponents 1-2 Games following a loss 3-1 Games following a win 9-4 More points in the paint than opp 6-0 Fewer points in the paint than opp 7-5 Same points in the paint than opp 8-3 Fewer bench points than opp 3-2 Same bench points as opp 2-0 More 2nd-chance points than opp 7-3 Fewer 2nd-chance points than opp 5-2 Same 2nd-chance points as opp 0-0 On Monday 0-0 On Tuesday 0-0 On Friday 0-0 On Friday 0-0 On Saturday 1-0 On Sunday |
| Makes 5 or fewer 3-pointers. 3-2 Game decided by 10 pts or fewer: 5-2 Game decided by 1-5 pts: 3-2 Game decided by 6-10 pts: 2-0 Game decided by 11-15 pts: 3-1 Game decided by 16+ pts: 5-2 Overtime games 1-0 Televised games 13-4 Games vs. ranked opponents 3-4 Games vs. top 10 ranked opponents 1-2 Games following a loss 3-1 Games following a win 9-4 More points in the paint than opp 6-0 Fewer points in the paint than opp 7-5 Same points in the paint than opp 8-3 Fewer bench points than opp 3-2 Same bench points as opp 2-0 More 2nd-chance points than opp 5-2 Same 2nd-chance points than opp 5-2 Same 2nd-chance points as opp 0-0 On Monday 0-0 On Tuesday 0-0 On Wednesday 2-1 On Thursday 4-2 On Saturday 1-0 On Sounday 6-2 In November |
| Makes 5 or fewer 3-pointers. 3-2 Game decided by 10 pts or fewer: 5-2 Game decided by 1-5 pts: 2-0 Game decided by 6-10 pts: 2-0 Game decided by 11-15 pts: 3-1 Game decided by 16+ pts: 5-2 Overtime games 1-0 Televised games 13-4 Games vs. ranked opponents 3-4 Games ys. top 10 ranked opponents 1-2 Games following a loss 3-1 Games following a win 9-4 More points in the paint than opp 6-0 Fewer points in the paint than opp 7-5 Same points in the paint than opp 7-5 Same bench points than opp 3-2 Same bench points than opp 3-2 Same bench points as opp 2-0 More 2nd-chance points than opp 7-3 Fewer 2nd-chance points as opp 1-0 On Monday 0-0 On Tuesday 0-0 On Friday 0-0 On Friday 0-0 On Sunday 6-2 In November 2-0 In December <td< td=""></td<> |
| Makes 5 or fewer 3-pointers. 3-2 Game decided by 10 pts or fewer: 5-2 Game decided by 1-5 pts: 2-0 Game decided by 6-10 pts: 2-0 Game decided by 11-15 pts: 3-1 Game decided by 16+ pts: 5-2 Overtime games 1-0 Televised games 1-0 Games vs. ranked opponents 3-4 Games following a loss 3-1 Games following a win 9-4 More points in the paint than opp 6-0 Fewer points in the paint than opp 7-5 Same points in the paint than opp 3-2 Same bench points than opp 3-2 Same bench points than opp 3-2 Same bench points than opp 7-3 Fewer 2nd-chance points than opp 7-3 Fewer 2nd-chance points than opp 5-2 On Monday 0-0 On Tuesday 0-0 On Friday 0-0 On Saturday 1-0 On Sunday 6-2 In November 2-0 In January 6-3 |
| Makes 5 or fewer 3-pointers. 3-2 Game decided by 10 pts or fewer: 5-2 Game decided by 1-5 pts: 3-2 Game decided by 6-10 pts: 2-0 Game decided by 11-15 pts: 3-1 Game decided by 16+ pts: 5-2 Overtime games 1-0 Televised games 1-0 Games vs. ranked opponents 3-4 Games vs. top 10 ranked opponents 1-2 Games following a loss 3-1 Games following a win 9-4 More points in the paint than opp 6-0 Fewer points in the paint than opp 7-5 Same points in the paint than opp 8-3 Fewer bench points than opp 8-3 Fewer bench points as opp 2-0 More 2nd-chance points than opp 5-2 Same bench points as opp 2-0 On Monday 0-0 On Tuesday 0-0 On Friday 0-0 On Friday 0-0 On Saturday 1-0 On Sunday 6-2 In November 2-0 In January 6-3 |
| Makes 5 or fewer 3-pointers. 3-2 Game decided by 10 pts or fewer: 5-2 Game decided by 1-5 pts: 2-0 Game decided by 6-10 pts: 2-0 Game decided by 11-15 pts: 3-1 Game decided by 16+ pts: 5-2 Overtime games 1-0 Televised games 1-0 Games vs. ranked opponents 3-4 Games vs. top 10 ranked opponents 1-2 Games following a loss 3-1 Games following a win 9-4 More points in the paint than opp 6-0 Fewer points in the paint than opp 7-5 Same points in the paint than opp 8-3 Fewer bench points than opp 3-2 Same bench points as opp 2-0 More 2nd-chance points than opp 7-3 Fewer 2nd-chance points than opp 7-3 Fewer 2nd-chance points as opp 0-0 On Monday 0-0 On Tuesday 0-0 On Friday 0-0 On Friday 0-0 On Saturday 1-0 On Sunday 6-2 In November |
| Makes 5 or fewer 3-pointers. 3-2 Game decided by 10 pts or fewer: 5-2 Game decided by 1-5 pts: 3-2 Game decided by 6-10 pts: 2-0 Game decided by 11-15 pts: 3-1 Game decided by 16+ pts: 5-2 Overtime games 1-0 Televised games 1-0 Games vs. ranked opponents 3-4 Games vs. top 10 ranked opponents 1-2 Games following a loss 3-1 Games following a win 9-4 More points in the paint than opp 6-0 Fewer points in the paint than opp 7-5 Same points in the paint than opp 8-3 Fewer bench points than opp 8-3 Fewer bench points as opp 2-0 More 2nd-chance points than opp 5-2 Same bench points as opp 2-0 On Monday 0-0 On Tuesday 0-0 On Friday 0-0 On Friday 0-0 On Saturday 1-0 On Sunday 6-2 In November 2-0 In January 6-3 |





| SEC ST | ANDING | s (2/10) | | | |
|--|--------|----------|------|--|--|
| <u>Team</u> | SEC | Pct. | All | | |
| South Carolina | 10-0 | 1.000 | 15-2 | | |
| Texas A&M | 9-1 | .900 | 18-1 | | |
| Tennessee | 6-1 | .857 | 12-3 | | |
| Kentucky | 6-4 | .600 | 13-5 | | |
| LSU | 6-4 | .600 | 8-8 | | |
| Georgia | 6-4 | .600 | 14-4 | | |
| Alabama | 5-5 | .500 | 12-5 | | |
| Mississippi State | 3-4 | .428 | 8-5 | | |
| Arkansas | 4-6 | .400 | 14-7 | | |
| Missouri | 3-6 | .333 | 7-7 | | |
| Florida | 2-7 | .222 | 9-8 | | |
| Ole Miss | 2-7 | .222 | 8-7 | | |
| Auburn | 0-10 | .000 | 5-13 | | |
| Vanderbilt* | 0-3 | .000 | 4-4 | | |
| # - Regular season champions ^ - Tournament champions | | | | | |

CAREER DOUBLE-DOUBLES

TATYANA WYATT: 1 CAREER (0 SEASON)

2017-18 (1)

20 points, 10 rebounds vs. Evansville, 12-5-17

KEKE MCKINNEY: 2 CAREER (1 SEASON)

2020-21 (1)

10 points, 10 rebounds vs. Belmont, 11-29-20 2019-20 (1)

10 points, 10 rebounds vs. Stetson, 11-13-19

RHYNE HOWARD: 16 CAREER (5 SEASON) 2020-21 (5)

18 points, 12 rebounds at DePaul, 12-16-20

24 points, 10 rebounds vs. Arkansas, 12-31-20

33 points, 10 rebounds at Miss. State, 1-3-21

22 points, 10 rebounds vs. Missouri, 1-31-21

26 points, 10 rebounds at Ole Miss, 2-4-21 2019-20 (6)

14 points, 11 rebounds vs. Mount St. Mary's, 11-5-19

13 points, 11 rebounds at Virginia, 11-16-19

22 points, 11 rebounds vs. Texas A&M, 1-17-20

26 points, 12 rebounds at LSU, 1-19-20

26 points, 10 rebounds vs. Miss. State, 2-16-20

24 points, 11 rebounds vs. South Carolina, 2-23-20 2018-19 (5)

25 points, 12 rebounds vs. North Carolina, 11-24-18

17 points, 10 rebounds vs. Morehead State, 11-28-18

25 points, 10 rebounds at Louisville, 12-09-18

20 points, 11 rebounds vs. Ole Miss, 1-13-19

18 points, 14 rebounds vs. Arkansas, 2-17-19

DRE'UNA EDWARDS: 4 CAREER (4 SEASON) 2020-21 (4)

27 points, 15 rebounds vs. Belmont, 11-29-20

16 points, 12 rebounds at Kansas State, 12-3-20

14 points, 10 rebounds vs. Indiana, 12-6-20

18 points, 11 rebounds at DePaul, 12-16-20

CHASITY PATTERSON: 1 CAREER (1 SEASON)

2020-21 (1)

17 points, 10 steals vs. Wofford, 12-19-20

responded by outscoring Indiana 49-32 in the second half, including 21-14 in the fourth quarter to earn the win. Elzy missed the game due to health concerns unrelated to COVID-19.

- Indiana led for 31:53 in the game, including a double-digit lead for a majority of the second half. IU's biggest lead was 14 at 6:44 in the second quarter. UK erasing that lead marks the 12th-largest comeback in school history. The 14-point comeback win is the largest for Kentucky since March 6, 2015 when it trailed Mississippi State by 15 and came back to win.
- The 14-point comeback win is the largest for Kentucky at Memorial Coliseum since Dec. 1, 2013 vs. Louisville when the Cats also trailed by 14.
- After Indiana went up 10 at 59-49 with exactly 7:00 to go in the game, UK went on a 11-0 run
 over the next 4:09 to grab a 60-59 lead with 2:51 to play. UK now has a 10-0 run or better in
 every game this season. Indiana grabbed its last lead of the game when it ended UK's 11-0
 run with two free throws but Kentucky responded with a 6-0 run, including two Edwards free
 throws and back-to-back baskets by Howard and Benton to seal the victory.
- Kentucky went 12-of-14 from the free-throw line in the fourth quarter, including 10-for-10 in the final 2:51 of the game.
- Kentucky hit a then-season-high eight 3s in the game, going 8-of-16 from long range.
- The Hoosier had limited their first two opponents to a combined 77 points with UK nearly doubling that Sunday with 72.

4TH-QUARTER RALLY POWERS UK PAST K-STATE IN SEC/BIG 12 CHALLENGE

- After a cold night from the field where the preseason national player of the year went just 3-of-14 from the field and 0-of-7 from 3, the Wildcats were searching for an answer on the road at Kansas State heading into the fourth quarter. UK was clinging to a 43-41 lead heading into the final period before a K-State 3 gave them a one-point lead. It was then that UK kicked it into gear, outscoring K-State 17-5 the rest of the quarter, including ending the game on a 11-0 run to seal the win.
- All seven Wildcats that played in the quarter scored while Dre'una Edwards led the way with five points. Kentucky went 7-of-12 from the field while K-State was held to 3-of-12. Ten of UK's 17 points in the final quarter came in the paint while UK had four steals in the 4th.
- Edwards led the way with her second-straight double-double, scoring 16 points with 12 rebounds, while Chasity Patterson and Robyn Benton each had 11 points. Patterson added two assists while Benton hit two 3s and added three steals.

BIG DAWG POWERING KENTUCKY WITH DOUBLE-DOUBLES

- After only playing six minutes in Kentucky's season opener due to foul trouble, head coach Kyra Elzy told reporters postgame that they did not get to see how the real Dre'una Edwards in the game but would soon.
- She was right as Edwards led Kentucky the following game vs. Belmont, scoring 27 points with 15 rebounds, hitting two 3s with three steals in 29 minutes of play. Fifteen points and nine rebounds came in the second half alone. During the game, Edwards set a career high in field-goals made with 11 and attempted with 19. She also had a career high in 3s made with two. The double-digit scoring performance was the 19th of her career while it was the third 20+ performance for her. It was her eighth career double-double and she is the first Kentucky player with at least 27 points with 15 rebounds in a game since Evelyn Akhator vs. Miss. State on Feb. 23, 2017.
- Two more double-double performances immediately followed, as Edwards recorded 16 points and 12 rebounds vs. Kansas State and 14 points and 10 rebounds against Indiana.
- Edwards is the first UK player since Akhator in 2017 to record three straight double-doubles.
- The forward got her fourth double-double at DePaul with 18 points and 11 rebounds, adding a career-high four blocks with five assists.
- Edwards has scored 10 points in two of UK's last three games, adding nine rebs. vs. Mizzou.

PATTERSON BECOMING A STAR FOR WILDCATS

- Chasity Patterson scored UK's first nine points vs. Murray State, hitting two 3-pointers and completing an and-one to set the tone early in UK's season opening 86-60 vs. the Racers. Patterson played 28 minutes in the game with 30 points, going 8-of-13 from the field, 2-of-4 from 3 and 12-of-13 from the free-throw line. She also grabbed a career-high six rebounds and career-high eight steals with three assists. Her 30-point performance was one-point shy of the program record of points scored by a UK player in a season opener. Patterson was lights out in the first half, going 5-of-6 from the field, 2-of-2 from 3 and 9-of-9 from the free-throw line for 21 first-half points. She also had four rebounds and three steals.
- Patterson is the third player in school history to score at least 30 points in a season opener joining Leslie Nichols (31 vs. Marshall on Nov. 22, 1985) and Valerie Still (30 vs. UT-Chattanooga on Nov. 30, 1981.





- This season, Patterson has recorded eight steals vs. Murray State and DePaul before 10 vs. Wofford.
- Patterson is the third player in program history to record 10 or more steals in a game. Leslie Nichols holds the program record with 11 steals vs. UofL on Feb. 14, 1986.
- Patterson and Nichols are also the only players in school history to record eight or more steals in three or more games in a season.
- Patterson has 63 steals this season to lead the nation.
- Patterson has scored 10 or more points in every game but four this season Marshall, Arkansas, Texas A&M and Auburn.
- On Tuesday, Jan. 26, Patterson was named to the 2020-21 Naismith Women's Defensive Player of the Year Watch List.

"MORE CONFIDENT" GREEN

- So far this season, Kentucky coaches have raved about the confidence and performance of Blair Green, who came back to campus in July in shape, stronger and ready for a great year.
- Green started for UK in the opener vs. Murray State, going 5-of-10 from the field and 3-of-5 from arc for 13 points. She added four rebounds, three assists, one block and one steal. It was the third time in Green's career she hit three or more 3s and the 11th 10+ point game.
- Green had a career game against Marshall, scoring a then-high 17 points with a rebound and two steals. Green also set career highs in field goals made with eight and tied a career high in field goals attempted with 13.
- Green scored 10 points against Arkansas, including eight in the fourth quarter. She hit a huge three late in the game to give UK a 66-60 boast, and she had a career-high three blocks.
- Green had another career game against Vanderbilt, scoring a team-high 22 points on 7-of-10 shooting, including 4-of-5 from the arc, while she added five rebounds and two steals.
- The guard led the team in scoring in back-to-back games, first vs. Vanderbilt, and then at Auburn when she went 7-of-9 from the field, including 2-of-3 from the arc, to post 18 points.
- When Green scores, Kentucky wins. Green has scored 3 or less points six times this season vs. Indiana, at DePaul, at TAMU, vs. South Carolina, at Tennessee and vs. Alabama. When she scores 4 or more points, UK is 11-1. Kentucky is 9-1 when Green hits a 3-pointer.
- Green has hit a 3 in 10 games this season and is averaging 24.2 minutes per game.

KEKE MCKINNEY: THE LEADER

- Since the first day she stepped on campus, KeKe McKinney has been the obvious vocal leader for the Wildcats with her outgoing personality and natural leadership skills. The forward showed that yet again in UK's opener, playing a team-high 32 minutes with six points, three rebounds, four steals, two assists and two blocks. Her four steals tied a career high.
- Head coach Kyra Elzy talked postgame about how McKinney was key to UK's success in the season opener vs. Murray State: "I thought KeKe (McKinney) really stepped up to the plate in our black press, we scored off of our defense."
- McKinney followed with her second career double-double vs. Belmont, scoring 10 points
 with 10 rebounds. She had five points and eight rebounds against Kansas State. McKinney
 played 35 minutes vs. Indiana with five rebounds, three assists, two blocks and took a key
 charge late in the game.
- McKinney played 37 minutes against Arkansas, scoring 10 points with a 3 pointer adding seven rebounds. She was the defensive key for Kentucky, making sure things clicked.
- The forward continued to shine against Mississippi State with 11 points and four rebounds, hitting a career-high tying three 3s.
- McKinney scored 10+ in her third straight game for the first time in her career against Texas A&M, scoring 12 points with five rebounds and hit two 3s.
- McKinney scored 11 points on 4-of-6 shooting, including an impressive 3-of-4 from long range, adding three assists against Vanderbilt.
- McKinney ranks seventh all-time in program history with 99 blocks.
- In league play, McKinney is averaging 7.3 points per game, hitting 43.3 percent from the field and 14-of-30 from long range with 4.8 rebounds per game.

KENTUCKY RANKED NO. 20/18 IN LATEST POLLS

- UK is ranked No. 20 in the latest AP Top 25 and No. 18 USA Today/Coaches Top 25.
- UK began the season ranked in the top 16 of both preseason listings, which was the highest preseason rankings for the Wildcats since the 2014-15 team started at No. 11 in the AP Top 25 and No. 10 in the Coaches' Top 25. UK has finished its season ranked in the top 25 of both major listings 10 of the last 11 seasons.
- In the AP poll, UK still will face No. 1 South Carolina, No. 16 Tennessee, No. 24 Georgia and LSU, who is receiving votes. In the coaches' poll, UK is scheduled to play No. 3 South

| 20-1 | POINT SCORING | GAMES | | | | | | |
|---------------|-----------------------|----------|--|--|--|--|--|--|
| RHYNE HOW | 'ARD | 37 | | | | | | |
| 29 | vs. Southern | 11/11/18 | | | | | | |
| 20 | vs. UCLA | 11/23/18 | | | | | | |
| 25 | vs. North Carolina | 11/24/18 | | | | | | |
| 25 | at Louisville | 12/09/18 | | | | | | |
| 25 | vs. Murray State | 12/21/18 | | | | | | |
| 20 | vs. Ole Miss | 1/13/19 | | | | | | |
| 21 | at Texas A&M | 1/27/19 | | | | | | |
| 23 | at Alabama | 2/11/19 | | | | | | |
| 25 | vs. Missouri | 3/8/19 | | | | | | |
| 21 | at NC State | 3/25/19 | | | | | | |
| 24 | vs. Stetson | 11/13/19 | | | | | | |
| 24 | vs. Morehead State | 11/21/19 | | | | | | |
| 27 | vs. Grambling State | 11/26/19 | | | | | | |
| 29 | vs. Charlotte | 12/04/19 | | | | | | |
| 30 | vs. Samford | 12/08/19 | | | | | | |
| 26 | vs. Louisville | 12/15/19 | | | | | | |
| 29 | at California | 12/21/19 | | | | | | |
| 28 | at South Carolina | 01/02/20 | | | | | | |
| 37 | vs. Tennessee | 01/05/20 | | | | | | |
| 43 | at Alabama | 01/09/20 | | | | | | |
| 22 | at Florida | 01/12/20 | | | | | | |
| 24 | vs. Texas A&M | 01/16/20 | | | | | | |
| 26 | at LSU | 01/19/20 | | | | | | |
| 20 | at Arkansas | 02/09/20 | | | | | | |
| 26 | vs. Mississippi State | 02/16/20 | | | | | | |
| 21 | at Ole Miss | 02/20/20 | | | | | | |
| 24 | vs. South Carolina | 02/23/20 | | | | | | |
| 25 | vs. Georgia | 02/27/20 | | | | | | |
| 26 | at Vanderbilt | 03/01/20 | | | | | | |
| 24 | vs. Tennessee | 03/06/20 | | | | | | |
| 26 | vs. Mississippi State | 03/07/20 | | | | | | |
| 22 | vs. Indiana | 12/06/20 | | | | | | |
| 24 | vs. Arkansas | 12/31/20 | | | | | | |
| 33 | at Mississippi State | 01/03/21 | | | | | | |
| 22 | at Texas A&M | 01/07/21 | | | | | | |
| 32 | vs. South Carolina | 01/10/21 | | | | | | |
| 22 | vs. Missouri | 01/31/21 | | | | | | |
| 26 | at Ole Miss | 02/04/21 | | | | | | |
| | | // | | | | | | |
| TATYANA W | YATT | 1_ | | | | | | |
| 20 | vs. Evansville | 12/5/17 | | | | | | |
| CHASITY PAT | TTEDSON | 5 | | | | | | |
| 20 | at Florida | 01/12/20 | | | | | | |
| 25 | vs. Florida | 02/02/20 | | | | | | |
| 32 | at Arkansas | 02/09/20 | | | | | | |
| 30 | vs. Murray State | 11/25/20 | | | | | | |
| 22 | at DePaul | 12/16/20 | | | | | | |
| 22 | at Deraul | 12/10/20 | | | | | | |
| DRE'UNA ED | | 1 | | | | | | |
| 27 | vs. Belmont | 11/29/20 | | | | | | |
| BLAIR GREEN 1 | | | | | | | | |
| 22 | vs. Vanderbilt | 1/17/21 | | | | | | |
| | | , , | | | | | | |





| STARTING LINEUP RECORDS | | | | | | | | | |
|-------------------------|---|--------|-------|----------|----------|------------|--|--|--|
| Team | G | G | G | F | F | Result | | | |
| Murray St. | Patterson | King | Green | Edwards | McKinney | W, 86-60 | | | |
| Belmont | Patterson | King | Green | Edwards | McKinney | W, 70-50 | | | |
| Kansas St. | Patterson | Howard | Green | Edwards | McKinney | W, 60-49 | | | |
| Indiana | Patterson | Howard | Green | Edwards | McKinney | W, 72-68 | | | |
| Marshall | Patterson | Howard | Green | Edwards | Owens | W, 79-45 | | | |
| Samford | Patterson | Howard | Green | Edwards | McKinney | W, 88-54 | | | |
| DePaul | Patterson | Howard | Green | Edwards | McKinney | L, 86-82 | | | |
| Wofford | Patterson | Howard | Green | Edwards | McKinney | W, 98-37 | | | |
| Arkansas | Patterson | Howard | Green | Edwards | McKinney | W, 75-64 | | | |
| Miss. State | Patterson | Howard | Green | Edwards | McKinney | W, 92-86ot | | | |
| TAMU | Patterson | Howard | Green | Edwards | McKinney | L, 77-60 | | | |
| S. Carolina | Patterson | Howard | Green | McKinney | Owens | L, 75-70 | | | |
| Vanderbilt | Patterson | Hunt | Green | McKinney | Owens | W, 80-73 | | | |
| Auburn | Patterson | Howard | Green | McKinney | Owens | W, 76-71 | | | |
| Tennessee | Patterson | Howard | Green | McKinney | Owens | L, 70-53 | | | |
| Alabama | Patterson | Howard | Green | McKinney | Wyatt | W, 81-68 | | | |
| Missouri | Patterson | Howard | Green | McKinney | Wyatt | W, 61-55 | | | |
| Ole Miss | Patterson | Howard | Green | McKinney | Wyatt | L, 72-60 | | | |
| Record by Lin | eups: | | | | | | | | |
| 1. | Patterson | Howard | Green | Edwards | McKinney | 6-2 | | | |
| 2. | Patterson | King | Green | Edwards | McKinney | 2-0 | | | |
| 3. | Patterson | Howard | Green | Edwards | Owens | 1-0 | | | |
| 4. | Patterson | Howard | Green | McKinney | Owens | 1-2 | | | |
| 5. | Patterson | Hunt | Green | McKinney | Owens | 1-0 | | | |
| 6. | Patterson | Howard | Green | McKinney | Wyatt | 2-1 | | | |
| bold indicates | bold indicates last starting lineup used | | | | | | | | |

2020-21 HONORS

RHYNE HOWARD

- Cheryl Miller Award Preseason Watch List
- Naismith Trophy Preseason Watch List
- WBCA Wade Trophy Preseason Watch List
- Wooden Award Preseason Top 30 Watch List
- SEC Preseason Player of the Year (coaches and media)
- SEC Preseason All-SEC First Team (coaches and media)
- AP First-Team Preseason All-American (unanimous)
- espnW National Player of the Week (1/4/21)
- College Sports Madness National Player of the Week (1/4/21)
- SEC Player of the Week (1/5/21)
- Naismith Trophy National Player of the Week (1/5/21)
- NCAA Starting 5 of the Week (1/7/21)
- Wooden Award Late Season Top 20 (2/1/21)
- Cheryl Miller Award Top 10 Watch List (2/3/21)
- Dawn Staley Award Late Season Watch List (2/5/21)

KYRA ELZY

- espnW National Coach of the Week (1/4/21)
- USBWA Team of the Week (1/5/21)

CHASITY PATTERSON

• Naismith Women's Defensive Player of the Year (1/26/21)

MEDIA INFORMATION

CREDENTIAL REQUESTS

Requests for media credentials for 2020-21 Kentucky WBB home games should be made to wesley. crane@uky.edu. Requests for UK away games should go to the UKACPR office of the home team. Requests should be made by Monday of the game week.

MEDIA PARKING

No reserved media parking will be available this season for Kentucky women's basketball games at Memorial Coliseum. Media can find parking locations around Memorial Coliseum online at UKathletics.com.

UK WEBSITE -- UKATHLETICS.COM

Visit the official University of Kentucky Athletics web site at UKathletics.com. The official Southeastern Conference web site is secsports.com.

GET LIVE STATS ON YOUR LAPTOP!

To access live game stats on your personal laptop, go to kentucky.statbroadcast.com. There should be no password this season.

UK MEDIA CONFERENCE

Each game week via Zoom head coach Kyra Elzy will hold a press conference to discuss the upcoming games. Check with UK ACPRs for exact times and dates. Selected quotes from the media conference are available via UKathletics.com.

WEEKDAY INTERVIEWS

Interview Policies-General — All interviews with Kentucky women's basketball players or staff members must be arranged through the Athletics Communication and Public Relations office. Media should never contact a player or coach directly. In accordance with NCAA time management legislation, player interview requests must be submitted by Sunday at noon for the following week. Team locker rooms, and other team quarters are private team areas. Media members are not permitted in these areas unless accompanied by appropriate University personnel.

POST GAME INTERVIEWS

The visiting team coach and select players will be available via Zoom if requests following a 10-minute cooling off period. Coach Elzy will follow the visiting coach and UK players will be last. A member of the Athletics Communication and Public Relations staff will solicit media requests for players at the final media timeout. Quotes will be available for all working media in the Athletics Communications and Public Relations office and on the official UK web site, UKathletics.com.

SEC MEDIA PORTAL – HIGHLIGHTS, GAME PHOTOS, PRESS CONFERENCES

The SEC and XOS Digital will provide a platform for distribution of game highlights, game photos and press conference content. Highlights from all SEC women's basketball games be available via the SEC Media Portal. Whenever school press conferences are available, they will be posted to the portal as well. Still photography will be available in the portal for the media at halftime and following each SEC women's basketball game and video will be available after each game. The SEC Media Access Guidelines continue to apply to this content and are outlined in the 2020-21 credentialing registration process. To request access to the SEC Media Portal and create an account, contact: licensing@xosdigital.com.





Carolina, No. 18 Tennessee and No. 25 Georgia.

- UK is 3-4 vs. ranked teams in 2020-21 defeating No. 13 Indiana, No. 12 Mississippi State and No. 10 Arkansas. The losses were at No. 24 DePaul, at No. 8 Texas A&M, vs. No. 5 South Carolina and at No. 25 Tennessee.
- Kentucky has been a mainstay in the AP poll over the last 10 years. In the last 223 polls, the Wildcats have been ranked or receiving votes 206 times, only being left out of 17 polls.
- UK has been ranked 48 straight weeks the 9th longest active streak in the nation.

OWENS, BENTON IMPRESS

- Robyn Benton and Olivia Owens showed they are going to be impact players for UK in the season opener. Owens was the first sub off the bench for Kentucky and played 18 minutes with seven points and nine rebounds. Benton played 20 minutes and scored seven points with five rebounds, three assists and two steals. Both brought energy and played solid on the defensive end for the Wildcats.
- Benton hit her first 3 as a Wildcat against Belmont and scored nine points with five rebounds and led UK with four assists. Owens played 17 minutes and scored five points with two rebounds and two blocks.
- Against Kansas State, Benton was the spark UK needed off the bench scoring 11 points with five rebounds and three steals. Owens gave UK great minutes, playing 10 minutes with two points and two rebounds.
- Benton was huge in Kentucky's win against No. 13 Indiana, scoring 12 points, going 3-of-5 from the field and 1-of-2 from 3 with a rebound and a block. In the fourth quarter with Kentucky trailing 55-59, Benton hit a 3 and followed with two free throws the following possession to give UK its first lead since early in the game.
- Owens and Benton both played huge minutes against Arkansas. Owens played 17 minutes
 with nine points and two rebounds. Benton played 14 minutes and went 3-of-4 from 3 with
 four rebounds and an assist.
- The two transfers were huge against Mississippi State. Benton played 20 minutes hitting two 3s for 10 points, while Owens played 21 points and scored six points with four rebounds.
- On her 21st birthday, Benton had a solid shooting day against Alabama at Rupp Arena. In less than 24 minutes, she scored a season-high 15 points on 6-of-10 shooting from the field and 3-of-5 shooting from long range, adding four rebounds, a steal and a block.

HOWARD EARNING TONS OF PLAYER OF THE YEAR HYPE

- In the last week alone, Howard has been named one of 10 players to the Cheryl Miller Small Forward of the Year Award Top 10 Watch List, Dawn Staley Award Late Season Watch List Jersey Mike's Naismith Trophy Women's Midseason Team and John R. Wooden Award Late Season Top 20 Watch List.
- Fans are encouraged to visit RhyneHoward.com to keep up with the junior's campaign to become a unanimous All-America selection and national player of the year.

IF THE CROWN FITS, WEAR IT - RHYNEHOWARD.COM

- Rhyne Howard is at it again this season, showing she is the best player in college basketball.
 The guard has been amazing for Kentucky this season, averaging a team-best 19.7 points per game with 7.1 rebounds per game. Howard leads UK with 34 3-pointers made and ranks second on the team with 56 assists, adding 27 steals all while playing three fewer games.
- The best part of Howard's 2020-21 season is she has so much talent around her it amplifies
 all her skills because she can show she is more than just a scorer. Howard can help the team
 with rebounds or assists or steals or defense. She truly can do it all and is showing it.
- Howard has scored 10+ points in every game but one this season and 20+ in seven games. Her best outings have come against ranked opponents.
 - * vs. No. 13 Indiana 22 points, 3 3PFGs, 4 rebounds, 2 assists, 1 steal
 - * at No. 24 DePaul 18 points, 12 rebounds, 5 steals
 - * vs. No. 10 Arkansas 24 points, 4 3PFGs, 10 rebounds, 4 assists, 1 block
 - * at No. 12 Mississippi State 33 points, 4 3PFGs, 10 rebounds, 6 assists, 1 block, 1 steal
 - * at No. 8 Texas A&M 22 points, 6 rebounds, 5 assists, 2 steals
 - * vs. No. 5 South Carolina 32 points, 7 rebounds, 3 assists, 2 steals, 1 block
- Her best performance came at No. 12 Mississippi State, scoring 33 points with 10 rebounds and six assists. She scored 25 points in the fourth quarter and overtime and scored 25 of Kentucky's final 31 points, including 10 of 14 in overtime.
- Howard has scored 1,454 career points sitting 14th in UK history in points scored. She needs 28 more points to tie 13th. Needs 48 more to move into the top 10. She became the second-fastest player in program history to reach 1,000 points last season in her 53rd game.

| UK IN NCAA/SEC STATS TEAM (AS OF 2/9) | | | | | | | | |
|--|-----------|---------------|---------|-------------|--|--|--|--|
| | NCAA Rank | | nk | Stat | | | | |
| 0 , | 38 | 3EC Ra | пк | | | | | |
| Ast/TO Ratio | | | | 1.15 | | | | |
| Assists | 32 | 4 | | 266 | | | | |
| Asts/game | 84 | 7 | | 14.8 | | | | |
| Blocks | 36 | 4 | | 69 | | | | |
| Blks/game | 91 | 6 | | 3.8 | | | | |
| Fewest Fouls | 278 | 11 | | 303 | | | | |
| Fewest TOs | 167 | 6 | | 231 | | | | |
| FG% | 61 | 9 | | 43.9 | | | | |
| FG% defense | 209 | 9 | | 41.0 | | | | |
| FT Attempts | 108 | 10 | | 281 | | | | |
| FT Made | 95 | 8 | | 202 | | | | |
| FT% | 121 | 6 | | 71.9 | | | | |
| Fouls/game | 145 | 8 | | 16.8 | | | | |
| Reb. margin | 163 | 11 | | 0.4 | | | | |
| Rebounds | 61 | 9 | | 664 | | | | |
| Rebs/game | 202 | 12 | | 36.89 | | | | |
| Scoring Def. | 152 | 7 | | 64.4 | | | | |
| Scoring Margin | 58 | 6 | | 10.2 | | | | |
| | | | | | | | | |
| Scoring Off. | 51 | 6 | | 74.6 | | | | |
| Steals | 17 | 3 | | 170 | | | | |
| Steals/game | 60 | 5 | | 9.4 | | | | |
| 3FG% Def. | 70 | 5 | | 28.2 | | | | |
| 3FG made | 31 | 3 | | 133 | | | | |
| 3FG/game | 63 | 3 | | 7.4 | | | | |
| 3FG% | 76 | 8 | | 33.6 | | | | |
| TO margin | 43 | 3 | | 3.72 | | | | |
| TOs Forced | 145 | 7 | | 16.56 | | | | |
| TOs/game | 24 | 2 | | 12.8 | | | | |
| W-L% | 62 | 5 | | 72.2 | | | | |
| INDIVIDUAL | | NCAA | SEC | STAT | | | | |
| Ast/TO Ratio - Patters | on | 26 | 3 | 2.76 | | | | |
| Howard | | 152 | 10 | 1.51 | | | | |
| Assists - Patterson | | 130 | 11 | 58 | | | | |
| Howard Asts/gm - Howard | | 146 173 | 12 | 3.7 | | | | |
| Blocks - Edwards | | 138 | 12 | 17 | | | | |
| FG Made - Howard | | 68 | 7 | 103 | | | | |
| FG% - Howard | | 183 | 16 | 44.2 | | | | |
| Points - Howard Patterson | | 52 192 | 5 21 | 296 227 | | | | |
| FT Made - Howard | | 104 | 7 | 56 | | | | |
| FT% - Howard | | 188 | 8 | 77.8 | | | | |
| Mins/gm - Howard | | 118 | 5 | 34.6 | | | | |
| Points/gm - Howard Rebounds - Edwards | | 35 92 | 12 | 19.7 128 | | | | |
| Rebs/gm - Howard | | 224 | 15 | 7.1 | | | | |
| Edwards | | 226 | 16 | 7.1 | | | | |
| Steals - Patterson | | 1 | 1 | 63 | | | | |
| Steals/gm - Patterson Howard | | 4 201 | 1 10 | 3.5 1.8 | | | | |
| 3PFG Made - Howard | | 79 | 7 | 34 | | | | |
| 3PFG Made/gm - How | ard . | 92 | 4 | 2.27 | | | | |
| 3PFG% - Howard | | 126 | 6 | 34.7 | | | | |
| | | | | | | | | |



STAT SUPERLATIVES

Here are some UK career statistical superlatives among current players:

Most Games Played:

104 KeKe McKinney

Most Games Started:

85 KeKe McKinney

Consecutive Games Started:

18 by Blair Green, Chasity Patterson

Games with Double-Figure Scoring:

| Carries with Double 1 1 | , a. c. oco | |
|-------------------------|-------------|--------|
| ` | 2020-21 | Career |
| Rhyne Howard | 14 | 66 |
| Dre'una Edwards | 12 | 30 |
| Chasity Patterson | 13 | 24 |
| Tatyana Wyatt | 0 | 20 |
| Blair Green | 6 | 16 |
| KeKe McKinney | 5 | 15 |
| Robyn Benton | 7 | 7 |
| Treasure Hunt | 2 | 2 |
| Olivia Owens | 2 | 2 |
| | | |

Current Streak of Consecutive Games Played with Double-Figure Scoring:

14 by Rhyne Howard

1 by Chasity Patterson

Games with Double-Figure Rebounding:

| | 2020-21 | Career |
|-----------------|---------|--------|
| Rhyne Howard | 5 | 17 |
| Dre'una Edwards | 5 | 5 |
| KeKe McKinney | 1 | 4 |
| Tatyana Wyatt | 0 | 2 |

Consecutive Games with Double-Figure Rebounding: 2 by Rhyne Howard

Games with a Double-Double:

| | 2020-21 | Career |
|-------------------|---------|--------|
| Rhyne Howard | 5 | 16 |
| Dre'una Edwards | 4 | 4 |
| Tatyana Wyatt | 0 | 1 |
| KeKe McKinney | 1 | 2 |
| Chasity Patterson | 1 | 1 |
| | | |

Consecutive Games with Double-Double:

2 by Rhyne Howard

| 40-point games: | <u>2020-21</u> | Career |
|---|----------------------------------|-------------------|
| Rhyne Howard | 0 | 1 |
| 30-point games: | 2020-21 | Career |
| Rhyne Howard | 2 | 5 |
| Chasity Patterson | 1 | 2 |
| 20-point games: Rhyne Howard Chasity Patterson Tatyana Wyatt Dre'una Edwards Blair Green | 2020-21 7 3 0 2 1 | 38 6 1 2 |

Consecutive 20-point games:

2 by Rhyne Howard

Consecutive Games with a 3-pointer:

6 by Keke McKinney

5 by Rhyne Howard

1 by Chasity Patterson

1 by Jazmine Massengill

Consecutive Games with at least one steal:

2 by Rhyne Howard, Robyn Benton, Jazmine Massengill 1 by Chasity Patterson, KeKe McKinney, Dre'una Edwards

- In 74 career games, Howard has ...
 - * Hit at least one 3 in 66 career games, including 13 games this season.
 - * Made three or more 3s in 33 career games, including seven games this season.
 - * Made five or more 3s in 11 career games.
 - * Scored 10+ points in 66 career games, including 14 games this season.
 - * Scored 15+ points in 53 career games, including 10 games this season.
 - * Scored 20+ points in 38 career games, including seven games this season.
 - * Scored 25+ points in 21 career games, including three this season.
 - * Scored 30+ points in 4 career games, including twice this season.
 - * Led UK in scoring in 46 career games, including eight times this season.
 - * Led UK in rebounding in 39 games career games, including eight games this season.
 - * Led UK in assists in 24 career games, including eight games this season.
 - * Led UK in steals in 24 career games, including once this season.
 - * Led UK in blocks in 26 career games, including five games this season.
 - * Has 16 career double-doubles, including five this season.

RHYNE HOWARD VS. RANKED TEAMS

• Rhyne Howard is at her best against top teams. Below is a look all-time vs. ranked teams.

| | GP | GS | Min | FG% | 3PT% | FT% | R/G | A/G | STL | BLK | PTS/G |
|---------|----|----|------|------|-------------|-------|-----|-----|-----|-----|-------|
| 2020-21 | 7 | 7 | 36.2 | .480 | .372 | .795 | 7.4 | 3.1 | 14 | 4 | 23.6 |
| 2019-20 | 8 | 8 | 35.1 | .395 | .319 | .762 | 7.6 | 2.8 | 12 | 8 | 26.4 |
| 2018-19 | 10 | 10 | 30.4 | .422 | .358 | .607 | 5.6 | 1.7 | 21 | 4 | 15.0 |
| TOTALS | 25 | 25 | 33.3 | .432 | .35 | .72.1 | 6.9 | 2.5 | 47 | 16 | 21.6 |

ELZY NAMED INTERIM HEAD COACH

- Following the abrupt retirement of Matthew Mitchell, who is the winningest head coach in program history, Kentucky Director of Athletics Mitch Barnhart moved quickly to named Kyra Elzy as the interim head coach. After a 6-0 start, Barnhart removed the interim tag on Dec. 14 as Elzy signed a contract to stay the program's head coach until 2025-26.
- Elzy spent eight seasons as an assistant coach for Kentucky, including six of those years as associate head coach. She has been a part of some of the best seasons in program history.
- In her eight years as an assistant coach at Kentucky, the Wildcats have been to the NCAA
 Tournament six times, including two NCAA Elite Eights. UK won the SEC Regular Season
 Championship in 2012 only its second in program history. UK has had a winning season in
 seven of those eight season, including six 20-win seasons and six 10+ wins in league play.
- Under Elzy, UK won 181 games, including 78 league games and 23 vs. ranked teams.
- At Kentucky, Elzy has coached three SEC Player of the Year (Victoria Dunlap, A'dia Mathies, Rhyne Howard), three SEC Freshman of the Year (A'dia Mathies, Bria Goss, Rhyne Howard), one SEC Defensive Player of the Year (Victoria Dunlap), two SEC 6th Woman of the Year (Keyla Snowden, Chasity Patterson), two SEC Scholar-Athletes of the Year (Alyssa Rice and Maci Morris) and her players have earned 39 All-SEC honors overall.

THE MAGIC "80"

• UK holds a remarkable 363-25 (.936) record since 1974 when scoring 80 points or more. The last loss came at DePaul on Dec. 16, 2020 when the Cats fell 86-82. UK is 6-1 this year.

UK IN OVERTIME

• UK is 31-27 all-time in overtime games, including 1-0 under Elzy.

KENTUCKY ALL-TIME

• Kentucky is 858-553 (.608) in its 47th year of varsity competition.

KENTUCKY ALL-TIME AT HOME

- UK is 497-177 all-time at home (.737). Kentucky is 470-160 (.746) all-time in Memorial Coliseum and 29-19 (.604) all-time in Rupp Arena.
- If you do the math, you will notice UK's losses in Memorial Coliseum and Rupp Arena are 2
 more than UK has home losses. That reason is UK's NCAA Tournament Sweet 16 game vs.
 Washington at Rupp Arena on March 25, 2016 and its NCAA Tournament game vs. Indiana
 on March 18, 1983 at Memorial Coliseum cannot count towards UK's home record.

CATS SHINE IN THE CLASSROOM

 Kyra Elzy has put an emphasis on academics since arriving on campus as an assistant coach several years ago. The Wildcats have had a 3.0 team GPA or better each of the last 15 semes-





ters. In nine season with Coach Elzy on staff, UK has a 100% graduation rate among four-year players. UK had a 3.253 team GPA in the fall of 2020.

EIGHT CATS PLAYING OVERSEAS

- Kentucky women's basketball currently has 10 alumnae who signed professional contracts to play overseas for the 2020-21 season.
- Evelyn Akhator is playing in France
- Sabrina Haines signed for Radivoj Korac in Serbian 1 ZLS
- Jennifer O'Neill signed for Lublin in Polish EBLK
- Janee Thompson signed for A3 Basket in Swedish Damligan
- Bria Goss signed for Satu Mare in Romanian Liga Nationala
- Amanda Paschal plays for Team Seattle in the Eurobasket S.League
- Jaida Roper plays for Team Los Angeles in the Eurobasket S.League

11 STRAIGHT YEARS TOP 20 IN ATTENDANCE

 Kentucky has averaged 4,500 or more fans every year since 2009-10. The Wildcats have continuously pushed the school's attendance numbers to new altitudes in the last 12 seasons. Kentucky was involved in two of the top-25 most attended games in the nation during the 2019-20 season, including 11,256 fans vs. Louisville at Rupp Arena which ranked 23rd.

ELZY CONTINUES SEC WIN CHALLENGE FOR WE BACK PACK

· For the ninth season, UK interim head coach Kyra Elzy and her husband Dexter, are leading the SEC Win Challenge to help raise awareness and funds for Alzheimer's research through the Pat Summitt Foundation. The 2019-20 SEC Win Challenge raised over \$25,000 for the foundation.

MITCHELL RETIRES AS WINNINGEST HEAD COACH

- Matthew Mitchell, who was the seventh head coach in program history and won 303 games at the helm of the program retired from coaching on Nov. 12 and thus resigned as head coach. Mitchell had brain surgery this offseason after sustaining a concussion and missed most of preseason practice. Mitchell briefly returned to practice this preseason, but after struggling to get back to full speed he elected to retire.
- Here are some of the accomplishments during Mitchell's 13-year tenure: Became UK's all-time winningest coach on March 3, 2013 with 139 wins in just six seasons ... Including the storied history of the UK MBB program, he was the third Kentucky Basketball head coach to win 300 games with the Wildcats joining Adolph Rupp and John Calipari ... Had 129 career SEC wins, which at the time of his retirement was 8th most in league history ... Two-time SEC Coach of the Year (2010 & 2019) ... Was the eighth coach in league history to win multiple honors ... Led UK to postseason play in 11 of his 13 seasons. (2 WNIT, 9 NCAA, 1 canceled NCAA) ... School-record eight consecutive NCAA Tournament appearances from 2010-2017 ... Three NCAA Elite Eight finishes. (2010, 2012 and 2013) ... Five Sweet 16 appearances. (2010, 201Thought 2, 2013, 2014, 2016) ... Led UK to its first SEC Regular Season Championship in 30 years during the 2011-12 season ... Twelve top-four finishes in the SEC in his 13 seasons ... 132 consecutive appearances in the AP Top 25 poll from 2009-10 to 2017 (8th longest streak in poll history.) ... Schoolrecord eight straight 20-win seasons from 2010-2017 ... Compiled an impressive 183-42 (.813) mark at home (includes Rupp) ... Led UK to a school-record 30 wins in 2012-13.

CATS IN THE RECORD BOOKS

| IND. CAREER RECORDS | | | | | | | |
|---------------------|------|--|--|--|--|--|--|
| SCORING AVERAGE | | | | | | | |
| 1. Valerie Still | 23.2 | | | | | | |
| 2. RHYNE HOWARD | 19.6 | | | | | | |
| 3. Leslie Nichols | 18.2 | | | | | | |
| 4. Pam Browning | 14.9 | | | | | | |
| 5. A'dia Mathies | 14.4 | | | | | | |
| 6. Bebe Croley | 14.2 | | | | | | |
| 7. Victoria Dunlap | 13.9 | | | | | | |
| 8. SeSe Helm | 13.8 | | | | | | |
| 9. Evelyn Akhator | 13.7 | | | | | | |
| 10. Makayla Epps | 13.5 | | | | | | |
| | | | | | | | |

3-POINT FIELD GOALS MADE

| 3 1 01111 1 1225 007125 111715 | _ |
|--------------------------------|-----|
| 1. Sara Potts | 271 |
| 2. Maci Morris | 252 |
| 3. Jennifer O'Neill | 197 |
| 4. RHYNE HOWARD | 192 |
| 5. A'dia Mathies | 177 |
| 6. Keyla Snowden | 176 |
| 7. Stacey Reed | 175 |
| 8. Jenny Pfeiffer | 162 |
| | |

| 3-POINT FIELD GOALS ATT. | |
|--------------------------|-----|
| 1. Sara Potts | 719 |
| 2. Maci Morris | 613 |
| 3. Jennifer O'Neill | 564 |
| 4. Stacey Reed | 548 |
| 5. RHYNE HOWARD | 509 |
| 6. A'dia Mathies | 481 |
| 7. Keyla Snowden | 477 |
| 8. Jenny Pfeiffer | 467 |
| 9. Carly Morrow | 395 |
| 10. Christina Jansen | 388 |
| | |

3-PT FG % (MIN. 200 ATT.)

| 1. Maci Morris | 41.1 |
|-----------------------|------|
| 2. Kristi Cushenberry | 39.7 |
| 3. RHYNE HOWARD | 37.7 |
| Sara Potts | 37.7 |
| 5. Keyla Snowden | 36.9 |
| 6. Jodie Whitaker | 36.8 |
| A'dia Mathies | 36.8 |
| 8. Shaunda Roberts | 36.2 |
| 9. Tiffany Wait | 36.1 |
| 10. Mia Daniel | 35.5 |
| | |
| BLOCKS | |

| BLOCKS | |
|--------------------|-----|
| 1. Sarah Elliott | 195 |
| 2. Victoria Dunlap | 178 |
| 3. Valerie Still | 156 |
| 4. Azia Bishop | 152 |
| 5. J. Humphrey | 107 |
| 6. Leslie Nichols | 102 |
| 7. KEKE MCKINNEY | 99 |
| 8. Samarie Walker | 96 |
| 9. Laura Meadows | 95 |

STEALS PER GAME (MIN. 75 STEALS)

| STEALS PER GAIVIE (IVIIN. | /5 5 I EALS |
|---------------------------|-------------|
| 1. Stacey Reed | 2.710 |
| 2. Leslie Nichols | 2.504 |
| 3. Rita Adams | 2.427 |
| 4. Chasity Patterson | 2.378 |
| 5. Victoria Dunlap | 2.310 |
| 6. A'dia Mathies | 2.286 |
| 7. Patty Jo Hedges | 2.266 |
| 8. Taylor Murray | 2.259 |
| 9. Christina Jansen | 2.140 |
| 10.RHYNE HOWARD | 2.121 |
| 10. LaTonya McDole | 2.076 |
| | |

1.000 POINT CLUB

| 1. Valerie Still, 2,763 |
|--------------------------------|
| 2. A'dia Mathies, 2,014 |
| 3. Victoria Dunlap, 1,846 |
| 4. Leslie Nichols, 1,797 |
| 5. Makayla Epps, 1,790 |
| 6. Maci Morris, 1,692 |
| 7. Samantha Mahoney, 1,601 |
| 8. Pam Browning, 1,598 |
| 9. Sara Potts, 1,563 |
| 10. Sarah Elliott, 1,502 |
| 11. Elisabeth Lukschu, 1,488 |
| 12. Selia "SeSe" Helm, 1,487 |
| 13. Stacey Reed, 1,482 |
| 14. RHYNE HOWARD, 1,454 |
| 15. Jennifer O'Neill, 1,449 |
| 16. Tiffany Wait, 1,445 |
| 17. Jodie Whitaker, 1,433 |
| 18. Taylor Murray, 1,359 |
| 19. Kristi Cushenberry, 1,358 |
| 20. Belitta Croley, 1,339 |
| 21. Bria Goss, 1,318 |
| 22. Stacy McIntyre, 1,215 |
| 23. Maria Donhoff, 1,187 |
| 24. LaTonya McDole, 1,180 |
| 25. Lea Wise, 1,179 |
| 26. Patty Jo Hedges, 1,176 |
| 27. Jocelyn Mills, 1,170 |
| 28. Karen Mosley, 1,135 |
| 29. Janet Timperman, 1,080 |
| 30. Tedra Eberhart, 1,071 |
| 31. Kim Denkins, 1,057 |
| 32. Debbie Miller, 1,031 |
| 33. Laura Meadows, 1,024 |
| Janee Thompson, 1,024 |
| 35 Sandy Harding 1 023 |



WHEN WAS THE LAST TIME ...

SCORING

A player scored 40+ points: 43, Rhyne Howard, at Alabama, 1-9-20
A player scored 30+ points: 32, Rhyne Howard vs. S. Carolina, 1-10-21
A player scored 25+ points: 26, Rhyne Howard at Ole Miss, 2-4-21
A player scored 20+ points: 26, Rhyne Howard at Ole Miss, 2-4-21
Player came off the bench to score 20 or more points: 32, Chasity
Patterson at Arkansas, 2-9-20

Two players score 20 or more points in a game: 20 Rhyne Howard and 32 Chasity Patterson at Arkansas, 2-9-20

Three players had 20 or more points in a game: vs. Morehead St., 11-18-15 (28, Alexis Jennings; 22, Janee Thompson; 21 Makayla Epps)

Two players score 30 points or more in a game: n/a

A player record five or more consecutive 20-plus point games: 8 by Rhyne Howard (20 at Arkansas, 2-9-20; 26 vs. MSU, 2-16-20; 21 at Ole Miss, 2-20-20; 24 vs. SC, 2-23-20; 25 vs. UGA, 2-27-20; 26 at VU, 3-1-20; 24 vs. Tennessee, 3-6-20; 26 vs. Miss. St., 3-7-20)

A player record four or more consecutive 20-plus point games: 4 by Rhyne Howard (24 vs. Arkansas, 12-31-20; 33 at Miss. St., 1-3-21; 22 at TAMU, 1-7-21; 32 vs. S.Carolina, 1-12-21)

A player record three or more consecutive 20-plus point games: 4 by Rhyne Howard (24 vs. Arkansas, 12-31-20; 33 at Miss. St., 1-3-21; 22 at TAMU, 1-7-21; 32 vs. S.Carolina, 1-12-21)

A player record back-to-back 20-plus point games: 2 by Rhyne Howard (22 vs. Missouri, 1-31-21; 26 at Ole Miss, 2-4-21)

A player record four or more consecutive 25-plus point games: 5 by Rhyne Howard (26 vs. UofL, 12-15-19; 29 at Cal, 12-21-19; 28 at South Carolina, 1-2-20; 37 vs. Tennessee, 1-5-20; 43 at Alabama, 1-9-20)

A player record back-to-back 30-plus point games: Rhyne Howard 37 vs. Tennessee, 1-5-20; 43 at Alabama, 1-9-20

A player score 15 or more points in the 1st half: 19, Rhyne Howard vs. South Carolina, 1-10-21

A player score 15 or more points in the 2nd half and OT: 25, Rhyne Howard at Miss. State, 1-3-21

A player score 20+ points in the 1st half: 26, Rhyne Howard vs. Louisville, 12-15-19

A player score 20+ points in the 2nd half and OT: 25, Rhyne Howard at Miss. State, 1-3-21

A player hit a last-second shot to win the game: Rhyne Howard at Cal, 12-21-19 (hit the game-winning basket with 3.2 remaining in the contest to put Kentucky up 63-61)

A freshman score 25 points or more: 25, Rhyne Howard vs. Missouri, 3-8-19

All five starters in double figures: vs. Oklahoma, 3-21-16 No player scored in double figures: vs. LSU, 1-16-03

DOUBLE-DOUBLES

A player record a double-double: Rhyne Howard (26pts/10rebs), at Ole Miss, 2-4-21

10-20 Game: Evelyn Akhator (14pts/23rebs), vs. Ohio State, 3-19-17
20-20 Game: Valerie Still (42 pts/20 rbs) vs. Charleston, 12-19-82
20-10 Game: Rhyne Howard (26pts/10rebs) at Ole Miss, 2-4-21
30-10 Game: Rhyne Howard (33 pts/10 rbs) at Miss. St., 1-3-21
More than one player with a double-double in the same game:

Dre'una Edwards (18pts/11rebs) and Rhyne Howard
(18pts/12rebs) at DePaul, 12-16-20

Three players with a double-double in the same game: Alexis
Jennings (28pts/13rebs), Evelyn Akhator (12pts, 16rebs),
Makayla Epps (21pts, 11rebs,12asts) vs. Morehead State, 11-18-15

A player record back-to-back double-doubles: Rhyne Howard (22pts/10rebs) vs. Mizzou, 1-31-21; (26pts/10rebs) at Ole Miss, 2-4-21

More than one player record back-to-back double-doubles: Victoria Dunlap (11 pts/12 rbs) and Eleia Roddy (13 pts/10 rbs) vs. NCAT,

1-1-09; Victoria Dunlap (20 pts/15 rbs) and Eleia Roddy (11 pts/10 rbs) vs. Miami (Ohio), 1-3-09

Double-Double in Points and Rebs: Rhyne Howard (26pts/10rebs) at Ole Miss, 2-4-21

Double-Double in Points and Assists: Taylor Murray (23pts/10 ast) vs. UNC, 11-24-18

Double-Double in Points and Blocks: n/a

Double-Double in Points and Steals: Chasity Patterson (17pts/10stls) vs. Wofford, 12-19-30

A player record four or more consecutive double-doubles: 5 by Evelyn Akhator (10pts/14rebs) vs. Washington, 3-25-16, (18pts/10rebs) vs. Miami, 11-11-16, (28pts/13rebs) vs. Albany, 11-12-16, (17pts/11rebs) vs. New Hampshire, 11-17-16, (12pts/14rebs) at Colorado, 11-19-16

A player record five or more consecutive double-doubles: 5 by Evelyn Akhator (10pts/14rebs) vs. Washington, 3-25-16, (18pts/10rebs) vs. Miami, 11-11-16, (28pts/13rebs) vs. Albany, 11-12-16, (17pts/11rebs) vs. New Hampshire, 11-17-16, (12pts/14rebs) at Colorado, 11-19-16

A player record a triple-double in a game: (2nd in school history)
Makayla Epps, vs. Morehead State, (21pts, 12ast, 11 rebs) 11-18-15

A player record a perfect game (at least five FGs made): Makayla Epps vs. Middle Tennessee, 12-12-14 (6-of-6 FGs)

5 or more players score in double figures: 5 at Ole Miss (2-20-20) -Howard (21), Green (10), Patterson (15), Haines (15), Roper (10)

6 or more players score in double figures: 6 vs. WCU (12-18-18) - Wyatt (16), Morris (13), Howard (18), Murray (11), Paschal (11), Roper (12)

7 or more players score in double figures: 8 vs. Lipscomb (11-21-13) - Stallworth (14), Walker (10), Thompson (16), Goss (18), Evans (12), O'Neill (11), Pinkett (15), Harper (12)

FIELD GOALS

Made 12 FG in a game: 13, Rhyne Howard vs. South Carolina, 1-10-21 Made 13 FG in a game: 13, Rhyne Howard vs. South Carolina, 1-10-21 Made 14 FG in a game: 14, Rhyne Howard at Alabama, 1-9-20 Made 15 FG in a game: 18, Makayla Epps vs. Mississippi State, 1-12-15 Made 16 FG in a game: 18, Makayla Epps vs. Mississippi State, 1-12-15 Made 17 FG in a game: 18, Makayla Epps vs. Mississippi State, 1-12-15 Made 18 FG in a game: 18, Makayla Epps vs. Mississippi State, 1-12-15

FIELD GOALS ATTEMPTED

Attempted 29 FG in a game: 30, Makayla Epps vs. Miss. State, 1-12-15 Attempted 28 FG in a game: 30, Makayla Epps vs. Miss. State, 1-12-15 Attempted 27 FG in a game: 27, Rhyne Howard vs. Tennessee, 1-5-20 Attempted 26 FG in a game: 26, Rhyne Howard at Ole Miss, 2-4-21 Attempted 25 FG in a game: 26, Rhyne Howard at Ole Miss, 2-4-21 Attempted 24 FG in a game: 26, Rhyne Howard at Ole Miss, 2-4-21 Attempted 23 FG in a game: 26, Rhyne Howard at Ole Miss, 2-4-21 Attempted 22 FG in a game: 26, Rhyne Howard at Ole Miss, 2-4-21 Attempted 21 FG in a game: 26, Rhyne Howard at Ole Miss, 2-4-21 Attempted 20 FG in a game: 26, Rhyne Howard at Ole Miss, 2-4-21 Attempted 20 FG in a game: 26, Rhyne Howard at Ole Miss, 2-4-21

THREE-POINTERS

A player with 5 in a game: 5, Rhyne Howard vs. Tennessee, 3-6-20 A player with 6 in a game: *7, Rhyne Howard at Alabama, 1-9-20 A player with 7 in a game: *7, Rhyne Howard at Alabama, 1-9-20 Attempted 10 or more in a game: 11, Rhyne Howard at VU, 3-1-20 Made 7+ in back-to-back games: *7, Rhyne Howard at Alabama, 1-9-20

FREE THROWS

Made 10 FT in a game: 10, Rhyne Howard at Ole Miss, 2-4-21 Made 11 FT in a game: 12, Chasity Patterson vs. Murray St., 11-25-20 Made 12+ FT in a game: 12, Chasity Patterson vs. Murray St., 11-25-20





WHEN WAS THE LAST TIME...

Attempted 10 FT in a game: 14, Rhyne Howard at Ole Miss, 2-4-21 Attempted 11 FT in a game: 14, Rhyne Howard at Ole Miss, 2-4-21 Attempted 12 FT in a game: 14, Rhyne Howard at Ole Miss, 2-4-21 Attempted 15+ FTs in a game: 15, Makayla Epps vs. Miami,11-11-16 Hit 100% (10+ attempts): Jaida Roper, 02-27-20 (11-11) vs. Georgia

REBOUNDS

A player with 10+ rebounds: 10, Rhyne Howard at Ole Miss, 2-4-21 A player with 11+ rebounds: 12, Rhyne Howard at DePaul, 12-16-20 A player with 12+ rebounds: 12, Rhyne Howard at DePaul, 12-16-20 A player with 13+ rebounds: 15, Dre'una Edwards vs. Belmont, 11-29-20 A player with 14+ rebounds: 15, Dre'una Edwards vs. Belmont, 11-29-20 A player with 15+ rebounds: 15, Dre'una Edwards vs. Belmont, 11-29-20 A player with 16+ rebounds: 23, Evelyn Akhator vs. Ohio St., 3-19-17 A player with 17+ rebounds: 23, Evelyn Akhator vs. Ohio St., 3-19-17 A player with 18+ rebounds: 23, Evelyn Akhator vs. Ohio St., 3-19-17 A player with 19+ rebounds: 23, Evelyn Akhator vs. Ohio St., 3-19-17 A player with 20+ rebounds: 23, Evelyn Akhator vs. Ohio St., 3-19-17 A player with 21+ rebounds: 23, Evelyn Akhator vs. Ohio St., 3-19-17 A player with 25+ rebounds: *27, Valerie Still vs. National College, 2-9-82 A player with back-to-back games with 15+ rebounds: Evelyn Akhator 15 rebs at Alabama (1-12-17); 16 rebs vs. Georgia (1-15-17) **10+ Rebs in 3 consecutive games:** 3, Dre'una Edwards (11-29-20 - 12-6-20) 10+ Rebs in four consecutive games: 5, Evelyn Akhator (3-25-16 -11-19-16)

10+ Rebs in five consecutive games: 5, Evelyn Akhator (3-25-16 - 11-19-16)

10+ Rebs in six consecutive games: 7, Eleia Roddy (2008)
Two players grab 10+ rebounds in a game: 11, Edwards and 10,
Howard at Mississippi State, 1-3-21

Three players grab 10+ rebounds in a game: 16, Akhator; 13, Jennings; 11, Epps vs. Morehead State, 11-18-15

ASSISTS

A player with 8+ assists in a game: 8, Amanda Paschal vs. Morehead State. 11-21-19

A player with 9+ assists in a game: 10, Taylor Murray vs. UNC, 11-24-18
A player with 10+ assists in a game: 10, Taylor Murray vs. UNC, 11-24-18
A player with 11+ assists in a game: 11, Taylor Murray vs. UF, 2-19-17
A player with 12+ assists in a game: 12, Makayla Epps vs. Morehead
State, 11-18-15

BLOCKS

A player with 5 or more blocks in a game: 5, KeKe McKinney vs. Alabama, 1-6-20

A player with 6 or more blocks in a game: 6, Alexis Jennings vs. Oklahoma, 3-21-16

A player with 7 or more blocks in a game: *7, DeNesha Stallworth vs. Texas A&M, 2-18-13

STEALS

A player with 5 steals in a game: 5, Chasity Patterson at Tennessee, 1-24-21
A player with 6 steals in a game: 10, Chasity Patterson vs. Wofford, 12-19-20
A player with 7 steals in a game: 10, Chasity Patterson vs. Wofford, 12-19-20
A player with 8 steals in a game: 10, Chasity Patterson vs. Wofford, 12-19-20
A player with 9 steals in a game: 10, Chasity Patterson vs. Wofford, 12-19-20
A player with 10 steals in a game: 10, Chasity Patterson vs. Wofford, 12-19-20
A player with 11 or more steals in a game: *11, Leslie Nichols vs.
Louisville, 2-14-86

MINUTES

Played every minute of a game: 40 Taylor Murray vs. LSU, 2-4-18 Played over 40 minutes: 44, Taylor Murray vs. Missouri, 3-8-19

Played over 45 minutes: 45, Makayla Epps & Makenzie Cann at Louisville, 12-4-16

Played over 50 minutes: 51, Kastine Evans vs. Baylor - 4OT, 12-6-13

FOULS

Four or more UK players foul out in a game: Jennifer Humphrey, Sarah Elliott, Chanté Bowman, Brittany Edelen vs. Louisville, 12-3-06

THE LAST TIME KENTUCKY...

Won a game by 20 or more pts: +61 (98-37) vs. Wofford, 12/19/20 Won an SEC game by 20 or more pts: +21 (86-65) vs. Tennessee, 3-6-20 Won a game by 30 or more pts: +61 (98-37) vs. Wofford, 12/19/20 Won an SEC game by 30 or more pts: +42 (94-52) at Ole Miss, 2-20-20 Won a game by 40 or more pts: +61 (98-37) vs. Wofford, 12/19/20 Won an SEC game by 40 or more points: +42 (94-52) at Ole Miss, 2-20-20 Won a game by 50 or more pts: +61 (98-37) vs. Wofford, 12/19/20 Won an SEC game by 50 or more pts: *+53 (100-47) vs. Miss. St., 1-17-13 Won a game by 60 or more pts: +61 (98-37) vs. Wofford, 12/19/20 Won a game by 70 or more pts: +75 (100-25) vs. Jacksonville St.,11-15-11 Scored 100 pts or more in a game: 100 vs. Evansville, 12-5-17 Scored 100 pts or more in an SEC game: 108 vs. Ole Miss, 2-13-14 Scored 90 points or more in a game: 98 vs. Wofford, 12-19-20 Scored 90 points or more in three straight games: 96 vs. Wagner, 11-10-13; 103 vs. Georgia Southern, 11-13-13; 96 vs. Central Michigan, 11-17-13

Scored 90 points or more in four straight games: 4 - 96 vs. Wagner, 11-10-13; 103 vs. Georgia Southern, 11-13-13; 96 vs. Central Michigan, 11-17-13, 116 vs. Lipscomb 11-12-13

Scored 80 points or more in a game: 80 vs. Vanderbilt, 1-17-21 Scored 50 points or more in the first half: 53 vs. Georgia, 2-27-20 Scored 50 points or more in the second half: 50 vs. Wofford, 12-19-20 Scored 60 points or more in first half: 60 vs. Grambling, 12-29-13 Scored 60 points or more in second half: 60 vs. Ole Miss, 2-13-14 Lost a game by 20 or more points: -27 (99-72) at S. Carolina, 1-2-20 Lost a game by 30 or more points: -30 (93-63) vs. South Carolina, 3-5-16 Lost a game by 40 or more points: -44 (39-83) vs. Tennessee, 1-27-201 Lost an SEC game by 40 or more points: -72 (38-110) vs. Tennessee, 1-21-01 Lost a game by 50 or more points: -72 (38-110) vs. Tennessee, 1-21-01 Lost a game by 70 or more points: -72 (38-110) vs. Tennessee, 1-21-01 Lost a game by 70 or more points: -72 (38-110) vs. Tennessee, 1-21-01 Allowed 100 points: 103 by Arkansas, 2-3-20

Allowed 90 or more points: 99 by South Carolina, 1-2-20 Scored fewer than 50 points: 50 at Virginia, 11-16-19 Scored fewer than 40 points: 36 vs. LSU, 12-18-2005

Scored fewer than 20 points in a half: 16 (1st) at LSU, 1-19-20
Held opponent to 50 points or fewer: 37 vs. Wofford, 12-19-20
Held opponent to 40 points or fewer: 37 vs. Wofford, 12-19-20
Held opponent to 30 points or fewer: 24 by Jackson St., 11-29-15
Held opponent to 20 pts or fewer in the 1st half: 18 vs. Missouri, 1-31-21
Held opponent to 20 pts or fewer in the 2nd half: 18 vs. Winthrop, 12-11-19
Held SEC opp. to 20 pts or fewer in the 1st half: 18 vs. Missouri, 1-31-21
Held an opponent to 10 points or fewer in the first half: *9 by

Scored fewer than 25 points in a half: 22 (1st) at Tennessee, 1-24-21

Charleston Southern, 12-10-04

Held an opponent to 10 points or fewer in the second half: *7 by Jackson St., 11-29-15

Won a game after trailing at the half: Indiana, 12-6-20 (36-23) Won a game after trailing 10+ at the half: Indiana, 12-6-20 (36-23) Won an SEC game after trailing at the half: at Tenn., 1-5-20 (33-35) Won after trailing at the half at home: vs. Indiana, 12-6-20 (36-23) Won after trailing at the half on the road: at K-State, 12-3-20 (27-25) Scored 100 or more points and lost: n/a Scored 80 points or more and lost: at DePaul, 12-16-20 (86-82)





WHEN WAS THE LAST TIME ...

Scored 50 points or fewer and won: 50 at Virginia, 11-16-19
Game decided by one point: vs. Louisville, 12-15-19 (L, 67-66)
Game decided by two points: at Cal, 12-21-19 (63-61)
Game decided by three points: at Virginia, 11-16-19 (50-47)
Shot 50 percent or better vs. non-conference opponent: 50.6% (39-of-77) vs. Wofford, 12-19-20

Shot 50% or better vs. SEC opponent: 52.6% (30-of-57) vs. Alabama, 1-28-21 Shot 50 percent or better in consecutive games:

54.1% (33-of-61) vs. Marshall, 12-9-20 51.6% (33-of-64) vs. Samford, 12-13-20

Shot 55 percent or better: 56.7 vs. Austin Peay, 12-1-19 Shot 60 percent or better: 64.7 vs. Alabama, 1-25-18

Shot 70 percent or higher in a half: 71.4 (1st half) vs. Middle Tenn., 12-15-18

Shot 60 percent or higher from 3: 60.0 vs. Middle Tenn., 12-15-18
Shot 30 percent or lower: 28.6 at Tennessee, (18-of-63), 1-24-21
Shot 20 percent or lower: 20.0 vs. Georgia, (12-of-60), 3-02-07
Shot 15% or lower in a half: 13.6 (1st half) vs. USC (3-of-22), 3-2-08
Held an opponent to lower than 30 percent: 28.3% (13-of-46) by Wofford, 12-19-20

Held an opponent to lower than 20 percent: 15.6% (7-of-45) by Jackson State, 11-29-15

Held an opponent to lower than 15 percent in a half: 8.5% (1st half) vs. Wofford, 12-19-20

Opponent shot 50 percent or better: 50.0% by DePaul (34-68), 12-16-20 Opponent shot 60 percent or better: 61.0% by SC (36-of-59), 1-2-20 Opponent shot 50 percent or better in consecutive games: Two

straight - Florida, 58.0% (29-of-50), 1-31-16; South Carolina, 52.0% (26-of-50), 2-4-16

Did not hit a 3-pointer: vs. Missouri, 3-8-19 (0-of-16)

Held opponent without a **3-pointer**: South Carolina, 12-23-20 (0-of-5) Held consecutive opponents without a **3-pointer**: Delaware State,

11-10-12 (0-of-0) and Baylor, 11-13-12 (0-3)

Opponent hit 10 or more 3-pointers: 11 by Arkansas, 2-9-20; 11 by Alabama, 1-28-21

Hit 10 or more 3-pointers: 10 at Auburn, 1-21-21; 10 vs. Alabama, 1-28-21

Hit 11 or more 3-pointers: 14 at Miss. State, 1-3-21 Hit 12 or more 3-pointers: 14 at Miss. State, 1-3-21 Hit 13 or more 3-pointers: 14 at Miss. State, 1-3-21 Hit 16 or more 3-pointers: *16 at Alabama, 1-9-20

Hit 10+ 3s in three straight games: *Four straight - Charlotte 10 (12/04), Samford 11 (12/08), Winthrop 13 (12/11), UofL (12/15)

Pulled down 60 or more rebounds: *67 vs. Morehead State, 11-18-15 Pulled down 65 or more rebounds: *67 vs. Morehead State, 11-18-15

Had 20 or more Reb. than Opp: 22 vs. SHU, 12-29-18 (57-35)

Had 30 or more assists in a game: 32 vs. Morehead St., 11-18-15 Had 20 or more assists in a game: 23 vs. Alabama, 1-28-21

Had 20 or more assists in three straight games: 4 - 32 vs. Morehead St.,11-18-15; 24 vs. Colorado 11-22-15; 26 vs. Eastern Michigan

St.,11-18-15; 24 vs. Colorado 11-22-15; 26 vs. Eastern Michigan 11-25-15; 22 vs. Jackson State 11-29-15

Had 20 or more assists in four straight games: 32 vs. Morehead St., 11-18-15; 24 vs. Colorado 11-22-15; 26 vs. Eastern Michigan 11-25-15; 22 vs. Jackson State 11-29-15

Had 20 or more assists in five straight games: 26 vs. Louisville (2/23/82); 25 vs. Alabama (2/26/82); 29 vs. LSU (2/27/82), 27 vs. Tennessee (2/28/82) and 24 vs. Illinois (3/14/82)

Tennessee (2/28/82) and 24 vs. Illinois (3/14/82)
Had 19 or more blocks in a game: *19 vs. North Carolina A&T, 12-6-05
Had 10 or more blocks in a game: 10 vs. Evansville, 12-5-17
Opponent had 10 or more blocks in a game: 10 vs. S.Carolina, 1-10-21
Had 15 or more steals in a game: 18 vs. Wofford, 12-19-20

Had 20 or more steals in a game: 23 vs. Alabama State, 11-7-18 Had 25 or more steals in a game: *28 vs. West Virginia, 12-12-93

Opponent had 15 or more steals in a game: 17 by LSU, 1-17-19
Forced 30 or more turnovers in a game: 33 vs. Wofford, 12-19-20
Forced 30 or more turnovers in an SEC game: 31 vs. Tennessee, 3-3-13
Forced 40 or more turnovers in a game: 43 vs. Alabama State, 11-7-18
Committed 30 or more turnovers in a game: 30 at Florida, 1-31-16
Committed 30 or more turnovers and won: 34 vs. Green Bay, 3-19-12
Committed five turnovers or fewer: 5 vs. NC State, 3-25-19
Committed 10 turnovers or fewer in a non-con game: 10 vs. Wofford,

Committed 10 turnovers or fewer in an SEC game: 8 at Ole Miss, 2-4-21 Opponent committed fewer than 10 turnovers: 9 by Indiana, 12-6-20; 9 by Alabama, 1-28-21

Attempted 40 FT: 42 vs. Tennessee St., 3-20-15

Attempted fewer than five FT: 4 vs. South Carolina, 1-13-11

Made 30 FT: 31 vs. Tennessee St., 3-20-15

Made 40 FT: 49* vs. Baylor, 12-6-13

Hit 100 percent from the free-throw line (min. 10 made): *12-of-12 vs. Missouri, 1-13-13

Won an overtime game: at Miss. State, 1-3-21, (92-86) (A) 1OT Lost an overtime game: vs. Missouri, 3-8-19 (70-68) (N) 1OT Played a double-overtime game: vs. Miss. State, 2-12-15 (92-90) (H) Played a triple-overtime game: vs. Baylor, 12-6-13 (133-130) (N) 4OT Played a quadruple-overtime game: vs. Baylor, 12-6-13 (133-130) (N) 4OT Started three freshmen in a game: (Evans, Conwright, Drake) vs. UTC, 12-11-10

Started four freshmen in a game: (Mendeng, Helm, Hawthorne, Stoglin) vs. Tennessee, 1-27-2001

Defeated a Top-5 opponent: 2-23-17 - #22/rv UK 78 - #3/2 vs. Miss. State 75 (OT) (H)

Defeated a Top-10 opponent: 12-31-20 - #13/11 UK 75 - vs. #10/10 Arkansas 64 (H)

Defeated a Top-25 opponent: 1-3-21- #13/11 UK 92 - vs. #12/13 Mississippi State 86 (A)

Defeated a Top-25 non-conference opponent at home: 12-6-20 - #11/13 UK 72 - #13/15 Indiana 68 (H)

Defeated a Top-25 non-conference opponent on the road: 11-15-15 - #17/18 UK 68 - #15/15 Arizona State 64 (A)

Defeated a Top-25 opponent at a neutral site: 11-22-18 - #rv UK 85 - #17 vs. USF 63 (N) - 2018 Paradise Jam

Defeated a Top-10 SEC opponent at home: 12-31-20 - #13/11 UK 75 - vs. #10/10 Arkansas 64 (H)

Defeated a Top-25 SEC opponent at home: 12-31-20 - #13/11 UK 75 - vs. #10/10 Arkansas 64 (H)

Defeated a Top-25 opponent on the road: 1-3-21-#13/11 UK 92 - vs. #12/13 Mississippi State 86 (A)

Defeated a Top-25 SEC opponent on the road: 1-3-21- #13/11 UK 92 - vs. #12/13 Mississippi State 86 (A)

Defeated a Top-10 opponent on the road: 12-7-14 - UK 77 - #7/7 Louisville 68 (A)

Defeated a Top-10 SEC opponent on the road: 2-16-14 - UK 75 - #8/8 Tennessee 71 (A)

Was defeated by an unranked opp. (while ranked) at home: vs. Florida (70-62), 2-2-20 (#13/13)

Was defeated by an unranked opp. (while ranked) on the road: at Ole Miss (60-72), 2-4-21 (#15/14)

Was defeated by an unranked opp. (while ranked) at a neutral site: vs. Missouri (70-68), 3-8-19 (#13/14)

^{*} Denotes a school record





TOP-10 HOME GAMES ATTENDANCES (! INCLUDES RUPP ARENA)

| 1. | 23,705 | Duke! | 12/22/13 |
|-----|--------|--------------|----------|
| 2. | 22,075 | Baylor! | 11/17/14 |
| 3. | 18,488 | DePaul! | 12/07/12 |
| 4. | 17,150 | Duke! | 12/20/15 |
| 5. | 14,508 | Duke! | 12/08/11 |
| 6. | 14,425 | Louisville! | 12/10/15 |
| 7. | 13,689 | Tennessee! | 01/26/06 |
| 8. | 10,622 | Old Dominion | 02/05/83 |
| 9. | 10,390 | Rutgers! | 01/12/80 |
| 10. | 10,192 | Louisville! | 12/28/06 |

COLCAS COLORDIN COLOR

Memorial Coliseum (8.000)

- The Coliseum covers an entire city block and has as much space as a seven-story office building. It currently has a capacity of 8,000.
- The Coliseum was built in 1950 and serves as a memorial to every Kentuckian who lost their life serving their country.
- A massive new LED video board spanning approximately 1,800 square feet with dimensions of 30 feet by 60 feet was installed in Memorial Coliseum in 2018.
- Wildcat fans are passionate about their basketball, that's why UK has ranked in the nation's top 20 and in the SEC's top four in attendance 11 straight years.
- UK averaged 5,186 fans per game in 2017-18 which ranked 15th nationally.
- UK drew 116,164 fans for its home games in 2015-16 the second-highest total attendance in school history.

TOP-10 MEMORIAL COLISEUM ATTENDANCES

| 2. 8,429 Tennessee 01/29/04 3. 8,223 Auburn 02/18/83 4. 8,200 Tennessee 02/09/83 5. 8,130 Tennessee 01/23/00 6. 7,965 Tennessee 03/03/13 7. 7,963 Louisville 12/11/13 8. 7,961 Tennessee 01/12/12 9. 7,951 Louisville 12/04/11 | 1. | 10,622 | Old Dominion | 02/06/83 |
|--|-----|--------|--------------|----------|
| 4. 8,200 Tennessee 02/09/83 5. 8,130 Tennessee 01/23/00 6. 7,965 Tennessee 03/03/13 7. 7,963 Louisville 12/11/13 8. 7,961 Tennessee 01/12/12 | 2. | 8,429 | Tennessee | 01/29/04 |
| 5. 8,130 Tennessee 01/23/00 6. 7,965 Tennessee 03/03/13 7. 7,963 Louisville 12/11/13 8. 7,961 Tennessee 01/12/12 | 3. | 8,223 | Auburn | 02/18/83 |
| 6. 7,965 Tennessee 03/03/13 7. 7,963 Louisville 12/11/13 8. 7,961 Tennessee 01/12/12 | 4. | 8,200 | Tennessee | 02/09/83 |
| 7. 7,963 Louisville 12/11/13 8. 7,961 Tennessee 01/12/12 | 5. | 8,130 | Tennessee | 01/23/00 |
| 8. 7,961 Tennessee 01/12/12 | 6. | 7,965 | Tennessee | 03/03/13 |
| | 7. | 7,963 | Louisville | 12/11/13 |
| 9. 7,951 Louisville 12/04/11 | 8. | 7,961 | Tennessee | 01/12/12 |
| | 9. | 7,951 | Louisville | 12/04/11 |
| 10. 7,888 Florida 01/22/12 | 10. | 7,888 | Florida | 01/22/12 |

HOME COURT WINNING STREAKS (INCLUDES RUPP ARENA)

| | Games | Began | Ended |
|-----|-------|----------------|---------------|
| 1. | 34 | Feb. 13, 2011 | Feb. 3, 2013 |
| 2 | 30 | Feb. 12, 1980 | Jan. 31, 1982 |
| 3. | 25 | March 19, 2009 | Jan. 9, 2010 |
| 4. | 19 | Feb. 23, 1982 | Feb. 9, 1983 |
| 5. | 14 | Jan. 31, 1990 | Jan. 27, 1991 |
| 6. | 13 | Jan. 30, 1984 | Jan. 13, 1985 |
| | 13 | March 2, 2014 | Jan. 29, 2015 |
| 8. | 11 | Feb. 7, 1987 | Jan. 7, 1988 |
| | 11 | Feb. 10, 1979 | Feb. 2, 1980 |
| 10. | 10 | Nov. 19, 2004 | Jan. 27, 2005 |

KENTUCKY ATTENDANCE AVERAGES LAST 15 YEARS

| Year | Total | (Games) Rank | Avg. PG |
|-----------|----------|-----------------|---------|
| 2003-04 | 72,533 | (14 games) 16th | 5,182 |
| 2004-05 | 90,663 | (19 games) 20th | 4,772 |
| 2005-06 | 77,411 | (15 games) 20th | 5,161 |
| 2006-07 | 87,943 | (15 games) 13th | 5,863 |
| 2007-08 | 85,769 | (18 games) 23rd | 4,756 |
| 2008-09 | 75,194 | (17 games) 21st | 4,423 |
| 2009-10 | 95,615 | (17 games) 14th | 5,624 |
| 2010-11 | 95,453 | (15 games) 11th | 6,364 |
| 2011-12 | 113,068 | (18 games) 13th | 6,282 |
| 2012-13 | 104,447 | (17 games) 11th | 6,144 |
| 2013-14 | 121,089* | (18 games) 9th | 6,727* |
| 2014-15 | 108,436 | (17 games) 8th | 6,379 |
| 2015-16 | 116,164 | (18 games) 8th | 6,454 |
| 2016-17 | 104,252 | (20 games) 14th | 5,213 |
| 2017-18 | 82,984 | (16 games) 15th | 5,187 |
| 2018-19 | 85,807 | (18 games) 18th | 4,767 |
| 2019-20 | 80,853 | (17 games) 19th | 4,756 |
| * - SCHOO | L RECORD | | |



Rupp Arena (23,500)

- Rupp Arena is entering its 45th season.
- An awesome structure in sight and scope, the arena is divided into two seating
 areas. The lower level features 10,000 cushioned theater seats while the upper
 arena has new chairback seats on the sidelines. The latter can be visually isolated
 to provide more natural setting for small shows.
- The Wildcats command an exclusive and updated state-of-the-art locker room, while other amenities include six team-size dressing rooms and eight smaller units.
- In 2013-14, UK set the new single-game attendance record when 23,706 fans saw UK face No. 2 Duke in Rupp Arena on Dec. 22, 2013. The attendance marked the largest crowd ever to see a college women's hoops game in the Commonwealth the previous mark was 22,152 for the first Kentucky-Louisville game played in the KFC Yum! Center on Dec. 5, 2010.
- In 2015-16, Kentucky packed 17,150 fans in Rupp Arena on Dec. 20 against Duke, which was the fourth-largest home crowd in program history. On Dec. 10, the Wildcats had 14,425 fans at the historic arena, which was the sixth-largest home crowd in school history.





| TV. | 112 | | | ND SP | CCIAI | TVC | |
|-----|-----|------|--|-------|-------|-----|--|
| 1.7 | | A 1 | | MILSE | - / / | | |
| | | | | | | | |

| 8 4 3 3 3 8 7 3 3 2 1 1 9 9 4 3 3 1 1 1 3 3 EED 0 2 | UK'S FIRST SUBSTITUTION Robyn Benton Dre'una Edwards Olivia Owens Jazmine Massengill Emma King FIRST TO SCORE Rhyne Howard Dre'una Edwards Chasity Patterson Blair Green KeKe McKinney Olivia Owens JUMP BALLS CONTROLLED Kentucky Dre'una Edwards Tatyana Wyatt Opponent RUNS OF 10 OR BETTER Kentucky Opponent LARGEST HALFTIME LEAD vs. Wofford LARGEST HALFTIME LEAD (SEC) vs. Alabama |
|---|---|
| 8 7 3 3 8 7 3 2 2 1 9 7 7 2 2 2 2 1 2 2 2 1 1 1 1 3 3 3 1 1 1 1 2 1 2 | Robyn Benton Dre'una Edwards Olivia Owens Jazmine Massengill Emma King FIRST TO SCORE Rhyne Howard Dre'una Edwards Chasity Patterson Blair Green KeKe McKinney Olivia Owens JUMP BALLS CONTROLLED Kentucky Dre'una Edwards Tatyana Wyatt Opponent RUNS OF 10 OR BETTER Kentucky Opponent LARGEST HALFTIME LEAD vs. Wofford LARGEST HALFTIME LEAD (SEC) |
| 9 7 7 2 2 1 9 7 2 2 2 2 2 1 1 1 1 3 3 3 2 1 1 2 1 1 1 1 | Olivia Owens Jazmine Massengill Emma King FIRST TO SCORE Rhyne Howard Dre'una Edwards Chasity Patterson Blair Green KeKe McKinney Olivia Owens JUMP BALLS CONTROLLED Kentucky Dre'una Edwards Tatyana Wyatt Opponent RUNS OF 10 OR BETTER Kentucky Opponent LARGEST HALFTIME LEAD vs. Wofford LARGEST HALFTIME LEAD (SEC) |
| 3 8 7 3 2 1 9 7 2 2 2 2 2 1 2 2 1 3 3 1 1 1 1 1 1 1 1 1 1 1 1 1 | Jazmine Massengill Emma King FIRST TO SCORE Rhyne Howard Dre'una Edwards Chasity Patterson Blair Green KeKe McKinney Olivia Owens JUMP BALLS CONTROLLED Kentucky Dre'una Edwards Tatyana Wyatt Opponent RUNS OF 10 OR BETTER Kentucky Opponent LARGEST HALFTIME LEAD vs. Wofford LARGEST HALFTIME LEAD (SEC) |
| 8 8 7 7 7 3 2 2 1 1 9 7 7 2 2 2 2 2 1 1 1 2 2 9 4 3 3 1 1 1 3 3 EED 0 | Emma King FIRST TO SCORE Rhyne Howard Dre'una Edwards Chasity Patterson Blair Green KeKe McKinney Olivia Owens JUMP BALLS CONTROLLED Kentucky Dre'una Edwards Tatyana Wyatt Opponent RUNS OF 10 OR BETTER Kentucky Opponent LARGEST HALFTIME LEAD vs. Wofford LARGEST HALFTIME LEAD (SEC) |
| 7 3 2 2 1 9 7 7 2 2 2 2 1 1 2 9 4 4 3 3 1 1 1 3 3 EED 0 | FIRST TO SCORE Rhyne Howard Dre'una Edwards Chasity Patterson Blair Green KeKe McKinney Olivia Owens JUMP BALLS CONTROLLED Kentucky Dre'una Edwards Tatyana Wyatt Opponent RUNS OF 10 OR BETTER Kentucky Opponent LARGEST HALFTIME LEAD vs. Wofford LARGEST HALFTIME LEAD (SEC) |
| 7 3 2 2 1 9 7 7 2 2 2 2 1 1 2 9 4 4 3 3 1 1 1 3 3 EED 0 | Rhyne Howard Dre'una Edwards Chasity Patterson Blair Green KeKe McKinney Olivia Owens JUMP BALLS CONTROLLED Kentucky Dre'una Edwards Tatyana Wyatt Opponent RUNS OF 10 OR BETTER Kentucky Opponent LARGEST HALFTIME LEAD vs. Wofford LARGEST HALFTIME LEAD (SEC) |
| 7 3 2 2 1 9 7 7 2 2 2 2 1 1 2 9 4 4 3 3 1 1 1 3 3 EED 0 | Rhyne Howard Dre'una Edwards Chasity Patterson Blair Green KeKe McKinney Olivia Owens JUMP BALLS CONTROLLED Kentucky Dre'una Edwards Tatyana Wyatt Opponent RUNS OF 10 OR BETTER Kentucky Opponent LARGEST HALFTIME LEAD vs. Wofford LARGEST HALFTIME LEAD (SEC) |
| 3 2 1 9 7 7 2 2 2 2 1 1 2 9 4 4 3 3 1 1 1 3 3 EED 0 | Dre'una Edwards Chasity Patterson Blair Green KeKe McKinney Olivia Owens JUMP BALLS CONTROLLED Kentucky Dre'una Edwards Tatyana Wyatt Opponent RUNS OF 10 OR BETTER Kentucky Opponent LARGEST HALFTIME LEAD vs. Wofford LARGEST HALFTIME LEAD (SEC) |
| 2 1 9 7 7 2 2 2 2 2 1 1 2 9 4 3 3 1 1 1 3 3 5 | Chasity Patterson Blair Green KeKe McKinney Olivia Owens JUMP BALLS CONTROLLED Kentucky Dre'una Edwards Tatyana Wyatt Opponent RUNS OF 10 OR BETTER Kentucky Opponent LARGEST HALFTIME LEAD vs. Wofford LARGEST HALFTIME LEAD (SEC) |
| 9 7 2 2 2 1 2 9 4 3 1 1 3 2ED 0 | Blair Green KeKe McKinney Olivia Owens JUMP BALLS CONTROLLED Kentucky Dre'una Edwards Tatyana Wyatt Opponent RUNS OF 10 OR BETTER Kentucky Opponent LARGEST HALFTIME LEAD vs. Wofford LARGEST HALFTIME LEAD (SEC) |
| 9 7 2 2 2 2 1 1 2 2 9 4 3 1 1 1 3 | KeKe McKinney Olivia Owens JUMP BALLS CONTROLLED Kentucky Dre'una Edwards Tatyana Wyatt Opponent RUNS OF 10 OR BETTER Kentucky Opponent LARGEST HALFTIME LEAD vs. Wofford LARGEST HALFTIME LEAD (SEC) |
| 7 2 2 2 1 2 9 4 3 1 1 1 3 | Olivia Owens JUMP BALLS CONTROLLED Kentucky Dre'una Edwards Tatyana Wyatt Opponent RUNS OF 10 OR BETTER Kentucky Opponent LARGEST HALFTIME LEAD vs. Wofford LARGEST HALFTIME LEAD (SEC) |
| 7 2 2 2 1 2 9 4 3 1 1 1 3 | Kentucky Dre'una Edwards Tatyana Wyatt Opponent RUNS OF 10 OR BETTER Kentucky Opponent LARGEST HALFTIME LEAD vs. Wofford LARGEST HALFTIME LEAD (SEC) |
| 2 2 2 1 2 9 4 3 1 1 1 3 | Kentucky Dre'una Edwards Tatyana Wyatt Opponent RUNS OF 10 OR BETTER Kentucky Opponent LARGEST HALFTIME LEAD vs. Wofford LARGEST HALFTIME LEAD (SEC) |
| 2 2 1 2 9 4 3 1 1 1 3 | Dre'una Edwards Tatyana Wyatt Opponent RUNS OF 10 OR BETTER Kentucky Opponent LARGEST HALFTIME LEAD vs. Wofford LARGEST HALFTIME LEAD (SEC) |
| 2 1 2 9 4 3 1 1 1 3 | Tatyana Wyatt Opponent RUNS OF 10 OR BETTER Kentucky Opponent LARGEST HALFTIME LEAD vs. Wofford LARGEST HALFTIME LEAD (SEC) |
| 1 2 9 4 3 1 1 1 3 | Opponent RUNS OF 10 OR BETTER Kentucky Opponent LARGEST HALFTIME LEAD vs. Wofford LARGEST HALFTIME LEAD (SEC) |
| 9 4 3 1 1 3 | RUNS OF 10 OR BETTER Kentucky Opponent LARGEST HALFTIME LEAD vs. Wofford LARGEST HALFTIME LEAD (SEC) |
| 9 4 3 1 1 3 CED | Kentucky Opponent LARGEST HALFTIME LEAD vs. Wofford LARGEST HALFTIME LEAD (SEC) |
| 4 3 1 1 3 3 EED | Kentucky Opponent LARGEST HALFTIME LEAD vs. Wofford LARGEST HALFTIME LEAD (SEC) |
| 4 3 1 1 3 3 EED | Opponent LARGEST HALFTIME LEAD vs. Wofford LARGEST HALFTIME LEAD (SEC) |
| 4 3 1 1 3 3 EED | LARGEST HALFTIME LEAD vs. Wofford LARGEST HALFTIME LEAD (SEC) |
| 3 1 1 3 2ED 0 | vs. Wofford LARGEST HALFTIME LEAD (SEC) |
| 1 1 3 2ED 0 | vs. Wofford LARGEST HALFTIME LEAD (SEC) |
| 1 3 EED | LARGEST HALFTIME LEAD (SEC) |
| 3 CED 0 | |
| ED | |
| 0 | |
| | |
| 2 | LARGEST HALFTIME DEFICIT |
| | vs. Indiana - |
| | at Ole Miss - |
| ED_ | LABORCE HALFTING DEFICIT (CO |
| 1 | LARGEST HALFTIME DEFICIT (SE |
| U | at Ole Miss - |
| FD | LARGEST UK LEAD |
| | vs. Wofford |
| 7 | |
| | LARGEST UK WIN |
| | vs. Wofford |
| | |
| _ | LARGEST UK WIN (SEC) |
| 1 | vs. Alabama |
| | LARGEST UK DEFICIT |
| 2 | at TAMU - |
| 1 | at Tennessee - |
| | LABORCE LIK DEFICIT (CEC) |
| | LARGEST UK DEFICIT (SEC) |
| | at TAMU - at Tennessee - |
| ES | at refillessee - |
| 4 | LARGEST UK LOSS |
| .3 | at TAMU |
| 2 | at Tennessee |
| 7 | |
| 6 | LARGEST UK LOSS (SEC) |
| 4 | at TAMU |
| 2 | at Tennessee |
| 2 | |
| | MOST CONSECUTIVE POINTS |
| <u>1ES</u> | vs. Wofford |
| 6 | MOST CONSESSITES TO THE 'S |
| | MOST CONSECUTIVE POINTS (S |
| 1 | Arkansas |
| | MOST CONSECUTIVE OPP. POIN |
| | vs. Indiana |
| | at TAMU |
| | |
| 5 | MOST CONSECUTIVE OPP. PTS (S |
| 4 | at TAMU |
| 1 | |
| 1 | LARGEST LEAD IN 1ST HALF |
| | vs. Wofford |
| | |
| 0 | LARGEST DEFICIT IN 1ST HALF |
| 1 | vs. Indiana - |
| | 66 21 1 21 1 21 1 43 22 7 66 44 44 11 |

| MISCELLANE | DUS AN | D SPECIALTY STA | ATS |
|--|----------|--|-----------------|
| UK'S FIRST SUBSTITUTION | | | |
| Robyn Benton | 11 | DD Delate to the contact | SPEC |
| Dre'una Edwards | 6 | PP - Points in the paint FB - Fast break points; | |
| Olivia Owens | 5 | rb - rast break politis, | br - belicii po |
| Jazmine Massengill | 4 | | KENTU |
| Emma King | 1 | Opponent | PP |
| | | Murray State | 28/36 |
| FIRST TO SCORE | | Belmont | 50/28 |
| Rhyne Howard Dre'una Edwards | 5 4 | Kansas State | 24/20 |
| Chasity Patterson | 3 | Indiana Marshall | 22/42 40/18 |
| Blair Green | 3 | Samford | 36/24 |
| KeKe McKinney | 2 | DePaul | 48/50 |
| Olivia Owens | 1 | Wofford | 56/18 |
| | | Arkansas | 32/36 |
| JUMP BALLS CONTROLLED | | Mississippi State | 24/54 |
| Kentucky Dre'una Edwards | 5 4 | TAMU S. Carolina | 22/28 |
| Tatyana Wyatt | 1 | S. Carolina Vanderbilt | 34/56 34/40 |
| Opponent | 13 | Auburn | 28/38 |
| | | Tennessee | 18/44 |
| RUNS OF 10 OR BETTER | | Alabama | 28/26 |
| Kentucky | 10 | Missouri | 24/34 |
| Opponent | 6 | Ole Miss | 20/42 |
| | | Total | 568/534 3 |
| vs. Wofford | 37 | CILITCH ED | EE THROWS |
| vs. wonoru | 37 | (final three minu | |
| LARGEST HALFTIME LEAD (S | SEC) | Player | res or regula |
| vs. Alabama | 11 | Dre'una Edwards | |
| | | Rhyne Howard | |
| LARGEST HALFTIME DEFICIT | Γ | Blair Green | |
| vs. Indiana | -13 | Chasity Patterson | |
| at Ole Miss | -13 | Tatyana Wyatt Treasure Hunt | |
| LARGEST HALFTIME DEFICIT | r (ccc) | KeKe McKinney | |
| at Ole Miss | -13 | TOTAL | |
| at the iviiss | 13 | | |
| LARGEST UK LEAD | | | |
| vs. Wofford | 61 | | |
| | | | |
| LARGEST UK WIN | | | |
| vs. Wofford | 61 | | |
| LARGEST UK WIN (SEC) | | | |
| vs. Alabama | 13 | | |
| 1517.110.0011110 | 10 | | |
| LARGEST UK DEFICIT | | | |
| at TAMU | -17 | | |
| at Tennessee | -17 | | |
| LABORET LIK DEFICIT (SEC) | | | |
| at TAMU | -17 | LARGEST LEAD IN 2NI | |
| at Tennessee | -17 | vs. Wofford | 61 |
| ut : cessee | | LARGEST DEFICIT IN 2 | ND HAIE |
| LARGEST UK LOSS | | at Tennessee | 26 |
| at TAMU | 17 | at remiessee | 20 |
| at Tennessee | 17 | LARGEST LEAD IN LOS | SS |
| 1 A D C F C T 1 1 1 1 C C C (C F C) | | vs. South Carolina | 9 |
| at TAMU | 17 | | |
| at Tennessee | 17 17 | LARGEST 1ST HALF DE | |
| at remiessee | 17 | vs. Indiana | -14 |
| MOST CONSECUTIVE POINT | ·s | LADCECT AND HALE DE | FICIT IN MAIN |
| vs. Wofford | 18 | LARGEST 2ND HALF DE vs. Indiana | -13 |
| | | vs. maiana | -13 |
| MOST CONSECUTIVE POINT | | LARGEST 1ST HALF DEFI | CIT IN SEC WI |
| Arkansas | 9 | Arkansas | -8 |
| MOST CONSECUTIVE ORD | OINTS | | |
| MOST CONSECUTIVE OPP. F vs. Indiana | 14 | LARGEST 2ND HALF DEF | |
| at TAMU | 14 14 | Vanderbilt | -4 |
| 20 174110 | 1-7 | LONGEST WINNINGS | TDEAV |
| MOST CONSECUTIVE OPP. PT | TS (SEC) | Nov. 25-Dec. 16 | IREAK 5 |
| at TAMU | 14 | NOV. 23-DEC. 10 | 5 |
| | | LONGEST SEC WINNIN | NG STREAK |
| LARGEST LEAD IN 1ST HALF | 27 | Dec. 31-Jan. 7 | 2 |
| vs. Wofford | 37 | Jan. 28-Jan. 31 | 2 |
| LABORET DEFICIT IN 107 | | | |

| SPECIALTY STA | ATS | | | | |
|-----------------------------|--------------|------------|--------------|---------------|--------------|
| | | | | | |
| | | ECIALTY S | | | |
| PP - Points in the paint | | | overs; 2nd - | Second-ch | ance points; |
| FB - Fast break points; | BP - Bench | points | | | |
| | | | | | |
| | | UCKY/OPP | | | |
| Opponent | PP | POT | 2nd | FB | BP . |
| Murray State | 28/36 | 40/14 | 8/19 | 17/4 | 35/14 |
| Belmont | 50/28 | 22/10 | 13/6 | 14/8 | 14/14 |
| Kansas State | 24/20 | 18/7 | 12/12 | 9/5 | 13/19 |
| Indiana | 22/42 | 13/11 | 2/18 | 5/8 | 19/3 |
| Marshall | 40/18 | 18/8 | 13/4 | 8/4 | 22/23 |
| Samford | 36/24 | 32/9 | 18/7 | 21/4 | 29/12 |
| DePaul | 48/50 | 14/19 | 21/8 | 17/38 | 15/9 |
| Wofford | 56/18 | 49/12 | 21/4 | 25/6 | 32/8 |
| Arkansas | 32/36 | 13/21 | 22/7 | 6/12 | 23/11 |
| Mississippi State | 24/54 | 15/15 | 10/13 | 14/16 | 22/26 |
| TAMU | 22/28 | 17/24 | 9/6 | 4/4 | 14/5 |
| S. Carolina | 34/56 | 22/11 | 10/23 | 8/12 | 21/17 |
| Vanderbilt | 34/40 | 18/17 | 9/7 | 11/8 | 17/3 |
| Auburn | 28/38 | 17/16 | 6/12 | 10/10 | 27/27 |
| Tennessee | 18/44 | 10/4 | 13/19 | 8/12 | 13/15 |
| Alabama | 28/26 | 11/16 | 3/8 | 11/0 | 37/12 |
| Missouri | 24/34 | 19/6 | 9/6 | 7/2 | 21/6 |
| Ole Miss | 20/42 | 9/6 | 25/12 | 3/8 | 9/16 |
| Total | 568/534 | 357/226 | 224/191 | 188/161 | 383/240 |
| | | | | | |
| CLUTCH FR | | | • | | |
| (final three minu | ites of regu | | overtime in | | game) |
| Player | | FT-FTA | | Pct. | |
| Dre'una Edwards | | 17-24 | | .708 | |
| Rhyne Howard | | 14-14 | | 1.000 | |
| Blair Green | | 3-4 | | .750 | |
| Chasity Patterson | | 3-4 | | .750 | |
| Tatyana Wyatt | | 2-2 2-2 | | 1.000 | |
| Treasure Hunt | | 4-4 | | 1.000 | |
| KeKe McKinney TOTAL | | 36-44 | | 1.000 .818 | |
| TOTAL | | 30-44 | | .010 | |
| | | | | | |
| | | | | | |
| | | | | | |
| | | | | | |
| | | | | | |
| | | | | | |
| | | | | | |
| | | | | | |
| | | | | | |
| | | | | | |
| | | | | | |
| | | | | | |
| | | | | | |
| | | | | | |
| LARGEST LEAD IN 2NI | HALF | LA | RGEST ROA | AD CROWE |) |
| vs. Wofford 61 at Tennessee | | | | | 2,609 |
| | | | | | _,5 |
| LARGEST DEFICIT IN 2 | ND HALF | LA | RGEST NEU | JTRAL CRO | WD |
| at Tennessee | | 26 TBI | | | |
| - | | | | | |

| LARGEST DEFICIT IN 2ND HAL | F |
|--------------------------------|-------|
| at Tennessee | 26 |
| LARGEST LEAD IN LOSS | |
| vs. South Carolina | 9 |
| LARGEST 1ST HALF DEFICIT IN | WIN |
| vs. Indiana | -14 |
| LARGEST 2ND HALF DEFICIT IN | WIN |
| vs. Indiana | -13 |
| LARGEST 1ST HALF DEFICIT IN SE | C WIN |
| Arkansas | -8 |
| LARGEST 2ND HALF DEFICIT IN SE | C WIN |
| Vanderbilt | -4 |
| LONGEST WINNING STREAK | |
| Nov. 25-Dec. 16 | 5 |

LONGEST LOSING STREAK

Jan. 7-Jan. 10

-14

Head Coach KYRA ELZY





@UKCoachLZ



- Named espnW National Coach of the Week on January 4, 2021, after back-to-back top-12 wins to start conference action (then-No. 10 Arkansas and then-No. 12 Mississippi State). It marked the first time Kentucky has ever earned back-to-back wins against teams ranked in the top-12 of the AP poll.
- Became the eighth head coach in UK women's basketball history as UK AD Mitch Barnhart named her head coach on Dec. 14, 2020 following the retirement of Matthew Mitchell.
 Has been a huge key to the program's success the last 12 years as she has spent nine sea-
- Has been a huge key to the program's success the last 12 years as she has spent nine seasons on the Kentucky staff. Started as assistant coach from 2008-2010 then associate head coach 2010-2012. Returned to UK in 2016 as the associate head coach.
- In her eight years as an assistant coach at Kentucky, the Wildcats have been to the NCAA Tournament six times, including two NCAA Elite Eights. UK won the SEC Regular Season Championship in 2012 only its second in program history. UK has had a winning season in seven of those eight season, including six 20-win seasons and six 10+ wins in league play.
- As an assistant at UK, Elzy helped UK win 181 games, including 78 league games and 23 victories over ranked teams.
- At Kentucky, Elzy has coached three SEC Player of the Year (Victoria Dunlap, A'dia Mathies, Rhyne Howard), three SEC Freshman of the Year (A'dia Mathies, Bria Goss, Rhyne Howard), one SEC Defensive Player of the Year (Victoria Dunlap), two SEC 6th Woman of the Year (Keyla Snowden, Chasity Patterson), two SEC Scholar-Athletes of the Year (Alyssa Rice, Maci Morris) and her players have earned 39 All-SEC honors overall.
- Elzy married Dexter Lander in August 2012 and the couple have one son Jackson, who was born in 2016.

DID YOU KNOW?

- Kyra Elzy is in the Kentucky High School Basketball Hall of Fame for her storied career at Oldham County High School. During her high school days, she was a two-time All-American selection by Parade Magazine and Street & Smith and considered by some to be the best high school basketball player in Kentucky history. She led her Oldham County team to two KHSAA regional titles and a semifinal appearance in the 1993 KHSAA Sweet 16. Overall, she scored 3,000 points with 1,700 rebounds, 449 assists and 516 steals over a stellar career.
- An all-around athlete, Kyra also saw success in cross country and track and field where she was a state champion in the 400-meter dash as a junior in high school.
- Elzy holds a bachelor's degree in psychology from Tennessee in 1999 and a master's degree in cultural studies and education with an emphasis in sports psychology from UT in 2001.
- As a student-athlete at UT from 1996-2001, Elzy's game excelled under Hall of Famer Pat Summitt. A four-year letterwinner, Elzy was a member of two national championship teams (1997, 1998), a national runner-up squad (2000), four SEC regular-season championships (1998, 1999, 2000, 2001) and three SEC Tournament titles (1998, 1999, 2000).
- During her time in Knoxville, she played in 126 games and earned the Holly Warlick
 Defensive Player of the Year award in 1997 and the Unsung Hero Award in 1998. Elzy
 became just the fifth freshman in Tennessee history to start her first game as a Lady Vol
 when she started at guard in the 1996-97 season opener against Austin Peay. She also
 earned another distinction during her playing career, becoming the first UT player to earn
 her master's degree while still playing.

KYRA ELZY YEAR-BY-YEAR AS HEAD COACH

| Year | School | Position | Record | SEC | Postseason |
|---------|----------|------------|-------------|-----|------------|
| 2020-21 | Kentucky | Head Coach | 13-5 | 6-4 | |
| Total | at UK | Head Coach | 13-5 (.722) | | |
| | vs. SEC | Head Coach | 6-4 (.6) | | |
| | Overall | Head Coach | 13-5 (.722) | | |
| | | | | | |

| | AS ASSISTANT COACH |
|--|--------------------|
| | |
| | |

| Year | School | Position | Record | SEC/ | Conf. Postseason |
|---------|-----------|----------------------|-----------|--------|--|
| | | | | • | |
| 2019-20 | Kentucky | Associate Head Coach | 22-8 | 10-6 | SEC Tournament SF; NCAA canceled |
| 2018-19 | Kentucky | Associate Head Coach | 25-8 | 11-5 | SEC Tournament QF, NCAA 2nd Rd. |
| 2017-18 | Kentucky | Associate Head Coach | 15-17 | 6-10 | SEC Tournament QF |
| 2016-17 | Kentucky | Associate Head Coach | 22-11 | 11-5 | SEC Tournament SF, NCAA 2nd Rd. |
| 2015-16 | Tennessee | Associate Head Coach | 22-14 | 8-8 | NCAA Elite Eight |
| 2014-15 | Tennessee | Assistant Coach | 30-6 | 15-1 | SEC Reg. Season Champ./NCAA Elite Eight |
| 2013-14 | Tennessee | Assistant Coach | 29-6 | 13-3 | SEC Tournament Champ./NCAA Sweet 16 |
| 2012-13 | Tennessee | Assistant Coach | 27-8 | 14-3 | SEC Reg. Season Champ./NCAA Elite Eight |
| 2011-12 | Kentucky | Associate Head Coach | 28-7 | 13-3 | SEC Reg. Season Champ./NCAA Elite Eight |
| 2010-11 | Kentucky | Associate Head Coach | 25-9 | 11-5 | SEC Tournament Finals/NCAA 2nd Rd. |
| 2009-10 | Kentucky | Assistant Coach | 28-8 | 11-5 | SEC Tournament Finals/NCAA Elite Eight |
| 2008-09 | Kentucky | Assistant Coach | 16-16 | 5-9 | WNIT Second Round |
| 2007-08 | Kansas | Assistant Coach | 17-16 | 4-12 | WNIT Third Round |
| 2006-07 | Kansas | Assistant Coach | 11-20 | 4-12 | Big 12 Tournament 2nd Rd. |
| 2005-06 | Kansas | Assistant Coach | 17-13 | 5-11 | WNIT First Round |
| 2004-05 | Kansas | Assistant Coach | 12-16 | 5-11 | Big 12 Tournament 1st Rd. |
| 2003-04 | WKU | Assistant Coach | 20-14 | 12-2 | Sun Belt Tourn. Runner-up/WNIT Third Rd. |
| 2002-03 | WKU | Assistant Coach | 22-9 | 12-2 | Sun Belt Tourn. Champ./NCAA 1st Rd. |
| Total | at UK | Assistant Coach | 181-94 (. | 658) | |
| | Overall | Assistant Coach | 388-206 | (.653) | |







EXTRA STATS..

iamrobynnnn

| | 20-21 | Career |
|----------------|-------|--------|
| 10+ Points | 7 | 27 |
| 15+ Points | 0 | 6 |
| 20+ Points | 0 | 1 |
| 25+ Points | 0 | 0 |
| 30+ Points | 0 | 0 |
| 35+ Points | 0 | 0 |
| 40+ Points | 0 | 0 |
| Made 3+ 3FG | 2 | 8 |
| 10+ Rebs | 0 | 0 |
| Double-dbls | 0 | 0 |
| 3+ Assists | 4 | 11 |
| 2+ Steals | 5 | 29 |
| Led UK in Pts | 0 | 0 |
| Led UK in Rel | os 0 | 0 |
| Led UK in Ast | s 2 | 2 |
| Led UK in Stls | 3 | 3 |
| Led UK in Blk | s 0 | 0 |
| | | |

ROBYN BENTON

#1 • GUARD • JR • 5-9

CONYERS, GA./GREATER ATLANTA CHRISTIAN/AUBURN

An impact transfer for Kentucky who will add immediate experience and leadership ... Aggressive style of play on both ends of the floor will fit into the Wildcats' system perfectly ... Was a star in high school and All-SEC Freshman Team honoree in 2019 at Auburn ... Increased her performance her sophomore season at Auburn before electing to transfer to Kentucky ... Played 52 career games at Auburn her freshman and sophomore seasons, earning All-SEC Freshman Team honors in 2018-19 ... Played in 32 games and averaged 5.8 points per game while going 35-of-94 from long range and 24-of-34 from the free-throw line with 34 steals as a freshman ... Has been granted a waiver to play immediately by the NCAA.

2020-21 (JUNIOR)

In her Kentucky debut against Murray State, Benton recorded 20 minutes, scoring seven points, adding five rebounds, three assists, two steals and a block ... Went 50 percent from the field against Belmont, scoring nine points on 4-of-8 shooting, including a 3-pointer, while also grabbing five rebounds and leading the game with four assists ... Played a season-high 28 minutes at Kansas State, scoring 11 points on 4-of-11 shooting, including a pair of 3-pointers, added five rebounds and three steals ... Made some clutch shots down the stretch against then-No. 13 Indiana, scoring 12 points on 3-of-5 shooting, including 1-of-2 from long range, and 5-of-6 from the line ... Scored on 50 percent of her shots off the bench at DePaul, earning 12 points on 5-of-10 shooting, including knocking down a pair of 3-pointers, adding six rebounds and three assists ... Key contributor off the bench in win over then-No. 10 Arkansas, recording nine points on three timely 3-pointers, adding four rebounds and one assist, in just 14 minutes of action ... Forced a season-high five seals against then-No. 5 South Carolina ... On her 21st birthday against Alabama at Rupp Arena, scored a season-high 15 points on 6-of-10 shooting, including 3-of-5 from the arc, while grabbing four defensive boards and one assist in just 23 minutes of action.

| | CAREER HIGHS |
|-----------------|--|
| POINTS: | 23 AT MISSOURI, 2/27/20 |
| FGM: | 7 AT MISSOURI, 2/27/20 |
| FGA: | 17 AT SOUTH CAROLINA, 2/13/20 |
| FTM: | 8 at Alabama, 2/9/20 |
| FTA: | 8 vs. Tennessee, 3/1/20 |
| 3FGM: | 5 AT ELON, 12/22/18 |
| 3FGA: | 8 (2x) last vs. Ole Miss, 1/23/20 |
| O-REBOUNDS: | 4 (5x) last vs. South Carolina, 2/13/20 |
| D-REBOUNDS: | 5 AT DEPAUL, 12/16/20 |
| TOTAL REBOUNDS: | 7 at Alabama, 2/9/20 |
| ASSISTS: | 4 vs. Belmont, 11/29/20 |
| BLOCKS: | 2 (2x) last vs. Mississippi State, 2/20/20 |
| STEALS: | 6 (2x) last vs. Vanderbilt, 2/2/20 |
| MINUTES: | 38 vs. Mississippi State, 2/20/20 |

| S | EASON HIGHS |
|-----------------|-----------------------------------|
| POINTS: | 15 vs. Alabama, 01/28/21_ |
| FGM: | 6 vs. Alabama, 01/28/21 |
| FGA: | 11(2x) last at Auburn, 01/21/21 |
| FTM: | 5 vs. Indiana, 12/06/20 |
| FTA: | 6 vs. Indiana, 12/06/20 |
| 3FGM: | 3(2x) last vs. Alabama, 01/28/21 |
| 3FGA: | 7 AT KANSAS STATE, 12/03/20 |
| O-REBOUNDS: | 3 VS. BELMONT, 11/29/20 |
| D-REBOUNDS: | 5 AT DEPAUL, 12/16/20 |
| TOTAL REBOUNDS: | 6 AT DEPAUL, 12/16/20 |
| ASSISTS: | 4 vs. Belmont, 11/29/20 |
| BLOCKS: | 1 (2x) last vs. Indiana, 12/06/20 |
| Steals: | 5 vs. South Carolina, 1/10/21 |
| MINUTES: | 28 AT KANSAS STATE, 12/03/20 |

| | | | | Field G | oals | 3-Poi | int | F-Thre | ows | | Rebo | unds | , | | | | | | Sco | ring |
|---------|-------|-------|-----------|---------|------|---------|------|--------|------|-----|------|------|-----|-------|-----|----|-----|-----|-----|------|
| SEASON | TEAM | GP-GS | MIN/AVG | FG-FGA | FG% | 3FG-FGA | 3FG% | FT-FTA | FT% | OFF | DEF | TOT | AVG | PF-FO | AST | то | BLK | STL | PTS | AVG |
| 2018-19 | AUB | 32-0 | 454/14.2 | 64-167 | .383 | 35-94 | .372 | 24-34 | .706 | 16 | 26 | 42 | 1.3 | 41-0 | 18 | 15 | 3 | 34 | 187 | 5.8 |
| 2019-20 | AUB | 20-14 | 532/26.6 | 66-200 | .330 | 27-85 | .318 | 43-51 | .843 | 35 | 22 | 57 | 2.9 | 44-0 | 28 | 34 | 10 | 56 | 202 | 10.1 |
| 2020-21 | UK | 17-0 | 350/20.6 | 53-131 | .405 | 22-66 | .333 | 22-27 | .815 | 16 | 33 | 49 | 2.9 | 25-0 | 24 | 23 | 5 | 18 | 150 | 8.8 |
| TOTAL F | OR UK | 17-0 | 350/20.6 | 53-131 | .405 | 22-66 | .333 | 22-27 | .815 | 16 | 33 | 49 | 2.9 | 25-0 | 24 | 23 | 5 | 18 | 150 | 8.8 |
| TOT | AL | 69-14 | 1336/19.4 | 183-498 | .367 | 84-245 | .343 | 89-112 | .795 | 67 | 81 | 148 | 2.1 | 110-0 | 70 | 72 | 18 | 108 | 539 | 7.8 |



DRE'UNA EDWARDS

#44 • FORWARD • R5-SOPH • 6-2

LAS VEGAS, NEV./LIBERTY HS/UTAH

The 2019 Pac-12 Freshman of the Year after an incredible rookie season at Utah ... Transferred to Kentucky in the spring of 2019 and sat out the 2019-20 season due to NCAA transfer rules ... Sustained a torn ACL at the end of the 2019 season ... Is a difference marker all over the floor for the Wildcats ... Loves to be physical on the inside and can also run the floor and be dynamic on the fast break ... Sat out 2019-20 season due to NCAA transfer rules and recovered from injuries.

o mulla

mullah2dree



IhoopDrea44

EXTRA STATS ...

| | 20-21 | Career |
|---------------|-------|--------|
| 10+ Points | 12 | 30 |
| 15+ Points | 6 | 13 |
| 20+ Points | 1 | 4 |
| 25+ Points | 1 | 1 |
| Made 3+ 3FG | j - | - |
| 10+ Rebs | 5 | 12 |
| Double-dbls | 4 | 11 |
| 3+ Assists | 3 | 6 |
| 2+ Steals | 3 | 15 |
| Led UK in Pts | 3 | 3 |
| Led UK in Rel | os 7 | 7 |
| Led UK in Ast | s 2 | 2 |
| Led UK in Stl | 5 2 | 2 |
| Led UK in Blk | s 8 | 8 |

2020-21 (REDSHIRT SOPHOMORE)

Recorded a double-double against Belmont, scoring a career-high 27 points and tying a career-high 15 boards, leading the game in both categories, also recording three steals ... For the second straight game, earned a double-double at Kansas State on a game-high 16 points and grabbing a game-high 12 rebounds, adding four steals and two assists ... For the third straight game, earned a double-double against then-No. 13 Indiana, earning 14 points and 10 rebounds on 5-of-8 shooting and 2-of-2 from long range ... Scored 13 points on 6-of-7 shooting against Marshall, recorded eight rebounds and a career-high five assists ... Shot 77 percent from the field vs. Samford, scoring 15 points on 7-of-9 shooting, while also recording six rebounds, four assists and a block ... Recorded her fourth double-double of the season at DePaul, earning 18 points and 11 rebounds, also adding a team-high five assists and a career-high four blocks ... Led Kentucky in scoring against Wofford, scoring 19 points on 8-of-10 shooting and 3-of-3 from the line, also grabbing eight rebounds and blocking two shots ... Recorded seven points, 11 rebounds, two assists and two blocks at then-No.12 Mississippi State ... Scored 12 points and grabbed seven boards against then-No. 5 South Carolina ... Put up 17 points against Vanderbilt, adding eight rebounds and tying for a career-high four blocks ... Came off the bench at Auburn and scored 10 points, making 5-of-6 shots, while nabbing five rebounds ... Scored 10 points on 4-of-8 shooting, grabbed four rebounds and forced on steal against Alabama at Rupp Arena ... Scored 10 points and grabbed nine boards against Missouri, adding one assist and one block.

| C | AREER HIGHS |
|-----------------|--|
| POINTS: | 27 vs. Belmont, 11/29/20 |
| FGM: | 11 vs. Belmont, 11/29/20 |
| FGA: | 19 vs. Belmont, 11/29/20 |
| FTM: | 9 vs. UCLA, 02/10/19 |
| FTA: | 9 vs. UCLA, 02/10/19 |
| 3FGM: | 2(2x) last vs. Indiana, 12/06/20 |
| 3FGA: | 4 vs. Belmont, 11/29/20 |
| O-REBOUNDS: | 8 vs. BYU, 12/08/18 |
| D-REBOUNDS: | 11 vs. Arizona, 01/06/19 |
| TOTAL REBOUNDS: | 15(2x) last vs. Belmont, 11/29/20 |
| ASSISTS: | 5(2x) last at DePaul, 12/16/20 |
| BLOCKS: | 4(2x) last vs. Vanderbilt, 01/17/21 |
| STEALS: | 4 (2x) last at Kansas State, 12/03/20 |
| MINUTES: | 35 (2x) last at Kansas State, 12/03/20 |

| | SEASON HIGHS |
|-----------------|--|
| POINTS: | 27 vs. Belmont, 11/29/20 |
| FGM: | 11 vs. Belmont, 11/29/20 |
| FGA: | 19 vs. Belmont, 11/29/20 |
| FTM: | 4(2x) last vs. Vanderbilt, 01/17/21 |
| FTA: | 7(2x) last vs. Vanderbilt, 01/17/21 |
| 3FGM: | 2(2x) last vs. Indiana, 12/06/20 |
| 3FGA: | 4 vs. Belmont, 11/29/20 |
| O-REBOUNDS: | 7 AT KANSAS STATE, 12/03/20 |
| D-REBOUNDS: | 10(3x) last at Mississippi State, 1/3/21 |
| TOTAL REBOUNDS: | 15 vs. Belmont, 11/29/20 |
| ASSISTS: | 5(2x) last at DePaul, 12/16/20 |
| BLOCKS: | 4(2x) last vs. Vanderbilt, 01/17/21 |
| STEALS: | 4 AT KANSAS STATE, 12/03/20 |
| MINUTES: | 35 AT KANSAS STATE, 12/03/20 |

| | | | | Field G | oals | 3-Poi | nt | F-Thre | ows | | Rebo | unds | | | | | | | Sco | ring |
|---------|--------|-------|----------|---------|------|---------|------|--------|------|-----|------|------|-----|-------|-----|----|-----|-----|-----|------|
| SEASON | I TEAM | GP-GS | MIN/AVG | FG-FGA | FG% | 3FG-FGA | 3FG% | FT-FTA | FT% | OFF | DEF | TOT | AVG | PF-FO | AST | то | BLK | STL | PTS | AVG |
| 2018-19 | Utah | 26-26 | 595/22.9 | 128-237 | .540 | 0-1 | .000 | 45-59 | .763 | 66 | 109 | 175 | 6.7 | 63-0 | 36 | 58 | 29 | 40 | 301 | 11.6 |
| 2020-21 | UK | 18-11 | 383/21.3 | 81-166 | .488 | 8-20 | .400 | 29-45 | .644 | 41 | 87 | 128 | 7.1 | 45-0 | 26 | 33 | 17 | 17 | 199 | 11.1 |
| TOTAL F | OR UK | 18-11 | 383/21.3 | 81-166 | .488 | 8-20 | .400 | 29-45 | .644 | 41 | 87 | 128 | 7.1 | 45-0 | 26 | 33 | 17 | 17 | 199 | 11.1 |
| ТОТ | AL | 44-37 | 978/22.2 | 209-403 | .519 | 8-21 | .381 | 74-104 | .712 | 107 | 196 | 303 | 6.9 | 108-0 | 62 | 91 | 46 | 57 | 500 | 11.4 |







EXTRA STATS ...

| | 20-21 | Career |
|----------------|-------|--------|
| 10+ Points | 6 | 16 |
| 15+ Points | 3 | 3 |
| 20+ Points | 1 | 1 |
| Made 3+ 3FG | i 2 | 4 |
| 10+ Rebs | - | - |
| Double-dbls | - | - |
| 3+ Assists | 3 | 7 |
| 2+ Steals | 2 | 10 |
| Led UK in Pts | 3 | 3 |
| Led UK in Rel | os - | 1 |
| Led UK in Ast | s 2 | 4 |
| Led UK in Stls | 2 | 4 |
| Led UK in Blk | s 2 | 9 |
| | | |

BLAIR GREEN

#5 • GUARD • JR • 6-0

HARLAN COUNTY, KY./HARLAN COUNTY HS

Impressive in-state prospect that has a strong motor and high basketball IQ ... Athletic, versatile guard that can score from the perimeter but also create off the dribble ... Strong sophomore season improving her scoring total from her freshman campaign ... Averaged 5.8 points and 2.2 rebounds per game adding 30 assists, 17 steals and six blocks ... Hit 22 3-pointers during the year ... Scored 10 or more points six times during the year while she led UK in rebounding and assists once and in blocks three times ... Scored 12 points against Morehead State, adding two rebounds and two steals... Tied her career-high 13 points against Winthrop, adding four rebounds and two steals... Tied a career high with 13 points against Texas A&M, going 5-of-8 from the field and 3-of-5 from the arc ... Led Kentucky in rebounding for the first time in her career against Missouri with seven boards, while adding 11 points hitting two 3s.

2020-21 (JUNIOR)

Started the season opener against Murray State, tying her career-high 13 points on 5-of-10 shooting, including 3-of-5 3FG, adding three assists, a block and a steal ... Scored nine points and grabbed four rebounds against Belmont ... For the first time in her career, Green led Kentucky on a career-high 17 points against Marshall, going 8-of-13 from the field, while she also added two steals ... Contributed 10 points against Samford, scoring on 3-of-5 shooting and a pair of 3-pointers, while also dishing out three assists ... Put up 10 points on 4-of-8 shooting against then-No. 10 Arkansas, while also recording a career-high three blocks ... Scored eights points on 3-of-6 shooting and 2-of-4 from long range at then-No. 12 Mississippi State, and added a pair of assists ... For the second straight game, led Kentucky in scoring against Auburn with 18 points on an impressive 7-of-9 shooting and 2-of-3 from the arc ... Ahead of Tennessee on Jan. 24, Green is shooting 58.8% from long range in SEC play (10-17).

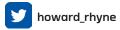
| | CAREER HIGHS |
|-----------------|---------------------------------------|
| POINTS: | 22 vs. Vanderbilt, 01/17/21 |
| FGM: | 8 vs. Marshall, 12/09/20 |
| FGA: | 13(2x) LAST VS. MARSHALL, 12/09/20 |
| FTM: | 5 vs. Morehead, 11/21/19 |
| FTA: | 8 vs. Morehead, 11/21/19 |
| 3FGM: | 4 vs. Vanderbilt, 01/17/21 |
| 3FGA: | 5(6x) LAST VS. VANDERBILT, 01/17/21 |
| O-REBOUNDS: | 3(3x) last vs. Murray State, 11/25/20 |
| D-REBOUNDS: | 5 AT MISSOURI, 1/30/20 |
| TOTAL REBOUNDS: | 7 AT MISSOURI, 1/30/20 |
| ASSISTS: | 5 AT ALABAMA, 1/9/20 |
| BLOCKS: | 3 vs. Arkansas, 12/31/20 |
| STEALS: | 3 (2x) LAST AT MISSOURI, 1/30/20 |
| MINUTES: | 39 vs. Vanderbilt, 01/17/21 |

| | SEASON HIGHS |
|-----------------|--------------------------------------|
| POINTS: | 22 vs. Vanderbilt, 01/17/21_ |
| FGM: | 8 vs. Marshall, 12/09/20 |
| FGA: | 13 vs. Marshall, 12/09/20 |
| FTM: | 4(2x) last vs. Vanderbilt, 01/17/21 |
| FTA: | 6 vs. Vanderbilt, 01/17/21 |
| 3FGM: | 4 vs. Vanderbilt, 01/17/21 |
| 3FGA: | 5(2x) last vs. Vanderbilt, 01/17/21 |
| O-REBOUNDS: | 3 vs. Murray State, 11/25/20 |
| D-REBOUNDS: | 3(4x) last at Auburn, 01/21/21 |
| TOTAL REBOUNDS: | 5 vs. Vanderbilt, 01/17/21_ |
| ASSISTS: | 3(3x) last vs. Samford, 12/13/20_ |
| Вьоскя: | 3 vs. Arkansas, 12/31/20_ |
| STEALS: | 2(2x) last vs. Vanderbilt, 01/17/21_ |
| MINUTES: | 39 vs. Vanderbilt, 01/17/21_ |

| | | | | Field G | oals | 3-Poi | int | F-Thr | ows | | Rebo | unds | ; | | | | | | Sco | ring |
|---------|------|-------|-----------|---------|------|---------|------|--------|------|-----|------|------|-----|-------|-----|----|-----|-----|-----|------|
| SEASON | TEAM | GP-GS | MIN/AVG | FG-FGA | FG% | 3FG-FGA | 3FG% | FT-FTA | FT% | OFF | DEF | TOT | AVG | PF-FO | AST | то | BLK | STL | PTS | AVG |
| 2018-19 | UK | 33-0 | 581/17.6 | 72-169 | .426 | 16-44 | .364 | 15-17 | .882 | 14 | 52 | 66 | 2.0 | 48-1 | 13 | 41 | 8 | 20 | 175 | 5.3 |
| 2019-20 | UK | 30-7 | 577/19.2 | 66-176 | .375 | 22-70 | .314 | 19-29 | .655 | 24 | 41 | 65 | 2.2 | 44-0 | 30 | 23 | 6 | 17 | 173 | 5.8 |
| 2020-21 | UK | 18-18 | 436/24.2 | 52-118 | .441 | 18-53 | .340 | 15-18 | .833 | 9 | 27 | 36 | 2.0 | 20-0 | 25 | 15 | 6 | 9 | 137 | 7.6 |
| тот | AL | 81-25 | 1594/19.7 | 190-463 | .410 | 56-167 | .335 | 49-64 | .766 | 47 | 120 | 167 | 2.1 | 112-1 | 68 | 79 | 20 | 46 | 485 | 6.0 |







FYTDA STATS

| EATRA: | JIAL | 3 |
|----------------|-------|----------|
| | 20-21 | Career |
| 10+ Points | 14 | 65 |
| 15+ Points | 10 | 53 |
| 20+ Points | 7 | 38 |
| 25+ Points | 3 | 21 |
| 30+ Points | 2 | 5 |
| 35+ Points | - | 2 |
| 40+ Points | - | 1 |
| Made 3+ 3FG | 7 | 33 |
| 10+ Rebs | 5 | 17 |
| Double-dbls | 5 | 16 |
| 3+ Assists | 11 | 33 |
| 2+ Steals | 9 | 42 |
| Led UK in Pts | 8 | 46 |
| Led UK in Reb | s 8 | 41 |
| Led UK in Ast | s 9 | 25 |
| Led UK in Stls | 1 | 24 |
| Led UK in Blks | 6 | 28 |

RHYNE HOWARD

#10 • GUARD • JR • 6-2

CLEVELAND, TENN./BRADLEY CENTRAL HS

Started her time in Lexington as a highly touted recruit from Bradley Central High School in Cleveland, Tenn. ... Spent time in the summer of 2018 playing for USA Basketball's U18 National Team, helping USA win gold and was named the tournament's MVP ... Also won gold for the USA U19 team in the summer of 2019 ... Unanimous national freshman of the year in 2019 after making an immediate impact with her ability to score and incredible size at guard ... Has 1,158 career points and became the second-fastest player in program history to 1,000 when she did it in her 53rd career game ... One of the best seasons in program history in 2019-20, finishing second nationally with 23.4 points per game while leading UK with 6.5 rebounds per game and 3.1 3-pointers per game, which ranked top-10 nationally ... Scored 633 points during the season, which was fifth nationally and tied the fifth most in a season in program history ... Posted a new school record in 3-pointers hit during a season with 84 ... Scored 25 or more points in five straight games (UofL, Cal, South Carolina, Tennessee, Alabama) becoming the first player to accomplish that feat in program history ... First player in program history to score 37+ points in consecutive games and the first to hit seven or more 3s in consecutive games accomplishing both of those vs. Tennessee and at Alabama ... Scored 10+ in 25 games, 15+ in 21 games, 20+ in 21 games, 25+ in 13 games, 30+ in three games, 35+ in two games and 40+ in one game ... Made three or more 3s in 14 games with six double-doubles ... Led UK in scoring 22 times, in rebounding 14 times, in assists 10 times, in steals 15 times and in blocks 13 times. times, in assists 10 times, in steals 15 times and in blocks 13 times.

- espnW National Player of the Week (January 4, 2021)
- SEC Player of the Week (January 5, 2021) Naismith Trophy National Player of the Week (January 5, 2021)
- 2020-21 AP Preseason First-Team All-American (Unanimous)
- 2020-21 SEC Preseason Player of the Year (league coaches)
- 2020-21 All-SEC Preseason Team (league coaches) 2020-21 John R. Wooden Award Late Season Top 20 Watch List
- 2020-21 Cheryl Miller Award Top-10 Finalist
- 2020-21 Naismith Trophy Midseason Watch List
- 2020-21 WBCA Wade Trophy Preseason Watch List
- 2020-21 Lindy's Preseason All-American

2020-21 (JUNIOR)

2020-21 (JUNIOR)Led all scorers against then-No. 13 Indiana, earning 22 points on 7-of-14 shooting and 3-of-6 from 3-point range, adding four rebounds, two assists and a steal ... Earned her first double-double of the season at DePaul, scoring 18 points (7-of-15 shooting) and grabbing 12 boards, also forcing five steals ... Helped Kentucky upset then-No. 10 Arkansas, earning a double-double on 24 points and 10 rebounds, also adding four assists ... Lit it up in the second half at then-No. 12 Mississippi State, scoring 25 points in the fourth quarter and overtime, before putting together a stat line that included 33 points, four 3-pointers, 10 rebounds and six assists for her second straight double-double against a top-12 team ... Rhyne Howard is the first Kentucky player in school history to have at least 33 points, 10 rebounds and six assists against an SEC opponent and the first Kentucky player in school history to have at least 33 points and 10 rebounds in an SEC road game ... Led Kentucky with 22 points, six rebounds, and five assists, and added two steals, at then-No. 8 Texas A&M ... Scored 32 points (without a 3-pointer) against then-No. 5 South Carolina, while adding seven rebounds, three assists and two steals ... Returning to action after missing a game because of injury, Howard scored 14 points, including 3-of-7 on 3-pointers, adding five rebounds, four assists and two steals at Auburn ... Led Kentucky in scoring (16 points), rebounds (eight) and assists (seven) against Alabama at Rupp Arena ... Earned fourth double-double of season vs. Missouri, scoring 22 points, grabbing 10 boards, dishing out three assists and forcing one block.

| | CAREER HIGHS |
|-----------------|--------------------------------------|
| POINTS: | 43 AT ALABAMA, 1/9/20 |
| FGM: | 14 AT ALABAMA, 1/9/20 |
| FGA: | 27 vs. Tennessee, 1/5/20 |
| FTM: | 12 vs. South Carolina, 2/23/20 |
| FTA: | 14(2x) last at Ole Miss, 02/04/21 |
| 3FGM: | 7(3x) last at Alabama, 1/9/20 |
| 3FGA: | 14 AT LSU, 1/19/20 |
| O-REBOUNDS: | 8 AT LSU, 1/19/20 |
| D-REBOUNDS: | 8(4x) LAST VS. TEXAS A&M, 1/16/20 |
| TOTAL REBOUNDS: | 15 vs. Sacred Heart, 12/29/18 |
| ASSISTS: | 7(2x) last vs. Alabama, 01/28/21 |
| BLOCKS: | 3(3x) LAST VS. AUSTIN PEAY, 12/01/19 |
| STEALS: | 7 vs. Rhode Island, 12/06/18 |
| MINUTES: | 40 vs. Mississippi State, 3/7/20 |

| | SEASON HIGHS |
|-----------------|---|
| POINTS: | 33 AT MISSISSIPPI STATE, 1/3/21 |
| FGM: | 13 vs. South Carolina, 1/10/21 |
| FGA: | 26 AT OLE MISS, 02/04/21 |
| FTM: | 10 AT OLE MISS, 02/04/21 |
| FTA: | 14 AT OLE MISS, 02/04/21 |
| 3FGM: | 4(3x) last at Mississippi State, 1/3/21 |
| 3FGA: | 10 AT OLE MISS, 02/04/21 |
| O-REBOUNDS: | 6 AT DEPAUL, 12/16/20 |
| D-REBOUNDS: | 7(4x) LAST VS. MISSOURI, 01/31/21 |
| TOTAL REBOUNDS: | 12 AT DEPAUL, 12/16/20 |
| Assists: | 7 vs. Alabama, 01/28/21 |
| BLOCKS: | 2 AT OLE MISS, 02/04/21 |
| STEALS: | 5 AT DEPAUL, 12/16/20 |
| MINUTES: | 39(2x) last vs. Missouri, 01/31/21 |

| | | | | Field Go | als | 3-Poi | nt | F-Thro | ws | Rebounds | | | | | Scoring | | | | | |
|---------|------|-------|-----------|----------|------|---------|------|---------|------|----------|-----|-----|-----|-------|---------|-----|-----|-----|------|------|
| SEASON | TEAM | GP-GS | MIN/AVG | FG-FGA | FG% | 3FG-FGA | 3FG% | FT-FTA | FT% | OFF | DEF | TOT | AVG | PF-FO | AST | то | BLK | STL | PTS | AVG |
| 2018-19 | UK | 32-32 | 990/30.9 | 190-426 | .446 | 74-191 | .387 | 71-105 | .676 | 81 | 131 | 212 | 6.6 | 86-2 | 75 | 78 | 22 | 68 | 525 | 16.4 |
| 2019-20 | UK | 27-27 | 844/31.2 | 212-490 | .433 | 84-220 | .382 | 125-158 | .791 | 63 | 112 | 175 | 6.5 | 68-0 | 66 | 60 | 29 | 62 | 633 | 23.4 |
| 2020-21 | UK | 15-15 | 519/34.6 | 103-233 | .442 | 34-98 | .347 | 56-72 | .778 | 34 | 73 | 107 | 7.1 | 43-0 | 56 | 37 | 10 | 27 | 296 | 19.7 |
| TOTA | AL | 74-74 | 2353/31.8 | 505-1149 | .440 | 192-509 | .377 | 252-335 | .752 | 178 | 316 | 494 | 6.7 | 197-2 | 197 | 175 | 61 | 157 | 1454 | 19.6 |



TREASURE HUNT

#12 • GUARD • FR • 6-2

CHATTANOOGA, TENN./HAMILTON HEIGHTS CHRISTIAN ACADEMY

Athletic, versatile guard that can play multiple positions and score at an extremely high level ... Worked hard on her defense in high school and became a talented defender, which will fit Kentucky's system perfect ... Familiar with several teammates, playing high school basketball with Jazmine Massengill at HHCA and club basketball with Rhyne Howard ... Chose Kentucky over Baylor, South Carolina, Mississippi State and Auburn.

mixxedkidd.__



treasurehunt34

2020-21 (FRESHMAN)

In her collegiate debut against Murray State, scored 12 points in just 13 minutes, going 5-of-10 from the field, including scoring a pair of 3-pointers ... Made her first career start for Kentucky against Vanderbilt, scoring 11 points, adding five rebounds, two assists and two blocks ... Saw five minutes against Alabama at Rupp Arena, scoring a 3-pointer on 1-of-1 from long range, adding two defensive boards and an assist.


| EXTRA 5 | TAT: | 5 |
|----------------|--------|--------|
| 2 | 0-21 (| Career |
| 10+ Points | 2 | 2 |
| 15+ Points | 0 | 0 |
| 20+ Points | 0 | 0 |
| 25+ Points | 0 | 0 |
| 30+ Points | 0 | 0 |
| 35+ Points | 0 | 0 |
| 40+ Points | 0 | 0 |
| Made 3+ 3FG | 0 | 0 |
| 10+ Rebs | 0 | 0 |
| Double-dbls | 0 | 0 |
| 3+ Assists | 0 | 0 |
| 2+ Steals | 0 | 0 |
| Led UK in Pts | 0 | 0 |
| Led UK in Rebs | 0 | 0 |
| Led UK in Asts | 0 | 0 |
| Led UK in Stls | 0 | 0 |
| Led UK in Blks | 0 | 0 |

| | CAREER HIGHS |
|-----------------|-------------------------------------|
| POINTS: | 12 vs. Murray State, 11/25/20 |
| FGM: | 5 vs. Murray State, 11/25/20 |
| FGA: | 11 vs. Vanderbilt, 01/17/21 |
| FTM: | 4 vs. Vanderbilt, 01/17/21 |
| FTA: | 5 vs. Vanderbilt, 01/17/21 |
| 3FGM: | 2 vs. Murray State, 11/25/20 |
| 3FGA: | 7 vs. Vanderbilt, 01/17/21 |
| O-REBOUNDS: | 4 vs. Vanderbilt, 01/17/21 |
| D-REBOUNDS: | 2(4x) last vs. Alabama, 01/28/21 |
| TOTAL REBOUNDS: | 5 vs. Vanderbilt, 01/17/21 |
| ASSISTS: | 2(2x) LAST VS. VANDERBILT, 01/17/21 |
| BLOCKS: | 2 vs. Vanderbilt, 01/17/21 |
| STEALS: | 1 vs. Marshall, 12/09/20 |
| MINUTES: | 35 vs. Vanderbilt, 01/17/21 |

| 9 | SEASON HIGHS |
|-----------------|-------------------------------------|
| POINTS: | 12 vs. Murray State, 11/25/20 |
| FGM: | 5 vs. Murray State, 11/25/20 |
| FGA: | 11 vs. Vanderbilt, 01/17/21 |
| FTM: | 4 vs. Vanderbilt, 01/17/21 |
| FTA: | 5 vs. Vanderbilt, 01/17/21 |
| 3FGM: | 2 vs. Murray State, 11/25/20 |
| 3FGA: | 7 vs. Vanderbilt, 01/17/21 |
| O-REBOUNDS: | 4 vs. Vanderbilt, 01/17/21 |
| D-REBOUNDS: | 2(4x) last vs. Alabama, 01/28/21 |
| TOTAL REBOUNDS: | 5 vs. Vanderbilt, 01/17/21 |
| ASSISTS: | 2(2x) last vs. Vanderbilt, 01/17/21 |
| BLOCKS: | 2 vs. Vanderbilt, 01/17/21 |
| STEALS: | 1 vs. Marshall, 12/09/20 |
| MINUTES: | 35 vs. Vanderbilt, 01/17/21 |

| | | | | Field G | oals | 3-Point | | F-Throws | | R | ebo | unds | | | | | | Scoring | | |
|-----------------|-----|-------|----------|---------|------|---------|------|----------|------|-------|-----|---------|-------|--------|-------|-----|-----|---------|--|--|
| SEASON T | EAM | GP-GS | MIN/AVG | FG-FGA | FG% | 3FG-FGA | 3FG% | FT-FTA | FT% | OFF [| DEF | TOT AVG | PF-FO | AST TO |) BLK | STL | PTS | AVG | | |
| 2020-21 | UK | 9-1 | 112/12.5 | 12-41 | .293 | 5-22 | .227 | 4-6 | .667 | 7 | 10 | 17 1.9 | 8-0 | 6 9 |) 2 | 1 | 33 | 3.7 | | |
| TOTAL | L | 9-1 | 112/12.5 | 12-41 | .293 | 5-22 | .227 | 4-6 | .667 | 7 | 10 | 17 1.9 | 8-0 | 6 9 | 2 | 1 | 33 | 3.7 | | |





Emma_King34

EMMA KING

#34 • GUARD • SOPH • 5-10 STANFORD, KY./LINCOLN COUNTY HS

Impressive shooting guard that improved as the season went on last year ... Can also create off the dribble and score in a variety of ways ... Born and raised in the Commonwealth of Kentucky and has always been a Kentucky fan, dreaming of playing for the Wildcats ... Played in 15 games during the season scoring 21 points with six assists, three rebounds and two steals ... Hit four 3s during the year and seven total field goals ... In her career debut against Mount St. Mary's, scored seven points, hitting two 3s ... Recorded her first career steal at Missouri and also had one at Ole Miss ... Also hit a 3 vs. Charlotte and vs. Samford.

2020-21 (SOPHOMORE)

Made the first start in her career in season opener against Murray State, playing for 16 minutes, forcing three assists, one rebound and one steal.

| EXTRA S | TAT | 'S |
|----------------|------|--------|
| 2 | 0-21 | Career |
| 10+ Points | 0 | 0 |
| 15+ Points | 0 | 0 |
| 20+ Points | 0 | 0 |
| 25+ Points | 0 | 0 |
| 30+ Points | 0 | 0 |
| 35+ Points | 0 | 0 |
| 40+ Points | 0 | 0 |
| Made 3+ 3FG | 0 | 0 |
| 10+ Rebs | 0 | 0 |
| Double-dbls | 0 | 0 |
| 3+ Assists | 1 | 1 |
| 2+ Steals | 0 | 0 |
| Led UK in Pts | 0 | 0 |
| Led UK in Rebs | 0 | 0 |
| Led UK in Asts | 1 | 1 |
| Led UK in Stls | 0 | 0 |
| Led UK in Blks | 0 | 0 |

| | CAREER HIGHS |
|-----------------|-----------------------------------|
| POINTS: | 7 vs. Mount St. Mary's, 11/05/19 |
| FGM: | 2 vs. Mount St. Mary's, 11/05/19 |
| FGA: | 6 vs. Murray State, 11/25/20 |
| FTM: | 1(3x) LAST VS. WINTHROP, 12/11/19 |
| FTA: | 2(2x) LAST VS. WINTHROP, 12/11/19 |
| 3FGM: | 2 vs. Mount St. Mary's, 11/05/19 |
| 3FGA: | 5 vs. Mount St. Mary's, 11/05/19 |
| O-REBOUNDS: | <u>-</u> |
| D-REBOUNDS: | 3 vs. Belmont, 11/29/20 |
| TOTAL REBOUNDS: | 3 vs. Belmont, 11/29/20 |
| ASSISTS: | 3 vs. Murray State, 11/25/20 |
| BLOCKS: | <u>-</u> |
| STEALS: | 1(4x) last vs. Belmont, 11/29/20 |
| MINUTES: | 17 vs. Winthrop, 12/11/19 |

| 5 | EASON HIGHS |
|-----------------|----------------------------------|
| POINTS: | <u>-</u> _ |
| FGM: | |
| FGA: | 6 vs. Murray State, 11/25/20 |
| FTM: | |
| FTA: | |
| 3FGM: | |
| 3FGA: | 3 vs. Murray State, 11/25/20 |
| O-REBOUNDS: | <u>-</u> |
| D-REBOUNDS: | 3 vs. Belmont, 11/29/20 |
| TOTAL REBOUNDS: | 3 vs. Belmont, 11/29/20 |
| ASSISTS: | 3 vs. Murray State, 11/25/20 |
| Вьоскя: | <u>-</u> |
| STEALS: | 1(2x) last vs. Belmont, 11/29/20 |
| MINUTES: | 16 vs. Murray State, 11/25/20 |

| | | | | Field G | ioals | 3-Poi | nt | F-Throws | | Rebounds | | | | | | Scoring | | | | |
|---------|------|-------|---------|---------|-------|---------|------|----------|------|----------|-----|-----|-----|-------|-----|---------|-----|-----|-------|-----|
| SEASON | TEAM | GP-GS | MIN/AVG | FG-FGA | FG% | 3FG-FGA | 3FG% | FT-FTA | FT% | OFF | DEF | тот | AVG | PF-FO | AST | то | BLK | STL | PTS / | AVG |
| 2019-20 | UK | 15-0 | 105/7.0 | 7-31 | .226 | 4-19 | .211 | 3-5 | .600 | 0 | 3 | 3 | 0.2 | 11-0 | 6 | 4 | 0 | 2 | 21 | 1.4 |
| 2020-21 | UK | 4-2 | 43/10.7 | 0-11 | .000 | 0-4 | .000 | 0-0 | .000 | 0 | 5 | 5 | 1.3 | 5-0 | 5 | 3 | 0 | 2 | 0 | 0.0 |
| TOTA | \L | 19-2 | 148/7.8 | 7-42 | .167 | 4-23 | .174 | 3-5 | .600 | 0 | 8 | 8 | 0.4 | 16-0 | 11 | 7 | 0 | 4 | 21 | 1.1 |



NYAH LEVERETTER

#21 • FORWARD • FR • 6-3
BLYTHEWOOD, S.C./WESTWOOD HS

Strong, tall, athletic forward that is the perfect frontcourt prospect for Kentucky ... Elite size should make an immediate impact on the team this season ... Star volleyball player in high school as well with over 700 career kills, adding 577 career blocks and 53 aces over her four-year career ... Coaches have raced about her high motor and practice and think she is the perfect player for Kentucky with her combination of size and ability to run the floor ... Picked Kentucky over Florida and Clemson among others.

O nyal

nyahh.levv



nyahlev02

2020-21 (FRESHMAN)

In her collegiate debut against Murray State, recorded five boards and two blocks in 17 minutes ... Led Kentucky against Marshall, grabbing a career-high eight boards ... Scored a career-high seven points and recorded a career-high nine rebounds against Wofford.

EXTRA STATS ... 20-21 Career 0 10+ Points 0 0 15+ Points 0 0 20+ Points 0 25+ Points 0 0 30+ Points 0 0 35+ Points 0 0 0 0 40+ Points Made 3+3FG 0 0 0 10+ Rebs 0 Double-dbls 0 0 0 0 3+ Assists 0 2+ Steals 0 0 Led UK in Pts 0 2 Led UK in Rebs 2 Led UK in Asts 0 0 0 0 Led UK in Stls Led UK in Blks 1 1

| | CAREER HIGHS |
|-----------------|----------------------------------|
| POINTS: | 7 vs. Wofford, 12/19/20 |
| FGM: | 2(2x) LAST VS. WOFFORD, 12/19/20 |
| FGA: | 8 vs. Wofford, 12/19/20 |
| FTM: | 3 vs. Wofford, 12/19/20 |
| FTA: | 5 vs. Wofford, 12/19/20 |
| 3FGM: | - |
| 3FGA: | - |
| O-REBOUNDS: | 7 vs. Wofford, 12/19/20 |
| D-REBOUNDS: | 4 vs. Marshall, 12/09/20 |
| TOTAL REBOUNDS: | 9 vs. Wofford, 12/19/20 |
| ASSISTS: | 1 vs. Vanderbilt, 01/17/21 |
| BLOCKS: | 2 vs. Murray State, 11/25/20 |
| STEALS: | |
| MINUTES: | 22 vs. Marshall, 12/09/20 |

| SE | ASON HIGHS |
|-----------------|----------------------------------|
| POINTS: | 7 vs. Wofford, 12/19/20 |
| FGM: | 2(2x) LAST VS. WOFFORD, 12/19/20 |
| FGA: | 8 vs. Wofford, 12/19/20 |
| FTM: | 3 vs. Wofford, 12/19/20 |
| FTA: | 5 vs. Wofford, 12/19/20 |
| 3FGM: | <u>-</u> |
| 3FGA: | <u>-</u> |
| O-REBOUNDS: | 7 vs. Wofford, 12/19/20 |
| D-REBOUNDS: | 4 vs. Marshall, 12/09/20 |
| TOTAL REBOUNDS: | 9 vs. Wofford, 12/19/20 |
| ASSISTS: | 1 vs. Vanderbilt, 01/17/21 |
| BLOCKS: | 2 vs. Murray State, 11/25/20 |
| Steals: | <u>-</u> |
| MINUTES: | 22 vs. Marshall, 12/09/20_ |

| | | | | Field G | oals | 3-Point | | F-Throws | | Rebounds | | | | | Scoring | | | |
|---------|------|-------|---------|---------|------|---------|------|----------|------|----------|-----|-----|-----|-------|---------|-------|-------|---------|
| SEASON | TEAM | GP-GS | MIN/AVG | FG-FGA | FG% | 3FG-FGA | 3FG% | FT-FTA | FT% | OFF I | DEF | тот | AVG | PF-FO | AST | го ві | K STI | PTS AVG |
| 2020-21 | UK | 11-0 | 91/8.3 | 5-14 | .357 | 0-0 | .000 | 4-9 | .444 | 14 | 12 | 26 | 2.4 | 12-0 | 1 | 4 | 3 0 | 14 1.3 |
| TOTA | ۸L | 11-0 | 91/8.3 | 5-14 | .357 | 0-0 | .000 | 4-9 | .444 | 14 | 12 | 26 | 2.4 | 12-0 | 1 | 4 | 3 0 | 14 1.3 |







EXTRA STATS...

| | 20-21 | Career |
|---------------|-------|--------|
| 10+ Points | 0 | 2 |
| 15+ Points | 0 | 0 |
| 20+ Points | 0 | 0 |
| 25+ Points | 0 | 0 |
| 30+ Points | 0 | 0 |
| 35+ Points | 0 | 0 |
| 40+ Points | 0 | 0 |
| Made 3+ 3FG | 0 | 0 |
| 10+ Rebs | 0 | 0 |
| Double-dbls | 0 | 0 |
| 3+ Assists | 3 | 8 |
| 2+ Steals | 2 | 12 |
| Led UK in Pts | 0 | 0 |
| Led UK in Rel | os O | 0 |
| Led UK in Ast | s 2 | 2 |
| Led UK in Stl | 0 | 0 |
| Led UK in Blk | s 1 | 1 |
| | | |

JAZMINE MASSENGILL

#13 • GUARD • JR • 6-0

CHATTANOOGA, TENN./HAMILTON HEIGHTS/TENNESSEE

Brings a wealth of Southeastern Conference experience to Lexington after spending the last two seasons at Tennessee, where she was a key reserve her freshman season and a starter her sophomore season ... Athletic guard that has great size and floor vision ... One of three UK players from the Chattanooga area, playing high school basketball with Treasure Hunt while she played AAU with Rhyne Howard ... Averaged 6.5 points per game, 4.7 rebounds per game and 4.1 assists per game as a sophomore, hitting 40 percent from the field and tripled her output from long range after hitting only a handful of 3s as a freshman ... Finished second on the team with 128 assists while adding 23 blocks and 27 steals ... Can share the ball with the best in the nation, notching an assist in every game but one in 2019-20, including four or more assists in 14 games ... Dished out 10 or more assists twice as a sophomore, including a career-best 12 against Missouri ... All-around ability showed triple- or quadruple-double potential in 19-20 as she performed well against some of the best competition ... Against UCONN, she earned 11 points and led the Lady Vols with five assists and three steals, while she had nine points, six assists, four rebounds and two steals against Texas A&M

2020-21 (REDSHIRT JUNIOR)

Made her Kentucky debut against Wofford on December 19, 2020, playing for more than 18 minutes, scoring on a 3-pointer on 1-of-4 shooting, adding two rebounds, two assists and a steal ... Played for more than 20 minutes against then-No. 10 Arkansas, scoring five points, grabbing two boards, dishing out three assists and blocking three shots ... Played a crucial 26 minutes at then-No. 12 Mississippi State, scoring six points, including a key 3-pointer at the end of regulation to tie the game, and added three rebounds, two assists and a steal ... Dished out seven assists at Auburn, the first Kentucky player to come off the bench and have at least seven assists in an SEC game since Crystal Riley vs. Florida on Feb. 18, 2010 (eight assists) ... Played 25 minutes against Alabama at Rupp Arena, scoring nine points, dishing out seven assists, grabbing six defensive rebounds and blocking one shot.

| | CAREER HIGHS |
|-----------------|----------------------------------|
| POINTS: | 16 vs. Colorado State, 12/11/19 |
| FGM: | 7 vs. Colorado State, 12/11/19 |
| FGA: | 13 vs. Texas, 12/08/19 |
| FTM: | 6 vs. LSU, 1/27/19 |
| FTA: | 8 vs. Stetson, 11/19/19 |
| 3FGM: | 2(2x) LAST AT UCONN, 1/23/20 |
| 3FGA: | 6 AT UCONN, 1/23/20 |
| O-REBOUNDS: | 4 vs. Presbyterian, 11/11/18 |
| D-REBOUNDS: | 12 AT NOTRE DAME, 11/11/19 |
| TOTAL REBOUNDS: | 13 AT NOTRE DAME, 11/11/19 |
| ASSISTS: | 12 vs. Missouri, 1/2/20 |
| BLOCKS: | 5 vs. ETSU, 12/21/18 |
| STEALS: | 4 vs. Florida A&M, 11/18/18 |
| MINUTES: | 38 vs. Mississippi State, 2/6/21 |

| SE | EASON HIGHS |
|-----------------|-----------------------------------|
| POINTS: | 7 vs. Alabama, 01/28/21 |
| FGM: | 2(6x) LAST AT OLE MISS, 02/04/21 |
| FGA: | 7 AT OLE MISS, 02/04/21 |
| FTM: | 2 vs. Alabama, 01/28/21 |
| FTA: | 2(2x) last vs. Alabama, 01/28/21 |
| 3FGM: | 1(6x) LAST AT OLE MISS, 02/04/21 |
| 3FGA: | 4 AT OLE MISS, 02/04/21 |
| O-REBOUNDS: | 1 AT AUBURN, 01/21/21 |
| D-REBOUNDS: | 6 vs. Alabama, 01/28/21 |
| TOTAL REBOUNDS: | 6 vs. Alabama, 01/28/21 |
| ASSISTS: | 7(2x) last vs. Alabama, 01/28/21 |
| BLOCKS: | 3 vs. Arkansas, 12/31/20 |
| STEALS: | 2(2x) LAST AT OLE MISS, 02/04/21 |
| MINUTES: | 26(2x) last vs. Alabama, 01/28/21 |

| | | | | | Field Goals | | 3-Point | | F-Throws | | Rebounds | | | | | | | | Sco | ring |
|---------|-------|-------|-----------|---------|-------------|---------|---------|--------|----------|-----|----------|-----|-----|-------|-----|----|-----|-----|-----|------|
| SEASON | TEAM | GP-GS | MIN/AVG | FG-FGA | FG% | 3FG-FGA | 3FG% | FT-FTA | FT% | OFF | DEF | TOT | AVG | PF-FO | AST | то | BLK | STL | PTS | AVG |
| 2018-19 | UT | 32-1 | 570/17.8 | 44-132 | .333 | 4-26 | .154 | 16-30 | .533 | 44 | 65 | 109 | 3.4 | 26-0 | 42 | 30 | 14 | 27 | 108 | 3.4 |
| 2019-20 | UT | 31-30 | 877/28.3 | 77-193 | .399 | 15-53 | .283 | 34-45 | .756 | 26 | 119 | 145 | 4.7 | 32-0 | 128 | 49 | 23 | 27 | 203 | 6.5 |
| 2020-21 | UK | 10-0 | 197/19.7 | 15-41 | .366 | 6-16 | .375 | 3-4 | .750 | 1 | 18 | 19 | 1.9 | 13-0 | 25 | 10 | 5 | 10 | 39 | 3.9 |
| TOTAL F | OR UK | 10-0 | 197/19.7 | 15-41 | .366 | 6-16 | .375 | 3-4 | .750 | 1 | 18 | 19 | 1.9 | 13-0 | 25 | 10 | 5 | 10 | 39 | 3.9 |
| TOTA | AL. | 73-31 | 1643/22.5 | 136-366 | .372 | 25-95 | .263 | 53-79 | .671 | 71 | 202 | 273 | 3.7 | 71-0 | 195 | 89 | 42 | 64 | 350 | 4.8 |





ke_mckinney



ke_baby05

EXTRA STATS...

| | 20-21 | Career |
|----------------|-------|--------|
| 10+ Points | 4 | 15 |
| 15+ Points | - | - |
| 20+ Points | - | - |
| Made 3+ 3FG | 2 | 4 |
| 10+ Rebs | 1 | 4 |
| Double-dbls | 1 | 2 |
| 3+ Assists | 3 | 11 |
| 2+ Steals | 4 | 20 |
| Led UK in Pts | - | - |
| Led UK in Reb | os 1 | 23 |
| Led UK in Ast | s - | 1 |
| Led UK in Stls | 1 | 9 |
| Led UK in Blk | s 7 | 44 |
| | | |

KEKE MCKINNEY

#3 • FORWARD • SR • 6-1

KNOXVILLE, TENN./FULTON HS

All-around athlete that can play multiple positions and really defend the post or the perimeter ... Loves to play fast and get up and down the floor ... Became a vocal leader on the team in her rookie season ... Very active on the glass and can finish through contact in the post ... Chose Kentucky over Tennessee and Mississippi State ... Great 2019-20 season for the Wildcats in the post, finishing with 6.5 points and 4.7 rebounds per game ... Led Kentucky in blocks with 42, while adding 34 assists and 23 steals ... Hit 23 3-pointers during the year ... Scored 10 or more points four times and made three or more 3s twice ... Had one double-double while leading UK in rebounding seven times and in blocks 18 times ... Led Kentucky with a career-high four assists and four blocked shots at Middle Tennessee, added six rebounds ... Recorded her first double-double in her career with 10 points and 10 rebounds against Stetson, added four assists and two blocks.

2020-21 (SENIOR)

In the season opener against Murray State, McKinney scored six points and posted three rebounds, four steals, two blocks and two assists ... Rallied a double-double against Belmont, scoring 10 points and grabbing 10 boards, also recording two assists and a steal ... Recorded 33 minutes at Kansas State, grabbing eight boards and two steals ... Grabbed five rebounds against then-No. 13 Indiana, dishing out three assists and blocking two shots ... Did not compete against Marshall due to a shoulder injury ... Grabbed five rebounds and dished out five assists vs. Samford ... Had a big game against then-No. 10 Arkansas, recording 10 points on 4-of-7 shooting, including a 3-pointer, while also recording seven rebounds and a steal, a block and an assist ... Had a big game at then-No. 12 Mississippi State, scoring a season-high 11 points on 4-of-6 from the field and 3-of-4 from the arc, adding four rebounds, two assists and two steals ... Recorded 12 points, five rebounds and one steal at then-No. 8 Texas A&M ... Had a solid scoring night in just 28 minutes against Vanderbilt, scoring 11 points on 4-of-6 from the field, including 3-of-4 from the arc, adding three assists ... Scored seven points, including a 3-pointer, against Alabama at Rupp Arena, adding six rebounds, two assists and two blocks.

| | CAREER HIGHS |
|-----------------|---------------------------------------|
| POINTS: | 13(2x) LAST VS. AUBURN, 1/27/20 |
| FGM: | 6(3x) LAST VS. AUBURN, 1/27/20 |
| FGA: | 12 vs. South Carolina, 01/21/18 |
| FTM: | 4(2x) last vs. Alabama St., 11/07/18 |
| FTA: | 5 vs. Austin Peay, 12/01/19 |
| 3FGM: | 3(4x) LAST VS. VANDERBILT, 01/17/21 |
| 3FGA: | 7 vs. South Carolina, 2/23/20 |
| O-REBOUNDS: | 6 vs. Virginia, 11/15/18 |
| D-REBOUNDS: | 9 AT ARKANSAS, 01/29/18 |
| TOTAL REBOUNDS: | 12 AT ARKANSAS, 01/29/18 |
| ASSISTS: | 5 vs. Samford, 12/13/20 |
| BLOCKS: | 5(2x) last vs. Alabama, 2/6/20 |
| STEALS: | 4(2x) last vs. Murray State, 11/25/20 |
| MINUTES: | 40 AT MISSISSIPPI STATE, 1/3/21 |

| | SEASON HIGHS |
|-----------------|-------------------------------------|
| POINTS: | 12 AT TEXAS A&M, 1/7/21 |
| FGM: | 5 AT TEXAS A&M, 1/7/21 |
| FGA: | 10 AT TEXAS A&M, 1/7/21 |
| FTM: | 3 AT DEPAUL, 12/16/20 |
| FTA: | 4(3x) last vs. Alabama, 01/28/21 |
| 3FGM: | 3(2x) last vs. Vanderbilt, 01/17/21 |
| 3FGA: | 4(4x) last at Auburn, 01/21/21 |
| O-REBOUNDS: | 4(4x) last at Tennessee, 01/24/21 |
| D-REBOUNDS: | 6(2x) last at Auburn, 01/21/21 |
| TOTAL REBOUNDS: | 10 vs. Belmont, 11/29/20 |
| ASSISTS: | 5 vs. Samford, 12/13/20 |
| Вьоскя: | 2(5x) last vs. Alabama, 01/28/21 |
| STEALS: | 4 vs. Murray State, 11/25/20 |
| MINUTES: | 40 AT MISSISSIPPI STATE, 1/3/21 |

| | | | | Field Goals 3-Point F-Throws Rebounds | | | | | | | | | | | ring | | | | | |
|---------|------|--------|-----------|---------------------------------------|------|---------|------|--------|------|-----|-----|-----|-----|-------|------|-----|-----|-----|-----|-----|
| SEASON | TEAM | GP-GS | MIN/AVG | FG-FGA | FG% | 3FG-FGA | 3FG% | FT-FTA | FT% | OFF | DEF | TOT | AVG | PF-FO | AST | то | BLK | STL | PTS | AVG |
| 2017-18 | UK | 30-17 | 601/20.0 | 52-136 | .382 | 13-48 | .271 | 23-30 | .767 | 45 | 65 | 110 | 3.7 | 61-2 | 20 | 45 | 14 | 20 | 140 | 4.7 |
| 2018-19 | UK | 31-28 | 754/24.3 | 52-157 | .331 | 11-55 | .200 | 18-32 | .563 | 62 | 90 | 152 | 4.9 | 62-0 | 34 | 40 | 29 | 33 | 133 | 4.3 |
| 2019-20 | UK | 26-23 | 758/29.1 | 67-137 | .489 | 23-55 | .418 | 11-22 | .500 | 50 | 72 | 122 | 4.7 | 49-0 | 34 | 34 | 42 | 23 | 168 | 6.5 |
| 2020-21 | UK | 17-17 | 521/30.7 | 42-97 | .433 | 14-36 | .389 | 17-24 | .708 | 36 | 50 | 86 | 5.1 | 44-0 | 26 | 20 | 14 | 17 | 115 | 6.8 |
| тот | AL | 104-85 | 2635/25.3 | 213-527 | .404 | 61-194 | .314 | 69-108 | .639 | 193 | 277 | 470 | 4.5 | 216-2 | 114 | 139 | 99 | 93 | 556 | 5.3 |



OLIVIA OWENS #00 · CENTER · RS-SOPH · 6-4

ALBANY, N.Y./NISKAYUNA HS/MARYLAND

A five-star center and one of the best post prospects in the nation coming out of high school that will add elite size and strength in the post to the UK roster ... Transfers to Kentucky after two seasons at Maryland where she sat out her sophomore season due to medical issues ... Was a decorated player in high school and should make an immediate impact on the team when eligible ... Has received a waiver from the NCAA to play immediately and will compete for UK in 2020-21.

O ju

justliv16



liv35_oo

FXTRA STATS

| EAIRA | SIAI | <i>></i> |
|---------------|-------|-------------|
| | 20-21 | Career |
| 10+ Points | 2 | 2 |
| 15+ Points | 0 | 0 |
| 20+ Points | 0 | 0 |
| 25+ Points | 0 | 0 |
| 30+ Points | 0 | 0 |
| 35+ Points | 0 | 0 |
| 40+ Points | 0 | 0 |
| Made 3+ 3FG | 0 | 0 |
| 10+ Rebs | 0 | 0 |
| Double-dbls | 0 | 0 |
| 3+ Assists | 0 | 0 |
| 2+ Steals | 0 | 0 |
| Led UK in Pts | 0 | 0 |
| Led UK in Rel | os 3 | 3 |
| Led UK in Ast | :s 0 | 0 |
| Led UK in Stl | 0 | 0 |
| Led UK in Blk | s 2 | 2 |

2020-21 (REDSHIRT SOPHOMORE)

Made her Kentucky debut in season opener against Murray State, leading the team with nine rebounds and scoring seven points ... Scored a career-high 10 points against Marshall, going 4-of-6 from the field, grabbing five rebounds ... Flirted with a double-double against Wofford, scoring 10 points on 4-of-7 shooting, while also grabbing nine boards (four offensive, five defensive) and dishing out one assist ... Helped out off the bench against then-No. 10 Arkansas, recording nine points on 4-of-7 shooting.

| | CAREER HIGHS |
|-----------------|--|
| POINTS: | 10(2x) LAST VS. WOFFORD, 12/19/20 |
| FGM: | 4(3x) last vs. Arkansas, 12/31/20 |
| FGA: | 7(3x) last at Tennessee, 01/24/21 |
| FTM: | 3 vs. Samford, 12/13/20 |
| FTA: | 4 vs. Samford, 12/13/20 |
| 3FGM: | |
| 3FGA: | 1(2x) last vs. South Carolina, 1/10/21 |
| O-REBOUNDS: | 4 vs. Wofford, 12/19/20 |
| D-REBOUNDS: | 8 vs. Murray State, 11/25/20 |
| TOTAL REBOUNDS: | 9(2x) last vs. Wofford, 12/19/20 |
| ASSISTS: | 1(6x) LAST VS. VANDERBILT, 01/17/21 |
| BLOCKS: | 2 vs. Belmont, 11/29/20 |
| STEALS: | 1(3x) last vs. South Carolina, 1/10/21 |
| MINUTES: | 21(2x) last at Mississippi State, 1/3/21 |

| | SEASON HIGHS |
|-----------------|--|
| POINTS: | 10(2x) LAST VS. WOFFORD, 12/19/20 |
| FGM: | 4(3x) last vs. Arkansas, 12/31/20 |
| FGA: | 7(3x) last at Tennessee, 01/24/21 |
| FTM: | 3 vs. Samford, 12/13/20 |
| FTA: | 4 vs. Samford, 12/13/20 |
| 3FGM: | |
| 3FGA: | 1(2x) last vs. South Carolina, 1/10/21 |
| O-REBOUNDS: | 4 vs. Wofford, 12/19/20 |
| D-REBOUNDS: | 8 vs. Murray State, 11/25/20 |
| TOTAL REBOUNDS: | 9(2x) last vs. Wofford, 12/19/20 |
| Assists: | 1(5x) last vs. Vanderbilt, 01/17/21 |
| BLOCKS: | 2 vs. Belmont, 11/29/20 |
| STEALS: | 1 vs. South Carolina, 1/10/21 |
| MINUTES: | 21(2x) last at Mississippi State, 1/3/21 |

| | | | | Field Goals | | 3-Point | | F-Throws | | Rebounds | | | | | | | | | Scoring | |
|---------|-------|-------|----------|-------------|------|---------|------|----------|------|----------|-----|-----|-----|-------|-----|----|-----|-----|---------|-----|
| SEASON | TEAM | GP-GS | MIN/AVG | FG-FGA | FG% | 3FG-FGA | 3FG% | FT-FTA | FT% | OFF | DEF | тот | AVG | PF-FO | AST | то | BLK | STL | PTS | AVG |
| 2018-19 | MD | 16-0 | 67/4.2 | 11-20 | .550 | 0-0 | .000 | 2-5 | .400 | 8 | 12 | 20 | 1.3 | 24-1 | 1 | 8 | 2 | 2 | 24 | 1.5 |
| 2020-21 | UK | 18-5 | 250/13.9 | 35-73 | .479 | 0-3 | .000 | 12-21 | .571 | 14 | 44 | 58 | 3.2 | 37-1 | 5 | 30 | 4 | 1 | 82 | 4.6 |
| TOTAL F | OR UK | 18-5 | 250/13.9 | 35-73 | .479 | 0-3 | .000 | 12-21 | .571 | 14 | 44 | 58 | 3.2 | 37-1 | 5 | 30 | 4 | 1 | 82 | 4.6 |
| TOT | AL | 34-5 | 317/9.3 | 46-93 | .495 | 0-3 | .000 | 14-26 | .538 | 22 | 56 | 78 | 2.3 | 61-2 | 6 | 38 | 6 | 3 | 106 | 3.1 |





chazzthereal



chazzthereal15

EXTRA STATS ...

| | 20-21 | Career |
|----------------|-------|--------|
| 10+ Points | 13 | 24 |
| 15+ Points | 6 | 12 |
| 20+ Points | 2 | 5 |
| 25+ Points | 1 | 3 |
| 30+ Points | 1 | 2 |
| 10+ Rebs | - | - |
| Made 3+ 3FG | 2 | 4 |
| Double-dbls | 1 | 1 |
| 3+ Assists | 11 | 15 |
| 2+ Steals | 13 | 20 |
| Led UK in Pts | 4 | 6 |
| Led UK in Rel | os - | 1 |
| Led UK in Ast | s 7 | 12 |
| Led UK in Stls | 12 | 16 |
| Led UK in Blk | s - | 2 |
| | | |

CHASITY PATTERSON

#15 • GUARD • SR • 5-5
HOUSTON, TEXAS/NORTH SHORE/TEXAS

The top ranked point guard in the class of 2017 according to ESPN.com and the Big 12 Preseason Freshman of the Year at Texas in 2017-18 ... Elite guard who can score multiple ways and also defend ... Fast and explosive on both ends of the court ... Sat out the spring and fall semesters of 2019 and played her first game at UK vs. Cal ... Joined the team in December 2018 and practiced with the team in the spring of 2019 ... Busted onto the scene last year as the SEC 6th Player of the Year by league coaches after playing in 19 games and averaging 11.5 points per game while hitting 44.4 percent from the field and 30.7 percent from long range ... Went 37-of-44 from the free-throw line ... Had 25 steals and 29 assists during the year ... Scored 10 or more points in 10 games, 15 or more in six games, 20 or more in three games and two games of 25 or more ... Had two or more steals in seven games and led UK in steals five times ... Led UK in scoring twice and in assists five times ... Saw her first career playing time for the Wildcats at Cal, coming off the bench to play 24 minutes, scoring nine points and leading the team with four steals... Scored 15 points at South Carolina and led UK with two assists and three steals ... Scored a career-best 32 points at Arkansas on 11-of-17 FG and 5-of-7 3FG, adding four rebounds.

2020-21 (SENIOR)

In the season opener against Murray State, Patterson scored a game-high 30 points on 8-of-13 shooting, 2-of-4 3FG and 12-of-13 FT, while also recording a career-high six rebounds and eight steals ... Became the first UK player since A'dia Mathies in November 2011 to record eight or more steals in a game ... Played for 38 minutes against Belmont, scoring 10 points on 5-of-12 shooting, while forcing three steals and dishing out two assists... At Kansas State, scored 11 points on 5-of-11 shooting and dished out two assists ... Produced a solid stat line on the floor against then-No. 13 Indiana, scoring 13 points on 5-of-12 shooting and 1-of-1 from long range, while also grabbing a career-high seven rebounds and dishing out a career-high six assists, forcing two steals ... Led Kentucky in scoring vs. Samford, earning 16 points on 6-of-10 shooting and three 3-pointers, while also recording seven steals and earning four assists ... Led Kentucky in scoring at DePaul, scoring 22 points on 8-of-16 shooting, including two 3-pointers, and forced eight steals and dished out three assists ... Earned the first double-double of her career on 17 points and 10 steals, also dishing out four assists, against Wofford ... Patterson is the second player in program history to record 10 or more steals in a game. Leslie Nichols holds the program record with 11 steals vs. UofL on Feb. 14, 1986 ... Patterson and Nichols are also the only players in school history to record eight or more steals in three or more games in a season. Nichols accomplished the feat during the 1985-86 season ... Scored 12 points against then-No. 5 South Carolina, adding four assists and two steals ... Flirted with a triple-double against Vanderbilt, scoring 16 points on 7-of-12 shooting, adding seven rebounds and seven assists ... Scored seven points at Auburn, but added five assists, four steals and three rebounds ... Named to 2021 Naismith Women's Defensive Player of the Year Watch list on Jan. 26, while leading the nation with 60 steals at the time.

| | CAREER HIGHS |
|-----------------|--|
| POINTS: | 32 AT ARKANSAS, 2/9/20 |
| FGM: | 11 AT ARKANSAS, 2/9/20 |
| FGA: | 19 vs. Florida, 2/2/20 |
| FTM: | 12 vs. Murray State, 11/25/20 |
| FTA: | 13 vs. Murray State, 11/25/20 |
| 3FGM: | 5 AT ARKANSAS, 2/9/20 |
| 3FGA: | 8(2x) last at Tennessee, 01/24/21 |
| O-REBOUNDS: | 3(2x) last vs. Murray State, 11/25/20 |
| D-REBOUNDS: | 6 vs. Vanderbilt, 01/17/21 |
| TOTAL REBOUNDS: | 7(2x) LAST VS. VANDERBILT, 01/17/21 |
| ASSISTS: | 7 vs. Vanderbilt, 01/17/21 |
| BLOCKS: | 1(5x) last vs. Mississippi State, 3/7/20 |
| STEALS: | 10 vs. Wofford, 12/19/20 |
| MINUTES: | 38 vs. Belmont, 11/29/20 |

| | SEASON HIGHS |
|-----------------|-------------------------------------|
| POINTS: | 30 vs. Murray State, 11/25/20 |
| FGM: | 8(2x) LAST AT DEPAUL, 12/16/20 |
| FGA: | 16 AT DEPAUL, 12/16/20 |
| FTM: | 12 vs. Murray State, 11/25/20 |
| FTA: | 13 vs. Murray State, 11/25/20 |
| 3FGM: | 3 vs. Samford, 12/13/20 |
| 3FGA: | 8 AT TENNESSEE, 01/24/21 |
| O-REBOUNDS: | 3 vs. Murray State, 11/25/20 |
| D-REBOUNDS: | 6 vs. Vanderbilt, 01/17/21 |
| TOTAL REBOUNDS: | 7(2x) last vs. Vanderbilt, 01/17/21 |
| ASSISTS: | 7 vs. Vanderbilt, 01/17/21 |
| BLOCKS: | <u>-</u> |
| STEALS: | 10 vs. Wofford, 12/19/20 |
| MINUTES: | 38 vs. Belmont, 11/29/20 |

| | | | | Field G | oals | 3-Poi | int | F-Thre | ows | | Rebo | ounds | ; | | | | | | Scoring | |
|--------|--------|-------|-----------|---------|------|---------|------|--------|------|-----|------|-------|-----|-------|-----|----|-----|-----|---------|------|
| SEASO | N TEAN | GP-GS | MIN/AVG | FG-FGA | FG% | 3FG-FGA | 3FG% | FT-FTA | FT% | OFF | DEF | TOT | AVG | PF-FO | AST | то | BLK | STL | PTS | AVG |
| 2017-1 | 8 UT | 24-0 | 182/7.6 | 25-61 | .410 | 6-27 | .222 | 11-17 | .647 | 2 | 26 | 28 | 1.2 | 19-0 | 15 | 14 | 3 | 5 | 67 | 2.8 |
| 2018-1 | 9 UT | 1-0 | 9/9.0 | 2-4 | .500 | 1-2 | .500 | 1-2 | .500 | 0 | 2 | 2 | 2.0 | 0-0 | 1 | 0 | 0 | 1 | 6 | 6.0 |
| 2019-2 | 0 UK | 19-0 | 367/19.3 | 79-178 | .444 | 23-75 | .307 | 37-44 | .841 | 11 | 30 | 41 | 2.2 | 38-0 | 29 | 31 | 2 | 25 | 218 | 11.5 |
| 2020-2 | 1 UK | 18-18 | 497/27.6 | 87-181 | .481 | 22-69 | .319 | 31-38 | .816 | 20 | 28 | 48 | 2.7 | 31-1 | 58 | 21 | 1 | 63 | 227 | 12.6 |
| TOTAL | FOR U | 37-18 | 864/23.3 | 166-359 | .462 | 45-144 | .313 | 68-82 | .829 | 31 | 58 | 89 | 2.4 | 69-1 | 87 | 52 | 3 | 88 | 445 | 12.0 |
| то | TAL | 62-18 | 1055/17.0 | 193-424 | .455 | 52-173 | .301 | 80-101 | .792 | 33 | 86 | 119 | 1.9 | 88-1 | 103 | 66 | 6 | 94 | 518 | 8.4 |



KAMERON ROACH

#23 • GUARD • RS-JR • 5-6
HOPKINS, S.C./LOWER RICHLAND HS

Physical guard that has great court vision and a skilled passer ... Tore her Achilles towards the end of 2018-19 and missed the 2019-20 season still recovering ... Is healthy and motivated to have a strong season as she should add much-needed depth at the point guard position.

2020-21 (REDSHIRT JUNIOR)



kameron.23



kameron_roach

EXTRA STATS ... 20-21 Career 10+ Points 15+ Points 20+ Points Made 3+ 3FG 10+ Rebs Double-dbls 3+ Assists 1 2+ Steals Led UK in Pts Led UK in Rebs Led UK in Asts 1

1

Led UK in Stls

Led UK in Blks

| | CAREER HIGHS |
|-----------------|--------------------------------------|
| POINTS: | 6 vs. Sacramento St., 11/10/17 |
| FGM: | 2(4x) last vs. Samford, 12/13/20 |
| FGA: | 6(2x) last vs. Alabama St., 11/07/18 |
| FTM: | 4 vs. Sacramento St., 11/10/17 |
| FTA: | 4 vs. Sacramento St., 11/10/17 |
| 3FGM: | 1(3x) last vs. Samford, 12/13/20 |
| 3FGA: | 2(2x) last vs. Alabama St., 11/07/18 |
| O-REBOUNDS: | 2 vs. Alabama St., 11/07/18 |
| D-REBOUNDS: | 2(3x) last vs. Alabama St., 11/07/18 |
| TOTAL REBOUNDS: | 4 vs. Alabama St., 11/07/18 |
| ASSISTS: | 3 vs. Sacramento St., 11/10/17 |
| BLOCKS: | 1 vs. Sacramento St., 11/10/17 |
| STEALS: | 3 vs. Alabama St., 11/07/18 |
| MINUTES: | 16 vs. Sacramento St., 11/10/17 |

| | SEASON HIGHS |
|-----------------|-----------------------------------|
| POINTS: | 3 vs. Marshall, 12/09/20 |
| FGM: | 2 vs. Samford, 12/13/20 |
| FGA: | 3(2x) LAST VS. WOFFORD, 12/19/20 |
| FTM: | |
| FTA: | |
| 3FGM: | 1(2x) last vs. Samford, 12/13/20 |
| 3FGA: | 1(2x) last vs. Samford, 12/13/20 |
| O-REBOUNDS: | 1 vs. Samford, 12/13/20 |
| D-REBOUNDS: | 1(2x) LAST VS. MARSHALL, 12/09/20 |
| TOTAL REBOUNDS: | 1(3x) last vs. Samford, 12/13/20 |
| ASSISTS: | 2(2x) LAST AT DEPAUL, 12/16/20 |
| Вьоскя: | <u>-</u> _ |
| STEALS: | <u>-</u> _ |
| MINUTES: | 12 vs. Samford, 12/13/20 |

| | | | | | Field G | oals | 3-Po | int | F-Thr | ows | I | Rebo | unds | 5 | | | | | | Sco | ring |
|------|------|------|-------|---------|---------|------|---------|-------|--------|-------|-----|------|------|-----|-------|-----|----|-----|-----|-----|------|
| SEAS | SON | TEAM | GP-GS | MIN/AVG | FG-FGA | FG% | 3FG-FGA | 3FG% | FT-FTA | FT% | OFF | DEF | тот | AVG | PF-FO | AST | то | BLK | STL | PTS | AVG |
| 2017 | 7-18 | UK | 15-0 | 109/7.3 | 10-26 | .385 | 0-4 | .000 | 4-4 | 1.000 | 1 | 6 | 7 | 0.5 | 13-0 | 4 | 15 | 1 | 3 | 24 | 1.6 |
| 2018 | 3-19 | UK | 13-0 | 54/4.2 | 4-19 | .211 | 1-2 | .500 | 1-2 | .500 | 5 | 5 | 10 | 0.8 | 8-0 | 5 | 7 | 0 | 5 | 10 | 0.8 |
| 2020 |)-21 | UK | 5-0 | 46/9.2 | 4-7 | .571 | 2-2 | 1.000 | 0-0 | .000 | 1 | 2 | 3 | 0.6 | 4-0 | 6 | 5 | 0 | 0 | 10 | 2.0 |
| Т | TOT/ | ۸L | 33-0 | 209/6.3 | 18-52 | .346 | 3-8 | .375 | 5-6 | .833 | 7 | 13 | 20 | 0.6 | 25-0 | 15 | 27 | 1 | 8 | 44 | 1.3 |



ERIN TOLLER

#20 • GUARD • FR • 5-7

LOUISVILLE, KY./SACRED HEART ACADEMY

A talented point guard who is a floor general at the position and can score in a variety of ways ... Healthy after a few injuries in high school and is expected to make an impact on the team this season ... Chose Kentucky over Tennessee, WKU and Xavier.

2020-21 (FRESHMAN)

In collegiate debut against Murray State, Toller scored six points and rallied three steals in just nine minutes.





| EXTRA | STAT | 'S |
|----------------|-------|--------|
| | 20-21 | Career |
| 10+ Points | 0 | 0 |
| 15+ Points | 0 | 0 |
| 20+ Points | 0 | 0 |
| 25+ Points | 0 | 0 |
| 30+ Points | 0 | 0 |
| 35+ Points | 0 | 0 |
| 40+ Points | 0 | 0 |
| Made 3+ 3FG | 0 | 0 |
| 10+ Rebs | 0 | 0 |
| Double-dbls | 0 | 0 |
| 3+ Assists | 0 | 0 |
| 2+ Steals | 1 | 1 |
| Led UK in Pts | 0 | 0 |
| Led UK in Reb | os O | 0 |
| Led UK in Ast | s 0 | 0 |
| Led UK in Stls | 0 | 0 |
| Led UK in Blk | s 0 | 0 |

| | CAREER HIGHS |
|-----------------|-----------------------------------|
| POINTS: | 6 vs. Murray State, 11/25/20 |
| FGM: | 2 vs. Murray State, 11/25/20 |
| FGA: | 5 vs. Murray State, 11/25/20 |
| FTM: | 1(2x) last vs. Marshall, 12/09/20 |
| FTA: | 2(2x) LAST VS. MARSHALL, 12/09/20 |
| 3FGM: | 1 vs. Murray State, 11/25/20 |
| 3FGA: | 3 vs. Murray State, 11/25/20 |
| O-REBOUNDS: | - |
| D-REBOUNDS: | 1(2x) LAST VS. WOFFORD, 12/19/20 |
| TOTAL REBOUNDS: | 1(2x) LAST VS. WOFFORD, 12/19/20 |
| ASSISTS: | - |
| BLOCKS: | |
| STEALS: | 3 vs. Murray State, 11/25/20 |
| MINUTES: | 9 vs. Murray State, 11/25/20 |

| | SEASON HIGHS |
|-----------------|-----------------------------------|
| POINTS: | 6 vs. Murray State, 11/25/20 |
| FGM: | 2 vs. Murray State, 11/25/20 |
| FGA: | 5 vs. Murray State, 11/25/20 |
| FTM: | 1(2x) LAST VS. MARSHALL, 12/09/20 |
| FTA: | 2(2x) LAST VS. MARSHALL, 12/09/20 |
| 3FGM: | 1 vs. Murray State, 11/25/20 |
| 3FGA: | 3 vs. Murray State, 11/25/20 |
| O-REBOUNDS: | |
| D-REBOUNDS: | 1(2x) LAST VS. WOFFORD, 12/19/20 |
| TOTAL REBOUNDS: | 1(2x) LAST VS. WOFFORD, 12/19/20 |
| Assists: | <u>-</u> _ |
| BLOCKS: | <u>-</u> _ |
| STEALS: | 3 vs. Murray State, 11/25/20 |
| MINUTES: | 9 vs. Murray State, 11/25/20 |

| | | | | Field G | ioals | 3-Poi | nt | F-Thr | ows | F | Rebo | unds | | | | | | | Scoring |
|---------|------|-------|---------|---------|-------|---------|------|--------|------|-----|------|-------|-----|-------|-----|------|-----|-----|---------|
| SEASON | TEAM | GP-GS | MIN/AVG | FG-FGA | FG% | 3FG-FGA | 3FG% | FT-FTA | FT% | OFF | DEF | TOT A | ١VG | PF-FO | AST | TO B | BLK | STL | PTS AVO |
| 2020-21 | UK | 5-0 | 25/4.9 | 4-9 | .444 | 1-5 | .200 | 2-4 | .500 | 0 | 2 | 2 | 0.4 | 5-0 | 0 | 8 | 0 | 3 | 11 2.2 |
| TOTA | ۸L | 5-0 | 25/4.9 | 4-9 | .444 | 1-5 | .200 | 2-4 | .500 | 0 | 2 | 2 (| 0.4 | 5-0 | 0 | 8 | 0 | 3 | 11 2.2 |



TATYANA WYATT

#14 • FORWARD • SR • 6-2

COLUMBUS, GA./COLUMBUS HS

Averaged 6.3 points and 3.7 rebounds per game hitting 39.4 percent from the floor with nine 3s in 2019-20 ... Also had 10 blocks and seven steals ... Scored 10 or more points in five games while she led UK in rebounding six time and in blocks three times ... Scored a season-high 14 points vs. Tennessee in the SEC Tournament quarterfinals, going 7-of-10 from the field and grabbing three rebounds ... Figures to have a breakout senior season with more help in the post and time to rest a lingering foot issue this offseason.

taty.wyatt14

tot_tot14

2020-21 (SENIOR)

Made her first start this season against Alabama at Rupp Arena, scoring a season-high nine points on 3-of-4 shooting and 3-of-4 from the line, adding one assists, one block and one rebound.

EXTRA STATS... 20-21 Career 10+ Points 20 15+ Points 3 20+ Points 1 Made 3+ 3FG 1 2 10+ Rebs Double-dbls 1 3+ Assists 6 2+ Steals Led UK in Pts 2 Led UK in Rebs 13 Led UK in Asts Led UK in Stls 1 Led UK in Blks 14

| | CAREER HIGHS |
|-----------------|---|
| POINTS: | 20 vs. Evansville, 12/05/17 |
| FGM: | 8(2x) LAST VS. WCU, 12/18/18 |
| FGA: | 15 vs. Missouri, 03/08/19 |
| FTM: | 5(2x) last at Georgia, 03/03/19 |
| FTA: | 8 vs. MTSU, 12/15/18 |
| 3FGM: | 3 vs. Arkansas, 02/15/18 |
| 3FGA: | 4 AT MIAMI, 12/10/17 |
| O-REBOUNDS: | 8 vs. Evansville, 12/05/17 |
| D-REBOUNDS: | 6(3x) last vs. Mississippi State, 2/16/20 |
| TOTAL REBOUNDS: | 10(2x) last vs. Stetson, 11/13/19 |
| ASSISTS: | 2(2x) last at Louisville, 12/10/18 |
| BLOCKS: | 3 vs. Tennessee Tech, 12/03/17 |
| STEALS: | 3 AT CAL, 12/21/19 |
| MINUTES: | 33(2x) vs. Missouri, 03/08/19 |

| | SEASON HIGHS |
|-----------------|-----------------------------------|
| POINTS: | 9 vs. Alabama, 01/28/21 |
| FGM: | 3 vs. Alabama, 01/28/21 |
| FGA: | 4(3x) last vs. Alabama, 01/28/21 |
| FTM: | 3(2x) last vs. Alabama, 01/28/21 |
| FTA: | 4(2x) last vs. Alabama, 01/28/21 |
| 3FGM: | 1 vs. Indiana, 12/06/20 |
| 3FGA: | 1(2x) last vs. Marshall, 12/09/20 |
| O-REBOUNDS: | 1(6x) last vs. Missouri, 01/31/21 |
| D-REBOUNDS: | 3 AT TEXAS A&M, 1/7/21 |
| TOTAL REBOUNDS: | 3(3x) last at Auburn, 01/21/21 |
| Assists: | 1(3x) last at Ole Miss, 02/04/21 |
| BLOCKS: | 1(2x) last vs. Missouri, 01/31/21 |
| STEALS: | 1(2x) last vs. Marshall, 12/09/20 |
| MINUTES: | 16 vs. Alabama, 01/28/21 |

| | | | | oals | 3-Poi | int | F-Thro | | Rebo | unds | | | | | | | Scor | ring | | |
|---------|------|-------|-----------|---------|-------|---------|--------|---------|------|------|-----|-----|-----|-------|-----|----|------|------|-----|-----|
| SEASON | TEAM | GP-GS | MIN/AVG | FG-FGA | FG% | 3FG-FGA | 3FG% | FT-FTA | FT% | OFF | DEF | TOT | AVG | PF-FO | AST | то | BLK | STL | PTS | AVG |
| 2017-18 | UK | 24-4 | 404/16.8 | 57-135 | .422 | 15-46 | .326 | 30-43 | .698 | 35 | 48 | 83 | 3.5 | 49-1 | 7 | 21 | 8 | 8 | 159 | 6.6 |
| 2018-19 | UK | 32-32 | 646/20.2 | 82-202 | .406 | 9-32 | .281 | 48-72 | .667 | 49 | 73 | 122 | 3.8 | 99-3 | 5 | 38 | 17 | 16 | 221 | 6.9 |
| 2019-20 | UK | 29-20 | 495/17.1 | 65-165 | .394 | 9-24 | .375 | 20-37 | .541 | 40 | 67 | 107 | 3.7 | 73-3 | 6 | 33 | 10 | 7 | 159 | 5.5 |
| 2020-21 | UK | 13-3 | 154/11.9 | 11-26 | .423 | 1-2 | .500 | 7-13 | .538 | 6 | 16 | 22 | 1.7 | 11-0 | 3 | 5 | 2 | 2 | 30 | 2.3 |
| TOT | AL | 98-59 | 1699/17.3 | 215-528 | .407 | 34-104 | .327 | 105-165 | .636 | 130 | 204 | 334 | 3.4 | 232-7 | 21 | 97 | 37 | 33 | 569 | 5.8 |

#11 KENTUCKY 86, MURRAY STATE 60 - FINAL

Nov. 25, 2020 • Lexington, Ky. (Memorial Coliseum)

| N | 744 | | | | | | 11/25 | 920 N | y St. Iemoria 21 Wor | Coli | eum | Lexin | | | | | | | | | lance: 1,20 |
|------|--------------------|---|-------|----------|------|------|-------|-------|----------------------------|------|----------|-------|----|----|----|-----|------|---------|---------------------|--------------|-------------|
| | | | | | | | | 2020 | 21 Wor | nens | District | epai | | | | | c | Hickele | Tina Napier, Gi | ina Cross, I | Laura Mon |
| lurr | ay St 60 | | Re | cord: 0- | 1 | | | | | | | | | | | | | | | | |
| | | | | FG | 3P | FT | Re | bou | ınds | Fo | uls | TD | AS | т0 | от | Blo | icks | 4/- | Shooti | ng By Po | riod |
| NO. | . Name | | Min | M-A | M-A | M-A | on | DR | TOT | PF | FD | | МЗ | 10 | 31 | BS | BA | 4/* | 1 st FG% | 6-19 | 31.6% |
| 11 | Laci Hawthorne | F | 20:22 | 4-8 | 0-0 | 1-2 | 4 | 3 | 7 | 1 | 1 | 9 | 0 | 4 | 1 | 0 | 2 | -5 | 3PT% | 1-4 | 25.0% |
| 31 | Katelyn Young | F | 25:17 | 6-10 | 0-0 | 2-4 | 6 | 8 | 14 | 3 | 5 | 14 | 0 | 3 | 1 | 0 | 0 | -27 | FT% | 1-3 | 33.3% |
| 2 | Manna Mensah | G | 22:28 | 3-12 | 0-2 | 2-4 | 5 | 4 | 9 | 2 | 5 | 8 | 1 | 4 | 0 | 0 | 2 | -10 | 2nd FG% | 5-12 | 41.7% |
| 4 | Lex Mayes | G | 25:39 | 3-5 | 2-4 | 0-0 | 1 | 1 | 2 | 1 | 0 | 8 | 1 | 4 | 2 | 0 | 0 | -19 | 3PT% | 1-4 | 25.0% |
| 5 | Macey Turley | G | 29:45 | 3-10 | 1-3 | 0-0 | 0 | 3 | 3 | 2 | 1 | 7 | 1 | 3 | 0 | 0 | 0 | -34 | FT% | 1-4 | 25% |
| 21 | Bria Sanders-Woods | | 14:44 | 2-11 | 1-3 | 1-3 | 0 | 1 | 1 | 4 | 3 | 6 | 1 | 5 | 0 | 0 | 1 | -15 | 3rd FG% | 7-17 | 41.2% |
| 22 | Hannah McKay | | 28:08 | 2-4 | 1-1 | 1-4 | 1 | 2 | 3 | 1 | 4 | 6 | 2 | 4 | 1 | 0 | 0 | -10 | 3PT% | 2.5 | 40.0% |
| 33 | Charlee Settle | | 14:24 | 0-3 | 0-1 | 0-0 | 0 | 2 | 2 | 0 | 1 | 0 | 0 | 1 | 0 | 0 | 1 | -10 | FT% | 48 | 50% |
| 23 | Jalexis Russell | | 05:21 | 1-1 | 0-0 | 0-0 | 0 | 1 | 1 | 0 | 0 | 2 | 1 | 1 | 0 | 0 | 0 | -2 | 4th FG% | 6.17 | 35.3% |
| 44 | Macie Gibson | | 03:48 | 0-1 | 0-1 | 0-0 | 0 | 1 | 1 | 1 | 0 | 0 | 0 | 0 | 0 | 0 | 0 | -5 | 3PT% | 1.2 | 50.0% |
| 12 | | | 07:12 | 0-0 | 0-0 | 0-0 | 0 | 1 | 1 | 0 | 0 | 0 | 1 | 1 | 0 | 0 | 0 | 5 | FT% | 1-2 | 50% |
| 0 | G'Torria Swinton | | 02:52 | 0-0 | 0-0 | 0-0 | 0 | 0 | 0 | 0 | 0 | 0 | 0 | 1 | 0 | 0 | 0 | 2 | GM FG% | 24.65 | 36.9% |
| Tea | m | | | | | | 2 | 2 | 4 | | | 0 | | 1 | | | | | 3PT% | 5-15 | 33.3% |
| Tak | ale. | | | 24.05 | E 1E | 7 17 | 10 | 200 | 40 | 10 | 20 | 60 | ٥ | 20 | | ۸ | | 20 | ETW. | 7.47 | 44.000 |

| | | | | FG | 3P | FT | Re | bou | ınds | Fo | uls | | | то | ~ | Blo | cks | | Shoot | ing By Po | eriod |
|------|-------------------|---|-------|-------|------|-------|----|-----|------|----|-----|----|----|----|----|-----|-------|-----|---------------------|-----------|-------|
| NO. | Name | | Min | M-A | M-A | M-A | OR | DR | TOT | PF | FD | IP | AS | 10 | 51 | 85 | BA | +/- | 1 st FG% | 11-17 | 64.79 |
| 3 | KeKe McKinney | F | 32:30 | 3-7 | 0-1 | 0-0 | 0 | 3 | 3 | 3 | 0 | 6 | 2 | 0 | 4 | 2 | 0 | 17 | 3PT% | 3-5 | 60.09 |
| 44 | Dre'Una Edwards | F | 05:51 | 1-6 | 0-0 | 0-0 | 1 | 0 | 1 | 3 | 0 | 2 | 0 | 0 | 0 | 0 | 0 | 0 | FT% | 5-5 | 1009 |
| 5 | Blair Green | G | 30:05 | 5-10 | 3-5 | 0-0 | 3 | 1 | 4 | 3 | 0 | 13 | 3 | 1 | 1 | 1 | 0 | 30 | 2nd FG% | 6-19 | 31.69 |
| 15 | Chasity Patterson | G | 28:18 | 8-13 | 2-4 | 12-13 | 3 | 3 | 6 | 1 | 8 | 30 | 3 | 1 | 8 | 0 | 0 | 32 | 3PT% | 2-8 | 25.09 |
| 34 | Emma King | G | 16:08 | 0-6 | 0-3 | 0-0 | 0 | 1 | 1 | 0 | 0 | 0 | 3 | 0 | 1 | 0 | 0 | 14 | FT% | 7-7 | 1009 |
| 00 | Olivia Owens | | 18:10 | 3-6 | 0-0 | 1-2 | 1 | 8 | 9 | 5 | 2 | 7 | 1 | 1 | 0 | 0 | 0 | 25 | 3rd FG% | 8-21 | 38.19 |
| 1 | Robyn Benton | | 20:26 | 2-10 | 0-6 | 3-3 | 1 | 4 | 5 | 1 | 2 | 7 | 3 | 1 | 2 | 1 | 0 | 18 | 3PT% | 2-10 | 20.09 |
| 23 | Kameron Roach | | 08:32 | 0-0 | 0-0 | 0-0 | 0 | 1 | 1 | 0 | 0 | 0 | 1 | 3 | 0 | 0 | 0 | 1 | FT% | 34 | 759 |
| | Erin Toller | | 09:24 | 2-5 | 1-3 | 1-2 | 0 | 0 | 0 | 1 | 1 | 6 | 0 | 4 | 3 | 0 | 0 | -2 | 4th FG% | 5-18 | 27.89 |
| 21 | Nyah Leveretter | | 17:10 | 1-2 | 0-0 | 1-2 | 3 | 2 | 5 | 3 | 2 | 3 | 0 | 0 | 0 | 2 | 0 | -4 | 3PT% | 1.4 | 25.0% |
| 12 | Treasure Hunt | | 13:26 | 5-10 | 2-5 | 0-0 | 1 | 0 | 1 | 0 | 0 | 12 | 0 | 2 | 0 | 0 | 0 | -1 | FT% | 3.6 | 50% |
| Tear | n | | | | | | 2 | 5 | 7 | П | | 0 | | 0 | | | | | GM FG% | 30.75 | 40.09 |
| Tota | ıls | | | 30-75 | 8-27 | 18-22 | 15 | 28 | 43 | 20 | 15 | 86 | 16 | 13 | 19 | 6 | 0 | 26 | 3PT% | 8-27 | 29.6% |
| | | | | | _ | | _ | | _ | _ | | _ | т. | | | | 44.65 | ONE | FT% | 18-22 | 81.8% |

| | MSU | UK | Points from | MSU | IIK | Davi | ad 6 | D. | al and | 0 | orina |
|------------------|-------------------------|--------------------------|---------------|-----|-----|------|------|----|--------|----|-------|
| Biggest lead | 3 (1st 8:53) | 36 (3rd 3:49) | Turnovers | 14 | 40 | | | | | | TOT |
| Best Scoring Run | 9(3 rd 0:49) | 11(1 st 4:47) | Paint | 36 | 28 | | | | | | |
| Lead Changes | | 1 | Second Chance | 19 | 8 | MSU | 14 | 12 | 20 | 14 | 60 |
| Times Tied | | 1 | Fast Breaks | 4 | 17 | UK | | 21 | | | 86 |
| Time with Lead | 01:19 | 37:58 | Bench | 14 | 35 | UK | 30 | 21 | 21 | 14 | 86 |

#11 KENTUCKY 72, #13 INDIANA 68 - FINAL

2020 • Levington Ky (Memorial Coliseum)

| | дд. | | Do. | nord: 2 | | | 12:05 | ndis | sikerba ina a iemoria 21 Wor | t Ke | entu | Lexin | , | | | | Officia | la: Me | edow O | verstreet | Game Du | me: 4:00 l iration: 2 lance: 1,2 |
|-------|--------------------|---|-------|---------|------|------|-------|------|---------------------------------------|------|------|-------|----|------|------|-----|---------|--------|-----------------|-----------|----------|--|
| | 4-00 | | | FG | 3P | FT | Re | bou | nds | Fo | uls | 70 | AS | ** | ~~ | Blo | cks | +/- | | Shooti | ng By Pi | eriod |
| NO. | Name | | Min | M-A | M-A | M-A | on | DR | тот | PF | FD | ΤP | AS | 10 | ST | BS | BA | +/- | 1 st | FG% | 8-18 | 44.49 |
| 10 | Aleksa Gulbe | F | 36:34 | 4-9 | 0-0 | 1-3 | 4 | 5 | 9 | 2 | 2 | 9 | 0 | 1 | 2 | 1 | 2 | -7 | 1 | 3PT% | 2-2 | 100.09 |
| | Mackenzie Holmes | F | 34:09 | 8-12 | 0-0 | 0-1 | 3 | 8 | 11 | 0 | 3 | 16 | 0 | 1 | 0 | 1 | 0 | -11 | 1 | FT% | 3-4 | 759 |
| 13 | Jaelynn Penn | G | 30:38 | 4-9 | 3-6 | 0-0 | 1 | 5 | 6 | 4 | 1 | 11 | 2 | 0 | 0 | 0 | 0 | -5 | 2 nd | FG% | 7-17 | 41.29 |
| 14 | Ali Patberg | G | | 3-15 | 0-2 | 2-2 | 0 | 1 | 1 | 4 | 3 | 8 | 2 | 1 | 0 | 0 | 1 | -3 | | 3PT% | 1-4 | 25.09 |
| 34 | Grace Berger | G | 35:50 | 8-20 | 0-1 | 5-6 | 4 | 3 | 7 | 5 | 5 | 21 | 3 | 3 | 0 | 0 | 2 | -10 | | FT% | 0-1 | 09 |
| | Chice Moore-McNeil | | 18:49 | 0-2 | 0-2 | 1-2 | 0 | 0 | 0 | 1 | 2 | 1 | 3 | 1 | 1 | 0 | 0 | 4 | 3rd | FG% | 8-14 | 57.19 |
| | Danielle Patterson | | 09:12 | 1-1 | 0-0 | 0-1 | 0 | 2 | 2 | 1 | 2 | 2 | 0 | 1 | 0 | 0 | 0 | 9 | П | 3PT% | 0-3 | 0.09 |
| 2 | Keyanna Warthen | | 01:33 | 0-0 | 0-0 | 0-0 | 0 | 0 | 0 | 0 | 0 | 0 | 0 | 0 | 0 | 0 | 0 | 2 | 1 | FT% | 2-6 | 33.39 |
| 3 | Grace Waggoner | | 00:05 | 0-0 | 0-0 | 0-0 | 0 | 0 | 0 | 0 | 0 | 0 | 0 | 0 | 0 | 0 | 0 | 1 | ath | FG% | 5-19 | 26.39 |
| Tean | 1 | | | | | | 2 | 0 | 2 | | | 0 | | 1 | | | | | 1 | 3PT% | 0.2 | 0.09 |
| Total | ls . | | | 28-68 | 3-11 | 9-15 | 14 | 24 | 38 | 17 | 18 | 68 | 10 | 9 | 3 | 2 | 5 | -4 | | FT% | 4-4 | 1009 |
| | | | | | | | | | | | | | Т | echr | ical | Fou | ls::N | ONE | GM | FG% | 28-68 | 41.29 |
| | | | | | | | | | | | | | | | | | | | | 3PT% | 3-11 | 27.3 |
| | | | | | | | | | | | | | | | | | | | | FT% | 9.15 | 60.09 |

| centu | icky - 72 | | He | cord: 4- | 0 | | | | | | | | | | | | | | | | |
|-------|-------------------|---|-------|----------|------|-------|----|-----|------|----|-----|----|----|------|------|-----|-------|-----|---------------------|---------|-------|
| | | | | FG | 3P | FT | Re | bou | inds | Fo | uls | TD | AS | т0 | от | Blo | icks | +/- | Shooti | ng By P | eriod |
| NO. | Name | | Min | M-A | M-A | M-A | on | DR | TOT | PF | FD | | МЭ | 10 | 31 | BS | BA | +/* | 1st FG% | 5-12 | 41.7 |
| 3 | KeKe McKinney | F | 35:08 | 0-2 | 0-0 | 2-2 | 3 | 2 | 5 | 2 | 2 | 2 | 3 | 0 | 0 | 2 | 0 | 7 | 3PT% | 1-4 | 25.0 |
| 44 | Dre'Una Edwards | F | 23:40 | 5-8 | 2-2 | 2-2 | 0 | 10 | 10 | 4 | 1 | 14 | 0 | 3 | 1 | 0 | 1 | 12 | FT% | 1-1 | 100 |
| 5 | Blair Green | G | 31:56 | 0-7 | 0-4 | 2-2 | 0 | 2 | 2 | 0 | 1 | 2 | 0 | 0 | 0 | 2 | 0 | 0 | 2 nd FG% | 4-16 | 25.0 |
| 10 | Rhyne Howard | G | 29:42 | 7-14 | 3-6 | 5-6 | 0 | 4 | 4 | 4 | 4 | 22 | 2 | 5 | 1 | 0 | 0 | 4 | 3PT% | 2-4 | 50.0 |
| 15 | Chasity Patterson | G | 32:59 | 5-12 | 1-1 | 2-4 | 2 | 5 | 7 | 0 | 5 | 13 | 6 | 2 | 2 | 0 | 0 | 11 | FT% | 1-2 | 50 |
| 00 | Olivia Owens | | 06:06 | 2-2 | 0-0 | 0-0 | 0 | 1 | 1 | 4 | 0 | 4 | 0 | 2 | 0 | 0 | 0 | -4 | 3rd FG% | 7-10 | 70. |
| 1 | Robyn Benton | | 22:34 | 3-5 | 1-2 | 5-6 | 1 | 0 | 1 | 3 | 4 | 12 | 1 | 0 | 0 | 1 | 0 | 6 | 3PT% | 3-5 | 60.0 |
| 12 | Treasure Hunt | | 04:49 | 0-0 | 0-0 | 0-0 | 0 | 1 | 1 | 0 | 0 | 0 | 0 | 0 | 0 | 0 | 0 | -11 | FT% | 4-5 | 81 |
| 14 | Tatyana Wyatt | | 13:06 | 1-2 | 1-1 | 0-0 | 0 | 2 | 2 | 1 | 0 | 3 | 0 | 0 | 1 | 0 | 1 | -5 | 4th FG% | 7-14 | 50.0 |
| Tean | n | | | | | • | 2 | 2 | 4 | | | 0 | | 1 | | | | | 3PT% | 2-3 | 66.7 |
| Tota | ls | | | 23-52 | 8-16 | 18-22 | 8 | 29 | 37 | 18 | 17 | 72 | 12 | 13 | 5 | 5 | 2 | 4 | FT% | 12-14 | 85.7 |
| | | | | | | | | | | | | | T | echr | ical | Fou | ls::N | ONE | GM FG% | 23-52 | 44.3 |
| | | | | | | | | | | | | | | | | | | | 3PT% | 8-16 | 50. |
| | | | | | | | | | | | | | | | | | | | FT% | 18-22 | 81. |

| | IU | UK | Points from | Ш | UK | _ | | | | | |
|------------------|---------------------------|--------------------------|---------------|----|----|----|----|----|----|----|--------------|
| Biggest lead | 14 (2 nd 6:44) | 5 (4 th 0:37) | Turnovers | 11 | 13 | | | | | | oring TOT |
| Best Scoring Run | 14(2 nd 9:28) | 11(4 th 2:51) | | 42 | 22 | _ | | | | | |
| Lead Changes | . 8 | | Second Chance | 18 | 2 | IU | 21 | 15 | 18 | 14 | 68 |
| Times Tied | 5 | i | Fast Breaks | 8 | 5 | UK | 10 | 11 | 21 | 20 | 72 |
| Time with Lead | 31:53 | 06:46 | Bench | 3 | 19 | UK | 12 | 11 | 21 | 28 | 12 |

#9 KENTUCKY 82, #24 DEPAUL 86 - FINAL

Dec. 16, 2020 • Chicago, Ill. (Wintrust Arena)

| | 244 | | | | | (| K 12/1 | ent | wetbei ucky Wintru 1 Worr | at at An | Del | aul | | | Offic | ists: f | Noter | i Spurlo | ck-We | lsh, Ashley | Game Ti Game Du Gloss, J | ration: 1: |
|------|-------------------|---|-------|-------|---------|-----------|-----------|-----|------------------------------------|-------------|-----|-----|----|------|-------|---------|-------|----------|-----------------|-------------|--------------------------------|------------|
| entu | cky - 82 | | Re | FG | 1 3P | - CT | ъ. | | ınds | | uls | _ | _ | _ | _ | DI. | cks | _ | _ | Chart | na By Pi | |
| NO. | Name | | Min | M-A | M-A | FT M-A | OR | | TOT | | | TP | AS | то | ST | BIG | BA | +/- | 121 | FG% | 9-19 | 47.4% |
| 3 | KeKe McKinney | F | 30:24 | 2-4 | 0-1 | 3-4 | 3 | 2 | 5 | 4 | 3 | 7 | 0 | 1 | 0 | 1 | 0 | -2 | Г | 3PT% | 1-4 | 25.0% |
| 44 | Dre'Una Edwards | F | 34:21 | 9-17 | 0-1 | 0-2 | 5 | 6 | 11 | 4 | 2 | 18 | 5 | 3 | 1 | 4 | 1 | 4 | | FT% | 2-3 | 66.79 |
| 5 | Blair Green | G | 24:44 | 1-6 | 0-4 | 0-0 | 0 | 3 | 3 | 1 | 1 | 2 | 1 | 0 | 1 | 0 | 0 | -12 | 2 ^{mc} | FG% | 7-21 | 33.39 |
| 10 | Rhyne Howard | G | 36:06 | 7-15 | 2-8 | 2-2 | 6 | 6 | 12 | 4 | 2 | 18 | 1 | 6 | 5 | 0 | 0 | 0 | | 3PT% | 1-7 | 14.39 |
| 15 | Chasity Patterson | G | 30:34 | 8-16 | 2-5 | 4-5 | 2 | 0 | 2 | 3 | 3 | 22 | 3 | 4 | 8 | 0 | 0 | 6 | | FT% | 1-2 | 509 |
| 1 | Robyn Benton | | 22:36 | 5-10 | 2-5 | 0-0 | 1 | 5 | 6 | 1 | 2 | 12 | 3 | 6 | 1 | 1 | 0 | -1 | 3rd | FG% | 7-16 | 43.89 |
| 00 | Olivia Owens | | 06:19 | 1-3 | 0-0 | 0-0 | 0 | 1 | 1 | 2 | 2 | 2 | 0 | 2 | 0 | 0 | 0 | -9 | 1 | 3PT% | 1.6 | 16.79 |
| 23 | Kameron Roach | | 06:25 | 0-0 | 0-0 | 0-0 | 0 | 0 | 0 | 0 | 0 | 0 | 2 | 1 | 0 | 0 | 0 | -5 | | FT% | 1-2 | 509 |
| 14 | Tatyana Wyatt | | 08:31 | 0-1 | 0-0 | 1-2 | 1 | 1 | 2 | 0 | 1 | 1 | 0 | 0 | 0 | 0 | 1 | -1 | ath | FG% | 10-16 | 62.59 |
| Tear | n | | | | | | 2 | 2 | 4 | П | | 0 | | 0 | | | | | 1 | 3PT% | 3-7 | 42.99 |
| Tota | ls | | | 33-72 | 6-24 | 10-15 | 20 | 26 | 46 | 19 | 16 | 82 | 15 | 23 | 16 | 6 | 2 | -4 | | FT% | 6-8 | 759 |
| | | | | | | | | | | | | | Te | echr | ical | Fou | ls::N | ONE | GN | IFG% | 33-72 | 45.89 |
| | | | | | | | | | | | | | | | | | | | | 3PT% | 6-24 | 25.09 |
| | | | | | | | | | | | | | | | | | | | | FT% | 10-15 | 66.79 |

| | | | | FG | 3P | FT | Re | bou | inds | Fo | uls | 70 | AS | | | Blo | cks | 4/- | Shootii | ng By Pi | eriod |
|------|-----------------|---|-------|-------|------|-------|----|-----|------|----|-----|----|----|-----|------|------|------|-----|---------|----------|-------|
| NO. | Name | | Min | M-A | M-A | M-A | on | DR | TOT | PF | FD | IP | AS | 10 | 51 | 85 | BA | +/- | 1st FG% | 9-18 | 50.09 |
| 3 | Deja Church | | 30:14 | 6-12 | 2-2 | 4-4 | 2 | 3 | 5 | 4 | 3 | 18 | 4 | 4 | 3 | 0 | 1 | 9 | 3PT% | 2-5 | 40.09 |
| 10 | Lexi Held | G | 30:23 | 5-15 | 2-6 | 0-0 | 1 | 0 | 1 | 3 | 6 | 12 | 5 | 2 | 4 | 0 | 1 | 11 | FT% | 2-2 | 1009 |
| 11 | Sonya Morris | G | 26:59 | 8-13 | 3-4 | 4-4 | 2 | 2 | 4 | 4 | 3 | 23 | 3 | 5 | 2 | 0 | 1 | -1 | 2nd FG% | 6-14 | 42.99 |
| 21 | Darrione Rogers | G | 29:41 | 5-11 | 0-4 | 2-2 | 1 | 3 | 4 | 0 | 1 | 12 | 2 | 3 | 1 | 0 | 1 | -6 | 3PT% | 0-3 | 0.09 |
| 23 | Dee Bekelja | G | 35:17 | 6-10 | 0-2 | 0-0 | 1 | 8 | 9 | 1 | 2 | 12 | 5 | 1 | 0 | 0 | 1 | 3 | FT% | 1-2 | 509 |
| 24 | Kayla Caudle | | 15:54 | 2-3 | 0-0 | 1-2 | 1 | 2 | 3 | 2 | 3 | 5 | 3 | 2 | 0 | 1 | 0 | -4 | ard FG% | 9-21 | 42.99 |
| | Kendall Holmes | | 20:41 | 1-1 | 0-0 | 0-0 | 0 | 3 | 3 | 1 | 1 | 2 | 1 | 0 | 0 | 0 | 0 | 8 | 3PT% | 2-5 | 40.09 |
| 15 | Jolene Daninger | | 07:42 | 0-1 | 0-0 | 0-0 | 0 | 0 | 0 | 1 | 0 | 0 | 1 | 1 | 0 | 0 | 0 | -3 | FT% | 2-2 | 1009 |
| 32 | Nadège Jean | | 03:09 | 1-2 | 0-0 | 0-0 | 0 | 0 | 0 | 0 | 0 | 2 | 0 | 0 | 0 | 1 | 1 | 3 | 4th FG% | 10-15 | 66.79 |
| Tear | 1 | | | | | | 1 | 1 | 2 | | | 0 | | 0 | | | | | 3PT% | 3-5 | 60.09 |
| Tota | ls | | | 34-68 | 7-18 | 11-12 | 9 | 22 | 31 | 16 | 19 | 86 | 24 | 18 | 10 | 2 | 6 | 4 | FT% | 6-6 | 1009 |
| | | | | | | | | | | | | | Te | chn | ical | Foul | s::N | ONE | GM FG% | 34-68 | 50.09 |
| | | | | | | | | | | | | | | | | | | | 3PT% | 7-18 | 38.99 |
| | | | | | | | | | | | | | | | | | | | FT% | 11-12 | 91.79 |

| | KENT | DePaul | | | | | | | | | |
|------------------|--------------------------|--------------------------|---------------|------|--------|--------|------|-----|------|------|-----|
| | | | Points from | KENT | DePaul | Perio | d by | Per | od 5 | Scor | ina |
| Biggest lead | 8 (1 st 6:13) | 7 (3 rd 6:08) | Turnovers | 14 | 19 | | | | | | TOT |
| Best Scoring Run | 5(1st 7:16) | 8(3 rd 6:08) | Paint | 48 | 50 | _ | | _ | Ϊ | - | |
| Lead Changes | 1 | 1 | Second Chance | 21 | 8 | KENT | 21 | 16 | 16 | 29 | 82 |
| Times Tied | | 5 | Fast Breaks | 17 | 38 | DePaul | 00 | 40 | 8 | 00 | 88 |
| Time with Lead | 12:02 | 24:25 | Bench | 15 | 9 | DePaul | 22 | 13 | 22 | 29 | 86 |

2020-21 GAME REVIEWS

#11 KENTUCKY 70, BELMONT 50 - FINAL

Nov. 29, 2020 • Lexington, Ky. (Memorial Coliseum)

| Shooting E FG% 4- 3PT% 1- | 11 36. |
|---------------------------------|---|
| 3PT% 1- | |
| ETN 1 | |
| | -2 5 |
| FG% 5- | 17 29. |
| 3PT% 0 | 1-4 0. |
| FT% 3 | 14 7 |
| FG% 4 | 13 30. |
| 3PT% 0 | 15 0. |
| FT% 5 | 8 62 |
| FG% 4 | 18 22 |
| 3PT% 2- | 10 20. |
| FT% 4 | 6 66. |
| FG% 17 | -59 28. |
| 3PT% 3/ | 21 14. |
| | FG% 4- 3PT% 0 FT% 5 FG% 4- 3PT% 2- FT% 4 |

| | | | | | | | | | | | | Te | echn | ical | Fou | ls::N | ONE |
|------|-----------------|-------|-------|------|------|----|----|----|----|----|----|----|------|------|-----|-------|-----|
| Tota | ıls | | 30-68 | 4-20 | 6-14 | 17 | 33 | 50 | 15 | 15 | 70 | 12 | 15 | 8 | 2 | 2 | 20 |
| Tear | m | | | | | 2 | 4 | 6 | | | 0 | | 0 | | | | |
| 21 | Nyah Leveretter | 04:30 | 0-0 | 0-0 | 0-0 | 0 | 1 | 1 | 1 | 0 | 0 | 0 | 1 | 0 | 0 | 0 | 0 |
| 20 | Erin Toller | 05:56 | 0-2 | 0-2 | 0-0 | 0 | 0 | 0 | 1 | 1 | 0 | 0 | 1 | 0 | 0 | 0 | 0 |
| 12 | Treasure Hunt | 12:59 | 0-3 | 0-2 | 0-0 | 0 | 2 | 2 | 3 | 1 | 0 | 1 | 2 | 0 | 0 | 0 | 14 |
| 00 | Olivia Owens | 16:59 | 2-2 | 0-0 | 1-2 | 0 | 2 | 2 | 1 | 2 | 5 | 1 | 3 | 0 | 2 | 0 | 11 |
| | | | | | | | | | | | | | | | | | |

| | BU | UK | | | | | | | | | |
|------------------|-------------|--------------------------|---------------|-----|-----|-----|-----|------|-------|-----|-------|
| | | | Points from | BU | UK | Per | hoi | hv P | erior | 180 | orina |
| | | | Turnovers | 10 | 22 | | | | | | TOT |
| Best Scoring Run | 5(1st 6:26) | 11(4 th 2:03) | Paint | 28 | 50 | - | | | | | |
| Lead Changes | | 2 | Second Chance | 6 | 13 | BU | 10 | 13 | 13 | 14 | 50 |
| Times Tied | | 1 | Fast Breaks | 8 | 14 | | 45 | | | ٠. | 70 |
| Time with Lead | 04:40 | 24-24 | Rench | 1.4 | 1.4 | UK | 10 | 17 | 17 | 21 | 70 |

#9 KENTUCKY 79, MARSHALL 45 - FINAL

| | ec. 9, 20 | | - | | | Ğ | Micia | d Bas arsh | sketba hall s | II Bo | ° ∝Sco entu | re - F | inal | _ | | Ĭ | | | | Game Tir Game Du | me: 7:00 |
|--------|---------------------------------|---|-------|----------|------|-------|-------|---------------|------------------|-------|-------------------|--------|-------|------|------|-------|---------|-----------|---------------------|---------------------|----------|
| | hall - 45 | | Re | cord: 1- | 1 | | | | 21 Worn | | | | gion. | | | Offic | dals: E | leverly I | loberts, Camero | on linouye, | Dee Kar |
| | | | | FG | 3P | FT | | | ınds | Fo | | TP | AS | τo | ST | | cks | 4/- | | ng By Po | |
| | Name | | Min | M-A | M-A | M-A | | | TOT | PF | FD | | | | Τ. | BS | BA | | 1st FG% | 3-11 | 27.3 |
| | Lorelei Roper | | 24:29 | 2-3 | 0-0 | 0-0 | 0 | 2 | 2 | 0 | 0 | 4 | 1 | 0 | 0 | 0 | 0 | -21 | 3PT% | 0-2 | 0.0 |
| 00 | Kia Sivils | | 27:31 | 0-4 | 0-1 | 1-2 | 0 | 1 | 1 3 | 2 | 0 | 0 | 0 | 3 | 0 | 0 | 0 | -31 | FT% | 1-2 | 50 |
| 2 | Kristen Mayo | G | 17:52 | 1-7 | 1-3 | 3-4 | | 1 | | 2 | 1 | 3 | | 3 | | | 1 | -27 | 2 nd FG% | 7-11 | 63.6 |
| 3 | CC Mays Savannah Wheeler | | | 2-10 | 0-5 | 5-6 | 0 | 2 | 1 3 | 5 | 6 | 6 | 1 | 1 | 0 | 0 | 0 | -10 | 3PT% | 2-5 | 40.0 |
| 4 | Alexis Johnson | G | | 6-9 | | 2-4 | | 2 | | 0 | | 16 | | | | | | -15 | FT% | 3-4 | 75 |
| 23 | Alexis Johnson Ksenia Mitric | | 25:26 | 0-4 | 0-4 | 0-0 | 2 | 2 | 4 | 3 | 3 | 16 | 0 | 3 | 3 | 0 | 0 | -22 | 3rd FG% | 3-12 | 25.0 |
| | Mahogany Matthews | | 15:33 | 1-3 | 0-4 | 3-4 | 1 | 2 | 2 | 2 | 2 | 5 | 0 | 3 | | 0 | 0 | -13 | 3PT% | 0-5 | 0.0 |
| | Paige Shy | | 11:26 | 1-3 | 0-0 | 0-0 | 1 | 0 | 2 | 2 | 0 | 2 | 0 | 2 | 0 | 0 | 0 | -13 | FT% | 4-6 | 66.7 |
| | Sarah Liberatore | | 01:46 | 0-0 | 0-0 | 0-0 | 0 | 0 | 0 | - | 0 | 0 | 0 | - | 0 | 0 | 0 | -3 | 4th FG% | 1-12 | 8.3 |
| Tear | 00.0.2.20.00.0 | _ | U1:46 | 0-0 | 0-0 | 0.0 | 3 | 4 | 7 | ١. | U | 0 | U | + | U | U | U | -3 | 3PT% | 1-8 | 12.5 |
| Tota | | _ | _ | | | 14-20 | 8 | 18 | 26 | - | | | 7 | - | 6 | | _ | | FT% | 6-8 | 75 |
| rota | IIS | | | 14-46 | 3-20 | 14-20 | 8 | 18 | 26 | 17 | 16 | 45 | , | 17 | | 0 | -1 | -34 | GM FG% | 14-46 | 30.4 |
| | | | | | | | | | | | | | T | echn | ical | Fou | ds::N | ONE | 3PT% | 3-20 | 15.0 |
| | | | | | | | | | | | | | | | | | | | FT% | | 70.0 |
| Contri | icky - 79 | | D. | cord: 5 | | | | | | | | | | | | | | | Dead | Ball Rebo | runds: 2 |
| | icky - 19 | | | FG | 3P | FT | Re | hou | nds | Fo | nle | | | | | Blo | ocks | | Shootii | na By Pe | eriod |
| NO. | Name | | Min | M-A | M-A | M-A | OR | | TOT | PF | FD | TP | AS | то | ST | BS | BA | +/- | 1st FG% | 8-15 | 53.3 |
| 44 | Dre'Una Edwards | F | 21:42 | 6-7 | 1-1 | 0-0 | 2 | 6 | 8 | 3 | 1 | 13 | 5 | 2 | 0 | 0 | 0 | 23 | 3PT% | 4-7 | 57.1 |
| | | | | | | | | | | | | | | | | | | | | | |

| 21 Nyah Leverett | ter | 22:24 | 2-3 | 0-0 | 0-2 | 4 | 4 | 8 | 3 | 1 | 4 | 0 | 0 | 0 | 0 | 0 | 20 | 4th FG | 194 | 7-1 |
|----------------------------------|---------------------------|-----------------------|-------|-----------------|----------------|-----|----|-----|----|-----|----------|------|-------|-----------|-------|------|-----|--------|--------|-----|
| 23 Kameron Roa | ch | 10:23 | 1-1 | 1-1 | 0-0 | 0 | 1 | 1 | 1 | 0 | 3 | 2 | 0 | 0 | 0 | 0 | 1 | 3P | | 14 |
| 20 Erin Toller | | 04:37 | 1-1 | 0-0 | 1-2 | 0 | 1 | 1 | 1 | 1 | 3 | 0 | 1 | 0 | 0 | 0 | 4 | FT | | 14 |
| Team | | | | | | 1 | 1 | 2 | | | 0 | | 1 | | | | | GM FG | 196 | 33- |
| Totals | | | 33-61 | 7-22 | 6-10 | 12 | 28 | 40 | 16 | 17 | 79 | 20 | 12 | 6 | 1 | 0 | 34 | 3P | T% | 7.4 |
| | | | | | | | | | | | | _ | - | | _ | | | FT | ~ | 6-1 |
| | | | | | | | | | | | | | | | | | ONE | | | |
| | | | | | | | | | | | | Te | chn | icai | Foul | s::N | ONE | | read E | |
| | MU | UK | ٦, | Dointe | from | | мп | Lin | - | | dent. | | | | | | ONE | | | |
| Biggest lead | | | | Points | | | MU | UI | | Per | | by P | erio | i So | oring | 1 | ONE | | | |
| 55 | 0 (1 st 10:00) | 34 (4 th 2 | 06) | Turno | | | 8 | 18 | 3 | Per | | by P | erio | i So | | 1 | ONE | | | |
| Biggest lead Best Scoring Run | 0 (1 st 10:00) | | 06) | | | | | | 3 | | 1st | by P | erioo | So 4th | oring | 1 | ONE | | | |
| 55 | 0 (1 st 10:00) | 34 (4 th 2 | 30) I | Turno | vers | nce | 8 | 18 | 3 | Per | 1st | by P | erio | i So | oring | 1 | ONE | | | |
| Best Scoring Run | 0 (1 st 10:00) | 34 (4 th 2 | 30) | Turnov Paint | vers d Chai | nce | 8 | 18 | 3 | | 1st 7 | by P | 3rd | So 4th | TO1 | 1 | ONE | | | |

#13 KENTUCKY 98, WOFFORD 37 - FINAL

Dec. 19, 2020 • Lexington, Ky. (Memorial Coliseum)

| Votto | ird - 37 | | Re | cord: 34 | 3 | | | | | | | | | | | | | | | | |
|-------|-------------------|---|-------|----------|------|------|----|-----|------|----|-----|----|----|------|-----|-----|-----|-----|---------------------|----------|------|
| | | | | FG | 3P | FT | Re | bou | inds | Fo | uls | TP | 40 | то | ет | Blo | cks | +/- | Shoot | ng By Po | riod |
| NO. | Name | | Min | M-A | M-A | M-A | OR | DR | TOT | PF | FD | | но | 10 | 31 | 85 | BA | +/* | 1 st FG% | 1-15 | 6.7 |
| 12 | Jamari McDavid | F | 28:12 | 2-7 | 0-0 | 2-4 | 5 | 2 | 7 | 2 | 4 | 6 | 1 | 5 | 1 | 1 | 0 | -52 | 3PT% | 1-5 | 20.0 |
| 14 | Lilly Hatton | F | 25:33 | 3-9 | 1-1 | 0-0 | 0 | 2 | 2 | 1 | 0 | 7 | 0 | 2 | 0 | 2 | 1 | -46 | FT% | 2.2 | 100 |
| 2 | Niyah Lutz | G | 25:10 | 1-12 | 1-8 | 0-0 | 1 | 0 | 1 | 3 | 0 | 3 | 1 | 2 | 0 | 0 | 3 | -50 | 2 nd FG% | 2-10 | 20.0 |
| 5 | Helen Matthews | G | 18:11 | 2-4 | 0-1 | 2-2 | 3 | 2 | 5 | 1 | 2 | 6 | 2 | 6 | 0 | 0 | 0 | -20 | 3PT% | 0-3 | 0.0 |
| 30 | Jackie Carman | G | 29:51 | 2-9 | 1-4 | 2-2 | 0 | 4 | 4 | 0 | 4 | 7 | 0 | 3 | 1 | 0 | 0 | -51 | FT% | 2-4 | 50 |
| 21 | Alexis Tomlin | | 13:48 | 2-3 | 0-0 | 2-4 | 0 | 2 | 2 | 1 | 5 | 6 | 0 | 1 | 0 | 0 | 1 | -16 | and FG% | 5-8 | 62.5 |
| 32 | Alea Harris | | 23:07 | 0-0 | 0-0 | 0-0 | 0 | 4 | 4 | 1 | 1 | 0 | 0 | 5 | 0 | 0 | 0 | -30 | 3PT% | 1-2 | 50.0 |
| 11 | MaryMartha Turner | | 06:01 | 0-0 | 0-0 | 0-0 | 0 | 0 | 0 | 1 | 1 | 0 | 1 | 0 | 1 | 0 | 0 | 2 | FT% | 2.4 | 50 |
| 20 | Elena Pulanco | | 14:27 | 0-0 | 0-0 | 0-4 | 0 | 1 | 1 | 2 | 2 | 0 | 1 | 5 | 0 | 0 | 0 | -28 | ath FG% | 5-13 | 38.5 |
| 23 | Lawren Cook | | 09:14 | 1-2 | 0-1 | 0-0 | 0 | 1 | 1 | 2 | 0 | 2 | 1 | 4 | 2 | 0 | 0 | -4 | 3PT% | 1-5 | 20.0 |
| 40 | Abbey Crawford | | 06:26 | 0-0 | 0-0 | 0-0 | 0 | 1 | 1 | 2 | 0 | 0 | 0 | 0 | 0 | 0 | 0 | -10 | FT% | 2-6 | 33.3 |
| Tear | n | | | | | | 1 | 0 | 1 | L | | 0 | | 0 | Щ | | | | GM FG% | 13-46 | 28.3 |
| Tota | is | | | 13-46 | 3-15 | 8-16 | 10 | 19 | 29 | 16 | 19 | 37 | 7 | 33 | 5 | 3 | 5 | -61 | 3PT% | 3-15 | 20.0 |
| | | | | | | | | | | | | | | achr | ine | Eou | | ONE | FT% | 8-16 | 50.0 |

| | | | | FG | 3P | FT | Re | bou | nds | Fo | uls | ş | AS | ** | ~~ | Blo | cks | 4/- | Shooti | ng By Po | riod |
|-------|--------------------|---|-------|-------|------|-------|----|-----|-----|----|-----|----|----|-----|------|------|-----|-----|---------------------|-----------|---------|
| NO. | Name | | Min | M-A | M-A | M-A | on | DR | TOT | PF | FD | IP | AS | 10 | 51 | 85 | BA | +/- | 1 st FG% | 9-19 | 47.49 |
| | KeKe McKinney | | 22:11 | 3-4 | 0-1 | 2-2 | 1 | 1 | 2 | 1 | 2 | 8 | 1 | 0 | 2 | 2 | 0 | 47 | 3PT% | 1-6 | 16.79 |
| 44 | Dre'Una Edwards | F | 21:47 | 8-10 | 0-0 | 3-3 | 4 | 4 | 8 | 0 | 2 | 19 | 0 | 1 | 1 | 2 | 1 | 58 | FT% | 2.2 | 1009 |
| 5 | Blair Green | G | 22:14 | 2-9 | 0-3 | 0-0 | 1 | 2 | 3 | 1 | 0 | 4 | 2 | 0 | 0 | 0 | 1 | 52 | 2 nd FG% | 10-20 | 50.09 |
| 10 | Rhyne Howard | G | 22:03 | 7-12 | 4-7 | 0-0 | 1 | 3 | 4 | 3 | 2 | 18 | 4 | 1 | 2 | 0 | 0 | 49 | 3PT% | 2-7 | 28.69 |
| 15 | Chasity Patterson | G | 20:18 | 7-11 | 1-4 | 2-2 | 0 | 1 | 1 | 3 | 1 | 17 | 4 | 0 | 10 | 0 | 0 | 52 | FT% | 5-5 | 1009 |
| 00 | Olivia Owens | | 17:05 | 4-7 | 0-0 | 2-2 | 4 | 5 | 9 | 2 | 4 | 10 | 1 | 2 | 0 | 0 | 1 | 4 | 3rd FG% | 11-23 | 47.8 |
| 13 | Jazmine Massengill | | 18:47 | 1-4 | 1-2 | 0-0 | 0 | 2 | 2 | 1 | 0 | 3 | 2 | 1 | 1 | 0 | 0 | 15 | 3PT% | 2-6 | 33.39 |
| 1 | Robyn Benton | | 12:05 | 3-6 | 1-4 | 1-1 | 1 | 3 | 4 | 0 | 1 | 8 | 2 | 1 | 2 | 0 | 0 | 23 | FT% | 3-4 | 759 |
| 21 | Nyah Leveretter | | 18:57 | 2-8 | 0-0 | 3-5 | 7 | 2 | 9 | 2 | 3 | 7 | 0 | 1 | 0 | 1 | 0 | 13 | 4th FG% | 9-15 | 60.09 |
| 12 | Treasure Hunt | | 08:35 | 1-3 | 0-2 | 0-0 | 0 | 0 | 0 | 2 | 0 | 2 | 0 | 1 | 0 | 0 | 0 | -3 | 3PT% | 2.4 | 50.0 |
| 23 | Kameron Roach | | 08:54 | 1-3 | 0-0 | 0-0 | 0 | 0 | 0 | 2 | 0 | 2 | 0 | 0 | 0 | 0 | 0 | -7 | FT% | 34 | 79 |
| 34 | Emma King | | 04:04 | 0-0 | 0-0 | 0-0 | 0 | 0 | 0 | 1 | 1 | 0 | 1 | 0 | 0 | 0 | 0 | 2 | GM FG% | 39.77 | 50.69 |
| 20 | Erin Toller | | 03:00 | 0-0 | 0-0 | 0-0 | 0 | 1 | 1 | 1 | 0 | 0 | 0 | 2 | 0 | 0 | 0 | 0 | 3PT% | 7-23 | 30.49 |
| Team | 1 | | | | | | 0 | 2 | 2 | | | 0 | | 0 | | | | | FT% | 13-15 | 86.7 |
| Total | s | | | 39-77 | 7-23 | 13-15 | 19 | 26 | 45 | 19 | 16 | 98 | 17 | 10 | 18 | 5 | 3 | 61 | Dead | Ball Rebo | unds: 1 |
| | | | | | | | _ | | | _ | | | Te | chn | ical | Foul | eMi | ONE | | | |

| | WOF | UK | | | | | | | | | |
|------------------|---------------------------|---------------------------|---------------|-----|----|-------|-----|------|------|-----|------|
| | | | Points from | WOF | UK | Perio | d b | v Da | riod | 500 | rina |
| Biggest lead | 0 (1 st 10:00) | 61 (4 th 5:56) | Turnovers | 12 | 49 | | | | | | TOT |
| Best Scoring Run | 8(3 rd 0:49) | 18(3 rd 3:07) | Paint | 18 | 56 | _ | - | | | | |
| Lead Changes | - | 0 | Second Chance | 4 | 21 | WOF | 5 | 6 | 13 | 13 | 37 |
| Times Tied | | 1 | Fast Breaks | 6 | 25 | UK | 21 | 27 | 27 | 8 | 98 |
| Time with Lead | 00:00 | 38:07 | Bench | 8 | 32 | UK | 21 | 2/ | 2/ | 23 | 98 |

3 #11 KENTUCKY 60, KANSAS STATE 49 - FINAL

Dec. 6, 2020 • Manhattan, Kan. (Bramlage Coliseum)

| NC | 244 | | | | | 121 | 03/20 | Brami | cky a lage Co 21 Wor | olseu | m, Ma | unhatta | | | | | | | | Atte | |
|--------|-------------------|---|-------|---------|------|-------|-------|-------|----------------------------|-------|-------|---------|----|------|------|------|----------|---------|-------------------|-------------|-------|
| Kentı | icky - 60 | | Res | ond: 34 | , | | | | | | | | | | | Offi | clafs: I | Brian C | Sarland, Metta Ch | iristensen, | Dou |
| | , | | | FG | 3P | FT | Re | bou | inds | Fo | ouls | | | то | ~~ | Blo | ocks | | Shooti | ng By P | erio |
| NO. | Name | | Min | M-A | M-A | M-A | on | DR | TOT | PF | FD | IP | AS | 10 | 51 | 85 | BA | +/- | 1st FG% | 5-19 | 2 |
| 3 | KeKe McKinney | F | 32:36 | 2-5 | 0-0 | 1-2 | 4 | 4 | 8 | 4 | 3 | 5 | 1 | 0 | 2 | 1 | 0 | 12 | 3PT% | 2-8 | 2 |
| 44 | Dre'Una Edwards | F | 34:41 | 7-15 | 1-2 | 1-2 | 7 | 5 | 12 | 2 | 1 | 16 | 2 | 2 | 4 | 1 | 0 | 10 | FT% | 2-2 | - 1 |
| 5 | Blair Green | | 22:39 | 1-2 | 1-2 | 4-4 | 0 | 3 | 3 | 1 | 2 | 7 | 3 | 0 | 1 | 0 | 0 | 10 | 2nd FG% | 4-15 | 2 |
| 10 | Rhyne Howard | G | 37:30 | | 0-7 | 2-2 | 1 | 5 | 6 | 2 | 1 | 8 | 1 | 4 | 2 | 0 | 0 | 15 | 3PT% | 2-6 | 3 |
| 15 | Chasity Patterson | G | 30:41 | 5-11 | 1-4 | 0-0 | 2 | 0 | 2 | 1 | 2 | 11 | 2 | 1 | 1 | 0 | 1 | 12 | FT% | 1-2 | |
| 1 | Robyn Benton | | 28:00 | 4-11 | 2-7 | 1-2 | 1 | 4 | 5 | 1 | 3 | 11 | 1 | 2 | 3 | 0 | 1 | 5 | 3rd FG% | 7-17 | 4 |
| 12 | Treasure Hunt | | 03:15 | 0-0 | 0-0 | 0-0 | 0 | 0 | 0 | 0 | 0 | 0 | 0 | 0 | 0 | 0 | 0 | -5 | 3PT% | 1-6 | 10 |
| 00 | Olivia Owens | | 10:38 | 1-5 | 0-1 | 0-0 | 1 | 1 | 2 | 0 | 0 | 2 | 0 | 0 | 0 | 0 | 1 | -4 | FT% | 3.4 | |
| Tear | n | | | | | | 0 | 2 | 2 | | | 0 | | 0 | | | | | 4th FG% | 7-12 | 5 |
| Tota | ls | | | 23-63 | 5-23 | 9-12 | 16 | 24 | 40 | 11 | 12 | 60 | 10 | 9 | 13 | 2 | 3 | 11 | 3PT% | 0.3 | |
| | | | | | | | | | | | | | T | echr | ical | Foul | ls::N | ONE | FT% | 3.4 | |
| | | | | | | | | | | | | | | | | | | | GM FG% | 23-63 | 3 |
| | | | | | | | | | | | | | | | | | | | 3PT% | 5-23 | 2 |
| | | | | | | | | | | | | | | | | | | | FT% | 9-12 | 7 |
| · | as St 49 | | | ord: 1- | | | | | | | | | | | | | | | Dead | Ball Reb | ound |
| Nation | 89 OL - 49 | _ | Hei | FG. | 3P | lev l | D. I | | . d I | F | | _ | _ | _ | _ | DI. | cks | | Chart | ng By P | |
| | | | | FG | 3P | F1 | Het | oour | nds | FOL | JIS | TD | 40 | TO | OT | BIO | CKS | - 1 | SHOOM | ng by P | THIOC |

| | | | | | | | | | | | | AS | | | | | | | | |
|-----|--------------------|-------|-------|------|-----|----|----|-----|----|----|----|----|------|------|-----|-------|------|---------------------|-----------|----------|
| ٥. | Name | Min | M-A | M-A | M-A | on | DR | TOT | PF | FD | IP | AS | 10 | 51 | 85 | BA | +/- | 1st FG% | 5-12 | 41.79 |
| 3 | Laura Macke F | 26:31 | 3-6 | 1-2 | 1-4 | 2 | 1 | 3 | 1 | 3 | 8 | 1 | 4 | 0 | 0 | 0 | -11 | 3PT% | 2-4 | 50.09 |
| 0 | Ayoka Lee C | 04:20 | 0-1 | 0-0 | 2-2 | 1 | 3 | 4 | 0 | 1 | 2 | 0 | 0 | 0 | 0 | 0 | -6 | FT% | 4-5 | 809 |
| 4 | | 31:20 | 1-7 | 0-3 | 0-0 | 0 | 2 | 2 | 2 | 2 | 2 | 2 | 4 | 2 | 0 | 2 | -13 | 2 nd FG% | 4-12 | 33.39 |
| 4 | Emilee Ebert G | 35:13 | 1-1 | 1-1 | 0-0 | 0 | 4 | 4 | 2 | 1 | 3 | 2 | 3 | 0 | 1 | 0 | -16 | 3PT% | 3-6 | 50.09 |
| 3 | Christianna Carr G | 32:45 | 5-14 | 4-9 | 1-2 | 1 | 4 | 5 | 2 | 3 | 15 | 0 | 2 | 0 | 1 | 0 | -11 | FT% | 0.0 | 09 |
| 2 | Rachel Ranke | 27:23 | 5-12 | 2-7 | 0-0 | 1 | 3 | 4 | 2 | 0 | 12 | 3 | 2 | 1 | 0 | 0 | -2 | ard FG% | 6-13 | 46.29 |
| 1 | Taylor Lauterbach | 16:25 | 1-2 | 0-0 | 1-1 | 1 | 4 | 5 | 2 | 1 | 3 | 0 | 1 | 0 | 0 | 0 | -3 | 3PT% | 1-5 | 20.09 |
| 2 | Cymone Goodrich | 16:03 | 1-4 | 0-0 | 0-0 | 0 | 2 | 2 | 1 | 0 | 2 | 2 | 0 | 0 | 0 | 0 | 1 | FT% | 1-2 | 509 |
| 13 | Ashley Ray | 10:00 | 1-2 | 0-0 | 0-0 | 1 | 1 | 2 | 0 | 0 | 2 | 1 | 0 | 0 | 1 | 0 | 6 | ath FG% | 3-12 | 25.09 |
| SQE | n | | | | | 1 | 1 | 2 | | | 0 | | 2 | | | | | 3PT% | 2.7 | 28.69 |
| ota | ls | | 18-49 | 8-22 | 5-9 | 8 | 25 | 33 | 12 | 11 | 49 | 11 | 18 | 3 | 3 | 2 | -11 | FT% | 0.2 | 09 |
| | | | | | | | | | | | | T | echr | nica | Fou | ls::N | IONE | GM FG% | 18-49 | 36.79 |
| | | | | | | | | | | | | | | | | | | 3PT% | 8-22 | 36.49 |
| | | | | | | | | | | | | | | | | | | FT% | 5-9 | 55.69 |
| | | | | | | | | | | | | | | | | | | Dond | Dall Daha | sunday 9 |

| | UK | l KS | | | | | | | | | |
|------------------|---------------------------|-------------|---------------|----|----|----------|-----|------|-------|-----|-------|
| 01 | 6 | e conferen | Points from | UK | KS | Per | iod | by P | erioc | So | oring |
| | 11 (4 th 1:01) | | Turnovers | 18 | 7 | | 1st | 2nd | 3rd | 4th | TOT |
| Best Scoring Run | 11(4 th 1:01) | 8(1st 0:00) | Paint | 24 | 20 | \vdash | | | | | |
| Lead Changes | 1 | 0 | Second Chance | 12 | 12 | UK | 14 | 11 | 18 | 17 | 60 |
| Times Tied | 4 | | Fast Breaks | 9 | 5 | KS | 10 | 11 | 14 | ۰ | 49 |
| Time with Lead | 21:31 | 15:51 | Bench | 13 | 19 | | 10 | | 4 | 0 | 45 |

6 #9 KENTUCKY 88, SAMFORD 54 - FINAL

rial Coliseum)

Game Time: 2:00 PM Game Duration: 1:46 Attendance: 1,200

| | yaa | | | eord: 1 | | | St | amfe 20 Me | ord a emorial 1 Worn | t K | enti | Lexin | , | | ٥ | fficia | lac I |
|------|-------------------|---|-------|---------|------|-------|----|---------------|----------------------------|-----|------|-------|----|------|------|--------|-------|
| | | | | FG | 3P | FT | | | inds | | | TP | ΔS | то | ST | Ble | |
| | Name | | Min | M-A | M-A | M-A | OR | | TOT | | | | ž | | | 85 | |
| | Annie Ramil | F | 14:00 | 1-2 | 0-0 | 0-0 | 1 | 0 | 1 | 3 | 2 | 2 | 1 | 2 | 0 | 0 | |
| 45 | Natalie Armstrong | С | | | 1-3 | 1-1 | 2 | 3 | 5 | 3 | 3 | 10 | 2 | 1 | 0 | 1 | |
| 11 | Andrea Coumoyer | G | | | 3-8 | 1-2 | 0 | 4 | 4 | 0 | 1 | 14 | 0 | 1 | 1 | 0 | |
| 12 | Mallory Hampton | | 29:44 | | 0-2 | 2-2 | 3 | 1 | 4 | 1 | 3 | 10 | 3 | 3 | 3 | 0 | |
| 22 | Raven Omar | G | 24:52 | | 1-6 | 3-4 | 1 | 0 | 1 | 1 | 5 | 6 | 1 | 7 | 0 | 0 | |
| 4 | Audra Leipold | | 27:25 | 2-4 | 0-0 | 2-2 | 0 | 2 | 2 | 1 | 2 | 6 | 2 | 4 | 0 | 0 | |
| 33 | Makaila Woolard | | 22:20 | 1-4 | 0-1 | 0-0 | 2 | 3 | 5 | 2 | 0 | 2 | 0 | 2 | 0 | 0 | |
| 32 | Kierten Nelson | | 15:18 | 1-4 | 0-1 | 2-2 | 1 | 1 | 2 | 4 | 1 | 4 | 0 | 0 | 1 | 0 | |
| 15 | Jaden Langford | | 12:52 | 0-0 | 0-0 | 0-0 | 0 | 1 | 1 | 1 | 0 | 0 | 0 | 1 | 0 | 0 | |
| 23 | Kathleen Wheeler | | 03:30 | 0-1 | 0-0 | 0-0 | 0 | 1 | 1 | 0 | 0 | 0 | 0 | 0 | 0 | 0 | |
| Tear | n | | | • | | • | 1 | 1 | 2 | | | 0 | | 0 | | | _ |
| Tota | ils | | | 19-53 | 5-21 | 11-13 | 11 | 17 | 28 | 16 | 17 | 54 | 9 | 21 | 5 | 1 | |
| | | | | | | | | | | | | | Т | echr | ical | Fou | ŀ |
| | acky - 88 | | | cord: 6 | | | | | | | | | | | | | |

| | | | FG | 3P | FT | Re | bou | nds | Fo | ii. | TD | 40 | т о | от | Blo | cks | | | 8 |
|-------------------|---|--|--|---|-------|------|------|------|---|------|------|------|---|------|---|------|------|---|--|
| Name | | Min | M-A | M-A | M-A | on | DR | TOT | PF | FD | | ж | | 31 | 85 | BA | 4,1 | 18 | |
| KeKe McKinney | F | 24:42 | 2-7 | 0-2 | 0-0 | 1 | 4 | 5 | 2 | 4 | 4 | 5 | 1 | 1 | 0 | 0 | 24 | | |
| Dre'Una Edwards | F | 20:30 | 7-9 | 0-0 | 1-2 | 4 | 2 | 6 | 4 | 3 | 15 | 4 | 2 | 0 | 1 | 0 | 18 | | |
| Blair Green | G | 18:59 | 3-5 | 2-3 | 2-2 | 1 | 0 | 1 | 3 | 1 | 10 | 3 | 1 | 0 | 0 | 0 | 24 | 2 ⁿ | d |
| Rhyne Howard | G | 32:48 | 5-13 | 3-8 | 1-2 | 0 | 7 | 7 | 1 | 1 | 14 | 6 | 2 | 2 | 1 | 0 | 26 | | |
| Chasity Patterson | G | 27:29 | 6-10 | 3-6 | 1-1 | 1 | 0 | 1 | 0 | 1 | 16 | 4 | 1 | 7 | 0 | 0 | 22 | | i |
| Olivia Owens | | 16:22 | 2-2 | 0-0 | 3-4 | 2 | 1 | 3 | 1 | 2 | 7 | 0 | 2 | 0 | 1 | 0 | 7 | 30 | d |
| Robyn Benton | | 14:53 | 4-7 | 1-3 | 0-0 | 0 | 2 | 2 | 2 | 0 | 9 | 0 | 1 | 0 | 0 | 0 | 13 | Г | |
| Treasure Hunt | | 12:31 | 1-6 | 1-3 | 0-0 | 1 | 2 | 3 | 0 | 1 | 3 | 0 | 0 | 0 | 0 | 1 | 1 | | |
| Nyah Leveretter | | 06:50 | 0-1 | 0-0 | 0-0 | 0 | 2 | 2 | 0 | 1 | 0 | 0 | 0 | 0 | 0 | 0 | 11 | .11 | h 1 |
| Kameron Roach | | 11:37 | 2-3 | 1-1 | 0-0 | 1 | 0 | 1 | 1 | 0 | 5 | 1 | 1 | 0 | 0 | 0 | 13 | - | |
| Tatyana Wyatt | | 11:36 | 0-0 | 0-0 | 3-4 | 0 | 0 | 0 | 2 | 2 | 3 | 0 | 0 | 0 | 0 | 0 | 8 | | |
| Erin Toller | | 01:43 | 1-1 | 0-0 | 0-0 | 0 | 0 | 0 | 1 | 0 | 2 | 0 | 0 | 0 | 0 | 0 | 3 | G | |
| 1 | | • | • | | | 0 | 3 | 3 | | | 0 | | 0 | | | | | Г | |
| 8 | | | 33-64 | 11-26 | 11-15 | 11 | 23 | 34 | 17 | 16 | 88 | 23 | 11 | 10 | 3 | 1 | 34 | 1 | ì |
| | KeKe McKroney Dre'Una Edwards Blair Green Rhyne Howard Chasiky Patterson Olivia Owens Robyn Benton Treasure Hunt Nya'h Leveretter Kameron Roach Tatyana Wyatt Erin Toller 3 | KeKe McKinney F DreUra Edwards F Bistr Green G Bistr Green G Bithyne Howard C Chasky Patterson G Olivia Owens Robyn Bention Treasure Hunt Nya's Leveretter Kameron Roach Tatyana Wyatt Enin Toller | Karko McKreney F 24-42 (20 multiple Communication of the Communication o | Name Min u.x Kerke McKinney F 24-22 27-7 To Fru Graciante F 20-20 7-9 Bistr Green G 18-59 35-7 Bistr Green G 18-59 35-7 Bistr Green G 22-29 6-10 Okvis Owers G 22-29 6-10 Okvis Owers H2-23 12-2 Hotput Beston 14-53 13-7 Treasure Hunt Hyph Leverette 05-50 13-1 Kameron Rosch 11-37 23-3 Taylama Wyatt 11-28 10-2 Griff Toll 11-28 11-3 | Name | Name | Name | Name | Name Min sa sa on on extended to find led Script Script | Name | Name | Name | Mane Min Ma Ma Ma Ma Ma Ma Ma M | Name | Name Main Jak. Ma. Ma. Ma. Ma. Ma. Ma. Ma. Ma. Ma. Ma | Name | Name | Name Main 4a 4a 5a 6a 6a 6a 7a 7a 7a 7a 7 | Mane Man Mar Mar |

| AM | UK | Points from | SAM | UK | Darie | nd h | v De | rind | Sec | ring |
|-------|-------------------------|--|--|--|--|--|-------------------------------|---|--|---|
| | | Turnovers | 9 | 32 | | | | | | |
| 6:15) | 9(1 st 5:41) | Paint | 24 | 36 | - | | | | | |
| | 2 | Second Chance | 7 | 18 | SAM | 14 | 17 | 10 | 13 | 54 |
| | 0 | Fast Breaks | 4 | 21 | ш | 20 | 27 | 22 | 16 | 88 |
| 0:23 | 39:20 | Bench | 12 | 29 | UK | 23 | 21 | 23 | 13 | 00 |
| | 18:16) 16:15) | ¹ 8:16) 35 (4 th 0:55) ¹ 6:15) 9(1 st 5:41) 2 0 | ⁴ (8:16) 35 (4 ⁽⁹⁾ 0:55) Points from Turnovers Paint Second Chance Fast Breaks | ⁸ (8:16) 35 (4 th 0:55) Turnovers 9 Paint 24 2 Second Chance 7 Fast Breaks 4 | ¹ 8:16) 35 (4 th 0:55) ¹ 6:15) 9(1 st 5:41) 2 Paint 24 36 2 Second Chance 7 18 Fast Breaks 4 21 | Points from SAM UK Peris 16:15) 9 (1 st 5:54) Paint 24 36 2 Second Chance 7 18 SAM 0 SAM | Points from SAM UK Period D | 6 8:16) 35 (4*0.55) 5 (4*0.55) 9 (7*4.54 | 62:16 35 (4 th 0.55 Femins from SAM UK Period by Period Femins from SAM UK Period by Period by Period Femins from SAM UK Period by Period by Period Femins from SAM UK Period by Period b | 6 8:16) 35 (4 th 0.55) Comists from SAMI UK Period by Period Svc 3 6:15) 9(1 st 5.41) 2 1 st 2 and 3rd 4th 2 9 1 st 2 and 3rd 4th 3 st 2 and 3rd 4th 2 0 5 scond Chance 7 18 3 0 5 scond Chance 7 18 4 0 2 1 1 st 2 and 3rd 4th 4 0 2 1 1 st 2 and 3rd 4th 4 0 2 1 1 st 2 and 3rd 4th 4 0 2 1 1 st 2 and 3rd 4th 4 0 2 1 1 st 2 and 3rd 4th 4 0 2 1 1 st 2 and 3rd 4th 4 0 2 1 1 st 2 and 3rd 4th 4 0 2 1 1 st 2 and 3rd 4th 4 0 2 1 1 st 2 and 3rd 4th 4 0 3 st 2 and 3 st 3 s |

#13 KENTUCKY 75, #10 ARKANSAS 64 - FINAL

Dec. 31, 2020 • Lexington, Ky. (Memorial Coliseum)

| NC | да | | | | | | 12/31/ | 20 M | Sas a emorial | Cols | eum, | Lexin | | | | | | | | Attend | ination: dance: 1 |
|-------|-----------------|---|-------|----------|---------|-------|--------|------|------------------|------|------|-------|------|-------|------|-----|-------|----------|---------------------|---------------|----------------------|
| Arkar | sas - 64 | | Re | cord: 9- | 2 (0-1) | | | | | | | | | | | | Off | licials: | Eric Brewton, B | rian Hall, Ky | rie Galo |
| | | | | FG | 3P | FT | | | ınds | | | | AS | ΤO | ет | Blo | cks | +/- | Shoot | ing By Po | eriod |
| NO. | Name | | Min | M-A | M-A | M-A | OR | DR | TOT | PF | FD | | č | | 5 | 85 | BA | *** | 1st FG% | 7-17 | 41.2 |
| 24 | Taylah Thomas | F | 18:52 | 0-2 | 0-0 | 1-2 | 4 | 2 | 6 | 1 | 2 | 1 | 0 | 1 | 0 | 0 | 1 | -4 | 3PT% | 1-3 | 33.3 |
| 12 | Destiny Slocum | | 34:14 | 3-11 | 0-4 | 6-8 | 2 | 1 | 3 | 1 | 6 | 12 | 6 | 2 | 0 | 0 | 2 | -6 | FT% | 3-5 | 601 |
| 23 | Amber Ramirez | G | 37:17 | 4-11 | 3-8 | 0-0 | 1 | 2 | 3 | 2 | 1 | 11 | 1 | 0 | 1 | 1 | 2 | -13 | 2 nd FG% | 6-16 | 37.5 |
| 33 | Chelsea Dungee | G | 34:19 | 9-18 | 1-3 | 1-2 | 1 | 2 | 3 | 2 | 4 | 20 | 0 | 3 | 1 | 0 | 0 | -6 | 3PT% | 2-7 | 28.6 |
| 43 | Makayla Daniels | G | 26:48 | 3-12 | 1-5 | 2-3 | 0 | 1 | 1 | 2 | 2 | 9 | 0 | 2 | 2 | 0 | 3 | -4 | FT% | 2-2 | 1009 |
| 14 | Jailyn Mason | | 24:12 | 0-1 | 0-1 | 0-0 | 1 | 2 | 3 | 1 | 0 | 0 | 2 | 1 | 0 | 1 | 0 | -11 | 3rd FG% | 4-14 | 28.6 |
| 4 | Erynn Barnum | | 21:08 | 5-6 | 0-0 | 1-2 | 2 | 3 | 5 | 3 | 2 | 11 | 0 | 1 | 1 | 1 | 0 | -7 | 3PT% | 1.7 | 14.3 |
| 1 | Marquesha Davis | | 03:10 | 0-1 | 0-0 | 0-0 | 0 | 1 | 1 | 0 | 0 | 0 | 0 | 0 | 0 | 0 | 0 | -4 | FT% | 3.7 | 42.9 |
| Tear | n | | | | | | 2 | 1 | 3 | | | 0 | | 0 | | | | | 4th FG% | 7-15 | 46.7 |
| Tota | ls | | | 24-62 | 5-21 | 11-17 | 13 | 15 | 28 | 13 | 17 | 64 | 9 | 10 | 5 | 3 | 8 | -11 | 3PT% | 1.4 | 25.0 |
| | | | | | | | | | | | | Tec | hnic | al Ed | ude: | Cas | ch di | h0:49 | FT% | 3-3 | 100 |
| | | | | | | | | | | | | | | | | | | | GM FG% | 24-62 | 38.7 |
| | | | | | | | | | | | | | | | | | | | 3PT% | 5-21 | 23.89 |
| | | | | | | | | | | | | | | | | | | | FT% | 11-17 | 64.7 |
| Kentu | cky - 75 | | Re | cord: 8- | 1 (1-0) | | | | | | | | | | | | | | Dead | Ball Rebo | runds: 5. |

| | | | | FG | 3P | FT | Re | bou | inds | Fo | uls | TD | AC | TO | от | Blo | ocks | +/- | Shooti | ng By Per |
|------|--------------------|---|-------|-------|-------|------|----|-----|------|----|-----|----|----|-----|------|------|-------|-----|---------------------|------------|
| NO. | . Name | | Min | M-A | M-A | M-A | on | DR | TOT | PF | FD | | но | 10 | 31 | 85 | BA | +1* | 1st FG% | 5-14 |
| 3 | KeKe McKinney | F | 37:33 | 4-7 | 1-3 | 1-2 | 4 | 3 | 7 | 2 | 2 | 10 | 1 | 1 | 1 | 1 | 0 | 6 | 3PT% | 1-4 |
| 44 | Dre'Una Edwards | F | 14:44 | 1-5 | 0-1 | 2-2 | 0 | 6 | 6 | 3 | 1 | 4 | 1 | 4 | 0 | 0 | 0 | 7 | FT% | 0-0 |
| 5 | Blair Green | G | 28:45 | 4-8 | 1-3 | 1-2 | 0 | 1 | 1 | 2 | 0 | 10 | 1 | 2 | 0 | 3 | 0 | 12 | 2 nd FG% | 9-17 |
| 10 | Rhyne Howard | G | 35:46 | 9-17 | 4-7 | 2-3 | 3 | 7 | 10 | 2 | 4 | 24 | 4 | 5 | 0 | 1 | 0 | 1 | 3PT% | 4-8 |
| 15 | Chasity Patterson | G | 20:35 | 2-3 | 0-1 | 0-0 | 0 | 2 | 2 | 2 | 1 | 4 | 4 | 1 | 2 | 0 | 0 | -5 | FT% | 2-3 |
| 1 | Robyn Benton | | 13:49 | | 3-4 | 0-0 | 2 | 2 | 4 | 4 | 1 | 9 | 1 | 0 | 0 | 0 | 1 | 11 | 3rd FG% | 6-13 |
| 13 | Jazmine Massengill | | 20:52 | 2-4 | 1-1 | 0-0 | 0 | 2 | 2 | 2 | 0 | 5 | 3 | 1 | 1 | 3 | 0 | 15 | 3PT% | 2-3 |
| 00 | Olivia Owens | | 17:26 | 4-7 | 0-0 | 1-2 | 1 | 1 | 2 | 0 | 3 | 9 | 0 | 1 | 0 | 0 | 2 | 5 | FT% | 1-2 |
| 14 | Tatyana Wyatt | | 07:20 | 0-1 | 0-0 | 0-0 | 0 | 0 | 0 | 0 | 0 | 0 | 0 | 0 | 0 | 0 | 0 | -1 | 4th FG% | 9-14 |
| 21 | Nyah Leveretter | | 03:10 | 0-0 | 0-0 | 0-0 | 0 | 0 | 0 | 0 | 0 | 0 | 0 | 0 | 0 | 0 | 0 | 4 | 3PT% | 3-5 |
| Tear | n | | | | | | 2 | 1 | 3 | | | 0 | | 1 | | | | | FT% | 46 |
| Tota | ils | | | 29-58 | 10-20 | 7-11 | 12 | 25 | 37 | 17 | 12 | 75 | 15 | 16 | 4 | 8 | 3 | 11 | GM FG% | 29-58 |
| | | | | | | | | | | | | | Te | chn | ical | Foul | ls::N | ONE | 3PT% | 10-20 |
| | | | | | | | | | | | | | | | | | | | FT% | 7-11 |
| | | | | | | | | | | | | | | | | | | | Done | Dall Dahou |

| | ARK | UK | Points from | ARK | ши | - | | _ | | _ | _ |
|------------------|-------------------------|---------------|---------------|-----|----|-------|------|-------|------|-----|------|
| Biggest lead | 0 (45) 5 00) | 13 (4th 0:10) | | | | Perio | id b | ıy Pe | riod | So | ring |
| | | | Turnovers | 21 | 13 | | 1st | 2nd | 3rd | 4th | TO: |
| Best Scoring Run | 8(1 st 5:32) | 10(4th 8:15) | Paint | 36 | 32 | | | | | | |
| Lead Changes | | 9 | Second Chance | 7 | 22 | ARK | 18 | 16 | 12 | 18 | 64 |
| Times Tied | | 7 | Fast Breaks | 12 | 6 | ПК | | 24 | 16 | ne. | 75 |
| Time with Lead | 14:30 | 19:34 | Bench | 11 | 23 | OK | ٠. | 24 | 15 | 20 | 70 |

2020-21 GAME REVIEWS

#13 KENTUCKY 92, #12 MISS. STATE 86- FINAL/OT

Jan. 3, 2021 • Starkville, Miss. (Humphrey Coliseum)

| NC | 744 | | | | | H | ent | uck | ketbal y at I mphrey 1 Wom | Miss | iss eum, | ippi | St. | | | | omo | later L | aura N | | | ration: 2:1 ance: 1,0 |
|-------|-------------------|---|-------|-----------|-------|------|-----|------|-------------------------------------|------|-------------|------|-----|------|------|-------|---------|---------|--------|---------|-----------|--------------------------|
| Centu | cky - 92 | | Re | FG | 3P | FT | I B | eho | unds | IF | vide | 1 | т | т | т | Blo | cks | | г | Shortin | na By Py | riod |
| NO. | Name | | Min | M-A | M-A | M-A | 01 | R DF | TOT | PE | FD | TP | AS | то | ST | DS. | BA | +,5- | , 11 | FG% | 5-12 | 41.7% |
| 3 | KeKe McKinney | F | 39:52 | 4-6 | 3-4 | 0.0 | 3 | - 1 | 4 | 2 | 1 | 11 | 2 | 2 | 2 | 0 | 0 | 12 | T. | 3PT% | 4-8 | 50.0% |
| 44 | Dre'Una Edwards | E | 25:10 | 1-5 | 1-3 | 4-6 | 1 | 10 | 11 | 3 | 4 | 7 | 2 | 0 | 0 | 2 | 1 | 4 | | FT% | 2-2 | 100% |
| 5 | Blair Green | G | 26:02 | 3-6 | 24 | 0.0 | 0 | 0 | 0 | 1 | 0 | 8 | 2 | 1 | 0 | 0 | 0 | -7 | 200 | FG% | 7-15 | 46.7% |
| 10 | Rhyne Howard | G | 37:29 | 10-19 | 4-6 | 9-10 | 3 | 7 | 10 | 2 | 8 | 33 | 6 | 4 | 1 | 1 | 0 | 12 | Г | SPT% | 3-7 | 42.9% |
| 15 | Chasity Patterson | G | 25:35 | 4-11 | 1-6 | 2.2 | 0 | - 1 | - 1 | 0 | 3 | 11 | 3 | 2 | 2 | 0 | 0 | -8 | 1 | FT% | 3-4 | 75% |
| 1 | Robyn Benton | | 19:54 | 3-5 | 2.3 | 2.2 | 1 | 0 | - 1 | 3 | 1 | 10 | 0 | 0 | 0 | 0 | 0 | 11 | yes | FG% | 8-14 | 57.1% |
| 13 | Jazmine Massengll | | 26:00 | 2-3 | 1-2 | 1-2 | 0 | 3 | 3 | 0 | 1 | 6 | 2 | 1 | 1 | 0 | 0 | 10 | ľ | SPT% | 1.4 | 25.0% |
| 00 | Olivia Owens | | 21:03 | 3-6 | 0.0 | 0.0 | 0 | 4 | 4 | 0 | 1 | 6 | 0 | 1 | 0 | 0 | 0 | 0 | | ET% | 4.4 | 100% |
| 21 | Nyah Leveretter | | 03:55 | 0.0 | 0.0 | 0.0 | 0 | 0 | 0 | 0 | 0 | 0 | 0 | 0 | 0 | 0 | 0 | -4 | eth | FO% | 7.14 | 50.0% |
| ear | n | | | | | • | 0 | - 1 | - 1 | Т | | 0 | | 1 | | • | | | Г | SPT% | 5-7 | 71.4% |
| Tota | b | | | 30-61 | 14-28 | 18-2 | 2 8 | 27 | 35 | 11 | 19 | 92 | 17 | 12 | 6 | 3 | 1 | 6 | | ET% | 2-3 | 66.7% |
| | | | | | | _ | | | | _ | | | T | achn | loal | Foul | e - Ali | ONE | -01 | FG% | 3.6 | 50.0% |
| | | | | | | | | | | | | | | | -Cui | · oui | | J. 1 | 1 | SPT% | 1.2 | 50.0% |
| | | | | | | | | | | | | | | | | | | | | FT% | 7-9 | 77.8% |
| | | | | | | | | | | | | | | | | | | | CM | FO% | 30.61 | 49.2% |
| | | | | | | | | | | | | | | | | | | | 1 | SPT% | 14-28 | 50.0% |
| | | | | | | | | | | | | | | | | | | | 1 | FT% | 18-22 | 81.8% |
| See | ssippi St 86 | | P. | cord: 6-2 | | | | | | | | | | | | | | | _ | Dead | Ball Rebo | unds: 2, I |
| | | | | FG | 3P | FT | Re | bou | nds | For | ıls | TP | | τo | | Blo | cks | | П | Shootii | ng By Pu | riod |
| NO. | Name | | Min | M-A | M-A | M-A | OR | DR | TOT | PF | FD | IP | AS | 10 | 81 | 03 | DA | +/- | 182 | FG% | 6-20 | 30.0% |
| 4 | Jessika Carter | F | 37:55 | 5-12 | 0.0 | 4-4 | 4 | 9 | 13 | 2 | 4 | 14 | 0 | 1 | 0 | 1 | 1 | -6 | 1 | 3PT% | 1-5 | 20.0% |
| 5 | Rickea Jackson | E | 41:29 | 10-22 | 1-3 | 2-2 | 2 | 2 | 4 | 3 | 3 | 23 | 3 | 4 | 2 | 0 | 1 | -9 | | FT% | 4.4 | 100% |
| 10 | Sidney Cooks | F | 20:04 | 1-6 | 0.3 | 0.0 | 0 | 3 | 3 | 1 | 0 | 2 | 0 | 0 | 0 | 0 | 0 | -2 | 200 | FG% | 7-17 | 41.2% |
| 0 | JaMya Mingo-Young | G | 24:15 | 4-8 | 1-3 | 3-4 | 1 | 5 | 6 | 4 | 2 | 12 | 1 | 3 | 2 | 0 | 0 | -4 | | SPT% | 3-5 | 60.0% |
| 1 | Myah Taylor | G | 42:02 | 4.5 | 1.1 | 0.0 | 4 | 2 | 3 | 2 | 4 | 9 | 3 | 2 | 0 | 0 | 0 | -6 | 1 | FT% | 0.0 | 000 |

| | UKY | MSU | Points from | IIVV | MSU | _ | | | _ | | corir | |
|------------------|--------------------------|--------------------------|---------------|------|-----|-----|----|----|----|----|-------|----|
| Biggest lead | 6 (2 nd 4:31) | 6 (4 th 7:26) | Turnovers | 15 | 15 | Pi | | | | | OT1 | |
| Best Scoring Run | 9(2 nd 4:31) | 10(3rd 1:30) | Paint | 24 | 54 | - | _ | _ | | - | | - |
| Lead Changes | 1 | 14 | Second Chance | 10 | 13 | UKY | 16 | 20 | 21 | 21 | 14 | 92 |
| Times Tied | - 1 | 10 | Fast Breaks | 14 | 16 | MSU | | 47 | 25 | 19 | | 86 |
| Time with Lead | 21:41 | 17:04 | Bench | 22 | 26 | Mau | 17 | 17 | 25 | 13 | ۰ | 00 |

13 #12 KENTUCKY 80, VANDERBILT 73- FINAL

Jan. 17, 2021 • Lexington, Ky. (Memorial Coliseum)

| | MAIL, 73 | | Do. | cord: 4- | 1 (0.2) | | Vai | nde | erbilt : ermorial ermorial er Worn | at K | ien! | Lexin | у | | | он | icials: | Felcis | Grinte | er, Luis Go | Game Ti Game Di Attend ruzalez, Ma | iration: 2 lance: 1,2 |
|------|-------------------|---|-------|----------|---------|-------|-----|-----|---|------|------|-------|----|------|------|-----|---------|--------|--------|-------------|---|--------------------------|
| | | | | FG | 3P | FT | Re | bou | ınds | Fo | uls | TD | 40 | то | от | Blo | cks | 46 | Г | Shooti | ng By P | eriod |
| NO. | Name | | Min | M-A | M-A | M-A | OR | DR | TOT | PF | FD | | AS | 10 | 31 | BS | BA | +)* | 185 | FG% | 5-15 | 33.39 |
| 5 | Yaubryon Chambers | F | 34:38 | 5-8 | 0-0 | 0-0 | 5 | 4 | 9 | 3 | 0 | 10 | 0 | 2 | 1 | 0 | 2 | -10 | | 3PT% | 0-1 | 0.0 |
| 23 | Koi Love | F | 37:47 | 10-25 | 0-2 | 12-14 | 4 | 4 | 8 | 5 | 9 | 32 | 2 | 3 | 2 | 0 | 3 | -8 | | FT% | 3-6 | 50 |
| 44 | Emily Bowman | С | 06:29 | 0-1 | 0-0 | 1-2 | 1 | 1 | 2 | 2 | 1 | 1 | 0 | 0 | 0 | 0 | 0 | -8 | 20 | FG% | 7-14 | 50.0 |
| 2 | Chelsie Hall | G | 37:04 | 7-16 | 1-2 | 9-13 | 0 | 4 | 4 | 4 | 7 | 24 | 2 | 4 | 1 | 0 | 0 | -8 | Г | 3PT% | 1-4 | 25.0 |
| 22 | Brylee Bartram | G | 35:24 | 1-5 | 1-5 | 0-0 | 0 | 3 | 3 | 0 | 0 | 3 | 1 | 2 | 1 | 0 | 1 | -3 | | FT% | 9-12 | 75 |
| 0 | Bella LaChance | | 22:24 | 0-2 | 0-2 | 0-0 | 0 | 1 | 1 | 0 | 2 | 0 | 1 | 1 | 1 | 0 | 0 | 2 | 200 | FG% | 7.15 | 46.7 |
| 25 | Kyndall Golden | | 26:14 | 1-2 | 0-0 | 1-2 | 0 | 4 | 4 | 4 | 1 | 3 | 1 | 1 | 0 | 3 | 0 | 0 | ľ | 3PT% | 1.4 | 25.0 |
| Tear | n | | | | | • | 3 | 3 | 6 | | | 0 | | 0 | | | | | | FT% | 7-7 | 100 |
| Tota | ls | | | 24-59 | 2-11 | 23-31 | 13 | 24 | 37 | 18 | 20 | 73 | 7 | 13 | 6 | 3 | 6 | -7 | 412 | FG% | 5-15 | 33.3 |
| | | | | | | | | | | | | | Т | echn | ical | Fou | ls::N | ONE | | 3PT% | 0-2 | 0.0 |
| | | | | | | | | | | | | | | | | | | | | FT% | 4-6 | 66.7 |
| | | | | | | | | | | | | | | | | | | | GI | IFG% | 24-59 | 40.7 |
| | | | | | | | | | | | | | | | | | | | 1 | 2DT% | 2.11 | 10.5 |

| Cent | acky - 80 | | Re | cord: 1 | 0-3 (3-2) | | | | | | | | | | | | | | | | | |
|------|-------------------|---|-------|---------|-----------|-------|----|-----|------|----|-----|----|----|------|------|------|------|-----|-----|--------|----------|-------|
| | | | | FG | 3P | FT | Re | bou | inds | Fo | uls | 70 | AS | | | Blo | icks | | Г | Shooti | ng By Pe | eriod |
| NO. | Name | | Min | M-A | M-A | M-A | on | DR | TOT | PF | FD | IP | AS | 10 | 51 | BS | BA | +/- | 185 | FG% | 9-18 | 50.09 |
| 3 | KeKe McKinney | F | 28:16 | 4-6 | 3-4 | 0-0 | 0 | 2 | 2 | 3 | 1 | 11 | 3 | 2 | 1 | 0 | 0 | 16 | | 3PT% | 4-7 | 57.19 |
| 00 | Olivia Owens | C | 12:04 | 1-4 | 0-0 | 1-2 | 0 | 2 | 2 | 2 | 2 | 3 | 1 | 3 | 0 | 0 | 0 | 9 | | FT% | 1-2 | 509 |
| 5 | Blair Green | G | 38:46 | 7-10 | 4-5 | 4-6 | 2 | 3 | 5 | 3 | 3 | 22 | 1 | 3 | 2 | 0 | 1 | 9 | 20 | dFG% | 5-13 | 38.59 |
| 12 | Treasure Hunt | G | 35:24 | 3-11 | 1-7 | 4-5 | 4 | 1 | 5 | 2 | 4 | 11 | 2 | 2 | 0 | 2 | 0 | 5 | | 3PT% | 2-5 | 40.09 |
| 15 | Chasity Patterson | G | 36:17 | 7-12 | 1-3 | 1-2 | 1 | 6 | 7 | 5 | 1 | 16 | 7 | 3 | 1 | 0 | 0 | 4 | | FT% | 3-6 | 509 |
| 34 | Emma King | | 09:33 | 0-1 | 0-0 | 0-0 | 0 | 1 | 1 | 2 | 0 | 0 | 1 | 1 | 0 | 0 | 0 | 3 | 300 | FG% | 8-17 | 47.19 |
| 44 | Dre'Una Edwards | | 26:17 | 6-16 | 1-2 | 4-7 | 1 | 7 | 8 | 0 | 6 | 17 | 1 | 0 | 1 | 4 | 2 | 0 | Г | 3PT% | 2-4 | 50.09 |
| 14 | Tatyana Wyatt | | 10:17 | 0-1 | 0-0 | 0-0 | 1 | 2 | 3 | 2 | 1 | 0 | 0 | 0 | 0 | 0 | 0 | -8 | | FT% | 2-4 | 509 |
| 21 | Nyah Leveretter | | 03:06 | 0-0 | 0-0 | 0-0 | 0 | 0 | 0 | 1 | 0 | 0 | 1 | 0 | 0 | 0 | 0 | -3 | 412 | FG% | 6-13 | 46.29 |
| Tea | n | | | | • | • | 1 | 2 | 3 | | | 0 | | 0 | | • | | | ľ | 3PT% | 2-5 | 40.09 |
| Tota | ıls | | | 28-61 | 10-21 | 14-22 | 10 | 26 | 36 | 20 | 18 | 80 | 17 | 14 | 5 | 6 | 3 | 7 | | FT% | 8-10 | 80% |
| | | | | | | | | | | | | | Te | chni | ical | Foul | s::N | ONE | GI | AFG% | 28-61 | 45.99 |
| | | | | | | | | | | | | | | | | | | | | 3PT% | 10-21 | 47.69 |
| | | | | | | | | | | | | | | | | | | | | FT% | 14-22 | 63.69 |

| | VANDY | UK | | | | | | | | | |
|------------------|-------------------------|---------------------------|---------------|-------|----|--------|-----|------|------|------|-----|
| | | | Points from | VANDY | UK | Period | lbw | Dari | ad S | cori | ina |
| | | 16 (2 nd 9:15) | Turnovers | 17 | 18 | | | | | | TOT |
| Best Scoring Run | 8(2 nd 0:02) | 9(4 th 2:02) | Paint | 40 | 34 | | | | | | |
| ead Changes | | 11 | Second Chance | 7 | 9 | VANDY | 13 | 24 | 22 | 14 | 73 |
| Times Tied | | 6 | Fast Breaks | 8 | 11 | UK | 23 | 15 | 20 | 22 | 80 |
| Time with Lead | 09:36 | 27:15 | Bench | 3 | 17 | UK | 23 | 15 | 20 | 22 | 80 |
| | | | | | | | | | | | |

16 #15 KENTUCKY 81, ALABAMA 68 - FINAL

Jan. 28, 2021 • Lexington, Ky. (Rupp Arena)

| VC | ZAA | | | | | (| Al ot | aba | ma a Rupp 1 Worr | t K | ent | ucky | , | | | | Offici | als: De | e Kantner, I | | Attend | ration: 1 lance: 1, |
|------|-------------------|---|-------|----------|-------|------|----------|-----|------------------------|-----|-----|------|----|------|------|------|--------|---------|--------------------|-----|---------|------------------------|
| laba | ma - 68 | | Re | cord: 12 | | | _ | | | _ | | _ | _ | _ | _ | _ | | | | | | |
| | | | l | FG | 3P | FT | | | ınds | | | TΡ | AS | то | ST | | cks | +/- | | | g By Po | |
| | Name | | Min | M-A | M-A | | | | TOT | | PD | | _ | | | B5 | BA | | 1 st FG | | 6-13 | 46.2 |
| 22 | Ariyah Copeland | F | 29:33 | 2-4 | 0-0 | 1-2 | 0 | 5 | 5 | 2 | 1 | 5 | 3 | 1 | 0 | 0 | 0 | -19 | 3P | | 3-7 | 42.9 |
| 40 | Jasmine Walker | F | 37:59 | 11-17 | 5-9 | 0-0 | 3 | 8 | 11 | 1 | 2 | 27 | 1 | 2 | 1 | 3 | 0 | -16 | FT | | 24 | 50 |
| 1 | Megan Abrams | G | | 2-7 | 0-2 | 2-4 | 0 | 0 | 0 | 1 | 3 | 6 | 0 | 0 | 0 | 0 | 1 | -18 | 2 nd FG | 56 | 4-14 | 28.6 |
| 3 | Jordan Lewis | G | | 5-15 | 4-9 | 1-2 | 0 | 2 | 2 | 1 | 1 | 15 | 7 | 2 | 2 | 0 | 2 | -11 | 3P | T% | 1-5 | 20.0 |
| 5 | Hannah Barber | G | 24:33 | 1-4 | 1-4 | 0-0 | 0 | 0 | 0 | 1 | 1 | 3 | 2 | 1 | 1 | 0 | 0 | -15 | FT | % | 2-3 | 66.7 |
| 11 | Destiny Rice | | 21:09 | 2-4 | 1-2 | 3-5 | 0 | 0 | 0 | 1 | 3 | 8 | 1 | 0 | 0 | 0 | 1 | 0 | 3rd FG | 76 | 5-15 | 33.3 |
| 12 | Allie Craig Cruce | | 10:27 | 0-2 | 0-1 | 0-0 | 0 | 3 | 3 | 2 | 1 | 0 | 0 | 1 | 1 | 0 | 0 | 6 | 3P | T%. | 1.8 | 12.5 |
| 15 | Myra Gordon | | 11:28 | 2-4 | 0-1 | 0-0 | 1 | 1 | 2 | 0 | 0 | 4 | 2 | 1 | 0 | 0 | 1 | 7 | FT | N. | 3-6 | 50 |
| 4 | Taylor Sutton | | 03:39 | 0-1 | 0-1 | 0-0 | 0 | 0 | 0 | 0 | 0 | 0 | 0 | 0 | 0 | 0 | 0 | 1 | 4th FG | | 10-16 | 62.5 |
| ear | n | | | | | | 1 | 2 | 3 | | | 0 | | 1 | | | | | 3P | | 6-9 | 66.7 |
| Tota | ls | | | 25-58 | 11-29 | 7-13 | 5 | 21 | 26 | 9 | 12 | 68 | 16 | 9 | 5 | 3 | 5 | -13 | FT | | 0.0 | 00.7 |
| - | | | | | | | | | | _ | | | т. | schr | ical | Fou | le::N | ONE | GM FG | | 25,58 | 43.1 |
| | | | | | | | | | | | | | | | | . 50 | | | 3P | | 11-29 | 37.9 |
| | | | | | | | | | | | | | | | | | | | FT | | 7-13 | 53.8 |

| | | | | FG | 3P | FT | Re | bou | ınds | Fo | uls | | AS | | ~~ | Blo | cks | | Shoot | ing By Po | eriod |
|------|-------------------|---|-------|-------|-------|-------|----|-----|------|----|-----|----|----|----|------|-----|-----|-----|---------------------|-----------|-------|
| NO. | Name | | Min | M-A | M-A | M-A | on | DR | TOT | PF | FD | IP | AS | 10 | 51 | 85 | BA | +/- | 1st FG% | 7-17 | 41.29 |
| 3 | KeKe McKinney | F | 30:59 | 2-5 | 1-1 | 2-4 | 2 | 4 | 6 | 2 | 2 | 7 | 2 | 2 | 0 | 2 | 1 | 12 | 3PT% | 3-6 | 50.09 |
| 14 | Tatyana Wyatt | F | 16:21 | 3-4 | 0-0 | 3-4 | 0 | 2 | 2 | 1 | 2 | 9 | 1 | 1 | 0 | 1 | 0 | 14 | FT% | 0.2 | 09 |
| 5 | Blair Green | G | 15:33 | 1-4 | 0-2 | 0-0 | 0 | 1 | 1 | 0 | 0 | 2 | 1 | 1 | 0 | 0 | 0 | -5 | 2 nd FG% | 9-17 | 52.99 |
| | Rhyne Howard | G | | 6-11 | 2-5 | 2-3 | 3 | 5 | 8 | 3 | 3 | 16 | 7 | 1 | 0 | 0 | 0 | 19 | 3PT% | 2.5 | 40.09 |
| 15 | Chasity Patterson | G | 22:35 | 4-6 | 2-3 | 0-0 | 0 | 2 | 2 | 1 | 0 | 10 | 1 | 0 | 1 | 0 | 0 | -2 | FT% | 2-2 | 100 |
| 1 | Robyn Benton | | 23:57 | 6-10 | 3-5 | 0-0 | 0 | 4 | 4 | 1 | 0 | 15 | 1 | 2 | 0 | 1 | 1 | 12 | 3rd FG% | 7-13 | 53.8 |
| 44 | Dre'Una Edwards | | 13:10 | 4-8 | 0-0 | 2-2 | 2 | 2 | 4 | 3 | 1 | 10 | 2 | 1 | 1 | 0 | 0 | 4 | 3PT% | 2-3 | 66.79 |
| 13 | Jazmine Massengil | | 25:45 | 2-5 | 1-1 | 2-2 | 0 | 6 | 6 | 0 | 1 | 7 | 7 | 1 | 0 | 1 | 1 | 13 | FT% | 5-7 | 71.4 |
| | Olivia Owens | | 08:49 | 1-1 | 0-0 | 0-0 | 0 | 2 | 2 | 1 | 0 | 2 | 0 | 1 | 0 | 0 | 0 | -3 | 4th FG% | 7-10 | 70.09 |
| 12 | Treasure Hunt | | 05:33 | 1-3 | 1-1 | 0-0 | 0 | 2 | 2 | 0 | 0 | 3 | 1 | 1 | 0 | 0 | 0 | 2 | 3PT% | 3-4 | 75.09 |
| 21 | Nyah Leveretter | | 02:05 | 0-0 | 0-0 | 0-0 | 0 | 0 | 0 | 0 | 0 | 0 | 0 | 0 | 0 | 0 | 0 | -1 | FT% | 4-4 | 1009 |
| Tear | n | | | | | | 0 | 0 | 0 | | | 0 | | 1 | | | | | GM FG% | 30-57 | 52.69 |
| Tota | ls | | | 30-57 | 10-18 | 11-15 | 7 | 30 | 37 | 12 | 9 | 81 | 23 | 12 | 2 | 5 | 3 | 13 | 3PT% | 10-18 | 55.69 |
| | | | | | | | | | | | | | _ | | ical | _ | | | FT% | 11-15 | 73.39 |

| Points from | ALA | UK | П | Perio | od b | y Pe | riod | Soc | ring |
|---------------|-----|----|----|-------|------|------|------|-----|------|
| Turnovers | 16 | 11 | lſ | | 1st | 2nd | 3rd | 4th | TOT |
| Paint | 26 | 28 | lt | ALA | | | | | |
| Second Chance | 8 | 3 | ľ | ALA | 17 | 11 | 14 | 26 | 68 |
| Fast Breaks | 0 | 11 | lf | UK | Ţ | ~ | ~ | | |
| Rench | 12 | 27 | ш | UK | 17 | 22 | 21 | 21 | 81 |

11 #10 KENTUCKY 60, #8 TEXAS A&M 77- FINAL

Jan. 7, 2021 • College Station, Texas (Reed Arena)

| | да | | | | | | | 07/21 | Reed A -21 Wor | rena | Colle | ge St | ston | | | Offi | date: t | Beverly I | Roberts, F | elicia C | | seph V |
|-------|-------------------|---|-------|----------|-------------|-----|----|-------|-------------------|------|-------|-------|------|-------|------|------|---------|-----------|------------|----------|-----------|--------|
| Centu | cky - 60 | | Re | FG | (2-1) 3P | FT | D. | hou | nds | Eo | uls | | | | | BI | ocks | | Sh | notic | ng By Pi | priori |
| NO. | Name | | Min | M-A | M-A | | | | | PF | | TP | AS | то | ST | BS | BA | +/- | 18t FC | | 9-16 | 56 |
| 3 | KeKe McKinney | F | 39:28 | 5-10 | 2-4 | 0-0 | 1 | 4 | 5 | 2 | 2 | 12 | 0 | 2 | 1 | 0 | 0 | -21 | 3P | T% | 2-3 | 66 |
| 44 | Dre'Una Edwards | F | 17:34 | 0-1 | 0-1 | 2-2 | 0 | 0 | 0 | 2 | 1 | 2 | 0 | 6 | 1 | 1 | 0 | -11 | FT | % | 1-1 | - 1 |
| | Blair Green | G | 19:04 | 1-2 | 0-0 | 0-0 | 0 | 1 | 1 | 2 | 0 | 2 | 2 | 1 | 0 | 0 | 1 | -6 | and FC | 294 | 5.15 | 33 |
| 10 | Rhyne Howard | G | 39:27 | 10-17 | 1-5 | 1-4 | 0 | 6 | 6 | 4 | 4 | 22 | 5 | 2 | 2 | 0 | 0 | -15 | 3P | T% | 0.4 | |
| 15 | Chasity Patterson | G | 24:13 | 4-8 | 0-2 | 0-0 | 2 | 1 | 3 | 2 | 1 | 8 | 2 | 1 | 4 | 0 | 0 | -5 | FT | % | 0.0 | - |
| 00 | Olivia Owens | | 07:22 | 0-2 | 0-0 | 0-0 | 0 | 4 | 4 | 3 | 0 | 0 | 0 | 1 | 0 | 0 | 0 | -4 | 3rd FC | 206 | 7.11 | 63 |
| 1 | Robyn Benton | | 23:03 | 2-9 | 1-3 | 1-1 | 2 | 1 | 3 | 1 | 1 | 6 | 1 | 1 | 1 | 0 | 3 | -14 | | T% | 2.4 | 50 |
| | Jazmine Massengil | | 16:52 | 2-5 | 0.2 | 0-0 | 0 | 0 | 0 | 2 | 0 | 4 | 1 | 0 | 1 | 0 | 0 | -10 | FT | | 0.2 | 56 |
| 14 | Tatyana Wyatt | | 12:57 | 2-3 | 0-0 | 0-0 | 0 | 3 | 3 | 2 | 0 | 4 | 0 | 2 | 0 | 0 | 0 | 1 | 4th FC | | 5.15 | 33 |
| Tean | n | | | | _ | | 1 | 0 | 1 | | | 0 | | 0 | | _ | | | | T% | 0.6 | |
| Tota | is | | | 26-57 | 4-17 | 4-7 | 6 | 20 | 26 | 20 | 9 | 60 | 11 | 16 | 10 | 1 | 4 | -17 | FT | | 3.4 | - 1 |
| | | | | | | | | | | - | | | | aabı | -1 | Ear | davā | IONE | GM FC | 200 | 26.57 | 45 |
| | | | | | | | | | | | | | | ecili | iica | rot | 115 | ONE | | T% | 4.17 | 23 |
| | | | | | | | | | | | | | | | | | | | FI | % | 4-7 | 57 |
| Forms | AAM - 77 | | P. | cord: 11 | 0 (2.0) | | | | | | | | | | | | | | | Dead I | Ball Rebo | ounds |
| | | | | FG | 3P | FT | F | Rehe | ounds | E | oul | | | | Т | RI | ocks | | St | ootir | na By P | eriod |
| NO. | Name | | Min | M-A | M-A | M-A | | | R TOT | | r FG | | AS | TC | S | BS | | | 18t FC | 256 | 8-18 | 44 |
| 31 | N'dea Jones | | 30:43 | 3-5 | 0-0 | 6-7 | 13 | | | | 9 | 12 | 0 | 6 | | 0 | 0 | 12 | | T%. | 1-5 | 20 |

| 23 McKinzie G | reen | 06:52 | 0-0 | 0-0 | 0-0 | 0 | 0 | 0 | 0 | 0 | 0 | 0 | 1 | 0 | 0 | 0 | 1 |
|---------------|--------------------------|------------------------|-------|-------|-------|-----|-----|-----|------|-----|------|------|-----|------|-------|------|-----|
| 24 Sahara Jon | es | 01:00 | 0-0 | 0-0 | 0-0 | 0 | 0 | 0 | 0 | 0 | 0 | 0 | 0 | 0 | 0 | 0 | -3 |
| Team | | | | | | 2 | 3 | 5 | | | 0 | | 0 | | | | |
| Totals | | | 27-56 | 5-11 | 18-19 | 9 | 26 | 35 | 9 | 20 | 77 | 14 | 14 | 6 | 4 | 1 | 17 |
| | | | | | | | | | | | | Te | chn | ical | Foul | s::N | ONE |
| | | | | | | | | | | | | | | | | | |
| | | | | | | | | | | | | | | | | | |
| | | | _ | | | | | | | | | | | | | | |
| | KEN | TAM | | oints | from | П | KEN | TAI | Al I | Des | ad I | by P | | 10- | anim. | | |
| Biggest lead | | | | | | | | | | | | | | | | | |
| | 7 (2 nd 7:11) | 17 (4 th 1: | 13) T | urnov | rers | - 1 | 17 | 24 | ш | | 140 | + 2n | 1 2 | Ask | TO | 9 | |

| | KEN | IAM | Points from | VEN | TAM | $\overline{}$ | _ | _ | _ | _ | _ |
|------------------|-------------------------|---------------------------|---------------|-----|-----|---------------|------|------|------|-----|------|
| Biggest lead | 7 (00d 7 44) | 17 (4 th 1:13) | | KEN | | Peri | od b | y Pe | riod | Scc | ring |
| 55 | | | Turnovers | 17 | 24 | | 1st | 2nd | 3rd | 4th | TOT |
| Best Scoring Run | 8(3 rd 4:31) | 14(4 th 8:38) | Paint | 22 | 28 | KEN | | | | | 60 |
| Lead Changes | 1 | 3 | Second Chance | 9 | 6 | KEN | 21 | 10 | 16 | 13 | 60 |
| Times Tied | _ | В | Fast Breaks | 4 | 4 | TAM | 10 | 12 | 20 | 24 | 77 |
| Time with Lead | 16:59 | 18:13 | Bench | 14 | 5 | IAM | 0 | 2 | 22 | ŧ | " |

#12 KENTUCKY 76, AUBURN 71- FINAL

21, 2021 • Auburn, Ala. (Auburn Arena)

| | удд cky - 76 | | Re | cord: 1: | 1.3 (4.2) | - | Ke | ntu 21 Au | etball i cky a burn Ar Wome | at A | ub Auto | um m, Al | | | | Offici | als: A | ngelica | Suffren | | Game Ti Game Di Atte arland, Di | ration: 2 rdance: 5 |
|------|-------------------|---|-------|----------|-----------|-------|----|--------------|--------------------------------------|------|------------|-------------|----|------|------|--------|--------|---------|-------------------|------|--|------------------------|
| | | | | FG | 3P | FT | | | nds | | | TP | AS | τo | ST | | cks | 4/- | | | ng By P | |
| | Name | | Min | M-A | M-A | M-A | | | | PF | FD | | | | - | 88 | BA | • • | 1 st i | | 8-12 | 66.79 |
| | KeKe McKinney | F | 25:32 | 2-5 | 1-4 | 0-0 | 2 | 6 | 8 | 4 | 1 | 5 | 1 | 1 | 0 | 1 | 0 | 0 | | BPT% | 4-7 | 57.19 |
| | Olivia Owens | С | | 2-4 | 0-0 | 1-2 | 0 | 1 | 1 | 3 | 1 | 5 | 0 | 0 | 0 | 0 | 0 | 1 | | FT% | 2-3 | 66.79 |
| | Blair Green | G | | 7-9 | 2-3 | 2-2 | 0 | 3 | 3 | 0 | 2 | 18 | 1 | 2 | 0 | 0 | 0 | -1 | 2 nd | FG% | 8-21 | 38.19 |
| | Rhyne Howard | G | | 4-8 | 3-7 | 3-4 | 3 | 2 | 5 | 3 | 3 | 14 | 4 | 2 | 2 | 1 | 0 | 12 | | 3PT% | 2-8 | 25.09 |
| | Chasity Patterson | G | | 2-8 | 1-5 | 2-2 | 1 | 2 | 3 | 0 | 2 | 7 | 5 | 2 | 4 | 0 | 1 | 3 | | FT% | 0-0 | 09 |
| | Robyn Benton | | 23:34 | 3-11 | 2-6 | 2-3 | 2 | 1 | 3 | 1 | 2 | 10 | 1 | 0 | 1 | 0 | 0 | 4 | 3rd | FG% | 7-15 | 46.79 |
| | Jazmine Massengil | | 17:20 | 1-4 | 1-3 | 0-0 | 1 | 2 | 3 | 1 | 2 | 3 | 7 | 3 | 1 | 0 | 0 | 1 | | 3PT% | 2-5 | 40.09 |
| | Dre'Una Edwards | | 19:16 | 5-6 | 0-0 | 0-2 | 0 | 5 | 5 | 2 | 1 | 10 | 1 | 2 | 1 | 0 | 0 | 3 | | FT% | 3-4 | 759 |
| 14 | Tatyana Wyatt | | 13:38 | 2-4 | 0-0 | 0-0 | 1 | 2 | 3 | 0 | 1 | 4 | 0 | 1 | 0 | 0 | 1 | 2 | 4 th | FG% | 5-11 | 45.59 |
| Tear | n | | | | | | 1 | 3 | 4 | | | 0 | | 2 | | | | | Ľ | 3PT% | 2-8 | 25.09 |
| Γota | ls | | | 28-59 | 10-28 | 10-15 | 11 | 27 | 38 | 14 | 15 | 76 | 20 | 15 | 9 | 2 | 2 | 5 | | FT% | 5-8 | 62.59 |
| | | | | | | | | | | | | | Te | chni | ical | Foul | s::N | ONE | GM | FG% | 28-59 | 47.59 |
| | | | | | | | | | | | | | | | | | | | 1 : | 3PT% | 10-28 | 35.79 |
| | | | | | | | | | | | | | | | | | | | 1 | FT% | 10-15 | 66.79 |
| ubu | m - 71 | | Re | cord: 5- | 8 (0-5) | | | | | | | | | | | | | | | Dead | Ball Reb | unds: 1, |
| | | | | | | | | oour | | | | | | | | Blo | | | | | | |

| upu | m - 71 | He | cord: 5- | 8 (0-5) | | | | | | | | | | | | | | | | |
|------|-----------------------------|-------|----------|---------|-------|----|-----|-----|----|-----|----|----|------|-------|-----|-------|-----|---------------------|------------|-----------|
| | | | FG | 3P | FT | Re | bou | nds | Fo | uls | | AS | | ~~ | Blo | icks | +/- | Shoot | ing By Po | eriod |
| NO. | Name | Min | M-A | M-A | M-A | on | DR | TOT | PF | FD | IP | AS | 10 | 51 | BS | BA | +/- | 1st FG% | 7-18 | 38.99 |
| 11 | Romi Levy F | 23:29 | 2-6 | 1-2 | 0-2 | 1 | 3 | 4 | 1 | 3 | 5 | 7 | 1 | 1 | 0 | 0 | -8 | 3PT% | 1-4 | 25.0% |
| 20 | Unique Thompson F | 28:30 | 9-14 | 0-0 | 4-4 | 6 | 4 | 10 | 4 | 4 | 22 | 2 | 1 | 1 | 2 | 0 | 4 | FT% | 2-4 | 50% |
| 3 | Annie Hughes G | 16:35 | 1-2 | 0-1 | 1-1 | 0 | 0 | 0 | 1 | 1 | 3 | 0 | 0 | 1 | 0 | 0 | -8 | 2nd FG% | 4-13 | 30.8% |
| 23 | Honesty Scott-Grayson G | 28:53 | 4-16 | 0-4 | 2-2 | 2 | 6 | 8 | 4 | 2 | 10 | 1 | 3 | 3 | 0 | 1 | 0 | 3PT% | 2-5 | 40.0% |
| 30 | Morgan Robinson-Nwagwu G | 17:54 | 1-4 | 0-1 | 2-2 | 1 | 1 | 2 | 0 | 1 | 4 | 2 | 4 | 0 | 0 | 0 | -3 | FT% | 5-6 | 83.3% |
| 2 | Sania Wells | 13:04 | 0-4 | 0-2 | 0-0 | 0 | 0 | 0 | 0 | 0 | 0 | 0 | 1 | 0 | 0 | 0 | -10 | 3rd FG% | 7-18 | 38.99 |
| 5 | Aicha Coulibaly | 16:31 | 3-4 | 0-0 | 1-2 | 2 | 2 | 4 | 2 | 1 | 7 | 1 | 1 | 0 | 0 | 0 | 3 | 3PT% FT% | 2-6 2-3 | 33.3% |
| 22 | Alaina Rice | 22:06 | 2-5 | 0-0 | 2-3 | 1 | 2 | 3 | 1 | 2 | 6 | 0 | 1 | 1 | 0 | 1 | -2 | | | |
| 14 | Jala Jordan | 11:30 | 4-9 | 3-5 | 0-0 | 0 | 1 | 1 | 1 | 0 | 11 | 0 | 0 | 0 | 0 | 0 | -9 | 4 th FG% | 9-19 | 47.49 |
| 0 | Alycia Reese | 21:28 | 1-4 | 1-4 | 0-0 | 1 | 3 | 4 | 1 | 0 | 3 | 0 | 2 | 0 | 0 | 0 | 8 | 3PT% | 0-4 | 0.0% |
| ear | n | | | _ | | 3 | 2 | 5 | | | 0 | | 0 | | | | | FT% | 3-3 | 100% |
| Tota | ls | | 27-68 | 5-19 | 12-16 | 17 | 24 | 41 | 15 | 14 | 71 | 13 | 14 | 7 | 2 | 2 | -5 | GM FG% | 27-68 | 39.79 |
| | | | | | | | | | | | | | | | | | ONE | 3PT% | 5-19 | 26.39 |
| | | | | | | | | | | | | Te | echr | iical | rou | IS::N | UNE | FT% | 12-16 | 75.09 |
| | | | | | | | | | | | | | | | | | | Dead | Ball Rebo | ounds: 1, |

| | Cats | Tigers | Points from | 0.1. | Tigers | _ | | | | | |
|------------------|---------------|-------------------------|---------------|------|--------|--------|-----|-----|-----|-----|-----|
| Biggest lead | 14 (3rd 5:41) | 2 (14 6:02) | Turnovers | Cats | | Perio | | | | | |
| Best Scoring Run | | | | 17 | 16 | | 1st | 2nd | 3rd | 4th | TOT |
| | 7(1st 2:26) | 7(3 rd 3:01) | Paint | 28 | 38 | Cats | 22 | 18 | 19 | 17 | 76 |
| Lead Changes | 8 | | Second Chance | 6 | 12 | Cats | 22 | 10 | 15 | " | 70 |
| Times Tied | 3 | | Fast Breaks | 10 | 10 | Tigers | 47 | 15 | 18 | ~ | 71 |
| Time with Lead | 36:29 | 01:52 | Bench | 27 | 27 | ligers | 17 | 15 | 18 | 21 | 71 |

#15 KENTUCKY 61, MISSOURI 55 - FINAL

| NC | 'AA | | | | | | Mi | \$\$0 21 Me | ketbal uri a morial 1 Wom | t Ke | entu | cky | | | | | | | | Game D Atter | ime: 1:00 luration: idance: 1 |
|---|---|-------------|---|---|--|---|-----------------------------|-----------------------|------------------------------------|-------------------------|-------------------------------|---------------------------|------------------------|-----------------------------|--------------------------|---|---------------------------------------|---|--|--|--|
| Missr | uri - 55 | | Re | cord: 64 | 6 (2.5) | | | | | | | | | | | Offic | dats: C | amero | n Inouye, Fel | cia Grinter, I | Luis Gonz |
| | Name | | Min | FG M-A | 3P M-A | FT M-A | | bou | | Fo | uls FD | TP | AS | то | ST | Blo | ocks | +/- | Sho | oting By F | Period 28.6 |
| 00. | Ladazhia Williams | F | 36:22 | 10-13 | 0-0 | 3-5 | 1 | 5 | 6 | 3 | 3 | 23 | 0 | 2 | 2 | 1 | 1 | -5 | 3PT | | 0.0 |
| 43 | Hayley Frank | F | 36:15 | 3-8 | 1-5 | 3-4 | 1 | 3 | 4 | 2 | 4 | 10 | 2 | 0 | 1 | 0 | 0 | 3 | FT% | 0.0 | 0 |
| 4 | Mama Dembele | G | 18:05 | 1-2 | 0-1 | 1-2 | 0 | 0 | 0 | 2 | 1 | 3 | 2 | 1 | 0 | 0 | 0 | -2 | and FG9 | 4-14 | 28.6 |
| 13 | Haley Troup | G | 25:49 | 0-6 | 0.2 | 0-0 | 0 | 3 | 3 | 5 | 1 | 0 | 2 | 3 | 0 | 0 | 1 | -6 | 3PT | 6 0-6 | 0.0 |
| 33 | Aijha Blackwell | G | 38:29 | 4-12 | 0-6 | 5-6 | 5 | 14 | 19 | 4 | 7 | 13 | 0 | 1 | 0 | 0 | 0 | -8 | FT% | 2-2 | 100 |
| 5 | Shannon Dufficy | | 07:21 | 0-1 | 0-1 | 0-0 | 0 | 0 | 0 | 0 | 0 | 0 | 0 | 0 | 0 | 0 | 0 | -8 | and FG9 | 8-12 | 66.7 |
| 1 | Lauren Hansen | | 13:08 | 0-1 | 0-1 | 0-0 | 0 | 0 | 0 | 1 | 1 | 0 | 0 | 1 | 0 | 0 | 0 | -6 | 3PT | 6 04 | 0.0 |
| 12 | Shug Dickson | | 24:31 | 2-9 | 0-2 | 2-2 | 0 | 1 | 1 | 3 | 2 | 6 | 3 | 3 | 1 | 0 | 1 | 2 | FT% | 5-6 | 83.3 |
| Tear | | | | | | | | 1 | 2 | | | 0 | | 2 | | | | | 4th FG9 | 4.12 | 33.5 |
| | n | | | | | | | | | | | | | | | | | | | | |
| | | | | 20-52 | 1-18 | 14-19 | 8 | 27 | 35 | 20 | 19 | 55 | 9 To | 13 chn | 4 ical | 1 Fou | 3 ls:N | -6 ONE | 3PT FT% GM FG% 3PT | 7-11 20-52 1-18 | 25.0 63.6 38.5 5.6 |
| Tota | is | | Re | | | | 8 | 27 | | 20 | 19 | 55 | | | | 1 Fou | _ | | 3PT FT% GM FG% 3PT FT% | 7-11 20-52 | 25.0 63.6 38.5 5.6 73.7 |
| Tota | | | Re | 20-52 cord: 13 | | | | 27 | 35 | | 19 | | Te | chn | ical | | _ | ONE | 3PT* FT% GM FG% 3PT* FT% | 7-11 20-52 1-18 14-19 | 25.0 63.6 38.5 5.6 73.7 |
| Tota | is | | Re | cord: 13 | 14 (6-3 |) | Re | bou | 35 | | | 55 TP | | | | | ls::N | | 3PT* FT% GM FG% 3PT* FT% | 7-11 20-52 5 1-18 14-19 ad Ball Reb | 25.0 63.6 38.5 5.6 73.7 sounds: |
| Tota | ds noky - 61 | F | | cord: 13 | 4 (6-3 3P | FT | Re | bou | 35 inds | Fo | uls | | Te | chn | ical | Bk | ls::N | ONE | 3PT FT% GM FG% 3PT FT% De | 5 1-4 7-11 20-52 5 1-18 14-19 ad Ball Reb oting By F | 25.0 63.6 38.5 5.6 73.7 counds: |
| Centu NO. | ds doky - 61 Name | F | Min | cord: 13 FG M-A | 3P MA | FT | Re | bou | 35 inds tot | Fo | uls ro | TP | AS | TO | st | Bk | ls:N | e/- | 3PT' FT% GM FG% 3PT' FT% De | 5 1-4 7-11 20-52 5 1-18 14-19 ad Ball Reb oting By F | 25.0 63.6 38.5 5.6 73.7 counds: Period 33.3 0.0 |
| Centu NO. | is Name KeKe McKirney Talyana Wyatt Blair Green | F | Min 19:08 | FG M-A 1-3 1-3 2-5 | 3P M-A | FT M-A 2-2 0-2 0-0 | Re on 0 | pm 1 1 | 35 ror 1 2 | Fo pr 4 | uls FD 2 2 | TP 5 2 4 | AS 0 1 0 | TO 2 0 1 | ST 0 0 | Blc 85 | ls::N | +/- -3 1 -1 | 3PT' FT% GM FG% 3PT' FT% De Sho 1 st FG% 3PT' | 7-11 20-52 16 1-18 14-19 ad Ball Ret otting By F 5-15 6 0-2 1-2 | 25.0 63.6 38.5 5.6 73.7 counds: Period 33.3 0.0 |
| Centu NO. 3 | koky - 61 Name KeKe McKinney Tatyana Wyatt | F | Min 19:08 18:28 | FG M-A 1-3 1-3 2-5 7-15 | 3P M-A 1-1 0-0 | FT M-A 2-2 0-2 0-0 7-8 | Re on 0 | on 1 | 35 10 1 2 1 10 | Fo pr 4 1 1 4 | 2 2 0 7 | TP 5 2 4 22 | AS 0 | TO 2 | ST 0 0 1 | Blc 85 0 1 0 | ls::N | +/- -3 1 | 3PT' FT% GM FG% 3PT' FT% De Sho 1 st FG% 3PT' FT% | 5 1.4 7-11 20-52 5 1-18 14-19 ad Ball Reb biting By F 5-15 6 0-2 1-2 7-17 | 25.0 63.6 38.5 5.6 73.7 counds: counds: 50 41.2 |
| NO. 3 14 5 10 15 | koky - 61 Name KeKe McKirney Talyana Wyatt Blair Green Rhyne Howard Chasity Patterson | F | Min 19:08 18:28 21:58 38:47 28:02 | FG M-A 1-3 1-3 2-5 7-15 2-9 | M-A 1-1 0-0 0-1 1-4 0-3 | FT M-A 2-2 0-2 0-0 7-8 3-4 | Re on 0 1 0 3 1 | 1 1 1 7 1 | 35 10 10 2 | Fo pr 4 1 1 4 2 | uls FD 2 2 0 7 | TP 5 2 4 22 7 | AS 0 1 0 3 1 | TO 2 0 1 3 0 | ST 0 0 1 1 0 | Bk ss 0 1 0 1 0 | ocks BA 0 0 0 0 | +/- -3 1 -1 5 | Sho In FG% | 5 1.4 7-11 20-52 5 1-18 14-19 ad Ball Ret bting By F 5-15 6 0-2 1-2 7-17 5 1-3 | 25.0 63.6 38.5 5.6 73.7 |
| NO. 3 14 5 10 15 44 | ks Name KeKe McKinney Tatyana Wyatt Blair Green Rhyne Howard Chasily Patterson Dre'Una Edwards | F G G | Min 19:08 18:28 21:58 38:47 28:02 23:38 | FG M-A 1-3 1-3 2-5 7-15 2-9 4-11 | MA 1-1 0-0 0-1 1-4 0-3 0-0 | FT MA 2-2 0-2 0-0 7-8 3-4 2-2 | Re on 0 1 0 3 1 3 | 1 1 7 1 6 | 35 rot 1 2 1 10 2 9 | Fo pr 4 1 1 4 2 1 | 2 2 0 7 3 2 | TP 5 2 4 222 7 10 | AS 0 1 0 3 1 1 | TO 2 0 1 3 0 0 0 | ST 0 0 1 1 0 0 0 | Blo 85 0 1 0 0 1 0 0 1 | bcks BA 0 0 0 0 | +/- -3 1 -1 5 16 | 3PT* FT% GM FG% 3PT* De Sho 1st FG% 3PT* FT% 2nd FG% 3PT* | 5 1.4 7-11 20-52 5 1-18 14-19 and Ball Reb biting By F 5-15 6 0-2 1-2 7-17 5 1-3 2-4 | 25.0 63.6 38.5 5.6 73.7 counds: Period 33.5 0.0 50 41.2 33.5 |
| NO. 3 14 5 10 15 | ks Name KeKe McKirney Tatyana Wyatt Blair Green Rityne Howard Chasity Patterson Dre'Una Edwards Olivia Owens | F G G | Min 19:08 18:28 21:58 38:47 28:02 23:38 08:31 | FG M-A 1-3 1-3 2-5 7-15 2-9 4-11 1-1 | MA 1-1 0-0 0-1 1-4 0-3 0-0 0-0 | FT MA 2-2 0-2 0-0 7-8 3-4 2-2 0-2 | Re on 0 1 0 3 1 3 0 | 1 1 1 7 1 6 1 | 35 rot 1 2 1 10 2 9 1 | Fo pr 4 1 1 4 2 1 3 | uls ro 2 2 0 7 3 2 3 | TP 5 2 4 22 7 10 2 | AS 0 1 0 3 1 1 0 | TO 2 0 1 3 0 0 2 | ST 0 0 1 1 0 0 0 0 | Blc 85 0 1 0 1 0 1 0 1 0 | 0 0 0 0 0 0 0 0 0 0 0 0 0 0 0 0 0 0 0 | +/3 1 -1 5 16 11 0 | 3PT* FT% GM FG% 3PT* De Sho 1st FG% 3PT* FT% 2nd FG% 3PT* FT% 3nd FG% 3PT* | 5 1.4 7-11 20-52 5 1-18 14-19 ad Ball Reb biting By F 5-15 6 0-2 1-2 7-17 6 1.3 2-4 5-13 5-13 5-26 | 25.0 63.6 38.5 5.6 73.7 Feriod 33.3 0.0 50 41.2 33.3 50 38.5 38.5 33.3 |
| NO. 3 14 5 10 15 44 00 1 | ks Name KeKe McKinney Tatlyana Wyatt Biair Green Rityne Howard Chasily Patterson Dre Una Edwards Olivia Owers Robyn Benton | F G G | Min 19:08 18:28 21:58 38:47 28:02 23:38 08:31 21:53 | FG M-A 1-3 1-3 2-5 7-15 2-9 4-11 1-1 3-9 | M-A (6-3 3P M-A 1-1 0-0 0-1 1-4 0-3 0-0 0-0 1-3 | FT M-A 2-2 0-2 0-0 7-8 3-4 2-2 0-2 0-0 | Re on 0 1 0 3 1 3 0 0 | 1 1 7 1 6 1 2 | 35 tonds tor 1 2 1 10 2 9 1 2 | Fo pr 4 1 1 4 2 1 3 1 1 | 2 2 0 7 3 2 3 0 | TP 5 2 4 22 7 10 2 7 | AS 0 1 0 3 1 1 0 1 | TO 2 0 1 3 0 0 2 2 2 | ST 0 0 1 1 0 0 0 2 | Bk ss 0 1 0 1 0 1 0 0 0 | 0 0 0 0 0 0 0 0 0 0 0 0 0 0 0 0 0 0 0 | +/- -3 1 -1 5 16 11 0 0 | SPT FT% On FG% SPT FT% Sho Sho SpT FT% 2nd FG% SPT FT% | 5 1.4 7-11 20-52 5 1-18 14-19 ad Ball Ret biting By F 5-15 6 0-2 1-2 7-17 5 1-3 2-4 5-13 | 25.0 63.6 38.5 5.6 73.7 Feriod 33.3 0.0 50 41.2 33.3 50 38.5 |
| NO. 3 14 5 10 15 44 00 1 13 | ks Name KaKe McKinney Tatyana Wyatt Biair Green Rijyne Howard Chasily Paterson Dre Uns Edwards Olvia Owers Robyn Benton | F G G | Min 19:08 18:28 21:58 38:47 28:02 23:38 08:31 | FG M-A 1-3 1-3 2-5 7-15 2-9 4-11 1-1 | MA 1-1 0-0 0-1 1-4 0-3 0-0 0-0 | FT MA 2-2 0-2 0-0 7-8 3-4 2-2 0-2 | Re on 0 1 0 3 1 3 0 0 0 0 | 1 1 1 7 1 6 1 | 35 rot 1 2 1 10 2 9 1 | Fo pr 4 1 1 4 2 1 3 | uls ro 2 2 0 7 3 2 3 | TP 5 2 4 22 7 10 2 7 2 | AS 0 1 0 3 1 1 0 | TO 2 0 1 3 0 0 2 | ST 0 0 1 1 0 0 0 0 | Blc 85 0 1 0 1 0 1 0 1 0 | 0 0 0 0 0 0 0 0 0 0 0 0 0 0 0 0 0 0 0 | +/3 1 -1 5 16 11 0 | 3PT** GM FG% 3PT** De Sho 1st FG% 3PT** FT% 2nd FG% 3PT** FT% 3rd FG% 3PT** FT% 4th FG% 4th FG% | 5 1.4 7-11 20-52 1-18 14-19 ad Ball Ret bting By F 5-15 6 0-2 1-2 7-17 6 1-3 2-4 5-13 6 2-6 2-2 5-15 | 25.0 63.6 38.5 5.6 73.7 counds: Period 33.3 5.0 5.0 5.0 5.0 5.0 5.0 5.0 5.0 5.0 5.0 |
| NO. 3 14 5 10 15 44 00 1 13 Tear | les Name KeKe McKinney Tatyana Wyatt Blair Green Filtyne Howard Chastiy Patterson Dre Una Edwards Olivia Owers Robys Berton Jazmine Massengill | F G G | Min 19:08 18:28 21:58 38:47 28:02 23:38 08:31 21:53 | FG MA 1-3 1-3 2-5 7-15 2-9 4-11 1-1 3-9 1-4 | M-A (6-3 3P M-A 1-1 0-0 0-1 1-4 0-3 0-0 0-0 1-3 0-1 | FT MA 2-2 0-2 0-0 7-8 3-4 2-2 0-2 0-0 0-0 | Re on 0 1 0 3 1 3 0 0 0 0 0 | 1 1 1 7 1 6 1 2 1 1 1 | 35 tinds to 1 2 1 10 2 9 1 2 1 1 1 | Fo pr 4 1 1 4 2 1 3 1 2 | 2 2 0 7 3 2 3 0 1 | TP 5 2 4 222 7 10 2 7 2 0 | AS 0 1 0 3 1 1 0 1 0 | TO 2 0 1 3 0 0 2 2 1 1 | ST 0 0 1 1 0 0 0 2 1 | Blc 85 0 1 0 1 0 1 0 0 0 0 | 0 0 0 0 0 0 1 | +/3 1 -1 5 16 11 0 1 | 3PT* FT% GM FG% 3PT* D6 Sho 1st FG% 3PT* FT% 2nd FG% 3PT* FT% 3nd FG% 3PT* 4st FG% 3PT* | 5 1.4 7-11 20-52 5 1-18 14-19 ad Ball Reb bting By F 5-15 6 0-2 1-2 7-17 5 1-3 2-4 5-13 6 2-6 2-7 5 1-3 2-6 5 5-15 6 0-2 1-9 1-9 1-9 1-9 1-9 1-9 1-9 1-9 | 25.0 63.6 38.5 5.6 73.7 sounds: sounds: 5.0 41.2 33.3 5.0 38.5 33.3 100 33.3 |
| NO. 3 14 5 10 15 44 00 1 | les Name KeKe McKinney Tatyana Wyatt Blair Green Filtyne Howard Chastiy Patterson Dre Una Edwards Olivia Owers Robys Berton Jazmine Massengill | F G G | Min 19:08 18:28 21:58 38:47 28:02 23:38 08:31 21:53 | FG M-A 1-3 1-3 2-5 7-15 2-9 4-11 1-1 3-9 | M-A (6-3 3P M-A 1-1 0-0 0-1 1-4 0-3 0-0 0-0 1-3 0-1 | FT MA 2-2 0-2 0-0 7-8 3-4 2-2 0-2 0-0 0-0 | Re on 0 1 0 3 1 3 0 0 0 0 | 1 1 7 1 6 1 2 | 35 tonds tor 1 2 1 10 2 9 1 2 | Fo pr 4 1 1 4 2 1 3 1 2 | 2 2 0 7 3 2 3 0 1 | TP 5 2 4 22 7 10 2 7 2 | AS 0 1 0 3 1 1 0 1 0 7 | TO 2 0 1 3 0 0 2 2 1 1 1 12 | ST 0 0 1 1 0 0 0 2 1 1 5 | Blc 85 0 1 0 1 0 0 0 0 | 0 0 0 0 0 0 1 1 1 | +/3 1 -1 5 16 11 0 0 1 | 3PT FT% GM FG% 3PT* Do Sho 1st FG% 3PT* FT% 2nd FG% 3PT* 5T% 3nd FG% 3PT* FT% 4th FG% 3PT* FT% | 5 1.4 7-11 20-52 5 1-18 14-19 ad Ball Reb bting By F 5-15 6 0-2 1-2 7-17 5 1-3 2-4 5-13 6 2-6 2-2 2-5 5-15 6 0-2 1-3 2-4 5-15 6 0-2 1-3 2-4 5-15 6 0-2 1-3 2-4 5-15 6 0-2 1-3 2-4 5-15 6 0-2 1-3 2-4 5-15 6 0-2 1-3 2-4 5-15 6 0-2 1-3 2-4 5-15 6 0-2 1-3 1-3 1-3 1-3 1-3 1-3 1-3 1-3 | 25.6 63.3 38.5 5.6 73.3 0.0 51 33.3 5.6 41.2 33.3 5.6 33.3 100 33.3 100 77 |
| NO. 3 14 5 10 15 44 00 1 13 Tear | les Name KeKe McKinney Tatyana Wyatt Blair Green Filtyne Howard Chastiy Patterson Dre Una Edwards Olivia Owers Robys Berton Jazmine Massengill | F G G | Min 19:08 18:28 21:58 38:47 28:02 23:38 08:31 21:53 | FG MA 1-3 1-3 2-5 7-15 2-9 4-11 1-1 3-9 1-4 | M-A (6-3 3P M-A 1-1 0-0 0-1 1-4 0-3 0-0 0-0 1-3 0-1 | FT MA 2-2 0-2 0-0 7-8 3-4 2-2 0-2 0-0 0-0 | Re on 0 1 0 3 1 3 0 0 0 0 0 | 1 1 1 7 1 6 1 2 1 1 1 | 35 tinds to 1 2 1 10 2 9 1 2 1 1 1 | Fo pr 4 1 1 4 2 1 3 1 2 | 2 2 0 7 3 2 3 0 1 | TP 5 2 4 222 7 10 2 7 2 0 | AS 0 1 0 3 1 1 0 1 0 7 | TO 2 0 1 3 0 0 2 2 1 1 1 12 | ST 0 0 1 1 0 0 0 2 1 1 5 | Blc 85 0 1 0 1 0 0 0 0 | 0 0 0 0 0 0 1 | +/3 1 -1 5 16 11 0 0 1 | 3PT* FT% GM FG% 3PT* D6 Sho 1st FG% 3PT* FT% 2nd FG% 3PT* FT% 3nd FG% 3PT* 4st FG% 3PT* | 5 1.4 7-11 20.52 5 1.18 14.19 ad Ball Pet 5-15 6 0.2 1.2 7-17 5 1.3 2.6 2.2 5-15 6 0.2 2.2 5-15 6 0.2 2.2 5-15 6 0.2 2.2 5-15 6 0.2 2.2 5-15 6 0.2 2.2 5-15 6 0.2 6 0.2 6 0.2 7-17 8 1.3 8 2.6 8 2.6 | 25. 63. 38. 5. 73. 0. 0. 55. 41. 33. 55. 38. 33. 10. 33. 0. 33. 0. |

12 #10 KENTUCKY 70, #5 SOUTH CAROLINA 75- FINAL

Jan. 10, 2021 • Lexington, Ky. (Memorial Coliseum)

| | | | | | | | | | | | | | | | | Offic | state: C | lina Cr | oss, Puslani Spu | rlock-Web | sh, Bil |
|--|--|---------------------------------------|---|---|--|--|---|--|--|--|---|--|---|---|---|--|--|---|---|--|-------------------------------|
| Court | Carolina - 75 | | Do. | cord: 8- | | | | | | | | | | | | | | | | | |
| 2000 | Calonia - 75 | | | FG | 3P | FT | Re | bou | nds | Fo | uls | ΤP | AS | TΩ | | Blo | cks | | Shooti | ng By P | erio |
| NO. | . Name | | Min | M-A | M-A | M-A | on | DR | TOT | PF | FD | IP | AS | 10 | 51 | BS | BA | +/- | 1st FG% | 7-15 | 4 |
| 4 | Aliyah Boston | F | 25:04 | 8-14 | 1-1 | 3-4 | 5 | 7 | 12 | 3 | 3 | 20 | 1 | 2 | 3 | 7 | 0 | 15 | 3PT% | 0-1 | |
| 5 | Victaria Saxton | F | 27:09 | 3-5 | 0-0 | 1-4 | 1 | 1 | 2 | 2 | 3 | 7 | 0 | 0 | 2 | 1 | 2 | -12 | FT% | 1-1 | |
| 1 | Zia Cooke | G | 35:40 | 2-12 | 0-1 | 3-6 | 0 | 3 | 3 | 0 | 4 | 7 | 1 | 2 | 0 | 0 | 2 | 10 | 2 nd FG% | 7-17 | 4 |
| 3 | Destanni Henderson | G | 37:41 | 8-17 | 0-0 | 6-7 | 2 | 6 | 8 | 0 | 8 | 22 | 3 | 6 | 0 | 0 | 2 | 7 | 3PT% | 1-2 | 5 |
| 12 | Brea Beal | G | 25:10 | 1-2 | 0-0 | 0-0 | 2 | 4 | 6 | 3 | 2 | 2 | 0 | 2 | 0 | 0 | 0 | 22 | FT% | 24 | |
| 15 | Laeticia Amihere | | 23:30 | 5-9 | 0-1 | 0-0 | 2 | 2 | 4 | 0 | 0 | 10 | 1 | 3 | 1 | 0 | 0 | 4 | and FG% | 10-20 | 5 |
| 24 | LeLe Grissett | | 19:04 | 2-3 | 0-0 | 0-0 | 2 | 1 | 3 | 2 | 0 | 4 | 0 | 3 | 0 | 2 | 1 | -14 | 3PT% | 1-1 | 10 |
| 11 | Destiny Littleton | | 01:06 | 0-0 | 0-0 | 0-0 | 0 | 0 | 0 | 1 | 0 | 0 | 0 | 0 | 0 | 0 | 0 | -2 | FT% | 4.6 | ě |
| 2 | Eniya Russell | | 05:33 | 1-2 | 1-1 | 0-0 | 0 | 1 | 1 | 2 | 0 | 3 | 0 | 0 | 0 | 0 | 0 | -5 | 4th FG% | 6-12 | 5 |
| 0 | Olivia Thompson | | 00:03 | 0-0 | 0-0 | 0-0 | 0 | 0 | 0 | 0 | 0 | 0 | 0 | 0 | 0 | 0 | 0 | 0 | 3PT% | 0.0 | |
| Tear | n | | • | • | • | | 3 | 4 | 7 | | | 0 | | 0 | | | | | FT% | 6-10 | |
| Tota | ıls | | | 30-64 | 2-4 | 13-21 | 17 | 29 | 46 | 13 | 20 | 75 | 6 | 18 | 6 | 10 | 7 | 5 | GM FG% | 30-64 | - 4 |
| | | | | | | | | | | | | | T | echr | nical | Fou | is::N | ONE | 3PT% | 2.4 | 5 |
| | | | | | | | | | | | | | | | | | | | FT% | 13-21 | 6 |
| | | | | | | | | | | | | | | | | | | | | | |
| | | | | | | | | | | | | | | | | | | | Dead | Ball Reb | ounc |
| Kentu | acky - 70 | | Re | cord: 9 | | | _ | | | _ | | | | _ | | | | | | | |
| | | | | FG | 3P | FT | | ebou | | | ouls | ΤP | AS | то | ST | | icks | +/- | Shooti | ng By P | erio |
| NO. | Name | | Min | FG M-A | 3P M-A | FT M-A | OF | DR | тот | PF | FD | | | | | BS | BA | | Shooti 1 ⁸¹ FG% | ng By P 9-20 | erio 4 |
| NO. | Name KeKe McKinney | F | Min 30:15 | FG M-A 0-6 | 3P M-A 0-3 | FT M-A 0-0 | 2 | DR 2 | тот | 3 | FD 1 | 0 | 1 | 1 | 0 | 2 | BA | -3 | Shooti 1st FG% 3PT% | ng By P 9-20 0-3 | erio 4 |
| NO. 3 00 | Name KeKe McKinney Olivia Owens | C | Min 30:15 18:05 | FG M-A 0-6 1-5 | 3P M-A 0-3 0-1 | FT M-A 0-0 0-0 | 2 | 2 | 4 2 | 3 | 1 0 | 0 2 | 1 0 | 1 4 | 0 | 2 | 2 1 | -3 -11 | Shooti 1 st FG% 3PT% FT% | 9-20 0-3 1-1 | erio 4 |
| NO. 3 00 5 | Name KeKe McKinney Olivia Owens Blair Green | G | Min 30:15 18:05 15:19 | FG M-A 0-6 1-5 1-3 | 3P M-A 0-3 0-1 1-2 | FT M-A 0-0 0-0 0-0 | 2 1 0 | 2 1 1 | 4 2 1 | 3 3 1 | 1 0 0 | 0 2 3 | 1 0 1 | 1 4 0 | 0 1 0 | 2 1 0 | 2 1 0 | -3 -11 -13 | Shooti 1 st FG% 3PT% FT% 2 nd FG% | 9-20 0-3 1-1 8-18 | Perio |
| NO. 3 00 5 | Name KeKe McKinney Olivia Owens Blair Green Rhyne Howard | G | Min 30:15 18:05 15:19 37:37 | FG M-A 0-6 1-5 1-3 13-25 | 3P M-A 0-3 0-1 1-2 0-5 | FT M-A 0-0 0-0 0-0 6-6 | 2 1 0 3 | 2 1 1 4 | 4 2 1 7 | 3 1 2 | 1 0 0 7 | 0 2 3 32 | 1 0 1 3 | 1 4 0 1 | 0 1 0 2 | 2 1 0 1 | 2 1 0 2 | -3 -11 -13 -6 | Shooti 1 st FG% 3PT% FT% 2 nd FG% 3PT% | 9-20 0-3 1-1 8-18 1-4 | erio 4 |
| NO. 3 00 5 10 | Name KeKe McKinney Olivia Owens Blair Green Rhyne Howard Chasity Patterson | G | Min 30:15 18:05 15:19 37:37 29:12 | FG M-A 0-6 1-5 1-3 13-25 5-10 | 3P M-A 0-3 0-1 1-2 0-5 2-4 | FT M-A 0-0 0-0 0-0 6-6 0-0 | 2 1 0 3 | 2 1 1 4 1 | 4 2 1 7 2 | 3 3 1 2 3 | 1 0 0 7 0 | 0 2 3 32 12 | 1 0 1 3 4 | 1 4 0 1 0 | 0 1 0 2 2 | 2 1 0 1 | 2 1 0 2 | -3 -11 -13 -6 -8 | Shooti 1 st FG% 3PT% FT% 2 nd FG% 3PT% FT% | 9-20 0-3 1-1 8-18 1-4 5-6 | erio 4 |
| NO. 3 00 5 10 15 | Name KeKe McKinney Olivia Owens Blair Green Rhyne Howard Chasity Patterson Robyn Benton | G | Min 30:15 18:05 15:19 37:37 29:12 21:57 | FG M-A 0-6 1-5 1-3 13-25 5-10 1-9 | 3P M-A 0-3 0-1 1-2 0-5 2-4 0-4 | 6-6 0-0 3-4 | 2 1 0 3 1 | 2 1 1 4 1 | 4 2 1 7 2 2 | 3 3 1 2 3 3 | 1 0 0 7 0 4 | 0 2 3 32 12 5 | 1 0 1 3 4 | 1 4 0 1 0 3 | 0 1 0 2 2 5 | 2 1 0 1 1 1 | 2 1 0 2 1 4 | -3 -11 -13 -6 -8 13 | Shooti 1 ^{at} FG% 3PT% FT% 2 nd FG% 3PT% FT% 3 rd FG% | 9-20 0-3 1-1 8-18 1-4 5-6 6-14 | erio 4 4 2 8 |
| NO. 3 00 5 10 15 1 | Name KeKe McKinney Olivia Owens Blair Green Rhyne Howard Chasily Patterson Robyn Benton Jazmine Massengil | G | Min 30:15 18:05 15:19 37:37 29:12 21:57 19:53 | FG M-A 0-6 1-5 1-3 13-25 5-10 1-9 2-3 | 3P M-A 0-3 0-1 1-2 0-5 2-4 0-4 0-0 | FT M-A 0-0 0-0 0-0 6-6 0-0 3-4 0-0 | 2 1 0 3 1 1 | 2 1 1 4 1 1 | 4 2 1 7 2 2 1 | 3 1 2 3 3 2 | 1 0 0 7 0 4 0 | 0 2 3 32 12 5 4 | 1 0 1 3 4 1 0 | 1 4 0 1 0 3 1 | 0 1 0 2 2 5 | 2 1 0 1 1 1 | 2 1 0 2 1 4 0 | -3 -11 -13 -6 -8 13 4 | Shooti 1** FG% 3PT% FT% 2nd FG% 3PT% FT% 3rd FG% 3PT% | 9-20 0-3 1-1 8-18 1-4 5-6 6-14 0-4 | Perio 4 4 2 8 |
| NO. 3 00 5 10 15 1 13 44 | Name KeKe McKinney Olivis Owens Blair Green Blyne Howard Chasity Patterson Robyn Benton Jazmine Massengill Dre'Una Edwards | G | Min 30:15 18:05 15:19 37:37 29:12 21:57 19:53 20:47 | FG M-A 0-6 1-5 1-3 13-25 5-10 1-9 2-3 5-13 | 3P M-A 0-3 0-1 1-2 0-5 2-4 0-4 0-0 0-1 | FT M-A 0-0 0-0 0-0 6-6 0-0 3-4 0-0 2-2 | 2 1 0 3 1 1 0 4 | 2 1 1 4 1 1 1 3 | 4 2 1 7 2 2 1 7 | 3 3 1 2 3 3 2 2 | 1 0 0 7 0 4 0 | 0 2 3 32 12 5 4 | 1 0 1 3 4 1 0 | 1 4 0 1 0 3 1 3 | 0 1 0 2 2 5 2 | 2 1 0 1 1 1 1 0 | 2 1 0 2 1 4 0 | -3 -11 -13 -6 -8 13 4 -7 | Shooti 1*f FG% 3PT% FT% 2nd FG% 3PT% FT% 3rd FG% 3PT% FT% | 9-20 0-3 1-1 8-18 1-4 5-6 6-14 | Perio 4 4 2 8 |
| NO. 3 00 5 10 15 1 13 44 21 | Name KeKe McKinney Ofivia Owens Blair Green Rhyne Howard Chasity Patterson Robyn Benton Jazmine Massengill Dre'Una Edwards Nyah Leveretter | G | Min 30:15 18:05 15:19 37:37 29:12 21:57 19:53 20:47 05:06 | FG M-A 0-6 1-5 1-3 13-25 5-10 1-9 2-3 5-13 0-0 | 3P M-A 0-3 0-1 1-2 0-5 2-4 0-4 0-0 0-1 0-0 | FT M-A 0-0 0-0 0-0 6-6 0-0 3-4 0-0 2-2 0-0 | 2 1 0 3 1 1 0 4 | 2 1 1 4 1 1 1 3 | 4 2 1 7 2 2 1 7 1 7 | 3 3 1 2 3 3 2 2 0 | 1 0 0 7 0 4 0 1 | 0 2 3 32 12 5 4 12 0 | 1 0 1 3 4 1 0 0 | 1 4 0 1 0 3 1 3 0 | 0 1 0 2 2 5 2 0 0 | 2 1 0 1 1 1 1 0 0 | 2 1 0 2 1 4 0 0 | -3 -11 -13 -6 -8 13 4 -7 6 | Shooti 1** FG% 3PT% FT% 2nd FG% 3PT% FT% 3rd FG% 3PT% | 9-20 0-3 1-1 8-18 1-4 5-6 6-14 0-4 | 4 2 8 |
| NO. 3 00 5 10 15 1 13 44 21 | Name Keke McKinney Olivia Owens Blair Green Rhyne Howard Chasity Patterson Robyn Benton Jazmine Massengill Dre'Una Edwards Nyah Leveretter Tatyana Wyatt | G | Min 30:15 18:05 15:19 37:37 29:12 21:57 19:53 20:47 | FG M-A 0-6 1-5 1-3 13-25 5-10 1-9 2-3 5-13 | 3P M-A 0-3 0-1 1-2 0-5 2-4 0-4 0-0 0-1 | FT M-A 0-0 0-0 0-0 6-6 0-0 3-4 0-0 2-2 | 2 1 0 3 1 1 0 4 0 | 2 1 1 4 1 1 1 3 1 | 7 2 2 1 7 7 1 0 | 3 3 1 2 3 3 2 2 | 1 0 0 7 0 4 0 | 0 2 3 32 12 5 4 12 0 | 1 0 1 3 4 1 0 | 1 4 0 1 0 3 1 3 0 | 0 1 0 2 2 5 2 | 2 1 0 1 1 1 1 0 | 2 1 0 2 1 4 0 | -3 -11 -13 -6 -8 13 4 -7 | Shoots 1st FG% 3PT% FT% 2nd FG% 3PT% FT% 3rd FG% 3PT% FF% 4th FG% 3PT% | 9-20 0-3 1-1 8-18 1-4 5-6 6-14 0-4 3-3 5-22 2-9 | 4 4 2 8 4 4 2 2 2 2 2 |
| NO. 3 00 5 10 15 1 13 44 21 14 Tear | Name Keke McKinney Olivia Owens Blair Green Rhyne Howard Chasily Patterson Robyn Benton Jazmine Massengill Dre'Una Edwards Nyah Leveretter Tatyana Wyatt | G | Min 30:15 18:05 15:19 37:37 29:12 21:57 19:53 20:47 05:06 | FG M-A 0-6 1-5 1-3 13-25 5-10 1-9 2-3 5-13 0-0 0-0 | 3P M-A 0-3 0-1 1-2 0-5 2-4 0-4 0-0 0-1 0-0 | FT M-A 0-0 0-0 0-0 6-6 0-0 3-4 0-0 2-2 0-0 | 2 1 0 3 1 1 0 4 0 0 | 2 1 1 4 1 1 1 3 1 0 | 7 1 0 4 | 3 3 1 2 3 3 2 2 0 1 | 1 0 0 7 0 4 0 1 0 | 0 2 3 32 12 5 4 12 0 | 1 0 1 3 4 1 0 0 0 | 1 4 0 1 0 3 1 3 0 0 | 0 1 0 2 2 5 2 0 0 | 2 1 0 1 1 1 1 0 0 | 2 1 0 2 1 4 0 0 0 | -3 -11 -13 -6 -8 13 4 -7 6 0 | Shoots 1 st FG% 3PT% FT% 2 nd FG% 3PT% FT% 3 rd FG% 3PT% FT% | 9-20 0-3 1-1 8-18 1-4 5-6 6-14 0-4 3-3 5-22 | 4 4 2 8 4 4 2 2 2 2 2 |
| NO. 3 00 5 10 15 1 13 44 21 | Name Keke McKinney Olivia Owens Blair Green Rhyne Howard Chasily Patterson Robyn Benton Jazmine Massengill Dre'Una Edwards Nyah Leveretter Tatyana Wyatt | G | Min 30:15 18:05 15:19 37:37 29:12 21:57 19:53 20:47 05:06 | FG M-A 0-6 1-5 1-3 13-25 5-10 1-9 2-3 5-13 0-0 0-0 | 3P M-A 0-3 0-1 1-2 0-5 2-4 0-4 0-0 0-1 0-0 | FT M-A 0-0 0-0 0-0 6-6 0-0 3-4 0-0 2-2 0-0 | 2 1 0 3 1 1 0 4 0 0 | 2 1 1 4 1 1 1 3 1 0 | 7 2 2 1 7 7 1 0 | 3 3 1 2 3 3 2 2 0 | 1 0 0 7 0 4 0 1 0 | 0 2 3 32 12 5 4 12 0 | 1 0 1 3 4 1 0 0 0 | 1 4 0 1 0 3 1 3 0 0 0 | 0 1 0 2 2 5 2 0 0 | 85 2 1 0 1 1 1 1 0 0 0 | 8A 2 1 0 2 1 4 0 0 0 0 | -3 -11 -13 -6 -8 13 4 -7 6 0 | Shools 1st FG% 3PT% FT% 2nd FG% 3PT% FT% 3rd FG% 3PT% FT% 4th FG% GM FG% | ng By P 9-20 0-3 1-1 8-18 1-4 5-6 6-14 0-4 3-3 5-22 2-9 2-2 28-74 | 4 2 8 4 4 2 2 2 3 3 |
| NO. 3 00 5 10 15 1 13 44 21 14 Tear | Name Keke McKinney Olivia Owens Blair Green Rhyne Howard Chasily Patterson Robyn Benton Jazmine Massengill Dre'Una Edwards Nyah Leveretter Tatyana Wyatt | G | Min 30:15 18:05 15:19 37:37 29:12 21:57 19:53 20:47 05:06 | FG M-A 0-6 1-5 1-3 13-25 5-10 1-9 2-3 5-13 0-0 0-0 | 3P M-A 0-3 0-1 1-2 0-5 2-4 0-4 0-0 0-1 0-0 | FT M-A 0-0 0-0 0-0 6-6 0-0 3-4 0-0 2-2 0-0 | 2 1 0 3 1 1 0 4 0 0 | 2 1 1 4 1 1 1 3 1 0 | 7 1 0 4 | 3 3 1 2 3 3 2 2 0 1 | 1 0 0 7 0 4 0 1 0 | 0 2 3 32 12 5 4 12 0 | 1 0 1 3 4 1 0 0 0 | 1 4 0 1 0 3 1 3 0 0 0 | 0 1 0 2 2 5 2 0 0 | 85 2 1 0 1 1 1 1 0 0 0 | 8A 2 1 0 2 1 4 0 0 0 0 | -3 -11 -13 -6 -8 13 4 -7 6 0 | 5hooli 1 st FG% 3PT% FT% 2 ^{sd} FG% 3PT% FT% 4 th FG% 3PT% FT% GM FG% 3PT% 5T% | 9-20 0-3 1-1 8-18 1-4 5-6 6-14 0-4 3-3 5-22 2-9 2-2 28-74 3-20 | 4 2 2 2 2 3 1 1 |
| NO. 3 00 5 10 15 1 13 44 21 14 Tear | Name Keke McKinney Olivia Owens Blair Green Rhyne Howard Chasily Patterson Robyn Benton Jazmine Massengill Dre'Una Edwards Nyah Leveretter Tatyana Wyatt | G | Min 30:15 18:05 15:19 37:37 29:12 21:57 19:53 20:47 05:06 | FG M-A 0-6 1-5 1-3 13-25 5-10 1-9 2-3 5-13 0-0 0-0 | 3P M-A 0-3 0-1 1-2 0-5 2-4 0-4 0-0 0-1 0-0 | FT M-A 0-0 0-0 0-0 6-6 0-0 3-4 0-0 2-2 0-0 | 2 1 0 3 1 1 0 4 0 0 | 2 1 1 4 1 1 1 3 1 0 | 7 1 0 4 | 3 3 1 2 3 3 2 2 0 1 | 1 0 0 7 0 4 0 1 0 | 0 2 3 32 12 5 4 12 0 | 1 0 1 3 4 1 0 0 0 | 1 4 0 1 0 3 1 3 0 0 0 | 0 1 0 2 2 5 2 0 0 | 85 2 1 0 1 1 1 1 0 0 0 | 8A 2 1 0 2 1 4 0 0 0 0 | -3 -11 -13 -6 -8 13 4 -7 6 0 | Shooling 1st FG% 3PT% FT% 2st FG% 3PT% FF% 3st FG% 3PT% FF% 4st FG% 3PT% FF% GM FG% 3PT% FT% FF% FF% FF% FF% FF% FF% FF% FF% F | 9-20 0-3 1-1 8-18 1-4 5-6 6-14 0-4 3-3 5-22 2-9 2-2 28-74 3-20 11-12 | 4 4 2 2 8 4 4 2 2 2 2 3 3 1 9 |
| NO. 3 00 5 10 15 1 13 44 21 14 Tear | Name Kelke McKinney Glivia Owens Blair Green Bilyme Howard Chastily Patterson Robyn Bertion Jazmine Massengill Dre'Una Edwards Nyah Leveretter Tatyana Wyatt | G | Min 30:15 18:05 15:19 37:37 29:12 21:57 19:53 20:47 05:06 01:49 | FG M-A 0-6 1-5 1-3 13-25 5-10 1-9 2-3 5-13 0-0 0-0 | 3P M-A 0-3 0-1 1-2 0-5 2-4 0-4 0-0 0-1 0-0 | FT M-A 0-0 0-0 0-0 6-6 0-0 3-4 0-0 2-2 0-0 | 2 1 0 3 1 1 0 4 0 0 | 2 1 1 4 1 1 1 3 1 0 | 7 1 0 4 | 3 3 1 2 3 3 2 2 0 1 | 1 0 0 7 0 4 0 1 0 | 0 2 3 32 12 5 4 12 0 | 1 0 1 3 4 1 0 0 0 | 1 4 0 1 0 3 1 3 0 0 0 | 0 1 0 2 2 5 2 0 0 | 85 2 1 0 1 1 1 1 0 0 0 | 8A 2 1 0 2 1 4 0 0 0 0 | -3 -11 -13 -6 -8 13 4 -7 6 0 | Shooling 1st FG% 3PT% FT% 2st FG% 3PT% FF% 3st FG% 3PT% FF% 4st FG% 3PT% FF% GM FG% 3PT% FT% FF% FF% FF% FF% FF% FF% FF% FF% F | 9-20 0-3 1-1 8-18 1-4 5-6 6-14 0-4 3-3 5-22 2-9 2-2 28-74 3-20 | 4 4 2 2 8 4 4 2 2 2 2 3 3 1 9 |
| NO. 3 00 5 10 15 1 13 44 21 14 Tear Tota | Name Kerke McKinney Olivia Owens Bair Green Biltyres Howard Chastiy Paterson Robyn Benton Jazmine Massengil Dre'Una Edwards Dre'Una Edwards Nyah Leveretter Tatyana Wyatt n | G G G | Min 30:15 18:05 15:19 37:37 29:12 21:57 19:53 20:47 05:06 01:49 | FG M-A 0-6 1-5 1-3 13-25 5-10 1-9 2-3 5-13 0-0 0-0 | 3P M-A 0-3 0-1 1-2 0-5 2-4 0-4 0-0 0-1 0-0 0-0 | FT M-A 0-0 0-0 0-0 6-6 0-0 3-4 0-0 2-2 0-0 0-0 11-12 | 2 1 0 3 1 1 0 4 0 0 3 1 1 1 0 1 1 1 1 1 1 1 1 1 1 1 1 1 | 2 1 1 4 1 1 1 1 3 1 0 | TOT 4 2 1 7 2 2 1 7 1 0 4 31 | 3 3 1 2 3 3 2 2 0 1 | 1 0 0 7 0 4 0 1 0 0 0 1 13 | 0 2 3 32 12 5 4 12 0 0 70 | 1 0 1 3 4 1 0 0 0 0 To | 1 4 0 1 0 3 1 3 0 0 0 13 echr | 0 1 0 2 2 5 2 0 0 0 | 2 1 0 1 1 1 1 0 0 0 | 2 1 0 2 1 4 0 0 0 0 0 1 1 1 1 1 1 1 1 1 1 1 1 1 | -3 -11 -13 -6 -8 13 4 -7 6 0 | Shooling 1st FG% 3PT% FT% 2st FG% 3PT% FF% 3st FG% 3PT% FF% 4st FG% 3PT% FF% GM FG% 3PT% FT% FF% FF% FF% FF% FF% FF% FF% FF% F | 9-20 0-3 1-1 8-18 1-4 5-6 6-14 0-4 3-3 5-22 2-9 2-2 28-74 3-20 11-12 | 4 4 2 2 8 4 4 2 2 2 2 3 3 1 9 |
| NO. 3 00 5 10 15 1 13 44 21 14 Tear Tota | Name Kekfe McKinney Glivia Owens Blair Green Bityme Howard Chastily Patterson Robyn Bertion Jazmine Massengill Dre'Una Edwards Nyah Leveretter Tatyana Wyatt | G G G | Min 30:15 18:05 15:19 37:37 29:12 21:57 19:53 20:47 05:06 01:49 | FG M-A 0-6 1-5 1-3 13-25 5-10 1-9 2-3 5-13 0-0 0-0 | 3P M-A 0-3 0-1 1-2 0-5 2-4 0-4 0-0 0-1 0-0 | FT M-A 0-0 0-0 0-0 6-6 0-0 3-4 0-0 2-2 0-0 0-0 111-12 | 2 1 0 3 1 1 1 0 4 0 0 3 3 1 1 1 1 0 1 1 1 1 1 1 1 1 1 1 1 | 2 1 1 4 1 1 1 3 1 0 | TOT 4 2 1 7 7 2 2 1 7 7 1 0 4 31 | 3 3 1 2 3 3 2 2 0 1 | 1 0 0 7 0 4 0 1 0 0 0 1 13 | 0 2 3 32 12 5 4 12 0 0 70 | 1 0 1 3 4 1 0 0 0 0 To | 1 4 0 1 0 3 1 3 0 0 0 13 echr | 0 1 0 2 2 5 2 5 2 0 0 | 2 1 0 1 1 1 1 0 0 0 7 | 2 1 0 2 1 4 0 0 0 0 0 1 1 1 1 1 1 1 1 1 1 1 1 1 | -3 -11 -13 -6 -8 13 4 -7 6 0 | Shooling 1st FG% 3PT% FT% 2st FG% 3PT% FF% 3st FG% 3PT% FF% 4st FG% 3PT% FF% GM FG% 3PT% FT% FF% FF% FF% FF% FF% FF% FF% FF% F | 9-20 0-3 1-1 8-18 1-4 5-6 6-14 0-4 3-3 5-22 2-9 2-2 28-74 3-20 11-12 | 4 4 2 2 8 4 4 2 2 2 2 3 3 1 9 |
| NO. 3 00 5 10 15 1 13 44 21 14 Tear Tota | Name KaKa McKinney Olivia Owens Blair Green Blair Green Blair Green Blyne Howard Chasily Patterson Jazmine Massengil Der Ulas Edward Nyah Leverette Tatyana Wyatt USC jest lead § (4 th 42 gest lead § (4 th 42 | C G G G G | Min 30:15 18:05 15:19 37:37 29:12 21:57 19:53 20:47 05:06 01:49 | FG M-A 0-6 1-5 1-3 13-25 5-10 1-9 2-3 5-13 0-0 0-0 | 3P M-A 0-3 0-1 1-2 0-5 2-4 0-4 0-0 0-1 0-0 0-0 | FT M-A 0-0 0-0 0-0 6-6 0-0 3-4 0-0 2-2 0-0 0-0 111-12 | 0F 2 1 0 3 1 1 1 0 4 0 0 3 3 1 1 1 1 1 1 1 1 1 1 1 1 1 1 1 1 | 2 1 1 4 1 1 1 1 3 1 0 1 1 16 | TOT 4 2 1 7 2 2 1 7 7 1 0 4 31 UK 22 | 3 3 1 2 3 3 2 2 0 1 | 1 0 0 7 0 4 0 0 1 1 0 0 Peri | 0 2 3 32 12 5 4 12 0 0 0 70 | 1 0 1 3 4 1 0 0 0 0 To | 1 4 0 1 1 0 3 1 3 0 0 0 13 echr | 0 1 0 2 2 5 2 5 2 0 0 | 2 1 0 1 1 1 1 1 0 0 0 7 | 2 1 0 2 1 4 0 0 0 0 0 1 1 1 1 1 1 1 1 1 1 1 1 1 | -3 -11 -13 -6 -8 13 4 -7 6 0 | Shooling 1st FG% 3PT% FT% 2st FG% 3PT% FF% 3st FG% 3PT% FF% 4st FG% 3PT% FF% GM FG% 3PT% FT% FF% FF% FF% FF% FF% FF% FF% FF% F | 9-20 0-3 1-1 8-18 1-4 5-6 6-14 0-4 3-3 5-22 2-9 2-2 28-74 3-20 11-12 | 4 4 2 2 8 4 4 2 2 2 2 3 3 1 9 |
| NO. 3 00 5 10 15 1 13 44 21 14 Tear Tota | Name Kefa McKinney Olivia Owens Blair Green Rityne Howard Chasity Patterson Jazmine Massengil Dre Una Edwards Nyah Leveretter Tatyana Wyatt te USC yest lead 9 (4 ⁿ 4.2 Scoring Run 9(5 ⁿ 4.2 | G G G G G G G G G G G G G G G G G G G | Min 30:15 18:05 15:19 37:37 29:12 21:57 19:53 20:47 05:06 01:49 | FG MA 0-6 1-5 1-3 13-25 5-10 1-9 2-3 5-13 0-0 0-0 28-74 | 3P M-A 0-3 0-1 1-2 0-5 2-4 0-0 0-1 0-0 0-0 3-20 3-20 | FT M-A 0-0 0-0 0-0 0-0 6-6 0-0 3-4 0-0 0-0 0-0 11-12 | 07 2 1 0 3 1 1 1 0 4 0 0 3 3 1 1 1 1 0 1 1 1 1 1 1 1 1 1 1 1 | 2 1 1 4 1 1 1 1 3 1 0 1 1 6 16 | 1 7 2 2 1 7 7 1 0 4 31 UK 22 34 | 3 3 1 2 3 3 2 2 0 1 | 1 0 0 7 0 4 0 1 0 0 0 1 13 | 0 2 3 32 12 5 4 12 0 0 70 | 1 0 1 3 4 1 0 0 0 0 To | 1 4 0 1 0 3 1 3 0 0 0 13 echr | 0 1 0 2 2 5 2 5 2 0 0 | 2 1 0 1 1 1 1 0 0 0 7 | 2 1 0 2 1 4 0 0 0 0 0 1 1 1 1 1 1 1 1 1 1 1 1 1 | -3 -11 -13 -6 -8 13 4 -7 6 0 | Shooling 1st FG% 3PT% FT% 2st FG% 3PT% FF% 3st FG% 3PT% FF% 4st FG% 3PT% FF% GM FG% 3PT% FT% FF% FF% FF% FF% FF% FF% FF% FF% F | 9-20 0-3 1-1 8-18 1-4 5-6 6-14 0-4 3-3 5-22 2-9 2-2 28-74 3-20 11-12 | 4 4 2 2 8 4 4 2 2 2 2 3 3 1 9 |
| NO. 3 00 5 10 15 1 13 44 21 14 Tear Tota | Name KaKa McKinney Olivia Owens Blair Green Blair Green Blair Green Blyne Howard Chasily Patterson Jazmine Massengil Der Ulas Edward Nyah Leverette Tatyana Wyatt USC jest lead § (4 th 42 gest lead § (4 th 42 | C G G G G | Min 30:15 18:05 15:19 37:37 29:12 21:57 19:53 20:47 05:06 01:49 | FG M-A 0-6 1-5 1-3 13-25 5-10 1-9 2-3 5-13 0-0 0-0 28-74 | 3P M-A 0-3 0-1 1-2 0-5 2-4 0-4 0-0 0-0 0-0 0-0 0-0 0-0 0-0 0-0 0 | FT M-A 0-0 0-0 0-0 6-6 0-0 3-4 0-0 2-2 0-0 0-0 111-12 | 07 2 1 0 3 1 1 1 0 4 0 0 3 3 1 1 1 1 0 1 1 1 1 1 1 1 1 1 1 1 | 2 1 1 4 1 1 1 1 3 1 0 1 1 16 | TOT 4 2 1 7 2 2 1 7 7 1 0 4 31 UK 22 | 3 3 1 2 3 3 2 2 0 1 | 1 0 0 7 0 4 0 0 1 1 0 0 Peri | 0 2 3 32 12 5 4 12 0 0 0 70 | 1 0 1 3 4 1 0 0 0 0 To | 1 4 0 1 1 0 3 1 3 0 0 0 13 echr | 0 1 0 2 2 5 2 0 0 0 0 | 2 1 0 1 1 1 1 1 0 0 0 7 | 2 1 0 2 1 4 0 0 0 0 0 1 1 1 1 1 1 1 1 1 1 1 1 1 | -3 -11 -13 -6 -8 13 4 -7 6 0 | Shooling 1st FG% 3PT% FT% 2st FG% 3PT% FF% 3st FG% 3PT% FF% 4st FG% 3PT% FF% GM FG% 3PT% FT% FF% FF% FF% FF% FF% FF% FF% FF% F | 9-20 0-3 1-1 8-18 1-4 5-6 6-14 0-4 3-3 5-22 2-9 2-2 28-74 3-20 11-12 | 4 4 2 2 8 4 4 2 2 2 2 3 3 1 9 |

#12 KENTUCKY 53, #25 TENNESSEE 70 - FINAL

| | | | | | | | | | | | | | | | • | | | | | - | |
|-------|------------------------------|---|-------|----------|---------|-------|--------------|------|----------------------------------|------|------|---------------|----|-----|------|-----|-------|----------|---------------------|-------------|--|
| NC | 'AA | | | | | 01/24 | Kei 21 Tr | ntuc | ketha ky a on-Bol 1 Wom | t Te | enne | esse Knoxy | e | nn. | | | | | | Game Da | ime: 2:02 l uration: 1: dance: 2,6 |
| Sentu | oky - 53 | | Re | cord: 11 | -4 (4-3 | 3 | | | | | | | | | | | | Official | ls: Denise Brooks | s, Billy Sm | ith, Brian I |
| | ., | | | FG | 3P | FT | Re | bou | inds | Fo | uls | TP | ΔS | TO | ет | Blo | cks | +/- | Shootii | ng By P | eriod |
| | Name | | Min | M-A | M-A | M-A | on | DR | TOT | PF | FD | | но | 10 | 31 | 85 | BA | | 1st FG% | 5-17 | 29.4 |
| 3 | KeKe McKinney | F | 31:39 | 2-7 | 1-3 | 2-2 | 4 | 0 | 4 | 0 | 1 | 7 | 1 | 1 | 1 | 0 | 1 | -19 | 3PT% | 2-9 | 22.2 |
| 00 | Olivia Owens | C | 19:04 | 2-7 | 0-1 | 0-1 | 1 | 4 | 5 | 4 | 2 | 4 | 0 | 2 | 0 | 0 | 2 | -7 | FT% | 0-0 | 0 |
| 5 | Blair Green | G | 20:02 | 0-4 | 0.2 | 0-0 | 0 | 1 | 1 | 1 | 0 | 0 | 2 | 0 | 1 | 0 | 0 | -22 | 2 nd FG% | 4-15 | 26.7 |
| | Rhyne Howard | G | | 3-16 | 2-6 | 6-8 | 1 | 2 | 3 | 3 | 6 | 14 | 1 | 0 | 3 | 1 | 0 | -17 | 3PT% | 0-3 | 0.09 |
| | Chasity Patterson | G | 31:25 | 6-15 | 3-8 | 0-0 | 1 | 0 | 1 | 3 | 1 | 15 | 4 | 1 | 5 | 0 | 1 | -19 | FT% | 2-3 | 66.79 |
| 44 | Dre'Una Edwards | | 11:04 | 1-4 | 0-1 | 0-0 | 1 | 1 | 2 | 1 | 0 | 2 | 0 | 1 | 2 | 0 | 0 | -13 | ard FG% | 3-14 | 21.49 |
| 1 | Robyn Benton | | 22:08 | 4-7 | 1-3 | 2-2 | 0 | 0 | 0 | 1 | 1 | 11 | 0 | 1 | 0 | 0 | 0 | 7 | 3PT% | 2.4 | 50.09 |
| 13 | Jazmine Massengill | | 12:01 | 0.2 | 0-0 | 0-0 | 0 | 0 | 0 | 1 | 0 | 0 | 1 | 1 | 0 | 0 | 0 | -6 | FT% | 1-2 | 509 |
| 14 | Tatyana Wyatt | | 15:28 | 0-1 | 0-0 | 0-0 | 1 | 1 | 2 | 0 | 0 | 0 | 0 | 0 | 0 | 0 | 0 | 11 | 4th FG% | 6-17 | 35.39 |
| Tear | n | | | | | | 3 | 4 | 7 | | | 0 | | 0 | | | | | 3PT% | 3.8 | 37.5 |
| Tota | ls | | | 18-63 | 7-24 | 10-13 | 12 | 13 | 25 | 14 | 11 | 53 | 9 | 7 | 12 | 1 | 4 | -17 | FT% | 7-8 | 87.59 |
| | | | | | | | | | | | | | Te | chn | ical | Fou | le: N | ONE | GM EG% | 18.63 | 28.69 |
| | | | | | | | | | | | | | | | | | | | 3PT% | 7-24 | 29.25 |
| | | | | | | | | | | | | | | | | | | | FT% | 10-13 | 76.99 |
| | | | | | | | | | | | | | | | | | | | Dead | Ball Reb | ounds: 1, |
| enne | ssee - 70 | | Re | cord: 10 | | | _ | | | | | _ | | _ | | | | | | | |
| | | | | FG | 3P | FT | | bou | | | uls | TP | ΔS | TO | ST | | icks | 46 | | ng By P | |
| | Name | _ | Min | M-A | M-A | M-A | | DR | | PF | | Ė | Ě | Ě | Ë | BS | BA | Ė | 1 st FG% | 6-13 | 46.29 |
| 0 | Rennia Davis | F | 32:42 | 6-13 | 3-5 | 0-0 | 5 | 15 | 20 | 0 | 2 | 15 | 4 | 0 | 0 | 0 | 0 | 18 | 3PT% | 1-2 | 50.09 |
| 12 | Rae Burrell | F | 34:21 | 5-12 | 2-4 | 1-3 | 3 | 4 | 7 | 2 | 3 | 13 | 1 | 5 | 0 | 0 | 0 | 17 | FT% | 5-6 | 83.39 |
| 33 | Marta Suarez | F | 21:39 | 3-4 | 0-0 | 0-0 | 2 | 2 | 4 | 2 | 0 | 6 | 0 | 2 | 0 | 0 | 1 | 23 | 2 nd FG% | 4-13 | 30.89 |
| 20 | Tamari Key Jordan Horston | С | 31:33 | 8-10 | 0-0 | 3-4 | 2 | 2 | 4 | 2 | 4 | | 7 | 0 | 0 | 2 | 0 | 22 13 | 3PT% | 1-5 | 20.09 |
| 25 | | G | 18:06 | | | | | | 3 | 2 | | 2 | | 4 | | 0 | 0 | | FT% | 0.0 | 01 |

| | | | | FG | 3P | FT | B | poc | ınds | Fo | uls | TO | AS | TO | OT | Blc | icks | +/- | | ng By Pi | erio |
|------|----------------------|---|-------|-------|------|------|----|-----|------|----|-----|----|----|------|-------|-----|-------|-----|---------|----------|------|
| NO. | Name | | Min | M-A | M-A | M-A | on | DR | TOT | PF | FD | | но | 1.0 | 31 | 85 | BA | */* | 1st FG% | 6-13 | 4 |
| 0 | Rennia Davis | F | 32:42 | 6-13 | 3-5 | 0-0 | 5 | 15 | 20 | 0 | 2 | 15 | 4 | 0 | 0 | 0 | 0 | 18 | 3PT% | 1-2 | 5 |
| 12 | Rae Burrell | F | 34:21 | 5-12 | 2-4 | 1-3 | 3 | 4 | 7 | 2 | 3 | 13 | 1 | 5 | 0 | 0 | 0 | 17 | FT% | 5-6 | 8 |
| 33 | Marta Suarez | F | 21:39 | 3-4 | 0-0 | 0-0 | 2 | 2 | 4 | 2 | 0 | 6 | 0 | 2 | 0 | 0 | 1 | 23 | 2nd FG% | 4-13 | 3 |
| 20 | Tamari Key | C | 31:33 | 8-10 | 0-0 | 3-4 | 2 | 2 | 4 | 2 | 4 | 19 | 0 | 0 | 0 | 2 | 0 | 22 | 3PT% | 1-5 | 2 |
| 25 | Jordan Horston | G | 18:06 | 1-9 | 0-1 | 0-0 | 0 | 3 | 3 | 2 | 1 | 2 | 7 | 4 | 1 | 0 | 0 | 13 | FT% | 0-0 | |
| 4 | Jordan Walker | | 18:55 | 0-3 | 0-2 | 2-2 | 0 | 4 | 4 | 0 | 3 | 2 | 3 | 4 | 2 | 0 | 0 | 5 | ard FG% | 9-19 | 4 |
| 11 | Kasiyahna Kushkituah | | 21:15 | 5-7 | 0-0 | 1-2 | 5 | 1 | 6 | 2 | 1 | 11 | 2 | 1 | 0 | 2 | 0 | 3 | 3PT% | 2-2 | 10 |
| 2 | Destiny Salary | | 13:41 | 0-1 | 0-0 | 0-0 | 0 | 2 | 2 | 1 | 0 | 0 | 2 | 1 | 0 | 0 | 0 | 4 | FT% | 2-4 | |
| 31 | Emily Saunders | | 03:18 | 1-2 | 0-0 | 0-0 | 1 | 0 | 1 | 0 | 0 | 2 | 0 | 0 | 0 | 0 | 0 | -8 | 4th FG% | 10-16 | 6 |
| 10 | Jessie Rennie | | 02:15 | 0-0 | 0-0 | 0-0 | 1 | 0 | 1 | 0 | 0 | 0 | 0 | 0 | 0 | 0 | 0 | -6 | 3PT% | 1-3 | 3 |
| 21 | Tess Darby | | 02:15 | 0-0 | 0-0 | 0-0 | 0 | 0 | 0 | 0 | 0 | 0 | 0 | 0 | 0 | 0 | 0 | -6 | FT% | 0-1 | - |
| Tear | n | | | | | | 2 | 2 | 4 | | | 0 | | 0 | | | | | GM FG% | 29-61 | 4 |
| Tota | ls | | | 29-61 | 5-12 | 7-11 | 21 | 35 | 56 | 11 | 14 | 70 | 19 | 17 | 3 | 4 | - 1 | 17 | 3PT% | 5-12 | 4 |
| | | | | | | | | | | | | | T | echr | nical | Fou | ls::N | ONE | FT% | 7-11 | 6 |
| | | | | | | | | | | | | | | | | | | | Dead | Ball Reb | ound |
| | LIK | Т | TENN | | | | _ | | _ | _ | | | | | | | _ | | | | |

| | UK | IENN | Points from | UK | TENN | | | w Pe | | - | |
|------------------|-------------------------|---------------------------|---------------|----|------|------|------|-------|------|-----|------|
| Biggest lead | 0.1450.401 | 26 (4 th 5:53) | | | LEMM | Per | od I | y Pe | riod | Sco | ring |
| | | | | 10 | 4 | | 1: | t 2nd | 3rd | 4th | TOT |
| Best Scoring Run | 6(2 nd 5:32) | 12(4th 8:13) | Paint | 18 | 44 | UK | | 10 | | 22 | 53 |
| Lead Changes | | 2 | Second Chance | 13 | 19 | UK | 12 | 10 | 9 | 22 | 53 |
| Times Tied | | 2 | Fast Breaks | 8 | 12 | TEN | N 1 | 9 | 22 | 21 | 70 |
| Time with Lead | 00:34 | 38:22 | Bench | 13 | 15 | ILIN | " | , , | 22 | 21 | 70 |
| | | | | | | | | | | | |

18 #15 KENTUCKY 60, OLE MISS 72 - FINAL

Feb. 4, 2021 • Oxford, Miss. (The Pavilion at Ole Miss)

| Centu | cky - 60 | | Re | cord: 13 | | | | | | | | | | | | | | nd8: | Laura Morris, De | | |
|-------|--------------------|---|-------|-----------|-----------|-----------|----|----|------------|----|----|----|----|------|------|-----|-----------|------|------------------|-------|--------------|
| NO. | Name | | Min | FG M-A | 3P M-A | FT M-A | | | nds TOT | | | TP | AS | то | ST | Blo | CKS BA | +/- | Shooti | 7-19 | eriod 36. |
| 3 | KeKe McKinney | | 31:49 | 2-5 | 1-3 | 0-0 | 2 | 5 | 7 | 3 | 2 | 5 | 1 | 1 | 1 | 0 | 0 | 2 | 3PT% | 1-6 | 16 |
| | Tatyana Wyatt | F | 13:30 | 1-2 | 0-0 | 0-1 | 0 | 1 | 1 | 0 | 1 | 2 | 1 | 1 | 0 | 0 | 0 | 7 | FT% | 1-1 | 1 |
| | Blair Green | | 14:18 | 2-5 | 0-2 | 0-0 | 0 | 1 | 1 | 0 | 0 | 4 | 0 | 1 | 0 | 0 | 0 | -4 | 2nd FG% | 3-11 | 27 |
| | Rhyne Howard | | 36:07 | | 2-10 | | 5 | 5 | 10 | 4 | 7 | 26 | 4 | 0 | 3 | 2 | 2 | -15 | 3PT% | 1-3 | 33 |
| | Chasity Patterson | | 28:42 | 6-9 | 2-4 | 0-0 | 2 | 0 | 2 | 3 | 5 | 14 | 2 | 1 | 2 | 0 | 0 | 3 | FT% | 5-7 | 7 |
| | Robyn Benton | | 21:10 | 0-3 | 0-2 | 1-2 | 0 | 0 | 0 | 1 | 1 | 1 | 1 | 0 | 1 | 0 | 0 | -18 | 3rd FG% | 7-19 | 36 |
| | Dre'Una Edwards | | 19:37 | 0-6 | 0-1 | 1-2 | 1 | 4 | 5 | 4 | 1 | 1 | 1 | 1 | 1 | 1 | 3 | -16 | 3PT% | 2-8 | 25 |
| | Olivia Owens | | 10:51 | 1-3 | 0-0 | 0-0 | 2 | 1 | 3 | 2 | 1 | 2 | 0 | 1 | 0 | 0 | 1 | -11 | FT% | 3-7 | 42 |
| | Jazmine Massengill | | 19:43 | 2-7 | 1-4 | 0-0 | 0 | 1 | 1 | 2 | 1 | 5 | 2 | 0 | 2 | 0 | 1 | -2 | 4th FG% | 4-17 | 23 |
| 21 | Nyah Leveretter | | 04:13 | 0-0 | 0-0 | 0-0 | 0 | 0 | 0 | 2 | 0 | 0 | 0 | 2 | 0 | 0 | 0 | -6 | 3PT% | 2.9 | 22 |
| Team | | | | | | | 4 | 0 | 4 | | | 0 | | 0 | | | | | FT% | 3.4 | |
| Total | ŝ | | | 21-66 | 6-26 | 12-19 | 16 | 18 | 34 | 21 | 19 | 8 | 12 | 8 | 10 | 3 | 7 | -12 | GM FG% | 21-66 | 31 |
| | | | | | | | | | | | | | Te | schr | ical | Fou | le: N | ONE | 3PT% | 6-26 | 23 |

| | | | | FG | 3P | FT | Re | bou | nds | Fo | uls | ** | •• | то | | Blo | cks | +/- | Shootin | ng By Po | ri |
|------|------------------|---|-------|-------|-----|-------|----|-----|-----|----|-----|----|----|------|------|------|--------|-----|---------|----------|----|
| NO. | Name | | Min | M-A | M-A | M-A | on | DR | TOT | PF | FD | IP | AS | 10 | 51 | 85 | BA | +/- | 1st FG% | 7-16 | |
| 0 | Shakira Austin | F | 30:47 | 9-11 | 0-0 | 3-3 | 3 | 9 | 12 | 2 | 3 | 21 | 0 | 4 | 1 | 1 | 0 | 1 | 3PT% | 1-3 | |
| 5 | Snudda Collins | F | 28:16 | 1-6 | 1-3 | 2-2 | 2 | 3 | 5 | 4 | 2 | 5 | 1 | 2 | 0 | 0 | 0 | 0 | FT% | 2-3 | |
| 24 | Madison Scott | F | 27:26 | 2-2 | 0-0 | 5-12 | 5 | 3 | 8 | 2 | 6 | 9 | 2 | 1 | 1 | 2 | 0 | 4 | 2nd FG% | 10-17 | |
| 3 | Donnetta Johnson | G | 32:24 | 6-15 | 0-1 | 0-0 | 0 | 3 | 3 | 1 | 0 | 12 | 4 | 0 | 2 | 0 | 1 | 12 | 3PT% | 1-2 | |
| 4 | Valerie Nesbitt | G | 19:20 | 4-5 | 0-0 | 1-1 | 1 | 2 | 3 | 3 | 1 | 9 | 3 | 3 | 0 | 0 | 1 | -3 | FT% | 3-4 | |
| 2 | Mimi Reid | | 25:23 | 4-6 | 1-1 | 5-9 | 0 | 2 | 2 | 1 | 6 | 14 | 4 | 1 | 0 | 0 | 0 | 13 | ard FG% | 6-12 | |
| 15 | Caitlin McGee | | 14:45 | 1-4 | 0-1 | 0-0 | 1 | 4 | 5 | 1 | 0 | 2 | 0 | 0 | 0 | 3 | 0 | 9 | 3PT% | 0.1 | |
| 21 | Taylor Smith | | 05:06 | | 0-0 | 0-0 | 0 | 0 | 0 | 0 | 0 | 0 | 1 | 1 | 0 | 0 | 0 | 8 | FT% | 2-6 | |
| 32 | Iyanla Kitchens | | 07:02 | 0-2 | 0-0 | 0-0 | 2 | 0 | 2 | 3 | 2 | 0 | 0 | 0 | 0 | 1 | 0 | 10 | 4th FG% | 4-12 | |
| 23 | Jacorriah Bracey | | 08:25 | 0-4 | 0-0 | 0-0 | 3 | 0 | 3 | 2 | 1 | 0 | 0 | 0 | 0 | 0 | 1 | 4 | 3PT% | 0.0 | |
| 25 | Tiya Douglas | | 01:06 | 0-0 | 0-0 | 0-0 | 0 | 0 | 0 | 0 | 0 | 0 | 0 | 0 | 0 | 0 | 0 | 2 | FT% | 9-14 | |
| Tear | n | | | • | • | | 1 | 5 | 6 | | | 0 | | 2 | | • | | | GM FG% | 27-57 | |
| Tota | ls | | | 27-57 | 2-6 | 16-27 | 18 | 31 | 49 | 19 | 21 | 72 | 15 | 14 | 4 | 7 | 3 | 12 | 3PT% | 2-6 | |
| | | | | | | | | | | _ | | | т | echn | ical | Earl | a. Ali | ONE | FT% | 16-27 | |

| | UK | OM | | | | | | | | | |
|------------------|-------------------------|---------------------------|---------------|----|----|------|----|------|-------|------|-------|
| | | | Points from | UK | OM | Peri | ho | hy P | erior | 1 So | orina |
| | | 13 (2 nd 0:06) | Turnovers | 9 | 6 | | | | | | TOT |
| Best Scoring Run | 7(3 rd 8:34) | 8(1 st 2:10) | Paint | 20 | 42 | + | | 12 | 19 | | 60 |
| Lead Changes | | 4 | Second Chance | 25 | 12 | UK | 16 | 12 | 19 | 13 | 60 |
| Times Tied | | 1 | Fast Breaks | 3 | 8 | ОМ | į, | | 14 | | 72 |
| Time with Lead | 04:04 | 34:23 | Bench | 9 | 16 | OM | 17 | 24 | 14 | 17 | 12 |



2020-21 Kentucky Women's Basketball Combined Team Statistics All games

Page 1/1 as of Feb 05, 2021

Game Records

| Record | Overall | Home | Away | Neutral |
|----------------|---------|------|------|---------|
| ALL GAMES | 13-5 | 10-1 | 3-4 | 0-0 |
| CONFERENCE | 6-4 | 4-1 | 2-3 | 0-0 |
| NON-CONFERENCE | 7-1 | 6-0 | 1-1 | 0-0 |

| core | by | Per | iods |
|------|----|-----|------|
| | | | |

| Team | 1st | 2nd | 3rd | 4th | ОТ | тот |
|-----------|-----|-----|-----|-----|----|------|
| Kentucky | 326 | 319 | 334 | 350 | 14 | 1343 |
| Opponents | 267 | 262 | 315 | 308 | 8 | 1160 |

Team Box Score

| NI. | Dlaver | | | | Total | Total 3-Point | | | F-Thro | ow | | Rebo | ounds | ; | | | | | | | | |
|-----|---------------------|-------|--------|------|----------|---------------|---------|-------|---------|------|-----|------|-------|------|-----|----|-----|-----|-----|-----|------|------|
| NO. | Player | GP-GS | MIN | AVG | FG-FGA | FG% | 3FG-FGA | 3FG% | FT-FTA | FT% | OFF | DEF | тот | AVG | PF | DQ | Α | то | BLK | STL | PTS | AVG |
| 10 | HOWARD, Rhyne | 15-15 | 519:27 | 34.6 | 103-233 | .442 | 34-98 | .347 | 56-72 | .778 | 34 | 73 | 107 | 7.1 | 43 | 0 | 56 | 37 | 10 | 27 | 296 | 19.7 |
| 15 | PATTERSON, Chasity | 18-18 | 496:30 | 27.6 | 87-181 | .481 | 22-69 | .319 | 31-38 | .816 | 20 | 28 | 48 | 2.7 | 31 | 1 | 58 | 21 | 1 | 63 | 227 | 12.6 |
| 44 | EDWARDS, Dre'Una | 18-11 | 382:55 | 21.3 | 81-166 | .488 | 8-20 | .400 | 29-45 | .644 | 41 | 87 | 128 | 7.1 | 45 | 0 | 26 | 33 | 17 | 17 | 199 | 11.1 |
| 01 | BENTON, Robyn | 17-0 | 350:19 | 20.6 | 53-131 | .405 | 22-66 | .333 | 22-27 | .815 | 16 | 33 | 49 | 2.9 | 25 | 0 | 24 | 23 | 5 | 18 | 150 | 8.8 |
| 5 | GREEN, Blair | 18-18 | 436:01 | 24.2 | 52-118 | .441 | 18-53 | .340 | 15-18 | .833 | 9 | 27 | 36 | 2.0 | 20 | 0 | 25 | 15 | 6 | 9 | 137 | 7.6 |
| 3 | MCKINNEY, KeKe | 17-17 | 521:26 | 30.7 | 42-97 | .433 | 14-36 | .389 | 17-24 | .708 | 36 | 50 | 86 | 5.1 | 44 | 0 | 26 | 20 | 14 | 17 | 115 | 6.8 |
| 00 | OWENS, Olivia | 18-5 | 250:03 | 13.9 | 35-73 | .479 | 0-3 | .000 | 12-21 | .571 | 14 | 44 | 58 | 3.2 | 37 | 1 | 5 | 30 | 4 | 1 | 82 | 4.6 |
| 13 | MASSENGILL, Jazmine | 10-0 | 196:48 | 19.7 | 15-41 | .366 | 6-16 | .375 | 3-4 | .750 | 1 | 18 | 19 | 1.9 | 13 | 0 | 25 | 10 | 5 | 10 | 39 | 3.9 |
| 12 | HUNT, Treasure | 9-1 | 112:20 | 12.5 | 12-41 | .293 | 5-22 | .227 | 4-6 | .667 | 7 | 10 | 17 | 1.9 | 8 | 0 | 6 | 9 | 2 | 1 | 33 | 3.7 |
| 14 | WYATT, Tatyana | 13-3 | 154:21 | 11.9 | 11-26 | .423 | 1-2 | .500 | 7-13 | .538 | 6 | 16 | 22 | 1.7 | 11 | 0 | 3 | 5 | 2 | 2 | 30 | 2.3 |
| 20 | TOLLER, Erin | 5-0 | 24:40 | 4.9 | 4-9 | .444 | 1-5 | .200 | 2-4 | .500 | 0 | 2 | 2 | 0.4 | 5 | 0 | 0 | 8 | 0 | 3 | 11 | 2.2 |
| 23 | ROACH, Kameron | 5-0 | 45:51 | 9.2 | 4-7 | .571 | 2-2 | 1.000 | 0-0 | .000 | 1 | 2 | 3 | 0.6 | 4 | 0 | 6 | 5 | 0 | 0 | 10 | 2.0 |
| 21 | LEVERETTER, Nyah | 11-0 | 91:26 | 8.3 | 5-14 | .357 | 0-0 | .000 | 4-9 | .444 | 14 | 12 | 26 | 2.4 | 12 | 0 | 1 | 4 | 3 | 0 | 14 | 1.3 |
| 34 | KING, Emma | 4-2 | 42:52 | 10.7 | 0-11 | .000 | 0-4 | .000 | 0-0 | .000 | 0 | 5 | 5 | 1.3 | 5 | 0 | 5 | 3 | 0 | 2 | 0 | 0.0 |
| Tea | ım | | | | | | | | | | 24 | 34 | 58 | | | | | 8 | | | | |
| Tot | al | 18 | 3625 | | 504-1148 | .439 | 133-396 | .336 | 202-281 | .719 | 223 | 441 | 664 | 36.9 | 303 | 2 | 266 | 231 | 69 | 170 | 1343 | 74.6 |
| Op | ponents | 18 | 3625 | | 435-1062 | .410 | 82-291 | .282 | 208-306 | .680 | 221 | 436 | 657 | 36.5 | 268 | 3 | 206 | 298 | 51 | 95 | 1160 | 64.4 |

Team Statistics

| | UK | OPF |
|------------------------|----------|----------|
| Scoring | 1343 | 1160 |
| Points per game | 74.6 | 64.4 |
| Scoring margin | +10.2 | - |
| Field goals-att | 504-1148 | 435-1062 |
| Field goal pct | .439 | .410 |
| 3 point fg-att | 133-396 | 82-291 |
| 3-point FG pct | .336 | .282 |
| 3-pt FG made per game | 7.4 | 4.6 |
| Free throws-att | 202-281 | 208-306 |
| Free throw pct | .719 | .680 |
| F-Throws made per game | 11.2 | 11.6 |
| Rebounds | 664 | 657 |
| Rebounds per game | 36.9 | 36.5 |
| Rebounding margin | +0.4 | - |
| Assists | 266 | 206 |
| Assists per game | 14.8 | 11.4 |
| Turnovers | 231 | 298 |
| Turnovers per game | 12.8 | 16.6 |
| Turnover margin | +3.7 | - |
| Assist/turnover ratio | 1.2 | 0.7 |
| Steals | 170 | 95 |
| Steals per game | 9.4 | 5.3 |
| Blocks | 69 | 51 |
| Blocks per game | 3.8 | 2.8 |
| Winning streak | 0 | - |
| Home win streak | 3 | |
| Attendance | 13533 | 6357 |
| Home games-Avg/Game | 11-1230 | 7-908 |
| Neutral site-Avg/Game | - | 0-0 |

Team Results

| realli Nesults | | | | |
|----------------|--------------------|-----|-------|------|
| Date | Opponent | | Score | Att. |
| 11/25/2020 | Murray St. | w | 86-60 | 1200 |
| 11/29/2020 | Belmont | W | 70-50 | 1200 |
| 12/03/2020 | at Kansas St. | l w | 60-49 | 502 |
| 12/06/2020 | Indiana | w | 72-68 | 1200 |
| 12/09/2020 | Marshall | w | 79-45 | 1200 |
| 12/13/2020 | Samford | w | 88-54 | 1200 |
| 12/16/2020 | at DePaul | L | 82-86 | 0 |
| 12/19/2020 | Wofford | w | 98-37 | 1200 |
| 12/31/2020 | Arkansas | w | 75-64 | 1200 |
| 01/03/2021 | at Mississippi St. | Wot | 92-86 | 1000 |
| 01/07/2021 | at Texas A&M | L | 60-77 | 824 |
| 01/10/2021 | South Carolina | L | 70-75 | 1200 |
| 01/17/2021 | Vanderbilt | w | 80-73 | 1200 |
| 01/21/2021 | at Auburn | W | 76-71 | 578 |
| 01/24/2021 | at Tennessee | L | 53-70 | 2609 |
| 01/28/2021 | Alabama | W | 81-68 | 1533 |
| 01/31/2021 | Missouri | w | 61-55 | 1200 |
| 02/04/2021 | at Ole Miss | L | 60-72 | 844 |





2020-21 Kentucky Women's Basketball Combined Team Statistics In Conference games

Page 1/1 as of Feb 05, 2021

Game Records

| Record | Overall | Home | Away | Neutral |
|----------------|---------|------|------|---------|
| ALL GAMES | 6-4 | 4-1 | 2-3 | 0-0 |
| CONFERENCE | 6-4 | 4-1 | 2-3 | 0-0 |
| NON-CONFERENCE | 0-0 | 0-0 | 0-0 | 0-0 |

Score by Periods

| Team | 1st | 2nd | 3rd | 4th | ОТ | тот |
|-----------|-----|-----|-----|-----|----|-----|
| Kentucky | 168 | 170 | 169 | 187 | 14 | 708 |
| Opponents | 158 | 156 | 195 | 194 | 8 | 711 |

Team Box Score

| NI. | . Player | | | | Tota | Total | | | 3-Point F-Throw | | | Rebo | ounds | 3 | | | | | | | | |
|-----|---------------------|-------|--------|------|---------|-------|---------|------|-----------------|------|-----|------|-------|------|-----|----|-----|-----|-----|-----|-----|------|
| NO. | Player | GP-GS | MIN | AVG | FG-FGA | FG% | 3FG-FGA | 3FG% | FT-FTA | FT% | OFF | DEF | TOT | AVG | PF | DQ | Α | то | BLK | STL | PTS | AVG |
| 10 | HOWARD, Rhyne | 9-9 | 330:16 | 36.7 | 69-154 | .448 | 19-55 | .345 | 46-60 | .767 | 24 | 45 | 69 | 7.7 | 27 | 0 | 37 | 18 | 8 | 14 | 203 | 22.6 |
| 15 | PATTERSON, Chasity | 10-10 | 267:59 | 26.8 | 42-91 | .462 | 12-39 | .308 | 8-10 | .800 | 9 | 16 | 25 | 2.5 | 21 | 1 | 33 | 11 | 1 | 23 | 104 | 10.4 |
| 01 | BENTON, Robyn | 9-0 | 191:25 | 21.3 | 25-69 | .362 | 13-33 | .394 | 11-14 | .786 | 8 | 11 | 19 | 2.1 | 16 | 0 | 7 | 9 | 2 | 10 | 74 | 8.2 |
| 44 | EDWARDS, Dre'Una | 10-3 | 191:17 | 19.1 | 27-75 | .360 | 2-10 | .200 | 19-27 | .704 | 13 | 44 | 57 | 5.7 | 21 | 0 | 9 | 18 | 9 | 7 | 75 | 7.5 |
| 3 | MCKINNEY, KeKe | 10-10 | 314:31 | 31.5 | 26-60 | .433 | 14-30 | .467 | 7-10 | .700 | 20 | 28 | 48 | 4.8 | 25 | 0 | 12 | 15 | 6 | 7 | 73 | 7.3 |
| 5 | GREEN, Blair | 10-10 | 232:08 | 23.2 | 28-56 | .500 | 10-24 | .417 | 7-10 | .700 | 2 | 13 | 15 | 1.5 | 11 | 0 | 11 | 12 | 3 | 4 | 73 | 7.3 |
| 12 | HUNT, Treasure | 2-1 | 40:57 | 20.5 | 4-14 | .286 | 2-8 | .250 | 4-5 | .800 | 4 | 3 | 7 | 3.5 | 2 | 0 | 3 | 3 | 2 | 0 | 14 | 7.0 |
| 13 | MASSENGILL, Jazmine | 9-0 | 178:01 | 19.8 | 14-37 | .378 | 5-14 | .357 | 3-4 | .750 | 1 | 16 | 17 | 1.9 | 12 | 0 | 23 | 9 | 5 | 9 | 36 | 4.0 |
| 00 | OWENS, Olivia | 10-4 | 137:32 | 13.8 | 16-40 | .400 | 0-2 | .000 | 3-9 | .333 | 5 | 21 | 26 | 2.6 | 21 | 0 | 1 | 16 | 1 | 1 | 35 | 3.5 |
| 14 | WYATT, Tatyana | 9-3 | 109:47 | 12.2 | 9-19 | .474 | 0-0 | .000 | 3-7 | .429 | 4 | 12 | 16 | 1.8 | 7 | 0 | 3 | 5 | 2 | 0 | 21 | 2.3 |
| 34 | KING, Emma | 1-0 | 09:33 | 9.6 | 0-1 | .000 | 0-0 | .000 | 0-0 | .000 | 0 | 1 | 1 | 1.0 | 2 | 0 | 1 | 1 | 0 | 0 | 0 | 0.0 |
| 21 | LEVERETTER, Nyah | 6-0 | 21:34 | 3.6 | 0-0 | .000 | 0-0 | .000 | 0-0 | .000 | 0 | 1 | 1 | 0.2 | 3 | 0 | 1 | 2 | 0 | 0 | 0 | 0.0 |
| Tea | ım | | | | | | | | | | 15 | 13 | 28 | | | | | 6 | | | | |
| Tot | tal | 10 | 2025 | | 260-616 | .422 | 77-215 | .358 | 111-156 | .712 | 105 | 224 | 329 | 32.9 | 168 | 1 | 141 | 125 | 39 | 75 | 708 | 70.8 |
| Op | ponents | 10 | 2025 | | 268-608 | .441 | 45-148 | .304 | 130-184 | .707 | 130 | 257 | 387 | 38.7 | 144 | 1 | 120 | 133 | 38 | 51 | 711 | 71.1 |

Team Statistics

| | UK | OPF |
|------------------------|---------|---------|
| Scoring | 708 | 711 |
| Points per game | 70.8 | 71.1 |
| Scoring margin | -0.3 | - |
| Field goals-att | 260-616 | 268-608 |
| Field goal pct | .422 | .441 |
| 3 point fg-att | 77-215 | 45-148 |
| 3-point FG pct | .358 | .304 |
| 3-pt FG made per game | 7.7 | 4.5 |
| Free throws-att | 111-156 | 130-184 |
| Free throw pct | .712 | .707 |
| F-Throws made per game | 11.1 | 13.0 |
| Rebounds | 329 | 387 |
| Rebounds per game | 32.9 | 38.7 |
| Rebounding margin | -5.8 | - |
| Assists | 141 | 120 |
| Assists per game | 14.1 | 12.0 |
| Turnovers | 125 | 133 |
| Turnovers per game | 12.5 | 13.3 |
| Turnover margin | +0.8 | - |
| Assist/turnover ratio | 1.1 | 0.9 |
| Steals | 75 | 51 |
| Steals per game | 7.5 | 5.1 |
| Blocks | 39 | 38 |
| Blocks per game | 3.9 | 3.8 |
| Winning streak | 0 | - |
| Home win streak | 3 | - |
| Attendance | 6333 | 5855 |
| Home games-Avg/Game | 5-1267 | 5-1171 |
| Neutral site-Avg/Game | - | 0-0 |

Team Results

| ream Results | | | | |
|--------------|--------------------|-----|-------|------|
| Date | Opponent | | Score | Att. |
| 12/31/2020 | Arkansas | W | 75-64 | 1200 |
| 01/03/2021 | at Mississippi St. | Wot | 92-86 | 1000 |
| 01/07/2021 | at Texas A&M | L | 60-77 | 824 |
| 01/10/2021 | South Carolina | L | 70-75 | 1200 |
| 01/17/2021 | Vanderbilt | w | 80-73 | 1200 |
| 01/21/2021 | at Auburn | w | 76-71 | 578 |
| 01/24/2021 | at Tennessee | L | 53-70 | 2609 |
| 01/28/2021 | Alabama | w | 81-68 | 1533 |
| 01/31/2021 | Missouri | w | 61-55 | 1200 |
| 02/04/2021 | at Ole Miss | L | 60-72 | 844 |





2020-21 Kentucky Women's Basketball Team Game-by-Game All games

Page 1/1 **as of Feb 05, 2021**

| | | | | Total | | 3-Point | ers | Free thi | ows | | Rebo | unds | , | | | | | | | |
|--------------------|------------|-------|-----|----------|------|---------|------|----------|------|-----|------|------|------|-----|-----|-----|-----|-----|------|------|
| Opponent | Date | Score | | FG-FGA | PCT | 3FG-FGA | PCT | FT-FTA | PCT | OFF | DEF | TOT | AVG | PF | Α | то | BLK | STL | PTS | AVG |
| Murray St. | 11/25/2020 | 86-60 | W | 30-75 | .400 | 8-27 | .296 | 18-22 | .818 | 15 | 28 | 43 | 43.0 | 20 | 16 | 13 | 6 | 19 | 86 | 86.0 |
| Belmont | 11/29/2020 | 70-50 | W | 30-68 | .441 | 4-20 | .200 | 6-14 | .429 | 17 | 33 | 50 | 46.5 | 15 | 12 | 15 | 2 | 8 | 70 | 78.0 |
| at Kansas St. | 12/03/2020 | 60-49 | W | 23-63 | .365 | 5-23 | .217 | 9-12 | .750 | 16 | 24 | 40 | 44.3 | 11 | 10 | 9 | 2 | 13 | 60 | 72.0 |
| Indiana | 12/06/2020 | 72-68 | W | 23-52 | .442 | 8-16 | .500 | 18-22 | .818 | 8 | 29 | 37 | 42.5 | 18 | 12 | 13 | 5 | 5 | 72 | 72.0 |
| Marshall | 12/09/2020 | 79-45 | W | 33-61 | .541 | 7-22 | .318 | 6-10 | .600 | 12 | 28 | 40 | 42.0 | 16 | 20 | 12 | 1 | 6 | 79 | 73.4 |
| Samford | 12/13/2020 | 88-54 | W | 33-64 | .516 | 11-26 | .423 | 11-15 | .733 | 11 | 23 | 34 | 40.7 | 17 | 23 | 11 | 3 | 10 | 88 | 75.8 |
| at DePaul | 12/16/2020 | 82-86 | L | 33-72 | .458 | 6-24 | .250 | 10-15 | .667 | 20 | 26 | 46 | 41.4 | 19 | 15 | 23 | 6 | 16 | 82 | 76.7 |
| Wofford | 12/19/2020 | 98-37 | W | 39-77 | .506 | 7-23 | .304 | 13-15 | .867 | 19 | 26 | 45 | 41.9 | 19 | 17 | 10 | 5 | 18 | 98 | 79.4 |
| Arkansas | 12/31/2020 | 75-64 | W | 29-58 | .500 | 10-20 | .500 | 7-11 | .636 | 12 | 25 | 37 | 41.3 | 17 | 15 | 16 | 8 | 4 | 75 | 78.9 |
| at Mississippi St. | 01/03/2021 | 92-86 | Wot | 30-61 | .492 | 14-28 | .500 | 18-22 | .818 | 8 | 27 | 35 | 40.7 | 11 | 17 | 12 | 3 | 6 | 92 | 80.2 |
| at Texas A&M | 01/07/2021 | 60-77 | L | 26-57 | .456 | 4-17 | .235 | 4-7 | .571 | 6 | 20 | 26 | 39.4 | 20 | 11 | 16 | 1 | 10 | 60 | 78.4 |
| South Carolina | 01/10/2021 | 70-75 | L | 28-74 | .378 | 3-20 | .150 | 11-12 | .917 | 15 | 16 | 31 | 38.7 | 20 | 10 | 13 | 7 | 12 | 70 | 77.7 |
| Vanderbilt | 01/17/2021 | 80-73 | W | 28-61 | .459 | 10-21 | .476 | 14-22 | .636 | 10 | 26 | 36 | 38.5 | 20 | 17 | 14 | 6 | 5 | 80 | 77.8 |
| at Auburn | 01/21/2021 | 76-71 | W | 28-59 | .475 | 10-28 | .357 | 10-15 | .667 | 11 | 27 | 38 | 38.4 | 14 | 20 | 15 | 2 | 9 | 76 | 77.7 |
| at Tennessee | 01/24/2021 | 53-70 | L | 18-63 | .286 | 7-24 | .292 | 10-13 | .769 | 12 | 13 | 25 | 37.5 | 14 | 9 | 7 | 1 | 12 | 53 | 76.1 |
| Alabama | 01/28/2021 | 81-68 | W | 30-57 | .526 | 10-18 | .556 | 11-15 | .733 | 7 | 30 | 37 | 37.5 | 12 | 23 | 12 | 5 | 2 | 81 | 76.4 |
| Missouri | 01/31/2021 | 61-55 | W | 22-60 | .367 | 3-13 | .231 | 14-20 | .700 | 8 | 22 | 30 | 37.1 | 19 | 7 | 12 | 3 | 5 | 61 | 75.5 |
| at Ole Miss | 02/04/2021 | 60-72 | L | 21-66 | .318 | 6-26 | .231 | 12-19 | .632 | 16 | 18 | 34 | 36.9 | 21 | 12 | 8 | 3 | 10 | 60 | 74.6 |
| Total | | 1343 | | 504-1148 | .439 | 133-396 | .336 | 202-281 | .719 | 223 | 441 | 664 | 36.9 | 303 | 266 | 231 | 69 | 170 | 1343 | 74.6 |
| Opponents | | 1160 | | 435-1062 | .410 | 82-291 | .282 | 208-306 | .680 | 221 | 436 | 657 | 36.5 | 268 | 206 | 298 | 51 | 95 | 1160 | 64.4 |

Kentucky Averages

| Games Played | Points/ game | FG Pct | 3FG Pct | FT Pct | Rebounds/ game | Assists/ game | Turnovers/ game | Assist/Turnover ratio | Steals/ game | Blocks/ game |
|-----------------|-----------------|--------|------------|--------|-------------------|------------------|--------------------|-----------------------|-----------------|-----------------|
| 18 | 74.6 | 43.9 | 33.6 | 71.9 | 36.9 | 14.8 | 12.8 | 1.2 | 9.4 | 3.8 |

