KENTUCKY WOMEN'S BASKETBALL®

SEC Tournament Quarterfinals vs. #16 Georgia Friday, March 5 - approx. 1 p.m. ET Bon Secours Wellness Arena (3,000) - Greenville, S.C.

UK Athletics Communication and Public Relations · (859) 257-3838 · www.UKathletics.com Evan Crane (wesley.crane@uky.edu) and Cami Moore (camiran.moore@uky.edu)

TV - SEC Network Ana Rep

November 2020

December 2020

January 2021

25

29

3

6

9

13

16

19

31

3

3

7

10

14

17

21

24

28

31

4

11

15

19

21

25

28

4

5

March 2021

April 2021

Radio - UK Sports Network PBP: Darren Headrick 30AM WLAP (Lexington)

SEC Network+

Big 12 Now/ESPN+

DePaul Live Stream

SEC Network+

SEC Network+

SEC Network+

SEC Network

SEC Network

SEC Network

SEC Network

SEC Network

SEC Network

SEC Network

SEC Network+

SEC Network+

SEC Network

SEC Network+

SEC Network

SEC Network

SEC Network

SEC Network

ESPN

SEC Network

ESPNU

ESPN2

ESPN2

FSDN

FSPN2

Live Stats (home games only)

W, 86-60

W, 70-50

W, 60-49

W, 72-68

W, 79-45

W, 88-54

L, 86-82

W, 98-37

W, 75-64

W, 92-86ot

L, 77-60

L, 75-70

W, 80-73

W, 76-71

L, 70-53

W, 81-68

W, 61-55

L, 60-72

W, 71-56

W, 88-80

L, 76-55

W, 62-58

L, 73-69

W, 73-64

1 p.m. ET

TBD

TBD

PPD

PPD

PPD

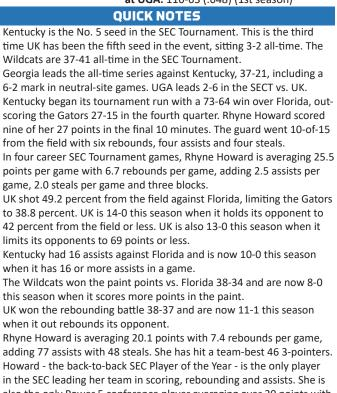
Tickets (home games) Ticketmaster.com Ticket quantities will be limited this season due to COVID-19 regulations.

Follow the Cats Twitter: @KentuckyWBB Instagram: @KentuckyWBB Facebook: /KentuckyWBB

SEC Tournament Seed: 5 Home: 11-2 | Away: 4-5 | Neutral: 1-0 Ranking: 17 (AP)/19 (Coaches) Last Game: W, 72-64 vs. Florida (3/4) Head Coach: Kyra Elzy (Tennessee, 99/01) Overall: 17-7 (.708) (1st season) at UK: 17-7 (.708) (1st season)

Record: 18-5, 9-6 SEC SEC Tournament Seed: 4 Home: 10-3 | Away: 8-2 | Neutral: 1-0 Ranking: 16 (AP)/21 (Coaches) Last Game: W, 95-80 vs. Florida (2/28) Head Coach: Joni Taylor (Alabama, 2002)

Overall: 116-63 (.648) (1st season) at UGA: 116-63 (.648) (1st season)



TBD also the only Power 5 conference player averaging over 20 points with at least 7.4 rebounds per game with at least 77 asts. and 48 steals. EASTERN STANDARD TIME and subject to change due to TV selection; All home • Chasity Patterson is averaging 12.9 points per game with 64 assists

and 70 steals. Entering the tournament, Patterson ranked top five nationally in steals and top-15 nationally in steals per game.

• This is the first season for Kentucky under head coach Kyra Elzy, who has guided the Wildcats to 17 wins.

UK has defeated five ranked teams this season: No. 13 Indiana, No. 10 Arkansas, No. 12 Mississippi State, No. 16 Tennessee and No. 17 UGA.

PBP: Eric Frede	
lyst: Tamika Catchings	6
orter: Steffi Sorensen	

MURRAY STATE

at Kansas State[^]

#13/15 INDIANA

at #24/23 DePaul

#10/10 ARKANSAS*

at #8/7 Texas A&M*

at No. 25 Tennessee*

#16/19 TENNESSEE* !

at #2/3 South Carolina*

at #17/18 Georgia*

#16/21 Georgia (N1)

21-24 NCAA First & Second Rounds (N2)

27-30 NCAA Sweet 16 and Elite Eight (N2)

* denotes SEC game; ^ denotes SEC/Big 12 Challenge; All game times are

games are ALL CAPS and will be played at Memorial Coliseum unless noted oth-

N1 – SEC Tournament – Greenville, S.C. (Bon Secours Wellness Arena); N2 –

at #12/13 Mississippi State*

#5/4 SOUTH CAROLINA*

BELMONT

MARSHALL

SAMFORD

WOFFORD

at Tennessee*

at Auburn*

at Auburn*

VANDERBILT*

ALABAMA*!

MISSOURI*

at Ole Miss*

at Florida*

OLE MISS*

Florida (N1)

2 & 4 NCAA Final Four (N2)

erwise; ! - Game played at Rupp Arena

NCAA Tournament - San Antonio, Texas (various arenas)

LSU*

February 2021

2020-21 KENTUCKY WBB SCHEDULE

kentucky.statbroadcast.com

Record: 17-7, 9-6 SEC

KENTUCKY.



CATS IN THE SOUTHEASTERN CONFERENCE

KENTUCKY AND THE SEC

Women's basketball first came under the auspices of the Southeastern Conference for the 1982-83 season. Games played between SEC teams before that time are not counted in the all-time SEC standings, since there was no uniform number of conference games played each season prior to that time. From 1980-85, the SEC champion was the winner of the SEC Tournament. Since 1986, the SEC champion has been determined by a round robin schedule. The tournament continues to be held to decide the recipient of the league's automatic NCAA tournament bid.

Twelve Kentucky players have been named to the SEC All-Tournament team:

Valerie Still (1980, 1981, 1982*) Patty Jo Hedges (1982) Jodie Whitaker (1988) Stacy McIntyre (1992) Victoria Dunlap (2010, 2011) A'dia Mathies (2010, 2012, 2013) Keyla Snowden (2012) Jennifer O'Neill (2014) DeNesha Stallworth (2014) Makayla Epps (2015, 2016, 2017) Evelyn Akhator (2017) Rhyne Howard (2020) *Tournament MVP



ANNUAL SOUTHEASTERN CONFERENCE CHAMPIONS

γ	'ear	Overall	SEC	Overall	Coach	UK Seed/Finish	Tournament
		Champion					Champion (Site)
1	.980	Tennessee		33-5	Pat Head	Semifinals	Tennessee (Knoxville, Tenn.)
1	.981	Auburn		26-7	Joe Ciampi	Semifinals	Auburn (Baton Rouge, La.)
1	982	Kentucky		24-8	Terry Hall	Finals	Kentucky (Lexington, Ky.)
1	.983	Georgia	4-4	27-7	Andy Landers	E2/Quarterfinals	Georgia (Knoxville, Tenn.)
1	.984	Georgia	7-1	30-3	Andy Landers	E3/Quarterfinals	Georgia (Athens, Ga.)
1	.985	Tennessee	4-4	22-10	Pat Summitt	E4/1st Round	Tennessee (Oxford, Miss.)
1	.986	Georgia	9-0	30-2	Andy Landers	6/Quarterfinals	Georgia (Athens, Ga.)
1	.987	Auburn	8-1	31-2	Joe Ciampi	7/Quarterfinals	Auburn (Albany, Ga.)
1	988	Auburn	9-0	32-3	Joe Ciampi	10/Quarterfinals	Tennessee (Albany, Ga.)
1	989	Auburn	9-0	32-2	Joe Ciampi	8/1st Round	Tennessee (Albany, Ga.)
1	.990	Tennessee	8-1	27-6	Pat Summitt	8/1st Round	Auburn (Albany, Ga.)
1	.991	Georgia	9-0	28-4	Andy Landers	5/Quarterfinals	LSU (Albany, Ga.)
1	.992	Ole Miss	11-0	29-3	Van Chancellor	6/Semifinals	Tennessee (Albany, Ga.)
1	.993	Tennessee	11-0	29-3	Pat Summitt	6/Quarterfinals	Vanderbilt (Chattanooga, Tenn.)
1	.994	Tennessee	11-0	31-2	Pat Summitt	7/Quarterfinals	Tennessee (Chattanooga, Tenn.)
1	.995	Tennessee	11-0	34-3	Pat Summitt	9/Quarterfinals	Vanderbilt (Chattanooga, Tenn.)
1	.996	Georgia	10-1	28-5	Andy Landers	12/1st Round	Tennessee (Chattanooga, Tenn.)
1	997	Georgia	11-1	25-6	Andy Landers	10/1st Round	Auburn (Chattanooga, Tenn.)
1	.998	Tennessee	14-0	39-0	Pat Summitt	8/1st Round	Tennessee (Columbus, Ga.)
1	999	Tennessee	13-1	31-3	Pat Summitt	7/Semifinals	Tennessee (Chattanooga, Tenn.)
2	2000	Georgia	13-1	32-4	Andy Landers	9/Quarterfinals	Tennessee (Chattanooga, Tenn.)
		Tennessee	13-1	33-4	Pat Summitt		,
2	2001	Tennessee	14-0	31-3	Pat Summitt	12/1st Round	Georgia (Memphis, Tenn.)
2	2002	Tennessee	13-1	29-5	Pat Summitt	12/Quarterfinals	Vanderbilt (Nashville, Tenn.)
2	2003	Tennessee	14-0	33-5	Pat Summitt	9/1st Round	LSU (North Little Rock, Ark.)
2	2004	Tennessee	14-0	30-3	Pat Summitt	11/1st Round	Vanderbilt (Nashville, Tenn.)
2	2005	LSU	14-0	33-3	Pokey Chatman	10/1st Round	Tennessee (Greenville, S.C.)
2	2006	LSU	13-1	31-4	Pokey Chatman	4/Semifinals	Tennessee (North Little Rock, Ark.)
2	2007	Tennessee	14-0	34-3	Pat Summitt	7/Quarterfinals	Vanderbilt (Duluth, Ga.)
2	2008	LSU	14-0	31-6	Van Chancellor	4/Semifinals	Tennessee (Nashville, Tenn.)
2	2009	Auburn	12-2	30-4	Nell Fortner	10/1st Round	Vanderbilt (North Little Rock, Ark.)
2	2010	Tennessee	15-1	32-3	Pat Summitt	2/Finals	Tennessee (Duluth, Ga.)
2	2011	Tennessee	16-0	34-3	Pat Summitt	2/Finals	Tennessee (Nashville, Tenn.)
2	2012	Kentucky	13-3	28-7	Matthew Mitchell	1/Semifinals	Tennessee (Nashville, Tenn.)
2	2013	Tennessee	13-3	30-6	Pat Summitt	2/Finals	Texas A&M (Duluth, Ga.)
2	2014	South Carolina	14-2	29-5	Dawn Staley	4/Finals	Tennessee (Duluth, Ga.)
2	2015	South Carolina	15-1	34-3	Dawn Staley	6/Semifinals	South Carolina (Little Rock, Ark.)
		Tennessee	15-1	30-6	Holly Warlick		
2	2016	South Carolina	16-0	33-2	Dawn Staley	5/Semifinals	South Carolina (Jacksonville, Fla.)
		South Carolina	14-2	33-4	Dawn Staley	4/Semifinals	South Carolina (Greenville, S.C.)
	2018	Miss. State	16-0	37-2	Vic Schaefer	9/Quarterfinals	South Carolina (Nashville, Tenn.)
	2019	Miss. State	15-1	33-3	Vic Schaefer	4/Quarterfinals	Mississippi State (Greenville, S.C.)
	2020	South Carolina		32-1	Dawn Staley	3/Semifinals	South Carolina (Greenville, S.C.)
		Texas A&M	13-1	22-1	Gary Blair	5/TBD	TBD

Note: From 1980-85, the SEC champion was the winner of the SEC Tournament. Since 1986, the SEC champion has been determined by a round-robin schedule. The tournament continues to be held to decide the recipient of the league's automatic NCAA tournament bid.

The 2020 SEC Women's Tournament will be held at Bon Secours Wellness Arena in Greenville, S.C., starting March 4 and concluding on March 8. Seeds 11 through 14 will compete in the opening games of the bracket on Wednesday, with the rest of the event continuing on Thursday. The quarterfinals will take place on Friday with the semifinals Saturday and championship game on Sunday.

Future SEC Tournament Dates & Sites

2022 - TBD, Bridgestone Arena, Nashville, Tenn. 2026 - TBD, Bridgestone Arena, Nashville, Tenn.





UK IN THE SEC TOURNAMENT

SEC TOURNAMENT RECORDS

TEAM RECORDS Most Points In a Game UK: 106 vs. Mississippi State 1/30/1981 Opp: 100 (Tennessee) 3/5/1988

Fewest Points In a Game UK: 40 vs. Georgia 3/2/2007 Opp: 38 (Georgia) 3/9/2013

Most Rebounds UK: 57 vs. Arkansas 3/6/1992 Opp: 61 (Florida) 3/2/1990

Fewest Rebounds UK: 25 vs. LSU 3/4/2006 and 25 vs. Alabama 2/26/1982 Opp: 26 (Mississippi State) 2/28/2002

Highest Field Goal Percentage UK: 66.7% vs. Mississippi State 1/30/1981 Opp: 58.0% (LSU) 3/1/2001

Lowest Field Goal Percentage UK: 20.0% vs. Georgia 3/2/2007 Opp: 22.2% (Georgia) 3/9/2013

Highest Free Throw Percentage UK: 94.7% vs. Missouri 3/8/19 Opp: 93.3% (Auburn) 3/3/2005

Lowest Free Throw Percentage UK: 30.4% (7-of-23) vs. Florida 3/2/1990 Opp: 40.0% (Mississippi St.) 2/23/1985, (LSU) 3/4/11

Highest 3-Point Field Goal Percentage UK: 62.5% vs. Vanderbilt 3/4/1988 Opp: 77.8% (UGA) 3/5/2009

Lowest 3-Point Field Goal Percentage UK: 0.0% vs. LSU 3/1/2001 0.0% vs. Missouri 3/8/19 Opp: 0.0% (Tennessee) 3/4/1995

Field Goals Made UK: 37 vs. Alabama 2/26/1982 Opp: 37 (Tennessee) 3/5/1988 37 (South Carolina) 3/5/2016 Field Goals Attempted UK: 85 vs. Alabama 3/7/1992 Opp: 82 (Tennessee) 3/5/1988

3-Point Field Goals Made UK: 11 vs. Tennessee 3/6/2020 Opp: 16 (Tennessee) 3/6/11

3-Point Field Goals Attempted UK: 24, 2x, last vs. Tennessee 3/6/2020 Opp: 33 (South Carolina) 3/4/1994

Free Throws Made UK: 30 vs. LSU 2/26/1999 Opp: 34 (LSU) 3/3/2012

Free Throws Attempted UK: 40 vs. LSU 2/26/1999 40 vs. LSU 3/3/2016 Opp: 43 (LSU) 3/3/2012

Assists UK: 29 vs. LSU 2/27/1982 Opp: 29 (Tennessee) 3/28/1982

Steals UK: 14 vs. Vanderbilt 3/8/2013: LSU 2/26/1999: Auburn 1/31/1981 Opp: 13 (Alabama) 3/7/1992

Blocked Shots UK: 8 vs. Texas A&M 3/10/13; LSU 2/26/1999 Opp: 10 (Tennessee) 2x 3/6/11 and 3/6/2020

Turnovers- High UK: 25 vs. Mississippi State 2/23/1985 Opp: 28 (Mississippi State) 3/6/2010

Turnovers- Low UK: 5 vs. South Carolina 3/8/2014 Opp: 6 (South Carolina) 3/4/17

Margin of Victory 24 vs. Auburn 3/4/1995 and MSU 1/30/1981

Margin of Defeat 34 (Tennessee) 3/5/1988

INDIVIDUAL RECORDS BY KENTUCKY

Points 34 Valerie Still vs. LSU 2/27/1982

Rebounds

Field Goals Made

19 Jennifer Humphrey vs. Arkansas 3/1/2007

Valerie Still vs. Tennessee 2/28/1982 13 13 Valerie Still vs. Mississippi State 1/30/1981

Field Goals Attempted

- Jodie Whitaker vs. Tennessee 3/5/1988 Makayla Epps vs. So. Carolina 3/4/17 26 26
- 26 Rhyne Howard vs Miss. State 3/7/2020

Free Throws Made Stacey Reed vs. South Carolina 3/4/1994 11

11 A'dia Mathies vs. Mississippi St. 3/6/2010

Free Throws Attempted Stacey Reed vs. South Carolina 3/4/1994 14

3-Point Goals Made

- 5 Sara Potts vs. Auburn 3/6/2003 Keyla Snowden vs. LSU 3/3/2012 5
- Rhyne Howard vs. Tennessee 3/6/2020 5

3-Point Goals Attempted 13 Shaunda Roberts vs. Auburn 3/1/1996

- 13 Keyla Snowden vs. LSU 3/3/2012 Jennifer O'Neill vs. Texas A&M 3/10/2013 13
- Assists Patty Jo Hedges vs. LSU 2/27/1982 15

Steals

- 6 Leslie Nichols vs. LSU 3/1/1986 6 Valerie Still vs. Auburn 1/31/1981
- Taylor Murray vs. Missouri 3/8/19 6

Blocked Shots

Victoria Dunlap vs. Mississippi St. 3/6/2010 5

Turnovers

- Sandy Harding vs. Georgia 3/8/1987 8 8 Laurie Hudgens vs. Miss. State 2/23/85

KENTUCKY'S SEC TOURNAMENT HISTORY

10 Team Format	UK Seed			
1980 Knoxville		Alabama (QF)	77-69	W
		Ole Miss (SF)	62-79	L
1981 Baton Rou	ıge	Miss. State (QF)	106-82	W
		Auburn (SF)	66-70	L
		Georgia (Con.)	62-72	L
1982 Lexington		Florida (1st)	89-87	W
		Alabama (QF)	82-76	W
		LSU (SF)	85-71	W
		Tennessee (F)	80-74	W
1983 Knoxville	E2	Auburn (QF)	70-85	L
1984 Athens	E3	LSU (QF)	81-91	L
1985 Lexington	E4	Miss. State (1st)	55-58	L
1986 Athens	6	LSU (QF)	66-67	L
1987 Albany	7	Florida (1st)	75-53	W
		Georgia (QF)	64-67	L
1988 Albany	10	Vanderbilt (1st)	75-67	W
		Tennessee (QF)	66-100	L
1989 Albany	8	Florida (1st)	64-67	L
1990 Albany	8	Florida (1st)	54-70	L
1991 Albany	5	LSU (QF)	79-96	L
12 Team Format	UK S	eed		
1992 Albany	6	Arkansas (1st)	79-63	W
		Alabama (QF)	95-87	W
		Tennessee (SF)	84-90	L
1993 Chattanoo	oga 6	Miss. State (1st)	84-73	W
	0	Vanderbilt (QF)	61-68	L
1994 Chattanoc	oga 7	South Carolina (1st)	83-80	W
		Vanderbilt (QF)	67-72	L
1995 Chattanoo				
1992 Challenor	iga 9	Auburn (1st)	75-51	W
1995 Chattanot	oga 9	Auburn (1st) Tennessee (QF)	75-51 62-74	W L
1995 Chattanoc	0			
	ga 12	Tennessee (QF)	62-74	L
1996 Chattanoc	oga 12 oga 10	Tennessee (QF) Auburn (1st)	62-74 43-58	L
1996 Chattanoo 1997 Chattanoo	oga 12 oga 10 8	Tennessee (QF) Auburn (1st) Arkansas (1st)	62-74 43-58 60-71	
1996 Chattanoc 1997 Chattanoc 1998 Columbus	oga 12 oga 10 8	Tennessee (QF) Auburn (1st) Arkansas (1st) Miss. State (1st)	62-74 43-58 60-71 48-67	
1996 Chattanoc 1997 Chattanoc 1998 Columbus 1999 Chattanoc	oga 12 oga 10 8	Tennessee (QF) Auburn (1st) Arkansas (1st) Miss. State (1st) Ole Miss (1st)	62-74 43-58 60-71 48-67 75-59	L L L L W
1996 Chattanoc 1997 Chattanoc 1998 Columbus	oga 12 oga 10 8 oga 7	Tennessee (QF) Auburn (1st) Arkansas (1st) Miss. State (1st) Ole Miss (1st) LSU (QF)	62-74 43-58 60-71 48-67 75-59 81-71	L L L W W
1996 Chattanoc 1997 Chattanoc 1998 Columbus 1999 Chattanoc	oga <u>12</u> oga <u>10</u> 8 oga 7 oga 9	Tennessee (QF) Auburn (1st) Arkansas (1st) Miss. State (1st) Ole Miss (1st) LSU (QF) Georgia (SF) Alabama (1st) Georgia (QF)	62-74 43-58 60-71 48-67 75-59 81-71 62-68	L L L W W L
1996 Chattanoc 1997 Chattanoc 1998 Columbus 1999 Chattanoc 2000 Chattanoc 2001 Memphis	oga 12 oga 10 8 oga 7	Tennessee (QF) Auburn (1st) Arkansas (1st) Miss. State (1st) Ole Miss (1st) LSU (QF) Georgia (SF) Alabama (1st)	62-74 43-58 60-71 48-67 75-59 81-71 62-68 67-63	L L L W W L W
1996 Chattanoc 1997 Chattanoc 1998 Columbus 1999 Chattanoc 2000 Chattanoc	oga <u>12</u> oga <u>10</u> 8 oga 7 oga 9	Tennessee (QF) Auburn (1st) Arkansas (1st) Miss. State (1st) Ole Miss (1st) LSU (QF) Georgia (SF) Alabama (1st) Georgia (QF)	62-74 43-58 60-71 48-67 75-59 81-71 62-68 67-63 45-63	L L L W W L V

2003	N. Little Rock	9	Auburn (1st)	62-68	L
2004	Nashville	11	Vanderbilt (1st)	41-60	L
2005	Greenville	10	Auburn (1st)	57-62	L
2006	N. Little Rock	4	Florida (QF)	88-70	W
			LSU(SF)	52-79	L
2007	Duluth, Ga.	7	Arkansas (1st)	72-57	W
			Georgia (QF)	40-72	L
2008	Nashville	4	Georgia (QF)	57-50	W
			LSU (SF)	49-66	L
2009	N. Little Rock	10	Georgia (1st)	64-82	L
2010	Duluth, Ga.	2	Auburn (QF)	65-54	W
			Miss.State (SF)	76-65	W
			Tennessee (F)	62-70	L
2011	Nashville	2	LSU (QF)	60-58	W
			Vanderbilt (SF)	69-56	W
			Tennessee (F)	65-90	L
2012	Nashville	1	Florida (QF)	71-67	W
			LSU (SF)	61-72	L
14 Tea	im Format	UK S	eed		
2013	Duluth, Ga.	2	Vanderbilt (QF)	76-65	W
			Georgia (SF)	60-38	W
			Texas A&M (F)	67-75	L
2014	Duluth, Ga.	4	Florida (QF)	75-70	W
			South Carolina (SF)	68-58	W
			Tennessee (F)	70-71	L
				67-61	W
2015	Little Rock, Ark	.6	Vanderbilt (2nd)	67-61	~ ~
2015	Little Rock, Ark	.6	Miss. State (QF)	76-67	Ŵ
2015	Little Rock, Ark	.6			
2015	Little Rock, Ark Jacksonville, Fla		Miss. State (QF) Tennessee (SF) LSU (2nd)	76-67	W
			Miss. State (QF) Tennessee (SF)	76-67 75-64	W L
			Miss. State (QF) Tennessee (SF) LSU (2nd)	76-67 75-64 79-71	W L W
		. 5	Miss. State (QF) Tennessee (SF) LSU (2nd) Florida (QF)	76-67 75-64 79-71 92-69	W L W W
2016	Jacksonville, Fla	. 5	Miss. State (QF) Tennessee (SF) LSU (2nd) Florida (QF) South Carolina (SF)	76-67 75-64 79-71 92-69 93-63	W L W U L
2016	Jacksonville, Fla	. 5	Miss. State (QF) Tennessee (SF) LSU (2nd) Florida (QF) South Carolina (SF) Alabama (QF)	76-67 75-64 79-71 92-69 93-63 65-55	W L W L W
2016 2017	Jacksonville, Fla Greenville, S.C.	.5	Miss. State (QF) Tennessee (SF) LSU (2nd) Florida (QF) South Carolina (SF) Alabama (QF) South Carolina (SF)	76-67 75-64 79-71 92-69 93-63 65-55 89-77	W L W L W L
2016 2017	Jacksonville, Fla Greenville, S.C. Nashville Greenville, S.C.	.5 4 9	Miss. State (QF) Tennessee (SF) LSU (2nd) Florida (QF) South Carolina (SF) Alabama (QF) South Carolina (SF) Alabama (2nd)	76-67 75-64 79-71 92-69 93-63 65-55 89-77 71-64	W L W L W L W
2016 2017 2018	Jacksonville, Fla Greenville, S.C. Nashville	.5 4 9	Miss. State (QF) Tennessee (SF) LSU (2nd) Florida (QF) South Carolina (SF) Alabama (QF) South Carolina (SF) Alabama (2nd) Miss. State (QF)	76-67 75-64 79-71 92-69 93-63 65-55 89-77 71-64 81-54	W L W L W L W L
2016 2017 2018 2019	Jacksonville, Fla Greenville, S.C. Nashville Greenville, S.C.	.5 4 9	Miss. State (QF) Tennessee (SF) LSU (2nd) Florida (QF) South Carolina (SF) Alabama (QF) South Carolina (SF) Alabama (2nd) Miss. State (QF) Missouri (QF)	76-67 75-64 79-71 92-69 93-63 65-55 89-77 71-64 81-54 70-68ot	W L W L W L W L L
2016 2017 2018 2019	Jacksonville, Fla Greenville, S.C. Nashville Greenville, S.C.	.5 4 9 4 3	Miss. State (QF) Tennessee (SF) LSU (2nd) Florida (QF) South Carolina (SF) Alabama (QF) South Carolina (SF) Alabama (2nd) Miss. State (QF) Missouri (QF) Tennessee (QF)	76-67 75-64 79-71 92-69 93-63 65-55 89-77 71-64 81-54 70-68ot 86-65	W L W L W L U U L W L W

KENTUCKY IN THE SEC TOURNAMENT (1980-2020)

SEC TOURNAME	NT RECORD: 37-4	1 (.474)
First Round Gam	es: 11-11 (.500)	
Second Round G	ames: 4-0 (1.000)	
Quarterfinal Gan	nes: 16-14 (.533)	
Semifinal Games	:: 5-11 (.313)	
Consolation Gam	ne: 0-1 (.000)	
Championship G	ames: 1-4 (.200)	
1982 - \	N, Tennessee, 80-	74 (H)
2010 - L	, Tennessee, 70-6	2 (N)
2011 - L	, Tennessee, 90-6	5 (N)
2013 - L	., Texas A&M, 75-6	57 (N)
2014 - L	., Tennessee, 71-7	0 (N)
SEC Championship	o Titles: 1 - 1982 (I	JK 80, UT 74)
	<u>UK vs. SEC</u>	Elzy Era
vs. Alabama:	6-0	0-0
vs. Arkansas:	2-1	0-0
vs. Auburn:	2-5	
	7-2	
vs. Georgia:	2-6*	0-0
vs. LSU:	4-8	
		0.0

vs. Ole Miss:	1-10-0
vs. Missouri	0-10-0
vs. Mississippi St.:	5-40-0
vs. South Carolina:	2-20-0
vs. Tennessee:	2-70-0
vs. Texas A&M:	0-10-0
vs. Vanderbilt:	4-30-0

*Includes 1981 consolation game vs. Georgia

INDIVIDUAL RECORDS BY OPPONENTS Points

29 Seimone Augustus (LSU) 3/4/2006

Sophie Cunningham (Missouri) 3/8/19 29

Rickea Jackson (Miss. State) 3/7/20 29

Rebounds

- Lori Monroe (Auburn) 3/3/1983 17 17 Tiffany Clarke (Vanderbilt) 3/5/2011

Field Goals Made Sonya Meadows (Mississippi State) 13

1/30/1981 Seimone Augustus (LSU) 3/4/2006 13

Field Goals Attempted Daisy Casher (MSU) 2/23/1985 26

- Free Throws Made
- Shannon Johnson (South Carolina) 3/4/1994 13

Free Throws Attempted Shannon Johnson (South Carolina) 3/4/1994

3-Point Goals Made

- Angie Bjorklund (Tennessee) 3/6/2011
- 7 Jasmine Lister (Vanderbilt) 3/8/2013

3-Point Goals Attempted 12

- Christi Timmons (USC) 3/4/1994 12 Hannah Cook (Alabama) 3/3/17
- Assists 12 Lea Henry (UT) 2/28/1982

Steals

Armelie Lumanu (MSU) 3/6/2010

Blocked Shots Tamari Key (Tennessee) 3/6/2020

Turnovers

6

- Bonita Branch (LSU) 3/1/1986 10
- Armelie Lumanu (MSU) 3/6/2010 10





2020-21 KENTUCKY WBB ROSTER

BY CLASS

Seniors (3) KeKe McKinney Chasity Patterson Tatyana Wyatt

Juniors (5)

Robyn Benton Blair Green Rhyne Howard Jazmine Massengill Kameron Roach

Sophomores (3)

Dre'una Edwards Olivia Owens Emma King

Freshmen (3)

Treasure Hunt Nyah Leveretter Erin Toller

BY HEIGHT

5-5 Chasity Patterson
5-6Kameron Roach
5-7Erin Toller
5-9Robyn Benton
5-10 Emma King
6-0Blair Green
Jazmine Massengill
6-1KeKe McKinney
6-2 Tatyana Wyatt
Rhyne Howard
Dre'una Edwards
Treasure Hunt
6-3Nyah Leveretter
6-4 Olivia Owens

PRONUNCIATION

Dre'una Edwards (dre-ON-a)

Nyah Leveretter (ni(like high)-uh) (lever-RETT(lke wet)-tur

Tatyana Wyatt (TOT-e-on-uh)

Rhyne Howard (pronounced like RYAN)

				NU	MERICAL
No.	Name	Pos.	CI.	Ht.	Hometown/High School/Previous College
00	Olivia Owens	С	R-So.	6-4	Albany, N.Y./Niskayuna HS/Maryland
1	Robyn Benton	G	Jr.	5-9	Conyers, Ga./Greater Atlanta Christian/Auburn
3	KeKe McKinney	F	Sr.	6-1	Knoxville, Tenn./Fulton HS
5	Blair Green	G	Jr.	6-0	Harlan, Ky/Harlan County HS
10	Rhyne Howard	G	Jr.	6-2	Cleveland, Tenn./Bradley Central HS
12	Treasure Hunt	G	Fr.	6-1	Chattanooga, Tenn./Hamilton Heights Christian Academy
13	Jazmine Massengill	G	Jr.	6-0	Chattanooga, Tenn./Hamilton Heights/Tennessee
14	Tatyana Wyatt	F	Sr.	6-2	Columbus, Ga./Columbus HS
15	Chasity Patterson	G	Sr.	5-5	Houston, Texas/North Shore/Texas
20	Erin Toller	G	Fr.	5-7	Louisville, Ky./Sacred Heart Academy
21	Nyah Leveretter	F	Fr.	6-3	Blythewood, S.C./Westwood HS
23	Kameron Roach	G	R-Jr.	5-6	Hopkins, S.C./Lower Richland HS
34	Emma King	G	Soph.	5-10	Stanford, Ky./Lincoln County HS
44	Dre'una Edwards	F	R-So.	6-2	Las Vegas, Nev./Liberty HS/Utah

NUMERICAL

ALPHABETICAL					
	ЛТ	пμ	ΛD	СЛ	

No.	Name	Pos.	CI.	Ht.	Hometown/High School/Previous College
1	Robyn Benton	G	Jr.	5-9	Conyers, Ga./Greater Atlanta Christian/Auburn
44	Dre'una Edwards	F	R-So.	6-2	Las Vegas, Nev./Liberty HS/Utah
5	Blair Green	G	Jr.	6-0	Harlan, Ky/Harlan County HS
10	Rhyne Howard	G	Jr.	6-2	Cleveland, Tenn./Bradley Central HS
12	Treasure Hunt	G	Fr.	6-2	Chattanooga, Tenn./Hamilton Heights
34	Emma King	G	Soph.	5-10	Stanford, Ky./Lincoln County HS
21	Nyah Leveretter	F	Fr.	6-3	Blythewood, S.C./Westwood HS
13	Jazmine Massengill	G	Jr.	6-0	Chattanooga, Tenn./Hamilton Heights/Tennessee
3	KeKe McKinney	F	Sr.	6-1	Knoxville, Tenn./Fulton HS
00	Olivia Owens	С	R-So.	6-4	Albany, N.Y./Niskayuna HS/Maryland
15	Chasity Patterson	G	Sr.	5-5	Houston, Texas/North Shore/Texas
23	Kameron Roach	G	R-Jr.	5-6	Hopkins, S.C./Lower Richland HS
20	Erin Toller	G	Fr.	5-7	Louisville, Ky./Sacred Heart Academy
14	Tatyana Wyatt	F	Sr.	6-2	Columbus, Ga./Columbus HS

COACHING STAFF

Head Coach: Kyra Elzy (Tennessee, 1999, 2001) – 1st season, 9th at Kentucky Assistant Coach: Niya Butts (Tennessee, 2000; Tennessee Tech, 2002) – 5th season, 10th at Kentucky Assistant Coach: Amber Smith (Kentucky, 2011) – 3rd season, 10th at Kentucky (player/support staff) Interim Assistant Coach: Daniel Boice (Arizona, 2014, 2016) – 1st season, 5th at Kentucky (support staff)

SUPPORT STAFF

Assistant Athletics Director/Women's Basketball: Amy Tilley (Kentucky, 2007) Special Assistant to the Head Coach: Lin Dunn (UT Martin, 1969) Academic Counselor/WBB Admin.: Tiffany Hayden (Kentucky, 2001; Louisville, 2009) Director of Recruiting: Aisha Foy (Radford, 2016; Southeast Missouri State, 2018) Recruiting Assistant: Jackie Clark (Kentucky, 2015; Kentucky, 2017) Coaching Video Coordinator: DeNesha Stallworth (Kentucky, 2013) Staff Support Associate: Carrie Marshall (Kentucky, 2003) Creative Director: Kim Troxall (SCAD, 1994) Senior Athletic Trainer: Courtney Jones (Purdue, 2001) Nutrition Coach: Monica Fowler (Kentucky, 2010) Team Physician: Dr. Robert Hosey (Virginia Tech, 1989) Strength & Conditioning Coach: John Spurlock (Hanover College, 2005) WBB Communications Director: Evan Crane (Kentucky, 2010) WBB Communications Assistant: Cami Moore (Kentucky, 2018) Equipment Manager: Kortez Wilson (Kentucky, 2014)





2020-21 RADIO/TELEVISION CHART



6-4 – R-Soph. – TR – C Albany, N.Y. (Niskayuna HS/Maryland)

TREASURE

6-2 – Fr. – G Chattanooga, Tenn.

HUNT



5-9 – Jr. – TR – G Conyers, Ga. (Greater Atlanta Christian/Auburn)



6-0 – Jr. – G Chattanooga, Tenn. (Hamilton Heights Christian/Tenn.)



6-1 – Sr. – F Knoxville, Tenn. (Fulton HS)



14



6-0 – Jr. – G Harlan County, Ky. (Harlan County HS)

CHASITY



6-2 – Jr. – G Cleveland, Tenn. (Bradley Central HS)



5-7 – Fr. – G Louisville, Ky. (Sacred Heart HS)



12

6-3 – Fr. – F Blythewood, S.C. (Westwood HS)



5-6 – R-Jr. – G Hopkins, S.C. (Lower Richland HS)



5-10 – Soph. – G Stanford, Ky. (Lincoln County HS)



6-2 - R-Soph. - F Las Vegas, Nev. (Liberty HS/Utah)



Head Coach (9th overall at UK) LaGrange, Ky.



Assistant Coach (10th overall at UK) Americus, Ga.



Assistant Coach (10th overall at UK) Winter Haven, Fla.



Interim Assistant Coach (5th Season at UK) Tucson, Ariz.



Asst. AD/Director of Ops. (11th overall at UK) Somerset, Ky.





6-2 – Sr. – F

Columbus, Ga.

TATYANA

WYATT

KING



KENTUCKY. WOMEN'S BASKETBALL





OLIVIA OWENS · 6-4 · RS-SOPHOMORE · CENTER · ALBANY, N.Y.

- In SEC opener, played 17 minutes and scored nine points with two rebounds. Huge defensively vs. MSU, playing 21 mins with 6 points, 4 rebs.
- Earned her first career start against Marshall, scoring 10 points with five rebounds. Went 4-of-6 from the field and 2-of-2 from free throw line.
- Transfered to UK after two seasons at Maryland where she sat out her sophomore season due to medical issues. Played 16 games as a freshman.



ROBYN BENTON · 5-9 · JUNIOR · GUARD · CONYERS, GA.

- Big Shot Rob hit three 3s against Arkansas and Alabama and two against Miss. State. Always seems to make big play. Third on team with 22 steals.
- Best game of the season against Alabama, scoring 15 points with four rebounds going 3-of-5 from 3. Has hit at least one 3 in 15 games.
 Scored nine points in the fourth quarter to help UK earn the come-from-behind win vs. No. 13 IU. Ended with 12 points in the game with a 3.



KEKE MCKINNEY · 6-1 · SENIOR · FORWARD · KNOXVILLE, TENN.

- Scored 10 points with eight rebounds against Florida in the first round with two assists and a huge 3-pointer in the fourth quarter.
- Scored 10+ in three straight games for first time in her career vs. AU, MSU, TAMU. Hit a 3 in 11 SEC games. T6th all-time in blocks with 102.
- Big game against Arkansas with 10 points and seven rebounds, adding a block, steal and an assist in 37 minutes. Had career-high tying 13 vs. UF.



$\textbf{BLAIR GREEN} \cdot \textbf{6-0} \cdot \textbf{JUNIOR} \cdot \textbf{GUARD} \cdot \textbf{HARLAN COUNTY, KY.}$

- Strong 4th quarter vs. Arkansas, scoring 8 of her 10 points in the final stanza, including a 3-pointer and career-high three blocks. Hit 2 3s vs. MSU.
- Career game against Vanderbilt, scoring a career-high 22 points on 7-of-10 FG and 4-of-5 3FG. Added five rebounds and two steals.
- Led Kentucky in scoring in back-to-back games (Vanderbilt, at Auburn). Hit a 3 in 11 games, including four vs. Vandy. Has 3+ rebs in seven games.



RHYNE HOWARD \cdot 6-2 \cdot JUNIOR \cdot GUARD \cdot CLEVELAND, TENN.

- Scored 27 vs. Florida in first round nine in the fourth quarter with six rebounds, four steals and four assists. Has 20+ in 3 straight games.
- Took control of the game vs. #17 UGA, scoring 27 points with four rebounds, four steals, two assists and one block. Has 20+ in 10 games.
- Has scored 1,580 career points sitting 9th in UK history in points scored. Needs 18 more to tie for 8th. Avged. 21.6 ppg, 7.9 rpg in SEC play.



TREASURE HUNT \cdot 6-1 \cdot FRESHMAN \cdot GUARD \cdot CHATTANOOGA TENN.

- Huge off the bench for UK vs. Florida in SECT, scoring nine points with seven rebounds, adding four assists and two steals. Hit a 3 vs. UF.
- First career start vs. Vanderbilt, scoring 11 points, grabbing five rebounds, forcing two blocks and dishing out two assists.
- Played 25 minutes vs. Ole Miss, hitting two 3s with two rebounds, a steal and a block. Hopes to give UK depth off the bench this postseason.



JAZMINE MASSENGILL · 6-0 · JUNIOR · GUARD · CHATTANOOGA TENN.

- First start as a Wildcat vs. Tennessee, scoring a UK career high 11 points and hit a career-high three 3s with three assists. Led UK in assists 5 times.
- Almost had a triple double against Florida, scoring nine points with seven rebounds and 10 assists. Most asts by UK player in SEC game since 2018.
- First UK player to come off bench and have at least seven assists in SEC game since Crystal Riley vs. Florida on Feb. 18, 2010. Has hit a 3 in 9 games.



TATYANA WYATT · 6-2 · SENIOR · FORWARD · COLUMBUS, GA.

- Against home state school UGA, played 22 minutes and scored 11 points with six rebounds. Led UK in rebounds for the second time.
- Played 21 minutes against Tenn. with seven points and seven rebounds, adding an assist. It was the first time this season she has led UK in rebs.
- Made first start this season vs. Alabama, scoring nine points on 3-of-4 shooting, added two rbs, one blk, one ast. Played in 14 games this year.



CHASITY PATTERSON · 5-6 · JUNIOR · GUARD · HOUSTON, TEXAS

- Scored 21 points against Tennessee, going 9-of-16 from the field with five rebounds. Has led UK in scoring five times this season.
- Has recorded 10+ pts in 17 games. Career-high 10 stls vs. Wofford. Second player in program history to record 10 or more steals in a game.
- Has recorded 8+ stls 3 times. Ranks top-five nationally with 70 steals and top-15 nationally with 3.00 steals per game. Naismith DPOY Semifinalist.



ERIN TOLLER · 5-7 · FRESHMAN · GUARD · LOUISVILLE KY.

- Played in the first two games this season scoring six points against Murray State with three steals hitting a 3.
- A talented point guard who is a floor general at the position and can score in a variety of ways ... In-state prospect from Louisville's Sacred Heart.
- First-team all-state by the Herald-Leader after a strong senior season hitting 84 3s with 16.4 points per game and 5.7 rebounds per game.



NYAH LEVERETTER · 6-3 · FRESHMAN · FORWARD · BLYTHEWOOD, S.C.

- Scored three points vs. Murray State in season opener, adding five rebounds and two blocks. Had 8 rebounds vs. Marshall in 22 minutes.
- Best season at Westwood High School was her senior year when she averaged 13.3 points per game and 11.0 rebounds per game.
- South Carolina Basketball Coaches Association AAAA All-State Team in 2019 after averaging 11.9 points and 9.8 rebounds as a junior.



KAMERON ROACH · 5-6 · JUNIOR · GUARD · HOPKINS, S.C.

- Scored her first points in nearly two years, playing 10 minutes vs. Marshall and hitting a 3. She also had two assists and a rebound.
- Played in 13 games in 2018-19 seeing 4.2 minutes per game before she tore her Achilles towards the end of 2018-19 and missed all of last season.
- Saw six minutes in the 2018-19 season opener vs. Alabama State with three steals, four rebounds and recorded her first 3 in a game



EMMA KING · 5-10 · FRESHMAN · GUARD · STANFORD, KY.

- Earned her first two career starts vs. Murray State and Belmont ... Did not score but had 1 reb., 3 asts. and 1 steal vs. MSU and 3 rebs vs. Belmont.
- Played in 15 games last season averaging 7.1 minutes per game ... Best game came in her debut against Mount St. Mary's, hitting two 3s with 7 pts.
- Led Lincoln County in scoring as a senior averaging 18.5 points and 7.3 rebounds while hitting 44.3 percent from the field and 38.2 percent from 3.



DRE'UNA EDWARDS \cdot 6-2 \cdot SOPHOMORE \cdot FORWARD \cdot LAS VEGAS, NEV.

- First UK player since 2016-17 to record three straight double-doubles: 14pts/10rebs vs. IU, 16pts/12rebs vs. K-State and 27pts/15rebs vs. Belmont.
- Has scored 10 or more points in 12 games and has 10 or more rebounds in five games. Had a career-best four blocks vs. DePaul and Vandy.
- Transfered to UK after her freshman season at Utah averaging 11.6 points and 6.7 rebounds en route to Pac-12 Freshman of the Year honors.

ENTUCK K WOMEN'S BASKETBALL

KENTUCKY'S RECORD WHEN ...

KENTUCKY'S RECORD W	/HEN
	ALL
Leading or tied at halftime Trailing at halftime	15-4 2-3
Shoot 50 percent or higher	6-0
Shoot 60 percent or higher	0-0
Shoot less than 50 percent Shoot higher percentage than opp.	11-7 12-0
Shoot lower percentage than opp	5-7
Opp. shoot worse than 50 percent	16-6
Opp. shoot 50 percent or higher Opp. shoot 60 percent or higher	1-1 0-0
Score less than 60 points	0-2
Score 60 or more points	17-5
Score 70 or more points Score 80 or more points	14-2 7-1
Score 90 or more points	2-0
Score 100 or more points	0-0 0-0
Opp. score 30 or less points Opp. score 40 or less points	1-0
Opp. score 50 or less points	4-0
Opp. score 60 or less points Opp. score 70 or less points	9-0 13-1
Opp. score 80 or less points	15-6
Opp. score 60 or more points	9-7
Opp. score 70 or more points Opp. score 80 or more points	4-7 2-1
Opp. score 90 or more points	0-0
Outrebound or same as opponent	11-1
Outrebounded by opponent Commit fewer turnovers than opp.	6-6 10-4
Commit same turnovers as opp.	0-0
Commit more turnovers than opp.	7-3
Commit single digit turnovers Force 20 or more turnovers	3-2 3-0
Force 25 or more turnovers	1-0
Make 6 or more 3-pointers	14-3
Make 5 or fewer 3-pointers Opp. make 6 or more 3-pointers	3-4 4-1
Opp. make 5 or fewer 3-pointers	13-6
Game decided by 10 pts or less: Game decided by 1-5 pts:	8-3 4-3
Game decided by 1-5 pts.	4-0
Game decided by 11-15 pts: Game decided by 16+ pts:	4-1
Overtime games:	5-3 1-0
Televised games:	16-6
SEC Network+	5-1
ESPNU ESPN2	1-0 0-1
ESPN	0-2
SEC Network ESPN+	10-2 1-0
ACC Network Extra	0-0
Games vs. AP ranked opponents:	5-5
Games vs. AP Top 10 Games following a loss:	1-3 6-1
Games following a win:	10-6
More points in the paint than opp.: Fewer points in the paint than opp.:	8-0 8-7
Same points in the paint than opp.:	1-0
More points off turnovers:	13-4
Fewer points off turnovers: Same points off turnovers:	3-3 1-0
More bench points than opp.:	12-5
Fewer bench points than opp.: Same bench points as opp.:	3-2 2-0
More 2nd-chance points than opp.:	7-4
Fewer 2nd-chance points than opp.:	8-3
Same 2nd-chance points as opp.: One UK player scores 10+:	2-0 0-1
Two UK players score 10+:	3-3
Three UK players score 10+	6-2
Four UK players score 10+: Five UK players score 10+:	7-1 1-0
Six UK players score 10+:	0-0
Seven UK players score 10+: Eight UK players score 10+:	0-0 0-0
On Monday:	1-0
On Tuesday:	0-0
On Wednesday: On Thursday:	3-1 6-2
On Friday:	0-0
On Saturday:	1-0
On Sunday: In November:	6-4 2-0
In December:	5-1
In January: In February:	6-3 3-3
In March:	1-0
In April:	0-0

0-0

	CAREER DOUBLE-DOUBLES
<u>SEC</u>	TATYANA WYATT: 1 CAREER (0 SEASON)
9-3 0-3	2017-18 (1)
3-0	20 points, 10 rebounds vs. Evansville, 12-5-17
0-0 6-6	KEKE MCKINNEY, 2 CAREER (4 CEACON)
6-0	KEKE MCKINNEY: 2 CAREER (1 SEASON) 2020-21 (1)
3-6	10 points, 10 rebounds vs. Belmont, 11-29-20
8-6 1-0	2019-20 (1)
0-0	10 points, 10 rebounds vs. Stetson, 11-13-19
0-2 9-4	
7-1	RHYNE HOWARD: 17 CAREER (6 SEASON)
4-0 1-0	2020-21 (6)
0-0	18 points, 12 rebounds at DePaul, 12-16-20 24 points, 10 rebounds vs. Arkansas, 12-31-20
0-0 0-0	33 points, 10 rebounds at Miss. State, 1-3-21
0-0	22 points, 10 rebounds vs. Missouri, 1-31-21
3-0 5-1	26 points, 10 rebounds at Ole Miss, 2-4-21
8-6	21 points, 16 rebounds vs. Ole Miss, 2-28-21
6-6 4-6	2019-20 (6)
2-0	14 points, 11 rebounds vs. Mount St. Mary's, 11-5-19
0-0 4-0	13 points, 11 rebounds at Virginia, 11-16-19 22 points, 11 rebounds vs. Texas A&M, 1-17-20
5-6	26 points, 12 rebounds at LSU, 1-19-20
4-4 0-0	26 points, 10 rebounds vs. Miss. State, 2-16-20
5-2	24 points, 11 rebounds vs. South Carolina, 2-23-20
2-2 0-0	2018-19 (5)
0-0	25 points, 12 rebounds vs. North Carolina, 11-24-18
8-2	17 points, 10 rebounds vs. Morehead State, 11-28-18
1-4 3-0	25 points, 10 rebounds at Louisville, 12-09-18
6-6	20 points, 11 rebounds vs. Ole Miss, 1-13-19 18 points, 14 rebounds vs. Arkansas, 2-17-19
6-2 3-2	
3-0	DRE'UNA EDWARDS: 4 CAREER (4 SEASON)
3-1 0-3	2020-21 (4)
1-0	27 points, 15 rebounds vs. Belmont, 11-29-20
8-6 1-1	16 points, 12 rebounds at Kansas State, 12-3-20
0-0	14 points, 10 rebounds vs. Indiana, 12-6-20
0-1 0-2	18 points, 11 rebounds at DePaul, 12-16-20
8-2	CHASITY PATTERSON: 1 CAREER (1 SEASON)
0-0 0-0	2020-21 (1)
4-4	17 points, 10 steals vs. Wofford, 12-19-20
1-3 4-1	
5-5	
2-0 6-6	
1-0	
6-4 2-2	
1-0	
7-4 1-2	
1-0	
3-3 5-3	
1-0	
0-1 2-3	
3-2	
3-0 1-0	
0-0	
0-0 0-0	
1-0	
0-0 0-0	
5-2	
0-0 0-0	
0-0 3-4	
0-0 0-0	
6-3	
3-3	
0-0 0-0	

20-POINT SCORING GAMES

20	-POINT SCORING G	AMES
RHYNE HO	WARD	42
29	vs. Southern	11/11/18
20	vs. UCLA	11/23/18
25	vs. North Carolina	11/24/18
25	at Louisville	12/09/18
25	vs. Murray State	12/21/18
20	vs. Ole Miss	1/13/19
21	at Texas A&M	1/27/19
23	at Alabama	2/11/19
25	vs. Missouri	3/8/19
21 24	at NC State vs. Stetson	3/25/19
24	vs. Morehead State	11/13/19 11/21/19
27	vs. Grambling State	11/21/19
29	vs. Charlotte	12/04/19
30	vs. Samford	12/08/19
26	vs. Louisville	12/15/19
29	at California	12/21/19
28	at South Carolina	01/02/20
37	vs. Tennessee	01/05/20
43	at Alabama	01/09/20
22	at Florida	01/12/20
24	vs. Texas A&M	01/16/20
26	at LSU	01/19/20
20	at Arkansas	02/09/20
26	vs. Mississippi State	02/16/20
21	at Ole Miss	02/20/20
24	vs. South Carolina	02/23/20
25	vs. Georgia	02/27/20
26 24	at Vanderbilt vs. Tennessee	03/01/20 03/06/20
24	vs. Mississippi State	03/07/20
20	vs. Indiana	12/06/20
24	vs. Arkansas	12/31/20
33	at Mississippi State	01/03/21
22	at Texas A&M	01/07/21
32	vs. South Carolina	01/10/21
22	vs. Missouri	01/31/21
26	at Ole Miss	02/04/21
31	at Florida	02/15/21
27	at Georgia	02/25/21
21	vs. Ole Miss	02/28/21
27	vs. Florida	03/04/21
TATVANA		1
TATYANA V 20	vs. Evansville	12/5/17
20	vs. Evalisville	12/3/1/
CHASITY P	ATTERSON	6
20	at Florida	01/12/20
25	vs. Florida	02/02/20
32	at Arkansas	02/09/20
30	vs. Murray State	11/25/20
22	at DePaul	12/16/20
21	vs. Tennessee	02/11/21
DRE'UNA E		1
27	vs. Belmont	11/29/20
		11, 20, 20
BLAIR GRE		1
22	vs. Vanderbilt	1/17/21
1		



KENTUCKY



		STARTI	NG LINEUP	RECORDS		
Team	G	G	G	F	F	Result
Murray St.	Patterson	King	Green	Edwards	McKinney	W, 86-60
Belmont	Patterson	King	Green	Edwards	McKinney	W, 70-50
Kansas St.	Patterson	Howard	Green	Edwards	McKinney	W, 60-49
Indiana	Patterson	Howard	Green	Edwards	McKinney	W, 72-68
Marshall	Patterson	Howard	Green	Edwards	Owens	W, 79-45
Samford	Patterson	Howard	Green	Edwards	McKinney	W, 88-54
DePaul	Patterson	Howard	Green	Edwards	McKinney	L, 86-82
Wofford	Patterson	Howard	Green	Edwards	McKinney	W, 98-37
Arkansas	Patterson	Howard	Green	Edwards	McKinney	W, 75-64
Miss. State	Patterson	Howard	Green	Edwards	McKinney	W, 92-86ot
TAMU	Patterson	Howard	Green	Edwards	McKinney	L, 77-60
S. Carolina	Patterson	Howard	Green	McKinney	Owens	L, 75-70
Vanderbilt	Patterson	Hunt	Green	McKinney	Owens	W, 80-73
Auburn	Patterson	Howard	Green	McKinney	Owens	W, 76-71
Tennessee	Patterson	Howard	Green	McKinney	Owens	L, 70-53
Alabama	Patterson	Howard	Green	McKinney	Wyatt	W, 81-68
Missouri	Patterson	Howard	Green	McKinney	Wyatt	W, 61-55
Ole Miss	Patterson	Howard	Green	McKinney	Wyatt	L, 72-60
Tennessee	Massengill	Patterson	Howard	McKinney	Wyatt	W, 71-56
Florida	Massengill	Patterson	Howard	McKinney	Wyatt	W, 88-80
S. Carolina	Massengill	Patterson	Howard	McKinney	Wyatt	L, 76-55
Georgia	Massengill	Patterson	Howard	McKinney	Wyatt	W, 62-58
Ole Miss	Roach	Patterson	Howard	McKinney	Wyatt	L, 73-69
Florida	Massengill	Paterson	Howard	McKinney	Wyatt	W, 73-64
Record by Lin	eups:					
1.	Patterson	Howard	Green	Edwards	McKinney	6-2
2.	Patterson	King	Green	Edwards	McKinney	2-0
3.	Patterson	Howard	Green	Edwards	Owens	1-0
4.	Patterson	Howard	Green	McKinney	Owens	1-2
5.	Patterson	Hunt	Green	McKinney	Owens	1-0
6.	Patterson	Howard	Green	McKinney	Wyatt	2-1
7.	Massengill	Patterson	Howard	McKinney	Wyatt	4-1
8.	Roach	Patterson	Howard	McKinney	Wyatt	0-1
bold indicates	s last starting line	eup used			-	

2020-21 HONORS

RHYNE HOWARD Cheryl Miller Award Preseason Watch List Naismith Trophy Preseason Watch List WBCA Wade Trophy Preseason Watch List • Wooden Award Preseason Top 30 Watch List • SEC Preseason Player of the Year (coaches and media) SEC Preseason All-SEC First Team (coaches and media) • AP First-Team Preseason All-American (unanimous) espnW National Player of the Week (1/4/21) • CSM National Player of the Week (1/4/21) • SEC Player of the Week (1/5/21) • Naismith Trophy National Player of the Week (1/5/21) NCAA Starting 5 of the Week (1/7/21) Wooden Award Late Season Top 20 (2/1/21) • Cheryl Miller Award Top 10 Watch List (2/3/21) Dawn Staley Award Late Season Watch List (2/5/21) • Naismith Trophy Player of the Year Semifinalist (3/2/21) • SEC Player of the Year (coaches) All-SEC First Team (coaches) Cheryl Miller Award Top 5 Finalist (3/4/21) KYRA ELZY • espnW National Coach of the Week (1/4/21) USBWA Team of the Week (1/5/21) CHASITY PATTERSON

• Naismith Defensive POY Watch List (1/26/21)

• Naismith Defensive POY Semifinalist (2/23/21)

• SEC All-Defensive Team (coaches)

- IF THE CROWN FITS, WEAR IT RHYNEHOWARD.COM
- Rhyne Howard is at it again this season, showing she is the BEST PLAYER
 IN COLLEGE BASKETBALL. The guard has been amazing for UK this season, averaging a team-best 20.1 points per game with 7.4 rebounds per game.
 Howard leads UK with 46 3-pointers made adding a team-best 77 assists. She is second with 48 steals all while playing three fewer games.
- Howard is the only power five player in the nation averaging over 20 points per game and 7.4 rebounds per game with at least 44 steals and 77 assists. She is one of two players overall in the nation to claim that type of overall stat line. The other is from Fresno State.
- The best part of Howard's 2020-21 season is she has so much talent around her it amplifies all her skills because she can show she is more than just a scorer. Howard can help the team with rebounds or assists or steals or defense. She truly can do it all and is showing it.
- A true example of that was her performance vs. Tennessee, scoring eight points but effecting the game by leading the team with seven rebounds, seven steals and six assists.
- Howard has scored 10+ points in every game but two this season, 20+ in 11 games and 30+ in three games.
- Her best outings have come against ranked opponents.
- * vs. No. 13 Indiana 22 points, 3 3s, 4 rebounds, 2 assists, 1 steal
- * at No. 24 DePaul 18 points, 12 rebounds, 5 steals
- * vs. No. 10 Arkansas 24 points, 4 3s, 10 rebounds, 4 assists, 1 block
- * at No. 12 Miss. State 33 points, 4 3s, 10 rebs, 6 assists, 1 block, 1 steal
- * at No. 8 Texas A&M 22 points, 6 rebounds, 5 assists, 2 steals
- * vs. No. 5 South Carolina 32 points, 7 rebounds, 3 assists, 2 steals, 1 block
- * vs. No. 17 Georgia 27 points, 4 rebounds, 4 steals, 2 assists, 1 block
- Her best performance came at No. 12 Mississippi State, scoring 33 points with 10 rebounds and six assists. She scored 25 points in the fourth quarter and overtime and scored 25 of Kentucky's final 31 points, including 10 of 14 in overtime.

- She had 31 points at Florida, hitting four 3s and adding nine rebounds and then had 27 at Georgia, hitting 4-of-4 from 3 with four steals.
- Howard has scored 1,580 career points sitting 9th in UK history in points scored. She needs 18 more to tie Pam Browning for 8th. Howard is the second player in school history to reach 1,500 career points prior to their senior season (Valerie Still).
- In 80 career games, Howard has ...
 - * Hit at least one 3 in 70 career games, including 17 games this season.
 - * Made three or more 3s in 35 career games, including 9 games this season.
- * Made five or more 3s in 11 career games.
- * Scored 10+ points in 71 career games, including 19 games this season.
- * Scored 15+ points in 57 career games, including 14 games this season.
- * Scored 20+ points in 42 career games, including 11 games this season.
- * Scored 25+ points in 24 career games, including six games this season.
- * Scored 30+ points in 6 career games, including three games this season.
- * Led UK in scoring in 51 career games, including 13 games this season.
- * Led UK in rebounding in 44 career games, including 12 games this season.
- * Led UK in assists in 27 career games, including 11 games this season.
- * Led UK in steals in 28 career games, including five games this season.
- * Led UK in blocks in 30 career games, including nine games this season.
- * Has 17 career double-doubles, including six this season.

RHYNE HOWARD VS. RANKED TEAMS

GP	GS	Min	FG%	3PT%	FT%	R/G	A/G	STL	BLK	PTS/G
10	10	36.0	.460	.386	.784	6.9	3.2	25	8	21.2
8	8	35.1	.395	.319	.762	7.6	2.8	12	8	26.4
10	10	30.4	.422	.358	.607	5.6	1.7	21	4	15.0
28	28	33.8	.425	.352	.739	6.6	2.5	58	20	20.5
	10 8 10	10 10 8 8 10 10	101036.08835.1101030.4	101036.0.4608835.1.395101030.4.422	10 10 36.0 .460 .386 8 85.1 .395 .319 10 10 30.4 .422 .358	10 10 36.0 .460 .386 .784 8 8 35.1 .395 .319 .762 10 10 30.4 .422 .358 .607	10 10 36.0 .460 .386 .784 6.9 8 8 35.1 .395 .319 .762 7.6 10 10 30.4 .422 .358 .607 5.6	10 10 36.0 .460 .386 .784 6.9 3.2 8 8 35.1 .395 .319 .762 7.6 2.8 10 10 30.4 .422 .358 .607 5.6 1.7	10 10 36.0 .460 .386 .784 6.9 3.2 25 8 8 35.1 .395 .319 .762 7.6 2.8 12 10 10 30.4 .422 .358 .607 5.6 1.7 21	GP GS Min FG% 3PT% FT% R/G A/G STL BLK 10 10 36.0 .460 .386 .784 6.9 3.2 25 8 8 85.1 .395 .319 .762 7.6 2.8 12 8 10 10 30.4 .422 .358 .607 5.6 1.7 21 4 28 28 33.8 .425 .352 .739 6.6 2.5 58 20



SCORING AVERAGE

2. RHYNF HOWARD

1. Valerie Still

3. Leslie Nichols

4. Pam Browning

5. A'dia Mathies

7. Victoria Dunlap

9. Evelyn Akhator

10. Makayla Epps

6. Bebe Croley

8. SeSe Helm

1. Sara Potts

2. Maci Morris

3. RHYNE HOWARD

4. Jennifer O'Neill

5. A'dia Mathies

6. Keyla Snowden

7. Stacey Reed

8. Jenny Pfeiffer



CATS IN THE RECORD BOOKS IND. CAREER RECORDS 1.000 POINT CLUB 23.2 19.8 18.2 14.9 14.4 14.2 13.9 13.8 13.7 13.5 **3-POINT FIELD GOALS MADE** 271 252 204 197 177 176 175 162 719

3-POINT FIELD GOALS ATT. 1. Sara Potts 2. Maci Morris 613 3. Jennifer O'Neill 564 4. Stacey Reed 548 5. RHYNE HOWARD 539 6. A'dia Mathies 481 7. Keyla Snowden 477 8. Jenny Pfeiffer 467 9. Carly Morrow 395 10. Christina Jansen 388

3-PT FG % (MIN. 200 ATT.)

	,
1. Maci Morris	41.1
2. Kristi Cushenberry	39.7
3. RHYNE HOWARD	37.8
4. Sara Potts	37.7
5. Keyla Snowden	36.9
6. Jodie Whitaker	36.8
A'dia Mathies	36.8
8. Shaunda Roberts	36.2
9. Tiffany Wait	36.1
10. Mia Daniel	35.5

BLOCKS

1. Sarah Elliott	195
2. Victoria Dunlap	178
3. Valerie Still	156
4. Azia Bishop	152
5. J. Humphrey	107
6. Leslie Nichols	102
KEKE MCKINNEY	102
8. Samarie Walker	96
9. Laura Meadows	95
STEALS PER GAME (MIN. 7	5 STEALS)
1. Stacey Reed	2.710
2. Leslie Nichols	2.504

2. Leslie Nichols	2.504				
3. Rita Adams	2.427				
4. Victoria Dunlap	2.310				
5. A'dia Mathies	2.286				
6. Patty Jo Hedges	2.266				
7. Taylor Murray	2.259				
8. CHASITY PATTERSON	2.225				
9. RHYNE HOWARD	2.202				
10. Christina Jansen 2.140					
11. LaTonya McDole 2.076					

1. Valerie Still, 2,763 2. A'dia Mathies, 2,014 3. Victoria Dunlap, 1,846 4. Leslie Nichols, 1,797 5. Makayla Epps, 1,790 6. Maci Morris, 1,692 7. Samantha Mahoney, 1,601 8. Pam Browning, 1,598 9. RHYNE HOWARD, 1,580 10. Sara Potts, 1,563 11. Sarah Elliott. 1.502 12. Elisabeth Lukschu, 1,488 13. Selia "SeSe" Helm, 1,487 14. Stacey Reed, 1,482 15. Jennifer O'Neill, 1,449 16. Tiffany Wait, 1,445 17. Jodie Whitaker, 1,433 18. Taylor Murray, 1,359 19. Kristi Cushenberry, 1,358 20. Belitta Croley, 1,339 21. Bria Goss, 1,318 22. Stacy McIntyre, 1,215 23. Maria Donhoff, 1,187 24. LaTonya McDole, 1,180 25. Lea Wise, 1,179 26. Patty Jo Hedges, 1,176 27. Jocelyn Mills, 1,170 28. Karen Mosley, 1,135 29. Janet Timperman, 1,080 30. Tedra Eberhart, 1,071 31. Kim Denkins, 1,057 32. Debbie Miller, 1,031 33. Laura Meadows, 1,024

Janee Thompson, 1,024 35. Sandy Harding, 1,023

STAT SUPERLATIVES

Here are some UK career statistical superlatives among current players:

Most Games Played: 110 KeKe McKinney

Most Games Started: 91 KeKe McKinnev

Consecutive Games Started: 24 by Chasity Patterson

Games with Double-Figure Scoring:

	2020-21	Career
Rhyne Howard	19	71
Dre'una Edwards	12	30
Chasity Patterson	17	28
Tatyana Wyatt	1	21
Blair Green	6	16
KeKe McKinney	7	17
Robyn Benton	7	7
Treasure Hunt	2	2
Olivia Owens	2	2
Jazmine Massengill	1	1

Current Streak of Consecutive Games Played with Double-Figure Scoring:

5 by Rhyne Howard 1 by KeKe McKinney

Games with Double-Figure Rebounding:

	<u>2020-21</u>	Career
Rhyne Howard	6	18
Dre'una Edwards	5	5
KeKe McKinney	1	4
Tatyana Wyatt	0	2

Consecutive Games with Double-Figure Rebounding: n/a

Games with a Double-Double:

	<u>2020-21</u>	Career
Rhyne Howard	6	17
Dre'una Edwards	4	4
Tatyana Wyatt	0	1
KeKe McKinney	1	2
Chasity Patterson	1	1

Consecutive Games with Double-Double:

n/a

40-point games: Rhyne Howard	<u>2020-21</u> 0	<u>Career</u> 1
30-point games: Rhyne Howard Chasity Patterson	2020-21 3 1	Career 6 2
20-point games:	2020-21	Career
Rhyne Howard	11	42
Chasity Patterson	3	6
Tatyana Wyatt	0	1
Dre'una Edwards	2	2
Blair Green	1	1

Consecutive 20-point games: 3 by Rhyne Howard

Consecutive Games with a 3-pointer:

2 by Treasure Hunt 1 by Rhyne Howard

1 by KeKe McKinney

1 by Jazmine Massengill

Consecutive Games with at least one steal: 3 by Rhyne Howard

2 by Treasure Hunt

1 by Dre'una Edwards

KENTUCKY.



WHEN WAS THE LAST TIME ...

SCORING

- A player scored 40+ points: 43, Rhyne Howard, at Alabama, 1-9-20
- A player scored 30+ points: 31, Rhyne Howard at Florida, 2-15-21
- A player scored 25+ points: 27, Rhyne Howard vs. Florida, 3-4-21

A player scored 20+ points: 21, Rhyne Howard vs. Ole Miss, 2-28-21 Player came off the bench to score 20 or more points: 32, Chasity Patterson at Arkansas, 2-9-20

- Two players score 20 or more points in a game: 20 Rhyne Howard and 32 Chasity Patterson at Arkansas, 2-9-20
- Three players had 20 or more points in a game: vs. Morehead St., 11-18-15 (28, Alexis Jennings; 22, Janee Thompson; 21 Makayla Epps) Two players score 30 points or more in a game: n/a
- A player record five or more consecutive 20-plus point games: 8 by Rhyne Howard (20 at Arkansas, 2-9-20; 26 vs. MSU, 2-16-20; 21 at Ole Miss, 2-20-20; 24 vs. SC, 2-23-20; 25 vs. UGA, 2-27-20; 26 at VU, 3-1-20; 24 vs. Tennessee, 3-6-20; 26 vs. Miss. St., 3-7-20)
- A player record four or more consecutive 20-plus point games: 4 by Rhyne Howard (24 vs. Arkansas, 12-31-20; 33 at Miss. St., 1-3-21; 22 at TAMU, 1-7-21; 32 vs. S.Carolina, 1-12-21)
- A player record three or more consecutive 20-plus point games: 3 by Rhyne Howard (27 at Georgia, 2-25-21; 21 vs. Ole Miss, 2-28-21; 27 vs. Florida, 3-4-21)
- A player record back-to-back 20-plus point games: 3 by Rhyne Howard (27 at Georgia, 2-25-21; 21 vs. Ole Miss, 2-28-21; 27 vs. Florida, 3-4-21)
- A player record four or more consecutive 25-plus point games: 5 by Rhyne Howard (26 vs. UofL, 12-15-19; 29 at Cal, 12-21-19; 28 at South Carolina, 1-2-20; 37 vs. Tennessee, 1-5-20; 43 at Alabama, 1-9-20)
- A player record back-to-back 30-plus point games: Rhyne Howard 37 vs. Tennessee, 1-5-20; 43 at Alabama, 1-9-20
- A player score 15 or more points in the 1st half: 16, Rhyne Howard vs. Florida, 3-4-21
- A player score 15 or more points in the 2nd half and OT: 15, Rhyne Howard at Georgia, 2-25-21
- A player score 20+ points in the 1st half: 26, Rhyne Howard vs. Louisville, 12-15-19
- A player score 20+ points in the 2nd half and OT: 25, Rhyne Howard at Miss. State, 1-3-21
- A player hit a last-second shot to win the game: Rhyne Howard at Cal, 12-21-19 (hit the game-winning basket with 3.2 remaining in the contest to put Kentucky up 63-61)
- A freshman score 25 points or more: 25, Rhyne Howard vs. Missouri, 3-8-19

All five starters in double figures: vs. Oklahoma, 3-21-16 No player scored in double figures: vs. LSU, 1-16-03

DOUBLE-DOUBLES

- A player record a double-double: Rhyne Howard (21pts/16rebs), vs. Ole Miss, 2-28-21
- 10-20 Game: Evelyn Akhator (14pts/23rebs), vs. Ohio State, 3-19-17
- **20-20 Game:** Valerie Still (42 pts/20 rbs) vs. Charleston, 12-19-82
- 20-10 Game: Rhyne Howard (21pts/16rebs) vs. Ole Miss, 2-28-21
- 30-10 Game: Rhyne Howard (33 pts/10 rbs) at Miss. St., 1-3-21
- More than one player with a double-double in the same game: Dre'una Edwards (18pts/11rebs) and Rhyne Howard (18pts/12rebs) at DePaul, 12-16-20
- Three players with a double-double in the same game: Alexis Jennings (28pts/13rebs), Evelyn Akhator (12pts, 16rebs), Makayla Epps (21pts, 11rebs,12asts) vs. Morehead State, 11-18-15
- A player record back-to-back double-doubles: Rhyne Howard (22pts/10rebs) vs. Mizzou, 1-31-21; (26pts/10rebs) at Ole Miss, 2-4-21 More than one player record back-to-back double-doubles: Victoria

Dunlap (11 pts/12 rbs) and Eleia Roddy (13 pts/10 rbs) vs. NCAT, 1-1-09; Victoria Dunlap (20 pts/15 rbs) and Eleia Roddy (11 pts/10 rbs) vs. Miami (Ohio), 1-3-09

- Double-Double in Points and Rebs: Rhyne Howard (21pts/16rebs) vs. Ole Miss, 2-28-21
- Double-Double in Points and Assists: Taylor Murray (23pts/10 ast) vs. UNC, 11-24-18
- Double-Double in Points and Blocks: n/a
- Double-Double in Points and Steals: Chasity Patterson (17pts/10stls) vs. Wofford, 12-19-30

A player record four or more consecutive double-doubles: 5 by Evelyn Akhator (10pts/14rebs) vs. Washington, 3-25-16, (18pts/10rebs) vs. Miami, 11-11-16, (28pts/13rebs) vs. Albany, 11-12-16, (17pts/11rebs) vs. New Hampshire, 11-17-16, (12pts/14rebs) at Colorado, 11-19-16

A player record five or more consecutive double-doubles: 5 by Evelyn Akhator (10pts/14rebs) vs. Washington, 3-25-16, (18pts/10rebs) vs. Miami, 11-11-16, (28pts/13rebs) vs. Albany, 11-12-16, (17pts/11rebs) vs. New Hampshire, 11-17-16, (12pts/14rebs) at Colorado, 11-19-16

A player record a triple-double in a game: (2nd in school history) Makayla Epps, vs. Morehead State, (21pts, 12ast, 11 rebs) 11-18-15

- A player record a perfect game (at least five FGs made): Makayla Epps vs. Middle Tennessee, 12-12-14 (6-of-6 FGs)
- 5 or more players score in double figures: 5 at Ole Miss (2-20-20) -Howard (21), Green (10), Patterson (15), Haines (15), Roper (10)
- 6 or more players score in double figures: 6 vs. WCU (12-18-18) Wyatt (16), Morris (13), Howard (18), Murray (11), Paschal (11), Roper (12)
- 7 or more players score in double figures: 8 vs. Lipscomb (11-21-13) - Stallworth (14), Walker (10), Thompson (16), Goss (18), Evans (12), O'Neill (11), Pinkett (15), Harper (12)

FIELD GOALS

Made 12 FG in a game: 12, Rhyne Howard at Florida, 2-15-21 Made 13 FG in a game: 13, Rhyne Howard vs. South Carolina, 1-10-21 Made 14 FG in a game: 14, Rhyne Howard at Alabama, 1-9-20 Made 15 FG in a game: 18, Makayla Epps vs. Mississippi State, 1-12-15 Made 16 FG in a game: 18, Makayla Epps vs. Mississippi State, 1-12-15 Made 17 FG in a game: 18, Makayla Epps vs. Mississippi State, 1-12-15 Made 18 FG in a game: 18, Makayla Epps vs. Mississippi State, 1-12-15

FIELD GOALS ATTEMPTED

Attempted 29 FG in a game: 30, Makayla Epps vs. Miss. State, 1-12-15 Attempted 28 FG in a game: 30, Makayla Epps vs. Miss. State, 1-12-15 Attempted 27 FG in a game: 27, Rhyne Howard vs. Tennessee, 1-5-20 Attempted 26 FG in a game: 26, Rhyne Howard at Ole Miss, 2-4-21 Attempted 25 FG in a game: 25, Rhyne Howard vs. Ole Miss, 2-28-21 Attempted 24 FG in a game: 25, Rhyne Howard vs. Ole Miss, 2-28-21 Attempted 23 FG in a game: 25, Rhyne Howard vs. Ole Miss, 2-28-21 Attempted 23 FG in a game: 25, Rhyne Howard vs. Ole Miss, 2-28-21 Attempted 22 FG in a game: 25, Rhyne Howard vs. Ole Miss, 2-28-21 Attempted 21 FG in a game: 25, Rhyne Howard vs. Ole Miss, 2-28-21 Attempted 21 FG in a game: 25, Rhyne Howard vs. Ole Miss, 2-28-21 Attempted 21 FG in a game: 25, Rhyne Howard vs. Ole Miss, 2-28-21

THREE-POINTERS

A player with 5 in a game: 5, Rhyne Howard vs. Tennessee, 3-6-20 A player with 6 in a game: *7, Rhyne Howard at Alabama, 1-9-20 A player with 7 in a game: *7, Rhyne Howard at Alabama, 1-9-20 Attempted 10 or more in a game: 11, Rhyne Howard at VU, 3-1-20 Made 7+ in back-to-back games: *7, Rhyne Howard at Alabama, 1-9-20

FREE THROWS

Made 10 FT in a game: 10, Rhyne Howard at Ole Miss, 2-4-21 Made 11 FT in a game: 12, Chasity Patterson vs. Murray St., 11-25-20

KENTUCKY



WHEN WAS THE LAST TIME ...

MINUTES

Made 12+ FT in a game: 12, Chasity Patterson vs. Murray St., 11-25-20 Attempted 10 FT in a game: 11, Rhyne Howard vs. Ole Miss, 2-28-21 Attempted 11 FT in a game: 11, Rhyne Howard vs. Ole Miss, 2-28-21 Attempted 12 FT in a game: 14, Rhyne Howard at Ole Miss, 2-4-21 Attempted 15+ FTs in a game: 15, Makayla Epps vs. Miami,11-11-16 Hit 100% (10+ attempts): Jaida Roper, 02-27-20 (11-11) vs. Georgia

REBOUNDS

A player with 10+ rebounds: 16, Rhyne Howard vs. Ole Miss, 2-28-21
A player with 11+ rebounds: 16, Rhyne Howard vs. Ole Miss, 2-28-21
A player with 12+ rebounds: 16, Rhyne Howard vs. Ole Miss, 2-28-21
A player with 13+ rebounds: 16, Rhyne Howard vs. Ole Miss, 2-28-21
A player with 13+ rebounds: 16, Rhyne Howard vs. Ole Miss, 2-28-21
A player with 13+ rebounds: 16, Rhyne Howard vs. Ole Miss, 2-28-21
A player with 15+ rebounds: 16, Rhyne Howard vs. Ole Miss, 2-28-21
A player with 15+ rebounds: 16, Rhyne Howard vs. Ole Miss, 2-28-21
A player with 16+ rebounds: 16, Rhyne Howard vs. Ole Miss, 2-28-21
A player with 16+ rebounds: 16, Rhyne Howard vs. Ole Miss, 2-28-21
A player with 16+ rebounds: 23, Evelyn Akhator vs. Ohio St., 3-19-17
A player with 18+ rebounds: 23, Evelyn Akhator vs. Ohio St., 3-19-17
A player with 20+ rebounds: 23, Evelyn Akhator vs. Ohio St., 3-19-17
A player with 21+ rebounds: 23, Evelyn Akhator vs. Ohio St., 3-19-17
A player with 25+ rebounds: 23, Evelyn Akhator vs. Ohio St., 3-19-17
A player with 25+ rebounds: 23, Evelyn Akhator vs. Ohio St., 3-19-17
A player with 25+ rebounds: 23, Evelyn Akhator vs. Ohio St., 3-19-17
A player with 25+ rebounds: 23, Evelyn Akhator vs. Ohio St., 3-19-17
A player with back-to-back games with 15+ rebounds: Evelyn Akhator 15 rebs at Alabama (1-12-17); 16 rebs vs. Georgia (1-15-17)

- **10+ Rebs in 3 consecutive games:** 3, Dre'una Edwards (11-29-20 12-6-20)
- **10+ Rebs in four consecutive games:** 5, Evelyn Akhator (3-25-16 11-19-16)
- **10+ Rebs in five consecutive games:** 5, Evelyn Akhator (3-25-16 11-19-16)
- 10+ Rebs in six consecutive games: 7, Eleia Roddy (2008)

Two players grab 10+ rebounds in a game: 11, Edwards and 10, Howard at Mississippi State, 1-3-21

Three players grab 10+ rebounds in a game: 16, Akhator; 13, Jennings; 11, Epps vs. Morehead State, 11-18-15

ASSISTS

- A player with 8+ assists in a game: 10, Jamzine Massengill, at Florida, 2-15-21
- A player with 9+ assists in a game: 10, Jamzine Massengill, at Florida, 2-15-21
- A player with 10+ assists in a game: 10, Jamzine Massengill, at Florida, 2-15-21
- A player with 11+ assists in a game: 11, Taylor Murray vs. UF, 2-19-17
- A player with 12+ assists in a game: 12, Makayla Epps vs. Morehead State, 11-18-15

BLOCKS

- A player with 5 or more blocks in a game: 5, KeKe McKinney vs. Alabama, 1-6-20
- A player with 6 or more blocks in a game: 6, Alexis Jennings vs. Oklahoma, 3-21-16
- A player with 7 or more blocks in a game: *7, DeNesha Stallworth vs. Texas A&M, 2-18-13

STEALS

A player with 5 steals in a game: 7, Rhyne Howard vs. Tennessee, 2-11-21 A player with 6 steals in a game: 7, Rhyne Howard vs. Tennessee, 2-11-21 A player with 7 steals in a game: 7, Rhyne Howard vs. Tennessee, 2-11-21 A player with 8 steals in a game: 10, Chasity Patterson vs. Wofford, 12-19-20 A player with 9 steals in a game: 10, Chasity Patterson vs. Wofford, 12-19-20 A player with 10 steals in a game: 10, Chasity Patterson vs. Wofford, 12-19-20 A player with 10 steals in a game: 10, Chasity Patterson vs. Wofford, 12-19-20 A player with 11 or more steals in a game: *11, Leslie Nichols vs.

Louisville, 2-14-86

Played every minute of a game: 40 Taylor Murray vs. LSU, 2-4-18
Played over 40 minutes: 44, Taylor Murray vs. Missouri, 3-8-19
Played over 45 minutes: 45, Makayla Epps & Makenzie Cann at Louisville, 12-4-16

Played over 50 minutes: 51, Kastine Evans vs. Baylor - 4OT, 12-6-13

FOULS

Four or more UK players foul out in a game: Jennifer Humphrey, Sarah Elliott, Chanté Bowman, Brittany Edelen vs. Louisville, 12-3-06

THE LAST TIME KENTUCKY...

Won a game by 20 or more pts: +61 (98-37) vs. Wofford, 12/19/20 Won an SEC game by 20 or more pts: +21 (86-65) vs. Tennessee, 3-6-20 Won a game by 30 or more pts: +61 (98-37) vs. Wofford, 12/19/20 Won an SEC game by 30 or more pts: +42 (94-52) at Ole Miss, 2-20-20 Won a game by 40 or more pts: +61 (98-37) vs. Wofford, 12/19/20 Won an SEC game by 40 or more points: +42 (94-52) at Ole Miss, 2-20-20 Won a game by 50 or more pts: +61 (98-37) vs. Wofford, 12/19/20 Won an SEC game by 50 or more pts: +61 (98-37) vs. Wofford, 12/19/20 Won an SEC game by 50 or more pts: +53 (100-47) vs. Miss. St., 1-17-13 Won a game by 60 or more pts: +61 (98-37) vs. Wofford, 12/19/20 Won a game by 60 or more pts: +75 (100-25) vs. Jacksonville St.,11-15-11 Scored 100 pts or more in a game: 100 vs. Evansville, 12-5-17 Scored 100 pts or more in an SEC game: 108 vs. Ole Miss, 2-13-14 Scored 90 points or more in a game: 98 vs. Wofford, 12-19-20

11-10-13; 103 vs. Georgia Southern, 11-13-13; 96 vs. Central Michigan, 11-17-13

Scored 90 points or more in four straight games: 4 - 96 vs. Wagner, 11-10-13; 103 vs. Georgia Southern, 11-13-13; 96 vs. Central Michigan, 11-17-13, 116 vs. Lipscomb 11-12-13

Scored 80 points or more in a game: 88 at Florida, 2-15-21 Scored 50 points or more in the first half: 53 vs. Georgia, 2-27-20 Scored 50 points or more in the second half: 50 vs. Wofford, 12-19-20 Scored 60 points or more in first half: 60 vs. Grambling, 12-29-13 Scored 60 points or more in second half: 60 vs. Ole Miss, 2-13-14 Lost a game by 20 or more points: -21 (76-55) at S. Carolina, 2-21-21 Lost a game by 30 or more points: -30 (93-63) vs. South Carolina, 3-5-16 Lost a game by 40 or more points: -44 (39-83) vs. Tennessee, 1-27-2001 Lost an SEC game by 40 or more points: -72 (38-110) vs. Tennessee, 1-27-011 Lost a game by 50 or more points: -72 (38-110) vs. Tennessee, 1-21-01 Lost a game by 70 or more points: -72 (38-110) vs. Tennessee, 1-21-01 Allowed 100 points: 103 by Arkansas, 2-3-20 Allowed 90 or more points: 99 by South Carolina, 1-2-20

Scored fewer than 50 points: 50 at Virginia, 11-16-19 Scored fewer than 40 points: 36 vs. LSU, 12-18-2005 Scored fewer than 25 points in a half: 25 (2nd) at S. Carolina, 2-21-21 Scored fewer than 20 points in a half: 16 (1st) at LSU, 1-19-20 Held opponent to 50 points or fewer: 37 vs. Wofford, 12-19-20 Held opponent to 40 points or fewer: 37 vs. Wofford, 12-19-20 Held opponent to 30 points or fewer: 24 by Jackson St., 11-29-15 Held opponent to 20 pts or fewer in the 1st half: 18 vs. Missouri, 1-31-21 Held opponent to 20 pts or fewer in the 2nd half: 18 vs. Winthrop, 12-11-19 Held SEC opp. to 20 pts or fewer in the 1st half: 18 vs. Missouri, 1-31-21 Held an opponent to 10 points or fewer in the first half: *9 by Charleston Southern, 12-10-04

Held an opponent to 10 points or fewer in the second half: *7 by Jackson St., 11-29-15

Won a game after trailing at the half: Indiana, 12-6-20 (36-23) Won a game after trailing 10+ at the half: Indiana, 12-6-20 (36-23) Won an SEC game after trailing at the half: at Tenn., 1-5-20 (33-35) Won after trailing at the half at home: vs. Indiana, 12-6-20 (36-23)

KENTUCKY. women's basketball



WHEN WAS THE LAST TIME ...

Won after trailing at the half on the road: at K-State, 12-3-20 (27-25) Had 20 or more steals in a game: 23 vs. Alabama State, 11-7-18 Had 25 or more steals in a game: *28 vs. West Virginia, 12-12-93 Scored 100 or more points and lost: n/a Scored 80 points or more and lost: at DePaul, 12-16-20 (86-82) Opponent had 15 or more steals in a game: 17 by LSU, 1-17-19 Scored 50 points or fewer and won: 50 at Virginia, 11-16-19 Forced 30 or more turnovers in a game: 33 vs. Wofford, 12-19-20 Forced 30 or more turnovers in an SEC game: 31 vs. Tennessee, 3-3-13 Game decided by one point: vs. Louisville, 12-15-19 (L, 67-66) Game decided by two points: at Cal, 12-21-19 (63-61) Forced 40 or more turnovers in a game: 43 vs. Alabama State, 11-7-18 Game decided by three points: at Virginia, 11-16-19 (50-47) Committed 30 or more turnovers in a game: 30 at Florida, 1-31-16 Shot 50 percent or better vs. non-conference opponent: 50.6% (39-Committed 30 or more turnovers and won: 34 vs. Green Bay, 3-19-12 of-77) vs. Wofford, 12-19-20 Committed five turnovers or fewer: 5 vs. NC State, 3-25-19 Shot 50% or better vs. SEC opponent: 53.7% (36-of-67) at Florida, 2-15-21 Committed 10 turnovers or fewer in a non-con game: 10 vs. Wofford, Shot 50 percent or better in consecutive games: 12-19-20 54.1% (33-of-61) vs. Marshall, 12-9-20 Committed 10 turnovers or fewer in an SEC game: 9 at Florida, 2-15-21 51.6% (33-of-64) vs. Samford, 12-13-20 Opponent committed fewer than 10 turnovers: 9 by Indiana, 12-6-20; 9 Shot 55 percent or better: 56.7 vs. Austin Peay, 12-1-19 by Alabama, 1-28-21 Shot 60 percent or better: 64.7 vs. Alabama, 1-25-18 Attempted 40 FT: 42 vs. Tennessee St., 3-20-15 Shot 70 percent or higher in a half: 71.4 (1st half) vs. Middle Tenn., Attempted fewer than five FT: 4 vs. South Carolina, 1-13-11 12-15-18 Made 30 FT: 31 vs. Tennessee St., 3-20-15 Shot 60 percent or higher from 3: 60.0 vs. Middle Tenn., 12-15-18 Made 40 FT: 49* vs. Baylor, 12-6-13 Shot 30 percent or lower: 28.6 at Tennessee, (18-of-63), 1-24-21 Hit 100 percent from the free-throw line (min. 10 made): *12-of-12 Shot 20 percent or lower: 20.0 vs. Georgia, (12-of-60), 3-02-07 vs. Missouri, 1-13-13 Shot 15% or lower in a half: 13.6 (1st half) vs. USC (3-of-22), 3-2-08 Won an overtime game: at Miss. State, 1-3-21, (92-86) (A) 10T Held an opponent to lower than 30 percent: 28.3% (13-of-46) by Lost an overtime game: vs. Missouri, 3-8-19 (70-68) (N) 10T Played a double-overtime game: vs. Miss. State, 2-12-15 (92-90) (H) Wofford, 12-19-20 Held an opponent to lower than 20 percent: 15.6% (7-of-45) Played a triple-overtime game: vs. Baylor, 12-6-13 (133-130) (N) 4OT by Jackson State, 11-29-15 Played a quadruple-overtime game: vs. Baylor, 12-6-13 (133-130) (N) 4OT Held an opponent to lower than 15 percent in a half: 8.5% (1st half) Started three freshmen in a game: (Evans, Conwright, Drake) vs. UTC, vs. Wofford, 12-19-20 12-11-10 Opponent shot 50 percent or better: 51.7% by Florida (30-58), 2-15-21 Started four freshmen in a game: (Mendeng, Helm, Hawthorne, Opponent shot 60 percent or better: 61.0% by SC (36-of-59), 1-2-20 Stoglin) vs. Tennessee, 1-27-2001 Opponent shot 50 percent or better in consecutive games: Two Defeated a Top-5 opponent: 2-23-17 - #22/rv UK 78 - #3/2 vs. Miss. straight - Florida, 58.0% (29-of-50), 1-31-16; South Carolina, 52.0% State 75 (OT) (H) (26-of-50), 2-4-16 Defeated a Top-10 opponent: 12-31-20 - #13/11 UK 75 - vs. #10/10 Did not hit a 3-pointer: vs. Missouri, 3-8-19 (0-of-16) Arkansas 64 (H) Held opponent without a 3-pointer: South Carolina, 12-23-20 (0-of-5) Defeated a Top-25 opponent: 2-25-21- #19/17 UK 62 - vs. #17/18 Held consecutive opponents without a 3-pointer: Delaware State, Georgia 58 (A) Defeated a Top-25 non-conference opponent at home: 12-6-20 -11-10-12 (0-of-0) and Baylor, 11-13-12 (0-3) Opponent hit 10 or more 3-pointers: 11 by Arkansas, 2-9-20; 11 by #11/13 UK 72 - #13/15 Indiana 68 (H) Alabama, 1-28-21 Defeated a Top-25 non-conference opponent on the road: 11-15-15 -Hit 10 or more 3-pointers: 10 at Florida, 2-15-21 #17/18 UK 68 - #15/15 Arizona State 64 (A) Hit 11 or more 3-pointers: 14 at Miss. State, 1-3-21 Defeated a Top-25 opponent at a neutral site: 11-22-18 - #rv UK 85 -Hit 12 or more 3-pointers: 14 at Miss. State, 1-3-21 #17 vs. USF 63 (N) - 2018 Paradise Jam Hit 13 or more 3-pointers: 14 at Miss. State, 1-3-21 Defeated a Top-10 SEC opponent at home: 2-11-21 - #20/18 UK 71 -Hit 16 or more 3-pointers: *16 at Alabama, 1-9-20 vs. #16/19 Tennessee 64 (H) Hit 10+ 3s in three straight games: *Four straight - Charlotte 10 Defeated a Top-25 SEC opponent at home: 12-31-20 - #13/11 UK 75 -(12/04), Samford 11 (12/08), Winthrop 13 (12/11), UofL (12/15) vs. #10/10 Arkansas 56 (H) Pulled down 60 or more rebounds: *67 vs. Morehead State, 11-18-15 Defeated a Top-25 opponent on the road: 2-25-21- #19/17 UK 62 - vs. Pulled down 65 or more rebounds: *67 vs. Morehead State, 11-18-15 #17/18 Georgia 58 (A) Had 20 or more Reb. than Opp: 22 vs. SHU, 12-29-18 (57-35) Defeated a Top-25 SEC opponent on the road: 1-3-21- #13/11 UK 92 -Had 30 or more assists in a game: 32 vs. Morehead St., 11-18-15 vs. #12/13 Mississippi State 86 (A) Had 20 or more assists in a game: 23 vs. Alabama, 1-28-21 Defeated a Top-10 opponent on the road: 12-7-14 - UK 77 - #7/7 Had 20 or more assists in three straight games: 4 - 32 vs. Morehead Louisville 68 (A) St.,11-18-15; 24 vs. Colorado 11-22-15; 26 vs. Eastern Michigan Defeated a Top-10 SEC opponent on the road: 2-16-14 - UK 75 - #8/8 11-25-15; 22 vs. Jackson State 11-29-15 Tennessee 71 (A) Had 20 or more assists in four straight games: 32 vs. Morehead St., Was defeated by an unranked opp. (while ranked) at home: vs. 11-18-15; 24 vs. Colorado 11-22-15; 26 vs. Eastern Michigan 11-25-Ole Miss (73-69), 2-28-21 (#19/17) 15; 22 vs. Jackson State 11-29-15 Was defeated by an unranked opp. (while ranked) on the road: Had 20 or more assists in five straight games: 26 vs. Louisville at Ole Miss (60-72), 2-4-21 (#15/14) (2/23/82); 25 vs. Alabama (2/26/82); 29 vs. LSU (2/27/82), 27 vs. Was defeated by an unranked opp. (while ranked) at a neutral site: Tennessee (2/28/82) and 24 vs. Illinois (3/14/82) vs. Missouri (70-68), 3-8-19 (#13/14) Had 19 or more blocks in a game: *19 vs. North Carolina A&T, 12-6-05

Had 10 or more blocks in a game: 10 vs. Evansville, 12-5-17 * Denotes a school record

Opponent had 10 or more blocks in a game: 10 vs. S.Carolina, 1-10-21

Had 15 or more steals in a game: 18 vs. Wofford, 12-19-20

WOMEN'S BASKETB



MISCELLANEOUS AND SPECIALTY STATS

LEADING SCORER		TECH
Rhyne Howard	13	Kentu
Chasity Patterson	5	Edv
Dre'una Edwards	3	Oppo
Blair Green	3	oppo
bian Green	5	UK'S
LEADING REBOUNDER		Robyr
Rhyne Howard	12	Dre'u
Dre'una Edwards	7	Olivia
Olivia Owens	3	Jazmi
Nyah Leveretter	2 2	Emma
Tatyana Wyatt KeKe McKinney	2	FIDCT
Keke Wickinney	Z	FIRST
		Chasi
LEADER IN ASSISTS	10	Rhyne
Rhyne Howard	12	Dre'u
Chasity Patterson	7	Blair (
Jazmine Massengill	5	KeKe
Robyn Benton	2	Olivia
Blair Green	2	Jazmi
Dre'una Edwards	2	
Emma King	1	JUMF
-		Kentu
CHARGES DRAWN		Dre
Kentucky	12	Tat
McKinney	4	Орро
Owens	3	
Wyatt	3	RUNS
Howard	1	Kentu
Patterson	1	
	16	Орро
Opponents	10	LARG
		-
10-SEC. BACKCOURT VIOLATION FC		vs. W
Kentucky	0	
Opponent	2	LARG
		vs. Al
5-SEC. OUT-OF-BOUNDS CALLS FO		vs. Te
Kentucky	1	
Opponent	0	LARG
		vs. In
SHOT CLOCK VIOLATIONS FOR	RCED	at Ole
Kentucky	11	
Opponent	13	LARG
		at Ole
20-POINT SCORING GAMES		
Rhyne Howard	11	LARG
Chasity Patterson	3	vs. W
Dre'una Edwards	1	
		LARG
30-POINT SCORING GAMES		vs. W
Rhyne Howard	3	
Chasity Patterson	1	LARG
		vs. Te
40-POINT SCORING GAMES		
TBD		LARG
		at Ter
DOUBLE-FIGURE SCORING GA	MES	
Rhyne Howard	19	LARG
Chasity Patterson	17	at Ter
Dre'una Edwards	12	acter
Robyn Benton	7	LARG
Blair Green	6	at Sou
KeKe McKinney	6	at 501
1		
Olivia Owens	2	LARG
Treasure Hunt	2	at Sou
Jazmine Massengill	1	
Tatyana Wyatt	1	MOS
		vs. W
DOUBLE-FIGURE REBOUND GA		
Rhyne Howard	6	MOS
Dre'una Edwards	6 4	Tenne
	6	-
Dre'una Edwards	6 4	-
Dre'una Edwards	6 4 1	Tenne
Dre'una Edwards KeKe McKinney	6 4 1	Tenne MOS
Dre'una Edwards KeKe McKinney 20-PLUS REBOUNDING GAME	6 4 1	Tenne MOS
Dre'una Edwards KeKe McKinney 20-PLUS REBOUNDING GAME	6 4 1	Tenne <u>MOS</u> vs. Ol
Dre'una Edwards KeKe McKinney 20-PLUS REBOUNDING GAME TBD	6 4 1	Tenne MOS vs. Ol MOS
Dre'una Edwards KeKe McKinney 20-PLUS REBOUNDING GAME TBD SEASON DOUBLE-DOUBLES	6 4 1 S	Tenne MOS vs. Ol MOS
Dre'una Edwards KeKe McKinney 20-PLUS REBOUNDING GAME TBD SEASON DOUBLE-DOUBLES Rhyne Howard	6 4 1 S	Tenne MOS vs. Ol MOS vs. Ol
Dre'una Edwards KeKe McKinney 20-PLUS REBOUNDING GAME TBD SEASON DOUBLE-DOUBLES Rhyne Howard Dre'una Edwards	6 4 1 S 6 4	Tenne MOS vs. Ol MOS vs. Ol LARG

PHISCELEARES	UD AIU
TECHNICAL FOULS	
Kentucky Edwards	1 1
Opponent	1
UK'S FIRST SUBSTITUTION	
Robyn Benton	12
Dre'una Edwards	10
Olivia Owens Jazmine Massengill	5 5
Emma King	1
FIRST TO SCORE Chasity Patterson	7
Rhyne Howard	6
Dre'una Edwards	4
Blair Green KeKe McKinney	3 2
Olivia Owens	1
Jazmine Massengill	1
JUMP BALLS CONTROLLED	
Kentucky	7
Dre'una Edwards Tatyana Wyatt	4 2
Opponent	17
RUNS OF 10 OR BETTER Kentucky	13
Opponent	9
LARGEST HALFTIME LEAD	
vs. Wofford	37
	· c)
LARGEST HALFTIME LEAD (SE vs. Alabama	<u>11</u>
vs. Tennessee	11
LARGEST HALFTIME DEFICIT vs. Indiana	-13
at Ole Miss	-13
LARGEST HALFTIME DEFICIT	
at Ole Miss	-13
LARGEST UK LEAD vs. Wofford	61
LARGEST UK WIN vs. Wofford	61
	01
LARGEST UK WIN (SEC) vs. Tennessee	15
vs. rennessee	15
LARGEST UK DEFICIT	
at Tennessee	26
LARGEST UK DEFICIT (SEC)	
at Tennessee	26
LARGEST UK LOSS	
at South Carolina	21
LARGEST UK LOSS (SEC)	
at South Carolina	21
MOST CONSECUTIVE POINTS vs. Wofford	18
MOST CONSEGUTIVE DOWN	
MOST CONSECUTIVE POINTS Tennessee	12
MOST CONSECUTIVE OPP. PC vs. Ole Miss	<u>DINTS</u> 17
v3. OIC 141133	±/
MOST CONSECUTIVE OPP. PTS	
vs. Ole Miss	17
LARGEST LEAD IN 1ST HALF	
vs. Wofford	37

DD Doints in the na	÷.	ECIALTY S		Socond ch	anco nointo
PP - Points in the pa FB - Fast break point			overs; zna -	Secona-ch	ance points;
	KENT		ONENT		
Opponent	PP	UCKY/OPP POT	2nd	FB	BP
Murray State	28/36	40/14	8/19	17/4	35/14
Belmont	50/28	22/10		14/8	14/14
Kansas State	24/20		12/12	9/5	13/19
Indiana	22/42	13/11	2/18	5/8	19/3
Marshall	40/18	18/8	13/4	8/4	22/23
Samford	36/24	32/9	18/7	21/4	29/12
DePaul	48/50	14/19	21/8	17/38	15/9
Wofford	56/18	49/12	21/4	25/6	32/8
Arkansas	32/36	13/21	22/7	6/12	23/11
Mississippi State	24/54	15/15	10/13	14/16	22/26
TAMU	22/28	17/24	9/6	4/4	14/5
S. Carolina	34/56	22/11	10/23	8/12	21/17
Vanderbilt	34/40	18/17	9/7	11/8	17/3
Auburn	28/38		6/12	10/10	27/27
Tennessee	18/44	10/4	13/19	8/12	13/15
Alabama	28/26	11/16	3/8	11/0	37/12
Missouri	24/34	19/6	9/6	7/2	21/6
Ole Miss	20/42	9/6	25/12	3/8	9/16
Tennessee	26/30	24/8	6/14	18/2	21/6
Florida	40/32	18/12	10/17	15/13	14/12
S. Carolina	20/46	6/16	3/18	2/10	17/16
Georgia	26/26	22/16	8/8	9/10	6/5
Ole Miss	28/34	15/13	7/5	5/12	19/6
Florida	38/34	10/13	13/15	8/6	19/7
Total	746/736	453/304	271/268	245/214	479/292

SPECIALTY STATS

746/736 453/304 271/268 245/214 479/292

CLUTCH FREE THROWS - INDIVIDUAL/SEASON TOTALS

(final three minutes o	f regulation and overti	me in a six-point game)
Player	FT-FTA	Pct.
Dre'una Edwards	17-24	.708
Rhyne Howard	18-20	.900
Blair Green	3-4	.750
Chasity Patterson	4-6	.666
Tatyana Wyatt	4-4	1.000
Treasure Hunt	2-2	1.000
KeKe McKinney	4-4	1.000
TOTAL	43-54	.796

LARGEST DEFICIT IN 1ST HA	
vs. Indiana	-14 C
LARGEST LEAD IN 2ND HALF	
vs. Wofford	61
LARGEST DEFICIT IN 2ND HA	<u>L</u> Le J.
at Tennessee	26
	L
LARGEST LEAD IN LOSS	a
vs. Ole Miss	11
	IN WIN T
LARGEST 1ST HALF DEFICIT	
vs. Indiana	-14
LARGEST 2ND HALF DEFICIT I	N WIN
vs. Indiana	-13
LARGEST 1ST HALF DEFICIT IN S	
Arkansas	-8
LARGEST 2ND HALF DEFICIT IN	
Tennessee	-6
1011103300	-0
LONGEST WINNING STREAK	
Nov. 25-Dec. 16	5

LONGEST SEC WINNING STR	ЕАК
Dec. 31-Jan. 7	2
Jan. 28-Jan. 31	2
Feb. 11-Feb. 15	2

LONGEST LOSING STREAK Jan. 7-Jan. 10 2 LARGEST ROAD CROWD 2,609

at Tennessee

LARGEST NEUTRAL CROWD

KENTUCKY WOMEN'S BASKETBAL

Official Basketball Box Score - Fina Murray St. at Kentucky 11/25/20 Memorial Colliseum, Lexingtor

 FG
 3P
 FT

 MIn
 14-8
 48
 0.0
 1-2

 F 2022
 4-8
 0.0
 1-2
 6

 S2517
 6-10
 2.4
 0.0
 2.4

 G 22-8
 3-12
 0.2
 2.4
 0.0
 2.4

 G 22-8
 3-12
 0.2
 2.4
 0.0
 5.2
 5.2
 5.4
 0.0
 5.2
 5.2
 5.4
 0.0
 5.2
 5.2
 5.4
 0.0
 5.2
 5.2
 5.4
 0.0
 5.2
 5.4
 0.0
 5.2
 5.4
 0.0
 5.2
 5.2
 1.1
 1.4
 1.4
 1.4
 1.4
 1.4
 1.4
 1.4
 1.4
 1.4
 1.4
 1.4
 1.4
 1.4
 1.4
 1.4
 1.4
 1.4
 1.4
 1.4
 1.4
 1.4
 1.4
 1.4
 1.4
 1.4
 1.4
 1.4
 1.4
 1.4
 1.4
 1.4
 1.4
 1.4
 1.4
 1.4
 1.4
 1.4
 1.4

24-65 5-15 7-17

32:30 05:51 30:05 28:18 16:08 18:10 20:26 08:32 09:24 17:10

 MSU
 UK

 3 (1st 8:53)
 36 (3rd 3:49)

 9 (3rd 0:49)
 11(1st 4:47)

5-10 8-13 0-6 3-6 2-10 0-0 2-5 1-2

Points from Turnovers

 4-9
 0-0

 8-12
 0-0
 0

 4-9
 3-6
 0

 3-15
 0-2
 2

 8-20
 0-1
 5

 0-2
 0-2
 1

 1-1
 0-0
 0

 0-0
 0-0
 0

2·2 2·2 5·6 2·4 0·0 5·6 0-2 5-8 0-7 7-14 5-12 2-2 3-5 0-0 0-0 2-2 0-4 3-6 1-1 0-0 1-2 23:40 31:56 29:42 32:59 06:06 22:34 04:49

ond Cha Breaks

0-0 0-0 2-13 0-0 1-2 3-3 0-0 1-2 1-2 1-2

Indiana at Kentucky

1

NC44

2 Manna Mensa 4 Lex Mayes 5 Macey Turley 21 Bria Sanders-V 22 Hannah McKa 33 Charlee Settle 23 Jalexis Russe 44 Macie Gibson 2 Jarti Worten

G'Torria Swi

KeKe N

4

NC44

10. Name 10. Aleksa Gulb

54 Mackenzie I 13 Jaelynn Per 14 Ali Patberg 34 Grace Berge

Chloe Moon Danielle Pat

ame KeKe Mc

Dre'Una Edwar Blair Green Physe kloward

Rhyne Huwa Chasity Patter Nivia Owens

Tatyana Wyat


7

IC44

IU UK 14 (2nd 6:44) 5 (4th 0:37)

4(2nd 9:28) 11(4th 2:51)

Dre'Una Edw Blair Green Chasity Patte Emma King Olivia Owens



Olivia Ow Tatyana V

Biggest lead Best Scoring Run

UK

(4th 8:15)

 Points from
 ARK
 UK

 Turnovers
 21
 13

 Paint
 36
 32

 Second Chance
 7
 22

 Part reaks
 12
 6

 Bench
 11
 12

 3P
 FT

 86.4
 86.4

 0-1
 3-4

 0-1
 0-2

 0-4
 0-0

 2-8
 2-2

 2-5
 4-5

 2-5
 0-0

 0-0
 0-0

 0-0
 0-0

 0-0
 1-2
 Name KeKe Mr Min F 30:24 F 34:21 G 24:44 G 36:06 G 30:34 22:36 06:19 06:25 08:31 Reke McKin Dre'Una Edw Blair Green Rhyne Howa Chasity Path Robyn Bento Olivia Owent 3 2 5 6 0 3 6 6 2 0 1 5 11 3 12 2 6 ameron Road 15 23 16 6 Shool 1⁴¹ FG% 3PT% FT% 2nd FG% 3PT% FT% 3rd FG% 3PT% FT% MI FG% 3PT% 5PT% 5PT FT M-A 4-4 0-0 4-4 2-2 0-0 1-2 0-0 0-0 0-0 2.5 2.2 6-14 0.3 1.2 9.21 2.5 2.2 10-15 3.5 6-6 34-68 7-18 G 30:2 G 26:5 G 29:4 G 35:1 15:5 20:4 07:4 KENT DePaul
 KENT DePaul
 Period by Period Scoring

 14
 19
 1st 2nd 3rd 4th TOT

 48
 50
 17
 38

 17
 38
 DePaul
 22
 13
 22
 29
 86
 8 (1st6:13) 7 (3rd6:08) 5(1st7:16) 8(3rd6:08) 5 12:02 24:25

Kentucky at DePaul 12/16/20 Wintrust Avena, Chicago 2020-71 Wintrust

 WOF
 UK

 0 (1st10:00)
 61 (4th 5:56)

 8(3rd0:49)
 18(3rd3:07)

 WOF
 UK

 12
 49

 18
 56


 4
 21
 Points from Turnovers Paint Second Char Fast Breaks
 Period by Period Scoring

 1st 2nd 3rd 4th
 TOT

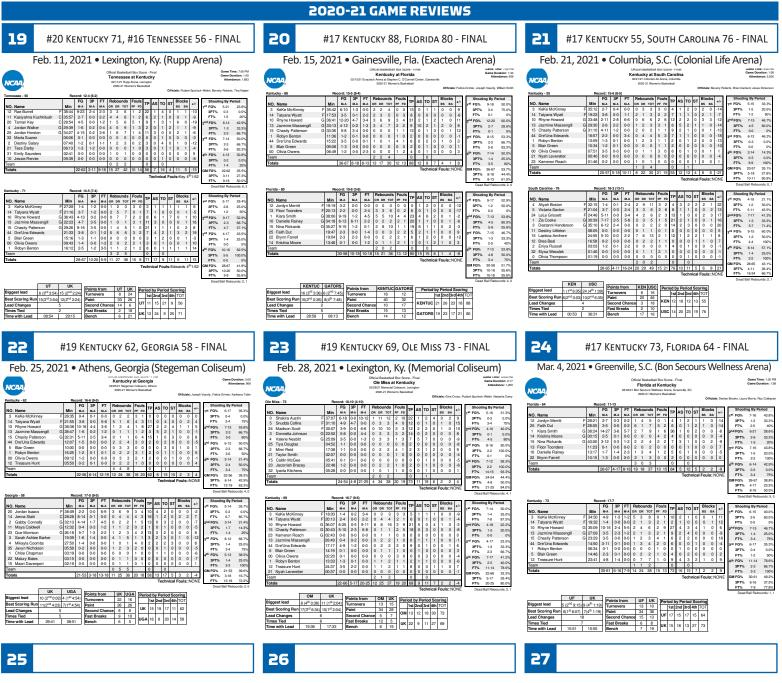
 WOF
 5
 6
 13
 13
 37

e Ma

KENTUCK WOMEN'S BASKETBALL



KENTUCKY WOMEN'S BASKETBALL





2020-21 Kentucky Women's Basketball Combined Team Statistics All games

Game Records					Score by Periods						
Record	Overall	Home	Away	Neutral	Team	1st	2nd	3rd	4th	ОТ	тот
ALL GAMES	17-7	11-2	5-5	1-0	Kontucky	424	433	419	471	14	1761
CONFERENCE	9-6	5-2	4-4	0-0	Kentucky			-			-
NON-CONFERENCE	8-1	6-0	1-1	1-0	Opponents	357	355	431	416	8	1567

Team Box Score

No	Player				Tota	l	3-Poi	3-Point F-Throw			Rebounds											
NO.	Player	GP-GS	MIN	AVG	FG-FGA	FG%	3FG-FGA	3FG%	FT-FTA	FT%	OFF	DEF	тот	AVG	PF	DQ	Α	то	BLK	STL	PTS	AVG
10	HOWARD, Rhyne	21-21	723:27	34.4	147-333	.441	46-128	.359	82-104	.788	48	107	155	7.4	56	0	77	46	17	48	422	20.1
15	PATTERSON, Chasity	24-24	677:25	28.2	118-242	.488	33-88	.375	40-50	.800	24	36	60	2.5	40	1	64	29	1	70	309	12.9
44	EDWARDS, Dre'Una	24-11	481:01	20.0	97-206	.471	9-24	.375	33-52	.635	45	104	149	6.2	64	1	31	41	21	19	236	9.8
01	BENTON, Robyn	23-0	427:49	18.6	59-147	.401	23-72	.319	25-33	.758	19	39	58	2.5	33	0	26	27	6	22	166	7.2
3	MCKINNEY, KeKe	23-23	699:17	30.4	56-135	.415	17-51	.333	21-30	.700	44	65	109	4.7	56	0	31	26	17	20	150	6.5
5	GREEN, Blair	24-18	510:04	21.3	57-130	.438	19-56	.339	15-18	.833	9	33	42	1.8	23	0	27	23	7	9	148	6.2
13	MASSENGILL, Jazmine	16-5	364:31	22.8	29-81	.358	13-32	.406	6-11	.545	8	28	36	2.3	25	0	51	21	8	14	77	4.8
00	OWENS, Olivia	23-5	291:26	12.7	41-87	.471	0-3	.000	15-26	.577	16	48	64	2.8	48	1	5	36	4	2	97	4.2
12	HUNT, Treasure	12-1	166:28	13.9	19-56	.339	8-29	.276	4-6	.667	8	20	28	2.3	11	0	10	12	4	4	50	4.2
14	WYATT, Tatyana	19-9	274:32	14.4	26-62	.419	2-5	.400	17-24	.708	19	31	50	2.6	21	0	6	11	4	2	71	3.7
20	TOLLER, Erin	5-0	24:40	4.9	4-9	.444	1-5	.200	2-4	.500	0	2	2	0.4	5	0	0	8	0	3	11	2.2
23	ROACH, Kameron	7-1	50:20	7.2	4-9	.444	2-2	1.000	0-0	.000	2	3	5	0.7	4	0	6	5	0	1	10	1.4
21	LEVERETTER, Nyah	13-0	92:43	7.1	5-14	.357	0-0	.000	4-9	.444	14	12	26	2.0	12	0	1	4	3	0	14	1.1
34	KING, Emma	4-2	42:52	10.7	0-11	.000	0-4	.000	0-0	.000	0	5	5	1.3	5	0	5	3	0	2	0	0.0
Теа	m										37	47	84					10				
Tot	al	24	4827		662-1522	.435	173-499	.347	264-367	.719	293	580	873	36.4	403	3	340	302	92	216	1761	73.4
Op	ponents	24	4830		586-1421	.412	110-374	.294	285-425	.671	305	590	895	37.3	359	5	267	388	76	126	1567	65.3

Team Statistics

	UK	OPP	Date
Scoring	1761	1567	11/25
Points per game	73.4	65.3	11/29
Scoring margin	+8.1	-	12/03
Field goals-att	662-1522	586-1421	12/06
Field goal pct	.435	.412	12/09
3 point fg-att	173-499	110-374	12/13
3-point FG pct	.347	.294	12/16
3-pt FG made per game	7.2	4.6	12/19
Free throws-att	264-367	285-425	12/31
Free throw pct	.719	.671	01/03
F-Throws made per game	11.0	11.9	01/07
Rebounds	873	895	01/10
Rebounds per game	36.4	37.3	01/17
Rebounding margin	-0.9	-	01/21
Assists	340	267	01/24
Assists per game	14.2	11.1	01/28
Turnovers	302	388	01/31
Turnovers per game	12.6	16.2	02/04
Turnover margin	+3.6	-	02/11
Assist/turnover ratio	1.1	0.7	02/15
Steals	216	126	02/21
Steals per game	9.0	5.3	02/25
Blocks	92	76	02/28
Blocks per game	3.8	3.2	03/04
Winning streak	1	-	
Home win streak	0	-	
Attendance	16416	11384	
Home games-Avg/Game	13-1263	10-1138	
Neutral site-Avg/Game	-	1-0	

Date	Opponent		Score	Att.
11/25/2020	Murray St.	W	86-60	1200
11/29/2020	Belmont	w	70-50	1200
12/03/2020	at Kansas St.	w	60-49	502
12/06/2020	Indiana	w	72-68	1200
12/09/2020	Marshall	W	79-45	1200
12/13/2020	Samford	W	88-54	1200
12/16/2020	at DePaul	L	82-86	0
12/19/2020	Wofford	W	98-37	1200
12/31/2020	Arkansas	W	75-64	1200
01/03/2021	at Mississippi St.	Wot	92-86	1000
01/07/2021	at Texas A&M	L	60-77	824
01/10/2021	South Carolina	L	70-75	1200
01/17/2021	Vanderbilt	W	80-73	1200
01/21/2021	at Auburn	W	76-71	578
01/24/2021	at Tennessee	L	53-70	2609
01/28/2021	Alabama	W	81-68	1533
01/31/2021	Missouri	W	61-55	1200
02/04/2021	at Ole Miss	L	60-72	844
02/11/2021	Tennessee	W	71-56	1683
02/15/2021	at Florida	W	88-80	659
02/21/2021	at South Carolina	L	55-76	3500
02/25/2021	at Georgia	W	62-58	868
02/28/2021	Ole Miss	L	69-73	1200
03/04/2021	vs Florida	w	73-64	0





2020-21 Kentucky Women's Basketball Team Game-by-Game All games

				Total	I 3-Pointers Free throws					Rebo	ounds									
Opponent	Date	Score		FG-FGA	РСТ	3FG-FGA	РСТ	FT-FTA	РСТ	OFF	DEF	тот	AVG	PF	Α	то	BLK	STL	PTS	AVG
Murray St.	11/25/2020	86-60	W	30-75	.400	8-27	.296	18-22	.818	15	28	43	43.0	20	16	13	6	19	86	86.0
Belmont	11/29/2020	70-50	W	30-68	.441	4-20	.200	6-14	.429	17	33	50	46.5	15	12	15	2	8	70	78.0
at Kansas St.	12/03/2020	60-49	W	23-63	.365	5-23	.217	9-12	.750	16	24	40	44.3	11	10	9	2	13	60	72.0
Indiana	12/06/2020	72-68	W	23-52	.442	8-16	.500	18-22	.818	8	29	37	42.5	18	12	13	5	5	72	72.0
Marshall	12/09/2020	79-45	W	33-61	.541	7-22	.318	6-10	.600	12	28	40	42.0	16	20	12	1	6	79	73.4
Samford	12/13/2020	88-54	W	33-64	.516	11-26	.423	11-15	.733	11	23	34	40.7	17	23	11	3	10	88	75.8
at DePaul	12/16/2020	82-86	L	33-72	.458	6-24	.250	10-15	.667	20	26	46	41.4	19	15	23	6	16	82	76.7
Wofford	12/19/2020	98-37	W	39-77	.506	7-23	.304	13-15	.867	19	26	45	41.9	19	17	10	5	18	98	79.4
Arkansas	12/31/2020	75-64	W	29-58	.500	10-20	.500	7-11	.636	12	25	37	41.3	17	15	16	8	4	75	78.9
at Mississippi St.	01/03/2021	92-86	Wot	30-61	.492	14-28	.500	18-22	.818	8	27	35	40.7	11	17	12	3	6	92	80.2
at Texas A&M	01/07/2021	60-77	L	26-57	.456	4-17	.235	4-7	.571	6	20	26	39.4	20	11	16	1	10	60	78.4
South Carolina	01/10/2021	70-75	L	28-74	.378	3-20	.150	11-12	.917	15	16	31	38.7	20	10	13	7	12	70	77.7
Vanderbilt	01/17/2021	80-73	W	28-61	.459	10-21	.476	14-22	.636	10	26	36	38.5	20	17	14	6	5	80	77.8
at Auburn	01/21/2021	76-71	W	28-59	.475	10-28	.357	10-15	.667	11	27	38	38.4	14	20	15	2	9	76	77.7
at Tennessee	01/24/2021	53-70	L	18-63	.286	7-24	.292	10-13	.769	12	13	25	37.5	14	9	7	1	12	53	76.1
Alabama	01/28/2021	81-68	W	30-57	.526	10-18	.556	11-15	.733	7	30	37	37.5	12	23	12	5	2	81	76.4
Missouri	01/31/2021	61-55	W	22-60	.367	3-13	.231	14-20	.700	8	22	30	37.1	19	7	12	3	5	61	75.5
at Ole Miss	02/04/2021	60-72	L	21-66	.318	6-26	.231	12-19	.632	16	18	34	36.9	21	12	8	3	10	60	74.6
Tennessee	02/11/2021	71-56	W	28-67	.418	10-20	.500	5-9	.556	11	27	38	36.9	15	17	9	5	11	71	74.4
at Florida	02/15/2021	88-80	W	36-67	.537	8-18	.444	8-13	.615	13	17	30	36.6	12	12	9	4	7	88	75.1
at South Carolina	02/21/2021	55-76	L	20-57	.351	5-18	.278	10-11	.909	8	22	30	36.3	21	12	12	8	4	55	74.1
at Georgia	02/25/2021	62-58	W	22-56	.393	6-14	.429	12-19	.632	12	24	36	36.3	18	8	15	2	10	62	73.6
Ole Miss	02/28/2021	69-73	L	22-66	.333	5-17	.294	20-25	.800	12	25	37	36.3	19	9	11	2	7	69	73.4
vs Florida	03/04/2021	73-64	W	30-61	.492	6-16	.375	7-9	.778	14	24	38	36.4	15	16	15	2	7	73	73.4
Total		1761		662-1522	.435	173-499	.347	264-367	.719	293	580	873	36.4	403	340	302	92	216	1761	73.4
Opponents		1567		586-1421	.412	110-374	.294	285-425	.671	305	590	895	37.3	359	267	388	76	126	1567	65.3

Kentucky Averages

Games Played	Points/ game	FG Pct	3FG Pct	FT Pct	Rebounds/ game	Assists/ game	Turnovers/ game	Assist/Turnover ratio	Steals/ game	Blocks/ game
24	73.4	43.5	34.7	71.9	36.4	14.2	12.6	1.1	9.0	3.8





2020-21 Kentucky Women's Basketball Points-rebounds-assists All games

Page 1/2 as of Mar 04, 2021

		-		00	01	3	5	10	12	13	14	15	20	21
Opponent	Date	Score		OWENS,OLIV	BENTON, ROB	MCKINNEY,	GREEN,BLAI	HOWARD,RHY	HUNT, TREAS	MASSENGILL	WYATT, TATY	PATTERSON,	TOLLER, ERI	LEVERETTER
MSU	11/25/2020	86-60	W	7-9-1	7-5-3	6-3-2	13-4-3	DNP	12-1-0	DNP	DNP	30-6-3	6-0-0	3-5-0
BEL	11/29/2020	70-50	W	5-2-1	9-5-4	10-10-2	9-4-1	DNP	0-2-1	DNP	DNP	10-2-2	0-0-0	0-1-0
at KState	12/03/2020	60-49	W	2-2-0	11-5-1	5-8-1	7-3-3	8-6-1	0-0-0	DNP	DNP	11-2-2	DNP	DNP
IND	12/06/2020	72-68	W	4-1-0	12-1-1	2-5-3	2-2-0	22-4-2	0-1-0	DNP	3-2-0	13-7-6	DNP	DNP
Marsh	12/09/2020	79-45	W	10-5-1	8-2-3	DNP	17-1-1	13-5-5	2-3-2	DNP	2-2-0	4-2-1	3-1-0	4-8-0
SU	12/13/2020	88-54	W	7-3-0	9-2-0	4-5-5	10-1-3	14-7-6	3-3-0	DNP	3-0-0	16-1-4	2-0-0	0-2-0
at DePaul	12/16/2020	82-86	L	2-1-0	12-6-3	7-5-0	2-3-1	18-12-1	DNP	DNP	1-2-0	22-2-3	DNP	DNP
WOF	12/19/2020	98-37	W	10-9-1	8-4-2	8-2-1	4-3-2	18-4-4	2-0-0	3-2-2	DNP	17-1-4	0-1-0	7-9-0
Ark	12/31/2020	75-64	W	9-2-0	9-4-1	10-7-1	10-1-1	24-10-4	DNP	5-2-3	0-0-0	4-2-4	DNP	0-0-0
at MSU	01/03/2021	92-86	Wot	6-4-0	10-1-0	11-4-2	8-0-2	33-10-6	DNP	6-3-2	DNP	11-1-3	DNP	0-0-0
at TA&M	01/07/2021	60-77	L	0-4-0	6-3-1	12-5-0	2-1-2	22-6-5	DNP	4-0-1	4-3-0	8-3-2	DNP	DNP
USC	01/10/2021	70-75	L	2-2-0	5-2-1	0-4-1	3-1-1	32-7-3	DNP	4-1-0	0-0-0	12-2-4	DNP	0-1-0
Vandy	01/17/2021	80-73	W	3-2-1	DNP	11-2-3	22-5-1	DNP	11-5-2	DNP	0-3-0	16-7-7	DNP	0-0-1
at AUB	01/21/2021	76-71	W	5-1-0	10-3-1	5-8-1	18-3-1	14-5-4	DNP	3-3-7	4-3-0	7-3-5	DNP	DNP
at UT	01/24/2021	53-70	L	4-5-0	11-0-0	7-4-1	0-1-2	14-3-1	DNP	0-0-1	0-2-0	15-1-4	DNP	DNP
Bama	01/28/2021	81-68	W	2-2-0	15-4-1	7-6-2	2-1-1	16-8-7	3-2-1	7-6-7	9-2-1	10-2-1	DNP	0-0-0
Mizzou	01/31/2021	61-55	W	2-1-0	7-2-1	5-1-0	4-1-0	22-10-3	DNP	2-1-0	2-2-1	7-2-1	DNP	DNP
at OM	02/04/2021	60-72	L	2-3-0	1-0-1	5-7-1	4-1-0	26-10-4	DNP	5-1-2	2-1-1	14-2-2	DNP	0-0-0
UT	02/11/2021	71-56	W	3-2-0	8-2-0	3-3-1	3-0-1	8-7-6	DNP	11-1-3	7-7-1	21-5-1	DNP	DNP
at UF	02/15/2021	88-80	W	4-0-0	2-0-0	13-4-0	2-0-0	31-9-2	DNP	9-7-10	8-5-0	13-0-0	DNP	DNP
at USC	02/21/2021	55-76	L	6-1-0	2-3-0	4-3-1	2-0-0	12-6-2	DNP	6-3-5	7-3-1	9-2-2	DNP	0-0-0
at UGa	02/25/2021	62-58	W	2-3-0	2-2-0	0-2-0	0-3-0	27-4-2	0-2-0	3-1-5	11-6-0	15-1-1	DNP	DNP
ОМ	02/28/2021	69-73	L	0-0-0	2-2-1	5-3-1	0-1-1	21-16-5	8-2-0	0-2-1	6-4-0	18-1-0	DNP	0-0-0
vs UF	03/04/2021	73-64	W	DNP	0-0-1	10-8-2	4-2-0	27-6-4	9-7-4	9-3-2	2-3-1	6-3-2	DNP	DNP





#00 OWENS, Olivia

			Total		3-Pointers		Free throws				unds	5								
Opponent	Date	GS	MIN	FG-FGA	РСТ	3FG-3FGA	РСТ	FT-FTA	РСТ	OFF	DEF	тот	AVG	PF	A	T/0	BLK	STL	PTS	AVG
Murray St.	11/25/2020		18:10	3-6	.500	0-0	.000	1-2	.500	1	8	9	9.0	5	1	1	0	0	7	7.0
Belmont	11/29/2020		16:59	2-2	1.000	0-0	.000	1-2	.500	0	2	2	5.5	1	1	3	2	0	5	6.0
at Kansas St.	12/03/2020		10:38	1-5	.200	0-1	.000	0-0	.000	1	1	2	4.3	0	0	0	0	0	2	4.7
Indiana	12/06/2020		06:06	2-2	1.000	0-0	.000	0-0	.000	0	1	1	3.5	4	0	2	0	0	4	4.5
Marshall	12/09/2020	*	20:52	4-6	.667	0-0	.000	2-2	1.000	1	4	5	3.8	1	1	2	0	0	10	5.6
Samford	12/13/2020		16:22	2-2	1.000	0-0	.000	3-4	.750	2	1	3	3.7	1	0	2	1	0	7	5.8
at DePaul	12/16/2020		06:19	1-3	.333	0-0	.000	0-0	.000	0	1	1	3.3	2	0	2	0	0	2	5.3
Wofford	12/19/2020		17:05	4-7	.571	0-0	.000	2-2	1.000	4	5	9	4.0	2	1	2	0	0	10	5.9
Arkansas	12/31/2020		17:27	4-7	.571	0-0	.000	1-2	.500	1	1	2	3.8	0	0	1	0	0	9	6.2
at Mississippi St.	01/03/2021		21:03	3-6	.500	0-0	.000	0-0	.000	0	4	4	3.8	0	0	1	0	0	6	6.2
at Texas A&M	01/07/2021		07:22	0-2	.000	0-0	.000	0-0	.000	0	4	4	3.8	3	0	1	0	0	0	5.6
South Carolina	01/10/2021	*	18:05	1-5	.200	0-1	.000	0-0	.000	1	1	2	3.7	3	0	4	1	1	2	5.3
Vanderbilt	01/17/2021	*	12:04	1-4	.250	0-0	.000	1-2	.500	0	2	2	3.5	2	1	3	0	0	3	5.2
at Auburn	01/21/2021	*	14:16	2-4	.500	0-0	.000	1-2	.500	0	1	1	3.4	3	0	0	0	0	5	5.1
at Tennessee	01/24/2021	*	19:04	2-7	.286	0-1	.000	0-1	.000	1	4	5	3.5	4	0	2	0	0	4	5.1
Alabama	01/28/2021		08:49	1-1	1.000	0-0	.000	0-0	.000	0	2	2	3.4	1	0	1	0	0	2	4.9
Missouri	01/31/2021		08:31	1-1	1.000	0-0	.000	0-2	.000	0	1	1	3.2	3	0	2	0	0	2	4.7
at Ole Miss	02/04/2021		10:51	1-3	.333	0-0	.000	0-0	.000	2	1	3	3.2	2	0	1	0	0	2	4.6
Tennessee	02/11/2021		09:43	1-4	.250	0-0	.000	1-2	.500	2	0	2	3.2	2	0	1	0	0	3	4.5
at Florida	02/15/2021		06:49	1-2	.500	0-0	.000	2-3	.667	0	0	0	3.0	1	0	1	0	0	4	4.5
at South Carolina	02/21/2021		07:51	3-5	.600	0-0	.000	0-0	.000	0	1	1	2.9	3	0	1	0	0	6	4.5
at Georgia	02/25/2021		09:12	1-2	.500	0-0	.000	0-0	.000	0	3	3	2.9	2	0	0	0	1	2	4.4
Ole Miss	02/28/2021		07:48	0-1	.000	0-0	.000	0-0	.000	0	0	0	2.8	3	0	3	0	0	0	4.2
Totals		5	291:26	41-87	.471	0-3	.000	15-26	.577	16	48	64	2.8	48	5	36	4	2	97	4.2

Games Played	Minutes/ game	Points/ game	FG Pct	3FG Pct	FT Pct	Rebounds/ game	Assists/ game	Turnovers/ game	Assist/Turnover ratio	Steals/ game	Blocks/ game
23	12.7	4.2	47.1	0.0	57.7	2.8	0.2	1.6	0.1	0.1	0.2





#01 BENTON, Robyn

				Tota	al	3-Pointe	ers	Free th	nrows		Rebo	unds	5							
Opponent	Date	GS	MIN	FG-FGA	РСТ	3FG-3FGA	РСТ	FT-FTA	РСТ	OFF	DEF	тот	AVG	PF	Α	т/о	BLK	STL	PTS	AVG
Murray St.	11/25/2020		20:26	2-10	.200	0-6	.000	3-3	1.000	1	4	5	5.0	1	3	1	1	2	7	7.0
Belmont	11/29/2020		21:27	4-8	.500	1-3	.333	0-0	.000	3	2	5	5.0	0	4	0	0	0	9	8.0
at Kansas St.	12/03/2020		28:00	4-11	.364	2-7	.286	1-2	.500	1	4	5	5.0	1	1	2	0	3	11	9.0
Indiana	12/06/2020		22:34	3-5	.600	1-2	.500	5-6	.833	1	0	1	4.0	3	1	0	1	0	12	9.8
Marshall	12/09/2020		16:54	3-5	.600	1-3	.333	1-1	1.000	0	2	2	3.6	1	3	3	0	0	8	9.4
Samford	12/13/2020		14:53	4-7	.571	1-3	.333	0-0	.000	0	2	2	3.3	2	0	1	0	0	9	9.3
at DePaul	12/16/2020		22:36	5-10	.500	2-5	.400	0-0	.000	1	5	6	3.7	1	3	6	1	1	12	9.7
Wofford	12/19/2020		12:05	3-6	.500	1-4	.250	1-1	1.000	1	3	4	3.8	0	2	1	0	2	8	9.5
Arkansas	12/31/2020		13:49	3-6	.500	3-4	.750	0-0	.000	2	2	4	3.8	4	1	0	0	0	9	9.4
at Mississippi St.	01/03/2021		19:54	3-5	.600	2-3	.667	2-2	1.000	1	0	1	3.5	3	0	0	0	0	10	9.5
at Texas A&M	01/07/2021		23:03	2-9	.222	1-3	.333	1-1	1.000	2	1	3	3.5	1	1	1	0	1	6	9.2
South Carolina	01/10/2021		21:57	1-9	.111	0-4	.000	3-4	.750	1	1	2	3.3	3	1	3	1	5	5	8.8
at Auburn	01/21/2021		23:34	3-11	.273	2-6	.333	2-3	.667	2	1	3	3.3	1	1	0	0	1	10	8.9
at Tennessee	01/24/2021		22:08	4-7	.571	1-3	.333	2-2	1.000	0	0	0	3.1	1	0	1	0	0	11	9.1
Alabama	01/28/2021		23:57	6-10	.600	3-5	.600	0-0	.000	0	4	4	3.1	1	1	2	1	0	15	9.5
Missouri	01/31/2021		21:53	3-9	.333	1-3	.333	0-0	.000	0	2	2	3.1	1	1	2	0	2	7	9.3
at Ole Miss	02/04/2021		21:10	0-3	.000	0-2	.000	1-2	.500	0	0	0	2.9	1	1	0	0	1	1	8.8
Tennessee	02/11/2021		16:12	2-5	.400	1-2	.500	3-5	.600	1	1	2	2.8	1	0	1	1	1	8	8.8
at Florida	02/15/2021		11:36	1-2	.500	0-1	.000	0-0	.000	0	0	0	2.7	1	0	0	0	0	2	8.4
at South Carolina	02/21/2021		13:09	1-3	.333	0-1	.000	0-0	.000	1	2	3	2.7	1	0	1	0	2	2	8.1
at Georgia	02/25/2021		16:25	1-2	.500	0-1	.000	0-1	.000	0	2	2	2.7	3	0	1	0	1	2	7.8
Ole Miss	02/28/2021		13:33	1-3	.333	0-1	.000	0-0	.000	1	1	2	2.6	1	1	1	0	0	2	7.5
vs Florida	03/04/2021		06:34	0-1	.000	0-0	.000	0-0	.000	0	0	0	2.5	1	1	0	0	0	0	7.2
Totals		0	427:49	59-147	.401	23-72	.319	25-33	.758	19	39	58	2.5	33	26	27	6	22	166	7.2

Games Played	Minutes/ game	Points/ game	FG Pct	3FG Pct	FT Pct	Rebounds/ game	Assists/ game	Turnovers/ game	Assist/Turnover ratio	Steals/ game	Blocks/ game
23	18.6	7.2	40.1	31.9	75.8	2.5	1.1	1.2	1.0	1.0	0.3





#3 MCKINNEY, KeKe

				Tota	al	3-Point	ers	Free th	nrows		Rebo	unds	5							
Opponent	Date	GS	MIN	FG-FGA	РСТ	3FG-3FGA	РСТ	FT-FTA	РСТ	OFF	DEF	тот	AVG	PF	Α	T/O	BLK	STL	PTS	AVG
Murray St.	11/25/2020	*	32:30	3-7	.429	0-1	.000	0-0	.000	0	3	3	3.0	3	2	0	2	4	6	6.0
Belmont	11/29/2020	*	29:25	4-8	.500	0-1	.000	2-4	.500	4	6	10	6.5	3	2	3	0	1	10	8.0
at Kansas St.	12/03/2020	*	32:36	2-5	.400	0-0	.000	1-2	.500	4	4	8	7.0	4	1	0	1	2	5	7.0
Indiana	12/06/2020	*	35:08	0-2	.000	0-0	.000	2-2	1.000	3	2	5	6.5	2	3	0	2	0	2	5.8
Samford	12/13/2020	*	24:42	2-7	.286	0-2	.000	0-0	.000	1	4	5	6.2	2	5	1	0	1	4	5.4
at DePaul	12/16/2020	*	30:24	2-4	.500	0-1	.000	3-4	.750	3	2	5	6.0	4	0	1	1	0	7	5.7
Wofford	12/19/2020	*	22:11	3-4	.750	0-1	.000	2-2	1.000	1	1	2	5.4	1	1	0	2	2	8	6.0
Arkansas	12/31/2020	*	37:33	4-7	.571	1-3	.333	1-2	.500	4	3	7	5.6	2	1	1	1	1	10	6.5
at Mississippi St.	01/03/2021	*	39:52	4-6	.667	3-4	.750	0-0	.000	3	1	4	5.4	2	2	2	0	2	11	7.0
at Texas A&M	01/07/2021	*	39:28	5-10	.500	2-4	.500	0-0	.000	1	4	5	5.4	2	0	2	0	1	12	7.5
South Carolina	01/10/2021	*	30:15	0-6	.000	0-3	.000	0-0	.000	2	2	4	5.3	3	1	1	2	0	0	6.8
Vanderbilt	01/17/2021	*	28:16	4-6	.667	3-4	.750	0-0	.000	0	2	2	5.0	3	3	2	0	1	11	7.2
at Auburn	01/21/2021	*	25:32	2-5	.400	1-4	.250	0-0	.000	2	6	8	5.2	4	1	1	1	0	5	7.0
at Tennessee	01/24/2021	*	31:39	2-7	.286	1-3	.333	2-2	1.000	4	0	4	5.1	0	1	1	0	1	7	7.0
Alabama	01/28/2021	*	30:59	2-5	.400	1-1	1.000	2-4	.500	2	4	6	5.2	2	2	2	2	0	7	7.0
Missouri	01/31/2021	*	19:08	1-3	.333	1-1	1.000	2-2	1.000	0	1	1	4.9	4	0	2	0	0	5	6.9
at Ole Miss	02/04/2021	*	31:49	2-5	.400	1-3	.333	0-0	.000	2	5	7	5.1	3	1	1	0	1	5	6.8
Tennessee	02/11/2021	*	27:28	1-4	.250	1-2	.500	0-0	.000	1	2	3	4.9	3	1	1	1	1	3	6.6
at Florida	02/15/2021	*	35:42	6-10	.600	1-3	.333	0-0	.000	2	2	4	4.9	0	0	1	0	1	13	6.9
at South Carolina	02/21/2021	*	35:12	2-7	.286	0-4	.000	0-0	.000	0	3	3	4.8	3	1	2	2	0	4	6.8
at Georgia	02/25/2021	*	26:35	0-4	.000	0-1	.000	0-0	.000	0	2	2	4.7	3	0	0	0	0	0	6.4
Ole Miss	02/28/2021	*	18:03	1-4	.250	0-2	.000	3-4	.750	0	3	3	4.6	3	1	1	0	1	5	6.4
vs Florida	03/04/2021	*	34:50	4-9	.444	1-3	.333	1-2	.500	5	3	8	4.7	0	2	1	0	0	10	6.5
Totals		23	699:17	56-135	.415	17-51	.333	21-30	.700	44	65	109	4.7	56	31	26	17	20	150	6.5

Games Played	Minutes/ game	Points/ game	FG Pct	3FG Pct	FT Pct	Rebounds/ game	Assists/ game	Turnovers/ game	Assist/Turnover ratio	Steals/ game	Blocks/ game
23	30.4	6.5	41.5	33.3	70.0	4.7	1.3	1.1	1.2	0.9	0.7





#5 GREEN, Blair

				Tota	h	3-Point	ers	Free th	nrows		Rebo	unds	5							
Opponent	Date	GS	MIN	FG-FGA	РСТ	3FG-3FGA	РСТ	FT-FTA	РСТ	OFF	DEF	тот	AVG	PF	A	т/о	BLK	STL	PTS	AVG
Murray St.	11/25/2020	*	30:05	5-10	.500	3-5	.600	0-0	.000	3	1	4	4.0	3	3	1	1	1	13	13.0
Belmont	11/29/2020	*	28:11	4-10	.400	1-4	.250	0-0	.000	2	2	4	4.0	0	1	1	0	0	9	11.0
at Kansas St.	12/03/2020	*	22:39	1-2	.500	1-2	.500	4-4	1.000	0	3	3	3.7	1	3	0	0	1	7	9.7
Indiana	12/06/2020	*	31:56	0-7	.000	0-4	.000	2-2	1.000	0	2	2	3.3	0	0	0	2	0	2	7.8
Marshall	12/09/2020	*	25:05	8-13	.615	1-4	.250	0-0	.000	0	1	1	2.8	0	1	0	0	2	17	9.6
Samford	12/13/2020	*	18:59	3-5	.600	2-3	.667	2-2	1.000	1	0	1	2.5	3	3	1	0	0	10	9.7
at DePaul	12/16/2020	*	24:44	1-6	.167	0-4	.000	0-0	.000	0	3	3	2.6	1	1	0	0	1	2	8.6
Wofford	12/19/2020	*	22:14	2-9	.222	0-3	.000	0-0	.000	1	2	3	2.6	1	2	0	0	0	4	8.0
Arkansas	12/31/2020	*	28:45	4-8	.500	1-3	.333	1-2	.500	0	1	1	2.4	2	1	2	3	0	10	8.2
at Mississippi St.	01/03/2021	*	26:02	3-6	.500	2-4	.500	0-0	.000	0	0	0	2.2	1	2	1	0	0	8	8.2
at Texas A&M	01/07/2021	*	19:04	1-2	.500	0-0	.000	0-0	.000	0	1	1	2.1	2	2	1	0	0	2	7.6
South Carolina	01/10/2021	*	15:19	1-3	.333	1-2	.500	0-0	.000	0	1	1	2.0	1	1	0	0	0	3	7.3
Vanderbilt	01/17/2021	*	38:46	7-10	.700	4-5	.800	4-6	.667	2	3	5	2.2	3	1	3	0	2	22	8.4
at Auburn	01/21/2021	*	32:20	7-9	.778	2-3	.667	2-2	1.000	0	3	3	2.3	0	1	2	0	0	18	9.1
at Tennessee	01/24/2021	*	20:02	0-4	.000	0-2	.000	0-0	.000	0	1	1	2.2	1	2	0	0	1	0	8.5
Alabama	01/28/2021	*	15:33	1-4	.250	0-2	.000	0-0	.000	0	1	1	2.1	0	1	1	0	0	2	8.1
Missouri	01/31/2021	*	21:58	2-5	.400	0-1	.000	0-0	.000	0	1	1	2.1	1	0	1	0	1	4	7.8
at Ole Miss	02/04/2021	*	14:18	2-5	.400	0-2	.000	0-0	.000	0	1	1	2.0	0	0	1	0	0	4	7.6
Tennessee	02/11/2021		15:16	1-3	.333	1-1	1.000	0-0	.000	0	0	0	1.9	0	1	2	0	0	3	7.4
at Florida	02/15/2021		09:08	1-3	.333	0-0	.000	0-0	.000	0	0	0	1.8	0	0	1	0	0	2	7.1
at South Carolina	02/21/2021		10:34	1-2	.500	0-1	.000	0-0	.000	0	0	0	1.7	1	0	0	0	0	2	6.9
at Georgia	02/25/2021		10:00	0-0	.000	0-0	.000	0-0	.000	0	3	3	1.8	0	0	3	1	0	0	6.5
Ole Miss	02/28/2021		14:19	0-1	.000	0-0	.000	0-0	.000	0	1	1	1.7	1	1	0	0	0	0	6.3
vs Florida	03/04/2021		14:46	2-3	.667	0-1	.000	0-0	.000	0	2	2	1.8	1	0	2	0	0	4	6.2
Totals		18	510:04	57-130	.438	19-56	.339	15-18	.833	9	33	42	1.8	23	27	23	7	9	148	6.2

Games Played	Minutes/ game	Points/ game	FG Pct	3FG Pct	FT Pct	Rebounds/ game	Assists/ game	Turnovers/ game	Assist/Turnover ratio	Steals/ game	Blocks/ game
24	21.3	6.2	43.8	33.9	83.3	1.8	1.1	1.0	1.2	0.4	0.3





#10 HOWARD, Rhyne

				Tota	I	3-Point	ers	Free th	rows		Rebo	unds								
Opponent	Date	GS	MIN	FG-FGA	РСТ	3FG-3FGA	РСТ	FT-FTA	РСТ	OFF	DEF	тот	AVG	PF	A	T/O	BLK	STL	PTS	AVG
at Kansas St.	12/03/2020	*	37:30	3-14	.214	0-7	.000	2-2	1.000	1	5	6	6.0	2	1	4	0	2	8	8.0
Indiana	12/06/2020	*	29:42	7-14	.500	3-6	.500	5-6	.833	0	4	4	5.0	4	2	5	0	1	22	15.0
Marshall	12/09/2020	*	31:01	5-11	.455	3-7	.429	0-0	.000	2	3	5	5.0	2	5	1	1	1	13	14.3
Samford	12/13/2020	*	32:48	5-13	.385	3-8	.375	1-2	.500	0	7	7	5.5	1	6	2	1	2	14	14.3
at DePaul	12/16/2020	*	36:07	7-15	.467	2-8	.250	2-2	1.000	6	6	12	6.8	4	1	6	0	5	18	15.0
Wofford	12/19/2020	*	22:03	7-12	.583	4-7	.571	0-0	.000	1	3	4	6.3	3	4	1	0	2	18	15.5
Arkansas	12/31/2020	*	35:46	9-17	.529	4-7	.571	2-3	.667	3	7	10	6.9	2	4	5	1	0	24	16.7
at Mississippi St.	01/03/2021	*	37:29	10-19	.526	4-6	.667	9-10	.900	3	7	10	7.3	2	6	4	1	1	33	18.8
at Texas A&M	01/07/2021	*	39:27	10-17	.588	1-5	.200	1-4	.250	0	6	6	7.1	4	5	2	0	2	22	19.1
South Carolina	01/10/2021	*	37:37	13-25	.520	0-5	.000	6-6	1.000	3	4	7	7.1	2	3	1	1	2	32	20.4
at Auburn	01/21/2021	*	32:41	4-8	.500	3-7	.429	3-4	.750	3	2	5	6.9	3	4	2	1	2	14	19.8
at Tennessee	01/24/2021	*	37:09	3-16	.188	2-6	.333	6-8	.750	1	2	3	6.6	3	1	0	1	3	14	19.3
Alabama	01/28/2021	*	35:13	6-11	.545	2-5	.400	2-3	.667	3	5	8	6.7	3	7	1	0	0	16	19.1
Missouri	01/31/2021	*	38:47	7-15	.467	1-4	.250	7-8	.875	3	7	10	6.9	4	3	3	1	1	22	19.3
at Ole Miss	02/04/2021	*	36:07	7-26	.269	2-10	.200	10-14	.714	5	5	10	7.1	4	4	0	2	3	26	19.7
Tennessee	02/11/2021	*	36:43	4-13	.308	0-2	.000	0-0	.000	0	7	7	7.1	2	6	1	0	7	8	19.0
at Florida	02/15/2021	*	36:41	12-20	.600	4-7	.571	3-4	.750	3	6	9	7.2	3	2	1	1	2	31	19.7
at South Carolina	02/21/2021	*	33:48	2-11	.182	2-8	.250	6-6	1.000	0	6	6	7.2	2	2	2	3	0	12	19.3
at Georgia	02/25/2021	*	36:38	10-16	.625	4-4	1.000	3-6	.500	1	3	4	7.0	1	2	2	1	4	27	19.7
Ole Miss	02/28/2021	*	25:01	6-25	.240	0-5	.000	9-11	.818	8	8	16	7.5	3	5	0	1	4	21	19.8
vs Florida	03/04/2021	*	35:09	10-15	.667	2-4	.500	5-5	1.000	2	4	6	7.4	2	4	3	1	4	27	20.1
Totals		21	723:27	147-333	.441	46-128	.359	82-104	.788	48	107	155	7.4	56	77	46	17	48	422	20.1

	-										
Games Played	Minutes/ game	Points/ game	FG Pct	3FG Pct	FT Pct	Rebounds/ game	Assists/ game	Turnovers/ game	Assist/Turnover ratio	Steals/ game	Blocks/ game
21	34.4	20.1	44.1	35.9	78.8	7.4	3.7	2.2	1.7	2.3	0.8





#12 HUNT, Treasure

				Tota	al	3-Point	ers	Free th	rows	F	Rebo	unds	5							
Opponent	Date	GS	MIN	FG-FGA	РСТ	3FG-3FGA	РСТ	FT-FTA	РСТ	OFF	DEF	тот	AVG	PF	A	T/0	BLK	STL	PTS	AVG
Murray St.	11/25/2020		13:26	5-10	.500	2-5	.400	0-0	.000	1	0	1	1.0	0	0	2	0	0	12	12.0
Belmont	11/29/2020		12:59	0-3	.000	0-2	.000	0-0	.000	0	2	2	1.5	3	1	2	0	0	0	6.0
at Kansas St.	12/03/2020		03:15	0-0	.000	0-0	.000	0-0	.000	0	0	0	1.0	0	0	0	0	0	0	4.0
Indiana	12/06/2020		04:49	0-0	.000	0-0	.000	0-0	.000	0	1	1	1.0	0	0	0	0	0	0	3.0
Marshall	12/09/2020		15:48	1-5	.200	0-2	.000	0-1	.000	1	2	3	1.4	1	2	1	0	1	2	2.8
Samford	12/13/2020		12:31	1-6	.167	1-3	.333	0-0	.000	1	2	3	1.7	0	0	0	0	0	3	2.8
Wofford	12/19/2020		08:35	1-3	.333	0-2	.000	0-0	.000	0	0	0	1.4	2	0	1	0	0	2	2.7
Vanderbilt	01/17/2021	*	35:24	3-11	.273	1-7	.143	4-5	.800	4	1	5	1.9	2	2	2	2	0	11	3.8
Alabama	01/28/2021		05:33	1-3	.333	1-1	1.000	0-0	.000	0	2	2	1.9	0	1	1	0	0	3	3.7
at Georgia	02/25/2021		05:50	0-2	.000	0-1	.000	0-0	.000	0	2	2	1.9	1	0	0	0	0	0	3.3
Ole Miss	02/28/2021		24:37	3-5	.600	2-2	1.000	0-0	.000	1	1	2	1.9	1	0	0	1	1	8	3.7
vs Florida	03/04/2021		23:41	4-8	.500	1-4	.250	0-0	.000	0	7	7	2.3	1	4	3	1	2	9	4.2
Totals		1	166:28	19-56	.339	8-29	.276	4-6	.667	8	20	28	2.3	11	10	12	4	4	50	4.2

-	ames layed	Minutes/ game	Points/ game	FG Pct	3FG Pct	FT Pct	Rebounds/ game	Assists/ game	Turnovers/ game	Assist/Turnover ratio	Steals/ game	Blocks/ game
	12	13.9	4.2	33.9	27.6	66.7	2.3	0.8	1.0	0.8	0.3	0.3





#13 MASSENGILL, Jazmine

				Tota	al	3-Point	ers	Free t	hrows		Rebo	und	s							
Opponent	Date	GS	MIN	FG-FGA	РСТ	3FG-3FGA	РСТ	FT-FTA	РСТ	OFF	DEF	тот	AVG	PF	Α	T/O	BLK	STL	PTS	AVG
Wofford	12/19/2020		18:47	1-4	.250	1-2	.500	0-0	.000	0	2	2	2.0	1	2	1	0	1	3	3.0
Arkansas	12/31/2020		20:52	2-4	.500	1-1	1.000	0-0	.000	0	2	2	2.0	2	3	1	3	1	5	4.0
at Mississippi St.	01/03/2021		26:00	2-3	.667	1-2	.500	1-2	.500	0	3	3	2.3	0	2	1	0	1	6	4.7
at Texas A&M	01/07/2021		16:53	2-5	.400	0-2	.000	0-0	.000	0	0	0	1.8	2	1	0	0	1	4	4.5
South Carolina	01/10/2021		19:53	2-3	.667	0-0	.000	0-0	.000	0	1	1	1.6	2	0	1	1	2	4	4.4
at Auburn	01/21/2021		17:20	1-4	.250	1-3	.333	0-0	.000	1	2	3	1.8	1	7	3	0	1	3	4.2
at Tennessee	01/24/2021		12:01	0-2	.000	0-0	.000	0-0	.000	0	0	0	1.6	1	1	1	0	0	0	3.6
Alabama	01/28/2021		25:45	2-5	.400	1-1	1.000	2-2	1.000	0	6	6	2.1	0	7	1	1	0	7	4.0
Missouri	01/31/2021		19:35	1-4	.250	0-1	.000	0-0	.000	0	1	1	2.0	2	0	1	0	1	2	3.8
at Ole Miss	02/04/2021		19:43	2-7	.286	1-4	.250	0-0	.000	0	1	1	1.9	2	2	0	0	2	5	3.9
Tennessee	02/11/2021	*	22:23	4-7	.571	3-5	.600	0-0	.000	1	0	1	1.8	3	3	0	0	0	11	4.5
at Florida	02/15/2021	*	33:13	4-12	.333	0-2	.000	1-3	.333	3	4	7	2.3	2	10	2	2	1	9	4.9
at South Carolina	02/21/2021	*	29:30	2-6	.333	2-2	1.000	0-0	.000	1	2	3	2.3	3	5	2	1	1	6	5.0
at Georgia	02/25/2021	*	28:47	1-6	.167	0-2	.000	1-2	.500	0	1	1	2.2	1	5	2	0	1	3	4.9
Ole Miss	02/28/2021		26:40	0-4	.000	0-2	.000	0-0	.000	0	2	2	2.2	1	1	1	0	1	0	4.5
vs Florida	03/04/2021	*	27:09	3-5	.600	2-3	.667	1-2	.500	2	1	3	2.3	2	2	4	0	0	9	4.8
Totals		5	364:31	29-81	.358	13-32	.406	6-11	.545	8	28	36	2.3	25	51	21	8	14	77	4.8

Games Played	Minutes/ game	Points/ game	FG Pct	3FG Pct	FT Pct	Rebounds/ game	Assists/ game	Turnovers/ game	Assist/Turnover ratio	Steals/ game	Blocks/ game
16	22.8	4.8	35.8	40.6	54.5	2.3	3.2	1.3	2.4	0.9	0.5





#14 WYATT, Tatyana

				Tota	al	3-Point	ers	Free th	nrows	F	Rebo	unds	5							
Opponent	Date	GS	MIN	FG-FGA	РСТ	3FG-3FGA	РСТ	FT-FTA	РСТ	OFF	DEF	тот	AVG	PF	A	T/O	BLK	STL	PTS	AVG
Indiana	12/06/2020		13:06	1-2	.500	1-1	1.000	0-0	.000	0	2	2	2.0	1	0	0	0	1	3	3.0
Marshall	12/09/2020		11:21	1-4	.250	0-1	.000	0-0	.000	1	1	2	2.0	1	0	0	0	1	2	2.5
Samford	12/13/2020		11:36	0-0	.000	0-0	.000	3-4	.750	0	0	0	1.3	2	0	0	0	0	3	2.7
at DePaul	12/16/2020		08:31	0-1	.000	0-0	.000	1-2	.500	1	1	2	1.5	0	0	0	0	0	1	2.3
Arkansas	12/31/2020		07:20	0-1	.000	0-0	.000	0-0	.000	0	0	0	1.2	0	0	0	0	0	0	1.8
at Texas A&M	01/07/2021		12:57	2-3	.667	0-0	.000	0-0	.000	0	3	3	1.5	2	0	2	0	0	4	2.2
South Carolina	01/10/2021		01:49	0-0	.000	0-0	.000	0-0	.000	0	0	0	1.3	1	0	0	0	0	0	1.9
Vanderbilt	01/17/2021		10:17	0-1	.000	0-0	.000	0-0	.000	1	2	3	1.5	2	0	0	0	0	0	1.6
at Auburn	01/21/2021		13:38	2-4	.500	0-0	.000	0-0	.000	1	2	3	1.7	0	0	1	0	0	4	1.9
at Tennessee	01/24/2021		15:28	0-1	.000	0-0	.000	0-0	.000	1	1	2	1.7	0	0	0	0	0	0	1.7
Alabama	01/28/2021	*	16:21	3-4	.750	0-0	.000	3-4	.750	0	2	2	1.7	1	1	1	1	0	9	2.4
Missouri	01/31/2021	*	18:28	1-3	.333	0-0	.000	0-2	.000	1	1	2	1.8	1	1	0	1	0	2	2.3
at Ole Miss	02/04/2021	*	13:30	1-2	.500	0-0	.000	0-1	.000	0	1	1	1.7	0	1	1	0	0	2	2.3
Tennessee	02/11/2021	*	21:16	3-7	.429	1-2	.500	0-0	.000	2	5	7	2.1	0	1	0	0	0	7	2.6
at Florida	02/15/2021	*	17:53	3-5	.600	0-1	.000	2-2	1.000	2	3	5	2.3	0	0	0	0	0	8	3.0
at South Carolina	02/21/2021	*	19:23	3-8	.375	0-0	.000	1-1	1.000	2	1	3	2.3	2	1	1	2	0	7	3.3
at Georgia	02/25/2021	*	21:55	3-8	.375	0-0	.000	5-6	.833	5	1	6	2.5	4	0	4	0	0	11	3.7
Ole Miss	02/28/2021	*	20:13	2-4	.500	0-0	.000	2-2	1.000	0	4	4	2.6	2	0	1	0	0	6	3.8
vs Florida	03/04/2021	*	19:32	1-4	.250	0-0	.000	0-0	.000	2	1	3	2.6	2	1	0	0	0	2	3.7
Totals		9	274:32	26-62	.419	2-5	.400	17-24	.708	19	31	50	2.6	21	6	11	4	2	71	3.7

Games Played	Minutes/ game	Points/ game	FG Pct	3FG Pct	FT Pct	Rebounds/ game	Assists/ game	Turnovers/ game	Assist/Turnover ratio	Steals/ game	Blocks/ game
19	14.4	3.7	41.9	40.0	70.8	2.6	0.3	0.6	0.5	0.1	0.2





#15 PATTERSON, Chasity

				Tota	I	3-Point	ers	Free th	nrows		Rebo	unds	5							
Opponent	Date	GS	MIN	FG-FGA	РСТ	3FG-3FGA	РСТ	FT-FTA	РСТ	OFF	DEF	тот	AVG	PF	Α	T/O	BLK	STL	PTS	AVG
Murray St.	11/25/2020	*	28:18	8-13	.615	2-4	.500	12-13	.923	3	3	6	6.0	1	3	1	0	8	30	30.0
Belmont	11/29/2020	*	38:20	5-12	.417	0-3	.000	0-1	.000	1	1	2	4.0	0	2	0	0	3	10	20.0
at Kansas St.	12/03/2020	*	30:41	5-11	.455	1-4	.250	0-0	.000	2	0	2	3.3	1	2	1	0	1	11	17.0
Indiana	12/06/2020	*	32:59	5-12	.417	1-1	1.000	2-4	.500	2	5	7	4.3	0	6	2	0	2	13	16.0
Marshall	12/09/2020	*	19:53	1-5	.200	0-3	.000	2-2	1.000	0	2	2	3.8	2	1	1	0	1	4	13.6
Samford	12/13/2020	*	27:29	6-10	.600	3-6	.500	1-1	1.000	1	0	1	3.3	0	4	1	0	7	16	14.0
at DePaul	12/16/2020	*	30:34	8-16	.500	2-5	.400	4-5	.800	2	0	2	3.1	3	3	4	0	8	22	15.1
Wofford	12/19/2020	*	20:18	7-11	.636	1-4	.250	2-2	1.000	0	1	1	2.9	3	4	0	0	10	17	15.4
Arkansas	12/31/2020	*	20:35	2-3	.667	0-1	.000	0-0	.000	0	2	2	2.8	2	4	1	0	2	4	14.1
at Mississippi St.	01/03/2021	*	25:35	4-11	.364	1-6	.167	2-2	1.000	0	1	1	2.6	0	3	2	0	2	11	13.8
at Texas A&M	01/07/2021	*	24:13	4-8	.500	0-2	.000	0-0	.000	2	1	3	2.6	2	2	1	0	4	8	13.3
South Carolina	01/10/2021	*	29:12	5-10	.500	2-4	.500	0-0	.000	1	1	2	2.6	3	4	0	1	2	12	13.2
Vanderbilt	01/17/2021	*	36:17	7-12	.583	1-3	.333	1-2	.500	1	6	7	2.9	5	7	3	0	1	16	13.4
at Auburn	01/21/2021	*	21:23	2-8	.250	1-5	.200	2-2	1.000	1	2	3	2.9	0	5	2	0	4	7	12.9
at Tennessee	01/24/2021	*	31:25	6-15	.400	3-8	.375	0-0	.000	1	0	1	2.8	3	4	1	0	5	15	13.1
Alabama	01/28/2021	*	22:35	4-6	.667	2-3	.667	0-0	.000	0	2	2	2.8	1	1	0	0	1	10	12.9
Missouri	01/31/2021	*	28:02	2-9	.222	0-3	.000	3-4	.750	1	1	2	2.7	2	1	0	0	0	7	12.5
at Ole Miss	02/04/2021	*	28:42	6-9	.667	2-4	.500	0-0	.000	2	0	2	2.7	3	2	1	0	2	14	12.6
Tennessee	02/11/2021	*	29:26	9-16	.563	3-5	.600	0-0	.000	1	4	5	2.8	1	1	1	0	1	21	13.1
at Florida	02/15/2021	*	33:36	5-8	.625	3-4	.750	0-0	.000	0	0	0	2.7	1	0	1	0	3	13	13.1
at South Carolina	02/21/2021	*	31:10	4-11	.364	1-2	.500	0-0	.000	2	0	2	2.6	1	2	1	0	0	9	12.9
at Georgia	02/25/2021	*	32:31	5-11	.455	2-5	.400	3-4	.750	0	1	1	2.5	0	1	0	0	3	15	13.0
Ole Miss	02/28/2021	*	30:43	5-10	.500	2-3	.667	6-8	.750	0	1	1	2.5	2	0	3	0	0	18	13.2
vs Florida	03/04/2021	*	23:29	3-5	.600	0-0	.000	0-0	.000	1	2	3	2.5	4	2	2	0	0	6	12.9
Totals		24	677:25	118-242	.488	33-88	.375	40-50	.800	24	36	60	2.5	40	64	29	1	70	309	12.9

Games Played	Minutes/ game	Points/ game	FG Pct	3FG Pct	FT Pct	Rebounds/ game	Assists/ game	Turnovers/ game	Assist/Turnover ratio	Steals/ game	Blocks/ game
24	28.2	12.9	48.8	37.5	80.0	2.5	2.7	1.2	2.2	2.9	0.0





#20 TOLLER, Erin

				Tot	al	3-Pointe	ers	Free th	rows	F	Rebo	unds	5							
Opponent	Date	GS	MIN	FG-FGA	РСТ	3FG-3FGA	РСТ	FT-FTA	РСТ	OFF	DEF	тот	AVG	PF	A	T/O	BLK	STL	PTS	AVG
Murray St.	11/25/2020		09:24	2-5	.400	1-3	.333	1-2	.500	0	0	0	0.0	1	0	4	0	3	6	6.0
Belmont	11/29/2020		05:56	0-2	.000	0-2	.000	0-0	.000	0	0	0	0.0	1	0	1	0	0	0	3.0
Marshall	12/09/2020		04:37	1-1	1.000	0-0	.000	1-2	.500	0	1	1	0.3	1	0	1	0	0	3	3.0
Samford	12/13/2020		01:43	1-1	1.000	0-0	.000	0-0	.000	0	0	0	0.3	1	0	0	0	0	2	2.8
Wofford	12/19/2020		03:00	0-0	.000	0-0	.000	0-0	.000	0	1	1	0.4	1	0	2	0	0	0	2.2
Totals		0	24:40	4-9	.444	1-5	.200	2-4	.500	0	2	2	0.4	5	0	8	0	3	11	2.2

Games Played	Minutes/ game	Points/ game	FG Pct	3FG Pct	FT Pct	Rebounds/ game	Assists/ game	Turnovers/ game	Assist/Turnover ratio	Steals/ game	Blocks/ game
5	4.9	2.2	44.4	20.0	50.0	0.4	0.0	1.6	0.0	0.6	0.0





#21 LEVERETTER, Nyah

				Tota	al	3-Pointe	ers	Free th	rows		Rebo	und	5							
Opponent	Date	GS	MIN	FG-FGA	РСТ	3FG-3FGA	РСТ	FT-FTA	РСТ	OFF	DEF	тот	AVG	PF	A	T/O	BLK	STL	PTS	AVG
Murray St.	11/25/2020		17:10	1-2	.500	0-0	.000	1-2	.500	3	2	5	5.0	3	0	0	2	0	3	3.0
Belmont	11/29/2020		04:30	0-0	.000	0-0	.000	0-0	.000	0	1	1	3.0	1	0	1	0	0	0	1.5
Marshall	12/09/2020		22:24	2-3	.667	0-0	.000	0-2	.000	4	4	8	4.7	3	0	0	0	0	4	2.3
Samford	12/13/2020		06:50	0-1	.000	0-0	.000	0-0	.000	0	2	2	4.0	0	0	0	0	0	0	1.8
Wofford	12/19/2020		18:57	2-8	.250	0-0	.000	3-5	.600	7	2	9	5.0	2	0	1	1	0	7	2.8
Arkansas	12/31/2020		03:09	0-0	.000	0-0	.000	0-0	.000	0	0	0	4.2	0	0	0	0	0	0	2.3
at Mississippi St.	01/03/2021		03:55	0-0	.000	0-0	.000	0-0	.000	0	0	0	3.6	0	0	0	0	0	0	2.0
South Carolina	01/10/2021		05:06	0-0	.000	0-0	.000	0-0	.000	0	1	1	3.3	0	0	0	0	0	0	1.8
Vanderbilt	01/17/2021		03:06	0-0	.000	0-0	.000	0-0	.000	0	0	0	2.9	1	1	0	0	0	0	1.6
Alabama	01/28/2021		02:05	0-0	.000	0-0	.000	0-0	.000	0	0	0	2.6	0	0	0	0	0	0	1.4
at Ole Miss	02/04/2021		04:13	0-0	.000	0-0	.000	0-0	.000	0	0	0	2.4	2	0	2	0	0	0	1.3
at South Carolina	02/21/2021		00:40	0-0	.000	0-0	.000	0-0	.000	0	0	0	2.2	0	0	0	0	0	0	1.2
Ole Miss	02/28/2021		00:37	0-0	.000	0-0	.000	0-0	.000	0	0	0	2.0	0	0	0	0	0	0	1.1
Totals		0	92:43	5-14	.357	0-0	.000	4-9	.444	14	12	26	2.0	12	1	4	3	0	14	1.1

Games Played	Minutes/ game	Points/ game	FG Pct	3FG Pct	FT Pct	Rebounds/ game	Assists/ game	Turnovers/ game	Assist/Turnover ratio	Steals/ game	Blocks/ game
13	7.1	1.1	35.7	0.0	44.4	2.0	0.1	0.3	0.3	0.0	0.2





#23 ROACH, Kameron

				Tot	al	3-Point	ers	Free th	rows		Rebo	unds	5							
Opponent	Date	GS	MIN	FG-FGA	РСТ	3FG-3FGA	РСТ	FT-FTA	РСТ	OFF	DEF	тот	AVG	PF	A	T/O	BLK	STL	PTS	AVG
Murray St.	11/25/2020		08:32	0-0	.000	0-0	.000	0-0	.000	0	1	1	1.0	0	1	3	0	0	0	0.0
Marshall	12/09/2020		10:23	1-1	1.000	1-1	1.000	0-0	.000	0	1	1	1.0	1	2	0	0	0	3	1.5
Samford	12/13/2020		11:37	2-3	.667	1-1	1.000	0-0	.000	1	0	1	1.0	1	1	1	0	0	5	2.7
at DePaul	12/16/2020		06:25	0-0	.000	0-0	.000	0-0	.000	0	0	0	0.8	0	2	1	0	0	0	2.0
Wofford	12/19/2020		08:54	1-3	.333	0-0	.000	0-0	.000	0	0	0	0.6	2	0	0	0	0	2	2.0
at South Carolina	02/21/2021		01:46	0-2	.000	0-0	.000	0-0	.000	1	0	1	0.7	0	0	0	0	1	0	1.7
Ole Miss	02/28/2021	*	02:43	0-0	.000	0-0	.000	0-0	.000	0	1	1	0.7	0	0	0	0	0	0	1.4
Totals		1	50:20	4-9	.444	2-2	1.000	0-0	.000	2	3	5	0.7	4	6	5	0	1	10	1.4

Games Played	Minutes/ game	Points/ game	FG Pct	3FG Pct	FT Pct	Rebounds/ game	Assists/ game	Turnovers/ game	Assist/Turnover ratio	Steals/ game	Blocks/ game
7	7.2	1.4	44.4	100.0	0.0	0.7	0.9	0.7	1.2	0.1	0.0





#34 KING, Emma

				Tota	al	3-Pointe	ers	Free th	rows	F	Rebo	unds	5							
Opponent	Date	GS	MIN	FG-FGA	РСТ	3FG-3FGA	РСТ	FT-FTA	РСТ	OFF	DEF	тот	AVG	PF	Α	T/O	BLK	STL	PTS	AVG
Murray St.	11/25/2020	*	16:08	0-6	.000	0-3	.000	0-0	.000	0	1	1	1.0	0	3	0	0	1	0	0.0
Belmont	11/29/2020	*	13:07	0-4	.000	0-1	.000	0-0	.000	0	3	3	2.0	2	0	2	0	1	0	0.0
Wofford	12/19/2020		04:04	0-0	.000	0-0	.000	0-0	.000	0	0	0	1.3	1	1	0	0	0	0	0.0
Vanderbilt	01/17/2021		09:33	0-1	.000	0-0	.000	0-0	.000	0	1	1	1.3	2	1	1	0	0	0	0.0
Totals		2	42:52	0-11	.000	0-4	.000	0-0	.000	0	5	5	1.3	5	5	3	0	2	0	0.0

Games	Minutes/	Points/	FG	3FG	FT	Rebounds/	Assists/	Turnovers/	Assist/Turnover	Steals/	Blocks/
Played	game	game	Pct	Pct	Pct	game	game	game	ratio	game	game
4	10.7	0.0	0.0	0.0	0.0	1.3	1.3	0.8	1.7	0.5	0.0





#44 EDWARDS, Dre'Una

				Tot	al	3-Point	ers	Free t	hrows		Rebo	unds								
Opponent	Date	GS	MIN	FG-FGA	РСТ	3FG-3FGA	РСТ	FT-FTA	РСТ	OFF	DEF	тот	AVG	PF	Α	T/O	BLK	STL	PTS	AVG
Murray St.	11/25/2020	*	05:51	1-6	.167	0-0	.000	0-0	.000	1	0	1	1.0	3	0	0	0	0	2	2.0
Belmont	11/29/2020	*	29:06	11-19	.579	2-4	.500	3-7	.429	5	10	15	8.0	4	1	2	0	3	27	14.5
at Kansas St.	12/03/2020	*	34:41	7-15	.467	1-2	.500	1-2	.500	7	5	12	9.3	2	2	2	1	4	16	15.0
Indiana	12/06/2020	*	23:40	5-8	.625	2-2	1.000	2-2	1.000	0	10	10	9.5	4	0	3	0	1	14	14.8
Marshall	12/09/2020	*	21:42	6-7	.857	1-1	1.000	0-0	.000	2	6	8	9.2	3	5	2	0	0	13	14.4
Samford	12/13/2020	*	20:30	7-9	.778	0-0	.000	1-2	.500	4	2	6	8.7	4	4	2	1	0	15	14.5
at DePaul	12/16/2020	*	34:21	9-17	.529	0-1	.000	0-2	.000	5	6	11	9.0	4	5	3	4	1	18	15.0
Wofford	12/19/2020	*	21:47	8-10	.800	0-0	.000	3-3	1.000	4	4	8	8.9	0	0	1	2	1	19	15.5
Arkansas	12/31/2020	*	14:44	1-5	.200	0-1	.000	2-2	1.000	0	6	6	8.6	3	1	4	0	0	4	14.2
at Mississippi St.	01/03/2021	*	25:10	1-5	.200	1-3	.333	4-6	.667	1	10	11	8.8	3	2	0	2	0	7	13.5
at Texas A&M	01/07/2021	*	17:34	0-1	.000	0-1	.000	2-2	1.000	0	0	0	8.0	2	0	6	1	1	2	12.5
South Carolina	01/10/2021		20:47	5-13	.385	0-1	.000	2-2	1.000	4	3	7	7.9	2	0	3	0	0	12	12.4
Vanderbilt	01/17/2021		26:17	6-16	.375	1-2	.500	4-7	.571	1	7	8	7.9	0	1	0	4	1	17	12.8
at Auburn	01/21/2021		19:16	5-6	.833	0-0	.000	0-2	.000	0	5	5	7.7	2	1	2	0	1	10	12.6
at Tennessee	01/24/2021		11:04	1-4	.250	0-1	.000	0-0	.000	1	1	2	7.3	1	0	1	0	2	2	11.9
Alabama	01/28/2021		13:10	4-8	.500	0-0	.000	2-2	1.000	2	2	4	7.1	3	2	1	0	1	10	11.8
Missouri	01/31/2021		23:38	4-11	.364	0-0	.000	2-2	1.000	3	6	9	7.2	1	1	0	1	0	10	11.6
at Ole Miss	02/04/2021		19:37	0-6	.000	0-1	.000	1-2	.500	1	4	5	7.1	4	1	1	1	1	1	11.1
Tennessee	02/11/2021		21:33	3-8	.375	0-1	.000	1-2	.500	0	6	6	7.1	3	4	2	3	1	7	10.8
at Florida	02/15/2021		15:22	3-5	.600	0-0	.000	0-1	.000	1	0	1	6.8	4	0	2	1	0	6	10.6
at South Carolina	02/21/2021		16:57	2-2	1.000	0-0	.000	3-4	.750	0	4	4	6.6	5	1	1	0	0	7	10.4
at Georgia	02/25/2021		12:07	1-5	.200	0-0	.000	0-0	.000	2	2	4	6.5	3	0	2	0	0	2	10.0
Ole Miss	02/28/2021		17:17	4-9	.444	1-2	.500	0-0	.000	0	2	2	6.3	2	0	1	0	0	9	10.0
vs Florida	03/04/2021		14:50	3-11	.273	0-1	.000	0-0	.000	1	3	4	6.2	2	0	0	0	1	6	9.8
Totals		11	481:01	97-206	.471	9-24	.375	33-52	.635	45	104	149	6.2	64	31	41	21	19	236	9.8

Games Played	Minutes/ game	Points/ game	FG Pct	3FG Pct	FT Pct	Rebounds/ game	Assists/ game	Turnovers/ game	Assist/Turnover ratio	Steals/ game	Blocks/ game
24	20.0	9.8	47.1	37.5	63.5	6.2	1.3	1.7	0.8	0.8	0.9





BENTON, Robyn

				Field G	oals	3-Poi	int	F-Thro	ows		Rebo	ounds	5						Sco	ring
SEASON	TEAM	GP-GS	MIN/AVG	FG-FGA	FG%	3FG-FGA	3FG%	FT-FTA	FT%	OFF	DEF	тот	AVG	PF-FO	AST	то	BLK	STL	PTS	AVG
2018-19	AUB	32-0	454/14.2	64-167	.383	35-94	.372	24-34	.706	16	26	42	1.3	41-0	18	15	3	34	187	5.8
2019-20	AUB	20-14	532/26.6	66-200	.330	27-85	.318	43-51	.843	35	22	57	2.9	44-0	28	34	10	56	202	10.1
2020-21	UK	23-0	428/18.6	59-147	.401	23-72	.319	25-33	.758	19	39	58	2.5	33-0	26	27	6	22	166	7.2
TOTAL F	OR UK	23-0	428/18.6	59-147	.401	23-72	.319	25-33	.758	19	39	58	2.5	33-0	26	27	6	22	166	7.2
тоти	4L	75-14	1414/18.8	189-514	.368	85-251	.339	92-118	.780	70	87	157	2.1	118-0	72	76	19	112	555	7.4

Single Game Highs

Statistic	Value	
Points	23	at Missouri 02/27/20
Rebounds	7	at Alabama 02/09/20
Assists	4	vs Belmont 11/29/20
Steals	6	vs Vanderbilt 02/02/20, at Mississippi St. 01/30/20
Blocks	2	vs Mississippi St. 02/20/20, vs Bethune-Cookman 12/15/19
FG Made	7	at Missouri 02/27/20
FG Attempts	17	at South Carolina 02/13/20
3FG Made	5	at Elon 12/22/18
3FG Attempts	8	vs Grambling 11/06/18, vs Ole Miss 01/23/20
FT Made	8	at Alabama 02/09/20
FT Attempts	8	vs Tennessee 03/01/20, at Alabama 02/09/20

EDWARDS, Dre'una

				Field G	oals	3-Po	int	F-Thre	ows		Rebo	unds							Sco	ring
SEASON	TEAM	GP-GS	MIN/AVG	FG-FGA	FG%	3FG-FGA	3FG%	FT-FTA	FT%	OFF	DEF	тот	AVG	PF-FO	AST	то	BLK	STL	PTS	AVG
2018-19	Utah	26-26	595/22.9	128-237	.540	0-1	.000	45-59	.763	66	109	175	6.7	63-0	36	58	29	40	301	11.6
2020-21	UK	24-11	481/20.0	97-206	.471	9-24	.375	33-52	.635	45	104	149	6.2	64-1	31	41	21	19	236	9.8
TOTAL F	OR UK	24-11	481/20.0	97-206	.471	9-24	.375	33-52	.635	45	104	149	6.2	64-1	31	41	21	19	236	9.8
тот	AL	50-37	1076/21.5	225-443	.508	9-25	.360	78-111	.703	111	213	324	6.5	127-1	67	99	50	59	537	10.7

Statistic	Value	
Points	27	vs Belmont 11/29/20
Rebounds	15	at Nevada 11/07/18, vs BYU 12/08/18, vs Belmont 11/29/20
Assists	5	vs Marshall 12/09/20, at DePaul 12/16/20
Steals	4	vs Seattle U 11/26/18, at Kansas St. 12/03/20
Blocks	4	vs Vanderbilt 01/17/21, at DePaul 12/16/20
FG Made	11	vs Belmont 11/29/20
FG Attempts	19	vs Belmont 11/29/20
3FG Made	2	vs Belmont 11/29/20, vs Indiana 12/06/20
3FG Attempts	4	vs Belmont 11/29/20
FT Made	9	vs UCLA 02/10/19
FT Attempts	9	vs UCLA 02/10/19





GREEN, Blair

				Field G	oals	3-Poi	nt	F-Thr	ows		Rebo	ounds							Scor	ring
SEASON	TEAM	GP-GS	MIN/AVG	FG-FGA	FG%	3FG-FGA	3FG%	FT-FTA	FT%	OFF	DEF	тот	AVG	PF-FO	AST	то	BLK	STL	PTS	AVG
2018-19	UK	33-0	581/17.6	72-169	.426	16-44	.364	15-17	.882	14	52	66	2.0	48-1	13	41	8	20	175	5.3
2019-20	UK	30-7	577/19.2	66-176	.375	22-70	.314	19-29	.655	24	41	65	2.2	44-0	30	23	6	17	173	5.8
2020-21	UK	24-18	510/21.3	57-130	.438	19-56	.339	15-18	.833	9	33	42	1.8	23-0	27	23	7	9	148	6.2
тоти	۱L	87-25	1668/19.2	195-475	.411	57-170	.335	49-64	.766	47	126	173	2.0	115-1	70	87	21	46	496	5.7

Single Game Highs

Statistic	Value	
Points	22	vs Vanderbilt 01/17/21
Rebounds	7	at Missouri 01/30/20
Assists	5	at Alabama 01/09/20
Steals	3	vs Virginia 11/15/18, at Missouri 01/30/20
Blocks	3	vs Arkansas 12/31/20
FG Made	8	vs Marshall 12/09/20
FG Attempts	13	vs Winthrop 12/11/19, vs Marshall 12/09/20
3FG Made	4	vs Vanderbilt 01/17/21
3FG Attempts	5	6 times
FT Made	5	vs Morehead St. 11/21/19
FT Attempts	8	vs Morehead St. 11/21/19

HOWARD, Rhyne

				Field Go	oals	3-Poi	nt	F-Thro	ws		Rebo	unds							Sco	ring
SEASON	TEAM	GP-GS	MIN/AVG	FG-FGA	FG%	3FG-FGA	3FG%	FT-FTA	FT%	OFF	DEF	тот	AVG	PF-FO	AST	то	BLK	STL	PTS	AVG
2018-19	UK	32-32	990/30.9	190-426	.446	74-191	.387	71-105	.676	81	131	212	6.6	86-2	75	78	22	68	525	16.4
2019-20	UK	27-27	844/31.2	212-490	.433	84-220	.382	125-158	.791	63	112	175	6.5	68-0	66	60	29	62	633	23.4
2020-21	UK	21-21	723/34.4	147-333	.441	46-128	.359	82-104	.788	48	107	155	7.4	56-0	77	46	17	48	422	20.1
тоти	AL	80-80	2557/32.0	549-1249	.440	204-539	.378	278-367	.757	192	350	542	6.8	210-2	218	184	68	178	1580	19.8

Statistic	Value	
Points	43	at Alabama 01/09/20
Rebounds	16	vs Ole Miss 02/28/21
Assists	7	vs Vanderbilt 01/03/19, vs Alabama 01/28/21
Steals	7	vs Rhode Island 12/06/18, vs Tennessee 02/11/21
Blocks	3	4 times
FG Made	14	at Alabama 01/09/20
FG Attempts	27	vs Tennessee 01/05/20
3FG Made	7	vs Southern U. 11/11/18, vs Tennessee 01/05/20, at Alabama 01/09/20
3FG Attempts	14	at LSU 01/19/20
FT Made	12	vs South Carolina 02/23/20
FT Attempts	14	vs South Carolina 02/23/20, at Ole Miss 02/04/21





HUNT, Treasure

				Field G	ioals	3-Po	int	F-Thr	ows	Re	oound	s						Sco	ring
SEASON	TEAM	GP-GS	MIN/AVG	FG-FGA	FG%	3FG-FGA	3FG%	FT-FTA	FT%	OFF DE	F TOT	AVG	PF-FO	AST	то	BLK	STL	PTS	AVG
2020-21	UK	12-1	166/13.9	19-56	.339	8-29	.276	4-6	.667	82	0 28	2.3	11-0	10	12	4	4	50	4.2
тоти	4L	12-1	166/13.9	19-56	.339	8-29	.276	4-6	.667	82	0 28	2.3	11-0	10	12	4	4	50	4.2

Single Game Highs

Statistic	Value	
Points	12	vs Murray St. 11/25/20
Rebounds	7	vs Florida 03/04/21
Assists	4	vs Florida 03/04/21
Steals	2	vs Florida 03/04/21
Blocks	2	vs Vanderbilt 01/17/21
FG Made	5	vs Murray St. 11/25/20
FG Attempts	11	vs Vanderbilt 01/17/21
3FG Made	2	vs Murray St. 11/25/20, vs Ole Miss 02/28/21
3FG Attempts	7	vs Vanderbilt 01/17/21
FT Made	4	vs Vanderbilt 01/17/21
FT Attempts	5	vs Vanderbilt 01/17/21

KING, Emma

				Field G	ioals	3-Poi	nt	F-Thr	ows		Rebo	unds	5						Sco	ring
SEASON	TEAM	GP-GS	MIN/AVG	FG-FGA	FG%	3FG-FGA	3FG%	FT-FTA	FT%	OFF	DEF	тот	AVG	PF-FO	AST	то	BLK	STL	PTS	AVG
2019-20	UK	15-0	105/7.0	7-31	.226	4-19	.211	3-5	.600	0	3	3	0.2	11-0	6	4	0	2	21	1.4
2020-21	UK	4-2	43/10.7	0-11	.000	0-4	.000	0-0	.000	0	5	5	1.3	5-0	5	3	0	2	0	0.0
тоти	۹L	19-2	148/7.8	7-42	.167	4-23	.174	3-5	.600	0	8	8	0.4	16-0	11	7	0	4	21	1.1

Statistic	Value	
Points	7	vs Mount St. Mary's 11/05/19
Rebounds	3	vs Belmont 11/29/20
Assists	3	vs Murray St. 11/25/20
Steals	1	4 times
FG Made	2	vs Mount St. Mary's 11/05/19
FG Attempts	6	vs Murray St. 11/25/20
3FG Made	2	vs Mount St. Mary's 11/05/19
3FG Attempts	5	vs Mount St. Mary's 11/05/19
FT Made	1	vs Mount St. Mary's 11/05/19, vs Austin Peay 12/01/19, vs Winthrop 12/11/19
FT Attempts	2	vs Mount St. Mary's 11/05/19, vs Winthrop 12/11/19





LEVERETTER, Nyah

				Field G	Goals	3-Poi	nt	F-Thr	ows	R	lebo	unds	5						Sco	ring
SEASON	TEAM	GP-GS	MIN/AVG	FG-FGA	FG%	3FG-FGA	3FG%	FT-FTA	FT%	OFF	DEF	тот	AVG	PF-FO	AST	TO I	BLK	STL	PTS	AVG
2020-21	UK	13-0	93/7.1	5-14	.357	0-0	.000	4-9	.444	14	12	26	2.0	12-0	1	4	3	0	14	1.1
тоти	۹L	13-0	93/7.1	5-14	.357	0-0	.000	4-9	.444	14	12	26	2.0	12-0	1	4	3	0	14	1.1

Single Game Highs

Statistic	Value	
Points	7	vs Wofford 12/19/20
Rebounds	9	vs Wofford 12/19/20
Assists	1	vs Vanderbilt 01/17/21
Blocks	2	vs Murray St. 11/25/20
FG Made	2	vs Marshall 12/09/20, vs Wofford 12/19/20
FG Attempts	8	vs Wofford 12/19/20
FT Made	3	vs Wofford 12/19/20
FT Attempts	5	vs Wofford 12/19/20

MASSENGILL, Jazmine

				Field G	oals	3-Poi	int	F-Thr	ows		Rebo	unds							Sco	ring
SEASON	TEAM	GP-GS	MIN/AVG	FG-FGA	FG%	3FG-FGA	3FG%	FT-FTA	FT%	OFF	DEF	тот	AVG	PF-FO	AST	то	BLK	STL	PTS	AVG
2018-19	UT	32-1	570/17.8	44-132	.333	4-26	.154	16-30	.533	44	65	109	3.4	26-0	42	30	14	27	108	3.4
2019-20	UT	31-30	877/28.3	77-193	.399	15-53	.283	34-45	.756	26	119	145	4.7	32-0	128	49	23	27	203	6.5
2020-21	UK	16-5	365/22.8	29-81	.358	13-32	.406	6-11	.545	8	28	36	2.3	25-0	51	21	8	14	77	4.8
TOTAL F	OR UK	16-5	365/22.8	29-81	.358	13-32	.406	6-11	.545	8	28	36	2.3	25-0	51	21	8	14	77	4.8
тот	AL	79-36	1811/22.9	150-406	.369	32-111	.288	56-86	.651	78	212	290	3.7	83-0	221	100	45	68	388	4.9

Statistic	Value	
Points	16	vs Colorado St. 12/11/19
Rebounds	13	at Notre Dame 11/11/19
Assists	12	vs Missouri 01/02/20
Steals	4	vs Florida A&M 11/18/18
Blocks	5	vs ETSU 12/21/18
FG Made	7	vs Colorado St. 12/11/19
FG Attempts	13	vs Texas 12/08/19
3FG Made	3	vs Tennessee 02/11/21
3FG Attempts	6	at UConn 01/23/20
FT Made	6	vs LSU 01/27/19
FT Attempts	8	vs Stetson 11/19/19





MCKINNEY, Keke

				Field G	oals	3-Poi	nt	F-Thro	ows		Rebo	unds							Scoring	
SEASON	TEAM	GP-GS	MIN/AVG	FG-FGA	FG%	3FG-FGA	3FG%	FT-FTA	FT%	OFF	DEF	тот	AVG	PF-FO	AST	то	BLK	STL	PTS	AVG
2017-18	UK	30-17	601/20.0	52-136	.382	13-48	.271	23-30	.767	45	65	110	3.7	61-2	20	45	14	20	140	4.7
2018-19	UK	31-28	754/24.3	52-157	.331	11-55	.200	18-32	.563	62	90	152	4.9	62-0	34	40	29	33	133	4.3
2019-20	UK	26-23	758/29.1	67-137	.489	23-55	.418	11-22	.500	50	72	122	4.7	49-0	34	34	42	23	168	6.5
2020-21	UK	23-23	699/30.4	56-135	.415	17-51	.333	21-30	.700	44	65	109	4.7	56-0	31	26	17	20	150	6.5
тоти	AL	110-91	2812/25.6	227-565	.402	64-209	.306	73-114	.640	201	292	493	4.5	228-2	119	145	102	96	591	5.4

Single Game Highs

Statistic	Value	
Points	13	vs Middle Tenn. 12/15/18, vs Auburn 01/27/20, at Florida 02/15/21
Rebounds	12	at Arkansas 01/29/18
Assists	5	vs Samford 12/13/20
Steals	4	vs Winthrop 12/11/19, vs Murray St. 11/25/20
Blocks	5	vs Middle Tenn. 12/15/18, vs Alabama 02/06/20
FG Made	6	4 times
FG Attempts	12	vs South Carolina 01/21/18
3FG Made	3	4 times
3FG Attempts	7	vs South Carolina 02/23/20
FT Made	4	vs Alabama St. 11/07/18, vs Arkansas 02/15/18
FT Attempts	5	vs Austin Peay 12/01/19

OWENS, Olivia

				Field G	ioals	3-Poi	nt	F-Thr	ows		Rebo	unds	5						Sco	ring
SEASON	TEAM	GP-GS	MIN/AVG	FG-FGA	FG%	3FG-FGA	3FG%	FT-FTA	FT%	OFF	DEF	тот	AVG	PF-FO	AST	то	BLK	STL	PTS	AVG
2018-19	MD	16-0	67/4.2	11-20	.550	0-0	.000	2-5	.400	8	12	20	1.3	24-1	1	8	2	2	24	1.5
2020-21	UK	23-5	291/12.7	41-87	.471	0-3	.000	15-26	.577	16	48	64	2.8	48-1	5	36	4	2	97	4.2
TOTAL F	OR UK	23-5	291/12.7	41-87	.471	0-3	.000	15-26	.577	16	48	64	2.8	48-1	5	36	4	2	97	4.2
тоти	AL	39-5	359/9.2	52-107	.486	0-3	.000	17-31	.548	24	60	84	2.2	72-2	6	44	6	4	121	3.1

Statistic	Value	
Points	10	vs Marshall 12/09/20, vs Wofford 12/19/20
Rebounds	9	vs Murray St. 11/25/20, vs Wofford 12/19/20
Assists	1	6 times
Steals	1	4 times
Blocks	2	vs Belmont 11/29/20
FG Made	4	vs Marshall 12/09/20, vs Wofford 12/19/20, vs Arkansas 12/31/20
FG Attempts	7	vs Wofford 12/19/20, vs Arkansas 12/31/20, at Tennessee 01/24/21
3FG Attempts	1	at Kansas St. 12/03/20, at Tennessee 01/24/21, vs South Carolina 01/10/21
FT Made	3	vs Samford 12/13/20
FT Attempts	4	vs Samford 12/13/20





PATTERSON, Chasity

				Field G	oals	3-Poi	nt	F-Thre	ows		Rebo	ounds	;						Sco	oring
SEASON	TEAM	GP-GS	MIN/AVG	FG-FGA	FG%	3FG-FGA	3FG%	FT-FTA	FT%	OFF	DEF	тот	AVG	PF-FO	AST	то	BLK	STL	PTS	AVG
2017-18	UT	24-0	182/7.6	25-61	.410	6-27	.222	11-17	.647	2	26	28	1.2	19-0	15	14	3	5	67	2.8
2018-19	UT	1-0	9/9.0	2-4	.500	1-2	.500	1-2	.500	0	2	2	2.0	0-0	1	0	0	1	6	6.0
2019-20	UK	19-0	367/19.3	79-178	.444	23-75	.307	37-44	.841	11	30	41	2.2	38-0	29	31	2	25	218	11.5
2020-21	UK	24-24	677/28.2	118-242	.488	33-88	.375	40-50	.800	24	36	60	2.5	40-1	64	29	1	70	309	12.9
TOTAL F	OR UK	43-24	1044/24.3	197-420	.469	56-163	.344	77-94	.819	35	66	101	2.3	78-1	93	60	3	95	527	12.3
тот	AL	68-24	1235/18.2	224-485	.462	63-192	.328	89-113	.788	37	94	131	1.9	97-1	109	74	6	101	600	8.8

Statistic	Value	
Points	32	at Arkansas 02/09/20
Rebounds	7	vs Vanderbilt 01/17/21, vs Indiana 12/06/20
Assists	7	vs Vanderbilt 01/17/21
Steals	10	vs Wofford 12/19/20
Blocks	1	6 times
FG Made	11	at Arkansas 02/09/20
FG Attempts	19	vs Florida 02/02/20
3FG Made	5	at Arkansas 02/09/20
3FG Attempts	8	vs Alabama 02/06/20, at Tennessee 01/24/21
FT Made	12	vs Murray St. 11/25/20
FT Attempts	13	vs Murray St. 11/25/20





ROACH, Kameron

				Field G	ioals	3-Po	int	F-Thr	ows		Rebo	unds	5					Scoring		
SEASON	TEAM	GP-GS	MIN/AVG	FG-FGA	FG%	3FG-FGA	3FG%	FT-FTA	FT%	OFF	DEF	тот	AVG	PF-FO	AST	то	BLK	STL	PTS	AVG
2017-18	UK	15-0	109/7.3	10-26	.385	0-4	.000	4-4	1.000	1	6	7	0.5	13-0	4	15	1	3	24	1.6
2018-19	UK	13-0	54/4.2	4-19	.211	1-2	.500	1-2	.500	5	5	10	0.8	8-0	5	7	0	5	10	0.8
2020-21	UK	7-1	50/7.2	4-9	.444	2-2	1.000	0-0	.000	2	3	5	0.7	4-0	6	5	0	1	10	1.4
TOTA	۹L	35-1	213/6.1	18-54	.333	3-8	.375	5-6	.833	8	14	22	0.6	25-0	15	27	1	9	44	1.3

Single Game Highs

Statistic	Value	
Points	6	vs Sacramento St. 11/10/17
Rebounds	4	vs Alabama St. 11/07/18
Assists	3	vs Sacramento St. 11/10/17
Steals	3	vs Alabama St. 11/07/18
Blocks	1	vs Sacramento St. 11/10/17
FG Made	2	4 times
FG Attempts	6	vs Alabama St. 11/07/18, vs Tennessee Tech 12/03/17
3FG Made	1	vs Alabama St. 11/07/18, vs Marshall 12/09/20, vs Samford 12/13/20
3FG Attempts	2	vs Alabama St. 11/07/18, vs Tennessee Tech 12/03/17
FT Made	4	vs Sacramento St. 11/10/17
FT Attempts	4	vs Sacramento St. 11/10/17

TOLLER, Erin

	Field			Field G	Field Goals 3-Point			F-Thr	Rebounds									Sco	ring	
SEASON	TEAM	GP-GS	MIN/AVG	FG-FGA	FG%	3FG-FGA	3FG%	FT-FTA	FT%	OFF	DEF	тот	AVG	PF-FO	AST	то	BLK	STL	PTS	AVG
2020-21	UK	5-0	25/4.9	4-9	.444	1-5	.200	2-4	.500	0	2	2	0.4	5-0	0	8	0	3	11	2.2
тот	AL	5-0	25/4.9	4-9	.444	1-5	.200	2-4	.500	0	2	2	0.4	5-0	0	8	0	3	11	2.2

Statistic	Value	
Points	6	vs Murray St. 11/25/20
Rebounds	1	vs Marshall 12/09/20, vs Wofford 12/19/20
Steals	3	vs Murray St. 11/25/20
FG Made	2	vs Murray St. 11/25/20
FG Attempts	5	vs Murray St. 11/25/20
3FG Made	1	vs Murray St. 11/25/20
3FG Attempts	3	vs Murray St. 11/25/20
FT Made	1	vs Murray St. 11/25/20, vs Marshall 12/09/20
FT Attempts	2	vs Murray St. 11/25/20, vs Marshall 12/09/20





WYATT, Tatyana

				Field G	oals	3-Poi	nt	F-Thro	ws		Rebounds					Scoring				
SEASON	TEAM	GP-GS	MIN/AVG	FG-FGA	FG%	3FG-FGA	3FG%	FT-FTA	FT%	OFF	DEF	тот	AVG	PF-FO	AST	то	BLK	STL	PTS	AVG
2017-18	UK	24-4	404/16.8	57-135	.422	15-46	.326	30-43	.698	35	48	83	3.5	49-1	7	21	8	8	159	6.6
2018-19	UK	32-32	646/20.2	82-202	.406	9-32	.281	48-72	.667	49	73	122	3.8	99-3	5	38	17	16	221	6.9
2019-20	UK	29-20	495/17.1	65-165	.394	9-24	.375	20-37	.541	40	67	107	3.7	73-3	6	33	10	7	159	5.5
2020-21	UK	19-9	275/14.4	26-62	.419	2-5	.400	17-24	.708	19	31	50	2.6	21-0	6	11	4	2	71	3.7
тоти	AL	104-65	1819/17.5	230-564	.408	35-107	.327	115-176	.653	143	219	362	3.5	242-7	24	103	39	33	610	5.9

Statistic	Value	
Points	20	vs Evansville 12/05/17
Rebounds	10	vs Evansville 12/05/17, vs Stetson 11/13/19
Assists	2	at Louisville 12/09/18, vs Tennessee Tech 12/03/17
Steals	3	at California 12/21/19
Blocks	3	vs Texas A&M 02/28/19, vs Tennessee Tech 12/03/17
FG Made	8	vs Western Caro. 12/18/18, vs Evansville 12/05/17
FG Attempts	15	vs Missouri 03/08/19
3FG Made	3	vs Arkansas 02/15/18
3FG Attempts	5	vs Arkansas 02/15/18, at South Carolina 02/18/18
FT Made	5	at Georgia 03/03/19, vs LSU 02/24/19, at Georgia 02/25/21
FT Attempts	8	vs Middle Tenn. 12/15/18

