

# KENTUCKY

2020-21 MEN'S BASKETBALL



8 NATIONAL CHAMPIONSHIPS | MOST WINS IN COLLEGE BASKETBALL | 49 SEC TITLES | 31 SEC TOURNAMENT CHAMPIONSHIPS | 55 ALL-AMERICANS | 132 NBA DRAFT PICKS

#### KENTUCKY (8-14, 7-8) at OLE MISS (13-10, 8-8)

Tuesday, March 2 • 9 p.m. ET • The Pavilion at Ole Miss\* • Oxford, Miss.

#TGT #BuiltDifferent • @KentuckyMBB 🖸 🚹 🎯



#### THE MATCHUP

	Series Breakdown	
	Overall - UK, 108-13	
	in Oxford - UK, 29-10	
11 1	Calipari vs. OM - 16-4	
	Davis vs. UK - 0-2	
	Current UK streak - W11	

John Calipari	Kermit Davis
Overall Record: 783-231*	Overall Record: 517-303
Record at UK: 338-91	Record at OM: 48-40
Overall Seasons: 29th	Overall Seasons: 26th
at Kentucky: 12th	at Ole Miss: 3rd

\*on-court record

#### BY THE NUMBERS

All-time wins, NCAA leader

49

SEC regular-season titles in program history

.811

Kentucky's FT percentage over the last six games

11.3

Mintz's points per game vs. SEC opponents

#### TALE OF THE TAPE

UK	STATISTIC	OM
69.7	Points Per Game	69.2
70.3	Opp. Points PG	63.9
38.5	Rebounds PG	36.0
+3.0	Rebound Margin	+3.8
11.9	Assists PG	12.3
6.2	Blocks PG	3.8
6.4	Steals PG	8.1
.415	FG Pct.	.442
.409	Opp. FG Pct.	.426
.326	3-Pt. FG Pct.	.285
.312	Opp. 3-Pt. FG Pct.	.370
.742	FT Pct.	.690

#### A UK WIN WOULD ...

- · Be Kentucky's third straight on the road
- · Get the Wildcats back to .500 in SEC
- Improve UK's record to 1,020-292 against league foes
- Be Kentucky's fifth straight at Ole
- Improve UK to 275-53 against nonranked foes under Calipari
- · Increase Calipari's all-time record in March and April to 165-48

#### **PROBABLE STARTERS**



#### **DEVIN ASKEW**

6-3 • 198 • GUARD • FRESHMAN SACRAMENTO, CALIF, I MATER DEI HIGH SCHOOL

Averaging 7.1 points and 3.2 assists per game | Dished out four or more assists in seven of the last 10 games | Leads the team with 71 assists | Averaging 8.5 points and 4.0 assists over the last six games



#### **DAVION MINTZ**

6-3 • 196 • GUARD • GRADUATE CHARLOTTE, N.C. | CREIGHTON UNIVERSITY

Gaining reputation as a late-game shot maker, including game-winning 3s vs. Vanderbilt and Auburn | Leads team with 43 3-pointers | Made multiple 3s in eight of last nine games | Led UK in scoring a team-high nine times





#### BRANDON BOSTON JR.

6-7 • 185 • GUARD • FRESHMAN NORCROSS, GA. | SIERRA CANYON HIGH SCHOOL

Averaging team-high 12.0 points | Made 42.4% from 3 (14 of 33) over the last six games | Leads the team in steals with 31 | Team-high 16 double-figure scoring games | Scored 17 or more points in five games



#### ISAIAH JACKSON

6-10 • 206 • FORWARD • FRESHMAN PONTIAC, MICH. | WATERFORD MOTT HIGH SCHOOL

Named SEC Freshman of the Week on Feb. 22 | Averaging team-high 6.8 rebounds, team-high 2.7 blocks | Ranks 12th nationally in blocks per game, fourth in block percentage | Averaging 15.0 points, 8.0 boards over last four



#### OLIVIER SARR

7-0 • 237 • FORWARD • SENIOR BORDEAUX, FRANCE I WAKE FOREST UNIVERSITY

Leads the team with three double-doubles | Scored in double figures in six of the last nine games | Made a 3-pointer in four of the last six games | Had career-high four blocks in wins over Auburn and Vanderbilt

#### STAT LEADERS

POINTS PER GAME							
UK	Brandon Boston Jr.	12.0					
ОМ	Devontae Shuler	16.0					
	REBOUNDS PER GAN	1E					
UK	Isaiah Jackson	6.8					
OM	Luis Rodriguez	6.0					
	ASSISTS PER GAME						
UK	Devin Askew	3.2					
OM	Devontae Shuler	3.3					
	STEALS PER GAME						
UK	Brandon Boston Jr.	1.4					
OM	Luis Rodriguez	1.7					
	BLOCKS PER GAME						
UK	Isaiah Jackson	2.7					
OM	Romello White	1.2					
	3-POINTERS						
UK	Davion Mintz	43					
OM	Devontae Shuler	47					
FIELD-GOAL PERCENTAGE							
UK	Isaiah Jackson	.530					
OM	Romello White	.662					
	FREE-THROW PERCENTAGE						
UK	Brandon Boston Jr.	.806					

#### **NEED TO KNOW**

Davion Mintz has hit multiple 3-pointers in eight of his last nine games and has made a combined 16 of them over the last five

The Wildcats have scored at least 1.00 points per possession in each of their last five games, a season-best streak

UK, led by Isaiah Jackson, ranks first nationally with 6.2 blocked shots per game. Jackson is 12th in the country with 2.7 per game and is fourth in block percentage at 13.5%

Jackson has scored in double-figures in four straight and is averaging 15.0 points per game and shooting 66.7% from the field during that stretch

Devin Askew leads the team with 71 assists. He has dished out three or more in a season-long seven straight

In SEC games, UK is shooting 77.6% from the free-throw line. Seven players are shooting 71.4% or better

#### SCHEDULE

N	OVE	MBE	R						
25	10/9	-/-	MOREHEAD STATE <sup>1</sup>	SECN	W, 81-4				
29	10/9	RV/RV	RICHMOND¹ ESPN L, 76						
D	ECEI	ИВЕІ	R						
1	20/9	7/5	vs. Kansas²	ESPN	L, 65-6				
6	20/9	-/-	vs. Georgia Tech³	ESPN	L, 79-6				
12	-/RV	-/-	NOTRE DAME	CBS	L, 64-6				
19	-/-	22/21	vs. North Carolina <sup>4</sup>	CBS	L, 75-6				
26	-/-	RV/RV	at Louisville	ESPN	L, 62-5				
JΑ	NUA	RY							
2	-/-	-/-	at Mississippi State*	SEC	W, 78-73 <sup>x</sup>				
5	-/-	-/-	VANDERBILT*	SEC	W, 77-7				
9	-/-	RV/RV	at Florida*	ESPN	W, 76-5				
12	-/-	RV/24	ALABAMA*	ESPN	L, 85-6				
16	-/-	-/-	at Auburn*	ESPN	L, 66-5				
20	-/-	-/-	at Georgia*	SEC	L, 63-6				
23	-/-	RV/RV	LSU*	ESPN	W, 82-6				
26	-/-	9/8	at Alabama*	ESPN	L, 70-5				
FE	BRU	ARY							
3	-/-	18/17	at Missouri*	ESPN2	L, 75-7				
6	-/-	11/10	TENNESSEE*	ESPN	L, 82-7				
9	-/-	RV/RV	ARKANSAS*	ESPN	L, 81-8				
13	-/-	-/-	AUBURN*	CBS	W, 82-8				
17	-/-	-/-	at Vanderbilt*	SEC	W, 82-7				
20	-/-	19/20	at Tennessee*	CBS	W, 70-5				
27	-/-	-/-	FLORIDA*	CBS	L, 71-6				
M	ARC	Н							

-/- SEC Tournament<sup>6</sup> All times Eastern | \*SEC conference game | HOME GAMES IN CAPS

<sup>1</sup>Bluegrass Showcase (Rupp Arena | Lexington, Ky.) <sup>2</sup>Champions Classic (Bankers Life Fieldhouse | Indianapolis)

SOUTH CAROLINA\*

3Holiday Hoopsaivina (State Farm Arena | Atlanta)

-/- at Ole Miss\*

<sup>4</sup>CBS Sports Classic (Rocket Mortagae FieldHouse | Cleveland)

SEC/Bia 12 Challenge (Rupp Arena | Lexinaton, Kv.)

<sup>6</sup>SEC Tournament (Bridgestone Arena | Nashville, Tenn.)

#### **BROADCAST INFO**

#### **TELEVISION**

Play-by play: Karl Ravech Analyst: Jimmy Dykes

#### HOME RADIO

Play-by play: Tom Leach Analyst: Mike Pratt

#### SATELLITE RADIO

XM: 380 SiriusXM: 970



ESPN

FSPN

9 p.m.

Noon





OM Jarkel Joiner

# TV CHART



JACOB TOPPIN

Sophomore **Forward** 6-9 | 194 Brooklyn, N.Y. Rhode Island @Jtoppin0 @jtoppin\_0 (TOPP-in)



DEVIN Askew

Freshman | Guard 6-3 | 198 Sacramento, Calif. Mater Dei @babydev5 @babydev





BRANDON Boston Jr.

Freshman | Guard 6-7 | 185 Norcross, Ga. Sierra Canyon @bboston\_ @ @brandonboston



TERRENCE CLARKE

Freshman | Guard 6-7 | 194 Boston Brewster Academy @terrenceclarke\_ @tclarke



10 DAVION MINTZ

Graduate | Guard 6-3 | 196 Charlotte, N.C. Creighton @deemintz1 @ davion (DAY-vee-on) (mints)



DONTAIE ALLEN

R-Freshman Guard 6-6 | 198 Falmouth, Kv. Pendleton County ■ @DontaieAllen11 @dontaieallen11 (DON-tay)



KEION BROOKS JR. **Sophomore** 

Forward 6-7 | 205 Fort Wayne, Ind. La Lumiere School @klbj.xii (KEY-on)



RILEY WELCH

Senior | Guard 6-0 | 185 Littleton, Colo. College of the Desert @Riley\_\_Welch @riley\_\_welch Riley.Welch13



BRENNAN CANADA

Sophomore **Forward** 6-6 | 198 Mount Sterling, Ky. George Rogers Clark @brennanc14 @ @brennanc14



ZAN 20 PAYNE

R-Sophomore **Guard/Forward** 6-4 | 215 Lexington, Ky. Lexington Catholic @young\_payne2321 @alexander.payne23



CAM'RON **FLETCHER** 

Freshman **Forward** 6-6 | 215 St. Louis Vashon @CamRonFletcher1 @camron

(CAM-run)



ISAIAH JACKSON

Freshman **Forward** 6-10 | 206 Pontiac, Mich. Waterford Mott @IJackson22 @@isaiahjackson22



KAREEM WATKINS

Freshman | Guard 5-8 | 145 Camden, N.J. Kingsway Regional @ @stink\_cvp



OLIVIER 30 SARR

Senior | Forward 7-0 | 237 Wake Forest @sarr\_olivier



Bordeaux, France @ @olivier\_sarr





OSCAR **TSHIEBWE** 

Sophomore **Forward** 6-9 | 260 Lubumbashi, Democratic Republic of the Congo West Virginia @Oscartshiebwe34





LANCE WARE

Freshman **Forward** 6-9 | 223 Camden, N.J. Camden glanceware12 @lance.ware



**JOHN CALIPARI** 

**Head Coach** 12th Season @UKCoachCalipari @ukcoachcalipari @UKCoachCalipari (cal-uh-PEAR-ee)



**TONY BARBEE** 

Assoc. to the HC Seventh season at UK First season as assoc. to HC @CoachTonvBarbee @abarbee2250



**BRUISER FLINT** 

**Assistant Coach** First season at UK First season as assistant @bruflint14



**JOEL JUSTUS** 

**Assistant Coach** Seventh season at UK @UKCoachJustus @ukcoachjustus



**JAI LUCAS** 

**Assistant Coach/** 





**JOHN ROBIC** Special Asst. to the

HC/Basketball Ops. 12th season at UK Fifth season as special asst.

#### **Alphabetical Roster**

No.	NAME	Pos	. Нт.	WT.	CL.	HOMETOWN (PREVIOUS SCHOOL)
11	Dontaie Allen	G	6-6	198	R-Fr.	Falmouth, Ky. (Pendleton County)
2	Devin Askew	G	6-3	198	Fr.	Sacramento, Calif. (Mater Dei)
3	Brandon Boston Jr.	G	6-7	185	Fr.	Norcross, Ga. (Sierra Canyon)
12	Keion Brooks Jr.	F	6-7	205	So.	Fort Wayne, Ind. (La Lumiere)
14	Brennan Canada	F	6-6	198	So.	Mount Sterling, Ky. (George Rogers Clark)
5	Terrence Clarke	G	6-7	194	Fr.	Boston (Brewester Academy)
21	Cam'Ron Fletcher	F	6-6	215	Fr.	St. Louis (Vashon)
23	Isaiah Jackson	F	6-10	206	Fr.	Pontiac, Mich. (Waterford Mott)
10	Davion Mintz	G	6-3	196	Gr.	Charlotte, N.C. (Creighton)
21	Zan Payne	G/F	6-4	215	R-So.	Lexington, Ky. (Lexington Catholic)
30	Olivier Sarr	F	7-0	237	Sr.	Bordeaux, France (Wake Forest)
0	Jacob Toppin	F	6-9	194	So.	Brooklyn, N.Y. (Rhode Island)
34	Oscar Tshiebwe	F	6-9	260	So.	Lubumbashi, Democratic Republic of the Congo (West Virginia)
55	Lance Ware	F	6-9	223	Fr.	Camden, N.J. (Camden)
25	Kareem Watkins	G	5-8	145	Fr.	Camden, N.J. (Kingsway Regional)
13	Riley Welch	G	6-0	185	Sr.	Littleton, Colo. (College of the Desert)

#### (jay) On the Bench

Head Coach: John Calipari (Clarion, 1982)

Associate to the Head Coach: Tony Barbee (UMass, 1993)

Assistant Coaches: James "Bruiser" Flint (St. Joseph's, 1987)

Joel Justus (UNC Wilmington, 2004)

Jai Lucas (Texas, 2011)

Special Assistant to the HC/Basketball Ops.: John Robic (Denison, 1986)

Assoc. AD/Basketball Operations: Chris Woolard (UCLA, 1997)

Director of Basketball Admin.: Will Barton (Kentucky, 2013)

Strength and Conditioning Coach: Robert Harris (Kentucky State, 2009)

Athletic Trainer: Geoffrey Staton (North Carolina, 2007) Equipment Manager: Mark Evans (Kentucky, 2013) Recruiting Analyst: Brady Kennedy (Kentucky, 2016)

# **POLLS, STATS, MEDIA INFO**

#### Weekly Media Schedule

Media availability | Noon

Practice | 2:30 p.m

Travel to Ole Miss

at Ole Miss | 9 p.m. ESPN | Oxford, Miss.

John Calipari Show | 6 p.m. **UK Sports Network** 

Practice 3 p.m.

No media availability

Media availability | 2 p.m. Practice | 3 p.m.

vs. South Carolina | Noon ESPN | Rupp Arena

all times ET

Off day

#### Communications & PR Staff



#### **Eric Lindsey**

Director

Cell - 859.619.0944

Email - eric.lindsev@ukv.edu



#### Deb Moore

Associate Director Cell - 859.559.5781

Email - deb.moore@uky.edu

#### **Media Information**

#### CREDENTIAL REQUESTS

Requests for single-game credentials will open 14 days prior to the contest and close 7 days prior to game day online at sportssystems.com/Kentucky.

#### CREDENTIAL CRITERIA

The University of Kentucky's decision to issue credentials to a media outlet for the purposes of covering a UK basketball home or away event is determined by a variety of factors. They include

- Amount of coverage given to Kentucky throughout
- Amount of coverage given to Kentucky (moughout the season Intention/ability to cover all 22 sports at Kentucky Distribution/size of publication: free, subscription, sale on newsstands, website traffic, etc. Radio or TV station program format and size of
- audience
  Length of existence of the publication, amount of original copy generated, number of full-time employees of the publication and the journalistic experience of the reporter(s)

  Attendance at Kentucky media sessions, including

- Attendance at Kentucky media sessions, including Olympic sport opportunities Space availability Professionalism, which includes but is not limited to conduct at games, press conferences, practices, on social media, etc.

The University of Kentucky has the right to revoke credentials under its own discretion.

#### INTERVIEW POLICIES-GENERAL

All interviews with University of Kentucky basketball players or staff members must be arranged through the Communications and Public Relations office. Media should never contact a player or coach directly.

The Wildcat Coal Lodge, dormitories, team locker rooms and other team quarters are private team areas. Media members are not permitted in these areas unless accompanied by appropriate university personnel.

#### PRACTICE/PRESS CONFERENCES

Other than announced exceptions, UK basketball practices are closed to the media.

Player interviews are conducted prior to practices the day before a game and will be available to all UK media via Zoom. UK will accept requests for player interviews, but they must be submitted 24 hours prior to the scheduled availability.

Coach John Calipari or an assistant coach will meet with members of the media immediately following player interviews via

Gameday shoot-arounds are closed to the media.

#### TELEPHONE PLAYER INTERVIEWS

Telephone interviews are available to the media on a call-back basis. Individual player and coach telephone numbers will not be given to members of the media.

Players are instructed not to conduct interviews when contacted office will arrange for telephone interviews and Public Relations office will arrange for telephone interviews at a time most convenient for the student-athlete.

Other special requests are handled on a case-by-case basis.

#### POSTGAME INTERVIEWS

Following each game, there is a cooling-off period, during which time the players shower and dress. Approximately 10 minutes after the game ends, Coach Calipari conducts his postgame press conference while a player speaks to the UK Sports Network.

Following Coach Calipari's Zoom press conference and the cooling-off period, selected UK players are available via Zoom.

#### The Polls

#### **Associated Press Top 25** March 1

- 1. Gonzaga (59)
- 2. Michigan (4)
- Baylor 3.
- 4. Illinois
- 5. lowa
- 6. West Virginia
- 7. Ohio State
- Alahama
- 9. Houston
- 10. Villanova
- 11. Florida State
- 12. Arkansas
- 13. Kansas
- 14. Creighton
- 15. Texas
- 16. Oklahoma
- 17. Oklahoma State
- 18. Texas Tech
- 19. San Diego State
- 20. Loyola Chicago
- 21. Virginia 22. Virginia Tech
- 23. Purdue
- 24. Colorado
- 25. Wisconsin

Receiving Votes: BYU 101, USC 88, Clemson 47, Florida 24, Tennessee 19, St. Bonaventure 16, Oregon 15, Missouri 13, Wichita State 11, Maryland 9, Toledo 8, Belmont 5, UConn 5. Winthrop 4. North Carolina 4. Louisville 2. UCLA 2. UC Santa Barbara 1. Drake 1

#### **USA Today Coaches Poll** March 1

- 1. Gonzaga (31)
- 2. Michigan (1)
- 3. Baylor
- 4. Illinois
- T5. West Virginia
- T5. Alabama 7. Houston
- 8. Iowa
- 9. Villanova
- 10. Ohio state
- 11. Florida State
- 12. Creigton
- 13. Arkansas
- 14. Kansas 15. Oklahoma
- 16. Texas
- 17. Oklahoma State
- 18. Texas Tech
- 19. Virginia Tech
- 20. Virginia
- 21. San Diego State
- 22. Lovola Chicago 23. Purdue
- 24. USC
- 25. Oregon

Receiving Votes: Wisconsin 43, Colorado 43, UCLA 25, BYU 25, Wischita State 21, Maryland 21, Drake 19, Clemson 18, Florida 14, UConn 14, Missouri 12, Belmont 11, Tennessee 9, Winthrop 6, North Carolina 6, Rutgers 3, Xavier 2, Louisville 2, Toledo 1, St. Bonaventure 1, Michigan State 1

#### **UK in the Rankings**

#### **Team Rankings**

Category	Stat	SEC [NCAA]
Scoring	69.7	11th [220th]
Scoring Defense	70.3	7th [179th]
Scoring Margin	-0.5	12th [214th]
Free-Throw %	.742	4th [64th]
Field-Goal %	.415	14th [289th]
Field-Goal % Def.	.409	4th [51st]
3-Point FG %	.326	9th [235th]
3-Point FG % Def.	.312	4th [56th]
Rebounds Per Game	38.5	5th [52nd]
Opponent Rebs. Per Game	35.5	7th
Rebounding Margin	+3.0	5th [97th]
Blocks Per Game	6.2	1st [1st]
Assists Per Game	11.9	13th [264th]
Steals Per Game	6.4	14th [178th]
Turnover Margin	-2.3	14th [293rd]
Assist-to-TO Ratio	0.8	13th [282nd]
Off. Rebs. Per Game	12.1	6th [40th]
Def. Rebs. Per Game	26.4	6th [117th]
Def. Rebound %	.699	9th
Off. Rebound %	.335	5th
3-Point FG Per Game	6.0	12th [292nd]

#### **Individual Rankings**

#### Category/Player SEC [NCAA] 3-Point FGs Per Game/Mintz 2.0 8th [260th] 10th [289th] Assists Per Game/Askew 3.2 Assist-to-TO Ratio/Askew 6th [251st] 1.4 1st [12th] Blocks Per Game/Jackson 2.7 10th [125th] Blocks Per Game/Sarr 1.3 Defensive Rebs. PG/Jackson 9th [304th] 4.5 Double-Doubles/Sarr T10th [T185th] Double-Doubles/Brooks Jr. T13th [T285th] Minutes Per Game/Boston Jr. 30.5 T18th Minutes Per Game/Mintz 30.5 T18th Rebounds Per Game/Jackson 9th [201st]

through Feb. 27

#### **SEC Standings**

Team	SEC Record	Overall Record
Alabama	14-2 (.875)	19-6 (.760)
Arkansas	11-4 (.733)	19-5 (.792)
Florida	9-5 (.643)	13-6 (.684)
LSU	9-6 (.600)	14-8 (.636)
Tennessee	9-7 (.563)	16-7 (.696)
Ole Miss	8-8 (.500)	13-10 (.565)
Missouri	7-7 (.500)	14-7 (.667)
Kentucky	7-8 (.467)	8-14 (.364)
Mississippi State	7-9 (.438)	13-12 (.520)
Georgia	7-10 (.412)	14-10 (.583)
Auburn	6-10 (.375)	12-13 (.480)
South Carolina	4-10 (.286)	6-12 (.333)
Texas A&M	2-6 (.250)	8-7 (.533)
Vanderbilt	3-11 (.214)	7-13 (.350)

through Feb. 27

#### Upcomina in the SEC

March 2-7								
Contest	Time	TV Network						
Tuesday, March 2								
Arkansas at South Carolina	6:30 p.m.	SEC Network						
Auburn at Alabama	7 p.m.	ESPN2						
Vanderbilt at LSU	8:30 p.m.	SEC Network						
Kentucky at Ole Miss	9 p.m.	ESPN						
Wednesday, March 3								
Missouri at Florida	6:30 p.m.	SEC Network						
Mississippi State at Texas A&M	8:30 p.m.	SEC Network						
Saturday, March 6								
South Carolina at Kentucky	Noon	ESPN						
Mississippi State at Auburn	1 p.m.	SEC Network						
Alabama at Georgia	2 p.m.	CBS						
LSU at Missouri	3 p.m.	SEC Network						
Texas A&M at Arkansas	5 p.m.	SEC Network						
Vanderbilt at Ole Miss	7 p.m.	SEC Network						
Sunday, March 7								
Florida at Tennessee	Noon	ESPNU						

All times Fastern



2020-21 Kentucky Men's Basketball

#### Honoring the Cats

#### **Dontaie Allen**

· SEC Freshman of the Week (Jan. 4)

#### **Brandon Boston Jr.**

- Wooden Award Preseason Top 50
- Bluegrass Showcase All-Tournament Team
- Preseason All-SEC First Team (Media/ Coaches
- Julius Erving Award Preseason Watch List
- CBS Sports Preseason All-America Third Team
- Stadium Preseason All-America Third Team
- Naismith Trophy Preseason Watch List
- NABC Player of the Year Preseason Watch List

#### **Terrence Clarke**

- · Jerry West Award Preseason Watch List
- Naismith Trophy Preseason Watch List

#### Isaiah Jackson

- SEC Freshman of the Week (Feb. 22)
- Karl Malone Award Preseason Watch List

#### **Davion Mintz**

Senior CLASS Award Candidate

#### Olivier Sarr

- · Senior CLASS Award Candidate
- Wooden Award Preseason Top 50
- Bluegrass Showcase All-Tournament Team
- Preseason All-SEC Second Team (Media/ Coaches)
- Kareem Abdul-Jabbar Award Preseason Watch List
- ESPN's Dick Vitale Preseason All-America First Team

#### **Wildcats Playing Better**

As John Calipari has said, there are no moral victories. And even at 8-14, the Kentucky program is not going to accept anything other than victories to build on.

Despite the record, UK's players and staff continue to fight and the team has -- despite a 7-8 league record -- played better basketball since the calendar turned to 2021.

Kentucky has made improvements in a number of areas in SEC play:

- The Wildcats are averaging 72.0 points in league action. They were averaging 64.9 points in the first seven nonconference games
- Kentucky is shooting 35.8% from 3 in league play. In the first seven games, UK shot 25% from long range
- The Wildcats are shooting 77.6% at the free-throw line in SEC games. In the first seven games, they shot 66.2% at the charity stripe
- UK is averaging 6.8 rejections per game league play. In the first seven games, UK averaged 5.0 blocks per contest
- Kentucky is averaging 6.6 steals per game. In the first seven games, UK averaged 5.9 steals
- The Wildcats only held two of seven nonconference foes to less than 40% from the field. In league play, Kentucky has limited nine of 15 teams to less than 40%
- The Wildcats have had three different players record a double-double (Keion Brooks Jr., Isaiah Jackson and Oliver Sarr)
- UK has featured five players in double figures twice. It hadn't happened in the previous 17 games
- Kentucky has scored 80 or more points against Arkansas, Auburn and Vanderbilt. They scored at least 80 just once -- in the season opener -- in the first 17 games
- The Wildcats have scored at least a point per possession in eight of their 15 league games. They did it just once in the seven nonconference matchups

#### Mr. Jackson is For Real

The blocked shots standard at Kentucky starts and stops with Anthony Davis.

In 2011-12, en route to nearly every major national player of the year award, the freshman blocked 186 shots, smashing the previous school record held by Andre Riddick and Melvin Turpin and threatening the NCAA Division I mark.

Just a year later, Nerlens Noel was on pace to challenge the record before a knee injury ended his season early. And coincidentally, just a season after that, Willie Cauley-Stein put up formidable numbers. They are the only players in school history with 100 or more blocks in a single year. Since those three players left for the pros, Kentucky hasn't had the type of elite rim protection that those three provided.

Enter Isaiah Jackson. The freshman forward has been one of the nation's best rim protectors this season.

In the second game of the season, vs. Kansas, Jackson blocked eight shots, the most for a UK player since Cauley-Stein had nine against Boise State on Dec. 10, 2013. They are also the most ever by a Wildcat against an Associated Press top-10 opponent in program history.

Jackson has swatted 59 shots this season to lead the nation's No. 1 shot-blocking team. Jackson's block total is behind the pace of UK's all-time best shot blockers -- due in large part to fewer minutes because of frequent foul trouble (5.6 fouls per 40 minutes) -- but his block percentage is in line with Davis, Noel and Cauley-Stein.

Davis had a 13.8 block percentage during the 2011-12 season, Noel posted a 13.2 in 2012-13 and Cauley-Stein was at 12.3 during 2013-14. Jackson is currently at 13.5%, ranked fourth in the country (through games on Feb. 28), and his 5.2 blocks per 40 minutes is also on par with Davis (5.8) and Noel (5.5). With Jackson's rim protection, UK is second in the country in block percentage at 15.8%.

Jackson has also been UK's best rebounder this season, grabbing 6.8 boards per game in 20.5 minutes per contest.

In the second half against LSU, after sitting much of the first with two fouls, he grabbed 13 rebounds alone. He ended up with 15 for the game in just 16 minutes of action, the most rebounds by a Wildcat since Nick Richards hauled in 16 boards vs. Arkansas on Feb. 26, 2019. According to STATS, Jackson is the first player with 15 or more rebounds in less than 20 minutes against a major conference opponent since VMI's Eric Mann had 17 boards in 19 minutes at South Carolina on Dec. 28, 2000.

Jackson is averaging 13.2 rebounds per 40 minutes. For other elite rebounding comparisons in the Calipari era, Jarred Vanderbilt averaged 18.5 in 2017-18 and DeMarcus Cousins tallied 16.8 in 2009-10.

Jackson's offense has also picked up of late with four straight double-figure scoring performances. He is averaging 15.0 points per game in that span. Kentucky is plus-71 points with Jackson on the floor this season, far and away the best on the team. The next-closest player is Davion Mintz at plus-11

Player	Season	Blk. Pct.	Blks./40	Fouls/40 Min.	Blks through 22
Anthony Davis	2011-12	13.8	5.8	2.4	101
Nerlens Noel	2012-13	13.2	5.5	3.2	92
Willie Cauley-Stein	2013-14	12.3	4.8	4.5	71
Isaiah Jackson	2020-21	13.5	5.2	5.6	59

#### Davi-Onions

Long-time sportscaster Bill Raftery coined the phrase "onions" on Nov. 8, 1995 during a telecast of a New Jersey Nets game. The phrase is defined as, "A nice way of describing the toughness of a person."

This season, there's been one player in particular who has been called upon to take the tough shot in big situations.

Following yet another go-ahead 3-pointer in UK's road victory at Vanderbilt, Davion Mintz has now drained five important long-range shots this season for the Wildcats.

Mintz, the team's leading 3-point maker at 43 on the season, hit two crucial 3s at Vanderbilt during runs by the Commodores to try and get back into the game. The first came with 13:39 to play on the ensuing possession after Vanderbilt had knotted the score for the first time since 0-0 to give UK back a 3-point cushion. The Charlotte, North Carolina, native also hit one as the Commodores made it a one-possession game again with 1:41 to play.

"Cool Mintz" drained his most clutch shot of the season, a 3-pointer, with 33 seconds to go in the 82-80 win over Auburn to break what was then a 77-77 tie.

Mintz also hit the go-ahead 3-pointer earlier that week against Arkansas with 14 seconds to play before the Razorbacks were able to hit two free throws to win the game.

Thee transfer from Creighton's big run of big shots began when he hit a corner go-ahead 3 with 47 to play against the Vanderbilt at home as Kentucky held on to win and go 3-0 to begin Southeastern Conference action. Mintz said the game-winning shot made him think of a similar 3-point shot he missed vs. Xavier in his junior season at Creighton. He said that miss "haunted" him.

"I just knew when I got that opportunity again and I didn't know where it would be at, but I was going to make that corner 3," Mintz said. "I just knew when I got that opportunity again and I didn't know where it would be at, but I was going to make that corner 3."

It seems to have propelled him. Since that make, Mintz has been Kentucky's go-to option late in games. Mintz has made, as John Calipari likes to call them, several "daggers." He has made multiple 3-pointers in eight of the last night games and is averaging 18.0 points over the last three



2020-21 Lead-Deficit Con	nparison
--------------------------	----------

Opponent	Biggest Lead	Biggest Deficit	Biggest Run	Changes	Ties	Led	Trailed	Result
MOREHEAD ST.	39 (2nd)	N/A	7-0	0	1	38:29	0:00	W, 81-45
RICHMOND	6 (2nd)	16 (2nd)	6-0	14	12	10:36	21:55	L, 76-64
vs. Kansas	13 (1st)	5 (2nd)	15-0	6	8	26:14	8:30	L, 65-62
vs. Georgia Tech	n 3 (1st)	20 (2nd)	7-0	8	2	5:56	31:12	L, 79-62
NOTRE DAME	4 (1st)	24 (2nd)	16-0	1	1	1:56	37:13	L, 64-63
vs. North Caroli	na 11 (1st)	12 (2nd)	7-0	3	4	24:40	13:02	L, 75-63
at Louisville	4 (1st)	7 (2nd)	6-0	10	6	11:55	24:07	L, 62-59
at Mississippi St	t. 8 (20T)	9 (2nd)	10-0	9	5	13:04	31:06	W, 78-73 <sup>20T</sup>
VANDERBILT	9 (1st)	6 (1st)	9-0	5	14	10:59	17:41	W, 77-74
at Florida	25 (2nd)	5 (1st)	13-0	3	3	32:16	5:02	W, 76-58
ALABAMA	N/A	20 (2nd)	8-0	0	1	0:00	39:17	L, 85-65
at Auburn	7 (1st)	10 (2nd)	9-0	4	5	19:45	13:02	L, 66-59
at Georgia	7 (2nd)	9 (1st)	10-0	10	2	12:56	25:10	L, 63-62
LSU	17 (2nd)	2 (1st)	10-0	2	2	37:44	0:15	W, 82-69
at Alabama	2 (2nd)	11 (2nd)	10-0	6	9	3:06	28:50	L, 70-59
at Missouri	N/A	13 (1st)	8-0	0	1	0:00	39:16	L, 75-70
TENNESSEE	10 (2nd)	11 (2nd)	9-0	8	10	22:17	10:42	L, 82-71
ARKANSAS	6 (1st)	12 (2nd)	8-0	13	6	15:19	22:34	L, 81-80
AUBURN	14 (2nd)	9 (1st)	9-0	1	2	16:30	21:33	W, 82-80
at Vanderbilt	17 (1st)	N/A	10-0	0	1	38:56	0:00	W, 82-78
at Tennessee	21 (2nd)	3 (1st)	15-0	3	2	35:25	3:01	W, 70-55
FLORIDA	10 (1st)	4 (2nd)	11-0	14	9	22:08	13:51	L, 71-67
at Ole Miss								
SOUTH CAROLII	NA							
BIGGEST/MOST	39	24	16-0	14	14	38:56	39:17	
TOTALS						400:17	407:29	

contests, including 11 3-pointers.

Mintz said it helps to have a coach who implores players to shoot whenever they are open.

"He has never once told me that I've taken a bad shot," Mintz said. "He's always screaming to shoot the ball. He hasn't, and not just me. He hasn't told anyone on our team and I've never seen that before of any place I've been or watched or experienced playing myself. So, that's authentic and it's real."

#### Kentucky's Remaining Schedule Set

Like the rest of the country, Kentucky has had its schedule affected by the COVID-19 pandemic. Games vs. four different opponents have been postponed or canceled this season for safety protocols.

With a week left in the regular season, there is now clarity on UK's final 2020-21 schedule.

The Wildcats will make up their previously postponed game vs. South Carolina on Saturday at noon at Rupp Arena. However, it will be the final game of the season and previously postponed games vs. Texas A&M (Feb. 23) and Detroit Mercy (Nov. 27) will not be reschedued. The Texas game on Jan. 30 -- the lone game alteration because of positive testing, contact tracing and subsequent quarantining of individuals within the Kentucky program -- was canceled without a make-up date ever set.

If UK plays its games this week at Ole Miss and vs. South Carolina, UK will have played 24 regular-season games and 17 in the league. Per the NCAA Division I Council's framework for scheduling this season during the pandemic, teams can play a maximum of 27 games.

Tickets purchased for the original Dec. 29 date with South Carolina will still be valid for the rescheduled game against the Gamecocks on March 6. UK ticket holders will receive communication via email if additional changes are made to Kentucky's schedule.

#### **Shooters Turning into Makers**

For much of the last two months, John Calipari has begged, pleaded and encouraged his players continue to shoot even if the shots aren't falling. If a player is open, he has given the green light for his team to take the shot so not to result in a bad shot or a turnover.

Over the last five games, the Wildcats have done just that.

Kentucky drained 14 3-pointers against Arkansas and made another 11 in the win over Auburn. UK's 25 long balls in consecutive games are the most since making 25 vs. Arkansas and South Carolina in the 1998 SEC Tournament. It is also the first time UK has made 11 3s in consecutive games since Feb. 2016 vs. South Carolina and Tennessee.

The Wildcats knocked down eight more at Vanderbilt and 7 of 14 in its upset win at No. 19/20 Tennessee They've made a combined 44 from long range over the last five games.

UK isn't just relying on one player to make the long-range shots. Kentucky is getting production from just about everyone with seven different players having made at least one during the stretch.

Big man Olivier Sarr has shown an ability to hit the 3. Brandon Boston Jr. is making 41.2% from long range over his last seven games and made four or more in back-to-back games against Arkansas and Auburn. Davion Mintz has hit multiple 3-pointers in eight of the last eight nine, several of which have been key shots late in games. He has 11 made 3s over his last three games played.

Kentucky is shooting 40.0% from 3 during the five-game uptick. As a result, the Wildcats have scored at least a point per possession in all five games after doing that just once in the previous seven.

#### Cats Don't Count on the 3 but Heating Up

New rules that moved the 3-point line to the international basketball distance of 22 feet, 1.75 inches have had an impact on college basketball the last two seasons. The Wildcats are not immune to the lower percentages.

Kentucky ranks near the bottom nationally in 3-point field goals per game (ranked 292nd through games on Feb. 27 with 6.0 per game), 3-point field-goal percentage (32.6%, ranked 245th) and 3-point scoring distribution (only 25.6% of UK's points come from 3s, which is 300th thus far). UK has taken 76 fewer 3-pointers than the opposition, and made five or fewer 3-pointers in 11 of 22 games. UK's overall 3-point field-goal percentage of 32.6% would be the second-worst mark under John Calipari.

However, the Wildcats have made significant strides from long range of late.

Kentucky was shooting just 25% from behind the arc (30 of 120) entering Southeastern Conference play, among the worst marks in the country. During league play, the Wildcats are shooting at a 35.8% clip.

Brandon Boston Jr. has made 14 of 33 (42.4%) over the last seven games after hitting just 9 of 50 (18.0%) in the first 15 games. Olivier Sarr has shown



an ability to hit the long-range shot as a 7-footer. And Davion Mintz has continually drained "daggers" -- as Calipari calls them -- over and over again in clutch situations for the Wildcats, all from behind the arc. Mintz has made multiple 3-pointers in eight of the last nine games.

The Wildcats hit 11 or more in back-to-back games against Arkansas and Auburn, which marked a first for the program since February 2016 vs. South Carolina and Tennessee and a combined 25 in two straight, which was the most since making 25 vs. Arkansas and South Carolina in consecutive games in the 1998 SEC Tournament. Kentucky started that run with a 14-of-26 performance from behind the arc vs. Arkansas, which tied for the third most of the Calipari era and the most since hitting 15 vs. Georgia on March 1, 2012.

If you've followed Calipari's teams over the years, Kentucky has never relied on the 3-point shot. While teams nationally are taking more 3-point shots than ever before, UK has bucked the trend and played to the style that's best suited for that particular group.

The highest percentage of 3-point shots taken under Calipari was the 2010-11 Final Four team that lofted 32.4% of its shots from beyond the arc. No surprise, that team consisted of Brandon Knight and Doron Lamb on the perimeter is also Calipari's top 3-point shooting team at Kentucky

Calipari typically likes his teams to take between 20 to 24 3-point attempts per game. UK is averaging 18.3 3-point attempts this season.

Not relying on the 3 certainly doesn't hurt the Wildcats. UK is 10-3 all-time under Calipari when making one or fewer from long range.

Year	% of Attempts from 3	3-Point FG%
2009-10:	.313	.331
2010-11:	.324 (highest)	.397 (highest)
2011-12:	.265	.378
2012-13:	.293	.346
2013-14:	.276	.332
2014-15:	.271	.349
2015-16:	.310	.366
2016-17:	.316	.353
2017-18:	.258 (lowest)	.357
2018-19:	.296	.354
2019-20	.266	.343
2020-21	.312	.326

#### Free-Throw Shooting Heating Up as Well

In seven nonconference games to begin the season, Kentucky was shooting just 66.2% from the charity stripe, another reason the Wildcats got off to a 1-6 start to the season. The Wildcats have rebounded to shoot 77.6% during Southeastern Conference action, the best mark in the league.

Kentucky's season average now stands at 74.2%, which ranks as the third best in John Calipari's 12-year tenure. (Side note: Calipari's last four teams have all shot 70% or better at the line after doing it just once in the previous eight seasons).

The Wildcats boasted a 24-for-25 (96.0%) day at Vanderbilt, the best free-throw performance since 1992 and best in program history on the road with a minimum of 25 attempts. UK also knocked down 24 of 25 against Georgia on Jan. 7, 1992, but that game was played inside the friendly confines of Rupp Arena.

Over the last three games, UK is 66 of 74 at the charity stripe, an 89.2% mark.

Six players -- all with 33 attempts or more -- are shooting at least 70% from the charity line, where the Wildcats get 21.7% of their scoring production from.

Most importantly, Kentucky is making the free throws when they count the most. UK was a perfect 8 for 8 down the stretch at Vanderbilt to seal the win. For the season, the Wildcats are 31 of 40 (77.5%) in the clutch, which is a two-possession game at any point with 3:00

minutes to play or less or in overtime. Brandon Boston Jr., Davion Mintz, Dontaie Allen and Keion Brooks Jr. are all shooting 100% in that scenario, while Devin Askew, who has had the most attempts with 15, is shooting 73.3%.

#### The Rule of 76?

With the way the defense has played this season, Kentucky doesn't have to be great offensively to win. It just can't be poor.

UK is 7-1 this season when scoring at least 76 points but only 1-13 when scoring 75 or fewer after a 71-67 loss to Florida on Saturday.

In a bit of a statistical oddity, the Wildcats had not scored between 66 and 75 points until scoring 70 and 71 in back-to-back games at No. 18/16 Missouri and against No. 11/10 Tennessee in early February, both losses.

Kentucky scored at least 80 points in three consecutive games (Feb. 9-17) after reaching that total just once -- in the season opener -- in the prior 17 games.

#### **Too Close to Call**

One thing that has been consistent for Kentucky this season has been playing in close games. The Wildcats have been on the positive side of a few of them, but far too many times for their liking on the wrong side this season.

Kentucky has been involved in a one-possession game at any point within the final four minutes of regulation in 13 of its last 20 games.

For just the second time in the program's storied history, UK has lost three one-point games this season following its 81-80 loss to Arkansas. The Wildcats also dropped three one-point heartbreakers during the 1957-58 season.

What's worse: The one-point losses are far from the only "could-have-been/should-have-been" wins (more on that below).

Kentucky had three consecutive Southeastern Conference games decided by four points or fewer vs. Arkansas, Auburn and Vanderbilt for the first time since Feb. 13-25, 1984 vs. Florida, Vanderbilt and Georgia.

Historically, the Wildcats have been decent in one-possession games under John Calipari. In fact, UK is 32-29 (52.5%) in Calipari's 12 seasons in games decided by three points or less (that includes the 2-5 mark this season). In games decided by just two possessions, or six points or fewer, Kentucky is 66-50 (56.9%) under Calipari.

Only the 2014-15 team -- who won its first 38 games -- finished the season with a perfect record in both forms of the down-to-the-wire games and the 2012 squad's only blemish was the infamous last-second 3-pointer at Indiana.

The 2013-14 team, which made a memorable run to the NCAA national championship, was 2-2 in three-point games and 2-7 in six-point games during the regular season before finishing 4-2 in one-possession games and 6-9 in a two-possession contests after the memorable post-season run.

The Brandon Knight-led 2010-11 group was just 1-5 in one-possession games during the regular-season and 4-6 in two-possession games. That squad made Calipari's first Final Four as Kentucky's head coach winning a pair of one-possession games during the tournament run, while also losing by just two for a chance to play for the title.

UK is 6-1 under Calipari following a one-point loss, including 2-1 this season.

Season	One-Possession Games	<b>Two-Possession Games</b>
2020-21	2-5 (.286)	4-7 (.364)
2019-20	3-3 (.500)	5-4 (.556)
2018-19	1-3 (.250)	6-5 (.545)
2017-18	3-3 (.500)	7-4 (.636)
2016-17	2-3 (.400)	6-5 (.545)
2015-16	1-1 (.500)	3-4 (.429)

# Measurables Olivier Sarr

#### Wing Span

#### **Max Vertical**

#### **Hand Width**

T5. Lance Ware - 9.75'

3/4-Court Sprint 185-Pound Bench

<ol> <li>Olivier Sarr - 7'3.50"</li> </ol>	1. Jacob Toppin - 42.5"	1. Dontaie Allen - 11.5"
T2. Dontaie Allen - 7'2.50"	2. Cam'Ron Fletcher - 40.0'	' 2. Keion Brooks Jr 10.5"
T2. Isaiah Jackson - 7'2.50"	3. Davion Mintz - 39.0"	T3. Brennan Canada - 10.0"
T4. Keion Brooks Jr 7'1"	4. Terrence Clarke - 38.5"	T3. Isaiah Jackson - 10.0"
T4. Lance Ware - 7'1"	5. Isaiah Jackson - 37.5"	T5. Devin Askew - 9.75"
		TE Jacob Tonnin 0 75"

 <sup>.5&</sup>quot;
 1. Isaiah Jackson - 3.21
 1. Davion Mintz - 14 reps

 0.5"
 2. Brennan Canada - 3.31
 2. Olivier Sarr - 12 reps

 10.0"
 3. Jacob Toppin - 3.33
 3. Lance Ware - 7 reps

 10.0"
 3. Jacob Toppin - 3.33
 3. Lance Ware - 7 reps

 0.0"
 4. Cam'Ron Fletcher - 3.35
 4. Riley Welch - 6 reps

 75."
 T5. Devin Askew - 3.36
 5. Keion Brooks Jr. - 5 reps

T5. Jacob Toppin - 9.75" T5. Brandon Boston Jr. - 3.36

# 1

#### Miscellaneous Stats

#### Charges Drawn Olivier Sarr - 4

Olivier Sarr - 4
Davion Mintz - 3

#### First Sub

Lance Ware - 6 Dontaie Allen - 5 Keion Brooks Jr. - 5 Davion Mintz - 4 Jacob Toppin - 4 Isaiah Jackson - 3 Devin Askew - 2 Terrence Clarke - 1

#### 5-Second Violations

Forced by Kentucky - 2 Forced by Opponent - 0

#### 10-Second Violations

Forced by Kentucky - 0 Forced by Opponent - 0

#### **Shot-Clock Violations**

Forced by Kentucky - 11 Forced by Opponent - 12

#### Tipoffs (including OT)

Won by Kentucky - 16 Won by Opponent - 8

#### 3-Point Plays

Brandon Boston Jr. - 8 Isaiah Jackson - 4 Davion Mintz - 4 Olivier Sarr - 3 Jacob Toppin -2 Devin Askew - 1 Terrence Clarke - 1 Lance Ware - 1

#### 4-Point Plays

Devin Askew - 1

Total	32-29 (52.5%)	66-50 (56.9%)
2009-10	5-0 (1.000)	8-1 (.889)
2010-11	3-6 (.333)	6-7 (.462)
2011-12	3-1 (.750)	5-1 (.833)
2012-13	2-2 (.500)	6-3 (.667)
2013-14	4-2 (.667)	6-9 (.400)
2014-15	3-0 (1.000)	4-0 (1.000)

#### The Wildcats Really are THIS Close

At 8-14, it's easy for people to ignore John Calipari when he says his team is "close" or "not that far away" from getting in the win column. But the numbers don't lie.

In its 14 losses this season, Kentucky has led in the second half of 10 of those games. Of those 10 games, seven of the opponents were either ranked or receiving votes at the time of the game and six of them came away from the friendly confines of Rupp Arena.

The Wildcats were particularly close during the meat of UK's schedule from Jan. 23 to Feb. 9. During that stretch, Kentucky played five teams in the top 40 of the NCAA Evaluation Tool rankings at the time of the game and all five were at least receiving votes in the two major polls. The Wildcats beat LSU but lost their next four. In each of those four games UK had chances to win.

Opponent	Largest 2nd-Half	Time Left with Last Lead
RV/RV Richmond	6 (18:40)	18:40
vs. No. 7/5 Kansas	9 (19:30)	4:19
vs. No. 22/21 UNC	6 (13:15)	12:20
at RV/RV Louisville	4 (17:15)	16:55
at Auburn	4 (14:16)	11:19
at Georgia	7 (7:13)	0:33
at No. 9/8 Alabama	2 (4:27)	3:31
No. 11/10 Tennessee	10 (12:00)	7:25
RV/RV Arkansas	1 (0:14)	0:14
Florida	2 (6:30)	3:46

#### It's a Different Game with Four to Play

In what has become an on-going trend this season, Kentucky has been in nearly every contest this season but has struggled to close out games in the final minutes.

UK is outscoring its opponents by 19 points over the first 36 minutes of regulation in games this season but is minus-51 in the final four minutes of regulation in games (does not count any of the overtime periods vs. Mississippi State).

It has cost the Wildcats a lot of potential wins.

Against SEC regular-season champion Alabama on the road, Kentucky led 54-52 with 4:27

to play but got outscored 18-5 the rest of the way.

Then, at Missouri, after erasing a 13-point halftime deficit to pull to within one possession on a multitude of occasions the Wildcats couldn't get over the hump. Heading out of the final media timeout trailing 68-65, Missouri scored six straight points to take control.

The Wildcats also let a late six-point lead at Georgia slip away. They had chances to beat Louisville and Notre Dame in the final minutes. Games against Kansas and Auburn were right there for the taking.

The Tennessee game at home wouldn't qualify as a final-minutes situation, but it was another game in which Kentucky had a prime opportunity to win the game with a 10-point lead midway through the second half before faltering.

The latest was grabbing a one-point lead at home vs. Florida with 3:46 to play, only to see the Gators score seven of the next nine points and end a three-game UK winning streak.

When it comes to "winning time," the Wildcats are trying not to lose, according to John Calipari, and it has cost them.

"We've just got to play better then, and that means playing to win, playing to be the dagger, playing to make the rebound or the play or the stop or the block that ends the game," Calipari said. "Not, 'Ugh, we may not win.' You can't play not to lose. Play to win."

#### **Brooks Making Major Impact Since Return**

As the team's lone returning contributor, Keion Brooks Jr. was going be counted on as a leader by the coaching staff and his teammates entering the season. However, an injury kept him out of practice and out of the team's lineup over the first nine games of the season and the Wildcats subsequently struggled without him.

Since returning to the lineup, Brooks has been a welcomed addition. He is averaging 10.2 points per game and has scored in double figures in nine of the 13 games, including a career-high 23 points and 11 rebounds vs. Tennessee at home. He is also grabbing 6.7 rebounds per game as well.

Brooks made his debut in UK's dominating victory over Florida where he scored 12 points on 6-of-8 shooting, grabbed six rebounds and dished out a game-high four assists in 25 efficient minutes. The Wildcats were plus-22 with Brooks on the floor in that victory.

It was a sensational debut after nearly 10 months away from any game action. It took place on the same floor he had played his last game, his breakthrough 2019-20 performance in early March when he scored 12 points in an 18-point second-half comeback victory.

Against Tennessee at home, Brooks was 8 for 16 from the floor en route to the first double-double of his career. At Vanderbilt, although he only scored two points, he affected the game everywhere else. He had nine rebounds, and career highs in assists (five) and blocks (four). Brooks picked up his second career double-double with 10 points and a career-high 14 rebounds at Tennessee.

	Т													Or	pone	nt Ra	nk											
(entucky (RK)	1	2	3	4	5	6	7	8	9	10	11	12	13	14	15	16	17	18	19	20	21	22	23	24	25	RV	NR	TOTAI
	_	0-1	0-1	1-0	2-0	2-0	-	2-0	1-0	-	0-1	-	-	-	_	2-0	1-0	1-0	_	1-0	3-0	1-0	_	-	-	6-2	46-3	69-8
	1-0	-	-	0-1	1-0	0-1	-	-	-	-	-	1-0	1-0	-	1-0	-	1-0	-	0-1	-	-	-	-	-	-	4-0	24-0	34-3
	-	-	-	1-0	-	-	-	-	0-1	-	-	1-0	-	-	-	-	-	-	-	0-1	-	-	-	-	-	1-0	17-0	20-2
	-	0-1	-	-	-	-	0-1	0-1	-	-	-	-	-	1-0	-	-	-	-	-	-	-	-	-	-	1-0	2-0	9-2	13-5
	1-0	-	-	-	-	0-1	-	-	-	1-0	-	-	-	-	-	-	-	-	0-1	-	-	-	-	1-0	-	1-0	9-0	13-2
	-	-	-	-	0-1	-	1-0	1-0	-	0-1	-	-	-	-	-	-	-	-	1-0	-	-	-	-	-	-	1-0	9-2	13-4
	-	-	-	0-1	-	-	-	-	-	-	1-0	-	-	0-1	-	-	-	-	1-0	-	-	-	-	-	-	-	5-1	7-3
	-	-	-	-	-	-	-	-	1-0	-	-	-	1-0	-	1-0	-	-	-	-	-	-	1-0	-	0-1	-	2-3	13-0	19-4
	-	-	-	-	-	-	-	-	-	-	-	-	-	-	-	-	-	-	-	-	-	-	-	-	-	-	8-2	8-2
0	-	-	-	-	-	-	-	-	-	-	-	-	-	0-1	-	-	-	-	-	-	-	-	-	-	-	3-4	11-3	14-7
1	1-0	-	-	-	-	-	1-0	-	0-1	-	-	-	1-0	-	-	-	-	0-1	-	-	-	2-0	-	-	-	-	6-1	11-3
2	-	-	-	-	-	-	-	-	-	-	-	-	-	1-0	-	1-0	-	-	-	-	-	-	-	-	-	1-0	4-1	7-1
3	-	-	-	-	-	-	-	-	-	-	-	-	-	-	-	-	0-1	-	-	-	-	-	-	-	-	-	7-2	7-3
4	-	-	0-1	-	-	-	-	-	-	-	-	-	-	-	-	-	-	-	-	-	-	-	-	-	-	1-1	9-1	10-3
5	-	-	-	-	-	-	-	-	-	-	-	1-0	-	-	-	-	-	1-0	-	-	-	-	-	-	-	1-0	6-0	9-0
6	-	-	-	-	-	-	-	-	-	-	-	-	-	-	-	-	1-0	-	-	-	-	-	-	-	-	2-0	4-1	7-1
7	-	-	-	-	-	-	-	-	-	-	-	-	-	-	-	-	-	-	-	-	-	-	1-1	-	-	-	4-2	5-3
.8	-	-	-	-	-	-	-	-	-	-	-	-	-	-	-	-	-	-	-	-	-	-	0-1	-	-	3-2	6-1	9-4
9	-	-	1-0	1-0	-	-	-	-	1-0	-	-	-	-	-	-	-	-	-	-	-	-	-	-	-	-	-	2-0	5-0
0	-	-	-	0-1	-	-	0-1	-	-	-	-	-	-	-	-	-	-	-	-	-	1-0	-	-	-	-	-	3-2	4-4
1	-	-	-	-	-	-	-	-	-	-	-	-	-	-	-	-	-	-	-	-	-	-	-	-	-	1-0	2-1	3-1
2	-	-	-	-	-	-	-	-	-	-	-	-	1-0	-	-	-	-	-	-	-	-	-	-	-	-	1-0	5-1	7-1
3	-	-	-	-	-	-	-	-	-	-	-	-	-	-	-	-	-	-	-	-	-	-	-	-	-	0-1	3-0	3-1
4	-	-	-	-	-	-	-	-	-	-	-	-	-	-	0-1	-	-	-	-	-	-	-	-	-	-	-	0-1	0-2
5	0-1	-	-	-	-	-	0-1	-	-	-	-	-	-	-	-	-	-	-	-	-	-	-	-	-	-	-	1-1	1-3
V	0-1	1-0	-	-	1-0	-	2-0	-	-	0-1	-	1-0	1-0	-	-	-	-	0-1	-	-	-	-	-	-	-			
R	-	-	-	0-1	-	-	-	-	0-1	-	1-1	-	-	-	-	1-0	-	0-1	1-0	-	-	0-1	-	-	-			
																											Total	298-7
OTAL	3-2	1-2	1-2	3-4	4-1	2-2	4-3	3-1	3-3	1-2	2-2	4-0	5-0	2-2	2-1	4-0	3-1	2-3	3-2	1-1	4-0	4-1	1-2	1-1	1-0		Total	64-38



#### Points Per Possession

I Office I Ci	1 0330	
Game	Off. PPP	Def. PPP
MOREHEAD STATE	1.19	0.66
RICHMOND	0.83	0.99
vs. Kansas	0.85	0.89
vs. Georgia Tech	0.91	1.16
NOTRE DAME	0.95	0.97
vs. North Carolina	0.90	1.07
at Louisville	0.92	0.97
at Mississippi State*	0.99	0.92
VANDERBILT*	1.15	1.10
at Florida*	1.15	0.88
ALABAMA*	0.89	1.16
at Auburn*	0.87	0.97
at Georgia*	0.93	0.94
LSU*	1.14	0.96
at Alabama*	0.82	0.97
at Missouri*	0.95	1.01
TENNESSEE*	0.93	1.08
ARKANSAS*	1.10	1.11
AUBURN*	1.11	1.08
at Vanderbilt*	1.11	1.05
at Tennessee*	1.04	0.82
FLORIDA*	1.00	1.06
at Ole Miss*		
SOUTH CAROLINA*		

#### **Overall**

UK offensive high - 1.19 vs. MOREHEAD STATE
UK offensive low - 0.82 at Alabama
Kentucky SEC offensive high - 1.15 2x, last at UF
Kentucky SEC offensive low - 0.82 at Alabama

Opponent offensive high - 1.16, 2x, last ALABAMA
Opponent offensive low - 0.66, MOREHEAD STATE
Opponent SEC offensive high - 1.16, ALABAMA
Opponent SEC offensive low - 0.82, Tennessee

#### Clutch Free Throws

Free throws during a two-possession game (six points or less) at any point with 3:00 or less to play or overtime:

Player	FTs	Pct.
Davion Mintz	5-5	1.000
Brandon Boston Jr.	4-4	1.000
Dontaie Allen	2-2	1.000
Keion Brooks Jr.	2-2	1.000
Jacob Toppin	5-6	.833
Devin Askew	11-15	.733
Isaiah Jackson	2-4	.500
Olivier Sarr	0-2	.000
Kentucky	31-40	.775

#### S-E-C! S-E-C! S-E-C!

Kentucky is the Southeastern Conference's gold standard. Since the SEC's inception in 1932-33, the Wildcats are the most dominant team in the league, recording a 1,019-292 mark (77.7%) in regular-season conference play. Only two other teams have won more than 750 regular-season SEC games (Alabama and Tennessee), and no other team owns a better winning percentage.

- Kentucky has averaged 11.6 wins and only 3.3 losses per season in 87 seasons in the SEC
- UK has won 49 SEC regular-season titles and 31 SEC Tournament championships
- The Wildcats have won 16 of the last 28 SEC Tournaments (the 2020 one was not played due to the COVID-19 pandemic)
- Kentucky has captured at least a share of six of the last 12 SEC regular-season championships under John Calipari
- UK has played in the championship game of the SEC Tournament in eight of Calipari's 11 seasons, winning six times
- Kentucky won its 1,000th game in SEC regular-season action vs. Alabama on Jan. 11, 2020. Kansas has won 1,000 conference games when combining its records in the Big 6, Big 7, Big 8 and Big 12, but no other team in the country had won 1,000 or more regular-season league games in one conference alone
- Seven teams made the 2019 NCAA Tournament field, tied for the second most of any league in the country
- The SEC had two teams in the Elite Eight, one in the Final Four and went 12-7 in NCAA Tournament games in 2019
- The SEC has held its own in the annual Big 12/SEC Challenge.
   The SEC leads 25-24 over the last five seasons in the yearly January showdown
- Eleven SEC schools ranked in the top 100 and six in the top 50 in the NCAA Evaluation Tool Feb. 28 rankings

#### **Clarke Remains Sidelined**

Freshman guard Terrence Clarke has not played since Dec. 26 at Louisville with a right leg injury. He has not been medically cleared to return to action and head coach John Calipari said on Feb. 8 he is expected to miss an additional four weeks after a recent medical evaluation.

"Terrence wants to play so bad," Calipari said. "We want him to play. I want him to play. I want to coach him and get him on that court. But there were tears today, his and mine. It looks as though they want him out four weeks. Maybe something could happen sooner but they (the doctors) don't believe so. It's crushing to these kids"

Clarke is third on the team in scoring with 10.7 points per game in addition to 3.0 rebounds per game. He had started six of seven games prior to his current absence, including a 22-point, three-assist game vs. Georgia Tech.

Coupled with Keion Brooks Jr. missing the team's first nine games, the Wildcats have yet to play a game this season in which they have had their full scholarship roster.

#### **Mixing and Matching**

Through 22 games this season, Kentucky has used eight different starting lineups. John Calipari has continually shaken up the lineup to try and find the right combination of players who play well together and give the Wildcats the best chance at a good start, as well as finding the lineup that finishes games. The most lineups UK has ever started under Calipari has been 10 in both 2019-20 and 2015-

According to KenPom.com, UK's minutes continuity at 7.2% is the second-worst mark in the country. Part of that can be attributed to Keion Brooks Jr. missing the first nine games of the season, as well as Terrence Clarke's absence in conference play. Both players have averaged more than 24.0 minutes per game when available.

During Calipari's tenure, eight of his teams have ranged from 21.8% continuity to the highest at 49.6% during the 2014-15 season. This season's rate is currently the lowest in Calipari's 12 seasons, with the 2012-13 team owning the low mark at 5.9%.

#### Wildcats Ink Three in Fall Signing Period

In a year where a lot has changed, one thing has remained a constant: Kentucky head coach John Calipari and his staff have once

again begun to build one of the strongest recruiting classes in the country, singing three of the nation's top players in the early fall signing period. Highly rated prospects Daimion Collins, Bryce Hopkins and Nolan Hickman have all inked national letters of intent with UK.

Collins and Hickman were named to the 2021 McDonald's All American rosters on Feb. 23.

All three players are consensus four- or five-star prospects and are ranked in the top 50 by at least one major national service. They will join the program for the 2021-22 season.

"Our fans have heard me talk a lot about what it means to be 'Built Different.' When you talk about this fall class, you've got three kids who are built to play here at Kentucky," Calipari said. "They wanted to be a part of this culture. They wanted to play against other really good players. They didn't need any promises or guarantees – only the promise that this is going to be the hardest thing they've ever done and that we will challenge them to become the best version of themselves.

"This place isn't for everybody and it takes a certain type of player – a 'Built Different' mentality – to come here and be in this competitive environment. These three are ready to take that step."

With the spring signing period still to go, UK is going to be in the mix for one of the top classes in the nation again. Rivals and 247 Sports ranked UK No. 3 with the three fall signees.

In every season in the Calipari era, the Wildcats have signed a top-three recruiting class according to the Recruiting Services Consensus Index, which tallies major recruiting rankings and plugs them into a formula to calculate a consensus ranking. With the fall additions, Kentucky has signed 61 top-50 recruits, 47 top-25 players and 26 top-10 players (according to Rivals) in what will now be Calipari's 13 recruiting classes at Kentucky.

UK can only comment on prospective student-athletes who have signed official paperwork to play at Kentucky.

- Collins Forward | 6-foot-9 | Atlanta, Texas | Averaged 24.6 points, 13.7 rebounds and 7.7 blocks per game as a junior at Atlanta High School | Third Team All-State selection by the Texas Association of Basketball Coaches as a junior | Ranked No. 10 overall player in the 2021 class by Rivals | Five-star prospect | Wingspan of 7-4 | Explosive athlete | Exceptional shot-blocker and has the athletic ability to defend on the perimeter | Naismith Trophy High School Player of the Year midseason list | McDonald's All American
- Hickman Guard | 6-2 | Seattle | Four-star prospect | Averaged 17.3 points, 3.4 assists, 3.7 rebounds and 2.0 steals per game for Eastside Catholic as a junior | Connected on 38% of his 3-point field goals | First Team All-State selection by Scorebook and a Class 3A Associated Press First Team honoree as a junior | No. 30 overall player and the No. 3 point guard by 247 Sports | 6-8 wingspan | Versatile offensive game | McDonald's All American
- Hopkins Forward | 6-7 | Oak Park, Illinois | Four-star prospect | Averaged 24.1 points, 10.0 rebounds and 3.5 assists per game as a junior | News-Gazette First Team All-State selection and the Illinois High School Association First Team 3A All-State pick | Finished fifth in Mr. Illinois Basketball voting as a junior | Ranked as high as No. 30 overall by Rivals | Versatile combo-forward who can score on all three levels

#### Wildcats Land WVU Transfer Oscar Tshiebwe

West Virginia transfer Oscar Tshiebwe, one of the best freshman frontcourt players in the country last season, signed with Kentucky in mid-January and joined the team on campus on Feb. 1. He began practicing this week after clearing COVID-19 medical protocols.

Tshiebwe, a 6-foot-9, 260-pound forward with a 7-5 wingspan, will join the team soon but will not be eligible for competition for the 2020-21 season under NCAA transfer rules.

"Kentucky just felt like the perfect place for me," Tshiebwe said. "I love the way they play, the coaches' players-first approach and just how Kentucky felt like home to me. I'm looking forward to coming in and helping the team this year in practice and I can't wait to compete for Big Blue Nation."

Tshiebwe made an instant impact at West Virginia, playing and starting in all 31 games as a freshman. He led the Mountaineers in scoring (11.2 points per game), rebounding (9.3 boards per game) and blocks (1.0) in 23.3 minutes per game, helping guide West Vir-



ginia to a 21-10 record. He shot 55.2% from the floor and 70.8% from the free-throw line.

"We recruited Oscar two years ago and absolutely fell in love with his effort, his energy and his desire to improve," John Calipari said. "Oscar has a rare combination of strength and skill with tremendous length, not to mention he's a wonderful kid. There is no question his time at West Virginia was well spent playing for a terrific coach and friend in Bob Huggins. Oscar won't be able to play for us this season but we're looking forward to getting him here and be a part of this culture. He will really help us in practice."

Tshiebwe was named to the All-Big 12 Second Team and was a unanimous selection to the Big 12 All-Freshman Team. He also made the Big 12 All-Newcomer Team, the National Association of Basketball Coaches District 8 First Team, the U.S. Basketball Writers Association District II Team and the Academic Big 12 All-Rookie Team.

The Congo native scored in double figures in a team-high 19 games and posted 10 double-doubles. He was first in the Big 12 in offensive rebounds per game with 4.1, second in rebounding and led the country in offensive rebounding percentage (19.0%)

Tshiebwe was off to another solid start this season, averaging 8.5 points on 52.3% shooting in addition to 7.8 rebounds. In his last game, on Dec. 29, he recorded 12 points and 15 rebounds in 21 minutes.

Prior to West Virginia, Tshiebwe was considered a five-star prospect by Rivals and 247Sports. He was a McDonald's All American after leading Kennedy Catholic High School (Hermitage, Pennsylvania) to a 27-3 record and the Pennsylvania 6A state title as a senior.

Tshiebwe averaged 23.2 points as a senior and scored 1,480 points during his high school career. He was the 2019 Gatorade Pennsylvania Boys Basketball Player of the Year.

Tshiebwe will be the fourth newcomer to the 2021-22 team. UK already signed highly rated forwards Daimion Collins and Bryce Hopkins and guard Nolan Hickman during the fall signing period. All three players are consensus four- or five-star prospects and all are ranked in the top 50 by at least one major national recruiting service.

Originally from Lubumbashi, Democratic Republic of the Congo, Tshiebwe is the third undergraduate transfer the Wildcats have welcomed in the last calendar year. Current senior forward Olivier Sarr transferred from Wake Forest and sophomore forward Jacob Toppin came from Rhode Island after last season. They have both established leading roles with this young Kentucky team. UK also features graduate transfer Davion Mintz from Creighton, the third season in a row the Wildcats have added a graduate transfer.

#### **Forever Young**

With Keion Brooks Jr., who averaged 4.5 points and 3.2 rebounds in 31 games with six starts, as the lone major contributor to the roster from last season, UK was tasked with replacing 94% of its scoring from last season. That's the most of the John Calipari era. It also had to replace 92.4% of its minutes, 91.3% of its rebounds, 98.6% of its assists, 92.0% of its steals and 91.5% of its blocks -- and Brooks missed the first nine games of the season.

According to an NCAA survey at the beginning of the season, Kentucky's three scholarship returners was among the nation's least amount of returning experience.

Through games on Feb. 28, KenPom.com lists UK's average lineup experience at 0.99, the ninth-most inexperienced team in the nation. And without Brooks for the first nine games of the season and Terrence Clarke for league play, UK's minutes continuity is second to last in the country.

That's, of course, nothing new for Calipari's teams. Only the 2010-11 team's average years of experience was greater than 1.0 with an average of 1.16 years in 12 years under Calipari. The youngest team was the 2017-18 squad with an average age of 0.18.

As of Feb. 21, the Wildcats have had six different true freshmen start a game this season. In all but four contests, UK has started at least three true freshmen. Of the possible 105 starts this season, 63 have been made by UK's freshman class. That's the most of any team in the nation. The six different freshmen to start a game is also tops in the country.

#### **Cats Deliver the Knockout Punch**

Kentucky is 287-12 (96.0%) in the John Calipari era when leading by at least 10 points at any time in the contest.

UK has surrendered four such instances in 2020-21 (in 10 games). The Wildcats yielded a 13-point lead in a loss to No. 7/5 Kansas on Dec. 1, an 11-point advantage was swallowed up by No. 21/22 North Carolina on Dec. 19, the Wildcats couldn't hold on to a 10-point second-half lead vs. Tennessee on Feb 6 and Florida rallied from 10 down in the first half to defeat

UK at home.

Nine of the 12 losses are to conference opponents.

Perhaps most impressive of all is that 69.7% of games Calipari has coached in at Kentucky have produced 10-point leads at some point during the game for UK. The Wildcats have led by 10 points or more in a whopping 84.9% of Calipari's 338 career wins at Kentucky.

#### Hold Them to 55 Points. 40%

Defense has always been a recipe for success for the Wildcats under John Calipari. The special ingredient: 55 points. UK is a perfect 79-0 under Calipari when holding the opponent to 55 points or fewer, including 2-0 this season following a win at Tennessee.

The Wildcats are 188-9 (95.4%) under Calipari but just 3-2 this season when limiting the opponent to 63 points or less. Five times this season Kentucky has lost despite holding teams to 66 points or less. Under Calipari, that had only occurred 13 times in 407 games prior to this season.

Kentucky also fares well when it keeps the competition to 40% or less from the floor. UK is 208-24 (89.7%) vs. opponents under Calipari when its field-goal percentage is 40% or less, but the Wildcats are only 6-5 this season when that occurs. UK has held eight of its last 12 opponents to 40% or less.

#### Three (Transfers) is More

The Wildcats added three high-impact transfers in Wake Forest forward Olivier Sarr, Creighton guard Davion Mintz and Rhode Island forward Jacob Toppin this season. To say the Wildcats would be lost without them is an understatement.

This season, the transfers have accounted for 38.1% of the points, 31.3% of the rebounds and 36.6% of the assists. Those numbers only tell half the story.

Mintz has arguably been Kentucky's most consistent player, especially of late. He is averaging a team-high 11.3 points in league play and leads UK with 43 3-pointers. Mintz is averaging 18.0 points over the last three games, including a career-high-tying 21 at home vs. Florida and a career-high five 3s at Tennessee. In three straight games (Arkansas, Auburn, Vanderbilt) he drained a clutch 3-pointer with less than a minute to play. He has led UK in scoring a team-high nine times and made multiple 3-pointers in eight of the last nine games.

Sarr leads the team with three double-doubles and two 20-point scoring efforts. He had 22 points and seven rebounds against Notre Dame and then the 24-point game against Vanderbilt on 14-of-17 shooting at the foul line at home. He logged 13 points and 10 rebounds, including seven offensive, to go along with a career-best three 3-pointers and a career-high-tying four assists against Arkansas. Sarr has scored in double figures in six out of the last nine games.

Toppin has been a key reserve and is averaging 5.6 points and 3.6 rebounds with double-figure scoring games in two of the last three outings. In the last four games he had nine points against Arkansas, a season-high seven rebounds in the win over Auburn, a career-high 16 points at Vanderbilt, six points, four rebounds and two steals in the upset at Tennessee, and 11 points at home vs. Florida.

Sarr, at 7-feet, 255 pounds, enjoyed a breakthrough season in 2019-20 at Wake Forest, averaging 13.7 points, 9.0 rebounds and 1.2 blocks per game. He shot 52.7% from the floor, made the All-Atlantic Coast Conference Third Team and was the runner-up for the 2020 ACC Most Improved Player award.

A 6-3 guard out of Creighton, Mintz played in 97 games with 79 starts for the Bluejays. Mintz redshirted in 2019-20 after battling an ankle injury in the preseason and then re-aggravating it in practice upon his return, but he started all but one game in the previous two seasons. He started all 35 games for Creighton in 2018-19, averaging 9.7 points, 3.0 assists and 3.0 rebounds in 28.8 minutes per game. Mintz was regarded as the Bluejays' best defender and ranked second on the team with 40 steals.

Toppin, a 6-8 forward, is the brother of Dayton's Obi Toppin, the consensus national player of the year in 2019-20. Jacob Toppin became an immediate contributor for a Rhode Island team that went 21-9 on the season and finished 13-5 in the Atlantic 10. He scored in double figures five times in his freshman season, highlighted by 12 points and eight rebounds vs. Richmond, a potential at-large NCAA Tournament team last season, and 12 points in 11 minutes vs. Saint Joseph's. He also performed well vs. his future SEC foes Alabama and LSU, scoring 11 points and 10, respectively, in nonconference play.

	Lineup C	omparison			
Most Frequent Lineups	Total Minutes	Points For	Points Against	+/-	+/- Per 40 Min.
Askew, Boston, Jackson, Sarr, Mintz	89:12	156	146	+10	+4.48
Askew, Boston, Sarr, Mintz, Brooks	65:39	97	118	-21	-12.80
Askew, Boston, Clarke, Jackson, Sarr	41:42	75	61	+14	+13.43
Boston, Clarke, Jackson, Sarr, Mintz	28:20	47	42	+5	+7.06
Askew, Boston, Jackson, Mintz, Toppin	26:49	47	44	+3	+4.47
Askew, Boston, Jackson, Mintz, Brooks	25:57	59	43	+16	+24.66
Askew, Boston, Sarr, Mintz, Toppin	24:45	40	44	-4	-6.46
Boston, Sarr, Mintz, Toppin, Brooks	22:53	47	43	+3	+6.99
Askew, Boston, Jackson, Mintz, Ware	20:37	34	37	-3	-5.82
Askew, Boston, Clarke, Sarr, Fletcher	17:56	26	36	-10	-22.30



#### UK Freshman Class Ranked No. 1

If it's not an annual certainty at this point, it's at least become a yearly expectation for John Calipari to reel in a top-ranked recruiting class every season. He's *only* done it in *every* year at Kentucky.

This year's group is no exception as they have had to shoulder a major load. Led by Brandon Boston Jr. and Terrence Clarke, two of the team's leading scorers (points per game), the six true freshmen scholarship players have accounted for 47.2% of the points, 47.5% of the rebounds, 53.4% of the assists, 60.0% of the steals and 59.1% of the blocks. A freshman leads UK in virtually every major statistical category: points (Boston - 263), rebounds (Isaiah Jackson - 149), assists (Devin Askew - 71), steals (Boston - 31) and blocks (Jackson - 59). All six have started at least one game this season.

Each freshman Wildcat has contributed in a multitude of ways for UK this season.

Askew leads the team in assists and has dished out three or more 16 times this season. He has seven double-figure scoring games, including a 14-point, five-rebound, four-assist game vs. Tennessee at home.

Boston Jr. is the team's-leading scorer (points per game) and has registered double-digit tallies in a team-high 16 games this season. He poured in a career-high 20 points against Richmond and enjoyed back-to-back 18-point scoring games against Georgia and in a win over LSU.

Clarke recorded 22 points in a loss to Georgia Tech and posted four double-figure scoring games before his injury.

Jackson has been a monster defensively and on the boards. He tallied a career-high eight blocks against Kansas and is fourth in the nation in block percentage. He has double-digit rebounds in a team-high six games.

Lance Ware has provided big minutes for Kentucky during Southeastern Conference action. He snared a career-high 13 rebounds and added four assists in the overtime win over Mississippi State. He also nearly notched a double-double with eight points and 10 boards at Missouri

Cam'Ron Fletcher was a spark off the bench in the team's season-opening win over Morehead State. He logged nine points, five rebounds, three assists and a steal.

#### **Big and Tall**

This Kentucky team certainly passes the eye test.

The 2020-21 group has length at every position. Ten of the 15 players on the roster are 6-foot-6 or taller, including nine of the 12 scholarship players.

The team has an average height of 77.7 inches, just a touch less than 6-6 per player. That's among John Calipari's tallest teams at Kentucky. Only the 2009-10 (79 inches), 2010-11 (78.6), 2017-18 (78.1) and 2019-20 (77.9) squads averaged more height. Remove UK's three walk-ons of Brennan Canada (78 inches), Riley Welch (72) and Kareem Watkins (68) and the average height goes up to 78.9 inches, about 6-7 per scholarship player.

Senior forward Olivier Sarr is the 10th 7-footer in UK history and the first since Isaac Humphries in 2016-17.

According to KenPom.com, Kentucky's average used height of 78.9 inches is the sixth-tallest team in the nation, through games on Feb. 24.

But length isn't just measured by height. Wingspan is perhaps the most important factor of all, which this team has plenty of. Five players feature a wingspan of seven feet or more, led by Sarr at 87.5 inches, almost 7-4.

Measurable-wise, sophomore forward Jacob Toppin has the best maximum vertical leap on the team at 42.5 inches. Cam'Ron Fletcher checked in at 40.0.

Also of note, 6-9 freshman forward Isaiah Jackson ran the fastest 3/4-court spring at 3.21 seconds, and sharpshooting redshirt freshman guard Dontaie Allen has a hand width of 11.5 inches, tops on the team.

#### **Always Efficient**

According to Ken Pomeroy's calculations on kenpom.com, UK's teams under John Calipari have consistently ranked among the most efficient teams in the country per possession. Rankings are through games on Feb. 28.

Season	Offense (Rank)	Defense (Rank)	Overall
2020-21	107.7 (95)	92.0 (25)	52nd
2019-20	112.7 (24)	95.1 (52)	29th
2018-19	117.6 (14)	90.1 (8)	8th
2017-18	115.8 (24)	95.4 (22)	17th
2016-17	119.1 (12)	91.4 (7)	4th
2015-16	120.4 (5)	98.0 (53)	6th
2014-15	119.3 (5)	86.5 (2)	1st
2013-14	117.6 (10)	96.9 (41)	11th
2012-13	108.8 (42)	99.1 (129)	42nd
2011-12	122.9 (2)	88.2 (9)	1st

2010-11 118.1 (7) 90.4 (15) 6th 2009-10 116.1 (15) 86.2 (6) 3rd

#### Kentucky's Schedule Among the Best in the Country

Kentucky's schedule is always among the toughest in the country and this season certainly is no different

KenPom.com ranks UK's current schedule as the sixth toughest in the country. The NCAA Evaluation Tool tabs it as the seventh best in the nation, through games on Feb. 27.

UK's nonconference slate pitted the Wildcats vs. Kansas in the Champions Classic and featured nonconference games against Atlantic Coast Conference foes Georgia Tech, Notre Dame, North Carolina and Louisville.

Three Kentucky opponents are ranked in the March 1 Associated Press Top 25 in Alabama (No. 8), Arkansas (No. 12) and Kansas (No. 13). Four more opponents, Florida, Tennessee, North Carolina and Louisville, are all receiving votes this week.

Kentucky has already played Alabama, Tennessee and Florida twice.

Eleven SEC schools ranked in the top 100 and six in the top 50 in the NCAA Evaluation Tool rankings through games on Feb. 27.

In 2020-21, the 17 individual opponents UK has played have a record of 242-142 (63.0%) through games on Feb. 27 with 14 of the foes posting winning records. All but one of the opponents rank in the top 100 of KenPom.com and 10 are in the top 50.

#### Big-Game Cal, Cats

John Calipari's teams aren't just good against the best teams in the country, they're great. Not only does Kentucky own a 64-38 record (62.7%) vs. Associated Press Top 25 teams under John Calipari, UK is 7-4 when both teams are ranked in the AP top five.

All-time, Calipari is 13-8 when both teams are ranked in the AP top five. When both teams are ranked in the AP Top 25, Calipari's all-time record is 86-57, including a 55-30 mark at Kentucky. When both are ranked in the top 10 he has a 27-19 record, including 16-12 at UK.

By defeating top-ranked Michigan State to start the 2019-20 season, UK knocked off the No. 1 team in consecutive seasons for the first time in school history. Kentucky downed Tennessee on Feb. 19, 2019. With the win over MSU to begin 2019-20, the Wildcats have nine victories over the No. 1 team in 25 tries in program history.

Calipari improved to 6-4 vs. the No. 1 team in his career with the win vs. Michigan State, including 3-2 at Kentucky. According to ESPN, Calipari is the only coach with a winning (.600) percentage against No. 1 ranked teams with a minimum of 10 games faced against the No. 1.

#### **Taking Care of Business**

Kentucky's 64-38 record vs. opponents ranked in the Associated Press Top 25 in John Calipari's tenure is impressive, but the Wildcats' ability to beat all-comers can't be overlooked. Under Calipari, UK is 274-53 vs. unranked competition, an .838 winning percentage.

#### And the Winner is ... Kentucky!

Kentucky has dominated the weekly Southeastern Conference awards under John Calipari. UK has won more SEC honors (110) than any school during the Calipari era, including 85 SEC Freshman of the Week honors and 25 SEC Player of the Week awards.

The Wildcats have won two such honors this season. Dontaie Allen earned honors Jan. 4 after a career-high 23-point game at Mississippi State that featured seven 3-pointers. Isaiah Jackson won it Feb. 22 after averaging 15.5 points, 8.0 rebounds and 2.0 blocks per game in wins at Vanderbilt and in an upset at No. 19/20 Tennessee.

#### **Brooks Leads On and Off the Court**

Keion Brooks Jr. was one of 11 Division I men's basketball student-athletes selected to serve on the newly-formed National Association of Basketball Coaches Player Development Coalition. The group is a diverse collection of players who are tasked with providing valuable perspective and feedback on college basketball-related issues.

In addition to creating a vehicle for student-athletes to address current issues, the Player Development Coalition will also provide members with numerous professional and personal development experiences. The coalition will meet quarterly and have regular opportunities to address the NABC Board of Directors and NCAA committees.

"The importance of the coalition is to make sure the players' voices are heard because the players are what make the NCAA go," Brooks said. "I also believe it's important to educate players beyond basketball, with social justice issues and how to carry yourself as a professional."

Members of the initial Player Development Coalition are North Carolina's Armando Bacot, Colorado's Evan Battey, Brooks, Harvard's Kale Catchings, Villanova's Collin Gillespie, Gonzaga's Corey Kispert, Michigan State's Joshua Langford, Duke's Wendell Moore Jr., TCU's RJ Nembhard, Syracuse's Bourama Sidibe and High Point's John-Michael Wright.

				Win	s vs. Lo	sses in	<u> 2020-2</u>	1				
Result	FG%	Opp. FG%	3-Pt. FG%	Opp 3-Pt. FG%	FT%	RPG	APG	TOPG	BPG	SPG	PPG	Opp PPG
Wins	.449	.382	.399	.287	.791	38.8	15.1	12.1	7.6	7.4	78.5	66.5
Losses	.394	.425	.281	.327	.713	38.4	10.1	15.9	5.4	5.8	64.7	72.4



#### Calipari Builds 'Staff of the Future'

Kentucky's bench looks significantly different this season with the additions of Bruiser Flint and Jai Lucas and the departure of Kenny Payne.

Payne, UK's longtime associate head coach and assistant since 2010-11, accepted an assistant coaching position with the New York Knicks in August on Tom Thibodeau's staff. He joined former UK players Julius Randle and Kevin Knox in New York.

The departure of Payne offered Calipari the opportunity to alter some responsibilities and create a new position.

Tony Barbee moved to a new position, the associate to the head coach, where he plays a central part in helping Calipari run the program. Barbee, who played a key role in Kentucky's game management and Xs and Os as an assistant, has taken on increased responsibility in game planning, scouting opponents, and helping Calipari formulate the team's approach in practices and in games.

In terms of additions, Calipari first brought in Flint, a former Calipari assistant with more than 30 years of coaching experience, to fill Payne's assistant void and hired Lucas, a Texas assistant coach, to be an assistant coach/recruiting coordinator.

Joel Justus remains in the other assistant role and longtime Calipari right-hand man John Robic remains as a special assistant to the head coach with basketball operations duties.

Calipari looked to NBA coaching staffs as a model for his changes. He has called this new setup "a staff of the future."

With a blue-collar background and an infectious personality, Flint is well known in the college basketball fraternity for his success in both recruiting and developing players. His honest, engaging approach has been the consistent variable behind 20 successful seasons as a Division I head coach at Drexel (2001-02 to 2015-16) and UMass (1996-97 to 2000-01), plus several prominent assistant coaching stops, including seven seasons at UMass under Calipari. He served the last three seasons as an assistant at Indiana.

Flint won 331 games as a head coach during his 20 seasons at the helm at UMass and Drexel. Four times he was named Colonial Athletic Association Coach of the Year (2002, 2004, 2009 and 2012) and National Association of Basketball Coaches District Coach of the Year (1998, 2007, 2009 and 2012).

Flint was a member of Calipari's staff at UMass from 1989 through the 1995-96 season, helping build a national program in Amherst, Massachusetts, after 11 straight losing seasons. With Calipari and Flint on staff, the Minutemen made five NCAA Tournament appearances, including the 1996 Final Four run, to go along with five Atlantic 10 regular-season and five A-10 Tournament titles.

Lucas is a former McDonald's High School All American and now a highly respected coach. As an assistant, Lucas has been tasked with taking a lead role in Kentucky's recruiting efforts while filling the traditional on-court roles of an assistant, including helping with game and practice preparation and playing a key role in player development through practice and individual workouts. Additionally, as recruiting coordinator, he manages official and unofficial visits and is responsible for the recruiting strategy for the program.

Lucas spent the previous eight seasons at his alma mater on the University of Texas' coaching staff. A native of Houston, Lucas began his career as a special assistant of the basketball program under Rick Barnes for two seasons. Upon Shaka Smart's hiring, Lucas moved into the director of basketball operations role before being elevated to an assistant coach for the 2016-17 season. He is known in basketball circles for his high-level player development and a penchant for formulating strong relationships.

Also of note, DeWayne Peevy, UK's former deputy director of athletics who also served as the basketball administrator, was named director of athletics at DePaul in August. A long-time confidant of Calipari's, Peevy was in charge of Kentucky's schedule. Kevin Sergent, associate athletic director of compliance, is the new basketball administrator. Sergent and Robic now oversee scheduling.

#### Even by UK Standards, Major Roster Overhaul

With an unmatched ability to prepare and produce players for the NBA Draft, Kentucky is used to major roster overhauls on an annual basis. But the one the Wildcats have faced in

2020-21 has been their most challenging yet.

UK said farewell to nine players, five starters and eight of the top nine scorers from the 2019-20 roster. Nick Richards, Immanuel Quickley, Ashton Hagans, EJ Montgomery and Tyrese Maxey all forfeited their remaining eligibility and declared for the NBA Draft, with three of them earning selection in the Nov. 18 draft. Nate Sestina's college eligibility expired, Johnny Juzang transferred, the late Ben Jordan returned to baseball full time and Kahlil Whitney departed for a professional career midseason.

That left the Wildcats with just one scholarship player who played in 2019-20: Keion Brooks Jr., who averaged 4.5 points and 3.2 rebounds in 31 games, including six starts. And he missed the first nine games of the season with a lingering left leg injury.

UK was tasked with replacing 94% of its scoring from last season, 98.6% of its minutes, 84.4% of its rebounds, 92.0% of its assists and 91.5% of its blocks. It's the highest loss of points and assists production of the John Calipari era, and according to an NCAA survey of communications directors across the country, UK is replacing a higher scoring percentage than any other school in the country. Only the 2012-13 Kentucky team, which went to the NIT after the 2011-12 team won the national title, had to replace more minutes.

#### Best in the Bluegrass

Kentucky is 20-3 against in-state foes with Calipari at the helm, including an 11-3 mark vs. Louisville. Two of the victories over the Cardinals were in postseason play. UK's four-game winning streak was snapped in 2016-17 but the Wildcats have won all six meetings played in Rupp Arena, including a 29-point blowout in 2017-18, the third-biggest margin of victory in the history of the series. Louisville's three wins are by a combined nine points.

Here's a list of the meetings between the state's two premier programs since Calipari took over at UK:

- Jan. 2, 2010 UK won 71-62 at Rupp Arena
- Dec. 31, 2010 UK won 78-63 at the KFC Yum! Center
- Dec. 31, 2011 UK won 69-62 at Rupp Arena
- March 31, 2012 UK won 69-61 at the Superdome (NCAA Final Four in New Orleans)
- Dec. 29, 2012 Louisville won 80-77 at the KFC Yum! Center
- Dec. 28, 2013 UK won 73-66 at Rupp Arena
- March 28, 2014 UK won 74-69 at Lucas Oil Stadium (NCAA Sweet 16 in Indianapolis)
- Dec. 27, 2014 UK won 58-50 at the KFC Yum! Center
- Dec. 26, 2015 UK won 75-73 at Rupp Arena
- Dec. 21, 2016 Louisville won 73-70 at the KFC Yum! Center
- Dec. 29, 2017 UK won 90-61 at Rupp Arena
- Dec. 29, 2018 UK won 71-58 at the KFC Yum! Center
- Dec. 28, 2019 UK won 78-70 (OT) at Rupp Arena
- Dec. 26, 2020 Louisville won 62-59 at KFC Yum! Center

#### 31 Wildcats on NBA Opening-Day Rosters

Amid all the changes to the NBA schedule and the uncertainty over the last year, one thing remains a constant in the professional ranks: No other program prepares its players for the NBA quite like Kentucky.

As the 2020-21 NBA season began in mid-December, 31 players on NBA opening-day rosters (including two-way and inactive lists) played and finished their college basketball careers at Kentucky. Underscoring the fact that no other school in the country can match UK's ability to develop players and put them in the NBA, UK's 31 players were once again the most of any college basketball program, beating the next-closest school (Duke with 26) by five players.

Of the 495 players in the NBA to start the 2020-21 season, 6.3% played and finished their college basketball careers at UK. There were actually fewer teams without a Wildcat (12) than there were NBA teams featuring Wildcats (18) to start the season.

Kentucky's NBA dominance is best represented in Charlotte, Minnesota, New York and Oklahoma City, where a combined 13 Wildcats now play at the highest level of the game.

	Efficiency Stats										
Player	Minutes	Assist %	Effective FG %	True Shooting %	Usage %	Def. Reb. %	Off. Reb. %	True Reb. %			
Dontaie Allen	267	3.9	.544	.554	18.6	10.0	2.1	6.1			
Devin Askew	664	20.2	.405	.483	15.7	8.1	1.5	4.9			
Brandon Boston Jr.	671	10.1	.403	.451	23.7	11.3	5.5	8.5			
Keion Brooks Jr.	319	14.8	.449	.498	24.5	18.2	11.5	14.9			
Brennan Canada	1	0.0	.000	.000	0.0	0.0	0.0	0.0			
Terrence Clarke	219	12.9	.465	.472	22.6	7.3	3.1	5.2			
Cam'Ron Fletcher	53	11.6	.591	.591	12.1	20.2	6.3	13.4			
Isaiah Jackson	450	7.2	.530	.596	19.9	23.8	12.1	18.1			
Davion Mintz	671	16.7	.486	.518	20.4	8.5	2.8	5.7			
Zan Payne	1	0.0	.000	.000	0.0	0.0	0.0	0.0			
Olivier Sarr	553	11.8	.503	.567	21.9	14.5	8.9	11.8			
Jacob Toppin	352	7.1	.484	.545	17.4	17.7	5.7	11.8			
Lance Ware	225	5.7	.444	.512	12.1	16.7	10.4	13.6			
Riley Welch	4	0.0	.000	.000	12.3	26.8	0.0	13.7			



Former UK stars Kevin Knox II (2018), Nerlens Noel (2013), Immanuel Quickley (2019-20) and Julius Randle (2014) call New York their professional home, leading some to nickname the franchise the Kentucky Knicks.

Malik Monk (2017), Nick Richards (2018-20) and PJ Washington (2018-19) are all in Charlotte; Hamidou Diallo (2017-18), Shai Gilgeous-Alexander (2018) and Darius Miller (2009-12) suit up for OKC; and Ashton Hagans (2019-20), Karl-Anthony Towns (2015) and Jarred Vanderbilt (2018) were with Minnesota to start the season.

Four other franchises – the Houston Rockets (DeMarcus Cousins [2010], John Wall [2010], Miami Heat (Bam Adebayo [2017], Tyler Herro [2019]), the New Orleans Pelicans (Eric Bledsoe [2010], Wenyen Gabriel [2017-18]) and the San Antonio Spurs (Keldon Johnson [2019], Trey Lyles [2015]) – opened the season with at least two Wildcats apiece.

With so many players in the NBA, it was an active offseason for the Wildcats. Several former UK players found new homes. Most notably, Wall and Cousins, the centerpieces of John Calipari's first Kentucky team in 2009-10, have been reunited in Houston. Both returned after missing last season with injuries.

Rajon Rondo (2005-06), now in his 15th season, is the most experienced Kentucky player in the league and landed with the Atlanta Hawks, his seventh different NBA team. Hagans, Tyrese Maxey (Philadelphia 76ers), Quickley and Richards have made immediate impressions with their teams as rookies.

Of the 31 Wildcats on an opening-day NBA roster, Calipari coached 30 of them. With Derrick Rose (Detroit Pistons), who played for Calipari during the 2006-07 season at Memphis, Calipari coached 31 players on 2020-21 opening-day rosters.

It's worth noting that approximately 20 more Wildcats were slated to play in the NBA G League or playing professionally overseas. Former UK video coordinator Frank Vogel and former Kentucky assistant Kenny Payne are in the league as coaches. Vogel is the head coach of the Los Angeles Lakers and Payne is an assistant with the Knicks. Other notable alumni include, 1978 national champion Dwane Casey, who returns as head coach of the Detroit Pistons, and Pat Riley continues to serve as president of the Heat.

Kentucky has enjoyed unprecedented success at putting players in the NBA under Calipari. In the 11 previous seasons of the Calipari era, 41 players have been selected in the NBA Draft, more than any other school. Included in the recent run are 31 first-round picks, three No. 1 overall selections (Anthony Davis [2012] Towns and Wall) and 21 lottery selections.

Calipari's players have entered the league NBA-ready. His players have garnered 23 All-Star selections, with Davis winning the game's MVP honor in 2017. Rose was named NBA MVP in 2011. Five of his players have been tabbed All-NBA, three have been named NBA Rookie of the Year, and 14 players from Calipari's first 10 teams at Kentucky have made the NBA All-Rookie teams.

The most recent indicator of NBA success was the 2019-20 NBA season, particularly in the NBA bubble in Orlando. Whether it was four players vying for an NBA championship in the NBA Finals, record-setting scoring performances, early 20-something-year-olds quickly becoming stars or Wildcats making game-winning plays, UK players had their fingerprints all over the NBA Playoffs.

Jamal Murray (2016) ascended to superstar status with mind-blowing scoring performance after mind-blowing scoring performance for the Denver Nuggets. According to the Elias Sports Bureau, only two other players scored more points over a three-game span in the NBA Playoffs: Jerry West (1965) and Michael Jordan (1988).

Adebayo and Herro captivated NBA fans while leading a young and exciting Miami Heat team to the NBA Finals. Adebayo emerged as one of the game's best big men and had an unforgettable block in game one of the Eastern Conference finals. Herro hit clutch shot after clutch shot during the postseason run, highlighted by a 37-point night vs. the Boston Celtics in the Eastern Conference finals.

Before the postseason began, Devin Booker (2015) nearly willed the Phoenix Suns into the playoffs by going undefeated during the regular-season restart.

And the crowning achievement belonged to the Davis, Rondo and Vogel, who won the NBA title with the Lakers. Davis hit an unforgettable game-winning 3 in the Western Conference finals and dominated in the championship series, while Rondo stifled opponents with his never-aging craftiness and ability to share the basketball. Davis became just the eighth player all-time to win an NCAA title, an NBA ring and an Olympic gold medal. It was Rondo's second NBA championship.

Before the NBA Finals had even started, Kentucky alumni had already scored more points in this NBA Playoffs run than any other school in NBA postseason history.

Using figures compiled by basketball-reference.com and spotrac.com, Calipari-coached players only (which includes Rose but not Rondo) have amassed nearly \$3 billion (\$2.96) in career NBA contracts. In the 11 seasons Calipari has been the head coach at Kentucky, his players have totaled nearly \$2.6 billion in NBA contracts.

In just the 2020-21 season alone, former UK players are slated to make more than \$295 million. Calipari-coached players only (which includes Rose but not Rondo) will make just about the same thing.

Calipari and Kentucky have had multiple players selected in the first round of the NBA Draft in 11 straight seasons, the only program since the draft went to two rounds in 1989 to accomplish such a feat. No other school or coach in the country has had a first-round pick in each of the last 11 seasons. Calipari is the only coach in the history of the sport to have four players drafted No. 1 overall (Rose – 2008, Wall – 2010, Davis – 2012, Towns – 2015).

#### Three From La Familia Named NBA All-Stars

Three Kentucky alumni in Devin Booker, Anthony Davis and Julius Randle were named to the 2021 NBA All-Star Game on March 7 in Atlanta. Davis was named to his eighth consecutive game, Booker his second and this will be Randle's first appearance of his career.

Booker was tabbed as Davis' replacement after he could not participate due to injury.

Kentucky has enjoyed unprecedented success at putting players in the NBA under John Calipari. In the 11-plus seasons of the Calipari era, 41 players have been selected in the NBA Draft, more than any other school. Included in the recent run are 31 first-round picks, three No. 1 overall selections (Davis, Karl-Anthony Towns and John Wall) and 21 lottery selections. A staggering 31 players from Kentucky were on 2020-21 NBA opening-day rosters (including two-way and inactive lists), the most of any school.

Calipari's players are not only reaching the next level, they are succeeding when they do. Since 2010, eight of players have garnered 26 All-Star selections with the latest picks. Derrick Rose (from Memphis) was named league MVP in 2011. Five of his players have been tabbed All-NBA (Rose, Wall, Davis, DeMarcus Cousins and Towns), three have been named NBA Rookie of the Year (Rose, Tyreke Evans and Towns), and 14 players from Calipari's first 10 teams at Kentucky have made the NBA All-Rookie teams.

Booker was a member of the UK team that became the first in collegiate history to begin the season 38-0 during its unprecedented run to the Final Four in 2015. In his sixth NBA season, Booker is the fourth-youngest player in NBA history to score 7,000 career points. He also scored 70 points in a game in his second season in the league.

Although this is his second NBA All-Star Game, Booker has had a consistent presence at All-Star weekend with four 3-Point Shooting Contest appearances, including winning in 2018, A Skills Challenge appearance and two games in the Rising Stars Challenge.

Booker was the SEC Sixth Man of the Year during UK's magical 2014-15 season. He averaged 10.0 points, 2.0 rebounds and 1.1 assists per game, while also sinking 58 3-pointers. He won four straight SEC Freshman of the Week honors and earned a league-high five overall awards. He was drafted 13th overall by the Suns in 2015.

Davis is in his ninth season in the NBA and second for the reigning NBA champion Los Angeles Lakers. In 2017, Davis won MVP honors on what was then his home court in New Orleans. Davis scored an All-Star Game record 52 points in addition to contributing 10 rebounds. He broke Wilt Chamberlain's previous scoring record of 42 points set in 1962.

Named the 2012 NCAA Final Four Most Outstanding Player after leading Kentucky to the 2012 national championship, Davis has already put together a long list of accolades in the NBA during his short career. Among his most noteworthy achievements, he's a four-time All-NBA First Team selection (2015, 2017, 2018 and 2020) and made the NBA All-Rookie Team in 2013. He was considered the consensus national player of the year in 2012 before being drafted No. 1 overall by the New Orleans Pelicans (formerly the New Orleans Hornets) in 2012.

Davis helped lead the Lakers to the 2020 NBA championship – his first – played in Orlando this summer. Davis averaged 27.7 points, 9.7 rebounds and 3.5 assists per game during the Lakers' playoff run.

Randle has the surprising New York Knicks off to a fast start and a seventh place showing the standings to this point. He's been the centerpiece to the resurgence for Tom Thibodeau in his first season as head coach. Earlier this season he became the fifth player in NBA history with at least 550 points, 275 rebounds, 145 assists in their first 25 games of the season, demonstrating his all-around impact and versatility.

Randle started in all 40 games for the Wildcats in 2014 en route to an NCAA championship game appearance following one of the most memorable runs in postseason history. He led the team with 15.0 points per game and 10.4 rebounds. Randle set the UK single-season freshman record in rebounds (417), double-doubles (24) and made free throws (204). His 24 double doubles also led the nation that season.

Randle was an All-America Third Team selection by the National Association of Basketball Coaches, U.S. Basketball Writers Association and the Associated Press. He was tabbed the SEC Freshman of the Year and was an All-SEC First Team selection. He was also a member of the Midwest Region NCAA All-Tournament Team and the Final Four NCAA All-Tournament Team.

#### UK Named Jan. 11 NCAA March Madness Team of the Week

Kentucky was named the NCAA March Madness Team of the Week honors on Jan. 11 after wins over Vanderbilt at home and on the road at Florida.

Against Vanderbilt, Kentucky rallied from a nine-point second-half deficit and pulled out a thrilling 77-74 win when graduate guard Davion Mintz hit a game-winning 3-pointer with 47 seconds left. That gave UK its first back-to-back victories of the season.

The Wildcats officially made it a winning streak at Florida with their most complete performance of the season. With sophomore forward Keion Brooks Jr. in the lineup for the first time this season, UK beat Florida 76-58. Brooks was sensational in his return with 12 points (6-of-8 shooting), six rebounds, and a game- and career-high four assists in fewer than 25 minutes.

The win in Gainesville, Florida, was UK's biggest margin of victory at Florida since 1998. It's also UK's first three-game winning streak at Florida since winning three straight in Gainesville from 2002 to 2004.

#### Wildcats Give Back for the Holidays

In good times and tough times alike, Kentucky's commitment to servant leadership didn't waver this holiday season.

Dating back to his time at Memphis, John Calipari has worked with local businesses to



partner and help families (usually around 10-12 families) in need for the holidays. Families are identified by local leaders and are uplifted with gifts, gift cards, food for the holidays, a new mattress and even rent checks. In a typical year, there is a reception inside with a holiday meal and Christmas carols sung by the players.

The COVID-19 pandemic forced Calipari and his team to get a little creative this year, but the event continued on.

To practice social distancing and to continue to mitigate the coronavirus, the families pulled up in their cars and the players delivered bags full of gifts and food to the families. The Christmas carols continued -- from a distance -- as the players sang from the sidewalk as families watched from the front of their cars. Players, with personal protection equipment on, delivered the gifts and food to the trunks of the vehicles.

Local businesses Kroger, Tempur-Pedic, Kentucky Branded, Oneness and Lundy's assisted with the gifts and food this year.

#### Mercer and Turner Selected to UK Athletics Hall of Fame

Kentucky basketball greats Ron Mercer (1996-97) and Wayne Turner (1996-99) are two of six former UK stars in the 2020 Hall of Fame class.

The UK Athletics Hall of Fame was started in 2005 to recognize and honor persons whose participation and achievements enriched and strengthened the University's athletics program. The charter class included 88 individuals who had previously had their jersey retired by UK.

There is a five-year waiting period after leaving UK to be eligible for inclusion into the Hall of Fame. A committee consisting of Hall of Famers, media members, campus representatives and current coaches and administrators elects new inductees each year.

This year's honorees will be inducted during a Hall of Fame Weekend at a date to be determined

Mercer was a member of the 1996 national championship team as well as the 1997 national runner-up team. He was an NCAA Consensus All-America First Team member in 1997 and a two-time NCAA Tournament All-Final Four Team selection.

After making the SEC All-Freshman Team in 1996, he was one of the top players in college basketball in 1997. In that season, he was named the NCAA Tournament West Regional Most Outstanding Player, SEC Player of the Year by both the league's coaches and the Associated Press, and the 1997 SEC Tournament MVP. He scored 725 points in his sophomore season, at the time the fifth most in a season in program history

Mercer is a member of Kentucky's 1,000-point club (1,013). He declared for the 1997 NBA Draft after his sophomore season and was drafted sixth overall by the Boston Celtics. He played eight seasons in the NBA.

Turner was a member of the 1996 and 1998 national championship teams as well as the 1997 national runner-up team. He finished his career as UK's and the NCAA's all-time games played leader with 151 games (no-w ranks second), UK's all-time steals leader with 238, and a member of UK's 1,000-point club (1,170).

During his career, Turner helped the Wildcats to two SEC regular-season championships and three SEC Tournament titles.

Turner was named to the 1997 NCAA Tournament All-West Regional Team, the 1998 NCAA Tournament All-South Region Most Outstanding Player and the 1998 SEC Tournament MVP. He was also selected for the All-SEC Third Team and the SEC All-Tournament Team in 1999. He played one season in the NBA.

#### Success Rate

The Wildcats received an NCAA award in the spring of 2020 for placing in the top 10% of all men's basketball teams in the country in the NCAA's annual Academic Progress Rate. UK scored a 994 out of a 1,000.

It's the sixth straight year the men's basketball team has received the award and the seventh time since 2009.

The APR provides a real-time look at a team's academic success by the progress of each student-athlete on scholarship. The APR measures academic eligibility, retention and graduation. The scores are a four-year composite, covering the 2015-16 through 2018-19 school years.

Every Division I sports team across the nation calculates its APR each academic year, similar to a report card. Scholarship student-athletes each semester earn one point for remaining eligible and one point for staying in school or graduating.

UK has received a perfect 1,000 mark in six of the last seven single-year APR rates. Teams scoring below 930 can face consequences intended to direct additional focus on academics. Those penalties can include practice restrictions and playing-season reductions.

The current Wildcats have also performed admirably in the classroom. This group posted a  $3.122\ \text{grade-point}$  average in the 2020 fall semester.

#### Anderson Returns for College Degree

Utilizing UK Athletics' Post-Eligibility Program, former Kentucky men's basketball star Derek Anderson has graduated from the University of Kentucky. He was a part of the December 2020 commencement.

Anderson lettered at Kentucky in 1996 and 1997. He was a part of the 1996 national championship team and a key part of the 1997 national runner-up squad, a team many thought would have repeated as national champions had Anderson not injured his knee and missed

the second half of the season.

Through the Post-Eligibility Program, UK Athletics pays for tuition and books for scholarship student-athletes who return to school after completing their eligibility. Since its inception in 1989, more than 150 Wildcats have returned to graduate through the program. Several other former players, including Nazr Mohammed, Kelenna Azubuike, Jodie Meeks, Gerald Fitch and Erik Daniels, have returned to school to complete their degree in recent seasons.

Anderson, who transferred from Ohio State scored 674 points in a season in a half at Kentucky. He averaged 9.4 points and 2.4 assists for the Wildcats during unforgettable 1995-96 season and was averaging 17.7 points, 4.1 rebounds and 3.5 assists before the season-ending knee injury.

The Louisville native made the NCAA All-Regional Team in 1996 and was an All-Southeastern Conference Second Team pick by the league's coaches and an All-SEC Third Team selection by the Associated Press that season.

Anderson was drafted 13th overall in the 1997 NBA Draft and played 11 seasons in the NBA. He won an NBA Championship with the Miami Head in 2006.

#### Game-Day Changes in Effect During COVID-19 Pandemic

After receiving guidelines from state health officials, UK Athletics has designed a distanced seating plan to host fans at Rupp Arena in the healthiest manner possible for the 2020-21 season during the COVID-19 pandemic. The plan is focused on the recommended health and safety protocols for the well-being of all student-athletes, fans and staff.

At this point, the anticipated attendance for this season at Rupp Arena is up to 15% of normal arena capacity, which includes participants, essential personnel, media and a limited number of spectators. All plans are subject to change based on evolving information as well as local, state and national public health developments.

UK Athletics has taken advice from the Commonwealth of Kentucky, UK health officials, the city of Lexington and the Centers for Disease Control and Prevention. In response, UK's plan includes a number of new measures to promote a healthy game-day experience at Rupp Arena. These measures include, but are not limited to:

- Enhanced cleaning and sanitization procedures throughout the arena prior to and during all events
- Mobile ticketing to reduce contact between staff and fans
- Requiring face coverings for all fans at all times, with the exception of when fans are
  actively eating or drinking while sitting in their seats
- Requiring fans to keep the proper physical distance
- Providing signage in common areas to assist with physical distancing
- Locating hand sanitization and washing stations located throughout the arena
- Increasing physical spacing while using elevators by reducing capacity of each elevator
- Providing concessions featuring cashless transactions
- Discouraging the bringing of bags of any sort. Only small, clear bags will be admitted

A complete list of the new game-day regulations is available at the UK Athletics Gameday website.

Fans with pre-existing health conditions, or those who are at a greater risk, should consider not attending sporting events at this time. Even with these measures in place, UK Athletics can, in no way, guarantee that fans will not be exposed to COVID-19.

The UK Ticket Office and K Fund are communicating directly with season ticket holders on the 2020-21 ticketing process. Tickets will be sold in season packages and K Fund priority rankings will determine the order for ticket assignment. Ticket holders are encouraged to regularly monitor their email for additional updates.

Available tickets will be physically distanced throughout Rupp Arena and will be primarily sold in small blocks of two, three and four seats to maximize attendance opportunities for a greater number of season ticket accounts. All seating will be reserved, and ticket holders will be required to sit in their assigned seats. UK Athletics hopes to accommodate as many ticket accounts as possible, though there is no guarantee that every season ticket holder will be able to purchase tickets due to the limited capacity.

With arena capacity limited to 15%, there will be approximately 300 tickets that students will have access to purchase on a single-game basis, for select games. Ticket allotments may vary for games that are played during holiday or semester breaks. A single-game lottery process will be implemented to provide opportunities for as many students as possible to attend games. Games will be grouped into multiple lotteries throughout the season, and there will be a random draw for each game to determine the students that will receive tickets through their My UK Athletics Student Account.

#### **Rupp Arena Renovations Continue**

Originally announced when UK agreed to a new lease in December 2016 and formalized the agreement last year, upper-level chair-back seating and new club areas were installed to Rupp Arena last season with construction ongoing for club areas.

Two clubs for season ticket holders are on schedule to open for this season with a third scheduled to open in 2021-22. Fans in these new clubs will be able to enjoy first-class amenities before, during and after games. These new clubs are crucial to providing the funds necessary for both the new lease agreement and the ongoing renovation of Rupp Arena.

Club membership does not include a ticketed seat and club members may have seats throughout Rupp Arena. Season ticket holders may purchase club memberships to accompany



their season ticket package. Club membership pricing and amenities will be announced as soon as details are finalized, and sales will begin shortly thereafter. Memberships will initially be offered to season ticket holders based on K Fund priority ranking.

This latest phase of Rupp renovations comes on the heels of the addition of a new center-hung scoreboard, ribbon boards, new sound system and lighting that have created a more dynamic game experience in Rupp.

The chair-back seating that was installed last season was undertaken in response to years of feedback from fans asking for more comfortable seating in the upper level. The seating was installed in sections 211-217 and 228-234.

After the seat renovations, Rupp Arena now seats 20,500.

#### **Givens Joins UK Sports Network**

Heralded as one of the greatest players in program history, Jack "Goose" Givens has joined the UK Sports Network.

Givens, who scored 41 points in the 1978 national championship game before embarking on a career in professional basketball as both a player and broadcaster, will co-host the Don Franklin Auto Countdown to Tipoff pregame radio show alongside Dave Baker, who returns for his 34th season with the UK Sports Network. Baker previously co-hosted the show with another UK Hall of Famer, Rex Chapman, who will now work with JMI Sports on new media content.

Givens will also provide analysis on television for the UK Sports Network as a featured guest on BBN Gameday and BBN Tonight.

The Don Franklin Auto Countdown to Tipoff pregame show airs 90 minutes prior to all Kentucky men's basketball games on UK Sports Network affiliates and is also available through the UK Athletics app. A stream of the show is also available on UKathletics.com and on the Kentucky Basketball Facebook page, where fans can ask questions and interact with Baker and Givens.

Once the ball tips, Big Blue Nation will again be guided through game action by The Voice of the Wildcats, Tom Leach, and UK Hall of Famer Mike Pratt. The 2020-21 season marks the 19th season together for the duo, who also host the Ruoff Mortgage Wildcat Wrap Up postgame show, where they are joined each game by a UK basketball player and head coach John Calipari.



# **KENTUCKY BY THE NUMBERS**

Date	Opponent	Result	Points	Rebounds	Assists	Steals	Blocks
N. 25	MOREHEAD STATE <sup>1</sup>	W, 81-45	Boston Jr 15^	Boston Jr 7 <sup>^</sup>	Two tied - 4^	Clarke - 3^	Three tied - 2^
N. 29	RICHMOND <sup>1</sup>	L, 76-64	Boston Jr 20^	Jackson - 14 <sup>^</sup>	Two tied - 2	Four tied - 1	Jackson - 2 <sup>^</sup>
D. 1	vs. Kansas²	L, 65-62	Two tied - 12	Jackson - 12	Two tied - 2	Two tied - 2	Jackson - 8 <sup>^</sup>
D. 6	vs. Georgia Tech <sup>3</sup>	L, 79-62	Clarke - 22^	Jackson - 12 <sup>^</sup>	Mintz - 6^	Four tied - 1	Jackson - 1
D. 12	NOTRE DAME	L, 64-63	Sarr - 22^	Sarr - 7	Mintz - 4^	Boston Jr 3 <sup>^</sup>	Sarr - 3 <sup>^</sup>
D. 19	vs. North Carolina⁴	L, 75-63	Mintz - 17^	Mintz - 8	Askew - 3	Ware - 2^	Four tied - 1
D. 26	at Louisville	L, 62-59	Mintz - 19	Three tied - 7	Askew - 3	Three tied - 2^	Jackson - 3 <sup>^</sup>
J. 2	at Mississippi State*	W, 78-73 <sup>20T</sup>	Allen - 23^	Ware - 13^	Askew - 7 <sup>^</sup>	Jackson - 3 <sup>^</sup>	Jackson - 4 <sup>^</sup>
J. 5	VANDERBILT*	W, 77-74	Sarr - 24^	Sarr - 7	Askew - 3	Askew - 3 <sup>^</sup>	Three tied - 2 <sup>^</sup>
J. 9	at Florida*	W, 76-58	Two tied - 13	Two tied - 6	Two tied - 4	Boston Jr 4 <sup>^</sup>	Jackson - 4 <sup>^</sup>
J. 12	ALABAMA*	L, 85-65	Jackson - 14	Three tied - 6 <sup>^</sup>	Two tied - 2	Jackson - 2	Jackson 7 <sup>^</sup>
J. 16	at Auburn*	L, 66-59	Mintz - 11	Two tied - 6 <sup>^</sup>	Askew - 3	Boston Jr 3 <sup>^</sup>	Two tied - 2 <sup>^</sup>
J. 20	at Georgia*	L, 63-62	Boston Jr 18^	Sarr - 13 <sup>^</sup>	Askew - 4	Askew - 2	Jackson - 4 <sup>^</sup>
J. 23	LSU*	W, 82-69	Boston Jr 18	Jackson - 15 <sup>^</sup>	Askew - 4 <sup>^</sup>	Three tied - 1	Brooks Jr 2 <sup>^</sup>
J. 26	at Alabama*	L, 70-59	Three tied - 12	Boston Jr 6	Mintz - 4	Two tied - 2^	Jackson - 2 <sup>^</sup>
F. 3	at Missouri*	L, 75-70	Mintz - 18	Two tied - 10	Askew - 4	Jackson - 3 <sup>^</sup>	Jackson - 4 <sup>^</sup>
F. 6	TENNESSEE*	L, 82-71	Brooks Jr 23	Brooks Jr 11 <sup>^</sup>	Askew - 4	Askew - 2 <sup>^</sup>	Four tied - 1
F. 9	ARKANSAS*	L, 81-80	Boston Jr 17 <sup>^</sup>	Sarr - 10^	Askew - 6 <sup>^</sup>	Mintz - 1	Jackson - 2 <sup>^</sup>
F. 13	AUBURN*	W, 82-80	Jackson - 18	Jackson - 11 <sup>^</sup>	Two tied - 4	Boston Jr 4 <sup>^</sup>	Sarr - 4 <sup>^</sup>
F. 17	at Vanderbilt*	W, 87-78	Mintz - 18	Two tied - 9	Brooks Jr 5^	Two tied - 3^	Two tied - 4^
F. 20	at Tennessee*	W, 70-55	Jackson - 16	Brooks Jr 14 <sup>^</sup>	Askew - 4	Boston Jr 3 <sup>^</sup>	Jackson - 2
F. 27	FLORIDA*	L, 71-67	Mintz - 21 <sup>^</sup>	Jackson - 5	Askew - 3	Mintz - 3^	Jackson - 3 <sup>^</sup>
M. 2	at Ole Miss*						
M. 6	SOUTH CAROLINA*						

	Times Led	Times Led	Times Led	Times Led	Times Led
All home games in <b>BOLD CAPS</b>					
*SEC game, ^game high	Mintz - 9	Jackson - 11	Askew - 16	Boston Jr 9	Jackson - 17
1 - Bluegrass Showcase (Rupp Arena   Lexington, Ky.)	Boston Jr 7	Brooks Jr 5	Mintz - 5	Mintz - 7	Sarr - 7
2 - Champions Classic (TBD)	Jackson - 3	Sarr - 4	Brooks Jr 3	Askew - 6	Brooks Jr 4
3 - Holiday Hoopsgiving (State Farm Arena   Atlanta)	Sarr - 3	Boston Jr 3	Clarke - 2	Jackson - 5	Ware - 2
4 - CBS Sports Classic (Rocket Mortgage FieldHouse   Cleve-	Allen - 2	Mintz - 2	Boston Jr 1	Allen - 2 Clarke - 2	Boston Jr 1 Askew - 1
land, Ohio)	Brooks Jr 1	Toppin - 2	Sarr - 1	Fletcher - 2	Mintz - 1
Clarke - 1 Ware - 2		Sarr - 1	Toppin - 1		
		Allen - 1		Ware- 1	

A look at tl	ne statistic	s of each tean	n throughout	the John Ca	alipari era th	rough 22 gar	nes					
Year	FG%	Opp. FG%	3-Pt. FG%	FT%	RPG	Assists	TOs.	Blocks	Steals	Points	PPG	Recor
2020-21	.415	.409	.326	.742	38.5	262	320	137	140	1,534	69.7	8-14
2019-20	.459	.386	.319	.783	37.9	313	281	110	113	1,655	75.2	17-5
2018-19	.477	.405	.355	.753	39.2	313	291	112	151	1,739	79.0	19-3
2017-18	.476	.406	.350	.692	39.1	305	307	118	131	1,707	77.6	17-5
2016-17	.491	.424	.358	.691	40.8	384	261	133	139	2,008	91.3	18-4
2015-16	.472	.404	.320	.673	39.2	302	272	126	139	1,719	78.1	16-6
2014-15	.461	.329	.358	.690	38.5	336	240	160	163	1,625	73.9	22-0
2013-14	.476	.398	.327	.678	41.7	268	270	152	102	1,759	80.0	17-5
2012-13	.490	.376	.366	.645	39.4	326	294	172	143	1,677	76.2	16-6
2011-12	.483	.364	.375	.705	40.1	292	277	204	149	1,721	78.2	21-1
2010-11	.459	.383	.404	.703	39.1	287	250	146	130	1,696	77.1	16-6
2009-10	.491	.384	.390	.685	41.9	355	336	157	162	1,812	82.4	21-1



# **MISCELLANEOUS STATS**

		Game l	.eaders							Game	s With .			
No.	Name	Points	Rebounds	Blocks	Assists	Steals	10+ Pts	20+ Pts	10+ Rebs	3+ Assts	3+ Blks	3+ Stls	3+ 3s	Double-Double
0	Jacob Toppin*	- (0)	2 (2)	1 (4)	- (2)	- (0)	4 (9)	- (0)	- (0)	- (1)	- (0)	- (0)	- (1)	- (0)
2	Devin Askew	-	-	1 (1)	16 (16)	6 (6)	7 (7)	-	-	16 (16)	-	2 (2)	-	-
3	Brandon Boston Jr.	7 (7)	3 (3)	1(1)	1(1)	9 (9)	16 (16)	1(1)	1 (1)	3 (3)	-	6 (6)	3 (3)	1 (1)
5	Terrence Clarke	1 (1)	-	-	2 (2)	2 (2)	4 (4)	1 (1)	-	3 (3)	-	1 (1)	1 (1)	-
10	Davion Mintz*	9 (10)	2 (4)	1 (7)	5 (26)	7 (24)	14 (38)	1 (2)	- (0)	9 (49)	- (0)	1 (4)	6 (11)	- (0)
11	Dontaie Allen	2 (2)	1 (1)	-	-	2 (2)	3 (3)	1 (1)	-	-	-	-	2 (2)	-
12	Keion Brooks Jr.	1 (1)	5 (7)	4 (6)	3 (3)	- (2)	9 (14)	1 (1)	2 (2)	3 (3)	1 (1)	- (0)	- (0)	2 (2)
13	Riley Welch*	- (0)	- (0)	- (0)	- (1)	- (0)	- (0)	- (0)	- (0)	- (2)	- (0)	- (0)	- (0)	- (0)
14	Brennan Canada	- (0)	- (0)	- (0)	- (0)	- (0)	- (0)	- (0)	- (0)	- (0)	- (0)	- (0)	- (0)	- (0)
20	Zan Payne	-	-	-	-	-	-	-	-	-	-	-	-	-
21	Cam'Ron Fletcher	-	-	-	-	2 (2)	-	-	-	1 (1)	-	-	-	-
23	Isaiah Jackson	3 (3)	11 (11)	17 (17)	-	5 (5)	6 (6)	-	6 (6)	1 (1)	8 (8)	2 (2)	-	1 (1)
25	Kareem Watkins	-	-	-	-	-	-	-	-	-	-	-	-	-
20	Olivier Sarr*	3 (12)	4 (33)	7 (46)	1 (3)	1 (9)	11 (38)	2 (7)	4 (18)	2 (7)	3 (8)	- (1)	1 (1)	3 (14)
55	Lance Ware	-	2 (2)	2 (2)	-	1 (1)	-	-	2 (2)	-	1 (1)	-	-	-

Career total in (parentheses); \*includes pre-UK career

		Starti	ng Lin	eups		
Guard Askew Askew Askew Mintz Askew Askew Welch	Guard Mintz Boston Jr. Mintz Mintz Boston Jr. Boston Jr. Mintz Mintz	G/F Boston Jr. Clarke Boston Jr. Boston Jr. Clarke Clarke Allen Boston Jr.	Forward Jackson Jackson Brooks Ware Jackson Fletcher Ware Jackson	Forward Sarr Sarr Sarr Sarr Sarr Sarr Sarr S	Games 9 3 2 2 1 1	W-L 4-5 1-2 1-2 2-0 0-2 0-1 0-1
Starter Sarr Boston Jr. Askew Mintz Jackson Clarke Ware Brooks Jr. Fletcher Allen Welch		Games Starte 22 21 19 18 15 6 3 3 1	ed	Wins 8 8 7 5 1 2 1 0 0	Losses 14 13 11 11 10 5 1 2 1 1 1	

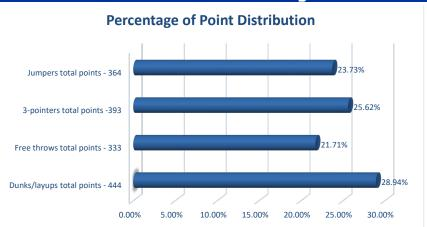
Welch 1		0	1	
Streaks		Win-	Loss M	argins
Overall	Lost 1	Margin	Games Won	Games Lost
Unranked AP teams anywhere	Lost 1			
Ranked AP teams anywhere	Won 1	1		3
Home	Lost 1			
Home AP ranked teams	Lost 1	2	1	
Home AP unranked teams	Lost 1			
Home SEC	Lost 1	3	1	2
Home nonconference	Lost 2			
Home AP ranked SEC	Lost 1	4	1	1
Home AP unranked SEC	Lost 1	_		
Home AP ranked nonconference	Won 2	5	1	1
Home AP unranked nonconference	Lost 2			
Road	Won 2	6		
Road AP ranked teams	Won 1	_		4
Road AP unranked teams	Won 1	7		1
Road SEC	Won 2	- 8		
Road nonconference	Lost 1	8		
Road AP ranked SEC	Won 1	- 9		
Road AP unranked SEC	Won 1	9		
Road AP ranked nonconference	Won 2	10		
Road AP unranked nonconference	Lost 1	10		
Neutral	Lost 5	11		2
Neutral AP ranked teams	Lost 3	11		2
Neutral AP unranked teams	Lost 2	12		2
Neutral SEC	Lost 2	12		2
Neutral nonconference	Lost 5	13	1	
Neutral AP ranked SEC	Lost 2	13	-	
Neutral AP unranked SEC	Won 12	14		
Neutral AP ranked nonconference	Lost 3	14		
Neutral AP unranked nonconference	Lost 2	15	1	
			-	
Active Consecutive Made Starts		_ 16		
Olivier Sarr	27	-		
Davion Mintz	18	_ 17		1
Brandon Boston Jr.	9	-		
Isaiah Jackson	7	_ 18	1	
Riley Welch	1	19		
Active Consecutive Made Free Throws		19		
Olivier Sarr	11	20		1
Davion Mintz	10			
Brandon Boston Jr.	6	21		
Keion Brooks Jr.	2			
Devin Askew	1	22		
Isaiah Jackson	1			
Jacob Toppin	1	23		
Active Consecutive Games with a 3-Pointer		24		
Davion Mintz	5	_ 24		
Brandon Boston Jr.	1	25+	1	
Jacob Toppin	1	_ 231	•	
Jucob Toppiii	-	-1		

Dunk Tracker						
Player	Dunks in 2020-21	<b>Dunks in Career</b>				
Olivier Sarr	14	64				
Jacob Toppin	7	21				
Isaiah Jackson	20	20				
Keion Brooks Jr.	11	20				
Davion Mintz	5	12				
Brandon Boston Jr.	10	10				
Lance Ware	2	2				
Dontaie Allen	1	1				
Terrence Clarke	1	1				

	Kentu	cky's F
KENTUCKY RECORD	ALL	SEC
Leading at halftime:	5-6	4-3
Tied at the half:	0-0	0-0
Trailing at halftime:	3-8	3-5
Shoot 50% or better:	2-0	1-0
Shoot less than 50%:	6-14	6-8
Shoot higher % than opp.:	7-4	6-3
Shoot lower % than opp.:	1-10	1-5
Opp. shoot worse than 50%:	8-12	7-7
Opp. shoot 50% or higher:	0-2	0-1
Score less than 60 points:	0-3	0-2
Score 60-69 points:	0-8	0-3
Score 70-79 points:	4-2	4-2
Score 80-89 points:	4-1	3-1
Score 90-99 points:	0-0	0-0
Score 100+ points:	0-0	0-0
Opp. score less than 60 pts.:	3-0	2-0
Opp. score 60-69 pts.:	1-5	1-2
Opp. score 70-79 pts.:	3-6	3-3
Opp. score 80-89 points:	1-3	1-3
Opp. score 90-99 points:	0-0	0-0
Opp. score 100+ points:	0-0	0-0
Outrebounded opponent:	6-8	5-4
Outrebounded by opponent:	2-5	2-3
Equal number of rebounds:	0-1	0-1
Fewer turnovers than opp.:	3-3	2-1
Same turnovers as opp.:	0-0	0-0
More turnovers than opp.:	5-11	5-7
Make 8 or more 3-pointers:	3-3	3-2
Make 7 or fewer 3-pointers:	5-11	4-6
Games decided by 5 or fewer:	4-7	4-4
Overtime games:	1-0	1-0

cord When		
KENTUCKY RECORD	ALL	SEC
On CBS:	2-3	2-1
On TBS:	0-0	0-0
On ESPN/ESPN2/ESPNU:	2-10	2-6
On FOX:	0-0	0-0
On SEC Network/(+):	4-1	3-1
vs. SEC at home:	3-4	3-4
vs. SEC on road:	4-4	4-4
Games vs. AP ranked opp.:	1-5	1-3
Games following a loss:	3-10	3-5
Games following a win:	4-4	4-3
More points in the paint:	4-4	3-2
Fewer/Same points in the paint:	4-10	4-6
More bench points than opp.:	8-8	7-6
Fewer or same bench pts.:	0-6	0-2
More 2nd-chance points:	4-11	3-7
Fewer or same 2nd-chance pts.:	4-3	4-1
More or same points off TOs:	5-3	4-3
Fewer points off TOs:	3-11	3-5
On Monday:	0-0	0-0
On Tuesday:	1-4	1-3
On Wednesday	2-2	1-2
On Thursday:	0-0	0-0
On Friday:	0-0	0-0
On Saturday:	5-6	5-3
On Sunday:	0-2	0-0
In November	1-1	0-0
In December	0-5	0-0
In January	4-4	4-4
In February	3-4	3-4
In March	0-0	0-0
In April	0-0	0-0

#### How the Cats are Scoring



Fast	Facts
Shooting Percentage	.415
Avg. Assists Per Game	11.9
Points Off Turnovers	13.3
Second-Chance Points	11.6
Points in the Paint	28.1
Fast Break Points	11.4
Bench Points	21.6
Points Per Possession	98.8
Avg. Time of Possession	17.2

Fire	st Points of	the Go	ame	
Player	Dunk/Layup	Jumper	3PT	FT
Allen	1			
Askew		4		
Boston	1		1	
Clarke	1	1		
Jackson	3	1		1
Mintz	1			
Sarr	1	4	1	1



# THE LAST TIME UK ...

#### **INDIVIDUALS**

#### **SCORING**

- Scored 25 points: Immanuel Quickley (30) at Texas A&M, 2/25/20
- Scored 30 points: Immanuel Quickley (30) at Texas A&M. 2/25/20
- Scored 35 Points: De'Aaron Fox (39) vs. UCLA, 3/24/17 Scored 40 points: Malik Monk (47) vs. North Carolina,
- Scored 45 points: Malik Monk (47) vs. North Carolina,
- Scored 50 points: Jodie Meeks (54) at Tennessee, 1/13/09 Scored 55 points: Never
- Two players had 20 points: Nick Richards (27) and Immanuel Quickley (21) vs. Mississippi State, 2/4/20
- Three players had 20 points: DeMarcus Cousins (27), John Wall (21), Patrick Patterson (20) vs. Sam Houston State, 11/19/09
- Two players had 30 points: Patrick Patterson (33) and Jodie Meeks (32) vs. Tennessee State, 12/22/08
- Scored 20 points in two straight games: Immanuel Quickley (3) 2/18/20 - 2/25/20
- Scored 20 points in three straight games: Immanuel Quickley (3) 2/18/20 - 2/25/20
- Scored 20 points in four straight games: PJ Washington (4) 2/5/19 - 2/16/19
- Scored 20 points in five straight games: Jamal Murray (12) 2/2/16 - 3/12/16
- Scored 20 points in six straight games: Jamal Murray (12) 2/2/16 - 3/12/16
- Scored 20 points in seven straight games: Jamal Murray (12) 2/2/16 - 3/12/16
- Scored 20 points in eight straight games: Jamal Murray (12)
- 2/2/16 3/12/16 Scored 20 points in nine straight games: Jamal Murray (12)
- 2/2/16 3/12/16 Scored 20 points in 10 straight games: Jamal Murray (12)
- 2/2/16 3/12/16 Scored 20 points in 11 straight games: Jamal Murray (12)
- 2/2/16 3/12/16 Scored 20 points in 12 straight games: Jamal Murray (12)
- 2/2/16 3/12/16
- Scored 20 points in 15 straight games: Dan Issel (18) 12/1/69 Scored 25 points in two straight games: Immanuel Quickley
- (2) 2/22/20-2/25/20
- Scored 25 points in three straight games: Tayshaun Prince (3) 3/11/01-3/17/01
- Scored 30 points in two straight games: Jodie Meeks vs. Appalachian State (46) 12/20/08; vs. Tennessee State (32) 12/22/08
- Scored 30 points in three straight games: Dan Issel (6) 2/14/70 - 3/2/70
- Scored in double figures in 10 straight games: Immanuel Quickley (20) 12/28/19-3/7/20
- Scored in double figures in 15 straight games: Immanuel Quickley (20) 12/28/19-3/7/20
- Scored in double figures in 20 straight games: Immanuel Quickley (20) 12/28/19-3/7/20
- Scored in double figures in 25 straight games: Malik Monk (30) 11/11/16-2/28/17 Scored in double figures in 30 straight games: Malik Monk
- (30) 11/11/16-2/28/17 Scored in double figures in 33 straight games: Jamal Murray
- (34) 11/17/15 3/19/16 Scored in double figures in 34 straight games: Jamal Murray
- (34) 11/17/15 3/19/16 Scored in double figures in 35 straight games: Kenny Walker
- (36) 11/14/85 3/22/86 Five players scored in double figures: Davion Mintz (18),
- Jacob Toppin (16), Isaiah Jackson (15), Brandon Boston Jr. (12), Olivier Sarr (10) at Vanderbilt, 2/17/21 Six players scored in double figures: Nick Richards (21), Im-
- manuel Quickley (16), Nate Sestina (12), Keion Brooks Jr. (11), Ashton Hagans (11), Kahlil Whitney (11) vs. Eastern Kentucky, 11/8/19
- Seven players scored in double figures: Randolph Morris (17), Kelenna Azubuike (15), Patrick Sparks (14), Chuck Hayes (12), Rajon Rondo (11), Ravi Moss (10) and Ramel Bradley (10) vs. Mississippi State 2/19/05,
- Four players with 15 or more points: Kevin Knox (22), Quade Green (18), Shai Gilgeous-Alexander (17), Wenyen Gabriel (15) vs. Ole Miss, 2/28/18

#### **DOUBLE-DOUBLES**

Double-double: Keion Brooks Jr. (10 points, 14 rebounds) at Tennessee, 2/20/21

- Triple-double: Isaiah Briscoe (19 points, 11 rebounds, 10 assists) at Ole Miss, 12/29/16
- 20-10 (rebs) game: Keion Brooks Jr. (23 points, 11 rebounds) vs. Tennessee, 2/6/21
- 20-10 (assts) game: De'Aaron Fox (24 points, 10 assists) vs. North Carolina, 12/17/16
- 20-15 game: Nick Richards (25 points, 15 rebounds) vs. Fort Wayne, 11/22/17 30-10 game: Tayshaun Prince (33 points, 11 rebounds) vs.
- Tennessee State, 12/22/98
- Back-to-back 20-10 games: PJ Washington (20 p, 13 r) vs. Kansas, 1/26/19; (26 p, 12 r) at Vanderbilt, 1/29/19
- Three straight 20-10 games: Julius Randle (3) 11/8/13 -11/12/13
- Double-double in points and rebs.: Keion Brooks Jr. (10 points, 14 rebounds) at Tennessee, 2/20/21
- Double-double in points and assists: Ashton Hagans (11 points, 11 assists) vs. Fairleigh Dickinson, 12/7/19
- Double-double in points and blocks: Never Double-double in points and steals: Never
- Double-double in two consecutive games: Nick Richards (25 p, 14 r) at Texas Tech, 1/25/20; (15 p, 11 r) vs. Vanderbilt, 1/29/20
- Double-double in three consecutive games: PJ Washington (20 p, 13 r) vs. Kansas, 1/26/19; (26 p, 12 r) at Vanderbilt, 1/29/19; (15 p, 12 r) at Florida, 2/2/19
- Double-double in four consecutive games: Julius Randle (19 p, 15 r) vs. Kansas State, 3/21/14; (13 p, 10 r), vs. Wichita State, 3/23/14; (15 p, 12 r), vs. Louisville, 3/28/14; (16 p, 11 r), vs. Michigan, 3/30/14
- Double-double in five consecutive games: Julius Randle (14 p, 10 r) at Arkansas, (2/27/14); (10 p, 15 r) at South Carolina (3/1/14); (12 p, 11 r) vs. Alabama, (3/4/14); (16 p, 10 r) at Florida, (3/8/14); (17 p, 16 r) vs. LSU, (3/14/14); (12 p, 11 r) vs. Georgia, (3/15/14)
- Double-double in six consecutive games: Julius Randle (14 p, 10 r) at Arkansas, (2/27/14); (10 p, 15 r) at South Carolina (3/1/14); (12 p, 11 r) vs. Alabama, (3/4/14); (16 p, 10 r) at Florida, (3/8/14); (17 p, 16 r) vs. LSU, (3/14/14); (12 p, 11 r) vs. Georgia, (3/15/14)
- Double-double in seven consecutive games: Julius Randle (7) 11/18/13-11/27/13
- Double-double in 10 consecutive games: Jim Andrews, 1972-73 season
- Two players record double-doubles: Brandon Boston Jr. (20 points, 10 rebounds), Olivier Sarr (17 points, 11 rebounds) vs. Richmond, 11/29/20
- Three players record double-doubles: PJ Washington (20 points, 13 rebounds), Reid Travis (18 points, 12 rebounds), Keldon Johnson (15 points, 10 rebounds) vs. Kansas,
- Four players record double-doubles: Jack Givens (30 pts, 13 rebs), Kyle Macy (16 pts, 10 assts), Mike Phillips (22 pts, 18 rebs), Rick Robey (23 pts, 13 rebs) vs. Southern Methodist, 11/26/77
- Five players record double-doubles: Never

#### FIELD GOALS

- Made 12 FG in a game: EJ Montgomery (12) vs. Fairleigh Dickinson, 12/7/18
- Made 15 FG in a game: Malik Monk (18) vs. North Carolina, 12/17/16
- Made 16 FG in a game: Malik Monk (18) vs. North Carolina, 12/17/16
- Made 17 FG in a game: Malik Monk (18) vs. North Carolina, 12/17/16
- Made 18 FG in a game: Malik Monk (18) vs. North Carolina, 12/17/16
- Made 19 FG in a game: Dan Issel (19) vs. Alabama, 2/23/70 Made 20 FG in a game: Dan Issel (23) vs. Ole Miss, 2/7/70
- Made 21 FG in a game: Dan Issel (23) vs. Ole Miss, 2/7/70 Made 22 FG in a game: Dan Issel (23) vs. Ole Miss, 2/7/70
- Made 23 FG in a game: Dan Issel (23) vs. Ole Miss, 2/7/70 Made 24 FG in a game: Never
- Attempted 17 FG in a game: Brandon Boston Jr. (17) vs. LSU, 1/23//21
- Attempted 18 FG in a game: Brandon Boston Jr. (20) vs. Richmond, 11/29/20
- Attempted 19 FG in a game: Brandon Boston Jr. (20) vs. Richmond, 11/29/20
- Attempted 20 FG in a game: Brandon Boston Jr. (20) vs. Richmond, 11/29/20
- Attempted 25 FG in a game: Malik Monk (28) vs. North Carolina, 12/17/16

#### **3-POINTERS**

Made 5 3-pointers in a game: Davion Mintz (5) at Tennessee, 2/20/21

- Made 6 3-pointers in a game: Dontaie Allen (7) at Mississippi State, 1/2/21
- Made 7 3-pointers in a game: Dontaie Allen (7) at Mississippi State, 1/2/21
- Made 8 3-pointers in a game: Immanuel Quickley (8) at Texas A&M, 2/25/20
- Made 9 3-pointers in a game: Jodie Meeks (10) at Tennessee, 1/13/09
- Made 10 3-pointers in a game: Jodie Meeks (10) at Tennessee, 1/13/09
- Made 11 3-pointers in a game: Never
- Attempted 10 3-pointers in a game: Dontaie Allen (11) at Mississippi State, 1/2/21
- Attempted 15 3-pointers in a game: Jodie Meeks (15) at Tennessee, 1/13/09
- Attempted 16 3-pointers in a game: Derrick Miller (16) vs. LSU 2/15/90
- Attempted 17 3-pointers in a game: Derrick Miller (19) vs. Kansas 12/6/89
- Attempted 18 3-pointers in a game: Derrick Miller (19) vs. Kansas 12/6/89
- Attempted 19 3-pointers in a game: Derrick Miller (19) vs. Kansas 12/6/89
- Attempted 20 3-pointers in a game: Never
- Made a 3-pointer in 10 straight games: Immanuel Quickley (11), 2/1/20-3/7/20
- Made a 3-pointer in 15 straight games: Jamal Murray (36). 11/13/15 - 3/19/16, Derek Willis (17), 1/12/16 - 3/17/16 Made a 3-pointer in 20 straight games: Jamal Murray (36),
- 11/13/15 3/19/16 Made a 3-pointer in 30 straight games: Jamal Murray (36), 11/13/15 - 3/19/16
- Made two 3-pointers in 10 straight games: Kevin Knox (11), 2/10/16 - 3/11/18
- Made three 3-pointers in 10 straight games: Gerald Fitch (20)
- 1/14/03 3/23/03 Made three 3-pointers in 15 straight games: Gerald Fitch (20)
- 1/14/03 3/23/03 Made three 3-pointers in 20 straight games: Gerald Fitch (20) 1/14/03 - 3/23/03
- Made three 3-pointers in 25 straight games: Keith Bogans (29) 3/14/02 - 2/26/03

#### FREE THROWS

- Made 8 FT in a game: Isaiah Jackson (8) at Tennessee, 2/20/21 Made 9 FT in a game: Olivier Sarr (14) vs. Vanderbilt, 1/5/21 Made 10 FT in a game: Olivier Sarr (14) vs. Vanderbilt, 1/5/21 Made 11 FT in a game: Olivier Sarr (14) vs. Vanderbilt, 1/5/21 Made 12 FT in a game: Olivier Sarr (14) vs. Vanderbilt, 1/5/21 Made 13 FT in a game: Olivier Sarr (14) vs. Vanderbilt, 1/5/21 Made 14 FT in a game:Olivier Sarr (14) vs. Vanderbilt, 1/5/21 Made 15 FT in a game: Rodrick Rhodes (16) vs. Ole Miss,
- 1/18/95 Made 16 FT in a game: Rodrick Rhodes (16) vs. Ole Miss, 1/18/95
- Made 17 FT in a game: Dwight Anderson (18) vs. Mississippi State, 2/12/79
- Made 18 FT in a game: Dwight Anderson (18) vs. Mississippi State, 2/12/79
- Made 18 FT in a game: Never
- Attempted 10 FT in a game: Isaiah Jackson (11) vs. Auburn,
- Attempted 15 FT in a game: Olivier Sarr (17) vs. Vanderbilt,
- Attempted 20 FT in a game: PJ Washington (20) vs. Kansas State, 3/22/18
- Attempted 25 FT in a game: Never
- Made 20 Straight FT: Immanuel Quickley (20), 2/22/20-3/3/20 Made 30 Straight FT: Tyler Herro (38), 2/16/19 - 3/29/19

#### **REBOUNDS**

- 15 Rebs: Isaiah Jackson (15) vs. LSU, 1/23/21
- 16 Rebs: Keldon Johnson (17) vs. Auburn, 2/23/19
- 17 Rebs: Keldon Johnson (17) vs. Auburn, 2/23/19
- 18 Rebs: PJ Washington (18) vs. VMI, 11/18/18
- 19 Rebs: Nick Richards (19) vs. Southern Illinois, 11/9/18
- 20 Rebs: Jared Prickett (20) vs. Arkansas, 2/9/94
- 25 Rebs: Mike Phillips (28) vs. Tennessee,k 1/10/76
- 30 Rebs: Cotton Nash (30) vs. Ole Miss, 2/8/64
- 34 Rebs: Bob Burrow (34) vs. Temple, 12/10/55
- 35 Rebs: Never 10+ Rebs in three consecutive games: Isaiah Jackson (3),
- 11/29/20 12/6/20 10+ Rebs in four consecutive games: Julius Randle (4),
- 3/21/14 3/30/14 10+ Rebs in five consecutive games: Julius Randle (10), 2/12/14 - 3/15/14
- 10+ Rebs in six consecutive games: Julius Randle (10),



# THE LAST TIME UK ...

2/12/14 - 3/15/14

10+ Rebs in seven consecutive games: Julius Randle (10), 2/12/14 - 3/15/14

10+ rebs in eight consecutive games: Julius Randle (10), 2/12/14 - 3/15/14

**10+ rebs in nine consecutive games:** Julius Randle (10), 2/12/14 - 3/15/14

**10+ rebs in 10 consecutive games:** Julius Randle (10), 2/12/14 - 3/15/14

Two players had 10 rebounds: Isaiah Jackson (10), Lance Ware (10) at Missouri, 2/3/21

Three players had 10 rebounds: Isaiah Jackson (14), Olivier Sarr (11), Brandon Boston Jr. vs. Richmond. 11/29/20

#### **ASSISTS**

6 assists: Devin Askew (6) vs. Arkansas, 2/9/21
7 assists: Devin Askew (7) at Mississippi State, 1/2/21
8 assists: Ashton Hagans (8) at Vanderbilt, 2/11/20
9 assists: Ashton Hagans (9) vs. Georgia, 1/21/20
10 assists: Ashton Hagans (11) vs. Fairleigh Dickinson, 12/7/19
11 assists: Ashton Hagans (11) vs. Fairleigh Dickinson, 12/7/19
12 assists: Ashton Hagans (12) vs. UAB, 11/29/19
13 assists: Tyler Ulis (14) vs. LSU, 3/5/16

**14** assists: Tyler Ulis (14) vs. LSU, 3/5/16 **15** assists: John Wall (16) vs. Hartford, 12/29/09 **16** assists: John Wall (16) vs. Hartford, 12/29/09

16 assists: John Wall (16) vs. Hartford, 12/29/09 17 assists: Never 5+ assists in four consecutive games: Ashton Hagans (17),

11/18/19 - 1/29/20 8+ assists in two consecutive games: Ashton Hagans (3), 12/18/19 - 12/28/19

#### **BLOCKS**

4 blocks: Olivier Sarr (4), Keion Brooks Jr. (4) at Vanderbilt, 2/17/21

5 blocks: Isaiah Jackson (7) vs. Alabama, 1/12/21 6 blocks: Isaiah Jackson (7) vs. Alabama, 1/12/21 7 blocks: Isaiah Jackson (7) vs. Alabama, 1/12/21

8 blocks: Isaiah Jackson (8) vs. Kansas, 12/1/20 9 blocks: Willie Cauley-Stein (9) vs. Boise State, 12.

9 blocks: Willie Cauley-Stein (9) vs. Boise State, 12/10/13 10 blocks: Nerlens Noel (12) at Ole Miss, 1/29/13 11 blocks: Nerlens Noel (12) at Ole Miss, 1/29/13

**12 blocks:** Nerlens Noel (12) at Ole Miss, 1/29/13 **12 blocks:** Nerlens Noel (12) at Ole Miss, 1/29/13

13 blocks: Never

#### **STEALS**

4 steals: Brandon Boston Jr. (4) vs. Auburn, 2/13/21 5 steals: Ashton Hagans (5) vs. Texas A&M, 1/8/19 6 steals: Ashton Hagans (8) vs. North Carolina, 12/22/18 7 steals: Ashton Hagans (8) vs. North Carolina, 12/22/18 8 steals: Ashton Hagans (8) vs. North Carolina, 12/22/18 9 steals: Never

**3+ steals in five consecutive games:** Ashton Hagans (7) 12/22/18 - 1/19/19

3+ steals in 10 consecutive games: Never

#### **MINUTES**

Played every minute: Immanuel Quickley (40) at Arkansas, 1/18/20

Played 40+ minutes: Devin Askew (43), Davion Mintz (41) at Mississippi State, 1/2/21

Played more than 50 minutes: Patrick Patterson (50) vs. Vanderbilt, 1/12/08

#### **FOULS**

Fouled out: Isaiah Jackson and Davion Mintz, at Vanderbilt, 2/17/21

**Two players fouled out:** Isaiah Jackson and Davion Mintz, at Vanderbilt, 2/17/21

Three players fouled out: Terrence Clarke, Isaiah Jackson, Olivier Sarr, Lance Ware vs. North Carolina, 12/19/20

Four players fouled out: Terrence Clarke, Isaiah Jackson, Olivier Sarr, Lance Ware vs. North Carolina, 12/19/20

Technical foul: UK bench, at Vanderbilt 2/17/21

#### **TEAM**

#### WINS/LOSSES

Won 10 straight games: 10, 1/8/19 - 2/9/19 Won 20 straight games: 38, 11/14/14 - 3/28/15 Won 30 straight games: 38, 11/14/14 - 3/28/15 Won 40 straight games: Never

Lost consecutive games: 4, 1/26/21 - 2/9/21 Lost three straight games: 4, 1/26/21 - 2/9/21 Lost four straight games: 4, 1/26/21 - 2/9/21 Lost five straight games: 6, 11/29/20 - 12/26/20 Lost six straight games: 6, 11/29/20 - 12/26/20 Lost 10 straight games: Never

#### **STARTS**

Started four freshmen: Devin Askew, Brandon Boston Jr., Terrence Clarke, Isaiah Jackson vs. Georgia Tech, 12/6/20

Started five freshmen: Hamidou Diallo, Shai Gilgeous-Alexander, Kevin Knox, Nick Richards, PJ Washington vs. Kansas State, 3/22/18

#### **SCORING**

Scored 90 or more points: 91 vs. Eastern Kentucky, 11/8/19 (W, 91-49)

**Scored 90 or more points (SEC game):** 96 vs. Ole Miss, 2/28/18 (W, 96-78)

Scored 100 or more points: 107 vs. UIC, 11/26/17 (W, 107-73) Scored 100 or more points (SEC game): 100 vs. Texas A&M, 1/3/17 (W, 100-58)

**Scored 110 or more points:** 115 vs. Arizona State, 11/28/16 (W, 115-69)

Scored 110 or more points (SEC game): 110 vs. Auburn, 2/21/15 (W, 110-75)

Scored 120 or more points: 120 vs. Vanderbilt, 2/7/96 (W, 120-81)

**Scored 120 or more points (SEC game):** 120 vs. Vanderbilt, 2/7/96 (W, 120-81)

**Scored 130 or more points:** 143 vs. Georgia, 2/27/56 (W, 143-66)

**Scored 140 or more points:** 143 vs. Georgia, 2/27/56 (W, 143-66)

Scored 150 or more points: Never

Scored less than 50 points: 48 vs. Vanderbilt, 3/15/13 (L, 64-48)

Scored 100 points in two consecutive games: vs. Cleveland State (11/23/16), vs. UT Martin (11/25/16), vs. Arizona State (11/28/16)

Scored 100 Points in three consecutive games: vs. Cleveland State (11/23/16), vs. UT Martin (11/25/16), vs. Arizona State (11/28/16)

Scored 100 points in consecutive SEC games: 2/27/56-3/3/56

#### SHOOTING PERCENTAGES

Shot 70% from the field: .722 vs. Mississippi State, 2/15/86 Shot 65% from the field: .667 vs. UIC, 11/26/17 Shot 30% or less from the field: .281 at Texas A&M (1/10/15) Allowed 50% shooting: .521 vs. Florida, 2/27/21

Allowed 60% shooting: .640 by Florida, 3/4/07 Allowed 30% or less shooting: .299 by Kansas, 12/1/20 (20-

**Allowed 20% or less shooting:** .197 by Montana State, 11/23/14 (12-61)

#### **FREE THROWS**

Shot 90% or better from FT line: 24-25 (.960) at Vanderbilt, 2/17/21

Shot 100% from FT Line: 10-10 vs. Florida, 2/22/20 Shot 50% or less from FT line: .500 (10-20) at Georgia, 1/7/20 Attempted 40 FT: vs. Tennessee State (41), 11/23/18 Attempted five or less FT: vs. South Carolina (4) 1/21/06 Made 30 FT: 31 vs.Mississippi State, 2/4/30 (31-36)

#### **3-POINTERS**

Hit 0 3-pointers: 0 vs. Richmond, 11/29/20 (0-10) Hit 10 3-pointers: 11 vs. Auburn, 2/13/21 (11-24) Hit 11 3-pointers: 11 vs. Auburn, 2/13/21 (11-24)

Hit 12 3-pointers: 14 vs. Arkansas, 2/9/21 (14-26) Hit 13 3-pointers: 14 vs. Arkansas, 2/9/21 (14-26)

Hit 13 3-pointers: 14 vs. Arkansas, 2/9/21 (14-26) Hit 14 3-pointers: 14 vs. Arkansas, 2/9/21 (14-26) Hit 15 3-pointers: 15 vs. Georgia, 3/1/12 (15-27)

Hit 16 3-pointers: 16 vs. UNC-Asheville, 12/23/96 (16-33) Hit 17 3-pointers: 20 vs. LSU, 3/4/95 (20-35)

Hit 18 3-pointers: 20 vs. LSU, 3/4/95 (20-35) Hit 19 3-pointers: 20 vs. LSU, 3/4/95 (20-35) Hit 20 3-pointers: 20 vs. LSU, 3/4/95 (20-35)

Hit 21 3-pointers: 21 vs. North Carolina, 12/27/89 (21-48)

Hit 22 3-pointers: Never

#### **SCORING MARGINS**

**Won game by 50 points or more:** 58 vs. Montana State (W, 86-28) 11/23/14

**Won game by 60 points or more:** 62 vs. Vanderbilt (W, 106-44) 3/5/03

Won game by 70 points or more: 74 vs. Tennessee-Martin (W, 124-50) 11/26/94

**Lost game by 20 points or more:** 20 vs. Alabama (L, 85-65) 1/12/21

**Lost game by 30 points or more:** 34 vs. Duke (L, 118-84) 11/6/18

Lost game by 40 points or more: 41 at Vanderbilt (L, 93-52)

2/12/08

Lost game by 50 points or more: 55 at Kansas (L, 150-95) 12/9/89

**Lost game by 60 points or more:** 70 vs. Central (L, 87-17) 1/28/1910

**Lost game by 70 points or more:** 70 vs. Central (L, 87-17) 1/28/1910

Game decided by one point: vs. Arkansas, 2/9/21 (L, 81-80) Game decided by two points: Auburn, 2/13/21 (W, 82-80) Game decided by three points: vs. Vanderbilt, 1/5/21 (W, 77-74)

Two consecutive games decided by one point: vs. North Carolina (W, 73-72) 12/3/11 and at Indiana (L, 73-72) 12/10/11

Three consecutive games decided by one point: Never
Two consecutive games decided by two points or fewer: Arkansas (L, 81-80) 2/9/13 and Auburn (W, 82-80) 2/13/21

Came back from 10-point deficit for win: W, 71-70 at Florida (3/7/20); Trailed by 18 at 59-41 (11:48 in 2nd)

Came back from 11-point deficit for win: W, 71-70 at Florida (3/7/20); Trailed by 18 at 59-41 (11:48 in 2nd)

Came back from 12-point deficit for win: W, 71-70 at Florida (3/7/20); Trailed by 18 at 59-41 (11:48 in 2nd)

Came back from 13-point deficit for win: W, 71-70 at Florida (3/7/20); Trailed by 18 at 59-41 (11:48 in 2nd)

Came back from 14-point deficit for win: W, 71-70 at Florida (3/7/20); Trailed by 18 at 59-41 (11:48 in 2nd)
Came back from 15-point deficit for win: W, 71-70 at Florida

Came back from 15-point deficit for win: W, 71-70 at Florida (3/7/20); Trailed by 18 at 59-41 (11:48 in 2nd)

Came back from 16-point deficit for win: W, 71-70 at Florida (3/7/20); Trailed by 18 at 59-41 (11:48 in 2nd)

Came back from 17-point deficit for win: W, 71-70 at Florida (3/7/20); Trailed by 18 at 59-41 (11:48 in 2nd)
Came back from 18-point deficit for win: W, 71-70 at Florida

(3/7/20); Trailed by 18 at 59-41 (11:48 in 2nd)

Came back from 19-point deficit for win: W, 73-67 vs. Van-

derbilt (2/28/17); Trailed by 19 at 25-6 (8:03 in 1st)

Came back from 20-point deficit for win: W, 82-79 at Vanderbilt (2/22/97); Trailed by 22 at 40-18 (3:51 in 1st)

Came back from 30-point deficit for win: W, 99-95 at LSU (2/15/94); Trailed by 31 at 68-37 (15:34 in 2nd)

Came back from 31-point deficit for win: W, 99-95 at LSU (2/15/94); Trailed by 31 at 68-37 (15:34 in 2nd)

#### **REBOUNDS**

Pulled down 50 rebounds: 54 (21-33) vs. Richmond, 11/29/20 Pulled down 55 rebounds: 59 (20-39) vs. Arizona State, 11/28/16

Pulled down 60 rebounds: 62 (19-43) vs. Morehead State, 12/16/96

#### **OVERTIME GAMES**

Played an overtime game: at Mississippi State, 1/2/21 (W, 78-73 2OT)

Won an overtime game: at Mississippi State, 1/2/21 (W, 78-73 2OT)

Lost an overtime game: vs. Auburn, 3/31/19 (L, 77-71 OT)
Played an SEC overtime game: at Mississippi State, 1/2/21
(W, 78-73 2OT)

Won an SEC overtime game: at Mississippi State, 1/2/21 (W, 78-73 2OT)

Lost an SEC overtime game: at Texas A&M, 2/20/16 (L, 79-77 OT)

Played an overtime game in SEC Tournament: vs. Texas A&M, 3/13/16 (W, 82-77 OT)

Won an overtime game in SEC Tournament: vs. Texas A&M, 3/13/16 (W, 82-77 OT)

Played an overtime game in NCAA Tournament: vs. Auburn, 3/31/19 (L, 77-71 OT)

Won an overtime game in NCAA Tournament: vs. St. Bonaventure, 3/16/00 (W, 85-80 2OT)

Lost an overtime game in NCAA Tournament: vs. Auburn, 3/31/19 (L, 77-71 OT)

Played two overtimes: at Mississippi State, 1/2/21 (W, 78-73 2OT)

Played three overtimes: vs. Temple 12/7/57 (W, 85-83)
Played four overtimes: Never played four overtime game
Played consecutive games that went to overtime: 1/6/15 vs.
Ole Miss (W, 89-86) and 1/10/15 at Texas A&M (70-64)



# THE LAST TIME A UK OPPONENT ...

#### **INDIVIDUALS**

#### **SCORING**

Scored 25 points: Dylan Disu (29), Vanderbilt, 2/17/21 Scored 30 points: Bubba Parham (35), VMI, 11/21/18 Scored 35 Points: Bubba Parham (35), VMI, 11/21/18 Scored 40 points: Elston Turner (40), Texas A&M, 1/12/13 Scored 45 points: David Robinson (45), Navy, 1/25/87 Scored 50 points: Austin Carr (50), Notre Dame, 12/29/79 Scored 60 points: Pete Maravich (64), LSU, 2/21/70 Scored 65 points: Never

Two players had 20 points: Dylan Disu (29), Scotty Pippen Jr. (21), Vanderbilt, 2/17/21

Three players had 20 points: R.J. Barrett, Zion Williamson, Cam Reddish, Duke, 11/6/18

Two players had 30 points: Ronnie Henderson (36) and Claren Ceasar (32), LSU, 2/15/94

Five players scored in double figures: Georgia Tech, 12/6/20

#### **FIELD GOALS**

Made 15 FG in a game: David Robinson (17), Navy, 1/25/87
Made 16 FG in a game: David Robinson (17), Navy, 1/25/87
Made 17 FG in a game: David Robinson (17), Navy, 1/25/87
Made 18 FG in a game: Steve Downing (19), Indiana, 12/11/71
Made 19 FG in a game: Steve Downing (19), Indiana, 12/11/71
Made 20 FG in a game: Johnny Neumann (20), Ole Miss,
1/2/71

Made 21 FG in a game: Austin Carr (21), Notre Dame, 12/29/70

Made 22 FG in a game: Austin Carr (22). Notre Dame, 3/12/70 Made 23 FG in a game: Pete Maravich (23), LSU, 2/21/70 Made 24 FG in a game: Never

Attempted 17 FG in a game: Scotty Pippen Jr. (19), Dylan Disu, Vanderbilt (20), 2/17/21

Attempted 18 FG in a game: Scotty Pippen Jr. (19), Dylan Disu, Vanderbilt (20), 2/17/21

Attempted 19 FG in a game: Scotty Pippen Jr. (19), Dylan Disu, Vanderbilt (20), 2/17/21

Attempted 20 FG in a game: Dylan Disu, Vanderbilt (20), 2/17/21

Attempted 25 FG in a game: R.J. Barrett (26), Duke, 11/6/18 Attempted 30 FG in a game: Freeman Williams (40), Portland State, 12/16/17

Attempted 35 FG in a game: Freeman Williams (40), Portland State, 12/16/17

Attempted 40 FG in a game: Freeman Williams (40), Portland State, 12/16/17

Attempted 45 FG in a game: Johnny Neumann (50), Ole Miss, 1/2/71

Attempted 50 FG in a game: Johnny Neumann (50), Ole Miss, 1/2/71

Attempted 53 FG in a game: Pete Maravich (53), LSU, 2/22/69 Attempted 54 FG in a game: Never

#### **3-POINTERS**

Made 5 3-pointers in a game: JT Thor (5), Auburn, 2/13/21 Made 6 3-pointers in a game: Armoni Brooks (6), Houston, 3/29/19

Made 7 3-pointers in a game: Bubba Parham (10), VMI, 11/18/18

Made 8 3-pointers in a game: Bubba Parham (10), VMI, 11/18/18

Made 9 3-pointers in a game: Bubba Parham (10), VMI, 11/18/18

Made 10 3-pointers in a game: Bubba Parham (10), VMI, 11/18/18

Made 11 3-pointers in a game: Corey Allmond (11), Sam Houston State, 11/19/2009

Made 12 3-pointers in a game: Never

Attempted 10 3-pointers in a game: Blake Francis (10), Richmond, 11/29/20

Attempted 15 3-pointers in a game: Bubba Parham (16), VMI, 11/18/18

Attempted 16 3-pointers in a game: Bubba Parham (16), VMI, 11/18/18

Attempted 17 3-pointers in a game: Chris Jackson (17), LSU, 2/15/90

Attempted 18 3-pointers in a game: Jeff Boschee (18), Kansas, 3/14/99

Attempted 19 3-pointers in a game: Never

#### FREE THROWS

Made 10 FT in a game: Scotty Pippen Jr. (10), Vanderbilt, 2/17/21

Made 11 FT in a game: Dru Smith (12), Missouri, 2/3/21

Made 12 FT in a game: Dru Smith (12), Missouri, 2/3/21 Made 13 FT in a game: Samir Doughty (14), Auburn, 2/1/20 Made 14 FT in a game: Samir Doughty (14), Auburn, 2/1/20 Made 15 FT in a game: Brenton Williams (15), South Carolina, 3/1/14

Made 16 FT in a game: Dan Cross (16), Florida, 2/18/95 Made 17 FT in a game: John Mengelt (17), Auburn, 3/2/70 Made 18 FT in a game: Pete Maravich (18), LSU, 2/21/70

Made 19 FT in a game: Never Attempted 15 FT in a game: Samir Doughty (15), Auburn,

Attempted 20 FT in a game: Harding McCaleb (25), Louisville, 2/22/16

Attempted 25 FT in a game: Harding McCaleb (25), Louisville, 2/22/16

Attempted 26 FT in a game: Never

#### **REBOUNDS**

15 Rebs: Dylan Disu (16), Vanderbilt, 2/17/21
16 Rebs: Dylan Disu (16), Vanderbilt, 2/17/21
17 Rebs: Kennedy Meeks (17), North Carolina, 3/26/17
18 Rebs: Sean May (19), North Carolina, 12/4/04
19 Rebs: Sean May (19), North Carolina, 12/4/04
20 Rebs: Andrew DeClercq (20), Florida, 1/18/94
25 Rebs: Leon Douglas (25), Alabama, 1/20/75
30 Rebs: Kenneth Stanley (30), USC, 12/4/61
31 Rebs: Never

Two players had 10 rebounds: Christian Braun (13) and Jalen Wilson (10). Kansas. 12/1/20

Three players had 10 rebounds: Craig Victor II (12), Tim Quarterman (10), Ben Simmons (10), LSU, 1/5/16

#### **ASSISTS**

10 assists: Tonny Trocha-Morelos (10), Texas A&M, 3/4/17 11 assists: Dwyane Wade (11), Marquette, 3/29/03 12 assists: Edgar Padilla (12), UMass, 3/30/96 13 assists: Billy McCaffrey (14), Vanderbilt, 1/13/93 14 assists: Billy McCaffrey (14), Vanderbilt, 1/13/93 15 assists: Eric Richardson (15), Alabama, 2/4/84

#### **BLOCKS**

5 blocks: Dylan Disu (5), Vanderbilt, 1/29/20
6 blocks: Sagaba Konate (7), West Virginia, 1/27/18
7 blocks: Sagaba Konate (7), West Virginia, 1/27/18
8 blocks: Jarvis Varnado (10), Mississippi State, 1/15/08
9 blocks: Jarvis Varnado (10), Mississippi State, 1/15/08
10 blocks: Jarvis Varnado (10), Mississippi State, 1/15/08
11 blocks: Samaki Walker (11), Louisville, 1/1/95
12 blocks: Never

#### **STEALS**

5 steals: Justin Kier (5), Georgia, 1/20/21 6 steals: Ben Simmons (7), LSU, 3/5/16 7 steals: Ben Simmons (7), LSU, 3/5/16 8 steals: Never

#### **TEAM**

16 assists: Never

#### SCORING

Scored 90 or more points: 118, Duke, 11/6/18 (L, 118-84) Scored 90 or more points (SEC game): 90, Georgia, 3/4/09 (L, 90-85)

Scored 100 or more points: 118, Duke, 11/6/18 (L, 118-84) Scored 100 or more points (SEC game): 101, Arakansas, 2/10/93 (L, 101-94)

Scored 110 or more points: 118, Duke, 11/6/18 (L, 118-84) Scored 110 or more points (SEC game): 110, Vanderbilt, 3/4/67 (L, 110-94)

Scored 120 or more points: 121, North Carolina, 12/27/89 (L, 121-110)

Scored 120 or more points (SEC game): Never

Scored 130 or more points: 150, Kansas, 12/9/89 (L, 150-95) Scored 140 or more points: 150, Kansas, 12/9/89 (L, 150-95)

Scored 150 or more points: 150, Kansas, 12/9/89 (L, 150-95) Scored 160 or more points: Never

Scored less than 50 points: 45, Morehead State, 11/25/20 (W, 81-45)

Scored less than 50 points (SEC game): 48, South Carolina, 2/5/19 (W, 76-48)

Scored less than 40 points: 39, West Virginia, 3/26/15 (W, 78-39)

Scored less than 40 points (SEC game): 37, Missouri, 1/13/15 (W, 86-37)

Scored less than 30 points: 28, Montana State, 11/23/14 (W, 86-28)
Scored less than 30 points (SEC game): 26, Georgia Tech,

1/28/46 (W, 86-37)

Scored less than 20 points: 18, Western Ontario, 12/10/49
(W. 90-21)

Scored less than 20 points (SEC game): 18, Alabama, 2/10/40 (W, 46-18)

Scored less than 10 points: 9, Tulane, 12/21/34 (W, 39-9) Scored less than 10 points (SEC game): Never

Scored less than 5 points: Never

#### **SHOOTING PERCENTAGES**

Shot 70% from the field: Never

Shot 60% from the field: .640, Florida, 3/4/07 Shot 50% from the field: .521, Florida, 2/27/21

Shot 30% or less from the field: .299, Kansas, 12/1/20 (20-67) Shot 20% or less from the field: .197, Montana State, 11/23/14 (12-61)

Shot 10% or less from the field: Never (shooting percentages not recorded prior to 1947)

#### 3-Pointers

Made 10 or more 3-pointer: 11, Auburn, 2/13/21 Made 15 or more 3-pointers: 19, VMI, 11/18/18 Made 20 or more 3-pointers: Never Made zero 3-pointers: 0, Auburn, 1/19/13 (0-15) Attempted 30 or more 3-pointers: 30, Auburn, 2/13/21

#### **FREE THROWS**

Shot 90% or better from FT line: 90.0 (9-10), Auburn, 2/13/21 Shot 100% from FT Line: 5-5, VMI, 11/18/18 Shot 50% or less from FT line: .500 (8-16), Morehead State, 11/25/20

Attempted 40 FT: 44, Auburn, 2/1/20 (33-44) Attempted five or less FT: 5, UAB, 11/29/19 (2-5) Made 30 FT: 33, Auburn, 2/1/20 (33-44)

#### **REBOUNDS**

Pulled down 50 rebounds: 54 (17-37), Florida, 2/4/17 Pulled down 20 offensive rebounds: 23, LSU, 2/18/20

# **RUPP ARENA AT CENTRAL BANK CENTER**

#### Year-by-Year Records

Year-by-Year Records					
Season	W-L	Percetange			
2020-21	4-6	.400			
2019-20	16-2	.889			
2018-19	17-1	.944			
2017-18	16-2	.889			
2016-17	15-2	.882			
2015-16	17-0	1.000			
2014-15	19-0	1.000			
2013-14	16-2	.889			
2012-13	16-2	.889			
2011-12	18-0	1.000			
2010-11	15-0	1.000			
2009-10	18-0	1.000			
2008-09	12-6	.667			
2007-08	14-4	.778			
2006-07	14-2	.875			
2005-06	10-5	.667			
2004-05	14-1	.933			
2003-04	11-2	.846			
2002-03	12-1	.923			
2001-02	12-3	.800			
2000-01	11-1	.917			
1999-2000	14-0	1.000			
1998-99	12-1	.923			
1997-98	9-3	.750			
1996-97	12-1	.923			
1995-96	13-0	1.000			
1994-95	12-1	.923			
1993-94	13-1	.929			
1992-93	16-0	1.000			
1991-92	15-2	.882			
1990-91	13-0	1.000			
1989-90	13-2	.867			
1988-89	8-6	.571			
1987-88	14-2	.875			
1986-87	13-2	.867			
1985-86	18-0	1.000			
1984-85	11-3	.786			
1983-84	16-0	1.000			
1982-83	14-1	.933			
1981-82	15-1	.938			
1980-81	15-0	1.000			
1979-80	12-3	.800			
1978-79	11-4	.733			
1977-78	16-0	1.000			
1976-77	12-2	.857			
Total	614-77	.889			

 Year Opened:
 1976

 First Game:
 Nov. 27, 1976

 All-Time Record:
 614-77 (88.9)

 Record Under Calipari:
 187-17 (91.7)

 Capacity:
 20,500

 Record Crowd:
 24,479 (1/20/10)

 Longest Win Streak:
 54 (11/9/10-12/1/12)

 Current Win Streak:
 0

Cats Rock at Rupp

The Wildcats are 614-77 (88.9%) in Rupp Arena. Among the most notable marks of dominance as the nation's toughest venue to play include:

- School record 54-game winning streak to begin the John Calipari era
- Kentucky is 332-46 (87.8%) in regular-season SEC games in Rupp
- The Wildcats set a program home record of 19 wins in 2014-15
- UK has gone undefeated at home in five of Calipari's 12 seasons
- Kentucky has a perfect mark in 13 of Rupp Arena's 45 seasons

#### 600 Wins at Rupp in Record Time

With a victory over Fairleigh Dickinson on Dec. 7, 2019, Kentucky reached the 600-win mark at Rupp Arena faster than any other program in NCAA Division I level history. UK needed just 670 games to reach win No. 600 in Rupp Arena.

It took UCLA, which previously owned the fastest pace to 600 wins, 689 games in Pauley Pavilion. Only one other team, Kansas, achieved win No. 600 in fewer than 700 games at its home venue. The Jayhawks reached the significant win in their 699th game.

#### Cal Owns Longest Win Streaks in Rupp

With UK's 2011-12 season-opening victory over Marist, UK head coach John Calipari recorded his 34th consecutive win in Rupp Arena as UK's head coach. It broke former UK head coach Rick Pitino's longest streak of 33 games in the venue.

The winning streak reached as long as 54 games. Calipari didn't suffer his first loss in Rupp Arena until losing to Baylor in his fourth season. The 54-game run, however, was his longest career home winning streak. He also had the second-longest streak in the arena as the Cats won 42 straight from March 4, 2014 to Nov. 25, 2016.

#### New Chairbacks, Fewer Seats

After receiving a \$16 million upgrade over the 2014-15 and 2015-16 seasons that enhanced the fan experience with the likes of a new Daktronics center-hung scoreboard, ribbons boards, new corner video boards and a new audio system, Rupp Arena is undergoing an additional transformation as a part of UK's new leasing agreement with the Lexington Center.

Chair-back seating in the upper-level sideline was installed in sections 211-217 and 228-234 for the 2019-20 season. Club areas will be available to season ticket holders starting with the 2020-21 season.

The new seating reduced Rupp Arena's capacity to 20,500.

#### Pack the House

Until reducing capacity for the 2019-20 season, Kentucky had led the nation in average home attendance in 20 of 24 seasons. That number included a Rupp Arena record of 24,110 in John Calipari's first season (2009-10) as head coach.

Kentucky averaged 20,160 fans during the 2019-20 season, the first season with a reduced capacity at 20,500. UK averaged 23,000-plus fans in seven of Calipari's first 10 seasons.

After receiving guidelines from state health officials, attendance for this season at Rupp Arena due to the COVID-19 pandemic will be up to 15% of normal arena capacity (3,075), which includes participants, essential personnel, media and a limited number of spectators.

#### The Top-Ranked Team at Home

Kentucky has lost just four times at home as the Associated Press topranked team in the history of the program and just three times in Rupp Arena. Prior to the losses to Evansville (Nov. 12) and UCLA (Dec. 3, 2016), both by three, the other two losses came by just one point.

The Wildcats are 54-3 all-time as the AP No. 1 team in Rupp Arena since its opening in 1976. The first loss was to Auburn, 53-52, on Jan. 9, 1988.

#### Coach Cal in Rupp Arena

It's been downright difficult to beat Kentucky in Rupp Arena during the John Calipari era. UK is 187-17 (91.7%) in Rupp Arena under Calipari.

- Kentucky is 22-6 (78.6%) vs. Associated Press Top 25 opponents in Rupp in the Calipari era
- UK is 165-11 (93.8%) vs. unranked teams in Rupp under Calipari
- The Wildcats are 95-6 (94.1%) at home vs. nonconference foes under Calipari
- Calipari notched his 100th career win in Rupp Arena as Kentucky's coach with the Wildcats' 110-75 rout of Auburn on Feb. 21, 2014.
   It took Calipari 104 games to reach the century mark, the fastest of any LIK coach

#### Cal Passes Hall for Rupp Record

With a 101-70 victory over Cleveland State on Nov. 23, 2016, John Calipari passed former UK head coach Joe B. Hall for wins in Rupp Arena. Calipari currently has 187 wins inside the historic venue. Hall won 122.

#### 2020-21 Opponent Breakdown

#### Morehead State (Nov. 25)

All-time games in Rupp Arena: 9 UK record in Rupp vs. MSU: 9-0 Last time in Rupp Arena: UK, 81-45 (11/25/20)

#### Richmond (Nov. 29)

All-time games in Rupp Arena: 1 UK record in Rupp vs. UR: 0-1 Last time in Rupp Arena: UR, 76-64

#### Notre Dame (Dec. 12)

All-time games in Rupp Arena: 6 UK record in Rupp vs. ND: 5-1 Last time in Rupp Arena: ND, 64-63 (12/12/20)

#### Vanderbilt (Jan. 5)

All-time games in Rupp Arena: 43 UK record in Rupp vs. VU: 41-2 Last time in Rupp Arena: UK, 77-74 (1/5/21)

#### Alabama (Jan. 12)

All-time games in Rupp Arena: 33 UK record in Rupp vs. UA: 27-6 Last time in Rupp Arena: UA, 85-65 (1/12/21)

#### LSU (Jan. 23)

All-time games in Rupp Arena: 33 UK record in Rupp vs. LSU: 27-6 Last time in Rupp Arena: UK, 82-69 (1/23/21)

#### Tennessee (Feb. 6)

All-time games in Rupp Arena: 45 UK record in Rupp vs. UT: 38-7 Last time in Rupp Arena: UT, 82-71 (2/6/21)

#### Arkansas (Feb. 9)

All-time games in Rupp Arena: 17 UK record in Rupp vs. UA: 13-4 Last time in Rupp Arena: UA, 81-80 (2/9/21)

#### Auburn (Feb. 13)

All-time games in Rupp Arena: 32 UK record in Rupp vs. AU: 30-2 Last time in Rupp Arena: UK, 82-80 (2/13/21)

#### Texas A&M (Feb. 23)

All-time games in Rupp Arena: Six UK record in Rupp vs. TAMU: 4-2 Last time in Rupp Arena: UK, 85-74 (1/8/19)

#### Florida (Feb. 27)

All-time games in Rupp Arena: 45 UK record in Rupp vs. UF: 36-9 Last time in Rupp Arena: UF, 71-67 (2/27/21)

#### South Carolina (March 6)

All-time games in Rupp Arena: 27 UK record in Rupp vs. USC: 25-2 Last time in Rupp Arena: UK, 76-48 (2/5/19)



Record: 64	-38 (.627)	
at No. 19 Tennessee	Feb. 20, 2021	W, 70-55
vs. No. 11 Tennessee at No. 18 Missouri	Feb. 6, 2021 Feb. 3, 2021	L, 82-71 L, 75-70
at No. 9 Alabama	Jan. 26, 2021	L, 70-59
vs. No. 22 North Carolina (Cleveland) vs. No. 7 Kansas (Indianapolis)	Dec. 19, 2020 Dec. 1, 2020	L, 75-63 L, 65-62
vs. No. 15 Auburn	Feb. 29, 2020	W, 73-66 L, 75-66
at No. 17 Auburn at No. 18 Texas Tech	Feb. 1, 2020 Jan. 25, 2020	L, 75-66 W. 78-76°
vs. No. 3 Louisville	Jan. 25, 2020 Dec. 28, 2019	W, 78-76° W, 78-70°
vs. No. 5 Ohio State (Las Vegas) vs. No. 1 Michigan State (New York)	Dec. 21, 2019 Nov. 5, 2019	L, 71-65 W, 69-62
vs. No. 14 Auburn (NCAAT)	Nov. 5, 2019 March 31, 2019 March 29, 2019	L ,77-71°t W, 62-58
vs. No. 14 Auburn (NCAAT) vs. No. 11 Houston (NCAAT) vs. No. 19 Wofford (NCAAT)	March 23, 2019	W, 62-56 W, 62-56
vs. No. 8 Tennessee (SECT) at No. 7 Tennessee	March 23, 2019 March 16, 2019	L. 82-78
vs. No. 1 Tennessee	March 2, 2019 Feb. 16, 2019	L, 71-52 W, 86-69
vs. No. 19 LSU	Feb. 13, 2019	L, 73-71
vs. No. 9 Kansas vs. No. 22 Mississippi State	Jan. 26, 2019 Jan. 22, 2019 Jan. 19, 2019 Dec. 22, 2018 Nov. 6, 2018 March 11, 2018 Feb. 14, 2018	W, 71-63 W, 76-55
at No. 14 Auburn vs. No. 9 North Carolina (Chicago)	Jan. 19, 2019	W, 82-80
vs. No. 4 Duke (Indianapolis)	Nov. 6, 2018	L, 118-84
vs. No. 13 Tennessee (SECT)	March 11, 2018	W, 77-72
at No. 10 Auburn vs. No. 15 Tennessee at No. 7 West Virginia at No. 23 Tennessee	Feb. 6, 2018	L, UI 33
at No. 7 West Virginia at No. 23 Tennessee	Feb. 6, 2018 Jan. 27, 2018 Jan. 6, 2018	W, 83-76 L, 76-65
vs. No. 4 Kansas (Chicago)	Nov. 14, 2017	L, 65-61
vs. No. 6 North Carolina (NCAAT) vs. No. 8 UCLA (NCAA)	March 26, 2017 March 24, 2017	L, 75-73 W 86-75
vs. No. 19 Wichita State (NCAAT)	Nov. 14, 2017 March 26, 2017 March 24, 2017 March 19, 2017 Feb. 25, 2017	W, 65-62
at No. 24 Florida	Eab / 2017	W, 76-66 L, 88-66
vs. No. 2 Kansas	Jan. 28, 2017	L, 79-73
vs. No. 2 Kansas vs. No. 24 South Carolina at No. 10 Louisville vs. No. 7 North Carolina (Las Vegas) vs. No. 11 UCLA vs. No. 13 Michigan State (New York)	Jan. 21, 2017 Dec. 21, 2016	W, 85-69 L, 73-70
vs. No. 7 North Carolina (Las Vegas)	Dec. 17, 2016	VV, 103-100
vs. No. 11 UCLA vs. No. 13 Michigan State (New York)	Dec. 3, 2016 Nov. 15, 2016	L, 97-92 W 69-48
vs. No. 14 Indiana (NCAAT) vs. No. 17 Texas A&M (SECT)	March 19, 2016 March 19, 2016 March 13, 2016 Jan. 30, 2016	W, 69-48 L, 73-67
vs. No. 17 Texas A&M (SECT) at No. 4 Kansas	March 13, 2016 Jan. 30, 2016	W, 82-77 L, 90-84
vs. No. 16 Louisville	Dec. 27, 2015 Nov. 17, 2015 April 4, 2015	W, 75-73
vs. No. 5 Duke (Chicago) vs. No. 3 Wisconsin (NCAAT)	Nov. 17, 2015 April 4, 2015	W, 75-73 W, 74-63 L, 71-64
vs. No. 8 Notre Dame (NCAAT)	April 4, 2015 March 28, 2015	W, 68-66
vs. No. 20 West Virginia (NCAAT) vs. No. 21 Arkansas (SECT)	March 26, 2015 March 15, 2015	W, 78-39 W, 78-63
vs. No. 18 Arkansas	Feb. 28, 2015	W, 84-67
at No. 4 Louisville vs. No. 21 North Carolina	Dec. 27, 2014 Dec. 13, 2014	W, 58-50 W, 84-70
vs. No. 6 Texas vs. No. 5 Kansas (Indianapolis)	Dec. 5, 2014 Nov. 18, 2014	W, 63-51 W, 72-40
vs. No. 18 UConn (NCAAT)	April 7, 2014	L. 60-54
vs. No. 12 Wisconsin (NCAAT) vs. No. 7 Michigan (NCAAT) vs. No. 5 Louisville (NCAAT)	April 5, 2014 March 30, 3014	W, 74-73 W 75-72
vs. No. 5 Louisville (NCAAT)	April 7, 2014 April 5, 2014 March 30, 3014 March 28, 2014	W, 74-73 W, 75-72 W, 74-69 W, 78-76
vs. No. 2 Wichita State (NCAAT) vs. No. 1 Florida (SECT)	March 23, 2014 March 16, 2014	W, 78-76 L, 61-60
at No. 1 Florida	March 8, 2014 Feb. 15, 2014	L, 84-65
vs. No. 3 Florida vs. No. 4 Louisville	Dec. 28, 2013	L, 69-59 W, 73-66
at No. 18 North Carolina	Dec. 14, 2013	L, 82-77
vs. No. 20 Baylor (Dallas) vs. No. 2 Michigan St. (Chicago)	Dec. 6, 2013 Nov. 12, 2013	L, 67-62 L, 78-74
vs. No. 11 Florida at No. 7 Florida	March 9, 2013	W, 61-57 L, 69-52
at No. 16 Ole Miss	Feb. 12, 2013 Jan. 29, 2013	
at No. 4 Louisville vs. No. 9 Duke (Atlanta)	Dec. 29, 2012 Nov. 13, 2012 April 2, 2012 March 25, 2012	W, 87-74 L, 80-77 L, 75-68 W, 67-59
vs. No. 6 Kansas (NCAAT)	April 2, 2012	W, 67-59 W, 69-61
vs. No. 17 Louisville (NCÁAT) vs. No. 9 Baylor (NCAAT)	March 31, 2012 March 25, 2012	W, 69-61 W, 82-70
vs. No. 16 Indiana (NCAAT)	March 23, 2012	W, 87-71
vs. No. 22 Florida (SECT) at No. 16 Florida	March 10, 2012 March 4, 2012	W, 74-71 W, 74-59
vs. No. 8 Florida	Feb. 7, 2012	W, 78-58
vs. No. 4 Louisville vs. No. 5 North Carolina	Dec. 31, 2011 Dec. 3, 2011	W, 69-62 W, 73-72
vs. No. 12 Kansas (New York)	Nov. 15, 2011	W, 75-65
vs. No. 9 UConn (NCAAT) vs. No. 7 North Carolina (NCAAT)	April 2, 2011 March 27, 2011	L, 56-55 W, 76-69
vs. No. 1 Ohio State (NCAAT)	March 25, 2011	VV. 02-0U
vs. No. 22 West Virginia (NCAAT) vs. No. 12 Florida (SECT)	March 19, 2011 March 13, 2011	W, 71-63 W, 70-54 W, 68-66 W, 76-68
vs. No. 12 Florida (SECT) vs. No. 21 Vanderbilt vs. No. 13 Florida	March 1, 2011 Feb. 26, 2011	W, 68-66
at No. 21 Vanderbilt	Feb. 12, 2011	L, 81-77
at No. 22 Louisville	Feb. 12, 2011 Dec. 31, 2010	W, 78-63
vs. No. 23 Notre Dame (Louisville) vs. No. 13 Washington (Maui)	Dec. 8, 2010 Nov. 23, 2010	W, 72-58 W, 74-67
vs. No. 6 West Virginia (NCAAT) vs. No. 15 Tennessee (SECT)	March 27, 2010 March 13, 2010	L, 73-66
at No. 19 Tennessee	Feb. 27, 2010	W, 74-45 L, 74-65
at No. 17 Vanderbilt vs. No. 12 Tennessee	Feb. 20, 2010 Feb. 13, 2010	W, 58-56
vs. No. 25 Ole Miss	Feb. 2, 2010	W, 73-62 W, 85-75
vs. No. 21 Vanderbilt vs. No. 14 UConn (New York)	Jan. 30, 2010	W, 85-72
vs. No. 10 North Carolina	Dec. 9, 2009 Dec. 5, 2009	W, 64-61 W, 68-66

#### Calipari's Record at UK vs. AP Top 25 ...

•			•		
vs. No. 1	3-2	vs. Top 25	64-38		
vs. Top 3	5-6	Home	22-6		
vs. Top 5	12-11	Away	9-15		
vs. Top 10	25-22	Neutral	33-17		
vs. Top 15	40-27	SEC Tourney	5-2		
vs. Top 20	53-34	NCAA Tourney	17-7		

#### UK vs. AP Ranked Foes Under Cal Calipari Named 2020 SEC, USBWA District IV, NABC District 20 Coach of the Year

Unflinching to early growing pains when his team stumbled out of the gate and resolute in his belief in his players and the annual process of preparing young teams for March, John Calipari was recognized for another stellar coaching job in 2019-20 by winning Southeastern Conference Coach of the Year, U.S. Basketball Writers Association District IV Coach of the Year and National Association of Basketball Coaches District 20 Coach of the Year honors.

It was Calipari's fourth SEC Coach of the Year award at Kentucky and his 10th conference coach of the year honors in 28 seasons as a college head coach.

Calipari was also a semifinalist for the Naismith Coach of the Year for a second consecutive season. He is one of just two coaches to win the Naismith Coach of the Year three times (Duke's Mike Krzyzewski is the other).

Calipari guided the Wildcats to a 25-6 regular season in 2019-20 that included a 15-3 league record, an SEC regular-season championship, an 8-2 record on the road and a top-10 national ranking.

#### Calipari Ahead of the Pack at Kentucky

Through 11-plus seasons at Kentucky, John Calipari's time in Lexington has been every bit as successful -- and more -- as fans hoped it would when he agreed to become the head coach at Kentucky in the spring of 2009.

By just about every measure, he's the most successful coach in college basketball during the last decade. Among schools who have been to at least two Elite Eights and a Final Four since 2009-10, Calipari ranks (entering 2020-21):

- First in NCAA Tournament wins (31)
- First in Final Four appearances (four)
- First in Elite Eight appearances (seven)
- First in Sweet 16 appearances (eight)
- · Second in league tournament titles (six)
- Third in wins (330)
- · Third in regular-season conference titles (six)
- Fourth in NCAA titles (one)

#### **Calipari Named Coach of the Decade**

Underscored by more victories than any other coach or program in his first 10 seasons at the helm at Kentucky, more Final Four appearances, a record number of NBA Draft picks, and the 2012 national championship, John Calipari was named the College Basketball Coach of the Decade by Sporting News in January 2020.

In a piece penned by national writer Mike DeCourcy, Sporting News credited Calipari for changing the college basketball landscape. Detailing Calipari's success – what DeCourcy described as a "college basketball revolution" – DeCourcy wrote that "no one defined the 2010s in the same way as Calipari ... nor achieved the same degree of consistent success."

In an era where kids can enter the NBA Draft at 19 years old, Calipari masterfully balances the priority of players' long-term professional dreams with individual and team development, leading to on-court success that no other team has matched.

"I knew we were going to make the program — and I said it at the press conference — it was going to be a players-first program," Calipari told Sporting News. "We were going to make decisions based on them and their needs. And it's not just about the name on the front. It'll be about the name on the back. That's how we're going to do this."

#### First-Ballot Hall of Famer

Kentucky men's basketball coach John Calipari joined basketball's fraternity of legends in September 2015 after being elected to the Naismith Memorial Baskethall Hall of Fame on the first hallot.

Calipari joined an elite group of basketball players and coaches in the Naismith Hall of Fame, considered to be one of the ultimate honors in the sport. The Class of 2015 included Calipari, Dick Bevetta, Wildcat Louie Dampier, Lindsay Gaze, Tom Heinsohn, John Isaacs, Spencer Haywood, Lisa Leslie, Dikembe Mutombo, George Raveling and JoJo White.

#### Moving Up the Kentucky Career Wins, Games Coached List

With an 80-53 victory vs. Auburn on Feb. 23, 2019, John Calipari moved past Joe B. Hall for the second-most wins in program history. Calipari trails only the legendary Adolph Rupp (876 wins) for the most wins at UK and earned win No. 300 at Ole Miss on March 5, 2019. When Calipari tied Hall with his 297th win at Missouri on Feb. 19, 2019, he did so 32 games faster than Hall and just two games slower than Rupp.

Although he's still climbing the charts, he's doing it nearly as fast as anyone else in NCAA history. With the aforementioned win over Ole Miss, Calipari became the fourth-fastest coach to 300 wins (369 games) at one program in NCAA history. Only Bill Self (358 games at Kansas), Claire Bee (359 games at Long Island) and Rupp (366 at UK) got there faster.

Calipari also passed Hall for the second-most coached games at UK. Hall's 13-year career with the Wildcats ended with his 397th game. Calipari and Kentucky's win over Mississippi State on Feb. 4, 2020, marked his 398th career game at the UK helm. Rupp is first in games coached with a 41-season tenure spanning 1,066 career games.

#### Calipari Coaches in 1,000th Career Game

The Jan. 2 game at Mississippi State marked the 1,000th career game coached for John Calipari. He was 777-223 (77.7%) after his 1,000th game with stops at Kentucky, Memphis and UMass. He's in his 12th season at Kentucky, the longest stop of what is now his 29th season as a college head coach.

Calipari remains the only coach in NCAA history with at least 189 victories at three different schools and is the second-winningest coach in school history. Only two Division I coaches posted more wins through their first 1,000 career games than Calipari.

#### Most Wins Through First 1,000 Games

Adolph Rupp - 824 Roy Williams - 790 John Calipari - 777 Dean Smith - 776



#### UK vs. AP Ranked Foes Under Cal

#### Record as AP Top-Ranked Coach Since 2009-10

Coach	Schools	Records
1. John Calipari	Kentucky	69-8
2. Mike Krzyzewski	Duke	53-11
3. Bill Self	Kansas	46-9
4. Mark Few	Gonzaga	47-4
5. Jay Wright	Villanova	28-6
6. Jim Boeheim	Syracuse	15-4
7. Tom Crean	Indiana	14-3
8. Thad Matta	Ohio State	13-2
9. Sean Miller	Arizona	12-1
10. Tom Izzo	Michigan State	12-4

# Record as AP Top-Ranked Coach Active

Coach	Schools	Records
1. Mike Krzyzewski	Duke	219-35
2. John Calipari	UK, Memphis, UMass	110-13
3. Roy Williams	UNC, Kansas	95-18
4. Bill Self	Kansas	48-10
5. Mark Few	Gonzaga	47-4
6. Bruce Weber	Illinois	30-2
7. Jay Wright	Villanova	28-6
8. Jim Boeheim	Syracuse	24-5
9. Bob Huggins	Cincinnati	20-4
10. Tom Izzo	Indiana	15-5

through games on Feb. 27

#### All-Time Calipari Draft Picks

All-Time Cump	ullDlu	ICPICKS
Player (School)	Round	Year (Overall)
Bam Adebayo (UK)	First	2017 (14)
Eric Bledsoe (UK)	First	2010 (18)
Devin Booker (UK)	First	2015 (13)
Antonio Burks (MEM)	Second	2004 (36)
Marcus Camby (UMASS)	First	1996 (2)
Rodney Carney (MEM)	First	2006 (16)
DeMarcus Cousins (UK)	First	2010 (5)
Willie Cauley-Stein (UK)	First	2015 (6)
Anthony Davis (UK)	First	2012 (1)
Hamidou Diallo (UK)	Second	2018 (45)
Joey Dorsey (MEM)	Second	2008 (33)
C. Douglas-Roberts (MEM)	Second	2008 (40)
Robert Dozier (MEM)	Second	2009 (60)
Tyreke Evans (MEM)	First	2009 (4)
De'Aaron Fox (UK)	First	2017 (5)
S. Gilgeous-Alexander (UK)	First	2018 (11)
Archie Goodwin (UK)	First	2013 (29)
Josh Harrellson (UK)	Second	2011 (45)
Andrew Harrison (UK)	Second	2015 (44)
Tyler Herro (UK)	First	2019 (13)
Dakari Johnson (UK)	Second	2015 (48)
Keldon Johnson (UK)	First	2019 (29)
Terrence Jones (UK)	First	2012 (18)
Enes Kanter (UK)	First	2011 (3)
Michael Kidd-Gilchrist (UK)	First	2012 (2)
Brandon Knight (UK)	First	2011 (8)
Kevin Knox (UK)	First	2018 (9)
Skal Labissière (UK)	First	2016 (28)
Doron Lamb (UK)	Second	2012 (42)
DeAndre Liggins (UK)	Second	2011 (53)
Trey Lyles (UK)	First	2015 (12)
Tyrese Maxey (UK)	First	2020 (21)
Darius Miller (ÙK)	Second	2012 (46)
Malik Monk (ÙK)	First	2017 (11)
Jamal Murray (ÚK)	First	2016 (7)
Nerlens Noel (UK)	First	2013 (6)
Daniel Orton (UK)	First	2010 (29)
Patrick Patterson (UK)	First	2010 (14)
Immanuel Quickley (UK)	First	2020 (25)
Julius Randle (UK)	First	2014 (7)
Nick Richards (UK)	Second	2020 (42)
Lou Roe (UMass)	Second	1995 (30)
Derrick Rose (MEM)	First	2008 (1)
Marquis Teague (UK)	First	2012 (29)
Karl-Anthony Towns (UK)	First	2015 (1)
Tyler Ulis (UK)	Second	2016 (34)
Jarred Vanderbilt (UK)	Second	2018 (41)
Dajuan Wagner (MEM)	First	2002 (6)
John Wall (UK)	First	2010 (1)
PJ Washington (UK)	First	2019 (12)
Shawne Williams (MEM)	First	2006 (17)
James Young (UK)	First	2014 (17)

#### **700 Victories and Counting**

With Kentucky's win over UIC on Nov. 26, 2017, John Calipari reached 700 on-court wins. At the time he was one of just 41 coaches, regardless of NCAA level of classification, to reach that barrier. Only 29 coaches have done it with at least 10 seasons at the Division I level.

Calipari became the fourth-fastest coach to 700 on-court wins ever. Only Adolph Rupp (836 games), Jerry Tarkanian (876 games) and Roy Williams (879 games) did it faster.

#### **Calipari Unrivaled in Conference**

John Calipari has won 16 league regular-season championships (including six Southeastern Conference titles) eight more than the next-closest coach in the SEC (Bruce Pearl has eight). Calipari has won six SEC Tournament championships at Kentucky and owns 15 conference tournament titles in his career, 11 more than his closest competitors (Ben Howland, Kermit Davis).

Calipari has tallied a 366-115 (76.1%) all-time record within conference play as a head coach and owns a 158-49 (76.3%) record since joining the SEC. In his first 11 seasons at UK, his 151 total conference wins were tied for the most among Division I coaches since 1996-97 over their first 11 seasons with a program, while his winning percentage ranked third. Only Adolph Rupp (84.7%) had a better winning percentage through his first 11 seasons in league play in Kentucky's history.

Although he's been publicly outspoken against conference tournaments -- only because he doesn't favor playing three or more games on consecutive days to win the tournament -- his teams have gotten up for them. Calipari's teams at UMass, Memphis and Kentucky have been to 19 conference championship games in his career, winning a remarkable 15 of them. Calipari is 57-12 (.826) all-time in conference tournaments, including 23-4 (.852) at UK. Calipari ranks fourth in SEC Tournament wins.

#### Calipari in Elite Company with Conference Championships

Kentucky men's basketball coach John Calipari added another first to his Hall of Fame career in 2017.

When Kentucky clinched at least a share of the 2017 Southeastern Conference championship by beating Vanderbilt on Feb. 28, 2017, he became the first NCAA Division I coach to lead three different programs (UMass, Memphis, Kentucky) to five oncourt regular-season league titles five different times. He won the Atlantic 10 at the helm of UMass in 1992, '93, '94, '95 and '96, Memphis claimed the Conference USA crown in 2004, '06, '07, '08 and '09, and Kentucky has captured the SEC six times in 2010, '12, '15, '16, '17 and '20.

Perhaps more impressive is that Calipari has 31 combined regular-season and tournament championships after clinching the

#### **UK Collegiate Awards Under Calipari**

All-America Honors (N	ICAA Recognized)	All-SEC		De'Aaron Fox	2017
DeMarcus Cousins (20	10)	DeMarcus Cousins (2010)	1st (Coaches/AP)	Bam Adebayo	2017
AP (1), NABC (2), USBW	A (2), SN (2)	Patrick Patterson (2010)	1st (Coaches)/2nd (AP)	Kevin Knox	2018
		John Wall (2010)	1st (Coaches/AP)	Shai Gilgeous-Alexander	2018
John Wall (2010)		Terrence Jones (2011)	1st (Coaches/AP)	Tyler Herro	2019
AP (1), NABC (2), USBW	A (2), SN (2)	Brandon Knight (2011)	1st (Coaches)/2nd (AP)	Keldon Johnson	2019
		Anthony Davis (2012)	1st (Coaches/AP)	Tyrese Maxey	2020
Anthony Davis (2012)	(2) (2) (2)	Mike Kidd-Gilchrist (2012)	1st (Coaches/AP)		
AP (1), NABC (2), USBW.	A (2), SN (2)	Terrence Jones (2012)	2nd (Coaches/AP)	NCAA Final Four Team	2042
Michael Kidd Cilebrick (	2012) 40 (2) ((0)4(4 (2)	Doron Lamb (2012)	2nd (Coaches)	Anthony Davis (MVP)	2012 2012
	2012) AP (3), USBWA (2),	Nerlens Noel (2013)	1st (Coaches/AP)	Michael Kidd-Gilchrist	
NABC (3), SN (2)		Julius Randle (2014)	1st (Coaches/AP)	Doron Lamb Julius Randle	2012 2014
Julius Randle (2014)		James Young (2014) Devin Booker (2015)	2nd (Coaches) 2nd (Coaches)	James Young	2014
NABC (3)		Willie Cauley-Stein (2015)	1st (Coaches/AP)	James roung	2014
TVADE (3)		Aaron Harrison (2015)	2nd (Coaches/AP)	NCAA All-Regional	
Willie Cauley-Stein (201	5)	Karl Towns (2015)	1st (Coaches/AP)	DeMarcus Cousins	2010
NABC (1), USBWA (1), S		Tyler Ulis (2016)	1st (Coaches/AP)	John Wall	2010
(=),(=),	(-)	Jamal Murray (2016)	1st (Coaches/AP)	Josh Harrellson	2011
Karl-Anthony Towns (20	015) SN (3)	Malik Monk (2017)	1st (Coaches/AP)	Brandon Knight (MVP)	2011
,		De'Aaron Fox (2017)	1st (Coaches/AP)	DeAndre Liggins	2011
Tyler Ulis (2016)		Bam Adebayo (2017)	2nd (Coaches/AP)	M. Kidd-Gilchrist (MVP)	2012
AP (1), SN (1), USBWA (2	2), NABC (2)	Kevin Knox (2018)	1st (Coaches)	Anthony Davis	2012
		Shai GAlexander (2018)	2nd (Coaches)	Doron Lamb	2012
Malik Monk (2017)		PJ Washington (2019)	1st (Coaches/AP)	Aaron Harrison	2014
SN (2), USBWA (2), NAB	C (2), AP (2)	Tyler Herro (2019)	2nd (Coaches)	Marcus Lee	2014
		Keldon Johnson (2019)	2nd (Coaches)	Julius Randle (MVP)	2014
PJ Washington (2019)		Immanuel Quickley (2020)		Willie Cauley-Stein	2015
SN (3), USBWA (3), NAB	C (3), AP (3)	Nick Richards (2020)	1st (Coaches/AP)	Andrew Harrison	2015
		Tyrese Maxey (2020)	2nd (Coaches)	Karl Towns (MVP)	2015
SEC Player of the Year				De'Aaron Fox	2017
John Wall	2010 (Coaches/AP)	SEC All-Defensive Team	2010	Isaac Humphries	2017
Anthony Davis	2012 (Coaches/AP)	Patrick Patterson	2010	Tyler Herro	2019
Tyler Ulis Malik Monk	2016 (Coaches/AP) 2017 (AP)	DeAndre Liggins Anthony Davis	2011 2012	PJ Washington	2019
Immanuel Quickley	2020 (Coaches)	Michael Kidd-Gilchrist	2012	SEC All-Tournament Tea	ina.
IIIIIIaiidei Quickiey	2020 (Coaches)	Nerlens Noel	2012	John Wall	2010
SEC Defensive Player	of the Vear	Willie Cauley-Stein	2013	Eric Bledsoe	2010
Anthony Davis	2012 (Coaches)	Willie Cauley-Stein	2015	DeMarcus Cousins	2010
Nerlens Noel	2013 (Coaches)	Tyler Ulis	2016	Darius Miller	2011
Willie Cauley-Stein	2015 (Coaches)	Ashton Hagans	2019	Brandon Knight	2011
Tyler Ulis	2016 (Coaches)	Ashton Hagans	2020	Josh Harrellson	2011
Ashton Hagans (shared		Nick Richards	2020	Anthony Davis	2012
٠,				Terrence Jones	2012
SEC Freshman(Coache	s)/Newcomer (AP) of	Coaches' SEC All-Freshma	n Team	Aaron Harrison	2014
the Year		Eric Bledsoe	2010	Julius Randle	2014
DeMarcus Cousins	2010 (Coaches)	DeMarcus Cousins	2010	Willie Cauley-Stein	2015
John Wall	2010 (AP)	John Wall	2010	Aaron Harrison	2015
Terrence Jones	2011 (Coaches/AP)	Brandon Knight	2011	Andrew Harrison	2015
Anthony Davis	2012 (Coaches/AP)	Terrence Jones	2011	Jamal Murray	2016
Nerlens Noel	2013 (Coaches/AP)	Doron Lamb	2011	Tyler Ulis	2016
Julius Randle	2014 (Coaches/AP)	Anthony Davis	2012	Bam Adebayo	2017
Karl-Anthony Towns	2015 (Coaches/AP)	Michael Kidd-Gilchrist	2012	De'Aaron Fox	2017
Malik Monk Kevin Knox	2017 (Coaches/AP) 2018 (Coaches)	Willie Cauley-Stein Archie Goodwin	2013 2013	Dominique Hawkins	2017 2018
Keldon Johnson	2018 (Coaches)	Nerlens Noel	2013	Wenyen Gabriel Shai Gilgeous-Alexander	
Tyler Herro	2019 (Coaches) 2019 (AP)	Alex Poythress	2013	Kevin Knox	2018
Tylel Hello	2013 (AF)	Julius Randle	2014	KEVIII KIIUX	2010
SEC Sixth Man of the	Year	James Young	2014	SEC Tournament MVP	
Darius Miller	2012 (Coaches)	Devin Booker	2015	John Wall	2010
Kyle Wiltjer	2013 (Coaches)	Trey Lyles	2015	Darius Miller	2011
Devin Booker	2015 (Coaches)	Karl-Anthony Towns	2015	Willie Cauley-Stein	2015
	, , , , , , , , , , , , , , , , , , , ,	Tyler Ulis	2015	Tyler Ulis	2016
CoSIDA Academic All-	America	Jamal Murray	2016	De'Aaron Fox	2017
Alex Poythress (2nd)	2016	Malik Monk	2017	Shai Gilgeous-Alexander	2018



SEC regular-season crown in 2020. That trails only Mark Few of Gonzaga (36 titles) among all active coaches. All-time, Calipari trails only the great Adolph Rupp (41) and Few.

#### 30 is the new 20

After defeating Ole Miss 67-62 on Feb. 15, 2020, John Calipari secured his 26th consecutive on-court 20-win season. He leads all active coaches with that streak, ahead of Mike Krzyzewski (24 reached last season), Bill Self (22 reached last season) and Mark Few (22 reached this season).

With a Sweet 16 win over Houston in the 2019 NCAA Tournament, Calipari and the Cats clinched a 30-win season for the fifth time as UK's head coach. Calipari has 11 seasons with 30 or more on-court wins. Only Krzyzewski (15) and Roy Williams (12) have more 30-win seasons as an active head coach. Calipari is the first coach in NCAA Division I history to record five straight on-court 30-win seasons, notching 30 wins in consecutive seasons from 2005-06 to 2009-10.

#### There's No Place Like Home

Since his 1991-92 season at UMass, John Calipari-coached teams have posted a 397-38 (91.3%) record at home. At UK, Coach Cal is 187-17 (91.7%) in Rupp Arena.

In five of Calipari's 12 seasons at Kentucky, the Wildcats have posted an undefeated record at home, including a school-record 19-0 mark during the 2014-15 season.

Calipari owns both of UK's longest winning streaks in the arena. He began his career at UK with a 54-game winning streak at Rupp Arena. It was the longest winning streak since the arena opened in 1976. With a win over Georgia on Feb. 9, 2016, he secured the second-longest streak in the storied building at 34 games (which ended at 42).

	Coach	Streak (Yrs)
1.	John Calipari	54 (2010-13)
2.	John Calipari	42 (2014-17)
3.	Rick Pitino	33 (1992-94)
4.	Joe B. Hall	30 (1981-82)
5.	Rick Pitino	27 (1995-97)

#### Life Away From Home Isn't So Bad Either

As good as John Calipari's team's have been at home, they're pretty good in hostile environments on the road. Dating back to the 2005-06 season, Calipari has recorded a 112-52 (68.3%) record on the road. At neutral-site venues, Kentucky is 79-26 (75.2%) under Calipari.

#### Calipari at No. 1

John Calipari is one of just two coaches (Frank McGuire) to lead three programs to a No. 1 ranking.

Calipari has led seven of his 12 UK teams to the No. 1 ranking and eight of his last 14 teams to the top (he's done it 10 times overall). When Coach Cal's teams are at the top, they're difficult to knock off:

- Calipari is 110-13 (.894) as the top-ranked Associated Press Top 25 coach in the country
- He's 69-8 (.896) when his team is atop the AP Top 25 as UK's head coach
- Calipari tallied a 32-4 mark at UMass at No. 1 and he was 9-1 at Memphis
- He (110) trails only Duke's Mike Krzyzewski (219) in active coaches with victories at No. 1
- Calipari has coached 123 career games as a No. 1 team, fourth most in NCAA history, trailing Krzyzewski (254), John Wooden (228) and Adolph Rupp (127)
- Among coaches who have owned a No. 1 ranking in at least 119 games, Calipari's winning percentage of .894 trails only Wooden (.952) and is ahead of active coach Krzyzewski (.862)
- Calipari is 6-4 vs. the AP top-ranked team in the land, including 3-2 at UK after defeating Michigan State in 2019-20
- According to ESPN, his .600 winning percentage against AP top-ranked teams is the best for any head coach

#### The Success Rate

John Calipari has graduated 100% of the players (20 of 20) who have been eligible to receive their diploma by the end of their senior years and exhausted their athletic eligibility. Of that group, Brad Calipari, Patrick Patterson, Jarrod Polson and Alex Poythress completed their degrees in three years.

In the NCAA's Academic Progress Rate, which measures eligibility, retention and graduation, Kentucky has posted a single-year Academic Progress Rate of 977 or higher in every season under Calipari, including a perfect 1,000 in six of the last seven single-year reports. UK's four-year composite score in the most recent report, which was released in May 2020, was a 994 out of 1,000, earning the team an NCAA academic award for the sixth year in a row for finishing in the top 10% of Division I men's basketball programs. The Wildcats posted a 3.122 grade-point average in the 2020 fall term.

#### Dream Maker

As someone who prides himself on helping young men reach their dreams, John Calipari has helped 52 players earn selection in the NBA Draft during his college coaching career, including 41 in his first 11 seasons at UK, more than any other coach.

- Four No. 1 overall selections (Derrick Rose, John Wall, Anthony Davis and Karl-Anthony Towns) during the nine drafts from 2008 to 2016. No other coach has more than three No. 1 picks
- In 2010, five of his UK players were selected in the first round for the first time in NBA history
- His six players in the 2012 and 2015 NBA drafts are the most in the two-round era
- Churned out 41 NBA Draft picks, 31 first-rounders (more than the entire Big Ten during the same time span), three No.
   1 selections, seven top-five picks and 21 lottery picks at Kentucky
- Of the 66 players who have finished their college careers at Kentucky under Calipari (through the 2019-20 season), 41
  have been selected in the NBA Draft, a 62.1% success rate. Another six of those made the NBA, and the majority of
  the rest were walk-ons
- Of the 28 players at UK who have declared for the NBA Draft after their freshman seasons, 26 have been first-round
  picks. All previous players have played game in the NBA. He is 30 for 32 when including his players from Memphis
- Only coach to produce the top two picks in the same draft (2012 Anthony Davis and Michael Kidd-Gilchrist)
- Produced a top-10 pick in 12 straight drafts from 2008-19, the only school to do so during that time period

#### **Recruiting Trail**

The Wildcats have signed more top-25 players under John Calipari's leadership than any other school. Nearly a quarter of all Rivals' top-10 prospects nationally over the past 12 classes have signed with Coach Cal and the Cats. The following list does not include transfers (freshman signees only).

include transfers (freshman signees		_			
PLAYER (YEAR) Daimion Collins ('21)	ESPN 24	RIVALS 10	<b>247</b> 19	MCD	JB
Nolan Hickman ('21)	61	52	30	Y	
Bryce Hopkins ('21)	32	30	39		
Devin Askew ('20)	26	33	37		Υ
Brandon Boston Jr. ('20) Terrence Clarke ('20)	7 10	5 8	6 10	Y	Y
Cam'Ron Fletcher ('20)	61	49	80	'	'
Isaiah Jackson ('20)	34	28	34		Υ
Lance Ware ('20)	46	36	43		
Kareem Watkins ('20)	NR@	NR@	NR@		
Dontaie Allen ('19) Keion Brooks Jr. ('19)	NR 36	68 29	98 14		Υ
Brennan Canada ('19)	NR@	NR@	NR@		•
Johnny Juzang ('19)	30	34	31		
Tyrese Maxey ('19)	13	10	10 11	Y	Y
Kahlil Whitney ('19) Ashton Hagans ('18)	12 20	14 13	12	Υ	Υ
Tyler Herro ('18)	30	36	38		Υ
Keldon Johnson ('18)	7	15	18	Υ	Υ
EJ Montgomery ('18)	14	11	6	Υ	
Zan Payne ('18)	NR	NR	NR 10	V	
Immanuel Quickley ('18) Jemarl Baker Jr. ('17)	25 66	22 82	19 90	Υ	
Hamidou Diallo ('17)	11~	10~	11		
Shai Gilgeous-Alexander ('17)	35	34	20		
Quade Green ('17)	24	22	33	Υ	Υ
Kevin Knox (17)	10 17	10 17	18 15	Y	Y
Nick Richards ('17) Jarred Vanderbilt ('17)	19	14	12	Y	Y
PJ Washington ('17)	12	15	9	Y	Y
Bam Adebayo ('16)	5	7	12	Υ	Υ
Brad Calipari ('16)	NR	NR	NR	.,	.,
De'Aaron Fox ('16) Wenyen Gabriel ('16)	6 14	6 13	6 14	Υ	Y
Sacha Killeya-Jones ('16)	24	24	25	Υ	'
Malik Monk ('16)	9	9	10	Υ	Υ
Tai Wynyard ('16)	NR	NR	NR		
Isaiah Briscoe ('15)	13	10	16	Υ	Υ
Jonny David ('15) Isaac Humphries ('15)	NR@ 49	NR@ NR^	NR@ 62		
Skal Labissière ('15)	2	1	2		Υ
Charles Matthews ('15)	42	48	74		Υ
Jamal Murray ('15)	NA^	9	10	.,	.,
Devin Booker ('14) Trey Lyles ('14)	18 6	29 13	22 17	Y Y	Y Y
Karl-Anthony Towns ('14)	9	5	2	Ý	Ý
Tyler Ulis ('14)	25	21	20	Υ	Υ
EJ Floreal ('13)	NR@	NR@	NR@		
Aaron Harrison ('13) Andrew Harrison ('13)	9 5	7 5	5 3	Y Y	Y Y
Dominique Hawkins ('13)	NR	NR	151	'	'
Dakari Johnson ('13)	7	9	8	Υ	Υ
Marcus Lee ('13)	25	19	14	Υ	Υ
Julius Randle ('13)	3	2	2	Υ	Υ
Derek Willis ('13) James Young ('13)	NR 8	115 11	58 10	Υ	Υ
Archie Goodwin ('12)	15	14	18	Ÿ	Ÿ
Willie Cauley-Stein ('12)	40	40	47		
Nerlens Noel ('12)	1	2	1	.,	Y
Alex Poythress ('12) Anthony Davis ('11)	13 1	8 2	7 1	Y	Y Y
Michael Kidd-Gilchrist ('11)	4	3	2	Ÿ	Ý
Sam Malone ('11)	NR@	NR@	NR@		
Brian Long ('11)	NR@	NR@	NR@		
Marquis Teague ('11)	8 19	5 22	6 21	Y Y	Y
Kyle Wiltjer ('11) Terrence Jones ('10)	9	13	8*	Y	Y
Enes Kanter ('10)	25	3	3*	•	•
Brandon Knight ('10)	4	6	6*	Υ	Υ
Doron Lamb ('10)	29 NB@	21	28* NR*@	Υ	Υ
Jarrod Polson ('10) Stacey Poole, Jr. ('10)	NR@ 51	NR@ 33	NR*@ 67*		
Eric Bledsoe ('09)	NR	23	37*		
DeMarcus Cousins ('09)	4	2	3*	Υ	Υ
Jon Hood ('09)	92	40	46*		١,
Daniel Orton ('09)	13 5	22 1	17* 2*		Y
John Wall ('09)	J	1	4		ı
Top-10 Players	23		25		
Top-25 Players	45 57		47 60		
Top-50 Players McDonald's All-Americans	31	01	U	39	
Jordan Brand Classic All-Americans					44

<sup>\*</sup> Scout.com ranking | ~ final ranking in the 2017 class before early enrollment | ^ reclassified after final rankings were released @ originally joined team as walk-on



• Eight of his former players have been named NBA All-Stars (26 total and all since 2010), five have been tabbed All-NBA, three have been named NBA Rookie of the Year, and 14 players from Calipari's first 10 teams at Kentucky have made the NBA All-Rookie teams. Derrick Rose was named NBA MVP in 2011 and Anthony Davis won NBA All-Star MVP honors in 2017

#### **Developing Talent**

John Calipari hasn't just signed the best talent in the country while he's been at Kentucky; he's been the best at developing that talent and getting it ready for the next level.

Of the 39 top-25 Rivals.com players Kentucky has signed who have completed their college eligibility at UK, 33 were drafted and 26 were selected in the first round. But that's only half the story. Calipari's players don't just make it to the pros; they're better prepared than anyone else. The proof is in the numbers.

Entering the 2020-21 NBA season, Calipari's NBA pros had amassed nearly \$3 billion in career NBA contracts, which doesn't include endorsement deals and overseas contracts. Of his UK players in the NBA, they have nearly \$2.6 billion in career contracts.

There's more: Of UK's 21 lottery picks in the Calipari era, 16 have earned second contracts in the NBA with nine of them cashing in on max contracts. Of the four who haven't earned second contracts, all have been drafted in the last five years and still on their rookie deal. Over the last 11 years, there have been 27 lottery picks who earned max contracts in the NBA. Nine of them attended Kentucky.

#### **Double-Digit Win Streaks**

John Calipari's teams have posted 19 streaks of 10 or more wins at Kentucky, Memphis and UMass, including seven at UK. They have won 15 or more straight games nine times, 20 or more six times, 25 or more five times, and 30 or more one time. Of course, the most famous streak was the 38-0 start during the 2014-15 season.

1. 38 Kentucky, 2014-15	6. 24 Kentucky, 2011-12	T10. 14 UMass, 1991-92	T16. 10 Kentucky, 2018-19
2. 27 Memphis, 2008-09	7. 19 Kentucky, 2009-10	T12. 12 Memphis, 2007-08	T16. 10 Kentucky, 2010-11
T3. 26 Memphis, 2007-08	8. 16 UMass, 1994-95	T12. 12 Memphis, 2002-03	T16. 10 Memphis, 2001-02
T3. 26 UMass, 1995-96	9. 15 Memphis, 2005-06	T12. 12 UMass, 1992-93	T16. 10 UMass, 1993-94
5. 25 Memphis, 2006-07	T10. 14 Kentucky, 2016-17	15. 11 Memphis, 2003-04	

#### Calipari Knows Defense

Defense has always been a staple of John Calipari-coached teams. Dating back to complete NCAA records beginning in 2001-02, Calipari's teams have been among national leaders in several critical defensive categories. Rankings are through games on Feb. 27.

Year	FG% Def.	3PT FG% Def.	Rebound Margin	Scoring Margin	Blocks
2001-02 (UM)	13th (39.5)	N/A (29.3)	11th (+6.6)	15th (+11.2)	54th (4.4)
2002-03 (UM)	28th (40.6)	N/A (29.3)	44th (+4.1)	32nd (+8.0)	26th (5.1)
2003-04 (UM)	34th (40.5)	N/A (35.8)	58th (+3.4)	48th (+7.1)	20th (5.0)
2004-05 (UM)	4th (38.4)	N/A (32.7)	75th (+2.9)	62nd (+5.9)	13th (5.4)
2005-06 (UM)	2nd (38.0)	N/A (30.3)	9th (+6.7)	5th (+14.6)	8th (6.4)
2006-07 (UM)	12th (39.0)	N/A (31.3)	28th (+5.3)	5th (+5.8)	12th (5.9)
2007-08 (UM)	12th (39.1)	N/A (30.2)	16th (+6.2)	2nd (+18.0)	8th (6.1)
2008-09 (UM)	1st (37.1)	10th (30.0)	19th (+6.1)	2nd (+16.3)	7th (6.0)
2009-10 (UK)	3rd (37.8)	47th (31.3)	4th (+8.1)	6th (+14.3)	4th (7.2)
2010-11 (UK)	15th (39.4)	59th (32.4)	60th (+3.6)	13th (+11.4)	3rd (6.3)
2011-12 (UK)	1st (37.4)	67th (31.8)	12th (+6.8)	1st (+16.8)	1st (8.6)
2012-13 (UK)	30th (39.2)	104th (32.4)	48th (+4.3)	48th (+8.2)	3rd (6.6)
2013-14 (UK)	59th (41.1)	67th (32.2)	2nd (+9.4)	43rd (+8.2)	13th (5.9)
2014-15 (UK)	1st (35.4)	3rd (27.1)	15th (+6.8)	1st (+20.1)	2nd (6.9)
2015-16 (UK)	24th (39.7)	75th (32.6)	39th (+5.2)	17th (+11.4)	6th (5.8)
2016-17 (UK)	98th (42.4)	12th (30.6)	39th (+4.7)	9th (+13.4)	15th (5.3)
2017-18 (UK)	14th (40.4)	4th (30.1)	40th (+5.1)	68th (+6.5)	31st (4.8)
2018-19 (UK)	19th (40.0)	189th (34.3)	4th (+9.4)	21st (+11.1)	21st (4.8)
2019-20 (UK)	20th (39.4)	58th (30.7)	58th (+4.2)	40th (+8.3)	17th (4.9)
2020-21 (UK)	51st (40.9)	56th (31.2)	97th (+3.0)	214th (-0.5)	1st (6.2)

#### Calipari Nearly Perfect vs. Former Assistants

John Calipari has made it known that he doesn't enjoy coaching against friends. That hasn't stopped him from winning anyway. Calipari is 17-1 all-time when coaching against former assistants. He suffered his first and only loss to a former assistant against former Memphis assistant Josh Pastner, now the head coach of Georgia Tech, on Dec. 6, 2020.

Orlando Antigua - 1-0 Tony Barbee - 8-0 Bruiser Flint - 2-0 Derek Kellogg - 1-0 Chuck Martin - 2-0 Josh Pastner - 1-1 Steve Roccaforte - 2-0

#LaFamilia NBA Awards							
NBA Player of the Year		PJ Washington (2nd)	2020	Marcus Camby (2nd)	2006	Derrick Rose	2011
Derrick Rose	2011	Shai Gilgeous-Alexander (2nd) Jamal Murray (2nd)	2019 2017	Marcus Camby (2nd)	2005	Derrick Rose	2010
NBA Rookie of the Year		Karl-Anthony Towns (1st)	2016	NBA All-Star Team		All-Star Game MVP	
Karl-Anthony Towns	2016	Devin Booker (1st)	2016	Devin Booker	2021	Anthony Davis	2017
Tyreke Evans	2010	Willie Cauley-Stein (2nd)	2016	Anthony Davis	2021	•	
Derrick Rose	2009	Nerlens Noel (1st)	2015	Julius Randle	2021	Rising Stars Challenge MVP	
		Anthony Davis (1st)	2013	Bam Adebayo	2020	Jamal Murray	2017
NBA Defensive Player of the Year		Michael Kidd-Gilchrist (2nd)	2013	Devin Booker	2020	John Wall	2011
Marcus Camby	2007	Brandon Knight (1st)	2012	Anthony Davis	2020	Tyreke Evans	2010
		DeMarcus Cousins (1st)	2011	Anthony Davis	2019		
NBA Cares Community Assist Award		John Wall (1st)	2011	Karl-Anthony Towns	2019	Slam Dunk Contest Winner	
DeMarcus Cousins	2017	Eric Bledsoe (2nd)	2011	DeMarcus Cousins	2018	Hamidou Diallo	2019
John Wall	2016	Tyreke Evans (1st)	2010	Anthony Davis	2018	John Wall	2014
		Derrick Rose (1st)	2010	Karl-Anthony Towns	2018		
All-NBA Team		Marcus Camby (1st)	1997	John Wall	2018	3-Point Contest Winner	
Anthony Davis (1st)	2020			DeMarcus Cousins	2017	Devin Booker	2018
Anthony Davis (1st)	2018	All-NBA Defensive Team		Anthony Davis	2017		
Karl-Anthony Towns (3rd)	2018	Bam Adebayo (2nd)	2020	John Wall	2017	Skills Challenge Winner	
Anthony Davis (1st)	2017	Anthony Davis (1st)	2020	DeMarcus Cousins	2016	Bam Adebayo	2020
John Wall (3rd)	2017	Eric Bledsoe (2nd)	2020	Anthony Davis	2016	Karl-Antony Towns	2016
DeMarcus Cousins (2nd)	2016	Eric Bledsoe (1st)	2019	John Wall	2016		
Anthony Davis (1st)	2015	Anthony Davis (1st)	2018	DeMarcus Cousins	2015		
DeMarcus Cousins (2nd)	2015	Anthony Davis (2nd)	2017	Anthony Davis	2015		
Derrick Rose (1st)	2012	Anthony Davis (2nd)	2015	John Wall	2015		
Derrick Rose (1st)	2011	John Wall (2nd)	2015	Anthony Davis	2014		
All-NBA Rookie Team		Marcus Camby (1st)	2008	John Wall	2014		
Tyler Herro (2nd)	2020	Marcus Camby (1st)	2007	Derrick Rose	2012		



A "players-first" coach with a penchant for helping people reach their dreams, John Calipari, a Naismith Memorial Basketball Hall of Famer, has guided six teams to the Final Four, led one to a national championship and helped 52 players earn selection in the NBA Draft during his 28-year college coaching career.

Calipari guided Kentucky to its eighth national championship and his first national title in 2012. In becoming only the second coach in NCAA history to lead three different schools to the Final Four, he has racked up nearly 800 on-court victories, 20 NCAA Tournament on-court appearances, six Final Fours and numerous national coach of the year honors.

From UMass to Memphis and now Kentucky, Calipari's career has been successful throughout, but his most recent run in Lexington has been the best stretch of his career. During Calipari's first 11 seasons at UK, he's led all coaches in NCAA Tournament wins (31), Final Fours (four), Elite Eights (seven) and Sweet 16s (eight). He's in the top three in total wins (330) in that time span.

In 2015, Coach Cal led college basketball's first ever 38-0 team, and became one of just three coaches to make four Final Fours in a five-year span. At the end of the season, Calipari became the 96th coach to join the Naismith Memorial Basketball Hall of Fame.

While building a program out of obscurity at Massachusetts, laying the foundation at Memphis and restoring luster at the sport's greatest program at Kentucky, he totaled the second-most wins in NCAA history in the first 20 years of a college coaching career.

Quite honestly, though, Calipari's on-court success overshadows a much more significant picture.

In his goal to lead a players-first program, he has helped more than 50 young men realize their dreams and reach the NBA level with 52 players earning NBA Draft selections, including a record five first-round draft picks in 2010. Two years later, six Wildcats heard their names called at the 2012 draft, the most in the two-round draft era. UK, with Calipari's help, would tie those six picks again in 2015, including a record-tying four lottery selections. His four No. 1 overall picks are more than any other coach, and he's had 41 players drafted during his first 11 years at Kentucky, including 31 first-round picks, more than the entire Big Ten combined in that time span.

Calipari's players have entered the league NBA-ready. His players have garnered 26 All-Star selections -- all since 2010 -- with Anthony Davis winning the game's MVP honor in 2017. Derrick Rose was named NBA MVP in 2011. Five of his players have been tabbed All-NBA, three have been named NBA Rookie of the Year, and 14 players from Calipari's first 10 teams at Kentucky have made the NBA All-Rookie teams.

Much like he did at UMass, where his players graduated at nearly 80%, Calipari has stressed academics. Fifteen of his last 18 seniors at Memphis earned their bachelor's degrees, and all 18 players at UK who were eligible to graduate by the end of their senior years walked away with a diploma in hand, including four players who earned their degree in just three years. Calipari's teams routinely have posted a combined team grade-point average of 3.0 or better.

Calipari has raised millions of dollars to help the lives of those in need in the Commonwealth and beyond. He has had a particular passion to assist those impacted by natural disasters. For instance, in 2010, he used a telethon to raise more than \$1 million for victims of the devastating earthquake in Haiti. He followed that up with telethons in 2012, raising \$1 million for victims of Superstorm Sandy, and in 2017, for victims of Hurricane Harvey.

Calipari launched his foundation in 2012, and since then the foundation has worked with several key partners and donated more than \$1.5 million, a figure that does not include matching funds that have been contributed from individuals and corporations. In 2013, Calipari initiated hosting an annual alumni weekend around his basketball fantasy experience with the intent to raise money for charity. After generating \$350,000 for selected organizations and charities during the inaugural game, the weekend has generated millions of dollars for charity since its inception.

In 2019, when federal workers were without pay due to a government shutdown, he, his wife and his foundation assisted workers with financial help and grocery gift cards. He and his wife, Ellen, teamed up with Fayette County Public Schools to help families in need during the COVID-19 pandemic.

His latest efforts include spearheading the creation of the John McLendon Minority Leadership Initiative, a nation-wide coach-driven initiative to provide minorities a jump-start to their careers through practical experiences, opportunities to build their network and instilling the values of John McLendon: integrity, education, leadership and mentorship. Participants in the initiative will be known as MLI Future Leaders.

In 2017, Coach Cal was named the head coach of the 2017 USA Basketball Men's U19 World Cup Team, which finished third at the 2017 FIBA U19 World Cup in Cairo.

Author of five books, including the New York Times Best Seller "Players First: Coaching from the Inside Out," Calipari is a master of communication and maximizing talent. He lives by the motto that "it's never a matter of how far you have fallen, but instead it's about how high you bounce back."



#### **BIOGRAPHICAL INFORMATION**

Date of Birth: Feb. 10, 1959 | Wife: Ellen

Children: Erin, Megan, Brad

Education

Clarion State (1982)

#### **Head Coaching Experience**

University of Massachusetts (1989-96) New Jersey Nets (NBA) (1997-99) University of Memphis (2001-09) University of Kentucky (2010-present)

#### COACHING AWARDS

- NABC District 20 Coach of the Year
- USBWA District IV Coach of the Year
- 2020 SEC Coach of the Year (Coaches)
- 2019 The Sporting News Coach of the Decade
- 2018 Naismith Hall of Fame 'Service Above Self' Honoree
- 2018 NABC Metropolitan Award
- 2015 Naismith Memorial Basketball Hall of Fame Inductee
- 2015 AP National Coach of the Year
- 2015 Naismith National Coach of the Year
- 2015 NABC National Coach of the Year
- 2015 The Sporting News National Coach of the Year
- 2015 Adolph Rupp National Coach of the Year
- 2015 SEC Coach of the Year (AP/Coaches)
- 2015 USBWA District IV Coach of the Year
- 2012 Nell & John Wooden Coach of the Year Leadership Award
- 2012 Naismith National Coach of the Year Finalist
- 2012 SEC Coach of the Year (AP/Coaches)
- 2010 Adolph Rupp National Coach of the Year
- 2010 Naismith National Coach of the Year Finalist
- 2010 SEC Coach of the Year (AP)
- 2010 Sporting News SEC Coach of the Year
- 2010 Yahoo! Sports SEC Coach of the Year
- 2010 USBWA District IV Coach of the Year
- 2009 NABC National Co-Coach of the Year
- 2009 Sports Illustrated National Coach of the Year
- 2009 Phelan National Coach of the Year
- 2009 Iba National Coach of the Year Finalist
- 2009 C-USA Coach of the Year
- 2008 Naismith National Coach of the Year
- 2008 C-USA Coach of the Year
- 2008 Iba National Coach of the Year Finalist
- 2008 Phelan National Coach of the Year Finalist
- 2007 Phelan National Coach of the Year Finalist
   2007 USBWA District IV Coach of the Year
- 2007 Basketball Times South Region Coach of the Year
- 2006 C-USA Coach of the Year
- 2004 NABC District 7 Coach of the Year
- 1996 Naismith National Coach of the Year
- 1996 NABC National Coach of the Year
- 1996 The Sporting News National Coach of the Year
- 1996 Atlantic 10 Coach of the Year
- 1995 Naismith National Coach of the Year Finalist
- 1994 Naismith National Coach of the Year Finalist
- 1994 Atlantic 10 Coach of the Year
- 1993 USBWA District I Coach of the Year
- 1993 Atlantic 10 Coach of the Year
- 1992 Eastern Basketball Coach of the Year



#### NCAA DIVISION I ACTIVE WINNINGEST COACHES

(On-court by percentage - min. 10 yrs. at Division I level)

NO.	COACH/TEAM	YRS.	PCT.
1.	Mark Few/Gonzaga	21	.828
2.	John Calipari/Kentucky	28	.781
3.	Roy Williams/UNC	32	.778
4.	Mike Krzyzewski/Duke	45	.768
	Bill Self/Kansas	27	.768

\*numbers at the conclusion of the 2019-20 season

#### **SINCE 2005-06...**

Since the 2005-06 season, John Calipari's on-court record ranks him as the winningest coach. Totals through games on Feb. 27.

	СОАСН	RECORD
1.	John Calipari	475-105
2.	Bill Self	472-101
3.	Mark Few	464-87
4.	Mike Krzyzewski	447-113
5.	Roy Williams	430-144

# MISCELLANEOUS ON-COURT RECORDS

Overall On-Court Record:	783-231 (.772)
March/April Record:	164-48 (.774)
NCAAT Record:	56-19 (.747)
Record in Conference Games:	366-115 (.761)
<b>Record in Conference Tournament:</b>	57-12 (.826)

- Calipari owns the NCAA's most single-season wins with 38, tying his own record (Memphis in '08 and UK in '12) in 2015 with 38 wins. He owns the most single-season wins at UMass. Memphis and UK
- Calipari is the winningest coach in NCAA Division I history for a five-year span with 173 victories (2008-12)
- Calipari is the first coach in NCAA Division I history to record five straight on-court 30-win seasons. Memphis hit the 30-win plateau from 2006-09
- Calipari is one of only two coaches (Rick Pitino) to lead three different schools to a Final Four
- Calipari is one of only three coaches (John Wooden, Mike Kzryzewski) to go to four Final Fours in five seasons
- Calipari has advanced to the Sweet 16 in 12 of the last 14
   NCAA Tournaments and the Elite Eight in 10 of the last 14
- Calipari started with a 54-0 record in Rupp Arena as head coach of the Wildcats
- Calipari has helped 41 players earn selection in the NBA
   Draft (31 first-round picks) over the last 11 seasons
- Calipari has more wins (327) in a 10-year period (2006-15) than any other coach in college basketball history
- Calipari is the fourth-fastest NCAA Division I men's basketball coach to reach 300 victories at a single school
- Calipari's 31 combined regular season and tournament league titles trail only Mark Few (36) of Gonzaga for the most among active coaches
- Calipari became the fourth-fastest coach to 700 on-court wins, behind Adolph Rupp, Jerry Tarkanian and Roy Williams
- Calipari has the second-most wins in school history, behind only Adolph Rupp
- Calipari's 31 NCAA Tournament wins are the most in school history. Rupp had 30

#### **CAL IN CONFERENCE**

	CONFERENCE	Tournament	Conference
SEC COACHES	CHAMPIONSHIPS	Championships	Coach of the Year
Nate Oats, Alabama	3	3	2
Eric Musselman, Arkansas	3	1	1
Bruce Pearl, Auburn	8	3	7
Michael White, Florida	3	0	3
Tom Crean, Georgia	3	0	3
John Calipari, Kentucky	16	15	10
Will Wade, LSU	1	0	1
Cuonzo Martin, Missouri	1	0	1
Kermit Davis, Ole Miss	7	4	4
Ben Howland, Mississippi State	7	4	3
Frank Martin, South Carolina	0	0	1
Rick Barnes, Tennessee	4	1	6
Buzz Williams, Texas A&M	1	0	0
Jerry Stackhouse, Vanderbilt	0	0	0
TOTALS	57	31	42

#### **CALIPARI VS. ALL OPPONENTS**

Abilene Christian1-0
Alabama17-6
Albany1-0
Arizona1-1
Arizona State2-1
Arkansas13-7
Arkansas-Little Rock3-0
Arkansas-Pine Bluff1-0
Arkansas State4-0
Auburn13-5
Austin Peay6-1
Baylor1-2
Belmont2-0
Boise State1-0
Boston7-1
Boston College2-0
Bradley 1-0
Bucknell1-0
Buffalo 3-0
BYU1-0
Cal State Northridge 1-0
Canisius1-0
Central Conn. St2-0
Charlotte2-3
Chattanooga2-0
Christian Brothers2-0
Cincinnati6-7
Cleveland State4-0
Coastal Carolina1-0
Colorado1-1
Colorado State0-1
Columbia1-0
Connecticut2-5
Coppin State1-0
Cornell1-0
Dartmouth1-0
Davidson1-0
Dayton1-0
DePaul4-2
Detroit1-0
Drexel2-0
Duke1-3
Duquesne 12-4
East Carolina7-0
East Tennessee State4-0
Eastern Kentucky4-0
Eastern Michigan2-0 Evansville0-1
Fairfield1-0
Fairleigh Dickinson1-0 Florida20-9
Florida State1-1
Florida State0-1
Fordham5-0
ruiuiaiii5-0

Fort Wayne .....

Furman 1-0	
George Mason1-0	
George Washington8-9	
Georgetown2-1	
Georgia19-3	
Georgia Tech2-2	
Gonzaga4-0	
Grand Canyon1-0	
Hampton1-0	
Hartford2-0	
Harvard2-0	
Hofstra1-0	
Holy Cross4-1	
Houston17-3	
Howard1-0	
Illinois1-1	
Illinois State1-0	
Indiana3-2	
lowa0-1	
lowa State2-0	
Jackson State2-0	
Kansas4-7	
Kansas State2-1	
Keene State1-0	
Kentucky2-4	
La Salle3-0	
Lafayette (Pa.)1-0	
Lamar5-0	
LIU-Brooklyn1-0	
Lipscomb1-0 Long Beach State1-0	
Louisiana Tech1-1 Louisville17-8	
Loyola1-0	
Lowell2-1	
LSU13-3	
Manhattan2-0	
Marist2-0	
Marquette3-1	
Marshall6-0	
Maryland5-3	
Massachusetts1-0	
Memphis 1-0	
Miami (Fla.)0-1	
Miami (Ohio)2-0	
Michigan1-0	
Michigan State3-1	
Middle Tennessee3-0	
Milwaukee1-0	
Mississippi State16-0	
Mississippi Valley St1-0	
Missouri10-4	
Monmouth2-0	
Montana State1-0	
Morehead State3-0	

Mount St. Mary's	1-0
Murray State	
Nevada	1-0
New Hampshire	5-0
New Mexico	
New Orleans	
NJIT	
North Carolina	7 /
North Carolina State	
North Dakota	
North Texas	
North lexas Northeastern	
Northern Kentucky	
Northwestern State	
Notre Dame	
Oakland	
Ohio State	
Oklahoma	
Oklahoma State	
Old Dominion	
Ole Miss	
Oral Roberts	
Oregon State	
Pennsylvania	
Penn State	
Pepperdine	
Pittsburgh	
Portland	
Princeton	2-0
Providence	
Purdue	2-1
Radford	1-0
Rhode Island	
Rice	4-0
Richmond	1-1
Rider	1-0
Robert Morris	1-1
Rutgers	11-4
Saint Louis	
Sam Houston State	1-0
Samford	3-0
Santa Clara	
Savannah State	
Seton Hall	
Siena	
SMU	
South Carolina	
Southern Cal	
South Connecticut	1-0
Southeastern Louisiana	
Southern Illinois	
Southern Miss	
Southwest Texas St	
St. Bonaventure	
St. John's	
Jt. JUIII 3	1-0

t. 303cpii 3 13 3
t. Mary's1-0
t. Peter's1-0
tanford3-2
tephen F. Austin1-0
tony Brook1-0
yracuse3-2
CU7-1
emple13-11
ennessee18-13
ennessee State1-0
ennessee Tech1-0
exas2-2
exas A&M10-3
exas Tech1-0
owson State1-0
roy1-0
ulane16-0
ulsa11-1
JAB15-3
JCF5-0
JCLA4-4
JIC1-0
JNC Asheville2-0 JNC Greensboro2-0
JNC Wilmington1-0
JSF10-1
Jtah2-2
Jtah Valley2-0
JTEP5-0
JT Arlington3-0
JT Martin5-0
/alparaiso1-0
/anderbilt21-4
/ermont3-0
/illanova2-0
/irginia0-1
'irginia Tech3-0
'MI1-0
Vake Forest2-1
Vashington1-0
Vest Virginia13-7
Vestern Kentucky2-0
Vichita State2-0
Vinthrop3-0
Visconsin1-1
Vofford2-0
Vright State1-0
avier2-2
ale1-0

St. Joseph's ......15-5



# INDIVIDUAL GAME RECORDS CAL ERA

MOST POINTS			
Pts.	Player vs. Opponent	Date	
47	Malik Monk vs. North Carolina	12/17/16	
39	De'Aaron Fox vs. UCLA	3/24/17	
37	Malik Monk vs. GEORGIA	1/31/17	
35	Jamal Murray vs. FLORIDA	2/6/16	
35	Terrence Jones vs. AUBURN	1/11/11	
34	Kevin Knox at West Virginia	1/27/17	
34	Malik Monk at Ole Miss	12/29/16	
33	Malik Monk vs. FLORIDA	2/25/17	
33	Jamal Murray at Vanderbilt	2/27/16	
33	Jamal Murray vs. Ohio State	12/19/15	
32	Doron Lamb vs. WINTHROP	12/22/10	
30	Immanuel Quickley at Texas A&M	2/25/20	
30	Shai Gilgeous-Alexander vs. VANDERBILT	1/30/18	
30	Tyler Ulis vs. Texas A&M	3/13/16	
30	Brandon Knight vs. West Virginia	3/19/11	

SEC: 37, Malik Monk vs. GEORGIA, 1/31/17 Postseason: 39, De'Aaron Fox vs. UCLA, 3/24/17 SEC Tourney: 30, Tyler Ulis vs. Texas A&M, 3/13/16 NCAA Tourney: 39, De'Aaron Fox vs. UCLA, 3/24/17 Rupp Arena: 37, Malik Monk vs. GEORGIA, 1/31/17 On the Road: 34, Kevin Knox at West Virginia, 1/27/17 Neutral: 47, Malik Monk vs. North Carolina, 12/17/16 SEC Road: 34, Malik Monk at Ole Miss, 12/29/16 Ranked Opp.: 47, Malik Monk vs. North Carolina, 12/17/16 Freshman: 47, Malik Monk vs. North Carolina, 12/17/16 Sophomore: 30, Immanuel Quickley at Texas A&M, 2/25/20 Junior: 27, Nick Richards vs. MISSISSIPPI STATE, 2/4/20 Senior: 25, Alex Poythress at Alabama, 1/19/16
Opener: 26, Tyrese Maxey vs. Michigan State, 11/5/19 SEC Opener: 34, Malik Monk at Ole Mis, 12/29/16 \*\*In some cases, the most recent occurrence is listed

#### MOST POINTS IN AN SEC GAME

Pts.	Player vs. Opponent	Date
37	Malik Monk vs. GEORGIA	1/31/17
35	Jamal Murray vs. FLORIDA	2/6/16
35	Terrence Jones vs. AUBURN	1/11/11
34	Malik Monk at Ole Miss	12/29/16
33	Malik Monk vs. FLORIDA	2/25/17
33	Jamal Murray at Vanderbilt	2/27/16
30	Immanuel Quickley at Texas A&M	2/25/20
30	Shai Gilgeous-Alexander vs. VANDERBILT	1/30/18
29	Tyler Herro vs. ARKANSAS	2/26/19
28	Jamal Murray vs. TENNESSEE	2/18/16
28	Anthony Davis vs. VANDERBILT	2/25/12

#### MOST POINTS IN A HALF

Pts.	Player vs. Opponent	Date
30	Malik Monk <sup>2</sup> vs. FLORIDA	2/25/17
27	Malik Monk <sup>1</sup> vs. North Carolina	12/17/16
27	Jamal Murray <sup>2</sup> vs. Ohio State	12/19/15
25	Nick Richards <sup>2</sup> vs. MISSISSIPPI STATE	2/4/20
24	De'Aaron Fox <sup>2</sup> vs. UCLA	3/24/17
24	Malik Monk <sup>1</sup> at Ole Miss	12/29/16
23	Malik Monk <sup>2</sup> vs. GEORGIA	1/31/17
23	Julius Randle <sup>2</sup> vs. Michigan State	11/12/13
22	Immanuel Quickley <sup>2</sup> vs. FLORIDA	2/22/20
22	Terrence Jones <sup>2</sup> vs. AUBURN	1/11/11
22	Eric Bledsoe <sup>2</sup> vs. MOREHEAD STATE	11/13/09
	1 / First Half; 2 / Second Half	

#### MOST POINTS OFF THE BENCH

Pts.	Player vs. Opponent	Date
35	Terrence Jones vs. AUBURN	1/11/11
32	Doron Lamb vs. WINTHROP	12/22/10
28	PJ Washington vs. Auburn	3/31/19
27	Malik Monk vs. VANDERBILT	2/28/17
26	Tyrese Maxey vs. Michigan State	11/5/19
26	Kyle Wiltjer at Ole Miss	1/29/13
24	Shai Gilgeous-Alexander vs. LOUISVILLE	12/29/17
24	Kyle Wiltjer vs. LOYOLA	12/22/11
24	Doron Lamb at North Carolina	12/4/10
23	Keion Brooks Jr. vs. TENNESSEE	2/6/21
23	Dontaie Allen at Mississippi State	1/2/21
23	Immanuel Quickley vs. MISSOURI	1/4/20
23	Wenyen Gabriel vs. Alabama	3/10/18
23	Kyle Wiltjer vs. LIPSCOMB	12/15/12

#### **MOST 3-POINTERS MADE**

3's	Player vs. Opponent	Date
8	Immanuel Quickley at Texas A&M	2/25/20
8	Malik Monk vs. North Carolina	12/17/16
8	Jamal Murray vs. FLORIDA	2/6/16
8	Eric Bledsoe vs. ETSU	3/18/10

#### MOST FREE THROWS

FTs	Player vs. Opponent	Date
14	Olivier Sarr vs. VANDERBILT	1/5/21
14	Immanuel Quickley vs. MISSISSIPPI STATE	2/4/20
14	Tyler Ulis at Arkansas	1/21/16
13	Nick Richards vs. MISSISSIPPI STATE	2/4/20
13	Keldon Johnson vs. TENNESSEE STATE	11/23/18
13	De'Aaron Fox vs. UCLA	3/24/17
13	Julius Randle at Ole Miss	2/18/14
13	Julius Randle vs. BELMONT	12/21/13

Rebs	Player vs. Opponent	Date
19	Nick Richards vs. SOUTHERN ILLINOIS	11/9/18
19	Michael Kidd-Gilchrist vs. LOUISVILLE	12/31/11
18	PJ Washington vs. VMI	11/18/18
18	Bam Adebayo vs. Northern Kentucky	3/17/17
18	Anthony Davis vs. CHATTANOOGA	12/17/11
18	DeMarcus Cousins vs. LOUISVILLE	1/2/10
18	Patrick Patterson vs. RIDER	11/21/09
18	DeMarcus Cousins vs. SAM HOUSTON STATE	11/19/09
17	Keldon Johnson vs. AUBURN	2/23/19
17	Terrence Jones vs. Notre Dame	12/8/10
17	Terrence Jones at Washington	11/23/10
16	Wenyen Gabriel vs. AUBURN	1/14/17
16	Julius Randle vs. LSU	3/14/14
16	Julius Randle vs. UNC ASHEVILLE	11/8/13
16	Nerlens Noel vs. BAYLOR	12/1/12
16	Anthony Davis vs. Kansas	4/2/12
16	Anthony Davis vs. LITTLE ROCK	1/3/12

SEC: 17. Keldon Johnson vs. AUBURN, 2/23/19 Postseason: 18, Bam Adebayo vs. NKU, 3/17/17 SEC Tourney: 16, Julius Randle vs. LSU, 3/14/14 NCAA Tourney: 18, Bam Adebayo, vs. NKU, 3/17/17 Rupp Arena: 19, Nick Richards vs. SOUTHERN ILLINOIS, 11/9/18 On the Road: 17, Terrence Jones at Washington, 11/23/10 SEC Road: 15, Bam Adebayo at Missouri, 2/21/17 Ranked Opp.: 19, Michael Kidd-Gilchrist vs. LOUISVILLE, 12/31/11 Freshmar: 19, Michael Kidd-Gilchrist vs. LOUISVILLE, 12/31/11 Sophomore: 19, Nick Richards vs. SOUTHERN ILLINOIS, 11/9/18

Junior: 18, Patrick Patterson vs. RIDER, 11/21/09 Senior: 14, Josh Harrellson at Arkansas, 2/23/11 Opener: 16, Julius Randle vs. UNC ASHEVILLE, 11/8/13 SEC Opener: 13, Lance Ware at Mississippi State, 1/2/21 \*\*In some cases, the most recent occurrence is listed

#### MOST OFFENSIVE REBOUNDS

Rebs	Player vs. Opponent	Date
9	Nick Richards vs. SOUTHERN ILLINOIS	11/9/18
9	Willie Cauley-Stein vs. ARKANSAS	2/27/14
9	DeMarcus Cousins vs. OLE MISS	2/2/10
9	Patrick Patterson vs. RIDER	11/21/09
8	Bam Adebayo vs. UT MARTIN	11/25/16
8	Dakari Johnson vs. GRAND CANYON	11/14/14
8	DeMarcus Cousins vs. VANDERBILT	1/30/10
8	Patrick Patterson at Indiana	12/12/09
8	DeMarcus Cousins vs. SAM HOUSTON STATE	11/19/09

#### MOST DEFENSIVE REBOUNDS

Rebs	Player vs. Opponent	Date
15	Terrence Jones vs. Notre Dame	12/8/10
14	Keldon Johnson vs. AUBURN	2/23/19
14	DeMarcus Cousins vs. LOUISVILLE	1/2/10
13	Anthony Davis vs. LSU	3/9/12
13	Michael Kidd-Gilchrist vs. LOUISVILLE	12/31/11
13	Anthony Davis vs. CHATTANOOGA	12/17/11
13	Terrence Jones vs. Washington	11/23/10
12	Immanuel Quickley vs. AUBURN	2/29/20
12	Jarred Vanderbilt vs. MISSOURI	2/24/18
12	Bam Adebayo vs. Northern Kentucky	3/17/17
12	Karl-Anthony Towns vs. GEORGIA	2/3/15
12	Julius Randle vs. Kansas State	3/21/14
12	Anthony Davis vs. Kansas	4/2/12
12	Anthony Davis vs. Louisville	3/31/12
12	Anthony Davis vs. LITTLE ROCK	1/3/12

#### MOST ASSISTS

Assts.	Player vs. Opponent	Date
16	John Wall vs. HARTFORD	12/29/09
14	Tyler Ulis vs. LSU	3/5/16
14	John Wall vs. UNC Asheville	11/30/09
12	Ashton Hagans vs. UAB	11/29/19
12	Ashton Hagans vs. Tennessee	3/16/19
12	De'Aaron Fox vs. STEPHEN F. AUSTIN	11/11/16
12	Tyler Ulis at South Carolina	2/13/16
11	Ashton Hagans vs. FAIRLEIGH DICKINSON	12/7/19
11	Isaiah Briscoe at Ole Miss	12/29/16
11	De'Aaron Fox vs. CLEVELAND STATE	11/23/16
11	Tyler Ulis at Florida	3/1/16
11	Tyler Ulis at Texas A&M	2/20/16
11	Tyler Ulis vs. FLORIDA	2/6/16
11	John Wall vs. East Tennessee State	3/18/10
11	John Wall vs. RIDER	11/21/09

SEC: 14, Tyler Ulis vs. LSU, 3/5/16
Postseason: 12, Ashton Hagans vs. Tennessee, 3/16/19 Postseason: 12, Ashton Hagans vs. Tennessee, 3/16/19 SEC Tourney: 12, Ashton Hagans vs. Tennessee, 3/16/19 NCAA Tourney: 12, John Wall vs. ETSU, 3/18/10 Rupp Arena: 16, John Wall vs. HARTFORD, 12/29/09 On the Road: 12, Tyler Ulis, at South Carolina, 2/13/16 SEC Road: 12, Tyler Ulis, at South Carolina, 2/13/16 Ranked Opp.: 12, Ashton Hagans vs. Tennessee, 3/16/19 Freshman: 16, John Wall vs. HARTFORD, 12/29/09 Sophomore: 14, Tyler Ulis vs. ISIJ. 3/5/16 Sophomore: 14, Tyler Ulis vs. LSU, 3/5/16 Junior: 9, DeAndre Liggins vs. WINTHROP, 12/22/10 Senior: 10, Julius Mays vs. LAFAYETTE, 11/16/12 Opener: 12, De'Aaron Fox vs. SFA, 11/11/16

SEC Opener: 11, Isaiah Briscoe at Ole Miss, 12/29/16

MOST POINTS/REBOUNDS/ASSISTS

P/R/A	Player vs. Opponent	Date
49 (47/0/2)	Malik Monk vs. UNC	12/17/16
47 (27/17/3)	Terrence Jones vs. Notre Dame	12/8/10
46 (29/13/4)	PJ Washington vs. Seton Hall	12/8/18
46 (39/3/4)	De'Aaron Fox vs. UCLA	3/24/17
45 (29/13/3)	Terrence Jones vs. Oklahoma	11/22/10
45 (27/18/0)	DeMarcus Cousins vs. SAM HOUSTON STATE	11/19/09
44 (24/19/1)	Michael Kidd-Gilchrist vs. LOUISVILLE	12/31/11
43 (33/9/2)	Jamal Murray at Vanderbilt	2/27/16
43 (35/8/0)	Terrence Jones vs. AUBURN	1/11/11

#### MOST MINUTES WITHOUT A TURNOVER

Mins.	Player vs. Opponent	Date
44	Reid Travis vs. Auburn	3/3/19
44	Darius Miller at Arkansas	2/23/11
41	Aaron Harrison vs. LSU	2/22/14
40	Tyler Ulis vs. Duke	11/17/15
40	Aaron Harrison vs. OLE MISS	1/6/15
40	Alex Poythress vs. MISSOURI	2/23/13
39	Nick Richards at Texas Tech	1/25/20
39	Nerlens Noel vs. TEXAS A&M	1/12/13
39	Ryan Harrow at Louisville	12/29/12
39	Anthony Davis vs. ALABAMA	1/21/12
39	Michael Kidd-Gilchrist vs. LOUISVILLE	12/31/11

#### MOST BLOCKED SHOTS

Blks.	Player vs. Opponent	Date
12	Nerlens Noel at Ole Miss	1/29/13
9	Willie Cauley-Stein vs. BOISE STATE	12/10/13
9	Willie Cauley-Stein vs. Providence	12/1/13
8	Isaiah Jackson vs. Kansas	12/1/20
8	Nerlens Noel at Alabama	1/22/13
8	Anthony Davis at South Carolina	2/4/12
8	Anthony Davis vs. ST. JOHN'S	12/1/11
7	Isaiah Jackson vs. ALABAMA	1/12/21
7	Nick Richards vs. LAMAR	11/24/19
7	Karl-Anthony Towns vs. VANDERBILT	1/20/15
7	Willie Cauley-Stein vs. EAST MICHIGAN	11/27/13
7	Willie Cauley-Stein vs. MISSOURI	2/23/13
7	Nerlens Noel at Auburn	1/19/13
7	Nerlens Noel vs. TEXAS A&M	1/12/13
7	Nerlens Noel vs. LIPSCOMB	12/15/12
7	Nerlens Noel vs. PORTLAND	12/8/12
7	Anthony Davis vs. Western Kentucky	3/15/12
7	Anthony Davis at Vanderbilt	2/11/12
7	Anthony Davis vs. TENNESSEE	1/31/12
7	Anthony Davis vs. ARKANSAS	1/17/12
7	Anthony Davis vs. SOUTH CAROLINA	1/7/12
7	Anthony Davis vs. Kansas	11/15/11

SEC: 12, Nerlens Noel at Ole Miss, 1/29/13 Postseason: 7, A. Davis vs. Western Kentucky, 3/15/12
SEC Tourney: 6, Anthony Davis vs. LSU, 3/11/12
NCCAA Tourney: 7, A. Davis vs. Western Kentucky, 3/15/12
Rupp Arena: 9, Willie Cauley-Stein vs. BOISE STATE, 12/10/13 On the Road: 12, Nerlens Noel at Ole Miss, 1/29/13 SEC Road: 12, Nerlens Noel at Ole Miss, 1/29/13 Ranked Opp.: 12, Nerlens Noel at Ole Miss, 1/29/13 Freshman: 12, Nerlens Noel at Ole Miss, 1/29/13 Sophomore: 9, Willie Cauley-Stein vs. BOISE STATE, 12/10/13 Junior: 7, Nick Richards vs. LAMAR, 11/24/19 Senior: 6, Josh Harrellson vs. PENN, 1/3/11 Opener: 5, Anthony Davis vs. MARIST, 11/11/11
SEC Opener: 7, Anthony Davis vs. SOUTH CAROLINA, 1/7/12 \*In some cases, the most recent occurrence is listed

#### MOST STEALS

Stls.	Player vs. Opponent	Date
8	Ashton Hagans vs. North Carolina	12/22/18
6	Tyler Ulis vs. OLE MISS	1/2/16
6	Willie Cauley-Stein vs. GEORGIA	1/25/14
6	Nerlens Noel vs. BAYLOR	12/1/12
6	John Wall vs. UConn	12/9/09
6	John Wall vs. UNC Asheville	11/30/09
5	Ashton Hagans vs. TEXAS A&M	1/8/19
5	Tyler Herro vs. MONMOUTH	11/28/18
5	Tyler Herro vs. NORTH DAKOTA	11/14/18
5	Shai Gilgeous-Alexander vs. Davidson	3/15/18
5	Malik Monk vs. UCLA	12/3/16
5	Aaron Harrison vs. ARKANSAS	2/28/15
5	Willie Cauley-Stein vs. Texas	12/5/14
5	DeAndre Liggins vs. TENNESSEE	2/8/11
5	Darius Miller at Portland	11/19/10

SEC: 6, Tyler Ulis vs. OLE MISS, 1/2/16 Sec. 6, tyler Oils vs. OLE MISS, 1/2/10 Postseason: 5, Shai Gilgeous-Alexander vs. Davidson, 3/15/18 SEC Tourney: 5, John Wall vs. Mississippi State, 3/14/10 NCAA Tourney: 5, Shai Gilgeous-Alexander vs. Davidson, 3/15/18 Rupp Arena: 6, Tyler Ulis vs. OLE MISS, 1/2/16 On the Road: 5, Darius Miller at Portland, 11/19/10 SEC Road: 4, Ashton Hagans at Georgia, 1/7/20 Ranked Opp.: 8, Ashton Hagans vs. North Carolina, 12/22/18

Freshman: 8, Ashton Hagans vs. North Carolina, 12/22/18 Sophomore: 6, Tyler Ulis vs. OLE MISS, 1/2/16 Junior: 5, Willie Cauley-Stein vs. TEXAS, 12/5/14 Senior: 4, Dominique Hawkins vs. Arkansas, 3/12/17

Opener: 4, Knox/Gilgeous-Alexander vs. UTAH VALLEY, 11/10/17 SEC Opener: 6, Tyler Ulis vs. OLE MISS, 1/2/16

\*\*In some cases, the most recent occurrence is listed



# **TEAM GAME RECORDS CAL ERA**

MOST FIELD GOALS			
FGs.	Opponent	Date	
46	MARIST	11/11/11	
44	vs. Arizona State	11/28/16	
44	AUBURN	2/21/15	
42	UIC	11/26/17	
42	LIU BROOKLYN	11/23/12	
41	UT MARTIN	11/25/16	
41	HARTFORD	12/29/09	
40	vs. North Carolina	12/17/16	
40	LAFAYETTE	11/16/12	
38	CLEVELAND STATE	11/23/16	
38	LSU	3/5/16	
38	vs. Wake Forest	3/20/10	

#### **FEWEST FIELD GOALS**

FGs.	Opponent	Date
14	at Tennessee	3/2/19
14	at South Carolina	3/1/14
16	vs. Kansas State	3/22/18
16	ALABAMA	3/4/14
17	GEORGIA	12/31/17
17	LOUISVILLE	12/31/11
17	at Auburn	2/12/14
18	vs. LSU	3/9/12
18	vs. Vanderbilt	3/15/13
18	vs. Florida	3/16/14
18	vs. UConn	4/7/14
18	at Texas A&M	1/10/15
18	at South Carolina	1/24/15

#### **MOST FIELD-GOAL ATTEMPTS**

FGs.	Opponent	Date
84	vs. Arizona State	11/28/16
80	UCLA	12/3/16
77	at Mississippi State	1/2/21
77	ARKANSAS	1/23/10
76	ARKANSAS	2/27/14
75	MARIST	11/11/11
74	at Ole Miss	12/29/16
74	vs. North Carolina	12/17/16
74	UT MARTIN	11/25/16

#### **FEWEST FIELD-GOAL ATTEMPTS**

FGs.	Opponent	Date
39	at South Carolina	1/24/15
40	at Robert Morris	3/19/13
41	ALABAMA	1/31/15
41	TENNESSEE	1/31/12
42	ARKANSAS	2/26/19
42	at Missouri	2/19/19
42	vs. Kansas State	3/22/18
42	vs. Alabama	3/10/18
42	FLORIDA	2/15/14
42	vs. Providence	12/1/13
42	vs. LSU	3/9/12
42	vs. Cleveland State	11/24/09

#### **MOST FREE THROWS**

Opponent	Date
vs. Indiana	3/23/12
at South Carolina	3/1/14
LOUISVILLE	12/31/11
MISSISSIPPI STATE	2/4/20
UTAH VALLEY	11/18/19
MOREHEAD STATE	11/21/12
INDIANA	12/11/10
vs. Auburn	3/14/15
UNC ASHEVILLE	11/8/13
vs. Baylor	3/25/12
	vs. Indiana at South Carolina LOUISVILLE MISSISSIPPI STATE UTAH VALLEY MOREHEAD STATE INDIANA vs. Auburn UNC ASHEVILLE

#### **FEWEST FREE THROWS**

FTs.	Opponent	Date
3	at Mississippi State	1/2/21
3	East Tennessee State	11/17/17
4	NOTRE DAME	12/12/20
4	vs. UConn	4/2/11
4	VANDERBILT	1/23/16

5	vs. Georgia	3/9/18
6	vs. Michigan	3/30/14
6	at Florida	2/12/13
6	at Alabama	1/22/13
6	vs. Princeton	3/17/11

#### MOST FREE-THROW ATTEMPTS

FTs.	Opponent	Date
48	UNC ASHEVILLE	11/8/13
46	ILLINOIS STATE	11/30/15
44	vs. Baylor	3/25/12
44	INDIANA	12/11/10
43	at North Carolina	12/14/13
43	LOUISVILLE	12/31/11
42	at South Carolina	3/1/14
41	vs. TENNESSEE STATE	11/23/18
41	vs. LSU	3/14/14
41	MOREHEAD STATE	11/21/12

#### **FEWEST FREE-THROW ATTEMPTS**

FTs.	Opponent	Date
6	NOTRE DAME	12/12/20
6	VANDERBILT	1/23/16
8	at Mississippi State	1/2/21
10	FLORIDA	2/22/20
10	vs. Georgia	3/9/18
10	vs. Wisconsin	4/4/15

#### **MOST 3-POINTERS**

3s.	Opponent	Date
15	GEORGIA	3/1/12
15	vs. ETSU	3/18/10
14	ARKANSAS	2/9/21
14	HARTFORD	12/29/09
13	TEXAS A&M	1/3/17
13	vs. Alabama	3/11/16
13	ETSU	11/12/10
12	UTAH	12/15/18
12	FLORIDA	2/6/16
12	vs. UCLA	12/20/14
12	CHATTANOOGA	12/17/11
12	vs. North Carolina	3/27/11
12	WINTHROP	12/22/10
12	VANDERBILT	1/30/10

#### **FEWEST 3-POINTERS**

3s.	Opponent	Date
0	RICHMOND	11/29/20
0	vs. Davidson	3/15/18
1	at Georgia	1/20/21
1	MISSISSIPPI STATE	2/4/20
1	GEORGIA	1/21/20
1	UTAH VALLEY	11/18/19
1	at South Carolina	1/16/18
1	at Vanderbilt	1/10/17
1	Texas	12/5/14
1	LSU	2/22/14
1	vs. LSU	3/9/12
1	Tennessee	1/31/12
1	vs. Alabama	3/12/10

#### **MOST 3-POINT ATTEMPTS**

3s.	Opponent	Date
33	CHATTANOOGA	12/17/11
33	vs. ETSU	3/18/10
33	ARKANSAS	1/23/10
32	vs. West Virginia	3/27/10
28	vs. Arizona State	11/28/16
28	at Texas A&M	1/10/15
28	ALABAMA	3/4/14
28	vs. Vanderbilt	3/11/12
28	HARTFORD	12/29/09
27	GEORGIA	3/1/12
27	vs. UConn	4/2/11

#### **FEWEST 3-POINT ATTEMPTS**

3s.	Opponent	Date
5	vs. Wisconsin	4/4/15
5	vs Wisconsin	4/5/14

)	at Tennessee	1/14/12
5	vs. Davidson	3/15/18
5	FLORIDA	3/7/15
5	Vanderbilt	1/20/15
7	FLORIDA	3/10/19
7	at Missouri	1/29/15
7	PROVIDENCE	11/30/14
7	vs. Louisville	3/31/12
7	at Indiana	12/10/11

#### MOST REBOUNDS

IVIUSI	KEDUUNDS	
Rebs.	Opponent	Date
59	vs. Arizona State	11/28/16
59	ARKANSAS	1/23/10
57	LOUISVILLE	12/31/11
56	ROBERT MORRIS	11/17/13
54	RICHMOND	11/29/20
54	EASTERN KENTUCKY	11/8/19
54	NJIT	11/14/15

#### **FEWEST REBOUNDS**

ILVVLJI	KEDOONDS	
Rebs.	Opponent	Date
21	ALABAMA	1/31/15
21	at Tennessee	2/16/13
22	vs. Wisconsin	4/4/15
23	UTAH	12/15/18
24	GEORGIA	2/3/15
24	NORTH CAROLINA	12/13/14
24	TENNESSEE	1/18/14
25	FLORIDA	2/27/21
25	vs. Ohio State	12/21/19
25	vs. Baylor	12/6/13
25	at Robert Morris	3/19/13

#### MOST OFFENSIVE REBOUNDS

MIOST OTTENSIVE REDOCINDS			
Rebs.	Opponent	Date	
26	ARKANSAS	2/27/14	
24	<b>GRAND CANYON</b>	11/14/14	
24	vs. West Virginia	3/27/10	
22	NJIT	11/14/15	
22	at Auburn	2/2/14	
22	ARKANSAS	1/23/10	
21	RICHMOND	11/29/20	
21	SOUTH CAROLINA	2/5/19	
21	at West Virginia	1/27/18	
21	VALPARAISO	12/7/16	
21	COLUMBIA	12/10/14	
21	at South Carolina	3/1/14	
21	BAYLOR	12/1/12	
21	at Indiana	12/12/09	

#### **FEWEST OFFENSIVE REBOUNDS**

Rebs.	Opponent	Date
1	vs. Alabama	3/10/18
3	at South Carolina	1/24/14
4	at Ole Miss	3/5/19
5	VANDERBILT	1/5/21
5	vs. Michigan State	11/5/19
5	GEORGIA	2/3/15
5	ALABAMA	1/31/15
5	MISSISSIPPI STATE	2/15/11
5	GEORGIA	1/29/11

#### MOST DEFENSIVE REBOUNDS

Rebs.	Opponent	Date
42	EASTERN KENTUCKY	11/8/19
39	vs. Arizona State	11/28/16
39	ROBERT MORRIS	11/17/13
39	EASTERN MICHIGAN	1/2/13
38	TROY	11/20/17
38	vs. Hampton	3/19/15
38	EASTERN KENTUCKY	12/7/14
38	vs. Cleveland State	11/24/09
37	at Texas A&M	1/10/15
37	LOUISVILLE	12/31/11
37	ARKANSAS	1/23/10

#### **FEWEST DEFENSIVE REBOUNDS**

lebs.	Opponent	Date
1	at Tennessee	2/16/13
3	NORTH CAROLINA	12/13/14
5	vs. Baylor	12/6/13
.5	at Alabama	1/18/11
6	FLORIDA	2/27/21
6	at Florida	3/7/20
6	TENNESSEE	3/3/20
6	vs. Ohio State	12/21/19
6	UTAH	12/15/18
6	vs. Wisconsin	4/4/15
6	ALABAMA	1/31/15
6	TEXAS A&M	1/12/13
6	at Auburn	1/11/12
6	vs. UConn	11/24/10

#### **MOST ASSISTS**

Assts.	Opponent	Date
33	vs. Arizona State	11/28/16
30	HARTFORD	12/29/09
28	LIU BROOKLYN	11/23/12
28	vs. UNC Asheville	11/30/09
25	CLEVELAND STATE	11/23/16
25	AUBURN	2/21/15
25	vs. UCLA	12/20/14
24	vs. North Carolina	12/22/18
24	at Ole Miss	12/29/16
24	UT MARTIN	11/25/16
24	BOSTON	11/21/14
24	MARIST	11/11/11
24	vs. ETSU	3/18/10

#### **FEWEST ASSISTS**

Assts.	Opponent	Date
5	RICHMOND	11/29/20
5	LSU	2/22/14
6	at Louisville	12/26/20
6	EVANSVILLE	11/12/19
6	vs. Kansas State	3/22/18
6	at Florida	3/3/18
6	VANDERBILT	3/1/11

#### **MOST TURNOVERS**

TOs.	Opponent	Date
24	MOREHEAD STATE	11/13/09
23	SAM HOUSTON STATE	11/19/09
22	ETSU	11/17/17
21	vs. Georgia Tech	12/6/20
21	RICHMOND	11/29/20
21	LOUISVILLE	12/31/11
21	vs. Old Dominion	11/20/11
21	NORTH CAROLINA	12/5/09
20	at Texas Tech	1/25/20
20	EASTERN MICHIGAN	11/27/13
20	ALBANY	11/13/15
20	vs. Cleveland State	11/24/09

#### **FEWEST TURNOVERS**

Os.	Opponent	Date
	VANDERBILT	1/5/21
	at Georgia	3/3/15
	at South Carolina	2/4/12
	ALABAMA	2/23/16
	COLUMBIA	12/10/14
	vs. Wisconsin	4/5/14
	PORTLAND	11/26/11
	vs. Georgia	3/9/18
	vs. Georgia	3/12/16
	at Vanderbilt	2/27/16
	ALABAMA	1/31/15

#### MOST BLOCKS

Blks.	Opponent	Date
18	ST. JOHN'S	12/1/11
15	vs. Stony Brook	3/17/16
14	at Georgia	3/3/10
13	vs. LAMAR	11/24/19



# **TEAM GAME RECORDS CAL ERA**

13	vs. UCLA	12/20/14
13	at Ole Miss	1/29/13
13	ARKANSAS	1/17/12
13	vs. Kansas	11/15/11
13	MARIST	11/11/11

#### **FEWEST BLOCKS**

Blks.	Opponent	Date
0	at Florida	3/7/20
1	vs. Georgia Tech	12/6/20
1	vs. Wofford	3/23/19
1	vs. Abilene Christian	3/21/19
1	LSU	2/12/19
1	SOUTH CAROLINA	2/5/19
1	at Alabama	1/5/19
1	vs. Georgia	3/9/18
1	at Vanderbilt	1/10/17
1	vs. Alabama	3/11/16
1	at LSU	1/5/16
1	WRIGHT STATE	11/20/15
1	ALABAMA	1/31/15
1	at Missouri	1/29/15
1	vs. Wisconsin	4/5/14
1	at Florida	3/8/14

#### MOST STEALS

Stls.	Opponent	Date
15	LAFAYETTE	11/16/12
13	OLE MISS	1/2/16
13	vs. UConn	12/9/09
12	vs. North Carolina	12/22/18
12	NORTH DAKOTA	11/14/18
12	STEPHEN F. AUSTIN	11/11/16
12	BOSTON	11/24/15
12	NORTH CAROLINA	12/13/14
12	PROVIDENCE	11/30/14
12	LIPSCOMB	12/15/12
12	PORTLAND	11/26/11
12	vs. Cornell	3/25/10
12	GEORGIA	1/9/10
12	vs. UNC Asheville	11/30/09

#### **FEWEST STEALS**

Stls.	Opponent	Date
0	at Auburn	2/1/20
0	vs. Baylor	12/6/13
1	ARKANSAS	2/9/21
1	vs. Duke	11/7/18
1	at West Virginia	1/27/18
1	vs. Michigan State	11/12/13
1	at Robert Morris	3/19/13
1	vs. West Virginia	3/19/11
1	FLORIDA	2/26/11

#### **MOST PERSONAL FOULS**

Fls.	Opponent	Date
33	at Kansas	1/30/16
32	at South Carolina	1/16/18
31	at Arkansas	1/14/14
31	at North Carolina	12/14/13
30	vs. North Carolina	12/19/20
29	at Auburn	2/1/20
29	at Missouri	2/3/18
29	at South Carolina	3/1/14
28	VANDERBILT	1/30/10

#### FEWEST PERSONAL FOULS

Fls.	Opponent	Date
7	HARTFORD	12/29/09
8	MONTANA STATE	11/23/14
8	LAFAYETTE	11/16/12
8	vs. Florida	3/10/12
8	vs. Princeton	3/17/11
8	WINTHROP	12/22/10
8	DREXEL	12/21/09
8	vs. UNC Asheville	11/30/09

#### **HIGHEST FIELD-GOAL %**

Pct.	Opponent	Date
.677	LIU BROOKLYN	11/23/12
.667	UIC	11/26/17
.647	AUBURN	2/21/15
.645	LAFAYETTE	11/16/12
.643	vs. Alabama	3/10/18
.643	vs. Providence	12/1/13
.614	SOUTH CAROLINA	2/5/13
.613	MARIST	11/11/11
.603	vs. Wake Forest	3/20/10
.603	HARTFORD	12/29/09

#### **LOWEST FIELD-GOAL %**

Pct.	Opponent	Date
.269	at South Carolina	3/1/14
.281	at Texas A&M	1/10/15
.296	BAYLOR	12/1/12
.298	LOUISVILLE	12/31/11
.309	at Auburn	2/12/14
.313	at Missouri	2/3/18
.318	at Tennessee	3/2/19
.315	GEORGIA	12/31/17
.327	ALABAMA	3/4/14
.339	vs. UConn	4/2/11

#### **HIGHEST FREE-THROW %**

Pct.	Opponent	Date
1.000	FLORIDA	2/22/20
1.000	FLORIDA	2/7/12
1.000	AUSTIN PEAY	12/19/09
.960	at Vanderbilt	2/17/20
.958	TENNESSEE	1/18/14
.955	at Florida	2/7/15
.946	vs. Indiana	3/23/12
.923	at Florida	1/9/21
.923	at Mississippi State	2/25/15
.913	TEXAS A&M	1/8/19
min 10 at	tempts	

#### **LOWEST FREE-THROW %**

Pct.	Opponent	Date
.200	ETSU	11/17/17
.333	vs. UConn	4/2/11
.391	ETSU	11/12/10
.412	vs. Wake Forest	3/20/10
.435	at Vanderbilt	2/27/16
.471	at Texas A&M	2/10/18
.471	PROVIDENCE	11/30/14
.478	at Louisville	12/29/12
min 10 a	ttempts	

#### **HIGHEST 3-POINT %**

Pct.	Opponent	Date
.700	at Florida	3/1/16
.692	DREXEL	12/21/09
.667	vs. Alabama	3/10/18
.667	AUSTIN PEAY	12/19/09
.636	vs. Michigan	3/30/14
.625	MISSOURI	2/24/18
.625	BOSTON	11/30/10
.615	at Florida	3/7/20
.600	ALABAMA	1/11/20
.600	FLORIDA	2/6/16
.600	FLORIDA	2/7/12
min 10 at	tempts	

#### **LOWEST 3-POINT %**

Pct.	Opponent	Date
.000	RICHMOND	11/29/20
.000	vs. Davidson	3/15/18
.077	at Georgia	1/20/21
.077	vs. Alabama	3/12/10
.083	UTAH VALLEY	11/18/19
.083	TEXAS	12/5/14
.091	OLE MISS	2/15/20
.091	at South Carolina	1/16/18
091	at Tennessee	2/27/10

.100	MISSISSIPPI STATE	2/4/20
.100	at Missouri	2/3/18
.100	TENNESSEE	1/31/12
min 10 d	attempts	

#### **HIGHEST REBOUND MARGIN**

Margin	Opponent	Date
+31	NJIT	11/14/15
+30	NORTH DAKOTA	11/14/18
+30	GRAND CANYON	11/14/14
+29	EASTERN KENTUCKY	11/8/19
+29	SOUTHERN ILLINOIS	11/9/18
+28	NORTHERN KENTUCKY	11/10/13
+27	vs. Abilene Christian	3/21/19
+27	vs. Little Rock	1/3/12
+26	vs. Arizona State	11/28/16
+26	LOUISVILLE	12/31/11

#### LOWEST REBOUND MARGIN

Margin	Opponent	Date
-25	at Florida	2/4/1 7
-18	at Tennessee	2/16/13
-16	vs. Baylor	12/6/13
-16	vs. Maryland	11/9/12
-15	TENNESSEE	1/18/14
-14	at Auburn	2/1/20
-14	at LSU	1/5/16
-13	VANDERBILT	1/5/21
-12	at LSU	2/18/20
-12	vs. Wisconsin	4/4/15
-12	GEORGIA	2/3/15
-12	at South Carolina	1/24/14
-12	vs. Alabama	3/12/10

#### **VICTORY MARGINS**

***************************************		,	
	Margin (Score)	Opponent	Date
	+58 (86-28)	MONTANA STATE	11/13/14
	+52 (101-49)	LAFAYETTE	11/16/12
	+50 (108-58)	MARIST	11/11/11
	+49 (86-37)	MISSOUI	1/13/15
	+48 (92-44)	UT ARLINGTON	11/25/14
	+48 (88-40)	RADFORD	11/23/11
	+46 (90-44)	MONMOUTH	11/28/18
	+46 (115-69)	vs. Arizona State	11/28/16
	+44 (88-44)	DREXEL	12/21/09
	+43 (104-61)	HARTFORD	12/29/09

#### VICTORY MARGIN IN RUPP ARENA

Margin (Score)	Opponent	Date
+58 (86-28)	MONTANA STATE	11/13/14
+52 (101-49)	LAFAYETTE	11/16/12
+50 (108-58)	MARIST	11/11/11
+49 (86-37)	MISSOURI	1/13/15
+48 (92-44)	UT ARLINGTON	11/25/14
+48 (88-40)	RADFORD	11/23/11
+46 (90-44)	MONMOUTH	11/28/18
+44 (88-44)	DREXEL	12/21/09
+43 (104-61)	HARTFORD	12/29/09
+42 (91-49)	EASTERN KENTUCKY	11/8/19
+42 (100-58)	TEXAS A&M	1/3/17

#### **VICTORY MARGIN IN SEC PLAY**

Margin (Score)	Opponent	Date
+49 (86-37)	MISSOURI	1/13/15
+42 (100-58)	TEXAS A&M	1/3/17
+38 (82-44)	LSU	1/15/11
+35 (87-52)	at Vanderbilt	1/29/19
+35 (110-75)	AUBURN	2/21/15
+34 (82-48)	GEORGIA	2/9/16
+34 (88-54)	MISSOURI	1/27/16
+34 (77-43)	SOUTH CAROLINA	2/14/15
+34 (86-52)	at South Carolina	2/4/12
+31 (90-59)	SOUTH CAROLINA	2/19/11
+31 (101-70)	ARKANSAS	1/23/10

#### VICTORY MARGIN ON THE ROAD

iviar	gin (Score)	Opponent	Date
+35	(87-52)	at Vanderbilt	1/29/19
+34	(86-52)	at South Carolina	2/4/12

+31 (79-48)	at Portiand	11/19/10
+27 (89-62)	at South Carolina	2/13/16
+26 (81-55)	at LSU	2/6/10
+24 (74-50)	at LSU	1/28/12
+23 (99-76)	at Ole Miss	12/29/16
+22 (70-48)	at Alabama	1/17/15
+22 (75-53)	at Auburn	1/19/13
+20 (69-49)	at Georgia	1/15/19

### VICTORY MARGIN AT A NEUTRAL SITE

J11 L		
Margin (Score)	Opponent	Date
+46 (115-69)	vs. Arizona State	11/28/16
+39 (78-39)	vs. West Virginia	3/26/15
+39 (83-44)	vs. UCLA	12/20/14
+38 (85-47)	vs. Penn State	11/19/11
+35 (79-44)	vs. Abilene Christia	n 3/21/19
+32 (72-40)	vs. Kansas	11/18/14
+30 (90-60)	vs. Wake Forest	3/20/10
+29 (100-71)	vs. ETSU	3/18/10
+29 (74-45)	vs. Tennessee	3/13/10
+28 (85-57)	vs. Stony Brook	3/17/16
+26 (85-59)	vs. Alabama	3/11/16

### VICTORY MARGIN ON THE ROAD IN THE SEC

Margin (Score)	Opponent	Date
+35 (87-52)	at Vanderbilt	1/29/19
+34 (86-52)	at South Carolina	2/4/12
+27 (89-62)	at South Carolina	2/13/16
+26 (81-55)	at LSU	2/6/10
+24 (74-50)	at LSU	1/28/12
+23 )99-76)	at Ole Miss	12/29/16
+22 (70-48)	at Alabama	1/17/15
+22 (75-53)	at Auburn	1/19/13
+20 (69-49)	at Georgia	1/15/19
+18 (76-58)	at Florida	1/9/21
+18 (74-56)	at Mississippi State	2/25/15
+18 (66-48)	at Tennessee	2/17/15

#### VICTORY MARGIN IN THE SEC

COMMAN	OUNIVAIVILINI		
/largin (Score)	Opponent	Date	
29 (74-45)	vs. Tennessee	3/13/10	
26 (85-59)	vs. Alabama	3/11/16	
24 (91-67)	vs. Auburn	3/14/15	
23 (86-63)	vs. Alabama	3/10/18	
18 (73-55)	vs. Alabama	3/15/19	
18 (85-67)	vs. LSU	3/14/14	
17 (82-65)	vs. Arkansas	3/12/17	
16 (70-54)	vs. Florida	3/13/11	
15 (78-63)	vs. Arkansas	3/15/15	
15 (64-49)	vs. Florida	3/13/15	

# VICTORY MARGIN IN THE NCAA TOURNAMENT

Margin (Score)	Opponent	Date
+39 (78-39)	vs. West Virginia	3/26/15
+35 (79-44)	vs. Abilene Christian	3/21/19
+30 (90-60)	vs. Wake Forest	3/20/10
+29 (100-71)	vs. ETSU	3/18/10
+28 (85-57)	vs. Stony Brook	3/17/16
+23 (79-56)	vs. Hampton	3/19/15
+20 (95-75)	vs. Buffalo	3/17/18
+17 (62-45)	vs. Cornell	3/25/10
+16 (87-71)	vs. Iowa State	3/17/12
+15 (81-66)	VS. Western Kentucky	3/15/12
+13 (64-51)	vs. Cincinnati	3/21/15



# KENTUCKY. X





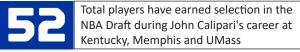






reserve for the second straight season

#### Players on a 2020-21 NBA opening-day roster, five more than the next-closest school (Duke)



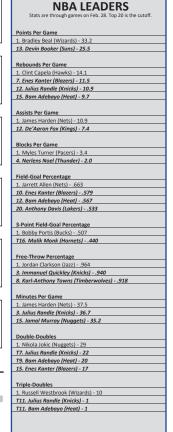
Players during Calipari's 10 seasons at UK have been selected in the NBA Draft, the most of any coach in that time period

First-round selections during Calipari's tenure at Kentucky, including 21 lottery

Wildcats have been selected No. 1 overall in the Calipari era at UK (John Wall, Anthony Davis and Karl-Anthony Towns)

Billion dollars Calipari's all-time players have earned in NBA contracts alone, including nearly \$2.6 billion at Kentucky

# **BUILT DIFFER**
























# KENTUCKY X SINBA











































# JACOB TOPPIN

#### Sophomore | Forward | 6-9 | 194 lbs | Brooklyn, N.Y. | Rhode Island





#### @Jtoppin0

#### @jtoppin 0

Season		
Season		D-21 SEASON/CAREER HIGHS*
Career         16, at Vanderbilt (2/17/21)           Rebounds           Season         7, AUBURN (2/13/21)           Career         8, RICHMOND (1/5/20)           Field Goals           Season         5, 2x, last at Vanderbilt (2/17/21)           Career         5, 4x, last at Vanderbilt (2/17/21)           Field Goals         Attempted           Season         9, at Vanderbilt (2/17/21)           Career         11, vs. LSU (11/24/19)           3-Point Field Goals           Season         2, ARKANSAS (2/9/21)           Career         3, ALABAMA (11/15/19)           3-Point Field Goals Attempted           Season         2, 4x, last FLORIDA (2/27/21)           Career         4, 3x, last at Fordham (2/26/20)           Free Throws           Season         6, FLORIDA (2/27/21)           Career         8, FLORIDA (2/27/21)           Career         8, FLORIDA (2/27/21)           Assists           Season         2, 2x, last at Vanderbilt (2/17/21)           Career         3, at Fordham (2/26/20)           Steals           Season         2, at Tennessee (2/20/21)           Blocked Shots           Season         2, 2x Tennessee (2/20/21)	Points	
Rebounds Season 7, AUBURN (2/13/21) Career 8, RICHMOND (1/5/20) Field Goals Season 5, 2x, last at Vanderbilt (2/17/21) Career 5, 4x, last at Vanderbilt (2/17/21) Field Goals Attempted Season 9, at Vanderbilt (2/17/21) Career 11, vs. LSU (11/24/19) 3-Point Field Goals Season 2, ARKANSAS (2/9/21) Career 3, ALABAMA (11/15/19) 3-Point Field Goals Attempted Season 2, 4x, last FLORIDA (2/27/21) Career 4, 3x, last at Fordham (2/26/20) Free Throws Season 6, FLORIDA (2/27/21) Career 6, FLORIDA (2/27/21) Free Throws Attempted Season 8, FLORIDA (2/27/21) Career 8, FLORIDA (2/27/21) Career 8, FLORIDA (2/27/21) Career 3, at Fordham (2/26/20) Steals Season 2, 2x, last at Vanderbilt (2/17/21) Career 2, at Tennessee (2/20/21) Blocked Shots Season 1, 4x, last at Vanderbilt (2/17/21) Career 1, 16x, last at Vanderbilt (2/17/21) Minutes Played Season 25, 2x, last ALABAMA (1/12/21)	Season	
Season         7, AUBURN (2/13/21)           Career         8, RICHMOND (1/5/20)           Field Goals           Season         5, 2x, last at Vanderbilt (2/17/21)           Gareer         5, 4x, last at Vanderbilt (2/17/21)           Field Goals Attempted           Season         9, at Vanderbilt (2/17/21)           Career         11, vs. LSU (11/24/19)           3-Point Field Goals           Season         2, ARKANSAS (2/9/21)           Career         3, ALABAMA (11/15/19)           3-Point Field Goals Attempted           Season         2, 4x, last FLORIDA (2/27/21)           Graeson         4, 3x, last at Fordham (2/26/20)           Free Throws           Season         6, FLORIDA (2/27/21)           Graeer         6, FLORIDA (2/27/21)           Graeer         8, FLORIDA (2/27/21)           Career         8, FLORIDA (2/27/21)           Career         3, at Fordham (2/26/20)           Steals           Season         2, at Tennessee (2/20/21)           Career         2, at Tennessee (2/20/21)           Blocked Shots           Season         1, 4x, last at Vanderbilt (2/17/21)           Minutes Played           Season         25, 2x, last ALABAMA (1/12/21) <td>Career</td> <td>16, at Vanderbilt (2/17/21)</td>	Career	16, at Vanderbilt (2/17/21)
Season   S	Rebounds	
Field Goals  Season 5, 2x, last at Vanderbilt (2/17/21)  Career 5, 4x, last at Vanderbilt (2/17/21)  Field Goals Attempted  Season 9, at Vanderbilt (2/17/21)  Career 11, vs. LSU (11/24/19)  3-Point Field Goals  Season 2, ARKANSAS (2/9/21)  Career 3, ALABAMA (11/15/19)  3-Point Field Goals Attempted  Season 2, 4x, last FLORIDA (2/27/21)  Career 4, 3x, last at Fordham (2/26/20)  Free Throws  Season 6, FLORIDA (2/27/21)  Career 6, FLORIDA (2/27/21)  Career 8, FLORIDA (2/27/21)  Assists  Season 2, 2x, last at Vanderbilt (2/17/21)  Career 3, at Fordham (2/26/20)  Steals  Season 2, at Tennessee (2/20/21)  Career 2, at Tennessee (2/20/21)  Bilocked Shots  Season 1, 4x, last at Vanderbilt (2/17/21)  Career 1, 16x, last at Vanderbilt (2/17/21)  Minutes Played  Season 25, 2x, last ALABAMA (1/12/21)	Season	7, AUBURN (2/13/21)
Season   5, 2x, last at Vanderbilt (2/17/21)	Career	8, RICHMOND (1/5/20)
Season	Field Goal	s
Field Goals Attempted  Season 9, at Vanderbilt (2/17/21)  Career 11, vs. LSU (11/24/19)  3-Point Field Goals  Season 2, ARKANSAS (2/9/21)  Career 3, ALABAMA (11/15/19)  3-Point Field Goals Attempted  Season 2, 4x, last FLORIDA (2/27/21)  Career 4, 3x, last at Fordham (2/26/20)  Free Throws  Season 6, FLORIDA (2/27/21)  Career 6, FLORIDA (2/27/21)  Free Throws Attempted  Season 8, FLORIDA (2/27/21)  Career 8, FLORIDA (2/27/21)  Career 8, FLORIDA (2/27/21)  Career 3, at Fordham (2/26/20)  Steals  Season 2, 2x, last at Vanderbilt (2/17/21)  Career 3, at Tennessee (2/20/21)  Biocked Shots  Season 1, 4x, last at Vanderbilt (2/17/21)  Career 1, 16x, last at Vanderbilt (2/17/21)  Minutes Played  Season 25, 2x, last ALABAMA (1/12/21)	Season	5, 2x, last at Vanderbilt (2/17/21)
Season         9, at Vanderbilt (2/17/21)           Career         11, vs. LSU (11/24/19)           3-Point Field Goals           Season         2, ARKANSAS (2/9/21)           Career         3, ALABAMA (11/15/19)           3-Point Field Goals Attempted           Season         2, 4x, last FLORIDA (2/27/21)           Career         4, 3x, last at Fordham (2/26/20)           Free Throws           Season         6, FLORIDA (2/27/21)           Career         8, FLORIDA (2/27/21)           Career         8, FLORIDA (2/27/21)           Assists           Season         2, 2x, last at Vanderbilt (2/17/21)           Career         3, at Fordham (2/26/20)           Steals           Season         2, at Tennessee (2/20/21)           Blocked Shots           Season         1, 4x, last at Vanderbilt (2/17/21)           Career         1, 16x, last at Vanderbilt (2/17/21)           Minutes Played           Season         25, 2x, last ALABAMA (1/12/21)	Career	5, 4x, last at Vanderbilt (2/17/21)
Career	Field Goal	s Attempted
3-Point Field Goals Season 2, ARKANSAS (2/9/21) 3-Point Field Goals Attempted Season 2, 4x, last FLORIDA (2/27/21) Career 4, 3x, last at Fordham (2/26/20) Free Throws Season 6, FLORIDA (2/27/21) Career 6, FLORIDA (2/27/21) Free Throws Attempted Season 8, FLORIDA (2/27/21) Career 8, FLORIDA (2/27/21) Career 8, FLORIDA (2/27/21) Career 9, FLORIDA (2/27/21) Career 1, 2x, last at Vanderbilt (2/17/21) Career 3, at Fordham (2/26/20) Steals Season 2, at Tennessee (2/20/21) Career 2, at Tennessee (2/20/21) Blocked Shots Season 1, 4x, last at Vanderbilt (2/17/21) Career 1, 16x, last at Vanderbilt (2/17/21) Minutes Played Season 25, 2x, last ALABAMA (1/12/21)	Season	9, at Vanderbilt (2/17/21)
Season 2, ARKANSAS (2/9/21) Career 3, ALABAMA (11/15/19) 3-Point Field Goals Attempted Season 2, 4x, last FLORIDA (2/27/21) Career 4, 3x, last at Fordham (2/26/20) Free Throws Season 6, FLORIDA (2/27/21) Career 6, FLORIDA (2/27/21) Free Throws Attempted Season 8, FLORIDA (2/27/21) Career 8, FLORIDA (2/27/21) Assists Season 2, 2x, last at Vanderbilt (2/17/21) Career 3, at Fordham (2/26/20) Steals Season 2, at Tennessee (2/20/21) Biocked Shots Season 1, 4x, last at Vanderbilt (2/17/21) Career 1, 16x, last at Vanderbilt (2/17/21) Minutes Played Season 25, 2x, last ALABAMA (1/12/21)	Career	11, vs. LSU (11/24/19)
Career   3, ALABAMA (11/15/19)	3-Point Fie	eld Goals
3-Point Field Goals Attempted Season 2, 4x, last FLORIDA (2/27/21) Career 4, 3x, last at Fordham (2/26/20) Free Throws Season 6, FLORIDA (2/27/21) Career 6, FLORIDA (2/27/21) Free Throws Attempted Season 8, FLORIDA (2/27/21) Career 8, FLORIDA (2/27/21) Assists Season 2, 2x, last at Vanderbilt (2/17/21) Career 3, at Fordham (2/26/20) Steals Season 2, at Tennessee (2/20/21) Career 2, at Tennessee (2/20/21) Blocked Shots Season 1, 4x, last at Vanderbilt (2/17/21) Career 1, 16x, last at Vanderbilt (2/17/21) Minutes Played Season 25, 2x, last ALABAMA (1/12/21)	Season	2, ARKANSAS (2/9/21)
Season         2, 4x, last FLORIDA (2/27/21)           Career         4, 3x, last at Fordham (2/26/20)           Free Throws           Season         6, FLORIDA (2/27/21)           Gareer         6, FLORIDA (2/27/21)           Free Throws Attempted           Season         8, FLORIDA (2/27/21)           Career         8, FLORIDA (2/27/21)           Assists           Season         2, 2x, last at Vanderbilt (2/17/21)           Career         3, at Fordham (2/26/20)           Steals           Season         2, at Tennessee (2/20/21)           Blocked Shots           Season         1, 4x, last at Vanderbilt (2/17/21)           Career         1, 16x, last at Vanderbilt (2/17/21)           Minutes Played           Season         25, 2x, last ALABAMA (1/12/21)	Career	3, ALABAMA (11/15/19)
Career         4, 3x, last at Fordham (2/26/20)           Free Throws           Season         6, FLORIDA (2/27/21)           Career         6, FLORIDA (2/27/21)           Free Throws Attempted           Season         8, FLORIDA (2/27/21)           Career         8, FLORIDA (2/27/21)           Assists           Season         2, 2x, last at Vanderbilt (2/17/21)           Career         3, at Fordham (2/26/20)           Steals           Season         2, at Tennessee (2/20/21)           Blocked Shots           Season         1, 4x, last at Vanderbilt (2/17/21)           Career         1, 16x, last at Vanderbilt (2/17/21)           Minutes Played           Season         25, 2x, last ALABAMA (1/12/21)	3-Point Fie	eld Goals Attempted
Free Throws Season 6, FLORIDA (2/27/21) Career 6, FLORIDA (2/27/21) Free Throws Attempted Season 8, FLORIDA (2/27/21) Career 8, FLORIDA (2/27/21) Assists Season 2, 2x, last at Vanderbilt (2/17/21) Career 3, at Fordham (2/26/20) Steals Season 2, at Tennessee (2/20/21) Career 2, at Tennessee (2/20/21) Blocked Shots Season 1, 4x, last at Vanderbilt (2/17/21) Career 1, 16x, last at Vanderbilt (2/17/21) Career 2, 2x, last ALABAMA (1/12/21) Minutes Played Season 25, 2x, last ALABAMA (1/12/21)	Season	2, 4x, last FLORIDA (2/27/21)
Season         6, FLORIDA (2/27/21)           Career         6, FLORIDA (2/27/21)           Free Throws Attempted           Season         8, FLORIDA (2/27/21)           Career         8, FLORIDA (2/27/21)           Assists         Season           Season         2, 2x, last at Vanderbilt (2/17/21)           Career         3, at Fordham (2/26/20)           Steals         Season           Season         2, at Tennessee (2/20/21)           Career         2, at Tennessee (2/20/21)           Blocked Shots         Season           Career         1, 4x, last at Vanderbilt (2/17/21)           Career         1, 16x, last at Vanderbilt (2/17/21)           Minutes Played           Season         25, 2x, last ALABAMA (1/12/21)	Career	4, 3x, last at Fordham (2/26/20)
Career         6, FLORIDA (2/27/21)           Free Throws Attempted           Season         8, FLORIDA (2/27/21)           Assists           Season         2, 2x, last at Vanderbilt (2/17/21)           Career         3, at Fordham (2/26/20)           Steals         5season           Season         2, at Tennessee (2/20/21)           Career         2, at Tennessee (2/20/21)           Blocked Shots           Season         1, 4x, last at Vanderbilt (2/17/21)           Career         1, 16x, last at Vanderbilt (2/17/21)           Minutes Played           Season         25, 2x, last ALABAMA (1/12/21)	Free Thro	ws
Free Throws Attempted Season 8, FLORIDA (2/27/21) Career 8, FLORIDA (2/27/21) Assists Season 2, 2x, last at Vanderbilt (2/17/21) Career 3, at Fordham (2/26/20) Steals Season 2, at Tennessee (2/20/21) Career 2, at Tennessee (2/20/21) Blocked Shots Season 1, 4x, last at Vanderbilt (2/17/21) Career 1, 16x, last at Vanderbilt (2/17/21) Minutes Played Season 25, 2x, last ALABAMA (1/12/21)	Season	6, FLORIDA (2/27/21)
Season         8, FLORIDA (2/27/21)           Career         8, FLORIDA (2/27/21)           Assists         Season         2, 2x, last at Vanderbilt (2/17/21)           Career         3, at Fordham (2/26/20)           Steals         Season         2, at Tennessee (2/20/21)           Career         2, at Tennessee (2/20/21)           Blocked Shots           Season         1, 4x, last at Vanderbilt (2/17/21)           Career         1, 16x, last at Vanderbilt (2/17/21)           Minutes Played           Season         25, 2x, last ALABAMA (1/12/21)	Career	6, FLORIDA (2/27/21)
Career         8, FLORIDA (2/27/21)           Assists         Season         2, 2x, last at Vanderbilt (2/17/21)           Career         3, at Fordham (2/26/20)           Steals         Season         2, at Tennessee (2/20/21)           Career         2, at Tennessee (2/20/21)           Blocked Shots           Season         1, 4x, last at Vanderbilt (2/17/21)           Career         1, 16x, last at Vanderbilt (2/17/21)           Minutes Played           Season         25, 2x, last ALABAMA (1/12/21)	Free Thro	ws Attempted
Assists Season 2, 2x, last at Vanderbilt (2/17/21) Career 3, at Fordham (2/26/20) Steals Season 2, at Tennessee (2/20/21) Career 2, at Tennessee (2/20/21) Blocked Shots Season 1, 4x, last at Vanderbilt (2/17/21) Career 1, 16x, last at Vanderbilt (2/17/21) Minutes Played Season 25, 2x, last ALABAMA (1/12/21)	Season	8, FLORIDA (2/27/21)
Season       2, 2x, last at Vanderbilt (2/17/21)         Career       3, at Fordham (2/26/20)         Steals       Season         Season       2, at Tennessee (2/20/21)         Blocked Shots       Blocked Shots         Season       1, 4x, last at Vanderbilt (2/17/21)         Career       1, 16x, last at Vanderbilt (2/17/21)         Minutes Played         Season       25, 2x, last ALABAMA (1/12/21)	Career	8, FLORIDA (2/27/21)
Career         3, at Fordham (2/26/20)           Steals         Season           Season         2, at Tennessee (2/20/21)           Blocked Shots         Season           Season         1, 4x, last at Vanderbilt (2/17/21)           Career         1, 16x, last at Vanderbilt (2/17/21)           Minutes Played           Season         25, 2x, last ALABAMA (1/12/21)	Assists	
Steals           Season         2, at Tennessee (2/20/21)           Career         2, at Tennessee (2/20/21)           Blocked Shots           Season         1, 4x, last at Vanderbilt (2/17/21)           Career         1, 16x, last at Vanderbilt (2/17/21)           Minutes Played           Season         25, 2x, last ALABAMA (1/12/21)	Season	2, 2x, last at Vanderbilt (2/17/21)
Season       2, at Tennessee (2/20/21)         Career       2, at Tennessee (2/20/21)         Blocked Shots         Season       1, 4x, last at Vanderbilt (2/17/21)         Career       1, 16x, last at Vanderbilt (2/17/21)         Minutes Played         Season       25, 2x, last ALABAMA (1/12/21)	Career	3, at Fordham (2/26/20)
Career         2, at Tennessee (2/20/21)           Blocked Shots           Season         1, 4x, last at Vanderbilt (2/17/21)           Career         1, 16x, last at Vanderbilt (2/17/21)           Minutes Played           Season         25, 2x, last ALABAMA (1/12/21)	Steals	
Blocked Shots Season 1, 4x, last at Vanderbilt (2/17/21) Career 1, 16x, last at Vanderbilt (2/17/21) Minutes Played Season 25, 2x, last ALABAMA (1/12/21)	Season	2, at Tennessee (2/20/21)
Blocked Shots Season 1, 4x, last at Vanderbilt (2/17/21) Career 1, 16x, last at Vanderbilt (2/17/21) Minutes Played Season 25, 2x, last ALABAMA (1/12/21)	Career	2, at Tennessee (2/20/21)
Career 1, 16x, last at Vanderbilt (2/17/21)  Minutes Played  Season 25, 2x, last ALABAMA (1/12/21)		
Minutes Played Season 25, 2x, last ALABAMA (1/12/21)	Season	1, 4x, last at Vanderbilt (2/17/21)
Minutes Played Season 25, 2x, last ALABAMA (1/12/21)	Career	1, 16x, last at Vanderbilt (2/17/21)
	Minutes P	layed
Career 32, at Fordham (2/26/20)	Season	25, 2x, last ALABAMA (1/12/21)
	Career	32, at Fordham (2/26/20)

MISCELLANEOUS	2020-21	CAREER*
Dunks	7	21
Double-Figure		
Scoring Games	4	9
Double-Figure		
Rebounding Games	-	-
Games With		
Double-Double	-	-
Games Led UK		
in Scoring	-	-
Games Led UK		
in Rebounding	2	2
Games Led UK		
in Assists	-	2
Games Led UK		
in Steals	-	-
Games Led UK		
in Blocks	1	4
Games With		
3+ Assists	-	1
Games With		
3+ Blocks	-	-
Games With		
3+ Steals	-	-
Games With		
3+ Three-Pointers	-	1
*includes Rhode Island s	tatistics	

- · Making a greater impact as the season progresses, averaging 9.4 points and 4.8 re-
- Recorded a career-high 16 points at Vanderbilt with a season-high seven boards vs.
  - to Toppin playing this season after initially intending to redshirt. "This is money he found in the couch. Nice bit of change he picked up"
- Followed with 11 points in 21 minutes at home vs. Florida
- Solid three-game stretch (Dec. 26 Jan. 5) vs. Louisville, Mississippi State and Vanderbilt, where he averaged 7.3 points and 5.3 rebounds over those three games
- · All three of his double-figure scoring games have come on the road, at Louisville, Auburn and Vanderbilt; also had season-high seven rebounds at Auburn
- Granted immediate eligibility to play for Kentucky this season after transferring from Rhode Island
- Top vertical on the team with at 42.5 inches
- Immediate contributor as a freshman with Rhode Island, helping the team to a 21-9 record and 13-5 mark in the Atlantic 10
  - · Appeared in all 30 games as a freshman
  - Averaged 5.1 points and 3.9 rebounds per game
  - Scored in double figures five times and made 13 3-pointers
  - Started and scored nine points, grabbed six rebounds, had three assists and hit the game-winning free throws with 6.6 seconds left in a 76-75 win at Fordham
  - Made his first career start and posted nine points, four rebounds against Davidson
  - Scored a career-high 12 points with eight rebounds against Richmond
- Averaged 15.6 points and 8.8 rebounds for Woodstock Academy his senior season
- Unranked prospect who received his first offer six months before signing a national letter of intent

# bounds in 21.6 minutes of playing time over the last five games

• "For Jacob, this is found money," John Calipari said following the game in reference

**BIO BLAST** 

Birthday: May 8

Parents: Roni and Obadiah Toppin

Major: Undeclared/exploratory studies in agriculture

Secret talent ... Can play the piano

Did vou know ... His favorite food is Italian

Need to know ...

Younger brother of 2020 National Player of the Year, Obi Toppin

# **Game-By-Game Statistics**

Opponent	Date	GS	Min	FG-A	Pct.	3FG-A	Pct.	FT-A	Pct.	Off-Def-Tot	PF	Ast	то	Blk	Stl	Pts
MOREHEAD STATE	11/25/20		9	1-4	.250	0-0	.000	0-0	.000	0-2-2	0	1	2	0	1	2
RICHMOND	11/29/20		2	0-0	.000	0-0	.000	0-0	.000	0-1-1	0	0	1	0	0	0
vs. Kansas	12/1/20		11	2-4	.500	0-1	.000	2-3	.667	2-1-3	2	0	1	0	0	6
vs. Georgia Tech	12/6/20		11	1-1	1.000	0-0	.000	0-0	.000	0-1-1	0	0	0	0	0	2
NOTRE DAME	12/12/20		18	1-5	.200	0-2	.000	0-0	.000	1-2-3	2	1	0	0	0	2
vs. North Carolina	12/19/20		19	1-6	.167	0-0	.000	2-2	1.000	1-1-2	0	0	1	0	1	4
at Louisville	12/26/20		25	5-7	.714	0-0	.000	0-1	.000	1-5-6	0	0	0	0	0	10
at Mississippi State	1/2/21		11	3-7	.429	0-0	.000	0-0	.000	2-2-4	1	0	0	0	0	6
VANDERBILT	1/5/21		24	3-4	.750	0-0	.000	0-0	.000	1-5-6	0	0	0	1	1	6
at Florida	1/9/21		8	2-4	.500	0-0	.000	0-0	.000	0-1-1	2	1	0	0	0	4
ALABAMA	1/12/21		25	2-6	.333	0-1	.000	1-2	.500	1-5-6	3	1	1	1	1	5
at Auburn	1/16/21		22	3-4	.750	0-0	.000	4-4	1.000	3-3-6	2	0	3	0	1	10
at Georgia	1/20/21		14	0-1	.000	0-0	.000	4-4	1.000	1-0-1	0	1	1	0	0	4
LSU	1/23/21		9	3-4	.750	0-1	.000	0-0	.000	0-2-2	0	2	1	0	0	6
at Alabama	1/26/21		21	0-1	.000	0-0	.000	0-0	.000	0-5-5	1	0	1	0	1	0
at Missouri	2/3/21					DNP - II	Iness									
TENNESSEE	2/6/21		15	1-3	.333	0-0	.000	1-2	.500	0-3-3	1	1	1	1	0	3
ARKANSAS	2/9/21		22	3-5	.600	2-2	1.000	1-2	.500	1-5-6	1	1	2	0	0	9
AUBURN	2/13/21		18	2-5	.400	0-0	.000	1-2	.500	1-6-7	2	0	1	0	0	5
at Vanderbilt	2/17/21		23	5-9	.556	1-2	.500	5-5	1.000	2-2-4	1	2	0	1	0	16
at Tennessee	2/20/21		24	2-5	.400	0-0	.000	2-2	1.000	0-4-4	1	1	0	1	2	6
FLORIDA	2/27/21		21	2-6	.333	1-2	.500	6-8	.750	1-2-3	1	0	1	0	0	11

							Career	Statis	itics							
Year	GP-GS	Min-Avg	FG-FGA	Pct	3FG-FGA	Pct	FT-FTA	Pct	Off-Def-Tot-Avg	PF-FO	Ast	то	Blk	Stl	Pts	Avg
2019-20	30-3	556-18.5	55-129	.426	13-53	.245	29-45	.644	42-75-117-3.9	63-0	15	17	12	11	152	5.1
2020-21	21-0	352-16.8	42-91	.462	4-11	.364	29-37	.784	18-58-76-3.6	20-0	12	17	5	8	117	5.6
TOTAL	51-3	908-17.8	97-220	.441	17-64	.266	58-82	.707	60-133-193-3.8	83-0	27	34	17	19	269	5.3

## **DEVIN ASKEW**

#### Freshman | Guard | 6-3 | 198 lbs | Sacramento, Calif. | Mater Dei





Season

Career

Steals

Season

Career

Season

**Blocked Shots** 

#### @babydev5 @ @babydev

202	0.016 /6 !!
	O-21 Season/Career Highs
Points	
Season	14, TENNESSEE (2/6/21)
Career	14, TENNESSEE (2/6/21)
Rebounds	
Season	5, 3x, last AUBURN (2/13/21)
Career	5, 3x, last AUBURN (2/13/21)
Field Goal	s
Season	5, 3x, last TENNESSEE (2/6/21)
Career	5, 3x, last TENNESSEE (2/6/21)
Field Goal	s Attempted
Season	12, VANDERBILT (1/5/21)
Career	12, VANDERBILT (1/5/21)
3-Point Fie	eld Goals
Season	2, 2x, last ARKANSAS (2/9/21)
Career	2, 2x, last ARKANSAS (2/9/21)
3-Point Fie	eld Goals Attempted
Season	5, 5x, last at Vanderbilt (2/17/21)
Career	5, 5x, last at Vanderbilt (2/17/21)
Free Thro	ws
Season	6, 2x, last at Vanderbilt (2/17/21)
Career	6, 2x, last at Vanderbilt (2/17/21)
Free Thro	ws Attempted
Season	8, vs. North Carolina (12/19/20)
Career	8, vs. North Carolina (12/19/20)
Assists	

7, at Mississippi St. (1/2/21)

7, at Mississippi St. (1/2/21)

3. 2x. last at Vanderbilt (2/17/21)

3, 2x, last at Vanderbilt (2/17/21)

1, 6x, last AUBURN (2/13/21)

Jeason	Ι, υλ, ιαστ	AODOM14 (2/13	7/21/
Career	1, 6x, last	AUBURN (2/13	3/21)
Minutes P	layed		
Season	43, at Mis	sissippi St. (1/2	2/21)
Career	43, at Mis	sissippi St. (1/2	2/21)
MISCELLA	NEOUS	2020-21	CAREER
Dunks		-	-
Double-Fig	ure		
Scoring Ga	mes	7	7
Double-Fig	ure		
Reboundin	g Games	-	-
Games Wit	th		
Double-Do	uble	-	-
Games Led	l UK		
in Scoring		-	-
Games Led			
in Rebound	ding	-	-
Games Lec	l UK		
in Assists		16	16
Games Lec			
in Steals		6	6
Games Lec			
in Blocks		1	11
Games Wit	• • •		
3+ Assists		16	16
Games Wit	th		
3+ Blocks		-	-
Games Wit	th		
		2	2
Games Wit			
3+ Three-P	ointers	-	_

- Leads the team with 71 assists and led the team in assists in a team-high 16 games
- Scored nine or more points in four straight games from Feb. 6 to Feb. 17
  - 11 points, six assists (one off his career high) with two 3-pointers vs. Arkansas
  - Best all-around game as a Wildcat vs. Tennessee at home with a career-high 14 points on 5-of-7 shooting, four assists and two steals
- Seven straight games with at least three assists
- Responded admirably to early adversity with a solid six-game run, averaging 10.3 points, 3.5 assists, 2.8 rebounds and 1.7 steals per game from Dec. 19 to Jan. 12
  - 12 points to go along with a team-high three assists and four rebounds against UNC
  - Dished out a career-high seven assists -- most by a Wildcat this season -- to go along with 11 points (5-of-10 shooting) at Mississippi State
  - Had 11 points, three assists and a career-best three swipes against Vanderbilt
  - "He's never stopped working," assistant coach Bruiser Flint said of the run. "He's one of the hardest workers I've ever been around as a coach, period"
- Five-star prospect by ESPN and tabbed the No. 26 overall player in the 2020 class by ESPN and the consensus No. 1 point guard in the 2021 class prior to reclassifying
- Averaged 16.7 points, 6.3 assists and 4.9 rebounds in his senior season at Mater Dei High School
- Named to the Jordan Brand Classic roster
- Tabbed California Interscholastic Federation First Team as a senior and the Trinity League Player of the Year
- Led his team as a sophomore to the CIF Open Division Southern California Regional championship
- Directed his team to the Peach Jam finals in the summer of 2019 and averaged 11.6 points, 5.1 assists and 4.8 rebounds per game while shooting 41.4% from 3 in the Nike Elite Youth Basketball League



#### **BIO BLAST**

Birthday: July 26

Parents: Katie and Brian Askew

Major: Finance

Superstition ...

Plays with a \$5 bill in his left sock

Did vou know ...

His father played soccer at Fresno State and professionally

Good works ...

Participated in Anaheim Stadium Buddy Walks, helped serve food to the homeless in Santa Ana and assisted in coaching youth basketball

# **Game-By-Game Statistics**

Opponent	Date	GS	Min	FG-A	Pct.	3FG-A	Pct.	FT-A	Pct.	Off-Def-Tot	PF	Ast	то	Blk	Stl	Pts
MOREHEAD STATE	11/25/20	*	27	5-9	.556	2-3	.667	0-0	.000	0-3-3	1	4	4	0	0	12
RICHMOND	11/29/20	*	36	0-3	.000	0-2	.000	2-2	1.000	0-3-3	1	2	3	0	0	2
vs. Kansas	12/1/20	*	24	1-5	.200	0-2	.000	5-6	.833	1-1-2	3	1	4	0	1	7
vs. Georgia Tech	12/6/20	*	27	1-2	.500	1-1	1.000	0-0	.000	0-1-1	1	1	2	0	1	3
NOTRE DAME	12/12/20		22	1-2	.500	1-2	.500	0-0	.000	0-2-2	1	1	0	0	0	3
vs. North Carolina	12/19/20		26	3-6	.500	0-1	.000	6-8	.750	1-3-4	2	3	2	1	1	12
at Louisville	12/26/20	*	36	3-9	.333	1-5	.200	0-0	.000	0-3-3	1	3	1	0	2	7
at Mississippi State	1/2/21	*	43	5-10	.500	1-3	.333	0-0	.000	2-2-4	2	7	3	0	2	11
VANDERBILT	1/5/21	*	23	4-12	.333	1-2	.500	2-3	.667	0-0-0	3	3	0	1	3	11
at Florida	1/9/21	*	31	2-5	.400	1-1	1.000	4-4	1.000	0-3-3	3	3	3	1	1	9
ALABAMA	1/12/21	*	35	4-9	.444	1-5	.200	3-3	1.000	1-2-3	2	2	3	0	1	12
at Auburn	1/16/21	*	30	2-6	.333	0-2	.000	1-2	.500	0-3-3	1	3	2	0	0	5
at Georgia	1/20/21	*	30	0-6	.000	0-1	.000	3-5	.600	2-3-5	2	4	5	1	2	3
LSU	1/23/21	*	33	0-5	.000	0-5	.000	0-1	.000	0-3-3	2	4	1	0	0	0
at Alabama	1/26/21	*	24	0-2	.000	0-0	.000	2-2	1.000	0-1-1	4	2	1	0	1	2
at Missouri	2/3/21	*	31	2-8	.250	0-1	.000	3-5	.600	0-3-3	4	4	2	1	0	7
TENNESSEE	2/6/21	*	33	5-7	.714	1-2	.500	3-3	1.000	0-5-5	1	4	2	0	2	14
ARKANSAS	2/9/21	*	25	3-8	.375	2-5	.400	3-4	.750	0-1-1	0	6	1	0	0	11
AUBURN	2/13/21	*	33	3-8	.375	1-1	1.000	2-2	1.000	1-4-5	1	4	2	1	1	9
at Vanderbilt	2/17/21	*	34	1-6	.167	1-5	.200	6-6	1.000	0-2-2	1	3	4	0	3	9
at Tennessee	2/20/21	*	31	3-4	.750	1-1	1.000	0-0	.000	0-1-1	4	4	1	0	0	7
FLORIDA	2/27/21		30	0-5	.000	0-3	.000	1-2	.500	1-1-2	4	3	3	0	1	1

	Career Statistics															
Year	GP-GS	Min-Avg	FG-FGA	Pct	3FG-FGA	Pct	FT-FTA	Pct	Off-Def-Tot-Avg	PF-FO	Ast	то	Blk	Stl	Pts	Avg
2020-21	22-19	664-30.2	48-137	.350	15-53	.283	46-58	.793	9-50-59-2.7	44-0	71	49	6	22	157	7.1
TOTAL	22-19	664-30.2	48-137	.350	15-53	.283	46-58	.793	9-50-59-2.7	44-0	71	49	6	22	157	7.1

## BRANDON **BOSTON JR.**

#### Freshman | Guard | 6-3 | 185 | Norcross, Ga. | Sierra Canyon





#### abboston

#### @ @brandonboston

202	0-21 Season/Career Highs
Points	
Season	20, RICHMOND (11/29/20)
Career	20, RICHMOND (11/29/20)
Rebounds	
Season	10, RICHMOND (11/29/20)
Career	10, RICHMOND (11/29/20)
Field Goals	•
Season	9, at Georgia (1/20/21)
Career	9, at Georgia (1/20/21)
Field Goals	Attempted
Season	20, RICHMOND (11/29/20)
Career	20, RICHMOND (11/29/20)
3-Point Fie	ld Goals
Season	5, AUBURN (2/13/21)
Career	5, AUBURN (2/13/21)
3-Point Fie	ld Goals Attempted
Season	8, 2x, last AUBURN (2/13/21)
Career	8, 2x, last AUBURN (2/13/21)
Free Throw	/s
Season	6, 2x, last FLORIDA (2/27/21)
Career	6, 2x, last FLORIDA (2/27/21)
Free Throw	vs Attempted
Season	8, vs. North Carolina (12/19/20)
Career	8, vs. North Carolina (12/19/20)
Assists	
Season	3, 3x, last AUBURN (2/13/21)
Career	3, 3x, last AUBURN (2/13/21)
Steals	
Season	4, 2x, last AUBURN (2/13/21)
Career	4, 2x, last AUBURN (2/13/21)
Blocked Sh	ots
Season	1, 4x, last AUBURN (2/13/21)
	1, 4x, last AUBURN (2/13/21)
Minutes Pl	ayed

MISCELLANEOUS	2020-21	CAREER	
Dunks	10	10	
Double-Figure			
Scoring Games	16	16	
Double-Figure			
Rebounding Games	1	1	
Games With			
Double-Double	1	1	
Games Led UK			
in Scoring	7	7	
Games Led UK			
in Rebounding	3	3	
Games Led UK			
in Assists	1	1	
Games Led UK			
in Steals	9	9	
Games Led UK			
in Blocks	1	1	
Games With			
3+ Assists	3	3	
Games With			
3+ Blocks	-	-	
Games With			
3+ Steals	6	6	
Games With			
3+ Three-Pointers	3	3	

38, RICHMOND (11/29/20)

38, RICHMOND (11/29/20)

Season

Career

- Leads the team with a 12.0 scoring average and a team-high 16 games in double figures
- Scored 17 points in win vs. Auburn, including career-high five 3-pointers; also tied career bests with three assists and four steals
- Made 16 3-pointers over the last nine games after making seven in the first 13
- Leads the team in steals and has recorded three or more swipes in six games
- Scored 17 points on 6-of-10 shooting and four 3-pointers, plus seven rebounds and a career-high-tying three assists vs. Arkansas
- Averaged 18.0 points on 47.1% shooting and 6.5 rebounds in games vs. Georgia, LSU
  - 18 points and seven rebounds off the bench at Georgia
  - 18 points, three assists and two 3-pointers vs. LSU, including a personal 8-0 run in the second half to help the Wildcats create separation
- Recorded 15 points and seven rebounds vs. North Carolina
- Posted his first career double-double with a game-high 20 points and 10 rebounds
- Consensus five-star prospect and Kentucky's top-ranked player in the 2020 class
- Ranked as high as No. 5 overall by Rivals
- Averaged 19.7 points and 7.0 rebounds per game in helping lead Sierra Canyon to a 30-4 mark and a No. 2 national ranking as a senior
- Named the California Male Athlete of the Year and the California Basketball Player of the Year by USA Today. Was also tabbed a First Team Naismith All-American, Second Team Sports Illustrated All-American, SLAM Magazine All-American, California Mr. Basketball and the Gold Coast League MVP
- Averaged 22.8 points, 8.1 rebounds, 3.2 assists and 1.9 steals per game in the Nike Elite Youth Basketball League circuit prior to his senior season
- Earned 2018-19 MaxPreps Boys Basketball Junior All-American Team Honorable Mention distinction after averaging 18.4 points, 5.4 rebounds 1.9 steals while leading his previous high school in Norcross, Georgia, to the state semifinals as a junior

#### **BIO BLAST**

Birthday: November 28

Parents: Alissa and Brandon Boston

Major: Business management

Secret talent ...

Enjoys drawing

Did you know ... He is interested in film and wants to

one day own a production company

Superstitious ...

Eats candy before games and always has a dollar bill in his shoe

#### Game-By-Game Statistics FG-A 3FG-A Off-Def-Tot PF то Blk Pts Opponent Date GS Min Pct Pct. FT-A Pct. Ast Stl MOREHEAD STATE 11/25/20 33 7-14 500 0-4 .000 1.000 2-5-7 0 15 1-1 2 1 1 RICHMOND 11/29/20 38 400 0-3 8-20 .000 4-6 .667 5-5-10 2 0 20 vs. Kansas 12/1/20 31 4-13 .308 0-4 .000 4-4 1.000 1-5-6 1 1 3 0 1 12 vs. Georgia Tech 12/6/20 27 4-11 364 3-7 429 0-0 .000 1 - 3 - 40 3 0 1 11 5-15 NOTRE DAME 12/12/20 2-2 3 29 .333 2-8 .250 1.000 1-3-4 2 0 14 vs. North Carolina 12/19/20 35 5-14 .357 0-3 .000 5-8 .625 3-4-7 2 0 15 at Louisvsille 12/26/20 29 3-11 273 0-3 .000 5-5 1.000 5-2-7 1 11 at Mississippi State 1/2/21 31 4-13 308 0-1 .000 3-5 .600 0-2-2 2 1 1 1 2 11 VANDERBILT 27 .000 1/5/21 3-9 .333 0-0 0-0 .000 0-2-2 3 1 0 0 1 6 28 3-8 .375 500 1.000 0 0 13 at Florida 1/9/21 1-2 6-6 1-3-4 2 4 1 ALABAMA 1/12/21 26 2-7 286 0-1 000 1-2 4 0 0 5 at Auburn 1/16/21 27 .222 1-4 250 0-1 .000 2 1 5 0 3 5 0-5-5 at Georgia 1/20/21 33 9-17 529 0 - 3.000 0-1 .000 4-3-7 0 0 1 18 LSU 1/23/21 34 7-17 412 2-7 .286 2-2 1.000 2-4-6 3 0 18 1 1 at Alabama 1/26/21 31 2-9 .222 0-0 .000 4-4 1.000 1-5-6 1 0 8 at Missouri 2/3/21 29 4-9 444 2-3 667 0-0 .000 1-2-3 10 TENNESSEE 2/6/21 26 2-11 182 0-2 .000 2-2 1.000 2-2-4 3 0 Λ 0 6 1 ARKANSAS 34 600 4-5 800 1-2 17 2/9/21 6-10 500 0-7-7 2 3 1 Ω 0 AUBURN 2/13/21 30 5-12 417 5-8 .625 2-2 1.000 0-0-0 17 2 3 0 1 4 at Vanderbilt 2/17/21 28 4-14 286 2-7 286 2-2 1.000 2-2-4 0 0 3 12 2/20/21 33 .273 0-4 .000 3-11 0-1 .000 3 0 3 6 **FLORIDA** 2/27/21 32 3-10 300 1-4 .250 6-6 1.000 0-3-3 0 0 13

							Career :	Statis	tics							
Year	GP-GS	Min-Avg	FG-FGA	Pct	3FG-FGA	Pct	FT-FTA	Pct	Off-Def-Tot-Avg	PF-FO	Ast	то	Blk	Stl	Pts	Avg
2020-21	22-21	671-30.5	95-264	.360	23-83	.277	50-62	.806	33-71-104-4.7	48-1	31	32	4	31	263	12.0
TOTAL	22-21	671-30.5	95-264	.360	23-83	.277	50-62	.806	33-71-104-4.7	48-1	31	32	4	31	263	12.0

# TERRENCE CLARKE

#### Freshman | Guard | 6-7 | 194 lbs | Boston | Brewster Academy



#### @terrenceclarke\_

#### 

202	20-21 Season/Career Highs					
Points						
Season	22, vs. Georgia Tech (12/6/20)					
Career	22, vs. Georgia Tech (12/6/20)					
Rebounds						
Season	6, RICHMOND (11/29/20)					
Career	6, RICHMOND (11/29/20)					
Field Goa						
Season	9, vs. Georgia Tech (12/6/20)					
Career	9, vs. Georgia Tech (12/6/20)					
	ls Attempted					
	14, vs. Georgia Tech (12/6/20)					
Career	14, vs. Georgia Tech (12/6/20)					
3-Point Fi						
Season	3, vs. Georgia Tech (12/6/20)					
Career	3, vs. Georgia Tech (12/6/20)					
3-Point Field Goals Attempted						
Season	4, 3x, last NOTRE DAME (12/12/20)					
Career	4, 3x, last NOTRE DAME (12/12/20)					
Free Thro	ws					
Season	5, RICHMOND (11/29/20)					
Career	5, RICHMOND (11/29/20)					
Free Thro	ws Attempted					
Season	9, RICHMOND (11/29/20)					
Career	9, RICHMOND (11/29/20)					
Assists						
Season	4, MOREHEAD STATE (11/25/20)					
Career	4, MOREHEAD STATE (11/25/20)					
Steals						
Season	3, MOREHEAD STATE (11/25/20)					
Career	3, MOREHEAD STATE (11/25/20)					
Blocked S	hots					
Season	1, vs. Kansas (12/1/20)					
Career	1, vs. Kansas (12/1/20)					

30, 1	OTTE DATE (12/1	2/20/
Career 39, N	IOTRE DAME (12/1	2/20)
MISCELLANEOUS	2020-21	CAREER
Dunks	1	1
Double-Figure		
Scoring Games	4	4
Double-Figure		
Rebounding Gam	es -	-
Games With		
Double-Double	-	-
Games Led UK		
in Scoring	1	1
Games Led UK		
in Rebounding	-	-
Games Led UK		
in Assists	2	2
Games Led UK		
in Steals	2	2
Games Led UK		
in Blocks	-	-
Games With		
3+ Assists	3	3
Games With		
3+ Blocks	-	-
Games With		
3+ Steals	1	1
Games With		
3+ Three-Pointers	1	1

39, NOTRE DAME (12/12/20)

Minutes Played Season 39,

- Has not played since the Louisville game with a right leg injury and is expected to miss additional time (four additional weeks from Feb. 8) after a recent medical evaluation
  - Calipari on Clarke's injury: "Terrence wants to play so bad. We want him to play. I
    want him to play. I want to coach him and get him on that court. But there were
    tears today, his and mine. It looks as though they want him out four weeks. Maybe
    something could happen sooner but they (the doctors) don't believe so. It's crushing to these kids"
- Had taken on an increased role at the point guard position prior to the injury
- · Scored in double figures in four of his first five games before the initial injuyr
- Started the Notre Dame game at point guard. He logged 14 points, three assists, two rebounds and a steal in that game
- Breakthrough game vs. Georgia Tech with a career-high 22 points on 9-of-14 shooting, including three 3-pointers
- Solid all-around game with 12 points and a game-high four assists and a game-high three steals in his collegiate debut vs. Morehead State
- Consensus five-star prospect who is ranked as high as No. 8 in the final Rivals rankings
- Tabbed to the Sports Illustrated All-American Third Team, Naismith All-American Honorable Mention, New England Preparatory School Athletic Council AAA Player of the Year and a NEPSAC AAA First Team selection
- Chosen for the McDonald's All American Game, the Allen Iverson Roundball Classic and the Jordan Brand Classic
- Member of the Brewster Academy team that won the 2019 National Prep Championships and led his team back to the 2020 finals with a 34-3 record before the COVID-19 pandemic canceled the rest of the event
- Averaged 16.2 points per game to go along with 5.1 rebounds and 3.7 assists per game in the 2019 Nike Elite Youth Basketball League



#### **BIO BLAST**

Birthday: September 6

**Parents:** Osmine Clarke and Adrian

Major: Communication

Did you know ...

He played Caribbean pan as a kid

#### Few of his favorites ...

The Fast and Furious series are his favorite movies and macaroni and cheese is his favorite food

#### Favorite memory as a hooper ...

Winning the 2019 national championship with Brewster Academy

dulle by dulle statistics

Opponent	Date	GS	Min	FG-A	Pct.	3FG-A	Pct.	FT-A	Pct.	Off-Def-Tot	PF	Ast	то	Blk	Stl	Pts	
MOREHEAD STATE	11/25/20	*	31	5-9	.556	0-2	.000	2-5	.400	1-3-4	1	4	2	0	3	12	
RICHMOND	11/29/20	*	35	5-10	.500	0-2	.000	5-9	.556	1-5-6	2	1	4	0	1	15	
vs. Kansas	12/1/20	*	35	3-11	.273	0-4	.000	0-0	.000	2-1-3	5	2	3	1	0	6	
vs. Georgia Tech	12/6/20	*	38	9-14	.643	3-4	.750	1-2	.500	1-2-3	1	3	4	0	0	22	
NOTRE DAME	12/12/20	*	39	6-13	.462	2-4	.500	0-0	.000	2-0-2	2	3	4	0	1	14	
vs. North Carolina	12/19/20	*	25	3-11	.273	0-3	.000	0-1	.000	0-3-3	5	0	3	0	0	6	
at Louisville	12/26/20		16	0-4	.000	0-3	.000	0-0	.000	0-0-0	0	0	1	0	0	0	
at Mississippi State	DNP - Right leg injury																
VANDERBILT	1/5/21					DNP - R	ight leg	injury									
at Florida	1/9/21					DNP - R	ight leg	injury									
ALABAMA	1/12/21					DNP - R	NP - Right leg injury										
at Auburn	1/16/21					DNP - Right leg injury											
at Georgia	1/20/21					DNP - Right leg injury											
LSU	1/23/21					DNP - Right leg injury											
at Alabama	1/26/21					DNP - R	ight leg	injury									
at Missouri	2/3/21					DNP - R	ight leg	injury									
TENNESSEE	2/6/21					DNP - R	ight leg	injury									
ARKANSAS	2/9/21					DNP - R	ight leg	injury									
AUBURN	2/13/21					DNP - R	ight leg	injury									
at Vanderbilt	2/17/21					DNP - R	ight leg	injury									
at Tennessee	2/20/21					DNP - R	ight leg	injury									
FLORIDA	2/27/21					DNP - R	ight leg	injury									

	Career Statistics															
Year	GP-GS	Min-Avg	FG-FGA	Pct	3FG-FGA	Pct	FT-FTA	Pct	Off-Def-Tot-Avg	PF-FO	Ast	то	Blk	Stl	Pts	Avg
2020-21	7-6	219-31.3	31-72	.431	5-22	.227	8-17	.471	6-15-21-3.0	16-2	13	21	1	5	75	10.7
TOTAL	7-6	219-31.3	31-72	.431	5-22	.227	8-17	.471	6-15-21-3.0	16-2	13	21	1	5	75	10.7

## DAVION MINTZ

Graduate Student | Guard | 6-3 | 196 lbs | Charlotte, N.C. | Creighton



#### @deemintz1 © @davion



5050	-21 Season/Career Highs*										
Points											
Season	21, FLORIDA (2/27/21)										
Career	21, 2x, last FLORIDA (2/27/21)										
Rebounds											
Season	8, vs. North Carolina (12/19/20)										
Career	9, VILLANOVA (2/24/18)										
Field Goals											
Season	7, FLORIDA (2/27/21)										
Career	8, MARQUETTE (1/9/19)										
Field Goals	Attempted										
Season	14, FLORIDA (2/27/21)										
Career	14, 3x, last, FLORIDA (2/27/21)										
3-Point Fiel	d Goals										
Season	5, at Tennessee (2/20/21)										
Career	5, 2x, last at Tennessee (2/20/21)										
3-Point Field Goals Attempted											
Season	9, 3x, FLORIDA (2/27/21)										
Career	9, 3x, FLORIDA (2/27/21)										
Free Throw	s										
Season	5, 2x, FLORIDA (2/27/21)										
Career	7, MARQUETTE (1/21/17)										
Free Throw	s Attempted										
Season	8, LSU (1/23/21)										
Career	10, vs. UCLA (11/20/17)										
Assists											
Season	6, vs. Georgia Tech (12/6/20)										
Career	8, MARQUETTE (1/21/17)										
Steals											
Season	3, FLORIDA (2/27/21)										
Career	6, at Marquette (3/3/19)										
Blocked Sho	ots										
Season	1, 5x, FLORIDA (2/27/21)										
Career	2, vs. Loyola Chicago (3/19/19)										

MISCELLANEOUS	2020-21	CAREER*
Dunks	5	12
Double-Figure		
Scoring Games	14	38
Double-Figure		
Rebounding Games	-	-
Games With		
Double-Double	-	-
Games Led UK		
in Scoring	9	10
Games Led UK		
in Rebounding	2	4
Games Led UK		
in Assists	5	26
Games Led UK		
in Steals	7	24
Games Led UK		
in Blocks	1	7
Games With		
3+ Assists	9	49
Games With		
3+ Blocks	-	-
Games With		
3+ Steals	1	4
Games With		
3+ Three-Pointers	6	11
*includes Creighton sta	tistics	

41, at Mississippi St. (1/2/21) 45, at Villanova (2/6/19)

Minutes Played Season

Career

- Leads UK in scoring in league play with 11.3 points per game
- Scored in double figures in three straight games, averaging 18.0 points per game during the stretch with a combined 11 3-pointers
- Tied his career high with five 3-pointers at Tennessee en route to 15 points
- Leads Kentucky with 43 3-pointers, inclduing 16 of 38 in the last five games
- Made multiple clutch 3s late in the game, including the go-ahead 3 with 34 seconds left in win vs. Auburn and game-winning 3 with 47 seconds left in home win vs. VU
- Hit multiple 3-pointers in eight of the last nine games
- · Scored a team-high 18 points with four 3-pointers in the win at Vanderbilt
- Four of five highest-scoring games this season all away from home:
  - Scored a season-high 19 points with four 3-pointers to go with seven rebounds, two assists and a pair of steals at Louisville
  - Posted 18 points with a season-high-tying four 3s at Missouri and at Vanderbilt
  - Posted 17 points, eight rebounds and three 3-pointers, all team highs, vs. UNC
- Graduate transfer who redshirted for Creighton's Big East champion team that finished 24-7 after battling ankle injuries throughout the season
- · Missed all of last season with an injury at Creighton
- Most 185-pound bench lifts on the team with 14 reps
- Appeared in 97 career games with 79 starts at Creighton
  - In 2018-19, started all 35 games in the backcourt, averaging 9.7 points, 3.0 assists and 3.0 rebounds in 28.8 minutes per game
  - Ranked second on the team with 40 steals, third with 60 free throws made and fourth with 43 3-pointers made
  - Poured in a career-high 21 points and made 5 of 8 trifectas vs. No. 21 Marquette
  - As a sophomore, started all but one game at point guard and averaged 6.1 points, 3.2 rebounds and a team-high 3.1 assists per game
  - Led the Big East and ranked 15th nationally in assist-to-turnover ratio and also led the Big East in assist-to-turnover ratio in league play only



#### **BIO BLAST**

Birthday: June 30

Parents: Sean and Sandy Mintz

Major: Graduate degree in kinesiology and health promotion

#### Why No. 10 ...

Because it means complete and is one of his favorite numbers

#### Furry friend ...

Adopted a dog in 2020 and named her Kogi after Kobe and Gianna Bryant

#### What's playing pregame ...

Listens to Eric Thomas, a hip-hop motivational preacher, R&B, gospel

# **Game-By-Game Statistics**

Opponent	Date	GS	Min	FG-A	Pct.	3FG-A	Pct.	FT-A	Pct.	Off-Def-Tot	PF	Ast	то	Blk	Stl	Pts
MOREHEAD STATE	11/25/20		17	2-4	.500	2-3	.667	4-4	1.000	0-1-1	1	3	2	0	1	10
RICHMOND	11/29/20		9	0-4	.000	0-2	.000	0-0	.000	1-0-1	1	0	0	0	1	0
vs. Kansas	12/1/20		22	4-11	.364	2-5	.400	2-4	.500	2-0-2	0	2	3	0	2	12
vs. Georgia Tech	12/6/20		28	2-8	.250	1-7	.143	2-2	1.000	0-3-3	1	6	2	0	1	7
NOTRE DAME	12/12/20	*	30	3-9	.333	0-5	.000	1-1	1.000	1-2-3	3	4	2	0	2	7
vs. North Carolina	12/19/20	*	37	6-11	.545	3-6	.500	2-5	.400	3-5-8	3	2	2	0	0	17
at Louisville	12/26/20	*	38	6-12	.500	4-6	.667	3-5	.600	2-5-7	4	2	2	0	2	19
at Mississippi State	1/2/21	*	41	3-10	.300	1-4	.250	0-2	.000	0-4-4	1	4	5	1	1	7
VANDERBILT	1/5/21	*	35	3-8	.375	2-5	.400	3-4	.750	0-3-3	2	2	0	0	0	11
at Florida	1/9/21	*	36	5-7	.714	2-4	.500	1-1	1.000	0-1-1	3	4	2	0	2	13
ALABAMA	1/12/21	*	25	2-10	.200	1-4	.250	0-0	.000	2-3-5	0	1	1	0	0	5
at Auburn	1/16/21	*	24	5-12	.417	1-4	.250	0-2	.000	2-1-3	4	1	3	0	2	11
at Georgia	1/20/21	*	30	2-7	.286	0-4	.000	0-0	.000	0-2-2	2	2	2	0	0	4
LSU	1/23/21	*	34	2-11	.182	2-7	.286	5-8	.625	1-2-3	2	3	2	0	1	11
at Alabama	1/26/21	*	35	5-11	.455	2-5	.400	0-0	.000	2-3-5	3	4	4	1	1	12
at Missouri	2/3/21	*	33	6-12	.500	4-9	.444	2-3	.667	0-2-2	2	2	3	1	2	18
TENNESSEE	2/6/21	*	28	1-8	.125	0-4	.000	2-2	1.000	0-2-2	3	3	1	1	1	4
ARKANSAS	2/9/21	*	34	3-9	.333	3-7	.429	2-2	1.000	0-3-3	2	2	2	0	1	11
AUBURN	2/13/21	*	26	3-8	.375	2-6	.333	1-2	.500	0-0-0	4	1	2	0	1	9
at Vanderbilt	2/17/21	*	36	5-13	.385	4-9	.444	4-4	1.000	0-5-5	5	3	1	0	0	18
at Tennessee	2/20/21	*	34	5-10	.500	5-7	.714	0-0	.000	1-3-4	0	2	1	0	0	15
FLORIDA	2/27/21	*	39	7-14	.500	2-9	.222	5-5	1.000	0-3-3	0	1	2	1	3	21

	Career Statistics															
Year	GP-GS	Min-Avg	FG-FGA	Pct	3FG-FGA	Pct	FT-FTA	Pct	Off-Def-Tot-Avg	PF-FO	Ast	то	Blk	Stl	Pts	Avg
2016-17	29-12	354-12.2	30-78	.385	9-25	.360	26-33	.788	1-31-32-1.1	35-0	52	34	4	15	95	3.3
2017-18	33-32	696-21.1	61-151	.404	19-54	.352	60-82	.732	8-96-104.32	44-1	102	36	3	14	201	6.1
2018-19	35-35	1009-28.8	119-286	.416	43-124	.347	60-83	.723	18-87-105-3.0	70-0	105	76	4	40	341	9.7
2020-21	22-18	671-30.5	80-209	.383	43-122	.352	39-56	.696	17-53-70-3.2	46-1	54	44	5	24	242	11.0
TOTAL	119-97	2730-22.9	290-724	.401	114-325	.351	185-254	.728	44-267-311-2.6	195-2	313	190	16	93	879	7.4

# DONTAIE ALLEN

R-Freshman | Guard | 6-6 | 198 lbs | Falmouth, Ky. | Pendleton County



# @DontaieAllen11

# 0

# 

# 2020-21 SEASON/CAREER HIGHS

Points

Season 23, at Mississippi St. (1/2/21) 23, at Mississippi St. (1/2/21) Career

Rebounds

6, ALABAMA (1/12/21) Season

Career 6, ALABAMA (1/12/21)

Field Goals

8, at Mississippi St. (1/2/21) Season 8, at Mississippi St. (1/2/21) Career

Field Goals Attempted

Season 13, at Mississippi St. (1/2/21) Career 13, at Mississippi St. (1/2/21)

3-Point Field Goals

7, at Mississippi St. (1/2/21) Season Career 7, at Mississippi St. (1/2/21)

3-Point Field Goals Attempted

Season 11, at Mississippi St. (1/2/21) Career 11, at Mississippi St. (1/2/21)

Free Throws

4, VANDERBILT (1/5/21) Season

4, VANDERBILT (1/5/21) Career

Free Throws Attempted

4. VANDERBILT (1/5/21) Season Career

4, VANDERBILT (1/5/21)

Assists

Season 2, 2x, last at Alabama (1/26/21)

Career 2, 2x, last at Alabama (1/26/21)

Steals

2, at Alabama (1/26/21) Season 2, at Alabama (1/26/21) Career

**Blocked Shots** 

Season 1, 5x, last AUBURN (2/13/21) Career 1, 5x, last AUBURN (2/13/21)

Minutes Played

32. 2x. last VANDERBILT (1/5/21) Season 32, 2x, last VANDERBILT (1/5/21) Career

MISCELLANEOUS	2020-21	CAREER	
Dunks	1	1	
Double-Figure			
Scoring Games	3	3	
Double-Figure			
Rebounding Games	-	-	
Games With			
Double-Double	-	-	
Games Led UK			
in Scoring	2	2	
Games Led UK			
in Rebounding	1	1	
Games Led UK			
in Assists	-	-	
Games Led UK			
in Steals	2	2	
Games Led UK			
in Blocks	-	-	
Games With			
3+ Assists	-	-	
Games With			
3+ Blocks	-	-	
Games With			
3+ Steals	-	-	
Games With			
3+ Three-Pointers	2	2	

- · Was a spark for the Wildcats early in league play with five games of eight points or more in January
- Leads UK in effective field-goal percentage (minimum 50 shots) at 54.4%
- Named SEC Freshman of the Week on Jan. 4 after he enjoyed one of the all-time breakthrough performances with 23 points on 8-of-13 shooting, including 7 of 11 from 3-point range, to fuel a nine-point comeback at Mississippi State, all career highs
  - Played just one minute over the previous three games and 20 career minutes
  - Just the sixth freshman in school history to make seven or more treys in a game
  - Nearly all of his 3-pointers helped turn the game around, including three during the second-half comeback run, one during the first overtime to take the lead and eventually force overtime, and a dagger in the second overtime
- 14 points, five rebounds and a block in the win over Vanderbilt with two key 3-pointers and two free throws late in the game
- Knocked down a 3 and scored four points in his college debut vs. Morehead State
  - First action in any official game -- high school or college -- since December 2018
- · Redshirted his freshman year after suffering a torn ACL in his left knee during his senior high school season, limiting his final year to just 13 games
- Became the first in-state signee for Kentucky since 2013
- 18th player in program history to earn Kentucky Mr. Basketball honors
- Concluded high school career with 3,255 points, 11th all-time in state history
- Averaged 42.9 points and 14.2 boards per game during his senior season
  - Dropped 50 or more points in six of his first 12 games
- Averaged 31.8 points and 11.4 rebounds per game during his junior season
  - Shot 59.1% from the floor and 39.6% from 3-point range
- Great size and frame, including an 86.5-inch wingspan and a team-high hand width of 11.5 inches



# **BIO BLAST**

Birthday: November 5

Parents: April and Tony Thomas

Major: Communication

Most prized possession ...

His shoe collection

Why No. 11 ...

Because it's his favorite number,

No. 1, twice

His favorite tattoo is the one of him on his left shoulder sitting on a

					iiie L	y-dui	e	Lucis	LICS							
Opponent	Date	GS	Min	FG-A	Pct.	3FG-A	Pct.	FT-A	Pct.	Off-Def-Tot	PF	Ast	то	Blk	Stl	Pt
MOREHEAD STATE	11/25/20		6	1-3	.333	1-3	.333	1-2	.500	1-0-1	1	0	1	0	0	4
RICHMOND	11/29/20					DNP - C	oach's c	lecision								
vs. Kansas	12/1/20		9	1-2	.500	1-2	.500	0-0	.000	0-0-0	1	0	0	0	0	3
vs. Georgia Tech	12/6/20		4	0-1	.000	0-1	.000	0-0	.000	0-0-0	1	0	3	0	0	0
NOTRE DAME	12/12/20					DNP - C	oach's o	decision								
vs. North Carolina	12/19/20		1	0-0	.000	0-0	.000	0-0	.000	0-0-0	1	0	0	0	0	0
at Louisville	12/26/20					DNP - C	oach's c	decision								
vs. Mississippi State	1/2/21		32	8-13	.615	7-11	.529	0-0	.000	0-4-4	3	0	0	1	0	23
VANDERBILT	1/5/21		32	4-10	.400	2-5	.400	4-4	1.000	0-5-5	1	0	1	1	0	14
at Florida	1/9/21		22	2-5	.400	2-3	.667	0-0	.000	0-2-2	0	0	0	1	0	6
ALABAMA	1/12/21		24	3-8	.375	2-5	.400	0-0	.000	1-5-6	2	0	4	0	0	8
at Auburn	1/16/21		23	3-7	.429	2-6	.333	0-1	.000	0-2-2	0	0	0	0	0	8
at Georgia	1/20/21	*	23	1-3	.333	0-2	.000	1-2	.500	1-2-3	0	1	2	0	1	3
LSU	1/23/21		15	2-6	.333	2-5	.400	0-0	.000	0-1-1	1	2	0	0	1	6
at Alabama	1/26/21		24	4-9	.444	4-7	.571	0-0	.000	1-1-2	2	2	3	1	2	12
at Missouri	2/3/21		7	0-2	.000	0-2	.000	0-0	.000	1-0-1	0	0	1	0	0	0
TENNESSEE	2/6/21		19	1-6	.167	1-5	.200	0-0	.000	0-1-1	2	0	1	0	0	3
ARKANSAS	2/9/21		9	0-2	.000	0-1	.000	0-0	.000	0-0-0	0	0	1	0	0	0
AUBURN	2/13/21		9	1-3	.333	1-2	.500	0-0	.000	0-1-1	0	0	0	1	0	3
at Vanderbilt	2/17/21		2	0-0	.000	0-0	.000	0-0	.000	0-0-0	0	0	0	0	0	0
at Tennessee	2/20/21		2	0-0	.000	0-0	.000	0-0	.000	0-1-1	0	0	0	0	0	0
FLORIDA	2/27/21		4	0-0	.000	0-0	.000	0-0	.000	0-0-0	1	0	0	0	0	0

	Career Statistics															
Year	GP-GS	Min-Avg	FG-FGA	Pct	3FG-FGA	Pct	FT-FTA	Pct	Off-Def-Tot-Avg	PF-FO	Ast	то	Blk	Stl	Pts	Avg
2020-21	19-1	267-14.1	31-80	.388	25-60	.417	6-9	.667	5-25-30-1.6	16-0	5	17	5	4	93	4.9
TOTAL	19-1	267-14.1	31-80	.388	25-60	.417	6-9	.667	5-25-30-1.6	16-0	5	17	5	4	93	4.9

# KEION BROOKS JR.

Sophomore | Forward | 6-7 | 205 lbs | Fort Wayne, Ind. | La Lumiere





# @KeionB 12



202	O-21 SEASON/CAREER HIGHS
Points	
Season	23, TENNESSEE (2/6/21)
Career	23, TENNESSEE (2/6/21)

Rebounds Season 14. at Tennessee (2/20/21) 14, at Tennessee (2/20/21) Career

**Field Goals** 

8. TENNESSEE (2/6/21) Season Career 8, TENNESSEE (2/6/21)

Field Goals Attempted

16, TENNESSEE (2/6/21) 16, TENNESSEE (2/6/21) Career

3-Point Field Goals Season

2, at Missouri (2/3/21) 2, 2x, last at Missouri (2/3/21) Career

3-Point Field Goals Attempted

4, 2x, last AUBURN (2/13/21) Season 4, 2x, last AUBURN (2/13/21) Career

Free Throws

Season 7. TENNESSEE (2/6/21) 7, TENNESSEE (2/6/21) Career

Free Throws Attempted

Season 8, TENNESSEE (2/6/21) 8, TENNESSEE (2/6/21) Career

Assists

5, at Vanderbilt (2/17/21) Season 5, at Vanderbilt (2/17/21) Career

Steals

2, 2x, last AUBURN (2/13/21) Season 2, 4x, last AUBURN (2/13/21)

Career **Blocked Shots** 

4. at Vanderbilt (2/17/21) Season 4, at Vanderbilt (2/17/21) Career

Minutes Played

Season 35, TENNESSEE (2/6/21) Career 35, TENNESSEE (2/6/21)

MISCELLANEOUS	2020-21	CAREER
Dunks	11	20
Double-Figure		
Scoring Games	9	14
Double-Figure		
Rebounding Games	2	2
Games With		
Double-Double	2	2
Games Led UK		
in Scoring	1	1
Games Led UK		
in Rebounding	5	7
Games Led UK		
in Assists	3	3
Games Led UK		
in Steals	-	2
Games Led UK		
in Blocks	4	6
Games With		
3+ Assists	3	3
Games With		
3+ Blocks	1	1
Games With		
3+ Steals	-	-
Games With		
3+ Three-Pointers	-	-

- Missed the first nine games of the season with a left leg injury
- Scored in double figures in nine of 13 games played
- Second on the team in rebounding (6.7 per game)
- 10 points and career-high 14 rebounds in win at Tennessee for second double-double
- Effective floor game at Vanderbilt with nine rebounds, plus career highs with five assists and four blocked shots
- Career day vs. Tennessee at home with 23 points and 11 rebounds for his first career double-double
  - Became the third player in the John Calipari era with at least 23 points and at least 10 rebounds off the bench
- Major impact with 12 points, team-high-tying six boards, and team- and career-high four assists at Florida on just two days of practice after being medically cleared
- Played in all 31 games with six starts and five double-figure scoring games in his
  - Played a then-career-high 27 minutes in the 18-point comeback at Florida, posting his fifth double-figure scoring game of the season with 10 points, including a career-high two 3-pointers
  - Emerged as a spark in the games at Arkansas and vs. Georgia, posting 10 points and seven rebounds vs. the Razorbacks and eight points and five rebounds vs. the Bulldogs, igniting game-changing runs in both games
- 85-inch wingspan
- Underrated athlete with a 37-inch vertical and one of the best dunkers on the team
- Averaged 20.1 points and 7.5 rebounds per game for La Lumiere School, which appeared in the GEICO High School Nationals
  - In the semifinals of that tournament scored a team-high 20 points
- Ranked the No. 24 overall player by the Recruiting Services Consensus Index



# **BIO BLAST**

Birthday: August 7

Parents: Sarita and Keion Brooks Sr.

Major: Communication

### Did you know ...

His father played basketball at Wright State and Keion wears No. 12 because that was his father's number as well

## Get involved ...

Member of the 2020-21 NABC Player Development Coalition, the 2020-21 SEC Council on Racial Equality and Social Justice

Opponent	Date	GS	Min	FG-A	Pct.	3FG-A	Pct.	FT-A	Pct.	Off-Def-Tot	PF	Ast	то	Blk	Stl	Pts
MOREHEAD STATE	11/25/20					DNP - L	eft leg Ir	njury								
RICHMOND	11/29/20					DNP - L	eft leg ir	njury								
vs. Kansas	12/1/20					DNP - L	eft leg ir	njury								
vs. Georgia Tech	12/6/20					DNP - L	eft leg ir	njury								
NOTRE DAME	12/12/20					DNP - L	eft leg ir	njury								
vs. North Carolina	12/19/20					DNP - L	eft leg ir	njury								
at Louisville	12/26/20					DNP - L	eft leg ir	njury								
at Mississippi State	1/2/21					DNP - L	eft leg ir	njury								
VANDERBILT	1/5/21					DNP - L	eft leg ir	njury								
at Florida	1/9/21		25	6-8	.750	0-2	.000	0-0	.000	0-6-6	0	4	2	1	1	12
ALABAMA	1/12/21	*	23	4-12	.333	0-2	.000	2-2	1.000	3-1-4	3	0	3	1	1	10
at Auburn	1/16/21		27	4-7	.571	0-1	.000	0-0	.000	5-1-6	5	1	1	2	2	8
at Georgia	1/20/21		15	3-8	.375	1-2	.500	5-6	.833	2-1-3	2	1	0	0	0	12
LSU	1/23/21	*	30	5-8	.625	1-1	1.000	4-4	1.000	2-7-9	4	1	0	2	0	15
at Alabama	1/26/21	*	17	2-7	.286	0-1	.000	0-0	.000	1-2-3	4	1	1	0	1	4
at Missouri	2/3/21		24	4-8	.500	2-4	.500	0-0	.000	1-5-6	1	1	4	0	0	10
TENNESSEE	2/6/21		35	8-16	.500	0-2	.000	7-8	.875	3-8-11	1	1	2	1	1	23
ARKANSAS	2/9/21		23	3-11	.273	0-1	.000	4-7	.571	2-5-7	5	0	1	0	0	10
AUBURN	2/13/21		26	5-12	.417	1-4	.250	1-2	.500	3-2-5	3	4	3	1	2	12
at Vanderbilt	2/17/21		27	1-6	.167	0-2	.000	0-0	.000	5-4-9	2	5	4	4	1	2
at Tennessee	2/20/21		26	4-10	.400	1-2	.500	1-2	.500	4-10-14	4	2	2	0	1	10
FLORIDA	2/27/21		21	1-5	.200	0-1	.000	2-2	1.000	2-2-4	2	0	3	1	0	4

	Career Statistics															
Year	GP-GS	Min-Avg	FG-FGA	Pct	3FG-FGA	Pct	FT-FTA	Pct	Off-Def-Tot-Avg	PF-FO	Ast	то	Blk	Stl	Pts	Avg
2019-20	31-6	470-15.2	58-123	.472	5-19	.263	17-27	.630	31-68-99-3.2	46-0	6	25	13	11	138	4.5
2020-21	13-3	319-24.5	50-118	.424	6-25	.240	26-33	.788	33-54-87-6.7	36-2	21	26	13	10	132	10.2
TOTAL	44-9	789-17.9	108-241	.448	11-44	.250	43-60	.717	64-122-186-4.2	82-2	27	51	26	21	270	6.1

# RILEY WELCH

Senior | Guard | 6-0 | 185 lbs | Littleton, Colo. | College of the Desert



# @Riley Welch @ @riley welch | 1 @Riley.Welch13

# 2020-21 Season/Career Highs\* Points

Career 5, at Denver (11/12/17)

Rebounds

Season

Season 1, FLORIDA (2/27/21) 4, UC RIVERSIDE (1/24/18) Career

Field Goals Season

1, 4x, last at Hawaii (2/24/18) Career

Field Goals Attempted

Season

Career 3, at Hawaii (2/24/18)

3-Point Field Goals Season

Career 1, 2x, last CHAPMAN (11/14/17)

3-Point Field Goals Attempted

Season

Career 1. 8x. last at Hawaii (2/24/18)

Free Throws

Season

2, 2x, last UC RIVERSIDE (1/24/18) Career

Free Throws Attempted

Season

Career 2, 2x, last UC RIVERSIDE (1/24/18)

Assists Season

4, CHAPMAN (11/14/17) Career

Steals Season Career

1, 4x, last LAMAR (11/24/19)

Blocked Shots Season

Career Minutes Played

Season 3, FLORIDA (2/27/21)

14, UC RIVERSIDE (1/24/18) Career

MISCELLANEOUS	2020-21	CAREER*
Dunks	-	-
Double-Figure		
Scoring Games	-	-
Double-Figure		
Rebounding Games	-	-
Games With		
Double-Double	-	-
Games Led UK		
in Scoring	-	-
Games Led UK		
in Rebounding	-	-
Games Led UK		
in Assists	-	2
Games Led UK		
in Steals	-	-
Games Led UK		
in Blocks	-	-
Games With		
3+ Assists	-	2
Games With		
3+ Blocks	-	-
Games With		
3+ Steals	-	-
Games With		
3+ Three-Pointers	-	-
*Division I statistics on	ly	

- Walk-on
- Made his first career start vs. Florida at home for Seniod Day and played three minutes and grabbed a rebound
- Saw action vs. Morehead State in the last minute
- · Participated in the 2020 SEC Career Tour
- Made four appearances with two steals in 2019-20
  - Made first appearance as a Wildcat in regular-season action vs. Eastern Kentucky and recorded a steal
- Saw action in 27 games a season ago at the College of the Desert
  - Averaged 8.2 points, 5.0 assists and 3.5 rebounds per game
  - Dished out a team-high 134 assists and sunk 31 shots from beyond the arc
  - Scored a career-high 29 points vs. San Jacinto on 9-of-11 shooting and 10 of 11 from the free-throw line
- Played at UC Irvine his freshman season, appearing in 27 games
  - · Saw double-digit minutes four times
  - Scored five points in his collegiate debut at Denver
- Played for Chatfield High School to conclude his prep career
  - Won a league or county championship during all four years of his high school
  - 2016 Chauncey Billups regional champion
  - School reached the Colorado High School Activities Association Final Four in 2016
  - Two-time All-Conference performer
  - Academic All-State



# **BIO BLAST**

Birthday: September 26

Parents: Jean and John Welch

Major: Liberal studies

Why No. 13 ...

Because it was Steve Nash's number

Most famous people he's hooped

Carmelo Anthony, Allen Iverson and Chris Paul

Basketball's in the blood ...

Father played basketball at UNLV and has served as a coach in the NBA for 15 years

### **Game-By-Game Statistics** Min FG-A Off-Def-Tot PF TO Blk Stl Opponent Date Pct. 3FG-A Pct. FT-A Pct. Ast MOREHEAD STATE 11/25/20 0-0 .000 0-0 .000 0-0 .000 0-0-0 0 0 0 **RICHMOND** 11/29/20 DNP - Coach's decision vs. Kansas 12/1/20 DNP - Coach's decision vs. Georgia Tech 12/6/20 DNP - Coach's decision NOTRE DAME 12/12/20 DNP - Coach's decision vs. North Carolina 12/19/20 DNP - Coach's decision at Louisville 12/26/20 DNP - Coach's decision at Mississippi State 1/2/21 DNP - Coach's decision VANDERBILT 1/5/21 DNP - Coach's decision at Florida 1/9/21 DNP - Coach's decision ALABAMA 1/12/21 DNP - Coach's decision at Auburn 1/16/21 DNP - Coach's decision at Georgia 1/20/21 DNP - Coach's decision LSU 1/23/21 DNP - Coach's decision at Alabama 1/26/21 DNP - Coach's decision at Missouri 2/3/21 DNP - Coach's decision **TENNESSEE** 2/6/21 DNP - Coach's decision ARKANSAS 2/9/21 DNP - Coach's decision AUBURN 2/13/21 DNP - Coach's decision at Vanderbilt 2/17/21 DNP - Coach's decision at Tennessee 2/20/21 DNP - Coach's decision FLORIDA 2/27/21 0-0 0 0 .000 .000 0-1-1

	Career Statistics															
Year	GP-GS	Min-Avg	FG-FGA	Pct	3FG-FGA	Pct	FT-FTA	Pct	Off-Def-Tot-Avg	PF-FO	Ast	то	Blk	Stl	Pts	Avg
2017-18	27-0	143-5.8	4-13	.308	2-8	.250	4-5	.800	2-12-14-0.5	22-0	15	7	0	2	14	0.5
2019-20	4-0	3-0.8	0-1	.000	0-0	.000	0-0	.000	0-0-0-0.0	0-0	0	0	0	2	0	0.0
2020-21	2-1	4-2.0	0-0	.000	0-0	.000	0-0	.000	0-1-1-0.5	1-0	0	1	0	0	0	0.0
TOTAL	33-1	150-4.6	4-14	.286	2-8	.250	4-5	.800	2-13-15-0.5	23-0	15	8	0	4	14	0.5

# **BRENNAN CANADA**

Sophomore | Forward | 6-6 | 198 lbs | Mount Sterling, Ky. | George Rogers Clark

# 14

# **abrennanc14**

# © @brennanc14

• Walk-on

_	
202	0-21 Season/Career Highs
Points	
Season	-
Career	-
Rebounds	
Season	-
Career	-
Field Goal	s
Season	-
Career	-
Field Goa	s Attempted
Season	-
Career	-
3-Point Fi	eld Goals
Season	-
Career	-
3-Point Fi	eld Goals Attempted
Season	-
Career	-
Free Thro	ws
Season	-
Career	-
Free Thro	ws Attempted
Season	-
Career	-
Assists	
Season	-

1, MOREHEAD STATE (11/25/20)

1, 4x, last MOREHEAD ST. (11/25/20)

2020-21 CAREER

Career Steals Season

Career Blocked Shots
Season Career Minutes Played

Season

Career

Dunks Double-Figure Scoring Games Double-Figure Rebounding Games Games With Double-Double Games Led UK in Scoring Games Led UK in Rebounding Games Led UK in Assists Games Led UK in Steals Games Led UK in Blocks Games With 3+ Assists Games With 3+ Blocks Games With 3+ Steals Games With 3+ Three-Pointers

MISCELLANEOUS

- Saw action vs. Morehead State in the last minute
- · Made four appearances in his first season
  - Made first appearance as a Wildcat in regular-season action vs. Eastern Kentucky
- Capped his high school career with 1,371 career points and 776 rebounds
  - Two-year captain
  - Named an All-10th Region First Team selection
  - Averaged 15.0 points and 9.5 rebounds per game as a senior
  - · Had 13 double-doubles
  - Double-digit scorer over his final three seasons
  - Three-time All-District Team selection and a three-time All-District Tournament Team pick
  - Team claimed two District 40 titles
  - 10th Region runners-up in 2019



# **BIO BLAST**

Birthday: July 15

Parents: Melissa and Lynn Canada

Major: Communication

## I'll be your hero ...

His definition of a hero is someone who you can rely on and follow

## Fan of the Wildcats ...

Born in Lexington, Ky., and cheered for the Wildcats growing up. De'Aaron Fox is his favorite former Wildcat

## Giving back ...

Participated in Big Brothers, Big

t. FT-A 00 0-0 h's decision	.000	Off-Def-Tot 0-0-0		Ast	то	Blk	Stl	Pts
h's decision	.000	0-0-0	_					
			0	0	0	0	0	0
l-/l:-:								
n s decision								
h's decision								
h's decision								
h's decision								
h's decision								
h's decision								
h's decision								
h's decision								
h's decision								
h's decision								
h's decision								
h's decision								
h's decision								
h's decision								
h's decision								
h's decision								
h's decision								
h's decision								
h's decision								
h's decision								
hihihihihihihihihihihihihihihihihihihi	s decision	s decision	s decision	s decision	s decision	s decision	s decision	s decision

	Career Statistics															
Year	GP-GS	Min-Avg	FG-FGA	Pct	3FG-FGA	Pct	FT-FTA	Pct	Off-Def-Tot-Avg	PF-FO	Ast	то	Blk	Stl	Pts	Avg
2019-20	4-0	3-0.8	0-0	.000	0-0	.000	0-0	.000	0-0-0-0.0	0-0	0	1	0	0	0	0.0
2020-21	1-0	1-1.0	0-0	.000	0-0	.000	0-0	.000	0-0-0-0.0	0-0	0	0	0	0	0	0.0
TOTAL	5-0	4-0.8	0-0	.000	0-0	.000	0-0	.000	0-0-0-0.0	0-0	0	1	0	0	0	0.0

# ZAN **PAYNE**

R-Sophomore | G/F | 6-4 | 215 lbs | Lexington, Ky. | Lexington Catholic



# @young\_payne2321

# 2020-21 Season/Career Highs Points Season Career Rebounds Career Field Goals Season Career Field Goals Attempted Season Career 3-Point Field Goals Season Career 3-Point Field Goals Attempted Season Career Free Throws Season Career Free Throws Attempted Season Career Assists Season Career Steals Season Career Blocked Shots Season Career Minutes Played 1, MOREHEAD STATE (11/25/20) Season Career 1, MOREHEAD STATE (11/25/20)

# MISCELLANEOUS 2020-21 CAREER Dunks Double-Figure Scoring Games Double-Figure Rebounding Games Games With Double-Double Games Led UK in Scoring Games Led UK in Rebounding Games Led UK in Assists Games Led UK in Steals Games Led UK in Blocks Games With 3+ Assists Games With 3+ Blocks Games With 3+ Steals Games With 3+ Three-Pointers

at Tennessee

FLORIDA

2/20/21

2/27/21

# @alexander.payne23

- Made his collegiate debut with a minute of action against Morehead State
  - First action in any official game -- high school or college -- since February 2018
- Spent his first two seasons as Wildcat rehabbing his knee after suffering an injury during his senior season in high school. Took a medical redshirt in his first season
- Began practicing in early January for the first time in his college career
- A highly-productive player out of Lexington Catholic. Scored 1,282 career points, which ranks 14th all-time in program history
  - Also collected 934 career rebounds, which ranks fourth all-time in school history
  - Three-year starter in high school
  - Averaged 19.3 points and 8.7 rebounds a game as a senior at Lexington Catholic



# **BIO BLAST**

Birthday: June 29

Parents: Michelle and Kenny Payne

Major: Communication

### Hitting the books ...

Two-time selection to the All-SEC Academic Team and a three-time Dean's List member

### Gamer ...

Video game player, favorites are NBA2K and Fortnite

### Greatest influence ...

His dad is his greatest influence on his life and in the game of basketball

### Opponent Date GS Min FG-A Pct. Pct. Pct. Off-Def-Tot PF TO Blk Stl MOREHEAD STATE 11/25/20 0-0 .000 0-0 .000 0-0 .000 0-0-0 RICHMOND 11/29/20 DNP - Coach's decision vs. Kansas 12/1/20 DNP - Coach's decision vs. Georgia Tech 12/6/20 DNP - Coach's decision NOTRE DAME DNP - Coach's decision 12/12/20 vs. North Carolina 12/19/20 DNP - Coach's decision 12/26/20 DNP - Coach's decision at Mississippi State 1/2/21 DNP - Coach's decision VANDERBILT 1/5/21 DNP - Coach's decision 1/9/21 at Florida DNP - Coach's decision ALABAMA 1/12/21 DNP - Coach's decision at Auburn 1/16/21 DNP - Coach's decision at Georgia 1/20/21 DNP - Coach's decision 1/23/21 LSU DNP - Coach's decision at Alabama 1/26/21 DNP - Coach's decision 2/3/21 DNP - Coach's decision **TENNESSEE** 2/6/21 DNP - Coach's decision **ARKANSAS** 2/9/21 DNP - Coach's decision AUBURN DNP - Coach's decision 2/13/21 2/17/21 DNP - Coach's decision at Vanderbilt

DNP - Coach's decision

DNP - Coach's decision

	Career Statistics															
Year	GP-GS	Min-Avg	FG-FGA	Pct	3FG-FGA	Pct	FT-FTA	Pct	Off-Def-Tot-Avg	PF-FO	Ast	то	Blk	Stl	Pts	Avg
2020-21	1-0	1-1.0	0-0	.000	0-0	.000	0-0	.000	0-0-0-0.0	0-0	0	0	0	0	0	0.0
TOTAL	1-0	1-1.0	0-0	.000	0-0	.000	0-0	.000	0-0-0-0.0	0-0	0	0	0	0	0	0.0

# CAM'RON FLETCHER

Freshman | Forward | 6-6 | 215 lbs | St. Louis | Vashon

# 21

# **♥** @CamRonFletcer1

# @ @camron

# 2020-21 Season/Career Highs

Points

Season 9, MOREHEAD STATE (11/25/20)
Career 9, MOREHEAD STATE (11/25/20)

Rebounds

Season 6, RICHMOND (11/29/20)
Career 6, RICHMOND (11/29/20)

**Field Goals** 

Season 4, MOREHEAD STATE (11/25/20)
Career 4, MOREHEAD STATE (11/25/20)

Field Goals Attempted

Season 5, MOREHEAD STATE (11/25/20)
Career 5, MOREHEAD STATE (11/25/20)

3-Point Field Goals

Season 1, MOREHEAD STATE (11/25/20)
Career 1, MOREHEAD STATE (11/25/20)

3-Point Field Goals Attempted

 Season
 2, vs. Kansas (12/1/20)

 Career
 2, vs. Kansas (12/1/20)

Free Throws
Season -

Career -Free Throws Attempted

Season -Career -

Assists

Season 3, MOREHEAD STATE (11/25/20) Career 3, MOREHEAD STATE (11/25/20)

Steals

Season 2, vs. Kansas (12/1/20)

Career 2, vs. Kansas (12/1/20)

Blocked Shots Season -

Career -

Minutes Played
Season 17, MOREHEAD STATE (11/25/20)
Career 17, MOREHEAD STATE (11/25/20)

MISCELLANEOUS Dunks	5050-51	CAREER	
Double-Figure			
Scoring Games	-	-	
Double-Figure			
Rebounding Games	-	-	
Games With			
Double-Double	-	-	
Games Led UK			
in Scoring	-	-	
Games Led UK			
in Rebounding	-	-	
Games Led UK			
in Assists	-	-	
Games Led UK			
in Steals	2	2	
Games Led UK			
in Blocks	-	-	
Games With			
3+ Assists	1	1	
Games With			
3+ Blocks	-	-	
Games With			
3+ Steals	-	-	
Games With			
3+ Three-Pointers	-	-	

- Made his first appearance since Dec. 19 at Missouri
- · Logged his first career start vs. Richmond
- Did a little bit of everything for the Wildcats in his collegiate debut vs. Morehead State with nine points, five boards, three assists and a steal in an efficient 17 minutes
- Consensus four-star prospect who was ranked as high as No. 49 in the country by Rivals
- Averaged 20.6 points, 9.8 rebounds and 2.7 blocks per game to lead Vashon High School to the Missouri State High School Activities Association Class 4 state semifinals before postseason play was canceled
- Named the Missouri Basketball Coaches Association Class 4 Player of the Year and was a MBCAC CLASS 5 All-State Team selection
- Two-time state champion
- During the 2019 Nike Elite Youth Basketball League, averaged 11.8 points, 6.5 rebounds and 1.4 assists per game
- Climbed the rankings after his surge in the Nike EYBL circuit and a standout performance at the NBPA Top 100 Camp in 2019



# **BIO BLAST**

Birthday: July 10

**Parents:** Tamika Fletcher and Michael Henderson

**Major:** Undeclared/exploratory studies in agriculture

First flush ...

Dunked for the first time at age 13

Few of his favorites ...

Movie is Boyz n the Hood and favorite food is chicken

Best basketball memory ...

Winning the state championship

dulle by dulle Statistics																
Opponent	Date	GS	Min	FG-A	Pct.	3FG-A	Pct.	FT-A	Pct.	Off-Def-Tot	PF	Ast	то	Blk	Stl	Pt
MOREHEAD STATE	11/25/20		17	4-5	.800	1-1	1.000	0-0	.000	1-4-5	3	3	0	0	1	9
RICHMOND	11/29/20	*	15	2-3	.667	0-0	.000	0-0	.000	2-4-6	2	0	2	0	1	4
vs. Kansas	12/1/20		13	0-2	.000	0-2	.000	0-0	.000	0-2-2	0	0	0	0	2	0
vs. Georgia Tech	12/6/20		1	0-0	.000	0-0	.000	0-0	.000	0-0-0	0	0	0	0	0	0
NOTRE DAME	12/12/20		4	0-1	.000	0-1	.000	0-0	.000	0-0-0	0	0	0	0	0	0
vs. North Carolina	12/19/20		2	0-0	.000	0-0	.000	0-0	.000	0-0-0	1	0	0	0	1	0
at Louisville	12/26/20					DNP - S	uspende	d								
at Mississippi State	1/2/21					DNP - C	coach's d	ecision								
VANDERBILT	1/5/21 DNP - Coach's decision															
at Florida	1/9/21					DNP - C	coach's d	ecision								
ALABAMA	1/12/21					DNP - C	coach's d	ecision								
at Auburn	1/16/21					DNP - C	coach's d	ecision								
at Georgia	1/20/21					DNP - C	coach's d	ecision								
LSU	1/23/21					DNP - C	coach's d	ecision								
at Alabama	1/26/21					DNP - C	coach's d	ecision								
at Missouri	2/3/21		1	0-0	.000	0-0	.000	0-0	.000	0-0-0	0	0	0	0	0	0
TENNESSEE	2/6/21					DNP - C	coach's d	ecision								
ARKANSAS	2/9/21	2/9/21 DNP - Coach's decision														
AUBURN	2/13/21					DNP - C	coach's d	ecision								
at Vanderbilt	2/17/21					DNP - C	coach's d	ecision								
at Tennessee	2/20/21		·			DNP - C	coach's d	ecision								
FLORIDA	2/27/21					DNP - C	coach's d	ecision								

	Career Statistics															
Year	GP-GS	Min-Avg	FG-FGA	Pct	3FG-FGA	Pct	FT-FTA	Pct	Off-Def-Tot-Avg	PF-FO	Ast	то	Blk	Stl	Pts	Avg
2020-21	7-1	53-7.6	6-11	.545	1-4	.250	0-0	.000	3-10-13-1.9	8-0	3	2	0	5	13	1.9
TOTAL	7-1	53-7.6	6-11	.545	1-4	.250	0-0	.000	3-10-13-1.9	8-0	3	2	0	5	13	1.9

# ISAIAH **JACKSON**

# Freshman | Forward | 6-10 | 206 lbs | Pontiac, Mich. | Waterford Mott





# @IJackson22

# @isaiahjackson22

# 2020-21 SEASON/CAREER HIGHS

Points

18, AUBURN (2/13/21) Season 18, AUBURN (2/13/21)

Career

Rebounds

15, LSU (1/23/21) Season Career 15, LSU (1/23/21)

Field Goals

6, at Georgia (1/20/21) Season Career 6, at Georgia (1/20/21)

Field Goals Attempted

Season 10, at Tennessee (2/20/21) 10, at Tennessee (2/20/21) Career

3-Point Field Goals

Season

Career

3-Point Field Goals Attempted

Season 1, 2x, last vs. Kansas (12/1/20) Career 1, 2x, last vs. Kansas (12/1/20)

Free Throws

8. 3x. last at Tennessee (2/20/21) Season

Career 8, 3x, last at Tennessee (2/20/21)

Free Throws Attempted

11, AUBURN (2/13/21) Season 11, AUBURN (2/13/21)

Career Assists

Season 4, vs. Georgia Tech (12/6/20)

Career Steals

Season 3, 2x, last at Missouri (2/3/21)

4, vs. Georgia Tech (12/6/20)

Career 3, 2x, last at Missouri (2/3/21)

**Blocked Shots** 

Season 8, vs. Kansas (12/1/20)

Career 8, vs. Kansas (12/1/20)

Minutes Played

34. at Missouri (2/3/21) Season Career 34, at Missouri (2/3/21)

EOEO-EI	CAREER
20	20
6	6
6	6
1	1
3	3
11	11
-	-
5	5
17	17
11	1
8	8
2	2
_	-
	6 1 3 11 - 5 17 1

- Playing his best offensive basketball of the season with four straight games in double figures after two in the previous 18 games
  - Averaging 15.0 points per game and shooting 66.7% during the four-game stretch
- Named SEC Freshman of the week after posting 15 points and nine rebounds at Vanderbilt and 16 points and seven boards at Tennessee
- Posted first career double-double with 18 points and 11 rebounds in win vs. Auburn
- Leads the team in rebounds per game (6.8)
- Leads the SEC in blocks per game (2.7) and 12th nationally
- Block percentage is 13.5%, fourth in the country and in line with UK record-setting shot blockers Anthony Davis (13.8% in 2011-12) and Nerlens Noel (13.2% in 2012-13)
- Grabbed 15 rebounds in just 16 minutes vs. LSU, the most rebounds by a Wildcat since Nick Richards hauled in 16 vs. Arkansas on Feb. 26, 2019
- · Then-career-high 14 points with six boards, seven blocks and two steals vs. Alabama
- Seven points, 12 rebounds and eight swats vs. Kansas
  - First UK player with eight or more blocks since Willie Cauley-Stein's nine vs. Boise State on Dec. 10, 2013, and the most by a Wildcat vs. an AP top-10 opponent
- Considered a five-star prospect by Rivals and ranked No. 28 overall in the class
- 2020 Big Blue Madness slam dunk contest champion
- Impressive athletic ability with an 86.5-inch wingspan and clocked the fastest 3/4-court sprint on the team at 3.21 seconds
- Averaged 19.7 points, 13.0 rebounds, 7.7 blocks, 3.3 assists and 2.1 steals per game for Waterford Mott his senior season
- Michigan All-State Division I (Associated Press) recipient
- Three-time All-State selection and four-time conference defensive player of the year
- During the Nike Elite Youth Basketball League in 2019, averaged 11.0 points, 6.2 rebounds and 2.7 blocks per game
- Named to the Jordan Brand Classic



# **BIO BLAST**

Birthday: January 10

Parents: DeUngela and Wesley

Jackson

Major: Undeclared/exploratory studies in agriculture

First flush and favorite memory ...

Considers his favorite basketball memory to be his first dunk, which he did in the eighth grade at a basketball camp in Rochester, Michigan

Favorite Wildcats are Anthony Davis and Karl-Anthony Towns

Opponent	Date	GS	Min	FG-A	Pct.	3FG-A	Pct.	FT-A	Pct.	Off-Def-Tot	PF	Ast	то	Blk	Stl	Pts
MOREHEAD STATE	11/25/20	*	17	4-5	.800	0-0	.000	1-2	.500	2-2-4	3	1	1	2	0	9
RICHMOND	11/29/20		25	2-8	.250	0-1	.000	2-5	.400	7-7-14	1	0	3	2	0	6
vs. Kansas	12/1/20	*	30	3-7	.429	0-1	.000	1-1	1.000	3-9-12	4	0	1	8	0	7
vs. Georgia Tech	12/6/20	*	32	4-8	.500	0-0	.000	1-1	1.000	3-9-12	3	4	3	1	1	9
NOTRE DAME	12/12/20	*	16	0-1	.000	0-0	.000	1-2	.500	2-3-5	3	1	0	1	0	1
vs. North Carolina	12/19/20	*	15	1-2	.500	0-0	.000	1-2	.500	1-4-5	5	0	2	1	0	3
at Louisville	12/26/20	*	21	2-6	.333	0-0	.000	3-4	.750	4-3-7	5	0	3	3	2	7
at Mississippi State	1/2/21	*	20	1-4	.250	0-0	.000	0-1	.000	1-1-2	2	1	1	4	3	2
VANDERBILT	1/5/21		16	1-2	.500	0-0	.000	2-2	1.000	2-3-5	2	0	0	2	0	4
at Florida	1/9/21		20	4-7	.571	0-0	.000	1-2	.500	1-5-6	1	2	4	4	1	9
ALABAMA	1/12/21		23	3-5	.600	0-0	.000	8-10	.800	3-3-6	3	0	3	7	2	14
at Auburn	1/16/21	*	11	0-3	.000	0-0	.000	2-2	1.000	0-1-1	0	0	0	2	0	2
at Georgia	1/20/21		21	6-6	1.000	0-0	.000	0-0	.000	2-2-4	0	0	1	4	0	12
LSU	1/23/21		16	2-5	.400	0-0	.000	2-2	1.000	4-11-15	3	0	1	1	0	6
at Alabama	1/26/21		16	2-4	.500	0-0	.000	2-2	1.000	1-4-5	4	1	2	2	1	6
at Missouri	2/3/21	*	34	3-6	.500	0-0	.000	2-4	.500	0-10-10	3	2	2	4	3	8
TENNESSEE	2/6/21	*	12	2-2	1.000	0-0	.000	0-0	.000	1-0-1	2	0	0	0	0	4
ARKANSAS	2/9/21	*	18	3-7	.429	0-0	.000	3-6	.500	0-3-3	5	1	0	2	0	9
AUBURN	2/13/21	*	31	5-8	.625	0-0	.000	8-11	.727	5-6-11	1	0	0	2	0	18
at Vanderbilt	2/17/21	*	21	5-5	1.000	0-0	.000	5-6	.833	2-7-9	5	1	2	2	0	15
at Tennessee	2/20/21	*	20	4-10	.400	0-0	.000	8-9	.889	2-5-7	4	0	2	2	1	16
FLORIDA	2/27/21	*	15	4-4	1.000	0-0	.000	3-4	.750	3-2-5	4	1	2	3	1	11

	Career Statistics															
Year	GP-GS	Min-Avg	FG-FGA	Pct	3FG-FGA	Pct	FT-FTA	Pct	Off-Def-Tot-Avg	PF-FO	Ast	то	Blk	Stl	Pts	Avg
2020-21	22-15	450-20.5	61-115	.530	0-2	.000	56-78	.718	49-100-149-6.8	63-4	15	33	59	15	178	8.1
TOTAL	22-15	450-20.5	61-115	.530	0-2	.000	56-78	.718	49-100-149-6.8	63-4	15	33	59	15	178	8.1

# KAREEM WATKINS

Freshman | Guard | 5-8 | 145 lbs | Camden, N.J. | Kingsway Regional



# ENTUCKY

# 

	•	
2020-21 SE	ASON/CAREER	HIGHS
Points		
Season -		
Career -		
Rebounds		
Season -		
Career -		
Field Goals		
Season -		
Career -		
Field Goals Attempte	d	
Season -		
Career -		
3-Point Field Goals		
Season -		
Career -		
3-Point Field Goals A	ttempted	
Season -		
Career -		
Free Throws		
Season -		
Career -		
Free Throws Attempt	ted	
Season -		
Career -		
Assists		
Season -		
Career -		
Steals		
Season -		
Career -		
Blocked Shots		
Season -		
Career -		
Minutes Played		
Season -		
Career -		
<u>ourcer</u>		
MISCELLANEOUS	2020-21	CAREER
Dunks	_	-
Double-Figure		
Scoring Games	_	-
Double-Figure		
Rebounding Games	_	-
Games With		
Double-Double	_	-
Games Led UK		
in Scoring	-	-
Games Led UK		
in Rebounding	_	
Games Led UK		
in Assists	_	-
Games Led UK		
in Steals	_	
Games Led UK		
in Blocks	_	
Games With	-	
3+ Assists		
Games With		
2± Blocks		

3+ Blocks
Games With
3+ Steals
Games With
3+ Three-Pointers

- Walk-on
- Appeared in all 26 games for Kingsway Regional during his senior season
- Averaged 8.7 points per game and notched 11 double-figure scoring efforts
- Knocked down multiple 3-pointers in 12 games
- Scored a season-high 19 points on six made 3s with four assists against Woodstown
- Also posted 16 points, five rebounds and four assists at Clearview and recorded 15 points, six boards and five dimes vs. Cumberland
- · Dished out four or more assists in 14 games
- Produced three or more steals in 10 games
- Helped advance Kingsway to the 2020 NJSIAA Group 4 Championship field of 64
- Stepson of Dajuan Wagner, John Calipari's first one-and-done player at Memphis

### **BIO BLAST**

Birthday: February 3

Parents: Syreeta Brittingham and

Dajuan Wagner

Major: Finance

Hidden talent ...

Can juggle

Pregame playlist ...

Listens to NBA YoungBoy, Polo G and Lil Durk

Favorites ...

Favorite food is chicken and his favorite movie is Friday

### **Game-By-Game Statistics** FG-A 3FG-A Pct. Off-Def-Tot PF Ast TO Blk Stl Pts MOREHEAD STATE 11/25/20 DNP - Coach's decision RICHMOND 11/29/20 DNP - Coach's decision DNP - Coach's decision vs. Kansas 12/1/20 vs. Georgia Tech 12/6/20 DNP - Coach's decision **NOTRE DAME** 12/12/20 DNP - Coach's decision vs. North Carolina 12/19/20 DNP - Coach's decision 12/26/20 DNP - Coach's decision at Louisville DNP - Coach's decision at Mississippi State 1/2/21 VANDERBILT 1/5/21 DNP - Coach's decision at Florida 1/9/21 DNP - Coach's decision ALABAMA 1/12/21 DNP - Coach's decision 1/16/21 DNP - Coach's decision at Auburn at Georgia 1/20/21 DNP - Coach's decision 1/23/21 DNP - Coach's decision at Alabama 1/26/21 DNP - Coach's decision at Missouri 2/3/21 DNP - Coach's decision TENNESSEE 2/6/21 DNP - Coach's decision ARKANSAS 2/9/21 DNP - Coach's decision AUBURN 2/13/21 DNP - Coach's decision at Vanderbilt 2/17/21 DNP - Coach's decision at Tennessee 2/20/21 DNP - Coach's decision FLORIDA 2/27/21 DNP - Coach's decision

							Career	Stati	istics							
Year	GP-GS	Min-Avg	FG-FGA	Pct	3FG-FGA	Pct	FT-FTA	Pct	Off-Def-Tot-Avg	PF-FO	Ast	то	Blk	Stl	Pts	Avg
2020-21																
TOTAL																

# OLIVIER **SARR**

# Senior | Forward | 7-0 | 237 lbs | Bordeaux, France | Wake Forest





# @sarr\_olivier

# @ @olivier\_sarr

5050	-21 Season/Career Highs*
Points	
Season	24, VANDERBILT (1/5/21)
Career	30, NOTRE DAME (2/20/20)
Rebounds	
Season	13, at Georgia (1/20/21)
Caroor	17 NOTEE DAME (2/20/20)

Career 17, NOTRE DAME (2/20/20)
Field Goals
Season 11. NOTRE DAME (12/12/20)

Career 12, NOTRE DAME (2/20/20)
Field Goals Attempted

Season 16, 2x, last at Mississippi St. (1/2/21)

Career 18, vs. Pittsburgh (3/10/20)

3-Point Field Goals

 Season
 3, ARKANSAS (2/9/21)

 Career
 3, ARKANSAS (2/9/21)

 3-Point Field Goals Attempted

 Season
 5, ARKANSAS (2/9/21)

 Career
 5, ARKANSAS (2/9/21)

Free Throws

 Season
 14, VANDERBILT (1/5/21)

 Career
 14, VANDERBILT (1/5/21)

Free Throws Attempted

 Season
 17, VANDERBILT (1/5/21)

 Career
 17, VANDERBILT (1/5/21)

Assists

Season 4, ARKANSAS (2/9/21)
Career 4, 2x, last ARKANSAS (2/9/21)

Steals

Season 2, at Alabama (1/26/21)

Career 4, NORTH CAROLINA A&T (12/21/19)

**Blocked Shots** 

Season 4, 2x, last at Vanderbilt (2/17/21)
Career 5, at Charlotte (11/17/19)

Minutes Played

 Season
 38, RICHMOND (11/29/20)

 Career
 38, RICHMOND (11/29/20)

2020-21	CAREER*
14	64
11	38
4	18
3	14
3	12
4	33
1	3
1	9
7	46
2	7
3	8
-	1
1	1
statistics	
	4 3 3 4 1 7 2 3

- · Team-high three double-doubles this season
  - 13 points (with a career-high three 3-pointers) and 10 rebounds, plus career-high-tying four assists, vs. Arkansas
  - 17 points and 11 rebounds in a career-high 38 minutes vs. Richmond
  - 14 points, 12 rebounds and a career-high two 3-pointers in the nine-point comeback at Mississippi State, including the key 3-pointer in the second overtime
- Season-high 24 points with a 14-of-17 night at the foul line to go along with two blocks and seven boards in the win over Vanderbilt
- Led UK with 22 points, seven boards, three blocks and two assists against Notre Dame
- Granted immediate eligibility to play this season after transferring from Wake Forest
- · Top wingspan on the team at 87.5 inches
- All-Atlantic Coast Conference Third Team selection and runner-up for ACC Most Improved Player in 2019-20
- Appeared in 85 career games with 31 starts for Wake Forest
- Played in 30 games for Wake Forest last season with 15 starts
  - Averaged 13.7 points and 9.0 rebounds per game
  - · Led the team with 11 double-doubles and 33 blocks
  - Two-time ACC Player of the Week, becoming the 12th different Demon Deacon to win it twice in a season
  - Ended the season with six straight games in double figures, including 20 points and 13 rebounds vs. Pittsburgh in the finale
  - Also tallied eight offensive rebounds in the game vs. Pitt, which tied a school ACC Tournament record
  - Set career highs of 30 points and 17 rebounds vs. Notre Dame to become the third Deacon in the past 50 years to have a 30-and-15 game against an ACC opponent



# **BIO BLAST**

Birthday: February 20

Parents: Marie and Massar Sarr

Major: Communication

### Renaissance Man ...

Hobbies include fishing, yoga, playing cards, reading, cooking

### Hidden talent ...

Can play the clarinet

## The Dream ...

Favorite basketball player is Hakeem

Opponent	Date	GS	Min	FG-A	Pct.	3FG-A	Pct.	FT-A	Pct.	Off-Def-Tot	PF	Ast	то	Blk	Stl	Pts
MOREHEAD STATE	11/25/20	*	21	4-6	.667	0-0	.000	0-0	.000	2-1-3	3	1	1	2	0	8
RICHMOND	11/29/20	*	38	5-13	.385	0-0	.000	7-11	.636	4-7-11	3	0	5	1	0	17
vs. Kansas	12/1/20	*	15	4-6	.667	0-0	.000	0-0	.000	2-4-6	4	1	0	2	0	8
vs. Georgia Tech	12/6/20	*	30	1-4	.250	0-0	.000	4-4	1.000	0-3-3	4	2	2	0	0	6
NOTRE DAME	12/12/20	*	34	11-16	.688	0-1	.000	0-1	.000	2-5-7	3	2	2	3	0	22
vs. North Carolina	12/19/20	*	19	0-0	.000	0-0	.000	2-4	.500	1-3-4	5	1	3	1	0	2
at Louisville	12/26/20	*	22	0-4	.000	0-0	.000	1-2	.500	0-1-1	3	0	2	1	0	1
at Mississippi State	1/2/21	*	37	6-16	.375	2-2	1.000	0-0	.000	6-6-12	2	1	3	2	1	14
VANDERBILT	1/5/21	*	28	5-10	.500	0-1	.000	14-17	.824	1-6-7	5	2	0	2	1	24
at Florida	1/9/21	*	24	5-8	.625	0-1	.000	0-0	.000	1-1-2	3	2	0	0	1	10
ALABAMA	1/12/21	*	19	1-4	.250	0-0	.000	4-5	.800	2-3-5	1	2	2	0	0	6
at Auburn	1/16/21	*	14	3-5	.600	0-0	.000	0-1	.000	2-3-5	2	0	2	1	1	6
at Georgia	1/20/21	*	30	3-9	.333	0-1	.000	0-0	.000	3-10-13	3	2	2	1	1	6
LSU	1/23/21	*	12	3-5	.600	0-0	.000	7-8	.875	3-2-5	4	0	2	0	0	13
at Alabama	1/26/21	*	25	4-10	.400	0-1	.000	4-5	.800	0-4-4	3	0	1	1	2	12
at Missouri	2/3/21	*	12	4-6	.667	1-1	1.000	0-0	.000	1-1-2	5	2	2	0	1	9
TENNESSEE	2/6/21	*	27	5-9	.556	2-2	1.000	2-2	1.000	1-4-5	4	1	4	1	1	14
ARKANSAS	2/9/21	*	31	4-9	.444	3-5	.600	2-2	1.000	7-3-10	3	4	3	0	0	13
AUBURN	2/13/21	*	23	3-7	.429	1-3	.333	2-4	.500	2-1-3	2	3	4	4	0	9
at Vanderbilt	2/17/21	*	27	4-8	.500	0-1	.000	2-2	1.000	0-1-1	4	1	3	4	0	10
at Tennessee	2/20/21	*	30	2-7	.286	0-0	.000	6-6	1.000	2-5-7	1	2	2	1	0	10
FLORIDA	2/27/21	*	35	2-4	.500	0-1	.000	2-2	1.000	2-1-3	1	1	2	1	1	6

	Career Statistics															
Year	GP-GS	Min-Avg	FG-FGA	Pct	3FG-FGA	Pct	FT-FTA	Pct	Off-Def-Tot-Avg	PF-FO	Ast	то	Blk	Stl	Pts	Avg
2017-18	30-0	453-15.1	32-92	.348	6-24	.250	27-45	.600	30-59-89-3.0	76-2	11	32	21	10	97	3.2
2018-19	25-16	540-21.6	54-114	.474	4-16	.250	43-61	.705	58-79-137-5.5	72-2	12	37	25	10	155	6.2
2019-20	30-15	802-26.7	137-260	.527	1-7	.143	137-180	.761	80-190-270-9.0	94-4	28	47	35	12	412	13.7
2020-21	22-22	553-25.1	79-166	.476	9-20	.450	59-76	.776	44-75-119-5.4	68-3	30	47	28	10	226	10.3
TOTAL	107-53	2348-21.9	302-632	.478	20-67	.299	266-362	.735	212-403-615-5.7	310-9	81	163	109	42	890	8.3

# OSCAR **TSHIEBWE**

Sophomore Forward 6-9 260 lbs Lubumbashi, Democratic Republic of the Congo Kennedy Catholic



# @Oscartshiebwe34

# @ @oscar\_tshiebwe

### 2020-21 SEASON/CAREER HIGHS\* **Points** Season 14, vs. Gonzaga (12/2/20) 21, BOSTON (11/22/19) Career Rebounds

Season 16, vs. VCU (11/26/20)

18, vs. Wichita State (11/27/19) Career **Field Goals** 

6, 2x, last NORTHEASTERN (12/29/20) Season

Career 10, BOSTON (11/22/19) Field Goals Attempted

Season

9, 2x, last NORTHEASTERN (12/29/20) Career 16, at Oklahoma (2/8/20)

3-Point Field Goals

Season Career

3-Point Field Goals Attempted

Season Career

Free Throws

4, vs. Gonzaga (12/2/20) Season 9, vs. Wichita State (11/27/19) Career

Free Throws Attempted

7, vs. VCU (11/26/20) Season

13, vs. Wichita State (11/27/19) Career

Assists

3. RICHMOND (12/13/20) Season 3, RICHMOND (12/13/20) Career

Steals

Season 1, 4x, last IOWA STATE (12/18/20) Career 3, 2x, last vs. Texas Tech (1/29/20)

**Blocked Shots** 

1, 4x, last IOWA STATE (12/18/20) Season 4, TEXAS TECH (1/11/20) Career

**Minutes Played** 

Season 29, vs. VCU (11/26/20) 36, vs. Wichita State (11/27/19) Career

MISCELLANEOUS	2020-21	CAREER
Dunks	5	31
Double-Figure		
Scoring Games	5	24
Double-Figure		
Rebounding Games	2	15
Games With		
Double-Double	2	12
Games Led UK		
in Scoring	0	10
Games Led UK		
in Rebounding	2	20
Games Led UK		
in Assists	0	0
Games Led UK		
in Steals	3	18
Games Led UK		
in Blocks	1	11
Games With		
3+ Assists	1	1
Games With		
3+ Blocks	0	3
Games With		
3+ Steals	0	2
Games With		
3+ Three-Pointers	0	0
*includes West Virgini	a statistics	

- Transferred to Kentucky in mid-January after a season and a half at West Virginia
- Joined the team in early February but will not be eligible for competition for the 2020-21 season under NCAA transfer rules
- Tshiebwe on transferring to UK: "Kentucky just felt like the perfect place for me. I love the way they play, the coaches' players-first approach and just how Kentucky felt like home to me. I'm looking forward to coming in and helping the team this year in practice and I can't wait to compete for Big Blue Nation"
- Calipari on the addition of Tshiebwe: "We recruited Oscar two years ago and absolutely fell in love with his effort, his energy and his desire to improve. Oscar has a rare combination of strength and skill with tremendous length, not to mention he's a wonderful kid. There is no question his time at West Virginia was well spent playing for a terrific coach and friend in Bob Huggins. Oscar won't be able to play for us this season but we're looking forward to getting him here and be a part of this culture. He will really help us in practice"
- Named to the 2019-20 All-Big 12 Conference Second Team and Big 12 All-Freshman
- Started all 31 games as a freshman and led the team in scoring (11.2 points per game) and rebounding (9.3 boards per game)
- Led WVU as a freshman with 19 games in double figures and 10 double-doubles
- First in the Big 12 in offensive rebounds per game (4.1) and second in rebounds per game (9.3) as a freshman
- Led the country in offensive rebounding percentage (19.0%) in 2019-20
- Averaged 8.5 points and 7.8 rebounds this season until transferring
- Two double-doubles in 2019-20, including 12 points and 15 rebounds in his final game
- 7-foot-5 wing span
- Selected for McDonald's All American Game and Nike Hoop Summit in 2019
- Two-time Pennsylvania state champion
- 2019 Gatorade Pennsylvania Player of the Year after averaging 23.2 points as a senior



# **BIO BLAST**

Birthday: November 27

Parents: Mbuyi and Kaya Rosalie Tshiebwe

Major: Communication

### Did vou know ...

He moved to the United States when he was 16 and has not see his parents in person since then

### He chose 34 because ...

His favorite big man of all-time is Hakeem Olajuwon, who wore No. 34 throughout his Hall of Fame

# Game-By-Game Statistics\*

Opponent	Date	GS	Min	FG-A	Pct.	3FG-A	Pct.	FT-A	Pct.	Off-Def-Tot	PF	Ast	TO	Blk	Stl	Pts
vs. South Dakota St.	11/25/20	*	14	3-5	.600	0-0	.000	1-2	.500	1-2-3	4	0	0	0	1	7
vs. VCU	11/26/20	*	29	4-9	.444	0-0	.000	3-7	.429	8-8-16	0	0	2	1	0	11
vs. Western Ky.	11/27/20	*	17	2-5	.400	0-0	.000	1-2	.500	2-5-7	3	0	0	0	1	5
vs. Gonzaga	12/2/20	*	21	5-8	.625	0-0	.000	4-4	1.000	3-6-9	5	0	1	1	0	14
vs. Georgetown	12/6/20	*	21	3-6	.500	0-0	.000	3-5	.600	4-2-6	3	1	1	1	0	9
NORTH TEXAS	12/11/20	*	13	0-5	.000	0-0	.000	0-0	.000	5-2-7	2	1	2	0	0	0
RICHMOND	12/13/20	*	24	6-8	.750	0-0	.000	0-0	.000	1-4-5	1	3	1	0	1	12
IOWA STATE	12/18/20	*	21	4-5	.800	0-0	.000	4-5	.800	3-2-5	2	1	1	1	1	12
at Kansas	12/22/20	*	18	1-5	.200	0-0	.000	1-3	.333	4-1-5	3	1	3	0	0	3
NORTHEASTERN	12/29/20	*	21	6-9	.667	0-0	.000	0-0	.000	7-8-15	2	0	1	0	0	12

Ineligible for the rest of the season | \*at West Virginia

	Career Statistics															
Year	GP-GS	Min-Avg	FG-FGA	Pct	3FG-FGA	Pct	FT-FTA	Pct	Off-Def-Tot-Avg	PF-FO	Ast	то	Blk	Stl	Pts	Avg
2019-20	31-31	717-23.1	123-223	.552	0-0	.000	102-144	.708	128-159-287-9.3	85-1	11	53	32	23	348	11.2
2020-21	10-10	200-20.0	34-65	.523	0-0	.000	17-28	.607	38-40-78-7.8	25-1	7	12	4	4	85	8.5
TOTAL	41-41	917-22.4	157-288	.545	0-0	.000	119-172	.692	166-199-365-8.9	110-2	18	65	36	27	433	10.6

# LANCE WARE

# Freshman | Forward | 6-9 | 223 lbs | Camden, N.J. | Camden



# @lanceware12 @lance.ware

5050	D-21 SEASON/CAREER HIGHS
Points	
Season	8, at Missouri (2/3/21)
Career	8, at Missouri (2/3/21)
Rebounds	
Season	13, at Mississippi St. (1/2/21)
Career	13, at Mississippi St. (1/2/21)
<b>Field Goals</b>	
Season	3, 2x, last at Missouri (2/3/21)
Career	3, 2x, last at Missouri (2/3/21)
<b>Field Goals</b>	Attempted
Season	5, at Louisville (12/26/20)
Career	5, at Louisville (12/26/20)
3-Point Fie	ld Goals
Season	-

3-Point Field Goals Attempted

Season Career

Career

Free Throws

3, at Alabama (1/26/21) Season

Career 3, at Alabama (1/26/21)

Free Throws Attempted

5, at Louisville (12/26/20) Season 5, at Louisville (12/26/20) Career

Assists

Season 4, at Mississippi St. (1/2/21) 4, at Mississippi St. (1/2/21) Career

Steals

Season 2, vs. North Carolina (12/19/20) 2, vs. North Carolina (12/19/20) Career

**Blocked Shots** 

Season 3, at Missouri (2/3/21) Career

3, at Missouri (2/3/21) Minutes Played 35. at Mississippi St. (1/2/21)

Season 35, a	it Mississippi St. (1/	2/21)	
Career 35, a	t Mississippi St. (1/	2/21)	
MISCELLANEOUS	2020-21	CAREER	
Dunks	2	2	
Double-Figure			
Scoring Games	-	-	
Double-Figure			
Rebounding Gam	es 2	2	
Games With			
Double-Double	-	-	
Games Led UK			
in Scoring	-	-	
Games Led UK			
in Rebounding	2	2	
Games Led UK			
in Assists	-	-	
Games Led UK			
in Steals	1	1	
Games Led UK			
in Blocks	2	2	
Games With			
3+ Assists	-	-	
Games With			
3+ Blocks	1	1	
Games With			
3+ Steals	-	-	
Games With			
3+ Three-Pointers	s -	-	

- · Enjoyed a season-best performance at Missouri with eight points, 10 rebounds and a career-high three blocks in 29 minutes
- Seven points in the win vs. LSU
- Instrumental in the nine-point comeback at Mississippi State with a career-high 13 rebounds, a career-high four assists and four points in a career-high 35 minutes
- · Solid breakthrough performance vs. North Carolina, scoring his first field goals in addition to seven rebounds in 21 minutes
- Four-star prospect ranked as high as No. 36 in the class by Rivals
- · Physical forward with a prowess for rebounding
- 85-inch wingspan
- Led high school team to a 29-1 record his senior season
- Averaged 11.8 points, 7.9 rebounds, 1.3 assists, 1.4 steals and 1.3 blocks for a team that won its final 25 games
- Squad claimed the South Jersey, Group 2 championship and the No. 1 spot in the final NJ.com Top 50 rankings
- Named the NJ.com Player of the Year and was a NJ.com All-State First Team selection
- Averaged 11.4 points, 6.0 rebounds and 1.3 blocks per game during the Nike Elite Youth Basketball League in 2019
- · Also performed well at the Peach Jam finals in 2019, averaging 14.4 points, 6.4 rebounds and 2.4 blocks per game
- Selected to the Allen Iverson Roundball Classic
- · Began pursuing basketball as a future career after meeting and training with Louisville great Pervis Ellison in middle school



# **BIO BLAST**

Birthday: February 8

Parents: Monique Ripka and

Stephen Ware

Major: Undeclared/exploratory

studies in agriculture

Why No. 55 ...

Because it is unique

What's playing pregame ...

Favorite memory on the court ... Going 29-1 his final season of high

Opponent	Date	GS	Min	FG-A	Pct.	3FG-A	Pct.	FT-A	Pct.	Off-Def-Tot	PF	Ast	TO	Blk	Stl	Pts
MOREHEAD STATE	11/25/20		19	0-0	.000	0-0	.000	0-0	.000	0-5-5	3	0	0	2	1	0
RICHMOND	11/29/20		2	0-0	.000	0-0	.000	0-0	.000	0-0-0	3	0	1	0	0	0
vs. Kansas	12/1/20		10	0-0	.000	0-0	.000	1-2	.500	0-1-1	3	1	0	1	1	1
vs. Georgia Tech	12/6/20		2	0-0	.000	0-0	.000	2-2	1.000	1-0-1	0	0	1	0	0	2
NOTRE DAME	12/12/20		8	0-0	.000	0-0	.000	0-0	.000	0-2-2	1	0	1	0	0	0
vs. North Carolina	12/19/20		21	2-3	.667	0-0	.000	0-0	.000	4-3-7	5	0	1	0	2	4
at Louisville	12/26/20		13	1-5	.200	0-0	.000	2-5	.400	3-1-4	1	0	0	1	0	4
at Mississippi State	1/2/21		35	2-4	.500	0-0	.000	0-0	.000	5-8-13	2	4	3	1	1	4
VANDERBILT	1/5/21	*	15	0-0	.000	0-0	.000	1-2	.500	1-0-1	3	0	1	2	0	1
at Florida	1/9/21	*	6	0-0	.000	0-0	.000	0-0	.000	0-1-1	1	0	1	0	0	0
ALABAMA	1/12/21					DNP - C	oach's d	ecision								
at Auburn	1/16/21		22	1-4	.250	0-0	.000	2-3	.667	1-3-4	4	1	2	1	1	4
at Georgia	1/20/21	*	4	0-0	.000	0-0	.000	0-0	.000	0-1-1	0	0	1	0	0	0
LSU	1/23/21		17	3-3	1.000	0-0	.000	1-1	1.000	1-1-2	2	0	0	0	0	7
at Alabama	1/26/21		7	0-1	.000	0-0	.000	3-4	.750	1-0-1	1	0	1	0	0	3
at Missouri	2/3/21		29	3-4	.750	0-0	.000	2-4	.500	2-8-10	4	0	3	3	0	8
TENNESSEE	2/6/21		5	0-3	.000	0-0	.000	0-0	.000	2-0-2	1	0	1	0	0	0
ARKANSAS	2/9/21		4	0-0	.000	0-0	.000	0-0	.000	0-1-1	0	1	0	0	0	0
AUBURN	2/13/21		4	0-0	.000	0-0	.000	0-0	.000	0-0-0	0	0	1	0	0	0
at Vanderbilt	2/17/21		2	0-0	.000	0-0	.000	0-0	.000	0-0-0	1	0	0	0	0	0
at Tennessee	2/20/21					DNP - C	oach's d	ecision								
FLORIDA	2/27/21					DNP - C	oach's d	ecision								

	Career Statistics															
Year	GP-GS	Min-Avg	FG-FGA	Pct	3FG-FGA	Pct	FT-FTA	Pct	Off-Def-Tot-Avg	PF-FO	Ast	то	Blk	Stl	Pts	Avg
2020-21	19-3	225-11.8	12-27	.444	0-0	.000	14-23	.609	21-35-56-2.9	35-1	7	18	11	6	38	2.0
TOTAL	19-3	225-11.8	12-27	.444	0-0	.000	14-23	.609	21-35-56-2.9	35-1	7	18	11	6	38	2.0

# THE STAT CREW SYSTEM Kentucky Combined Team Statistics (as of Feb 27, 2021) All games

**HOME** 

**NEUTRAL** 

**AWAY** 

OVERALL

RECORD:

Score by Periods

Kentucky

Opponents

OT OT2

5

7 10

Totals

1534

1546

1st 2nd

739 795

751 766

	ALL GA CONFE NON-C	E	-	8-14 7-8 1-6			4-6 3-4 1-2			4-5 4-4 0-1			C	)-3 )-0 )-3		_						
					Total		3-Poir	nt	F-Thro	W		Rebou	ınds									
##	Player	gp-gs	min	avg	fg-fga	fg%	3fg-fga	3fg%	ft-fta	ft%	off	def	tot	avg	pf	dq	а	to	blk	stl	pts	avg
03	Brandon Boston Jr.	22-21	671	30.5	95-264	.360	23-83	.277	50-62	.806	33	71	104	4.7	48	1	31	32	4	31	263	12.0
10	Davion Mintz	22-18	671	30.5	80-209	.383	43-122	.352	39-56	.696	17	53	70	3.2	46	1	54	44	5	24	242	11.0
05	Terrence Clarke	7-6	219	31.3	31-72	.431	5-22	.227	8-17	.471	6	15	21	3.0	16	2	13	21	1	5	75	10.7
30	Olivier Sarr	22-22	553	25.1	79-166	.476	9-20	.450	59-76	.776	44	75	119	5.4	68	3	30	47	28	10	226	10.3
12	Keion Brooks Jr.	13-3	319	24.5	50-118	.424	6-25	.240	26-33	.788	33	54	87	6.7	36	2	21	26	13	10	132	10.2
23	Isaiah Jackson	22-15	450	20.5	61-115	.530	0-2	.000	56-78	.718	49	100	149	6.8	63	4	15	33	59	15	178	8.1
02	Devin Askew	22-19	664	30.2	48-137	.350	15-53	.283	46-58	.793	9	50	59	2.7	44	0	71	49	6	22	157	7.1
00	Jacob Toppin	21-0	352	16.8	42-91	.462	4-11	.364	29-37	.784	18	58	76	3.6	20	0	12	17	5	8	117	5.6
11	Dontaie Allen	19-1	267	14.1	31-80	.388	25-60	.417	6-9	.667	5	25	30	1.6	16	0	5	17	5	4	93	4.9
55	Lance Ware	19-3	225	11.8	12-27	.444	0-0	.000	14-23	.609	21	35	56	2.9	35	1	7	18	11	6	38	2.0
21	Cam'Ron Fletcher	7-1	53		6-11	.545	1-4	.250	0-0	.000	3	10	13	1.9	8	0	3	2	0	5	13	1.9
14	Brennan Canada	1-0	1		0-0	.000	0-0	.000	0-0	.000	0	0	0	0.0	0	0	0	0	0	0	0	0.0
13	Riley Welch	2-1	4	2.0	0-0	.000	0-0	.000	0-0	.000	0	1	1	0.5	1	0	0	1	0	0	0	0.0
20	Zan Payne	1-0	1		0-0	.000	0-0	.000	0-0	.000	0	0	0	0.0	0	0	0	0	0	0	0	0.0
	Team	. 0	•			.000	0 0	.000	0 0		29	33	62	0.0	Ū			13	Ū		Ü	0.0
	Total	22	4450		535-1290	.415	131-402	.326	333-449	.742	267	580	847	38.5	401	14	262		137	140	1534	69.7
	Opponents	22	4450		549-1342		149-478		299-404	.740	250			35.5	404	8	263				1546	70.3
TE	AM STATISTICS			UK	OP				Date		ppone								Scor			Att.
	ORING			534	154			_	11/25/20			HEAD	ΣΤΔΤ	F			W		81-4			1075
	pints per game			59.7	70				11/29/20			RICHI					L VV		64-7			i075
	coring margin			-0.5		-			12/1/20			Kansa					L		62-6		ŭ	0
	LD GOALS-ATT		535-1		549-134			3	12/6/20	VS	Geor	gia Te	ech				L		62-7	9		0
Fi	eld goal pct			415	.40				12/12/20			DAM					L		63-6		3	075
	OINT FG-ATT		131-	402 326	149-47 31.				12/19/20			21 Nor					L		63-7		0	0
	point FG pct pt FG made per game			320 6.0	.31				12/26/20			V Lou					L		59-6			281
	EE THROWS-ATT		333-		299-40				1/2/21 1/5/21			ssippi RBIL1					Wo W		78-7 77-7			000 8075
	ree throw pct			742	.74				1/9/21			V Flor					W		76-5			324
	Throws made per game		1	15.1	13	.6			1/12/21			ALAB <i>A</i>					L		65-8			075
	BOUNDS			847	78			*	1/16/21	at	Aubu	rn					L		59-6	6	1	824
	ebounds per game			38.5	35	.5			1/20/21		Georg						L		62-6			638
	ebounding margin SISTS			-3.0 262	26	-			1/23/21		V/RV						W		82-6			075
	ssists per game			202 11.9	12				1/26/21			Alabaı					L		59-7			2055
	RNOVERS			320	26				2/3/21 2/6/21			17 Mis TENN		Е			L L		70-7 71-8			033 075
	urnovers per game			14.5	12				2/9/21			ARKA					L		80-8			1075
	urnover margin			-2.3		-			2/13/21		JBUR		110/10	,			W		82-8			075
	ssist/turnover ratio			8.0	1	.0			2/17/21		Vand						W		82-7			164
	EALS			140	14				2/20/21	at	#19/2	20 Ten	nesse	ee			W		70-5	5	4	191
	eals per game			6.4		.5		*	2/27/21	FI	ORID	PΑ					L		67-7	1	3	075
	OCKS			137		30			0 1													
	ocks per game TENDANCE			6.2 750	ა 1951	.6 IN			Conferen			/D	. ^	امرا م	vin ~+ -	n 1/-	. \					
	ome games-Avg/Game		10-3		9-216				<ul><li>Bluegras</li><li>Champio</li></ul>									olie)				
	eutral site-Avg/Game		.00	-		-0		3 =	: Holiday I : CBS Spo	Hoops	jiving	(State	Farm	Arena	a   Atla	anta)	·		d)			
Scc	re by Periods 1	st 2n	n D	т от	2 Totals	3		4 -	. 000 0pt	<i>n</i> 13 010	issic (	NOCKE	i iviUl	igage	i iciul	ioust	-   OIE	vciali	u)			

# THE STAT CREW SYSTEM Kentucky Combined Team Statistics (as of Feb 27, 2021) Conference games only

HOME

3-4

**AWAY** 

4-4

**NEUTRAL** 

0-0

avg 11.3 11.0

		ERENCI CONFER		<b>.</b>		7-8 0-0			3-4 0-0			4-4 0-0			_	-0 -0						
					Total		3-Poi	nt	F-Thr	DW		Rebou	nds									
##	Player	gp-gs	min	avg	fg-fga	fg%	3fg-fga	3fg%	ft-fta	ft%	off	def	tot	avg	pf	dq	a	to	blk	stl	pts	
10	Davion Mintz	15-15	490	32.7	57-150	.380	31-88	.352	25-35	.714	8	37	45	3.0	33	1	35	31	5	15	170	
03	Brandon Boston Jr.	15-14	449	29.9	59-166	.355	18-51	.353	29-36	.806	15	44	59	3.9	35	1	22	16	3	23	165	
30	Olivier Sarr	15-15	374	24.9	54-117	.462	9-19	.474	45-54	.833	33	51	84	5.6	43	2	23	32	18	10	162	
12	Keion Brooks Jr.	13-3	319	24.5	50-118	.424	6-25	.240	26-33	.788	33	54	87	6.7	36	2	21	26	13	10	132	
23	Isaiah Jackson	15-9	294	19.6	45-78	.577	0-0	.000	46-61	.754	27	63	90	6.0	39	2	9	20	41	12	136	
02	Devin Askew	15-14	466	31.1	34-101	.337	10-37	.270	33-42	.786	7	34	41	2.7	34	0	56	33	5	17	111	
00	Jacob Toppin	14-0	257	18.4	31-64	.484	4-8	.500	25-31	.806	13	45	58	4.1	16	0	10	12	5	6	91	

**OVERALL** 

7-8

30	Olivier Sarr	15-15	374	24.9	54-117	.462	9-19	.474	45-54	.833	33	51	84	5.6	43	2	23	32	18	10	162	10.8
12	Keion Brooks Jr.	13-3	319	24.5	50-118	.424	6-25	.240	26-33	.788	33	54	87	6.7	36	2	21	26	13	10	132	10.2
23	Isaiah Jackson	15-9	294	19.6	45-78	.577	0-0	.000	46-61	.754	27	63	90	6.0	39	2	9	20	41	12	136	9.1
02	Devin Askew	15-14	466	31.1	34-101	.337	10-37	.270	33-42	.786	7	34	41	2.7	34	0	56	33	5	17	111	7.4
00	Jacob Toppin	14-0	257	18.4	31-64	.484	4-8	.500	25-31	.806	13	45	58	4.1	16	0	10	12	5	6	91	6.5
11	Dontaie Allen	15-1	247	16.5	29-74	.392	23-54	.426	5-7	.714	4	25	29	1.9	12	0	5	13	5	4	86	5.7
55	Lance Ware	12-3	150	12.5	9-19	.474	0-0	.000	9-14	.643	13	23	36	3.0	19	0	6	14	7	2	27	2.3
21	Cam'Ron Fletcher	1-0	1	1.0	0-0	.000	0-0	.000	0-0	.000	0	0	0	0.0	0	0	0	0	0	0	0	0.0
13	Riley Welch	1-1	3	3.0	0-0	.000	0-0	.000	0-0	.000	0	1	1	1.0	1	0	0	1	0	0	0	0.0
	Team										23	20	43					11				
	Total	15	3050		368-887	.415	101-282	.358	243-313	.776	176	397	573	38.2	268	8	187	209	102	99	1080	72.0
	Opponents	15	3050		381-933	.408	108-329	.328	210-277	.758	179	369	548	36.5	278	6	180	182	59	94	1080	72.0
TE	AM STATISTICS			UK	OF	<u>P</u>			Date	0	opone	nt							Scor	e		Att.
	ORING			080	108			*	1/2/21	at	Missi	ssippi	State				Wo	2	78-7	3	1/	000
	oints per game			2.0	72	.0		*	1/5/21			RBILT					W		77-7			075
	coring margin		2/0.0	0.0	201.01	-		*	1/9/21	at	RV/R	V Flor	ida				W		76-5	8	2	324

TEAM STATISTICS	UK	OPP
SCORING	1080	1080
Points per game	72.0	72.0
Scoring margin	+0.0	-
FIELD GOALS-ATT	368-887	381-933
Field goal pct	.415	.408
3 POINT FG-ATT	101-282	108-329
3-point FG pct	.358	.328
3-pt FG made per game	6.7	7.2
FREE THROWS-ATT	243-313	210-277
Free throw pct	.776	.758
F-Throws made per game	16.2	14.0
REBOUNDS	573	548
Rebounds per game	38.2	36.5
Rebounding margin	+1.7	-
ASSISTS	187	180
Assists per game	12.5	12.0
TURNOVERS	209	182
Turnovers per game	13.9	12.1
Turnover margin	-1.8	-
Assist/turnover ratio	0.9	1.0
STEALS	99	94
Steals per game	6.6	6.3
BLOCKS	102	59
Blocks per game	6.8	3.9
ATTENDANCE	21525	16229
Home games-Avg/Game	7-3075	8-2029
Neutral site-Avg/Game	-	0-0

RECORD:

ALL GAMES

Score by Periods	1st	2nd	OT	OT2	Totals
Kentucky	521	542	7	10	1080
Opponents	512	556	7	5	1080

	Date	Opponent		Score	Att.
*	1/2/21	at Mississippi State	Wo2	78-73	1000
*	1/5/21	VANDERBILT	W	77-74	3075
*	1/9/21	at RV/RV Florida	W	76-58	2324
*	1/12/21	RV/24 ALABAMA	L	65-85	3075
*	1/16/21	at Auburn	L	59-66	1824
*	1/20/21	at Georgia	L	62-63	1638
*	1/23/21	RV/RV LSU	W	82-69	3075
*	1/26/21	at #9/8 Alabama	L	59-70	2055
*	2/3/21	at #18/17 Missouri	L	70-75	3033
*	2/6/21	#11/10 TENNESSEE	L	71-82	3075
*	2/9/21	RV/RV ARKANSAS	L	80-81	3075
*	2/13/21	AUBURN	W	82-80	3075
*	2/17/21	at Vanderbilt	W	82-78	164
*	2/20/21	at #19/20 Tennessee	W	70-55	4191
*	2/27/21	FLORIDA	L	67-71	3075

<sup>\* =</sup> Conference game

Bluegrass Showcase (Rupp Arena | Lexington, Ky.)
 Champions Classic (Bankers Life Fieldhouse | Indianapolis)

<sup>3 =</sup> Holiday Hoopsgiving (State Farm Arena | Atlanta) 4 = CBS Sports Classic (Rocket Mortgage FieldHouse | Cleveland)

# THE STAT CREW SYSTEM Kentucky Combined Team Statistics (as of Jan 26, 2021) Non-conference games

RECORD:	OVERALL	HOME	AWAY	NEUTRAL
ALL GAMES	1-6	1-2	0-1	0-3
CONFERENCE	0-0	0-0	0-0	0-0
NON-CONFERENCE	1-6	1-2	0-1	0-3

					Total		3-Poir	nt	F-Thro	W		Rebou	ınds									
##	Player	gp-gs	min	avg	fg-fga	fg%	3fg-fga	3fg%	ft-fta	ft%	off	def	tot	avg	pf	dq	a	to	blk	stl	pts	avg
03	Brandon Boston Jr.	7-7	222	31.7	36-98	.367	5-32	.156	21-26	.808	18	27	45	6.4	13	0	9	16	1	8	98	14.0
05	Terrence Clarke	7-6	219	31.3	31-72	.431	5-22	.227	8-17	.471	6	15	21	3.0	16	2	13	21	1	5	75	10.7
10	Davion Mintz	7-3	181	25.9	23-59	.390	12-34	.353	14-21	.667	9	16	25	3.6	13	0	19	13	0	9	72	10.3
30	Olivier Sarr	7-7	179	25.6	25-49	.510	0-1	.000	14-22	.636	11	24	35	5.0	25	1	7	15	10	0	64	9.1
02	Devin Askew	7-5	198	28.3	14-36	.389	5-16	.313	13-16	.813	2	16	18	2.6	10	0	15	16	1	5	46	6.6
23	Isaiah Jackson	7-6	156	22.3	16-37	.432	0-2	.000	10-17	.588	22	37	59	8.4	24	2	6	13	18	3	42	6.0
00	Jacob Toppin	7-0	95	13.6	11-27	.407	0-3	.000	4-6	.667	5	13	18	2.6	4	0	2	5	0	2	26	3.7
21	Cam'Ron Fletcher	6-1	52	8.7	6-11	.545	1-4	.250	0-0	.000	3	10	13	2.2	8	0	3	2	0	5	13	2.2
11	Dontaie Allen	4-0	20	5.0	2-6	.333	2-6	.333	1-2	.500	1	0	1	0.3	4	0	0	4	0	0	7	1.8
55	Lance Ware	7-0	75	10.7	3-8	.375	0-0	.000	5-9	.556	8	12	20	2.9	16	1	1	4	4	4	11	1.6
20	Zan Payne	1-0	1	1.0	0-0	.000	0-0	.000	0-0	.000	0	0	0	0.0	0	0	0	0	0	0	0	0.0
13	Riley Welch	1-0	1	1.0	0-0	.000	0-0	.000	0-0	.000	0	0	0	0.0	0	0	0	0	0	0	0	0.0
14	Brennan Canada	1-0	1	1.0	0-0	.000	0-0	.000	0-0	.000	0	0	0	0.0	0	0	0	0	0	0	0	0.0
	Team										6	13	19					2				
	Total	7	1400		167-403	.414	30-120	.250	90-136	.662	91	183	274	39.1	133	6	75	111	35	41	454	64.9
	Opponents	7	1400		168-409	.411	41-149	.275	89-127	.701	71	162	233	33.3	126	2	83	87	21	49	466	66.6

TEAM STATISTICS	UK	OPP
SCORING	454	466
Points per game	64.9	66.6
Scoring margin	-1.7	-
FIELD ĞOALŠ-ATT	167-403	168-409
Field goal pct	.414	.411
3 POINT FĠ-ATT	30-120	41-149
3-point FG pct	.250	.275
3-pt FG made per game	4.3	5.9
FREE THROWS-ATT	90-136	89-127
Free throw pct	.662	.701
F-Throws made per game	12.9	12.7
REBOUNDS	274	233
Rebounds per game	39.1	33.3
Rebounding margin	+5.9	-
ASSISTS	75	83
Assists per game	10.7	11.9
TURNOVERŠ	111	87
Turnovers per game	15.9	12.4
Turnover margin	-3.4	-
Assist/turnover ratio	0.7	1.0
STEALS	41	49
Steals per game	5.9	7.0
BLOCKS	35	21
Blocks per game	5.0	3.0
ATTENDANCE	9225	3281
Home games-Avg/Game	3-3075	1-3281
Neutral site-Avg/Game	-	3-0

Score by Periods	1st	2nd	Totals
Kentucky	230	224	454
Opponents	227	239	466

	Date	Opponent		Score	Att.
1	11/25/20	MOREHEAD STATE	W	81-45	3075
1	11/29/20	RV/RV RICHMOND	L	64-76	3075
2	12/1/20	vs #7/5 Kansas	L	62-65	0
3	12/6/20	vs Georgia Tech	L	62-79	0
	12/12/20	NOTRE DAME	L	63-64	3075
4	12/19/20	vs #22/21 North Carolina	L	63-75	0
	12/26/20	at RV/RV Louisville	L	59-62	3281

<sup>\* =</sup> Conference game

<sup>1 =</sup> Bluegrass Showcase (Rupp Arena | Lexington, Ky.) 2 = Champions Classic (Bankers Life Fieldhouse | Indianapolis)

<sup>3 =</sup> Holiday Hoopsgiving (State Farm Arena | Atlanta) 4 = CBS Sports Classic (Rocket Mortgage FieldHouse | Cleveland)

# THE STAT CREW SYSTEM Kentucky Combined Team Statistics (as of Feb 27, 2021) Last five games

RECORD:	OVERALL	HOME	AWAY	NEUTRAL
ALL GAMES	3-2	1-2	2-0	0-0
CONFERENCE	3-2	1-2	2-0	0-0
NON-CONFERENCE	0-0	0-0	0-0	0-0
	Total	3-Point F-Throw	Rebounds	

					rotai		3-P0II	III	F-11110	JW		Repor	IIIus									
##	Player	gp-gs	min	avg	fg-fga	fg%	3fg-fga	3fg%	ft-fta	ft%	off	def	tot	avg	pf	dq	a	to	blk	stl	pts	avg
10	Davion Mintz	5-5	169	33.8	23-54	.426	16-38	.421	12-13	.923	1	14	15	3.0	11	1	9	8	1	5	74	14.8
23	Isaiah Jackson	5-5	105	21.0	21-34	.618	0-0	.000	27-36	.750	12	23	35	7.0	19	2	3	6	11	2	69	13.8
03	Brandon Boston Jr.	5-5	157	31.4	21-57	.368	12-28	.429	11-13	.846	2	13	15	3.0	8	0	10	5	1	10	65	13.0
30	Olivier Sarr	5-5	146	29.2	15-35	.429	4-10	.400	14-16	.875	13	11	24	4.8	11	0	11	14	10	1	48	9.6
00	Jacob Toppin	5-0	108	21.6	14-30	.467	4-6	.667	15-19	.789	5	19	24	4.8	6	0	4	4	2	2	47	9.4
12	Keion Brooks Jr.	5-0	123	24.6	14-44	.318	2-10	.200	8-13	.615	16	23	39	7.8	16	1	11	13	6	4	38	7.6
02	Devin Askew	5-4	153	30.6	10-31	.323	5-15	.333	12-14	.857	2	9	11	2.2	10	0	20	11	1	5	37	7.4
11	Dontaie Allen	5-0	26	5.2	1-5	.200	1-3	.333	0-0	.000	0	2	2	0.4	1	0	0	1	1	0	3	0.6
13	Riley Welch	1-1	3	3.0	0-0	.000	0-0	.000	0-0	.000	0	1	1	1.0	1	0	0	1	0	0	0	0.0
55	Lance Ware	3-0	10	3.3	0-0	.000	0-0	.000	0-0	.000	0	1	1	0.3	1	0	1	1	0	0	0	0.0
	Team										11	8	19					1				
	Total	5	1000		119-290	.410	44-110	.400	99-124	.798	62	124	186	37.2	84	4	69	65	33	29	381	76.2
	Opponents	5	1000		126-304	.414	37-114	.325	76-93	.817	55	119	174	34.8	93	3	58	63	19	31	365	73.0

UK	OPP
381	365
76.2	73.0
+3.2	-
119-290	126-304
.410	.414
44-110	37-114
.400	.325
8.8	7.4
99-124	76-93
.798	.817
19.8	15.2
186	174
37.2	34.8
+2.4	-
69	58
13.8	11.6
65	63
13.0	12.6
-0.4	-
1.1	0.9
29	31
5.8	6.2
33	19
6.6	3.8
9225	4355
3-3075	2-2178
-	0-0
	381 76.2 +3.2 119-290 .410 44-110 .400 8.8 99-124 .798 19.8 186 37.2 +2.4 69 13.8 65 13.0 -0.4 1.1 29 5.8 33 6.6

Score by Periods	1st	2nd	Totals
Kentucky	191	190	381
Opponents	170	195	365

	Date	Opponent		Score	Att.
*	2/9/21	RV/RV ARKANSAS	L	80-81	3075
*	2/13/21	AUBURN	W	82-80	3075
*	2/17/21	at Vanderbilt	W	82-78	164
*	2/20/21	at #19/20 Tennessee	W	70-55	4191
*	2/27/21	FLORIDA	L	67-71	3075

<sup>\* =</sup> Conference game

1 = Bluegrass Showcase (Rupp Arena | Lexington, Ky.)

2 = Champions Classic (Bankers Life Fieldhouse | Indianapolis)

3 = Holiday Hoopsgiving (State Farm Arena | Atlanta)

4 = CBS Sports Classic (Rocket Mortgage FieldHouse | Cleveland)

THE STAT CREW SYSTEM
Kentucky Team Game-by-Game Comparison (as of Feb 27, 2021)
All games

Opponent	1st	2nd	Score	Mar	Total FG	FG Pct	3-Pointers	3FG Pct	Free Throws	FT Pct	Rebo	unds	Assist	T/Over	Block	Steal	Fouls
MOREHEAD STATE	45/26	36/19	81-45	+36	33-59/17-50	.559/.340	6-16/3-21	.375/.143	9-14/8-16	.643/.500	37/25	+12	18/7	15/20	6/1	8/5	18/18
RV/RV RICHMOND	32/28	32/48	64-76	(12)	22-61/29-67	.361/.433	0-10/7-25	.000/.280	20-33/11-14	.606/.786	54/31	+23	5/15	21/10	3/2	4/10	15/24
#7/5 Kansas	35/29	27/36	62-65	(3)	22-61/20-67	.361/.299	3-21/5-21	.143/.238	15-20/20-30	.750/.667	43/47	(4)	8/9	16/11	12/4	7/8	26/16
Georgia Tech	27/34	35/45	62-79	(17)	22-49/31-60	.449/.517	8-20/8-21	.400/.381	10-11/9-11	.909/.818	28/23	+5	16/20	21/6	1/5	4/15	13/14
NOTRE DAME	26/48	37/16	63-64	(1)	27-62/23-52	.435/.442	5-23/7-21	.217/.333	4-6/11-12	.667/.917	30/34	(4)	14/9	11/16	4/4	6/4	16/12
#22/21 North Carolina	38/34	25/41	63-75	(12)	21-53/26-61	.396/.426	3-13/5-20	.231/.250	18-30/18-29	.600/.621	42/38	+4	8/14	16/11	4/3	5/2	30/25
RV/RV Louisville	27/28	32/34	59-62	(3)	20-58/22-52	.345/.423	5-17/6-20	.294/.300	14-22/12-15	.636/.800	40/35	+5	6/9	11/13	5/2	7/5	15/17
Mississippi State	30/35	31/26	78-73	+5	32-77/26-69	.416/.377	11-21/5-15	.524/.333	3-8/16-23	.375/.696	48/46	+2	18/17	18/16	10/7	10/10	15/14
VANDERBILT	33/40	44/34	77-74	+3	23-55/27-64	.418/.422	5-13/10-27	.385/.370	26-32/10-14	.813/.714	29/42	(13)	8/14	2/9	9/2	6/1	19/26
RV/RV Florida	35/29	41/29	76-58	+18	29-52/21-56	.558/.375	6-13/9-20	.462/.450	12-13/7-13	.923/.538	31/30	+1	18/10	14/16	7/4	10/4	14/12
RV/24 ALABAMA	30/42	35/43	65-85	(20)	21-61/31-68	.344/.456	4-18/14-30	.222/.467	19-24/9-13	.792/.692	44/36	+8	7/15	19/11	9/3	5/9	18/23
Auburn	25/21	34/45	59-66	(7)	23-57/23-60	.404/.383	4-17/5-24	.235/.208	9-16/15-21	.563/.714	38/41	(3)	7/11	18/14	6/4	10/7	20/19
Georgia	27/30	35/33	62-63	(1)	24-57/26-67	.421/.388	1-13/4-16	.077/.250	13-18/7-9	.722/.778	41/36	+5	11/12	17/11	6/2	5/10	11/15
RV/RV LSU	49/36	33/33	82-69	+13	27-64/25-65	.422/.385	7-26/4-23	.269/.174	21-26/15-22	.808/.682	46/31	+15	15/6	9/5	4/4	3/3	20/23
#9/8 Alabama	32/35	27/35	59-70	(11)	19-54/20-51	.352/.392	6-14/6-20	.429/.300	15-17/24-28	.882/.857	34/34	-	11/14	17/14	5/5	9/6	25/15
#18/17 Missouri	27/40	43/35	70-75	(5)	26-55/24-61	.473/.393	9-20/9-21	.450/.429	9-16/18-26	.563/.692	39/37	+2	13/13	17/12	9/3	7/8	24/16
#11/10 TENNESSEE	42/34	29/48	71-82	(11)	25-65/32-68	.385/.471	4-17/5-19	.235/.263	17-19/13-15	.895/.867	37/41	(4)	10/10	13/11	4/6	5/5	18/22
RV/RV ARKANSAS	35/36	45/45	80-81	(1)	25-61/27-62	.410/.435	14-26/9-24	.538/.375	16-25/18-23	.640/.783	42/33	+9	18/12	11/6	2/3	1/8	18/19
AUBURN	30/36	52/44	82-80	+2	27-63/30-73	.429/.411	11-24/11-30	.458/.367	17-25/9-10	.680/.900	36/44	(8)	15/12	13/17	10/8	8/5	15/20
Vanderbilt	42/30	40/48	82-78	+4	25-61/26-65	.410/.400	8-26/4-23	.308/.174	24-25/22-28	.960/.786	40/39	+1	17/10	15/14	11/3	7/8	21/22
#19/20 Tennessee	45/30	25/25	70-55	+15	23-57/18-56	.404/.321	7-14/6-22	.500/.273	17-20/13-16	.850/.813	43/31	+12	12/12	11/10	4/5	7/4	15/14
FLORIDA	39/38	28/33	67-71	(4)	19-48/25-48	.396/.521	4-20/7-15	.200/.467	25-29/14-16	.862/.875	25/27	(2)	7/12	15/16	6/0	6/6	15/18

Note: Game totals are displayed in the format TEAM/OPPONENT for each category

# **BOX SCORES**

# GAME ONE #10/9 KENTUCKY 81, MOREHEAD STATE 45



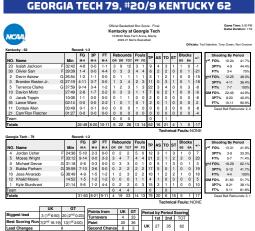
# GAME TWO RV/RV RICHMOND 76, #10/9 KENTUCKY 64

	nond - 76			cord: 24														ily, Vo			
uçnn	1011d = 76		ne	FG.	3P	FT	Re	hou	nds	Foul	ı I				Ric	ocks		1	Shootii	ng By Po	eriod
NO.	Name		Min	M-A	M-A	M-A	OR	DR	TOT	PF FI		AS	то	ST	BS	BA	+/-	12	t FG%	10-35	28.6%
3	Tyler Burton	F	25:55	4-8	1-3	2-2	0	4	4	3 2	11	0	1	0	1	0	12	Ш	3PT%	2-12	16.7%
4	Nathan Cavo	F	35:57	8-13	0-0	2-5	2	4	6	3 4	18	1	4	1	0	3	11	Ш	FT%	6-6	100%
33	Grant Golden	F	20:44	4-9	1-1	4-4	2	5	7	4 3	13	5	1	1	0	0	5	20	nd FG%	19-32	59.4%
00	Jacob Gilyard	G	35:30	3-13	0-8	0-0	0	4	4	3 1	6	6	1	5	0	0	15	Ш	3PT%	5-13	38.5%
1	Blake Francis	G	39:07	6-19	3-10	3-3	1	2	3	2 3	18	2	2	3	0	0	12	Ш	FT%	5-8	62.5%
15	Matt Grace		14:06	1-2	1-2	0-0	0	1	1	5 2		0	0	0	0	0	1	GI	M FG%	29-67	43.3%
22	Andre Gustavson		16:44	3-3	1-1	0-0	0	3	3	0 0	7	1	0	0	0	0	1	Ш	3PT%	7-25	28.0%
21	Isaiah Wilson		05:23	0-0	0-0	0-0	0	0	0	1 0	0	0	0	0	0	0	-3	Ш	FT%	11-14	78.6%
2	Souleymane Koureissi		06:34	0-0	0-0	0-0	0	0	0	3 (	0	0	1	0	1	0	6	_	Donal	Rail Rely	ounds: 2.1
~																					
				00	00		1	2	3		0	Ė	0		_	Ť	-		Dead		
Fota	n			29-67 cord: 1-	7-25		6	2 25	31	24 1	0	15 Te	10	10 ical	2 Foul	3 ls::N	12		Dead		
ota ota entu	n Is ocky - 64			29-67	7-25	11-14 FT	6 Rei	25 bour	31	24 1	76	Te	10 echn	ical		ls::N	12 ONE		Shootii	ng By Pe	eriod
ota ota entu	n Is ocky - 64 Name			29-67 cord: 1- FG M-A	7-25	11-14 FT M-A	6 Rei	25 bout	31 nds	24 1	0 76	AS	10 echn	ical	Foul Blo	ls::N cks BA	12 ONE	,,,	Shootii	ng By Po	eriod 44.0%
ota entu NO.	n Is Is Is Incky - 64 Name Cam'Ron Fletcher	F	Re Min 14:10	29-67 cord: 1- FG M-A 2-3	7-25 1 3P M-A	11-14 FT M-A	Rei on 2	25 bour pr 4	31 nds ror 6	Fouls	0 76 TP	AS 0	10 echn TO	ST 1	Blo BS	cks BA	12 ONE	1*	Shootii If FG% 3PT%	11-25	44.0%
Fota Fota entu	n Is Seky - 64  Name Cam'Ron Fletcher Olivier Sarr	F	Min 14:10 38:00	29-67 cord: 1- FG M-A 2-3 5-13	7-25 3P M-A 0-0 0-0	FT M-A 0-0 7-11	Rei on 2 4	bour on 4 7	31 nds ror 6 11	24 1 Fouls pr ro 2 0 3 1	0 76 <b>TP</b> 4 17	AS 0 0	TO 2 5	ST 1 0	Blo es 0	cks BA 0	12 ONE +/- -7 -6	ľ	Shootii If FG% 3PT% FT%	11-25 0-4 10-17	44.0% 0.0% 58.8%
NO. 21 30 2	n lis  cky - 64  Name Cam'Ron Fletcher Olivier Sarr Devin Askew	F	Min 14:10 38:00 35:23	29-67 FG M-A 2-3 5-13 0-3	7-25 3P M-A 0-0 0-0 0-2	FT M-A 0-0 7-11 2-2	Rei on 2 4 0	bour pr 4 7 3	31 nds ror 6 11 3	24 1 Foul: pr rc 2 0 3 1: 1 2	0 76 TP 4 17 2	AS 0 0 2	TO 2 5 3	ST 1 0 0	Blo es 0 1	cks BA 0 0	12 ONE +/- -7 -6 -5	ľ	Shootii If FG% 3PT%	11-25	44.0%
NO. 21 30 2 3	n lis scky - 64  Name Cam'Ron Fletcher Olivier Sarr Devin Askew Brandon Boston Jr.	F G	Min 14:10 38:00 35:23 37:42	29-67 FG M-A 2-3 5-13 0-3 8-20	7-25 1 3P M-A 0-0 0-0 0-2 0-3	FT M-A 0-0 7-11 2-2 4-6	Rei on 2 4 0 5	25 bour pr 4 7 3 5	31 nds ror 6 11 3 10	24 1 Fouls pr ro 2 0 3 1 1 2 2 3	0 76 TP 4 17 2 20	AS 0 0 2 2 2	10 2 5 3 2	ST 1 0 0	Blo es 0 1 0	cks BA 0 0 0	12 ONE +/- -7 -6 -5 -12	ľ	Shootii FG% 3PT% FT% ad FG% 3PT%	11-25 0-4 10-17 11-36 0-6	44.0% 0.0% 58.8% 30.6% 0.0%
rota rota 21 30 2 3 5	Name Cam'Ron Fletcher Olivier Sarr Devin Askew Brandon Boston Jr. Terrence Clarke	F	Min 14:10 38:00 35:23 37:42 34:59	29-67 FG M-A 2-3 5-13 0-3 8-20 5-10	7-25 1 3P M-A 0-0 0-0 0-2 0-3 0-2	FT M-A 0-0 7-11 2-2 4-6 5-9	Rei on 2 4 0 5	25 bour pn 4 7 3 5	31 nds ror 6 11 3 10 6	24 1 Fouls pr rc 2 0 3 1 1 2 2 3 2 5	0 5 76 TP 4 17 2 20 15	AS 0 0 2 2 1	10 2 5 3 2 4	ST 1 0 0 1 1 1	Blo es 0 1 0 0	0 0 0 0 1	12 ONE -/- -7 -6 -5 -12 -15	2"	Shootii  FG%  3PT%  FT%  d FG%  3PT%  FT%	11-25 0-4 10-17 11-36 0-6 10-16	44.0% 0.0% 58.8% 30.6% 0.0% 62.5%
Feat Fota Sentu 21 30 2 3 5 10	n Is	F G	Min 14:10 38:00 35:23 37:42 34:59 09:55	29-67 FG M-A 2-3 5-13 0-3 8-20 5-10 0-4	7-25 3P M-A 0-0 0-0 0-2 0-3 0-2 0-2	FT M-A 0-0 7-11 2-2 4-6 5-9 0-0	6 Re on 2 4 0 5 1 1	25 bour pr 4 7 3 5 5	31 ads rot 6 11 3 10 6 1	24 1 Foul: pr re 2 0 3 1: 1 2 2 3 2 5 1 0	0 5 76 4 17 2 20 15 0	AS 0 0 2 2 1 0	10 2 5 3 2 4 0	ST 1 0 0 1 1 1 1	Blo es 0 1 0 0 0	0 0 0 1	12 ONE -7 -6 -5 -12 -15 -5	2"	Shootii  FG% 3PT% FT% 4FG% 3PT% FT% MFG%	11-25 0-4 10-17 11-36 0-6 10-16 22-61	44.0% 0.0% 58.8% 30.6% 0.0% 62.5% 36.1%
Fear Fota Sentu 21 30 2 3 5 10 23	n Is Sky - 64  Name Cam'Ron Fletcher Ofwier Sarr Devin Askew Brandon Boston Jr. Terrence Ctarke Davion Mintz Isaiah Jackson	F G	Min 14:10 38:00 35:23 37:42 34:59 09:55 25:50	29-67 FG M-A 2-3 5-13 0-3 8-20 5-10 0-4 2-8	7-25 3P M-A 0-0 0-0 0-2 0-3 0-2 0-2 0-2 0-1	FT M-A 0-0 7-11 2-2 4-6 5-9 0-0 2-5	6 Re on 2 4 0 5 1 1 7	25 bour 4 7 3 5 5 0 7	31 10 6 11 3 10 6 1 14	24 1 Fould pr Fo 2 0 3 1 1 2 2 3 1 0 1 3	0 5 76 4 17 2 20 15 0 6	AS 0 0 2 2 1 0 0 0	10 2 5 3 2 4 0 3	ST 1 0 0 1 1 1 0 0	Bio 88 0 1 0 0 0 0 2	0 0 0 1 1	12 ONE -7 -6 -5 -12 -15 -5 -5	2"	Shootii  *FG%  3PT%  FT%  *FG%  3PT%  FT%  M FG%  3PT%  3PT%	11-25 0-4 10-17 11-36 0-6 10-16 22-61 0-10	44.0% 0.0% 58.8% 30.6% 0.0% 62.5% 36.1% 0.0%
Total Fotal Sentu 21 30 2 3 5 10 23 55	Name Cam'Ron Fletcher Olivier Sarr Devin Askow Brandon Boston Jr. Terrence Clarke Davion Mintz Isaiah Jackson Lance Ware	F G	Min 14:10 38:00 35:23 37:42 34:59 09:55 25:50 02:00	29-67 FG M-A 2-3 5-13 0-3 8-20 5-10 0-4 2-8 0-0	7-25 3P M-A 0-0 0-2 0-3 0-2 0-2 0-1 0-0	FT M-A 0-0 7-11 2-2 4-6 5-9 0-0 2-5 0-0	Rei on 2 4 0 5 1 1 7 0	25 bour pr 4 7 3 5 5	31 ads rot 6 11 3 10 6 1	24 1 Fouls pr re 2 0 3 1 1 2 2 3 2 5 1 0 1 3 3 0	0 76 76 4 17 2 20 15 0 6 0	0 0 2 2 1 0 0 0 0	10 2 5 3 2 4 0 3 1	ST 1 0 0 1 1 1 0 0 0	Blo 85 0 1 0 0 0 0 2 0	0 0 0 0 1 1 0 0	12 ONE -7 -6 -5 -12 -15 -5 -5 -6	2"	Shootin FG% 3PT% FT% d FG% 3PT% FT% M FG% 3PT% FT%	11-25 0-4 10-17 11-36 0-6 10-16 22-61 0-10 20-33	44.0% 0.0% 58.8% 30.6% 0.0% 62.5% 36.1% 0.0% 60.6%
NO. 21 30 5 10 23 55 0	n Is   kky - 64  Name Cam Ron Fletcher Ofivier Sarr Devin Askew Brandon Boston Jr. Terrence Ctarke Davion Mintz. Isaiah Jackson Lance Ware Jacob Toppin	F G	Min 14:10 38:00 35:23 37:42 34:59 09:55 25:50	29-67 FG M-A 2-3 5-13 0-3 8-20 5-10 0-4 2-8	7-25 3P M-A 0-0 0-0 0-2 0-3 0-2 0-2 0-2 0-1	FT M-A 0-0 7-11 2-2 4-6 5-9 0-0 2-5	6 Re on 2 4 0 5 1 1 7 0 0 0	25 bour 4 7 3 5 5 0 7	31 nds tot 6 11 3 10 6 1 14 0 1	24 1 Fould pr Fo 2 0 3 1 1 2 2 3 2 5 1 0 1 3	TP 4 17 2 20 15 0 6 0 0	AS 0 0 2 2 1 0 0 0	10 2 5 3 2 4 0 3 1	ST 1 0 0 1 1 1 0 0	Bio 88 0 1 0 0 0 0 2	0 0 0 1 1	12 ONE -7 -6 -5 -12 -15 -5 -5	2"	Shootin FG% 3PT% FT% d FG% 3PT% FT% M FG% 3PT% FT%	11-25 0-4 10-17 11-36 0-6 10-16 22-61 0-10 20-33	44.0% 0.0% 58.8% 30.6% 0.0% 62.5% 36.1% 0.0%
Total Fotal Sentu 21 30 2 3 5 10 23 55	n lis cky - 64  Name Cam'Ron Fletcher Olivier Sarr Devin Askew Brandon Boston Jr. Terrence Carke Davion Mintz Isaiah Jackson Lance Ware Jacob Toppin	F G	Min 14:10 38:00 35:23 37:42 34:59 09:55 25:50 02:00	29-67 FG M-A 2-3 5-13 0-3 8-20 5-10 0-4 2-8 0-0	7-25  1 3P  M-A  0-0  0-0  0-2  0-3  0-2  0-2  0-1  0-0  0-0	FT M-A 0-0 7-11 2-2 4-6 5-9 0-0 2-5 0-0 0-0	Rei on 2 4 0 5 1 1 7 0 0 1 1	25 bour 4 7 3 5 5 0 7	31 10 6 11 3 10 6 1 14	24 1 Fouls pr re 2 0 3 1 1 2 2 3 2 5 1 0 1 3 3 0	TP 4 17 2 20 15 0 6 0 0 0	0 0 2 2 1 0 0 0 0	10 2 5 3 2 4 0 3 1	ST 1 0 0 1 1 1 0 0 0	Blo 85 0 1 0 0 0 0 2 0	0 0 0 0 1 1 0 0	12 ONE -7 -6 -5 -12 -15 -5 -5 -6	2"	Shootin FG% 3PT% FT% d FG% 3PT% FT% M FG% 3PT% FT%	11-25 0-4 10-17 11-36 0-6 10-16 22-61 0-10 20-33	44.0% 0.0% 58.8% 30.6% 0.0% 62.5% 36.1% 0.0% 60.6%

# GAME THREE #7/5 KANSAS 65, #20/9 KENTUCKY 62

								ansa												Game Du	
						120		ansa larkera					_								
Ų.	44							de Fari					-								
			_												Of	ficials	: Patri	ck Adams, D	loug S	irmons, J	lamie Luck
ansi	as - 65		He	FG	3P	FT	D.	hour	ada .	Fou	la	_			Blo	alca		She	nollin.	a By Pe	riod
NO	Name		Min	M.A	M.A	M.A		ne 1			T	AS	TO	ST	BR	BA	+/-	181 FGS		11,35	31.4%
10	Jalen Wilson	F		8-16	2-5	5-8	3				7 2	0	3	0	0	0	10	391		2.10	20.09
33	David McCorr		19:21	1-9	0.0	5-6	2	3			6 7	0	2	0	0	3	-7	FT*		5.9	55.69
0	Marcus Garre			4-11	0-0	0-0	1	4			0 8	1	3	1	0	3	7	2 <sup>nd</sup> FG	-	9.32	28.19
2	Christian Brau			2-10	0-4	4-8	6				7 8	0	0	2	2	3	7	3P1		3-11	27.39
	Ochai Agbaji	G	37:00	5-17	3-9	4-6	1	4			4 1	3	2	1	1	1	9	SP I		15.21	71.49
44	Mitch Lightfoor		02:26	0-0	0-0	0-0	0	0			0 0	0	0	0	0	0	-5	GM FGS		20.67	29.99
24	Bryce Thomas		09:04	0.2	0-1	0-0	0	0			0 0	0	0	0	0	1	-12	GM FG		5-21	23.89
	Tristan Enarur		01:41	0-0	0-0	0-0	0	0			0 0	0	0	0	0	0	-2	FT*		20,30	66.79
3	Dajuan Harris		25:04	0-1	0-0	2.2	0	1			2 2	5	0	4	1	0	12		-	all Rebo	
1	Tyon Grant-Fo	oster	01:36	0-1	0-1	0-0	1	0			0 0	0	0	0	0	1	-4	Di	rau b	MII PHOO	iunas: o,
Tear		23701	01.00	0.1	0.1	0.0	5	2	7	_		·	1	٥	-	•	-7				
Tota				20.67	E 01	20-30		_	-	17 2	26 6	9	11	8	4	12	3				
	13			20'07	J.L.	EU 00	10				-				-						
Centu	icky - 62		Re	cord: 1-	2 3P	FT	Re		chnic		de l		_				_	Sho	otin	a By Pe	riod
	ncky - 62 Name		Re			FT M-A		bour	nds	Fou	ıls <sub>T</sub>		_	ST		cks BA	#/·	Sho 1st FG		ig By Pe	
		n F		FG	3P			bour	nds	Fou	ıls <sub>T</sub>		_		Blo	cks	_		%		45.29
NO.	Name	n F	Min	FG M-A	3P M-A	M-A	on	bour	nds TOT	Fou	ils ro	AS	то	ST	Blo	cks BA	4/-	1 <sup>81</sup> FG	% 1%	14-31	45.29 14.39
NO.	Name Isaiah Jackso		Min 30:08	FG M-A 3-7	3P M-A 0-1	M-A 1-1	on 3	bour pre	nds ror	Fou PF 1	ro T	AS 0	TO 1	ST 0	Blo ss	cks BA	+/-	1 <sup>st</sup> FG <sup>c</sup> 3P1	% 1% %	14-31	45.29 14.39 66.79
NO. 23 30	Name Isaiah Jackso Olivier Sarr Devin Askew Brandon Bosto	F G on Jr. G	Min 30:08 13:56 24:16 30:54	FG M-A 3-7 4-6 1-5 4-13	3P M-A 0-1 0-0	M-A 1-1 0-0	3 2 1	bour 9 4 1	12 6 2 6	Fou 4 4 3	3 7 2 8 2 1 2 1	0 1 1	1 0 4 3	ST 0 0 1 1 1	Blo BS 8 2	BA 0 0	+/- -4 6 6 -9	1#1 FG <sup>0</sup> 3P1 FT <sup>0</sup>	% 1% %	14-31 1-7 6-9	45.29 14.39 66.79 26.79
NO. 23 30 2	Name Isaiah Jackso Olivier Sarr Devin Askew Brandon Bosto Terrence Clari	F G on Jr. G	Min 30:08 13:56 24:16 30:54 34:56	FG M-A 3-7 4-6 1-5 4-13 3-11	3P M-A 0-1 0-0 0-2 0-4 0-4	M-A 1-1 0-0 5-6 4-4 0-0	3 2 1 1	9 4 1 5	nds TOT 12 6 2 6 3	Fou 4 4 4 3 1	18 T 3 3 3 2 4 2 3 2 1 0 6	0 1 1 1 2 1 2	1 0 4 3	0 0 1 1	8 2 0 0	0 0 1 1	+/- -4 -6 -9 -2	1 <sup>st</sup> FG <sup>s</sup> 3P1 FT <sup>s</sup> 2 <sup>nd</sup> FG <sup>s</sup>	% 1% % %	14-31 1-7 6-9 8-30	45.29 14.39 66.79 26.79 14.39
NO. 23 30 2 3 5	Name Isaiah Jackso Olivier Sarr Devin Askew Brandon Bosto Terrence Clarl Davion Mintz	F G on Jr. G ke G	Min 30:08 13:56 24:16 30:54	FG M-A 3-7 4-6 1-5 4-13	3P M-A 0-1 0-0 0-2 0-4 0-4 2-5	M-A 1-1 0-0 5-6 4-4	3 2 1 1 1 2	9 4 1 5 2	nds ror 12 6 2 6 3 2	Four 4 4 3 1 5	1 1 1 1 1 1 1 1 1 1 1 1 1 1 1 1 1 1 1	0 1 1 1 2 1 2 2	TO 1 0 4 3 3	ST 0 0 1 1 0 2	8 2 0 0	0 0 1 1 1	4/- 6 6 -9 -2 0	1 <sup>st</sup> FG <sup>c</sup> 3P1 FT <sup>c</sup> 2 <sup>nd</sup> FG <sup>c</sup> 3P1	% 1% % % 1% 1%	14-31 1-7 6-9 8-30 2-14	45.25 14.35 66.75 26.75 14.35 81.85
23 30 2 3 5 10 21	Name Isaiah Jackso Olivier Sarr Devin Askew Brandon Bosto Terrence Clarl Davion Mintz Cam'Ron Fleti	F G on Jr. G ke G	Min 30:08 13:56 24:16 30:54 34:56 22:48 13:06	FG M-A 3-7 4-6 1-5 4-13 3-11 4-11 0-2	3P M-A 0-1 0-0 0-2 0-4 0-4 2-5 0-2	M-A 1-1 0-0 5-6 4-4 0-0	3 2 1 1 1 2 0	9 4 1 5	nds TOT 12 6 2 6 3	Fou 9F 1 4 4 3 1 5 0 3	18 T 3 3 3 2 4 2 3 2 1 0 6	0 1 1 1 2 1 2 2 0	1 0 4 3 3 3	ST 0 0 1 1 0 2 2	8 2 0 0	0 0 1 1 1 1 0	+/- 6 6 9 -2 0	1** FG* 3P1 FT* 2**d FG* 3P1 FT*	% 17% % 17% %	14-31 1-7 6-9 8-30 2-14 9-11	45.29 14.39 66.79 26.79 14.39 81.89 36.19
NO. 23 30 2 3 5 10 21 55	Name Isaiah Jackso Olivier Sarr Devin Askew Brandon Bosto Terrence Clarl Davion Mintz Cam'Ron Flets Lance Ware	F G on Jr. G ke G	Min 30:08 13:56 24:16 30:54 34:56 22:48 13:06 09:53	FG M-A 3-7 4-6 1-5 4-13 3-11 4-11 0-2 0-0	3P M-A 0-1 0-0 0-2 0-4 0-4 2-5 0-2 0-0	M-A 1-1 0-0 5-6 4-4 0-0 2-4 0-0 1-2	3 2 1 1 1 2 0	9 4 1 5 2 0 2	12 6 2 6 3 2 2	Fou 4 4 3 1 5 0 3	3 : 2 : 2 : 2 : 1 : 0 : 6 : 3 : 1 : 1 : 1	0 1 1 1 2 1 2 2 0 1	TO 1 0 4 3 3 3 0 0	ST 0 0 1 1 0 2 2	8 2 0 0 1 0 0 1	0 0 1 1 1 1 0 0	+/- -4 -6 -9 -2 0 -2 0	1 <sup>81</sup> FG <sup>0</sup> 3P1 FT <sup>0</sup> 2 <sup>94</sup> FG <sup>0</sup> 3P1 FT <sup>0</sup> GM FG <sup>0</sup>	% F% % F% N %	14-31 1-7 6-9 8-30 2-14 9-11 22-61	45.29 14.39 66.79 26.79 14.39 81.89 36.19 14.39
NO. 23 30 2 3 5 10 21 55 11	Name Isaiah Jackso Olivier Sarr Devin Askew Brandon Bosts Terrence Clarl Davion Mintz Cam'Ron Flets Lance Ware Dontaie Allen	F G on Jr. G ke G	Min 30:08 13:56 24:16 30:54 34:56 22:48 13:06 09:53 08:29	FG M-A 3-7 4-6 1-5 4-13 3-11 4-11 0-2 0-0 1-2	3P M-A 0-1 0-0 0-2 0-4 0-4 2-5 0-2 0-0 1-2	M-A 1-1 0-0 5-6 4-4 0-0 2-4 0-0 1-2 0-0	3 2 1 1 1 2 0 0	9 4 1 5 2 0 2	12 6 2 6 3 2 2 1	Four 4 4 3 1 5 0 3 3 1	3 : 2 : 3 : 2 : 1 : 0 : 6 : 3 : 1 : 0 : 1 : 0 : 3 : 0 : 3 : 0	0 1 1 1 2 2 2 0 1 0	TO 1 0 4 3 3 3 0 0	ST 0 0 1 1 0 2 2 1 0	Bio 8 2 0 0 1 0 0 1	0 0 1 1 1 1 0 0	4 6 6 9 2 0 2 0 3	1 <sup>81</sup> FG <sup>0</sup> 3P1 FT <sup>0</sup> 2 <sup>nd</sup> FG <sup>0</sup> 3P1 FT <sup>0</sup> GM FG <sup>0</sup> 3P1 FT <sup>0</sup>	% F% % F% % F%	14-31 1-7 6-9 8-30 2-14 9-11 22-61 3-21	45.29 14.39 66.79 26.79 14.39 81.89 36.19 14.39 75.09
NO. 23 30 2 3 5 10 21 55 11 0	Name Isaiah Jackso Olivier Sarr Devin Askew Brandon Bostr Terrence Clari Davion Mintz Cam'Ron Flett Lance Ware Dontaie Allen Jacob Toppin	F G on Jr. G ke G	Min 30:08 13:56 24:16 30:54 34:56 22:48 13:06 09:53	FG M-A 3-7 4-6 1-5 4-13 3-11 4-11 0-2 0-0	3P M-A 0-1 0-0 0-2 0-4 0-4 2-5 0-2 0-0	M-A 1-1 0-0 5-6 4-4 0-0 2-4 0-0 1-2	3 2 1 1 1 2 0 0 0 2	9 4 1 5 2 0 2 1 0	12 6 2 6 3 2 1 0 3	Four 4 4 3 1 5 0 3 3 1	als T   3	0 1 1 1 2 1 2 2 0 1	TO 1 0 4 3 3 0 0 0 1	ST 0 0 1 1 0 2 2	8 2 0 0 1 0 0 1	0 0 1 1 1 1 0 0	+/- -4 -6 -9 -2 0 -2 0	1 <sup>81</sup> FG <sup>0</sup> 3P1 FT <sup>0</sup> 2 <sup>nd</sup> FG <sup>0</sup> 3P1 FT <sup>0</sup> GM FG <sup>0</sup> 3P1 FT <sup>0</sup>	% F% % F% % F%	14-31 1-7 6-9 8-30 2-14 9-11 22-61 3-21 15-20	45.29 14.39 66.79 26.79 14.39 81.89 36.19 14.39 75.09
NO. 23 30 2 3 5 10 21 55 11 0	Name Isaiah Jackso Olivier Sarr Devin Askew Brandon Bostr Terrence Clarl Davion Mintz Cam 'Ron Flet Lance Ware Dontaie Allen Jacob Toppin	F G on Jr. G ke G	Min 30:08 13:56 24:16 30:54 34:56 22:48 13:06 09:53 08:29	FG M-A 3-7 4-6 1-5 4-13 3-11 4-11 0-2 0-0 1-2 2-4	3P M-A 0-1 0-0 0-2 0-4 0-4 2-5 0-2 0-0 1-2 0-1	M-A 1-1 0-0 5-6 4-4 0-0 2-4 0-0 1-2 0-0 2-3	OR 3 2 1 1 1 2 0 0 0 2	5 2 0 2 1 0 1 5	nds ror 12 6 2 6 3 2 2 1 0 3 6	Four 4 4 3 1 5 0 3 3 1 2	2 2 1 0 6 3 1 0 0 1 0 1 0 1 0 1 0 1 0 1 0 1 0 1 0	0 1 1 1 2 1 2 2 0 1 0 0	TO 1 0 4 3 3 3 0 0 0 0 1 1 1	ST 0 0 1 1 0 2 2 1 0	Bic 88 2 0 0 1 1 0 0 1 0 0 0	0 0 1 1 1 1 0 0 0	+/4 -6 -9 -2 0 -2 0 -3 -7	1 <sup>81</sup> FG <sup>0</sup> 3P1 FT <sup>0</sup> 2 <sup>nd</sup> FG <sup>0</sup> 3P1 FT <sup>0</sup> GM FG <sup>0</sup> 3P1 FT <sup>0</sup>	% F% % F% % F%	14-31 1-7 6-9 8-30 2-14 9-11 22-61 3-21 15-20	45.29 14.39 66.79 26.79 14.39 81.89 36.19 14.39 75.09
NO. 23 30 2 3 5 10 21 55 11 0	Name Isaiah Jackso Olivier Sarr Devin Askew Brandon Bostr Terrence Clarl Davion Mintz Cam 'Ron Flet Lance Ware Dontaie Allen Jacob Toppin	F G on Jr. G ke G	Min 30:08 13:56 24:16 30:54 34:56 22:48 13:06 09:53 08:29	FG M-A 3-7 4-6 1-5 4-13 3-11 4-11 0-2 0-0 1-2	3P M-A 0-1 0-0 0-2 0-4 0-4 2-5 0-2 0-0 1-2 0-1	M-A 1-1 0-0 5-6 4-4 0-0 2-4 0-0 1-2 0-0	OR 3 2 1 1 1 2 0 0 0 2	5 2 0 2 1 0 1 5	nds ror 12 6 2 6 3 2 2 1 0 3 6	Four 4 4 3 1 5 0 3 3 1	2 2 1 0 6 3 1 0 0 1 0 1 0 1 0 1 0 1 0 1 0 1 0 1 0	0 1 1 1 2 1 2 2 0 1 0 0 0 0 0 0 0 0 0 0	TO 1 0 4 3 3 0 0 1 1 1 16	ST 0 0 1 1 1 0 2 2 1 0 0 0	Bic 88 2 0 0 1 0 0 0 1 0 0 0 12	0 0 1 1 1 1 0 0 0	+/4 -6 -9 -2 0 -2 0 -3 -7	1 <sup>81</sup> FG <sup>0</sup> 3P1 FT <sup>0</sup> 2 <sup>nd</sup> FG <sup>0</sup> 3P1 FT <sup>0</sup> GM FG <sup>0</sup> 3P1 FT <sup>0</sup>	% F% % F% % F%	14-31 1-7 6-9 8-30 2-14 9-11 22-61 3-21 15-20	45.29 14.39 66.79 26.79 14.39 81.89 36.19 14.39 75.09
NO. 23 30 2 3 5 10 21 55 11 0	Name Isaiah Jackso Olivier Sarr Devin Askew Brandon Bostr Terrence Clarl Davion Mintz Cam 'Ron Flet Lance Ware Dontaie Allen Jacob Toppin	F G G on Jr. G ke G	Min 30:08 13:56 24:16 30:54 34:56 22:48 13:06 09:53 08:29	FG M-A 3-7 4-6 1-5 4-13 3-11 4-11 0-2 0-0 1-2 2-4	3P M-A 0-1 0-0 0-2 0-4 0-4 2-5 0-2 0-0 1-2 0-1	M-A 1-1 0-0 5-6 4-4 0-0 2-4 0-0 1-2 0-0 2-3	OR 3 2 1 1 1 2 0 0 0 2	5 2 0 2 1 0 1 5	nds ror 12 6 2 6 3 2 2 1 0 3 6	Four 4 4 3 1 5 0 3 3 1 2	2 2 1 0 6 3 1 0 0 1 0 1 0 1 0 1 0 1 0 1 0 1 0 1 0	0 1 1 1 2 1 2 2 0 1 0 0 0 0 0 0 0 0 0 0	TO 1 0 4 3 3 0 0 1 1 1 16	ST 0 0 1 1 1 0 2 2 1 0 0 0	Bic 88 2 0 0 1 1 0 0 1 0 0 0	0 0 1 1 1 1 0 0 0	+/4 -6 -9 -2 0 -2 0 -3 -7	1 <sup>81</sup> FG <sup>0</sup> 3P1 FT <sup>0</sup> 2 <sup>nd</sup> FG <sup>0</sup> 3P1 FT <sup>0</sup> GM FG <sup>0</sup> 3P1 FT <sup>0</sup>	% F% % F% % F%	14-31 1-7 6-9 8-30 2-14 9-11 22-61 3-21 15-20	45.29 14.39 66.79 26.79 14.39 81.89 36.19 14.39 75.09
NO. 23 30 2 3 5 10 21 55 11 0	Name Isaiah Jackso Olivier Sarr Devin Askew Brandon Bostr Terrence Clarl Davion Mintz Cam 'Ron Flet Lance Ware Dontaie Allen Jacob Toppin	F G on Jr. G ke G	Min 30:08 13:56 24:16 30:54 34:56 22:48 13:06 09:53 08:29	FG MA 3-7 4-6 1-5 4-13 3-11 4-11 0-2 0-0 1-2 2-4 22-61	3P M-A 0-1 0-0 0-2 0-4 0-4 2-5 0-2 0-0 1-2 0-1	M-A 1-1 0-0 5-6 4-4 0-0 2-4 0-0 1-2 0-0 2-3	0R 3 2 1 1 1 2 0 0 0 2 1 1 13	9 4 1 5 2 0 2 1 0 1 5 30	12 6 2 6 3 2 2 1 0 3 6 43	Four PF   4 4 3 1 5 0 3 3 1 2 26	3 : 2 : 1 : 2 : 1 : 0 : 6 : 6 : 6 : 6 : 6 : 6 : 6 : 6 : 6	0 1 1 1 2 1 2 2 0 1 1 0 0 0 T	TO 1 0 4 3 3 0 0 1 1 1 16 echn	ST 0 0 1 1 1 0 2 2 1 0 0 0 7	8 2 0 0 1 0 0 0 1 1 0 0 Foul	0 0 0 1 1 1 1 0 0 0 0	+/4 -6 -9 -2 0 -2 0 -3 -7	1 <sup>81</sup> FG <sup>0</sup> 3P1 FT <sup>0</sup> 2 <sup>nd</sup> FG <sup>0</sup> 3P1 FT <sup>0</sup> GM FG <sup>0</sup> 3P1 FT <sup>0</sup>	% F% % F% % F%	14-31 1-7 6-9 8-30 2-14 9-11 22-61 3-21 15-20	45.29 14.39 66.79 26.79 14.39 81.89 36.19 14.39 75.09
NO. 23 30 2 3 5 10 21 55 11 0 Tear	Name Isaiah Jackso Olivier Sarr Devin Askew Brandon Bostr Terrence Clarl Davion Mintz Cam 'Ron Flet Lance Ware Dontaie Allen Jacob Toppin	F G G on Jr. G ke G	Min 30:08 13:56 24:16 30:54 34:56 22:48 13:06 09:53 08:29 11:34	FG M-A 3-7 4-6 1-5 4-13 3-11 4-11 0-2 0-0 1-2 2-4 22-61	3P M-A 0-1 0-0 0-2 0-4 0-4 2-5 0-2 0-0 1-2 0-1	M-A 1-1 0-0 5-6 4-4 0-0 2-4 0-0 1-2 0-0 2-3	0R 3 2 1 1 1 2 0 0 0 2 1 1 13	5 2 0 2 1 0 1 5	12 6 2 6 3 2 2 1 0 3 6 43	Four PF   4   4   3   1   5   0   3   3   1   2   26   EN	3 : 2 : 1 : 2 : 1 : 0 : 6 : 6 : 6 : 6 : 6 : 6 : 6 : 6 : 6	AS 0 1 1 1 2 1 2 2 0 1 0 0 The state of the	TO 1 0 4 3 3 3 0 0 1 1 16 echn	ST 0 0 1 1 0 2 2 1 0 0 0 Fical	8 2 0 0 1 0 0 1 1 0 0 Foul	0 0 0 1 1 1 1 0 0 0 0 4	+/4 -6 -9 -2 0 -2 0 -3 -7	1 <sup>81</sup> FG <sup>0</sup> 3P1 FT <sup>0</sup> 2 <sup>nd</sup> FG <sup>0</sup> 3P1 FT <sup>0</sup> GM FG <sup>0</sup> 3P1 FT <sup>0</sup>	% F% % F% % F%	14-31 1-7 6-9 8-30 2-14 9-11 22-61 3-21 15-20	45.29 14.39 66.79 26.79 14.39 81.89 36.19 14.39 75.09
NO. 23 30 2 3 5 10 21 55 11 0 Tear	Name Isaiah Jackso Olivier Sarr Devin Askew Brandon Bost Terrence Clari Davion Mintz Cam'Ron Flet Lance Ware Dontaie Allen Jacob Toppin n Is	F G G G G G G G G G G G G G G G G G G G	Min 30:08 13:56 24:16 30:54 34:56 22:48 13:06 09:53 08:29 11:34	FG M-A 3-7 4-6 1-5 4-13 3-11 4-11 0-2 0-0 1-2 2-4 22-61 N 6:12)	3P M-A 0-1 0-0 0-2 0-4 0-4 2-5 0-2 0-0 1-2 0-1	M-A 1-1 0-0 5-6 4-4 0-0 2-4 0-0 1-2 0-0 2-3 15-20 ts from	0R 3 2 1 1 1 2 0 0 0 2 1 1 13	9 4 1 5 2 0 2 1 0 1 5 30	12 6 2 6 3 2 2 1 0 0 3 6 43	Four PF   4   4   3   1   5   0   3   3   1   2   26   EN   8	3 : 2 : 2 : 1 : 2 : 1 : 0 : 6 : 6 : 1 : 5 : 6 : 6 : 6 : 6 : 6 : 6 : 6 : 6 : 6	AS 0 1 1 1 2 1 2 2 0 1 0 0 1 Tod by	1 0 4 3 3 3 0 0 0 1 1 16 echn	ST 0 0 1 1 1 0 2 2 1 1 0 0 7 ical	8 2 0 0 1 0 0 0 1 12 Foul TO	0 0 1 1 1 1 0 0 0 0 4 sc:N	+/4 -6 -9 -2 0 -2 0 -3 -7	1 <sup>81</sup> FG <sup>0</sup> 3P1 FT <sup>0</sup> 2 <sup>nd</sup> FG <sup>0</sup> 3P1 FT <sup>0</sup> GM FG <sup>0</sup> 3P1 FT <sup>0</sup>	% F% % F% % F%	14-31 1-7 6-9 8-30 2-14 9-11 22-61 3-21 15-20	45.29 14.39 66.79 26.79 14.39 81.89 36.19 14.39 75.09
NO. 23 30 2 3 5 10 21 55 11 0 Tear Tota	Name Isaiah Jackso Olivier Sarr Devin Askew Brandon Bost Terrence Clari Davion Mintz Cam'Ron Flet Lance Ware Dontaie Allen Jacob Toppin n Is	F G G G G G G G G G G G G G G G G G G G	Min 30:08 13:56 24:16 30:54 34:56 22:48 13:06 09:53 08:29 11:34 KE	FG M-A 3-7 4-6 1-5 4-13 3-11 4-11 0-2 0-0 1-2 2-4 22-61 N 6:12)	3P M-A 0-1 0-0 0-2 0-4 0-4 2-5 0-2 0-0 1-2 0-1 3-21 Poin Turn Pain	M-A 1-1 0-0 5-6 4-4 0-0 2-4 0-0 1-2 0-0 2-3 15-20 ts from	OR 3 2 1 1 1 2 0 0 0 2 1 1 13	9 4 1 5 2 0 2 1 0 1 5 30    KU 18	nds rot 12 6 2 6 3 2 2 1 0 3 6 43	Four PF   4   4   3   1   5   0   3   3   1   2   26   EN   B   0	3 : 2 : 1 : 2 : 1 : 0 : 6 : 6 : 6 : 6 : 6 : 6 : 6 : 6 : 6	AS 0 1 1 1 2 1 2 2 0 1 0 0 1 Tod by	1 0 4 3 3 3 0 0 0 1 1 16 echn	ST 0 0 1 1 0 2 2 1 0 0 0 Fical	8 2 0 0 1 0 0 1 1 0 0 Foul	0 0 1 1 1 1 0 0 0 0 4 sc:N	+/4 -6 -9 -2 0 -2 0 -3 -7	1 <sup>81</sup> FG <sup>0</sup> 3P1 FT <sup>0</sup> 2 <sup>nd</sup> FG <sup>0</sup> 3P1 FT <sup>0</sup> GM FG <sup>0</sup> 3P1 FT <sup>0</sup>	% F% % F% % F%	14-31 1-7 6-9 8-30 2-14 9-11 22-61 3-21 15-20	45.29 14.39 66.79 26.79 14.39 81.89 36.19 14.39 75.09
NO. 23 30 2 3 5 10 21 55 11 0 Tear Tota	Name Isaiah Jackso Olivier Sarr Devin Askew Brandon Boski Terrence Clarl Baylon Mintz Cam Pon Flett Lance Ware Dortaie Allen Jacob Toppin Is Is Isaid Scoring Run Scoring Run	F G G G G G G G G G G G G G G G G G G G	Min 30:08 13:56 24:16 30:54 34:56 22:48 13:06 09:53 08:29 11:34 KE 13 (1 <sup>48</sup>	FG M-A 3-7 4-6 1-5 4-13 3-11 4-11 0-2 0-0 1-2 2-4 22-61 N 6:12)	3P M-A 0-1 0-0 0-2 0-4 0-4 2-5 0-2 0-0 1-2 0-1 3-21 Point Turn Paint Second	M-A 1-1 0-0 5-6 4-4 0-0 2-4 0-0 1-2 0-0 2-3 15-20 ts from	0R 3 2 1 1 1 1 2 0 0 0 2 1 1 13	9 4 1 5 2 0 2 1 0 1 5 30    KU 18	nds rot 12 6 2 6 3 2 2 1 0 3 6 43	Four PF   4   4   3   1   5   0   3   3   1   2   26   EN   B   0   6	3 : 2 : 2 : 1 : 2 : 1 : 0 : 6 : 6 : 1 : 5 : 6 : 6 : 6 : 6 : 6 : 6 : 6 : 6 : 6	ASS 0 0 1 1 1 2 2 2 0 0 1 0 0 0 0 1 1 1 1 2 2 8 8 T 1 1 1 2 2 1 1 2 2 1 2 1 2 1 2 1 2 1 2	TO 1 0 4 3 3 3 0 0 0 1 1 16 echn	ST 0 0 1 1 1 0 2 2 1 1 0 0 7 ical	8 2 0 0 1 0 0 0 1 12 Foul TO	0 0 1 1 1 0 0 0 0 4 s::N	+/4 -6 -9 -2 0 -2 0 -3 -7	1 <sup>81</sup> FG <sup>0</sup> 3P1 FT <sup>0</sup> 2 <sup>nd</sup> FG <sup>0</sup> 3P1 FT <sup>0</sup> GM FG <sup>0</sup> 3P1 FT <sup>0</sup>	% F% % F% % F%	14-31 1-7 6-9 8-30 2-14 9-11 22-61 3-21 15-20	45.29 14.39 66.79 26.79 14.39 81.89 36.19 14.39 75.09

# GAME FOUR GEORGIA TECH 79, #20/9 KENTUCKY 62



# GAME FIVE NOTRE DAME 64, KENTUCKY 63

							Offici	al Bas	aketba	II Bos	Sco	re - F	inal								Same Tim	
							No	re E	ame	at	Ken	ituc	ky								Game Du	ration: I
MC	44						12		Rupp				1								A-teno	mercal C
								2020	-21 Me	m's B	nket	ball				,	maia			usy. Chuck J	15:0	
	Dame - 64			cord: 2													mea	B: J08 I	Lina	say, unuox a	ones, Mc	1961 110
oure	Dame - 64		ne	FG	3P	FT	D.	shor	ınds	Fo	ule					RI	ocks		П	Shootin	ng By Po	eriod
NO.	Name		Min	M-A	M-A	M-A			TOT	PF		TP	AS	то	ST	BS	BA	+/-	١,	at FG%	16-27	59.3
11	Juwan Durhar	m F	21:58	2-3	0-0	0-0	1	3	4	4	1	4	1	1	0	2	0	8	Ш	3PT%	6-11	54.5
14	Nate Laszews	ski F	38:09	6-10	2-6	7-7	1	8	9	1	7	21	0	4	0	1	0	-2	Ш	FT%	10-11	90.9
3	Prentiss Hubb		37:26	8-17	2-6	0-0	0	1	- 1	4	4	18	1	5	2	0	2	3	,	nd FG%	7-25	28.0
5	Cormac Ryan	1 G	37:43	2-8	1-4	1-1	2	6	8	1	3	6	4	2	1	0	0	3	ľ	3PT%	1-10	10.0
23	Dane Goodwi	n G	38:55	3-8	1-1	2-2	0	3	3	1	1	9	2	1	1	1	1	1	Ш	FT%	1-1	100
13	Nikola Djogo		16:42	1-3	1-3	0-0	0	1	- 1	1	0	3	1	1	0	0	0	-10	G	M FG%	23-52	44.2
25	Matt Zona		06:33	1-3	0-1	1-2	2	0	2	0	0	3	0	0	0	0	1	4	Ш	3PT%	7-21	33.3
12	Tony Sanders	Jr.	02:34	0-0	0-0	0-0	0	0	0	0	0	0	0	0	0	0	0	-2	Ш	FT%	11-12	91.7
Tean	1						2	4	6			0		2					-	Dead I	Ball Rebo	ounds:
Tota	ls			23-52	7-21	11-1	8 2	26	34	12	16	64	9	16	4	4	4	1				
				FG	3P	FT		our		Fou		TP	AS	то	ет		cks	+/-	Г		ng By Po	eriod
	Name		Min	M-A	M-A	M-A	OR				Đ		-	-	-	BS	BA		1	at FG%	11-27	40.7
23	Isaiah Jackso			0-1	0-0	1-2	2	3	5		2	1	1	0	0	1	0	10	Ш	3PT%	1-13	7.7
	Olivier Sarr					0-1	2	5	7			22	2	2	0	3	1	4	ш	FT%	3-4	75
3	Brandon Bost			5-15		2-2	1	3	4			14	2	2	3	0	2	-2	2	nd FG%	16-35	45.7
5	Terrence Clar			6-13		0-0	2	0	2			14	3	4	1	0	1	-1	Ш	3PT%	4-10	40.0
	Davion Mintz Devin Askew		21:40	3-9	0-5	1-1	1	2	3		1	7	4	2	2	0	0	-5	ш	FT%	1-2	50
21	Cam'Ron Flet		04:00	0-1	0-1	0-0	0	0	0		0	3	0	0	0	0	0	-5 -10	G	3PT%	27-62 5-23	43.5
	Cam'Hon Flet Lance Ware	cner	04:00	0-1	0-1	0-0	0	2	2		1	0	0	1	0	0	0	-10	Ш	3PT% FT%	5-23 4-6	21.7
0	Jacob Toppin		18-22	1-5	0-0	0-0	1	2	3		0	2	1	0	0	0	0	-12	L		4-6 Rall Rehr	
Tean			10.22	1.0	0.2	0.0	1	1	2	-	v	0	-	0	U	0	-	0		Dead	sall Hebs	unds:
Tota				27-6	2 5-23	4-6	10	20		16	12		14	11	6	4	4	-1				
							-			-	_			chr		Fou		ONE				
		NDU	UKY	٦.		_				_							_					
Bigg	est lead	24 (14 9:21)	4 (1 <sup>st</sup> 19		Points			NDI 22	UK		Per	riod	by P									
Best	Scoring Run	19(1 <sup>st</sup> 9:21)			Paint	rei S		20	2		_		1st	2r	ıd	TOT	-					
Lead	Changes	1			Secon	d Cha	ince	9	7		NE	DU	48	1	6	64	1					
	s Tied	1			Fast B	reaks	-	8	4		-			١.	- 1		1					
Time	with I ead	37:13	01:56		Rench			8	- 6		U	ΚY	26	3	7	63	1					

# GAME SIX #22/21 NORTH CAROLINA 75, KENTUCKY 63

COS SI	PORTS						orth Rock	Carc H Mortg 2020 CE	lina :	at Ke	entu	:ky	Ottio				Micial	s: Fric	Ours PM	Game	Time: 2:11 Duration: 2
North	Carolina - 75		Re	ecord: 5														_			
				FG	3P	FT		boun		outs	TP	AS	то	ST		cks	+/-			ng By P	
	. Name		Min	M-A	M-A	M-A	OR		OT P						88	BA		151	FG%	15-30	50.0%
5	Armando Bao			5-8	0-0	4-6	5		B 2		14	1	0	0	2	0	8	1	3PT%	2-10 2-5	20,09
15	Garrison Broo		26:16	5-7	0-1	1-3	2		6 4		11	1	3	1	1	0	12		FG%	11-31	35.59
1	Leaky Black	0		1-7	0-3	4-6	1		В 3		6	0	0	1	0	0	12	2.~	3PT%	3-10	
2	Caleb Love			4-14	0-5	3-3	0		0 4		11	6	2	0	0	-1	16		FT%	16-24	30.09 66.79
4	RJ Davis	(		1-6	1-4	0-1	0		0 2		3	1	0	0	0	0	-9		IFG%	26-61	42.69
3	Andrew Platel		23:37	2-6	1-3	1-2	1		4 4		6	2	1	0	0	2	11	GW	3PT%	5-20	25.03
11	Day/Ron Shar		20:31	3-8	0-1	1-4	6		1 3		7	2	2	0	0	1	-1	1	FT%	18-29	62,19
24	Kerwin Walton		14:29	3-3	3-3	4-4	0		0 .		13	1	2	0	0	0	14	_			ounds: 3.
13	Walker Kessk	er	02:29	1-1	0-0	0+0	0		1   1		2	0	0	0	0	0	1		C690	Den Reo	ourids: 3,
14	Puff Johnson		05:20	1-1	0-0	0-0	0		1 .		2	0	0	0	0	0	-4				
25	Creighton Leb	0	00:13	0-0	0-0	0-0	0		0 0		0	0	0	0	0	0	0				
30	K.J. Smith		00:13	0-0	0-0	0-0	0	0	0 0	0	0	0	0	0	0	0	0				
35	Rvan McAdoo		00:13	0-0	0-0	0-0	0	0	0 0	0	0	0	0	0	0	0	0				
					_		0	1	1		0		1		_						
Tear																					
Tota	els			_	_	18-29	15	23	8 2	5 30	75	14 T	11 echr	2 nical	Fou	ds:N	12 ONE				
Tota	els ucky =63			ecord: 1	1-5 3P	FT	Re	boun	is F	ouls	75 TP	Т	echr	nical	Fou	ils: N	ONE			ng By P	
Tota Kenti NO.	ucky 63 Name		Min	FG M-A	3P M-A	FT M-A	Re	boun DR 1	is F	ouls	TР	AS	TO	st	Fou Blo BS	ils: N icks BA	ONE +/-	gst	FG%	14-32	43.83
Cent NO. 23	ucky =63 . Name Isaiah Jackson		Min 15:20	FG M-A	3P M-A	FT M-A 1-2	Re or	boun DR 1	is F	ouls F FD	TP 3	Т	TO 2	ST 0	Fou Blo BS	cks BA	+/- 2	gst	FG% 3PT%	14-32 3-8	43.89 37.59
NO.	ucky =63  Name Isaiah Jackson Olivier Sarr	F	Min 15:20 18:27	FG M-A 1-2 0-0	3P M-A 0-0 0-0	FT M-A 1-2 2-4	Re OR 1	boun DR 1 4 3	ds F	ouls F FD 3	TP 3 2	AS 0	TO 2 3	ST 0	Blo BS 1	cks BA 0	+/- 2 -5	ľ	FG% 3PT% FT%	14-32 3-8 7-10	43.89 37.59 709
ent NO.	ucky =63  Name Isaiah Jackson Othrier Sarr Brandon Bost	on Jr. C	Min 15:20 18:27 34:46	FG M-A 1-2 0-0 5-14	3P M-A 0-0 0-0 0-3	FT M-A 1-2 2-4 5-8	Re OR 1 1 3	boun DR 1 4 3 4	is F or P 5 5 4 5 7 3	0UB F FD 3 1 2	TP 3 2 15	AS 0 1 2	TO 2 3 2	ST 0 0	Blo BS 1 1	ocks BA 0 0	2 -5 -8	ľ	FG% 3PT% FT% FG%	14-32 3-8 7-10 7-21	43.89 37.59 709 33.39
NO.	ucky =63  Name Isaiah Jackson Olivier Sarr	on Jr. C	Min 15:20 18:27 34:46	FG M-A 1-2 0-0	3P M-A 0-0 0-0	FT M-A 1-2 2-4	Re OR 1 1 3 0	boun DR 1 4 3 4 3	is F or F 5 5 4 5 7 3	ouls F FD 3 2 5	TP 3 2	AS 0 1 2 0	TO 2 3 2 3	ST 0	Blo BS 1	cks BA 0	+/- 2 -5	ľ	FG% 3PT% FT% FG% 3PT%	14-32 3-8 7-10 7-21 0-5	43.89 37.59 709 33.39 0.09
NO. 23 30 3	ucky =63  Name Isaiah Jackson Othrier Sarr Brandon Bost	on Jr. C	Min 15:20 18:27 34:46 25:22	FG M-A 1-2 0-0 5-14 3-11 6-11	3P M-A 0-0 0-0 0-3	FT M-A 1-2 2-4 5-8	Re OR 1 1 3	boun 0R 1 4 3 4 3 5	ts F or F 5 5 4 5 7 3 8 3	0US F FD 3 2 5 1 5	TP 3 2 15	AS 0 1 2	TO 2 3 2	ST 0 0 0	Blo BS 1 1	ocks BA 0 0	2 -5 -8	2 <sup>nd</sup>	FG% 3PT% FT% FG% 3PT% FT%	14-32 3-8 7-10 7-21 0-5 11-20	43.89 37.59 709 33.39 0.09 559
NO. 23 30 3 5	ucky -63  Name Isaiah Jacksor Olivier Sarr Brandon Bosto Terrence Clar Davion Mntz	on Jr. C	Min 15:20 18:27 34:46 25:22	FG M-A 1-2 0-0 5-14 3-11	3P M-A 0-0 0-0 0-3 0-3	FT M-A 1-2 2-4 5-8 0-1	Re OR 1 1 3 0	boun 0R 1 4 3 4 3 5 3	16s F 15 5 14 5 17 3 18 3 17 5	0UBS F FD 3 2 5 1 5 1 5	TP 3 2 15 6 17 4	AS 0 1 2 0 2 0	TO 2 3 2 3 2 1	ST 0 0 0	Blo BS 1 1 1	ocks BA 0 0 1	ONE 2 -5 -8 -12	2 <sup>nd</sup>	FG% SPT% FT% SPT% FT% FT%	14-32 3-8 7-10 7-21 0-5 11-20 21-53	43.89 37.59 709 33.39 0.09 559 39.69
NO. 23 30 3 5	ucky -63  Name Isaiah Jacksor Olivier Sarr Brandon Bosto Terrence Clar Davion Mntz	on Jr. C	Min 15:20 18:27 34:46 25:22 36:19	FG M-A 1-2 0-0 5-14 3-11 6-11	3P M-A 0-0 0-0 0-3 0-3 3-6	FT M-A 1-2 2-4 5-8 0-1 2-5	Re OR 1 1 3 0 3	boun 0R 1 4 3 4 3 5 3	ts F or F 5 5 4 5 7 3 8 3	0UBS F FD 3 2 5 1 5 1 5	TP 3 2 15 6 17	AS 0 1 2 0 2	TO 2 3 2 3 2	ST 0 0 0	Blo BS 1 1 1 0 0	ocks BA 0 0 1 0	2 -5 -8 -12	2 <sup>nd</sup>	FG% FT% FG% 3PT% FT% FG% 3PT%	14-32 3-8 7-10 7-21 0-5 11-20 21-63 3-13	43.85 37.55 705 33.35 0.05 553 39.65 23.19
NO. 23 30 3 5 10 55	lsaish Jackson Clivier Sarr Brandon Bost Terrence Clar Davion Mintz Lance Ware	on Jr. C	Min 15:20 18:27 34:46 25:22 36:19 20:55	FG M-A 1-2 0-0 5-14 3-11 6-11 2-3	3P M-A 0-0 0-0 0-3 0-3 3-6 0-0	FT M-A 1-2 2-4 5-8 0-1 2-5 0-0	Re OR 1 1 3 0 3 4	boun 0R 1 4 3 4 3 5 3 3	16s F 15 5 14 5 17 3 18 3 17 5	ouls F FD 3 2 5 1 5 2 6	TP 3 2 15 6 17 4	AS 0 1 2 0 2 0	TO 2 3 2 3 2 1	ST 0 0 0 0 0 2	Blo BS 1 1 1 0 0	BA 0 0 1 0 0 0 0	ONE 2 -5 -8 -12 -4 -2	2 <sup>nd</sup>	FG% SPT% FT% SPT% FT% FG% SPT% FF% FF%	14-32 3-8 7-10 7-21 0-6 11-20 21-63 3-13 18-30	43.89 37.59 709 33.39 0.09 559 39.69 23.19 60.09
NO. 23 30 3 5 10 55 2	ucky =63  Name Isaiah Jacksor Olivier Sarr Brandon Boeb Terrence Clar Davion Mintz Lance Ware Devin Askew	on Jr. C	Min 15:20 18:27 34:46 25:22 36:19 20:55 25:43	FG M-A 1-2 0-0 5-14 3-11 6-11 2-3 3-6	#5 M-A 0-0 0-0 0-3 0-3 3-6 0-0 0-1	FT M-A 1-2 2-4 5-8 0-1 2-5 0-0 6-8	Re OR 1 1 3 0 3 4 1	DR 1 4 3 4 3 5 3 1	is F or P 5 5 4 5 7 3 8 3 7 5 4 2	0 U S F FD 3 2 5 1 5 1 5 2 6 1	TP 3 2 15 6 17 4 12	AS 0 1 2 0 2 0 3	TO 2 3 2 3 2 1 2	ST 0 0 0 0 0 2 1	Blo BS 1 1 1 0 0 0 1 1	0 0 1 0 0 1 1	2 -5 -8 -12 -4 -2 -13	2 <sup>nd</sup>	FG% SPT% FT% SPT% FT% FG% SPT% FF% FF%	14-32 3-8 7-10 7-21 0-6 11-20 21-63 3-13 18-30	43.89 37.59 709 33.39 0.09 559 39.69 23.19 60.09
NO. 23 30 3 5 10 55 2 0	Name Isaiah Jacksor Olivier Sarr Brandon Boeb Terrence Clar Davion Mntz Lance Ware Devin Askew Jacob Toppin	on Jr. C	Min 15:20 18:27 34:46 25:22 36:19 20:55 25:43 19:21	FG M-A 1-2 0-0 5-14 3-11 6-11 2-3 3-6 1-6	#5 MA 0-0 0-0 0-3 0-3 3-6 0-0 0-1 0-0	FT M-A 1-2 2-4 5-8 0-1 2-5 0-0 6-8 2-2	Re OR 1 1 3 0 3 4 1 1	DR 1 4 3 4 3 5 3 1 0	ds F or P 5 5 4 5 7 3 3 5 8 3 7 5 4 2 2 0	0uls F FD 3 2 5 1 5 2 6	TP 3 2 15 6 17 4 12 4	AS 0 1 2 0 2 0 3 0	TO 2 3 2 3 2 1 2 1	ST 0 0 0 0 0 2 1 1	Blo BS 1 1 1 0 0 0 1 0	0 0 1 0 0 1 1 1	2 -5 -8 -12 -4 -2 -13	2 <sup>nd</sup>	FG% SPT% FT% SPT% FT% FG% SPT% FF% FF%	14-32 3-8 7-10 7-21 0-6 11-20 21-63 3-13 18-30	43.89 37.59 709 33.39 0.09 559 39.69 23.19 60.09
NO. 23 30 5 10 55 2 0 21 11	Jacky - 63  Name Isaiah Jackson Clivier Sarr Brandon Bost Terrence Clar Davion Mntz Lance Ware Devin Askew Jacob Toppin Cam'Ron Flet Dontaie Allen	on Jr. C	Min 15:20 18:27 34:46 25:22 36:19 20:55 25:43 19:21 02:38	FG M-A 1-2 0-0 5-14 3-11 6-11 2-3 3-6 1-6 0-0	#5 #A 0-0 0-0 0-3 0-3 3-6 0-0 0-1 0-0 0-0	FT M-A 1-2 2-4 5-8 0-1 2-5 0-0 6-8 2-2 0-0	Re OR 1 1 3 0 3 4 1 1 0	DR 1 4 3 4 3 5 3 1 0 0	is F or F 5 5 4 5 7 3 8 3 7 5 4 2 0	0uls F FD 3 2 5 1 5 2 6	TP 3 2 15 6 17 4 12 4 0	AS 0 1 2 0 2 0 3 0 0	TO 2 3 2 3 2 1 2 1 0	0 0 0 0 2 1 1	Blo BS 1 1 1 0 0 0 1 0 0 0 0 0 0 0 0 0 0 0 0	0 0 1 0 0 1 1 0 0 0 1 1 0 0 0 1 1 0 0 0 1 1 0 0 0 0 1 1 0	ONE 2 -5 -8 -12 -4 -2 -13 -14 -1	2 <sup>nd</sup>	FG% SPT% FT% SPT% FT% FG% SPT% FF% FF%	14-32 3-8 7-10 7-21 0-6 11-20 21-63 3-13 18-30	43.89 37.59 709 33.39 0.09 559 39.69 23.19 60.09
NO. 23 30 3 5 10 55 2 0 21 11	Isaish Jackson Olivier Sarr Brandon Bost Terrence Clar Davion Mrtz Lance Ware Devin Askew Jacob Toppin Cam'Ron Flet Dontale Allen	on Jr. C	Min 15:20 18:27 34:46 25:22 36:19 20:55 25:43 19:21 02:38	FG M-A 1-2 0-0 5-14 3-11 6-11 2-3 3-6 1-6 0-0 0-0	0-0 0-0 0-3 0-3 0-3 3-6 0-0 0-1 0-0 0-0	FT M-A 1-2 2-4 5-8 0-1 2-5 0-0 6-8 2-2 0-0 0-0	Re OR 1 1 3 0 3 4 1 1 0 0 0 0	DR 1 4 3 4 3 5 3 1 0 0 2	dis F 5 5 5 5 4 6 7 3 3 5 8 3 8 3 7 5 4 2 2 0 0 0	0uls F FD 3 2 5 1 5 2 6	TP 3 2 15 6 17 4 12 4 0 0 0 0	AS 0 1 2 0 2 0 3 0 0	TO 2 3 2 3 2 1 2 1 0 0	0 0 0 0 2 1 1	Blo BS 1 1 1 0 0 0 1 0 0 0 0 0 0 0 0 0 0 0 0	0 0 1 0 0 1 1 0 0 0 1 1 0 0 0 1 1 0 0 0 1 1 0 0 0 0 1 1 0	ONE 2 -5 -8 -12 -4 -2 -13 -14 -1	2 <sup>nd</sup>	FG% SPT% FT% SPT% FT% FG% SPT% FF% FF%	14-32 3-8 7-10 7-21 0-6 11-20 21-63 3-13 18-30	43.89 37.59 709 33.39 0.09 559 39.69 23.19 60.09
NO. 23 30 3 5 10 55 2 0 21 11	Isaish Jackson Olivier Sarr Brandon Bost Terrence Clar Davion Mrtz Lance Ware Devin Askew Jacob Toppin Cam'Ron Flet Dontale Allen	on Jr. Coke C	Min 15:20 18:27 34:46 25:22 36:19 20:55 25:43 19:21 02:38 01:09	FG M-A 1-2 0-0 5-14 3-11 6-11 2-3 3-6 1-6 0-0 0-0	0-0 0-0 0-3 0-3 0-3 3-6 0-0 0-1 0-0 0-0	FT M-A 1-2 2-4 5-8 0-1 2-5 0-0 6-8 2-2 0-0	Re OR 1 1 3 0 3 4 1 1 0 0 0 0	DR 1 4 3 4 3 5 3 1 0 0 2	dis F 5 5 5 5 4 6 7 3 3 5 8 3 8 3 7 5 4 2 2 0 0 0	ouls F FD i 3 i 2 i 5 i 1 i 5 i 2 i 6 i 1 0	TP 3 2 15 6 17 4 12 4 0 0 0 0	AS 0 1 2 0 2 0 3 0 0 0 0	TO 2 3 2 1 2 1 0 0 0 0	ST 0 0 0 0 0 2 1 1 1 0 5	Bio BS 1 1 1 0 0 0 1 0 0 0 0 0 0 0 0 0 0 0 0	BA 0 0 0 1 1 0 0 0 1 1 0 0 0 0 1 1 0 0 0 0 0 1 1 0	2 -5 -8 -12 -4 -2 -13 -14 -1 -3	2 <sup>nd</sup>	FG% SPT% FT% SPT% FT% FG% SPT% FF% FF%	14-32 3-8 7-10 7-21 0-6 11-20 21-63 3-13 18-30	43.89 37.59 709 33.39 0.09 559 39.69 23.19 60.09
NO. 23 30 3 5 10 55 2 0 21 11 Tear	ucky -63  Name Isaiah Jackson Ölivier Sarr Brandon Boeb Terrence Clar Davion Mntz Lance Ware Devin Askow Jacob Toppin Cam Ron Flet Dontaie Allen m	on Jr. Coke C	Min 15:20 18:27 34:46 25:22 36:19 20:55 25:43 19:21 02:38 01:09	FG M-A 1-2 0-0 5-14 3-11 6-11 2-3 3-6 1-6 0-0 0-0	MA 0-0 0-0 0-3 3-6 0-0 0-0 0-0 0-0 0-0 0-0 0-0 0-0 0-0 0	FT M-A 1-2 2-4 5-8 0-1 2-5 0-0 6-8 2-2 0-0 0-0	Rec OR 1 1 3 0 3 4 1 1 0 0 0 14	boun 0R 1 4 3 4 3 5 3 3 1 0 0 2 28 -	dis F 5 5 5 5 4 6 7 3 3 5 8 3 8 3 7 5 4 2 2 0 0 0	ouls F FD i 3 i 2 i 5 i 1 i 5 i 2 i 6 i 1 0 0	TP 3 2 15 6 17 4 12 4 0 0 63	AS 0 1 2 0 2 0 3 0 0 0 0 8 T	2 3 2 3 2 1 2 1 0 0 16	ST 0 0 0 0 0 2 1 1 1 0 5 5 mical	Blo B8 1 1 1 0 0 0 1 0 0 4	0 0 0 1 1 0 0 0 0 1 1 1 0 0 0 0 0 1 1 1 0	0NE 2 -5 -8 -12 -4 -2 -13 -14 -1 -3 ONE	2 <sup>nd</sup>	FG% SPT% FT% SPT% FT% FG% SPT% FF% FF%	14-32 3-8 7-10 7-21 0-6 11-20 21-63 3-13 18-30	43.89 37.59 709 33.39 0.09 559 39.69 23.19 60.09
NO. 23 30 3 5 10 55 2 0 21 11 Tear	Isaish Jackson Olivier Sarr Brandon Bost Terrence Clar Davion Mrtz Lance Ware Devin Askew Jacob Toppin Cam'Ron Flet Dontale Allen	on Jr. Coke C	Min 15:20 18:27 34:46 25:22 36:19 20:55 25:43 19:21 02:38 01:09	FG M-A 1-2 0-0 5-14 3-11 6-11 2-3 3-6 1-6 0-0 0-0	MAA 0-0 0-0 0-3 0-3 0-3 0-0 0-1 0-0 0-0 0-0 0-0	FT M-A 1-2 2-4 5-8 0-1 2-5 0-0 6-8 2-2 0-0 0-0	Re OR 1 1 3 0 3 4 1 1 0 0 0 14 14	boun 0R 1 4 3 4 3 5 3 3 1 0 0 2 28 -	dis F 55 5 44 5 77 3 33 5 48 3 77 5 44 2 22 0 00 2 22 3	ouls F FD i 3 i 2 i 5 i 1 i 5 i 2 i 6 i 1 0 0	TP 3 2 15 6 17 4 12 4 0 0 0 0	AS 0 1 2 0 2 0 3 0 0 0 0 8 T	TO 2 3 2 3 2 1 0 0 0 16 echr	ST 0 0 0 0 0 2 1 1 1 0 5 5 mical	Blo BS 1 1 1 0 0 0 1 0 0 0 0 1 Scot I	BA 0 0 0 1 1 0 0 0 1 1 1 0 0 0 0 1 1 1 0 0 0 0 0 1 1 1 0	0NE 2 -5 -8 -12 -4 -2 -13 -14 -1 -3 ONE	2 <sup>nd</sup>	FG% SPT% FT% SPT% FT% FG% SPT% FF% FF%	14-32 3-8 7-10 7-21 0-6 11-20 21-63 3-13 18-30	43.89 37.59 709 33.39 0.09 559 39.69 23.19 60.09
NO. 23 30 3 5 10 55 2 0 21 11 Team	sis bucky •63  Name Isaiah Jackson Olivier Sarr Berandon Boskon Terrence Clar Davion Mintz Lance Ware Devin Asksw Jacob Toppin Cam'Ron Flet Dordale Allen mils gest lead	on Jr. Coke C	Min 15:20 18:27 34:46 25:22 36:19 20:55 25:43 19:21 02:38 01:09	FG M-A 1-2 0-0 5-14 3-11 6-11 2-3 3-6 1-6 0-0 0-0 21-53	MAA 0-0 0-0 0-3 0-3 0-3 0-0 0-1 0-0 0-0 0-0 0-0	FT M.A 1-2 2-4 5-8 0-1 2-5 0-0 6-8 2-2 0-0 0-0	Re OR 1 1 3 0 3 4 1 1 0 0 0 14 14	boun 0R 1 4 3 4 4 3 5 5 3 3 1 0 0 0 2 28 -	dis F 5 5 5 4 6 7 3 3 6 8 3 7 5 4 2 2 0 0 0 0 0 0 0 0 0 0 0 0 0 0 0 0 0 0	OULS F FD i 3 i 2 i 5 i 1 i 5 i 2 i 6 i 1 0 0	TP 3 2 15 6 17 4 12 4 0 0 63	AS 0 1 2 0 2 0 3 0 0 0 8 T odt	TO 2 3 2 3 2 1 1 0 0 0 16 echr	ST 0 0 0 0 0 2 1 1 1 0 5 mical	Blo BS 1 1 1 0 0 0 0 0 0 0 0 0 0 0 0 0 0 0 0	BA 0 0 0 1 1 0 0 0 1 1 0 0 0 0 1 1 0	0NE 2 -5 -8 -12 -4 -2 -13 -14 -1 -3 ONE	2 <sup>nd</sup>	FG% SPT% FT% SPT% FT% FG% SPT% FF% FF%	14-32 3-8 7-10 7-21 0-6 11-20 21-63 3-13 18-30	43.89 37.59 709 33.39 0.09 559 39.69 23.19 60.09
NO. 23 30 3 5 10 55 2 0 21 11 Tear Tota	sis bucky •63  Name Isaiah Jackson Olivier Sarr Berandon Boskon Terrence Clar Davion Mintz Lance Ware Devin Asksw Jacob Toppin Cam'Ron Flet Dordale Allen mils gest lead	on Jr. C ke C C C C C C C C C C C C C C C C C	Min 15:20 18:27 34:46 25:22 36:19 20:55 25:43 19:21 02:38 01:09	FG M-A 1-2 0-0 5-14 3-11 6-11 2-3 3-6 1-6 0-0 0-0 21-53	M-A 0-0 0-0 0-3 0-3 3-6 0-0 0-1 0-0 0-0 0-0 0-0	FT M.A 1-2 2-4 5-8 0-1 2-5 0-0 6-8 2-2 0-0 0-0	Re OR 1 1 3 0 3 4 1 1 0 0 0 14 14	bound 4 3 4 3 5 3 3 1 1 0 0 2 28 -	ds F F 5 5 5 4 6 7 3 3 6 4 2 4 2 2 0 0 -	OULS F RD i 3 i 2 i 5 i 1 i 5 i 2 i 6 i 1 0 0	TP 3 2 15 6 17 4 12 4 0 0 63	AS 0 1 2 0 2 0 3 0 0 0 8 T odt	TO 2 3 2 3 2 1 0 0 0 16 echr	ST 0 0 0 0 0 2 1 1 1 0 5 5 mical	Blo BS 1 1 1 0 0 0 0 0 0 0 0 0 0 0 0 0 0 0 0	BA 0 0 0 1 1 0 0 0 1 1 1 0 0 0 0 1 1 1 0 0 0 0 0 1 1 1 0	0NE 2 -5 -8 -12 -4 -2 -13 -14 -1 -3 ONE	2 <sup>nd</sup>	FG% SPT% FT% SPT% FT% FG% SPT% FF% FF%	14-32 3-8 7-10 7-21 0-6 11-20 21-63 3-13 18-30	eriod 43.89 37.59 709 33.39 0.09 559 39.69 23.19 60.09 ounds: 6,
NO. 23 30 3 5 10 55 2 0 21 11 Teal Total Bigg	ucky -63  Name Isaiah Jackson Olivier Sarr Brandon Bose Terrence Clar Davion Mntz Lance Ware Dovin Askon Jacob Toppin Cam'Ron Fet Dorotale Allen m gest lead at Scoring Run	on Jr. Coke Cocher  Cher  UNC 12 (2 <sup>nd</sup> 0:27) 9 (1 <sup>81</sup> 10:50)	Min 15:20 18:27 34:46 25:22 36:19 20:55 25:43 19:21 02:38 01:09 KE 11 (1 <sup>st</sup> 7 (1 <sup>st</sup> 1	FG M-A 1-2 0-0 5-14 3-11 6-11 2-3 3-6 1-6 0-0 0-0 21-53	M-A 0-0 0-0 0-3 3-6 0-0 0-1 0-0 0-0 0-0 Tur Pain Sec	FT M-A 1-2 2-4 5-8 0-1 2-5 0-0 0-0 18-30 mts from movers wit	Re OR 1 1 3 0 3 4 1 1 0 0 0 14 14 mm	bound 4 3 4 3 5 3 3 1 1 0 0 2 28 -	ds F F 5 5 5 4 6 7 3 3 6 4 2 4 2 2 0 0 -	OULS F RD i 3 i 2 i 5 i 1 i 5 i 2 i 6 i 1 0 0	TP 3 2 15 6 17 4 12 4 0 0 63	AS 0 1 2 0 2 0 3 0 0 0 0 0 8 T iod t	TO 2 3 2 3 2 1 1 0 0 0 16 echr	ST 0 0 0 0 0 2 1 1 1 0 5 mical	Fou	BA 0 0 0 1 1 0 0 0 1 1 0 0 0 0 1 1 0	0NE 2 -5 -8 -12 -4 -2 -13 -14 -1 -3 ONE	2 <sup>nd</sup>	FG% SPT% FT% SPT% FT% FG% SPT% FF% FF%	14-32 3-8 7-10 7-21 0-6 11-20 21-63 3-13 18-30	43.89 37.59 709 33.39 0.09 559 39.69 23.19 60.09

# GAME SEVEN RV/RV LOUISVILLE 62, KENTUCKY 59

NC	aa						Ke	1 Basks ntucl 20 KFC 2020-2	ky at	t Lo	ouis der, Lo	ville	•				Officia	ala: Fo	n Groover.	Gi	Attend	ration: 2:1 ance: 3,20
Centu	cky - 59		Re	cord: 1-	6																	
				FG	3P	FT		boun		Fot		ΤP	AS	то	ST		cks	+/-			By Po	
	Name		Min	M-A	M-A	M-A		DR 1			FD					BS	BA		1st FG9		11-30	36.7%
23	Isaiah Jackson			2-6	0-0	3-4	4	3	7	5	3	7	0	3	2	3	0	٠	3PT FT9		3-10 2-6	30.0%
30	Olivier Sarr Devin Askew	F	21:21	0-4 3-9	0-0 1-5	1-2	0	1	1 3	3	2	7	0	2	0	1	0	-5				
3	Brandon Bosto		29:28	3-9	0-3	5-5	5	2		1		11	1	2	1	0	0	-4	2 <sup>nd</sup> FG <sup>q</sup>		9-28	32.1%
	Davion Mintz	anur. G		6-12	4-6	3-5	2	5	7	4		19	2	2	2	0	1	-1	3PT		2-7	28.6%
	Jacob Toppin	G	24:20	5-7	0-0	0-1	1	5				10	0	0	0	0	0		FT9		12-16	75%
0	Terrence Clark		15:55	0-4	0-0	0-0	0	0		0	0	0	0	1	0	0	0	4	GM FG9		5.17	34.5%
	Lance Ware	ve.	13:15	1-5	0-0	2-5	3	1	4	1	3	4	0	0	0		1	-2	SP1		5-17 14-22	63.6%
Tear			13:15	1-5	0-0	2-0	3	4	5	_	3	0	٥	0	٥			-2				63.6% unds: 3.0
				00.50	Ic 42	14-22	10			15	47	59		11	-	5	2		De	ed be	II Hebs	unds: 3, 0
Tota	15			20.08	5-17	14-22	16	24	40	15	17	99	6		/			-3				
ouis	ville - 62		Re	cord: 6-	1								Te	chn	ical	Foul	ls::N	ONE				
				FG	3P	FT		boun		For		TP	AS		ST	Blo	icks	one			Ву Ро	
NO.	Name		Min	FG M-A	3P M-A	M-A	OR	DR 1	тот	PF	FD	•••	AS	то	ST	Blo	icks BA	+/-	1 <sup>st</sup> FG	6 1	11-26	42.3%
<b>NO</b> .	Name Samuell William		Min 27:01	FG M-A 2-6	3P M-A 0-2	M-A 0-0	OR 1	DR 1	тот	3	FD O	4	AS 0	<b>TO</b>	ST 1	Blo BS	cks BA	+/- -3	1 <sup>st</sup> FG <sup>c</sup> 3PT	6 1 % 5	11-26 5-14	42.3% 35.7%
NO. 10 14	Name Samuell William Dre Davis	F	Min 27:01 30:47	FG M-A 2-6 2-9	3P M-A 0-2 0-5	M-A 0-0 1-2	OR 1	DR 1	тот 6 3	3 2	0 1	4 5	<b>AS</b> 0 2	TO 1 2	ST 1 2	Blo BS 0 0	cks BA 2	+/- -3 0	1 <sup>st</sup> FG <sup>9</sup> 3PT FT <sup>9</sup>	6 1 % 5	11-26 5-14 1-2	42.3% 35.7% 50%
NO. 10 14 24	Name Samuell William Dre Davis Jae'Lyn Wither	rs F	Min 27:01 30:47 29:24	FG M-A 2-6 2-9 3-3	3P M-A 0-2 0-5 0-0	M-A 0-0 1-2 2-2	0R 1 1	DR 1	6 3 9	3 2 4	0 1 3	4 5 8	AS 0 2 1	TO 1 2	ST 1 2 0	Blo BS 0 0	ecks BA 2 1	+/- -3 0 11	1 <sup>st</sup> FG <sup>q</sup> 3P1 FT <sup>q</sup> 2 <sup>nd</sup> FG <sup>q</sup>	6 1 % 5 6	11-26 5-14 1-2 11-26	42.3% 35.7% 50% 42.3%
NO. 10 14 24 1	Name Samuell Willian Dre Davis Jae'Lyn Wither Carlik Jones	rs F	Min 27:01 30:47 29:24 38:10	FG M-A 2-6 2-9 3-3 7-16	3P M-A 0-2 0-5 0-0 1-3	MA 0-0 1-2 2-2 5-6	0R 1 1 2 0	5 2 7 5	6 3 9 5	3 2 4 2	0 1 3 5	4 5 8 20	0 2 1 2	TO 1 2 1 3	ST 1 2 0 0	81c 85 0 0 0	2 1 0	+/- -3 0 11 5	1 <sup>st</sup> FG <sup>9</sup> 3PT FT <sup>9</sup> 2 <sup>nd</sup> FG <sup>9</sup> 3PT	6 1 % 5 6 6 1	11-26 5-14 1-2 11-26 1-6	42.3% 35.7% 50% 42.3% 16.7%
NO. 10 14 24 1	Name Samuell William Dre Davis Jae'Lyn Wither Carlik Jones David Johnson	rs F	Min 27:01 30:47 29:24 38:10	FG M-A 2-6 2-9 3-3	3P M-A 0-2 0-5 0-0 1-3 3-4	M-A 0-0 1-2 2-2	0R 1 1	DR 1	6 3 9 5 7	3 2 4 2	0 1 3 5	4 5 8 20	AS 0 2 1	TO 1 2 1 3 4	ST 1 2 0 0 1	0 0 0 0 0	ecks BA 2 1	-4- -3 0 11 5	1 <sup>st</sup> FG <sup>9</sup> 3PT FT <sup>9</sup> 2 <sup>nd</sup> FG <sup>9</sup> 3PT FT <sup>9</sup>	6 1 % 5 6 6 1 % 1	11-26 5-14 1-2 11-26 1-6 11-13	42.3% 35.7% 50% 42.3% 16.7% 84.6%
NO. 10 14 24 1 13 12	Name Samuell Willian Dre Davis Jae'Lyn Wither Carlik Jones David Johnson JJ Traynor	rs F G	Min 27:01 30:47 29:24 38:10 40:00	FG M-A 2-6 2-9 3-3 7-16 5-10	3P M-A 0-2 0-5 0-0 1-3	M-A 0-0 1-2 2-2 5-6 4-5	OR 1 1 2 0 1	5 2 7 5 6	6 3 9 5 7	3 2 4 2	0 1 3 5	4 5 8 20 17 0	0 2 1 2 4	TO 1 2 1 3	1 2 0 0 1 0	81c 85 0 0 0	2 1 0 1	-/- -3 0 11 5 3 -8	1 <sup>st</sup> FG <sup>9</sup> 3PT FT <sup>9</sup> 2 <sup>nd</sup> FG <sup>9</sup> 3PT	6 1 6 1 6 1 6 1	11-26 5-14 1-2 11-26 1-6	42.3% 35.7% 50% 42.3% 16.7% 84.6% 42.3%
NO. 10 14 24 1 13 12 20	Name Samuell William Dre Davis Jae'Lyn Wither Carlik Jones David Johnson	rs F G n G	Min 27:01 30:47 29:24 38:10 40:00 10:36	FG M-A 2-6 2-9 3-3 7-16 5-10 0-0	3P M-A 0-2 0-5 0-0 1-3 3-4 0-0	M-A 0-0 1-2 2-2 5-6 4-5 0-0	0R 1 1 2 0 1	5 2 7 5 6 0	101 6 3 9 5 7	3 2 4 2 1 3	0 1 3 5 0	4 5 8 20	0 2 1 2 4	1 2 1 3 4	ST 1 2 0 0 1	Blc 88 0 0 0 0 0	2 1 0 1 0	-4- -3 0 11 5	1st FG9 3PT FT9 2nd FG9 3PT FT9 GM FG9	6 1 % 5 6 1 % 6 1	11-26 5-14 1-2 11-26 1-6 11-13	42.3% 35.7% 50% 42.3% 16.7% 84.6%
NO. 10 14 24 1 13 12 20	Name Samuell Willian Dre Davis Jae'Lyn Wither Carlik Jones David Johnsor JJ Traynor Josh Nickelbe Quinn Slazinsk	rs F G n G	Min 27:01 30:47 29:24 38:10 40:00 10:36 08:52	FG M-A 2-6 2-9 3-3 7-16 5-10 0-0 1-4	3P M-A 0-2 0-5 0-0 1-3 3-4 0-0 1-4	M-A 0-0 1-2 2-2 5-6 4-5 0-0 0-0	OR 1 1 2 0 1 1 1 0	5 2 7 5 6 0 0	6 3 9 5 7	3 2 4 2 1 3	0 1 3 5 0 0	4 5 8 20 17 0 3	0 2 1 2 4 0 0	TO 1 2 1 3 4 1	ST 1 2 0 0 1 0 0 0	Blc 85 0 0 0 0 0 2	2 1 0 1 0 0	+/- -3 0 11 5 3 -8 -3	1 <sup>st</sup> FG <sup>9</sup> 3P1 FT <sup>9</sup> 2nd FG <sup>9</sup> 3P1 FT <sup>9</sup> GM FG <sup>9</sup> 3P1 FT <sup>9</sup>	6 1 % 5 6 1 6 1 6 2 % 6	11-26 5-14 1-2 11-26 11-6 11-13 22-52 6-20 12-15	42.3% 35.7% 50% 42.3% 16.7% 84.6% 42.3% 30.0%
NO. 10 14 24 1 13 12 20 11	Name Samuell William Dre Davis Jae'Lyn Wither Carlik Jones David Johnsor JJ Traynor Josh Nickelbe Quinn Slazinsk	rs F G n G	Min 27:01 30:47 29:24 38:10 40:00 10:36 08:52	FG M-A 2-6 2-9 3-3 7-16 5-10 0-0 1-4	3P M-A 0-2 0-5 0-0 1-3 3-4 0-0 1-4 1-2	M-A 0-0 1-2 2-2 5-6 4-5 0-0 0-0	OR 1 1 2 0 1 1 0 1	5 2 7 5 6 0 0 2 0	6 3 9 5 7 1 0 3	3 2 4 2 1 3 1	0 1 3 5 0 0 1	4 5 8 20 17 0 3 5	0 2 1 2 4 0 0	1 2 1 3 4 1 0 0	ST 1 2 0 0 1 0 0 0	Blc 85 0 0 0 0 0 2	2 1 0 1 0 0	+/- -3 0 11 5 3 -8 -3	1 <sup>st</sup> FG <sup>9</sup> 3P1 FT <sup>9</sup> 2nd FG <sup>9</sup> 3P1 FT <sup>9</sup> GM FG <sup>9</sup> 3P1 FT <sup>9</sup>	6 1 % 5 6 1 6 1 6 2 % 6	11-26 5-14 1-2 11-26 11-6 11-13 22-52 6-20 12-15	42.3% 35.7% 50% 42.3% 16.7% 84.6% 42.3% 30.0% 80.0%
NO. 10 14 24 1 13 12 20 11 Tear	Name Samuell William Dre Davis Jae'Lyn Wither Carlik Jones David Johnsor JJ Traynor Josh Nickelbe Quinn Slazinsk	rs F G n G	Min 27:01 30:47 29:24 38:10 40:00 10:36 08:52	FG M-A 2-6 2-9 3-3 7-16 5-10 0-0 1-4 2-4	3P M-A 0-2 0-5 0-0 1-3 3-4 0-0 1-4 1-2	M-A 0-0 1-2 2-2 5-6 4-5 0-0 0-0	OR 1 1 2 0 1 1 0 1 1 1	5 2 7 5 6 0 0 2 0	6 3 9 5 7 1 0 3	3 2 4 2 1 3 1	0 1 3 5 0 0 1	4 5 8 20 17 0 3 5	0 2 1 2 4 0 0 0 0	TO 1 2 1 3 4 1 0 0 1 1 13	ST 1 2 0 0 1 0 0 1 1 5	Blc 85 0 0 0 0 0 2 0	2 1 0 1 0 0 1	+/- -3 0 11 5 3 -8 -3 10	1 <sup>st</sup> FG <sup>9</sup> 3P1 FT <sup>9</sup> 2nd FG <sup>9</sup> 3P1 FT <sup>9</sup> GM FG <sup>9</sup> 3P1 FT <sup>9</sup>	6 1 % 5 6 1 6 1 6 2 % 6	11-26 5-14 1-2 11-26 11-6 11-13 22-52 6-20 12-15	42.3% 35.7% 50% 42.3% 16.7% 84.6% 42.3% 30.0% 80.0%
NO. 10 14 24 1 13 12 20 11 Tear	Name Samuell William Dre Davis Jae'Lyn Wither Carlik Jones David Johnsor JJ Traynor Josh Nickelbe Quinn Slazinsk	rs F G n G	Min 27:01 30:47 29:24 38:10 40:00 10:36 08:52	FG M-A 2-6 2-9 3-3 7-16 5-10 0-0 1-4 2-4 22-52	3P M-A 0-2 0-5 0-0 1-3 3-4 0-0 1-4 1-2	M-A 0-0 1-2 2-2 5-6 4-5 0-0 0-0	OR 1 1 2 0 1 1 0 1 1 1 8	5 2 7 5 6 0 0 2 0 27	6 3 9 5 7 1 0 3 1	3 2 4 2 1 3 1 1	0 1 3 5 0 0 1	4 5 8 20 17 0 3 5 0	AS 0 2 1 2 4 0 0 0 0 9 Te	1 2 1 3 4 1 0 0 1 13 schn	ST 1 2 0 0 1 0 0 1 5 ical	8ic 8s 0 0 0 0 0 0 2 0 0 0 0 0 0 0 0 0 0 0 0	2 1 0 1 0 0 1 5	+/- -3 0 11 5 3 -8 -3 10	1 <sup>st</sup> FG <sup>9</sup> 3P1 FT <sup>9</sup> 2nd FG <sup>9</sup> 3P1 FT <sup>9</sup> GM FG <sup>9</sup> 3P1 FT <sup>9</sup>	6 1 % 5 6 1 6 1 6 2 % 6	11-26 5-14 1-2 11-26 11-6 11-13 22-52 6-20 12-15	42.3% 35.7% 50% 42.3% 16.7% 84.6% 42.3% 30.0% 80.0%
NO. 10 14 24 1 13 12 20 11 Tear	Name Samuell William Dre Davis Jae'Lyn Wither Carlik Jones David Johnson David Johnson Johnson Jornan Josh Nickelbe Quinn Slazinsk Is	Frs F G n G	Min 27:01 30:47 29:24 38:10 40:00 10:36 08:52 15:10	FG M-A 2-6 2-9 3-3 7-16 5-10 0-0 1-4 2-4	3P M-A 0-2 0-5 0-0 1-3 3-4 0-0 1-4 1-2 6-20	M-A 0-0 1-2 2-2 5-6 4-5 0-0 0-0 12-15	OR 1 1 2 0 1 1 0 1 1 1 8	5 2 7 5 6 0 0 2 0 27	101 6 3 9 5 7 1 0 3 1 35	3 2 4 2 1 3 1 1	0 1 3 5 0 0 1	4 5 8 20 17 0 3 5 0	0 2 1 2 4 0 0 0 9 Te	1 2 1 3 4 1 0 0 1 1 13 sechn	ST 1 2 0 0 1 0 0 1 5 ical	8ic 8s 0 0 0 0 0 0 2 0 0 0 0 0 0 0 0 0 0 0 0	2 1 0 1 0 0 1 5	+/- -3 0 11 5 3 -8 -3 10	1 <sup>st</sup> FG <sup>9</sup> 3P1 FT <sup>9</sup> 2nd FG <sup>9</sup> 3P1 FT <sup>9</sup> GM FG <sup>9</sup> 3P1 FT <sup>9</sup>	6 1 % 5 6 1 6 1 6 2 % 6	11-26 5-14 1-2 11-26 11-6 11-13 22-52 6-20 12-15	42.3% 35.7% 50% 42.3% 16.7% 84.6% 42.3% 30.0% 80.0%
NO. 10 14 1 13 12 20 11 Tear Tota	Name Samuell William Dre Davis Jae'Lyn Wither Carlik Jone David Johnsor JJ Traynor JJ Traynor Josh Nickelbe Quinn Slazinsk n ls	F F G G F G F G F G F G F G F G F G F G	Min 27:01 30:47 29:24 38:10 10:36 08:52 15:10 LOU	FG M-A 2-6 2-9 3-3 7-16 5-10 0-0 1-4 2-4 22-52	3P M-A 0-2 0-5 0-0 1-3 3-4 0-0 1-4 1-2	M-A 0-0 1-2 2-2 5-6 4-5 0-0 0-0 12-15	OR 1 1 2 0 1 1 0 1 1 1 8	5 2 7 5 6 0 0 2 0 27	6 3 9 5 7 1 0 3 1	3 2 4 2 1 3 1 1	0 1 3 5 5 0 0 1 1 15	4 5 8 20 17 0 3 5 0 62	0 2 1 2 4 0 0 0 0 Te	1 2 1 3 4 1 0 0 1 13 echn	ST 1 2 0 0 1 0 0 1 5 ical	81c 85 0 0 0 0 0 0 0 2 0 0 0 0 0 0 0 0 0 0 0	2 1 0 1 0 0 1 5	+/- -3 0 11 5 3 -8 -3 10	1 <sup>st</sup> FG <sup>9</sup> 3P1 FT <sup>9</sup> 2nd FG <sup>9</sup> 3P1 FT <sup>9</sup> GM FG <sup>9</sup> 3P1 FT <sup>9</sup>	6 1 % 5 6 1 6 1 6 2 % 6	11-26 5-14 1-2 11-26 11-6 11-13 22-52 6-20 12-15	42.3% 35.7% 50% 42.3% 16.7% 84.6% 42.3% 30.0% 80.0%
NO. 10 14 24 1 13 12 20 11 Tear Tota	Name Samuell William Dre Davis Jae'Lyn Wither Carlik Jone David Johnsor JJ Traynor JJ Traynor Josh Nickelbe Quinn Slazinsk n ls	Frs F G G my ki	Min 27:01 30:47 29:24 38:10 40:00 10:36 08:52 15:10 LOU 7 (2 <sup>nd</sup> 8	FG M-A 2-6 2-9 3-3 7-16 5-10 0-0 1-4 2-4 22-52 22-52	3P M-A 0-2 0-5 0-0 1-3 3-4 0-0 1-4 1-2 6-20 Points	M-A 0-0 1-2 2-2 5-6 4-5 0-0 0-0 12-15	OR 1 1 2 0 1 1 1 0 1 1 1 8	5 2 7 5 6 0 0 2 0 27 UKY 10	6 3 9 5 7 1 0 3 1 35 LOU	3 2 4 2 1 3 1 1	0 1 3 5 0 0 1	4 5 8 20 17 0 3 5 0 62	0 2 1 2 4 0 0 0 9 Te	1 2 1 3 4 1 0 0 1 1 13 sechn	ST 1 2 0 0 1 0 0 1 5 ical	8ic 8s 0 0 0 0 0 0 2 0 0 0 0 0 0 0 0 0 0 0 0	2 1 0 1 0 0 1 5	+/- -3 0 11 5 3 -8 -3 10	1 <sup>st</sup> FG <sup>9</sup> 3P1 FT <sup>9</sup> 2nd FG <sup>9</sup> 3P1 FT <sup>9</sup> GM FG <sup>9</sup> 3P1 FT <sup>9</sup>	6 1 % 5 6 1 6 1 6 2 % 6	11-26 5-14 1-2 11-26 11-6 11-13 22-52 6-20 12-15	42.3% 35.7% 50% 42.3% 16.7% 84.6% 42.3% 30.0% 80.0%
NO. 10 14 24 1 13 12 20 11 Tear Tota	Name Samuell William Dre Davis Jae'Lyn Wither Carlik Jones David Johnsor JJ Traynor Josh Nickelbe Oulen Slazinsken Is Jest lead Scoring Run	F F G G F G F G G F G G F G G F G G F G G F G G G F G	Min 27:01 30:47 29:24 38:10 40:00 10:36 08:52 15:10 LOU 7 (2 <sup>nd</sup> 8	FG M-A 2-6 2-9 3-3 7-16 5-10 0-0 1-4 2-4 22-52	3P M-A 0-2 0-5 0-0 1-3 3-4 0-0 1-4 1-2 6-20 Points	MA 0-0 1-2 2-2 5-6 4-5 0-0 0-0 12-15 from vers	OR 1 1 2 0 1 1 1 0 1 1 1 8	5 2 7 5 6 0 0 2 2 0 27 UKY 10 24	707 6 3 9 5 7 1 0 3 1 35 LOU 12	3 2 4 2 1 3 1 1	0 1 3 5 5 0 0 1 1 15	4 5 8 20 17 0 3 5 0 62	0 2 1 2 4 0 0 0 0 Te	1 2 1 3 4 1 0 0 1 13 echn	ST 1 2 0 0 1 0 0 1 5 ical 5 dd	81c 85 0 0 0 0 0 0 0 2 0 0 0 0 0 0 0 0 0 0 0	2 1 0 1 0 0 1 5	+/- -3 0 11 5 3 -8 -3 10	1 <sup>st</sup> FG <sup>9</sup> 3P1 FT <sup>9</sup> 2nd FG <sup>9</sup> 3P1 FT <sup>9</sup> GM FG <sup>9</sup> 3P1 FT <sup>9</sup>	6 1 % 5 6 1 6 1 6 2 % 6	11-26 5-14 1-2 11-26 11-6 11-13 22-52 6-20 12-15	42.3% 35.7% 50% 42.3% 16.7% 84.6% 42.3% 30.0% 80.0%

# GAME EIGHT KENTUCKY 73, MISSISSIPPI STATE 73 (20T)

Official Basketball Box Score - Final Kentucky at Mississippi State

NCAA					01/	02/21		phrey i I-21 Me			Starkv stall	le, MS								
Centucky - 78			ord: 24												•	fficia	a: Ter	rry Oglesby, Byn	on Jarrett,	Owen 5
Centucky - 76		ne	FG.	3P	FT	De.	bou	nde	Eo	ule					Blo	-Ve		Chooti	na By P	orlod
NO. Name		Min	M.A	M.A	M.A		DR		DF.	FD		AS	то	ST	BR	RA	+/-	1 <sup>st</sup> FG%	12-30	40.
23 Isaiah Jacksi	on F		1-4	0-0	0-1	1	1	2	2	2	2	1	1	3	4	1	0	3PT%	4.8	50
30 Olivier Sarr	F	37:03	6-16	2.2	0-0	6	6	12	2	0	14	1	3	1	2	1	9	FT%	2.6	33.
2 Devin Askew	G	43:06	5-10	1-3	0-0	2	2	4	2	1	11	7	3	2	0	2	5	and FG%	13-36	36.
3 Brandon Bos	ton Jr. G		4-13	0-1	3-5	0	2	2	2	5	11	1	1	2	1	0	-7	3PT%	4-10	40.
10 Davion Mintz	G	41:46	3-10	1-4	0-2	0	4	4	1	3	7	4	5	1	1	2	8	FT%	1-2	5
55 Lance Ware		35:16	2-4	0-0	0-0	5	8	13	2	3	4	4	3	1	1	1	4	OT FO%	7.11	63
0 Jacob Toppin		11:05	3-7	0-0	0-0	2	2	4	1	0	6	0	0	0	0	0	-3	3PT%	3-3	100.
11 Dontaie Allen		32:18	8-13	7-11	0-0	0	4	4	3	0	23	0	0	0	1	0	9	FT%	0.0	
Team		•		•	•	3	0	3			0		2					GM FG%	32-77	41.
Totals			32-77	11-21	3-8	19	29	48	17	14	78	18	18	10	10	7	5	3PT%	11-21	52
							7.		iaal.	Ea.	ile:C	anal.	anda	-04/		- 200	0.04	FT%	3-8	37.5
fississippi State - 7	,	Po.	ord: 6-	10.0			10	POIIII	icai	ruc	uis.C	Jacii	2 .	1.040	Juan	12	5.04	Dead	Ball Reb	ounds
manaarppi Olaw - r	-	1	FG	3P	FT	Re	bou	ınds	Fo	uls	L.,	AS			Blo	ks		Shooti	ng By P	eriod
NO. Name		Min	M-A	M-A	M-A	on	DR	TOT	PF	FD	TP	МО	то	51	85	BA	+/-	1st FG%	14-33	42.
NO. Name 24 Abdul Ado	F		M-A 2-3	M-A 0-0	M-A	on 1	DR 4	тот	3	FD 1	5	1	2	3	4	BA 1	4	1 <sup>st</sup> FG% 3PT%	14-33 2-8	
	F													-						25.
24 Abdul Ado	F	34:08	2-3	0-0	1-1	1	4	5 12 2	3 1	1	5 7 14	1 2 2	2	3	4	1 2 0	4 -14 -3	3PT%	2-8	25. 83.
24 Abdul Ado 35 Tolu Smith	n G	34:08 33:48 37:41	2-3 2-11	0-0 0-0	1-1	1	6	5 12 2 5	3	1	5 7 14 17	1 2	2	3	4	1 2	4	3PT% FT%	2-8 5-6	25. 83. 39.
24 Abdul Ado 35 Tolu Smith 0 Jalen Johnso 1 Iverson Molin 3 D.J. Stewart	F n G ar G	34:08 33:48 37:41 44:12 46:32	2-3 2-11 4-6 8-21 5-16	0-0 0-0 3-5 1-3 1-5	1-1 3-5 3-4 0-0 8-10	1 6 1 1 0	4 6 1 4 5	5 12 2 5 5	3 1 2	1 3 0 2 5	5 7 14 17	1 2 2 5 4	2 4 0 4 3	3 0 0 1	4 3 0 0	1 2 0 2	4 -14 -3 -2 -3	3PT% FT% 2nd FG%	2-8 5-6 9-23	25. 83. 39.
24 Abdul Ado 35 Tolu Smith 0 Jalen Johnso 1 Iverson Molin 3 D.J. Stewart 2 Javian Davis	n G ar G Jr. G	34:08 33:48 37:41 44:12 46:32 26:53	2-3 2-11 4-6 8-21 5-16 2-5	0-0 0-0 3-5 1-3 1-5 0-1	1-1 3-5 3-4 0-0 8-10 1-2	1 6 1 1 0 2	4 6 1 4 5 5	5 12 2 5	3 1 2	1 3 0 2	5 7 14 17 19 5	1 2 2 5 4 2	2 4 0 4 3 2	3 0 0 1 2	4 3 0	1 2 0 2	4 14 3 2 3 4	3PT% FT% 2nd FG% 3PT%	2-8 5-6 9-23 1-3	25. 83. 39. 33. 7
24 Abdul Ado 35 Tolu Smith 0 Jalen Johnso 1 Iverson Molin 3 D.J. Stewart 2 Javian Davis 4 Cameron Ma	n G ar G Jr. G	34:08 33:48 37:41 44:12 46:32	2-3 2-11 4-6 8-21 5-16	0-0 0-0 3-5 1-3 1-5	1-1 3-5 3-4 0-0 8-10	1 6 1 1 0 2 2	4 6 1 4 5	5 12 2 5 5 7 4	3 1 2	1 3 0 2 5	5 7 14 17 19 5 2	1 2 2 5 4 2	2 4 0 4 3 2 0	3 0 0 1	4 3 0 0	1 2 0 2	4 14 3 2 3 4 2	3PT% FT% 2nd FG% 3PT% FT%	2-8 5-6 9-23 1-3 7-10	25. 83. 39. 33. 7 23.
24 Abdul Ado 35 Tolu Smith 0 Jalen Johnso 1 Iverson Molin 3 D.J. Stewart 2 Javian Davis 4 Cameron Ma 5 Deivon Smith	n G ar G Jr. G	34:08 33:48 37:41 44:12 46:32 26:53 12:19 09:16	2-3 2-11 4-6 8-21 5-16 2-5 1-2 1-3	0-0 0-0 3-5 1-3 1-5 0-1 0-0 0-1	1-1 3-5 3-4 0-0 8-10 1-2 0-1 0-0	1 6 1 1 0 2 2	4 6 1 4 5 5 2 0	5 12 2 5 5 7 4 0	3 1 2 1	1 3 0 2 5 2 1	5 7 14 17 19 5 2	1 2 2 5 4 2 1	2 4 0 4 3 2	3 0 0 1 2 1 2	4 3 0 0 0 0 0	1 2 0 2 0 2	4 14 3 2 3 4	3PT% FT% 2nd FG% 3PT% FT% :OT FG%	2-8 5-6 9-23 1-3 7-10 3-13	42: 25: 83: 39: 33: 7: 23: 50: 57:
24 Abdul Ado 35 Tolu Smith 0 Jalen Johnso 1 Iverson Molin 3 D.J. Stewart 2 Javian Davis 4 Cameron Ma	n G ar G Jr. G	34:08 33:48 37:41 44:12 46:32 26:53 12:19	2-3 2-11 4-6 8-21 5-16 2-5 1-2	0-0 0-0 3-5 1-3 1-5 0-1	1-1 3-5 3-4 0-0 8-10 1-2 0-1	1 6 1 1 0 2 2 0 2	4 6 1 4 5 5 2 0	5 12 2 5 5 7 4 0 2	3 1 2 1 1	1 3 0 2 5 2	5 7 14 17 19 5 2 2	1 2 2 5 4 2	2 4 0 4 3 2 0 1	3 0 0 1 2 1 2	4 3 0 0 0 0	1 2 0 2 0 2	4 14 3 2 3 4 2	3PT% FT% 2nd FG% 3PT% FT% :OT FG% 3PT% FT% GM FG%	2-8 5-6 9-23 1-3 7-10 3-13 2-4 4-7 26-69	25.1 83.3 39.33.7 23.50.1 57.37.
24 Abdul Ado 35 Tolu Smith 0 Jalen Johnso 1 Iverson Molin 3 D.J. Stewart 2 Javian Davis 4 Cameron Ma 5 Deivon Smith	n G ar G Jr. G	34:08 33:48 37:41 44:12 46:32 26:53 12:19 09:16 05:11	2-3 2-11 4-6 8-21 5-16 2-5 1-2 1-3 1-2	0-0 0-0 3-5 1-3 1-5 0-1 0-0 0-1	1-1 3-5 3-4 0-0 8-10 1-2 0-1 0-0 0-0	1 6 1 1 0 2 2 0 2	4 6 1 4 5 5 2 0 0	5 12 2 5 5 7 4 0 2	3 1 2 1 1 1 1 1	1 3 0 2 5 2 1 1	5 7 14 17 19 5 2 2 2	1 2 2 5 4 2 1 0	2 4 0 4 3 2 0 1	3 0 0 1 2 1 2 1 0	4 3 0 0 0 0 0	1 2 0 2 0 2 1	4 -14 -3 -2 -3 -4 -2 -5 -4	3PT% FT% 2nd FG% 3PT% FT% :OT FG% 3PT% FT% GM FG% 3PT%	2.8 5.6 9.23 1.3 7.10 3.13 2.4 4.7 26.69 5.15	25.0 83.3 39.33.7 723.50.57.37.33.3
35 Tolu Smith 0 Jalen Johnso 1 Iverson Molin 3 D.J. Stewart 2 Javian Davis 4 Cameron Ma 5 Deivon Smith 32 Quinten Post	n G ar G Jr. G	34:08 33:48 37:41 44:12 46:32 26:53 12:19 09:16 05:11	2-3 2-11 4-6 8-21 5-16 2-5 1-2 1-3	0-0 0-0 3-5 1-3 1-5 0-1 0-0 0-1	1-1 3-5 3-4 0-0 8-10 1-2 0-1 0-0 0-0	1 6 1 1 0 2 2 0 2	4 6 1 4 5 5 2 0	5 12 2 5 5 7 4 0 2	3 1 2 1 1 1 1 1	1 3 0 2 5 2 1	5 7 14 17 19 5 2 2 2	1 2 2 5 4 2 1	2 4 0 4 3 2 0 1	3 0 0 1 2 1 2	4 3 0 0 0 0 0	1 2 0 2 0 2 1	4 14 3 2 3 4 2 5	3PT% FT% 2nd FG% 3PT% FT% :OT FG% 3PT% FT% GM FG%	2-8 5-6 9-23 1-3 7-10 3-13 2-4 4-7 26-69	25. 83. 39. 33. 7 23. 50. 57. 37. 33.
24 Abdul Ado 35 Tolu Smith 0 Jalen Johnso 1 Iverson Molin 3 D.J. Stewart 2 Javian Davis 4 Cameron Ma 5 Deivon Smith 32 Quinten Post Team	n G ar G Jr. G	34:08 33:48 37:41 44:12 46:32 26:53 12:19 09:16 05:11	2-3 2-11 4-6 8-21 5-16 2-5 1-2 1-3 1-2	0-0 0-0 3-5 1-3 1-5 0-1 0-0 0-1	1-1 3-5 3-4 0-0 8-10 1-2 0-1 0-0 0-0	1 6 1 1 0 2 2 0 2	4 6 1 4 5 5 2 0 0	5 12 2 5 5 7 4 0 2	3 1 2 1 1 1 1 1	1 3 0 2 5 2 1 1	5 7 14 17 19 5 2 2 2	1 2 2 5 4 2 1 0	2 4 0 4 3 2 0 0 1	3 0 0 1 2 1 2 1 0	4 3 0 0 0 0 0	1 2 0 2 0 2 1 1 1	4 -14 -3 -2 -3 -4 -2 -5 4	3PT% FT% 2nd FG% 3PT% FT% :OT FG% 3PT% FT% GM FG% 3PT% FT%	2.8 5.6 9.23 1.3 7.10 3.13 2.4 4.7 26.69 5.15	25. 83. 39. 33. 7 23. 50. 57. 37. 33. 69.
24 Abdul Ado 35 Tolu Smith 0 Jalen Johnso 1 Iverson Molin 3 D.J. Stewart. 2 Javian Davis 4 Cameron Mat 5 Deivon Smith 32 Quinten Post Tearn Totals	n G ar G Jr. G	34:08 33:48 37:41 44:12 46:32 26:53 12:19 09:16 05:11	2-3 2-11 4-6 8-21 5-16 2-5 1-2 1-3 1-2	0-0 0-0 3-5 1-3 1-5 0-1 0-0 0-1 0-0	1-1 3-5 3-4 0-0 8-10 1-2 0-1 0-0 0-0	1 6 1 1 0 2 2 0 2 2 1 7	4 6 1 4 5 5 2 0 0 2 29	5 12 2 5 5 7 4 0 2 4	3 1 2 1 1 1 1 1	1 3 0 2 5 2 1 1 0	5 7 14 17 19 5 2 2 2 2 0 73	1 2 2 5 4 2 1 0 0 Te	2 4 0 4 3 2 0 0 1 0	3 0 0 1 2 1 2 1 0	4 3 0 0 0 0 0 0 7	1 2 0 2 0 2 1 1 1 1 1 1 1 1 1 1 1 1 1 1	4 -14 -3 -2 -3 -4 -2 -5 4	3PT% FT% 2nd FG% 3PT% FT% :OT FG% 3PT% FT% GM FG% 3PT% FT%	2-8 5-6 9-23 1-3 7-10 3-13 2-4 4-7 26-69 5-15 16-23	25. 83. 39. 33. 7 23. 50. 57. 37. 33. 69.
24 Abdul Ado 35 Tolu Smith 0 Jalen Johnso 1 Iverson Molin 3 D.J. Stewart. 2 Javian Davis 4 Cameron Mat 5 Deivon Smith 32 Quinten Post Tearn Totals	n G aar G Jr. G	34:08 33:48 37:41 44:12 46:32 26:53 12:19 09:16 05:11	2-3 2-11 4-6 8-21 5-16 2-5 1-2 1-3 1-2	0-0 0-0 3-5 1-3 1-5 0-1 0-0 0-1 0-0	1-1 3-5 3-4 0-0 8-10 1-2 0-1 0-0 0-0	1 6 1 1 0 2 2 0 2 2 17	4 6 1 4 5 5 2 0 0 2 29	5 12 2 5 5 7 4 0 2 4	3 3 1 2 1 1 1 1 1 1 1 1 1 1	1 3 0 2 5 2 1 1 0	5 7 14 17 19 5 2 2 2 2 0 73	1 2 2 5 4 2 1 0 0 Te	2 4 0 4 3 2 0 0 1 0 16	3 0 0 1 2 1 2 1 0	4 3 0 0 0 0 0 0 0 7	1 2 0 2 0 2 1 1 1 1 10 s::N	4 -14 -3 -2 -3 -4 -2 -5 4	3PT% FT% 2nd FG% 3PT% FT% :OT FG% 3PT% FT% GM FG% 3PT% FT%	2-8 5-6 9-23 1-3 7-10 3-13 2-4 4-7 26-69 5-15 16-23	25.0 83.3 39.33.7 23.50.57.37.33.69.0
24 Abdul Ado 35 Tolu Smith O Jalen Johnso 1 Iverson Molin 3 D.J. Stewart 2 Javian Davis 4 Cameron Mat 5 Deivon Smith 32 Quinten Post Team Totals	n G ar G Jr. G tthews	34:08 33:48 37:41 44:12 46:32 26:53 12:19 09:16 05:11	2-3 2-11 4-6 8-21 5-16 2-5 1-2 1-3 1-2 26-69	0-0 0-0 3-5 1-3 1-5 0-1 0-0 0-1 0-0	1-1 3-5 3-4 0-0 8-10 1-2 0-1 0-0 0-0 16-23	1 6 1 1 0 2 2 0 2 2 17	4 6 1 4 5 5 2 0 0 2 29	5 12 2 5 5 7 4 0 2 4	3 3 1 2 1 1 1 1 1 1 1 1 1 1 1 1 1 1 1 1	1 3 0 2 5 2 1 1 0	5 7 14 17 19 5 2 2 2 2 0 0 73	1 2 2 5 4 2 1 0 0 0 17 Te	2 4 0 4 3 2 0 0 1 0 16 ov Pechn	3 0 0 1 2 1 2 1 0	4 3 0 0 0 0 0 0 0 7 Foul	1 2 0 2 0 2 1 1 1 1 10 s::N	4 -14 -3 -2 -3 -4 -2 -5 4	3PT% FT% 2nd FG% 3PT% FT% :OT FG% 3PT% FT% GM FG% 3PT% FT%	2-8 5-6 9-23 1-3 7-10 3-13 2-4 4-7 26-69 5-15 16-23	25. 83. 39. 33. 7 23. 50. 57. 37. 33. 69.
24 Abdul Ado 35 Tolu Smith 35 Tolu Smith 35 Tolu Smith 36 Tolu Smith 40 Jalen Johnso 1 Iverson Molin 3 D.J. Steva 4 Cameron Ma 5 Deivon Smith 32 Quinten Post Team Totals  Biggest lead Best Scoring Run	n G ar G Jr. G tthews	34:08 33:48 37:41 44:12 46:32 26:53 12:19 09:16 05:11 MS	2-3 2-11 4-6 8-21 5-16 2-5 1-2 1-3 1-2 26-69	0-0 0-0 3-5 1-3 1-5 0-1 0-0 0-1 0-0 5-15 Poin Turn Pain	1-1 3-5 3-4 0-0 8-10 1-2 0-1 0-0 0-0 16-23	1 6 1 1 0 2 2 2 0 2 2 17 mm	4 6 1 4 5 5 2 0 0 2 29	5 12 2 5 5 7 4 0 2 4 46	3 3 1 2 1 1 1 1 1 1 1 1 1 1 1 1 1 1 1 1	1 3 0 2 5 2 1 1 0	5 7 14 17 19 5 2 2 2 2 0 73	1 2 2 5 4 2 1 0 0 Te	2 4 0 4 3 2 0 0 1 0 16	3 0 0 1 2 1 2 1 0	4 3 0 0 0 0 0 0 0 7	1 2 0 2 0 2 1 1 1 1 10 s::N	4 -14 -3 -2 -3 -4 -2 -5 4	3PT% FT% 2nd FG% 3PT% FT% :OT FG% 3PT% FT% GM FG% 3PT% FT%	2-8 5-6 9-23 1-3 7-10 3-13 2-4 4-7 26-69 5-15 16-23	25. 83. 39. 33. 7 23. 50. 57. 37. 33. 69.
24 Abdul Ado 35 Tolu Smith 0 Jalen Johnso 1 Iverson Molin 3 D.J. Stewart 2 Javian Davis 4 Cameron Ma 5 Deivon Smith 32 Quinten Post	Fin G ar G Jr. G tthews  UK 8 (2 <sup>nd</sup> O <sup>T</sup> 1,33) 10(2 <sup>nd</sup> 5.08)	34:08 33:48 37:41 44:12 46:32 26:53 12:19 09:16 05:11 MS	2-3 2-11 4-6 8-21 5-16 2-5 1-2 1-3 1-2 26-69	0-0 0-0 3-5 1-3 1-5 0-1 0-0 0-1 0-0 5-15 Poin Turn Pain Seco	1-1 3-5 3-4 0-0 8-10 1-2 0-1 0-0 0-0 16-23	1 6 1 1 0 2 2 2 0 2 2 17	4 6 1 4 5 5 2 0 0 2 29	5 12 2 5 5 7 4 0 2 4 46	3 3 1 2 1 1 1 1 1 1 1 1 1 1 1 1 1 1 1 1	1 3 0 2 5 2 1 1 0	5 7 14 17 19 5 2 2 2 2 0 0 73	1 2 2 5 4 2 1 0 0 0 17 Te	2 4 0 4 3 2 0 0 1 0 16 ov Pechn	3 0 0 1 2 1 2 1 0	4 3 0 0 0 0 0 0 0 7 Foul	1 2 0 2 0 2 1 1 1 1 10 s::N	4 -14 -3 -2 -3 -4 -2 -5 4	3PT% FT% 2nd FG% 3PT% FT% :OT FG% 3PT% FT% GM FG% 3PT% FT%	2-8 5-6 9-23 1-3 7-10 3-13 2-4 4-7 26-69 5-15 16-23	25.0 83.3 39.33.7 23.50.57.37.33.69.0

# GAME NINE KENTUCKY 77, VANDERBILT 74

	va 10					c	Van	Basket derb	ilt at	Ken	uck	у							Game Ti Game Di Atten	
							2	1020-21	Meris 8	Basket	led									
lande	orbilt - 74		D.	oord:	4-4 (0-2)											On	ficials:	Tony Greens, V	All Howard	Mke h
, milion	51 DIN - 74		- 100	FG	3P	FT	Re	houn	ds F	ouls					Rio	cks		Shooti	na By P	eriod
NO.	Name		Min	M-A	M-A	M-A	OR	DR T	OT P	f fD	TP	AS	то	ST	BS	BA	+/-	at FRM	15.31	48
1	Dylan Disu	F	32-56	7-17	3-6	1-1	4	6 :	10 5	5 4	18	0	3	0	2	5	-3	3PT%	8.17	47
10	Myles Stute	F	30:40	4-10	4-9	4-4	2	4	6 4	4 3	16	1	0	0	0	0	-1	FT%	2-5	4
2	Scotty Pippen	.lr G	35:13	8-16	0.3	2-4	1	7	8 4	1 6	18	8	3	0	0	1	-4	and FG%	12,33	36
	Maxwel Evan		25:36	0-1	0-1	0-0	0	3	3 0	0 0	0	1	0	0	0	0	-11	3PT%	2.10	20
5	D.J. Harvey	G	10:20	0-4	0.2	0-0	0	2	2 2	1	0	1	1	0	0	1	-13	FT%	8.9	88.
	Ejike Obinna		03:05	0-0	0-0	0-0	0	0	0 2		0	0	0	0	0	0	-6	GM EG%	27.64	42.
	Trey Thomas		20:30	0-4	0-3	0-0	1	3	4 2		0	3	1	0	0	0	6	3PT%	10.27	37.0
	Jordan Wright		28:24	6-10	3-3	3-4	4	4	8 2		18	0	1	1	0	2	11	FT%	10.14	71
	Quentin Millora	a-Brown	11:53	2.2	0-0	0-0	0	0	0 4	1 0	4	0	0	0	0	0	8	Post	Ball Bah	
	Akeem Odusia		01:23	0-0	0-0	0-1	0	0	0 1	1 1	0	0	0	0	0	0	-2	Dead	Dall Neb	ounds:
Tean		p.c.	01.20	0.0	00		1		1		0		0	•	v		-			
												-								
Tota	uls ucky - 77		Re	27-64 cord: 3	3-6 (2-0)	10-14	13	29 4	12 2	6 18	74	14 Te	9 schn	1 ical	Pou	9 ls::N	-3 IONE			
Tota	ucky - 77			cord:	3-6 (2-0) 3P	10-14	Ret	oounc	ls Fe	ouls		Т	chn	ical	Fou	ls::N	ONE		ng By P	
Tota Kentu NO.	ucky - 77 Name		Min	FG M-A	3-6 (2-0) 3P M-A	FT M-A	Ret	onunc	is Fe	ouls F FD	ΤP	AS	TO	ical	Fou Blo BS	ls::N	e/-	1st FG%	11-29	37.
Tota Kentu NO. 30	Name Olivier Sarr	F	Min 28:20	FG M-A 5-10	36 (2-0) 3P M-A	FT M-A 14-17	Ret on	oounc on to	Is For	ouls F FD	<b>TP</b> 24	AS 2	TO 0	ST 1	Blo ss 2	ls::N cks BA	#/- 9	1st FG% 3PT%	11-29	37.1
NO.	Name Olivier Sarr Lance Ware	F	Min 28:20 15:22	FG M-A 5-10	3-6 (2-0) 3P M-A 0-1 0-0	FT M-A 14-17 1-2	Ret or 1	oounc on to	is Fe	ouls F FD	TP 24 1	AS 2 0	TO 0 1	ST 1 0	Blo BS 2 2	ls::N	#/* 9 0	1*1 FG% 3PT% FT%	11-29	37.1
NO. 30 55 2	Name Olivier Sarr Lance Ware Devin Askew	F	Min 28:20 15:22 23:30	FG M-A 5-10 0-0 4-12	36 (2-0) 3P M-A 1 0-1 0-0	FT M-A 14-17 1-2 2-3	Ret on 1 1	oounc on ro	is Feb.	ouls F FD 11 1 3	TP 24 1	AS 2	TO 0 1 0	ST 1 0 3	Blo BS 2 2 1	ls::N cks BA	+/- 9 0 4	1st FG% 3PT%	11-29	37.1 14.1 76.1
NO. 30 55 2 3	Name Olivier Sarr Lance Ware Devin Askew Brandon Boste	on Jr. G	Min 28:20 15:22 23:30 26:58	FG M-A 5-10 0-0 4-12 3-9	3-6 (2-0) 3P M-A 0-1 0-0 1-2 0-0	FT M-A 14-17 1-2 2-3 0-0	Ret on 1 1 0	0 0 0 0 2 1	1s Feb.	ouls F FD 11 1 3 1 3	TP 24 1 11 6	AS 2 0 3 1	TO 0 1 0 0	ST 1 0 3 1	Blo BS 2 2 1 0	ls::N ecks BA 1 0 0	+/- 9 0 4 3	1*1 FG% 3PT% FT%	11-29 1-7 10-13	37.1 14.1 76.1 46.1
NO. 30 55 2 3 10	Name Olivier Sarr Lance Ware Devin Askew Brandon Boste Davion Mintz	F	Min 28:20 15:22 23:30 26:58 34:37	FG M-A 5-10 0-0 4-12 3-9 3-8	36 (2-0) 3P M-A 0-1 0-0 1-2 0-0 2-5	FT M-A 14-17 1-2 2-3 0-0 3-4	Ret on 1 1 0 0	0 0 0 0 2 1 3 3 3	Is Feb.	ouls F FD 11 3 3 3 4 4	TP 24 1 11 6 11	AS 2 0 3 1 2	TO 0 1 0 0 0	ST 1 0 3 1 0	Blo BS 2 2 1 0	1 0 0 1 0	+/- 9 0 4 3 6	1 <sup>st</sup> FG% 3PT% FT% 2 <sup>nd</sup> FG%	11-29 1-7 10-13 12-26	37.1 14.1 76.1 46.1 66.1
NO. 30 55 2 3 10 11	Name Olivier Sarr Lance Ware Devin Askew Brandon Boste Davion Mintz Dontaie Allen	on Jr. G	Min 28:20 15:22 23:30 26:58 34:37 31:57	FG M-A 5-10 0-0 4-12 3-9 3-8 4-10	36 (2-0) 3P M-A 1 0-1 0-0 1 1-2 0-0 2-5 1 2-5	FT M-A 14-17 1-2 2-3 0-0 3-4 4-4	Ret 0R 1 1 0 0 0 0 0	0 0 0 0 0 0 0 0 0 0 0 0 0 0 0 0 0 0 0	Is Feb.	ouls F F0 11 3 3 3 0 4 4	TP 24 1 11 6 11 14	AS 2 0 3 1 2 0	TO 0 1 0 0 0 1 1	ST 1 0 3 1 0 0	Blo 85 2 2 1 0 0	1 0 0 1 0 0 0	#/- 9 0 4 3 6	1 <sup>81</sup> FG% 3PT% FT% 2 <sup>nd</sup> FG% 3PT%	11-29 1-7 10-13 12-26 4-6	97.1 14.1 76.1 46.1 66.1 84.1
NO. 30 55 2 3 10 11 23	Name Olivier Sarr Lance Ware Devin Askew Brandon Boste Brandon Boste Davion Mintz Dontaie Allen Isaiah Jackson	on Jr. G	Min 28:20 15:22 23:30 26:58 34:37 31:57 15:23	FG M-A 5-10 0-0 4-12 3-9 3-8 4-10 1-2	36 (2-0) 3P M-A 1 0-1 0-0 1 1-2 0-0 2-5 1 2-5 0-0	FT M-A 14-17 1-2 2-3 0-0 3-4 4-4 2-2	Ret or 1 1 0 0 0 0	0 0 0 0 0 0 0 0 0 0 0 0 0 0 0 0 0 0 0	is February 7 5 1 3 3 2 3 3 2 5 1 5 2	ouls F FD 3 11 3 3 4 0 4 2 1 3	TP 24 1 11 6 11 14 4	AS 2 0 3 1 2 0 0	TO 0 1 0 0 1 0 0 1 0 0	ST 1 0 3 1 0 0 0	Blo 88 2 2 1 0 0 1 2	1 0 0 0 0 0 0	9 0 4 3 6 -2 5	1 <sup>81</sup> FG% 3PT% FT% 2 <sup>nd</sup> FG% 3PT% FT% GM FG% 3PT%	11-29 1-7 10-13 12-26 4-6 16-19 23-55 5-13	37.1 14.1 76.1 46.1 66.1 84.1 41.1
NO. 30 55 2 3 10 11 23 0	Name Olivier Sarr Lance Ware Devin Askew Brandon Boste Davion Mintz Dontaie Allen Lsaiah Jackso Jacob Toppin	on Jr. G	Min 28:20 15:22 23:30 26:58 34:37 31:57	FG M-A 5-10 0-0 4-12 3-9 3-8 4-10	36 (2-0) 3P M-A 1 0-1 0-0 1 1-2 0-0 2-5 1 2-5	FT M-A 14-17 1-2 2-3 0-0 3-4 4-4	Ret on 1 1 0 0 0 0 2 1	0 0 0 0 0 0 0 0 0 0 0 0 0 0 0 0 0 0 0	1s For pr 7 5 1 3 2 3 2 3 2 3 2 5 1 5 2 6 3 0	ouls F FD 3 11 3 3 4 0 4 2 1 3	TP 24 1 11 6 11 14 4 6	AS 2 0 3 1 2 0	TO 0 1 0 0 1 0 0 0	ST 1 0 3 1 0 0	Blo 85 2 2 1 0 0	1 0 0 1 0 0 0	#/- 9 0 4 3 6	1*1 FG% 3PT% FT% 2*1d FG% 3PT% FT% GM FG% 3PT% FT%	11-29 1-7 10-13 12-26 4-6 16-19 23-55 5-13 26-32	37.1 14.1 76.1 46.1 84.1 38.1 81.1
NO. 30 55 2 3 10 11 23 0 Team	Name Olivier Sarr Lance Ware Devin Askew Brandon Boste Davion Mintz Dontaie Allen Isaiah Jackso Jacob Toppin	on Jr. G	Min 28:20 15:22 23:30 26:58 34:37 31:57 15:23	5-10 0-0 4-12 3-9 3-8 4-10 1-2 3-4	36 (2-0) 3P M-A 0-1 0-0 1-2 0-0 2-5 0-0 0-0	FT M-A 14-17 1-2 2-3 0-0 3-4 4-4 2-2 0-0	Ret 0R 1 1 0 0 0 0 2 1	0 0 0 0 0 0 0 0 0 0 0 0 0 0 0 0 0 0 0	Is Feb.	ouls F FD 11 3 3 3 4 4 2 3 3 0	TP 24 1 11 6 11 14 4 6 0	AS 2 0 3 1 2 0 0 0	TO 0 1 0 0 0 0 0 0 0	ST 1 0 3 1 0 0 0 1	Blo 85 2 2 1 0 0 1 2	1 0 0 1 0 0 0 0 0 0	9 0 4 3 6 -2 5	1*1 FG% 3PT% FT% 2*1d FG% 3PT% FT% GM FG% 3PT% FT%	11-29 1-7 10-13 12-26 4-6 16-19 23-55 5-13	37.1 14.1 76.1 46.1 84.1 38.1 81.1
NO. 30 55 2 3 10 11 23 0	Name Olivier Sarr Lance Ware Devin Askew Brandon Boste Davion Mintz Dontaie Allen Isaiah Jackso Jacob Toppin	on Jr. G	Min 28:20 15:22 23:30 26:58 34:37 31:57 15:23	FG M-A 5-10 0-0 4-12 3-9 3-8 4-10 1-2	36 (2-0) 3P M-A 0-1 0-0 1-2 0-0 2-5 0-0 0-0	FT M-A 14-17 1-2 2-3 0-0 3-4 4-4 2-2	Ret 0R 1 1 0 0 0 0 2 1	0 0 0 0 0 0 0 0 0 0 0 0 0 0 0 0 0 0 0	Is Feb.	ouls F FD 5 11 8 3 8 3 8 0 9 26	TP 24 1 11 6 11 14 4 6 0 77	AS 2 0 3 1 2 0 0 0 0 8	TO 0 1 0 0 0 0 0 2	ST 1 0 3 1 0 0 0 1 1	Blo 85 2 2 1 0 0 1 2 1	ls::N ecks BA 1 0 0 1 0 0 0 0 0	9 0 4 3 6 -2 5 -10 3	1*1 FG% 3PT% FT% 2*1d FG% 3PT% FT% GM FG% 3PT% FT%	11-29 1-7 10-13 12-26 4-6 16-19 23-55 5-13 26-32	37. 14. 76. 46. 66. 84. 41. 38.
NO. 30 55 2 3 10 11 23 0 Team	Name Olivier Sarr Lance Ware Devin Askew Brandon Boste Davion Mintz Dontaie Allen Isaiah Jackso Jacob Toppin	on Jr. G	Min 28:20 15:22 23:30 26:58 34:37 31:57 15:23	5-10 0-0 4-12 3-9 3-8 4-10 1-2 3-4	36 (2-0) 3P M-A 0-1 0-0 1-2 0-0 2-5 0-0 0-0	FT M-A 14-17 1-2 2-3 0-0 3-4 4-4 2-2 0-0	Ret 0R 1 1 0 0 0 0 2 1	0 0 0 0 0 0 0 0 0 0 0 0 0 0 0 0 0 0 0	Is Feb.	ouls F FD 5 11 8 3 8 3 8 0 9 26	TP 24 1 11 6 11 14 4 6 0 77	AS 2 0 3 1 2 0 0 0 0 8	TO 0 1 0 0 0 0 0 2	ST 1 0 3 1 0 0 0 1 1	Blo 85 2 2 1 0 0 1 2 1	ls::N ecks BA 1 0 0 1 0 0 0 0 0	9 0 4 3 6 -2 5	1*1 FG% 3PT% FT% 2*1d FG% 3PT% FT% GM FG% 3PT% FT%	11-29 1-7 10-13 12-26 4-6 16-19 23-55 5-13 26-32	37.1 14.1 76.1 46.1 84.1 38.1 81.1
NO. 30 55 2 3 10 11 23 0 Team	Name Olivier Sarr Lance Ware Devin Askew Brandon Boste Davion Mintz Dontaie Allen Isaiah Jackso Jacob Toppin	on Jr. G	Min 28:20 15:22 23:30 26:58 34:37 31:57 15:23	5-10 0-0 4-12 3-9 3-8 4-10 1-2 3-4	3-6 (2-0) 3P M-A 1 0-1 0-0 1-2 0-0 2-5 0-0 0-0 5 5-13	FT MA 14-17 1-2 2-3 0-0 3-4 4-4 2-2 0-0 26-32	Retion 1 1 0 0 0 0 2 1 0 5	0 0 0 0 0 0 0 0 0 0 0 0 0 0 0 0 0 0 0	ds From Pr 77 5 5 3 3 0 3 3 2 2 3 3 2 2 3 3 2 5 5 1 5 5 2 0 0 0 0 0 9 9 15	ouls F FD 5 11 3 3 3 3 0 1 4 2 2 3 1 0 0	TP 24 1 11 6 11 14 6 0 77	AS 2 0 3 1 2 0 0 0 0 8 mica	TO 0 1 0 0 0 0 0 2	ST 1 0 3 1 0 0 0 1 1 6	Blo 88 2 2 1 0 0 1 2 1 1 9 Ware	1 0 0 0 0 0 2 2 1 2 1 d	9 0 4 3 6 -2 5 -10 3	1*1 FG% 3PT% FT% 2*1d FG% 3PT% FT% GM FG% 3PT% FT%	11-29 1-7 10-13 12-26 4-6 16-19 23-55 5-13 26-32	37.1 14.1 76.1 46.1 84.1 38.1 81.1
NO. 30 55 2 3 10 11 23 0 Team	Name Olivier Sarr Lance Ware Devin Askew Brandon Bosts Davion Mintz Dontaie Allen Isaiah Jackso Jacob Toppin Tils	on Jr. G	Min 28:20 15:22 23:30 26:58 34:37 31:57 15:23 23:53	FG M-A 5-10 0-0 4-12 3-9 3-8 4-10 1-2 3-4 23-50	3-6 (2-0) 3P M-A 1 0-1 0-0 2-5 0-0 0-0 5 5-13	FT M-A 14-17 1-2 2-3 0-0 3-4 4-4 2-2 0-0 26-32	Retion 1 1 0 0 0 0 2 1 0 5	0 0 0 0 0 0 0 0 0 0 0 0 0 0 0 0 0 0 0	ds From PF F7 5 5 1 1 3 3 2 2 3 3 2 2 3 5 5 1 5 5 2 0 0 0 0 0 0 0 0 0 0 0 0 0 0 0 0 0	ouls F FD 5 11 8 3 8 3 8 0 9 26	11 14 4 6 0 777	AS 2 0 3 1 2 0 0 0 0 8 mnica	TO 0 1 0 0 0 0 2 I For	ST 1 0 3 1 0 0 0 1 1 6 Sco	Blo 85 2 2 1 0 0 1 2 1 1 9 Ware	1 0 0 0 0 0 2 2 1 2 1 d	9 0 4 3 6 -2 5 -10 3	1*1 FG% 3PT% FT% 2*1d FG% 3PT% FT% GM FG% 3PT% FT%	11-29 1-7 10-13 12-26 4-6 16-19 23-55 5-13 26-32	37.1 14.1 76.1 46.1 84.1 38.1 81.1
NO. 30 55 2 3 10 11 23 0 Team	Name Olivier Sarr Lance Ware Devin Askew Brandon Bosts Davion Mintz Dontaie Allen Isaiah Jackso Jacob Toppin n lis	on Jr. G  on Jr. G	Min 28:20 15:22 23:30 26:58 34:37 31:57 15:23 23:53 UKY	5-10 0-0 4-12 3-9 3-8 4-10 1-2 3-4	3-6 (2-0) 3P M-A 1 0-1 0-0 2-5 0-0 0-0 5 5-13  Points:	FT M-A 14-17 1-2 2-3 0-0 3-4 4-4 2-2 0-0 26-32	Reb on 1 1 1 0 0 0 0 0 2 1 0 0 5	0 0 0 0 0 0 0 0 0 0 0 0 0 0 0 0 0 0 0	From PF 7 5 3 3 2 3 3 2 2 3 3 2 3 3 2 3 3 2 3 3 2 3 3 3 2 3	ouls F FD 5 11 3 3 3 3 0 1 4 2 2 3 1 0 0	11 14 4 6 0 777	AS 2 0 3 1 2 0 0 0 0 8 mica	TO 0 1 0 0 0 0 0 2	ST 1 0 3 1 0 0 0 1 1 6 Sco	Blo 88 2 2 1 0 0 1 2 1 1 9 Ware	1 0 0 0 0 0 2 2 1 2 1 d	9 0 4 3 6 -2 5 -10 3	1*1 FG% 3PT% FT% 2*1d FG% 3PT% FT% GM FG% 3PT% FT%	11-29 1-7 10-13 12-26 4-6 16-19 23-55 5-13 26-32	37.1 14.1 76.1 46.1 84.1 38.1 81.1
NO. 30 55 2 3 10 11 23 0 Team Tota  Bigg Best	Name Olivier Sarr Lance Ware Devin Askew Brandon Bosto Davion Mintz Dontaie Allen Isaiah Jackso Jacob Toppin The Isaiah Sacco Toppin The Second Sacco Sacc	VAN 9 (1 <sup>st</sup> 1.05) 6 8(1 <sup>st</sup> 2.14) 9	Min 28:20 15:22 23:30 26:58 34:37 31:57 15:23 23:53	5-10 0-0 4-12 3-9 3-8 4-10 1-2 3-4	3-6 (2-0) 3-P 3-A 0 0-1 0-0 2 1-2 0-0 2-5 0-0 0-0 5 5-13  Points:	FT MA 14-17 1-2 2-3 0-0 3-4 4-4 2-2 0-0 26-32	Reb on 1 1 1 0 0 0 0 2 1 0 5	0 0 0 0 0 0 0 0 0 0 0 0 0 0 0 0 0 0 0	77 5 1 3 3 2 3 3 2 2 3 3 2 2 3 3 2 2 3 3 2 2 3 3 2 2 3 3 2 2 3 3 3 2 3 3 3 2 3	ouls F FD 5 11 3 3 3 3 0 1 4 2 2 3 1 0 0	TP 24 1 11 6 11 14 4 6 0 77 Tech	AS 2 0 3 1 2 0 0 0 0 8 mnica	TO 0 1 0 0 0 0 2 I For	ST 1 0 3 1 0 0 0 1 1 6 Scool	Blo 85 2 2 1 0 0 1 2 1 1 9 Ware	1 0 0 0 0 0 2 2 1 2 1 d	9 0 4 3 6 -2 5 -10 3	1*1 FG% 3PT% FT% 2*1d FG% 3PT% FT% GM FG% 3PT% FT%	11-29 1-7 10-13 12-26 4-6 16-19 23-55 5-13 26-32	37.1 14.1 76.1 46.1 84.1 38.1 81.1
NO. 30 55 2 3 10 11 23 0 Team Tota  Bigg Best Lead	Name Olivier Sarr Lance Ware Devin Askew Brandon Bosts Davion Mintz Dontaie Allen Isaiah Jackso Jacob Toppin n lis	on Jr. G  on VAN  9 (1 <sup>st</sup> 1.05) 6	Min 28:20 15:22 23:30 26:58 34:37 31:57 15:23 23:53 UKY	Cord: : FG M-A 5-10 0-0 4-12 3-9 3-8 4-10 1-2 3-4 23-55 3-7 1	3-6 (2-0) 3P M-A 1 0-1 0-0 2-5 0-0 0-0 5 5-13  Points:	FT M-A 14-17 1-2 2-3 0-0 3-4 4-4 2-2 0-0 26-32 from ers	Retor 1 1 0 0 0 0 2 1 0 5 1 4 4 3 3 3 3 3 8 6 6 6	0 0 0 0 0 0 0 0 0 0 0 0 0 0 0 0 0 0 0	From PF 7 5 3 3 2 3 3 2 2 3 3 2 3 3 2 3 3 2 3 3 2 3 3 3 2 3	Peri	11 11 6 11 14 4 6 0 777 Tech	AS 2 0 3 1 2 0 0 0 0 8 mnica	TO 0 1 0 0 0 1 0 0 0 2 I For riod 2nd	ST 1 0 3 1 0 0 0 1 1 6 Scool T	Blo 85 2 2 1 0 0 1 2 1 1 9 Ware or ing	1 0 0 0 0 0 2 2 1 2 1 d	9 0 4 3 6 -2 5 -10 3	1*1 FG% 3PT% FT% 2*1d FG% 3PT% FT% GM FG% 3PT% FT%	11-29 1-7 10-13 12-26 4-6 16-19 23-55 5-13 26-32	37.1 14.1 76.1 46.1 84.1 38.1 81.1

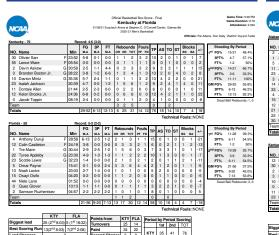


# **BOX SCORES**

# **GAME 10 KENTUCKY 76, RV/RV FLORIDA 58**



# **GAME 12 AUBURN 66, KENTUCKY 59**



NK	ZAĄ					C	Al	aba	ma a Rupp - -21 Mer	t K	enti	icky					Ifficia	ler Tor	or Gree	na Patrir	Game Du Attend	me: 9:00 Pt iration: 2:1 lance: 3,07
laba	ma - 85		Re	cord: 10	-3 (5-0)														,			,,
				FG	3P	FT	Re	bor	unds	Fo	uls	ΤP	40	то	ST	Blo	cks	7		Shooti	ng By Po	riod
10.	Name		Min	M-A	M-A	M-A	OR	DR	TOT	PF	FD	11-	но	10	31	88	BA	+/*	1 <sup>at</sup>	FG%	16-37	43.2%
2	Jordan Bruner	F	19:28	3-7	2-6	0-0	1	1	2	0	0	8	2	0	0	0	0	5	Ш	3PT%	10-22	45.5%
1	Herbert Jones	G		3-6	2-3	0-0	0	1	1	1	0	8	2	0	0	0	1	4	Ш	FT%	0-2	0%
5	Jaden Shackelford	G	37:32	6-15	2-5	4-5	1	1	2	2	6	18	6	3	0	0	2	19	2 <sup>nd</sup>	FG%	15-31	48.4%
11	Joshua Primo	G	32:31	4-9	1-3	3-3	1	1	2	3	2	12	1	0	4	1	1	27	Ш	3PT%	4-8	50.0%
23	John Petty Jr.	G	37:29	9-15	4-7	1-1	0	5	5	3	3	23	2	2	0	0	1	17		FT%	9-11	81.8%
3	Alex Reese		13:26	3-5	2-4	0-0	1	1	2	5	1	8	1	1	1	2	0	9	GM	FG%	31-68	45.6%
14	Keon Ellis		17:31	0-0	0-0	0-0	0	6	6	4	1	0	0	2	2	0	0	-4	Ш	3PT%	14-30	46.7%
33	James Rojas		19:11	1-4	1-2	0-0	2	4	6	4	3	3	1	2	1	0	1	-1	Ш	FT%	9-13	69.2%
4	Juwan Gary		12:41	2-7	0-0	0-2	4	1	5	1	1	4	0	0	1	0	3	16	_	Dead	Ball Rebo	unds: 2, 1
15	Tyler Barnes		01:05	0-0	0-0	1-2	0	1	1	0	1	1	0	0	0	0	0	4				
12	Darius Miles		00:11	0-0	0-0	0-0	0	0	0	0	0	0	0	0	0	0	0	1				
21	Britton Johnson		00:11	0-0	0-0	0-0	0	0	0	0	0	0	0	0	0	0	0	1				
22	Keon Ambrose-Hylton		00:11	0-0	0-0	0-0	0	0	0	0	0	0	0	0	0	0	0	1				
30	Kendall Wall		00:11	0-0	0-0	0-0	0	0	0	0	0	0	0	0	0	0	0	1				
ear	n					•	3	1	4			0		1		•						
ota	ls			31-68	14-30	9-13	13	23	36	23	18	85	15	11	9	3	9	20				
enti	icky - 65		Re	cord: 4-	7 (3-1)								Te	echn	ical	Foul	s::N	ONE				
				FG	3P	FT	Re	bou	inds	Fo	uls	TP		то	~~	Blo	cks	4/-		Shooti	ng By Po	eriod
NO.	Name		Min	M-A	M-A	M-A	on	DR	TOT	PF	FD	IP	AS	10	51	BS	BA	+/-	1 <sup>at</sup>	FG%	10-31	32.3%
12	Keion Brooks Jr.	F	23:06	4-12	0.2	2-2	3	1	4	3	4	10	0	3	1	1	1	-12	Ш	3PT%	3-10	30.0%
30	Olivier Sarr	F	18:50	1-4	0-0	4-5	2	3	5	1	5	6	2	2	0	0	1	-17	Ш	FT%	7-10	70%
2	Devin Askew	G	35:44	4-9	1-5	3-3	1	2	3	2	2	12	2	3	1	0	0	-21	ond	FG%	11,30	36.7%

00:11	0-0	0-0	0-0	0	0	0	0	0	0	0	0	0	0	0	1			
00:11	0-0	0-0	0-0	0	0	0	0	0	0	0	0	0	0	0	1			
00:11	0-0	0-0	0-0	0	0	0	0	0	0	0	0	0	0	0	1			
00:11	0-0	0-0	0-0	0	0	0	0	0	0	0	0	0	0	0	1			
				3	1	4			0		1							
	31-68	14-3	9-13	13	23	36	23	18	85	15	11	9	3	9	20			
										Te	chn	ical	Foul	s::N	ONE			
В	ecord: 4	7 (3-1)																
	FG	3P	FT	Re	bou	nds	Fo	uls	70	••			Blo	cks		Shooti	ng By Pi	eriod
Min	M-A	M-A	M-A	on	DR	TOT	PF	FD	IP	AS	10	51	85	BA	+/-	1 <sup>st</sup> FG%	10-31	32.3%
F 23:06	4-12	0.2	2-2	3	1	4	3	4	10	0	3	1	1	1	-12	3PT%	3-10	30.0%
F 18:50	1-4	0-0	4-5	2	3	5	1	5	6	2	2	0	0	1	-17	FT%	7-10	70%
G 35:44	4-9	1-5	3-3	1	2	3	2	2	12	2	3	1	0	0	-21	2nd FG%	11-30	36.7%
G 25:19	2-7	0-1	1-2	2	3	5	4	2	5	1	1	0	0	1	-23	3PT%	1-8	12.59
G 25:50	2-10	1-4	0-0	2	3	5	0	1	5	1	1	0	0	0	-13	FT%	12-14	85.7%
24:27	2-6	0-1	1-2	1	5	6	3	2	5	1	1	1	1	0	-4	GM FG%	21-61	34.49
23:41	3-8	2-5	0-0	1	5	6	2	1	8	0	4	0	0	0	-6	3PT%	4-18	22.2%
23:03	3-5	0-0	8-10	3	3	6	3	6	14	0	3	2	7	0	-4	FT%	19-24	79.2%
•	•	•		3	1	4			0		1					Dead	Ball Rebo	ounds: 3,
	21-61	4-18	19-24	18	26	44	18	23	65	7	19	5	9	3	-20			
													Fou					
	00:11 00:11 00:11 00:11 00:11 F 23:06 F 18:50 G 35:44 G 25:19 G 25:50 24:27 23:41	00:11 0-0 00:11 0-0 00:11 0-0 31-68 Record: 4 Min FG Min FG 35:44 4-9 G 25:19 2-7 G 25:50 2-10 24:27 2-6 23:41 3-8 23:03 3-5	00:11 0-0 0-0 00:11 0-0 0-0 00:11 0-0 0-0 00:11 0-0 0-0  Record: 4-7 (3-1) Min MA	00:11   00   00   00   00   00   00	DOT1   DO   DO   DO   DO   DO   DO   DO   D	0021   000   000   00   00   00   00	Detri   Oo   Oo   Oo   O   O   Oo   Oo   Oo	Description   Description	Design   D	Section   Sect		Section   Sect	0031   000   00   00   00   0   0   0   0	Description   Description	Section   Sect			

NC	да					(	Ke	entuci 16/21 Au 2020-21	cy at	Aul	Auburn	1			Offic	siata: I	Doug 5	hows, Tr	erry Ogli	Game D Atten	me: 1:00 P tration: 2-4 tance: 1,62 en Anderso
Centu	icky - 59		Re	cord: 44	8 (3-2)																
				FG M-A	3P M-A	FT M-A		ound:		3 55	TP	AS	то	ST	Blo	cks	+/-			ng By P	
	Name Isaiah Jackson	F	Min 11:06	0-3	0-0	2-2		1 1	0	1			-		2	O.	-4		FG%	8-24	33.3%
	Olivier Sarr	F	11:06	3-5	0-0	0-1		1 1	2	6	2	0	0	0	1	0	-15		3PT% FT%	3-7 6-10	42.9%
	Devin Askew		30:30	2-6	0-0	1-2		3 3	1						0	0					
	Brandon Roston Jr	G	30:30 26:35	2-6	1-4	0-1		3 3 5 5	2	2	5	3	5	0	0		0		FG%	15-33	45.5%
	Davion Mintz	G								1	11					1			3PT%	1-10	10.0%
	Davion Mintz Dontain Allen	G	23:23	5-12	1-4	0-2		1 3 2	4	2	11	1	3	0	0	0	-14		FT%	3-6	50%
	Lance Ware				0-0					1	4						11		FG%	23-57	40.4%
	Keinn Brooks Jr		21:14	1-4	0-0	2-3		3 4	4	0		1	2	1	1	1	5		3PT%	4-17	23.5%
									5		8		1	2	2	0	-3		FT%	9-16	56.3%
	Jacob Toppin		21:33	3-4	0-0	4-4		3 6	2	3	10	0	3	1	0	1	-2		Dead	Ball Reb	ounds: 1, 1
Tean								1 3			0		0								
Total	ls			23-57	4-17	9-16	15 :	23 38	20	18	59	7	18	10	6	4	-7				
ubur	rn - 66		Rei	cord: 8-			l ne	have	w le	ente		hnic	al Fo	uls:		oin 1 <sup>s</sup>	9:19		Ch 11	0 0	ede d
				FG	3P	FT		bound no To		ouls	70	AS		uls: ST	Blo	oin 1 <sup>s</sup>	#/ <del>-</del>			ng By P	
NO.	nn - 66 Name	F	Min				OR	bound on To	T PI	FD	ΤP			ST		oin 1 <sup>s</sup>		1 <sup>86</sup> (	Shooti FG%	ng By P 8-33 2-17	24.2%
<b>NO</b> .	Name	F	Min	FG M-A	3P M-A	FT M-A		DR TO	т м	1	70	AS	то	_	Blo	oin 1 <sup>s</sup>	+/-	1 <sup>at</sup> 1	FG%	8-33	
NO. 10 23	Name JT Thor Jaylin Williams	F	Min 22:52	FG M-A 2-9	3P M-A 0-4	FT M-A 2-2	0R	DR T0	3 3	1 2	<b>TP</b> 6 7	AS 0	TO 1 2	ST 2 1	Blo BS	oin 1 <sup>s</sup> ocks BA 1	+/- 1 9	f <sup>at</sup> i	FG% 3PT%	8-33 2-17	24.2% 11.8%
NO. 10 23 1	Name JT Thor		Min 22:52 26:23	FG M-A 2-9 3-7	3P M-A 0-4 1-3	FT M-A 2-2 0-0	on 3	3 6 1	3 3	1 2 0	TP 6	0 2	<b>TO</b>	ST 2	Blo BS 1 2	oin 1 <sup>s</sup> ocks BA	+/-	1 <sup>st</sup> I	FG% 3PT% FT%	8-33 2-17 3-6	24.2% 11.8% 50%
NO. 10 23 1 2	Name JT Thor Jaylin Williams Jamal Johnson	F	Min 22:52 26:23 28:19	FG M-A 2-9 3-7 2-7	3P M-A 0-4 1-3 0-4	FT M-A 2-2 0-0 0-0	3 0 0	3 6 1 1	3 3 1 1 8 0	1 2 0 9	6 7 4	0 2 0	TO 1 2 0	ST 2 1 0	Blo es 1 2	oin 1 <sup>s</sup>	+/- 1 9 -2	1 <sup>st</sup>   2 <sup>nd</sup>	FG% 3PT% FT% FG%	8-33 2-17 3-6 15-27	24.2% 11.8% 50% 55.6%
NO. 10 23 1 2 22	Name JT Thor Jaylin Williams Jamal Johnson Sharife Cooper	G G	Min 22:52 26:23 28:19 34:08	FG M-A 2-9 3-7 2-7 3-13	3P M-A 0-4 1-3 0-4 0-5	FT M-A 2-2 0-0 0-0 5-10	3 0 0	3 6 1 1 3 3	3 3 1 1 1 1 2 2 2 2 2 2 2 2 2 2 2 2 2 2	1 2 0 9	6 7 4	0 2 0 8	1 2 0 4	2 1 0	Blc 85 1 2 0	ocks BA 1 1 0	+/- 1 9 -2 11	1 <sup>st</sup>   2 <sup>nd</sup>	FG% 3PT% FT% FG% 3PT%	8-33 2-17 3-6 15-27 3-7	24.2% 11.8% 50% 55.6% 42.9%
NO. 10 23 1 2 22 44	Name JT Thor Jaylin Williams Jamal Johnson Sharife Cooper Allen Flanigan	G G	Min 22:52 26:23 28:19 34:08 31:37	FG M-A 2-9 3-7 2-7 3-13 6-14	3P M-A 0-4 1-3 0-4 0-5 1-3	FT M-A 2-2 0-0 0-0 5-10 8-8	0 0 0 0 3	3 6 1 1 3 3 6 9	5 3 3 1 3 1 1 1 1 1 1 1 1 1 1 1 1 1 1 1	1 2 0 9 4 1	6 7 4 11 21	0 2 0 8 1	1 2 0 4 2	2 1 0 1	Blc 85 1 2 0 0	Din 1 <sup>2</sup> DCKS BA 1 1 0 1 3	+/- 1 9 -2 11 8	1 <sup>st</sup>   1 <sup>st</sup>   2 <sup>nd</sup>	FG% 3PT% FT% FG% 3PT% FT%	8-33 2-17 3-6 15-27 3-7 12-15	24.2% 11.8% 50% 55.6% 42.9%
NO. 10 23 1 2 22 44 35	Name JT Thor Jaylin Williams Jamal Johnson Sharife Cooper Allen Flanigan Dylan Cardwell	G G	Min 22:52 26:23 28:19 34:08 31:37 21:30	FG M-A 2-9 3-7 2-7 3-13 6-14 2-2	3P M-A 0-4 1-3 0-4 0-5 1-3 0-0	FT M-A 2-2 0-0 0-0 5-10 8-8 0-1	0 0 0 0 3 4	3 6 1 3 3 5 6 9 4 8	5 3 3 1 1 1 1 1 1 1 1 1 1 1 1 1 1 1 1 1	1 2 0 9 4 1 1 1	6 7 4 11 21 4	0 2 0 8 1 0	TO 1 2 0 4 2 2	2 1 0 1 0	Blc 85 1 2 0 0 0	Din 1 <sup>3</sup> DCKS BA 1 1 1 0 1 3 0	+/- 1 9 -2 11 8 6	1 <sup>st</sup>   2 <sup>nd</sup>   GM	FG% 3PT% FT% FG% 3PT% FT%	8-33 2-17 3-6 15-27 3-7 12-15 23-60	24.2% 11.8% 50% 55.6% 42.9% 80% 38.3%
NO. 10 23 1 2 22 44 35 13	Name JT Thor Jaylin Williams Jamal Johnson Sharife Cooper Allen Flanigan Dylan Cardwell Devan Cambridge	G G	Min 22:52 26:23 28:19 34:08 31:37 21:30 25:56	FG M-A 2-9 3-7 2-7 3-13 6-14 2-2 5-8	3P M-A 0-4 1-3 0-4 0-5 1-3 0-0 3-5	FT M-A 2-2 0-0 0-0 5-10 8-8 0-1 0-0	OR 3 0 0 0 3 4 2	3 6 1 1 3 6 5 4 8 3 5 5	5 3 3 1 3 1 1 1 1 1 1 1 1 1 1 1 1 1 1 1	1 2 0 9 4 1 1 1 1	6 7 4 11 21 4	0 2 0 8 1 0	TO 1 2 0 4 2 2	2 1 0 1 0 1 2	Blc 85 1 2 0 0 0 0	0 n 15	+/- 1 9 -2 11 8 6 4	1 <sup>st</sup>   2 <sup>nd</sup>   GM	FG% 3PT% FG% 3PT% FT% FG% 3PT% FG%	8-33 2-17 3-6 15-27 3-7 12-15 23-60 5-24 15-21	24.2% 11.8% 50% 55.6% 42.9% 80% 38.3% 20.8% 71.4%
NO. 10 23 1 2 22 44 35 13 4	Name JT Thor Jaylin Williams Jamal Johnson Sharife Cooper Allen Flarigan Dylan Cardwell Devan Cambridge Babatunde Akingbola Javon Franklin	G G	Min 22:52 26:23 28:19 34:08 31:37 21:30 25:56 06:24	FG M-A 2-9 3-7 2-7 3-13 6-14 2-2 5-8 0-0	3P M-A 0-4 1-3 0-4 0-5 1-3 0-0 3-5 0-0	FT M-A 2-2 0-0 0-0 5-10 8-8 0-1 0-0 0-0	0 0 0 3 4 2 1	3 6 1 3 6 4 8 3 6 1 1	0T PH 6 3 1 3 1 1 1 1 2 2 3 3 6 3 6 3 2 4	1 2 0 9 4 1 1 1 1	6 7 4 11 21 4 13 0	0 2 0 8 1 0 0 0	TO 1 2 0 4 2 2 1	2 1 0 1 0 1 2 0	Bic 85 1 2 0 0 0 0 1	1 1 0 1 3 0 0 0 0	+/- 1 9 -2 11 8 6 4 -7	1 <sup>st</sup>   2 <sup>nd</sup>   GM	FG% 3PT% FG% 3PT% FT% FG% 3PT% FG%	8-33 2-17 3-6 15-27 3-7 12-15 23-60 5-24 15-21	24.2% 11.8% 50% 55.6% 42.9% 80% 38.3% 20.8%
NO. 10 23 1 2 22 24 35 13 4 Team	Name JT Thor Jaylin Williams Jamal Johnson Sharife Cooper Allen Flarigan Dylan Cardwell Devan Cambridge Babatunde Akingbola Javon Franklin	G G	Min 22:52 26:23 28:19 34:08 31:37 21:30 25:56 06:24	FG M-A 2-9 3-7 2-7 3-13 6-14 2-2 5-8 0-0	3P M-A 0-4 1-3 0-4 0-5 1-3 0-0 3-5 0-0 0-0	FT M-A 2-2 0-0 0-0 5-10 8-8 0-1 0-0 0-0 0-0	3 0 0 0 3 4 2 1 1	3 6 6 6 4 8 3 1 1 1 1 1 1 1 1 1 1 1 1 1 1 1 1 1 1	5 3 3 1 3 1 1 1 1 1 1 1 1 1 1 1 1 1 1 1	1 2 0 9 4 1 1 1 1	6 7 4 11 21 4 13 0 0	AS 0 2 0 8 1 0 0 0	TO 1 2 0 4 2 2 1	2 1 0 1 0 1 2 0	Bic 85 1 2 0 0 0 0 1	1 1 0 1 3 0 0 0 0	+/- 1 9 -2 11 8 6 4 -7	1 <sup>st</sup>   2 <sup>nd</sup>   GM	FG% 3PT% FG% 3PT% FT% FG% 3PT% FG%	8-33 2-17 3-6 15-27 3-7 12-15 23-60 5-24 15-21	24.2% 11.8% 50% 55.6% 42.9% 80% 38.3% 20.8% 71.4%
NO. 10 23 1 2 22 44 35 13	Name JT Thor Jaylin Williams Jamal Johnson Sharife Cooper Allen Flarigan Dylan Cardwell Devan Cambridge Babatunde Akingbola Javon Franklin	G G	Min 22:52 26:23 28:19 34:08 31:37 21:30 25:56 06:24	FG M-A 2-9 3-7 2-7 3-13 6-14 2-2 5-8 0-0 0-0	3P M-A 0-4 1-3 0-4 0-5 1-3 0-0 3-5 0-0 0-0	FT M-A 2-2 0-0 0-0 5-10 8-8 0-1 0-0 0-0 0-0	3 0 0 0 3 4 2 1 1	3 6 1 3 6 4 8 3 1 1 2 4 4 8 1 1 1 1 1 1 1 1 1 1 1 1 1 1 1 1 1	0T PE 3 3 3 1 1 1 1 1 1 1 1 1 1 1 1 1 1 1 1	1 2 0 9 4 1 1 1 0 0 19	666 7 4 111 21 4 13 0 0 0	AS 0 2 0 8 1 0 0 0	TO 1 2 0 4 2 2 1 0 1 1 1 1 1 1 1 1 1 1 1 1 1 1 1 1	2 1 0 1 0 1 2 0 0	Bic es 1 2 0 0 0 0 1 0 0	00 0 0 0 6	+/- 1 9 -2 11 8 6 4 -7 5	1 <sup>st</sup> 1	FG% 3PT% FG% 3PT% FT% FG% 3PT% FG%	8-33 2-17 3-6 15-27 3-7 12-15 23-60 5-24 15-21	24.2% 11.8% 50% 55.6% 42.9% 80% 38.3% 20.8% 71.4%
NO. 10 23 1 2 22 24 35 13 4 Team	Name JT Thor Jaylin Williams Jamal Johnson Sharife Cooper Allen Flarigan Dylan Cardwell Devan Cambridge Babatunde Akingbola Javon Franklin	G G	Min 22:52 26:23 28:19 34:08 31:37 21:30 25:56 06:24	FG M-A 2-9 3-7 2-7 3-13 6-14 2-2 5-8 0-0 0-0	3P M-A 0-4 1-3 0-4 0-5 1-3 0-0 3-5 0-0 0-0	FT M-A 2-2 0-0 0-0 5-10 8-8 0-1 0-0 0-0 0-0 15-21	3 0 0 0 3 4 2 1 1	DR TO 3 6 1 1 3 5 6 5 4 8 3 5 1 1 2 4 25 4	33 3 3 3 3 3 3 3 3 3 3 3 3 3 3 3 3 3 3	9 19 Tecl	6 7 4 11 21 4 13 0 0 0 0 66 66	0 2 0 8 1 0 0 0 0 0 11 11 For	1 2 0 4 2 2 1 0 1 1 14 uls:/	ST 2 1 0 1 1 2 0 0 7	Blo ess 1 2 0 0 0 0 1 0 0 0 0	000 1 1 1 1 1 1 1 1 1 1 1 1 1 1 1 1 1 1	+/- 1 9 -2 11 8 6 4 -7 5	1 <sup>st</sup> 1	FG% 3PT% FG% 3PT% FT% FG% 3PT% FG%	8-33 2-17 3-6 15-27 3-7 12-15 23-60 5-24 15-21	24.2% 11.8% 50% 55.6% 42.9% 80% 38.3% 20.8% 71.4%
NO. 10 23 1 2 22 44 35 13 4 Team	Name JTThor Jaylin Williams Jamal Johnson Sharife Cooper Alten Flarigan Dylan Cardwel Devan Cambridge Babatunde Akingbola Javon Franklin	F G G	Min 22:52 26:23 28:19 34:08 31:37 21:30 25:56 06:24 02:51	FG M-A 2-9 3-7 2-7 3-13 6-14 2-2 5-8 0-0 0-0	3P M-A 0-4 1-3 0-4 0-5 1-3 0-0 3-5 0-0 0-0	FT M-A 2-2 0-0 5-10 8-8 0-1 0-0 0-0 0-0 15-21	3 0 0 0 3 4 2 1 1	DR TO 3 6 1 1 3 5 6 9 4 8 3 9 1 1 2 4 25 4	DT PH 3 3 3 3 3 3 3 3 3 3 3 3 3 3 3 3 3 3	9 19 Tecl	7P 6 7 4 111 21 4 13 0 0 0 0 66	0 2 0 8 1 0 0 0 0 0 11 11 by F	1 2 0 4 2 2 1 0 1 1 14 uls:/	ST 2 1 0 1 1 2 0 0 7 7 klking	Bic 85 1 2 0 0 0 0 1 0 0 0 0 1 4 4 phota sphota	ocks BA 1 1 0 0 0 0 0	+/- 1 9 -2 11 8 6 4 -7 5	1 <sup>st</sup> 1	FG% 3PT% FG% 3PT% FT% FG% 3PT% FG%	8-33 2-17 3-6 15-27 3-7 12-15 23-60 5-24 15-21	24.2% 11.8% 50% 55.6% 42.9% 80% 38.3% 20.8% 71.4%
NO. 10 23 1 2 22 44 35 13 4 Team	Name JT Thor Jaylin Williams Jamal Johnson Sharife Cooper Allen Flanigan Dylan Cardwel Devan Cambridge Babatunde Akingbola Javon Franklin Is	F G G G	Min 22:52 26:23 28:19 34:08 31:37 21:30 25:56 06:24 02:51	FG M-A 2-9 3-7 2-7 3-13 6-14 2-2 5-8 0-0 0-0 23-60	3P M-A 0-4 1-3 0-4 0-5 1-3 0-0 3-5 0-0 0-0	FT M-A 2-2 0-0 5-10 8-8 0-1 0-0 0-0 0-0 15-21	3 0 0 0 3 4 2 1 1	DR TO 3 6 1 1 3 5 6 5 4 8 3 5 1 1 2 4 25 4	33 3 3 3 3 3 3 3 3 3 3 3 3 3 3 3 3 3 3	9 19 19 Tecl	1 TP 6 7 4 111 21 4 13 0 0 0 0 thickeriod	0 2 0 8 1 0 0 0 0 0 111 111 For	1 2 0 4 2 2 1 0 1 1 1 14 2 2 2 1 2 2 1 1 0 2 2 2 1 1 1 1 1 1 1 1	2 1 0 1 0 1 2 0 0 7	Bic 85 1 2 0 0 0 0 1 0 0 0 0 0 0 0 0 0 0 0 0 0	ocks BA 1 1 0 0 0 0 0	+/- 1 9 -2 11 8 6 4 -7 5	1 <sup>st</sup> 1	FG% 3PT% FG% 3PT% FT% FG% 3PT% FG%	8-33 2-17 3-6 15-27 3-7 12-15 23-60 5-24 15-21	24.2% 11.8% 50% 55.6% 42.9% 80% 38.3% 20.8% 71.4%
NO. 10 23 1 2 22 44 35 13 4 Team Total Bigg Best	Name JT Thor Jaylin Williams Jamal Johnson Sharife Cooper Alten Flanigan Dylan Cardwel Devan Cambridge Bashatunde Akringbola Javon Franklin Is  UK Lest lead 7 (1 <sup>st</sup> 11	:00) 1 :00) 1	Min 22:52 26:23 28:19 34:08 31:37 21:30 25:56 06:24 02:51	FG M-A 2-9 3-7 2-7 3-13 6-14 2-2 5-8 0-0 0-0 23-60	3P M-A 0-4 1-3 0-4 0-5 1-3 0-0 3-5 0-0 0-0 1-2 1-2 1-2 1-2 1-2 1-2 1-2 1-2 1-2 1-2	FT M-A 2-2 0-0 5-10 8-8 0-1 0-0 0-0 0-0 15-21	000 0 0 0 3 4 2 1 1 1 2 16	DR TO 3 6 1 1 3 6 6 9 4 8 3 6 1 2 2 4 25 4	PP	9 19 19 Tecl	7P 6 7 4 111 21 4 13 0 0 0 0 66	0 2 0 8 1 0 0 0 0 0 11 11 by F	1 2 0 4 2 2 1 0 1 1 14 uls:/	2 1 0 1 0 1 2 0 0 7	Bic 85 1 2 0 0 0 0 1 0 0 0 0 1 4 4 phota sphota	ocks BA 1 1 0 0 0 0 0	+/- 1 9 -2 11 8 6 4 -7 5	1 <sup>st</sup> 1	FG% 3PT% FG% 3PT% FT% FG% 3PT% FG%	8-33 2-17 3-6 15-27 3-7 12-15 23-60 5-24 15-21	24.2% 11.8% 50% 55.6% 42.9% 80% 38.3% 20.8% 71.4%
NO. 10 23 1 2 22 44 35 13 4 Team Total	Name JT Thor Jayin Williams Jama Johnson Sharife Cooper Alien Flarigan Dylan Cardwel Devan Cambridge Babatunde Akingbola Jayon Frankin Is  UK gest lead 7 (1 <sup>18</sup> 11 Sooring Run [q <sup>11</sup> 11]	:00) 1	Min 22:52 26:23 28:19 34:08 31:37 21:30 25:56 06:24 02:51	FG M-A 2-9 3-7 2-7 3-13 6-14 2-2 5-8 0-0 0-0 23-60	3P MA 0-4 1-3 0-4 0-5 1-3 0-0 3-5 0-0 0-0 5-24 Points Turno Paint	FT M-A 2-2 0-0 0-0 5-10 8-8 0-1 0-0 0-0 0-0 15-21	000 0 0 0 3 4 2 1 1 1 2 16	DR TO 3 6 1 1 3 6 4 8 3 6 1 2 2 4 25 4 UK	DT PF 33 3 3 3 3 3 3 3 3 3 3 3 3 3 3 3 3 3	Per L	1 TP 6 7 4 111 21 4 13 0 0 0 0 thickeriod	0 2 0 8 1 0 0 0 0 0 111 111 For	1 2 0 4 2 2 1 0 1 1 1 14 2 2 2 1 2 2 1 1 0 2 2 2 1 1 1 1 1 1 1 1	2 1 0 1 0 1 2 0 0 7 kking	Bic 85 1 2 0 0 0 0 1 0 0 0 0 0 0 0 0 0 0 0 0 0	ocks BA 1 1 0 0 0 0 0	+/- 1 9 -2 11 8 6 4 -7 5	1 <sup>st</sup> 1	FG% 3PT% FG% 3PT% FT% FG% 3PT% FG%	8-33 2-17 3-6 15-27 3-7 12-15 23-60 5-24 15-21	24.2% 11.8% 50% 55.6% 42.9% 80% 38.3% 20.8% 71.4%

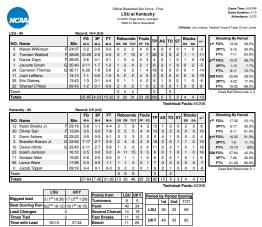
# **GAME 13 GEORGIA 63, KENTUCKY 62**



													T	echi	nical	Fou	ls::N	ONE			
Georg	gia - 63		Rec	ord: 9-4	(2-4)																
				FG	3P	FT	Re	bou	inds	Fo	uls	70	AS			Blo	cks	+/-	Shooti	ng By Po	riod
NO.	Name		Min	M-A	M-A	M-A	on	DR	TOT	PF	FD	IP	AS	10	51	BS	BA	+/-	1st FG%	13-35	37.1%
24	P.J. Horne	F	24:45	3-6	2-4	0-0	0	1	1	3	0	8	0	0	0	0	0	-3	3PT%	3-9	33.3%
5	Justin Kier	G	30:10	3-12	0-4	1-1	1	4	5	0	2	7	3	0	5	2	2	-6	FT%	1-2	50%
14	Tye Fagan	G	24:31	3-8	0-1	0-0	1	3	4	1	0	6	2	2	0	0	1	8	2 <sup>nd</sup> FG%	13-32	40.6%
2	Sahvir Wheeler		34:05	4-15	0.2	2-2	1	1	2	1	2	10	7	2	0	0	2	-5	3PT%	1-7	14.3%
10	Toumani Camara		28:20	2-4	0-0	2-4	3	6	9	2	3	6	0	3	2	0	0	6	FT%	6-7	85.7%
4	Andrew Garcia		27:06	8-12	0-0	0-0	6	0	6	3	2	16	0	1	1	0	1	2	GM FG%	26-67	38.8%
0	K.D. Johnson		22:21	3-9	2-5	2-2	1	4	5	4	2	10	0	2	1	0	0	3	3PT%	4-16	25.0%
13	Jonathan Ned		02:47	0-1	0-0	0-0	1	0	1	1	0	0	0	0	0	0	0	-6	FT%	7-9	77.8%
23	Mikal Starks		05:55	0-0	0-0	0-0	0	1	1	0	0	0	0	0	1	0	0	6	Dead	Ball Rebo	runds: 1, 2
Tear	n						2	0	2			0		1							
Tota	ls			26-67	4-16	7-9	16	20	36	15	11	83	12	11	10	2	6	1			

	UK	UGA	Points from	HK	UGA	Period			
Biggest lead	7 (2 <sup>nd</sup> 7:13)	9 (185-37)	Turnovers	11	25	Period			
Best Scoring Run				36	44	_	1st	2nd	TOT
Lead Changes	10(2 7.13)		Second Chance		10	UK	27	35	62
	- 11	U		17		_			-
Times Tied	2		Fast Breaks	5	20	UGA	30	33	63
Time with Lead	12:56	25:10	Bench	46	26			-	

# **GAME 14 KENTUCKY 82, RV/RV LSU 69**



# GAME 15 **#9/8 ALABAMA 70, KENTUCKY 59**

									man 0												Allena	fance: 2
NC	244					01							0088									
	-							2020-	21 Me	n's Be	sketi	lac										
(anh	icky - 59		P.o.	cord: 5-	10 (4.4												Off	icials:	Mike I	Nance, Byr	on Jarrett,	Lee C
Verro	July - 30		- 100	FG	3P	FT	Re	bou	nds	For	de					Blo	cks			Shootin	na By Pe	eriod
NO.	Name		Min	M-A	M-A	M-A	OR		тот	PF	FD	TP	AS	то	ST	85	BA	+5-	195	FG%	9.24	37.5
12	Keion Brooks	Jr. F	17:42	2-7	0-1	0-0	1	2	3	4	0	4	1	1	1	0	1	-7		3PT%	3-5	60.0
30	Olivier Sarr	F	24:52	4-10	0-1	4-5	0	4	4	3	7	12	0	1	2	1	0	-12		FT%	11-13	84.6
2	Devin Askew	G	23:53	0-2	0-0	2-2	0	1	1	4	1	2	2	1	1	0	1	-10	2***	d FG%	10-30	33.3
3	Brandon Bosto	on Jr. G	30:55	2-9	0-0	4-4	1	5	6	3	2	8	1	2	0	0	1	-6		3PT%	3-9	33.3
10	Davion Mintz	G		5-11	2-5	0-0	2	3	5	3	2	12	4	4	1	1	1	-6		FT%	4-4	100
0	Jacob Toppin		20:57	0-1	0-0	0-0	0	5	5	1	0	0	0	1	1	0	0	-10	GA	#FG%	19-54	35.2
23	Isaiah Jackso	in	15:31	2-4	0-0	2-2	1	4	5	4	1	6	1	2	1	2	1	3	Ш	3PT%	6-14	42.9
11	Dontaie Allen		24:05	4-9	4-7	0-0	1	1	2	2	0	12	2	3	2	1	0	-10	L	FT%	15-17	88.2
55	Lance Ware		06:50	0-1	0-0	3-4	1	0	1	1	2	3	0	1	0	0	0	3		Dead	Ball Rebo	ounds:
Tear	n						0	2	2			0		1								
Tota	ıls			19-54	6-14	15-17	7	27	34	25	15	59	11	17	9	5	5	-11				
													Te	chn	ical	Fou	ls::N	ONE				
Maba	ıma - 70		Re	cord: 14	-3 (9-0	0							Te	schn	ical	Fou	ls::N					
				FG	3P	FT		bou		Fo	uls	тр			_		ocks	ONE			ng By Pe	
NO.	Name		Min	FG M-A	3P M-A	FT M-A	оя	DR	тот	PF	FD	ΤP	AS	то	ST	Blo	ocks BA	e/-	125	FG%	14-32	43.8
NO.	Name Alex Reese	F	Min 20:19	FG M-A 1-4	3P M-A 1-3	FT M-A 0-0	on 1	on 3	тот	PF 1	FD 3	3	AS 0	<b>TO</b>	ST	Blo BS	BA 0	4/* -1	120	FG% 3PT%	14-32 5-16	43.8 31.3
NO. 3 1	Name Alex Reese Herbert Jones	; G	Min 20:19 32:55	FG M-A 1-4 2-8	3P M-A 1-3 0-0	FT M-A 0-0 9-10	0R 1 2	3 7	тот 4 9	pr 1 2	3 8	3 13	AS 0 8	TO 0 4	ST 0 2	Blo BS 0 2	BA 0 2	+/- -1 9	ľ	FG% 3PT% FT%	14-32 5-16 2-2	43.8 31.3 100
NO. 3 1 5	Name Alex Reese Herbert Jones Jaden Shacke	Gelford G	Min 20:19 32:55 36:20	FG M-A 1-4 2-8 5-13	3P M-A 1-3 0-0 1-6	FT M-A 0-0 9-10 10-10	OR 1 2 1	3 7 4	4 9 5	PF 1 2 1	3 8 8	3 13 21	AS 0 8 1	TO 0 4 0	0 2 1	Blo 85 0 2	0 2	+/- -1 9	ľ	FG% 3PT% FT% d FG%	14-32 5-16 2-2 6-19	43.8 31.3 100 31.6
NO. 3 1 5	Name Alex Reese Herbert Jones Jaden Shacke Joshua Primo	Gelford G	Min 20:19 32:55 36:20 29:16	FG M-A 1-4 2-8 5-13 4-6	3P M-A 1-3 0-0 1-6 2-4	FT M-A 0-0 9-10 10-10 0-0	0R 1 2 1	3 7 4 2	4 9 5 2	1 2 1 0	3 8 8	3 13 21 10	0 8 1	0 4 0 2	0 2 1	Blo 85 0 2 0 2	0 2 1	+/- -1 9 14 7	ľ	FG% 3PT% FT% d FG% 3PT%	14-32 5-16 2-2 6-19 1-4	43.8 31.3 100 31.6 25.0
NO. 3 1 5 11 23	Name Alex Reese Herbert Jones Jaden Shacke Joshua Primo John Petty Jr.	Gelford G	Min 20:19 32:55 36:20 29:16 32:19	FG M-A 1-4 2-8 5-13 4-6 3-7	3P M-A 1-3 0-0 1-6 2-4 1-3	FT M-A 0-0 9-10 10-10 0-0 3-4	OR 1 2 1 0 0	3 7 4 2 4	4 9 5 2 4	PF 1 2 1 0 3	3 8 8 1 2	3 13 21 10	0 8 1 1 3	0 4 0 2 2	0 2 1 0	0 2 0 2 0	0 2 1 0 0	+/- -1 9 14 7	2**	FG% 3PT% FT% 4 FG% 3PT% FT%	14-32 5-16 2-2 6-19 1-4 22-26	43.8 31.3 100 31.6 25.0 84.6
NO. 3 1 5 11 23 13	Name Alex Reese Herbert Jones Jaden Shacke Joshua Primo John Petty Jr. Jahvon Quine	Gelford G	Min 20:19 32:55 36:20 29:16 32:19 16:54	FG M-A 1-4 2-8 5-13 4-6 3-7 1-5	3P M-A 1-3 0-0 1-6 2-4 1-3 1-2	FT M-A 0-0 9-10 10-10 0-0 3-4 2-2	OR 1 2 1 0 0 1	3 7 4 2 4	4 9 5 2 4 2	1 2 1 0 3 1	3 8 8 1 2	3 13 21 10 10 5	0 8 1 1 3	0 4 0 2 2 3	0 2 1 0 1	Blo 85 0 2 0 2 0	0 2 1 0 0	-1 9 14 7 13	2**	FG% 3PT% FT% d FG% 3PT% FT%	14-32 5-16 2-2 6-19 1-4 22-26 20-51	43.8 31.3 100 31.6 25.0 84.6 39.2
NO. 3 1 5 11 23 13	Alex Reese Herbert Jones Jaden Shacke Joshua Primo John Petty Jr. Jahvon Quine Keon Ellis	s G elford G b G . G erly	Min 20:19 32:55 36:20 29:16 32:19 16:54 12:40	FG M-A 1-4 2-8 5-13 4-6 3-7 1-5 1-2	3P M-A 1-3 0-0 1-6 2-4 1-3 1-2 0-1	FT M-A 0-0 9-10 10-10 0-0 3-4 2-2 0-0	OR 1 2 1 0 0 1 1 1	3 7 4 2 4 1	9 5 2 4 2	1 2 1 0 3 1 3	3 8 8 1 2 0	3 13 21 10 10 5 2	0 8 1 1 3 1 0	0 4 0 2 2 3	0 2 1 0 1	Blo 85 0 2 0 2 0 0	0 2 1 0 0 1	+/- -1 9 14 7 13 -4	2**	FG% 3PT% FT% 4 FG% 3PT% FT% 4 FG% 3PT% 3PT%	14-32 5-16 2-2 6-19 1-4 22-26 20-51 6-20	43.8 31.3 100 31.6 25.0 84.6 39.2 30.0
NO. 3 1 5 11 23 13 14 22	Alex Reese Herbert Jones Jaden Shacke Joshua Primo John Petty Jr. Jahvon Quine Keon Ellis Keon Ambrosi	s G elford G b G . G erly	Min 20:19 32:55 36:20 29:16 32:19 16:54 12:40 01:29	FG M-A 1-4 2-8 5-13 4-6 3-7 1-5 1-2 0-0	3P M-A 1-3 0-0 1-6 2-4 1-3 1-2 0-1 0-0	FT M-A 0-0 9-10 10-10 0-0 3-4 2-2 0-0 0-0	OR 1 2 1 0 0 1 1 0 0	DR 3 7 4 2 4 1 1 0	707 4 9 5 2 4 2 2	1 2 1 0 3 1 3 0	3 8 8 1 2 0 0	3 13 21 10 10 5 2	0 8 1 1 3 1 0	0 4 0 2 2 3 2	0 2 1 0 1 0	Bic 85 0 2 0 2 0 0 0	0 2 1 0 0 1 0 0 0	-1 9 14 7 13 -4 10	2**	FG% 3PT% FT% 4 FG% 3PT% FT% 4 FG% 3PT% FT%	14-32 5-16 2-2 6-19 1-4 22-26 20-51 6-20 24-28	43.8 31.3 100 31.6 25.0 84.6 39.2 30.0 85.7
NO. 3 1 5 11 23 13 14 22 4	Alex Reese Herbert Jones Jaden Shacke Joshua Primo John Petty Jr. Jahvon Quine Keon Ellis Keon Ambrosi Juwan Gary	s G elford G b G . G erly	Min 20:19 32:55 36:20 29:16 32:19 16:54 12:40 01:29 15:47	FG M-A 1-4 2-8 5-13 4-6 3-7 1-5 1-2 0-0 3-6	3P M-A 1-3 0-0 1-6 2-4 1-3 1-2 0-1 0-0 0-1	FT M-A 0-0 9-10 10-10 0-0 3-4 2-2 0-0 0-0 0-2	OR 1 2 1 0 0 1 1 0 0 0	3 7 4 2 4 1 1 0 3	TOT 4 9 5 2 4 2 2 0 3	1 2 1 0 3 1 3 0 2	8 8 1 2 0 0	3 13 21 10 10 5 2 6	0 8 1 1 3 1 0 0	0 4 0 2 2 3 2 0	ST 0 2 1 0 1 0 1 0 1	0 2 0 2 0 0 0 0 1	0 2 1 0 0 1 0 0	+/- -1 9 14 7 13 -4 10 -2 9	2**	FG% 3PT% FT% 4 FG% 3PT% FT% 4 FG% 3PT% FT%	14-32 5-16 2-2 6-19 1-4 22-26 20-51 6-20	43.8 31.3 100 31.6 25.0 84.6 39.2 30.0 85.7
NO. 3 1 5 11 23 13 14 22 4 33	Name Alex Reese Herbert Jones Jaden Shacke Joshua Primo John Petty Jr. Jahvon Quine Keon Ellis Keon Ambross Juwan Gary James Rojas	s G elford G b G . G erly	Min 20:19 32:55 36:20 29:16 32:19 16:54 12:40 01:29	FG M-A 1-4 2-8 5-13 4-6 3-7 1-5 1-2 0-0	3P M-A 1-3 0-0 1-6 2-4 1-3 1-2 0-1 0-0	FT M-A 0-0 9-10 10-10 0-0 3-4 2-2 0-0 0-0	OR 1 2 1 0 0 1 1 0 0 0 0	3 7 4 2 4 1 1 0 3	TOT 4 9 5 2 4 2 2 0 3	1 2 1 0 3 1 3 0	3 8 8 1 2 0 0	3 13 21 10 10 5 2 0 6	0 8 1 1 3 1 0	TO 0 4 0 2 2 3 2 0 1	0 2 1 0 1 0	Bic 85 0 2 0 2 0 0 0	0 2 1 0 0 1 0 0 0	-1 9 14 7 13 -4 10	2**	FG% 3PT% FT% 4 FG% 3PT% FT% 4 FG% 3PT% FT%	14-32 5-16 2-2 6-19 1-4 22-26 20-51 6-20 24-28	43.8 31.3 100 31.6 25.0 84.6 39.2 30.0 85.7
NO. 3 1 5 11 23 13 14 22 4 33 Tear	Name Alex Reese Herbert Jones Jaden Shacke Joshua Primo John Petty Jr. Jahvon Quine Keon Elis Keon Ambross James Rojas	s G elford G b G . G erly	Min 20:19 32:55 36:20 29:16 32:19 16:54 12:40 01:29 15:47	FG M-A 1-4 2-8 5-13 4-6 3-7 1-5 1-2 0-0 3-6 0-0	3P M-A 1-3 0-0 1-6 2-4 1-3 1-2 0-1 0-0 0-1 0-0	FT M-A 0-0 9-10 10-10 0-0 3-4 2-2 0-0 0-0 0-2 0-0	0R 1 2 1 0 0 1 1 1 0 0 0	3 7 4 2 4 1 1 0 3 0	707 4 9 5 2 4 2 2 0 3 0	1 2 1 0 3 1 3 0 2 2	3 8 8 1 2 0 0 1	3 13 21 10 10 5 2 0 6 0	0 8 1 1 3 1 0 0	TO 0 4 0 2 2 3 2 0 1 0 0	0 2 1 0 1 0 1 0	Blc 85 0 2 0 0 0 0 0 1 0	0 2 1 0 0 1 0 0 1 0 0 1 0 0	+/- 9 14 7 13 -4 10 -2 9 0	2**	FG% 3PT% FT% 4 FG% 3PT% FT% 4 FG% 3PT% FT%	14-32 5-16 2-2 6-19 1-4 22-26 20-51 6-20 24-28	43.8 31.3 100 31.6 25.0 84.6 39.2 30.0 85.7
NO. 3 1 5 11 23 13 14 22 4 33	Name Alex Reese Herbert Jones Jaden Shacke Joshua Primo John Petty Jr. Jahvon Quine Keon Elis Keon Ambross James Rojas	s G elford G b G . G erly	Min 20:19 32:55 36:20 29:16 32:19 16:54 12:40 01:29 15:47	FG M-A 1-4 2-8 5-13 4-6 3-7 1-5 1-2 0-0 3-6	3P M-A 1-3 0-0 1-6 2-4 1-3 1-2 0-1 0-0 0-1 0-0	FT M-A 0-0 9-10 10-10 0-0 3-4 2-2 0-0 0-0 0-2 0-0	OR 1 2 1 0 0 1 1 0 0 0 0	3 7 4 2 4 1 1 0 3	TOT 4 9 5 2 4 2 2 0 3	1 2 1 0 3 1 3 0 2 2	8 8 1 2 0 0	3 13 21 10 10 5 2 0 6	AS 0 8 1 1 3 1 0 0 0 0 0 14	TO 0 4 0 2 2 3 2 0 1 0 0 14	ST 0 2 1 0 1 0 1 0 1 0	Bid BS 0 2 0 0 0 0 1 0	0 2 1 0 0 1 0 0 1 0 5	+/1 9 14 7 13 -4 10 -2 9 0	2**	FG% 3PT% FT% 4 FG% 3PT% FT% 4 FG% 3PT% FT%	14-32 5-16 2-2 6-19 1-4 22-26 20-51 6-20 24-28	43.8 31.3 100 31.6 25.0 84.6 39.2 30.0 85.7
NO. 3 1 5 11 23 13 14 22 4 33 Tear	Name Alex Reese Herbert Jones Jaden Shacke Joshua Primo John Petty Jr. Jahvon Quine Keon Elis Keon Ambross James Rojas	s G elford G G G grity	Min 20:19 32:55 36:20 29:16 32:19 16:54 12:40 01:29 15:47	FG M-A 1-4 2-8 5-13 4-6 3-7 1-5 1-2 0-0 3-6 0-0	3P M-A 1-3 0-0 1-6 2-4 1-3 1-2 0-1 0-0 0-1 0-0	FT M-A 0-0 9-10 10-10 0-0 3-4 2-2 0-0 0-0 0-2 0-0	0R 1 2 1 0 0 1 1 1 0 0 0	3 7 4 2 4 1 1 0 3 0	707 4 9 5 2 4 2 2 0 3 0	1 2 1 0 3 1 3 0 2 2	3 8 8 1 2 0 0 1	3 13 21 10 10 5 2 0 6 0	AS 0 8 1 1 3 1 0 0 0 0 0 14	TO 0 4 0 2 2 3 2 0 1 0 0 14	ST 0 2 1 0 1 0 1 0 1 0	Bid BS 0 2 0 0 0 0 1 0	0 2 1 0 0 1 0 0 1 0 5	+/- 9 14 7 13 -4 10 -2 9 0	2**	FG% 3PT% FT% 4 FG% 3PT% FT% 4 FG% 3PT% FT%	14-32 5-16 2-2 6-19 1-4 22-26 20-51 6-20 24-28	43.8 31.3 100 31.6 25.0 84.6 39.2 30.0 85.7
NO. 3 1 5 11 23 13 14 22 4 33 Tear	Name Alex Reese Herbert Jones Jaden Shacke Joshua Primo John Petty Jr. Jahvon Quine Keon Elis Keon Ambross James Rojas	s G elford G b G . G erly	Min 20:19 32:55 36:20 29:16 32:19 16:54 12:40 01:29 15:47	FG M-A 1-4 2-8 5-13 4-6 3-7 1-5 1-2 0-0 3-6 0-0	3P M-A 1-3 0-0 1-6 2-4 1-3 1-2 0-1 0-0 0-1 0-0	FT M-A 0-0 9-10 10-10 0-0 3-4 2-2 0-0 0-0 0-2 0-0	0R 1 2 1 0 0 1 1 1 0 0 0	3 7 4 2 4 1 1 0 3 0 3 28	TOT 4 9 5 2 4 2 2 0 3 0 3 34	1 2 1 0 3 1 3 0 2 2 2 15	3 8 8 1 2 2 0 0 1 0	3 13 21 10 10 5 2 0 6 0	AS 0 8 1 1 3 1 0 0 0 0 14 Te	0 4 0 2 2 3 2 0 1 0 0 14	ST 0 2 1 0 1 0 1 0 1 0 6 ical	Bld BS 0 2 0 0 0 0 1 0 Fou	0 2 1 0 0 1 0 0 1 0 0 1 0 0 1 0 0 1 0 0 1 0 0 1 0 0 1 0 0 1 0 0 1 0 0 0 1 0 0 0 0 1 0	+/1 9 14 7 13 -4 10 -2 9 0	2**	FG% 3PT% FT% 4 FG% 3PT% FT% 4 FG% 3PT% FT%	14-32 5-16 2-2 6-19 1-4 22-26 20-51 6-20 24-28	43.8 31.3 100 31.6 25.0 84.6 39.2 30.0 85.7
NO. 3 1 5 11 23 13 14 22 4 33 Tear	Name Alex Reese Herbert Jones Jaden Shacke Joshua Primo John Petty Jr. Jahvon Quine Keon Ells Keon Ambross Juwan Gary James Rojas	s G elford G G G grity	Min 20:19 32:55 36:20 29:16 32:19 16:54 12:40 01:29 15:47 02:01	FG M-A 1-4 2-8 5-13 4-6 3-7 1-5 1-2 0-0 3-6 0-0	3P M-A 1-3 0-0 1-6 2-4 1-3 1-2 0-1 0-0 0-1 0-0 Foint	FT M-A 0-0 9-10 10-10 0-0 3-4 2-2 0-0 0-0 0-2 0-0	0R 1 2 1 0 0 1 1 1 0 0 0	3 7 4 2 4 1 1 0 3 0	TOT 4 9 5 2 4 2 2 0 3 0 3 34	1 2 1 0 3 1 3 0 2 2 2 15	3 8 8 1 2 2 0 0 1 0	3 13 21 10 10 5 2 0 6 0	0 8 1 1 3 1 0 0 0 0 0 14 Te	0 4 0 2 2 3 2 0 1 0 0 14	ST 0 2 1 0 1 0 1 0 6 ical	8ic 8s 0 2 0 0 0 0 0 1 0 0 Fou	0 2 1 0 0 1 0 0 1 0 1 0 1 0 1 1 0 1 1 0 1 1 0 1 1 0 1 1 0 1 1 0 1 1 0 1	+/1 9 14 7 13 -4 10 -2 9 0	2**	FG% 3PT% FT% 4 FG% 3PT% FT% 4 FG% 3PT% FT%	14-32 5-16 2-2 6-19 1-4 22-26 20-51 6-20 24-28	43.8 31.3 100 31.6 25.0 84.6 39.2 30.0 85.7
NO. 3 1 5 11 23 13 14 22 4 33 Tear Tota	Name Alex Reese Herbert Jones Jaden Shacke Joshua Primo John Petty Jr. Jahvon Quine Keon Ells Keon Ambross Juwan Gary James Rojas	s G elford G G G G rrly e-Hylton	Min 20:19 32:55 36:20 29:16 32:19 16:54 12:40 01:29 15:47 02:01	FG M-A 1-4 2-8 5-13 4-6 3-7 1-5 1-2 0-0 3-6 0-0 20-51	3P M-A 1-3 0-0 1-6 2-4 1-3 1-2 0-1 0-0 0-1 0-0 Foint	FT M-A 0-0 9-10 10-10 0-0 3-4 2-2 0-0 0-0 0-2 0-0 124-28	0R 1 2 1 0 0 1 1 1 0 0 0	08 3 7 4 2 4 1 1 0 3 0 3 28	TOT 4 9 5 2 4 2 2 0 3 0 3 34	1 2 1 0 3 1 3 0 2 2 2 15	3 8 8 1 2 2 0 0 1 0	3 13 21 10 10 5 2 0 6 0 70	AS 0 8 1 1 3 1 0 0 0 0 0 Te	0 4 0 2 2 3 2 0 1 0 0 14 schn	0 2 1 0 1 0 1 0 1 0 6 ical od 5 2nd	8 8 0 2 0 0 0 0 0 1 0 5 Fou	0 2 1 0 0 1 0 0 1 0 0 1 0 0 T ing	+/1 9 14 7 13 -4 10 -2 9 0	2**	FG% 3PT% FT% 4 FG% 3PT% FT% 4 FG% 3PT% FT%	14-32 5-16 2-2 6-19 1-4 22-26 20-51 6-20 24-28	43.8 31.3 100 31.6 25.0 84.6 39.2 30.0 85.7
NO. 3 1 5 11 23 13 14 22 4 33 Tear Tota	Name Alex Reese Herbert Jones Jaden Shacke Joshua Primo John Petty Jr. Jahvon Quine Keon Elis Keon Ambrosi Juwan Gary James Rojas n	s G elford G G G G rrly e-Hylton	Min 20:19 32:55 36:20 29:16 32:19 16:54 12:40 01:29 15:47 02:01 Ban 11 (2 <sup>nd</sup> 10(2 <sup>nd</sup>	FG M-A 1-4 2-8 5-13 4-6 3-7 1-5 1-2 0-0 3-6 0-0 20-51	3P MA 1-3 0-0 1-6 2-4 1-3 1-2 0-1 0-0 0-1 0-0 0-1 0-0 Point Turns Paint	FT M-A 0-0 9-10 10-10 0-0 3-4 2-2 0-0 0-0 0-2 0-0 124-28	0R 1 2 1 0 0 1 1 1 0 0 0 0 6	3 7 4 2 4 1 1 0 3 0 3 28	TOT 4 9 5 2 4 2 2 0 3 0 3 34	1 2 1 0 3 1 3 0 2 2 15 15	3 8 8 1 2 2 0 0 1 0	3 13 21 10 10 5 2 0 6 0	AS 0 8 1 1 3 1 0 0 0 0 0 Te	0 4 0 2 2 3 2 0 1 0 0 14 schn	ST 0 2 1 0 1 0 1 0 6 ical	8 8 0 2 0 0 0 0 0 1 0 5 Fou	0 2 1 0 0 1 0 0 1 0 1 0 1 0 1 1 0 1 1 0 1 1 0 1 1 0 1 1 0 1 1 0 1 1 0 1	+/1 9 14 7 13 -4 10 -2 9 0	2**	FG% 3PT% FT% 4 FG% 3PT% FT% 4 FG% 3PT% FT%	14-32 5-16 2-2 6-19 1-4 22-26 20-51 6-20 24-28	43.8 31.3 100 31.6 25.0 84.6 39.2 30.0 85.7
NO. 3 1 5 11 23 13 14 22 4 33 Tear Tota Bigg	Name Alex Reese Herbert Jones Jaden Shacke Joshua Primo John Petty Jr. Jahvon Quine Keon Elis Keon Ambrosi Juwan Gary James Rojas nis  est lead Scoring Run	Gelford G G G G G Hylton  UK 2 (2 <sup>nd</sup> 12:48) 8(1 <sup>st</sup> 9:21)	Min 20:19 32:55 36:20 29:16 32:19 16:54 12:40 01:29 15:47 02:01 Ban 11 (2 <sup>nd</sup>	FG M-A 1-4 2-8 5-13 4-6 3-7 1-5 1-2 0-0 3-6 0-0 20-51	3P MA 1-3 0-0 1-6 2-4 1-3 1-2 0-1 0-0 0-1 0-0 0-1 0-0 Point Turni Paint Seco	FT M-A 0-0 9-10 10-10 0-0 3-4 2-2 0-0 0-0 0-2 0-0 124-28	0R 1 2 1 0 0 1 1 1 0 0 0 0 6	0R 3 7 4 2 4 1 1 0 3 0 3 28	TOT 4 9 5 2 4 2 2 2 0 3 3 0 3 3 4 K B	1 2 1 0 3 1 3 0 2 2 2 15 arma 20 28	3 8 8 1 2 2 0 0 1 0 P	3 13 21 10 10 5 2 0 6 0 70	AS 0 8 1 1 3 1 0 0 0 0 14 Te	0 4 0 2 2 3 2 0 1 0 0 14 schn	0 2 1 0 1 0 1 0 1 0 6 ical od 5 2nd	8 Blo 85 0 2 0 0 0 0 0 1 0 0 5 Four TO	0 2 1 0 0 1 0 0 1 0 0 1 0 0 T ing	+/1 9 14 7 13 -4 10 -2 9 0	2**	FG% 3PT% FT% 4 FG% 3PT% FT% 4 FG% 3PT% FT%	14-32 5-16 2-2 6-19 1-4 22-26 20-51 6-20 24-28	43.8 31.3 100 31.6 25.0 84.6 39.2 30.0 85.7

# GAME 16 KENTUCKY at #18/17 MISSOURI

NC	<b>ДАД</b>					•	020	Baskett entuck 33/21 Mizz 2020-21 N	y at I	Miss ra, C	uout	ri								Game Du Attend	me: 6:00 f iration: 2: lance: 3,0
Centu	acky - 70		Re	cord: 5-	11 (4-5	)									Of	ficials	Tony (	Sreer	ne, K.B. Bur	dett Jr., D	oug Sirmo
				FG	3P	FT	Ret	bounds	Fo	uls	_	ΔS	TΩ	ST	Blo	cks			Shootin	ng By Pi	eriod
NO.	Name		Min	M-A	M-A	M-A	OR	DR TOT	PF	FD	TP	AS	10	ST	BS	BA	+/-	125	FG%	10-28	35.79
23	Isaiah Jackson	n F	34:00	3-6	0-0	2-4	0	10 10	3	4	8	2	2	3	4	0	0		3PT%	3-10	30.09
30	Olivier Sarr	F	11:44	4-6	1-1	0-0	1	1 2	5	2	9	2	2	1	0	1	1		FT%	4-8	509
2	Devin Askew	G	31:41	2-8	0-1	3-5	0	3 3	4	4	7	4	2	0	1	1	-12	2n	d FG%	16-27	59.39
3	Brandon Bosto	ın Jr. G	29:16	4-9	2-3	0-0	1	2 3	5	1	10	2	0	1	0	1	0	Г	3PT%	6-10	60.09
	Davion Mintz	G	33:23	6-12	4-9	2-3		2 2	2	2	18	2	3	2	1	0	-3		FT%	5-8	62.59
55	Lance Ware		28:38	3-4	0-0	2-4	2	8 10	4	3	8	0	3	0	3	0	-7	GI	M FG%	26-55	47.39
12	Keion Brooks	Jr.	23:07	4-8	2-4	0-0	1	5 6	1	0	10	1	4	0	0	0	7	П	3PT%	9-20	45.09
11	Dontaie Allen		07:05	0-2	0-2	0-0	1	0 1	0	0	0	0	1	0	0	0	-8	1	FT%	9-16	56.39
21	Cam'Ron Fleto	cher	01:06	0-0	0-0	0-0	0	0 0	0	0	0	0	0	0	0	0	-3	_	Dead	Ball Rebo	ounds: 3,
Fear	n					Í	0	2 2			0		0								
Tota	da			26-55	0.00			33 39	0.4	40	70	13	17	7	9						
	nuri - 75		Re				6	33 39	24			nnica		•		3 w 2 <sup>n</sup>	-5 9:10				
lisso	ouri - 75			cord: 12	3P	FT	Re	bound	s F	ouls		nnica		•	Aske	w 2 <sup>n</sup>	<sup>1</sup> 9:10			ng By Pe	
NO.	ouri - 75 Name		Min	FG M-A	3P M-A	FT M-A	Re	ebound on to	s Fi	ouls FD	Tech	AS	TO	uls:/	Aske Bk Bs	w 2 <sup>n</sup> ocks	9:10 +/-	111	FG%	16-37	43.29
NO.	Name Jeremiah Tilmi		Min 28:50	FG M-A 3-8	3P M-A 0-0	FT M-A 2-7	Re on 2	ebound on to	s Fi	ouls FD	TP 8	AS 0	TO 3	ST 0	Bld BS	w 2 <sup>n</sup> ocks	*/- 8	120	FG% 3PT%	16-37 7-11	43.29 63.69
NO. 23 24	Name Jeremiah Tilmi Kobe Brown	F	Min 28:50 09:50	FG M-A 3-8 0-2	3P M-A 0-0 0-2	FT M-A 2-7 0-0	Re on 2	be to	S Fi	ouls FD 6	TP 8 0	AS 0 0	TO 3	ST 0	Ble BS 1 0	w 2 <sup>n</sup> ocks BA 3	9:10 +/- 8 -5	ľ	FG% 3PT% FT%	16-37 7-11 1-4	43.29 63.69 259
NO. 23 24	Name Jeremiah Tilmi Kobe Brown Xavier Pinson	F	Min 28:50 09:50 31:46	FG M-A 3-8 0-2 5-14	3P M-A 0-0 0-2 2-3	FT M-A 2-7 0-0 2-3	Re on 2 0 0	3 5 0 0	3 4 2	6 0	TP 8 0 14	AS 0 0 4	TO 3 1 3	ST 0 1 3	Bk ss 1 0 0	ocks BA 3 1 2	9:10 +/- 8 -5 2	ľ	FG% 3PT% FT%	16-37 7-11 1-4 8-24	43.29 63.69 259 33.39
NO. 23 24 1 4	Name Jeremiah Tilmi Kobe Brown Xavier Pinson Javon Pickett	F G	Min 28:50 09:50 31:46 17:37	FG M-A 3-8 0-2 5-14 2-5	3P M-A 0-0 0-2 2-3 0-0	FT M-A 2-7 0-0 2-3 0-0	Re on 2 0 0 0 0	3 5 0 0 0 0 3 3	3 Fr PF 3 4 2 2 0	6 0 1	TP 8 0 14 4	AS 0 0 4 0	TO 3 1 3 0	ST 0 1 3 0	Ble Bs 1 0 0	w 2 <sup>n</sup> ocks BA 3 1 2 0	9:10 +/- 8 -5 2 7	ľ	FG% 3PT% FT% d FG% 3PT%	16-37 7-11 1-4 8-24 2-10	43.29 63.69 259 33.39 20.09
NO. 23 24 1 4 12	Name Jeremiah Tilmi Kobe Brown Xavier Pinson Javon Pickett Dru Smith	F	Min 28:50 09:50 31:46 17:37 37:24	FG M-A 3-8 0-2 5-14 2-5 6-11	3P M-A 0-0 0-2 2-3 0-0 2-3	FT M-A 2-7 0-0 2-3 0-0 12-14	Re on 2 0 0 0 2	3 5 0 0 0 0 3 3 5 7	S Fr PF 3 4 2 2 0 3	6 0 1 0	TP 8 0 14 4 26	AS 0 0 4 0 5	TO 3 1 3 0	ST 0 1 3 0 2	Ble BS 1 0 0 0	w 2 <sup>n</sup> BA 3 1 2 0 1	#/- 8 -5 2 7	2 <sup>n</sup>	FG% 3PT% FT% d FG% 3PT% FT%	16-37 7-11 1-4 8-24 2-10 17-22	43.29 63.69 259 33.39 20.09 77.39
NO. 23 24 1 4 12 5	Name Jeremiah Tilmi Kobe Brown Xavier Pinson Javon Pickett Dru Smith Mitchell Smith	F G	Min 28:50 09:50 31:46 17:37 37:24 28:25	FG M-A 3-8 0-2 5-14 2-5 6-11 1-7	3P M-A 0-0 0-2 2-3 0-0 2-3 1-6	FT M-A 2-7 0-0 2-3 0-0 12-14 2-2	Re on 2 0 0 2 3	3 5 0 0 0 0 3 3 5 7 9 12	3 4 2 3 3 2 3	0 1 0 10 3	TP 8 0 14 4 26 5	AS 0 0 4 0 5 2	TO 3 1 3 0 1 2	ST 0 1 3 0 2 1	Bld BS 1 0 0 0 0	3 1 2 0 1 0	9:10 +/- 8 -5 2 7 2	2 <sup>n</sup>	FG% 3PT% FT% d FG% 3PT% FT%	16-37 7-11 1-4 8-24 2-10 17-22 24-61	43.29 63.69 259 33.39 20.09 77.39 39.39
NO. 23 24 1 4 12 5	Name Jeremiah Tilmi Kobe Brown Xarvier Pinson Javon Pickon Javon Pickon Dru Smith Mitchell Smith Mark Smith	F G	Min 28:50 09:50 31:46 17:37 37:24 28:25 26:08	FG M-A 3-8 0-2 5-14 2-5 6-11 1-7 4-10	2-3 (5-3 3P M-A 0-0 0-2 2-3 0-0 2-3 1-6 3-5	FT M-A 2-7 0-0 2-3 0-0 12-14 2-2 0-0	Re on 2 0 0 0 2 3 0	Bbound  DR TO  3 5  0 0  0 0  3 3  5 7  9 12  2 2	3 4 2 3 3 2 3 3	6 0 1 0 10 3	TP 8 0 14 4 26 5	0 0 4 0 5 2	TO 3 1 3 0 1 2	ST 0 1 3 0 2 1 1	Ble 85 1 0 0 0 0 0 0 0 0	3 1 2 0 1 0 2	9:10 #/- 8 -5 2 7 2 3 4	2 <sup>n</sup>	FG% 3PT% FT% d FG% 3PT% FT% M FG% 3PT%	16-37 7-11 1-4 8-24 2-10 17-22 24-61 9-21	43.29 63.69 259 33.39 20.09 77.39 39.39 42.99
NO. 23 24 1 4 12 5 13 2	Name Jeremiah Tilm. Kobe Brown Xavier Pinson Javon Pickett Dru Smith Mischell Smith Drew Buggs	F G	Min 28:50 09:50 31:46 17:37 37:24 28:25 26:08 08:23	FG MA 3-8 0-2 5-14 2-5 6-11 1-7 4-10 1-2	3P M-A 0-0 0-2 2-3 0-0 2-3 1-6 3-5 0-1	FT M-A 2-7 0-0 2-3 0-0 12-14 2-2 0-0 0-0	Re on 2 0 0 0 2 3 0 0	3 5 0 0 0 0 3 3 5 7 9 12 2 2 1 1 1	5 Fit PFF 3 4 2 2 3 3 2 3 0 0	0 1 0 10 3 0 0	TP 8 0 14 4 26 5 11 2	0 0 4 0 5 2 1 1	TO 3 1 3 0 1 2 0 1 1	ST 0 1 3 0 2 1 1 0	Ble 88 1 0 0 0 0 0 0 0 0 0 0	3 1 2 0 1 0 2 0	#/- 8 -5 2 7 2 3 4	2 <sup>n</sup>	FG% 3PT% FT% FG% 3PT% FT% M FG% 3PT% FT%	16-37 7-11 1-4 8-24 2-10 17-22 24-61 9-21 18-26	43.29 63.69 259 33.39 20.09 77.39 39.39 42.99 69.29
NO. 23 24 1 4 12 5 13 2 42	Name Jeremiah Titru Kobe Brown Xavier Pinson Javon Pickett Dru Smith Mitchell Smith Mark Smith Drew Buggs Parker Braun	F G	Min 28:50 09:50 31:46 17:37 37:24 28:25 26:08	FG M-A 3-8 0-2 5-14 2-5 6-11 1-7 4-10	2-3 (5-3 3P M-A 0-0 0-2 2-3 0-0 2-3 1-6 3-5	FT M-A 2-7 0-0 2-3 0-0 12-14 2-2 0-0	Record 2 0 0 0 2 3 0 0 1	sbound per to 3 5 0 0 0 0 3 3 5 7 9 12 2 2 1 1 2 3	5 Fit PFF 3 4 2 2 3 3 2 3 0 0	6 0 1 0 10 3	TP 8 0 14 4 26 5 11 2 5	0 0 4 0 5 2	TO 3 1 3 0 1 2 0 1 1 1	ST 0 1 3 0 2 1 1	Ble 85 1 0 0 0 0 0 0 0 0	3 1 2 0 1 0 2	9:10 #/- 8 -5 2 7 2 3 4	2 <sup>n</sup>	FG% 3PT% FT% FG% 3PT% FT% M FG% 3PT% FT%	16-37 7-11 1-4 8-24 2-10 17-22 24-61 9-21	43.29 63.69 259 33.39 20.09 77.39 39.39 42.99 69.29
NO. 23 24 1 4 12 5 13 2 42 Tear	Name Jeremiah Tilmi Kobe Brown Xavier Pinson Javon Pickett Dru Smith Mitchell Smith Mark Smith Drew Buggs Parker Braun	F G	Min 28:50 09:50 31:46 17:37 37:24 28:25 26:08 08:23	FG M-A 3-8 0-2 5-14 2-5 6-11 1-7 4-10 1-2 2-2	3P M-A 0-0 0-2 2-3 0-0 2-3 1-6 3-5 0-1 1-1	FT M-A 2-7 0-0 2-3 0-0 12-14 2-2 0-0 0-0	Record 2 0 0 0 2 3 0 0 1 2	3 5 0 0 0 0 3 3 5 7 9 12 2 2 1 1 2 3 2 4	3 4 4 2 3 3 3 3 3 3 1 1 1 1 1 1 1 1 1 1 1 1 1	0 10 3 0 0 3	TP 8 0 14 4 26 5 11 2 5	AS 0 0 4 0 5 2 1 1 0	TO 3 1 3 0 1 2 0 1 1 1 0	ST 0 1 3 0 2 1 1 0 0 0	Bkc 85 1 0 0 0 0 0 0 0 0 2	0 1 0 2 0 0 0	9:10 #/- 8 -5 2 7 2 3 4 3 1	2 <sup>n</sup>	FG% 3PT% FT% FG% 3PT% FT% M FG% 3PT% FT%	16-37 7-11 1-4 8-24 2-10 17-22 24-61 9-21 18-26	43.29 63.69 259 33.39 20.09 77.39 39.39 42.99 69.29
NO. 23 24 1 4 12 5 13 2 42	Name Jeremiah Tilmi Kobe Brown Xavier Pinson Javon Pickett Dru Smith Mitchell Smith Mark Smith Drew Buggs Parker Braun	F G	Min 28:50 09:50 31:46 17:37 37:24 28:25 26:08 08:23	FG MA 3-8 0-2 5-14 2-5 6-11 1-7 4-10 1-2	3P M-A 0-0 0-2 2-3 0-0 2-3 1-6 3-5 0-1	FT M-A 2-7 0-0 2-3 0-0 12-14 2-2 0-0 0-0	Record 2 0 0 0 2 3 0 0 1 2	3 5 0 0 0 0 3 3 5 7 9 12 2 2 1 1 2 3 2 4	3 4 4 2 3 3 3 3 3 3 1 1 1 1 1 1 1 1 1 1 1 1 1	0 1 0 10 3 0 0	TP 8 0 14 4 26 5 11 2 5	AS 0 0 4 0 5 2 1 1 0 13	TO 3 1 3 0 1 2 0 1 1 1 0 12	ST 0 1 3 0 2 1 1 0 0 0	Ble 88 1 0 0 0 0 0 0 0 0 0 0	0 0 1 0 0 0 0 0 0 0 0 0 0 0 0 0 0 0 0 0	*/- 8 -5 2 7 2 3 4 3 1	2 <sup>n</sup>	FG% 3PT% FT% FG% 3PT% FT% M FG% 3PT% FT%	16-37 7-11 1-4 8-24 2-10 17-22 24-61 9-21 18-26	43.29 63.69 259 33.39 20.09 77.39 39.39 42.99 69.29
NO. 23 24 1 4 12 5 13 2 42 Tear	Name Jeremiah Tilmi Kobe Brown Xavier Pinson Javon Pickett Dru Smith Mitchell Smith Mark Smith Drew Buggs Parker Braun	F G	Min 28:50 09:50 31:46 17:37 37:24 28:25 26:08 08:23	Cord: 12 FG M-A 3-8 0-2 5-14 2-5 6-11 1-7 4-10 1-2 2-2	3P M-A 0-0 0-2 2-3 0-0 2-3 1-6 3-5 0-1 1-1	FT M-A 2-7 0-0 2-3 0-0 12-14 2-2 0-0 0-0 0-0 18-26	Re on 2 0 0 0 2 3 0 0 1 2 10	bound pre to 3 5 0 0 0 0 0 3 3 5 7 9 12 2 1 1 1 2 3 2 4 27 33	3 Fi 4 2 2 3 3 3 1 1 1 1 1 1 1 1 1 1 1 1 1 1 1	0 1 0 0 3 0 0 3 3 23	TP 8 0 14 4 26 5 11 2 5 0 75	AS 0 0 4 0 5 2 1 1 0 0 13 Te	TO 3 1 3 0 1 2 0 1 1 1 1 0 12 schm	ST 0 1 3 0 2 1 1 0 0 0 8 sical	Ble 85 1 0 0 0 0 0 0 0 2 3 Fou	0 2 0 0 0 0 0 0 0 0 0 0 0 0 0 0 0 0 0 0	#/- 8 -5 2 7 2 3 4 3 1	2 <sup>n</sup>	FG% 3PT% FT% FG% 3PT% FT% M FG% 3PT% FT%	16-37 7-11 1-4 8-24 2-10 17-22 24-61 9-21 18-26	43.29 63.69 259 33.39 20.09 77.39 39.39 42.99 69.29
NO. 23 24 1 4 12 5 13 2 42 Tear	Name Jeremiah Tilmi Kobe Brown Kobe Brown Javon Pickett Dru Smith Mark Smith Drew Buggs Parker Braun n	F G G G G	Min 28:50 09:50 31:46 17:37 37:24 28:25 26:08 08:23 11:37	FG M-A 3-8 0-2 5-14 2-5 6-11 1-7 4-10 1-2 2-2	2-3 (5-3 3P M-A 0-0 0-2 2-3 0-0 2-3 1-6 3-5 0-1 1-1	FT MA 2-7 0-0 2-3 0-0 12-14 2-2 0-0 0-0 0-0 18-26 from	Re on 2 0 0 0 2 3 0 0 1 2 10	bound  be to 3 5 0 0 0 0 3 3 5 7 9 12 2 2 1 1 2 3 2 4 27 3	S Fit PF F F F F F F F F F F F F F F F F F F	0 1 1 0 3 0 0 3 3 5 23	TP 8 0 14 4 26 5 11 2 5 0 75	AS 0 0 4 0 5 2 1 1 0 13	TO 3 1 3 0 1 2 0 1 1 1 0 12 echn	ST 0 1 3 0 2 1 1 0 0 0 8 ical	Bk	0 2 0 0 0 0 0 0 0 0 0 0 0 0 0 0 0 0 0 0	#/- 8 -5 2 7 2 3 4 3 1	2 <sup>n</sup>	FG% 3PT% FT% FG% 3PT% FT% M FG% 3PT% FT%	16-37 7-11 1-4 8-24 2-10 17-22 24-61 9-21 18-26	43.29 63.69 259 33.39 20.09 77.39 39.39 42.99 69.29
NO. 23 24 1 4 12 5 13 2 42 Tear Tota	Name Jeremiah Tilmi Kobe Brown Xavier Pinson Javon Pickett Dru Smith Mitchell Smith Drew Buggs Parker Braun Th	F G G G G G G G G G G G G G G G G G G G	Min 28:50 09:50 31:46 17:37 37:24 28:25 26:08 08:23 11:37 MIZZC	GOORD: 12 FG MA 3-8 0-2 5-14 2-5 6-11 1-7 4-10 1-2 2-2 24-61	3P M-A 0-0 0-2 2-3 0-0 2-3 1-6 3-5 0-1 1-1	FT MA 2-7 0-0 2-3 0-0 12-14 2-2 0-0 0-0 0-0 18-26 from	Re on 2 0 0 0 2 3 0 0 1 2 10	bound pre to 3 5 0 0 0 0 0 3 3 5 7 9 12 2 1 1 1 2 3 2 4 27 33	3 Fi 4 2 2 3 3 3 1 1 1 1 1 1 1 1 1 1 1 1 1 1 1	0 1 1 0 1 0 0 3 0 0 3 3 5 23	7P 8 0 14 4 26 5 11 2 5 0 75	AS 0 0 4 0 5 2 1 1 0 Te	TO 3 1 3 0 1 2 0 1 1 1 0 1 2 echn	ST 0 1 3 0 2 1 1 0 0 0 st 2 erio	Ble BS 1 0 0 0 0 0 0 0 2 2 3 Four dd Sco	9 Is::N	#/- 8 -5 2 7 2 3 4 3 1	2 <sup>n</sup>	FG% 3PT% FT% FG% 3PT% FT% M FG% 3PT% FT%	16-37 7-11 1-4 8-24 2-10 17-22 24-61 9-21 18-26	43.29 63.69 259 33.39 20.09 77.39 39.39 42.99 69.29
NO. 23 24 1 4 12 5 13 2 42 Tear Tota	Name Jeremiah Tilmi Kobe Brown Xavier Pinson Javon Pickett Dru Smith Mitchell Smith Drew Buggs Parker Braun Th	F G G G G G G G G G G G G G G G G G G G	Min 28:50 09:50 31:46 17:37 37:24 28:25 26:08 08:23 11:37	3-8 0-2 5-14 2-5 6-11 1-7 4-10 1-2 2-2 24-61	23 (53 3P M-A 0-0 0-2 2-3 1-6 3-5 0-1 1-1 9-21	FT MA 2-7 0-0 2-3 0-0 12-14 2-2 0-0 0-0 0-0 18-26 from	Record 2 0 0 0 2 3 0 0 1 1 2 10	bound  bit To  3 5  0 0  0 0  3 3  5 7  9 12  2 2  1 1  2 3  2 4  27 3	S Fit PF	0 1 1 0 1 0 0 3 0 0 3 3 5 23	7P 8 0 14 4 26 5 11 2 5 0 75	AS 0 0 4 0 5 2 1 1 0 0 13 Te	TO 3 1 3 0 1 2 0 1 1 1 0 1 2 echn	ST 0 1 3 0 2 1 1 0 0 0 st 2 erio	Bk	0 2 0 0 0 0 0 0 0 0 0 0 0 0 0 0 0 0 0 0	#/- 8 -5 2 7 2 3 4 3 1	2 <sup>n</sup>	FG% 3PT% FT% FG% 3PT% FT% M FG% 3PT% FT%	16-37 7-11 1-4 8-24 2-10 17-22 24-61 9-21 18-26	43.2% 63.6% 25% 33.3% 20.0% 77.3% 39.3% 42.9% 69.2%
NO. 23 24 1 4 12 5 13 2 42 Tear Tota	Name Jeremish Tilm Kobe Brown Xavier Pinson Javon Pickett Dru Smith Mitchell Smith Drew Buggs Parker Braun Isls Isls Isls Isls Isls Isls Isls Isl	KENT 0 (1 <sup>st</sup> 20:00) 8(2 <sup>nd</sup> 18:05)	Min 28:50 09:50 31:46 17:37 37:24 28:25 26:08 08:23 11:37 MIZZC	FG MA 3-8 0-2 5-14 2-5 6-11 1-7 4-10 1-2 2-2 24-61	23 (53 3P M-A 0-0 0-2 2-3 1-6 3-5 0-1 1-1 9-21	FT M-A 2-7 0-0 2-3 0-0 12-14 2-2 0-0 0-0 18-26 from vers	Record 2 0 0 0 2 3 0 0 1 1 2 10	3 5 0 0 0 0 0 3 3 5 7 9 12 2 2 1 1 1 2 3 2 4 27 3 3	3 3 4 4 2 2 3 3 3 1 1 1 1 1 1 1 1 1 1 1 1 1 1 1	0 1 1 0 0 3 3 5 23	TP 8 0 14 4 26 5 11 2 5 0 75	AS 0 0 4 0 5 2 1 1 0 Te	TO 3 1 3 0 1 2 0 1 1 1 1 2 schn	ST 0 1 3 0 2 1 1 0 0 0 8 ical erio st 2 2 7	Ble BS 1 0 0 0 0 0 0 0 2 2 3 Four dd Sco	9 Is::N	#/- 8 -5 2 7 2 3 4 3 1	2 <sup>n</sup>	FG% 3PT% FT% FG% 3PT% FT% M FG% 3PT% FT%	16-37 7-11 1-4 8-24 2-10 17-22 24-61 9-21 18-26	43.25 63.65 255 33.35 20.05 77.35 39.35 42.95 69.25

# **GAME 17** #11/10 TENNESSEE 82, KENTUCKY 71

								Basket											Game Da	ime: 8:00 l uration: 2
w	2020						02	05/21 Rup	p Aren	a, Lex	ingtor								Attend	dance: 3,0
٠	*							2020-21 5	len's B	asket	ball					OHI-		oua Shows, Joe	Lindren 6	Autological Street
enne	essee - 82		Re	cord: 13	3-4 (6-4	n										Oille		ong unions, our	Lindsey, F	MILK LIFE
				FG	3P	FT	Re	bound:	Fo	uls	ΤP	ΔS	то		Blo	cks	+/-	Shooti	ng By P	eriod
NO.	Name		Min	M-A	M-A	M-A	on	DR TO	PF	FD	IP	AS	10	51	88	BA	+/-	1st FG%	15-34	44.19
10	John Fulkerson	n F	09:47	0-3	0-0	0-0	0	3 3	4	3	0	1	0	0	0	0	7	3PT%	2-13	15.49
	Yves Pons	F		3-8	0-3	0-0	2	3 5	2	3	6	0	1	1	1	0	6	FT%	2-3	66.79
11	Jaden Springer	G	34:36	9-17	1-4	4-4	0	5 5	4	2	23	0	4	1	2	1	15	2 <sup>nd</sup> FG%	17-34	50.09
	Santiago Vesco			1-3	1-2	0-0	0	2 2	2	2	3	5	3	1	0	1	20	3PT%	3-6	50.09
45	Keon Johnson	G	27:47	9-16	0-1	9-11	0	4 4	3	6	27	3	0	1	1	2	13	FT%	11-12	91.79
12	Victor Bailey Jr.		24:26	4-8	1-3	0-0	1	3 4	1	0	9	1	0	0	0	0	-9	GM FG%	32-68	47.19
13	Olivier Nkamho	oua	02:52	1-2	0-0	0-0	0	0 0	2	1	2	0	0	0	0	0	2	3PT%	5-19	26.39
5	Josiah-Jordan	James	28:48	4-10	2-6	0-0	3	7 10	2	0	10	0	2	1	2	0	16	FT%	13-15	86.75
33	Uros Plavsic		03:20	0-0	0-0	0-0	1	0 1	1	0	0	0	0	0	0	0	-3	Dead	Ball Reb	ounds: 0.
55	E.J. Anosike		12:08	1-1	0-0	0-0	0	0 0	1	1	2	0	1	0	0	0	-12			
Tear	n						4	3 7	Т		0		0							
Tota	ıls			32-68	5-19	13-15	11	30 41	22	18	82	10 Te	11 echn	5 ical	6 Fou	4 ls::N	11 ONE			
	ils icky - 71		Re	cord: 5-	12 (4-6	5)						Т		ical	Fou	ls::N		Shoot	na Pu D	ariod
Centu			Re			) FT	Re	bounds	Fo	uls rn	TP				Fou	_		Shooti	ng By P	
Centu	icky - 71	ı F	Min	cord: 5-	12 (4-6 3P	5)	Re	bound	Fo	uls	ТP	Т	то	ST	Fou	ls::N	ONE			35.19
NO.	ncky - 71 Name	F	Min 12:22	FG M-A	12 (4-6 3P M-A	FT M-A	Re	bound:	Fo	uls		AS	<b>TO</b>	ST 0	Fou Blo Bs	cks	+/-	1st FG%	13-37	35.19 33.39
NO.	neky - 71 Name Isaiah Jackson		Min 12:22 26:57	FG M-A 2-2	12 (4-6 3P M-A 0-0 2-2	FT M-A 0-0	Re on	bound:	For pr	iuls FD	TP 4	AS 0	TO 0 4	ST 0	Blo BS 0	cks BA	+/- -8	1# FG% 3PT% FT%	13-37 3-9 13-15	35.19 33.39 86.79
NO. 23 30	Name Isaiah Jackson Olivier Sarr	F	Min 12:22 26:57 32:40	FG M-A 2-2 5-9	12 (4-6 3P M-A 0-0	FT M-A 0-0 2-2	Re on 1 1	bounds on to 0 1 4 5	For pr 2 4 1	0 5 3	TP 4 14 14	AS 0 1 4	TO 0 4 2	ST 0 1 2	Blo BS 0 1 0	cks BA 0 0	+/- -8 1 -14	1st FG% 3PT% FT% 2 <sup>nd</sup> FG%	13-37 3-9 13-15 12-28	35.19 33.39 86.79 42.99
NO. 23 30 2	Name Isaiah Jackson Olivier Sarr Devin Askew	F G n Jr. G	Min 12:22 26:57	FG M-A 2-2 5-9 5-7	12 (4-6 3P M-A 0-0 2-2 1-2	FT M-A 0-0 2-2 3-3	Re on 1	bound: pr TO 0 1 4 5 5 5	For pr	ro 0 5	TP 4 14	AS 0	TO 0 4	ST 0	Blo BS 0	cks BA 0	+/- -8 1	1# FG% 3PT% FT%	13-37 3-9 13-15	35.19 33.39 86.79 42.99 12.59
NO. 23 30 2 3 10	Name Isaiah Jackson Olivier Sarr Devin Askew Brandon Boston	F G n Jr. G	Min 12:22 26:57 32:40 26:03	FG M-A 2-2 5-9 5-7 2-11	12 (4-6 3P M-A 0-0 2-2 1-2 0-2	FT M-A 0-0 2-2 3-3 2-2	Re or 1 1 0 2	bound: pit TO 0 1 4 5 5 5 2 4	2 4 1	0 5 3	TP 4 14 14 6	AS 0 1 4 0	TO 0 4 2	ST 0 1 2	Blo BS 0 1 0	cks BA 0 0 0 2	+/- -8 1 -14	1 <sup>st</sup> FG% 3PT% FT% 2 <sup>nd</sup> FG% 3PT%	13-37 3-9 13-15 12-28 1-8	35.19 33.39 86.79 42.99 12.59
NO. 23 30 2 3 10	Name Isaiah Jackson Olivier Sarr Devin Askew Brandon Boston Davion Mintz	F G n Jr. G	Min 12:22 26:57 32:40 26:03 27:04	FG M-A 2-2 5-9 5-7 2-11 1-8	12 (4-6 3P M-A 0-0 2-2 1-2 0-2 0-4	FT M-A 0-0 2-2 3-3 2-2 2-2	Re on 1 1 0 2	bound: 0 1 4 5 5 5 2 4 2 2	2 4 1 3	0 5 3 1	TP 4 14 14 6 4	AS 0 1 4 0 3	TO 0 4 2 1	ST 0 1 2 0 1	Blo BS 0 1 0 0	0 0 0 2	+/- -8 1 -14 -7 -11	1st FG% 3PT% FT% 2nd FG% 3PT% FT% GM FG%	13-37 3-9 13-15 12-28 1-8 4-4	35.19 33.39 86.79 42.99 12.59 1009 38.59
NO. 23 30 2 3 10	Name Isaiah Jackson Olivier Sarr Devin Askew Brandon Boston Davion Mintz Keion Brooks J	F G n Jr. G	Min 12:22 26:57 32:40 26:03 27:04 34:53	FG M-A 2-2 5-9 5-7 2-11 1-8 8-16	12 (4-6 3P M-A 0-0 2-2 1-2 0-2 0-4 0-2	FT M-A 0-0 2-2 3-3 2-2 2-2 7-8	Re on 1 1 0 2 0 3	bounds 0 1 4 5 5 5 2 4 2 2 8 11	2 4 1 3 3	0 5 3 1 3 7	TP 4 14 14 6 4 23	AS 0 1 4 0 3 1	TO 0 4 2 1 1	ST 0 1 2 0 1 1 1	Blo BS 0 1 0 0 1	0 0 0 2 1	+/- -8 1 -14 -7 -11	1st FG% 3PT% FT% 2 <sup>nd</sup> FG% 3PT% FT%	13:37 3:9 13:15 12:28 1:8 4:4 25:65	35.19 33.39 86.79 42.99 12.59 1009 38.59 23.59
NO. 23 30 2 3 10 12 11	Name Isaiah Jackson Olivier Sarr Devin Askew Brandon Boston Davion Mintz Keion Brooks J Dontaie Allen	F G n Jr. G	Min 12:22 26:57 32:40 26:03 27:04 34:53 19:11	FG M-A 2-2 5-9 5-7 2-11 1-8 8-16 1-6	12 (4-6 3P M-A 0-0 2-2 1-2 0-2 0-4 0-2 1-5	FT M-A 0-0 2-2 3-3 2-2 2-2 7-8 0-0	Record 1 1 0 2 0 3 0	bounds 0 1 4 5 5 5 2 4 2 2 8 11 1 1	2 4 1 3 3 1	0 5 3 1 3 7	TP 4 14 14 6 4 23 3	AS 0 1 4 0 3 1 0	TO 0 4 2 1 1 2	ST 0 1 2 0 1 1 0	Blo 85 0 1 0 0 1 1	0 0 0 2 1 1	-8 1 -14 -7 -11 -7	1st FG% 3PT% FT% 2nd FG% 3PT% FT% GM FG% 3PT% FT%	13-37 3-9 13-15 12-28 1-8 4-4 25-65 4-17	35.19 33.39 86.79 42.99 12.59 1009 38.59 23.59 89.59
NO. 23 30 2 3 10 12 11	Name Isaiah Jackson Olivier Sarr Devin Askew Brandon Boston Davion Mintz Keion Brooks J Dontaie Allen Jacob Toppin Lance Ware	F G n Jr. G	Min 12:22 26:57 32:40 26:03 27:04 34:53 19:11 15:09	FG M-A 2-2 5-9 5-7 2-11 1-8 8-16 1-6 1-3	12 (4-6 3P M-A 0-0 2-2 1-2 0-2 0-4 0-2 1-5 0-0	FT M-A 0-0 2-2 3-3 2-2 2-2 7-8 0-0 1-2	Record 1 1 0 2 0 3 0 0 0	bound: 0 1 4 5 5 5 2 4 2 2 8 11 1 1 3 3	2 4 1 3 3 1 2	0 5 3 1 3 7 0	TP 4 14 14 6 4 23 3 3	AS 0 1 4 0 3 1 0 1	TO 0 4 2 1 1 2 1	ST 0 1 2 0 1 1 0 0 0	Blo BS 0 1 0 0 1 1 1	0 0 0 2 1 1 0	-8 1 -14 -7 -11 -7 -5 4	1st FG% 3PT% FT% 2nd FG% 3PT% FT% GM FG% 3PT% FT%	13-37 3-9 13-15 12-28 1-8 4-4 25-65 4-17 17-19	35.19 33.39 86.79 42.99 12.59 1009 38.59 23.59 89.59
NO. 23 30 2 3 10 12 11 0 55	Name Isaiah Jackson Olivier Sarr Devin Askew Brandon Boston Davion Mintz Keion Brooks J Dontaia Allen Jacob Toppin Lance Ware	F G n Jr. G	Min 12:22 26:57 32:40 26:03 27:04 34:53 19:11 15:09	FG M-A 2-2 5-9 5-7 2-11 1-8 8-16 1-6 1-3	12 (4-6 3P M-A 0-0 2-2 1-2 0-2 0-4 0-2 1-5 0-0	FT M-A 0-0 2-2 3-3 2-2 2-2 7-8 0-0 1-2	Re or 1 1 0 2 0 3 0 0 2 1	bound: 0 1 4 5 5 5 2 4 2 2 8 11 1 1 3 3 0 2	2 4 1 1 3 3 1 1 2 1 1 1	0 5 3 1 3 7 0 1 2	TP 4 14 6 4 23 3 3 0	AS 0 1 4 0 3 1 0 1	TO 0 4 2 1 1 2 1 1	ST 0 1 2 0 1 1 0 0 0	Blo BS 0 1 0 0 1 1 1	0 0 0 2 1 1 0	-8 1 -14 -7 -11 -7 -5 4	1st FG% 3PT% FT% 2nd FG% 3PT% FT% GM FG% 3PT% FT%	13-37 3-9 13-15 12-28 1-8 4-4 25-65 4-17 17-19	35.19 33.39 86.79 42.99 12.59 1009 38.59 23.59 89.59
NO. 23 30 2 3 10 12 11 0 55	Name Isaiah Jackson Olivier Sarr Devin Askew Brandon Boston Davion Mintz Keion Brooks J Dontaia Allen Jacob Toppin Lance Ware	F G n Jr. G	Min 12:22 26:57 32:40 26:03 27:04 34:53 19:11 15:09	FG M-A 2-2 5-9 5-7 2-11 1-8 8-16 1-6 1-3 0-3	12 (4-6 3P M-A 0-0 2-2 1-2 0-2 0-4 0-2 1-5 0-0	FT M-A 0-0 2-2 3-3 2-2 2-2 7-8 0-0 1-2 0-0	Re or 1 1 0 2 0 3 0 0 2 1	bound: 0 1 4 5 5 5 2 4 2 2 8 11 1 1 3 3 0 2 2 3	2 4 1 1 3 3 1 1 2 1 1 1	0 5 3 1 3 7 0 1 2	TP 4 14 14 6 4 23 3 3 0 0	AS 0 1 4 0 3 1 0 1 0 1 0	TO 0 4 2 1 1 1 1 1 1 0 13	ST 0 1 2 0 1 1 0 0 0 5	Blo 88 0 1 0 0 1 1 0 1 0 4	cks BA 0 0 0 2 1 1 0 1	-8 1 -14 -7 -11 -7 -5 4 -8	1st FG% 3PT% FT% 2nd FG% 3PT% FT% GM FG% 3PT% FT%	13-37 3-9 13-15 12-28 1-8 4-4 25-65 4-17 17-19	35.19 33.39 86.79 42.99 12.59 1009 38.59 23.59 89.59
NO. 23 30 2 3 10 12 11 0 55 Tear	Name Isaiah Jackson Olivier Sarr Devin Askew Brandon Boeton Davion Mintz Keion Brooks J Dontaie Allen Jacob Toppin Lance Ware n	F G n Jr. G G Ir.	Min 12:22 26:57 32:40 26:03 27:04 34:53 19:11 15:09 05:41	5-FG M-A 2-2 5-9 5-7 2-11 1-8 8-16 1-6 1-3 0-3	12 (4-6 3P M-A 0-0 2-2 1-2 0-2 0-4 0-2 1-5 0-0 0-0	FT M-A 0-0 2-2 3-3 2-2 2-2 7-8 0-0 1-2 0-0	Re on 1 1 0 2 0 3 0 0 2 1 1 10	bound: 0 1 4 5 5 5 2 4 2 2 8 11 1 1 3 3 0 2 2 3	2 4 1 1 3 3 1 1 2 1 1 1	0 5 3 1 3 7 0 1 2	TP 4 14 14 6 4 23 3 0 0 71	AS 0 1 4 0 3 1 0 1 0 Te	0 4 2 1 1 1 2 1 1 1 0	ST 0 1 2 0 1 1 0 0 0 0 5 iical	Blo BS 0 1 0 0 1 1 0 0 1 1 0 0 1 Four	0 0 0 2 1 1 0 1 1 6	+/8 1 -14 -7 -11 -7 -5 4 -8	1st FG% 3PT% FT% 2nd FG% 3PT% FT% GM FG% 3PT% FT%	13-37 3-9 13-15 12-28 1-8 4-4 25-65 4-17 17-19	35.11 33.31 86.77 42.91 12.51 1001 38.51 89.51
NO. 23 30 2 3 10 12 11 0 55 Tear	Name Isaiah Jackson Olivier Sarr Devin Askew Brandon Boeton Davion Mintz Keion Brooks J Dontaie Allen Jacob Toppin Lance Ware n	F G n Jr. G G Ir.	Min 12:22 26:57 32:40 26:03 27:04 34:53 19:11 15:09 05:41	5-FG M-A 2-2 5-9 5-7 2-11 1-8 8-16 1-6 1-3 0-3	12 (4-6 3P M-A 0-0 2-2 1-2 0-2 0-4 0-2 1-5 0-0 0-0	FT M-A 0-0 2-2 3-3 2-2 2-2 7-8 0-0 1-2 0-0	Re on 1 1 0 2 0 3 0 0 2 1 1 10	bounds  on To  0 1  4 5  5 5  2 4  2 2  8 11  1 1  3 3  0 2  2 3	2 4 1 3 3 1 1 2 1 1 1 1 1 1 8	0 5 3 1 3 7 0 1 2	TP 4 14 14 6 4 23 3 0 0 71	0 1 4 0 3 1 0 1 0 Te	10 0 4 2 1 1 2 1 1 1 0 13 echn	ST 0 1 2 0 1 1 0 0 0 0 5 iical	Blo BS 0 1 0 0 1 1 0 0 1 1 0 0 1 4 Four Score	0 0 0 2 1 1 0 1 1 1 6 Is::N	+/8 1 -14 -7 -11 -7 -5 4 -8	1st FG% 3PT% FT% 2nd FG% 3PT% FT% GM FG% 3PT% FT%	13-37 3-9 13-15 12-28 1-8 4-4 25-65 4-17 17-19	35.11 33.31 86.77 42.91 12.51 1001 38.51 89.51
NO. 23 30 2 3 10 12 11 0 55 Tear	Name Isaiah Jackson Olivier Sarr Devin Askew Brandon Boston Davion Mintz Keion Brooks J Dontaie Allo Jacob Toppin Lance Ware T Isaiah	F G n Jr. G G Ir.	Min 12:22 26:57 32:40 26:03 27:04 34:53 19:11 15:09 05:41	5-FG M-A 2-2 5-9 5-7 2-11 1-8 8-16 1-6 1-3 0-3 25-65	12 (4-6 3P M-A 0-0 2-2 1-2 0-2 0-4 0-2 1-5 0-0 0-0	FT M-A 0-0 2-2 3-3 2-2 2-2 7-8 0-0 1-2 0-0	Re on 1 1 0 2 0 3 0 0 2 1 1 10	bounds 0 1 4 5 5 5 2 4 2 2 8 11 1 1 3 3 0 2 2 3 27 3  TEN	2 4 1 1 3 3 1 1 2 1 1 1 1 1 1 1 1 1 1 1 1 1	0 5 3 1 3 7 0 1 2	TP 4 14 14 6 4 23 3 0 71	AS 0 1 4 0 3 1 0 1 0 Te ed by	TO 0 4 2 1 1 2 1 1 1 1 0 13 echn	ST 0 1 2 0 1 1 0 0 0 5 iical iiod 2nd	Blo 85 0 1 0 0 1 1 0 0 1 1 0 0 1 To Scool		+/8 1 -14 -7 -11 -7 -5 4 -8	1st FG% 3PT% FT% 2nd FG% 3PT% FT% GM FG% 3PT% FT%	13-37 3-9 13-15 12-28 1-8 4-4 25-65 4-17 17-19	35.11 33.31 86.77 42.91 12.51 1001 38.51 89.51
NO. 23 30 2 3 10 12 11 0 55 Tear Tota	Name Isaiah Jackson Olivier Sarr Devin Askew Brandon Boston Davion Mintz Keion Brooks J Dontaie Allo Jacob Toppin Lance Ware T Isaiah	F G G n Jr. G G ir.  TEN 11 (2 <sup>nd</sup> 1:18) 12 (2 <sup>nd</sup> 8:37)	Min 12:22 26:57 32:40 26:03 27:04 34:53 19:11 15:09 05:41 UK	5-FG M-A 2-2 5-9 5-7 2-11 1-8 8-16 1-6 1-3 0-3 25-65	12 (446 3P M-A 0-0 2-2 1-2 0-4 0-2 1-5 0-0 0-0 4-17	FT M-A 0-0 2-2 3-3 2-2 2-2 7-8 0-0 1-2 0-0	Record 1 1 0 2 0 3 0 0 2 1 1 10 m	bounds  0 1 4 5 5 5 2 4 2 2 4 2 2 3 11 1 1 3 3 0 2 2 3 27 37    TEN   16 44	2 4 1 1 3 3 1 1 2 1 1 1 1 1 1 1 1 1 1 1 1 1	0 5 3 1 3 7 0 1 2	TP 4 14 14 6 4 23 3 0 0 71	AS 0 1 4 0 3 1 0 1 0 Te ed by	10 0 4 2 1 1 2 1 1 1 0 13 echn	ST 0 1 2 0 1 1 0 0 0 0 5 iical	Blo 85 0 1 0 0 1 1 0 0 1 1 0 0 1 To Scool	0 0 0 2 1 1 0 1 1 1 6 Is::N	+/8 1 -14 -7 -11 -7 -5 4 -8	1st FG% 3PT% FT% 2nd FG% 3PT% FT% GM FG% 3PT% FT%	13-37 3-9 13-15 12-28 1-8 4-4 25-65 4-17 17-19	35.11 33.31 86.77 42.91 12.51 1001 38.51 89.51
23 30 2 3 10 12 11 0 55 Tear Tota	Name Isaiah Jackson Olivier Sarr Devin Askew Brandon Boston Davion Mintz Keinn Broston Davion Mintz Jonatae Allen Jacob Toppin Lance Ware n Iss Jacob Toppin Lance Iss Jacob Toppin Lance Ware n Iss Jacob Toppin Lance Ware	F G G n Jr. G G lr.  TEN 11 (2 <sup>nd</sup> 1:18) 12 (2 <sup>nd</sup> 8:37)	Min 12:22 26:57 32:40 26:03 27:04 34:53 19:11 15:09 05:41 UK 10 (2 <sup>nd</sup> 9(2 <sup>nd</sup> 1	5-FG M-A 2-2 5-9 5-7 2-11 1-8 8-16 1-6 1-3 0-3 25-65	12 (44 3P MA 0-0 2-2 1-2 0-2 1-5 0-0 0-0 4-17	FT M-A 0-0 2-2 3-3 2-2 2-2 2-2 0-0 1-2 0-0 17-19	Re on 1 1 0 2 0 3 0 0 2 1 1 10 m	bounds  0 1 4 5 5 5 2 4 2 2 4 2 2 3 11 1 1 3 3 3 0 2 2 3 27 37    TEN   16 44	2 4 1 1 3 3 3 1 1 2 1 1 1 1 1 1 1 1 1 1 1 1	0 5 3 1 3 7 0 1 2 22	TP 4 14 14 6 4 23 3 0 71	AS 0 1 4 0 3 1 0 1 0 To od by	TO 0 4 2 1 1 2 1 1 1 1 0 13 echn	ST 0 1 2 0 1 1 0 0 0 5 iical iiod 2nd	Blo   Blo   B   B   B   B   B   B   B   B   B		+/8 1 -14 -7 -11 -7 -5 4 -8	1st FG% 3PT% FT% 2nd FG% 3PT% FT% GM FG% 3PT% FT%	13-37 3-9 13-15 12-28 1-8 4-4 25-65 4-17 17-19	35.19 33.39 86.79 42.99 12.59 1009 38.59 23.59 89.59

# **GAME 18 RV/RV ARKANSAS 81, KENTUCKY 80**

									as a											Game Di	aration dance:
NC4	27						02)	09/21	Rupp A	rena	, Lexi	ngton								Attent	sance:
-	<b>-</b> 4							2020-2	1 Mer	ns Ba	usket	of									
					5-5 (7-4)											0	fficials	ic Pat i	Adams, Steven	Anderson,	Mon Gro
Arkansas	s - 81		н	FG FG	3P	FT	Da	hou	ada	E	uls					Blo	alla.		Chart	na By P	
NO. Na			Min	M-A	M-A	M-A		DR		P#	FD	TP	AS	TO	ST	BS	BA	+/-	at FG%	14-32	43.8
	stin Smith	F		4-10	0-1	1-2	1	3	4	4	2	9	3	0	2	0	1	1	3PT%	5-11	45.5
	onnor Vanove			4-7	2-4	2-2	0	4	4	2	1	12	0	0	0	2	0	3	5F1%	3.6	40.0
	avonte Davis		17:21	2-5	0-0	0-0	0	2	2	2	0	4	3	0	2	0	0	9	2nd FG%	13-30	43.1
	oses Moody	G		4-9	4-6	2-2	1	6	7	3	1	14	0	0	1	0	1	-1	3PT%	4.13	30.8
	len Tate	G		5-10	0-2	5-5	1	3	4	2	4	15	3	4	1	0	0	4	5P1%	15-17	88.2
3 De	esi Sills		10:17	1-2	0-1	0-2	0	0	0	1	1	2	1	1	0	0	0	-4	GM FG%	27.62	43.5
	) Notae		25:29	3-11	2-6	3-4	1	1	2	2	4	11	2	ò	1	0	0	-4	3PT%	9-24	37.5
10 Ja	vin Williams		22-53	2-4	0-1	5-6	1	6	7	3	4	9	0	0	0	1	0	-5	FT%	18-23	78.3
	ance Jacksor	,	08:35	2-4	1-3	0-0	0	3	3	0	0	5	0	0	1	0	0	2		Ball Reb	
Team							0	0	0	Ť	-	0	-	1	÷	_	_	_	Demo	Destrict	Julius.
Totals				27.65	9-24	10.00	5	28	33	19	17	81	12	6	8	3	2	1			
														Fou			- 44				
NO. Na	ame		Min	M-A	M-A	M-A	OF	DR	TOT	Pf	FD	TP	AS	то	ST	BS	CKS BA	+/-	181 FG%	10-32	31.3
23 Isa	aiah Jackson	F	17:25	3-7	0-0	3-6	0	3	3	6	5	9	1	0	0	2	1	-4	3PT%	4-9	44.4
30 Oli	ivier Sarr	F	31:13	4-9	3-5	2-2	7	3	10	3	3	13	4	3	0	0	0	5	FT%	11-17	64.7
2 De	evin Askew	G	24:51	3-8	2-5	3-4	0	1	1	0	2	11	6	1	0	0	0	-2	and FG%	15-29	51.7
3 Bra	andon Bostor	n Jr. G	33:50	6-10	4-5	1-2	0	7	7	2	2	17	3	1	0	0	1	3	3PT%	10.17	58.8
10 Da	avion Mintz	G	33:20	3-9	3-7	2-2	0	3	3	2	- 1	11	2	2	1	0	1	-1	FT%	5-8	62.5
11 Do	ontaie Allen		09:04	0-2	0-1	0-0	0	0	0	0	0	0	0	1	0	0	0	-3	GM FG%	25-61	41.0
12 Ke	sion Brooks J	r.	23:33	3-11	0-1	4-7	2	5	7	5	4	10	0	1	0	0	0	-4	3PT%	14-26	53.8
0 Ja	cob Toppin		22:14	3-5	2-2	1-2	1	5	6	1	-1	9	1	2	0	0	0	5	FT%	16-25	64.0
55 La	nce Ware		04:30	0-0	0-0	0-0	0	1	1	0	0	0	1	0	0	0	0	-4	Dead	Ball Reb	ounds:
Team							2	2	4	Γ		0		0							
Totals				25-61	14-26	16-25	12	30	42	15	18	80	18	11	1	2	3	-1			
						1	[ecl	hnica	ıl Fo	uls	Bro	oks J	r. 2 <sup>r</sup>	d6:35	Jac	kso	n 2 <sup>nc</sup>	6:12			
				·v				_	_												
		ARK	UK						K UI			alad.	har f	erio	40.						
Riggest	t lead		-		Point:			ARI			Pe										
00		12 (2 <sup>nd</sup> 6:11)	6 (1 <sup>st</sup> 1	6:19)	Turno			12	4	1	Pe	1100	1st			TO					
	coring Run	12 (2 <sup>nd</sup> 6:11) 11(2 <sup>nd</sup> 15:27)	6 (1 <sup>st</sup> 1 8(2 <sup>nd</sup>	6:19)	Turno Paint	vers		12	2	0	Е	RK			d						
Best Sc Lead Cl	oring Run hanges	12 (2 <sup>nd</sup> 6:11) 11(2 <sup>nd</sup> 15:27)	6 (1 <sup>st</sup> 1 8(2 <sup>nd</sup>	6:19)	Turno Paint Secon	vers id Cha	nce	12 32 6	2	1 0 1	Е		1st	2n	d	TO					
Best Sc Lead Cl Times T	coring Run 1 hanges Fied	12 (2 <sup>nd</sup> 6:11) 11(2 <sup>nd</sup> 15:27) 1	6 (1 <sup>st</sup> 1 8(2 <sup>nd</sup>	6:19) 4:18)	Turno Paint Secon Fast E	vers id Char Ireaks	nce	12 32 6 15	1 1	1 0 1	А		1st	2n	d 5	TO					
Best Sc Lead Cl Times T	oring Run hanges	12 (2 <sup>nd</sup> 6:11) 11(2 <sup>nd</sup> 15:27)	6 (1 <sup>st</sup> 1 8(2 <sup>nd</sup>	6:19) 4:18)	Turno Paint Secon	vers id Char Ireaks	nce	12 32 6	1 1	1 0 1	А	RK	1 <b>s</b> 1	2n	d 5	TO 81					



# **BOX SCORES**

# GAME 19 KENTUCKY 82, AUBURN 80

# Auburn at Kentucky Auburnat Kentucky (2012) Ray Few Lavery (2012)

Kenti	ucky - 82			Re	cord: 6	13 (5-7)																	
					FG	3P	FT	Re	bou	nds	Fo	uls					Blo	ocks		ı	Shooti	ng By Po	riod
NO.	Name			Min	M-A	M-A	M-A	OR	DR	тот	PF	FD	ΤP	AS	10	ST	BS	BA	+/-	ı	1st FG%	11-33	33.3%
23	Isaiah Jackso	in	F	31:11	5-8	0-0	8-11	5	6	11	1	7	18	0	0	0	2	1	7	ı	3PT%	3-11	27.3%
30	Olivier Sarr		F	22:37	3-7	1-3	2-4	2	1	3	2	3	9	3	4	0	4	1	11	ı	FT%	5-8	62.5%
2	Devin Askew		G	32:50	3-8	1-1	2-2	1	4	5	1	1	9	4	2	1	1	4	-1	ı	ond FG%	16-30	53.3%
3	Brandon Bost	on Jr.	G	29:51	5-12	5-8	2-2	0	0	0	2	1	17	3	0	4	1	0	4	ı	3PT%	8.13	61.5%
10	Davion Mintz		G	25:50	3-8	2-6	1-2	0	0	0	4	3	9	1	2	1	0	0	10	ı	FT%	12-17	70.6%
55	Lance Ware			04:05	0-0	0-0	0-0	0	0	0	0	0	0	0	1	0	0	0	-8	ı	GM FG%	27.63	42.9%
11	Dontaie Allen			09:35	1-3	1-2	0-0	0	1	1	0	0	3	0	0	0	1	1	-1	ı	3PT%	11-24	45.8%
12	Keion Brooks	Jr.		26:00	5-12	1-4	1-2	3	2	5	3	3	12	4	3	2	1	- 1	-5	ı	FT%	17-25	68.0%
0	Jacob Toppin			18:01	2-5	0-0	1-2	1	6	7	2	2	5	0	1	0	0	0	-7	٠	Dead	Ball Rebo	unds: 5.
Tear	n				•	•	•	3	1	4			0		0		•						
Tota	ıls				27-63	11-24	17-25	15	21	36	16	20	82	15	13	8	10	8	2				
						•	•						Tech	nica	l Fo	uls:	Coa	ch 1°	3:21				
		AUB	Т	UK	Υ	Delete	s from		AII	Blu	~	_						_					
Bigg	est lead	9 (1 <sup>st</sup> 10:54	3 1	4 (2nd -	10:36)	Turno			19		4	Pe	riod										
Dee	Scoring Run			9(2 <sup>nd</sup> 1		Paint	vers	_	32		6	L		15	t 2	nd	TC	11					
	Changes	6(2 5:28	113	4(2 T	5:54)		nd Cha				4	lΔ	UB	36	Н.	44	80						
			_ !					nce				L		-									
	es Tied		2				3reaks		7		5	Lu	KY	30	Ш	52	82	,					
Time	with Lead	21:33	1	16:3	90	Bench	h		8	2	0	Iٽ		1 ~	П	-							

# GAME 20 KENTUCKY 82, VANDERBILT 78

																				ws, Antho		
entu	icky - 82		Re	cord: 7-		)																
NO.	Name		Min	FG M.A	3P M-A	FT M-A			nds	Fo Pf	uls	ΤP	AS	то	ST	Blo	cks BA	+/-		Shooti FG%	ng By Pi	eriod 43.8%
23	Isaiah Jackson	E	20:04	5-5	0-0	5-6	2	7	9	5	4	15	1	2	0	2	O.	7	1	3PT%	5.16	31.3%
30	Olivier Sarr	F	27:19	4-8	0-1	2-2	0	1	1	4	2	10	1	3	0	4	0	4		FT%	9.10	90%
2	Devin Askew	Ġ	34:18	1-6	1-5	6-6	0	2	2	1	4	9	3	4	3	0	0	0	one	FG%	11,29	37.9%
3	Brandon Boston Jr	G	28:04	4-14	2-7	2.2	2	2	4	2	3	12	2	0	3	0	1	2	-	3PT%	3.10	30.0%
10	Davion Mintz	G	35:36	5-13	4-9	4-4	0	5	5	5	2	18	3	1	0	0	1	-1		FT%	15.15	100%
12	Keion Brooks Jr.		27:48	1-6	0.2	0-0	5	4	9	2	2	2	5	4	1	4	1	0	GM	FG%	25.61	41.0%
0	Jacob Toppin		22:04	5-9	1-2	5-5	2	2	4	1	5	16	2	0	0	1	0	12		3PT%	8-26	30.8%
11	Dontaie Allen		02:32	0-0	0-0	0-0	0	0	0	0	0	0	0	0	0	0	0	-2	Ш	FT%	24-25	96.0%
55	Lance Ware		02:15	0-0	0-0	0-0	0	0	0	1	0	0	0	0	0	0	0	-2	_	Dead	Ball Rebo	ounds: 0.
ear	n						4	2	6			0		1								
Γota			Res	25-61 cord: 6-		24-25			40	21	22 T	82	17 nical	1 15 Fou	7 Is:T	11 eam	3 2 <sup>nd</sup>	4				
Γota	is		Res				15	25	-			82 ech	nical	Fou	ıls:T	eam		13:54		Shooti	ng By P	eriod
Tota and	is		Rei	cord: 6-	11 (2-6	0	15 Re	25	40	Fo	Т	82	nical		ıls:T	eam	2 <sup>nd</sup>			Shooti FG%	ng By Pi	eriod 32.3%
Tota and	ds arbilt - 78	F	Min	cord: 6-	11 (2-5 3P	FT	15 Re	25 bou	40	Fo	T uls	82 ech	nical	Fou	ıls:T	Blo	2 <sup>nd</sup>	13:54				
Tota and	is arbiit - 78 Name	F	Min	FG M-A	11 (2-5 3P M-A	FT M-A	15 Re on	25 sbou	40 Inds	Fo	uls ro	ech TP 29 8	AS	TO 3 2	st	Blo	2 <sup>nd</sup>	+/-		FG%	10-31	32.3%
and NO.	arbiit - 78  Name  Dylan Disu		Min 37:34	FG M-A	11 (2-6 3P M-A 1-4	FT M-A 8-10	Re on 5	25 bou pa	40 inds ror 16	Fo pr	uls ro	82 TP	AS 3	TO 3	ST 2	Blc ss 2	2 <sup>nd</sup> cks BA	+/- 0	jat	FG% 3PT%	10-31 2-13	32.3% 15.4%
NO.	Name Dylan Disu Clevon Brown Scotty Pippen Jr. Maxwell Evans	F G	Min 37:34 17:52 35:50 31:50	FG M-A 10-20 4-5 5-19 1-4	11 (2-6 3P M-A 1-4 0-1 1-7 0-2	FT M-A 8-10 0-1 10-11 0-0	15 OR 5 2 1	25 bou pa 11 2 2	40 nds ror 16 4 3 2	Fo pr 2 3 4	7 2 7 0	82 TP 29 8 21 2	AS 3 0 3	TO 3 2 5 1	ST 2 1 2 0	Blc ss 2 0	2nd cks BA 4 0 2	+/- 0 0 -5	jat	FG% 3PT% FT%	10-31 2-13 8-9	32.3% 15.4% 88.9%
nota and NO. 1 15 2	Name Dylan Disu Clevon Brown Scotty Pippen Jr. Maxwell Evans Jordan Wright	F G	Min 37:34 17:52 35:50	FG M-A 10-20 4-5 5-19 1-4 4-6	11 (2-5 3P M-A 1-4 0-1 1-7 0-2 0-1	FT M-A 8-10 0-1 10-11 0-0 0-2	15 Re on 5 2 1 1 2	25 bou pa 11 2 2 1 2	40 nds tot 16 4 3 2 4	Fo pr 2 3 4 1 5	7 2 7 0 3	82 TP 29 8 21 2	AS 3 0 3 2 2	TO 3 2 5 1 2	ST 2 1 2 0 0	Blc BS 2 0 0 0	2 <sup>nd</sup> ecks BA 4 0 2 1	*/- 0 0 -5 0 5	jat	FG% 3PT% FT% FG%	10-31 2-13 8-9 16-34	32.3% 15.4% 88.9% 47.1%
NO. 1 15 2 3	Name Dylan Disu Clevon Brown Scotty Pippen Jr. Maxwell Evans Jordan Wright Quentin Miliora-Brown	F G	Min 37:34 17:52 35:50 31:50 26:24 04:11	FG M-A 10-20 4-5 5-19 1-4 4-6 0-1	11 (2-6 3P M-A 1-4 0-1 1-7 0-2 0-1 0-0	FT M-A 8-10 0-1 10-11 0-0 0-2 0-0	15 OR 5 2 1	25 bou pn 11 2 1 2 0	40 nds tot 16 4 3 2 4 0	Fo pr 2 3 4 1 5	7 7 2 7 0 3	82 TP 29 8 21 2 8 0	AS 3 0 3 2 2 0	TO 3 2 5 1 2 0	ST 2 1 2 0 0 0	Blc 85 2 0 0 0 1	2nd cks BA 4 0 2	+/- 0 0 -5 0 5 -8	1 <sup>st</sup>	FG% 3PT% FT% FG% 3PT%	10-31 2-13 8-9 16-34 2-10	32.3% 15.4% 88.9% 47.1% 20.0%
NO. 1 15 2 3 4 42 5	Name Dylan Disu Clevon Brown Scotty Pippen Jr. Maxwell Evans Jordan Wright Quentin Millora-Brown DJ. Harvey	F G	Min 37:34 17:52 35:50 31:50 26:24 04:11 20:17	FG M-A 10-20 4-5 5-19 1-4 4-6 0-1 1-4	11 (2-6 3P M-A 1-4 0-1 1-7 0-2 0-1 0-0 1-3	8-10 0-1 10-11 0-0 0-2 0-0 2-2	15 Re on 5 2 1 1 2 0	25 bou 11 2 1 2 1 2 0 2	40 Inds TOT 16 4 3 2 4 0 3	Fo pr 2 3 4 1 5 0 5	7 2 7 0 3 0	7P 29 8 21 2 8 0 5	AS 3 0 3 2 2 0 0	TO 3 2 5 1 2 0 0	ST 2 1 2 0 0 0 2	Blc 85 2 0 0 0 1 0	2 <sup>nd</sup> 0 2 2 1 0 1	4/- 0 0 -5 0 5 -8 -3	1 <sup>st</sup>	FG% 3PT% FT% FG% 3PT% FT%	10-31 2-13 8-9 16-34 2-10 14-19 26-65 4-23	32.3% 15.4% 88.9% 47.1% 20.0% 73.7% 40.0% 17.4%
1 15 2 3 4 42 5 10	ks  Name Dylan Disu Clevon Brown Scotty Pippen Jr. Maxwell Evans Jordan Wright Quentin Millora-Brown D.J. Harvey Myles Stute	F G	Min 37:34 17:52 35:50 31:50 26:24 04:11 20:17 07:39	FG M-A 10-20 4-5 5-19 1-4 4-6 0-1 1-4 0-2	11 (2-6 3P M-A 1-4 0-1 1-7 0-2 0-1 0-0 1-3 0-1	8-10 0-1 10-11 0-0 0-2 0-0 2-2 0-0	15 Re on 5 2 1 1 2 0 1 1 1	25 bou pm 11 2 1 2 0 2 0	40 10 16 4 3 2 4 0 3 1	Fo pr 2 3 4 1 5 0 5 0	7 2 7 0 3 0 1	7P 29 8 21 2 8 0 5 0	AS 3 0 3 2 2 0 0 0	TO 3 2 5 1 2 0 0 0	ST 2 1 2 0 0 0 2 1	Bic 85 2 0 0 0 1 0 0 0	2 <sup>nd</sup> :  BA  4  0  2  1  1  1	3:54 +/- 0 0 -5 0 5 -8 -3	1 <sup>st</sup>	FG% 3PT% FT% FG% 3PT% FT%	10-31 2-13 8-9 16-34 2-10 14-19 26-65	32.3% 15.4% 88.9% 47.1% 20.0% 73.7% 40.0%
Total (and) 1 15 2 3 4 42 5 10 12	Name Dylan Disu Olevon Brown Scotty Pippen Jr. Maxwell Evans Jordan Wright Quentin Millora-Brown D.J. Harvey Myles Saute Trey Thomas	F G	Min 37:34 17:52 35:50 31:50 26:24 04:11 20:17 07:39 12:47	FG M-A 10-20 4-5 5-19 1-4 4-6 0-1 1-4 0-2 0-2	11 (2-6 3P M-A 1-4 0-1 1-7 0-2 0-1 0-0 1-3 0-1 0-2	8-10 0-1 10-11 0-0 0-2 0-0 2-2 0-0 2-2	15 Re on 5 2 1 1 2 0 1 1 1 1	25 pn 11 2 1 2 0 2 0	40 16 4 3 2 4 0 3 1 2	Fo pr 2 3 4 1 5 0 5 0 1	7 2 7 0 3 0 1 0	7P 29 8 21 2 8 0 5 0 2	AS 3 0 3 2 2 0 0 0 0 0 0	TO 3 2 5 1 2 0 0 0 0 0 0	ST 2 1 2 0 0 0 2 1 0	Bic 85 2 0 0 1 0 0 0 0 0	2 <sup>nd</sup> ocks BA 4 0 2 1 0 1 1 0	4/- 0 0 -5 0 5 -8 -3	1 <sup>st</sup>	FG% 3PT% FG% 3PT% FT% FG% 3PT% FT%	10-31 2-13 8-9 16-34 2-10 14-19 26-65 4-23 22-28	32.3% 15.4% 88.9% 47.1% 20.0% 73.7% 40.0% 17.4%
NO. 1 15 2 3 4 42 5 10 12 13	srbilt - 78  Name Dylan Disu Clevon Brown Scotty Pippen Jr. Maxwell Evans Jordan Wright Quentin Millora-Brown D.J. Harvey Myles Saute Trey Thomas Issaa McBride	F G	Min 37:34 17:52 35:50 31:50 26:24 04:11 20:17 07:39 12:47 04:10	FG M-A 10-20 4-5 5-19 1-4 4-6 0-1 1-4 0-2 0-2 1-2	11 (2-6 3P M-A 1-4 0-1 1-7 0-2 0-1 0-0 1-3 0-1 0-2 1-2	8-10 0-1 10-11 0-0 0-2 0-0 2-2 0-0 2-2 0-0	15 Re on 5 2 1 1 2 0 1 1 1 0	25 bou pn 11 2 1 2 0 2 0 1 0	40 16 4 3 2 4 0 3 1 2 0	Fo pr 2 3 4 1 5 0 5 0 1 0	7 2 7 0 3 0 1 0 1	TP 29 8 21 2 8 0 5 0 2 3	AS 3 0 3 2 2 0 0 0 0 0 0 0	TO 3 2 5 1 2 0 0 0 0 0 0	ST 2 1 2 0 0 0 2 1 0 0 0	Blc 85 2 0 0 0 1 0 0 0 0 0 0 0	2 <sup>nd</sup> ocks BA 4 0 2 1 1 0 1 1 0 0	4/- 0 0 -5 0 5 -8 -3 -5 1	1 <sup>st</sup>	FG% 3PT% FG% 3PT% FT% FG% 3PT% FT%	10-31 2-13 8-9 16-34 2-10 14-19 26-65 4-23 22-28	32.3% 15.4% 88.9% 47.1% 20.0% 73.7% 40.0% 17.4% 78.6%
NO. 1 15 2 3 4 42 5 10 12 13 11	As arbit - 78  Name Dylan Disu Clevon Brown Scotty Pippen Jr. Maxwell Evans Jordan Wright Quentin Miliora-Brown DJ. Harvey Myles Saute Trey Thomas Issac McBride Braelee Albert	F G	Min 37:34 17:52 35:50 31:50 26:24 04:11 20:17 07:39 12:47	FG M-A 10-20 4-5 5-19 1-4 4-6 0-1 1-4 0-2 0-2	11 (2-6 3P M-A 1-4 0-1 1-7 0-2 0-1 0-0 1-3 0-1 0-2	8-10 0-1 10-11 0-0 0-2 0-0 2-2 0-0 2-2	15 Re on 5 2 1 1 2 0 1 1 1 1 0 0	25 pn 11 2 1 2 0 2 0	40 tot 16 4 3 2 4 0 0 3 1 2 0 0 0	Fo pr 2 3 4 1 5 0 5 0 1	7 2 7 0 3 0 1 0	TP 29 8 21 2 8 0 5 0 2 3 0	AS 3 0 3 2 2 0 0 0 0 0 0	TO 3 2 5 1 2 0 0 0 0 0 1	ST 2 1 2 0 0 0 2 1 0	Bic 85 2 0 0 1 0 0 0 0 0	2 <sup>nd</sup> ocks BA 4 0 2 1 0 1 1 0	3:54 +/- 0 0 -5 0 5 -8 -3	1 <sup>st</sup>	FG% 3PT% FG% 3PT% FT% FG% 3PT% FT%	10-31 2-13 8-9 16-34 2-10 14-19 26-65 4-23 22-28	32.3% 15.4% 88.9% 47.1% 20.0% 73.7% 40.0% 17.4% 78.6%
NO. 1 15 2 3 4 42 5 10 12 13	As arbit - 78  Name Dylan Disu Clevon Brown Scotty Pippen Jr. Maxwell Evans Jordan Wright Quentin Miliora-Brown DJ. Harvey Myles Saute Trey Thomas Issac McBride Braelee Albert	F G	Min 37:34 17:52 35:50 31:50 26:24 04:11 20:17 07:39 12:47 04:10	FG M-A 10-20 4-5 5-19 1-4 4-6 0-1 1-4 0-2 0-2 1-2	11 (2-6 3P M-A 1-4 0-1 1-7 0-2 0-1 0-0 1-3 0-1 0-2 1-2	8-10 0-1 10-11 0-0 0-2 0-0 2-2 0-0 2-2 0-0	15 Re on 5 2 1 1 2 0 1 1 1 0	25 bou pn 11 2 1 2 0 2 0 1 0	40 16 4 3 2 4 0 3 1 2 0	Fo pr 2 3 4 1 5 0 5 0 1 0	7 2 7 0 3 0 1 0 1	TP 29 8 21 2 8 0 5 0 2 3	AS 3 0 3 2 2 0 0 0 0 0 0 0	TO 3 2 5 1 2 0 0 0 0 0 0	ST 2 1 2 0 0 0 2 1 0 0 0	Blc 85 2 0 0 0 1 0 0 0 0 0 0 0	2 <sup>nd</sup> ocks BA 4 0 2 1 1 0 1 1 0 0	4/- 0 0 -5 0 5 -8 -3 -5 1	1 <sup>st</sup>	FG% 3PT% FG% 3PT% FT% FG% 3PT% FT%	10-31 2-13 8-9 16-34 2-10 14-19 26-65 4-23 22-28	32.3% 15.4% 88.9% 47.1% 20.0% 73.7% 40.0% 17.4% 78.6%

# GAME 21 KENTUCKY 70, #19/20 TENNESSEE 55

					C	fficia	Basi	ketbal	I Box	Sco	re - F	inal									me: 1:02 PM
						Ker	tuc	ky a	t Te	nne	esse	e									ration: 1:55
2.20	70.0				02/20/2	n Th	отрас	n-Boli	ng An	ma, I	Coore	ile, Te	ns.							Attend	lance: 4,191
v.						2020-	21 Te	00000	oo Me	n's B	asket	ball									
_															0	Micial	bs: Te	cry O <sub>l</sub>	plesby, Chuc	ck Jones, .	Jason Baker
Kent	ucky - 70	Re	cord: 8	13 (7-7	)													_			
			FG	3P	FT	Re	bou	nds	Fo	uls	ΤP	AS	TΩ	ST	Blo	cks		IΓ	Shootin	ng By Po	eriod
NO.	. Name	Min	M-A	M-A	M-A	OR	DR	TOT	PF	FD	IP	AS	10	51	BS	BA	+/-	Н	t FG%	17-28	60.7%
23	Isaiah Jackson F	20:33	4-10	0-0	8-9	2	5	7	4	5	16	0	2	1	2	1	10	Ш	3PT%	6.9	66.7%
30	Olivier Sarr F	29:59	2-7	0-0	6-6	2	5	7	1	4	10	2	2	0	1	1	4	Ш	FT%	5.5	100%
2	Devin Askew G	31:10	3-4	1-1	0-0	0	1	1	4	0	7	4	1	0	0	0	4	2	nd FG%	6-29	20.7%
3	Brandon Boston Jr. G	33:03	3-11	0-4	0-1	0	1	1	1	2	6	1	3	3	0	2	3	IΓ	3PT%	1.5	20.0%
10	Davion Mintz G	33:37	5-10	5-7	0-0	1	3	4	0	0	15	2	1	0	0	0	9	Ш	FT%	12-15	80%
0	Jacob Toppin	24:31	2-5	0-0	2-2	0	4	4	1	1	6	1	0	2	1	0	18	G	M FG%	23-57	40.4%
12	Keion Brooks Jr.	25:11	4-10	1-2	1-2	4	10	14	4	2	10	2	2	1	0	1	22	П	3PT%	7-14	50.0%
11	Dontaie Allen	01:56	0-0	0-0	0-0	0	1	1	0	0	0	0	0	0	0	0	5	ш	FT%	17-20	85.0%
Tea	m					2	2	4	Н	_	0		0		_		_	-	Deart	Rall Rahy	nunds: 1 0
Tota	uls		23-57	7-14	17-20	11	30	43	15	14	70	12	11	7	4	5	15				
	-					-	-		1.00				- cha	ieel	Foul	in a second	ONE	•			
												10	CIIII	icai	roui	SIV	OIVE				
Tenn	essee - 55	Re	FG	3P		_	_		_			_	_								
					FT		bou		Fo		TP	AS	то	ST	Blo		4/-	ш		ng By Po	
	. Name	Min	M-A	M-A	M-A	OR		TOT		FD			-	-	BS	BA		l h	If FG%	11-30	36.7%
10	John Fulkerson F		1-7	0-0	2-3	1	6	7	2	4	4	0	0	0	0	0	-9	ш	3PT%	5-10	50.0%
35	Yves Pons F		4-7	1-2	1-1	0	2	2	2	3	10	0	0	2	3	0	-11	ш	FT%	3-4	75%
11	Jaden Springer G		2-11	0-4	0-0	2	3	5	1	0	4	1	3	0	0	2	-9	2	nd FG%	7-26	26.9%
12	Victor Bailey Jr. G		5-10	4-8	4-6	0	3	3	1	3	18	2	2	1	0	0	-7	ш	3PT%	1-12	8.3%
45	Kean Johnson G	32:38	4-14	1-5	6-6	2	1	3	3	5	15	5	3	1	1	2	-6	Ш	FT%	10-12	83.3%
13	Olivier Nkamhoua	10:16	1-1	0-0	0-0	0	2	2	2	0	2	0	0	0	1	0	-15	G	M FG%	18-56	32.1%
0	Davonte Gaines	04:07	0-1	0-0	0-0	0	0	0	1	0	0	0	1	0	0	0	-7	Ш	3PT%	6-22	27.3%
25	Santiago Vescovi	30:10	1-5	0-3	0-0	0	5	5	2	0	2	4	1	0	0	0	-11	ш	FT%	13-16	81.3%
Tea	m					2	2	4			0		0					- ۱	Dead	Ball Rebo	ounds: 2, 1
Tota	nis		18-56	6-22	13-16	7	24	31	14	15	55	12	10	4	5	4	-15				
_												T	chn	leni	Foul	eN	ONE	•			
	KEN																				
_		TEN		Point:	s from		KE	1 TE	NN	Pi	erioc	bv	Perio	nd S	cori	na					
Bigg	gest lead 21 (2 <sup>nd</sup> 1:53)	3 (1 <sup>st</sup> 18	3:35)	Turno	vers		15	1	8	F				2nd	TO						
Bes	t Scoring Run 15(1st 10:14)	6(2 <sup>nd</sup> 0	:28)	Paint			24	2	0.	Н	_	Ŧ.		_		_					
Lea	d Changes 3	, ,		Secor	nd Cha	nce	7		2	1	KEN	4	15	25	70	)					
	es Tied 2			Fast E	Breaks		14		5	h					-	_					
Tim	e with Lead 35:25	03:0	1	Benci	1		16	-	4	13	ENI	4 3	10	25	55	•					
		,,,,,,,			_	_			_		_			_	_	_					

# GAME 22 FLORIDA 71, KENTUCKY 67

VCAA			cord: 13			F	lorio 27/21	kerbal da at Rupp i 21 Mer	Ke	ntu	cky				Off	licials	: Tany	Greene, Antho	Game Du Attend	me: 4:00 P tration: 2:1 tance: 3,01 Bryon Jame
iorida - 71		ne	FG	3P	FT	Re	bou	ınds	Fo	uls		AS	70		Blo	cks	,	Shool	ing By P	eriod
NO. Name		Min	M-A	M-A	M-A	on	DR	TOT	PF	FD	IP	AS	10	51	BS	BA	+/-	1st FG%	15-29	51.7%
4 Anthony Duruji	F	32:37	5-9	0-0	0-0	0	3	3	3	2	10	2	1	1	0	1	7	3PT%	4-8	50.0%
12 Colin Castleton	F	33:42	5-7	0-0	4-4	2	3	5	3	3	14	4	3	1	0	0	13	FT%	4-4	100%
1 Tre Mann	G	34:38	7-11	2-2	5-6	2	6	8	1	3	21	1	2	1	0	1	-1	2 <sup>nd</sup> FG%	10-19	52.6%
10 Noah Locke	G	24:22	2-4	2-4	0-0	0	2	2	0	0	6	0	1	0	0	0	2	3PT%	3-7	42.9%
22 Tyree Appleby	G	34:09	3-10	2-4	3-4	1	4	5	3	4	11	5	5	3	0	4	7	FT%	10-12	83.3%
5 Omar Payne		05:34	0-0	0-0	2-2	0	0	0	3	1	2	0	0	0	0	0	-7	GM FG%	25-48	52.1%
15 Osayi Osifo		08:07	0-0	0-0	0-0	0	0	0	1	2	0	0	0	0	0	0	-5	3PT%	7-15	46.7%
23 Scottie Lewis		13:34	2-5	1-4	0-0	0	0	0	3	0	5	0	2	0	0	0	2	FT%	14-16	87.5%
0 Ques Glover		02:55	0-0	0-0	0-0	0	0	0	1	0	0	0	0	0	0	0	-5	Dear	Ball Reb	ounds: 3, 0
2 Samson Ruzhentsev		10:22	1-2	0-1	0-0	0	0	0	0	0	2	0	0	0	0	0	7			
feam						1	3	4	Г		0		2							
					14-16		21	27	19	15		12	40	6	0	6	4			

entu	icky - 67		Re	cord: 8-	14 (7-8	1)																
				FG	3P	FT	Re	bou	nds	Fo	uls	TO	AS	т0	ет	Blo	cks	+/-		Shooti	ng By Po	riod
NO.	Name		Min	M-A	M-A	M-A	on	DR	TOT	PF	FD		МО	1.0	31	85	BA	***	1st	FG%	10-21	47.69
23	Isaiah Jackson	F	16:05	4-4	0-0	3-4	3	2	5	4	2	11	1	2	1	3	0	8		3PT%	3-9	33.3
30	Olivier Sarr	F	35:11	2-4	0-1	2-2	2	1	3	1	3	6	1	2	1	1	0	-3	1	FT%	16-17	94.19
3	Brandon Boston Jr.	G	31:52	3-10	1-4	6-6	0	3	3	1	5	13	1	1	0	0	0	-2	2 <sup>nd</sup>	FG%	9-27	33.3
10	Davion Mintz	G	39:03	7-14	2-9	5-5	0	3	3	0	3	21	1	2	3	1	0	-7		3PT%	1-11	9.19
13	Riley Welch	G	02:48	0-0	0-0	0-0	0	1	1	1	0	0	0	1	0	0	0	2		FT%	9-12	75
2	Devin Askew		30:02	0-5	0-3	1-2	1	1	2	4	0	1	3	3	1	0	0	4	GM	FG%	19-48	39.6
12	Keion Brooks Jr.		20:36	1-5	0-1	2-2	2	2	4	2	1	4	0	3	0	1	0	-14	1	3PT%	4-20	20.0
0	Jacob Toppin		20:46	2-6	1-2	6-8	1	2	3	1	4	11	0	1	0	0	0	-11	1	FT%	25-29	86.2
11	Dontaie Allen		03:37	0-0	0-0	0-0	0	0	0	1	0	0	0	0	0	0	0	3	_	Dead	Ball Rebo	runds: 3.
Tear	n						0	1	1			0		0								
Tota	ls			19-48	4-20	25-29	9	16	25	15	18	67	7	15	6	6	0	-4				
													Te	echr	nical	Fou	ls::N	ONE				

	FLA	UKY	Points from	FLA	עשוו				
Biggest lead	A LOUIS TO LOUIS	10 (1st 10:52)				Period	by Po	eriod S	
			Turnovers	16	22		1st	2nd	TOT
Best Scoring Run	8(1 <sup>st</sup> 8:00)	11(1 <sup>st</sup> 15:22)	Paint	32	26	FLA	38	33	74
Lead Changes		14	Second Chance	3	5	FLA	38	33	71
Times Tied		9	Fast Breaks	10	15	UKY	39	28	67
Time with Lead	13:51	22:08	Bench	9	16	UKI	35	20	67

# GAME 23 KENTUCKY AT OLE MISS

